DENVER BRONCOS

2017 WEEKLY PRESS RELEASE



Patrick Smyth, Exec. *V.P. of Public & Community Relations* • patrick.smyth@broncos.nfl.net Erich Schubert, *Director of Media Relations* • erich.schubert@broncos.nfl.net Seth Medvin, *Strategic Communications Manager* • seth.medvin@broncos.nfl.net

3 World Championships • 8 Super Bowls • 10 AFC Title Games • 15 AFC West Titles • 22 Playoff Berths • 29 Winning Seasons







Denver Broncos (2-0) at Buffalo Bills (1-1)

Sunday, Sept. 24, 2017 • 1 p.m. EDT New Era Field (71,870) • Orchard Park, N.Y.

BROADCAST INFORMATION

TELEVISION: CBS Spero Dedes (play-by-play)
Adam Archuleta (color analyst)

LOCAL RADIO: KOA (850 AM/94.1 FM) Dave Logan (play-by-play)

The Fox (103.5 FM) Rick Lewis (color analyst)
Tyler Polumbus (sideline)

lavier Olivas (nlav-hv-nlav)

SPANISH RADIO: KNRV (1150 AM)

Javier Olivas (play-by-play)

Carlos Valdez (color analyst)

BRONCOS 2017 SCHEDULE

PR	PRESEASON							
Wk	. Day	Date	Opponent	Site	Time/Result	TV/Rec.		
1	Thu.	Aug. 10	at Chicago	Soldier Field	W, 24-17	1-0		
2	Sat.	Aug. 19	at San Francisco	Levi's Stadium	W, 33-14	2-0		
3	Sat.	Aug. 26	GREEN BAY	Sports Authority Field at Mile High	W, 20-17	3-0		
4	Thu.	Aug. 31	ARIZONA	Sports Authority Field at Mile High	W, 30-2	4-0		
RE	GULAR	SEASON						
Wk	. Day	Date	Opponent	Site	Time/Result	TV/Rec.		
1	Mon.	Sept. 11	L.A. CHARGERS	Sports Authority Field at Mile High	W, 24-21	1-0		
2	Sun.	Sept. 17	DALLAS	Sports Authority Field at Mile High	W, 42-17	2-0		
3	Sun.	Sept. 24	at Buffalo	New Era Field	1 p.m. EDT	CBS		
4	Sun.	Oct. 1	OAKLAND	Sports Authority Field at Mile High	2:25 p.m. MDT	CBS		
5	Sun.	Oct. 8	BYE					
6	Sun.	Oct. 15	N.Y. GIANTS	Sports Authority Field at Mile High	6:30 p.m. MDT	NBC*		
7	Sun.	Oct. 22	at L.A. Chargers	StubHub Center	1:25 p.m. PDT	CBS*		
8	Mon.	Oct. 30	at Kansas City	Arrowhead Stadium	7:30 p.m. CDT	ESPN		
9	Sun.	Nov. 5	at Philadelphia	Lincoln Financial Field	1 p.m. EST	CBS*		
10	Sun.	Nov. 12	NEW ENGLAND	Sports Authority Field at Mile High	6:30 p.m. MST	NBC*		
11	Sun.	Nov. 19	CINCINNATI	Sports Authority Field at Mile High	2:25 p.m. MST	CBS*		
12	Sun.	Nov. 26	at Oakland	Oakland-Alameda County Coliseum	1:25 p.m. PST	CBS*		
13	Sun.	Dec. 3	at Miami	Hard Rock Stadium	1 p.m. EST	CBS*		
14	Sun.	Dec. 10	N.Y. JETS	Sports Authority Field at Mile High	2:05 p.m. MST	CBS*		
15	Thu.	Dec. 14	at Indianapolis	Lucas Oil Stadium	8:25 p.m. EST	NBCNFLN#		
16	Sun.	Dec. 24	at Washington	FedExField	1 p.m. EST	CBS*		
17	Sun.	Dec. 31	KANSAS CITY	Sports Authority Field at Mile High	2:25 p.m. MST	CBS*		
* -	All Sund	day games	from Weeks 5-17	are eligible to be moved to a di	ifferent time as p	art of the		
NFL	's flex	scheduling	format. # - Game	will also be streamed live on A	lmazon.			

DENVER BRONCOS QUICK HITS

The Broncos own a 16-19-1 all-time record against the Bills, including an 11-12 mark on the road. *See Page 3*

Denver has won 14 of its last 17 games—all on the road—during the NFL's early kickoff window (1 p.m. ET). See Page 5

The Broncos have posted an 84-38-1 (.687) record in the opening month of the season during Owner **Pat Bowlen's** tenure (1984-pres.) to represent the best winning percentage in the NFL in that span. *See Page 5*

Denver has started 2-0 for an NFL-best fifth consecutive season. See Page 5

Vance Joseph is looking to become the fourth Broncos head coach to win his first three games with the team. See Page 5

The Broncos have won a franchise-record 30 consecutive games (dating to 2012) when winning the turnover battle—the longest active streak in the NFL. See Page 5

Denver has the toughest strength of schedule in 2017 with their opponents posting a combined .578 win percentage (147-107-2) in 2016. See Page 5

The Broncos' current active roster features 16 players who were not with the Broncos in 2016. *See Page 6*

Owner **Pat Bowlen** has guided Denver to the best win percentage (.613) in the NFL and the second-best win percentage in American pro sports during his tenure (1984-pres.). *See Page 7*

The Broncos have made 18 of their 22 all-time playoff appearances during **Pat Bowlen's** 34 years as owner (1984-pres.). *See Page 9*

Since President of Football Operations/GM **John Elway** was hired in 2011, the Broncos rank second in the league in total wins (75), playoff berths (5), division titles (5), Super Bowl appearances (2) and World Championships (1) during that span. *See Page 10*

During **Elway's** six seasons as an executive, he has signed or extended the contracts of 16 players who have combined for 32 Pro Bowl selections with the Broncos. *See Page 10*

Broncos **QB Trevor Siemian**, who is tied for the NFL lead with six touchdown passes in 2017, has 24 career touchdown passes to represent the third most in Broncos history by a player through his first 16 starts with the team. *See Page 12*

Paced by **RB C.J. Anderson's** 199 rushing yards, the Broncos lead the NFL in rushing (159.0 ypg) entering Week 3. *See Page 14*

Denver **OLB Von Miller** ranks third in franchise history with 75.5 career sacks and has totaled the third most sacks per game (0.84) in the NFL since the statistic was tracked beginning in 1982. *See Pages 15-16*

Broncos NT Domata Peko Sr. has started 114 consecutive games to represent the longest active streak by an NFL defensive lineman. See Page 17

2017 AFC WEST STANDINGS

Team	W	L	Τ	PF	PA	Home	e Road	AFC	NFC	DIV	Streak
Denver	2	0	0	66	38	2-0	0-0	1-0	1-0	1-0	Won 2
Kansas City	2	0	0	69	47	1-0	1-0	1-0	1-0	0-0	Won 2
Oakland	2	0	0	71	36	1-0	1-0	2-0	0-0	0-0	Won 2
San Diego	0	2	0	38	43	0-1	0-1	0-2	0-0	0-1	Lost 2





2017 TEAM COMPARISONS

BRONCOS/BILLS 2017 TEAM COMPARISON					
BRONCOS BIL					
Record					
Turnover Margin (NFL Rank)1 (T-21st) +1 (T-8t	th)				
OFFENSE					
Net Yards Per Game (NFL Rank) 350.5 (12th) 292.0 (24)	th)				
Yards Per Play (NFL Rank)5.0 (16th) 4.7 (22n	,				
Points Per Game (NFL Rank) 33.0 (T-4th)12.0 (T-25th)	th)				
Possession Average	06				
Net Rushing Yards Per Game 159.0 (1st)129.5 (8t	th)				
Net Passing Yards Per Game 191.5 (21st) 162.5 (27th	th)				
Had Intercepted/Yards	45				
Sacks Allowed/Yards 6/67 5/					
Fumbles/Lost					
Third Down Pct. (NFL Rank) 56.7% (1st) 40.0% (14t)					
Red Zone TD Pct. (NFL Rank) 77.8% (4th)75.0% (T-5	,				
Giveaways44	.1				
<u>DEFENSE</u>					
Net Yards Per Game (NFL Rank) 258.5 (4th) 234.5 (2n	ıd)				
Yards Per Play (NFL Rank) 4.2 (5th) 3.9 (2n	ıd)				
Points Per Game (NFL Rank) 19.0 (T-12th)10.5 (4)	th)				
Net Rushing Yards Per Game52.0 (4th)57.5 (5th	th)				
Net Passing Yards Per Game 206.5 (14th) 177.0 (8th	th)				
Intercepted By/Yards	23				
Sacks For/Yards					
Opponent Fumbles/Lost					
Third Down Pct. (NFL Rank) 23.1% (2nd) 36.7%(13th	,				
Red Zone TD Pct. (NFL Rank) 60.0% (20th) 25.0% (T-27					
Takeaways	.2				
<u>Special teams</u>					
Punts-Average Yards (Gross)	3.2				
Punts-Average Yards (Net)	9.8				
Punt Returns-Average Per	3.2				
Punt Returns-Average Per Allowed 8.0					
Kickoff Returns-Average Per 30.5 23					
Kickoff Returns-Average Per Allowed 0.0 22					
Field Goals Made/Attempted 1/3 1	1/2				
PENALTIES PENALTIES					
Penalties Against/Yards	94				
Opponent Penalties Against/Yards 12/109 11/1					

BRONCOS/BILLS 2017 INDIVIDUAL COMPARISON						
BRONCOS BILLS						
PASSING	YARDS					
Siemian	Taylor349					
RUSHING	YARDS					
C. Anderson	McCoy					
Charles	Taylor93					
Siemian	Tolbert					
RECEIVING	YARDS					
Thomas	Matthews 91					
Sanders	McCoy					
Green55	Clay					
POINTS S	CORED					
McManus12	Hauschka6					
Anderson12	Tolbert 6					
Fowler	Clay					
Sanders	Holmes6					
INTERCEF	PTIONS					
Talib	Hyde1					
C.Harris Jr	Poyer					
Roby						
SACK	<u>(S</u>					
V. Miller	Hughes 2.0					
Barrett 1.0	Poyer					
	Three players 1.0					
DEFENSIVE TACKLES (F	-					
Marshall	Humber					
Simmons	Poyer					
Stewart	Alexander12 White10					
Barrett 8	Brown					
KICKOFF RETU						
Latimer 2 (30.5)	Tate 1 (23.0)					
<u>Punt retur</u>						
McKenzie 5 (13.6)	Tate 4 (8.8)					
	Clay 2 (1.0)					
FIELD G						
McManus 1/3 (.333)	Hauschka 1/2 (.500)					
PUNTS (GROSS	S/NET AVG.)					
Dixon 3 (45.8/42.8)						
, , ,	-/					
* - player not current	ly on active roster					



BRONCOS-COWBOYS SERIES RESULTS / CONNECTIONS

BRONCOS/BILLS SERIES BREAKDOWN (REG. SEASON)

Series Meetings: 16-19-1 (Home: 5-7-1 / Away: 11-12-0) **Broncos Record: First Game:** Den. 27. at Buf. 21 (9/18/60) at Den. 24, Buf. 17 (12/7/14) Last Game: **Current Streak:** Won 1 5, (9/3/95-9/9/07) Longest Den. Win Streak: Longest Buf. Win Streak: 9. (10/28/62-11/19/67) at Den. 24, Buf. 17 (12/7/14) Last Den. Home Win: Last Den. Home Loss: Buf. 30, at Den. 23 (12/21/08) Last Den. Road Win: Den. 15, at Buf. 14 (9/9/07) Last Den. Road Loss: at Buf. 40, Den. 14 (12/18/11) Den. Shutouts: None **Buf. Shutouts:** None Most Den. Points: 38, 2x, last Buf. 45, at Den. 38 (10/28/62) Most Buf. Points: 45, Buf. 45, at Den. 38 (10/28/62) **Total Den. Points:** 795 **Total Buf. Points:** 855 Average Den. Points: 22.1 **Average Buf. Points:** 23.8 Largest Den. Win: 30 (10/21/84): Den. 37, at Buf. 7

Largest Buf. Win:

Most Pts., Both Teams:

Fewest Pts., Both Teams:

BRONCOS/BILLS ALL-TIME RESULTS

26 (12/18/11); at Buf. 40. Den. 14

83 (10/28/62): Buf. 45, at Den. 38

16 (10/25/81): at Buf. 9, Den. 7

DITOROUS/DIELS ALL-TIME HESOLIS							
Season (Date)	W/L	Result	Site				
1960 (9/18)	W	Denver 27, at Buffalo 21	Ware Memorial Stadium				
1960 (11/27)	T	at Denver 38, Buffalo 38	Bears Stadium				
1961 (9/10)	W	Denver 22, at Buffalo 10	Ware Memorial Stadium				
1 961 (11/19)	L	Buffalo 23, at Denver 10	Bears Stadium				
1962 (9/15)	W	Denver 23, at Buffalo 20	Ware Memorial Stadium				
1 962 (10/28)	L	Buffalo 45, at Denver 38	Bears Stadium				
1963 (11/3)	L	Buffalo 30, at Denver 28	Bears Stadium				
1963 (11/9)	L	at Buffalo 27, Denver 17	War Memorial Stadium				
1964 (9/20)	L	at Buffalo 30, Denver 13	War Memorial Stadium				
1964 (12/13)	L	Buffalo 30, at Denver 19	Bears Stadium				
1965 (9/19)	L	Buffalo 30, at Denver 15	Bears Stadium				
1965 (10/24)	L	at Buffalo 31, Denver 13	War Memorial Stadium				
1966 (12/18)	L	at Buffalo 38, Denver 21	War Memorial Stadium				
1967 (10/8)	L	Buffalo 17, at Denver 16	Bears Stadium				
1967 (11/19)	W	Denver 21, at Buffalo 20	War Memorial Stadium				
1968 (11/24)	W	at Denver 34, Buffalo 32	Bears Stadium				
1969 (9/28)	L	at Buffalo 41, Denver 28	War Memorial Stadium				
1970 (9/20)	W	Denver 25, at Buffalo 10	War Memorial Stadium				
1975 (10/5)	L	at Buffalo 38, Denver 14	Rich Stadium				
1977 (9/25)	W	at Denver 26, Buffalo 6	Mile High Stadium				
1979 (12/2)	W	Denver 19, at Buffalo 16	Rich Stadium				
1981 (10/25)	L	at Buffalo 9, Denver 7	Rich Stadium				
1984 (10/21)	W	Denver 37, at Buffalo 7	Rich Stadium				
1987 (11/8)	L	Buffalo 21, at Denver 14	Rich Stadium				
1989 (9/18)	W	Denver 28, at Buffalo 14	Rich Stadium				
1990 (9/30)	L	at Buffalo 29, Denver 28	Rich Stadium				
1992 (1/12)	L	at Buffalo 10, Denver 7*	Rich Stadium				
1992 (12/12)	L	at Buffalo 27, Denver 17	Rich Stadium				
1994 (9/26)	L	at Buffalo 27, Denver 20	Rich Stadium				
1995 (9/3)	W	at Denver 22, Buffalo 7	Mile High Stadium				
1997 (10/26)	W	Denver 23, at Buffalo 20 (OT)	Rich Stadium				
2002 (9/22)	W	at Denver 28, Buffalo 23	INVESCO Field at Mile High				
2005 (12/17)	W	Denver 28, at Buffalo 17	Ralph Wilson Stadium				
2007 (9/9)	W	Denver 15, at Buffalo 14	Ralph Wilson Stadium				
2008 (12/21)	L	Buffalo 30, at Denver 23	INVESCO Field at Mile High				
2011 (12/24)	L	at Buffalo 40, Denver 14	Ralph Wilson Stadium				
2014 (12/7)	W	at Denver 24, Buffalo 17	S.A.F. at Mile High				

BRONCOS/BILLS CONNECTIONS

CROSSING PATHS (COLLEGE)

Broncos **Tight Ends Coach Geep Chryst** was the offensive assistant for the University of Wisconsin while Bills **Linebackers Coach Bob Babich** served as the offensive line coach in 1998... Broncos **DE DeMarcus Walker** and Bills **TE Nick O'Leary** played at Florida State together from 2013-16... Broncos **TE Jeff Heuerman, CB Bradley Roby** and Bills **DT Adolphus Washington** played for Ohio State University in 2012-13... Broncos **LS Casey Kreiter** and Bills **S Micah Hyde** were lowa teammates from 2011-12... Broncos **WR Bennie Fowler III** and Bills **DT Jerel Worthy** were Michigan State teammates from 2009-11.

CROSSING PATHS (PRO)

Broncos Head Coach Vance Joseph, Linebackers Coach Reggie Herring, Defensive Line Coach Bill Kollar and Assistant Strength and Conditioning Coach Cedric Smith spent time in a myriad of roles at the Texans with Buffalo Bills Offensive Coordinator Rick Dennison and Assistant Quarterbacks Coach Marc Lubick (2011-13)... Broncos **Defensive Coordinator Joe Woods** worked at the Vikings alongside Bills Defensive Coordinator Leslie Frazier (2007-13), who held a number positions with Minnesota, including head coach from 2011-13... Broncos Offensive Line Coach Jeff Davidson, Offensive Assistant Klint Kubiak. Quarterbacks Coach Bill Musgrave and Outside Linebackers Coach Fred Pagac also spent time on staff with Frazier at the Vikings (2007-13)... Musgrave spent time at the Eagles with Bills Offensive Line Coach Juan Castillo, who held the offensive assistant position with the team in 1998... Broncos Assistant Defensive Backs Coach Johnnie Lynn worked alongside Bills Running Back Coach Kelly Skipper at the Raiders from 2012-14... Broncos Defensive Backs Coach Marcus Robertson was in his same role with the Detroit Lions when Bills Special Teams Coordinator **Danny Crossman** was in his same position with the team (2012)... Broncos Offensive Coordinator Mike McCoy spent time in Carolina as the passing game/guarterbacks coach with Crossman from 2004-08... While McCov was the Head Coach for the Chargers, Bills Linebackers Coach Bob Babich and Assistant Offensive Line Coach Andrew Dees served in their same positions with the team (2016)... Kollar served as the defensive line coach for the Rams in 2003 while Babich served as the linebackers coach during the same year... Broncos RB Jamaal Charles played at Kansas City while Bills Quarterbacks Coach David Culley (2013-16) was the assistant head coach and FB Patrick DiMarco (2012) played for the team... Lynn also spent time as the defensive backs coach with Culley, who was working as the wide receivers coach at the Tampa Bay Buccaneers (1994-95)... Broncos DE Shelby Harris and T Menelik Watson played with Bills LB Lorenzo Alexander (2015) and RB Taiwan Jones (2016) for the Raiders... Harris also spent time in Dallas with Broncos G Ron Leary and Bills DE Ryan Davis (2016)... Leary also played with Bills WR Andrew Holmes in Dallas in 2012... Broncos G Allen Barbre spent time with Bills S Colt Anderson, WR Jordan Matthews and RB Lesean McCov in Philadelphia (2013-16)... Broncos **G Billy Turner** played in Miami alongside Bills **TE** Charles Clay and LB Jelani Jenkins (2014-15)... Broncos CB Agib Talib and Bills CB Leonard Johnson played for the Buccaneers together in 2012... Broncos NT Domata Peko Sr. and Bills WR Brandon Tate played for the Cincinnati Bengals together from (2011-13).

FORMER BRONCOS ON THE BILLS

Buffalo Bills **Offensive Coordinator Rick Dennison** played linebacker for the Broncos from 1982-90 and coached for the team from 1995-2009, '15-16, serving as the team's offensive coordinator during the last two seasons... Bills **Assistant Quarterbacks Coach Marc Lubick** spent 2015-16 as the Broncos' assistant wide receivers coach.

- AFC Championship Game



NFL STANDINGS / NFL WEEK 3 SCHEDULE / WHAT TO WATCH FOR

FORMER BILLS ON THE BRONCOS

Buffalo Bills **K Stephen Hauschka** played for the Broncos in 2010... Broncos **Defensive Line Coach Bill Kollar** held the same position with the Bills from 2006-08... Broncos **Assistant Head Coach/Running Backs Coach Eric Studesville** was the Bills' running backs coach from 2004-09... Broncos **WR Coach Tyke Tolbert** held his same position for the Bills from 2004-09.

HOMETOWN CONNECTIONS

Broncos P Riley Dixon is from Syracuse, N.Y., and played for Syracuse University... Bills Offensive Coordinator Rick Dennison attended high school in Fort Collins, Colo., where he then went on to play at Colorado State... Bills Assistant Quarterbacks Coach Marc Lubick earned his Bachelor's degree from CSU in 2001... Bills DE Eddie Yarbough is from Aurora, Colo., and attended Grandview High School... Broncos DE Derek Wolfe and Bills LB Preston Brown are both from Cincinnati... Broncos WR Cody Latimer and Bills DT Jerel Worthy are from Dayton, Ohio... Broncos DE Shelby Harris and Bills TE Khari Lee grew up in Baltimore.

WHAT TO WATCH FOR vs. BILLS

HEAD COACH VANCE JOSEPH (2-0 as head coach)

* - Can become the fourth head coach in Broncos history to win his first three games with the team.

OLB VON MILLER (75.5 career sacks)

* - Needs 3.5 sacks to tie Karl Mecklenburg (79) for second place on the team's all-time list.

NT DOMATA PEKO SR. (114 consecutive starts)

* - Can extend his starting streak to 115 games—the longest active streak by an NFL defensive lineman.

CB AQIB TALIB (10 CAREER INT-TDs)

* - Can tie Darren Sharper and Charles Woodson for the second most career interceptions returned for touchdowns.

WR DEMARYIUS THOMAS (7,842 receiving yds.; 34 100-yard rec. gms.)

- * Needs 158 receiving yards to reach 8,000 for his career and become the sixth active player to reach that mark.
- * Needs 100 receiving yards to pass Calvin Johnson for the second most 100-yard receiving games in the NFL since 2011.

NFL SCHEDULE - REGULAR SEASON WEEK 3

_	WIE CONEDUCE HEGGEAN GEAGGN WEEK C	
	Thursday, Sept. 21 L.A. Rams at San Francisco	
	Sunday, Sept. 24Baltimore at Jacksonville2:30p (GMT)Cleveland at Indianapolis1:00p (EDT)N.Y. Giants at Philadelphia1:00p (EDT)Miami at N.Y. Jets1:00p (EDT)Denver at Buffalo1:00p (EDT)New Orleans at Carolina1:00p (EDT)Houston at New England1:00p (EDT)Pittsburgh at Chicago12:00p (CDT)Tampa Bay at Minnesota12:00p (CDT)Seattle at Tennessee3:05p (CDT)Cincinnati at Green Bay3:25p (CDT)Kansas City at L.A. Chargers1:25p (PDT)Dallas at Washington8:30p (EDT)	
	Monday, Sept. 25 Detroit at N.Y. Giants 8:30n (EDT)	

	2017 NFL STANDINGS										
AFC Ea	st										
Team	W	L	Т	Pct	PF	PA	Home	Road	Div	AFC	NFC
Mia.	1	0	0	1.000	19	17	0-0	1-0	0-0	0-0	0-0
Buf.	1	1	0	.500	24	21	1-0	0-1	1-0	1-0	0-1
N.E.	1	1	0	.500	63	62	0-1	1-0	0-0	0-1	1-0
NYJ.	0	2	0	.000	32	66	0-0	0-2	0-1	0-2	0-0
AFC No	rth										
Team	W	L	Т	Pct	PF	PA	Home	Road	Div	AFC	NFC
Pit.	2	0	0	1.000	47	27	1-0	1-0	1-0	1-0	1-0
Bal.	2	0	0	1.000	44	10	1-0	1-0	2-0	2-0	0-0
Cle.	0	2	0	.000	28	45	0-1	0-1	0-2	0-2	0-0
Cin.	0	2	0	.000	9	33	0-2	0-0	0-1	0-2	0-0
AFC So	uth										
Team	W	L	Т	Pct	PF	PA	Home	Road		AFC	NFC
Ten.	1	1	0	.500	53	42	0-1	1-0	1-0	1-1	0-0
Jac.	1	1	0	.500	45	44	0-1	1-0	1-1	1-1	0-0
Hou.	1	1	0	.500	20	38	0-1	1-0	0-1	1-1	0-0
Ind.	0	2	0	.000	22	62	0-1	0-1	0-0	0-0	0-2
AFC W	est										
Team	W	L	T	Pct	PF	PA	Home				
Den.	2	0	0	1.000	66	38	2-0	0-0	1-0	1-0	1-0
K.C.	2	0	0	1.000	69	47	1-0	1-0	0-0	1-0	1-0
Oak.	2	0	0	1.000	71	36	1-0	1-0	0-0	2-0	0-0
LAC	0	2	0	.000	38	43	0-1	0-1	0-1	0-2	0-0
NFC Ea		_									
Team	W	L	T	Pct	PF	PA	Home			NFC	
Phi.	1	1	0	.500	50	44	0-0	1-1	1-0	1-0	0-1
Dal.	1	1	0	.500	46	45	1-0	0-1	1-0	1-0	0-1
Was.	1	1	0	.500	44	50	0-1	1-0	0-1	1-1	0-0
NYG	0	2	0	.000	13	43	0-1	0-1	0-1	0-2	0-0
NFC No			_	D. I	D.E.	В.		D I	ъ.	NEO	4.50
Team	W	L	T	Pct	PF	PA	Home				
Det.	2	0		1.000			1-0				
Min.	1	1	0	.500	38	45	1-0	0-1		1-0	0-1
G.B.	1	1	0	.500 .000	40	43	1-0	0-1	0-0	1-1	0-0
Chi. NFC So	0	2	0	.000	24	53	0-1	0-1	0-0	0-2	0-0
Team	W	L	Т	Pct	PF	DΛ	Homo	Dood	Div	NFC	۸EC
Atl.	2	0	0	1.000	57	PA 40	Home 1-0	1-0	0-0		0-0
Car.	2	0	0	1.000	32	6	1-0	1-0	0-0	1-0	2-0
T.B.	1	0	0	1.000	32 29	7	1-0	0-0	0-0	1-0	0-0
N.O.	0	2	0	.000	39	65	0-1	0-0 0-1	0-0	0-1	0-0
NFC W		۷	U	.000	JJ	UU	U-1	0-1	0-0	0-1	0-1
Team	esi W	L	Т	Pct	PF	PA	Home	Road	Div	NEC	VEU
Sea.	1	1	0	.500	21	26	1-0	0-1	1-0		0-0
ουα.			0	.500	۱ ۲	20	1-0	0-1	1-0	1-1	0-0

Ari.

LAR

S.F.

.500

.500

0.000

1 0

39 48

66

12 35

36

0 - 0

0-1

0-0 0-1

0-0 0-1

0-1 0-2

0 - 0

0-0

1-1

0-1



TEAM NOTES

BRONCOS SUCCESSFUL IN EARLY KICKOFFS

The Broncos have won 14 of their last 17 games—all on the road—during the NFL's early kickoff window (1 p.m. ET).

DENVER'S LAST 17 GAMES IN EARLY KICKOFF WINDOW

Opp. (Date)	Result
at Mia. (10/23/11)	W, 18-15 (OT)
at K.C. (11/13/11)	W, 17-10
at Min. (12/4/11)	W, 35-32
at Buf. (12/24/11)	L, 40-14
at Cin. (11/4/12)	W, 31-23
at Car. (11/11/12)	W, 36-14
at K.C. (11/25/12)	W, 17-9
at Bal. (12/16/12)	W, 34-17
at Hou. (12/22/13)	W, 37-13
at NYJ (10/12/14)	W, 31-17
at Stl. (11/16/14)	L, 22-7
at Cle. (10/18/15)	W, 26-23 (OT)
at Chi. (11/22/15)	W, 17-15
at Cin. (9/25/16)	W, 29-17
at N.O. (11/13/16)	W, 25-23
at Jac. (12/4/16)	W, 20-10
at Ten. (12/11/16)	L, 13-10

BRONCOS A FORCE IN SEPTEMBER

The Broncos have posted an 84-38-1 (.687) record in the opening month of the season during Owner Pat Bowlen's tenure (1984-pres.) to represent the best winning percentage in the NFL.

Since 2012, Denver is 16-3 in September and has won 15 of its last 16 games in the opening month of the season.

BEST WIN PCT. IN OPENING MONTH OF THE SEASON (SINCE 1984)

<u>Team</u>	W	L	T	Pct.
1. Denver	84	38	1	.687
Baltimore	45	29	0	.608
Dallas	70	47	0	.598
Kansas City	71	52	0	.577
5. San Francisco	69	51	0	.575

BRONCOS 2-0 FOR FIFTH CONSECUTIVE YEAR

Denver is 2-0 for the fifth consecutive year to represent the longest active streak in the NFL. With a win on Sunday, the Broncos can improve to 3-0 for the third straight season.

CONSECUTIVE SEASONS STARTING 2-0 (ACTIVE STREAKS)

	Team	` No.
1.	Denver	5
2.	Baltimore	2
	Pittsburgh	2
4.	Four teams	1

DENVER'S 2-0 STARTS SINCE 2013

Season	Started
2013	6-0
2014	2-0
2015	7-0
2016	4-0
2017	2-0

JOSEPH A WINNER IN FIRST TWO GAMES

Vance Joseph is the seventh head coach in Broncos history to win his first two games with the team. A victory by Denver on Sunday would make Joseph just the fourth Broncos head coach to win his first three contests.

BRONCOS HEAD COACH TO START 2-0 OR BETTER

Head Coach	Year	Started	Finished
Frank Filchock	1960	2-0	4-9-1
Jack Faulkner	1962	2-0	7-7
Red Miller	1977	6-0	12-2
Wade Phillips	1993	2-0	9-7
Josh McDaniels	2009	6-0	8-8
Gary Kubiak	2015	7-0	12-4
Vance Joseph	2017	2-0	TBD

BRONCOS OWN 30-GAME WIN STREAK WHEN WINNING TURNOVER BATTLE

Denver has won a franchise-record 30 consecutive games when winning the turnover battle (dating to 2012) to represent the longest active streak in the NFL and the longest such streak since Green Bay (34 gms.) from 2009-13.

The Broncos were 7-0 in 2016 when finishing with a turnover margin of +1 or better.

MOST CONSECUTIVE WINS WHEN WINNING TURNOVER BATTLE (active streaks)

<u>Team</u>	Consecutive Wins
1. Denver	30
Houston	15
Seattle	12
4. Indianapolis	9

BRONCOS HAVE NFL'S TOUGHEST SCHEDULE IN 2017

The Broncos have the toughest strength of schedule in 2017 with their opponents posting a combined .578 win percentage (147-107-2) in 2016.

In 2017, Denver is set to play eight games against 2016 playoff teams and 10 games against teams that finished with a .500 or better record a season ago.

2017 NFL STRENGTH OF SCHEDULE LEADERS

Onn combined 2016 record

		opp.	COMMINING	u 2010	IGGUIU
	Team	W	L	T	Pct.
1.	Denver	147	107	2	.578
2.	Kansas City	147	108	1	.576
3.	L.A. Chargers	145	110	1	.568
4.	Oakland	144	111	1	.564
5.	Buffalo	143	112	1	.561



TEAM NOTES

UNRESTRICTED FREE-AGENT SIGNINGS/LOSSES

Below is a look at the Broncos' offseason unrestricted free-agent signings and losses in 2017.

UNRESTRICTED FREE-AGENT SIGNINGS. 2017

Player	Pos.	Former Club
Kasim Edebali	OLB	New Orleans
Zach Kerr	DL	Indianapolis
Ron Leary	G	Dallas
Domata Peko Sr.	NT	Cincinnati
Menelik Watson	T	Oakland

UNRESTRICTED FREE-AGENT LOSSES. 2017

Player	Pos.	New Club
Thomas Gafford	LS	New Orleans
Jordan Norwood	WR	Retired
Vance Walker	DE	-
Dekoda Watson	OLB	San Francisco
Kayvon Webster	CB	L.A. Rams
Sylvester Williams	NT	Tennessee

NEW ADDITIONS TO DENVER ROSTER

The Broncos' current active roster features 16 players who were not with the team in 2016.

NEW PLAYERS ON DENVER'S ROSTER IN 2017

How Acquired	<u>Total</u>
Veteran Free Agency	9
NFL Draft	5
College Free Agency	1
Trade	1
TOTALS	16

NEW PLAYERS ON DENVER'S ACTIVE ROSTER IN 2017

<u>Player</u>	Pos.	Exp.	How Acq.
Allen Barbre*	G	10	Trade
Garett Bolles	Τ	R	D-1
Jamal Carter	S	R	CFA
Jamaal Charles	RB	10	FA
Kasim Edebali	OLB	4	UFA
Shelby Harris	DE	3	FA
De'Angelo Henderson	RB	R	D-6
Zach Kerr	DL	4	UFA
Brendan Langley	CB	R	D-3b
Ron Leary	G	6	UFA
Isaiah McKenzie^	WR	R	D-5b
Brock Osweiler	QB	6	FA
Domata Peko Sr.	NT	12	UFA
Ahtyba Rubin	DL	10	FA
DeMarcus Walker	OLB	R	D-2
Menelik Watson	Τ	5	UFA

Starters listed in italics; *co-starter; ^starting punt returner

COLLEGE FREE-AGENT CARTER MAKES ACTIVE ROSTER

For the 13th time in the last 14 years, at least one rookie college free agent made the Broncos' active roster out of training camp for the first week of the regular season.

Safety Jamal carter represents the 20th rookie college free agent to make Denver's active roster out of training camp since 1997.

COLLEGE FREE AGENTS TO MAKE DENVER'S 53-MAN ROSTER OUT OF TRAINING CAMP, SINCE 1997

Year	Player	College
1997	DT David Richie	Washington
1998	DE Cyron Brown	Western Illinois
2002	CB Lenny Walls	Boston College
2004	CB Roc Alexander	Washington
2005	TE Wesley Duke	Mercer
2006	RB Mike Bell	Arizona
2007	RB Selvin Young	Texas
2008	P Brett Kern	Toledo
2008	T Tyler Polumbus	Colorado
2008	ILB Wesley Woodyard	Kentucky
2009	DL Chris Baker	Hampton
2010	CB Cassius Vaughn	Mississippi
2011	CB Chris Harris	Kansas
2012	LS Aaron Brewer	San Diego State
2012	LB Steven Johnson	Kansas
2013	RB C.J. Anderson	California
2014	WR Isaiah Burse	Fresno State
2014	RB Juwan Thompson	Duke
2016	NT Kyle Peko	Oregon State
2017	S Jamal Carter	Miami

BRONCOS REACH NINE WINS FOR SIXTH STRAIGHT YEAR IN 2016

The Broncos finished the 2016 with a 9-7 record to represent their sixth consecutive season with at least nine overall wins.

Denver joins New England as the only NFL teams to win nine total games (reg. season + playoffs) in each of the last six years.

MOST CONSECUTIVE SEASONS WITH NINE TOTAL WINS (active streaks)

<u>Team</u>	No.
1. New England	16
2. Denver	6
3. Seattle	5
4. Kansas City	4
5. Green Bay	3
Houston	3
Pittsburgh	3

BRONCOS DOMINANT IN RECENT DIVISIONAL PLAY

During the last seven seasons, the Broncos have compiled a 28-10 (.737) overall record in divisional play to represent the third-highest win percentage against their own division in the NFL during that span.

BEST RECORDS AGAINST DIVISIONAL OPPONENTS, NFL, 2011-PRES. (Reg. Season + Postseason)

<u>Team</u>	W	L	<u> </u>	Pct.
1. New England	28	8	0	.778
2. Green Bay	28	8	1	.770
3. Denver	28	10	0	.737
4. Indianapolis	25	11	0	.694
Baltimore	26	13	0	.667



TEAM NOTES / OWNER PAT BOWLEN

DENVER OWNS MOST AFC WEST CROWNS

Denver has won 15 AFC West titles to represent the most among division members. The Broncos' five consecutive divisional crowns from 2011-15 tied Oakland (1972-76) for the most consecutive AFC West crowns in history and tied for the fifth most consecutive division titles in NFL history.

MOST AFC WEST DIVISION TITLES

Team	No.
1. Denver	15
2. Oakland	12
3. San Diego	10
4. Kansas City	7
5. Seattle	2

MOST CONSECUTIVE AFC WEST TITLES

Team	No.	<u>Years</u>
1. Denver	5	2011-15
Oakland	5	1972-76
San Diego	4	2006-09
4. Oakland	3	2000-02
San Diego	3	1979-81
San Diego	3	1963-65

BRONCOS RANK SECOND IN SUPER BOWL APPEARANCES

Denver's eight Super Bowl appearances are tied for the second most in NFL history.

MOST SUPER BOWL APPEARANCES, NFL HISTORY

	Team	No.
1.	New England	9
2.	Denver	8
	Dallas	8
	Pittsburgh	8
5.	San Francisco	6

DENVER BRONCOS SUPER BOWL SEASONS

<u>Season</u>	Coach	Opponent	Result
1977	Red Miller	Dallas	L, 27-10
1986	Dan Reeves	N.Y. Giants	L, 39-20
1987	Dan Reeves	Washington	L, 42-10
1989	Dan Reeves	San Francisco	L, 55-10
1997	Mike Shanahan	Green Bay	W, 31-24
1998	Mike Shanahan	Atlanta	W, 34-19
2013	John Fox	Seattle	L, 43-8
2015	Gary Kubiak	Carolina	W, 24-10

PAT BOWLEN A RING OF FAMER

Broncos Owner Pat Bowlen was officially enshrined as the 28th member of the Ring of Fame in 2015.

Mr. Bowlen's indelible contributions to the Broncos, the community and the NFL have established him as one of the greatest contributors in professional football history.

PAT BOWLEN'S ALL-TIME RANKINGS AMONG PRO FOOTBALL PRIMARY OWNERS/CHAIRPERSONS

THINDITT CHILDIO, CHARLE ENGLISH			
Category	No.	All-Time Rk.	Since '84
Regular-Season Wins	324	7th	1st
Overall Wins	345	6th	1st
Winning Seasons	21	T-6th	1st
Playoff Appearances	18	T-2nd	1st
Playoff Wins	21	T-3rd	2nd
Conference Championship Berths	9	T-4th	2nd
Super Bowl Appearances	7	2nd	2nd
Super Bowl Wins	3	T-4th	T-3rd

BRONCOS A WINNER UNDER BOWLEN

During Owner Pat Bowlen's tenure (1984-pres.), the Broncos have posted the best regular-season win percentage (.613) in the NFL and the second-best win percentage by any team in American professional sports.

FIGURES CURRENT THROUGH SEPT. 18

Team	League	W	L	T	Pct.
1. San Antonio Spurs	NBA	1,692	966	-	.637
2. Denver Broncos	NFL	324	204	1	.613
3. New England Patriots	NFL	323	206	0	.611
4. Los Angeles Lakers	NBA	1,614	1,044	-	.607
5. Pittsburgh Steelers	NFL	314	214	1	.595

TEAMS WITH TOP WIN PERCENTAGE IN EACH OF THE BIG FOUR PROFESSIONAL SPORTS LEAGUES (SINCE 1984)

Team	League	W	L	T	Pct.
San Antonio Spurs	NBA	1,692	966	-	.637
Denver Broncos	NFL	324	204	1	.613
Detroit Red Wings	NHL	1,347	849	203	.565
New York Yankees	MLB	3,056	2,372	-	.563

PAT BOWLEN HAS SEVEN SUPER BOWL APPEARANCES

Broncos Owner Pat Bowlen ranks second among pro football owners with seven Super Bowl appearances.

Mr. Bowlen's teams have won three Super Bowls to tie for the fourth most under a single owner in pro football history.

MOST SUPER BOWL APPEARANCES BY A TEAM OWNER, PROFESSIONAL FOOTBALL HISTORY

	Owner	Team	No.
1.	Robert Kraft	New England	8
2.	Pat Bowlen	Denver	7
3.	Edward DeBartolo Jr.	San Francisco	5
	Clint Murchison Jr.	Dallas	5
	Joe Robbie	Miami	5

MOST SUPER BOWL WINS BY A TEAM OWNER, PROFESSIONAL FOOTBALL HISTORY

<u>Owner</u>	Team	No.
1. Edward DeBartolo Jr.	San Francisco	5
Robert Kraft	New England	5
3. Art Rooney	Pittsburgh	4
4. Pat Bowlen	Denver	3
Al Davis	Oakland	3
Jerry Jones	Dallas	3
Jack Kent Cooke	Washington	3

PAT BOWLEN FASTEST TO 300 WINS

Broncos Owner Pat Bowlen earned his 300th win in Week 10 against San Diego in 2013 to become the first owner in professional football history to reach 300 wins in 30 years.

Mr. Bowlen also was the second-fastest owner to 300 wins in terms of games.

FEWEST YEARS TO REACH 300 OVERALL WINS BY AN OWNER, PROFESSIONAL FOOTBALL HISTORY

Owner Owner	<u>Years</u>
1. Pat Bowlen, Den.	30
2. Al Davis, Oak.	31
3. Lamar Hunt, K.C.	38
4. Art Modell, Cle./Bal.	39
5. Ralph Wilson, Buf.	40



OWNER PAT BOWLEN

PAT BOWLEN IN 34th YEAR AS OWNER

Denver Broncos Owner Pat Bowlen, who is in his 34th year with the franchise in 2016, has received significant consideration for enshrinement into the Pro Football Hall of Fame in the contributor category.

Mr. Bowlen's outstanding contributions to the Broncos, the community and the NFL have established him as one of the greatest and most influential contributors in professional football history.

TEAM SUCCESS

Former NFL Commissioner Paul Tagliabue (2/2/16): "Pat might have been the only owner who had a major role in every one of those four areas (when NFL was transformed in the late 80s and early 90s: television revenue, labor peace, stadium construction & international growth). I worked with over 100 owners. I would put Pat in the top five."

Dallas Cowboys Owner Jerry Jones (8/3/14): "Pat once told me: 'My full-time job is for this franchise at the league level.' No one in ownership spent more time on league matters than Pat Bowlen... When you talk about the league and you talk about contribution during these critical years and how we have evolved from where we were in television and how we were in stadium, what we were in all of it, Pat Bowlen spent that kind of time. I do distinguish an owner that did change the course. Pat changed the course."

Former NBC Sports Chairman Dick Ebersol (2/3/16): "They should drive (Pat) immediately to the Hall of Fame. It was on his watch that the economic indicator of the NFL, which has always been positive, went into super orbit."

John Clayton (8/3/14): "I think it's inevitable (Pat) gets in (to the Pro Football Hall of Fame). He's what you want for an owner. He has his priorities taken care of. He's always made his franchise the best possible. He never scrimped on money. He never scrimped on resources. He always created a classy organization. So he's a winner on that front. His involvement in league issues is another big factor."

TEAM SUCCESS

- * Pat Bowlen is the first owner in professional football history to achieve 300 overall wins in his first 30 years.
- * In Pat Bowlen's 34 years as owner of the Broncos, the team has more Super Bowl appearances (7) than losing seasons (5), including three World Championships.
- * Pat Bowlen is the only owner in NFL history who has had four different head coaches lead his teams to Super Bowl appearances.
- * No team in NFL history has appeared in more Super Bowls (7) under a single owner than the Broncos have under Pat Bowlen. He is one of only seven owners in NFL history to preside over a team that has three or more Super Bowl wins.
- * The Broncos' 21 winning seasons and 18 playoff berths since 1984 are the most under a single owner in the NFL during that span. The Broncos have an NFL-low five losing seasons under Mr. Bowlen (never in consecutive years).
- * During Pat Bowlen's ownership, no team has more regular-season wins (324) in the NFL as well as the highest winning percentage (.613), which ranks second in all of professional sports (trailing only the NBA's San Antonio Spurs).
- * Pat Bowlen has helped Denver become the only NFL franchise to win at least 90 games in each of the last three decades (the Broncos are well on pace to win 90 games in the 2010s, needing only to finish out the decade with an 17-29 or better record to achieve that mark).
- * Under Pat Bowlen, the Broncos were the only AFC team to appear in three Super Bowls in the 1980s. They were also the only team from the conference to win a Super Bowl in the 1990s, capturing back-to-back World Championships in 1997-98 while setting an NFL record for most overall wins (33-6, .846) in a two-year period.

NFL IMPACT

- * Mr. Bowlen served on nine National Football League committees during his ownership of the Broncos:
 - NFL Management Council Executive Committee (co-chair)
 - NFL Broadcasting Committee (chairman)
 - NFL Compensation Committee
 - NFL Network Committee
 - Pro Football Hall of Fame Committee
 - NFL Business Ventures Committee
 - **NFL Finance Committee**
 - Los Angeles Working Group Committee
 - NFL Workplace Diversity Committee
- * In his role as Chair of the NFL Broadcast Committee, Mr. Bowlen led the negotiations of the NFL's \$18 billion TV contract in 1998, the most lucrative single-sport contract in history.
- * In 1993, Mr. Bowlen gave an ultimatum to the networks that procured a bidding war, bringing FOX (NFC) and NBC (AFC) on as league broadcast partners and nearly doubling the television revenue from those streams.

Dallas Cowboys Owner Jerry Jones (2/3/16): "It was a watershed day. It changed NFL history and the game's relationship with TV."

* - Mr. Bowlen also was a key influencer in the 2006 launch of NBC's Sunday Night Football, which has become the most-watched TV program in the country.

Former NBC Sports Chairman Dick Ebersol (9/7/14): "As chairman of the TV committee, Pat Bowlen had more to do with how we watch football in America right now than anybody else in the league. He was the single major force in getting Sunday Night Football. It never would have happened without him."

- * In 1993, Mr. Bowlen fought to establish the introduction of the "franchise tag" in the Collective Bargaining Agreement, helping teams secure the rights to their key players.
- Former NFL Commissioner Paul Tagliabue (1/28/14): "The franchise player tag, it was Pat who said, 'Call it the Elway Rule, call it whatever you want, but we're not letting our best player go out on the market.' It doesn't make sense from the fans' standpoint. That's what builds fan bases is continuity with the great players. That's what we as the league called the franchise tag in the beginning, the Elway Rule."
- * In his position as co-chair of the NFL Management Council Executive Committee, Mr. Bowlen played a key role in the six-year extension of the Collective Bargaining Agreement in 2006 and again was part of the new CBA discussions for the 10-year extension in 2011 that ensured labor peace for the next decade.

Former NFL Commissioner Paul Tagliabue (1/28/14): "When we had tough issues, I'd tell (players union boss) Gene Upshaw, 'Go talk to Pat Bowlen.' And he'd say, 'Why Bowlen?' And I'd say: 'Because he's realistic. If he says it, you can take it to the bank that it's something we as a league are willing to stand by.'"

 * - Mr. Bowlen played an important role in the formation of NFL Network in 2003 and worked to increase its distribution among cable providers and its overall growth.



OWNER PAT BOWLEN

PAT BOWLEN OWNERSHIP PROFILE, cont.

INTERNATIONAL GROWTH

* - The Broncos have played eight international games in six different countries under Mr. Bowlen's ownership (7 American Bowl, 1 regular season in London), marking the third-most such games in league history.

Former Broncos GM John Beake (8/3/14): "I remember when they first started the American Bowl, Pat would raise his hand. We went to (seven). He loved that. He loved taking the team over and expanding the game globally."

STADIUM EXPANSION / FAN EXPERIENCE

- * Pat Bowlen opened Sports Authority Field at Mile High in 2001, beginning a three-year period in which eight new stadiums opened around the NFL.
- * With a continued emphasis of improving the fan experience, he commissioned \$30 million worth of upgrades to Sports Authority Field at Mile High during the 2013 offseason that included increasing the size of the scoreboard by three times and improving the audio/visual elements, connectivity, suites and concourses.

FRANCHISE STABILITY / POPULARITY

* - During Mr. Bowlen's 34 years of ownership, the Broncos have sold out every regular-season and postseason contest (NFL-high 285 sellouts) as part of the club's 47-year, 388-game sellout streak that is the longest in NFL history in one city.

Patriots Chairman and CEO Robert Kraft (7/23/14): "Over the 30 years he's built an environment up there that I think everyone in the NFL would like to copy."

- * Mr. Bowlen's 34 years of ownership are tied for the 10th-most in pro football history among single owners. He is the third-longest tenured owner in the NFL at this time.
- * Pat Bowlen helped put the Rocky Mountain Region on the professional sports map with the sustained success of the Broncos. In addition to the team's local popularity, a 2014 Harris Poll identified the Broncos as "America's Team."

PAT BOWLEN'S 18 PLAYOFF APPEARANCES TIE FOR SECOND MOST AMONG PRO FOOTBALL OWNERS

The Broncos have made 18 of their 22 playoff appearances during Owner Pat Bowlen's 33-year tenure (1984-pres.).

Only the late Bud Adams, in his 54 years with the Oilers/Titans franchise, has experienced more playoff appearances (21) among professional football owners.

MOST PLAYOFF APPEARANCES BY AN OWNER

Owner	Years	No.
1. Bud Adams, Hou./Ten.	1960-2013 (54)	21
2. Pat Bowlen, Den.	1984-pres. (33)	18
Art Modell, Cle./Bal.	1961-2003 (43)	18
4. Ralph Wilson, Buf.	1960-2013 (54)	17
Al Davis, Oak.	1972-2011 (40)	17
Clint Murchison Jr., Dal.	1960-83 (24)	17
Robert Kraft, N.E.	1994-pres. (23)	17

BOWLEN ERA MARKED BY ACHIEVEMENT

Introduced as the majority owner of the Denver Broncos on March 23, 1984, Pat Bowlen has positioned the Broncos among the league's top franchises during the last three decades.

REGULAR-SEASON WINS. NFL. 1984-PRES.

	Team	No.
	1. Denver	324
	2. New England	323
,	3. Pittsburgh	314
	4. San Francisco	310
	5. Green Bav	304

OVERALL WINS, NFL, 1984-PRES.

	Team	No.
1.	New England	351
2.	Denver	345
3.	Pittsburgh	336
4.	San Francisco	334
5.	Green Bay	325

DIVISION TITLES, NFL, 1984-PRES.

	Team	No.
1.	New England	17
2.	Pittsburgh	14
	San Francisco	14
4.	Denver	13
5.	Green Bay	12

SEASONS WITH A .500 OR BETTER RECORD, NFL, 1984-PRES.

Team	No.
1. Denver	28
2. Green Bay	26
New England	26
4. Pittsburgh	25
5. Miami	24

CONFERENCE CHAMP. GAMES, NFL, 1984-PRES.

Team	No.
1. New England	12
2. San Francisco	11
3. Denver	g
Pittsburgh	g

SUPER BOWL APPEARANCES, NFL, 1984-PRES.

	Team	No.
1.	Denver	7
	New England	7
3.	N.Y. Giants	5
	San Francisco	5
5.	Buffalo	4
	Pittsburgh	4

SUPER BOWL WINS, NFL, 1984-PRES.

	Team	No.
1.	San Francisco	4
	New England	4
3.	Denver	3
	Dallas	3
	N.Y. Giants	3



GM JOHN ELWAY / HEAD COACH VANCE JOSEPH

ELWAY HAS BRONCOS BACK TO WINNING WAYS

Since John Elway was hired in 2011 (and coming off a 4-12 record in 2010), the Broncos have posted the second-most regular-season wins (69) in the NFL.

MOST REGULAR-SEASON WINS, NFL, 2011-PRES.

Team	W	L	T	Playoff App.
1. New England	76	22	0	6
2. Denver	69	29	0	5
3. Green Bay	67	30	1	6
4. Seattle	64	33	1	5
5. Pittsburgh	62	36	0	4

BRONCOS NFL RANKS UNDER JOHN ELWAY (2011-PRES.)

Statistic	No.	Rk.
Reg. Season Wins	69	2nd
Playoff Wins	6	T-3rd
Overall Wins	75	2nd
Playoff Berths	5	T-3rd
Division Titles	5	T-2nd
Super Bowl Appearances	2	T-2nd
Super Bowl Wins	1	T-2nd

ELWAY ERA: FIRST 100 GAMES

The Broncos posted a 71-29 (.710) overall record during John Elway's tenure as an executive (2011-Wk. 10, 2016) with that win percentage ranking second in the NFL during that period.

Elway's 71 total wins are believed to be the most by any NFL team's general manager through his first 100 overall games.

MOST WINS BY CURRENT NFL GENERAL MANAGERS IN THEIR FIRST 100 OVERALL GAMES AS TOP PERSONNEL EXECUTIVE

	IN THEIR THIS TOO OVERLEE GAMES AS TOT TERIODINEE EXECUTIVE								
		Executive	First Year	W	L	T	Pct.	SB	WC
1	1.	John Elway, Den.	2011	71	29	0	.710	2	1
2	2.	Jerry Reese, NYG	2007	64	36	0	.640	2	2
3	3.	John Schneider, Sea.	2010	62	38	0	.620	2	1
		Kevin Colbert, Pit.	2010	62	38	0	.620	1	0
Ę	5.	Jerry Jones, Dal.	1989	61	39	0	.610	2	2
6	ŝ.	Thomas Dimitroff, Atl.	2008	60	40	0	.600	0	0
7	7.	Ted Thompson, G.B.	2005	54	46	0	.540	0	0
8	3.	Ozzie Newsome, Bal.	2002	52	48	0	.520	0	0
(9.	Rick Smith, Hou.	2006	50	50	0	.500	0	0
-	10.	Mickey Loomis, N.O.	2002	47	53	0	.470	0	0

PRO FOOTBALL HALL OF FAME GENERAL MANAGERS THROUGH THEIR FIRST 100 OVERALL GAMES AS TOP PERSONNEL EXECUTIVE

Executive	First Year	W	L	Т	Pct.	SB	WC
Al Davis, Oak.	1966	69	24	7	.725	1	0
Bill Polian, Buf.	1986	61	39	0	.610	1	0
Tex Schram, LAN	1947	61	34	5	.635	0	0
Ron Wolf, G.B.	1991	56	44	0	.560	0	0
Jim Finks, Min.	1964	54	41	5	.565	1	0

ELWAY HAS AN EYE FOR TALENT

During John Elway's six seasons as an executive, he has signed or extended the contracts of 16 players who have combined for 32 Pro Bowl selections with the Broncos.

Elway is the only NFL general manager during the last six years to acquire future Pro Bowl players through the draft, street free agency, unrestricted free agency and college free agency.

BRONCOS TO MAKE THE PRO BOWL AFTER BEING ACQUIRED OR HAVING CONTRACT EXTENDED BY JOHN ELWAY

Year	Player	Pro Bowls
2011	CB Champ Bailey (extension)	2
	CB Chris Harris Jr. (CFA)	3
	LB Von Miller (Draft)	5
	RB Willis McGahee (FA)	1
	TE Julius Thomas (Draft)	2
2012	QB Peyton Manning (FA)	3
	K Matt Prater (extension)	1
2013	RB C.J. Anderson (CFA)	1
	T Ryan Clady (extension)	1
	G Louis Vasquez (UFA)	1
2014	WR Emmanuel Sanders (UFA)	2
	CB Aqib Talib (UFA)	3
	S T.J. Ward (UFA)	2
	OLB DeMarcus Ware (FA)	2
2015	S Darian Stewart (UFA)	1
	WR Demaryius Thomas (extension) 2
Totals	16 players	32

JOSEPH IN FIRST SEASON AS HEAD COACH

Vance Joseph was named the 16th head coach in franchise history on Jan. 11, 2017. Joseph joined the Broncos after spending the 2016 season as defensive coordinator for the Miami Dolphins.

Below is a look at the overall records (regular season and playoffs) for all of Denver's head coaches in the club's 57-year history.

BRONCOS ALL-TIME HEAD COACHES' OVERALL RECORDS

Head Coach	Years	W	L	Т	Pct.
Frank Filchock	1960-61	7	20	1	.268
Jack Faulkner	1962-64	9	22	1	.297
Mac Speedie*	1964-66	6	19	1	.250
Ray Malavasi*	1966	4	8	0	.333
Lou Saban	1967-71	20	42	3	.331
Jerry Smith*	1971	2	3	0	.400
John Ralston	1972-76	34	33	3	.507
Red Miller	1977-80	42	25	0	.627
Dan Reeves	1981-92	117	79	1	.596
Wade Phillips	1993-94	16	17	0	.485
Mike Shanahan	1995-2008	146	91	0	.616
Josh McDaniels	2009-10	11	17	0	.393
Eric Studesville*	2010	1	3	0	.250
John Fox	2011-14	49	22	0	.690
Gary Kubiak	2015-16	24	11	0	.686
Vance Joseph	2017-pres.	2	0	0	1.000

*Interim Head Coach



HEAD COACH VANCE JOSEPH / ASSISTANT COACHES / OFFENSIVE NOTES

JOSEPH WINS HEAD COACHING DEBUT

The Broncos earned a 24-21 win against the Los Angeles Chargers in Week 1 to give Vance Joseph his first regular-season victory as a head coach.

All-time, Broncos head coaches are 11-1 when making their regular-season head-coaching debut at the start of a season. Including individuals named head coach during a season, Broncos head coaches are 12-4 in their first regular-season game with the club.

BRONCOS HEAD COACHES IN THEIR FIRST REGULAR-SEASON GAME, ALL-TIME

Head Coach	NFL Exp.	Game	Result		
Frank Filchock	1st	at Boston, 9/9/60	W, 13-10		
Jack Faulkner	1st	vs. San Diego, 9/7/62	W, 30-21		
Mac Speedie*	1st	vs. Kansas City, 10/11/64	W, 33-27		
Ray Malavasi*	1st	vs. N.Y. Jets, 9/25/66	L, 16-7		
Lou Saban	7th	vs. Boston, 9/3/67	W, 26-21		
Jerry Smith*	1st	at Kansas City, 11/21/71	L, 28-10		
John Ralston	1st	vs. Houston, 9/17/72	W, 30-17		
Red Miller	1st	vs. St. Louis, 9/18/77	W, 7-0		
Dan Reeves	1st	vs. Oakland, 9/6/81	W, 9-7		
Wade Phillips	2nd	at N.Y. Jets, 9/5/93	W. 26-20		
Mike Shanahan	3rd	vs. Buffalo, 9/3/95	W, 22-7		
Josh McDaniels	1st	at Cincinnati, 9/13/09	W, 12-7		
Eric Studesville*	1st	at Arizona, 12/12/10	L, 43-13		
John Fox	10th	vs. Oakland, 9/12/11	L, 23-20		
Gary Kubiak	9th	vs. Baltimore, 9/13/15	W, 19-13		
Vance Joseph	1st	vs. L.A. Chargers, 9/11/17	W, 24-21		
* - Named head coach during the season					

JOSEPH'S YEAR-BY-YEAR COACHING BREAKDOWN

Year	Position	Team/School	Rec.	Postseason
1999	Graduate Asst.	University of Colorado	6-5	Insight.com Bowl (1-0)
2000	Graduate Asst.	University of Colorado	3-8	
2001	Graduate Asst.	University of Colorado	10-2	Fiesta Bowl (0-1)
2002	Defensive Backs	University of Colorado	9-4	Alamo Bowl (0-1)
2003	Defensive Backs	University of Colorado	5-7	
2004	Defensive Backs	Bowling Green	8-3	GMAC Bowl (1-0)
2005	Asst. DBs	San Francisco 49ers	4-12	,
2006	Defensive Backs	San Francisco 49ers	7-9	
2007	Defensive Backs	San Francisco 49ers	5-11	
2008	Defensive Backs	San Francisco 49ers	7-9	
2009	Defensive Backs	San Francisco 49ers	8-8	
2010	Defensive Backs	San Francisco 49ers	6-10	
2011	Defensive Backs	Houston Texans	10-6	Playoffs (1-1)
2012	Defensive Backs	Houston Texans	12-4	Playoffs (1-1)
2013	Defensive Backs	Houston Texans	2-14	- , ,
2014	Defensive Backs	Cincinnati Bengals	10-5-1	Playoffs (0-1)
2015	Defensive Backs	Cincinnati Bengals	12-4	Playoffs (0-1)
2016	Defensive Coord.	Miami Dolphins	10-6	Playoffs (0-1)
2017	Head Coach	Denver Broncos	2-0	,

BREAKDOWN OF VANCE JOSEPH'S RECORD COACHING FOOTBALL

Category	W	L	Т	Pct.
Regular season record as an NFL head coach	2	0	0	1.000
Postseason record as an NFL head coach				
Overall record as an NFL head coach	2	0	0	1.000
Regular season record as an NFL assistant coach	93	98	1	.490
Postseason record as an NFL assistant coach	2	5	0	.286
Overall record as an NFL assistant coach	95	103	1	.480
Overall record as an NFL coach	96	103	1	.483
Regular season record as a collegiate assistant coach	35	24	0	.593
Postseason record as a collegiate assistant coach	2	2	0	.500
Overall record as a collegiate assistant coach	37	26	0	.587
Overall record coaching football	133	122	1	.521

2017 BRONCOS ASSISTANT COACHING STAFF

(S) - Sideline; (B) Coaching Booth OFFENSE

<u> </u>	
Mike McCoy (S)	Offensive Coordinator
Geep Chryst (S)	Tight Ends
Jeff Davidson (S)	Offensive Line
Christopher Kragthorpe (B)	Offensive Quality Control
Klint Kubiak (B)	Offensive Asst./Quarterbacks
Bill Musgrave (S)	Quarterbacks
Chris Strausser (B)	Assistant Offensive Line
Eric Studesville (S)Ass	st. Head Coach/Running Backs
Tyke Tolbert (S)	Wide Receivers
- , ,	

DEFENSE

Joe Woods (S)	Defensive Coordinator
Charles Gordon (B)	Defensive Quality Control
Reggie Herring (S)	Linebackers
Bill Kollar (S)	Defensive Line
Johnnie Lynn (B)	Assistant Defensive Backs
Fred Pagac (S)	Outside Linebackers
Marcus Robertson (S)	Defensive Backs

SPECIAL TEAMS

Brock Olivo (S)	Special Teams Coordinator
Chris Gould (S)	Assistant Special Teams

STRENGTH AND CONDITIONING

Luke Richesson (S)	Strer	igth and	Conditioning
Mike Eubanks (S)	Assistant Strer	igth and	Conditioning
Anthony Lomando (S)	Assistant Strer	igth and	Conditioning
Cedric Smith (S)	Assistant Strer	igth and	Conditioning

McCOY RETURNS AS OFFENSIVE COORDINATOR

Mike McCoy, who spent four seasons as Denver's offensive coordinator from 2009-12, returns to the Broncos after four seasons (2013-16) as head coach of the San Diego Chargers.

Below are the offensive numbers by McCoy's teams since 2004.

MIKE McCOY'S YEARLY OFFENSIVE TOTALS/RANKINGS

Year	Team	Pos.	PYPG (Rk)	RYPG (Rk)	YPG (Rk)	PPG (Rk)
2004	Carolina	QBs	227.7 (9)	-	326.6 (13)	22.2 (13)
2005	Carolina	QBs	204.4 (17)	-	309.4 (22)	24.4 (8)
2006	Carolina	QBs	204.0 (15)	-	307.7 (24)	16.9 (27)
2007	Carolina	QBs*	170.9 (29)	-	284.9 (29)	16.7 (26)
2008	Carolina	QBs*	197.4 (19)	-	349.7 (10)	25.9 (7)
2009	Denver	0.C.	226.7 (13)	114.8 (18)	341.4 (15)	20.4 (20)
2010	Denver	0.C.	252.4 (7)	96.5 (26)	348.9 (14)	21.5 (19)
2011	Denver	0.C.	152.1 (31)	164.5 (1)	316.6 (23)	19.3 (25)
2012	Denver	0.C.	283.4 (5)	114.5 (16)	397.9 (4)	30.1 (2)
2013	San Diego	H.C.	270.5 (4)	122.8 (13)	393.3 (5)	24.8 (12)
2014	San Diego	H.C.	256.1 (10)	85.4 (30)	341.6 (18)	21.8 (17)
2015	San Diego	H.C.	286.9 (4)	84.9 (31)	371.8 (9)	20.0 (26)
2016	San Diego	H.C.	262.4 (8)	94.4 (26)	356.8 (14)	25.6 (9)
2017	Denver	0.C.	191.5 (21)	159.0 (1)	350.5 (11)	33.0 (3)
	Averages		227.6	115.2	342.7	23.0



OFFENSIVE NOTES

SIEMIAN THROUGH 16 STARTS

Broncos quarterback Trevor Siemian has a season's worth of experience under his belt having started 16 career games entering Sunday's game against Buffalo.

Siemian's 24 touchdown passes are the third most ever by a Bronco in his first 16 starts with the team and the most in team history by a player in his first 16 NFL starts.

MOST TOUCHDOWN PASSES IN FIRST 16 STARTS AS A BRONCO

Player Player	Year(s)	No.
1. Peyton Manning	2012	37
Frank Tripucka	1960-61	27
3. Trevor Siemian	2016-17	24
4. Charley Johnson	1972-73	23
5. Kyle Orton	2009-10	22
Jay Cutler	2006-07	22
Jake Plummer	2003-04	22

MOST TOUCHDOWN PASSES BY A BRONCO IN FIRST 16 NFL STARTS

Player	Year(s)	No.		
1. Trevor Siemian	2016-17	24		
Jay Cutler	2006-07	22		
Brian Griese	1999-2000	21		
4. Tim Tebow	2010-11	17*		
Mickey Slaughter	1963-65	15		
*Only started 14 games for Denver				

SIEMIAN TIED FOR NFL LEAD IN PASSING TDS

Broncos quarterback Trevor Siemian is tied for the NFL lead with six passing touchdowns through Week $2. \,$

MOST PASSING TOUCHDOWNS, NFL, 2017

Player	No.
1. Trevor Siemian, Den.	6
Matthew Stafford, Det.	6
3. Derek Carr, Oak.	5
Alex Smith, K.C.	5
5. Three players	4

HIGHEST TOUCHDOWN PERCENTAGE, NFL, 2017

	Player	Att.	TD	Pct.
1.	Trevor Siemian, Den.	60	6	10.0
2.	Matthew Stafford, Det.	62	6	9.7
3.	Sam Bradford, Min.	32	3	9.4
4.	Derek Carr, Oak.	60	5	8.3
5.	Alex Smith, K.C.	63	5	7.9

SIEMIAN'S 300-YARD GAMES

Trevor Siemian's three 300-yard passing games in 2016 were the second most by a Broncos quarterback in his first season starting for the team.

MOST 300-YARD PASSING GAMES IN FIRST SEASON STARING FOR BRONCOS

Player Player	Year	Rec.
1. Peyton Manning	2012	9
2. Trevor Siemian	2016	3
3. Kyle Orton	2009	2
Brian Griese	1999	2
Frank Trinucka	1960	2

SIEMIAN IMPRESSIVE IN FIRST ROAD START

Broncos quarterback Trevor Siemian completed 23-of-35 passes (65.7%) for 312 yards with four touchdowns (132.1 rtg.) against Cincinnati in Week 3 to become the first player in NFL history with 300 passing yards, four passing touchdowns and zero interceptions in his first career road start.

His performance marked just the third time any Broncos quarterback has reached those totals in a road game. The two previous occurrences were by Peyton Manning during his 2013 MVP season.

BRONCOS TO THROW FOR 300 YARDS AND THREE TOUCHDOWNS WITHOUT AN INTERCEPTION IN A ROAD GAME

<u>Player</u>	Opp. (Date)	Att.	Cmp.	Pct.	Yds.	TD	INT	Rtg.
Peyton Manning	at S.D. (11/10/13)	36	25	69.4	330	4	0	135.2
Peyton Manning	at Hou. (12/22/13)	51	32	62.7	400	4	0	113.2
Trevor Siemian	at Cin. (9/25/16)	35	23	65.7	312	4	0	132.1

SIEMIAN ACCOMPLISHES RARE FEAT vs. CHIEFS

Broncos quarterback Trevor Siemian in Week 12 joined Peyton Manning (4x) and John Elway (1x) as the only players in team history to throw for 350 yards and three touchdowns without an interception.

Against the Chiefs, Siemian completed 20-of-34 passes (58.8%) for 368 yards with three touchdowns (125.6 rtg.)

BRONCOS TO THROW FOR 350 YARDS AND THREE TOUCHDOWNS WITHOUT AN INTERCEPTION IN A SINGLE GAME

Player	Opp. (Date)	Att.	Cmp.	Yds	TD	Rtg.
John Elway	at LAA (1/2/94)	36	25	361	3	129.5
Peyton Manning	vs. Bal. (9/5/13)	42	27	462	7	141.1
Peyton Manning	vs. Oak. (9/23/13)	37	32	374	3	135.8
Peyton Manning	vs. Ten. (12/8/13)	59	39	397	4	107.8
Peyton Manning	at Hou. (12/22/13)	51	32	400	4	113.2
Trevor Siemian	vs. KC. (11/27/16)	34	20	368	3	125.6

THOMAS' 1,000-YARD SEASONS

Broncos wide receiver Demaryius Thomas has topped 1,000 receiving yards in each of the last five seasons, joining Ring of Famer Rod Smith as the only players in franchise history to accomplish that feat.

Thomas' five consecutive 1,000-yard seasons also represents the longest active streak in the NFL.

MOST CONSECUTIVE SEASONS WITH 1,000 RECEIVING YARDS, BRONCOS HISTORY

	Player	No.	Years
1.	Rod Smith	6	1997-2002
2.	Demaryius Thomas	5	2012-16
3.	Brandon Marshall	3	2007-09
	Ed McCaffrey	3	1998-2000

MOST CONSECUTIVE SEASONS WITH 1,000 RECEIVING YARDS, NFL (Active streaks)

	Player	No.	Years
1.	Demaryius Thomas, Den.	5	2012-16
2.	Antonio Brown, Pit.	4	2013-16
	T.Y. Hilton, Ind.	4	2013-16
4.	Six players	3	2014-16

OFFENSIVE NOTES

THOMAS IN ELITE COMPANY

Broncos wide receiver Demaryius Thomas posted 90 receptions for 1,083 yards in 2016 to join Torry Holt (2002-07) and Marvin Harrison (1999-2003) as the only players in league history with five consecutive seasons totaling at least 90 catches and 1,000 receiving yards.

MOST CONSECUTIVE SEASONS WITH 90 RECEPTIONS AND 1,000 RECEIVING YARDS, NFL HISTORY

	Player	No.	Years
1.	Torry Holt, Stl.	6	2002-07
2.	Demaryius Thomas, Den.	5	2012-16
	Marvin Harrison, Ind.	5	1999-2003

THOMAS TOP FIVE IN BRONCOS CAREER RECEIVING

Broncos wide receiver Demaryius Thomas currently ranks fourth in Broncos history in receptions (557) and third in receiving yards (7,842) and receiving touchdowns (52).

MOST CAREER RECEPTIONS, BRONCOS HISTORY

Player Player	Rec.
1. Rod Smith	849
2. Shannon Sharpe	675
3. Demaryius Thomas	557
4. Lionel Taylor	543
5. Ed McCaffrey	462

MOST CAREER RECEIVING YARDS, BRONCOS HISTORY

Player	Yds.
1. Rod Smith	11,389
2. Shannon Sharpe	8,439
3. Demaryius Thomas	7,842
4. Lionel Taylor	6,872
5. Ed McCaffrey	6,200

MOST CAREER RECEIVING TOUCHDOWNS, BRONCOS HISTORY

Player	TD
1. Rod Smith	68
2. Shannon Sharpe	55
3. Demaryius Thomas	52
4. Ed McCaffrey	46
5. Haven Moses	44
Lionel Taylor	44

THOMAS' 100-YARD GAMES

Broncos wide receiver Demaryius Thomas has produced 34 career 100-yard receiving games (including playoffs) to represent the most in Broncos history and tie for the second most in the NFL since 2011 when he recorded his first 100-yard output.

MOST 100-YARD RECEIVING GAMES, BRONCOS HISTORY (incl. playoffs)

_ Player	No.
1. Demaryius Thomas	34
2. Rod Smith	31
3. Lionel Taylor	24
4. Ed McCaffrey	18
Shannon Sharpe	18

MOST 100-YARD RECEIVING GAMES, NFL, 2011-PRES. (incl. playoffs)

	Player	No.
1.	Julio Jones, Atl.	38
2.	Demaryius Thomas, Den.	34
	Calvin Johnson, Det.	34
	Antonio Brown, Pit.	34
5.	Brandon Marshall, Mia./Chi./NYJ	32

THOMAS/SANDERS A DYNAMIC DUO

Wide receivers Demaryius Thomas and Emmanuel Sanders each topped 1,000 receiving yards for the third consecutive season in 2016.

The duo joins Rod Smith and Ed McCaffrey (1998-2000) as the only tandems in Broncos history with three consecutive seasons each topping 1,000 receiving yards. They also represent just the seventh wide receiver tandem in NFL history to accomplish that feat.

1.000-YARD RECEIVING TANDEMS, BRONCOS HISTORY

Year	Tandem (Yds.)
1994	Anthony Miller (1,107) / Shannon Sharpe (1,010)
1997	Rod Smith (1,180) / Shannon Sharpe (1,107)
1998	Rod Smith (1,222) / Ed McCaffrey (1,053)
1999	Rod Smith (1,020) / Ed McCaffrey (1,018)
2000	Rod Smith (1,602) / Ed McCaffrey (1,317)
2004	Rod Smith (1,144) / Ashley Lelie (1,084)
2012	Demaryius Thomas (1,434) / Eric Decker (1,064)
2013	Demaryius Thomas (1,430) / Eric Decker (1,288)
2014	Demaryius Thomas (1,619) / Emmanuel Sanders (1,404)
2015	Demaryius Thomas (1,304) / Emmanuel Sanders (1,135)
2016	Demaryius Thomas (1,083) / Emmanuel Sanders (1,032)

TEAMS WITH WIDE RECEIVER DUOS EACH TOTALING 1,000 YARDS IN THREE OR MORE CONSECUTIVE SEASONS

<u>Team</u>	Players	Seasons	No.
1. Minnesota	Cris Carter/Jake Reed	1994-97	4
2. Denver	Demaryius Thomas/Emmanuel Sanders	2014-16	3
New England	Randy Moss/Wes Welker	2007-09	3
Indianapolis	Marvin Harrison/Reggie Wayne	2004-06	3
St. Louis	Isaac Bruce/Torry Holt	2000-02	3
Denver	Rod Smith/Ed McCaffrey	1998-2000	3
Minnesota	Cris Carter/Randy Moss	1998-2000	3

THOMAS/SANDERS A GREAT COMBO

Wide receivers Demaryius Thomas and Emmanuel Sanders have each topped 100 receiving yards in the same game seven times since 2014 to lead all NFL receiving duos during that span.

MOST GAMES WITH A RECEIVING DUO EACH TOTALING 100 YARDS, NFL, SINCE 2014

Players		Team	<u>No.</u>
1.	D. Thomas / E. Sanders	Denver	7
2.	A. Brown / M. Bryant	Pittsburgh	3
	R. Cobb / J. Nelson	Green Bay	3

GAMES WITH EMMANUEL SANDERS & DEMARYIUS THOMAS EACH RECORDING 100 RECEIVING YARDS

Opp. (Date)	Thomas	Sanders		
vs. Arizona (10/5/14)	226	101		
vs. San Diego (10/23/14)	105	120		
at New England (11/2/14)	127	151		
at St. Louis (11/16/14)	103	102		
at Cleveland (10/18/15)	111	109		
at Cincinnati (9/25/16)	100	117		
at Tennessee (12/11/16)	126	100		



OFFENSIVE / DEFENSIVE NOTES

BRONCOS GROUND GAME STRONG THROUGH TWO WEEKS

The Broncos lead the NFL in rushing (159.0 ypg) through two weeks having totaled 318 yards and two touchdowns on the ground.

NFL TEAM RUSHING LEADERS, NFL, 2017 Team RYPG 1. Denver 159.0 2. Kansas City 148.5 3. Baltimore 146.5 Washington 146.5 5. Oakland 144.5

ANDERSON SECOND IN RUSHING

Broncos running back C.J. Anderson ranks second in the NFL with 199 rushing yards entering Week 3

NFL INDIVIDUAL RUSHING LEADERS. 2017

<u>Player</u>	Yds.
1. Kareem Hunt, K.C.	229
2. C.J. Anderson, Den.	199
3. Dalvin Cook, Min.	191
4. Carlos Hyde, S.F.	169
5. Leonard Fournette, Jac.	140

ANDERSON: UNDRAFTED TO STARTER

Since entering the NFL with the Broncos in 2013, running back C.J. Anderson has posted two of the top five single-game rushing totals in franchise history by an undrafted player.

Anderson's 90 rushing yards in Denver's 24-10 victory against Carolina in Super Bowl 50 represents the third-highest rushing total by an undrafted player in Super Bowl history.

MOST RUSHING YARDS BY AN UNDRAFTED PLAYER, SINGLE GAME, BRONCOS HISTORY

Player	Opponent (Date)	Rec.	Yds.	Avg.	TD
1. C.J. Anderson	at K.C. (11/30/14)	32	168	5.3	0
2. C.J. Anderson	vs. Mia. (11/23/14)	27	167	6.2	1
Selvin Young	vs. K.C. (12/9/07)	17	156	9.2	0
4. Mike Bell	vs. Ind. (10/29/06)	15	136	9.1	2
5. C.J. Anderson	vs. Dal. (9/17/17)	25	118	4.7	1

MOST RUSHING YARDS BY AN UNDRAFTED PLAYER, SUPER BOWL HISTORY

Player Player	Opponent (Date)	Rec.	Yds.	Avg.	TD
1. Dominic Rhodes, Ind.	vs. Chicago (2/4/07)	21	113	5.4	1
Willie Parker, Pit.	vs. Seattle (2/5/06)	10	93	9.3	1
3. C.J. Anderson, Den.	vs. Carolina (2/7/16)	23	90	3.9	- 1
4. Willie Parker, Pit.	vs. Arizona (2/1/09)	19	53	2.8	0
5. Steve Young, S.F.	vs. San Diego (1/29/95	5) 5	49	9.8	0

CHARLES IS NFL'S ALL-TIME LEADER IN RUSHING AVG.

Jamaal Charles, who was signed by the team as a free agent on May 2, owns the highest career rushing average (5.44) in NFL history (min. 500 att.) by a running back.

HIGHEST CAREER RUSHING AVERAGE, RBs, NFL HISTORY (min. 500 att.)

Player	Years	Att.	Yds.	Avg.	TĎ
1. Jamaal Charles, K.C./Den.	2008-present	1,351	7,346	5.44	43
2. Bo Jackson, LAA	1987-90	515	2,782	5.40	16
3. Jim Brown, Cle.	1957-65	2,359	12,312	5.22	106
4. Dan Towler, LAN	1950-55	672	3,493	5.20	43
5. Merucry Morris, Mia./S.D.	1969-76	804	4,133	5.14	31

BOOKER LEADS TEAM IN RUSHING AS ROOKIE

Broncos running back Devontae Booker led the Broncos with 612 rushing yards on 174 attempts in 2016 to become the 13th rookie in franchise history to lead the team in rushing.

ROOKIES TO LEAD BRONCOS IN RUSHING

Year	Player	Yards	Year	Player	Yards
1960	Dave Rolle	501	2000	Mike Anderson	1,487
1963	Billy Joe	649	2002	Clinton Portis	1,508
1967	Floyd Little	381	2007	Selvin Young	729
1982	Gerald Willhite	347	2008	Peyton Hillis	343
1989	Bobby Humphrey	1,151	2009	Knowshon Moreno	947
1995	Terrell Davis	1,117	2016	Devontae Booker	612
1999	Olandis Gary	1,159			

ROOKIE BOLLES AN IMMEDIATE STARTER AT LEFT TACKLE

Broncos tackle Garett Bolles, who was selected by Denver in the first round (20th overall) of the 2017 NFL Draft from the University of Utah, made his first regular-season start in Week 1 against the Chargers.

Bolles became just the sixth rookie to start at left tackle for the Broncos in Week 1 since starting lineups were tracked beginning in 1968.

BRONCOS ROOKIES TO START AT LEFT TACKLE IN WEEK 1 (SINCE 1968)

<u>year</u>	Player
1974	Claudie Minor
1979	Dave Studdard
1992	Russell Freeman
2008	Ryan Clady
2015	Ty Sambrailo
2017	Garett Bolles

WOODS IN FIRST YEAR AS DEFENSIVE COORDINATOR

Joe Woods was promoted to defensive coordinator in 2017 after leading Denver's secondary the last two seasons. In his two seasons coaching the team's defensive backs, the Broncos finished No. 1 pass defense both years and each of his starting players in the secondary made at least one Pro Bowl.

Below are the pass defense numbers by Woods' teams since he started as an NFL defensive backs coach in 2004.

JOE WOODS' YEARLY DEFENSIVE PASSING TOTALS/RANKINGS Team PYPG (Rk) Opp. Rtg.(Rk) Year INTs (Rk) 2004 77.2 (11) Tampa Bay 161.2 (1) 16 (17) 2005 Tampa Bay 183.1 (6) 73.5 (7) 17 (10) 2006 Minnesota 238.6 (31) 73.1 (5) 21 (5) 2007 Minnesota 264.1 (32) 86.3 (23) 15 (20) 2008 Minnesota 215.6 (18) 82.5 (16) 12 (21) 2009 Minnesota 218.4 (19) 92.5 (27) 11 (26) 2010 Minnesota 210.4 (10) 86.4 (22) 15 (17) 2011 Minnesota 251.2 (26) 107.6 (32) 8 (31) 2012 Minnesota 244.3 (24) 92.3 (25) 10 (27) Minnesota 287.2 (31) 98.6 (30) 12 (24) 2013 2014 Oakland 238.1 (16) 96.9 (26) 9 (27) 2015 Denver 199.6 (1) 78.8 (4) 14 (13) 2016 Denver 69.7 (1) 14 (12) 185.8 (1) 2017 Denver 206.5 (15) 80.9 (13) 3(3)



DEFENSIVE NOTES

BRONCOS LEAD NFL IN DEFENSIVE TDs SINCE '15

The Broncos have totaled 11 defensive touchdowns (8 INT ret.; 3 FUM ret.) during the last three seasons (incl. playoffs) to tie for the NFL lead during that span.

Denver is 10-0 when scoring a defensive touchdown since 2015.

MOST DEFENSIVE TOUCHDOWNS, NFL, 2015-pres. (incl. playoffs)

Team	INT-TD	FUM-TD `	Total
1. Denver	8	3	11
Kansas City	8	3	11
3. Arizona	7	3	10
Atlanta	5	5	10
Carolina	7	2	9

DENVER'S DEFENSIVE TOUCHDOWNS, 2015-17

Opp. (Date)	Player	Defensive TD
vs. Bal. (9/13/15)	Aqib Talib	51-yd. INT ret.
at K.C. (9/17/15)	Bradley Roby	21-yd. FUM ret.
at Oak. (10/11/15)	Chris Harris	74-yd. INT ret.
at Cle. (10/18/15)	Aqib Talib	63-yd. INT ret.
at S.D. (12/6/15)	Danny Trevathan	25-yd. INT ret.
vs. Car. (2/7/16)	Malik Jackson	FUM rec. in EZ
vs. Ind. (9/18/16)	Aqib Talib	36-yd. INT ret.
vs. Ind. (9/18/16)	Shane Ray	15-yd. FUM ret.
vs. S.D. (10/30/16)	Bradley Roby	49-yd. INT ret.
at Jac. (12/4/16)	Bradley Roby	51-yd. INT ret.
vs. Dal. (9/17/17)	Aqib Talib	103-yd. INT ret.

MILLER RUNNER-UP FOR DEFENSIVE P.O.Y. IN 2016

Von Miller was runner-up for the 2016 Associated Press' NFL Defensive Player of the Year, finishing one vote shy of Raiders defensive end Khalil Mack. It marked the second time in his career (2012 - J.J. Watt., Hou.) Miller finished as runner-up for AP Defensive Player of the Year.

2016 ASSOCIATED PRESS NFL DEFENSIVE PLAYER OF THE YEAR VOTING

	Player	Pos.	<u>Votes</u>
1.	Khalil Mack, Oak.	DE	18
2.	Von Miller, Den.	OLB	17
3.	Landon Collins, NYG	S	9
4.	Aaron Donald, LAN	DT	3
5.	Sean Lee, Dal.	LB	2
6.	Eric Berry, K.C.	S	1

MILLER NAMED FIRST-TEAM ALL-PRO

Broncos outside linebacker Von Miller was named a first-team All-Pro selection by the Associated Press in 2016 for the third time in his career.

Miller is the ninth player in franchise history with three or more first-team selections and the first since cornerback Champ Bailey (2004-06).

MOST FIRST-TEAM AP ALL-PRO SELECTIONS, BRONCOS HISTORY

	Player	No.	<u>Years</u>
1.	Shannon Sharpe	4	1993, '96-98
	Lionel Taylor	4	1960-62, '65
3.	Von Miller	3	2012, '15-16
	Champ Bailey	3	2004-06
	Terrell Davis	3	1996-98
	Karl Mecklenburg	3	1985-86, '89
	Rick Upchurch	3	1976, '78, '82
	Rich Jackson	3	1969-70
	Bud McFadin	3	1960-62

MILLER A FIVE-TIME PRO BOWLER

Broncos outside linebacker Von Miller was selected to his fifth career Pro Bowl in 2016 to join Ring of Fame safety Steve Atwater and cornerback Champ Bailey as the only players to make five Pro Bowls in their first six seasons with Denver.

MOST PRO BOWLS IN FIRST FIVE SEASONS WITH BRONCOS

Player Player	Pos.	No.
1. Von Miller	OLB	5
Champ Bailey	CB	5
Steve Atwater	S	5
John Lynch	S	4
Trevor Pryce	DL	4
Shannon Sharpe	TE	4
Randy Gradishar	LB	4
Floyd Little	RB	4*

^{*}Total includes AFL All-Star selections

MOST PRO BOWLS BY A BRONCOS LINEBACKER

P	layer	No.
1.	Randy Gradishar	7
2.	Karl Mecklenburg	6
3.	Von Miller	5
	Al Wilson	5
5.	Tom Jackson	3

MILLER FINISHES SECOND IN SACKS IN 2016

Von Miller ranked second in the NFL with 13.5 sacks in 2016.

MOST INDIVIDUAL SACKS, NFL, 2016

	Player	No.
1.	Vic Beasley Jr., Atl.	15.5
2.	Von Miller, Den	13.5
3.	Lorenzo Alexander, Buf.	12.5
	Danielle Hunter, Min.	12.5
	Markus Golden, Ari.	12.5

MILLER JOINS ELITE BRONCOS SACK GROUP

Broncos outside linebacker Von Miller is one of just two players in franchise history (Elvis Dumervil, 2006-11) to post at least five sacks in each of his first six NFL seasons.

Miller is currently third on the franchise's all-time sack list with 75.5 career quarterback takedowns.

BRONCOS WITH FIVE SACKS IN EACH OF THEIR FIRST SIX NFL SEASONS

<u>Player</u>	Years	<u>Sacks</u>
Elvis Dumervil	2006-11*	63.5
Von Miller	2011-16	75.5

*spent 2010 season on injured reserve

MOST CAREER SACKS, BRONCOS HISTORY

	Player	Years	No.
1.	Simon Fletcher	1985-95	97.5
2.	Karl Mecklenburg	1983-94	79.0
3.	Von Miller	2011-pres.	75.5
4.	Barney Chavous	1973-85	75.0
5	Rulon Jones	1980-88	73.5

^{*}Note: Broncos sack totals before 1982 derived from play-by-play analysis

DEFENSIVE NOTES

MILLER SURPASSES 70 CAREER SACKS

Broncos outside linebacker Von Miller (73.5 total sacks in first 88 games) tied for the fourth-fastest player in NFL history to compile 70 quarterback takedowns.

FASTEST PLAYERS TO REACH 70 CAREER SACKS. NFL HISTORY

	Player	<u>GP</u>
1.	Reggie White	57
2.	J.J. Watt	75
3.	Derrick Thomas	82
4.	Von Miller	83
	Bruce Smith	83

MILLER THIRD IN HISTORY IN SACKS PER GAME

Broncos outside linebacker Von Miller ranks third in NFL history (since 1982) in sacks per game (0.84) among players who have appeared in 50 or more contests.

MOST SACKS PER GAME, NFL HISTORY (Since 1982 / min. 50 GP)

Player Player	GP	Sk	Sk/G
1. J.J. Watt*	85	76.0	0.89
Reggie White	232	198.0	0.85
3. Von Miller*	90	75.5	0.84
4. Mark Gastineau	89	74.0	0.83
Justin Houston*	77	63	0.82
*a(ctive player		

MILLER'S 10-SACK SEASONS

Broncos outside linebacker Von Miller and Ring of Fame linebacker Simon Fletcher are the only players in franchise history with five 10-sack seasons.

Miller is also one of just six players in NFL history (since 1982) to record 10 sacks in at least five of their first six seasons.

MOST SEASONS WITH 10+ SACKS, BRONCOS HISTORY

Player Player	No.	Years
1. Von Miller	5	2011-12, '14-16
Simon Fletcher	5	1989-93
3. Paul Smith	4	1970-73
4. Elvis Dumervil	3	2007, '09, '12
Rulon Jones	3	1980, '84-85
Rich Jackson	3	1968-70

MOST 10+SACK SEASONS IN FIRST SIX YEARS, NFL HISTORY (Since 1982)

010110K 021100110 III 1 III 01 01K 1211110, III 2 III 01 01K (01			
	Player	Years	No.
1.	Reggie White*	1985-90	6
2.	Von Miller	2011-16	5
	DeMarcus Ware	2006-10	5
	Derrick Thomas*	1989-94	5
	Bruce Smith*	1986-90	5
	Richard Dent*	1984-88	5

*Member of the Pro Football Hall of Fame

MILLER'S SACK STREAKS

Broncos outside linebacker Von Miller has recorded six career sack streaks spanning five or more games, including a seven-game streak from 2015-16 that tied for the third-longest streak in team history.

VON MILLER'S LONGEST CAREER STREAKS WITH AT LEAST A HALF SACK

Year(s)	Games	No.
1. 2015-16	16, 1-6	7
2014	2-7	6
2012	8-13	6
4. 2015	9-13	5
2011	8-12	5
2011	2-6	5

LONGEST SACK STREAKS, BRONCOS HISTORY

	Player	Year(s)	Games	No.
1.	Simon Fletcher	1992-93	10-16, 1-3	10*
2.	Simon Fletcher	1991	9-16	8
3.	Von Miller	2015-16	16, 1-6	7
	Lyle Alzado	1984-85	9-14, 1	7
	-	*NFL record		

HARRIS JR.: UNDRAFTED TO PRO BOWLER

Signed by the Broncos as a college free agent in 2011, cornerback Chris Harris Jr. is one of just five undrafted cornerbacks in pro football history to make three or more Pro Bowls with his original team.

UNDRAFTED CBs TO MAKE MULTIPLE PRO BOWLS WITH THEIR ORIGINAL TEAM

Player	Team	Pro Bowls w/original team
Cornell Green	Dallas	5 (1967-69, '71'72)*
Emmitt Thomas	Kansas City	5 (1968, '71-72, '74-75)*
Robert James	Buffalo	3 (1972-74)
Everson Walls	Dallas	4 (1981-83, '85)
Chris Harris Jr.	Denver	3 (2014-16)

^{*}Totals include AFL All-Star selections

HARRIS JR./TALIB A PRO BOWL DUO

Broncos cornerbacks Chris Harris Jr. and Aqib Talib became just the second pair of cornerback teammates in NFL history to earn three consecutive Pro Bowl nods. They join Cleveland's Hanford Dixon and Frank Minnifield (Cle., '86-88) as the only duos to accomplish the feat.

NFL CORNERBACK TEAMMATES TO MAKE THREE CONSECUTIVE PRO BOWLS

Players	Team	Years
Dixon/Minnifield	Cleveland	1986-88
Harris Jr./Talib	Denver	2014-16

HARRIS JR./TALIB RACK UP THE PICKS

Broncos cornerbacks Chris Harris Jr. and Aqib Talib are two of just five NFL cornerbacks who have posted multiple interceptions in each of the last five seasons.

NFL CORNERBACKS WITH MULTIPLE INTERCEPTIONS IN EACH OF THE LAST FIVE SEASONS

Player	Team(s)
Chris Harris Jr.	Denver
Aqib Talib	N.E./Den.
Patrick Peterson	Arizona
D. Rodgers-Cromartie	Phi./Den./NYG
Richard Sherman	Seattle



DEFENSIVE / SPECIAL TEAMS NOTES

TALIB A PRO BOWLER IN EACH OF LAST FOUR YEARS

Denver's Aqib Talib is one of three NFL cornerbacks to make the Pro Bowl in each of the last four seasons.

He was selected to his first career Pro Bowl with New England in 2013 before making three consecutive Pro Bowls during his first three seasons (2014-2016) with Denver.

MOST PRO BOWL SELECTIONS BY AN NFL CORNERBACK SINCE 2013

	Player	No.
1.	Aqib Talib, N.E./Den.	4
	Patrick Peterson, Ari.	4
	Richard Sherman, Sea.	4

TALIB HAS A KNACK FOR THE BALL

Aqib Talib, who was selected to his third consecutive Pro Bowl in 2015, has posted the most interceptions (34) by a cornerback in the league since he entered the NFL in 2008.

MOST INTERCEPTIONS BY A CORNERBACK, NFL, 2008-PRES.

	Player	GP	No.
1.	Aqib Talib	122	34
2.	Brent Grimes	121	30
	D. Rodgers-Cromartie	140	30
	Richard Sherman	98	30
5.	Asante Samuel	82	29
	Tramon Williams	140	29

TALIB FINDS THE END ZONE

Broncos cornerback Aqib Talib's 10 interceptions returned for a touch-down are the fourth most in NFL history.

His six interceptions returned for touchdowns since he joined the Broncos in 2014 are the most in team annals.

MOST INTERCEPTIONS FOR TOUCHDOWNS, NFL HISTORY

	Player	No.
1.	Rod Woodson	12
2.	Darren Sharper	11
	Charles Woodson	11
4.	Aqib Talib	10
5.	Deion Sanders	9
	Ken Houston	9
	Aeneas Williams	9

MOST INTERCEPTIONS FOR TOUCHDOWNS. BRONCOS HISTORY

	Player	No.
1.	Aqib Talib	6
2.	Tyrone Braxton	4
	Mike Harden	4
4.	Chris Harris Jr.	3
	Champ Bailey	3
	Tom Jackson	3
	Randy Gradishar	3
	Billy Thompson	3
	Nemiah Wilson	3

TALIB'S RECORD INTERCEPTION RETURN

Aqib Talib returned an interception 103 yards for a touchdown against Dallas in Week 2 to represent the longest such play in Broncos history and tie for the third-longest interception return in NFL history.

The play also represented the third-longest return of any kind in team history.

LONGEST INTERCEPTION RETURNS, NFL HISTORY

	Player	Opp. (Date)	<u>Length</u>
1.	Ed Reed, Bal.	vs. Phi. (11/23/08)	107t
2.	Ed Reed, Bal.	vs. Cle. (11/7/04)	106t
3.	Aqib Talib, Den.	vs. Dal. (09/17/17)	103t
	Louis Oliver, Mia.	at Buf. (10/4/92)	103t
5.	Six players	-	102t

LONGEST INTERCEPTION RETURNS, BRONCOS HISTORY

	Player	Opp. (Date)	<u>Length</u>
1.	Aqib Talib, Den.	vs. Dal. (09/17/17)	103t
2.	Chris Harris Jr.	at Bal. (12/16/12)	98t
3.	Darrent Williams	at Oak. (11/13/05)	80t
	Ray Crockett	at Oak. (9/20/98)	80t
5.	Jimmy Spencer	vs. Sea. (12/10/00)	79t

LONGEST RETURNS, BRONCOS HISTORY

	Player	Opp. (Date)	Type	Length
1.	Trindon Holliday	vs. Phi. (9/29/13)	KR	105t
	Trindon Holliday	at Cin. (11/4/12)	KR	105t
3.	Aqib Talib	vs. Dal. (9/17/17	INT	103t
4.	Chris Harris Jr.	at Bal. (12/16/12)	INT	98t
5.	Cassius Vaughn	vs. S.D. (1/2/11)	KR	97t

PEKO'S IRONMAN STREAK

Nose tackle Domata Peko Sr., who was signed by the Broncos as an unrestricted free agent this year after 11 seasons with Cincinnati, has started 114 consecutive games to represent the longest active streak by a defensive lineman and the third-longest streak by any defensive player.

MOST CONSECUTIVE STARTS BY ACTIVE DEFENSIVE PLAYERS

Pos. I	<u> 10.</u>
CB 1	46
S/CB 1	18
DT 1	14
LB/DE	98
LB	98
CB	98
	CB 1 S/CB 1 DT 1 LB/DE LB

McManus most accurate kicker in team history

Broncos kicker Brandon McManus has connected on 79-of-95 field goal attempts with his 83.2 field goal percentage representing the best career mark in team history (incl. postseason; min. 20 att.).

BEST OVERALL FIELD GOAL PERCENTAGE, BRONCOS HISTORY (Postseason included / min. 20 att.)

	Player	FGM	FGA	Pct.
1.	Brandon McManus	79	95	83.2
2.	Matt Prater	150	181	82.9
3.	Jason Elam	410	508	80.7
4.	David Treadwell	106	138	76.8
5.	Rich Karlis	149	211	70.6



SPECIAL TEAMS / MISCELLANEOUS NOTES

McManus Shows Leg Strength

Broncos kicker Brandon McManus kicked the third-most field goals in Broncos history from 50 yards or longer.

The fourth-year kicker has booted two of the nine longest field goals in Broncos history.

MOST 50+ YARD FIELD GOALS, BRONCOS HISTORY

	Player	No.
1.	Jason Elam	37
2.	Matt Prater	21
3.	Brandon McManus	8
4.	Rich Karlis	6

BRANDON MCMANUS' CAREER FIELD GOAL ATTEMPTS FROM 50+ YARDS

Year	Md.	Att.	Pct.
2014	0	2	0.0
2015	5	7	71.4
2016	3	6	50.0
2017	0	1	0.0
Totals	8	16	50.0

LONGEST FIELD GOALS, BRONCOS HISTORY

	Player	Opp. (Date) L	<u>.ength</u>
1.	Matt Prater	vs. Tennessee (12/8/13)	64
2.	Jason Elam	vs. Jacksonville (10/25/98)	63
3.	Matt Prater	vs. Chicago (12/11/12)	59
	Matt Prater	vs. N.Y. Jets (10/17/10)	59
5.	Brandon McManus	vs. Baltimore (9/13/15)	57
	Fred Steinfort	vs. Washington (10/13/80)	57
7.	Brandon McManus	vs. Baltimore (9/13/15)	56
	Matt Prater	at Kansas City (9/28/08)	56
	Jason Elam	at Houston (11/26/95)	56

DIXON HAS HUGE ROOKIE SEASON

Riley Dixon, who was selected by Denver in the seventh round (228th overall) of the 2016 NFL Draft, posted the best net punting average (41.3) in NFL history by a rookie.

HIGHEST NET PUNTING AVERAGE BY A ROOKIE, NFL HISTORY (since 1976)

	Player	Year	Net Avg.
1.	Riley Dixon, Den.	2016	41.3
2.	Bryan Anger, Jac.	2012	40.8
3.	Sam Martin, Det.	2013	40.4
4.	Johnny Hekker, Stl.	2012	39.9
5.	Ryan Allen, N.E.	2013	39.9

SHELBY HARRIS BLOCKS FG TO PRESERVE WEEK 1 WIN

Broncos defensive end Shelby Harris blocked a 44-yard field goal attempt by Chargers kicker Younghoe Koo with five seconds remaining in Week 1 to preserve Denver's 24-21 win.

The play marked just the third time the Broncos have won by blocking a potential game-tying or go-ahead field goal in the last minute of the fourth quarter or overtime.

POTENTIAL GAME-TYING OR GO-AHEAD FGS BLOCKED BY THE BRONCOS IN THE LAST MINUTE OF THE 4TH QUARTER OR OVERTIME (in victories)

Player	Opp. (Date)	Qtr.	FG Att.	Result
Dennis Smith	vs. S.D. (11/17/85)	0T	40	W, 30-24 (OT)
Shane Dronett	at K.C. (12/4/94)	4th	37	W, 20-17 (OT)
Shelby Harris	vs. LAC (9/11/17)	4th	44	W, 24-21

DECADES OF SUCCESS

The Broncos are in their sixth decade of professional football, looking to build off a body of work that ranks as the most consistent in the NFL in terms of winning over the last three decades.

Denver is one of just four teams to record three 90+ win decades since 1960 and the only organization to do so in each of the last three decades.

Below is a look at the Broncos' record by the decade. In its 50-plus seasons of football, Denver has posted the fifth-most regular-season wins (467 / 467-393-10) in the NFL and advanced to the postseason 22 times.

BRONCOS REGULAR-SEASON RECORD BY DECADE

<u>Decade</u>	W	L	T	Pct.	Playoff Berths	Win Rk.
1960s	39	97	4	.287	0	22nd
1970s	75	64	5	.539	3	8th
1980s	93	58	1	.615	5	4th
1990s	94	66	0	.588	5	7th
2000s	93	67	0	.581	4	6th
2010s	73	41	0	.640	5	4th
TOTALS	467	393	10	.543	22	5th

MOST DECADES WITH 90+ REGULAR SEASON WINS, SINCE 1960

<u>Team</u>	90+ Win Decades	Decades (Win Total)
1. Denver	3	1980s (93), 1990s (94), 2000s (93)
Green Bay	3	1960s (96), 1990s (93), 2000s (95)
Miami	3	1970s (104), 1980s (94), 1990s (95)
Pittsburgh	3	1970s (99), 1990s (93), 2000s (103)

HOME SELLOUT STREAK

The Broncos have sold out every home game since the beginning of the 1970 season with the exception of two replacement games played during the 1987 strike (both games were sold out before the strike).

Denver has thus sold out 367 consecutive regular-season games, which marks the longest home sellout streak in the NFL. With postseason games factored in, the total reaches 389.

LONGEST HOME SELLOUT STREAKS, REGULAR SEASON, NFL HISTORY

Team	Games	Year Started
Denver	367	1970
Pittsburgh	350	1972
N.Y. Giants	329	1974
Green Bay	327	1960
	Denver Pittsburgh N.Y. Giants	Denver367Pittsburgh350N.Y. Giants329

HOME, SWEET HOME

The Broncos own the NFL's best home record during Owner Pat Bowlen's tenure (since 1984) in the regular season and postseason with a 209-77 (.731) mark.

TOP HOME RECORDS, NFL, 1984-PRES.

Tea	ım	Regular Season	Postseason	Total	Pct.
1. Dei	iver	194-72-0 (.729)	15-5 (.750)	209-77-0	.731
2. Nev	v England	180-85-0 (.679)	20-3 (.870)	200-88-0	.694
3. Pitt	sburgh	183-80-1 (.695)	13-7 (.650)	196-87-1	.692
3. Bal	timore	116-52-1 (.689)	3-2 (.600)	119-54-1	.687
5. Gre	en Bay	179-84-2 (.660)	11-5 (.688)	190-89-2	.680



DEFENSIVE NOTES

BRONCOS SUCCESSFUL IN OVERTIME

The Denver Broncos own the most overtime wins in professional football history (28) with their .604 win percentage (28-18-2) ranking second all-time since the system was instituted in 1974.

MOST OVERTIME WINS, REGULAR SEASON, NFL HISTORY

Team	W	L	T	Pct.
1. Denver	28	18	2	.604
Washington	25	15	1	.622
Arizona	25	16	3	.602
4. N.Y. Jets	23	18	2	.558
Minnesota	23	19	3	.557
Chicago	23	21	0	.523

BRONCOS OWN NFL'S LONGEST SCORING STREAK

The Broncos' 391-game scoring streak is the longest active streak in the league. The streak, which began on *Monday Night Football* with a 16-13 overtime loss at Seattle on Nov. 30, 1992, is the second-longest such streak in NFL history.

In the impressive run, the Broncos have scored on their first possession 151 times. Denver has scored in the first quarter 250 times during the streak and has had it extended by halftime 362 times.

Denver has had to wait until the fourth quarter to extend the streak just seven times.

LONGEST SCORING STREAKS, NFL HISTORY (Regular Season only)

Team	Games	<u>Years</u>
1. San Francisco	420	1977-2004
2. Denver	391*	1992-Pres.
Indianapolis	371*	1993-Pres.
4. Cleveland	274	1950-71
Minnesota	260	1991-2007
*Active Streaks		

BREAKDOWN OF THE BRONCOS' 389-GAME SCORING STREAK SCORED ON/IN:

Year	Games	1st Pos.	10	2Q	3Q	<u>4Q</u>
1992	5	0	3	0	2	0
1993	16	7	8	6	1	1
1994	16	3 7	7	9	0	0
1995	16		10	5	1	0
1996	16	9	15	1	0	0
1997	16	5	12	4	0	0
1998	16	9	15	1	0	0
1999	16	8*	11	2	3	0
2000	16	8	11	5	0	0
2001	16	4	9	7	0	0
2002	16	7	11	5	0	0
2003	16	8	12	3	1	0
2004	16	6	11	5	0	0
2005	16	7	10	6	0	0
2006	16	2	6	9	1	0
2007	16	6	10	4	1	1
2008	16	7	12	3	0	1
2009	16	3	8	6	2 2 1	0
2010	16	4	7	7	2	0
2011	16	6	6	1		2
2012	16	6	10	5	1	0
2013	16	10	13	3	0	0
2014	16	8	14	2	0	0
2015	16	6	9	6	0	1
2016	16	4	8	7	0	1
2017	2	1	2	0	0	0
TOTALS	391	151	250	112	16	7

* - Includes one punt return

BRONCOS ALL-TIME YEAR-BY-YEAR RECORDS

YEAR	PRESEASON	REG. SEASON	PLAYOFFS
1960	0-5	REG. SEASON 4-9-1	0-0
1961	1-4	3-11	0-0
1962	2-2	7-7	0-0
1963	2-3	2-11-1	0-0
1964	2-3	2-11-1	
1965	1-4	4-10	0-0
1966		4-10	0-0
1967		3-11	0-0
1968	1-4	5-9	0-0
1970	3-2		0-0
1971	1-4	4-9-1	0-0
		5-9	
1973			0-0
1974	4-2		0-0
1975		6-8	0-0
1976		9-5	0-0
1977		12-2	. 2-1 (S.B. loss)
1978		10-6	0-1
1979		10-6	0-1
1980		8-8	0-0
1981		10-6	0-0
		2-7	
		9-7	
1984		13-3	0-1
1985		11-5	0-0
1986		11-5	. 2-1 (S.B. 1088)
1987		10-4-1	. Z-1 (S.B. 10SS)
1988		8-8 11-5	
1909	2 2		. Z-1 (3.D. 1088)
		12-4	
		8-8	
1993	2-2	9-7	0-1
1994	2-3	7-9	0-0
		8-8	
1996		13-3	0-1
1997		12-4	4-0 (S.B. win)
1998		14-2	3-0 (S.B. win)
		6-10	
2000	4-0	11-5	0-1
2001		8-8	0-0
	3-1	9-7	0-0
	3-1	10-6	0-1
		10-6	
		13-3	
		9-7	
			0-0
2008 2000		8-8 8-8	
2009 2010	1 2	6-6	0-0
		4-12	
		13-3	
2012	9-9	13-3	2-1 (S.R. Ince)
2014		12-4	0-1
		12-4	3-0 (S R win)
		9-7	
		2-0	
TOTAL	141-120 (.540) .	. 467-393-10 (.543)	23-19 (.548)
	. ,	• , ,	. ,

2017 REGULAR SEASON BRONCOS INDIVIDUAL SINGLE-GAME HIGHS

2017 REGULAR SEASON OPPONENTS INDIVIDUAL SINGLE-GAME HIGHS

YARDS RUSHING	. 54, Melvin Gordon, vs. L.A.C. (9/11/17)
RUSHING ATTEMPTS	. 18, Melvin Gordon, vs. L.A.C. (9/11/17)
RUSHING TOUCHDOWNS	. N/A
YARDS PASSING	. 238, Dak Prescott, vs. Dal. (9/17/17)
PASS ATTEMPTS	. 50, Dak Prescott, vs. Dal. (9/17/17)
PASS COMPLETIONS	. 30, Dak Prescott, vs. Dal. (9/17/17)
TOUCHDOWN PASSES	. 3, Philip Rivers, vs. L.A.C. (9/11/17)
PASSES HAD INTERCEPTED	. 2, Dak Prescott, vs. Dal. (9/17/17))
RECEPTIONS	. 10, Jason Witten, vs. Dal. (9/17/17)
RECEIVING YARDS	. 97, Jason Witten, vs. Dal. (9/17/17)
RECEIVING TOUCHDOWNS	. 1, 5x (last Jason Witten, vs. Dal. 9/17/17)
TOTAL YARDS FROM SCRIMMAGE	. 97, Jason Witten, vs. Dal. (9/17/17)
ALL-PURPOSE YARDS	. 97, Jason Witten, vs. Dal. (9/17/17)
FIELD GOALS	. 1, 2x (last Dan Bailey vs. Dal. 9/17/17)
TACKLES	. 14, Jatavis Brown, vs. L.A.C. (9/11/17)
INTERCEPTIONS	
SACKS	
LONGEST RUN FROM SCRIMMAGE	. 21, Melvin Gordon, vs. L.A.C. (9/11/17)
LONGEST PASS COMPLETION	.38, Philip Rivers, vs. L.A.C. (9/11/17)
LONGEST PASS RECEPTION	
LONGEST INTERCEPTION RETURN	. 25, Jourdan Lewis, vs. Dal. (9/17/17)
LONGEST PUNT RETURN	
LONGEST KICKOFF RETURN	. N/A
LONGEST PUNT	. 62, 2x (last Chris Jones vs, Dal 9/17/17)
LONGEST FIELD GOAL	. 56, Dan Bailey, vs. Dal. (9/17/17)

2017 REGULAR SEASON BRONCOS TEAM SINGLE-GAME HIGHS AND LOWS

BRONCOS	HIGHS	LOWS
TOTAL FIRST DOWNS	26, vs. Dal. (9/17/17)	. 22, vs. L.A.C. (9/11/17)
	380, vs. Dal. (9/17/17)	
TOTAL OFFENSIVE PLAYS	73, vs. Dal. (9/17/17)	. 68, vs. L.A.C. (9/11/17)
NET YARDS RUSHING	178, vs. Dal. (9/17/17)	. 140, vs. L.A.C. (9/11/17)
RUSHING ATTEMPTS	39, vs. Dal. (9/17/17)	. 36, vs. L.A.C. (9/11/17)
NET YARDS PASSING	202, vs. Dal. (9/17/17)	. 181, vs. L.A.C. (9/11/17)
	32, vs. Dal. (9/17/17)	
	22, vs. Dal. (9/17/17)	
	1, 2x, vs. L.A.C. (9/11/17), vs. Dal. (9/17/17) .	
	4, vs. L.A.C. (9/11/17)	
	3, 2x, vs. L.A.C. (9/11/17), vs. Dal. (9/17/17) .	
	48.0, vs. L.A.C. (9/11/17)	
	49.0, vs. L.A.C. (9/11/17)	
	3, vs. L.A.C. (9/11/17)	
PUNT RETURN YARDS	48, vs. L.A.C. (9/11/17)	. 20, vs. Dal. (9/17/17)
	1, 2x, vs. L.A.C. (9/11/17), vs. Dal. (9/17/17) .	
	36, vs. L.A.C. (9/11/17)	
INTERCEPTION RETURNS	2, vs. Dal. (9/17/17)	. 1, vs. L.A.C. (9/11/17)
	126, vs. Dal. (9/17/17)	
	8, vs. Dal. (9/17/17)	
YARDS PENALIZED	62, vs. L.A.C. (9/11/17)	. 61, vs. Dal. (9/17/17)
	2, vs. Dal. (9/17/17)	
	1, 2x, vs. L.A.C. (9/11/17), vs. Dal. (9/17/17) .	
	2, vs. Dal. (9/17/17)	
	0, 2x, vs. L.A.C. (9/11/17), vs. Dal. (9/17/17) .	
	1, vs. Dal. (9/17/17)	
TIME OF POSSESSION	34:13, vs. L.A.C. (9/11/17)	. 33:50, vs. Dal. (9/17/17)

2017 REGULAR SEASON OPPONENTS TEAM SINGLE-GAME HIGHS AND LOWS

<u>OPPONENTS</u>	HIGHS	LOWS
TOTAL FIRST DOWNS	17, vs. L.A.C. (9/11/17)	. 16, vs. Dal. (9/17/17)
TOTAL NET YARDS	268, vs. Dal. (9/17/17)	. 249, vs. L.A.C. (9/11/17)
	66, vs. Dal. (9/17/17)	
	64, vs. L.A.C. (9/11/17)	
RUSHING ATTEMPTS	22, vs. L.A.C. (9/11/17)	. 14, vs. Dal. (9/17/17)
	228, vs. Dal. (9/17/17)	
PASS ATTEMPTS	50, vs. Dal. (9/17/17)	. 33, vs. L.A.C. (9/11/17)
PASS COMPLETIONS	30, vs. Dal. (9/17/17)	. 2, vs. L.A.C. (9/11/17)
	2, vs. Dal. (9/17/17)	
	2, vs. Dal. (9/17/17)	
	5, 2x, vs. L.A.C. (9/11/17), vs. Dal. (9/17/17) .	
	49.8, vs. Dal. (9/17/17)	
	36.7, vs. Dal. (9/17/17)	
	1, 2x, vs. L.A.C. (9/11/17), vs. Dal. (9/17/17) .	
	19, vs. Dal. (9/17/17)	
	. 0, 2x, vs. L.A.C. (9/11/17), vs. Dal. (9/17/17)	
	0, 2x, vs. L.A.C. (9/11/17), vs. Dal. (9/17/17)	
	1, vs. L.A.C. (9/11/17), vs. Dal. (9/17/17)	
	25.0, vs. Dal. (9/17/17)	
	8, vs. Dal. (9/17/17)	
	. 69, vs. Dal. (9/17/17)	
	. 0, 2x, vs. L.A.C. (9/11/17), vs. Dal. (9/17/17).	
	0, 2x, vs. L.A.C. (9/11/17), vs. Dal. (9/17/17).	
	4 vs. L.A.C. (9/11/17)	
	2, vs. Dal. (9/17/17)	
	. 1, 2x, vs. L.A.C. (9/11/17), vs. Dal. (9/17/17)	
TIME OF POSSESSION	26:10, vs. Dal. (9/17/17)	. 25:47, vs. L.A.C. (9/11/17)

BRONCOS BIG GAMES VS. BUFFALO

BRONCOS ALL-TIME 100-YARD RUSHING GAMES (4 / 4 reg., 0 post) — vs. BUFFALO

PLAYER	PERFORMANCE	
Bobby Humphrey	34-177, 1 TD	Sept. 30, 1990, at Buffalo
Terrell Davis	42-207, 1 TD	Oct. 6, 1997, at Buffalo
Clinton Portis	18-103, 1 TD	Sept. 22, 2002, vs. Buffalo
Travis Henry	23-139, 0 TD	Sept. 9, 2007, at Buffalo

BRONCOS ALL-TIME 100-YARD RECEIVING GAMES (15 / 14 reg., 1 post) — vs. BUFFALO

PLAYER	PERFORMANCE	
Lionel Taylor	9-199, 3 TD	Nov. 27, 1960, vs. Buffalo
Lionel Taylor	7-132, 2 TD	Sept. 10, 1961, at Buffalo
Lionel Taylor	9-133, 0 TD	Sept. 15, 1962, at Buffalo
Al Frazier	4-125, 1 TD	Sept. 15, 1962, at Buffalo
Lionel Taylor	9-172, 1 TD	Sept. 19, 1965, vs. Buffalo
Bob Scarpitto	5-123, 3 TD	Dec. 18, 1966, at Buffalo
Al Denson	6-138, 1 TD	Sept. 28, 1969, at Buffalo
Vance Johnson	8-104, 0 TD	Jan. 12, 1992, at Buffalo*
Shannon Sharpe	7-109, 1 TD	Dec. 12, 1992, at Buffalo
Shannon Sharpe	10-180, 0 TD	Sept. 3, 1995, vs. Buffalo
Rod Smith	11-137, 1 TD	Dec. 17, 2005, at Buffalo
Javon Walker	9-119, 0 TD	Sept. 9, 2007, at Buffalo
Brandon Marshall	10-129, 0 TD	Dec. 21, 2008, vs. Buffalo
* - Denotes nostseason dar	me	

* - Denotes postseason game

BRONCOS ALL-TIME 300-YARD PASSING GAMES (7 / 7 reg. 0 post) — vs. BUFFALO

PLAYER	PERFORMANCE	
Frank Tripucka	19-41-5, 328 yds., 3 TD	Nov. 27, 1960, vs. Buffalo
Frank Tripucka	29-56-3, 447 yds., 2 TD	Sept. 15, 1962, at Buffalo
John McCormick	13-37-3, 328 yds., 3 TD	Dec. 18, 1966, at Buffalo
Marlin Briscoe	12-29-2, 335 yds., 4 TD	Nov. 24, 1968, vs. Buffalo
John Elway	22-41-1, 317 yds., 0 TD	Sept. 3, 1995, vs. Buffalo
Jay Cutler	23-39-1, 304 yds., 1 TD	Sept. 9, 2007, at Buffalo
Jay Cutler	25-45-1, 359 yds., 0 TD	Dec. 21, 2008, vs. Buffalo

BRONCOS PLAYER CAREER STATS VS. BUFFALO

			RUNNI	NG BACI	K C.J. AN	IDERS	ON —	vs. Buffalo)				
				USHING							RECEIVIN	G	
	G/S	W/L	Att.	Yds.	Avg.	LG	TD		Rec.	Yds.	Avg.	LG	TD
12/7/14 vs. Buf.	1/1	W	21	58	2.8	10	3		0	0	0.0		0
TOTALS	1/1	1-0	21	58	2.8	10	3		0	0	0.0		0
					JAMAAL	CHAI	RLES —	· vs. Buffa	lo				
				USHING							RECEIVIN		
	G/S	W/L	Att.	Yds.	Avg.	LG	TD		Rec.	Yds.	Avg.	LG	TD
11/23/08 vs. Buf*	1/0	L	3	2	11.0	20	0		3	45	15.0	36	1
12/13/09 vs. Buf*	1/1	L	16	20	7.2	76	1		7	38	5.4	10	0
10/31/10 vs. Buf*	1/1	W	16	22	8.0	32	0		4	61	15.3	31	0
9/11/11 vs. Buf*	1/1	L	16	10	5.6	22	0		5	9	1.8	9	1
9/16/12 at Buf*	1/1	L	16	6	0.5	8	0		3	19	6.3	10	0
11/3/13 at Buf*	1/1	W	16	17	5.3	12	0		6	6	1.0	6	0
11/9/14 at Buf*	1/1	W	16	15	6.5	39	1		3	20	6.7	12	0
TOTALS *-w/Kansas City	7/6	3-4	19	92	6.4	76	2		31	198	6.4	36	2
-W/Ralisas Gity			INCIDE	LINEDA	CVED TO	חח חח	WIS	vs. Buffal	0				
	0./0	WI				וט טו				<u> </u>	FF	ED.	C.T.V
10/7/14 to Duf	G/S	W-L	UT	A	TT		S-Yds.	I-Yds.	PC)	FF 0	FR	SpTK
12/7/14 vs. Buf. TOTALS	1/0	W 1-0	3 3	0 0	3 3		0-0 0-0	0-0 0-0	0 0		0 0	0 0	0 0
IUIALS	1/0	1-0				DEEN			U		U	U	U
					VIRGIL 0	iKEEN	— vs.	Buttalo			BUOLUNG		
	0./0			CEIVING	A		TD		A.L.	Vala	RUSHING		TD
10/04/11 at Duf	G/S	W-L	Rec.	Yds.	Avg.	LG	TD O		Att.	Yds.	Avg.	LG	TD
12/24/11 at Buf. 12/7/14 vs. Buf.	1/0 1/1	L W	0	9 0	9.0 0.0	9	0		0	0.0		0	0
TOTALS	2/1	vv 1-1	0	0	0.0 0.0	9	0 0		n	0.0 0.0	_	0 0	0
TOTALS	Z/ I	1-1						vs. Buffal		0.0		U	0
	0./0	W. I				ınnıə					EE.	ED	0 - T/
10/04/11 -+ Df	G/S	W-L	UT	A	TT		S-Yds.	I-Yds.	PD)	FF 0	FR	SpTK
12/24/11 at Buf. 12/7/14 vs. Buf.	1/0	L W	7	1	8 5		0-0 1-2	0-0 1-38	0		0	0	0
TOTALS	1/1 2/1	vv 1-1	5 12	0 1	13		1-2 1-2	1-36 1-38	0 0		0 0	0 0	0 0
TOTALS	Z/ I	1-1				1 NED		. Buffalo	U		U	U	U
	0./0	W-L				1 KEN			DE	<u> </u>	FF	ED.	C.T.V
9/13/15 at Buf.*	G/S 0/1	W-L	UT 1	A 2	TT 3		S-Yds. 0-0	I-Yds. 0-0	PC 0	,	FF 0	FR 0	SpTK 0
TOTALS	0/1 0/1	0-1	1					0-0	U		-	-	-
				"	- 3		N_N	N_N	n		N	n	
*-w/Indiananolis	U/ I	0-1	•	2	3		0-0	0-0	0		0	0	0
*-w/Indianapolis	U/ I		-			ON_M					0	0	U
*-w/Indianapolis		INSI	DE LINE	BACKER	BRAND	ON M	ARSHAL	.L— vs. B	uffalo	1			
	G/S	INSI W-L	DE LINE Ut	BACKER A	R BRAND	ON M	ARSHAL S-Yds.	.L— vs. B I-Yds.	uffalo Pl		FF	FR	SpTK
12/7/14 vs. Buf.	G/S 1/1	INSI W-L W	DE LINE UT 9	BACKER A 0	BRAND TT 9	ON M	ARSHAL S-Yds. 0-0	.L— vs. B I-Yds. 1-0	uffalo Po 3		FF 0	FR 0	SpTK 0
	G/S	INSI W-L	DE LINE UT 9 9	BACKER A 0 0	BRAND TT 9 9		ARSHAL S-Yds. 0-0 0-0	.L— vs. B I-Yds. 1-0 1-0	uffalo Pl)	FF	FR	SpTK
12/7/14 vs. Buf.	G/S 1/1 1/1	UNSI W-L W 1-0	DE LINE UT 9 9	BACKER A 0 0 ER BRAN	BRAND TT 9 9	MANU	ARSHAL S-Yds. 0-0 0-0 JS — vs	.L— vs. B I-Yds. 1-0 1-0 s. Buffalo	uffalo PC 3 3		FF 0 0	FR 0 0	SpTK 0 0
12/7/14 vs. Buf. TOTALS	G/S 1/1 1/1 G/S	UNSI W-L W 1-0	DE LINE UT 9 9 1-119	BACKER A 0 0 ER BRAN 20-29	BRAND TT 9 9 9 DON Mc 30-39	MANU 40-49	ARSHAL S-Yds. 0-0 0-0 JS — vs	L— vs. B I-Yds. 1-0 1-0 S. Buffalo LG To	uffalo PE 3 3	ct.	FF 0 0	FR 0 0	SpTK 0 0
12/7/14 vs. Buf. TOTALS 12/7/14 vs. Buf.	G/S 1/1 1/1 G/S 1/0	W-L W-L W-L W-L	DE LINE UT 9 9 KICKE 1-19 0-0	BACKER A 0 0 ER BRAN 20-29 0-0	BRAND TT 9 9 9 IDON Mc 30-39 0-0	MANU 40-49 0-0	S-Yds. 0-0 0-0 JS — vs 0 50+ 0-0	I-Yds. 1-0 1-0 5. Buffalo LG Toi — 0-0	uffalo PE 3 3 3	ct .	FF 0 0 0 XM-XA 5-5	FR 0 0 Pct000	SpTK 0 0 Pts . 0
12/7/14 vs. Buf. TOTALS	G/S 1/1 1/1 G/S	W-L W-L W-L W-L	DE LINE UT 9 9 KICKI 1-19 0-0 0-0	BACKER A 0 0 0 ER BRAN 20-29 0-0 0-0	TT 9 9 1 1 1 1 1 1 1 1 1 1 1 1 1 1 1 1 1	MANU 40-49 0-0 0-0	S-Yds. 0-0 0-0 JS — vs 0-0 0-0 0-0	I-Yds. 1-9ds. 1-0 1-0 S. Buffalo LG To — 0-0	uffalo PC 3 3 3	ct.	FF 0 0	FR 0 0	SpTK 0 0
12/7/14 vs. Buf. TOTALS 12/7/14 vs. Buf.	G/S 1/1 1/1 G/S 1/0 1/0	W-L W 1-0 W-L W 0-0	DE LINE UT 9 9 KICKE 1-19 0-0 0-0	BACKER A 0 0 ER BRAN 20-29 0-0 0-0	BRAND 9 9 9 IDON Mc 30-39 0-0 0-0	MANU 40-49 0-0 0-0	S-Yds. 0-0 0-0 JS — vs 0-50+ 0-0 0-0	I-Yds. 1-9 1-0 1-0 5. Buffalo LG To — 0-0 — 0-0	uffalo PC 3 3 3 3 1 0 0 0 0 0 0 0 0 0 0 0 0 0 0 0	ct. .0 .0	FF 0 0 XM-XA 5-5 0-0	FR 0 0 0 Pct000 .000	SpTK 0 0 Pts. 0 0
12/7/14 vs. Buf. TOTALS 12/7/14 vs. Buf. TOTALS	G/S 1/1 1/1 G/S 1/0 1/0	W-L W 0-0	DE LINE UT 9 9 KICKE 1-19 0-0 0-0 UTSIDE	BACKER A 0 0 ER BRAN 20-29 0-0 0-0 LINEBA	BRAND TT 9 9 IDON Mc 30-39 0-0 0-0 CKER V(MANU 40-49 0-0 0-0	S-Yds. 0-0 0-0 JS — vs 0 50+ 0-0 0-0 LLER — S-Yds.	I-Yds. B I-Yds. 1-0 1-0 S. Buffalo LG Tot — 0-0 — 0-0 - vs. Buffa	uffalo PC 3 3 3 3 0 0 0 0 0 0 0 0 0 0 0 0 0 0 0	ct. .0 .0	FF 0 0 0 XM-XA 5-5 0-0	FR 0 0 0 Pct000 .000	SpTK 0 0 Pts. 0 SpTK
12/7/14 vs. Buf. TOTALS 12/7/14 vs. Buf. TOTALS 12/24/11 at Buf.	G/S 1/1 1/1 G/S 1/0 1/0	W-L W 1-0 W-L W 0-0	DE LINE UT 9 9 KICKE 1-19 0-0 0-0 DUTSIDE UT 0	BACKER A 0 0 ER BRAN 20-29 0-0 0-0 LINEBA A 1	TT 9 9 1DON Mc 30-39 0-0 0-0 ACKER VC	MANU 40-49 0-0 0-0	S-Yds. 0-0 0-0 JS — vs 0-0 0-0 0-0 LLER — S-Yds. 0-0	I-Yds. 1-0 1-0 3. Buffalo LG To: — 0-0 — 0-0 - vs. Buffa I-Yds. 0-0	uffalo PC 3 3 3 0 0 0 10 PC	ct. .0 .0	FF 0 0 XM-XA 5-5 0-0 FF 0	FR 0 0 0 0 0 0 0 0 0 0 0 0 0 0 0 0 0 0 0	SpTK 0 0 Pts. 0 0 0 SpTK 0
12/7/14 vs. Buf. TOTALS 12/7/14 vs. Buf. TOTALS	G/S 1/1 1/1 G/S 1/0 1/0	W-L W 0-0	DE LINE UT 9 9 KICKE 1-19 0-0 0-0 UTSIDE	BACKER A 0 0 ER BRAN 20-29 0-0 0-0 LINEBA	BRAND TT 9 9 IDON Mc 30-39 0-0 0-0 CKER V(MANU 40-49 0-0 0-0	S-Yds. 0-0 0-0 JS — vs 0 50+ 0-0 0-0 LLER — S-Yds.	I-Yds. B I-Yds. 1-0 1-0 S. Buffalo LG Tot — 0-0 — 0-0 - vs. Buffa	uffalo PC 3 3 3 3 0 0 0 0 0 0 0 0 0 0 0 0 0 0 0	ct. .0 .0	FF 0 0 0 XM-XA 5-5 0-0	FR 0 0 0 Pct000 .000	SpTK 0 0 Pts. 0 SpTK

BRONCOS PLAYER CAREER STATS VS. BUFFALO

		II	NSIDE L	INEBACK	ER CORI	EY NE	LSON —	- vs. Buff	alo				
	G/S	W-L	UT	Α	TT		S-Yds.	I-Yds.	PD)	FF	FR	SpTK
12/7/14 vs. Buf.	1/0	W	0	0	0		0-0	0-0	0		0	0	1
TOTALS	1/0	1-0	0	0	0		0-0	0-0	0		0	0	1
			NOSE T	ACKLE D	OMATA	PEKO	SR. —	vs. Buffa	lo				
	G/S	W-L	UT	Α	TT		S-Yds.	I-Yds.	PD)	FF	FR	SpTK
10/4/07 at Buf.*	1/1	L	1	1	2		0-0	0-0	0		0	0	0
11/21/10 vs. Buf.*	1/1	L	0	1	1		0.5-4	0-0	0		0	0	0
10/2/11 vs. Buf.*	1/1	W	1	5	6		0-0	0-0	0		0	0	0
10/13/13 at Buf.*	1/1	W	1	2	3		1-7	0-0	0		0	0	0
10/18/15 at Buf.*	1/1	W	0	3	3		0-0	0-0	0		0	0	0
10/20/16 vs. Buf.*	1/1	L	0	2	2		0-0	0-0	1		0	0	0
TOTALS *-w/Cincinnati	6/6	3-3	3	14	17		1.5-11	0-0	1		0	0	0
			CORN	ERBACK	BRADLE	Y RO	BY — vs	. Buffalo					
	G/S	W-L	UT	Α	TT		S-Yds.	I-Yds.	PD)	FF	FR	SpTK
12/7/14 vs. Buf.	1/0	W	9	0	9		0-0	0-0	0		1	0	1
TOTALS	1/0	1-0	9	0	9		0-0	0-0	0		1	0	1
		W	IDF RFC	FIVER F	MMANUF	I SA	NDERS -	— vs. Bu	ffalo				
		•••		CEIVING	WWW/WOL		IIIDEIIO	vo. Du	iiuio	F	RUSHIN	IG	
	G/S	W-L	Rec.	Yds.	Avg.	LG	TD		Att.	Yds.	Avg.		TD
11/28/10 at Buf*	1/0	W	2	27	13.5	16	0		0	0	25.0		0
11/10/13 vs. Buf*	1/0	W	4	13	3.3	9	0		1	25	0.0	25	0
12/7/14 vs. Buf	1/1	W	4	56	14.0	37	0		1	13	13.0	13	0
TOTALS *-w/Pittsburgh	3/1	3-0	10	96	9.6	37	0		2	38	19.0	25	0
			SAF	ETY DAR	RIAN STE	WAR	T — vs.	Buffalo					
	G/S	W-L	UT	Α	TT		S-Yds.	I-Yds.	PD)	FF	FR	SpTK
12/9/12 at Buf.*	1/0	W	3	0	3		0-0	0-0	0		0	0	1
TOTALS	1/0	1-0	3	Ŏ	3		0-0	0-0	Ŏ		0	Ŏ	1
*-w/St. Louis	-, -												-
			COF	RNERBAC	CK AQIB	TALIE	3 — vs. I	Buffalo					
	G/S	W-L	UT	Α	TT		S-Yds.	I-Yds.	PD)	FF	FR	SpTK
9/20/09 at Buf.*	1/1	L	4	2	6		0-0	0-0	1		0	0	0
9/8/13 at Buf.^	1/1	W	3	0	3		0-0	0-0	2		0	0	0
12/29/13 vs. Buf.^	1/1	W	4	0	4		0-0	0-0	0		0	0	0
12/7/14 vs. Buf.*	1/1	W	3	1	4		0-0	1-0	1		0	0	0
TOTALS	4/4	3-1	14	3	17		0-0	1-0	4		0	0	0
*-w/Tampa Bay ^-w/	NewEngla												
		W			EMARYI	US TI	HOMAS -	— vs. Bu	ffalo				
	0.10			CEIVING	_						RUSHIN		
10/04/14 : 5 :	G/S	W-L	Rec.	Yds.	Avg.	LG	TD		Att.	Yds.	Avg.	. LG	TD
12/24/11 at Buf.	1/1	L	4	76	19.0	47	0		0	0	0.0		0
12/7/14 vs. Buf.	1/1	W	2	11	5.5	6	0		0	0	0.0		0
TOTALS	2/2	1-2	5 DEEEN	57	11.4	26	0	- D 66 -	0	0	0.0		0
	0.10	147 1				(WU		s. Buffalo			rr	ED.	CrTI/
19/7/14 vo Buf	G/S	W-L	UT 0	A	TT 1		S-Yds.	I-Yds. 0-0	P C		FF 0	FR 0	SpTK
12/7/14 vs. Buf. TOTALS	1/1	W 1-0	0	1	1 1		0-0 0-0	0-0 0-0	0		0 0	0	n
IUIALO	1/1	1-0	0	1	- 1		U-U	U-U	0		U	0	0

2017 BRONCOS REGULAR SEASON SITUATIONAL RECORDS

SITUATION	Record
when leading after 1st quarter	2-0
losses: when leading after 2nd quarter	2-0
losses: when leading after 3rd quarter	2-0
losses: when trailing after 1st quarter	0-0
losses: when trailing after 2nd quarter	0-0
when trailing after 3rd quarter	0-0
when Denver scores first	2-0
when opponent scores first	0-0
when tied at the half	0-0
when Denver rushes for 100 yards	
when opponent rushes for 100 yards	
when winning turnover margin	
when losing turnover margin	
when Denver passes for 300 yards	
when opponent passes for 300 yards	
when playing indoors	
wines: vs. LAC (9/11), vs Dal. (9/17) losses: when playing on an artificial surface	
when playing on an artificial surface	
wines playing of induction grass: wines: vs. LAC (9/11), vs Dal. (9/17) losses: when winning the coin toss	
wins: vs. LAC (9/11) losses: when losing the coin toss	
wins: vs Dal. (9/17) losses: when scoring 20 or more points	
wins: vs. LAC (9/11), vs Dal. (9/17) losses: when yielding 20 or more points	
wins: vs. LAC (9/11) losses: in overtime games	
wins: losses:	

THE LAST TIME IT HAPPENED

(REFLECTS THE LAST TIME EACH INDIVIDUAL STATISTIC OCCURRED IN THE REGULAR SEASON AND PLAYOFFS) - 2017 PERFORMANCES BOLDED: SUPER BOWL PERFORMANCES IN ITALICS

100 YARDS RUSHING:

Broncos: C.J. Anderson, 25-118, 1 TD, vs. Dallas, 9/17/17 Playoffs: Terrell Davis, 25-102, vs. Atlanta, 1/31/99 Latavius Murray, 20-114, 3 TD, at Oakland, 11/6/16 Opponents: Ray Rice, 30-131, 1 TD, vs. Baltimore, 1/12/13 Playoffs:

200 YARDS RUSHING:

Knowshon Moreno, 37-224, 1 TD, at New England, 11/24/13 Broncos:

Playoffs: Has never happened

Jamaal Charles, 25-259, 2 TD, vs. Kansas City, 1/3/10 Opponents: Playoffs: Tim Smith, 23-204, 2TD, vs. Washington, 1/31/88

TWO 100-YARD RUSHERS:

Willis McGahee (163) and Tim Tebow (118), at Oakland, 11/6/11 Broncos: Playoffs: Terrell Davis (184) and Derek Loville (103), vs. Jacksonville, 12/27/97 Opponents: Curt Warner (126) and John L. Williams (109), at Seattle, 12/11/88 Playoffs:

100-YARD RUSHER AND 100-YARD RECEIVER:

Ronnie Hillman (117) and Demaryius Thomas (117), vs. San Diego, 1/3/16 Broncos

Playoffs: Terrell Davis (102) and Rod Smith (152), vs. Atlanta, 1/31/99 Opponents: Tre Mason (113) and Kenny Britt (128), at St. Louis, 11/16/14

Playoffs: Tim Smith (204) and Ricky Sanders (193), vs. Washington, 1/31/88

100-YARD RUSHER AND TWO 100-YARD RECEIVERS:

Ronnie Hillman (111), Demaryius Thomas (111) and Emmanuel Sanders (109), at Cleveland, 10/18/15 Broncos:

Playoffs: Has never happened

Ryan Grant (104), Greg Jennings (141) and James Jones (107) vs. Green Bay, 10/29/07 - OT Opponents:

Playoffs: Has never happened

100-YARD RUSHER, 300-YARD PASSER, 100-YARD RECEIVER:

C.J. Anderson (101), Peyton Manning (340), Demaryius Thomas (168), vs. Green Bay, 11/1/15 Broncos: Playoffs: Terrell Davis (102), John Elway (336), Rod Smith (152), vs. Atlanta, 1/31/99 R. Grant (104 rush), B. Favre (331 pass), G. Jennings (141 rec.), J. Jones (107 rec.) vs. G.B., 10/29/07 - OT Opponents: Tim Smith (204), Doug Williams (340), Ricky Sanders (193), vs. Washington, 1/31/88 Playoffs:

100-YARD RUSHER, 300-YARD PASSER AND TWO 100-YARD RECEIVERS:

M. Ball (117), P. Manning (403), E. Decker (174) and D. Thomas (106), at Kansas City, 12/1/13 Broncos:

Playoffs:

R. Grant (104 rush), B. Favre (331 pass), G. Jennings (141 rec.), J. Jones (107 rec.), vs. Green Bay, 10/29/07 - OT Opponents:

Playoffs: Has never happened

100-YARD RUSHER AND 300-YARD PASSER:

C.J. Anderson (101) and Peyton Manning (340), vs. Green Bay, 11/1/15 Broncos: Plavoffs: Terrell Davis (102) and John Elway (336), vs. Atlanta, 1/31/99 Ryan Mathews (120) and Philip Rivers (313), vs. San Diego, 1/2/11 Opponents: Plavoffs: Ray Rice (131) and Joe Flacco (331), vs. Baltimore, 1/12/13

100-YARD RECEIVER AND 300-YARD PASSER:

Emmanuel Sanders (100), Demaryius Thomas (126) and Trevor Siemian (334), at Tennessee, 12/11/16 Broncos: Demaryius Thomas (134) and Peyton Manning (400), vs. New England, 1/19/14 Playoffs: Antonio Brown (189) and Ben Roethlisberger (380), at Pittsburgh, 12/20/15 Opponents: Playoffs: Rob Gronkowski (144) and Tom Brady (310), vs. New England, 1/24/16

TWO 100-YARD RECEIVERS AND 300-YARD PASSER:

Emmanuel Sanders (100), Demaryius Thomas (126) and Trevor Siemian (334), at Tennessee, 12/11/16 Broncos:

Playoffs: Has never happened

Jerome Simpson (136), A.J. Green (124) and Andy Dalton (332), vs. Cincinnati, 9/18/11 Opponents: Playoffs: Reggie Wayne (221), Dallas Clark (112) and Peyton Manning (458), at Indianapolis, 1/9/05

THREE 100-YARD RECEIVERS AND 300-YARD PASSER:

Has never happened Broncos: Playoffs: Has never happened

Terrance Williams (151), Dez Bryant (141), Jason Witten (121) and Tony Romo (506), at Dallas, 10/6/13 Opponents:

Playoffs: Has never happened

TWO RUSHING TOUCHDOWNS:

Broncos: C.J. Anderson, 15-113, 2 TD, vs. New England, 11/29/15 Playoffs: Mike Anderson, 19-69, 2 TD, vs. New England, 1/14/06 Latavius Murray, 20-114, 3 TD, at Oakland, 11/6/16 Opponents: Playoffs: Jamal Lewis, 30-110, 2 TD, at Baltimore, 12/31/00

THREE RUSHING TOUCHDOWNS:

C.J. Anderson, 13-87, 3 TD, vs. Oakland, 12/28/14 Broncos: Terrell Davis, 30-157, 3 TD, vs. Green Bay, 1/25/98 Playoffs: Latavius Murray, 20-114, 3 TD, at Oakland, 11/6/16 Opponents: Napoleon McCallum, 13-81, 3 TD, at L.A. Raiders, 1/9/94 Plavoffs:

FOUR RUSHING TOUCHDOWNS:

Broncos: Clinton Portis, 22-218, 5 TD, vs. Kansas City, 12/7/03

Playoffs: Has never happened Curt Warner, 23-126, 4 TD, at Seattle, 12/11/88 Opponents:

Playoffs: Has never happened

FIVE RUSHING TOUCHDOWNS:

Clinton Portis, 22-218, 5 TD, vs. Kansas City, 12/7/03 Broncos:

Playoffs: Has never happened Opponents: Has never happened Plavoffs: Has never happened

300 YARDS PASSING:

Trevor Siemian, 35-51, 334 yds., 1 TD, 0 INT, at Tennessee, 12/11/16 Tim Tebow, 10-21, 316 yds., 2 TD, 0 INT, vs. Pittsburgh, 1/8/12 Drew Brees, 21-29, 303 yds., 3 TD, 2 INT, at New Orleans, 11/13/16 Broncos: Playoffs: Opponents: Playoffs: Tom Brady, 27-56, 310 yds., 1 TD, 2 INT, vs. New England, 1/24/16

400 YARDS PASSING:

Peyton Manning, 34-57, 438 yds., 2 TD, 2 INT, at New England, 11/2/14 Broncos: Playoffs: Peyton Manning, 32-43, 400 yds., 2 TD, 0 INT, vs. New England, 1/19/14 Tony Romo, 25-36, 506 yds., 5 TD, 1 INT, at Dallas, 10/6/13 Opponents:

Plavoffs: Peyton Manning, 27-33, 458 yds., 4 TD, 1 INT, at Indianapolis, 1/9/05

THREE TOUCHDOWN PASSES:

Trevor Siemian, 22-32, 231 yds., 4 TD, 1 INT, vs. Dallas, 9/17/17 Broncos: Playoffs: Peyton Manning, 28-43, 290 yds., 3 TD, 2 INT, vs. Baltimore, 1/12/13 Drew Brees, 21-29, 303 yds., 3 TD, 2 INT, at New Orleans, 11/13/16 Opponents: Playoffs: Joe Flacco, 18-34, 331 yds., 3 TD, 0 INT, vs. Baltimore, 1/12/13

FOUR TOUCHDOWN PASSES:

Trevor Siemian, 22-32, 231 yds., 4 TD, 1 INT, vs. Dallas, 9/17/176 Broncos: Playoffs: Has never happened

Tom Brady, 33-53, 333 yds., 4 TD, 1 INT, at New England, 11/2/14 Tom Brady, 26-34, 363 yds., 6 TD, 1 INT, at New England, 1/14/12 Opponents: Playoffs:

FIVE TOUCHDOWN PASSES:

Peyton Manning, 31-44, 340 yds., 5 TD, 2 INT, at Oakland, 11/9/14 Broncos:

Playoffs: Has never happened

Tony Romo, 25-36, 506 yds., 5 TD, 1 INT, at Dallas, 10/6/13 Opponents: Tom Brady, 26-34, 363 yds., 6 TD, 1 INT, at New England, 1/14/12 Playoffs:

SIX OR MORE TOUCHDOWN PASSES:

Peyton Manning, 27-42, 462 yds., 7 TD, 0 INT, vs. Baltimore, 9/5/13 Broncos: Playoffs:

Opponents: Len Dawson, 23-38, 435 yds., 6 TD, 0 INT, at Kansas City, 11/1/64 Playoffs: Tom Brady, 26-34, 363 yds., 6 TD, 1 INT, at New England, 1/14/12

100 YARDS RECEIVING:

Emmanuel Sanders, 11-100, 1 TD and Demaryius Thomas, 10-126, 0 TD at Tennessee, 12/11/16 Broncos:

Playoffs: Demaryius Thomas, 13-118, 1 TD, vs. Seattle, 2/2/14 Opponents: Travis Kelce, 11-160, 1 TD, at Kansas City, 12/25/16 Rob Gronkowski, 8-144, 1 TD, vs. New England, 1/24/16 Plavoffs:

200 YARDS RECEIVING:

Demaryius Thomas, 8-226, 2 TD, vs. Arizona, 10/5/14 Demaryius Thomas, 4-204, 1 TD, vs. Pittsburgh, 1/8/12 Broncos: Playoffs: Opponents: Torrance Small, 6-200, 2 TD, vs. New Orleans, 12/24/94 Playoffs: Reggie Wayne, 10-221, 2 TD, at Indianapolis, 1/9/05

TWO 100-YARD RECEIVERS:

Emmanuel Sanders, 11-100, 1 TD and Demaryius Thomas, 10-126, 0 TD at Tennessee, 12/11/16 Broncos:

Playoffs: Has never happened

Opponents: Terrance Williams (151), Dez Bryant (141) and Jason Witten (121), at Dallas, 10/6/13 . Plavoffs

Reggie Wayne (221) and Dallas Clark (112), at Indianapolis, 1/9/05

TWO RECEIVING TOUCHDOWNS:

Emmanuel Sanders, 6-62, 2 TD, vs. Dallas, 9/17/17 Broncos: Playoffs: Owen Daniels, 2-33, 2 TD, vs. New England, 1/24/16 Opponents: Willie Snead, 5-47, 2 TD, at New Orleans, 11/13/16 Playoffs: Keenan Allen, 6-142, 2 TD, vs. San Diego, 1/12/14

THREE RECEIVING TOUCHDOWNS:

Broncos: Playoffs: Demaryius Thomas, 10-87, 3 TD, vs. Miami, 11/23/14

Has never happened

Dallas Clark, 5-43, 3 TD, at Indianapolis, 12/13/09 Opponents: Rob Gronkowski, 10-145, 3 TD, at New England, 1/14/12 Playoffs:

FOUR RECEIVING TOUCHDOWNS:

Eric Decker, 8-174, 4 TD, at Kansas City, 12/1/13 Broncos:

Playoffs: Has never happened

Opponents: Lance Alworth, 9-171, 4 TD, vs. San Diego, 12/1/68

Plavoffs: Has never happened

TWO INTERCEPTIONS:

Broncos: Darian Stewart, 2, at New Orleans, 11/13/16 Playoffs: Darrien Gordon, 2, vs. Atlanta, 1/31/99 Karlos Dansby, 2, at Cleveland, 10/18/15 Opponents: David Macklin, 2, at Indianapolis, 1/4/04 Playoffs:

THE LAST TIME IT HAPPENED

THREE INTERCEPTIONS:

Deltha O'Neal, 4, vs. Kansas City, 10/7/01 Broncos: Plavoffs:

Has never happened Mark Kelso, 3, at Buffalo, 12/12/92 Opponents:

Playoffs: Has never happened

FOUR INTERCEPTIONS:

Deltha O'Neal, 4, vs. Kansas City, 10/7/01 Broncos:

Playoffs: Has never happened Opponents: Has never happened Playoffs: Has never happened

TWO SACKS:

Von Miller, 2.0, vs. Dallas, 9/17/17 Broncos: Playoffs: Von Miller, 2.5, vs. Carolina, 2/7/16 Trey Flowers, 2.0, vs. New England, 12/18/16 Opponents: Playoffs: Kony Ealy, 3, vs. Carolina, 2/7/16

THREE SACKS:

Broncos: Von Miller, 3.0, vs. Kansas City, 11/27/16

Playoffs: Has never happened

Opponents: Justin Houston, 3.0, vs. Kansas City, 11/27/16

Playoffs: Kony Ealy, 3, vs. Carolina, 2/7/16

FOUR SACKS:

Elvis Dumervil, 4, vs. Cleveland, 9/20/09 Broncos: Playoffs: Has never happened Khalil Mack, 5, vs. Oakland, 12/13/15

Opponents: Playoffs: Has never happened

TWO OPPONENT FUMBLE RECOVERIES:

Elvis Dumervil, 2, vs. Minnesota, 12/30/07 - OT Broncos:

Playoffs: Has never happened

Opponents: Glenn Dorsey, 2, at Kansas City, 12/6/09 Randy Hughes, 2, vs. Dallas, 1/15/78 Playoffs:

SHUTOUT ON ROAD:

by Broncos: Denver 12, at Cleveland 0, 9/27/92

Playoffs: Has never happened

by Opponents: at L.A. Raiders 24, Denver 0, 11/22/92

Playoffs: Has never happened

SHUTOUT AT HOME:

by Broncos: at Denver 27, N.Y. Jets 0, 11/20/05 Playoffs:

Has never happened by Opponents: Has never happened Playoffs: Has never happened

OVERTIME WIN AWAY FROM DENVER:

Denver 26, at Cleveland 23, 10/18/15 Denver 23, at Cleveland 20, 1/11/87 Broncos: Plavoffs: at Seattle 26, Denver 20, 9/21/14 Opponents:

Playoffs: Has never happened Denver 17, at Green Bay 17, 9/20/87

OVERTIME WIN IN DENVER:

Broncos: at Denver 20, Cincinnati 17, 12/28/15 at Denver 29, Pittsburgh 23, 1/8/12 Playoffs: Kansas City 30, at Denver 27, 11/27/16 Opponents: Baltimore 38, at Denver 25, 1/12/13 Playoffs: TIE: at Denver 35, Pittsburgh 35, 9/22/74

40 POINTS:

at Denver 42, Dallas 17, 9/17/17 Broncos: Playoffs: at Denver 42, Jacksonville 17, 12/27/97 Opponents: at New England 43. Denver 21, 11/2/14 Playoffs: vs. Seattle 43, Denver 8, 2/2/14

50 POINTS:

at Denver 51, Tennessee 28, 12/8/13 Broncos:

Has never happened Playoffs:

Oakland 59, at Denver 14, 10/24/10 Opponents: San Francisco 55, Denver 10, 1/28/90 Playoffs:

TWO-POINT CONVERSION:

Broncos: Trevor Siemian pass to Demaryius Thomas, vs. Indianapolis, 9/18/16 Playoffs: Peyton Manning pass to Bennie Fowler, vs. Carolina, 2/7/16 Opponents: Alex Amith pass to Demetrius Harris, vs. Kansas City, 11/27/16

Has never happened Playoffs:

THREE FIELD GOALS:

Brandon McManus, 3, at New Orleans, 11/13/16 Playoffs: Brandon McManus, 3, vs. Carolina, 2/7/16 Opponents: Stephen Gostkowski, 3, vs. New England, 12/18/16 Playoffs: Chris Boswell, 3, vs. Pittsburgh, 1/17/16

FOUR FIELD GOALS:

Brandon McManus, 4, vs. Indianapolis, 9/18/16 Brandon McManus, 5, vs. Pittsburgh, 1/17/16 Josh Lambo, 4, at San Diego, 10/13/16 Broncos: Playoffs: Opponents:

Plavoffs: Has never happened

FIVE FIELD GOALS:

Broncos: Connor Barth, 5, at San Diego, 12/14/14 Playoffs: Brandon McManus, 5, vs. Pittsburgh, 1/17/16 Cairo Santos, 5, vs. Kansas City, 11/15/15 Opponents:

. Playoffs: Has never happened

SIX FIELD GOALS:

Broncos: Has never happened Playoffs Has never happened

Jeff Wilkins, 6, at St. Louis, 9/10/06 Opponents:

Playoffs: Has never happened

PUNT RETURN FOR A TOUCHDOWN:

Broncos: Omar Bolden, 83 yds., at Indianapolis, 11/8/15 Playoffs: Trindon Holliday, 90 yds., vs. Baltimore, 1/12/13 Julian Edelman, 84 yds., at New England, 11/2/14 Opponents:

Playoffs: Has never happened

KICKOFF RETURN FOR A TOUCHDOWN:

Trindon Holliday, 105 yds., vs. Philadelphia, 9/29/13 Trindon Holliday, 104 yds., vs. Baltimore, 1/12/13 Broncos: Playoffs: Opponents: Tyreek Hill, 86 yds., vs. Kansas City, 11/27/16 Percy Harvin, 87 yds., vs. Seattle, 2/2/14 Playoffs:

INTERCEPTION RETURN FOR A TOUCHDOWN:

Aqib Talib, 103 yds., vs. Dallas, 9/17/17 Broncos:

Playoffs: Has never happened

Casey Hayward, 24 yds., vs. San Diego, 10/30/16 Opponents: Playoffs: Malcolm Smith, 69 yds., vs. Seattle, 2/2/14

FUMBLE RETURN FOR A TOUCHDOWN:

Broncos: Shane Ray, 15 yds., vs. Indianapolis, 9/18/16

Malik Jackson, recovered in end zone, vs. Carolina, 2/7/16 Keith McGill, 18 yds., vs. Oakland, 12/28/14 Playoffs:

Opponents:

Plavoffs: Has never happened

MISSED FIELD GOAL RETURN FOR A TOUCHDOWN:

Broncos: Has never happened Playoffs: Has never happened

Chris McAlister, 107 yds., at Baltimore, 9/30/02 Opponents:

Playoffs: Has never happened

BLOCKED PUNT:

Broncos: Steven Johnson, vs. Philadelphia, 9/29/13

Playoffs: Has never happened

Jamize Olawale, at Oakland, 12/29/13 Opponents: Playoffs: Blake Spence, vs. N.Y. Jets. 1/17/99

BLOCKED PUNT RETURN FOR A TOUCHDOWN:

Broncos: Steven Johnson, vs. Philadelphia, 9/29/13

Playoffs: Has never happened

Opponents: Alex Bannister, 9 yds., at Seattle, 10/14/01 Travis Davis, 29 yds., vs. Jacksonville, 12/27/97 Plavoffs:

BLOCKED FIELD GOAL:

Shelby Harris, vs. L.A. Chargers, 9/11/17 Broncos:

Plavoffs Has never happened

Julius Peppers, vs. Chicago, 12/11/11 Opponents:

Playoffs: Has never happened

BLOCKED FIELD GOAL RETURN FOR A TOUCHDOWN:

Louis Wright, 60 yds., vs. San Diego, 11/17/85 Broncos: Has never happened Playoffs:

Cornelius Bennett, 80 yds., at Buffalo, 9/30/90 Opponents:

Playoffs: Has never happened

MISSED POINT-AFTER-TOUCHDOWN ATTEMPT:

Broncos: Brandon McManus (Blocked by Margus Hunt), at Cincinnati, 9/25/16 Playoffs: Jason Elam (Blocked by Clyde Simmons), vs. Jacksonville, 1/4/97 Wil Lutz (Blocked by Justin Simmons), at New Orleans, 11/13/16 Opponents: Stephen Gostkowski (kick failed, wide right), vs. New England, 1/24/16 Playoffs:

SAFETY:

Broncos: Richard Rodgers tackled in the end zone by Malik Jackson, vs. Green Bay, 11/1/15 Tony Eason sacked in the end zone by Rulon Jones, vs. New England, 1/4/87 Playoffs:

Russell Okung tackled in the end zone, vs. Kansas City, 11/27/16 Opponents: Playoffs: Knowshon Moreno tackled in the end zone by C. Avril, vs. Seattle, 2/2/14

2017 DENVER BRONCOS NUMERICAL ROSTER

As of Sept. 19, 2017									2017	PART	ГІСІРАТ	TION
No. Name	Pos.	Ht.	Wt.	Age	Exp.	College	Hometown	How Acq.	GP	GS	DNP	INA
8 Brandon McManus	K	6-3	201	26	4	Temple	Lansdale, Pa.	T-'14	2	0	0	0
9 Riley Dixon	P	6-4	221	24	2	Syracuse	Blossvale, N.Y.	D7-'16	2	0	0	0
10 Emmanuel Sanders	WR	5-11	180	30	8	Southern Methodist	Bellville, Texas	UFA-'14	2	2	0	0
12 Paxton Lynch	QB	6-7	244	23	2	Memphis	San Antonio	D1-'16	0	0	0	1
13 Trevor Siemian	QB	6-3	220	25	3	Northwestern	Windermere, Fla.	D7a-'15	2	2	0	0
14 Cody Latimer	WR	6-2	215	24	4	Indiana	Dayton, Ohio	D2-'14	2	0	0	0
16 Bennie Fowler III	WR	6-1	212	26	3	Michigan State	Bloomfield, Mich.	CFA-'14	2	1	0	0
17 Brock Osweiler	QB	6-7	240	26	6	Arizona State	Kalispell, Mont.	D2b-'12	0	0	2	0
20 Jamal Carter	S	6-1	215	23	R	Miami	Naranja, Fla.	CFA-'17	2	0	0	0
21 Aqib Talib	CB	6-1	205	31	10	Kansas	Richardson, Texas	UFA-'14	2	2	0	0
22 C.J. Anderson	RB	5-8	224	26	5	California	Vallejo, Calif.	CFA-'13	2	2	0	0
23 Devontae Booker	RB	5-11	219	25	2	Utah	Sacramento, Calif.	D4-'16	0	0	0	2
25 Chris Harris Jr. 26 Darian Stewart	CB	5-10	199	28	6	Kansas	Bixby, Okla.	CFA-'11	2	2	0	0
	S CB	5-11 6-0	214 199	29 22	8 R	South Carolina	Huntsville, Ala.	UFA-'15	1	0	0	0
27 Brendan Langley 28 Jamaal Charles	RB	5-11	199	30	10	Lamar Texas	Marietta, Ga. Port Arthur, Texas	D3b-'17 FA-'17	2	0	0	0
29 Bradley Roby	CB	5-11	194	25	4	Ohio State	Suwanee, Ga.	D1-'14	2	2	0	0
31 Justin Simmons	S	6-2	202	23	2	Boston College	Manassas, Va.	D3-'16	2	2	0	0
32 Andy Janovich	FB	6-1	238	24	2	Nebraska	Gretna, Neb.	D6a-'16	2	1	0	0
33 De'Angelo Henderson	RB	5-7	208	24	R	Coastal Carolina	Summerville, S.C.	D6-'17	2	0	0	0
34 Will Parks	S	6-1	194	23	2	Arizona	Philadelphia	D6b-'16	2	0	0	0
37 Lorenzo Doss	СВ	5-11	187	23	3	Tulane	New Orleans	D5-'15	1	0	0	1
42 Casey Kreiter	LS	6-1	250	27	2	Iowa	DeWitt, Iowa	FA-'16	2	0	0	0
48 Shaquil Barrett	OLB	6-2	250	24	4	Colorado State	Baltimore, Md.	CFA-'14	2	2	0	0
50 Zaire Anderson	ILB	5-11	220	25	2	Nebraska	Philadelphia	CFA-'15	2	0	0	0
51 Todd Davis	ILB	6-1	230	25	4	Sacramento State	Lancaster, Calif.	W-'14	2	2	0	0
52 Corey Nelson	ILB	6-1	226	25	4	Oklahoma	Dallas	D7-'14	2	0	0	0
54 Brandon Marshall	ILB	6-1	250	28	6	Nevada	Las Vegas	FA-'13	2	2	0	0
57 DeMarcus Walker	DE	6-4	280	22	R	Florida State	Jacksonville, Fla.	D2-'17	2	0	0	0
58 Von Miller	OLB	6-3	250	28	7	Texas A&M	DeSoto, Texas	D1-'11	2	2	0	0
60 Connor McGovern	G/C	6-4	306	24	2	Missouri	Fargo, N.D.	D5-'16	2	0	0	0
61 Matt Paradis	С	6-3	300	27	3	Boise State	Council, Idaho	D6-'14	2	2	0	0
65 Ron Leary	G	6-3	320	28	6	Memphis	Baton Rouge, La.	UFA-'17	2	2	0	0
71 Donald Stephenson	Т	6-6	312	28	6	Oklahoma	Kansas City, Mo.	UFA-'16	2	0	0	0
72 Garett Bolles	T	6-5	297	25	R	Utah	Walnut Creek, Calif.	D1-'17	2	2	0	0
73 Allen Barbre	G	6-4	310	33	10	Missouri Southern	Neosho, Mo.	T-'17	2	0	0	0
75 Menelik Watson	Т	6-5	315	28	6	Florida State	Manchester, England	UFA-'17	2	2	0	0
76 Max Garcia	G	6-4	309	25	3	Florida	Norcross, Ga.	D4-'15	2	2	0	0
77 Billy Turner	G	6-5	310	25	4	North Dakota State	Shoreview, Minn.	W-'16	0	0	0	2
78 Ahytba Rubin	DL	6-2	310	31	10	Iowa State	Fort Belvoir, Va.	FA-'17	0	0	0	1
82 Jeff Heuerman	TE	6-5	255	24	3	Ohio State	Naples, Fla.	D3-'15	2	0	0	0
83 A.J. Derby	TE	6-5	255	25	3	Arkansas	Iowa City, Iowa	T-'16	2	0	0	0
84 Isaiah McKenzie	WR	5-8	173	22	R	Georgia	Miami	D5b-'17	2	0	0	0
85 Virgil Green	TE	6-5	255	29	7	Nevada	Tulare, Calif.	D7a-'11	2	2	0	0
87 Jordan Taylor	WR	6-5	210	25	2	Rice	Denison, Texas	CFA-'15	0	0	0	2
88 Demaryius Thomas	WR	6-3	229	29	8	Georgia Tech	Montrose, Ga.	D1a-'10	2	2	0	0
90 Kyle Peko	NT	6-1	305	24	2	Oregon State	La Habra, Calif.	CFA-'16	1	0	0	0
91 Kasim Edebali	OLB	6-2	253	28	4	Boston College	Hamburgh, Germany	UFA-'17	2	0	0	0
92 Zach Kerr 94 Domata Peko Sr.	DE NT	6-2 6-3	334 325	27 32	4 12	Delaware Michigan State	Virginia Beach, Va. Pago Pago, Amer. Samoa	UFA-'17 UFA-'17	0	0	0	2
95 Derek Wolfe	DE	6-5	285	27	6	Cincinnati	Lisbon, Ohio	D2a-'12	2	2	0	0
96 Shelby Harris	DE	6-2	290	26	3	Illinois State	Milwaukee, Wisc.	FA-'17	2	1	0	0
99 Adam Gotsis	DE	6-4	287	24	2	Georgia Tech	Melbourne, Australia	D2-'16	2	1	0	0
PRACTICE SQUAD	DL	0 4	207	2-7	-	Georgia recir	Weibourne, Australia	D2 10	-	-	U	U
15 Hunter Sharp	WR	5-11	198	23	1	Utah State	Palmdale, Calif.	FA-'16	0	0	0	0
30 Jonathan Williams	RB	6-0	223	23	2	Arkansas	Dallas, Texas	FA-'17	0	0	0	0
35 Dymonte Thomas	S	6-2	199	23	R	Michigan	Alliance, Ohio	CFA-'17	0	0	0	0
38 Marcus Rios	СВ	5-11	185	22	R	UCLA	Elk Grove, Calif.	CFA-'17	0	0	0	0
41 Jerrol Garcia-Williams	ILB	6-2	235	23	R	Hawaii	Las Vegas	CFA-'17	0	0	0	0
53 Deiontrez Mount	OLB	6-5	253	24	3	Louisville	Fort Walton Beach, Fla.	FA-'17	0	0	0	0
55 Dillon Day	C	6-4	299	25	1	Mississippi State	West Monroe, La.	CFA-'15	0	0	0	0
68 Elijah Wilkinson	T	6-6	329	22	R	Massachusetts	Dowington, Pa.	CFA-'17	0	0	0	0
86 Austin Traylor	TE	6-3	255	24	1	Wisconsin	Columbus, Ohio	FA-'16	0	0	0	0
98 Tyrique Jarrett	NT	6-3	335	23	R	Pittsburgh	Pittsburgh	CFA-'17	1	0	0	0
RESERVE/NFI	•			-				•				
6 Chad Kelly	QB	6-2	224	23	R	Mississippi	Buffalo, N.Y.	D7-'17	0	0	0	0
80 Jake Butt	TE	6-6	250	22	R	Michigan	Pickerington, Ohio	D5a-'17	0	0	0	0
RESERVE/INJURED		-					<u> </u>					
11 Carlos Henderson	WR	5-11	199	22	R	Louisiana Tech	New Orleans	D3a-'17	0	0	0	0
56 Shane Ray	OLB	6-3	245	24	3	Missouri	Shawnee Mission, Kan.	D1-'15	0	0	0	0
93 Jared Crick	DE	6-4	285	28	6	Nebraska	Cozad, Neb.	UFA-'16	0	0	0	1
97 Billy Winn	DE	6-4	300	28	5	Boise State	Las Vegas	FA-'16	0	0	0	0
						COACHING STAFF						

COACHING STAFF

Vance Joseph - Head Coach; Mike McCoy - Offensive Coordinator; Brock Olivo - Special Teams Coordinator; Joe Woods - Defensive Coordinator; Eric Studesville - Assistant Head Coach/Running Backs; Chris Beake - Defensive Assistant/Defensive Line; Geep Chryst - Tight Ends; Jeff Davidson - Offensive Line; Mike Eubanks - Assistant Strength and Conditioning; Chris Gould - Assistant Special Teams; Reggie Herring - Linebackers; Bill Kollar - Defensive Line; Klint Kubiak - Offensive Assistant/Quarterbacks; Anthony Lomando - Assistant Strength and Conditioning; Johnnie Lynn - Assistant Defensive Backs; Bill Musgrave - Quarterbacks; Fred Pagac - Outside Linebackers; Phil Rauscher - Assistant to Head Coach; Luke Richesson - Strength and Conditioning; Marcus Robertson - Defensive Backs; Cedric Smith - Assistant Strength and Conditioning; Chris Strausser - Assistant Offensive Line; Tyke Tolbert - Wide Receivers

2017 DENVER BRONCOS ALPHABETICAL ROSTER

As of Sept. 19, 2017									2017	7 PAR	TICIPA ⁻	TION
No. Name	Pos.	Ht.	Wt.	Age	Ехр.	College	Hometown	How Acq.	GP	GS	DNP	INA
22 Anderson, C.J.	RB	5-8	224	26	5	California	Vallejo, Calif.	CFA-'13	2	2	0	0
50 Anderson, Zaire	ILB	5-11	220	25	2	Nebraska	Philadelphia	CFA-'15	2	0	0	0
73 Barbre, Allen	G	6-4	310	33	10	Missouri Southern	Neosho, Mo.	T-'17	2	0	0	0
48 Barrett, Shaquil	OLB	6-2	250	24	4	Colorado State	Baltimore, Md.	CFA-'14	2	2	0	0
72 Bolles, Garett	T	6-5	297	25	R	Utah	Walnut Creek, Calif.	D1-'17	2	2	0	0
23 Booker, Devontae	RB S	5-11	219 215	25 23	2 R	Utah Miami	Sacramento, Calif.	D4-'16	0	0	0	2
20 Carter, Jamal 28 Charles, Jamaal	RB	6-1 5-11	199	30	10	Texas	Naranja, Fla. Port Arthur, Texas	CFA-'17 FA-'17	2	0	0	0
51 Davis, Todd	ILB	6-1	230	25	4	Sacramento State	Lancaster, Calif.	W-'14	2	2	0	0
83 Derby, A.J.	TE	6-5	255	25	3	Arkansas	Iowa City, Iowa	T-'16	2	0	0	0
9 Dixon, Riley	P	6-4	221	24	2	Syracuse	Blossvale, N.Y.	D7-'16	2	0	0	0
37 Doss, Lorenzo	СВ	5-11	187	23	3	Tulane	New Orleans	D5-'15	1	0	0	1
91 Edebali, Kasim	OLB	6-2	253	28	4	Boston College	Hamburgh, Germany	UFA-'17	2	0	0	0
16 Fowler III, Bennie	WR	6-1	212	26	3	Michigan State	Bloomfield, Mich.	CFA-'14	2	0	0	0
76 Garcia, Max	G	6-4	309	25	3	Florida	Norcross, Ga.	D4-'15	2	2	0	0
99 Gotsis, Adam	DE	6-4	287	24	2	Georgia Tech	Melbourne, Australia	D2-'16	2	1	0	0
85 Green, Virgil	TE	6-5	255	29	7	Nevada	Tulare, Calif.	D7a-'11	2	2	0	0
25 Harris Jr., Chris	CB	5-10	199	28	6	Kansas	Bixby, Okla.	CFA-'11	2	2	0	0
96 Harris, Shelby	DE	6-2	290	26	3	Illinois State	Milwaukee, Wisc.	FA-'17	2	1	0	0
33 Henderson, De'Angelo	RB TE	5-7 6-5	208	24	R 3	Coastal Carolina	Summerville, S.C.	D6-'17	2	0	0	0
82 Heuerman, Jeff 32 Janovich, Andy	TE FB	6-5 6-1	255 238	24 24	2	Ohio State Nebraska	Naples, Fla. Gretna, Neb.	D3-'15 D6a-'16	2	1	0	0
92 Kerr, Zach	DE	6-2	334	27	4	Delaware	Virginia Beach, Va.	UFA-'17	0	0	0	2
42 Kreiter, Casey	LS	6-1	250	27	2	lowa	DeWitt, Iowa	FA-'16	2	0	0	0
27 Langley, Brendan	СВ	6-0	199	22	R	Lamar	Marietta, Ga.	D3b-'17	1	0	0	1
14 Latimer, Cody	WR	6-2	215	24	4	Indiana	Dayton, Ohio	D2-'14	2	0	0	0
65 Leary, Ron	G	6-3	320	28	6	Memphis	Baton Rouge, La.	UFA-'17	2	2	0	0
12 Lynch, Paxton	QB	6-7	244	23	2	Memphis	San Antonio	D1-'16	0	0	0	2
54 Marshall, Brandon	ILB	6-1	250	28	6	Nevada	Las Vegas	FA-'13	2	2	0	0
60 McGovern, Connor	G/C	6-4	306	24	2	Missouri	Fargo, N.D.	D5-'16	2	0	0	0
84 McKenzie, Isaiah	WR	5-8	173	22	R	Georgia	Miami	D5b-'17	2	0	0	0
8 McManus, Brandon	K	6-3	201	26	4	Temple	Lansdale, Pa.	T-'14	2	0	0	0
58 Miller, Von	OLB	6-3	250	28	7	Texas A&M	DeSoto, Texas	D1-'11	2	2	0	0
52 Nelson, Corey	ILB	6-1	226	25	4	Oklahoma	Dallas	D7-'14	2	0	0	0
17 Osweiler, Brock	QB	6-7	240	26	6	Arizona State	Kalispell, Mont.	D2b-'12	0	0	2	0
61 Paradis, Matt 34 Parks, Will	C S	6-3 6-1	300 194	27 23	3	Boise State Arizona	Council, Idaho Philadelphia	D6-'14 D6b-'16	2	0	0	0
94 Peko Sr., Domata	NT	6-3	325	32	12	Michigan State	Pago Pago, Amer. Samoa	UFA-'17	2	2	0	0
90 Peko, Kyle	NT	6-1	305	24	2	Oregon State	La Habra, Calif.	CFA-'16	1	0	0	0
29 Roby, Bradley	СВ	5-11	194	25	4	Ohio State	Suwanee, Ga.	D1-'14	2	2	0	0
78 Rubin, Ahytba	DL	6-2	310	31	10	Iowa State	Fort Belvoir, Va.	FA-'17	0	0	0	1
10 Sanders, Emmanuel	WR	5-11	180	30	8	Southern Methodist	Bellville, Texas	UFA-'14	2	2	0	0
13 Siemian, Trevor	QB	6-3	220	25	3	Northwestern	Windermere, Fla.	D7a-'15	2	2	0	0
31 Simmons, Justin	S	6-2	202	23	2	Boston College	Manassas, Va.	D3-'16	2	2	0	0
71 Stephenson, Donald	T	6-6	312	28	6	Oklahoma	Kansas City, Mo.	UFA-'16	2	0	0	0
26 Stewart, Darian	S	5-11	214	29	8	South Carolina	Huntsville, Ala.	UFA-'15	2	2	0	0
21 Talib, Aqib	CB	6-1	205	31	10	Kansas	Richardson, Texas	UFA-'14	2	2	0	0
87 Taylor, Jordan	WR	6-5	210	25	2	Rice	Denison, Texas	CFA-'15	1	0	0	1
88 Thomas, Demaryius	WR	6-3	229	29	8	Georgia Tech	Montrose, Ga.	D1a-'10	2	2	0	0
77 Turner, Billy	G DE	6-5 6-4	310	25 22	4 R	North Dakota State Florida State	Shoreview, Minn. Jacksonville, Fla.	W-'16 D2-'17	0	0	0	2
57 Walker, DeMarcus 75 Watson, Menelik	T	6-4	280 315	28	к 6	Florida State Florida State	Manchester, England	D2-'17 UFA-'17	2	2	0	0
95 Wolfe, Derek	DE	6-5	285	27	6	Cincinnati	Lisbon, Ohio	D2a-'12	2	2	0	0
PRACTICE SQUAD		5 5	_00		-		, 50		_	_		
15 Sharp, Hunter	WR	5-11	198	23	1	Utah State	Palmdale, Calif.	FA-'16	0	0	0	0
30 Williams, Jonathan	RB	6-0	223	23	2	Arkansas	Dallas, Texas	FA-'17	0	0	0	0
35 Thomas, Dymonte	S	6-2	199	23	R	Michigan	Alliance, Ohio	CFA-'17	0	0	0	0
38 Rios, Marcus	СВ	5-11	185	22	R	UCLA	Elk Grove, Calif.	CFA-'17	0	0	0	0
41 Garcia-Williams, Jerrol	ILB	6-2	235	23	R	Hawaii	Las Vegas	CFA-'17	0	0	0	0
98 Jarrett, Tyrique	NT	6-3	335	23	R	Pittsburgh	Pittsburgh	CFA-'17	1	0	0	0
53 Mount, Deiontrez	OLB	6-5	253	24	3	Louisville	Fort Walton Beach, Fla.	FA-'17	0	0	0	0
55 Day, Dillon	C	6-4	299	25	1	Mississippi State	West Monroe, La.	CFA-'15	0	0	0	0
68 Wilkinson, Elijah	T	6-6	329	22	R	Massachusetts	Dowington, Pa.	CFA-'17	0	0	0	0
86 Traylor, Austin	TE	6-3	255	24	1	Wisconsin	Columbus, Ohio	FA-'16	0	0	0	0
RESERVE/NFI	TF	6.5	250	22	P	Michigan	Dickorington Oh!-	DE2 117	0	0	0	0
80 Butt, Jake 6 Kelly, Chad	TE QB	6-6 6-2	250 224	22 23	R R	Michigan Mississippi	Pickerington, Ohio Buffalo, N.Y.	D5a-'17	0	0	0	0
RESERVE/INJURED	ЦB	0-2	224	23	n	ıvııssıssıhhı	bullalo, N. I.	D7-'17	U	0	U	U
93 Crick, Jared	DE	6-4	285	28	6	Nebraska	Cozad, Neb.	UFA-'16	0	0	0	1
11 Henderson, Carlos	WR	5-11	199	22	R	Louisiana Tech	New Orleans	D3a-'17	0	0	0	0
56 Ray, Shane	OLB	6-3	245	24	3	Missouri	Shawnee Mission, Kan.	D1-'15	0	0	0	0
97 Winn, Billy	DE	6-4	300	28	5	Boise State	Las Vegas	FA-'16	0	0	0	0
						COACHING STAFF						

COACHING STAFF

Vance Joseph - Head Coach; Mike McCoy - Offensive Coordinator; Brock Olivo - Special Teams Coordinator; Joe Woods - Defensive Coordinator; Eric Studesville - Assistant Head Coach/Running Backs; Chris Beake - Defensive Assistant/Defensive Line; Geep Chryst - Tight Ends; Jeff Davidson - Offensive Line; Mike Eubanks - Assistant Strength and Conditioning; Chris Gould - Assistant Special Teams; Reggie Herring - Linebackers; Bill Kollar - Defensive Line; Klint Kubiak - Offensive Assistant/Quarterbacks; Anthony Lomando - Assistant Strength and Conditioning; Johnnie Lynn - Assistant Defensive Backs; Bill Musgrave - Quarterbacks; Fred Pagac - Outside Linebackers; Phil Rauscher - Assistant to Head Coach; Luke Richesson - Strength and Conditioning; Marcus Robertson - Defensive Backs; Cedric Smith - Assistant Strength and Conditioning; Chris Strausser - Assistant Offensive Line; Tyke Tolbert - Wide Receivers

2017 DENVER BRONCOS POSITION-BY-POSITION ROSTER

DEFENSE

As of Sept. 19, 2017

$\overline{}$		_	N.I	c	г
u	г		IV	3	С

QUARTERBACKS (3)							DEFENSIVE LINE (7)						
No. Name	Pos.	Ht.	Wt.	Age	Exp.	College	No. Name	Pos.	Ht.	Wt.	Age	Exp.	College
12 Lynch, Paxton	QB	6-7	245	23	2	Memphis	99 Gotsis, Adam	DE	6-5	282	24	2	Georgia Tech
17 Osweiler, Brock	QB	6-7	240	26	6	Arizona State	97 Harris, Shelby	DE	6-2	290	26	3	Illinois State
13 Siemian, Trevor	QB	6-3	220	25	3	Northwestern	92 Kerr, Zach	DE	6-2	334	27	4	Delaware
							90 Peko, Kyle	NT	6-1	305	24	2	Oregon State
RUNNING BACKS (5)							94 Peko Sr., Domata	NT	6-3	325	32	12	Michigan State
No. Name	Pos.	Ht.	Wt.	Age	Exp.	College	78 Rubin, Ahytba	DL	6-2	310	31	10	Iowa State
22 Anderson, C.J.	RB	5-8	224	26	5	California	95 Wolfe, Derek	DE	6-5	285	27	6	Cincinnati
23 Booker, Devontae	RB	5-11	212	25	2	Utah							
28 Charles, Jamaal	RB	5-11	199	30	10	Texas	LINEBACKERS (8)						
33 Henderson, De'Angelo	RB	5-7	208	24	R	Coastal Carolina	No. Name	Pos.	Ht.	Wt.	Age	Ехр.	College
32 Janovich, Andy	FB	6-1	238	24	2	Nebraska	50 Anderson, Zaire	ILB	5-11	220	25	2	Nebraska
							48 Barrett, Shaquil	OLB	6-2	250	24	4	Colorado State
WIDE RECEIVERS (6)							51 Davis, Todd	ILB	6-1	230	25	4	Sacramento State
No. Name	Pos.	Ht.	Wt.	Age	Exp.	College	91 Edebali, Kasim	OLB	6-2	253	28	4	Boston College
16 Fowler III, Bennie	WR	6-1	212	26	3	Michigan State	54 Marshall, Brandon	ILB	6-1	250	28	6	Nevada
14 Latimer, Cody	WR	6-2	215	24	4	Indiana	58 Miller, Von	OLB	6-4	250	28	7	Texas A&M
84 McKenzie, Isaiah	WR	5-8	173	22	R	Georgia	52 Nelson, Corey	ILB	6-5	226	25	4	Oklahoma
10 Sanders, Emmanuel	WR	5-11	180	30	8	Southern Methodist	57 Walker, DeMarcus	OLB	6-4	280	22	R	Florida State
87 Taylor, Jordan	WR	6-5	210	25	2	Rice							
88 Thomas, Demaryius	WR	6-3	229	29	8	Georgia Tech	DEFENSIVE BACKS (9)						
							No. Name	Pos.	Ht.	Wt.	Age	Ехр.	College
TIGHT ENDS (3)							20 Carter, Jamal	S	6-1	215	23	R	Miami
No. Name	Pos.	Ht.	Wt.	Age	Ехр.	College	37 Doss, Lorenzo	СВ	5-11	187	23	3	Tulane
83 Derby, A.J.	TE	6-5	255	25	3	Arkansas	25 Harris Jr., Chris	СВ	5-10	199	28	6	Kansas
85 Green, Virgil	TE	6-5	255	29	7	Nevada	27 Langley, Brendan	СВ	6-0	199	22	R	Lamar
82 Heuerman, Jeff	TE	6-5	255	24	3	Ohio State	34 Parks, Will	S	6-1	194	23	2	Arizona
							29 Roby, Bradley	СВ	5-11	194	25	4	Ohio State
OFFENSIVE LINEMEN (9)							31 Simmons, Justin	S	6-2	202	23	2	Boston College
No. Name	Pos.	Ht.	Wt.	Age	Ехр.	College	26 Stewart, Darian	S	5-11	214	29	8	South Carolina
73 Barbre, Allen	G	6-4	310	33	10	Missouri Southern	21 Talib, Aqib	СВ	6-1	205	31	10	Kansas
72 Bolles, Garett	Т	6-5	297	25	R	Utah							
76 Garcia, Max	G	6-4	309	24	3	Florida	SPECIALISTS (3)						
65 Leary, Ron	G	6-3	320	28	6	Memphis	No. Name	Pos.	Ht.	Wt.	Age	Ехр.	College
60 McGovern, Connor	G/C	6-4	306	24	2	Missouri	9 Dixon, Riley	Р	6-5	207	24	2	Syracuse
61 Paradis, Matt	C	6-3	300	28	3	Boise State	42 Kreiter, Casey	LS	6-1	250	27	2	lowa
71 Stephenson, Donald	Т	6-6	312	26	6	Oklahoma	8 McManus, Brandon	K	6-3	201	26	4	Temple
77 Turner, Billy	G	6-5	310	29	4	North Dakota State							•
75 Watson, Menelik	Т	6-5	315	28	5	Florida State							

POSITION-BY-POSITION BREAKDOWN

Position	No.	Position	No.
Quarterbacks	3	Defensive Linemen	7
Running Backs	4	Defensive Ends	5
Wide Receivers	6	Nose Tackles	2
Tight Ends/Fullbacks	4	Linebackers	8
Offensive Linemen	9	Inside Linebackers	4
Centers	1.5	Outside Linebackers	4
Guards	4.5	Defensive Backs	9
Tackles	3	Cornerbacks	5
		Safeties	4

2017 DENVER BRONCOS DEPTH CHART

As of Sept. 19, 2017

				N I	C	г
U	г	г	ᆮ	IV	3	ᆮ

WR	88	Demaryius Thomas	16	Bennie Fowler III	87	Jordan Taylor
LT	<u>72</u>	Garett Bolles	71	Donald Stephenson		
LG	76	Max Garcia -or-	73	Allen Barbre		
С	61	Matt Paradis	60	Connor McGovern		
RG	65	Ron Leary	77	Billy Turner		
RT	75	Menelik Watson	71	Donald Stephenson		
TE	85	Virgil Green	82	Jeff Heuerman	83	A.J. Derby
WR	10	Emmanuel Sanders	14	Cody Latimer	<u>84</u>	<u>Isaiah McKenzie</u>
RB	22	C.J. Anderson	28	Jamaal Charles	23	[Devontae Booker]
					<u>33</u>	De'Angelo Henderson
QB	13	Trevor Siemian	12	[Paxton Lynch]	17	Brock Osweiler
FB	32	Andy Janovich				
DEFENCE						

DEFENSE

DE	95	Derek Wolfe	92	Zach Kerr	96	Shelby Harris
NT	94	Domata Peko Sr.	90	Kyle Peko		
DE	99	Adam Gotsis	78	Ahtyba Rubin		
SLB	48	Shaquil Barrett	91	Kasim Edebali		
WLB	58	Von Miller	<u>57</u>	DeMarcus Walker		
ILB	51	Todd Davis	50	Zaire Anderson		
ILB	54	Brandon Marshall	52	Corey Nelson		
LCB	21	Aqib Talib	29	Bradley Roby		
RCB	25	Chris Harris Jr.	<u>27</u>	Brendan Langley	37	Lorenzo Doss
SS	31	Justin Simmons	<u>20</u>	Jamal Carter		
FS	26	Darian Stewart	34	Will Parks		

SPECIAL TEAMS

PK	8	Brandon McManus		
КО	8	Brandon McManus		
Р	9	Riley Dixon		
Н	9	Riley Dixon		
LS	42	Casey Kreiter		
KR	14	Cody Latimer	<u>27</u>	Brendan Langley
PR	84	Isaiah McKenzie	<u>27</u>	Brendan Langley

Rookies Underlined; [Denotes Injured / PUP / NFI]

PRONUNCIATION GUIDE

Zaire Anderson (zye-AIR)
Allen Barbre (Barber)

Garett Bolles (BOWLS)

Kasim Edebali (Kas-SIM Ed-a-BAHL-ee)

Adam Gotsis (Got-sis)

Jeff **Heuerman** (higherman)

Matt Paradis (PARE-uh-diss)

Domata Peko Sr. (Doh-MUH-tah Peck-OH)

Ahtbya Rubin (ah-TAH-buh)
Trevor Siemian (sim-EE-in)

Aqib Talib (UH-keeb TUH-leeb)

Demaryius Thomas (duh-MARE-ee-us)

2017 DENVER BRONCOS ROSTER BY EXPERIENCE

As of Sept. 19, 2017								
No. Name	Pos.	Ht.	Wt.	Age	Exp.	•	Hometown	How Acq.
94 Domata Peko Sr.	NT	6-3	325	32	12	12 (1) Michigan State	Pago Pago, Amer. Samoa	UFA-'17
34 Domata Feko 31.	INI	0-3	323	32	12	10 (4)	rago rago, Amer. Samoa	UFA- 17
21 Agib Talib	СВ	6-1	205	31	10	Kansas	Richardson, Texas	UFA-'14
28 Jamaal Charles	RB	5-11	199	30	10	Texas	Port Arthur, Texas	FA-'17
73 Allen Barbre	G	6-4	310	33	10	Missouri Southern	Neosho, Mo.	T-'17
78 Ahtyba Rubin	DL	6-2	310	31	10	Iowa State	Fort Belvoir, Va.	FA-'17
						8 (3)		
10 Emmanuel Sanders	WR	5-11	180	30	8	Southern Methodist	Bellville, Texas	UFA-'14
26 Darian Stewart	S	5-11	214	29	8	South Carolina	Huntsville, Ala.	UFA-'15
88 Demaryius Thomas	WR	6-3	229	29	8	Georgia Tech	Montrose, Ga.	D1a-'10
						7 (2)		
58 Von Miller	OLB	6-3	250	28	7	Texas A&M	DeSoto, Texas	D1-'11
85 Virgil Green	TE	6-5	255	29	7	Nevada	Tulare, Calif.	D7a-'11
						6 (7)		
17 Brock Osweiler	QB	6-7	240	26	6	Arizona State	Kalispell, Mont.	D2b-'12
25 Chris Harris Jr.	СВ	5-10	199	28	6	Kansas	Bixby, Okla.	CFA-'11
54 Brandon Marshall	ILB	6-1	250	28	6	Nevada	Las Vegas	FA-'13
65 Ron Leary	G	6-3	320	28	6	Memphis	Baton Rouge, La.	UFA-'17
71 Donald Stephenson 75 Menelik Watson	T T	6-6 6-5	312 315	28 28	6 6	Oklahoma Florida State	Kansas City, Mo.	UFA-'16 UFA-'17
95 Derek Wolfe	DE	6-5	285	26 27	6	Cincinnati	Manchester, England Lisbon, Ohio	D2a-'12
33 Derek Wone	DL	0 3	203	۷,	Ü	5 (1)	Lisbon, Onio	D24 12
22 C.J. Anderson	RB	5-8	224	26	5	California	Vallejo, Calif.	CFA-'13
22 6.3.7410613011	N.D	3 0			3	4 (9)	vanejo, cam.	CITY 15
8 Brandon McManus	K	6-3	201	26	4	Temple	Lansdale, Pa.	T-'14
14 Cody Latimer	WR	6-2	215	24	4	Indiana	Dayton, Ohio	D2-'14
29 Bradley Roby	СВ	5-11	194	25	4	Ohio State	Suwanee, Ga.	D1-'14
48 Shaquil Barrett	OLB	6-2	250	24	4	Colorado State	Baltimore, Md.	CFA-'14
51 Todd Davis	ILB	6-1	230	25	4	Sacramento State	Lancaster, Calif.	W-'14
52 Corey Nelson	ILB	6-1	226	25	4	Oklahoma	Dallas	D7-'14
77 Billy Turner	G	6-5	310	25	4	North Dakota State	Shoreview, Minn.	W-'16
91 Kasim Edebali	OLB	6-2	253	28	4	Boston College	Hamburgh, Germany	UFA-'17
92 Zach Kerr	DE	6-2	334	27	4	Delaware	Virginia Beach, Va.	UFA-'17
12 Traver Ciamian	OD	<i>c</i> 2	220	25	2	3 (8)	Windows Cla	D76 11F
13 Trevor Siemian 16 Bennie Fowler III	QB WR	6-3 6-1	220 212	25 26	3 3	Northwestern Michigan State	Windermere, Fla. Bloomfield, Mich.	D7a-'15 CFA-'14
37 Lorenzo Doss	CB	5-11	187	23	3	Tulane	New Orleans	D5-'15
61 Matt Paradis	C	6-3	300	27	3	Boise State	Council, Idaho	D6-'14
76 Max Garcia	G	6-4	309	25	3	Florida	Norcross, Ga.	D4-'15
82 Jeff Heuerman	TE	6-5	255	24	3	Ohio State	Naples, Fla.	D3-'15
83 A.J. Derby	TE	6-5	255	25	3	Arkansas	Iowa City, Iowa	T-'16
96 Shelby Harris	DE	6-2	290	26	3	Illinois State	Milwaukee, Wisc.	FA-'17
						2 (12)		
9 Riley Dixon	P	6-4	221	24	2	Syracuse	Blossvale, N.Y.	D7-'16
12 Paxton Lynch	QB	6-7	244	23	2	Memphis	San Antonio Sacramento, Calif.	D1-'16
23 Devontae Booker 31 Justin Simmons	RB S	5-11 6-2	219 202	25 23	2 2	Utah Boston College	Manassas, Va.	D4-'16 D3-'16
32 Andy Janovich	FB	6-1	238	24	2	Nebraska	Gretna, Neb.	D6a-'16
34 Will Parks	S	6-1	194	23	2	Arizona	Philadelphia	D6b-'16
42 Casey Kreiter	LS	6-1	250	27	2	lowa	DeWitt, Iowa	FA-'16
50 Zaire Anderson	ILB	5-11	220	25	2	Nebraska	Philadelphia	CFA-'15
60 Connor McGovern	G/C	6-4	306	24	2	Missouri	Fargo, N.D.	D5-'16
87 Jordan Taylor	WR	6-5	210	25	2	Rice	Denison, Texas	CFA-'15
90 Kyle Peko	NT	6-1	305	24	2	Oregon State	La Habra, Calif.	CFA-'16
99 Adam Gotsis	DE	6-4	287	24	2	Georgia Tech	Melbourne, Australia	D2-'16
	_	_			_	R (6)		
20 Jamal Carter	S	6-1	215	23	R	Miami	Naranja, Fla.	CFA-'17
27 Brendan Langely	CB	6-0	199	22	R	Lamar Coastal Carolina	Marietta, Ga.	D3b-'17
33 De'Angelo Henderson 57 DeMarcus Walker	RB OLB	5-7 6-4	208 280	24 22	R R	Coastal Carolina Florida State	Summerville, S.C. Jacksonville, Fla.	D6-'17 D2-'17
72 Garett Bolles	T	6-5	297	25	R	Utah	Walnut Creek, Calif.	D2- 17 D1-'17
84 Isaiah McKenzie	WR	5-8	173	22	R	Georgia	Miami	D5b-'17
-		-	-			-		

HOW THE 2017 BRONCOS WERE BUILT

As of Sept. 19, 2017

2010 WR Demaryius Thomas (Rd. 1a) 2011 TE Virgil Green (Rd. 7a) CB Chris Harris Jr. (CFA) OLB Von Miller (Rd. 1) 2012 DE Derek Wolfe (Rd. 2a) 2013 RB C.J. Anderson (CFA) ULB Brandon Marshall 2014 OLB Shaquil Barrett (CFA) WR Emmanuel Sanders (UFA-Pit.) UR Bennie Fowler III (CFA) WR Cody Latimer (Rd. 2) ILB Corey Nelson (Rd. 7) C Matt Paradis (Rd. 6) CB Bradley Roby (Rd. 1) 2015 ILB Zaire Anderson (CFA) S Darian Stewart (UFA-Bal.) CB Lorenzo Doss (Rd. 5) G/C Max Garcia (Rd. 4) TE Jeff Heuerman (Rd. 3) OLB Shane Ray (Rd. 1) QB Trevor Siemian (Rd. 7a)	
CB Chris Harris Jr. (CFA) OLB Von Miller (Rd. 1) 2012 DE Derek Wolfe (Rd. 2a) 2013 RB C.J. Anderson (CFA) UR Shaquil Barrett (CFA) WR Emmanuel Sanders (UFA-Pit.) WR Bennie Fowler III (CFA) WR Cody Latimer (Rd. 2) ILB Corey Nelson (Rd. 7) C Matt Paradis (Rd. 6) CB Bradley Roby (Rd. 1) 2015 ILB Zaire Anderson (CFA) S Darian Stewart (UFA-Bal.) CB Lorenzo Doss (Rd. 4) TE Jeff Heuerman (Rd. 3) OLB Shane Ray (Rd. 1)	
OLB Von Miller (Rd. 1) 2012 DE Derek Wolfe (Rd. 2a) 2013 RB C.J. Anderson (CFA) ILB Brandon Marshall 2014 OLB Shaquil Barrett (CFA) WR Emmanuel Sanders (UFA-Pit.) LB Todd Davis (WAR Bennie Fowler III (CFA) CB Aqib Talib (UFA-N.E.) K Brandon McMark (WR Cody Latimer (Rd. 2) ILB Corey Nelson (Rd. 7) C Matt Paradis (Rd. 6) CB Bradley Roby (Rd. 1) 2015 ILB Zaire Anderson (CFA) S Darian Stewart (UFA-Bal.) CB Lorenzo Doss (Rd. 5) G/C Max Garcia (Rd. 4) TE Jeff Heuerman (Rd. 3) OLB Shane Ray (Rd. 1)	
2012 DE Derek Wolfe (Rd. 2a) 2013 RB C.J. Anderson (CFA) ILB Brandon Marshall 2014 OLB Shaquil Barrett (CFA) WR Emmanuel Sanders (UFA-Pit.) WR Bennie Fowler III (CFA) WR Cody Latimer (Rd. 2) ILB Corey Nelson (Rd. 7) C Matt Paradis (Rd. 6) CB Bradley Roby (Rd. 1) 2015 ILB Zaire Anderson (CFA) CB Lorenzo Doss (Rd. 5) G/C Max Garcia (Rd. 4) TE Jeff Heuerman (Rd. 3) OLB Shane Ray (Rd. 1)	
2013 RB C.J. Anderson (CFA) 2014 OLB Shaquil Barrett (CFA) WR Emmanuel Sanders (UFA-Pit.) WR Bennie Fowler III (CFA) WR Cody Latimer (Rd. 2) ILB Corey Nelson (Rd. 7) C Matt Paradis (Rd. 6) CB Bradley Roby (Rd. 1) 2015 ILB Zaire Anderson (CFA) S Darian Stewart (UFA-Bal.) CB Lorenzo Doss (Rd. 5) G/C Max Garcia (Rd. 4) TE Jeff Heuerman (Rd. 3) OLB Shane Ray (Rd. 1)	
OLB Shaquil Barrett (CFA) WR Emmanuel Sanders (UFA-Pit.) WR Bennie Fowler III (CFA) WR Cody Latimer (Rd. 2) ILB Corey Nelson (Rd. 7) C Matt Paradis (Rd. 6) CB Bradley Roby (Rd. 1) OLB Zaire Anderson (CFA) S Darian Stewart (UFA-Bal.) CB Lorenzo Doss (Rd. 5) G/C Max Garcia (Rd. 4) TE Jeff Heuerman (Rd. 3) OLB Shane Ray (Rd. 1)	
WR Bennie Fowler III (CFA) WR Cody Latimer (Rd. 2) ILB Corey Nelson (Rd. 7) C Matt Paradis (Rd. 6) CB Bradley Roby (Rd. 1) 2015 ILB Zaire Anderson (CFA) CB Lorenzo Doss (Rd. 5) G/C Max Garcia (Rd. 4) TE Jeff Heuerman (Rd. 3) OLB Shane Ray (Rd. 1)	
WR Cody Latimer (Rd. 2) ILB Corey Nelson (Rd. 7) C Matt Paradis (Rd. 6) CB Bradley Roby (Rd. 1) 2015 ILB Zaire Anderson (CFA) CB Lorenzo Doss (Rd. 5) G/C Max Garcia (Rd. 4) TE Jeff Heuerman (Rd. 3) OLB Shane Ray (Rd. 1)	V-N.O.)
ILB Corey Nelson (Rd. 7) C Matt Paradis (Rd. 6) CB Bradley Roby (Rd. 1) 2015 ILB Zaire Anderson (CFA) CB Lorenzo Doss (Rd. 5) G/C Max Garcia (Rd. 4) TE Jeff Heuerman (Rd. 3) OLB Shane Ray (Rd. 1)	anus (T-NYG)
C Matt Paradis (Rd. 6) CB Bradley Roby (Rd. 1) 2015 ILB Zaire Anderson (CFA) CB Lorenzo Doss (Rd. 5) G/C Max Garcia (Rd. 4) TE Jeff Heuerman (Rd. 3) OLB Shane Ray (Rd. 1)	
CB Bradley Roby (Rd. 1) 2015 ILB Zaire Anderson (CFA) S Darian Stewart (UFA-Bal.) CB Lorenzo Doss (Rd. 5) G/C Max Garcia (Rd. 4) TE Jeff Heuerman (Rd. 3) OLB Shane Ray (Rd. 1)	
2015 ILB Zaire Anderson (CFA) S Darian Stewart (UFA-Bal.) CB Lorenzo Doss (Rd. 5) G/C Max Garcia (Rd. 4) TE Jeff Heuerman (Rd. 3) OLB Shane Ray (Rd. 1)	
CB Lorenzo Doss (Rd. 5) G/C Max Garcia (Rd. 4) TE Jeff Heuerman (Rd. 3) OLB Shane Ray (Rd. 1)	
G/C Max Garcia (Rd. 4) TE Jeff Heuerman (Rd. 3) OLB Shane Ray (Rd. 1)	
TE Jeff Heuerman (Rd. 3) OLB Shane Ray (Rd. 1)	
OLB Shane Ray (Rd. 1)	
OR Trayor Sigmian (Pd. 7a)	
QD HEVOL SICILIAN (Na. 7a)	
WR Jordan Taylor (CFA)	
2016 RB Devonte Booker (Rd. 4) DE Jared Crick (UFA- Hou.) TE A.J. Derby (T-I	N.E.)
P Riley Dixon (Rd. 7) LS Casey Kreiter G Billy Turner (W	/-Bal.)
DE Adam Gotsis (Rd. 2) T Donald Stephenson (UFA- K.C.)	
FB Andy Janovich (Rd. 6a) DE Billy Winn	
QB Paxton Lynch (Rd. 1)	
G Connor McGovern (Rd. 5)	
S Will Parks (Rd. 6b)	
NT Kyle Peko (CFA)	
S Justin Simmons (Rd. 3)	
2017 T Garett Bolles (Rd. 1) RB Jamaal Charles G Allen Barbre (T	Γ- Phi.)
TE Jake Butt (Rd. 5a) OLB Kasim Edebali (UFA- N.O.)	
S Jamal Carter (CFA) DE Shelby Harris	
WR Carlos Henderson (Rd. 3a) DE Zach Kerr (UFA- Ind.)	
RB De'Angelo Henderson (Rd. 6) G Ron Leary (UFA- Dal.)	
QB Chad Kelly (Rd. 7) QB Brock Osweiler	
CB Brendan Langley (Rd. 3b) NT Domata Peko Sr. (UFA- Cin.)	
WR Isaiah McKenzie (Rd. 5b) Ahtyba Rubin	
OLB DeMarcus Walker (Rd. 2) T Menelik Watson (UFA- Oak.)	
Italics denote players not on team's active roster	

DENVER BRONCOS 2016-17 TRANSACTIONS — by date/by player (Updated Sept. 19, 2017)

			(Opadiod Copi. 10, 2011)		
BY DATE			Waived WR Mose Frazier	5/4/17	Waived DL Iosia Iosia
8/29/16	Released S Brandian Ross	10/25/16	Acquired TE A.J. Derby via trade from N.E.		Waived WR Mekale McKay
	Waived TE Manasseh Garner		Released S Shiloh Keo		Waived LS Jeff Overbaugh
	Waived G Mathu Gibson	10/29/16	Signed RB Juwan Thompson off practice squad	5/8/17	Signed WR Isaiah McKenzie (draft choice)
	Waived S Antonio Glover		Placed RB C.J. Anderson on injure reserve	5/10/17	Signed RB De'Angelo Henderson (draft choice)
	Waived DE Calvin Heurtelou	11/2/16	Signed RB Terrell Watson to practice squad		Signed QB Chad Kelly (draft choice)
	Waived T Cameron Jefferson	11/5/16	Signed Taurean Nixon off practice squad		Waived C James Ferentz
	Waived NT David Moala		Released TE John Phillips	5/11/17	Signed C Erik Austell (CFA)
	Waived WR Durron Neal	11/9/16	Signed S Ryan Murphy to practice squad		Signed LB Josh Banderas (CFA)
	Waived WR DeVier Posey	11/21/16	Signed WR Marlon Brown		Signed S Dante Barnett (CFA)
	Waived ILB Darnell Sankey		Waived CB Taurean Nixon		Signed S Jamal Carter (CFA)
	Waived ILB Frank Shannon		Waived S Ryan Murphy		Signed OLB Ken Ekanem (CFA)
8/30/16	Placed TE Garrett Graham on injured reserve		Signed CB Taurean Nixon to practice squad		Signed ILB Jerrol Garcia-Williams (CFA)
	Released P Britton Colquitt	11/25/16	Signed LS Thomas Gafford		Signed OLB Deon Hollins (CFA)
	Waived WR Bralon Addison		Waived NT Darius Kilgo		Signed G Cameron Hunt (CFA)
	Waived T Kyle Roberts	12/2/16	Signed WR Kalif Raymond to active roster		Signed NT Tyrique Jarrett (CFA)
9/3/16	Signed QB Austin Davis		Placed FB Andy Janovich on injured reserve		Signed WR Anthony Nash (CFA)
	Designated S Shiloh Keo as reserved/suspended	12/5/16	Claimed RB Justin Forsett off waivers		Signed CB Dontrell Nelson (CFA)
	Released DL Henry Melton	40/0/40	Placed RB Kapri Bibbs on injured reserve		Signed CB Marcus Rios (CFA)
	Released RB Ronnie Hillman	12/8/16	Signed DL Travis Raciti to practice squad		Signed QB Kyle Sloter (CFA)
	Released QB Mark Sanchez	12/10/16	Signed LB Quentin Gause to active roster		Signed DE Shakir Soto (CFA)
	Waived CL B Venterrine Para	10/10/10	Placed WR Marlon Brown on injured reserve		Signed S Orion Stewart (CFA)
	Waived OLB Vontarrius Dora	12/13/10	Signed RB Zac Brooks to practice squad		Signed St. Flijch Williams (CFA)
	Waived WR Mose Frazier Waived T Lars Hanson	10/15/16	Waived RB Terrell Watson	5/12/17	Signed J. Carett Pollog (draft chaice)
	Waived DE Lars Koht		Signed LB Kevin Snyder to practice squad Signed OLB Vontarrius Dora to active roster	3/12/17	Signed T Garett Bolles (draft choice)
	Waived OLB Kyle Kragen	12/10/10	Placed LS Casey Kreiter on injured reserve		Signed TE Jake Butt (draft choice) Signed CB Brandon Langley (draft choice)
	Waived TE Henry Krieger-Coble	12/20/16	Signed TE Austin Traylor to practice squad	5/26/17	Signed WR Carlos Henderson (draft choice)
	Waived CB B.J. Lowery		Signed TE Henry Krieger-Coble to active roster	6/5/17	Waived C Erik Austell
	Waived S B.s. Lowery Waived S Ryan Murphy	12/23/10	Waived QB Austin Davis	6/6/17	Signed OL Chris Muller
	Waived T Justin Murray	12/28/16	Signed CB Taurean Nixon to active roster	6/14/17	Signed CB Chris Lewis-Harris
	Waived G Robert Myers Jr.	12/20/10	Signed NT Kyle Peko to active roster	0/14/11	Waived CB Taurean Nixon
	Waived G Aaron Neary		Signed OL Reese Dismukes to practice squad	7/24/17	Waived LB Josh Banderas
	Waived CB Taurean Nixon		Signed DE Iosia Iosia to practice squad	7/26/17	Signed G Allen Barbre
	Waived ILB Dwayne Norman		Signed WR Hunter Sharpe to practice squad	7/27/17	Signed RB Stevan Ridley
	Waived WR Kalif Raymond		Placed OLB DeMarcus Ware on injured reserve		Waived OL Chris Muller
	Waived OLB Sadat Sulleyman		Placed CB Kayvon Webster on injured reserve	7/29/17	Signed OLB Danny Mason
	Waived RB Juwan Thompson	1/2/17	Signed RB Zac Brooks to future contract		Waived TE Henry Krieger-Coble
	Waived CB John Tidwell		Signed C Dillon day to future contract	8/12/17	Signed DL Nelson Adams
	Waived OLB Eddie Yarbrough		Signed DE Iosia Iosia to future contract		Placed DE Billy Winn on injured reserve
9/4/16	Signed C Dillon Day to practice squad		Signed T Justin Murray to future contract	8/21/17	Claimed RB Stanley Williams off waivers
	Signed OLB Vontarrius Dora to practice squad		Signed LS Jeff Overbaugh to future contract		Released RB Bernard Pierece
	Signed WR Mose Frazier to practice squad		Signed RB Bernard Pierce to future contract	8/25/17	Claimed DL Jimmy Bean off waivers
	Signed TE Henry Krieger-Coble to practice squad		Signed DL Travis Raciti to future contract		Released CB Dontrell Nelson
	Signed S Ryan Murphy to practice squad		Signed TE Steven Scheu to future contract	8/28/17	Waived DE Jimmy Bean
	Signed T Justin Murray to practice squad		Signed WR Hunter Sharp to future contract	8/29/17	Signed LB Deiontrez Mount
	Signed CB Taurean Nixon to practice squad		Signed LB Kevin Snyder to future contract	9/1/17	Traded OL Ty Sambrailo to Atlanta for a fifth-
	Signed RB Juwan Thompson to practice squad		Signed TE Austin Traylor to future contract		round selection in the 2018 NFL Draft
9/6/16	Signed ILB Kyle Kragen to practice squad	1/11/17	Signed WR Mekale McKay to future contract	9/2/17	Placed TE Jake Butt on Reserve/NFI
9/7/16	Signed WR Kalif Raymond to practice squad	1/25/17	Signed DL Shelby Harris to future contract		Placed QB Chad Kelly on Reserve/NFI
9/13/16	Signed LB Reshard Cliett to practice squad	1/27/17	Signed OL Cedrick Lang to future contract		Placed WR Carlos Henderson on injured reserve
	Waived ILB Kyle Kragen	2/24/17	Signed DL Bobby Richardson		Released WR Marlon Brown
	Waived TE Garrett Graham from injured reserve	3/10/17	Signed G Ron Leary		Released RB Stevan Ridley
9/17/16	Released S Shiloh Keo from Reserve/Suspended	0/40/47	Signed T Menelik Watson		Released CB Chris Lewis-Harris
9/20/16	Waived NT Kyle Peko	3/13/17	Signed NT Domata Peko		Released S T.J. Ward
9/21/16	Signed NT Kyla Paka to practice agued		Signed OLD Keein Edebali		Waived S Danta Bornett
9/22/16	Signed NT Kyle Peko to practice squad	A / E / 4 7	Signed OLB Kasim Edebali		Waived S Dante Barnett
10/17/10	Waived S Ryan Murphy	4/5/17	Waived DL Travis Raciti		Waived CL B Venterrius Dara
10/17/16	Claimed G Billy Turner off waivers (Baltimore)	4/20/17	Placed RB Zac Brooks on reserve/retired		Waived OLB Vontarrius Dora
10/19/16	Waived OL Darrion Weems	4/29/17 5/2/17	Traded RB Kapri Bibbs to San Francisco		Waived OLB Ken Ekanem Waived LB Quentin Gause
10/10/10	Signed LB Quentin Gause to practice squad Signed TE Steven Scheu to practice squad	5/2/17	Signed RB Jamaal Charles Signed DE Billy Winn		Waived OLB Deon Hollins
	Waived LB Reshard Cliett	J/ J/ 1 I	Waived DL Bobby Richardson		Waived G Cameron Hunt
	Traited ED Hoomard Officit		Traited DE DODDy Hilliardson		Traited a dumoroul fluit

	Waived NT Tyrique Jarrett	BEAN, Jimmy — DL	DORA, Vontarrius — OLB
	Waived T Cedrick Lang	8/25/17 Claimed off waivers	5/6/16 Signed
	Waived OLB Danny Mason	8/28/17 Waived	9/3/16 Waived
	Waived LB Deiontrez Mount	BIBBS, Kapri — RB	9/4/16 Signed to practice squad
	Waived T Justin Murray	8/30/14 Waived	12/16/16 Signed to active roster
	Waived WR Anthony Nash	9/1/14 Signed to practice squad	9/2/17 Waived
	Waived NT Kyle Peko	10/20/14 Signed active roster	EDEBALI, Kasim — OLB
	Waived WR Kalif Raymond	11/22/14 Waived	3/13/17 Signed
	Waived CB Marcus Rios	11/26/14 Signed to practice squad	EKANEM, Ken — OLB
	Waived TE Steven Scheu	1/12/15 Signed to future contract	5/11/17 Signed
	Waived OL Michael Schofield	9/5/15 Waived	9/2/17 Waived
	Waived OR Kute States	9/7/15 Signed to practice squad	FERENTZ, James — C
	Waived U.B. Kovin Spyder	10/17/15 Signed to active roster	5/10/17 Waived
	Waived ILB Kevin Snyder Waived DE Shakir Soto	10/19/15 Waived 10/21/15 Signed to practice squad	FORSETT, Justin — RB 12/5/16 Claimed off waivers (Det.)
	Waived S Orion Stewart	10/21/15 Signed to practice squad 2/10/16 Signed to future contract	12/5/16 Claimed off waivers (Det.) FRAZIER, Mose — WR
	Waived S Dymonte Thomas	12/5/16 Placed on injured reserve	5/6/16 Signed
	Waived RB Juwan Thompson	4/29/17 Traded to San Francisco	9/3/16 Waived
	Waived TE Austin Traylor	BOLLES, Garett — T	9/4/16 Signed to practice squad
	Waived RB Stanley Williams	5/12/17 Signed	10/18/16 Waived
	Waived T Elijah Wilkinson	BROOKS, Zac — RB	GAFFORD, Thomas — LS
9/3/17	Signed NT Kyle Peko	12/13/16 Signed to practice squad	11/25/16 Signed
3/0/17	Signed C Dillon Day to practice squad	1/2/17 Signed to future contract	GARCIA-WILLIAMS, Jerrol — ILB
	Signed LB Jerrol Garcia-Williams to practice	4/20/17 Placed on reserve/retired	5/11/17 Signed
	squad	BROWN, Marlon — WR	9/3/17 Signed to practice squad
	Signed NT Tyrique Jarrett to practice squad	7/27/16 Signed	GAUSE, Quentin — LB
	Signed OLB Deiontrez Mount to practice squad	8/4/16 Waived	10/18/16 Signed to practice squad
	Signed CB Marcus Rios to practice squad	11/21/16 Singed	12/10/16 Signed to active roster
	Signed WR Hunter Sharp to practice squad	12/10/16 Placed on injured reserve	9/2/17 Waived
	Signed S Dymonte Thomas to practice squad	9/2/17 Released	GIBSON, Mathu — OL
	Signed TE Austin Traylor to practice squad	BUTT, Jake — TE	8/5/16 Signed
	Signed OL Elijah Wilkinson to practice squad	5/12/17 Signed (draft choice)	8/29/16 Waived
9/4/17	Signed QB Brock Osweiler	9/2/17 Placed on Reserve/NFI	GLOVER, Antonio — S
	Placed OLB Shane Ray on injured reserve	CARTER, Jamal — S	5/6/16 Signed
9/6/17	Signed RB Jonathan Williams to practice squad	5/11/17 Signed	8/29/16 Waived
9/9/17	Waived NT Kyle Peko	CHARLES, Jamaal — RB	GRAHAM, Garrett — TE
9/10/17	Signed NT Tyrique Jarrett to active roster	5/2/17 Signed	4/25/16 Signed
9/11/17	Signed NT Kyle Peko to practice squad	CLIETT, Reshard — LB	8/30/16 Placed on injured reserve
9/15/17	Signed DL Ahtyba Rubin	9/13/16 Signed to practice squad	9/14/16 Waived
	Placed DE Jared Crick on injured reserve	10/18/16 Waived	HANSON, Lars — T
9/16/17	Signed NT Kyle Peko to active roster	COLQUITT, Britton — P	5/6/16 Signed
	Waived NT Tyrique Jarrett	8/30/16 Released	9/3/16 Waived
9/18/17	Signed NT Tyrique Jarrett practice squad	CRICK, Jared — DE	HARRIS, Shelby — DL
		9/15/17 Placed on injured reserve	1/25/17 Signed to future contract
		DAVIS, Austin — QB	HENDERSON, Carlos — WR
BY PLAY		9/3/16 Signed	5/26/17 Signed (draft choice)
	Nelson — DL	12/23/16 Waived	9/2/17 Placed on injured reserve
8/12	•	DAY, Dillon — C	HENDERSON, De'Angelo — RB
9/2/		5/5/15 Signed	5/10/17 Signed (draft choice)
	I, Bralon — WR	9/5/15 Waived	HEURTELOU, Calvin — NT
5/6/	•	9/6/15 Signed to practice squad	5/6/16 Signed
8/30		2/10/15 Signed to future contract	8/29/16 Waived
	DN, C.J. — RB	9/3/16 Waived 9/4/16 Signed to practice squad	HILLMAN, Ronnie — RB 9/3/16 Released
	9/16 Place on injured reserve ., Erik — C	9/4/16 Signed to practice squad 1/2/17 Signed to future contract	9/3/16 Released HOLLINS, Deon — OLB
5/11		9/2/17 Waived	5/11/17 Signed
6/5/	· ·	9/3/17 Signed to practice squad	9/2/17 Waived
	AS, Josh — LB	DERBY, A.J. — TE	HUNT, Cameron — G
5/11		10/26/16 Acquire via trade from N.E.	5/11/17 Signed
7/24	· ·	DISMUKES, Reese — C	9/2/17 Waived
	Allen — G	12/28/16 Signed to practice squad	IOSIA, Iosia — DE
	/17 Signed	12/20/10 Signed to practice squad	12/28/16 Signed to practice squad
	г, Dante — S		1/2/17 Signed to practice squau
5/11			5/4/17 Waived
0/1/	· ·		J/ T/ II WValveu

9/2/17

Waived

ANOVICH, An	dy — FB	MELTON, Henry — DL	PEKO, Kyle — NT
5/12/16	Signed (draft choice)	8/22/16 Signed	5/6/16 Signed
12/2/16	Placed on injured reserve	9/3/16 Released	9/20/16 Waived
ARRETT, Tyri	que — NT	MOALA, David — NT	9/22/16 Signed to practice squad
5/11/17	Signed	5/6/16 Signed	12/28/16 Signed to active roster
9/2/17	Waived	8/29/16 Waived	9/2/17 Waived
9/3/17	Signed to practice squad	MOUNT, Deiontrez — LB	9/3/17 Signed
9/10/17	Signed to active roster	8/29/17 Signed	9/9/17 Waived
9/16/17	Waived	9/2/17 Waived	9/11/17 Signed to practice squad
9/18/17	Signed to practice squad	9/3/17 Signed to practice s	equad 9/16/17 Signed to active roster
EFFERSON, C	ameron — T	MULLER, Chris — OL	PHILLIPS, John — TE
12/8/15	Signed to practice squad	6/6/17 Signed	7/28/16 Signed
2/10/16	Signed to future contract	7/27/17 Waived	11/5/16 Released
8/29/16	Waived	MURPHY, Ryan — S	PIERCE, Bernard — RB
ELLY, Chad –	– QB	11/3/15 Signed to practice s	equad 1/2/17 Signed to future contract
5/10/17	Signed (draft choice)	2/10/16 Signed to future co	ntract 8/21/17 Released
9/2/17	Placed on Reserve/NFI	5/2/16 Waived	POSEY, DeVier — WR
EO, Shiloh —	· \$	8/8/16 Signed	1/4/16 Signed to future contract
12/9/15	Signed	9/3/16 Waived	8/29/16 Waived
9/3/15	Designated reserve/suspended	9/4/16 Signed to practice s	quad RACITI, Travis — DL
9/17/16	Released from reserve/suspended	9/22/16 Waived	12/8/16 Signed to practice squad
9/21/16	Signed	11/9/16 Signed to practice s	
10/25/16	•	11/22/16 Waived	4/5/17 Waived
ERR, Zach —	DL	MURRAY, Justin — T	RAY, Shane — OLB
3/13/17	Signed	5/6/16 Signed	9/4/17 Placed on injured reserve
ILGO, Darius	·	9/3/16 Waived	RAYMOND, Kalif — WR
5/13/15	Signed (draft choice)	9/4/16 Signed to practice s	
11/25/16		1/2/17 Signed to future co	
OHT, Lars —		9/2/17 Waived	9/6/16 Signed to practice squad
8/2/16	Signed	MYERS Jr., Robert — G	12/2/16 Signed to active roster
9/3/16	Waived	12/30/15 Signed	9/2/17 Waived
RAGEN, Kyle		9/3/16 Waived	RICHARDSON, Bobby — DL
5/6/16	Signed	NASH, Anthony — WR	2/24/17 Signed
9/3/16	Waived	5/11/17 Signed	5/3/17 Waived
		*	
9/5/16	Signed to practice squad	9/2/17 Waived	RIDLEY, Stevan — RB
9/13/16	Waived	NEAL, Durron — WR	7/27/17 Signed 9/2/17 Released
REITER, Case		5/6/16 Signed	
4/7/16	Signed	8/29/16 Waived	RIOS, Marcus — CB
	Placed on injured reserve	NEARY, Aaron — G 5/6/16 Signed	5/11/17 Signed 9/2/17 Waived
	.E, Henry — TE	•	
5/6/16	Signed	9/3/16 Waived	9/3/17 Signed to practice squad
9/4/16	Signed to practice squad	NELSON, Dontrell — CB	ROBERTS, Kyle — T
	Signed to active roster	5/11/17 Signed	5/5/15 Signed
7/29/17	Waived	8/25/17 Waived	9/5/15 Waived
ANG, Cedrick		NIXON, Taurean — CB	9/7/15 Signed to practice squad
1/27/17	Signed to future contract	5/15/15 Signed (draft choice	
9/2/17	Waived	9/6/15 Signed to practice s	·
ANGLEY, Brei		1/19/16 Signed to active ros	,
5/12/17	Signed (draft choice)	9/3/16 Waived	4/18/16 Signed
EARY, Ron —	- G	9/4/16 Signed to practice s	quad 8/29/16 Released
3/10/17	Signed	11/5/16 Signed (active roste	er) RUBIN, Ahtyba — DL
EWIS-HARRIS	S, Chris — CB	11/21/16 Waived	9/15/17 Signed
6/14/17	Signed	11/23/16 Signed to practice s	quad SAMBRAILO, Ty — OL
9/2/17	Released	12/28/16 Signed to active ros	ster 9/1/17 Traded to Atlanta
OWERY, B.J.	— DB	6/14/17 Waived	SANCHEZ, Mark — QB
1/4/16	Signed to future contract	NORMAN, Dwayne — OLB	3/11/16 Acquired via trade from NY
9/3/16	Waived	5/6/16 Signed	9/3/16 Released
IASON, Danny	/ — OLB	9/3/16 Waived	SANKEY, Darnell — LB
7/29/17	Signed	OSWEILER, Brock — QB	7/26/16 Signed
9/2/17	Waived	7/24/12 Signed (draft choice	e) 8/29/16 Waived
ICKAY, Mekal	e — WR	9/3/17 Signed	SCHEU, Steven — TE
1/11/17	Signed to future contract	OVERBAUGH, Jeff — LS	10/18/16 Signed to practice squad
	Waived	1/2/17 Signed to future co	
5/4/17			
	iah — WR	5/4/17 Waived	9/2/17 Waived
5/4/17 MCKENZIE, Isa 5/8/17	iah — WR Signed (draft choice)	5/4/17 Waived PEKO, Domata — DL	9/2/17 Waived SCHOFIELD, Michael — OL

SHANNON, Frank - ILB 5/6/16 Signed 8/29/16 Waived SHARP, Hunter - WR 12/28/16 Signed to practice squad 1/2/17 Signed to future contract 9/2/17 Waived 9/3/17 Signed to practice squad SLOTER, Kyle - QB 5/11/17 Signed 9/2/17 Waived SNYDER, Kevin — LB 12/15/16 Signed to practice squad 1/2/17 Signed to future contract 9/2/17 Waived SOTO, Shakir — DE 5/11/17 Signed 9/2/17 Waived STEWART, Orion - S 5/11/17 Signed 9/2/17 Waived SULLEYMAN, Sadat — OLB 5/6/16 Signed 9/3/16 Waived THOMAS, Dymonte - S 5/11/17 Signed 9/2/17 Waived 9/3/17 Signed to practice squad THOMSPON, Juwan — RB 9/3/16 Waived 9/4/16 Signed to practice squad 10/30/16 Signed 9/2/17 Waived TIDWELL, John — CB 5/6/16 Signed 9/3/16 Waived TRAYLOR, Austin — TE 12/20/16 Signed to practice squad 1/2/17 Signed to future contract 9/2/17 Waived 9/3/17 Signed to practice squad TURNER, Billy — G 10/17/16 Claimed off waivers (Bal.) WARD, T.J. — S 9/2/17 Released WARE, DeMarcus — OLB 12/28/16 Placed on injured reserve WATSON, Menelik — T 3/10/17 Signed ${\bf WEBSTER},\,{\bf Kayvon-CB}$ 12/28/16 Placed on injured reserve WEEMS, Darion - T 1/12/16 Signed to future contract 10/17/16 Waived WILKINSON, Elijah — OL 5/11/17 Signed 9/2/17 Waived 9/3/17 Signed to practice squad WILLIAMS, Jonathan — RB 9/6/17 Signed to practice squad WILLIAMS, Stanley — RB 8/21/17 Claimed off waivers (Cin.) 9/2/17 Waived WINN, Billy — DE 5/3/17 Signed 8/12/17 Placed on injured reserve

YARBROUGH, Eddie - OLB 5/6/16 Signed 9/3/16 Waived



C.J. ANDERSON

RUNNING BACK

5-8 • 224 • 5th Yr. • California

BORN: Feb. 10, 1991, in Vallejo, Calif.

HIGH SCHOOL: Bethel High School, Vallejo, Calif.
Acquired: College Free Agent, 2013

NFL YEAR: 5th • YEAR WITH BRONCOS: 5th

NFL Games Played/Started: 44/22 • Postseason GP/GS: 5/2



ANDERSON AT A GLANCE:

• A fifth-year player who appeared in 44 regular-season games (22 starts) and five postseason contests (2 starts) for the Broncos during the last four years after making the team as a college free agent in 2013.

22's TROPHY CASE

Pro Bowls (1) 2014

- Recorded 493 carries for 2,243 yards (4.5 avg.) with 18 touchdowns in addition to catching 79 passes for 678 vards (8.6 avg.) with four touchdowns during his first five NFL seasons.
- Posted 110 carries for 437 yards (4.0 avg.) with four touchdowns and 16 catches for 128 yards (8.0 avg.) with one touchdown in seven games in 2016 before being placed on injured reserve.
- Rushed for 720 yards on 152 carries (4.7 avg.) with five touchdowns in addition to catching 25 passes for 183 yards (7.3 avg.) in the 2015 regular season.
- Led all NFL players with 234 rushing yards during the 2015 postseason, including 90 yards and a
 touchdown in Denver's Super Bowl 50 win against the Carolina Panthers to represent the third-highest
 rushing total by an undrafted running back in Super Bowl history.
- Selected as AFC Offensive Player of the Week (vs. New England, 11/19/15) after winning the game in overtime on a career-long 48-yard run and finishing with 15 carries for 113 yards (7.5 avg.) with two touchdowns.
- Emerged as a starter for the Broncos midway through the 2014 season and totaled 179 carries for 849 yards (4.7 avg.) with eight rushing touchdowns to become just the fifth undrafted running back in NFL history to make the Pro Bowl.
- Finished the 2014 season with 10 total touchdowns (8 rush, 2 rec.), marking the most by an undrafted Broncos running back in a single season.
- Led the NFL with seven rushing touchdowns in December 2014 to tie for the third-most rushing scores by an undrafted player in a single month in NFL history.
- Posted the top two rushing performances by an undrafted player in team history in back-to-back weeks in 2014 (167 and 168 yds., Weeks 11 and 12).
- Totaled two games with three rushing touchdowns in 2014, becoming only the second player
 in team annals (Terrell Davis, 3-1998) with multiple games in a season posting at least three
 rushing scores.
- Finished his rookie season in 2013 with seven carries for 38 yards (5.4 avg.) while contributing in 22 offensive plays and 36 special-teams snaps for Denver.
- Saw action in all 25 games in two seasons at the University of California-Berkley and rushed for 1,135 yards and 12 touchdowns on 198 carries (5.7 avg.) after transferring from Laney College.
- Entered the NFL with Denver as a college free agent on May 1, 2013.

CAREER TRANSACTIONS: Signed by Denver as a college free agent 5/1/13.



ANDERSON ONE OF SIX UNDRAFTED PRO BOWL RUNNING BACKS

UNDRAFTED RUNNING BACKS TO MAKE THE PRO BOWL, NFL HISTORY

Season(s) **Player** Team John Settle Atlanta Kansas City Priest Holmes 2001-03 Willie Parker Pittsburgh 2006-07 2010-12, '14 Arian Foster Houston C.J. Anderson 2014 Denver Jacksonville Chris Ivory 2016



ANDERSON HAS SUPER BOWL TO REMEMBER

MOST RUSHING YARDS BY AN UNDRAFTED PLAYER IN THE SUPER BOWL

	Player	Opponent (Date)	Att.	Yds.	Avg.	TD
1.	Dominic Rhodes, Ind.	vs. Chicago (2/4/07)	21	113	5.4	1
2.	Willie Parker, Pit.	vs. Seattle (2/5/06)	10	93	9.3	1
3.	C.J. Anderson, Den.	vs. Carolina (2/7/16)	23	90	3.9	1
4.	Willie Parker, Pit.	vs. Arizona (2/1/09)	19	53	2.8	0
5.	Steve Young, S.F.	vs. San Diego (1/29/95)	5	49	9.8	0

2017: Anderson rushed 20 times for 81 yards (4.1 avg.) in addition to catching one pass for seven yards vs. LAC (9/11)... Recorded his sixth career 100-yard rushing game with 118 yards and one touchdown on 25 attempts (4.7 avg.) in addition to catching three passes for 36 yards (12.0 avg.) with one touchdown vs. Dal. (9/17).

2016: Anderson posted 110 carries for 437 yards (4.0 avg.) with four touchdowns and 16 catches for 129 yards (8.0 avg.) with one touchdown in seven games in 2016 before being placed on injured reserve... Carried 20 times for 92 yards (4.6 avg.) with one touchdown and added four catches for 47 yards (11.8 avg.) with one touchdown vs. Car. (9/8)... Rushed 20 times for 74 yards (3.7 avg.) with one touchdown and caught three passes for 19 yards (6.3 avg.) vs. Ind. (9/18)... Produced his fifth career 100-yard rushing game, totaling 107 yards with one touchdown on 16 carries (6.7 avg.) vs. Hou. (10/24)... Placed on injured reserve (knee) on Oct. 29.

2015: Anderson appeared in 15 games (6 starts) in the regular season, finishing second on the team with 720 yards on 152 carries (4.7 avg.) with five touchdowns in addition to catching 25 passes for 183 yards (7.3 avg.)... Carried 54 times for 234 yards (4.3 avg.) with two touchdowns and made nine catches for 39 yards (4.3 avg.) in Denver's three postseason contests... Posted the third 100-yard rushing performance of his career (14-101-7.2 avg.) and scored on a career-long 28-yard run vs. G.B. (11/1)... Recorded just the fourth overtime touchdown in team history on a career-long 48-yard run and finished with 15 carries for 113 yards (7.5 avg.) with two touchdowns vs. N.E. (11/29)... Named AFC Offensive Player of the Week for his efforts vs. N.E.... Rushed 15 times for 72 yards (4.8 avg.) with a 1-yard touchdown and caught two passes for 11 yards (5.5 avg.) in Denver's AFC Divisional Playoff Game vs. Pit. (1/17)... Carried the ball 16 times for 72 yards (4.5 avg.) and caught three passes for 18 yards (6.0 avg.) in Denver's AFC Championship Game vs. N.E. (1/24)... Rushed 23 times for 90 yards (3.9 avg.) with one touchdown in Denver's Super Bowl 50 victory vs. Car. (2/7) to represent the third-highest rushing total by an undrafted running back in Super Bowl history.

2014: Anderson started 7-of-15 regular-season games played for the Broncos and totaled 849 yards on 179 rushes (4.7 avg.) with eight touchdowns in addition to catching 34 passes for 324 yards (9.5 avg.) with two scores... Selected to his first Pro Bowl to become just the fifth undrafted running back in NFL history to receive that honor... Finished the regular season with 10 total touchdowns (8 rush, 2 rec.) to represent the most by an undrafted Broncos running back in a single season... Racked up 163 yards from scrimmage (90 rush, 73 rec.) at Oak (11/9) after relieving injured starter Ronnie Hillman... Made his first career start at Stl. (11/16)... Posted the top two rushing performances by an undrafted player in team history in back-to-back weeks (167 vs. Mia. (11/23) and 168 yards at K.C. (11/30))... Earned FedEx Ground Player of the Week honors for his performance against the Chiefs... Led all NFL players with 709 total yards (472 rush, 237 rec.) in November, good for third in franchise history for yards from scrimmage in a single month... Paced the NFL with seven rushing touchdowns in December to tie for the third-most rushing scores by an undrafted player in a single month in NFL history... Tallied a career-high three rushing touchdowns vs. Buf. (12/7) and Oak. (12/28) to tie for third most in a game in club history... Named AFC Offensive Player of the Week for his three-touchdown performance against the Raiders.

2013: Anderson, who entered the NFL with Denver as a college free agent on May 1, appeared in five regular-season games, finishing his rookie season with 38 yards rushing on seven carries (5.4 avg.)... Missed the final three preseason games and the first seven contests of the regular season with a knee injury sustained during training camp... Made his NFL debut vs. Was. (10/27)... Rushed twice for nine yards (4.5 avg.) and caught his first career pass for 14 yards in Super Bowl XLVIII vs. Sea. (2/2).

<u>COLLEGE:</u> Anderson appeared in all 25 games (2 starts) in two seasons at the University of California-Berkley after transferring from Laney College... Rushed for 1,135 yards and 12 touchdowns on 198 carries (5.7 avg.) for the Golden Bears and added 22 receptions for 350 yards and two scores... Totaled 126 rushes for 790 yards (6.3 avg.) and four touchdowns as a senior while topping the 100-yard mark on three occasions... Earned first-team All-America honors and led the NorCal Conference in rushing during his final season at Laney College in 2010, racking up 1,644 yards and 13 touchdowns on 206 attempts (8.0 avg.).

ANDERSON: UNDRAFTED TO STARTER MOST RUSHING YARDS BY AN UNDRAFTED PLAYER, SINGLE GAME, BRONCOS HISTORY Att. Yds. Plaver Opponent (Date) Ava. TD 1. C.J. Anderson at K.C. (11/30/14) 32 168 5.3 0 2. C.J. Anderson vs. Mia. (11/23/14) 27 167 6.2 1 3. Selvin Young vs. K.C. (12/9/07) 17 156 9.2 0 4. Mike Bell vs. Ind. (10/29/06) 15 136 9.1 2 5. C.J. Anderson vs. Dal. (9/17/17) 25 118 4.7 1



PERSONAL: Anderson attended Bethel High School in Vallejo, Calif., where he rushed for nearly 4,000 yards during his prep career and led his team to four consecutive playoff appearances... Majored in interdisciplinary studies at Cal... Cortrelle Javon Anderson was born on Feb. 10, 1991.

		A	ND	ERS	50N	'S f	₹E	Gυ	LAR	SE	AS	01	1 F	REC	OR	D			
					RL	SHIN	G			RECE	IVING				SCOR	ING			
Year	Club	G	S	No.	Yds.	Avg.	LG	TD	No.	Yds.	Avg.	LG	TD	TD	TDr	TDp	TDrt	2pt	Pts.
2013	Denver	5	0	7	38	5.4	11	0	0	0	0.0	_	0	0	0	Ö	0	.0	0
2014	Denver	15	7	179	849	4.7	27	8	34	324	9.5	51t	2	10	8	2	0	0	60
2015	Denver	15	6	152	720	4.7	48t	5	25	183	7.3	27	0	5	5	0	0	0	30
2016	Denver	7	7	110	437	4.0	28	4	16	128	8.0	25t	1	5	4	1	0	0	30
2017	Denver	2	2	45	199	4.4	28	- 1	4	43	10.8	16t	1	2	1	1	0	0	12
CARFE	R TOTALS	44	22	493	2 243	4.5	48t	18	79	678	8.6	51t	4	22	18	4	n	n	132

ADDITIONAL STATISTICS: Miscellaneous tackles — 2014 (1), 2015 (5), TOTAL (6).

ANDERSON'S POSTSEASON RECORD

				RU	SHING	3			RECE	IVING				SCOR	ING			
Year Club	G	S	No.	Yds.	Avg.	LG	TD	No.	Yds.	Avg.	LG	TD	TD	TDr	TDp	TDrt	2pt	Pts.
2013 Denver	1	0	2	9	4.5	6	0	1	14	14.0	14	0	0	0	Ö	0	0	0
2014 Denver	1	1	18	80	4.4	22	0	6	29	4.8	15	0	0	0	0	0	0	0
2015 Denver	3	1	54	234	4.3	34	2	9	39	4.3	8	0	2	2	0	0	0	12
CAREER TOTALS	5	2	74	323	4.4	34	2	16	82	5.1	15	0	2	2	0	0	0	12

ANDERSON'S SINGLE-GAME HIGHS

(Postseason in parentheses)

Rushes — 32 at Kansas City, 11/30/14 (23 vs. Carolina, 2/7/16). Rushing yards — 168 at Kansas City, 11/30/14 (90 vs. Carolina, 2/7/16). Longest rush — 48t vs. New England, 11/29/15 (34, twice, last vs. Carolina, 2/7/16). Rushing touchdowns — 3, twice, last vs. Oakland, 12/28/14 (1, twice, last vs. Carolina, 2/7/16). Receptions — 8, twice, last at Cincinnati, 12/22/14 (6 vs. Indianapolis, 1/11/15). Receiving yards — 86 at St. Louis, 11/16/14 (29 vs. Indianapolis, 1/11/15). Longest reception — 51t at Oakland, 11/9/14 (15 vs. Indianapolis, 1/11/15). Receiving touchdowns — 1, four times, last vs. Dallas, 9/17/17 (none). Rushing yards in one quarter — 71 (3rd) vs. Miami, 11/23/14 (36, twice, last vs. Carolina, 2/7/16). Rushing yards in one half — 114 (2nd) vs. Miami, 11/23/14 (109 (80 rush., 29 rec.) vs. Indianapolis, 1/11/15). Total touchdowns — 3, twice, last vs. Oakland, 12/28/14 (1, twice, last vs. Carolina, 2/7/16).

ANDERSON'S 100-YARD RUSHING GAMES (6)

*denotes win (Anderson's teams are 5-0 when he records 100 or more yards rushing in a game.)

Date	Opponent	No.	Yds.	Avg.	LG	TD
11/23/14	vs. Miami*	27	167	6.2	26	1
11/30/14	at Kansas City*	32	168	5.3	20	0
11/1/15	vs. Green Bay*	14	105	7.2	28t	- 1
11/29/15	vs. New England*	15	113	7.5	48t	2
10/24/16	vs. Houston*	16	107	6.7	19	1
9/17/17	vs. Dallas*	25	118	4.7	28	1

C.J. ANDERSON'S 2017 GAME-BY-GAME

2017 D	ENVER (2-0)			RU	SHIN	IG			REC	EIVII	NG		SCORING		
Date	Opponent	P/S	No.	Yds.	Avg.	LG	TD	No.	Yds.	Avg.	LG	TD	2pt.	Pts.	
Sep 11	vs. LA Chargers*	S	20	81	4.1	18	0	1	7	7.0	7	0	0	0	
Sep 17	vs. Dallas*	S	25	118	4.7	28	1	3	36	12.0	16t	1	0	12	
Season	Totals	2/2	45	199	4.4	28	1	4	43	10.8	16t	1	0	12	



ZAIRE ANDERSON

INSIDE LINEBACKER

5-11 • 220 • 2nd Yr. • Nebraska

BORN: Aug. 18, 1992, in Philadelphia

HIGH SCHOOL: Frankford High School, Philadelphia

Acquired: College Free Agent, 2015

NFL Year: 2nd • Year with Broncos: 2nd

NFL GAMES PLAYED/STARTED: 18/1



ANDERSON AT A GLANCE:

- A second-year linebacker from the University of Nebraska who appeared in 18 games (1 start) in 2016-17 after spending his entire rookie season competing on Denver's practice squad.
- Started 18-of-28 games in three seasons at Nebraska, registering 159 tackles (77 solo), five sacks (38 yds.), six passes defensed, three forced fumbles and two fumble recoveries.
- Entered the NFL with Denver as a college free agent on May 2, 2015.

CAREER TRANSACTIONS: Signed by Denver as a college free agent 5/2/15; Waived by Denver 9/5/15; Signed by Denver (practice squad) 9/7/15; Signed by Denver to a future contract 2/10/16.



2017: Anderson played on special teams vs. LAC (9/11) and vs. Dal. (9/17).

2016: Anderson played all 16 games (1 start), totaling seven tackles (4 solo) on defense to go along with seven tackles and one forced fumble on special teams... Made his NFL debut vs. Car. (9/8)... Forced a fumble on punt coverage and added one special-teams stop at Cin. (9/25)... Notched one solo tackle and one special-teams stop vs. Atl. (10/9)... Tallied two special-teams tackles vs. S.D. (10/30)... Played 27 defensive snaps and recorded a personal-best five tackles (3 solo) at Ten. (12/11)... Made his first career start vs. Oak. (1/1) before leaving the game with a neck injury.

2015: Anderson entered the NFL with Denver as a college free agent on May 2... Spent the entire 2015 season competing on Denver's practice squad after seeing action in all four preseason games.

<u>COLLEGE:</u> Anderson started 18-of-28 games in three seasons at the University of Nebraska after beginning his career at Riverside (Calif.) City College... Registered 159 tackles (77 solo), five sacks (38 yds.), six passes defensed three forced fumbles and two fumble recoveries... Led the Cornhuskers with 103 tackles (48 solo) in addition to recording two sacks (16 yds.), five passes defensed, three forced fumbles and two fumble recoveries as a senior, earning honorable-mention All-Big Ten Conference honors... Played 12 games (5 starts) as a junior, totaling 52 tackles (28 solo), three sacks (22 yds.) and one pass defensed... Recorded 95 tackles, 6.5 sacks and two passes defensed in 2011 at Riverside CC... Named a JC Gridwire All-American and the National Division East Conference Defensive Player of the Year in 2010 after finishing the year with 92 tackles, 17 tackles for a loss and nine sacks.

PERSONAL: Anderson played prep ball at Frankford High School in Philadelphia, where he was named a first-team All-Philadelphia Public selection his senior season... Earned his degree in child, youth and family sciences in 2014 and played his senior season as a graduate student at Nebraska... Zaire Anderson was born on Aug. 18, 1992, in Philadelphia.

	AN	IDE	RSC	N'S	S RE	GULA	R SE	ASC	N	RE	CORE			
Year Club 2015 Denver	G	S	UT	A	TT PR	S-Yds.	I-Yds. Dhad	PD	FF	FR	TD-Int.	TD-FR	S	Pts.
2016 Denver	16	1	4	3	7	0-0	0-0	0	0	0	0	0	0	0
2017 Denver CAREER TOTALS	1 17	0 1	0 4	0 3	0 7	0-0 0-0	0-0 0-0	0 0						

ADDITIONAL STATISTICS: Special-teams tackles — 2016 (7), TOTAL (7). Special-teams FF — 2016 (1), TOTAL (1).

ZAIRE ANDERSON'S 2017 GAME-BY-GAME

(Victor		

2017 D	ENVER (2-0)		T⊿	CKLE	ES						
Date	Opponent	P/S	UT	Α	TT	S-Yds.	I-Yds.	PD	FF	FR	
Sep 11	vs. LA Chargers*	Р	0	0	0	0-0	0-0	0	0	0	
Sep 17	vs. Dallas*	Р	0	0	0	0-0	0-0	0	0	0	
Season 7	Totals	2/0	0	0	0	0-0	0-0	0	0	0	



ALLEN BARBRE

HARD

6-4 • 310 • 10th Yr. • Missouri Southern

BORN: June 22, 1984, in Neosho, Mo.

HIGH SCHOOL: East Newton High School, Granby, Mo.

Acquired: Trade (Philadelphia), 2017

NFL Year: 10th • Year with Broncos: 1st

NFL Games Played/Started: 78/36 • Postseason GP/GS: 3/0



BARBRE AT A GLANCE:

- A 10th-year offensive lineman who has appeared in 78 career regular-season games (36 starts) and three postseason contests with Green Bay (2007-09), Seattle (2010, '11), Miami (2010), Philadelphia (2013-16) and Denver (2017).
- Opened 29-of-44 regular season games in his four seasons with Philadelphia, starting 25 games at left guard and four contests at right tackle.
- Saw action in seven games in his two seasons with Seattle as a reserve offensive lineman.
- Appeared in 25 games (7 starts) during his first three NFL seasons with Green Bay, opening seven contests at right tackle in 2009.
- Chosen as a consensus All-American for Missouri Southern as a senior in 2006.
- Acquired by the Broncos in a trade with the Philadelphia on July 26, 2017.
- Selected by the Packers in the fourth round (119th overall) of the 2007 NFL Draft.

CAREER TRANSACTIONS: Signed by Green Bay as a draft choice 7/9/07; Waived by Green Bay 9/4/10; Signed by Seattle 9/28/10; Waived by Seattle 11/23/10; Signed by Miami 12/28/10; Released by Miami 9/6/11; Signed by Seattle 11/24/11; Released by Seattle 10/1/12; Signed by Philadelphia 1/15/13; Traded to Denver 7/26/17.



- 2017: Barbre played in Denver's regular-season opener vs. LAC (9/11)... Saw action at left guard and left tackle vs. Dal. (9/17).
- 2016: Barbre started all 12 games played, seeing action at left guard (9) and right tackle (3)... Began the season at left guard, starting eight consecutive contests before missing two games with a hamstring injury... Returned from injury to open at right tackle vs. GB (11/28), at Cin. (12/4) and vs. Was. (12/11)... Started at left guard in Week 16 vs. NYG (12/22).
- **2015**: Barbre started all 16 games for the first time in his career... Opened every game at left guard, helping Philadelphia rank 12th in the NFL in total offense (336.9 ypg).
- **2014**: Barbre started the regular-season opener at right tackle before being placed on injured reserve with an ankle injury.
- **2013:** Barbre played 15 games with Philadelphia, contributing on offense and special teams.
- 2012: Barbre competed in training camp with Seattle and was suspended for the first four games of the season... Did not appear on an NFL active roster after being waived on Oct. 1.
- 2011: Barbre appeared in four games with Seattle after competing in training camp with Miami... Was released by Miami on Sept. 6, and signed by Seattle on Nov. 24... Saw action in Seattle's final four regular-season games.
- **2010:** Barbre played three games with Seattle and spent the final week of the season on Miami's active roster... Competed in training camp with Green Bay before being waived on Sept. 4... Signed by Seattle on Sept 28, and spent eight weeks on the team's active roster... Signed by Miami on Dec. 28, and was inactive in the regular-season finale.
- **2009**: Barbre appeared in 10 games (7 starts) with Green Bay... Opened the first seven games of the season at right tackle... Made his first NFL start vs. Chi. (9/13).
- **2008:** Barbre saw action in eight games with Green Bay.
- 2007: Selected by the Packers in the fourth round (119th overall) of the 2016 NFL Draft, Barbre appeared in seven regular-season games and two postseason contests... Made his NFL debut vs. S.D. (9/23)... Saw action in Green Bay's NFC Divisional Playoff Game vs. Sea. (1/12) and NFC Championship Game vs. NYG (1/20).
- <u>COLLEGE</u>: Barbre was inducted into the Missouri Southern Athletics Hall of Fame in September, 2016, after opening 33-of-37 contests at left tackle during his collegiate career... Named a consensus All-American, All-MIAA and All-Region first-team selection as a senior in 2006... Helped lead an offensive line that amassed 3,461 yards in 2006... Earned First-Team All-MIAA honors as a junior.

PERSONAL: Barbre attended East Newton High School in Granby, Mo... Allen Barbre (pronounced barber) was born on June 22, 1984, in Neosho, Mo.

BARBRE'S REGULAR SEASON RECORD

Year	Club	G	S
2007	Green Bay	7	0
2008	Green Bay	8	0
2009	Green Bay	10	7
2010	Seattle/Miami	3	0
2011	Seattle	4	0
2012	Seattle	0	0
2013	Philadelphia	15	0
2014	Philadelphia	1	1
2015	Philadelphia	16	16
2016	Philadelphia	12	12
2017	Denver	2	0
CARE	R TOTALS	78	36

ADDITIONAL STATISTICS: Miscellaneous tackles — 2009 (1), 2014 (1), 2015 (1), TOTAL (3). Miscellaneous FR — 2009 (1), TOTAL (1).

BARBRE'S POSTSEASON RECORD

Year	Club	G	S
2007	Green Bay	2	0
2013	Philadelphia	1	0
CARE	ER TOTALS	3	0



SHAQUIL BARRETT

OUTSIDE LINEBACKER

6-1 • 250 • 4TH YR. • COLORADO STATE BORN: Nov. 17, 1992, in Baltimore, Md. HIGH SCHOOL: Boys Town (Neb.) High School ACQUIRED: College Free Agent, 2014

NFL YEAR: 4th • YEAR WITH BRONCOS: 4th

NFL GAMES PLAYED/STARTED: 34/8 • POSTSEASON GP/GS: 3/0



- A fourth-year outside linebacker who has played 34 games (8 starts) and three postseason contests with Denver, posting 80 tackles (53 solo), eight sacks (60.5 yds.), six passes defensed, four forced fumbles, two fumble recoveries, one blocked kick and 14 special-teams stops.
- Played all 32 regular-season games (6 starts) for the Broncos during the last two seasons, combining for 6.5 sacks and four forced fumbles.
- Competed on the Broncos' practice squad for the majority of his rookie season in 2014 in addition to spending two weeks on the active roster.
- Appeared in 38 career games (35 starts) for Colorado State University and totaled 246 tackles (116 solo), 18 sacks (119 yds.), 32.5 tackles for loss (149 yds.) and three interceptions (101 yds.).
- Finished his career at CSU with seven forced fumbles, four fumble recoveries and three blocked kicks.
- Named Mountain West Conference Defensive Player of the Year as a senior for the Rams in 2013 after ranking fifth in the nation with 12 sacks (77 yds.) and 20.5 tackles for a loss (98 yds.).
- Entered the NFL with Denver as a college free agent on May 16, 2014.

CAREER TRANSACTIONS: Signed by Denver as a college free agent 5/16/14; Waived by Denver 8/30/14; Signed by Denver (practice squad) 9/1/14; Signed by Denver (active roster) 10/15/14; Waived by Denver 10/20/14; Signed by Denver (practice squad) 10/22/14; Signed by Denver (active roster) on 1/10/15.



2017; Barrett sacked Philip Rivers for seven yards vs. LAC (9/11)... Tied for the team-lead with seven tackles (4 solo) vs. Dal. (9/17).

2016: Barrett played all 16 games and totaled 31 tackles (20 solo), 1.5 sacks (14.5 yds.), one forced fumble and two passes defensed in addition to five special-teams stops... Registered six tackles (3 solo), 0.5 sacks (4.5 yds.) and one pass defensed at T.B. (10/2)... Blocked an extra point attempt vs. S.D. (10/30)... Contributed four tackles (3 solo) and two special-teams stops at Oak. (11/6)... Sacked Drew Brees for -10 yards at N.O. (11/13)... Recorded two tackles (1 solo), one forced fumble and two special-teams stops at K.C. (12/25).

2015: Barrett saw action in all 16 games (6 starts) and three postseason contests, posting 41 tackles (28 solo), 5.5 sacks (39 yds.), four passes defensed, four forced fumbles, two fumble recoveries and nine special-teams tackles... Tallied two tackles and one special-teams stop in Denver's three postseason contests... Made one tackle and one special-teams stop in his NFL debut vs. Bal. (9/13)... Strip-sacked Lions QB Matthew Stafford in the fourth quarter on Sunday Night Football... Recorded four tackles (2 solo), one sack (7 yds.), one forced fumble on special teams and three solo special-teams stops at Oak. (10/11)... Started his first career game at Cle. (10/18), finishing with nine tackles (6 solo), 1.5 sacks (10 yds.), three tackles for loss, one pass defensed, one forced fumble and one fumble recovery... Notched four tackles (3 solo) and recovered a special-teams fumble that led to a fourth-quarter touchdown vs. N.E. (11/29)... Posted three solo stops, one sack (3 yds.) and one pass defensed at S.D. (12/6)... Sacked Raiders QB Derek Carr for 12 yards and posted three solo tackles and one special-teams stop vs. Oak. (12/13)... Tallied two solo tackles and forced one fumble vs. S.D. (1/3)... Assisted on one tackle each in Denver's AFC Divisional Playoff Game vs. Pit. (1/17) and in Denver's AFC Championship Game vs. N.E. (1/24)... Posted one special-teams stop in Denver's Super Bowl 50 victory vs. Car. (2/7).

2014: Barrett, who entered the NFL with the Broncos as a college free agent, spent 16 weeks of the regular season competing on the club's practice squad... Was on the 53-man roster for the club's Week 7 game vs. S.F. (10/19) but was not activated... Active but did not play in Denver's AFC Divisional Playoff Game vs. Ind. (1/11).

<u>COLLEGE:</u> Barrett played three seasons (2011-13) for Colorado State University after transferring from the University of Nebraska-Omaha, which dropped its football program... Started 35-of-38 games for CSU and totaled 246 tackles (116 solo), 18 sacks (119 yds.), 32.5 tackles for a loss (149 yds.), three interceptions (101 yds.), six passes defensed, seven forced fumbles, four fumble recoveries and three blocked kicks... Named Mountain West Conference Defensive Player of the Year as a senior in 2013 after ranking fifth in the nation with 12 sacks (77 yds.) and 20.5 tackles for a loss (98 yds.).

48



<u>PERSONAL:</u> Attended Boys Town (Neb.) High School, where he was an all-state defensive lineman... Named Athlete of the Year at Boys Town... Shaquil Akeem Barrett was born on Nov. 17, 1992, in Baltimore, Md.

	€	BAR	RET	T'S	RE	GULA	RSEA	SOI	N R	EC	ORD			
Year Club	G	S	UT	Α	TT	S-Yds.	I-Yds.	PD	FF	FR	TD-Int.	TD-FR	S	Pts.
2014 Denvei	r 0	0	0	0	0	0-0	0-0	0	0	0	0	0	0	0
2015 Denvei	r 16	6	28	13	41	5.5-39	0-0	4	3	1	0	0	0	0
2016 Denvei	r 16	0	20	11	31	1.5-14.5	0-0	2	1	0	0	0	0	0
2017 Denvei	r 2	2	5	3	8	1-7	0-0	0	0	0	0	0	0	0
CAREER TOTA	ALS 34	8	53	27	73	8-60.5	0-0	6	4	- 1	Ó	Ó	Ó	Ó

ADDITIONAL STATISTICS: Special-teams tackles — 2015 (9), 2016 (5) TOTAL (14). Special-teams FF — 2015 (1), TOTAL (1). Special-teams FR — 2015 (1), TOTAL (1). Blocked Extra Point — 2016 (1), TOTAL (1).

			B	ARR	ETT	BARRETT'S POSTSEASON RECORD														
Year	Club	G	S	UT	Α	TT	S-Yds.	I-Yds.	PD	FF	FR	TD-Int.	TD-FR	S	Pts.					
2014	Denver	0	0	0	0	0	0-0	0-0	0	0	0	0	0	0	0					
2015	Denver	3	0	0	2	2	0-0	0-0	0	0	0	0	0	0	0					
CARE	R TOTALS	3	0	0	2	2	0-0	0-0	0	0	0	0	0	0	0					

ADDITIONAL STATISTICS: Special-teams tackles — 2015 (1), TOTAL (1).

BARRETT'S SINGLE-GAME HIGHS

(Postseason in parentheses)

 $\label{eq:total continuous} \textbf{Tackles} \ \ - 9 \ \text{at Cleveland}, \ 10/18/15 \ (1, \text{ twice}, \text{ last vs. New England}, \ 1/24/16). \ \textbf{Sacks} \ \ - 1.5 \ \text{at Cleveland}, \ 10/18/15 \ (\text{none}). \ \textbf{Forced fumbles} \ \ - 1 \ \text{at Cleveland}, \ 10/18/15 \ (\text{none}). \ \textbf{Special-teams tackles} \ \ - 3 \ \text{at Oakland}, \ 10/1/15 \ (1 \ \text{vs. Carolina}, \ 2/7/16).$

SHAQUIL BARRETT'S 2017 GAME-BY-GAME

2017 DE	ENVER (2-0)		T⊿	CKLE	ES					
Date	Opponent	P/S	UT	Α	TT	S-Yds.	I-Yds.	PD	FF	FR
Sep 11	vs. LA Chargers*	S	1	0	1	1-7	0-0	0	0	0
Sep 17	vs. Dallas*	S	4	3	7	0-0	0-0	0	0	0
Season T	otals	2/2	5	3	8	1-7	0-0	0	0	0



GARETT BOLLES

6-5 • 300 • R • UTAH

BORN: May 27, 1992, in Lehi, Utah
HIGH SCHOOL: Westlake (Utah) High School
ACQUIRED: Draft #1 (20th overall), 2017
NFL YEAR: 1st • YEAR WITH BRONCOS: 1st

NFL GAMES PLAYED/STARTED: 2/2



BOLLES AT A GLANCE:

- A rookie left tackle who started two games with Denver in his initial NFL season.
- Started all 13 games played at left tackle in his only season at the University of Utah after beginning his collegiate career at Snow College.
- Named First-Team All-Pacific-12 Conference after playing 891 snaps for the Utes during his junior season in 2016.
- Opened all 21 games played at Snow College (2014-15), earning National Junior College Athletic Association honors following his freshman and sophomore seasons.
- Attended Westlake (Utah) High School, where he played on both the offensive and defensive lines in addition to participating in lacrosse.
- Served on an LDS Church Mission in Colorado Springs, Colo., for two years before attending Snow College.
- Declared for the NFL Draft following his junior season at Utah.
- Selected by the Broncos in the first round (20th overall) of the 2017 NFL Draft.

CAREER TRANSACTIONS: Signed by Denver as a draft choice 5/11/17.



2017: Bolles became just the sixth rookie to start at left tackle for the Broncos in Week 1 (vs. LAC) since starting lineups were tracked beginning in 1968... Opened the game vs. Dal. (9/17) at left tackle before leaving with an injury.

COLLEGE: Bolles was named to the All-Pacific-12 First-Team in his only season with the University of Utah after opening all 13 games played (891 total snaps) at left tackle... Signed with Utah as the No. 1 overall junior college prospect... Contributed to the Utes averaging close to 30 points per game... Helped Utah's rushing offense rank third in the Pac-12 with 214.0 rushing yards per game... Played on an offensive line that allowed just 2.1 sacks per game... Earned NJCAA first-team All-American honors following his sophomore season at Snow College, starting all 11 games played... Named the 2015 Western State Football League Offensive Player of the Year in addition to picking up All-WSFL first-team honors... Helped Snow College finish No. 2 in the NJCAA rankings after winning the WSFL championship and Salt City Bowl.


PERSONAL: Bolles played on the offensive and defensive lines at Westlake (Utah) High School... Also competed in lacrosse... Last name is pronounced bowls... Served an LDS Church Mission in Colorado Springs, Colo., before playing collegiate football... Lists Greg and Emily Freeman as guardians after moving in with the Freeman family during high school... Garett Bolles was born on May 27, 1992, in Lehi, Utah.

BOLLES' REGULAR SEASON RECORD

 Year
 Club
 G
 S

 2017
 Denver
 2
 2

 CAREER TOTALS
 2
 2



DEVONTAE BOOKER

RUNNING BACK

5-11 • 219 • 2ND YR. • UTAH

BORN: May 27, 1992, in Sacramento, Calif.

HIGH SCHOOL: Grant Union High School, Sacramento, Calif.

Acquired: Draft #4 (136th overall), 2016

NFL Year: 2nd • Year with Broncos: 2nd

NFL GAMES PLAYED/STARTED: 16/6

BOOKER AT A GLANCE:

- A second-year running back who rushed 174 times for a team-high 612 yards (3.5 avg.) with four touchdowns in his initial NFL season in 2016.
- Became the 13th rookie in Broncos history and first since 2009 to lead the team in rushing.
- Started 19-of-23 games played at the University of Utah after beginning his collegiate career at American River College.
- Rushed for 2,773 yards on 560 carries (5.0 avg.) with 21 touchdowns and caught 80 passes for 624 yards (7.8 avg.) with two touchdowns in his two seasons at Utah.
- Attended Grant Union High School in Sacramento, Calif., where he rushed for 2,884 yards and 45 touchdowns as a senior and was named to the *Sacramento Bee's* all-metro teams in 2008 and '09.
- Selected by the Broncos in the fourth round (136th overall) of the 2016 NFL Draft.

CAREER TRANSACTIONS: Signed by Denver as a draft choice 5/13/16.



2017: Booker was inactive vs. LAC (9/11) and vs. Dal. (9/17) after spending the entire preseason on the PUP list.

2016: Selected by the Broncos in the fourth round (136th overall) of the 2016 NFL Draft, Booker led the team in rushing with 174 carries for 612 yards (3.5 avg.) with four touchdowns... Added 31 catches for 265 yards (8.5 avg.) with one touchdown... Became the 13th rookie in team history and first since 2009 (Knowshon Moreno) to lead the team in rushing... Carried three times for eight yards (2.7 avg.) in his NFL debut vs. Car. (9/8)... Scored his first career touchdown (1 yd.) and finished with 17 carries for 83 yards (4.9 avg.) vs. Hou. (10/24)... Rushed 24 times for 76 yards (3.2 avg.) at N.O. (11/13)... Rushed 24 times for 79 yards (3.3 avg.) and caught one pass for 22 yards vs. K.C. (11/27)... Carried 18 times for 35 yards (1.9 avg.) at Jac. (12/4)... Recorded his first two-touchdown game vs. Oak. (1/1), finishing with 14 carries for 57 yards (4.1 avg.) with one score and two catches for 52 yards (26.0 avg.) with one touchdown... Became just the seventh Broncos rookie—and the first in 15 years (Clinton Portis, 12/15/12)—to record a touchdown on the ground and through the air in the same game.

COLLEGE: Booker started 19-of-23 games played at the University of Utah after beginning his collegiate career at American River College... Opened the first 10 games of 2015 before suffering a season-ending knee injury, finishing with 1,261 yards on 268 carries (4.7 avg.) with 11 touchdowns in addition to catching 37 passes for 318 yards (8.6 avg.)... Led the nation with 305 touches from scrimmage (30.5 per game) and carries per game (26.8) at the time of his knee injury... Named a Maxwell Award semifinalist (national player of the year) and Doak Walker Award semifinalist (nation's top running back) in addition to earning All-Pac-12 second-team honors... Started 9-of-13 contests his junior season, finishing with 292 carries for 1,512 yards (5.2 avg.) with 10 touchdowns in addition to 43 catches for 306 yards (7.1 avg.) with two touchdowns... Posted the second-most yards (1,512) and third-most carries (292) in school history, earning a first-team

BOOKER LEADS BRONCOS IN RUSHING AS A ROOKIE ROOKIE RUNNING BACKS TO LEAD BRONCOS IN RUSHING, SINGLE SEASON Year Player Yards 1960 Dave Rolle 501 649 1963 Billy Joe Floyd Little 381 1967 1982 Gerald Willhite 347 1989 Bobby Humphrey 1,151 1995 Terrell Davis 1,117 1999 Olandis Garv 1.159 2000 Mike Anderson 1 487 2002 Clinton Portis 1,508 2007 Selvin Young 729 2008 Pevton Hillis 343 2009 Knowshon Moreno Devontae Booker 612 2016



All-Pac-12 selection... Did not play football during the 2013 season.

PERSONAL: Booker attended Grant Union High School in Sacramento, Calif., where he rushed for 2,884 yards and 45 touchdowns as a senior... Helped Grant High to the 2008 CIF State Open Division state title as a junior, leading the team in rushing yards (1,850) and touchdowns (36)... Named to the Sacramento Bee's all-metro teams in 2008 and 2009... Received a bachelor's degree in sociology in December of 2015... Devontae Booker was born on May 27. 1992. in Sacramento. Calif.

BOOKER'S REGULAR SEASON RECORD

				RUSI	HING				RE	CEIVIN	G				SCOR	ING		
Year Club	G	S	No.	Yds.	Avg.	LG	TD	No.	Yds.	Avg.	LG	TD	TD	TDr	TDp	TDrt	2pt	Pts.
2016 Denver	16	6	174	612	3.5	18	4	31	265	8.5	43t	1	5	4	ì	0	.0	30
CAREER TOTALS	16	6	174	612	3.5	18	4	31	265	8.5	43t	- 1	5	4	- 1	0	0	30
ADDITIONAL STAT	ISTIC	S: Mis	scellane	ous tad	kles –	- 20	16 (1),	TOTAL	L (1). I	Miscell	anec	us FF	R — 20	116 (2), TO	TAL (2).	

BOOKER'S SINGLE-GAME HIGHS

(Postseason in parentheses)

Rushes — 24, twice, last vs. Kansas City, 11/27/16 (none). Rushing yards — 83 vs. Houston, 10/24/16 (none). Longest rush — 18 vs. San Diego, 10/30/16 (none). Rushing touchdowns — 1, four times, last vs. Oakland, 1/1/17 (none). Receptions — 6 at Kansas City, 12/25/16 (none). Receiving yards — 52 vs. Oakland, 1/1/17 (none). Longest reception — 43t vs. Oakland, 1/1/17 (none). Receiving touchdowns — 1 vs. Oakland, 1/1/17 (none). Total touchdowns — 2 vs. Oakland, 1/1/17 (none).

DEVONTAE BOOKER'S 2017 GAME-BY-GAME

					,			,						
2017 D	ENVER (2-0)			RU	JSHIN	IG			RE	CEIVI	NG		SCOR	ING
Date Sep 11	Opponent vs. LA Chargers*	P/S	No.	Yds.	Avg.		TD Nactiv		Yds.	Avg.	LG	TD	2pt.	Pts.
Sep 17 Season	vs. Dallas* Totals	0/0	0	0	0	0	NACTIV 0	E 0	0	0	0	0	0	0



JAMAL CARTER

4

SAFETY



6-1 • 215 • R • MIAMI

BORN: April 12, 1994, in Naranja, Fla.

HIGH SCHOOL: Southbridge High School, Miami, Fla.

Acquired: College Free Agent, 2017

NFL Year: 1st • Year with Broncos: 1st

NFL GAMES PLAYED/STARTED: 2/0

CARTER AT A GLANCE:

- A rookie safety from the University of Miami who made the Broncos out of training camp in 2017 as a college free agent.
- Played 50 games (15 starts) in four seasons at Miami (2013-16), totaling 165 tackles (96 solo), two interceptions and 10 passes defensed.
- Entered the NFL with Denver as a college free agent on May 15, 2017.

CAREER TRANSACTIONS: Signed by Denver as a college free agent on 5/15/17.



2017: Carter became the 13th in undrafted Bronco in 14 seasons to make the first 53-man roster after leading all Broncos in the preseason with 19 tackles (13 solo)... Made his NFL debut vs. LAC (9/11)... Saw action vs. Dal. (9/17).

COLLEGE: Carter saw action in 50 games (15 starts) at the University of Miami (Fla.), totaling 165 tackles (96 solo), two interceptions (48 yds.) and 10 passes defensed... Opened 12-of-13 games played as a senior, leading the team with 85 tackles (53 solo) in addition to posting three passes defensed... Recorded a careerbest nine tackles at Georgia Tech (10/1)... Appeared in 12 games (1 start) as a junior, recording 49 tackles (23 solo), one interception (48 yds.), three passes defensed and one forced fumble... Played 13 games (2 starts) as a sophomore and finished with 26 tackles (15 solo), one interception and six passes defensed... Saw action in all 12 games as a true freshman, seeing action on special teams and returning four kickoffs for 60 yards.

PERSONAL: Carter recorded 73 tackles and one interception as a senior at Soutbridge Senior High School in Miami, Fla... Jamal Carter was born on April 12, 1994, in Naranja, Fla.

	•	CAF	RTEF	R 'S	REG	ULAR	SEA	50N	IR	ECC	ORD			
Year Club		S		_	TŢ	S-Yds.								
2017 Denver	_	•	•	0	U	0-0	0-0	•	•	•	U	0	-	-
CAREER TOTALS	2	U	0	U	U	0-0	U-U	0	U	U	U	0	U	U

JAMAL CARTER'S 2017 GAME-BY-GAME

2017 D	ENVER (2-0)		T⊿	CKLE	ES						
Date	Opponent	P/S	UT	Α	TT	S-Yds.	I-Yds.	PD	FF	FR	
Sep 11	vs. LA Chargers*	P	0	0	0	0-0	0-0	0	0	0	
Sep 17	vs. Dallas*	Р	0	0	0	0-0	0-0	0	0	0	
Season	Totals	2/0	0	0	0	0-0	0-0	0	0	0	



JAMAAL CHARLES

RUNNING BACK

28's TROPHY CASE

Pro Bowls (4) 2010. 2012-14

All-Pro (First Team) (2) 2010, '13

All-Pro (Second Team) (1)2012

5-11 • 199 • 10th Yr. • Texas

BORN: Dec. 27, 1986, in Port Arthur, Texas

HIGH SCHOOL: Memorial High School, Port Arthur, Texas

Acquired: Free Agent, 2017

NFL YEAR: 10th • YEAR WITH BRONCOS: 1st

NFL GAMES PLAYED/STARTED: 105/69 Postseason GP/GS: 2/1



CHARLES AT A GLANCE:

- A 10th-year player who in his first nine NFL seasons with Kansas City (2008-16) amassed the most rushing yards in Chiefs history (7,260).
- Rushed 19 times for 86 yards (4.5 avg.) in addition to catching one pass for six yards in his first season with Denver in 2017.
- Boasts the highest career rushing average (5.4) in NFL history, averaging more than five yards per carry in every NFL season he has played more than four games.
- Named to four Pro Bowls (2010, 2012-14) in addition to earning three Associated Press All-Pro honors (first team—2010, '13; second team—2012).
- Appeared in 103 regular-season games (69 starts) and two postseason contests (1 start), totaling 1,332 rushes for 7,260 yards (5.5 avg.) with 43 touchdowns to go along with 285 receptions for 2,457 yards (8.6 avg.) with 20 touchdowns.
- Recored 23 career 100-yard rushing games and has topped 200 yards on three occasions.
- Topped 1,000 yards rushing in five of six seasons from 2009-2014, posting the sixth-most rushing yards (6,499) in the NFL during that span.
- Led the NFL with 33 combined touchdowns (21 rushing and 12 receiving) between the 2013-14 seasons.
- Rushed for 3,328 yards and 36 touchdowns on 533 carries (6.2 avg.) to go along with 49 catches for 539 yards (11.0 avg.) with three scores during his three seasons (2005-07) at the University of Texas.
- Received four All-America honors for the Longhorns in track and field (60m indoor, 100m outdoor, 200m outdoor, 4×100m relay outdoor).
- Joined the Broncos as a free agent on May 2, 2017.
- . Selected by Kansas City in the third round (73rd overall) of the 2008 NFL Draft

CAREER TRANSACTIONS: Signed by Kansas City as a draft choice 7/21/08; Released by Kansas City 2/28/17; Signed by Denver 5/2/17.



2017: Charles made his Broncos debut vs. LAC (9/11), and finished with 10 rushes for 40 yards (4.0 avg.)... Carried nine times for 46 yards (5.1 avg.) and caught one pass for six yards vs. Dal. (9/17).

2016: Charles saw action in three games for Kansas City, rushing 12 times for 40 yards (3.3 avg.) with one touchdown and catching two passes for 14 yards (7.0 avg.)... Was inactive for the first three games before making his season-debut at Pit. (10/2)... Played two more contests before being placed on injured reserve on Nov. 1.

2015: Charles started the first five games of the season before tearing his ACL and missing the rest of the season... Rushed 71 times for 364 yards (5.1 avg.) with four touchdowns in addition to catching 21 passes for 177 yards (8.4 avg.) with one score... Rushed for more than 100 yards for the 23rd time in his career (21-125-1 TD) vs. Den. (9/17)... Placed on injured reserve on Oct. 13.

2014: Charles opened all 15 games played and recored his Chiefs' franchise-record fifth 1,000-yard rushing season... Earned his fourth Pro Bowl invitation after scoring 14 total touchdowns... Finished the season with 206 carries for 1,033 yards (5.0 avg.) with nine touchdowns... Added 40 receptions for 291 yards (8.3 avg.) with five touchdowns... Scored in eight consecutive games through the ground or air from Weeks 7-14... Produced his highest rushing output of the season vs. Sea. (11/16), finishing with 20 carries for 159 yards (8.0 avg.) with two touchdowns.

2013: Charles amassed an AFC-high 1,980 yards from scrimmage (1,287 rushing, 693 receiving) while earning Associated Press First-Team All-Pro honors for the second time in his career and his second consecutive Pro



CHARLES LEADS NFL RUNNING BACKS IN RUSHING AVERAGE

HIGHEST CAREER RUSHING AVG., RUNNING BACKS, CAREER, MIN. 500 ATT.

	Player	Years	Att. Y	ds. Avg.	TD
1.	Jamaal Charles, K.C./Den.	2008-present	1,351 7,	346 5.44	43
2.	Bo Jackson, LAA	1987-90	515 2,	782 5.40	16
3.	Jim Brown, Cle.	1957-65	2,359 12,	312 5.22	106
4.	Dan Towler, LAN	1950-55	672 3,	493 5.20	43
5.	Merucry Morris, Mia./S.D.	1969-76	804 4,	133 5.14	31

Bowl nod... Scored 19 total touchdowns (12 rushing and seven receiving) to give him the most points (114) in the NFL among non-kickers... Led the NFL with 12 rushing touchdowns... Ranked first in the AFC and third in the NFL with 1,287 rushing yards on 259 carries (5.0 avg.)... Added a career-high 70 receptions for 693 yards (9.9 avg.) with seven touchdowns... Topped 100-yards rushing four times while adding his second career 100-yard receiving outing... Became the fifth player in team history to record more than 1,000 career rushing attempts, crossing that mark against Denver (12/1)... Had a career day at Oakland (12/15), catching a career-high eight passes for a career-best 195 yards with four receiving touchdowns and adding one rushing score... Became the first player in NFL history to record four receiving touchdowns and at least one rushing touchdown in the same game... Scored the second-most touchdowns in NFL history (tied with 12 other players) and the most in a single game since the AFL-NFL merger in 1970 in the game against the Raiders.

2012: Charles returned from a season-ending knee injury the second game of the 2011 season to rush 285 times for a career-high 1,509 yards (5.3 avg.) with five touchdowns, earning a trip to his second Pro Bowl... Named Second-Team All-Pro by the Associated Press after recording six 100-yard rushing games, including two 200-yard rushing outings... Topped the 200-yard rushing mark for the first time in his career at N.O. (9/23), finishing with a career-high 33 rushes for 233 yards (7.1 avg.) with one touchdown... Joined Pro Football Hall of Famer Jim Brown as the only players in NFL history to record at least 225 rushing yards and 50 receiving yards in the same game against New Orleans... Ran for more than 100 yards in three consecutive games from Weeks 12-14... Registered his second 200-yard rushing game vs. Ind. (12/23), totaling 22 carries for 226 yards (10.3 avg.) with one touchdown.

2011: Charles played two games (1 start) before suffering a season-ending injury and being placed on injured reserve on Sept. 21.

2010: Charles earned his first Pro Bowl selection after rushing for the second-most rushing yards (1,467) in the league on 230 carries (6.4 avg.) with five touchdowns... Added 45 catches for 468 yards (10.4 avg.) with three touchdowns... Rushed for more than 85 yards in 10 games, including four games with more than 100 yards... Made his postseason debut in Kansas City's AFC Wild Card Game vs. Bal. (1/9), finishing with nine carries for 82 yards (9.1 avg.), including a 41-yard touchdown.

2009: Charles started 10-of-15 games played, posting his first career 1,000-yard rushing season... Finished with 190 carries for 1,120 yards (5.9 avg.) with seven touchdowns while adding 40 receptions for 297 yards (7.4 avg.) with one touchdown... Contributed on special teams, returning 36 kickoffs for 925 yards (25.7 avg.) with one touchdown and making five special-teams stops... Amassed 655 yards on 94 carries (7.0 avg.) with four touhdowns during the final four games of the season... Topped the 200-yard rushing mark in the season finale at Den. (1/3), rushing 25 times for 259 yards (10.4 avg.) with two touchdowns.

2008: Selected by Kansas City in the third round of the 2008 NFL Draft (73rd overall), Charles appeared in all 16 games (2 starts) as a rookie... Rushed 67 times for 357 yards (5.3 avg.) in addition to catching 27 passes for 272 yards (10.1 avg.) with one touchdown... Returned 15 kickoffs for 321 yards (21.4 avg.)... Made his NFL debut and his first career start at N.E. (9/7)... Topped 100 yards rushing (18-106) for the first time in his career vs. T.B. (11/2).

COLLEGE: Charles opened 17-of-38 games played at the University of Texas (2005-07), concluding his collegiate career with 533 carries for 3,328 yards (6.2 avg.) with 36 touchdowns... Added 49 receptions for 539 yards (11.0 avg.) with three touchdowns... Earned First-Team All-Big 12 Conference Honors as a junior in 2007 after rushing 258 times for a career-high 1,619 yards (6.3 avg.)—the fifth-highest single-season rushing total in Texas history—with 18 touchdowns... Saw action in 12 games (one start) as a sophomore in 2006, carrying the ball 156 times for 831 yards (5.3 avg.) with seven touchdowns and adding 18 receptions for 183 yards (10.2 avg.) with one score... Played 13 games (3 starts) as a true freshman on Texas' National Championship Team in 2005, rushing 119 times for 878 yards (7.4 avg.) with 11 touchdowns, while catching 14 passes for 157 yards (11.2 avg.) with two touchdowns... Earned four All-American honors for the Longhorns in track and field (60m indoor, 100m outdoor, 200m outdoor, 4×100m relay outdoor).

PERSONAL: Charles was a two-time first-team Class 5A All-State selection and 2005 Parade All-American at Memorial High School in Port Arthur, Texas... Rushed for 4,107 yards and 50 touchdowns his final two high school seasons, breaking the Port Arthur City rushing record... Received the Willie Ray Smith Award twice in high school, given to the Southeast Texas Offensive MVP... Lettered in track, winning state titles in the 100 and 300-meter hurdles as a senior... Received a bronze medal in the 400-meter hurdles at the 2003 World Youth Championships... Active in the Special Olympics community... Jamaal Charles was born on Dec. 27, 1986, in Port Arthur, Texas.

CHARLES' REGULAR SEASON RECORD

				RU	ISHING	G			RECE	IVING				SCOR	ING			
Year	Club G	S	No.	Yds.	Avg.	LG	TD	No.	Yds.	Avg.	LG	TD	TD	TDr	TDp	TDrt	2pt	Pts.
2008	Kansas City 16	2	67	357	5.3	30	0	27	272	10.1	75	1	1	0	1	0	0	6
2009	Kansas City 15	10	190	1120	5.9	76t	7	40	297	7.4	49	1	9	7	1	- 1	- 1	56
2010	Kansas City 16	6	230	1467	6.4	80	5	45	468	10.4	31	3	8	5	3	0	0	48
2011	Kansas City 2	1	12	83	6.9	24	0	5	9	1.8	9	1	1	0	1	0	0	6
2012	Kansas City 16	15	285	1509	5.3	91t	5	35	236	6.7	22	1	6	5	1	0	0	36
2013	Kansas City 15	15	259	1287	5.0	46	12	70	693	9.9	71t	7	19	12	7	0	0	114
2014	Kansas City 15	15	206	1033	5.0	63t	9	40	291	7.3	30t	5	14	9	5	0	0	84
2015	Kansas City 5	5	71	364	5.1	34t	4	21	177	8.4	26	1	5	4	1	0	0	30
2016	Kansas City 3	0	12	40	3.3	17	1	2	14	7.0	16	0	1	1	0	0	0	6
2017	Denver 2	0	19	86	4.5	12	0	1	6	6.0	6	0	0	0	0	0	0	0
CARE	ER TOTALS 105	69	1351	7,346	5.4	91t	43	2862	2,463	8.6	75	20	64	43	20	- 1	- 1	386

ADDITIONAL STATISTICS: Kickoff Returns — 2008 (15 for 321 yards, 21.4 avg., 40 LG, 0 TD), 2009 (36 for 925 yards, 25.7 avg., 97t LG, 1 TD), TOTAL (51 for 1,246, 24.4 avg., 97t LG, 1 TD). Special-teams tackles — 2008 (1), 2009 (5), TOTAL (6). Miscellaneous tackles — 2008 (2), 2009 (2), 2010 (1), 2011 (1), 2012 (1), 2013 (4), 2015 (1), 2016 (1), TOTAL (13). Miscellaneous FR — 2009 (3), 2010 (3), 2013 (1), 2014 (1), TOTAL (8).

CHARLES' POSTSEASON RECORD

DECEMBE

....

					KU	SHIN	j .			KECE	IVING				SCUR	ING			
Year	Club	G	S	No.	Yds.	Avg.	LG	TD	No.	Yds.	Avg.	LG	TD	TD	TDr	TDp	TDrt	2pt I	Pts.
2010	Kansas City	1	0	9	82	9.1	41t	- 1	1	15	15.0	15	0	- 1	1	0	0	0	6
2013	Kansas City	1	1	3	18	6.0	7	0	0	0	_	_	0	0	0	0	0	0	0
CARE	R TOTALS	2	1	12	100	8.3	41t	1	1	15	15.0	15	0	- 1	- 1	0	0	0	6

ADDITIONAL STATISTICS: Miscellaneous FR — 2010 (1), TOTAL (1).

.....

CHARLES' SINGLE-GAME HIGHS

(Postseason in parentheses)

Rushes — 33 at New Orleans, 9/23/12 (9 vs. Baltimore, 1/9/11). Rushing yards — 259 at Denver, 1/3/10 (82 vs. Baltimore, 1/9/11). Longest rush — 91t at New Orleans, 9/23/13 (41t vs. Baltimore, 1/9/11). Rushing touchdowns — 3 at Green Bay, 9/28/15 (1 vs. Baltimore, 1/9/11). Receiving yards — 195 at Oakland, 12/15/13 (1 vs. Baltimore, 1/9/11). Receiving yards — 195 at Oakland, 12/15/13 (15 vs. Baltimore, 1/9/11). Longest reception — 75 vs. Miami, 12/21/08 (15 vs. Baltimore, 1/9/11). Receiving touchdowns — 5 at Oakland, 12/15/13 (1 vs. Baltimore, 1/9/11). All-Purpose Yards — 288 at New Orleans, 9/23/12 (97 vs. Baltimore, 1/9/11).

CHARLES' 100-YARD RUSHING GAMES (23)

*denotes win (Charles' teams are 11-12 when he records 100 or more yards rushing in a game.)

Date	Opponent	No.	Yds.	Avg.	LG	TD
11/2/08	vs. Tampa Bay	18	106	5.9	22	0
11/15/09	at Oakland*	18	103	5.7	44t	1
12/13/09	vs. Buffalo	20	143	7.2	76t	1
12/20/09	vs. Cleveland	25	154	6.2	47t	1
12/27/09	at Cincinnati	24	102	4.3	14	0
1/3/10	at Denver*	25	259	10.4	56t	
10/31/10	vs. Buffalo*	22	177	8.0	32	2 0 1
11/28/10	at Seattle*	22	173	7.9	29	1
12/5/10	vs. Denver*	21	116	5.5	16	0
12/19/10	at St. Louis*	11	126	11.5	80	1
9/23/12	at New Orleans*	33	233	7.1	91t	1
10/7/12	vs. Baltimore	31	140	4.5	25	0
11/12/12	at Pittsburgh	23	100	4.3	12t	1
11/25/12	vs. Denver	23	107	4.7	15	0
12/2/12	vs. Carolina*	27	127	4.7	16	0
12/9/12	at Cleveland	18	165	9.2	80t	1
12/23/12	vs. Indianapolis	22	226	10.3	86t	1
10/6/13	at Tennessee*	22	108	4.9	18	1
11/24/13	vs. San Diego	14	115	8.2	46	2
12/8/13	at Washington*	19	150	7.9	35	2 1
12/22/13	vs. Indianapolis	13	106	8.2	31t	1
11/16/14	vs. Seattle*	20	159	8.0	47	2
9/17/15	vs. Denver	21	125	6.0	34t	1

JAMAAL CHARLES' 2017 GAME-BY-GAME

2017 D	ENVER (2-0)			RU	SHIN	IG			REC	EIVII	NG		SCOR	ING
Date	Opponent	P/S	No.	Yds.	Avg.	LG	TD	No.	Yds.	Avg.	LG	TD	2pt.	Pts.
Sep 11	vs. LA Chargers*	Р	10	40	4.0	12	0	0	0	_	_	0	0	0
Sep 17	vs. Dallas*	Р	9	46	5.1	14	0	1	6	6.0	6	0	0	0
Season	Totals	2/0	19	86	4.5	14	0	1	6	6.0	6	0	0	0



TODD DAVIS

INSIDE LINEBACKER

6-1 • 230 • 4th Yr. • Sacramento State

Born: May 17, 1992, in Palmdale, Calif.

HIGH SCHOOL: Paraclete High School, Lancaster, Calif.

Acquired: Waivers (New Orleans), 2014

NFL Year: 4th • Year with Broncos: 4th

NFL GAMES PLAYED/STARTED: 43/21 • POSTSEASON GP/GS: 4/0



DAVIS AT A GLANCE:

- A fourth-year linebacker who has seen action in a combined 43 regular-season games (21 starts) and four postseason contests with New Orleans (2014) and Denver (2014-17).
- Recorded 131 tackles (85 solo), 0.5 sacks (2.5 yds.), five passes defensed, one forced fumble, three fumble recoveries and 12 special-teams stops in his first four NFL seasons.
- Finished as Denver's leading tackler in 2016 with 97 stops (64 solo) while adding 0.5 sacks (2.5 yds.), three passes defensed, one forced fumble and one fumble recovery.
- Posted 14 tackles (11 solo) and seven special-teams stops for Denver in 2015.
- Totaled 17 tackles (9 solo), two passes defensed and five special-teams tackles—all with Denver—in six games (2 starts) in 2014.
- Played 45 games for Sacramento State University and finished his collegiate career with 351 tackles (157 solo), 9.5 sacks (68 yds.), three interceptions (35 yds.), six passes defensed and one blocked kick.
- Left Sacramento State ranked second in school history with 351 tackles (157 solo).
- Assigned to the Broncos via waivers from New Orleans on Nov. 13, 2014.
- Entered the NFL with New Orleans as a college free agent on June 23, 2014.

CAREER TRANSACTIONS: Signed by New Orleans as a college free agent 6/23/14; Waived by New Orleans 8/30/14; Signed by New Orleans (practice squad) 9/1/14; Waived by New Orleans 9/4/14; Signed by New Orleans (practice squad) 9/18/14; Signed by New Orleans (active roster) 10/18/14; Waived by New Orleans 10/20/14; Signed by New Orleans (practice squad) 10/22/14; Signed by New Orleans (active roster) 10/29/14; Waived by New Orleans 11/12/14; Claimed off waivers by Denver 11/13/14.



2017: Davis recorded three tackles (1 solo) vs. LAC (9/11)... Started vs. Dal. (9/17).

2016: Davis led the team with 97 tackles (64 solo) and added 0.5 sacks (2.5 yds.), three passes defensed, one forced fumble and one fumble recovery... Paced the team with seven tackles (6 solo) and added 0.5 sacks (2.5 yds.) vs. Car. (9/8)... Posted four tackles (2 solo) and recovered a fumble vs. Hou. (10/24)... Finished with a then career-high eight tackles (3 solo) and one pass defensed vs. S.D. (10/30)... Tied for the team lead with six tackles (5 solo) at N.O. (11/13)... Registered six tackles (4 solo) before leaving the game with an injury at Ten. (12/11)... Tied for the team-lead with a career-best 13 tackles (7 solo) vs. N.E. (12/18)... Led the team with 13 tackles (10 solo), matching his career-high from the week before, and forced one fumble at K.C. (12/25).

2015: Davis appeared in all 16 regular-season games (2 starts) and all three of Denver's postseason contests, finishing with 14 tackles (11 solo) and seven special-teams stops... Recovered a fumble and a tackle on special teams at K.C. (9/17)... Led the team with a career-best three special-teams stops at Cle. (10/18)... Started and made four solo tackles vs. Oak. (12/13)... Played in Denver's AFC Divisional Playoff Game vs. Pit. (1/17), in Denver's AFC Championship Game vs. N.E. (1/24) and Denver's Super Bowl 50 victory vs. Car. (2/7).

2014: Davis, who entered the NFL with New Orleans as a college free agent, appeared in a combined nine regular-season games (2 starts) for the Saints and Broncos... Played three games for the Saints and recorded three special-teams stops... Waived by New Orleans on Nov. 12 and was claimed by Denver on Nov. 13... Saw action in six contests (2 starts) with the Broncos, totaling 17 tackles (9 solo), two passes defensed and two special-teams stops... Made his Broncos debut vs. Mia. (11/23), playing 15 special-teams snaps and tallying a special-teams tackle... Recorded his first career defensive tackle at S.D. (12/14) and finished the game with four total stops (1 solo)... Made his first career start at middle linebacker on *Monday Night Football* at Cin. (12/22) and finished with a career-high seven tackles (3 solo)... Led the team with six tackles (5 solo) and recorded his first pass defensed vs. Oak. (12/28).

<u>COLLEGE</u>: Davis played 45 games at Sacramento State University and finished his collegiate career ranked second in school history with 351 tackles (157 solo) in addition to totaling 9.5 sacks (68 yds.), four forced fumbles, one fumble recovery, three interceptions (35 yds.), six passes defensed and one blocked kick...



Appeared in 12 games as a senior and tallied a team-leading 131 tackles (54 solo), five sacks (36 yds.), two forced fumbles, two interceptions (34 yds.), four passes defensed and one blocked kick... Named a first-team All-Big Sky Conference selection and second-team All-America choice by *The Sports Network* following his senior year... Named second-team All-Big Sky and the team's defensive MVP as a junior.

PERSONAL: Davis attended Paraclete High School in Lancaster, Calif., where he recorded 119 tackles and three sacks as a senior to earn first-team all-state honors.... Todd Davis was born on May 17, 1992, in Palmdale, Calif.

			D	AVIS	' RI	EGU	LAR S	EASC	ON F	REC	OR	D			
Year	Club	G	S	UT	Α	TT	S-Yds.	I-Yds.	PD	FF	FR	TD-Int.	TD-FR	S	Pts.
2014	N.O./Den.	9	2	9	8	17	0-0	0-0	2	0	0	0	0	0	0
2015	Denver	16	2	11	3	14	0-0	0-0	0	0	0	0	0	0	0
2016	Denver	16	15	64	33	97	0.5-2.5	0-0	3	1	- 1	0	0	0	0
2017	Denver	2	2	1	2	3	0-0	0-0	0	0	0	0	0	0	0
CARE	R TOTALS	43	21	85	46	131	0.5-2.5	0-0	5	1	1	0	0	O	0

ADDITIONAL STATISTICS: Special-teams tackles — 2014 (5), 2015 (7), TOTAL (12). Special-teams FR — 2015 (1), TOTAL (1).

			DAV	/1S′	POS	STSE	NOSA	RE	CO	RD				
Year Club	G	S	UT	Α	TT	S-Yds.	I-Yds.	PD	FF	FR	TD-Int.	TD-FR	S	Pts.
2014 Denver	1	0	3	3	6	0-0	0-0	0	0	0	0	0	0	0
2015 Denver	3	0	0	0	0	0-0	0-0	0	0	0	0	0	0	0
CAREER TOTALS	4	0	3	3	6	0-0	0-0	0	0	0	0	0	0	0
			DΑ	VIS	5' SI	NGLE	GAM	E HI	GН	S				

(Postseason in parentheses)

Tackles — 13, twice, last at Kansas City, 12/25/16 (6 vs. Indianapolis, 1/11/15). Sacks — 0.5 vs. Carolina, 9/8/16 (none). Sack yards — 2.5 vs. Carolina, 9/8/16 (none). Passes defensed — 2 vs. Oakland, 12/28/14 (none). Special-leams tackles — 3 at Cleveland, 10/18/15 (none).

TODD DAVIS' 2017 GAME-BY-GAME

2017 D	ENVER (2-0)		T⊿	CKLE	ES					
Date	Opponent	P/S	UT	Α	TT	S-Yds.	I-Yds.	PD	FF	FR
Sep 11	vs. LA Chargers*	S	1	2	3	0-0	0-0	0	0	0
Sep 17	vs. Dallas*	S	0	0	0	0-0	0-0	0	0	0
Season	Totals	2/2	1	2	3	0-0	0-0	0	0	0



A.J. DERBY

TIGHT END

6-5 • 255 • 3RD YR. • ARKANSAS BORN: Sept. 20, 1991, in Iowa City, Iowa HIGH SCHOOL: Iowa City (Iowa) High School Acquired: Trade (New England), 2016

NFL YEAR: 3rd • YEAR WITH BRONCOS: 2nd

NFL GAMES PLAYED/STARTED: 12/3



DERBY AT A GLANCE:

- A third-year tight end who has appeared in 12 games (3 starts) with New England (2015-16) and Denver (2016-17) during his first three NFL seasons.
- Caught 16 passes for 160 yards (10.0 avg.) in six games with Denver in 2016 after being acquired in a mid-season trade with New England.
- Spent his initial NFL season in 2015 on injured reserve after suffering a season-ending injury in training camp.
- Played most of his college career as a quarterback before converting to a tight end before his senior season at the University of Arkansas, where he registered 22 receptions for 303 yards and three touchdowns.
- Began his collegiate career at the University of Iowa (2010-11) and Coffeyville Community College (2012) before playing his last two collegiate seasons at Arkansas.
- Acquired by the Broncos in a trade with the New England on Oct. 25, 2016.
- Selected by the Patriots in the sixth round (202nd overall) of the 2015 NFL Draft.

CAREER TRANSACTIONS: Signed by New England as a draft choice 5/8/15; Traded to Denver 10/25/16.



2017: Derby caught three pases for 34 yards (11.3 avg.) vs. LAC (9/11)... Saw action vs. Dal. (9/17).

2016: Derby caught 16 passes for 160 yards (10.0 avg.) in 10 combined games (3 starts) with New England (4 games) and Denver (6 games)... Saw action in 4-of-7 games with New England before being traded to Denver on Oct. 25... Made his NFL debut at Ari. (9/11)... Was inactive for Weeks 2-3 before appearing in three consecutive contests for the Patriots... Started and made his Broncos debut at Oak. (11/6)... Posted two catches for 22 yards (11.0 avg.) at N.O. (11/13)... Caught four passes for 43 yards (10.8 avg.) vs. K.C. (11/27)... Caught five passes for a career-best 57 yards (11.4 avg.) at Ten. (12/11)... Caught four passes for 35 yards (8.8 avg.) vs. N.E. (12/18) against his former team.

2015: Selected by the Patriots in the sixth round of the 2015 NFL Draft (202nd overall), Derby spent his entire rookie season on injured reserve after suffering a season-ending injury in training camp.

<u>COLLEGE</u>: Derby began his collegiate career at quarterback at the University of Iowa (2010-11) and Coffeyville Community College (2012) before transferring to the University of Arkansas (2013-14) and moving to tight end... Saw action in 18 games (8 starts) for the Razorbacks... Opened 7-of-11 games played at tight end as a senior, registering 22 receptions for 303 yards (13.7 avg.) with three touchdowns before suffering a season-ending injury.

PERSONAL: Derby earned first-team all-state honors following his junior and senior seasons at Iowa City High School, leading his team to a state championship as a senior... Completed 98-of-187 passes for 1,820 yards with 23 touchdowns while adding 752 yards rushing as a senior... Also lettered in basketball and baseball... Father, John, played one game in the NFL with Detroit in 1992... Uncle, Glenn, played two seasons in the NFL with New Orleans (1989-90)... A.J. Derby was born on Sept. 20. 1991, in Iowa City, Iowa.

DERBY'S REGULAR SEASON RECORD													
RECEIVING SCORING													
Year Club	G	S	No.	Yds.	Avg.	LG	TD	TD	TDr	TDp	TDrt	2pt	Pts.
2015 New England				IN.	ijurëd r	ESERVE							
2016 N.E./Den.	10	3	16	160	10.0	17	0	0	0	0	0	0	0
2017 Denver	2	0	3	34	11.3	13	0	0	0	0	0	0	0
CAREER TOTALS	11	3	19	194	10.2	17	0	0	0	0	0	0	0
BRONCOS TOTALS	8	3	19	194	10.2	17	0	0	0	0	0	0	0

ADDITIONAL STATISTICS: Miscellaneous tackles — 2017 (1), TOTAL (1).




DERBY'S SINGLE-GAME HIGHS

(Postseason in parentheses)

Receptions — 5 at Tennessee, 12/11/16 (none). Receiving yards — 57 at Tennessee, 12/11/16 (none). Longest reception — 17 at Tennessee, 12/11/16 (none).

A.J. DERBY'S 2017 GAME-BY-GAME

2017 DI	ENVER (2-0)			REC	EIVIN	IG		SCOR	ING
Date	Opponent	P/S	No.	Yds.	Avg.	LG	TD	2pt.	Pts.
Sep 11	vs. LA Chargers*	Р	3	34	11.3	13	0	0	0
Sep 17	vs. Dallas*	Р	0	0	_	_	0	0	0
Season 1	otals	2/0	3	34	11.3	13	0	0	0



RILEY DIXON

6-4 • 221 • 2ND YR. • SYRACUSE

BORN: Aug. 24, 1993, in Oneida, N.Y.

HIGH SCHOOL: Christian Brother Academy, Syracuse, N.Y.

Acquired: Draft #7 (228th overall), 2016

NFL Year: 2nd • Year with Broncos: 2nd

NFL GAMES PLAYED/STARTED: 18/0



DIXON AT A GLANCE:

- A second-year punter who has produced 95 punts for 4,341 yards (45.7 avg. / 41.4 net) with 31 punts inside the 20-yard line.
- Punted 89 times for 4,068 yards (45.7 avg.) with Denver in 2016, setting an NFL rookie record for single-season net punting average (41.3).
- Played 39 games for Syracuse University after joining the team as a walk-on, totaling 218 punts for 9,291 yards (42.9 avg.) with 72 punts inside the 20-yard line.
- Selected by the Broncos in the seventh round (228th overall) of the 2016 NFL Draft.

CAREER TRANSACTIONS: Signed by Denver as a draft choice 5/11/16.



2017: Dixon punted three times for 144 yards (48.0 avg. / 49.0 net) vs. LAC (9/11)... Punted three times for 129 yards (43.0 avg. / 36.7 net) vs. Dal. (9/17).

2016: Selected in the seventh round (228th overall) of the 2016 NFL Draft, Dixon punted 89 times for 4,068 yards (45.7 avg. / 41.3 net)... Finished with the highest net punting average (41.3) by a rookie in NFL history... Punted seven times for 330 yards (47.1 avg. / 41.9 net) with five punts inside the 20-yard line at T.B. (10/2)... Punted five times for 253 yards (50.6 avg. / 47.8 net), including a 68-yard punt from the end zone with just over two minutes remaining in the game vs. S.D. (10/30)... Punted 11 times for 506 yards—the fifth-most yards in team history—(46.0 avg. / 40.8 net) with three punts inside the 20-yard line at Jac. (12/4)... Punted five times for 207 yards (41.4 avg. / 38.0 net) with two punts inside the 20-yard line in addition to completing a 16-yard pass at Ten. (12/11)... Became the second Broncos punter ever and first since Chris Norman (vs. K.C. on 11/16/86) to complete a pass.

COLLEGE: Dixon played 39 games for Syracuse University after joining the team as a walk-on, totaling 218 punts for 9,291 yards (42.9 avg.) with 72 punts inside the 20-yard line... Appeared in 12 games in 2015, totaling 65 punts for 2,839 yards (43.7 gross / 41.9 net) while placing 28 kicks inside the 20-yard line (43.1%) in his senior season at Syracuse... Named one of 10 semifinalists for the Ray Guy Award (nation's top punter) and a semifinalist for the William V. Campbell Trophy (most outstanding football scholar-athlete)... Played 12 games as a junior, punting 75 times for 3,182 yards (42.4 avg.) with 23 punts inside the 20-yard line... Earned honorable mention All-ACC recognition and was a Burlsworth Trophy nominee (most outstanding player who began his career as a walk-on)... Completed the eventual game-winning pass (1 yd.) on a fake field goal in double overtime vs. Villanova (8/29/14)... Rushed for 42 yards on a fake punt against Notre Dame (9/27/14)... Saw action in all 13 games in 2013, punting 75 times for 3,161 yards (42.1 avg.)... Booted a school-record 75-yard punt against Clemson (10/5/13)... Rewarded with a scholarship at the end of his redshirt sophomore season.

PERSONAL: Dixon handled punting and kicking duties for Christian Brothers Academy in Syracuse, N.Y.... Named to the 2010 *Post-Standard* All-Central New York First Team... Also lettered in baseball... Earned his undergraduate degree in accounting and is currently pursuing a master's degree in accounting... Named to Syracuse's Athletic Director Honor Roll in nine consecutive semesters in addition to making the 2013 and 2014 All-ACC Academic teams... Riley Dixon was born on Aug. 24, 1993, in Oneida, N.Y.

		DIX	ON'S	REG	ULAR	SEA	50N	REC	ORE	
Year Club	G	S	No.	Yds.	Avg.	Net.	TB	In 20	LG	Blk.
016 Denver	16	0	89	4,068	45.7	41.3	6	28	68	0
117 Denver	2	0	6	273	45.5	42.8	0	3	53	0
AREER TOTALS	18	0	95	4,341	45.7	41.4	6	31	68	0
ADDITIONAL STATISTICS: Completed a 16-yard pass at Tennessee (12/11/17).										

RILEY DIXON'S 2017 GAME-BY-GAME

	(Victories asterisked)												
-2017 DENVER (2-0) PUNTING													
Date	Opponent	P/S	No.	Yds.	Avg.	Net.	TB	In 20	LG	Blk.	Opp. Ret.	Ret. Yds.	
Sep 11	vs. LA Chargers*	Р	3	144	48.0	49.0	0	2	53	0	1	-3	
Sep 17	vs. Dallas*	Р	3	129	43.0	36.7	0	1	48	0	1	19	
Season	Totals	273	45.5	42.8	0	3	53	0	2	16			



LORENZO DOSS

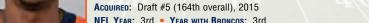
CORNERBACK

5-11 • 187 • 3RD YR. • TULANE BORN: Nov. 9. 1991. in New Orleans

HIGH SCHOOL: St. Augustine High School, New Orleans

NFL YEAR: 3rd • YEAR WITH BRONCOS: 3rd

NFL GAMES PLAYED/STARTED: 13/0



DOSS AT A GLANCE:

- A third-year cornerback who appeared in 13 games during his first three seasons with the Broncos (2015-17).
- Saw action in six games in 2016, posting four solo tackles and two passes defensed.
- Started 34-of-37 games played in his three-year career at Tulane University, finishing with 126 tackles (94 solo), 15 interceptions, 35 passes defensed, one sack and two fumble recoveries.
- Owns the second most career interceptions (15) in Green Wave history with his 271 interception return yards ranking first in school annals.
- Selected by the Broncos in the fifth round (164th overall) of the 2015 NFL Draft.

CAREER TRANSACTIONS: Signed by Denver as a draft choice 5/14/15.



2017: Doss was inactive vs. LAC (9/11)... Played vs. Dal. (9/17).

2016: Doss spent the entire season on Denver's active roster and appeared in six games... Recorded four solo tackles and two passes defensed... Made his season debut vs. Atl. (10/9)... Posted one solo tackle and two passes defensed vs. S.D. (10/30), including a game-sealing pass breakup on fourth-down at the goal line with less than three minutes remaining.

2015: Selected by the Broncos in the fifth round (164th overall) of the 2015 NFL Draft, Doss spent his entire rookie season on the active roster and appeared in six games... Made his NFL debut on special teams at Det. (9/27)... Posted a solo special-teams stop vs. K.C. (11/15)... Inactive for Denver's three postseason contests.

COLLEGE: Doss started 34-of-37 games played in his three-year career at Tulane University, finishing with 126 tackles (94 solo), 15 interceptions, 35 passes defensed, one sack and two fumble recoveries... Started all 12 games as a junior and earned second-team All-American Athletic Conference and All-Louisiana honors... Recorded 48 tackles (36 solo), three interceptions and 12 passes defensed... Named to the Chuck Bednarik Award, Bronko Nagurski Trophy and Walter Camp Player of the Year Preseason Watch Lists... Claimed second-team All-America status in addition to first-team All-Conference USA honors after leading the Green Wave with seven interceptions as a sophomore... Added 34 tackles (25 solo) and 16 passes defensed to go along with 185 interception return yards—including two touchdowns... Set a school freshman record with five interceptions.

PERSONAL: Doss helped lead St. Augustine High School in New Orleans to a pair of state playoff appearances, including a district title, as a senior... Named an honorable mention 4A all-state selection and a first-team All-District 10-4A pick as a senior after catching 15 passes for 330 yards (22.0 avg.)... Selected to represent Orleans Parish in the 2011 Lake Pontchartrain All-Star Classic... Lettered four years in baseball and twice in track and field... Lorenzo Doss was born on April 22, 1994, in New Orleans.

DOSS' REGULAR SEASON RECORD														
Year Club	G	S	UT	Α	TT	S-Yds.	I-Yds.	PD	FF	FR	TD-Int.	TD-FR	S	Pts.
2015 Denver	6	0	0	0	0	0-0	0-0	0	0	0	0	0	0	0
2016 Denver	6	0	4	0	4	0-0	0-0	2	0	0	0	0	0	0
2017 Denver	1	0	0	0	0	0-0	0-0	0	0	0	0	0	0	0
CAREER TOTALS	13	0	4	0	4	0-0	0-0	2	0	0	0	0	0	0

ADDITIONAL STATISTICS: Special-teams tackles — 2015 (1), TOTAL (1).

LORENZO DOSS' 2017 GAME-BY-GAME

2017 D	ENVER (2-0)		T⊿	CKLE	ES						
Date Sep 11	Opponent vs. LA Chargers*	P/S	UT	Α	TT	S-Yds. Inactive	I-Yds.	PD	FF	FR	
Sep 17	vs. Dallas*	Р	0	0	0	0-0	0-0	0	0	0	
Season	Totals	1/0	0	0	0	0-0	0-0	0	0	0	



KASIM EDEBALI

OUTSIDE LINEBACKER

6-2 • 253 • 4TH YR. • BOSTON COLLEGE

BORN: Aug. 17, 1989, Hamburg, Germany

HIGH SCHOOL: Kimball Union Academy, Meriden, N.H.

ACQUIRED: Unrestricted Free Agent (New Orleans), 2017

NFL YEAR: 4th • YEAR WITH BRONCOS: 1st

NFL GAMES PLAYED/STARTED: 50/2

EDEBALI AT A GLANCE:

- A fourth-year outside linebacker who appeared in 50 games (2 starts) during his first four NFL seasons with New Orleans (2014-16) an Denver (2017).
- Totaled 40 tackles (30 solo), eight sacks (33 yds.), three passes defensed, one forced fumble and one fumble recovery in addition to 14 special-teams tackles during his first three years with the Saints.
- Started 40-of-49 games played at Boston College, recording 166 tackles (88 solo), 11 sacks, 15 passes defensed, four forced fumbles and three fumble recoveries.
- Joined the Broncos as a free agent on March 14, 2017.
- Entered the NFL as a college free agent with New Orleans on May 12, 2014.

CAREER TRANSACTIONS: Signed by New Orleans as a college free agent 5/12/14; Signed by Denver 3/14/17.



2017: Edebali made his Broncos debut on defense and special teams vs. LAC (9/11)... Assisted on one tackle vs. Dal. (9/17).

2016: Edebali appeared in all 16 games (1 start) for the third consecutive season with New Orleans, contributing eight tackles (5 solo), one sack (8 yds.), one pass defensed and three special-teams stops... Made his second career start vs. Car. (10/16) and finished with three solo tackles and one sack (8 yds.).

2015: Edebali saw action in all 16 games (1 start) with New Orleans, recording 18 tackles (16 solo), five sacks (16 yds.), two passes defensed, one fumble recovery and three special-teams stops... Notched at least one sack in four games, including his second career multi-sack outing in his first career start vs. Det. (12/21).

2014; Edebali, who entered the NFL as a college free agent with New Orleans, played all 16 games with the team as a rookie... Posted 14 tackles (9 solo), two sacks (9 yds.), one forced fumble and eight special-teams stops... Made his NFL debut at Atl. (9/7)... Recorded his first career two-sack (9 yds.) game vs. G.B. (10/26).

COLLEGE: Edebali started 40-of-49 games played at Boston College, recording 166 tackles (88 solo), 11 sacks, 15 passes defensed, four forced fumbles and three fumble recoveries... Opened all 16 games as a senior, totaling 67 tackles (36 solo), 9.5 sacks, three forced fumbles, two fumble recoveries and five passes defensed.

PERSONAL: Edebali began playing football in middle school in Hamburg, Germany, before moving to the United States and prepping his last two years in high school at Kimball Union Academy in Meriden, N.H., as part of the USA Football International Student Program... Garnered All-New England honors at a tight end and defensive end as a senior... Earned a bachelor's degree in Communications... Kasim Edebali (pronounced: Ka-SIM Ed-a-BAHL-ee) was born on Aug. 17, 1989, in Hamburg, Germany.

EDEBALI'S REGULAR SEASON RECORD

Year	Club	G	S	UT	Α	TT	S-Yds.	I-Yds.	PD	FF	FR	TD-Int.	TD-FR	S	Pts.
2014	New Orleans	16	0	9	5	14	2-9	0-0	0	1	0	0	0	0	0
2015	New Orleans	16	1	16	2	18	5-16	0-0	2	0	1	0	0	0	0
2016	New Orleans	16	1	5	3	8	1-8	0-0	1	0	0	0	0	0	0
2017	Denver	2	0	0	1	1	0-0	0-0	0	0	0	0	0	0	0
CARF	FR TOTALS	50	2	30	11	41	8-33	0-0	3	- 1	- 1	n	n	n	n

ADDITIONAL STATISTICS: Special-teams tackles — 2014 (8), 2015 (3), 2016 (3), TOTAL (14).

EDEBALI'S SINGLE-GAME HIGHS

(Postseason in parentheses)

Tackles — 6 vs. Detroit, 12/21/15. Sacks — 2, twice, last vs. Detroit, 12/21/15. Sack Yards — 11 vs. Atlanta, 10/15/15.



KASIM EDEBALI'S 2017 GAME-BY-GAME

2017 D	ENVER (2-0)		T⊿	CKLE	ES					
Date	Opponent	P/S	UT	Α	TT	S-Yds.	I-Yds.	PD	FF	FR
Sep 11	vs. LA Chargers*	Р	0	0	0	0-0	0-0	0	0	0
Sep 17	vs. Dallas*	Р	0	1	1	0-0	0-0	0	0	0
Season	Totals	2/0	0	1	1	0-0	0-0	0	0	0



BENNIE FOWLER III

WIDE RECEIVER

6-1 • 212 • 3rd Yr. • Michigan State

BORN: June 10, 1991, in Bloomfield, Mich.

HIGH SCHOOL: Detroit Country Day School, Beverly Hills, Mich.

Acquired: College Free Agent, 2014

NFL Year: 3rd • Year with Broncos: 3rd

NFL Games Played/Started: 31/2 • Postseason GP/GS: 3/0

FOWLER AT A GLANCE:

- A third-year wide receiver who has played 31 regular-season games (2 starts) and three postseason contests with Denver (2015-17) after spending the entire 2014 season competing on the Broncos' practice squad.
- Caught 11 passes for 145 yards (13.2 avg.) with two touchdowns and made five special-teams stops in 2016.
- Posted 16 catches for 203 yards (12.7 avg.) in addition to making five special-teams tackles in 2015.
- Caught quarterback Peyton Manning's final pass attempt—a two-point conversion in the fourth quarter of Super Bowl 50—that gave Denver a 24-10 lead against Carolina.
- Appeared in 44 games (15 starts) during his collegiate career at Michigan State University and recorded 93 catches for 1,341 yards (14.4 avg.) with 11 touchdowns.
- Entered the NFL with Denver as a college free agent on May 10, 2014.

CAREER TRANSACTIONS: Signed by Denver as a college free agent 5/10/14; Waived by Denver 8/30/14; Signed by Denver (practice squad) 8/31/14; Signed by Denver to a future contract 1/12/15.



2017: Fowler caught a career-best two touchdowns (5 yds., 6 yds.) vs. LAC (9/11) to match his previous career total in one game... Started and made one catch for eight yards vs. Dal. (9/17).

2016: Fowler played 13 games and caught 11 passes for 145 yards (13.2 avg.) with two touchdowns in addition to making five special-teams stops in 2016... Hauled in his first career touchdown catch (5 yds.) and finished with three catches for 22 yards (7.3 avg.) at S.D. (10/13)... Caught a 76-yard fourth-quarter touchdown pass and made one special-teams tackle vs. K.C. (11/27).

2015: Fowler appeared in all 16 regular-season games (1 start) and three postseason contests for Denver... Posted 16 catches for 203 yards (12.7 average) and five special-teams tackles... Tallied a special-teams stop in his NFL debut vs. Bal. (9/13)... Forced a fumble on punt coverage and added a special-teams stop at K.C. (9/17)... Made his first NFL catch at Det. (9/27) and finished the game with four receptions for 50 yards (12.5 avg.)... Hauled in a pair of passes for 46 yards (23.0 avg.) with a career-long of 41 yards at Oak. (10/11)... Earned his first NFL start at Pit. (12/20)... Recorded a pair of catches for 35 yards (17.5 avg.) in Denver's AFC Divisional Playoff Game vs. Pit. (1/17)... Saw action on offense and special teams in Denver's AFC Championship Game vs. N.E. (1/24)... Caught a two-point conversion—the last pass of QB Peyton Manning's 18-year career—to increase the Broncos' lead to 24-10 in Denver's Super Bowl 50 victory vs. Car. (2/7).

2014: Fowler, who entered the NFL with Denver as a college free agent, spent his entire rookie season on the club's practice squad.

<u>COLLEGE</u>: Fowler appeared in 44 games (15 starts) for Michigan State University and recorded 93 catches for 1,341 yards (14.4 avg.) with 11 touchdowns in addition to 16 rushes for 102 yards (6.4 avg.) and one score... Led the team in receiving yards (622) and receiving touchdowns (6) on 36 catches (17.3 avg.) as a senior in 2013 while producing a score or a first down on 26 of his grabs... Paced the Spartans with 524 receiving yards and added four touchdowns on a career-high 41 catches as a junior in 2012.

PERSONAL: Fowler attended Detroit Country Day School in Beverly Hills, Mich., where he was named an honorable mention all-state selection by the Associated Press as a senior all-purpose player (1,478 yds., 15 TDs)... Bennie Fowler was born on June 10, 1991, in Bloomfield, Mich.

FOWLER'S REGULAR SEASON RECORD													
RECEIVING SCORING													
Year Club	G	S	No.	Yds.	Avg.	LG	TD	TD	TDr	TDp	TDrt	2pt	Pts.
2015 Denver	16	1	16	203	12.7	41	0	0	0	Ö	0	.0	0
2016 Denver	13	0	11	145	13.2	76t	2	2	0	2	0	0	12
2017 Denver	2	1	4	29	7.3	10	2	2	0	2	0	0	12
CAREER TOTALS	CAREER TOTALS 31 2 31 377 12.2 76t 4 4 0 4 0 0 24												

ADDITIONAL STATISTICS: Special-teams tackles — 2015 (5), 2016 (5), TOTAL (10). Miscellaneous tackles — 2016 (1), TOTAL (1). Special-teams FF — 2015 (1), TOTAL (1).



FOWLER'S POSTSEASON RECORD RECEIVING SCORING 2pt Pts. 2 **G** 3 **S** 0 No. 2 2 TDrt TD TD TDr Yds. Avg. 17.5 LG TDp 35 **35** 31 **31** 0 0 0 0

0

Ŏ

Ŏ

Õ

0

2

1

FOWLER'S SINGLE-GAME HIGHS

(Postseason in parentheses)

17.5

Year Club 2015 Denver CAREER TOTALS

3

0

Receptions — 4 at Detroit, 9/27/15 (2 vs. Pittsburgh, 1/17/16). Receiving yards — 76t vs. Kansas City, 11/27/16 (35 vs. Pittsburgh, 1/17/16). Receiving touchdowns — 2 vs. Los Angeles Chargers, 9/11/17 (none).

BENNIE FOWLER'S 2017 GAME-BY-GAME

2017 DE	ENVER (2-0)			REC	EIVIN	IG		SCOR	DNI
Date	Opponent	P/S	No.	Yds.	Avg.	LG	TD	2pt.	Pts.
Sep 11	vs. LA Chargers*	Р	3	21	7.0	10	2	0	12
Sep 17	vs. Dallas*	S	1	8	8.0	8	0	0	0
Season T	otals	2/1	4	29	7.3	10	2	0	12

MAX GARCIA

"

GUARD

6-4 • 309 • 3RD YR. • FLORIDA

BORN: Nov. 9, 1991, in Norcross, Ga.

HIGH SCHOOL: Norcross (Ga.) High School

Acquired: Draft #4 (133rd overall) 2015

Acquired: Draft #4 (133rd overall), 2015
NFL Year: 3rd • Year with Broncos: 3rd

NFL Games Played/Started: 34/23 • Postseason GP/GS: 3/0



GARCIA AT A GLANCE:

- A third-year offensive lineman who has seen action at both guard spots in 34 regular-season games (23 starts) and three postseason contests for Denver (2015-17).
- Opened all 16 games at left guard and played every offensive snap for Denver in 2016.
- Started 37-of-39 games played at the University of Florida and the University of Maryland, earning starts at left tackle, left guard and center.
- Earned second-team All-Southeastern Conference honors after starting all 13 games at center his redshirt senior season for the Gators and grading out to more than 97 percent in his 757 snaps played.
- Selected by the Broncos in the fourth round (133rd overall) of the 2015 NFL Draft.

CAREER TRANSACTIONS: Signed by Denver as a draft choice 5/13/15.



2017: Garcia started at left guard vs. LAC (9/11) and vs. Dal. (9/17).

2016: Garcia started all 16 games at left guard and played every offensive snap for Denver... Allowed just three sacks in 16 games (0.19 per game) and was called for holding just twice, according to STATS LLC.

2015; Selected by the Broncos in the fourth round (133rd overall) of the 2015 NFL Draft, Garcia appeared in all 16 regular-season games (5 starts) and all three postseason contests, seeing action at both guard spots... Made his NFL debut vs. Bal. (9/13)... Made his first start at left guard vs. N.E. (11/29), seeing action in all 79 offensive snaps at both guard spots.

COLLEGE: Garcia started 37-of-39 games played at the University of Florida and the University of Maryland, earning starts at left tackle, left guard and center... Voted second-team All-Southeastern Conference as a senior at Florida after starting all 13 games at center for the Gators following an offseason transition from left tackle and left guard... Graded out to more than 97 percent in his 757 snaps played... Was on the Rimington Trophy (nation's top center) watch list... Named SEC Offensive Lineman of the Week on two occasions... Started all 12 games and saw action at both left tackle and left guard in his first year competing with the Gators... Anchored the offensive line after being the only starter to not miss time due to injury... Redshirted in 2012 due to NCAA transfer rules... Started 12 games at left tackle for Maryland in 2011.

PERSONAL: Garcia was named honorable mention Class 5A All-Georgia his senior year at Norcross (Ga.) High School... Competed in the shot put and discuss events... Traveled to Australia in the summer of 2009 to compete in World Track meet... Majored in Family, Youth and Community Sciences at Florida... Played in the 2015 Senior Bowl and Medal of Honor Bowl following his collegiate career... Max Garcia was born on Nov. 9, 1991, in Norcross. Ga.


GARCIA'S REGULAR SEASON RECORD

Year	Club	G	S
2015	Denver	16	5
2016	Denver	16	16
2017	Denver	2	2
CARE	ER TOTALS	34	23

ADDITIONAL STATISTICS: Miscellaneous tackles — 2015 (3), 2016 (4), TOTAL (7). Miscellaneous FR — 2015 (2), TOTAL (2).

GARCIA'S POSTSEASON RECORD

Year	Club	G	S
2015	Denver	3	0
CARE	ER TOTALS	3	0



ADAM GOTSIS

DEFENSIVE END

6-4 • 287 • 2ND YR. • GEORGIA TECH

BORN: Sept. 23, 1992, in Melbourne, Victoria, Australia
HIGH SCHOOL: Kew High School, Abbotsford, Victoria, Australia

Acquired: Draft #2 (63rd overall), 2016

NFL Year: 2nd • Year with Broncos: 2nd

NFL GAMES PLAYED/STARTED: 18/1



GOTSIS AT A GLANCE:

- A second-year defensive end who saw action in all 18 games (1 start) with Denver (2016-17), posting 23 tackles (12 solo), one pass defensed and one fumble recovery.
- Appeared in 48 games (37 starts) at Georgia Tech, totaling 110 tackles (69 solo), 12.5 sacks (75 yds.), two interceptions (2 yds.), two fumble recoveries and four blocked kicks.
- Competed in Australian Rules Football for eight years before playing American Rules Football for the Monash Warriors in Melbourne, Victoria, Australia.
- Became the highest-drafted Australian-born player in NFL history and the first Australian-born player to be drafted by the Broncos.
- Selected by the Broncos in the second round (63rd overall) of the 2016 NFL Draft.

CAREER TRANSACTIONS: Signed by Denver as a draft choice 5/25/16.



2017: Gotsis posted a career-high five solo tackles vs. LAC (9/11)... Earned his first NFL start and made four tackles (2 solo) vs. Dal. (9/17).

2016: Selected by the Broncos in the second round (63rd overall) of the 2016 NFL Draft, Gotsis played all 16 games and finished with 14 tackles (5 solo), one pass defensed and one fumble recovery... Made his NFL doubt vs. Car. (9/8)... Contributed on two tackles at Cin. (9/25)... Posted two tackles (1 solo) at Jac. (12/4)... Registered three solo tackles and one pass defensed vs. N.E. (12/18)... Posted one solo tackle and one fumble recovery vs. Oak. (1/1).

COLLEGE: Gotsis appeared in 48 games (37 starts) at Georgia Tech, totaling 110 tackles (69 solo), 12.5 sacks (75 yds.), two interceptions (2 yds.), two fumble recoveries and four blocked kicks... Opened the first nine games of his senior campaign, finishing the year with 31 tackles (20 solo), five tackles for loss, a team-best three sacks (13 yds.) and two fumble recoveries before a season-ending knee injury... Started all 14 games along the defensive line his junior season, posting 36 tackles (23 solo), three sacks (23 yds.), one interception, three passes defensed and two blocked kicks... Named to the All-ACC Second Team by both the media and coaches... Opened all 13 games of his sophomore campaign at nose tackle, recording 38 tackles (23 solo), 5.5 sacks (35 yds.), one interception (2 yds.) and one pass defensed in addition to blocking two kicks... Ranked second on team in tackles for loss (14.5) and sacks (5.5)... Tallied five tackles and blocked two kicks vs. Ole Miss in the Music City Bowl (12/30).

PERSONAL: Gotsis attended Kew High School in Abbotsford, Victoria, Australia... Competed in Australian Rules Football for eight years before playing American Rules Football in the Gridiron Victoria (club league with 13 teams across the state of Victoria) for the Monash Warriors in Melbourne... Recorded a team-high 12.5 sacks and earned league MVP honors in 2010... Majored in Business Administration at Georgia Tech... Became the highest-drafted Australian-born player in NFL history... Adam Gotsis was born on Sept. 23, 1992, in Melbourne, Victoria, Australia.

		GO	TSI	5' R	EGL	JLAR :	SEAS	ON	RE	CO	RD			
Year Club	G	S	UT	Α	TT	S-Yds.	I-Yds.	PD	FF	FR	TD-Int.	TD-FR	S	Pts.
2016 Denver	16	0	5	9	14	0-0	0-0	1	0	1	0	0	0	0
2017 Denver	2	0	7	2	9	0-0	0-0	0	0	0	0	0	0	0
CAREER TOTALS	18	0	12	11	23	0-0	0-0	- 1	0	- 1	0	0	0	0

ADAM GOTSIS' 2017 GAME-BY-GAME

2017 D	ENVER (2-0)		T⊿	CKLE	ES						
Date	Opponent	P/S	UT	Α	TT	S-Yds.	I-Yds.	PD	FF	FR	
Sep 11	vs. LA Chargers*	Р	5	0	5	0-0	0-0	0	0	0	
Sep 17	vs. Dallas*	S	2	2	4	0-0	0-0	0	0	0	
Season	Totals	2/1	7	2	9	0-0	0-0	0	0	0	



VIRGIL GREEN

TIGHT END

6-5 • 255 • 7TH **Y**R. • **N**EVADA **B**ORN: Aug. 3, 1988, in Tulare, Calif.

HIGH SCHOOL: Tulare (Calif.) Union High School Acquired: Draft #7a (204th overall), 2011 NFL YEAR: 7th • YEAR WITH BRONCOS: 7th

NFL GAMES PLAYED/STARTED: 86/35 • POSTSEASON GP/GS: 10/3



GREEN AT A GLANCE:

- A seventh-year tight end who played 86 regular-season games (35 starts) and 10 playoff contests (3 starts) during his first seven NFL seasons with Denver.
- Played 12 games (11 starts) in 2016, finishing with a career-best 22 catches for 237 yards (10.8 avg.) with one touchdown.
- Selected as Denver's Walter Payton Man of the Year nominee in 2016 for his outstanding leadership both on the field and in the community.
- Named a 2015 Broncos Community Ambassador award winner after being chosen as a Denver Broncos Community Champion Award winner in 2014.
- Started 5-of-16 games in 2015, posting 12 catches for 173 yards (14.4 avg.) with one touchdown.
- Opened a career-high nine games for Denver in 2014, including the final six contests of the season in which the Broncos ranked sixth in the NFL in rushing (147.7 ypg).
- Appeared in every game for the first time in his career in 2013 and recorded nine receptions for 45 yards (5.0 avg.).
- Played 50 games (34 starts) for the University of Nevada and helped the Wolf Pack average 500.2 yards per game during his four-year career (2007-10) to rank third in the nation in that period.
- Selected by the Broncos in the seventh round (204th overall) of the 2011 NFL Draft.

CAREER TRANSACTIONS: Signed by Denver as a draft choice 7/28/11.



2017: Green caught one pass for a career-long 44 yards vs. LAC (9/11)... Made two catches for 11 yards (5.5 avg.) with one touchdown vs. Dal. (9/17).

2016: Green enjoyed a career season despite only playing 12 games (11 starts), finishing with 22 catches for 237 yards (10.8 avg.) with one touchdown... Caught a career-high four passes for 28 yards (7.0 avg.) vs. Car. (9/8)... Returned after missing three games to post three catches for 21 yards (7.0 avg.) at S.D. (10/13)... Made four catches for 55 yards (13.8 avg.) vs. S.D. (10/30)... Caught three passes for 17 yards (5.7 avg.) with one touchdown vs. Oak. (1/1).

2015: Green played 16 regular-season games (5 starts) and three postseason contests (1 start), setting career highs in catches (12) and receiving yards (173) in addition to contributing five special-teams tackles... Recorded a career-best 61 receiving yards on three catches (20.3 avg.) vs. G.B. (11/1)... Caught two passes for 14 yards (7.0 avg.) in Denver's AFC Divisional Playoff Game vs. Pit. (1/17)... Started at tight end in Denver's AFC Championship Game vs. N.E. (1/24).

2014: Green played 13 regular-season games (9 starts), totaling 74 receiving yards on six catches (12.3 avg.) with one touchdown... Added a career-high five special-teams tackles... Opened the final six games of the season as Denver ranked sixth in the NFL in rushing (147.7. ypg) during that stretch... Missed Games 8-10 due to a calf injury... Caught three passes for 46 yards (15.3 avg.)—both career-highs—and hauled in his first career touchdown vs. Oak. (12/28).

2013: Green played all 16 regular-season games (3 starts) for the first time in his career and caught a personal-best nine passes for 45 yards (5.0 avg.)... Finished with three special-teams stops... Appeared in all three playoff games, carrying the ball once for six yards.

2012: Green played 12 regular-season games (2 starts) for the Broncos, setting career highs with five catches for 63 yards (12.6 avg.)... Caught a career-best three passes for 44 yards, including a long of 28 yards, vs. N.O. (10/28)... Recovered an onside kick late in the fourth quarter vs. S.D. (11/18).

2011: Selected by Denver in the seventh round (204th overall) of the 2011 NFL Draft, Green played 15 regular-season games (3 starts) and contributed three catches for 24 yards (8.0 avg.) in addition to blocking for the league's No. 1 rushing attack (164.5 ypg.)... Logged the fourth-most plays on special teams for the Broncos and totaled three tackles on those units... Played in both of Denver's postseason contests, including a start in the Broncos AFC Divisional Playoff Game at N.E. (1/14).

<u>COLLEGE:</u> Green played 50 career games (34 starts) at the University of Nevada and totaled 72 receptions for 939 yards (13.0 avg.) with 11 touchdowns while helping the Wolf Pack rank fifth in the nation with 500.2 total yards per game from 2007-10... Recorded a personal-best 35 catches for 515 yards (14.7 avg.) with five touchdowns in his senior campaign to earn first-team All-Mountain West Conference honors... Named the Nevada Strength and Conditioning Athlete of the Year as a junior in 2009 in addition to being selected to the All-WAC second team.

PERSONAL: Green totaled 61 receptions for 1,014 yards (16.6 avg.) with 12 touchdowns during his career at Tulare Union (Calif.) High School, where he earned first-team All-East Yosemite League honors following his senior season... Lettered four years in basketball and another in track and field... Majored in general studies at Nevada... Selected as Denver's Walter Payton Man of the Year nominee in 2016 for his outstanding leadership both on the field and in the community... Named a 2014 Denver Broncos Community Champion Award winner for his contributions off the field... Works with the Mile High United Way to support successful learning for children in schools... Participated in multiple Hometown Huddle events, the Broncos' annual Play 60 event for the 16 branches of Boys & Girls Clubs of Metro Denver... Virgil Leo Green was born on Aug. 3, 1988. in Tulare. Calif.

	(IRE	EN'S	5 RE	GUL#	AR S	EAS	ON RE	COI	RD			
				RE	CEIVING					SCOR	ING		
Year Club	G	S	No.	Yds.	Avg.	LG	TD	TD	TDr	TDp	TDrt	2pt	Pts.
2011 Denver	15	3	3	24	8.0	9	0	0	0	Ö	0	0	0
2012 Denver	12	2	5	63	12.6	28	0	0	0	0	0	0	0
2013 Denver	16	3	9	45	5.0	10	0	0	0	0	0	0	0
2014 Denver	13	9	6	74	12.3	38	1	1	0	1	0	0	6
2015 Denver	16	5	12	173	14.4	32	1	1	0	1	0	0	6
2016 Denver	12	11	22	237	10.8	31	1	1	0	1	0	0	6
2017 Denver	2	2	3	55	18.3	44	1	1	0	1	Ô	0	6
CAREER TOTALS	86	35	60	671	11.2	44	4	4	Ö	4	Ó	Ō	24

ADDITIONAL STATISTICS: Special-teams tackles — 2011 (3), 2012 (1), 2013 (3), 2014 (5), 2015 (4), TOTAL (16). Miscellaneous tackles — 2011 (1), 2015 (1), TOTAL (2). Rushing — 2014 (2 for 3 yds.), TOTAL (2 for 3 yds.).

		GI	REE	N'S I	POST	SEA	102	N REC	ORD				
				RE	CEIVING					SCOR	ING		
Year Club	G	S	No.	Yds.	Avg.	LG	TD	TD	TDr	TDp	TDrt	2pt	Pts.
2011 Denver	2	1	0	0	0.0	_	0	0	0	Ö	0	0	0
2012 Denver	1	0	0	0	0.0	_	0	0	0	0	0	0	0
2013 Denver	3	0	1	3	3.0	3	0	0	0	0	0	0	0
2014 Denver	1	1	1	4	4.0	4	0	0	0	0	0	0	0
2015 Denver	3	1	2	14	7.0	11	0	0	0	0	0	0	0
CAREER TOTALS	10	3	4	21	5.3	11	0	0	0	0	0	0	0

ADDITIONAL STATISTICS: One rush for 6 yds. vs. New England, 1/19/14.

GREEN'S SINGLE-GAME HIGHS

(Postseason in parentheses)

Receptions — 4, twice, last vs. San Diego, 10/30/16 (2 vs. Pittsburgh, 1/17/16). Receiving yards — 61 vs. Green Bay 11/1/15 (14 vs. Pittsburgh, 1/17/16). Longest reception — 44 vs. Los Angeles Chargers, 9/11/17 (11 vs. Pittsburgh, 1/17/16). Receiving touchdowns — 1. four times, last vs. Dallas. 9/17/17 (none).

VIRGIL GREEN'S 2017 GAME-BY-GAME

2017 DE	ENVER (2-0)			REC	SCORING				
Date	Opponent	P/S	No.	Yds.	Avg.	LG	TD	2pt.	Pts.
Sep 11	vs. LA Chargers*	S	1	44	44.0	44	0	0	0
Sep 17	vs. Dallas*	S	2	11	5.5	9	1	0	6
Season T	Season Totals 2/2		3	55	18.3	44	1	0	6



CHRIS HARRIS JR.

CORNERBACK

25's TROPHY CASE

Pro Bowls (3) 2014-16

All-Pro (First-Team) 2016

All-Pro (Second-Team) 2015

5-10 • 199 • 6TH YR. • KANSAS BORN: June 18, 1989, in Bixby, Okla.

HIGH SCHOOL: Bixby (Okla.) High School Acquired: College Free Agent, 2011

NFL YEAR: 6th • YEAR WITH BRONCOS: 6th

NFL Games Played/Started: 97/80 • Postseason GP/GS: 8/7



HARRIS JR. AT A GLANCE:

- A seventh-year cornerback who played 97 regular-season games (80 starts) in his first seven NFL seasons with Denver, totaling 15 interceptions (365 yds.) and 66 passes defensed during that span.
- Voted to his third consecutive Pro Bowl in 2016—one of just five undrafted cornerbacks in pro football history to make three or more Pro Bowls with his original team.
- Selected as an Associated Press First-Team All-Pro in the newly-created defensive back position in 2016 in addition to being named a second-team All-Pro choice as a cornerback in 2015.
- Named a 2015 Broncos Community Ambassador award winner.
- Earned his first Pro Bowl selection in 2014 to become just the sixth undrafted cornerback in NFL history to accomplish that feat with his original team.
- Voted by his teammates as the recipient of the 2014 Ed Block Courage Award after coming back from a torn ACL in 2013 to start every game and ranking first in opponent quarterback rating (47.8) when targeted, according to Pro Football Focus.
- Recognized as the recipient of the Darrent Williams Good Guy Award in 2013 given annually to the Bronco who best exemplifies Williams' enthusiasm, cooperation and honesty while dealing with members of the press.
- Emerged as a regular starter for the Broncos in 2012, opening the final 12 games of the regular season and allowing the fifth-fewest receiving yards (400) and tying for the eighth-fewest completions allowed (35) in the NFL among players targeted at least 60 times.
- Represented one of just two defensive backs in the league in 2012 to record multiple interceptions (3) and sacks (2.5), while returning two of his picks for touchdowns to tie the franchise single-season record.
- Recorded the longest interception return for a touchdown in Broncos history with his 98-yard pick-six at Baltimore (12/16/12).
- Played all 16 regular-season games (4 starts) and two playoff contests (1 start) as a rookie in 2011 after making Denver's active roster out of training camp.
- Named to the 2011 NFL All-Rookie Team by the PFW/PFWA and Football Outsiders after ranking first among NFL rookie defensive backs (fourth on the Broncos) with 65 tackles (56 solo) to go along with one interception (15 yds.), six passes defensed and six special-teams stops.
- Played 50 games (41 starts) for the University of Kansas and finished his career ranked third among defensive backs with 290 tackles (197 solo) in addition to four sacks (21 yds.) and three interceptions (11 yds.).
- Entered the NFL with Denver as a college free agent on July 27, 2011.

CAREER TRANSACTIONS: Signed by Denver as a college free agent 7/27/11.



2017: Harris Jr. recorded one solo tackle and one pass defensed vs. LAC (9/11)... Intercepted Dak Prescott and returned it 23 yards in addition to posting six solo stops vs. Dal. (9/17).

2016: Harris Jr. was named a first-team All-Pro by the Associated Press in the newly created defensive back category and was voted to his third consecutive Pro Bowl.. Became one of four undrafted cornerbacks in pro football history to make first-team All-Pro status with their original team... Finished the season with 63 tackles (57 solo), two interceptions (36 yds.), one forced fumble, one fumble recovery and 11 passes defensed... Posted two solo tackles, one interception and three passes defensed vs. Car. (9/8)... Posted seven tackles



HARRIS JR. GOES FROM UNDRAFTED TO PRO BOWLER

UNDRAFTED CORNERBACKS TO MAKE MULTIPLE PRO BOWLS WITH THEIR ORIGINAL TEAM. NFL HISTORY

D COMMEMBER IN	INIAKE MOLITICELT	IND DOWLS WITH THE	III UIIIUINAL ILAM, NI L IIISIUN
Player	Team	Rookie Yr.	Pro Bowls w/original team
Cornell Green	Dallas	1962	5 (1967-69, '71'72)*
Emmitt Thomas	Kansas City	1966	5 (1968, '71-72, '74-75)*
Robert James	Buffalo	1969	3 (1972-74)
Everson Walls	Dallas	1981	4 (1981-83, '85)
Chris Harris Jr.	Denver	2011	3 (2014-16)

*Named an AFL All-Star before being selected to the Pro Bowl

(six solo), one forced fumble and one fumble recovery... Totaled six tackles (5 solo) and one pass defensed vs. S.D. (10/30)... Intercepted Blake Bortles and returned it 36 yards in addition to posting three solo tackles and two passes defensed at Jac. (12/4).

2015: Harris Jr. was selected to his second consecutive Pro Bowl and named a second-team All-Pro by the Associated Press after starting all 16 regular-season games and finishing with 58 tackles (49 solo), two interceptions (94 yds.) and six passes defensed... Tallied 14 tackles (12 solo), two passes defensed and one sack (4 yds.) in Denver's three postseason contents... Intercepted Raiders QB Derek Carr at Oak. (10/11) and returned it 74 yards for a touchdown—the seventh longest such play in team history... Posted three solo tackles and one pass defensed in Denver's AFC Divisional Playoff Game vs. Pit. (1/17)... Recorded six tackles (4 solo) and one pass defensed in Denver's AFC Championship Game vs. N.E. (1/24)... Notched five solo tackles and one sack (4 yds.) in Denver's Super Bowl 50 victory vs. Car. (2/7).

2014: Harris Jr. started all 16 regular-season games for the first time in his career, earning his first Pro Bowl selection just months after having ACL surgery... Became just the sixth undrafted cornerback in pro football history to make a Pro Bowl with his original team... Selected as the Broncos' 2014 Ed Block Courage Award winner for his commitment to the principles of sportsmanship and courage... Totaled 55 tackles (51 solo), three interceptions (52 yds.), a team-high 17 passes defensed, one forced fumble and one fumble recovery... Ranked first among all cornerbacks for opponent quarterback rating (47.8) and did not allow a single touchdown according to Pro Football Focus.... Posted a career-high four passes defensed vs. Ari. (10/5)... Recorded his first career fumble recovery at Oak. (11/9) and his first career forced fumble vs. Mia. (11/23).

2013: Harris Jr. played all 16 regular-season games (15 starts) and matched his career high with 65 tack-les to rank second among Broncos defensive backs... Tied for the team lead with three interceptions and set a new career mark with 14 pass breakups... Saw action in one playoff game for the Broncos before a season-ending knee injury... Became the first Bronco since Champ Bailey in 2009 to record interceptions in back-to-back games when he picked off a pass from Eli Manning in the fourth quarter at NYG (9/15)... Led the team with a career-best 11 tackles vs. Jac. (10/13)... Tied for the team lead with six tackles and added a career-best three pass breakups at K.C. (12/1)... Suffered a torn ACL in Denver's AFC Divisional Playoff Game vs. S.D. (1/12) and was placed on injured reserve on Jan. 14.

2012: Harris Jr. played 15 games (12 starts) in the regular season and tied for the team lead with three interceptions—two of them returned for touchdowns—and nine passes defensed... Added 61 tackles (51 solo) and 2.5 sacks (17.5 yds.) as one of just two defensive backs in the NFL to post multiple interceptions and sacks... Ranked fifth in the NFL in receiving yards allowed (400) and tied for the eighth-fewest completions (35) allowed among players with at least 60 defensive targets... Finished fifth in the league with his 144 interception return yards to represent the fourth-highest single-season total in franchise history... Missed Denver's Week 2 contest at Atl. (9/17) with an ankle injury... Recorded his first career multiple-interception game and his first career touchdown on a 46-yard interception return to cap Denver's 24-point comeback at S.D. (10/15)... Sacked Panthers quarterback Cam Newton and led the Broncos with seven tackles while seeing time at outside cornerback, nickel corner, and safety at Car. (11/11)... Intercepted Ravens quarterback Joe Flacco and returned it a franchise-record 98 yards for a touchdown at Bal. (12/16)... Tied a franchise postseason record with four pass breakups in Denver's AFC Divisional Playoff Game vs. Bal. (1/12).

2011: Harris Jr., who entered the NFL with Denver as a college free agent on July 27, played all 16 regular-season games (4 starts) as a rookie and finished fifth on the club (first among NFL rookie defensive backs) with 65 tackles (56 solo) to go along with one interception (15 yds.) and six passes defensed... Ranked fifth on the Broncos with six special-teams stops... Played in both of Denver's postseason contests, including a start in the AFC Divisional Playoff Game at N.E. (1/14), and tied for third on the team with 13 tackles (7 solo)... Named to the 2011 NFL All-Rookie Team by the PFW/PFWA and Football Outsiders.

COLLEGE: Harris Jr. finished his career at the University of Kansas ranked third among defensive backs with 290 tackles (197 solo) and added four sacks (21 yds.) and three interceptions (11 yds.) for the Jayhawks...

HARRIS JR. BREAKS OUT IN 2014 LOWEST OPPONENT QB RATING, NFL, 2014 (SOURCE: PRO FOOTBALL FOCUS) **Player** Rtg. 47.8 Rec. 2hY Chris Harris Jr., Den. 46 356 31 422 Richard Sherman, Sea. 48 4 55 3 578 72 2 Agih Talih Den 41 Darrelle Revis. N.E. 557 72.6 5. Desmond Trufant, Atl. 649 74.0

Played 50 career games (41 starts), seeing time at cornerback and safety... Named KU Defensive Back of the Year as a senior and was selected as the co-recipient of Kansas' Don Fambrough Award for unselfishness following his junior campaign... Opened 10 games as a true freshman for Kansas in 2007 and was tabbed as the Big 12 Conference Newcomer of the Year in addition to receiving honorable mention Freshman All-America recognition.

PERSONAL: Harris Jr. attended Bixby (Okla.) High School, where he was an all-state defensive back and was named district player of the year as a senior in 2006... Lettered in basketball and track and was a member of the academic state champion teams during his final two prep seasons... Majored in social psychology at Kansas... Started the Chris Harris Jr. Foundation to support "underdogs"—individuals, particularly children, who are at a disadvantage because of circumstances beyond their control... Holds a free Underdog Football Skills Academy in Denver as well as his hometown of Tulsa, Okla.... Volunteers with his wife Leah in the Big Brothers Big Sisters program... Selected as the Broncos' 2014 Ed Block Courage Award winner for his commitment to the principles of sportsmanship and courage... Named the 2013 winner of the Darrent Williams Good Guy Award, an award given for accountability and accessibility in the day-to-day workings of the season presented by the Denver chapter of the Pro Football Writers of America... Chris Harris Jr. was born on June 18, 1989, in Bixby, Okla.

H	ARI	RIS .	JR.	S RI	EGULA	AR SE	ASC	N	RE	CORE			
G	S	UT	Α	TT	S-Yds.	I-Yds.	PD	FF	FR	TD-Int.	TD-FR	S	Pts.
16	4	56	9	65	0-0	1-15	6	0	1	0	0	0	0
15	12	51	10	61	2.5-17.5	3-144	9	0	1	2	0	0	12
16	15	58	7	65	0-0	3-1	14	0	0	0	0	0	0
16	16	51	4	55	1-2	3-52	17	1	1	0	0	0	0
16	16	49	9	58	0-0	2-94	6	2	0	1	0	0	6
16	15	57	6	63	0-0	2-36	11	1	1	0	0	0	0
2	2	7	0	7	0-0	1-23	3	0	0	0	0	0	0
97	80	329	45	374	3.5-19.5	15-365	66	4	4	3	0	0	18
	G 16 15 16 16 16 16	G S 16 4 15 12 16 15 16 16 16 16 16 15 2 2	G S UT 16 4 56 15 12 51 16 15 58 16 16 51 16 16 49 16 15 57 2 2 7	G S UT A 16 4 56 9 15 12 51 10 16 15 58 7 16 16 51 4 16 16 49 9 16 15 57 6 2 2 7 0	G S UT A TT 16 4 56 9 65 15 12 51 10 61 16 15 58 7 65 16 16 51 4 55 16 16 49 9 58 16 15 57 6 63 2 2 7 0 7	G S UT A TT S-Yds. 16 4 56 9 65 0-0 15 12 51 10 61 2.5-17.5 16 15 58 7 65 0-0 16 16 51 4 55 1-2 16 16 49 9 58 0-0 16 15 57 6 63 0-0 2 2 7 0 7 0-0	G S UT A TT S-Yds. I-Yds. 16 4 56 9 65 0-0 1-15 15 12 51 10 61 2.5-17.5 3-144 16 15 58 7 65 0-0 3-1 16 16 51 4 55 1-2 3-52 16 16 49 9 58 0-0 2-94 16 15 57 6 63 0-0 2-36 2 2 7 0 7 0-0 1-23	G S UT A TT S-Yds. I-Yds. PD 16 4 56 9 65 0-0 1-15 6 15 12 51 10 61 2.5-17.5 3-144 9 16 15 58 7 65 0-0 3-1 14 16 16 51 4 55 1-2 3-52 17 16 16 49 9 58 0-0 2-94 6 16 15 57 6 63 0-0 2-36 11 2 2 7 0 7 0-0 1-23 3	G S UT A TT S-Yds. I-Yds. PD FF 16 4 56 9 65 0-0 1-15 6 0 15 12 51 10 61 2.5-17.5 3-144 9 0 16 15 58 7 65 0-0 3-1 14 0 16 16 51 4 55 1-2 3-52 17 1 16 16 49 9 58 0-0 2-94 6 2 16 15 57 6 63 0-0 2-36 11 1 16 15 57 6 63 0-0 2-36 11 1 2 2 7 0 7 0-0 1-23 3 0	G S UT A TT S-Yds. I-Yds. PD FF FR 16 4 56 9 65 0-0 1-15 6 0 1 15 12 51 10 61 2.5-17.5 3-144 9 0 1 16 15 58 7 65 0-0 3-1 14 0 0 16 16 51 4 55 1-2 3-52 17 1 1 16 16 49 9 58 0-0 2-94 6 2 0 16 15 57 6 63 0-0 2-36 11 1 1 1 2 2 7 0 7 0-0 1-23 3 0 0	G S UT A TT S-Yds. I-Yds. PD FF FR TD-Int. 16 4 56 9 65 0-0 1-15 6 0 1 0 15 12 51 10 61 2.5-17.5 3-144 9 0 1 2 16 15 58 7 65 0-0 3-1 14 0 0 0 0 16 16 51 4 55 1-2 3-52 17 1 1 1 0 16 16 49 9 58 0-0 2-94 6 2 0 1 1 16 15 57 6 63 0-0 2-36 11 1 1 0 2 2 7 0 7 0-0 1-23 3 0 0 0	$\begin{array}{cccccccccccccccccccccccccccccccccccc$	G S UT A TT S-Yds. I-Yds. PD FF FR TD-Int. TD-FR S 16 4 56 9 65 0-0 1-15 6 0 1 0 0 0 15 12 51 10 61 2.5-17.5 3-144 9 0 1 2 0 0 16 15 58 7 65 0-0 3-1 14 0

ADDITIONAL STATISTICS: Special-teams tackles — 2011 (6), TOTAL (6). Special-teams fumble recoveries — 2011 (1), 2012 (1), TOTAL (2).

		HA	RRI	5 J	R.'S	POST	SEAS	ON	RE	CO	RD			
Year Club	G	S	UT	Α	TT	S-Yds.	I-Yds.	PD	FF	FR	TD-Int.	TD-FR	S	Pts.
2011 Denver	2	1	7	6	13	0-0	0-0	0	0	0	0	0	0	0
2012 Denver	1	1	3	0	3	0-0	0-0	4	0	0	0	0	0	0
2013 Denver	1	1	2	0	2	0-0	0-0	1	0	0	0	0	0	0
2014 Denver	1	1	3	0	3	0-0	0-0	1	0	0	0	0	0	0
2015 Denver	3	3	12	2	14	1-4	0-0	2	0	0	0	0	0	0
CAREER TOTALS	8	7	27	8	35	1-4	0-0	8	0	0	0	0	0	0

HARRIS JR.'S SINGLE-GAME HIGHS

(Postseason in parentheses)

Tackles — 11 vs. Jacksonville, 10/13/13 (8 at New England, 1/14/12). Interceptions — 2 at San Diego, 10/15/12 (none). Interception return yards — 98 at Baltimore, 12/16/12 (none). Passes defensed — 4, twice, last, vs. Arizona, 10/5/14 (4 vs. Baltimore, 1/12/13). Sacks — 1, three times, last vs. Buffalo, 12/7/14 (1 vs. Carolina, 2/7/16). Sack yards — 11 vs. Oakland, 9/30/12 (4 vs. Carolina, 2/7/16). Forced fumbles — 1, four times, last vs. Houston, 10/24/16 (none). Fumble recoveries — 1, four times, last vs. Houston, 10/24/16 (none).

CHRIS HARRIS JR.'S 2017 BY-GAME

2017 D	ENVER (2-0)		T⊿	CKLE	ES						
Date	Opponent	P/S	UT	Α	TT	S-Yds.	I-Yds.	PD	FF	FR	
Sep 11	vs. LA Chargers*	Š	1	0	1	0-0	0-0	1	0	0	
Sep 17	vs. Dallas*	S	6	0	6	0-0	1-23	2	0	0	
Season	Totals	2/2	7	0	7	0-0	1-23	3	0	0	



SHELBY HARRIS

DEFENSIVE END

6-2 • 290 • 3rd Yr. • Illinois State

Born: Aug. 11, 1991, in Milwaukee

HIGH SCHOOL: Homestead High School, Meguon, Wisc.

Acquired: Free Agent, 2017

NFL YEAR: 3rd • YEAR WITH BRONCOS: 1st

NFL GAMES PLAYED/STARTED: 10/1



HARRIS AT A GLANCE:

- A third-year defensive end who played nine games with Oakland (2014-15) and Denver (2017) in addition to spending time on practice squads and competing in training camp with the Raiders (2014-15), Jets (2016) and Cowboys (2016).
- Posted 10 tackles (4 solo) and one sack (9 yds.) in eight games with Oakland from 2014-15.
- Totaled 173 tackles (72 solo), 14 sacks, one forced fumble, four fumble recoveries, one interception and five passes defensed during his three season at Illinois State University.
- Joined the Broncos as a future contract signee on Jan. 25, 2017.
- Selected by Oakland in the seventh round (235th overall) of the 2014 NFL Draft.

CAREER TRANSACTIONS: Signed by Oakland as a draft choice 5/20/14; Waived by Oakland 9/18/14; Signed by Oakland (practice squad) 9/20/14; Signed by Oakland (active roster) 12/24/14; Waived by Oakland 9/5/15; Signed by Oakland (practice squad) 9/8/15; Signed by Oakland (active roster) 10/24/15; Waived by Oakland (10/31/15; Signed by Oakland (practice squad) 11/3/15; Signed by Oakland (active roster) 11/19/15; Waived by Oakland 5/16/16; Signed by N.Y. Jets 6/1/16; Waived by N.Y. Jets 8/28/16; Signed by Dallas (practice squad) 12/22/16; Waived by Dallas 1/10/17; Signed by Denver to a future contract 1/25/17.



2017: Harris made his first career start and blocked a potential game-tying field goal with :05 seconds remaining vs. LAC (9/11)... Assisted on one tackle vs. Dal. (9/17).

2016: Harris competed in training camp with the N.Y. Jets and spent three weeks competing on Dallas' practice squad.

2015: Harris played seven games with Oakland in addition to competing on the club's practice squad... Recorded 12 tackles (9 solo) and one sack (9 yds.)... Made his season-debut at S.D. (10/25)... Posted five solo tackles vs. G.B. (12/20)... Notched his first career sack (9 yds.) at K.C. (1/3).

2014: Selected by Oakland in the seventh round (235th overall) of the 2014 NFL Draft, Harris appeared in one contest with the Raiders after spending the first 16 weeks of the season on the team's practice squad... Made his NFL debut in the season finale at Den. (12/28) and made two tackles (1 solo).

<u>COLLEGE:</u> Harris played three years at Illinois State University after transferring from the University of Wisconsin following his freshman season, seeing action in 33 games (27 starts)... Totaled 173 tackles (72 solo), 14 sacks, one forced fumble, four fumble recoveries, one interception and five passes defensed... Started all 13 games as a senior, earning first-team All-Missouri Valley Football Conference honors after posting 85 tackles (30 solo), seven sacks (38 yds.), one interception, three passes defensed, one forced fumble and three fumble recoveries.

<u>PERSONAL:</u> Harris attended Homestead High School in Mequon, Wisc., where he was a *Milwaukee Journal Sentinel* all-area selection and Area Player of the yYear as a senior... Finished his senior season with 87 tackles, seven sacks, two forced fumbles and one fumble recovery... Shelby Harris was born on Aug. 11, 1991, in Milwaukee.

		HA	RRI	5′ R	EGU	JLAR :	SEAS	ON	RE	CO	RD			
Year Club	G	S	UT	Α	TT	S-Yds.	I-Yds.	PD	FF	FR	TD-Int.	TD-FR	S	Pts.
2014 Oakland	- 1	0	1	1	2	0-0	0-0	0	0	0	0	0	0	0
2015 Oakland	7	0	9	3	12	1-9	0-0	0	0	0	0	0	0	0
2016 NYJ/DAL						P	RACTICE S	QUAD						
2017 Denver	2	1	0	3	3	0-0	0-0	0	0	0	0	0	0	0
CAREER TOTALS	10	1	10	7	17	1-9	0-0	Ŏ	Ö	Ŏ	Ö	Ŏ	Ŏ	Ŏ


ADDITIONAL STATISTICS: Blocked a field goal vs. Los Angeles Chargers, 9/11/17.

96



SHELBY HARRIS' 2017 GAME-BY-GAME

2017 D	ENVER (2-0)		T⊿	CKLE	ES					
Date	Opponent	P/S	UT	Α	TT	S-Yds.	I-Yds.	PD	FF	FR
Sep 11	vs. LA Chargers*	S	0	2	2	0-0	0-0	0	0	0
Sep 17	vs. Dallas*	Р	0	1	1	0-0	0-0	0	0	0
Season	Totals	2/1	0	3	3	0-0	0-0	0	0	0



DE'ANGELO HENDERSON 33

RUNNING BACK

CCUDING

5-7 • 208 • R • COASTAL CAROLINA

BORN: Nov. 24, 1992, in Summerville, S.C. HIGH SCHOOL: Summerville (S.C.) High School ACQUIRED: Draft #6 (219th overall), 2017 NFL YEAR: 1st • YEAR WITH BRONCOS: 1st

NFL GAMES PLAYED/STARTED: 2/0



HENDERSON AT A GLANCE:

- A rookie running back who appeared in one game with Denver in 2017.
- Started 39-of-50 games played at Coastal Carolina University, rushing 721 times for 4,635 yards (6.5. avg.) with 58 touchdowns.
- Set an NCAA Division I record by scoring a touchdown in 35 consecutive games (58 total touchdowns), spanning every game he appeared in during the 2014-16 seasons.
- Finished his collegiate career as Coastal Carolina's leading rusher in all major categories, including yards (4,635), attempts (732), rushing scores (58) and 100-yard rushing games (25).
- Selected by the Broncos in the sixth round (219th overall) of the 2017 NFL Draft.

CAREER TRANSACTIONS: Signed by Denver as a draft choice 5/10/17.

DITCHING



2017: Henderson made his NFL debut on special teams vs. LAC (9/11)... Saw action on special teams vs. Dal. (9/17).

COLLEGE: Henderson started 39-of-50 games played at Coastal Carolina University, rushing 721 times for 4,635 yards (6.5. avg.) with 58 touchdowns... Opened all nine games played at Coastal Carolina University, setting the NCAA Division I record by scoring at least one touchdown in 35 consecutive games (58 total scores)... Rushed 183 times for 1,156 yards (6.3 avg.) with 16 touchdowns in addition to catching 20 passes for 190 yards (9.5 avg.) with two scores... Rushed for more than 100 yards in seven contests, ranking fourth in rushing yards per game (128.4) and fifth in total touchdowns (19) nationally... Started all 12 games, finishing with 222 rushes for 1,346 yards (6.1 avg.) with 16 touchdowns... Added 40 receptions for 403 yards (10.1 avg.) with three touchdowns... Named the Big South Conference Offensive Player of the Year and received recognition on the conference's first team.... Broke the NCAA FCS record for consecutive games with at least one touchdown (26)... Compiled eight 100-yard rushing games... Scored a touchdown in all 14 of his starts in 2014... Posted a career-best 1,534 rushing yards on 234 carries (6.6 avg.) with 20 touchdowns in addition to catching 33 passes for 289 yards (8.8 avg.)... Named First-Team All-Big South after leading the conference in rushing yards per game (109.6), total rushing yards (1,534) and rushing scores (20).

PERSONAL: Henderson was named a finalist for South Carolina's 2010 Mr. Football as a senior at Summerville (S.C.) High School... Voted as the Class 4A Running Back of the Year by the South Carolina Coaches Association, leading the state in rushing yards with 2,345 yards while scoring 27 touchdowns... Finished as his school's all-time leading rusher with 4,661 yards to go along with 53 career touchdowns... De'Angelo Henderson was born on Nov. 24, 1992, in Summerville, S.C.

HENDERSON'S REGULAR SEASON RECORD

DECEMBE

				ทบง	IIIIU				nE	PEININ	ıu				ouun	IIVU		
Year Club	G	S	No.	Yds.	Avg.	LG	TD	No.	Yds.	Avg.	LG T	D T	D	TDr	TDp	TDrt	2pt F	Pts.
2017 Denver	2	0	0	0	_	_	0	0	0	_	_	0	0	0	Ö	0	0	0
CAREER TOTALS	2	0	0	0	_	_	0	0	0	_	_	0	0	0	0	0	0	0

DE'ANGELO HENDERSON'S 2017 GAME-BY-GAME

2017 D		RU	SHIN	IG			RECEIVING					SCORING		
Date	Opponent	P/S	No.	Yds.	Avg.	LG	TD	No.	Yds.	Avg.	LG	TD	2pt.	Pts.
Sep 11	vs. LA Chargers*	Р	0	0	_	_	0	0	0	_	_	0	0	0
Sep 17	vs. Dallas*	Р	0	0	_	_	0	0	0	_	_	0	0	0
Season Totals		2/0	0	0	_	_	0	0	0	_	_	0	0	0



JEFF HEUERMAN

TIGHT END

6-5 • 255 • 3RD YR. • OHIO STATE BORN: Nov. 24, 1992, in Naples, Fla.

Нідн School: Barron Collier High School, Naples, Fla.

Acquired: Draft #3 (92nd overall), 2015
NFL Year: 3rd • Year with Broncos: 3rd

NFL GAMES PLAYED/STARTED: 14/2



HEUERMAN AT A GLANCE:

- A third-year tight end who played 14 games (2 starts) with Denver (2016-17) after missing his initial NFL season in 2015 with a knee injury suffered during rookie mini camp.
- Played 51 career games (36 starts) at Ohio State University, totaling 52 receptions for 792 yards (15.2 avg.) with seven touchdowns in four seasons.
- Tallied 17 catches for 207 yards (12.2 avg.) with two touchdowns as a senior team co-captain, helping the Buckeyes to the 2014 College Football Playoff National Championship.
- Selected by the Broncos in the third round (92nd overall) of the 2015 NFL Draft.

CAREER TRANSACTIONS: Signed by Denver as a draft choice 6/4/15.



2017: Heuerman caught one pass for 20 yards vs. LAC (9/11)... Posted one catch for 15 yards vs. Dal. (9/17).

2016: Heuerman played 12 games (2 starts), catching nine passes for 141 yards (15.7 avg.)... Made his NFL debut and made one catch for 29 yards at Cin. (9/25)... Made two catches for 40 yards (20.0 avg.) vs. N.E. (12/18)... Made his first career start and caught three passes for 32 yards (10.7 avg.) at K.C. (12/25).

2015: Selected in the third round of the 2015 NFL Draft (92nd overall), Heuerman tore his ACL in rookie mini camp and missed the 2015 season.

COLLEGE: Heuerman played 51 career games (36 starts) at Ohio State University, totaling 52 receptions for 792 yards (15.2 avg.) with seven touchdowns in four seasons... Served as one of Ohio State University's co-captains, starting 14-of-15 games played and tallying 17 catches for 207 yards (12.2 avg.) with two touchdowns his senior year... Helped lead the Buckeyes to the College Football Playoff National Championship... Named a second-team All-Big Ten Conference selection and was on the John Mackey Award (nation's top tight end) mid-season watch list... Started all 14 games as a junior, recording career highs in receptions (26), receiving yards (466) and touchdowns (4) while earning All-Big Ten honorable mention honors... Led all Buckeyes receivers with 17.9 yards per reception... Named the Mackey Award Player of the Week following his career-best five-catch, 116-yard receiving outing vs. Purdue (11/2/13).

PERSONAL: Heuerman earned all-conference, all-area and all-district honors as a senior at Barron Collier High School in Naples, Fla... Led Barron Collier to three District 3A titles... Played hockey for eight years and competed on the junior circuit... His father, Paul, was a basketball captain at Michigan and his brother, Mike, played tight end at Notre Dame... Last name is pronounced HIRE-mun... Jeff Heuerman was born on Nov. 24. 1992. in Naples. Fla.

	HE	UEF	RMA	N'S F	REGU	LAF	SEA	SON	REC	ORI)		
				REC	CEIVING					SCOR	ING		
Year Club	G	S	No.	Yds.	Ava.	LG	TD	TD	TDr	TDn	TDrt	2pt	Pts.
2015 Denver				IN	Jurěd R	ESERVE						•	
2016 Denver	12	2	9	141	15.7	31	0	0	0	0	0	0	0
2017 Denver	2	0	2	35	17.5	20	0	0	0	0	0	0	0
CAREER TOTALS	14	2	11	176	16.0	31	Ó	Ō	Ó	Ó	Ó	Ó	Ó

JEFF HEUERMAN'S 2017 GAME-BY-GAME

2017 DI	ENVER (2-0)			REC	EIVIN	IG		SCOR	ING
Date	Opponent	P/S	No.	Yds.	Avg.	LG	TD	2pt.	Pts.
Sep 11	vs. LA Chargers*	Р	1	20	20.0	20	0	0	0
Sep 17	vs. Dallas*	Р	1	15	15.0	15	0	0	0
Season 1	Totals	2/0	2	35	17.5	20	0	0	0



ANDY JANOVICH

FULLBACK

6-1 • 238 • 2ND YR. • NEBRASKA
BORN: May 23, 1993, in Gretna, Neb.
HIGH SCHOOL: Gretna (Neb.) High School
ACQUIRED: Draft #6 (176th overall), 2016

NFL YEAR: 2nd • YEAR WITH BRONCOS: 2nd

NFL GAMES PLAYED/STARTED: 13/6



JANOVICH AT A GLANCE:

- A second-year fullback who saw action in 13 games (6 starts) with Denver (2016-17), rushing four times for 33 yards (8.3 avg.) with one touchdown and catching five passes for 44 yards (8.8 avg.).
- Appeared in 50 games (10 starts) for the University of Nebraska, contributing on offense and special teams.
- Led Nebraska with 13 special-teams tackles in 2015, earning honorable mention All-Big Ten Conference accolades.
- Attended Gretna (Neb.) High School, where he was named first-team All-Nebraska by the Omaha World-Herald as a linebacker.
- Selected by the Broncos in the sixth round (176th overall) of the 2016 NFL Draft.

CAREER TRANSACTIONS: Signed by Denver as a draft choice 5/12/16.



2017: Janovich started vs. LAC (9/11)... Saw action on offense and special teams vs. Dal. (9/17).

2016: Selected by the Broncos in the sixth round (176th overall) of the 2016 NFL Draft, Janovich saw action in 11 games (5 starts) before being placed on injured reserve on Dec. 2... Rushed four times for 33 yards (8.3 avg.) with one touchdown and caught five passes for 44 yards (8.8 avg.) vs. Car. (9/8)... Scored on a 28-yard touchdown run on his first NFL carry against the Panthers to became just the third player in franchise history over the last 30 years to score on his first career rushing attempt... Started his first NFL game at Cin. (9/25).

COLLEGE: Janovich appeared in 50 games (10 starts) for the University of Nebraska, contributing on offense at fullback and on various special-teams units... Appeared in 13 games (6 starts) as a senior, finishing with 42 carries for 265 yards (6.3 avg.) with three touchdowns and led the team with 13 special-teams tackles... Totaled 113 yards of offense vs. Southern Miss (9/27)... Saw action in 13 games (2 starts) and caught one pass for 16 yards in 2014... Awarded a scholarship prior to the start of his sophomore season and played 13 games, but did not register any statistics.

PERSONAL: Janovich attended Gretna (Neb.) High School, where he was named first-team All-Nebraska by the *Omaha World-Herald* as a linebacker and was part of the *Lincoln Journal Star's* second-team Super State squad as a senior... Led Gretna to the Nebraska Class B semifinals in his senior campaign, leading the team with 112 tackles and rushing for 799 yards with 18 touchdowns... Selected to play in the Nebraska Shrine Bowl... Enjoyed a perfect record during final two seasons in wrestling, winning the 2012 Class B 220-pound championship with a 46-0 record and 2011 the 189-pound title with a 53-0 record... Majored in management at the University of Nebraska... Named to the Nebraska Scholar-Athlete Honor Roll in the spring of 2013... Andy Janovich was born on May 23, 1993, in Gretna, Neb.

JANOVICH'S REGULAR SEASON RECORD

				RUS	HING				KE	CFIVIN	lG				SCUR	ING		
Year Club	G	S	No.	Yds.	Avg.	LG	TD	No.	Yds.	Avg.	LG	TD	TD	TDr	TDp	TDrt	2pt I	Pts.
2016 Denver	11	5	4	33	8.3	28t	- 1	5	44	8.8	13	0	1	- 1	Ö	0	0	6
2017 Denver	2	1	0	0	_	_	0	0	0	_	_	0	0	0	0	0	0	0
CAREER TOTALS	13	6	4	33	8.3	28t	- 1	5	44	8.8	13	0	- 1	- 1	0	0	0	6

ADDITIONAL STATISTICS: Special-teams tackles — 2016 (2), TOTAL (2)

JANOVICH'S SINGLE-GAME HIGHS


(Postseason in parentheses)

Rushes — 1, four times, last vs. Houston, 10/24/16. Rushing yards — 28 vs. Carolina, 9/8/16. Longest rush —28t vs. Carolina, 9/8/16. Rushing touchdowns —1 vs. Carolina, 9/8/16. Receptions — 1, five times, last vs. Kansas City, 11/27/16. Receiving yards — 13 at Cincinnati, 9/25/16. Longest reception —13 at Cincinnati, 9/25/16.



ANDY JANOVICH'S 2017 GAME-BY-GAME

2017 D	ENVER (2-0)			RU	SHIN	IG			REC	EIVII	NG		SCOR	ING
Date	Opponent	P/S	No.	Yds.	Avg.	LG	TD	No.	Yds.	Avg.	LG	TD	2pt.	Pts.
Sep 11	vs. LA Chargers*	S	0	0	_	_	0	0	0	_	_	0	0	0
Sep 17	vs. Dallas*	Р	0	0	_	_	0	0	0	_	_	0	0	0
Season	Totals	2/1	0	0	_	_	0	0	0	_	_	0	0	0



ZACH KERR

DEFENSIVE END

6-2 • 334 • 4TH YR. • DELAWARE

Born: Aug. 29, 1990, in Virginia Beach, Va.

HIGH SCHOOL: Quince Orchard High School, Gaithersburg, Md.

Acquired: Unrestricted Free Agent (Ind.), 2017
NFL Year: 4th • Year with Broncos: 1st

NFL GAMES PLAYED/STARTED: 36/8

KERR AT A GLANCE:

- A fourth-year defensive linemen who appeared in 36 games (8 starts) during his first four seasons in the NFL with Indianapolis (2014-16) and Denver (2017).
- Appeared in 12 games (4 starts) with the Colts in 2016, totaling 19 tackles (11 solo), 2.5 sacks (15.5 yds.) and one fumble recovery.
- Earned All-Colonial Athletic Association honors as a junior and senior at the University of Delaware (2012-13) after beginning his collegiate career at the University of Maryland (2009-11).
- Joined the Broncos as an unrestricted free agent (Indianapolis) on March 9, 2017.
- Entered the NFL as a college free agent with Indianapolis on May 11, 2014.

CAREER TRANSACTIONS: Signed by Indianapolis as a college free agent 5/11/14; Signed by Denver 3/9/17.



2017: Kerr was inactive vs. LAC (9/11) and vs. Dal. (9/17).

2016: Kerr played 12 games (4 starts) with Indianapolis, recording 19 tackles (11 solo), 2.5 sacks (15.5 yds.) and one fumble recovery... Totaled a career-high five solo tackles and one sack at Den. (9/18).

2015: Kerr participated in 12 games (4 starts) with the Colts, notching 29 tackles (16 solo) and one pass defensed... Opened the final four games of the season, recording 15 tackles (9 solo) in those contests.

2014: Kerr, who entered the NFL as a college free agent with Indianapolis on May 11, saw action in 12 games as a rookie... Contributed 16 tackles (11 solo), three sacks (6 yds.), one pass defensed and one forced fumble... Produced his first career sack vs. Ten. (9/8)... Posted one sack (4 yds.) and one pass defensed vs. Cin. (10/19).

COLLEGE: Kerr played two seasons at the University of Delaware (2012-13) after beginning his collegiate career at the University of Maryland (2009-11)... Started all 22 games played with the Blue Hens after appearing in 25 contests at Maryland... Finished his senior season at Delaware with 57 tackles (28 solo), 3.5 sacks, four passes defensed and two forced fumbles en route to first-team All-Colonial Athletic Association honors... Earned second-team All-CAA honors as a junior after starting all 11 games and leading a defensive front that ranked second in the conference in rushing defense (134.2 ypg)... Finished his junior season with 27 tackles (15 solo), one sack, one interception and two fumble recoveries... Recorded 23 tackles (8 solo) in his two season at Maryland before sitting out the 2011 season due to NCAA transfer rules.

PERSONAL: Kerr attended Quince Orchard High School in Gaithersburg, Md., and spent one season at Fork Union (Va.) Military Academy before college... Earned all-Met, all-county and all-state honors in both 2006 and 2007... Zach Kerr was born on Aug. 29, 1990, in Virginia Beach, Va.

			KE	RR'	S R	EG	JLAR S	SEAS	ON	RE	COF	RD			
Year	Club	G	S	UT	Α	TT	S-Yds.	I-Yds.	PD	FF	FR	TD-Int.	TD-FR	S	Pts.
2014	Indianapolis	12	0	11	5	16	3-6	0-0	1	1	0	0	0	0	0
2015	Indianapolis	12	4	16	13	29	0-0	0-0	1	0	0	0	0	0	0
2016	Indianapolis	12	4	11	8	19	2.5-15.5	0-0	0	0	1	0	0	0	0
2017	Denver	0	0	0	Ó	0	0-0	0-0	0	0	0	0	0	0	0
CARE	R TOTALS	36	8	38	26	64	5.5-21.5	0-0	2	1	- 1	Ó	Ó	Ó	Ó

ZACH KERR'S 2017 GAME-BY-GAME

2017 D	ENVER (2-0)		T⊿	CKLE	ES						
Date Sep 11 Sep 17	Opponent vs. LA Chargers* vs. Dallas*	P/S	UT	A	π	S-Yds. INACTIVE INACTIVE	I-Yds.	PD	FF	FR	
Season	Totals	0/0	0	0	0	0-0	0-0	0	0	0	



CASEY KREITER

LONG SNAPPER

6-1 • 250 • 2ND YR. • IOWA

BORN: Aug. 13, 1990, in DeWitt, Iowa

HIGH SCHOOL: Central High School, DeWitt, Iowa

Acquired: Free Agent, 2016

NFL YEAR: 2nd • YEAR WITH BRONCOS: 2nd

NFL GAMES PLAYED/STARTED: 12/0

E Constitution of the Cons

KREITER AT A GLANCE:

- A second-year long snapper who appeared in 12 games with Denver in 2016-17 after spending training camp with Dallas in 2014 and 2015.
- Snapped in 40 games for the University of Iowa, earning honorable mention All-Big Ten Conference honors as a senior.
- Joined the Broncos as a free agent on March 17, 2016.
- Entered the NFL with Dallas as a college free agent on May 12, 2014.

CAREER TRANSACTIONS: Signed Dallas as a college free agent 5/12/14; Waived by Dallas 8/26/14; Signed by Dallas 3/17/15; Waived by Dallas 8/31/15; Signed by Denver 4/7/16.



2017: Kreiter snapped vs. LAC (9/11)... Made one special-teams tackle vs. Dal. (9/17).

2016: Kreiter appeared in 10 games with the Broncos before suffering a season-ending calf injury... Made his NFL debut vs. Car. (9/8)... Snapped and made one special-teams tackle at S.D. (10/13)... Placed on injured reserve on Dec 16.

2015: Kreiter competed with Dallas in training camp and was waived during final roster cutdowns on Aug. 31.

2014: Kreiter spent training camp with Dallas before being waived on Aug. 26.


COLLEGE: Kreiter snapped in 40 games for the University of Iowa, earning honorable mention All-Big Ten Conference honors as a senior... Recorded nine special-teams tackles during his career on punt coverage... Named Academic All-Big Ten in his last three seasons in college.

PERSONAL: Kreiter attended Central High School in DeWitt, Iowa, where he earned first team all-state honors as a senior and second team accolades as a junior... Competed in wrestling, baseball and track and field... Spent his time out of football teaching in Iowa... Casey Kreiter was born on Aug. 13, 1990, in DeWitt, Iowa.

KREITER'S REGULAR SEASON RECORD

Year	Club	G	S
2016	Denver	10	0
2017	Denver	2	0
CARE	ER TOTALS	12	Ó

ADDITIONAL STATISTICS: Special-teams tackles — 2016 (1), 2017 (1), TOTAL (2)



BRENDAN LANGLEY

CORNERBACK

6-0 • 199 • R • LAMAR

BORN: Oct. 16, 1994, in Marietta, Ga.

HIGH SCHOOL: Carlton J. Kell High School, Marietta, Ga.

Acquired: Draft #3b (101st overall), 2017
NFL Year: 1st • Year with Broncos: 1st

NFL GAMES PLAYED/STARTED: 1/0



LANGLEY AT A GLANCE:

- A rookie cornerback who played one game with Denver in 2017.
- Appeared in 22 games (14 starts) in two seasons at Lamar University (2015-16) after beginning his collegiate career at the University of Georgia (2013-14).
- Registered 76 tackles (52 solo), seven interceptions (135 yds.), 27 passes defensed, one forced fumble and one fumble recovery in 31 games played (18 starts) during his collegiate career.
- Named First-Team All-Southland Conference as a defensive back and return specialist following the 2016 season.
- Selected by the Broncos in the third round (101st overall) of the 2017 NFL Draft.

CAREER TRANSACTIONS: Signed by Denver as a draft choice 5/12/17.



2017: Langley made his NFL debut on special teams vs. LAC (9/11)... Was inactive vs. Dal. (9/17).


COLLEGE: Langley appeared in 22 games (14 starts) in two seasons at Lamar University (2015-16) after beginning his collegiate career at the University of Georgia (2013-14)... Started all 11 games played in 2016 recording 43 tackles (28 solo), six interceptions (49 yds.), 13 passes defensed and one forced fumble... Named First-Team All-Southland Conference as a defensive back and return specialist... Led the Southland Conference and tied for fifth nationally with his six picks... Returned 21 punts for 245 yards (11.7 avg.) with two touchdowns... Played 11 games (3 starts) at wide receiver and cornerback in his first season at Lamar... Finished with 21 tackles (16 solo), one interception returned for a touchdown (86 yds.) and 12 passes defensed... Caught four passes for 51 yards (12.8 avg.) with one touchdown... Did not play during the 2014 season at Georgia... appeared in nine games (4 starts) at Georgia as a true freshman.

<u>PERSONAL:</u> Langley was named the *Marietta Daily Journal* Cobb Defensive Player of the Year following his senior season at Kell High School in Marietta, Ga... Recorded 60 tackles, four interceptions and one fumble recovery while contributing on offense, defense and special teams... Brendan Langley was born on Oct. 16, 1994, in Marietta, Ga.

	L	AN	GLE	Y'S	RE	GULA	RSEA	SOI	N R	EC	ORD			
Year Club	G	S	UT	Α	TT	S-Yds.	I-Yds.	PD	FF	FR	TD-Int.	TD-FR	S	Pts.
2017 Denver	1	0	0	0	0	0-0	0-0	0	0	0	0	0	0	0
CAREER TOTALS	- 1	0	0	0	0	0-0	0-0	0	0	0	0	0	0	0

BRENDAN LANGLEY'S 2017 GAME-BY-GAME

2017 D	ENVER (2-0)		T⊿	CKLE	ES						
Date	Opponent	P/S	UT	Α	TT	S-Yds.	I-Yds.	PD	FF	FR	
Sep 11	vs. LA Chargers*	Р	0	0	0	0-0	0-0	0	0	0	
Sep 17	vs. Dallas*					INACTIVE					
Season	Totals	1/0	0	0	0	0-0	0-0	0	0	0	



CODY LATIMER

WIDE RECEIVER

6-2 • 215 • 4TH YR. • INDIANA BORN: Oct. 10, 1992, in Dayton, Ohio

HIGH SCHOOL: Jefferson Township High School, Dayton, Ohio

Acquired: Draft #2 (56th overall), 2014

NFL Year: 4th • Year with Broncos: 4th

NFL GAMES PLAYED/STARTED: 36/2 • POSTSEASON GP/GS: 3/0

LATIMER AT A GLANCE:

- A fourth-year wide receiver who played 36 regular-season games (2 starts) and three postseason contests in his first four seasons with Denver.
- Caught eight passes for 76 yards (9.5 avg.) and made six special-teams tackles in addition to returning eight kickoffs for 200 yards (25.0 avg.) in 2016.
- Totaled two receptions for 23 yards (11.5 avg.) and two kickoff returns for 22 yards (11.0 avg.) during his rookie season in 2014.
- Opened 24-of-32 games at Indiana University and finished his collegiate career ranked seventh in school history in receptions (135) and yards (2,042).
- Made at least one catch in every game played for Indiana, tying for the fourth most 100-yard receiving games (7) by a Hoosier.
- Selected by the Broncos in the second round (56th overall) of the 2014 NFL Draft.

CAREER TRANSACTIONS: Signed by Denver as a draft choice 6/2/14.



2017: Latimer made one special-teams stop on punt coverage vs. LAC (9/11)... Caught two passes for 22 yards (11.0 avg.) vs. Dal. (9/17).

2016: Latimer caught eight passes for 76 yards (9.5 avg.) and made six special-teams tackles in 12 games played (1 start)... Returned eight kickoffs for 200 yards (25.0 avg.)... Posted two special-teams tackles vs. Car. (9/8)... Caught two passes for 12 yards (6.0 avg.) and made one special-teams stop vs. Ind. (9/18)... Caught one pass for 10 yards and returned three kickoffs for 83 yards (27.7 avg.), including a 46-yard kickoff return, at Cin. (9/25)... Converted a first down on a career-long 16-yard reception on a fake punt at Ten. (12/11)... Returned two kickoffs for 52 yards (26.0 avg.) and made two special-teams tackle vs. N.E. (12/18)... Matched a career-high with three catches for 28 yards (9.3 avg.) vs. Oak. (1/1).

2015: Latimer played 14 regular-season games (1 start) and three postseason contests, making six catches for 59 yards (9.8 avg.) with one touchdown... Caught three passes for 30 yards (10.0 avg.) vs. K.C. (11/15)... Made his first career start and caught two passes for 22 yards (11.0 avg.) with one touchdown at Chi. (11/22)... Recorded a pair of catches for 18 yards (9.0 avg.) in Denver's AFC Divisional Playoff Game vs. Pit. (1/17)... Caught one pass for 13 yards and made two special-teams tackles in the Bronocs' AFC Championship Game vs. N.E. (1/24)... Saw action on offense and special teams in Denver's Super Bowl 50 victory vs. Car. (2/7).

2014: Selected by the Broncos in the second round (56th overall) of the 2014 NFL Draft, Latimer appeared in eight regular-season games as a rookie and totaled two receptions for 23 yards (11.5 avg.) and two kickoff returns for 22 yards (11.0 avg.)... Made his Broncos debut in the season opener vs. Ind. (9/7) and saw action in 10 special-teams plays... Recorded his first career kickoff return (8 yds.) at N.E. (11/2)... Hauled in his first career reception at Oak. (11/9).

COLLEGE: Latimer played 32 games (24 starts) at Indiana University and finished his collegiate career ranked seventh in school history in receptions (135) and yards (2,042)... Made at least one catch in every game played for the Hoosiers, tying for the fourth most 100-yard receiving games (7) at Indiana... Started all 12 games as a senior and led_the team with 72 receptions for 1,096 yards (15.2 avg.) with nine touchdowns... Named a second-team All-Big Ten Conference selection for the second consecutive season and was recognized as Indiana's Anthony Thompson Most Valuable Player.

PERSONAL: Latimer competed at wide receiver and defensive back at Jefferson Township High School in Dayton, Ohio, where he was named a first-team all-conference selection following his senior season... Scored 12 offensive touchdowns, one defensive touchdown and five special-teams touchdowns during his final prep campaign... Latimer's late father, Colby, was a member of the Bowling Green football team in 1986... Raises money for the American Cancer Society by donating proceeds from T-shirt sales on his personal website... Cody Derek Latimer was born on Oct. 10, 1992, in Dayton, Ohio.

LATIMER'S REGULAR SEASON RECORD

				RECEI	VING				PUNT	RETU	RNS			KICK	OFF R	ETURN	NS .
Year Club	G	S	No.	Yds.	Avg.	LG	TD	No.	Yds.	Avg.	LG	TD	No.	Yds.	Avg.	LG	TD.
2014 Denver	8	0	2	23	11.5	14	0	0	0	_	_	0	2	22	11.0	14	0
2015 Denver	14	1	6	59	9.8	15	1	0	0	_	_	0	0	27	_	27	0
2016 Denver	12	1	8	76	9.5	16	0	0	0	_	_	0	8	200	25.0	46	0
2017 Denver	2	0	2	22	11.0	13	0	0	0	_	_	0	2	61	30.5	36	0
CAREER TOTALS	36	2	18	180	10.0	16	- 1	0	0	_	_	0	12	310	25.8	46	0

ADDITIONAL STATISTICS: Special-teams tackles — 2015 (4), 2016 (6), 2017 (1), TOTAL (11). Special-teams FR — 2017 (1), TOTAL (1). Miscellaneous tackles — 2015 (1), 2016 (1), TOTAL (2). Rushing — 2015 (2 rushes for 1 yard (0.5 avg., 0 TD)), TOTAL (2 rushes for 1 yard (0.5 avg., 0 TD)).

LATIMER'S POSTSEASON RECORD

				RECE	IVING			K	ICKOF	F RET	URNS		KICKO)FF RI	ETURN	S
Year Club	G	S	No.	Yds.	Avg.	LG	TD	No.	Yds.	Avg.	LG TD	No. Y	ds.	Avg.	LG T	D.
2014 Denver	0	0	0	0	0.0	_	0	0	0	0.0	— 0	0	0	0.0	_	0
2015 Denver	3	0	2	18	9.0	12	0	0	0	0.0	— 0	0	0	0.0	_	0
CAREER TOTALS	3	0	2	18	9.0	12	0	0	0	0.0	— 0	0	0	0.0	_	0

ADDITIONAL STATISTICS: Special-teams tackles — 2015 (2), TOTAL (2).

CODY LATIMER'S 2017 GAME-BY-GAME

2017 D	ENVER (2-0)			REC	EIVIN	IG		SCOR	RING
Date	Opponent	P/S	No.	Yds.	Avg.	LG	TD	2pt.	Pts.
Sep 11	vs. LA Chargers*	Р	0	0	_	_	0	0	0
Sep 17	vs. Dallas*	Р	2	22	22.0	13	0	0	0
Season T	Totals	2/0	2	22	22.0	13	0	0	0



RON LEARY

0,

GUARD

6-3 • 320 • 6TH YR. • MEMPHIS

Born: April 29, 1989, in Baton Rouge, La.

HIGH SCHOOL: Southern Lab High School, Baton Rouge, La.

Acquired: Unrestricted Free Agent (Dal.), 2017

NFL YEAR: 6th • YEAR WITH BRONCOS: 1st

NFL Games Played/Started: 50/49 • Postseason GP/GS: 3/3

LEARY AT A GLANCE:

- A sixth-year offensive lineman who started 49-of-50 regular-season games and three playoff contests during his first six NFL seasons with Dallas (2012-16) and Denver (2017).
- Appeared in 13 games (12 starts) in 2016, helping Dallas rank second in the NFL in rushing (149.8 ypg) as part of an offensive line that Pro Football Focus ranked No. 1 in both run blocking and pass blocking.
- Did not allow a sack during the 2016 season according to STATS LLC.
- Started 31-of-32 possible regular-season games for the Cowboys from 2013-14 after spending most of his rookie season on the team's practice squad.
- Contributed to Dallas allowing the fourth-fewest sacks (65) in the NFL during the 2013-14 seasons while posting the league's fifth-highest rushing average (4.6) in that span.
- Played 44 games (36 starts) at left tackle and right guard at the University of Memphis, earning second-team All-Conference USA honors as a senior.
- Joined the Broncos as an unrestricted free agent (Dallas) on March 9, 2017.
- Entered the NFL as a college free agent with Dallas on April 30, 2012.

<u>CAREER TRANSACTIONS:</u> Signed by Dallas as a college free agent 4/30/12; Waived by Dallas 8/31/12; Signed by Dallas (practice squad) 9/1/12; Signed by Dallas (active roster) 12/22/12; Signed by Denver as an unrestricted free agent 3/9/17.



2017: Leary started at right guard in his Broncos debut vs. LAC (9/11)... Started at right guard vs. Dal. (9/17).

2016: Leary opened 12-of-13 regular-season games and one postseason contest, helping Dallas rank second in the NFL in rushing (149.8 ypg) as part of an offensive line that Pro Football Focus ranked No. 1 in both run blocking and pass blocking... Did not allow a sack according to STATS LLC... Blocked for an offense that ranked fifth in the NFL in total offense (376.7) and scoring (26.3 ppg).

2015: Leary started all four games played for the Cowboys... Battled a groin injury early in the season and started three of the first five games... Was inactive for 10 weeks before opening the team's season finale.

2014: Leary opened all 15 regular-season games and two postseason contests for Dallas, contributing to an offense that ranked in the top-10 in total offense (383.6 ypg), rushing (147.1 ypg) and scoring (29.2 ppg)... Made his postseason debut in Dallas' NFC Wild Card Game vs. Det. (1/4).

2013: Leary started all 16 games at left guard for Dallas after earning the starting job in training camp... Made his NFL debut and first career start vs. NYG (9/8).

2012: Leary, who entered the NFL with Dallas as a college free agent on April 30, spent most of the season on the team's practice squad before being promoted to the active roster for the final two games of the season.

<u>COLLEGE:</u> Leary appeared in 44 games (36 starts) at left tackle and right guard at the University of Memphis, earning second-team All-Conference USA honors as a senior... Was a three-year starter on the offensive line, opening 30 games at left tackle and six at right guard... Selected to the 2008 All-Conference USA Freshman Team after playing in eight-of-13 games at left tackle and right tackle.

PERSONAL: Leary began playing football during his junior year at South Lab High School in Baton Rouge, La., becoming a team captain and first-team All-District 7-1A honoree as a senior... Ron Leary was born on April 29, 1989, in Baton Rouge, La.

LEARY'S REGULAR SEASON RECORD

Year	Club	G	S
2012	Dallas	0	0
2013	Dallas	16	16
2014	Dallas	15	15
2015	Dallas	4	4
2016	Dallas	13	12
2017	Denver	2	2
CARE	ER TOTALS	50	49

LEARY'S POSTSEASON SEASON RECORD

Year	Club	G	S
2014	Dallas	2	2
2016	Dallas	1	1
CARE	ER TOTALS	3	3



PAXTON LYNCH

QUARTERBACK

6-7 • 245 • 2ND YR. • MEMPHIS

BORN: Feb. 12, 1994, in San Antonio

HIGH SCHOOL: Trinity Christian Academy, Deltona, Fla.

Acquired: Draft #1 (26th overall), 2016

NFL Year: 2nd • Year with Broncos: 2nd

NFL GAMES PLAYED/STARTED: 3/2



LYNCH AT A GLANCE:

- A second-year quarterback who played three games (2 starts) as a rookie with Denver in 2016, completing 49-of-83 passes (59.0%) for 497 yards with two touchdowns and one interception.
- Started all 38 games played at the University of Memphis, completing 758-of-1,205 passes (62.9%) for 8,863 yards with 59 touchdowns and 23 interceptions in addition to rushing for 17 scores.
- Finished second in school history in career passing yards (8,863), touchdown passes (59) and completion percentage (62.9).
- Led the Tigers to a 9-4 record as a junior in 2015, completing 296-of-443 passes for 3,776 yards (66.8%) with 28 touchdowns and four interceptions.
- Earned All-American Athletic Conference honors following his final two collegiate seasons.
- Selected by the Broncos in the first round (26th overall) of the 2016 NFL Draft.

CAREER TRANSACTIONS: Signed by Denver as a draft choice 6/9/16.



2017: Lynch was inactive vs. LAC (9/11) and vs. Dal. (9/17).

ADDITIONAL STATISTICS: Miscellaneous FR — 2016 (1), TOTAL (1).

2016: Selected by the Broncos in the first round (26th overall) of the 2016 NFL Draft, Lynch played three games (2 starts)... Completed 49-of-83 passes (59.0%) for 497 yards with two touchdowns and one interception the season.. Made his NFL debut when he entered the game in the second quarter at T.B. (10/2), finishing 14-of-24 passing (58.3%) for 170 yards with one touchdown (94.1 rtg.)... Made his first career start vs Atl. (10/9) and completed 23-of-35 passes (65.7%) for 223 yards with one touchdown and one interception (81.0 rtg.)... Led his first career win at Jac. (12/4), completing 12-of-24 passes (50.0%) for 104 yards while adding 11 yards rushing on two carries.

CÓLLEGE: Lynch opened all 38 games played at the University of Memphis, completing 758-of-1,205 passes (62.9%) for 8,863 yards with 59 touchdowns and 23 interceptions in addition to rushing for 17 scores... Started all 13 games in his final collegiate season as a redshirt junior, completing 296-of-443 passes (66.8%) for 3,776 yards with 28 touchdowns and four interceptions... Named one of five finalists for the Johnny Unitas Golden Arm Award and a semifinalist for the Davey O'Brien National Quarterback Award and the 79th Maxwell Award in addition to first-team All-American Conference... Tied an NCAA record for the most touchdown passes (7) in a half in the first half against SMU (11/28/15)... Started all 13 games for the Tigers in 2014, completing 259-of-413 passes (62.7%) for 3,031 yards with 22 touchdown and nine interceptions in addition to rushing for 321 yards and 13 scores... Established a school record for total yards of offense (3,352) while earning AAC second-team honors... Started 12 games as a redshirt freshman, throwing for 2,056 yards on 203-of-349 passing (58.2%) with nine touchdowns and 10 interceptions... Redshirted during his true freshman season at Memphis.

PERSONAL: Lynch played quarterback at Trinity Christian Academy in Deltona, Fla.... Passed for more than 3,000 yards combined during is junior and senior seasons despite missing half of his final season with a knee injury... Threw for 237 yards and three touchdowns in the Central Florida All-Star Game in December of 2011, earning the game's MVP award... Majored in Sports and Leisure Management at the University of Memphis... Earned Tiger 3.0 list recognition for the Fall 2012, Spring 2013 and Spring 2014 semesters... Paxton Lynch was born on Feb. 12, 1994, in San Antonio.

LYNCH'S REGULAR SEASON RECORD

PASSING														
Year Club	G	S	Att.	Comp.	Pct.	Yds.	Yds./Att.	TD	%	Int.	%	LG	Sack/Yds.	Rtg.
2016 Denver	3	2	83	49	59.0	497	6.0	2	2.4	1	1.2	31	9/42	79.2
2017 Denver	0	0	0	0	0	0	0/0	0	0	0	0	0	0/0	0
CAREER TOTALS	3	2	83	49	59.0	497	6.0	2	2.4	1	1.2	31	9/42	79.2



PAXTON LYNCH'S 2017 GAME-BY-GAME

2017 DENVER	(2-0)			P/	ASSI	NG						RUS	HING	3	
Opponent vs. LAC (9/11)* vs. Dal. (9/17)*	P/S	Att.	Comp.	Yds.	Pct.	11	VACT		S/Yds.	Rtg.	Att.	Yds.	Avg.	LG	TD
Season Totals	1/0	0	0	0	0	0	0	0	0/0	0	0	0	0	0	0

Season Totals	1/0	0	0	0	0	0	0	0	0/0	0	0	0	0	0	0
LYNCH	PE	RFORM	MS A	TA	HIGH	ı L	EVE	EL IN	His	FIRST C	AREE	ER S	TART		
MO	ST C	OMPLET	IONS I	BY A C	UART	ERI	BACK	IN HI	S BRO	ICOS START	ING DE	BUT			
	2. 3. 4.	Player Brian G Paxton Ken Kai Steve D Charley Brock C Hugh M	riese Lynch rcher eBerg Johnse Sweile	on		vs. vs. vs. at (at (Mia. Atl. Hou Cin. (Dak. (Chi. (ent (Da (9/13/ (10/9/2 (10/4/ 11/22/ (10/22/ 11/22/ 12/11/	(1999) (2016) (1987) (1981) (1972) (2015)	No. 24 23 22 21 20 20 20					



BRANDON MARSHALL

INSIDE LINEBACKER

6-1 • 250 • 6th Yr. • Nevada

BORN: Sept. 10, 1989, in Las Vegas

HIGH SCHOOL: Cimarron-Memorial High School, Las Vegas

Acquired: Free Agent, 2013

NFL YEAR: 6th • YEAR WITH BRONCOS: 5th

NFL GAMES PLAYED/STARTED: 49/42 • POSTSEASON GP/GS: 7/4

MARSHALL AT A GLANCE:

- A sixth-year linebacker who played 49 career regular-season games (42 starts) and seven playoff contests (4 starts) during his first six NFL seasons with Jacksonville (2012) and Denver (2013-17).
- Opened all 11 games played for Denver in 2016, registering 52 tackles (39 solo) and three passes defensed.
- Finished second on the Broncos with 101 tackles (76 solo) in 2015 in addition to tallying 1.5 sacks (10.5 yds.), one interception, four passes defensed and two forced fumbles.
- Voted by his teammates as the co-recipient of the 2015 Ed Block Courage Award after coming back from a foot injury to post his second consecutive 100-plus tackle season.
- Selected by the local media as the recipient of the Darrent Williams Good Guy Award in 2015, given annually to the Bronco who best exemplifies Williams' enthusiasm, cooperation and honesty while dealing with members of the press.
- Named a 2015 Broncos Community Ambassador award winner.
- Led the Broncos with 110 tackles (88 solo) in 2014 with that total ranking second in the NFL among first-year defensive starters.
- Spent the majority of the 2013 season on the Broncos' practice squad before being elevated to the active roster and appearing in four games (1 reg. season, 3 postseason).
- Saw action in five games for the Jaguars as a rookie in 2012 and contributed three special-teams tackles for the club.
- Totaled 259 career tackles, including 40 stops for a loss, as a four-year starter at the University of Nevada.
- Joined the Broncos as a practice-squad signee on Sept. 2, 2013.
- Selected by Jacksonville in the fifth round (142nd overall) of the 2012 NFL Draft.

CAREER TRANSACTIONS: Signed by Jacksonville as a draft choice 6/5/12; Waived by Jacksonville 10/27/12; Signed by Jacksonville 10/30/12; Waived by Jacksonville 11/1/12; Signed by Jacksonville (practice squad) 11/5/12; Signed by Jacksonville (active roster) 12/18/12; Waived by Jacksonville 8/30/13; Signed by Denver (practice squad) 9/2/13; Signed by Denver (active roster) 12/24/13.



2017: Marshall led the team with eight tackles (5 solo) vs. LAC (9/11)... Tied for the team lead with seven tackles (6 solo) vs. Dal. (9/17).

2016: Marshall started all 11 games played, finishing with 49 tackles (37 solo) and three passes defensed... Recorded six solo tackles vs. Car. (9/8)... Totaled four solo stops and one pass defensed vs. Ind. (9/18)... Led the team with nine tackles (4 solo) at Cin. (9/25)... Finished with six tackles (4 solo) and one pass defensed vs. K.C. (11/27)... Was inactive the final four games of the season with an injury.

2015: Marshall started all 16 regular-season games and all three postseason contests, totaling 100-plus tackles (101) for the second consecutive season and adding 1.5 sacks (10.5 yds.), one interception, four passes defensed and two forced fumbles... Teamed with ILB Danny Trevathan to become the first pair of Broncos since 2009 with 100-plus tackles each in a single season... Registered 14 tackles (9 solo), two passes defensed and one forced fumble in three postseason games... Made five tackles (4 solo) and forced a fumble that led to CB Bradley Roby's 21-yard game-winning fumble return with 0:27 remaining at K.C. (9/17)... Led the team with 12 tackles (11 solo) at Det. (9/27)... Picked off Steelers OB Ben Roethlisberger in the fourth quarter at Pit. (12/20)... Notched four tackles (3 solo) and one pass defensed in Denver's AFC Divisional Playoff Game vs. Pit. (1/17)... Posted five tackles (4 solo), one pass defensed and one forced fumble in Denver's AFC Championship Game vs. N.E. (1/24)... Tallied five tackles (2 solo) in Denver's Super Bowl 50 victory vs. Car. (2/7).

2014: Marshall played in 14 regular-season games (13 starts), totaling a team-high 110 tackles (88 solo), two sacks (17 yds.), one interception (0 yds.), nine passes defensed, one forced fumble and two special-teams stops... Racked up the second-most defensive stops by an NFL player in his first year as a starter

MARSHALL EMERGES AS A KEY CONTRIBUTOR

MOST TACKLES BY A FIRST-YEAR STARTER, NFL, 2014 (PRESS BOX TOTALS)

Player No. C.J. Moslev. Bal. 129 2 Brandon Marshall, Den. 110 Preston Brown Buf 108 108 Jelani Jenkins, Mia. Keenan Robinson, Was. 108

in 2014... Totaled a career-best 15 tackles (13 solo) at Stl. (11/16)... Led the team with nine solo tackles vs. Buf. (12/7) and swatted down a career-high three passes defensed to become just the sixth player in the NFL in 2014 to post at least nine tackles and three passes defensed in a single game... Notched his first career sack vs. K.C. (9/14)... Recorded his first career interception vs. Buf. (12/7)... Missed the final two games of the regular season with a foot injury before returning to start in Denver's AFC Divisional Playoff Game vs. Ind (1/11).

2013: Marshall spent the first 16 weeks of the 2013 season on Denver's practice squad after being waived by Jacksonville... Signed to the Broncos' active roster Dec. 24... Appeared in Denver's regular-season finale as well as all three playoff contests... Made his first career defensive tackle to go along with a special-teams stop at Oak. (12/29)... Contributed one special-teams tackle in Super Bowl XLVIII vs. Sea. (2/2).

2012: Selected by Jacksonville in the fifth round (142nd overall) of the 2012 NFL Draft. Marshall saw action in four of the team's first six games as a rookie before splitting time on the Jaguars' practice squad and active roster during the second half of the season... Posted three special-teams tackles.

COLLEGE: Marshall recorded 259 tackles (145 solo), 40 tackles for a loss, six sacks, three interceptions. seven fumble recoveries and three forced fumbles as a four-year starter at the University of Nevada... Made 102 tackles with 10 tackles for a loss as a senior to earn second-team All-Western Athletic Conference honors from Phil Steele Publications.

PERSONAL: Marshall played linebacker, running back and tight end at Cimarron-Memorial High School in Las Vegas, earning first-team All-Sunset Conference and second-team all-state as a senior... Finished his prep career with 68 tackles, 13 sacks, 57 quarterback pressures, four fumble recoveries and 10 offensive touchdowns... Received the 2017 Courage Award from the Harvard Graduate School of Education's Alumni of Color... Partnered with the Rose Andom Center in December 2014 to host a clothing drive benefiting survivors of domestic violence... Participated in the teams' Hometown Huddle event in 2014, the Broncos' annual Play 60 event for the 16 branches of Boys & Girls Clubs of Metro Denver... Brandon Markieth Marshall was born on Sept 10, 1989, in Las Vegas.

		M	AR:	SHA	LL'S	S RI	EGULA	R SE	ASC	N	REC	ORD			
Year	Club	G	S	UT	Α	TT	S-Yds.	I-Yds.	PD	FF	FR	TD-Int.	TD-FR	S	Pts.
2012	Jacksonville	5	0	0	0	0	0-0	0-0	0	0	0	0	0	0	0
2013	Denver	1	0	1	0	1	0-0	0-0	0	0	0	0	0	0	0
2014	Denver	14	13	88	22	110	2-17	1-0	9	1	0	0	0	0	0
2015	Denver	16	16	76	25	101	1.5-10.5	1-0	3	2	Ó	0	0	0	0
2016	Denver	11	11	39	13	52	0-0	0-0	3	0	Ó	0	0	0	0
2017	Denver	2	2	11	4	15	0-0	0-0	0	0	Ó	Ó	0	0	0
CARE	R TOTALS	49	42	215	64	279	3.5-27.5	2-0	15	3	Ó	Ó	Ó	Ó	Ó
BRON	COS TOTALS	44	42	215	64	279	3.5-27.5	2-0	15	3	Ŏ	Ŏ	Ŏ	Ŏ	Ŏ

ADDITIONAL STATISTICS: Special-teams tackles — 2012 (3), 2013 (1), 2014 (2), 2015 (1), TOTAL (7).

		IVI	IN ST	IAL	L 3	F 0 3 1	SEAS	OIA	NE		ND	
Club	G	S	UT	Α	TT	S-Yds.	I-Yds.	PD	FF	FR	TD-Int.	TD-F
Denver	3	0	0	0	0	0-0	0-0	0	0	0	0	

C Pts Year FR S 2013 0 0 0 Denver 4 2 6 0-0 0-0 0 Ó 2014 1 1 0 n 0 n 0 2015 Denver 3 3 9 5 14 0-0 0-0 2 1 0 0 U 0 0 7 7 CARFFR TOTALS 4 13 20 0-0 0-0 0 0

ADDITIONAL STATISTICS: Special-teams tackles — 2013 (1), TOTAL (1).


MARSHALL'S SINGLE-GAME HIGHS

(Postseason in parentheses)

Tackles — 15, at St. Louis, 11/16/14 (6 vs. Indianapolis, 1/11/15). Sacks — 1, 3x, last vs. Baltimore, 9/13/15 (none). Sack yards — 12 at Kansas City, 11/30/14 (none). Interceptions — 1, twice, last at Pittsburgh, 12/20/15 (none). Passes defensed — 3 vs. Buffalo, 12/7/14 (1, twice, last vs. New England, 1/24/16). Special-teams tackles — 1, seven times, last vs. Oakland, 12/13/15 (1 vs. Seattle, 2/2/14).

BRANDON MARSHALL'S 2017 BY-GAME

2017 D	ENVER (2-0)		T⊿	CKLE	ES						
Date	Opponent	P/S	UT	Α	TT	S-Yds.	I-Yds.	PD	FF	FR	
Sep 11	vs. LA Chargers*	S	5	3	8	0-0	0-0	0	0	0	
Sep 17	vs. Dallas*	S	6	1	7	0-0	0-0	0	0	0	
Season	Totals	2/2	11	4	15	0-0	0-0	0	0	0	



CONNOR McGovern

GUARD / CENTER

6-4 • 306 • 2ND YR • MISSOURI BORN: April 27, 1993, in Fargo, N.D.

HIGH SCHOOL: Shanley High School, Fargo, N.D.

ACQUIRED: Draft #5 (144th overall), 2016

NFL YEAR: 2nd • YEAR WITH BRONCOS: 2nd

NFL GAMES PLAYED/STARTED: 2/0



60

McGOVERN AT A GLANCE:

- A second-year offensive lineman who appeared in two games in 2017 after spending his entire rookie season on Denver's active roster.
- Appeared in 49 games (40 starts) for the University of Missouri, helping the team to two SEC East Division Championships.
- Attended Shanley High School in Fargo, N.D., where he led his school to two state titles and was named the North Dakota Gatorade Player of the Year.
- Selected by the Broncos in the fifth round (144th overall) of the 2016 NFL Draft.

CAREER TRANSACTIONS: Signed by Denver as a draft choice 5/13/16.



2017: McGovern made his NFL debut vs. LAC (9/11)... Saw action on offense and special teams vs. Dal. (9/17).

2016: Selected by the Broncos in the fifth round (144th overall) of the 2016 NFL Draft, McGovern was on Denver's active roster for the entire season but did not see any game action.

COLLEGE: McGovern appeared in 49 games (40 starts) for the University of Missouri, helping the team to two Southeast Conference East Division Championships... Started all 12 games at left tackle as a senior... Set school weight-room records in the squat (690 pounds for five repetitions)... Opened all 14 games as a junior, starting the first four games at right tackle before switching back to right guard for the final 10 contests... Contributed to the team's second consecutive SEC East Championship... Started all 14 games for the Tigers at right guard as a sophomore, playing a role in an offense that ranked 16th nationally in total offense (490.7 ypg) and 13th in scoring (39.1 ppg)... Helped the team to its first-ever SEC East title... Appeared in nine contests as a true freshman, seeing action at guard and on kick protection units.

PERSONAL: McGovern was named the North Dakota Gatorade Player of the Year as a senior after helping Shanley High School in Fargo, N.D., to its second consecutive state championship... Earned first-team all-state honors on offense as a senior in addition to all-state accolades on offense and defense his junior campaign... Racked up 89 tackles, three sacks and two forced fumbles on defense as a senior, while notching 49 stops and three sacks as a junior... Lettered in weightlifting and wrestling for two seasons... Connor McGovern was born on April 27, 1993, in Fargo, N.D.

MCGOVERN'S REGULAR SEASON RECORD

 Year
 Club
 G
 S

 2016
 Denver
 0
 0

 2017
 Denver
 2
 0

 CAREER TOTALS
 2
 0



ISAIAH MCKENZIE

WIDE RECEIVER

5-8 • 173 • R • Georgia

BORN: April 9, 1995, in Miami

Нідн School: American Heritage High School, Miami

Acquired: Draft #5b (172nd overall), 2017 NFL Year: 1st • Year with Broncos: 1st

NFL GAMES PLAYED/STARTED: 2/0



84

MCKENZIE AT A GLANCE:

- A rookie wide receiver and return specialist who returned five punts for 68 yards (13.6 avg.) as a rookie with Denver in 2017.
- Appeared in 35 games (11 starts) in three seasons at the University of Georgia (2014-16).
- Totaled 60 receptions for 823 yards (14.4 avg.) with seven touchdowns while also adding 37 carries for 329 yards (8.9 avg.) with four touchdowns during his collegiate career.
- Scored 17 total touchdowns in his collegiate career, finishing as Georgia's all-time record holder in punt return touchdowns (5) and total return touchdowns (6).
- Led the team with 44 receptions for 663 yards (14.4 avg.) with seven touchdowns in 2016 while adding 19 rushes for 134 yards (7.1 avg.) with two scores.
- Selected by the Broncos in the fifth round (172nd overall) of the 2017 NFL Draft.

CAREER TRANSACTIONS: Signed by Denver as a draft choice 5/8/17.



2017: McKenzie returned three punts for 48 yards (16.0 avg.) in his NFL debut vs. LAC (9/11)... Returned two punts for 20 yards (10.0 avg.) vs. Dal. (9/17).

<u>COLLEGE:</u> McKenzie played 35 games (11 starts) in three seasons at the University of Georgia (2014-16)... Appeared in 13 games (4 starts), finishing as UGA's leading receiver with 44 receptions for 663 yards (14.4 avg.) with seven touchdowns... Returned 23 punts for 245 yards (10.7 avg.) with one touchdowns... Set the school record for career punt return touchdowns (5) and overall return touchdowns (6)... Played all 12 games as a true freshman, matching the school record for punt return touchdowns (2) and total return touchdowns (3) in a single season.

<u>PERSONAL:</u> McKenzie attended American Heritage High School in Miami, where he was named to the *Orlando Sentinel* Florida Top 100... Finished his senior season with 41 receptions for 892 yards and seven touchdowns while rushing 22 times for 251 yards and seven touchdowns... Isaiah McKenzie was born on April 9. 1995. in Miami.

MCKENZIE'S REGULAR SEASON RECORD																	
RECEIVING								K	ICKOF	F RET	URN	S		KICK	OFF R	ETURI	NS
Year Club	G	S	No.	Yds.	Avg.	LG	TD	No.	Yds.	Avg.	LG	TD	No.	Yds.	Avg.	LG	TD
2017 Denver	2	0	0	0	_	_	0	0	0	_	_	0	5	68	13.6	31	0
CAREER TOTALS	2	0	0	0	_	_	0	0	0	_	_	0	5	68	13.6	31	0

ISAIAH MCKENZIE'S 2017 GAME-BY-GAME (Victories asterisked)

					,			,						
2017 D	ENVER (2-0)			RE	CEIVI	NG		P	UNT	RETU	RNS	,	SCOR	ING
Date	Opponent	P/S	No.	Yds.	Avg.	LG	TD	No.	Yds.	Avg.	LG	TD	2pt.	Pts.
Sep 11	vs. LA Chargers*	Р	0	0	_	_	0	3	48	16.0	31	0	0	0
Sep 17	vs. Dallas*	Р	0	0	_	_	0	2	20	10.0	20	0	0	0
Season	Totals	2/0	0	0	_	_	0	3	48	16.0	31	0	0	0



BRANDON McManus

KICKER

6-3 • 201 • 4TH YR. • TEMPLE BORN: July 25, 1991, in Philadelphia

HIGH SCHOOL: North Penn High School, Lansdale, Pa.

Acquired: Free Agent, 2014

NFL YEAR: 4th • YEAR WITH BRONCOS: 4th

NFL GAMES PLAYED/STARTED: 49/0 • POSTSEASON GP/GS: 4/0



McManus at a glance:

- A fourth-year kicker who has seen action in 49 regular-season games and four postseason contests for Denver (2014-17), making 69-of-85 career field goals (81.2%).
- Owns Denver's highest overall (regular season + postseason) field goal percentage, connecting on 79-of-95 attempts (83.2 pct.)
- Connected on 29-of 34 field goals (85.3%) in 2016, including three from 50-plus yards, in addition to converting 32-of-33 extra point attempts (97.0%).
- Finished the 2015 season tied for third in franchise history with 30 made field goals and ranked fourth in the NFL with a kickoff touchback percentage of 70.5.
- Named AFC Special Teams Player of the Month (October, 2015) after converting 10-of-11 field goals, including the first two game-winning kicks of his career.
- Totaled the second-most made field goals all-time in a single postseason (10-for-10) in 2015.
- Competed in the preseason with Indianapolis as a rookie in 2013 and with the N.Y. Giants in 2014 before being acquired by Denver in a trade.
- Received the 2012 College Football Performance Awards Specialist Trophy as the nation's best overall kicker following his senior year at Temple University.
- Holds Temple career records for points scored (338), field goals made (60) and punting average (45.4).
- Joined the Broncos on Aug. 26, 2014, in a trade with the N.Y. Giants in exchange for a seventh-round draft choice.

CAREER TRANSACTIONS: Signed by Indianapolis as a college free agent 4/30/13; Waived by Indianapolis 8/26/13; Signed to a future contract by N.Y. Giants on 1/2/14; Traded to Denver 8/26/14; Waived by Denver 11/25/14; Signed by Denver (practice squad) 12/4/14; Signed by Denver (active roster) 12/6/14.



2017: McManus finished 1-of-2 on field goal attempts and made all three extra points vs. LAC (9/11)... Connected on all six extra point attempts vs. Dal. (9/17).

2016: McManus connected on 29 field goals—three from 50-plus yards—on 34 attempts (85.3%) and on 32-of-33 extra point attempts (97.0%)... Finished 4-of-5 on field goals (23, 43, 33, 35) vs. Ind. (9/18)... Kicked three field goals (35, 46, 45) vs. Atl. (10/9)... Kicked two field goals—including a 55-yard field goal as time expired in the first half—at Oak. (11/6)... Connected on 3-of-4 field goal attempts—including his seventh career 50-yard field goal to give him third most in team history—and made a special-teams stop at N.O. (11/13)... Surpassed 300 points in his career against N.E. to become the 12th player (sixth fastest) in team history to reach that mark... Kicked a 52-yard field goal in the second quarter—his third 50-yard field goal of the season—in addition to running six yards on a fake field goal attempt at K.C. (12/25).

2015: McManus tied for third in franchise history with 30 made field goals (35 attempts), including three game-winning kicks, and added 35 extra points (36 attempts) for 125 total points... Totaled 55 touchbacks on 78 kickoffs for the league's fourth-best percentage (70.5)... Was a perfect 10-for-10 on field goals in Denver's three postseason games to represent the second-most made field goals all-time in a single postseason... Began the season with 13 consecutive field goals, which tied for second in Broncos history to start a season...

McManus the Most Accurate Kicker in Team History

BEST OVERALL (REG. SEASON + POSTSEASON) FIELD GOAL PERCENTAGE, BRONCOS HISTORY

	Player	FGM	FGA	PCT.
1.	Brandon McManus	79	95	83.1
2.	Matt Prater	150	181	82.9
3.	Jason Elam	410	508	80.7
4.	David Treadwell	106	138	76.8
5.	Rich Karlis	149	211	70.6

Was a perfect 4-for-4 (57, 56, 43, 33) vs. Bal. (9/13), becoming the second kicker in NFL history to convert two field goals of 56 yards or longer in the same game... Named AFC Special Teams Player for the Month for October after connecting on 10-of-11 field goals, including the first two game-winning kicks of his career... Kicked the game-winning 37-yard field goal on the first possession of overtime vs. Cin. (12/28)... Tied an NFL postseason record with five made field goals (28, 41, 51, 41, 45) in Denver's AFC Divisional Playoff Game vs. Pit. (1/17)... Tied K Matt Prater with his seventh made field goal of the season (including postseason) from 50-plus yards, connecting on both of his attempts (52, 31) in Denver's AFC Championship Game vs. N.E. (1/24)... Drilled three field goals (34, 33, 30) in Denver's Super Bowl 50 victory vs. Car. (2/7).

2014: McManus, who spent the preseason with the N.Y. Giants before being traded to Denver on Aug. 26, appeared in 15 regular-season games and one playoff contests for the Broncos... Connected on 9-of-13 (.692) field goals and converted all 41 PATs in addition to ranking fourth in the NFL in touchback percentage (70.3 / 64-of-91)... Waived on Nov. 25 before being signed back to the active roster on Dec. 6 to handle kickoff duties for the remainder of the season.

2013: McManus, who entered the NFL with Indianapolis as a college free agent, competed with the Colts during the preseason before being waived on Aug. 26.

COLLEGE: McManus holds Temple University career records for points scored (338), field goals made (60) and attempted (83) and punting average (45.4)... Named the recipient of the 2012 College Football Performance Awards Specialist Trophy as the nation's best overall kicker after converting 14-of-17 field goals and 32-of-33 extra point tries for 74 points... Punted 54 times for 2,433 yards (45.1 avg.), including 15 kicks of 50-plus yards as a senior... Earned All-Bio East first-team honors as a punter and was a second-team choice as a kicker.

PERSONAL: McManus was a four-year letterwinner as a kicker and punter at North Penn High School in Lansdale, Pa.... Selected to play in the 2009 Big 33 All-Star Game... Named a first-team All-Suburban One Conference selection and a first-team *Times-Herald* All-Area pick as a senior... Scored 229 career points and helped his team win district championships in 2005 and 2008 and conference titles in 2006 and 2008... Majored in biology/pre-med at Temple... Co-founded the Anti Bully Squad to create a permanent solution to bullying through education, advocation, awareness and prevention... Brandon Tyler McManus was born on July 25, 1991, in Philadelphia.

MCMANUS' REGULAR SEASON RECORD

				FIEL	D GOALS	3				PA	Ts	
Year Club	G	1-19	20-29	30-39	40-49	50-59	60+	TOTAL	Pct.	Md./Att.	Pct.	Pts.
2014 Denver	15	0/0	5/5	2/3	2/3	0/2	0/0	9/13	.692	41/41	1.000	68
2015 Denver	16	0/0	12/12	8/8	5/8	5/7	0/0	30/35	.857	35/36	.972	125
2016 Denver	16	0/0	9/9	10/10	7/9	3/5	0/1	29/34	.853	32/33	.970	119
2017 Denver	2	0/0	1/1	0/0	0/1	0/1	0/0	1/3	.333	9/9	1.000	12
CAREER TOTALS	49	0/0	27/27	20/21	14/21	8/16	0/1	69/85	.812	117/119	.983	324

ADDITIONAL STATISTICS: Kickoffs — 2014 (91 for 5,981 yards, 65.7 avg., 64 TBs), 2015 (78 for 5,012 yards, 64.3 avg., 55 TBs), 2016 (75 for 4,776 yards, 63.7 avg., 50 TBs), 2017 (12 for 780 yards, 65.0 avg., 12 TBs), T0TAL (256 for 16,549 yards, 64.6 avg., 181 TBs). Punts — 2015 (1 for 41 yards, 41.0 avg., 1 TB), T0TAL (1 for 41 yards, 41.0 avg., 1 TB). Special-Teams Tackle— 2016 (3), T0TAL (3). Carried one time for 6 yards at K.C. (12/25/16).

MCMANUS' POSTSEASON RECORD

				FIEL	PAIS							
Year Club	G	1-19	20-29	30-39	40-49	50-59	60+	TOTAL	Pct.	Md./Att.	Pct.	Pts.
2014 Denver	1	0/0	0/0	0/0	0/0	0/0	0/0	0/0	.000	0/0	0.0	0
2015 Denver	. 3	0/0	1/1	4/4	3/3	2/2	0/0	10/10	1.000	3/3	100.0	33
CAREER TOTA	LS 4	0/0	1/1	4/4	3/3	2/2	0/0	10/10	1.000	3/3	100.0	33

ADDITIONAL STATISTICS: Kickoffs — 2014 (4 for 235 yards, 58.8 avg., 2 TBs), 2015 (17 for 1,102 yards, 64.8 avg., 14 TBs), TOTAL (21 for 1,337 yards, 63.7 avg., 16 TBs).

MCMANUS' SINGLE-GAME HIGHS

(Postseason in parentheses)

Field goals made — 4, four times, last vs. Indianapolis, 9/18/16 (5 vs. Pittsburgh, 1/17/16). Field goals attempted — 5, three times, last vs. Indianapolis, 9/18/16 (5 vs. Pittsburgh, 1/17/16). Longest field goal made — 57 vs. Baltimore, 9/13/15 (52 vs. New England, 1/24/16). PATs made — 6, twice, last vs. Dallas, 9/17/17 (2 vs. New England, 1/24/16). Points scored — 14, twice, last vs. Indianapolis, 9/18/16 (15 vs. Pittsburgh, 1/17/16).

MCMANUS' GAME-WINNING KICKS (3)

Date	Opponent	Down/Tied	Distance	Time Left	Drive/T.O.P.
10/4/15	vs. Minnesota	20-20, 4th	39 yards	1:51. 4th	9-55-3:20
10/18/15	at Cleveland	23-23, OT	34 yards	4:56, OT	13-72-6:42
12/28/15	vs. Cincinnati	17-17, OT	37 yards	10:00, OT	14-61-5:00



BRANDON McMANUS' 2017 GAME-BY-GAME

2017 D	ENVER (2-0)			F	IELD	GOA	LS				PATs			
Date	Opponent	P/S	10-19	20-29	30-39	40-49	50-59	60+	TOTAL	Pct.	Md./Att.	Pct.	Pts.	
Sep 11	vs. LA Chargers*	Ρ	0/0	1/1	0/0	0/0	0/1	0/0	1/2	.500	3/3	1.000	6	
Sep 17	vs. Dallas*	Ρ	0/0	0/0	0/0	0/1	0/0	0/0	0/1	.000	6/6	1.000	6	
Season Totals 2/0			0/0	1/1	0/0	0/1	0/1	0/0	1/3	.333	9/9	1.000	12	



VON MILLER

OUTSIDE LINEBACKER

58's TROPHY CASE

All-Pro (First Team) (3) 2012. 15-16

All-Pro (Second Team) (2) 2011, '14

Super Bowl 50 MVP 2015

NFL Defensive Rookie of the Year....2011

6-3 • 250 • 7th Yr. • Texas A&M

BORN: March 26, 1989, in DeSoto, Texas
HIGH SCHOOL: DeSoto (Texas) High School
AcquireD: Draft #1 (2nd overall), 2011
NFL YEAR: 7th • YEAR WITH BRONCOS: 7th

NFL Games Played/Started: 90/90 • Postseason GP/GS: 7/7



MILLER AT A GLANCE:

- A seventh-year linebacker and five-time Associated Press All-Pro selection who has totaled 345 tackles (273 solo), 75.5 sacks (471 yds.), one interception, 14 passes defensed, 19 forced fumbles and five fumble recoveries in his first six seasons with Denver.
- Became the fourth-fastest player to reach 70 career quarterback takedowns (83 games) since sacks became an official statistic in 1982.
- Received All-Pro recognition from the Associated Press in five of his six NFL seasons—including first-

team designations in 2012, '15 and '16—becoming the ninth player in team history with three or more first-team honors.

- Earned Pro Bowl honors in five of his first six seasons (2011-12, 14-16), joining Ring of Fame safety Steve Atwater and cornerback Champ Bailey as the only players in team history to make five Pro Bowls in their first six years with the team.
- Ranked second in the league with 13.5 sacks (65.0 yds.) and finished with a career-best 78 tackles (62 solo) in 2016 to finish as runner up for NFL Defensive Player of the Year for the second time in his career.
- Named MVP of Super Bowl 50—the 10th defensive player to earn the honor—after posting 2.5 sacks (27 yds.) and forcing two fumbles that led to touchdowns in Denver's 24-10 win against Carolina.
- Ranks fourth in NFL history (since 1982) in sacks per game (0.84) among players appearing in at least 40 contests
- Owns the most seasons (5) with double-digit sack totals in Broncos history.
- Led the league with five sacks (31 yds.) in addition to posting 12 tackles (9 solo) in September 2016, earning AFC Defensive Player of the Month honors for his efforts.
- Named AFC Defensive Player of the Month for October 2014 after leading all NFL players in sacks (7) and tackles for a loss (10).
- Voted as runner-up for the NFL Defensive Player of the Year in 2012, setting a Broncos single-season record with 18.5 sacks and finishing the year also ranked in the NFL's Top 5 in quarterback knockdowns (27), tackles for a loss (28) and forced fumbles (6).
- Joined former Broncos teammate DeMarcus Ware (Dal., 2008) in 2012 as the only two players since at least 1994 with 15 sacks, 25 tackles for a loss and five forced fumbles in a single season.
- Won AFC Defensive Player of the Month honors after leading the conference with eight sacks and 10 tackles for a loss in November 2012.
- Named NFL Defensive Rookie of the Year and a Pro Bowl starter in 2011 after tying the franchise rookie sack record (11.5).
- Became just the second player in Broncos history (K David Treadwell, 1989) to be selected to the Pro Bowl as a rookie.
- Earned AFC Player of the Week honors on three occasions (Week 11—2011; Week 11—2012; Week 2—2016).
- Posted 27.5 sacks in 26 starts over his last two seasons at Texas A&M University and won the Butkus Award (nation's best linebacker) in addition to being named a consensus All-American as a senior in 2010.
- Finished his collegiate career with 33 sacks (fourth in school history) and 50.5 tackles for a



MILLER ON A TORRID PACE THROUGH SIX SEASONS MOST SACKS THROUGH FIRST SIX SEASONS MOST SACKS PER GAME (MIN. 50 GP) Plaver GP Sk. **Player** GP Sk./G Sk. Reggie White, Phi 88 95.0 J.J. Watt 83 76.0 0.92 DeMarcus Ware, Dal. 96 80.0 2. Reggie White 232 198.0 0.85 95 3. Derrick Thomas, K.C. 88.0 3. Von Miller 90 75.5 0.84 Bruce Smith, Buf. 88 Mark Gastineau 0.83 4 76.5 4 89 74 0 J.J. Watt, Hou. 83 76.0 Aldon Smith 59 47.5 0.81 Von Miller, Den. 73.5

loss in 47 games played (30 starts).

Selected by the Broncos in the first round (2nd overall) of the 2011 NFL Draft.

CAREER TRANSACTIONS: Signed by Denver as a draft choice 7/29/11.



2017: Miller had four solo tackles vs. LAC (9/11)... Sacked Dak Prescott twice for 10 yards—to move into third place on the Broncos' all-time sack list (75.5)—and notched one pass defensed vs. Dal. (9/17).

2016: Miller was named an Associated Press First-Team All-Pro for the the third time and was selected to his fifth career Pro Bowl, becoming one of three players to make five Pro Bowls in their first six years with the Broncos... Finished as runner up for NFL Defensive Player of the Year after delivering the league's second-highest sack total (13.5-65.0) and a career-high 78 tackles (62 solo) in addition to three forced fumbles and three passes defensed... Tied Pro Football Hall of Fame defensive end Bruce Smith for the fourth-fastest player in NFL history to 70 quarterback takedowns (83 games) and Ring of Fame linebacker Simon Fletcher for the most double-digit sack seasons (5) in team history... Matched a career-high with three sacks (20 yds.)—including a strip-sack of Andrew Luck that led to a 15-yard touchdown return—in addition to posting seven tackles (5 solo) and one pass defensed vs. Ind. (9/18)... Named AFC Defensive Player of the Week for the third time in his career for his efforts against Indianapolis... Named AFC Defensive Player of the Month for September, leading the league with five sacks (31 yds.) in addition to posting 12 tackles during the month... Notched six solo tackles and one sack at S.D. (10/13), extending his regular-season sack streak to seven games—the longest of his career... Matched a career high with 10 tackles (9 solo) and recorded three sacks (16 yds.) for the fourth time in his career vs. K.C. (11/27).

2015: Miller was selected to his fourth career Pro Bowl—one of three players in team history to make at least four Pro Bowls in their first five years with the club—after recording his fourth 10-sack season (11-78) and adding 35 tackles (30 solo), four forced fumbles and three fumble recoveries... Posted five sacks (40 yds.) between the AFC Championship and Super Bowl to tie Terrell Suggs (2010) for the most sacks in consecutive postseason games... Named MVP of Super Bowl 50 after totaling six tackles (5 solo), 2.5 sacks (27 yds.), two forced fumbles and one pass defensed with both of his forced fumbles leading to Denver's only touchdowns of the game... Recorded four solo tackles and became the third-fastest player in NFL history to 50 sacks (58 games) at K.C. (9/17)... Moved into eighth all-time in team history with his 56th career sack (7 yds.) vs. N.E. (11/29)... Posted his 14th career multi-sack game, taking down Chargers QB Philip Rivers twice (15 yds.) at S.D. (12/6)... Became the third Bronco in team history to post 10-plus sacks in four or more seasons vs. Oak. (12/13)... Registered two solo tackles in Denver's AFC Divisional Playoff Game vs. Pit. (1/17)... Set a Broncos postseason record with 2.5 sacks (13 yds.) in addition to intercepting one pass (4 yds.) and making five tackles (4 solo) in Denver's AFC Championship Game vs. N.E. (1/24)... Matched his team-record 2.5 sacks (27 yds.), forced two fumbles that led to touchdowns and posted six tackles (5 solo) to earn MVP honors in Denver's Super Bowl 50 victory vs. Car. (2/7).

2014: Miller started all 16 regular-season games for the second time in his career and earned his third Pro Bowl nod after totaling 59 tackles (42 solo), 14 sacks (82.5 yds.), two passes defensed and one fumble recovery... Became the fifth Broncos linebacker to be selected to at least three Pro Bowls and just the sixth player in team history to make at least three Pro Bowls in his first four years in the league... Led the Broncos with 16 tackles for a loss and 28 quarterback hits... Moved into fourth place on the club's single-season sack chart with his 14 sacks... Recorded his 12th career multiple-sack game vs. S.F. (10/19)... Posted six consecutive games with a sack (Games 2-7), to tie for the longest such streak of his career... Named AFC Defensive Player of the Month for October after leading all NFL players in sacks (7) and tackles for a loss (10) for the

MILLER 10TH DEFENSIVE PLAYER TO BE NAMED SUPER BOWL MVP

NFL	<u>Defensiv</u>	<u>'E PLAYERS TO BE</u>	NAMED SUPE	R BOWL MVP
Year	SB	Player	Team	Position
1970	V	Chuck Howley	Dallas	Linebacker
1972	VII	Jake Scott,	Miami	Safety
1977	XII	Harvey Martin	Dallas	Defensive End
1977	XII	Randy White	Dallas	Defensive Tackle
1985	XX	Richard Dent	Chicago	Defensive End
1995	XXX	Larry Brown	Dallas	Cornerback
2000	XXXV	Ray Lewis	Baltimore	Linebacker
2002	XXXVII	Dexter Jackson	Tampa Bay	Safety
2013	XLVIII	Malcolm Smith	Seattle	Linebacker
2015	50	Von Miller	Denver	Linebacker

	MILLER IN DENVER'S RECORD BOOKS														
MOST	MOST SACKS IN A SEASON, BRONCOS HISTORY MOST 10-SACK SEASONS, BRONCOS HISTORY														
	Player	Year	No.		Player	No.	Years								
1.	Von Miller	2012	18.5	1.	Von Miler	5	2011-12, '14-16								
2.	Elvis Dumervil	2009	17.0		Simon Fletcher	5	1989-93								
3.	Simon Fletcher	1992	16.0	3.	Paul Smith	4	1970-73								
4.	Von Miller	2014	14.0	4.	Elvis Dumervil	3	2007, '09, '12								
5.	Simon Fletcher	1993	13.5		Rulon Jones	3	1980, '84-85								
	Simon Fletcher	1991	13.5		Rich Jackson	3	1968-70								
	Von Miller	2016	13.5												
			MOST CAREER SAC	KS, BRON	NCOS HISTORY										
			Player	Yea	rs No.										
			Simon Fletcher	1985-9	95 97.5										
			2. Karl Mecklenburg	1983-9	94 79.0										
			3. Von Miller	2011-pre	s. 75.5										
			4. Barry Chavous	1973-8	35 75.0										
			5. Rulon Jones	1980-8	38 73.5										

month... Recorded his 13th multiple-sack game (2-11) at K.C. (11/30)... Posted a team-high six tackles (5 solo), including two tackles for a loss, in Denver's AFC Divisional Playoff Game vs. Ind. (1/11).

2013: Miller started all nine games he appeared in after serving a six-game suspension to begin the season and ending the year on injured reserve... Made his 2013 debut with two tackles, including one for a loss and two quarterback hits at Ind. (10/20)... Sacked Robert Griffin III and forced a fumble that was recovered by Derek Wolfe vs. Was. (10/27)... Recovered his first career fumble and returned it 60 yards for a touchdown at N.E. (11/24) to mark seventh-longest such play in team history... Tore his ACL at Hou. (12/22) and was placed on injured reserve on Dec. 24.

2012: Miller started every game for the Broncos in his second NFL season and finished as the runner-up for NFL Defensive Player of the Year after ranking in the league's Top 5 in sacks (18.5), quarterback knockdowns (27), quarterback hurries (12), tackles for a loss (28), run stuffs (13) and forced fumbles (6)... Ranked fourth on the team with 68 tackles (55 solo) and added an interception return for a touchdown while receiving first-team All-Pro recognition and being selected to his second consecutive Pro Bowl as a starter... Set the franchise single-season record with 18.5 sacks to rank third in the NFL and joined DeMarcus Ware (Dal., 2008) as one of two players since at least 1994 with 15 sacks, 25 tackles for a loss and five forced fumbles in a single season... Named AFC Defensive Player of the Month for November after totaling 20 tackles (18 solo), eight sacks (54 yds.), 10 tackles for a loss and three forced fumbles in four games... Recorded a pair of sacks, while adding eight tackles (7 solo), one pass breakup, one forced fumble and five tackles for a loss at N.E. (10/7)... Set a career high with three sacks (18 yds.) at Cin. (11/4)... Earned Peter King's (Sports Illustrated) Defensive Player of the Week award after making six tackles—all of which came for a loss or no gain—in addition to one sack, one forced fumble and a quarterback hit on quarterback Cam Newton that resulted in an interception returned for a touchdown at Car. (11/11)... Became the first Bronco since at least 1982 to record three sacks and two forced fumbles in a single game vs. S.D. (11/18), earning Peter King's Defensive Player of the Week award for the second consecutive week... Intercepted his first career pass and returned it 26 yards for a touchdown vs. T.B. (12/2)... Extended his sack streak to a career-best six games, strip-sacking quarterback Carson Palmer for his fifth forced fumble in a five-week span at Oak. (12/6)... Became the Broncos' single-season sack record holder with 1.5 sacks vs. Cle. (12/23)... Sacked quarterback Brady Quinn to extend his single-season record to 18.5 vs. K.C. (12/30)... Led the team with nine tackles and a half sack in Denver's AFC Divisional Playoff Game vs. Bal. (1/12).

2011: Selected by Denver in the first round (2nd overall) of the 2011 NFL Draft, Miller started all 15 games played and tied the franchise rookie record with 11.5 sacks en route to being named the Associated Press NFL Defensive Rookie of the Year... Elected as a starter for the Pro Bowl to become just the second Bronco to play in the league's annual All-Star game as a rookie in addition to garnering second-team All-Pro honors from the Associated Press... Finished fifth on the club with 64 tackles (50 solo) and added a team-best 19 tackles for a loss and 24 quarterback hits to go along with four passes defensed and two forced fumbles... Named the Denver Athletic Club's Colorado Athlete of the Year... Missed Week 13 with a thumb injury and was forced to play the season's final six games, including the playoffs, with a cast on his hand... Produced two separate five-game stretches with at least a half sack.

COLLEGE: Miller played 47 games (30 starts) at Texas A&M University and finished his career with 182 tackles (104 solo), 33 sacks (fourth in school history), 50.5 tackles for a loss, 10 forced fumbles and four fumble recoveries... Posted 27.5 sacks in 26 starts over his last two seasons and won the Butkus Award (nation's best linebacker) in addition to being named a consensus All-American as a senior in 2010... Tabbed as a unanimous All-Big 12 Conference performer after leading the nation with 17 sacks (115 yds.) as a junior in 2009 playing a hybrid "jack" position... Named to *The Sporting News*" Freshman All-Big 12 Team in 2007 after seeing action in nine games as a true freshman for the Aggies.

PERSONAL: Miller attended DeSoto (Texas) High School, where he was named the District 8-5A Defensive MVP as a senior after totaling 76 tackles and six sacks... Majored in university studies with a concentration in agriculture and life sciences at Texas A&M... Started Von's Vision, a foundation dedicated to providing eye care, glasses and contact lenses to underprivileged youth... Visited the Middle East as part of an NFL USO Tour in March 2013... Von Miller was born on March 26, 1989, in DeSoto, Texas.



		MIL	LEF	R'S	RE	GULAR	SEA	SON	I RE	ECC	ORD				
Year Club 2011 Denver 2012 Denver 2013 Denver 2014 Denver 2015 Denver 2016 Denver 2017 Denver CAREER TOTALS	15 16 9 16 16 16 2	\$ 15 16 9 16 16 16 2 90	UT 50 55 27 43 30 62 6 273	A 14 13 7 17 5 16 0 72	59 35 78 6 345	S-Yds. 11.5-77 18.5-129.5 5-29 14-82.5 11-78 13.5-65 2-10 75.5-471	I-Yds. 0-0 1-26 0-0 0-0 0-0 0-0 0-0 1-26	PD 4 2 1 2 1 3 1 1	FF 2 6 3 1 4 3 0 19	FR 0 0 1 1 3 0 0 5	TD-Int. 0 1 0 0 0 0 0 1	TD-FR 0 0 1 0 0 0 0 0	\$ 0 0 0 0 0	Pts. 0 6 6 0 0 0 0 12	
	MILLER'S POSTSEASON RECORD														
Year Club 2011 Denver 2012 Denver 2014 Denver 2015 Denver CAREER TOTALS	G 2 1 1 3 7	\$ 2 1 1 3 7	UT 3 7 5 11 26	A 0 2 1 2 5	TT 3 9 6 13 31	S-Yds. 1-4 0.5-3.5 0-0 5-40 6.5-47.5	I-Yds. 0-0 0-0 0-0 1-4 1-4	PD 0 0 0 2 2	FF 0 0 0 2 2	FR 0 0 0 0 0	TD-Int. 0 0 0 0 0 0	TD-FR 0 0 0 0 0 0	\$ 0 0 0 0	Pts. 0 0 0 0	

MILLER'S SINGLE-GAME HIGHS

(Postseason in parentheses)

Tackles — 10, twice, last vs. Kansas City 11/27/16 (9 vs. Baltimore, 1/12/13). Sacks — 3, four times, last vs. Kansas City, 11/27/16 (2.5^, twice, last vs. Carolina, 2/7/16). Sack yards — 29 vs. San Diego, 11/18/12 (27^ vs. Carolina, 2/7/16). Interceptions — 1 vs. Tampa Bay, 12/2/12 (1 vs. New England, 1/24/16). Interception return yards — 26 vs. Tampa Bay, 12/2/12 (4 vs. New England, 1/24/16). Forced tumbles — 2 vs. San Diego, 11/18/12 (2^ vs. Carolina, 2/7/16). Fumble recoveries — 1, five times, last at San Diego, 12/6/15 (none). Fumble return yards — 60 at New England, 11/24/13 (none). ^Broncos Record

MILLER'S MULTIPLE-SACK GAMES (19)

*denotes win; # denotes postseason; (The Broncos are 15-4 when Miller records more than one sack in a game.)

Date	Upponent	5-Yas.
10/2/11	at Green Bay	2-12
11/13/11	at Kansas City*	1.5-6.5
11/17/11	vs. N.Y. Jets*	1.5-12
9/9/12	vs. Pittsburgh*	2-15
10/7/12	at New England	2-7
11/4/12	at Cincinnati*	3-18
11/18/12	vs. San Diego*	3-29
12/23/12	vs. Cleveland*	1.5-12.5
11/24/13	at New England	2-11
10/5/14	vs. Arizona*	2-15.5
10/12/14	at N.Y. Jets*	2-10
10/19/14	vs. San Francisco*	2-18
11/30/14	at Kansas City*	2-11
12/6/15	at San Diego* "	2-15
1/24/16	vs. New England*#	2.5-13
2/7/16	vs. Carolina*#	2.5-27
9/18/16	vs. Indianapolis	3-24
11/27/16	vs. Kansas City	3-16
9/17/17	vs. Dallas*	2-10

MILLER'S SACKS BY QUARTERBACK


Figures in italics include postseason totals

Quarterback	Sacks	Quarterback	Sacks
Philip Rivers	13.0	Shaun Hill	1.0
Alex Smith		Josh Freeman	1.0
Tom Brady	7.5	Robert Griffin III	1.0
Andy Dalton	5.0	Teddy Bridgewater	1.0
Cam Newton	4.5	Jay Cutler	1.0
Derek Carr	4.0	Caleb Hanie	
Ben Roethlisberger	3.0	Matt Hasselbeck	1.0
Andrew Luck	3.0	Drew Stanton	1.0
Colin Kaepernick		Russell Wilson	
Geno Smith	2.0	Matt Moore	1.0
Brady Quinn	2.0	Aaron Rodgers	1.0
Aaron Rodgers		Kyle Orton	1.0
Matt Ryan	2.0	Logan Thomas	1.0
Dak Prescott	2.0	Ryan Fitzpatrick	1.0
Matt Cassel	1.5	Blake Bortles	1.0
Carson Palmer		Joe Flacco	
Mark Sanchez		Jameis Winston	0.5
Mark Sanchez	1.5		



VON MILLER'S 2017 GAME-BY-GAME

2017 D	ENVER (2-0)		T⊿	CKLE	ES					
Date	Opponent	P/S	UT	Α	TT	S-Yds.	I-Yds.	PD	FF	FR
Sep 11	vs. LA Chargers*	S	4	0	4	0-0	0-0	0	0	0
Sep 17	vs. Dallas*	S	2	0	2	2-10	0-0	1	0	0
Season	Totals	2/2	6	0	6	2-10	0-0	1	0	0



COREY NELSON

INSIDE LINEBACKER

6-1 • 226 • 4TH YR. • OKLAHOMA

BORN: April 22, 1992, in Dallas

HIGH SCHOOL: Skyline High School, Dallas Acquired: Draft #7 (242nd overall), 2014 NFL Year: 4th • Year with Broncos: 4th

NFL GAMES PLAYED/STARTED: 50/5 • POSTSEASON GP/GS: 4/0



NELSON AT A GLANCE:

- A fourth-year linebacker who saw action in all 50 regular-season games (5 starts) and four postseason contests in his first three seasons with Denver, totaling 86 defensive tackles (56 solo), six passes defensed and 18 special-teams stop
- Saw his most significant defensive action in 2016, playing all 16 games (5 starts) and totaling 61 tackles (40 solo), five passes defensed, one fumble recovery and seven special-teams stops.
- Named the Broncos' inaugural Community Rookie of the Year in 2014 for his off-field contributions during his first NFL season.
- Played 45 games (27 starts) for the University of Oklahoma and finished his collegiate career with 154 tackles (76 solo), 7.5 sacks (43 yds.), one interception (24 yds.), 11 passes defensed and one fumble recovery.
- Started 27 of his final 31 contests for the Sooners, including all five games played as a senior in 2013 before suffering a season-ending pectoral injury.
- Selected by the Broncos in the seventh round (242nd overall) of the 2014 NFL Draft.

CAREER TRANSACTIONS: Signed by Denver as a draft choice 6/2/14.



2017: Nelson posted one solo stop vs. LAC (9/11) and vs. Dal. (9/17).

2016: Nelson played all 16 games (5 starts) and totaled 61 tackles (40 solo), five passes defensed, one fumble recovery and seven special-teams stops... Made his first career start and finished with five tackles and one pass defensed vs. S.D. (10/30)... Tied for the team lead with a career-high 13 tackles (7 solo) and added one pass defensed vs. N.E. (12/18)... Notched six tackles (4 solo) and one fumble recovery vs. Oak. (1/1).

2015: Nelson played all 16 regular-season games and totaled 10 tackles (9 solo), one sack (1 yds.) and seven special-teams stops... Saw action on defense and special teams in all three of Denver's postseason games, contributing one tackle and three special-teams stops... Totaled two or more special-teams stops in three games... Posted one solo defensive stop and a team-high three special-teams tackles in Denver's Super Bowl 50 victory vs. Car. (2/7).

2014: Selected by the Broncos in the seventh round (242nd overall) of the 2014 NFL Draft, Nelson played all 16 regular-season games and totaled 13 tackles (7 solo), one pass defensed and four special-teams stops... Made his Broncos debut in the season opener vs. Ind. (9/7) on special teams... Recorded his first career special-teams tackle at Sea. (9/21)... Tallied his first career defensive stop at NYJ (10/12) and finished with a team-high seven tackles (3 solo).

COLLEGE: Nelson started 27 of his final 31 contests for the University of Oklahoma and finished his collegiate career with 154 tackles (76 solo), 7.5 sacks (43 yds.), one interception (24 yds.), 11 passes defensed and one fumble recovery... Suffered a season-ending pectoral injury five games into his senior campaign... Named an honorable mention All-Big 12 Conference selection as a sophomore after appearing in all 13 games (11 starts) and totaling a career-high 59 tackles (29 solo) in addition to 5.5 sacks (34 yds.), four passes defensed and one fumble recovery.

PERSONAL: Nelson was named 5A Defensive Player of the Year by the Associated Press and a first-team All-American by MaxPreps.com after his senior year at Skyline High School in Dallas, where he collected 133 tackles and nine sacks while blocking five field goals... Selected as an all-state defensive end as a sophomore... Majored in communication at Oklahoma and was selected to the Academic All-Big 12 Teams in 2011 (first team) and 2012 (second team)... Named the Broncos' inaugural Community Rookie of the Year in 2014 for his contributions to the community during his first NFL season... Corey Nelson was born on April 22, 1992, in Dallas.

NELSON'S REGULAR SEASON RECORD Club **G** 16 S-Yds. I-Yds. PD TD-Int. TD-FR Pts. Year **S** 0 UT TT FF FR 2014 Denver 6 0-0 0-0 0 0 n 13 0 0 2015 Denver 16 0 9 10 1-1 0-0 0 0 0 0 0 0 0 2016 Denver 16 5 40 21 61 0-0 0-0 5 Ō 1 Ō ō 0 Ō 0-0 0-0 Õ Ō 2017 Denver 2 0 2 0 0 0 **CAREER TOTALS** 50 5 58 28 86 1-1 0-0 6 0 0 0 0 0

ADDITIONAL STATISTICS: Special-teams tackles — 2014 (4), 2015 (7), 2016 (7), TOTAL (18).

	NELSON'S POSTSEASON RECORD														
Year Club	G	S	UT	Α	TT	S-Yds.	I-Yds.	PD	FF	FR	TD-Int.	TD-FR	S	Pts.	
2014 Denver	1	0	0	0	0	0-0	0-0	0	0	0	0	0	0	0	
2015 Denver	3	0	1	0	1	0-0	0-0	0	0	0	0	0	0	0	
CAREER TOTALS	4	0	- 1	0	- 1	0-0	0-0	0	0	0	0	0	0	0	

ADDITIONAL STATISTICS: Special-teams tackles — 2014 (1), 2015 (3), TOTAL (4).

NELSON'S SINGLE-GAME HIGHS

(Postseason in parentheses)

Tackles — 13 vs. New England, 12/18/16 (1 vs. Carolina, 2/7/16). Sacks — 1.0 vs. Minnesota, 10/4/15 (none). Sack yards — 1 vs. Minnesota, 10/4/15 (none). Passes defensed — 2 at Jacksonville, 12/4/16 (none). Special-teams tackles — 3 vs. Houston, 10/24/16 (3 vs. Carolina, 2/7/16).

COREY NELSON'S 2017 GAME-BY-GAME

2017 DE	ENVER (2-0)		TA	CKLE	ES					
Date	Opponent	P/S	UT	Α	TT	S-Yds.	I-Yds.	PD	FF	FR
Sep 11	vs. LA Chargers*	Р	1	0	1	0-0	0-0	0	0	0
Sep 17	vs. Dallas*	Р	1	0	1	0-0	0-0	0	0	0
Season T	otals	2/0	1	0	1	0-0	0-0	0	0	0



BROCK OSWEILER

QUARTERBACK

6-7 • 240 • 6th Yr. • Arizona State

BORN: Nov. 22, 1990, in Coeur d'Alene, Idaho HIGH SCHOOL: Flathead High School, Kalispell, Mont.

Acquired: Free Agent, 2017

NFL YEAR: 6th • YEAR WITH BRONCOS: 5th

NFL GAMES PLAYED/STARTED: 36/21 • POSTSEASON GP/GS: 2/2



OSWEILER AT A GLANCE:

- A sixth-year quarterback who has started 21-of-36 regular-season games played and two postseason contests during his first five NFL seasons with Denver (2012-15, '17) and Houston (2016) in addition to competing with Cleveland in training camp in 2016.
- Completed 488-of-815 passes (59.9 pct.) for 5,083 yards with 26 touchdowns and 22 interceptions (77.4 rtg.) during his career.
- Helped Houston an AFC South title after finishing 301-of-510 passing for 2,957 yards with 15 touchdowns and 16 interceptions.
- Led Denver to a 5-2 record in his seven starts in 2015, completing 170-of-275 passes (61.8%) for 1,967 yards with 10 touchdowns and six interceptions (86.4 rtg.)
- Selected as AFC Offensive Player of the Week after winning his first career NFL start at Chicago
- (11/22/15), completing 20-of-27 passes for 250 yards (74.1 pct.) and two touchdowns (127.1 rtg.)

 Named one of the NFLPA's Community MVPs in 2014 for his work with Rocky Mountain Hospital for Children.
- Started 15-of-25 games played at Arizona State University and completed 412-of-680 (60.6%) passes for 5,082 yards with 33 touchdowns and 15 interceptions.
- Left for the NFL after his junior campaign in which he opened all 13 contests for the Sun Devils and became just the fourth player in Pac-12 Conference history to throw for 4,000 yards.
- Originally committed to attend Gonzaga University on a basketball scholarship before electing to pursue football instead at ASU.
- Selected by the Broncos in the second round (57th overall) of the 2012 NFL Draft.

CAREER TRANSACTIONS: Signed by Denver as a draft choice 7/24/12; Signed by Houston as an unrestricted free agent 3/10/16; Traded to Cleveland 3/9/17; Released by Cleveland 9/2/17; Signed by Denver 9/4/17.



2017: Osweiler was active but did not play vs. LAC (9/11) and vs. Dal. (9/17).

2016: Osweiler started 14-of-15 regular-season games played and both postseason contests for Houston... Completed 301-of-510 passes (59.0 pct.) for 2,957 yards with 15 touchdowns and 16 interceptions (72.2 rtg.)... Added 30 rushes for 131 yards (4.4 avg.) with two scores... Produced five games where he passes for multiple scores... Led Houston to a 27-14 victory over Oak. (1/7) in the AFC Wild Card Game, finishing with a quarterback rating of 90.1 (14-25-168-1 TD)... Finished 23-of-40 for 197 yards with one touchdown and three interceptions in Houston's AFC Divisional Playoff Game at New England.

2015: Osweiler went 5-2 as a starter in the team's final seven games, finishing the regular season completing 170-of-275 (61.8%) for 1,967 yards with 10 touchdowns and six interceptions (86.4 rtg.)... Entered in the third quarter and completed 14-of-24 passes for 146 yards (58.3%) with one touchdown and one interception (72.6 rtg.) in addition to rushing three times for 18 yards (6.0 avg.) vs. K.C. (11/15)... Made his first NFL start at Chi. (11/22) on his 25th birthday and was named AFC Offensive Player of the Week after completing 20-of-27 passes (74.1 %) for 250 yards with two touchdowns (127.1 rtg.), which represented the second-best passer rating for a Broncos' quarterback making their starting debut... Led his first career fourth-quarter comeback, rallying from a 14-point fourth quarter deficit and finishing the game 23-of-42 for 270 yards with one touchdown and one interception (72.5 rtg.) vs. N.E. (11/29)... Finished 35-of-51 (68.6 %) passing with a career-best 308 yards vs. Oak. (12/13)... Completed 21-of-44 passes (47.7%) for 296 yards with three touchdowns and one interception in addition to gaining 19 yards on five carries (3.8 avg.) and scoring on a 7-yard run at Pit. (12/20)... Became just the third Broncos guarterback (John Elway 2x; Peyton Manning 1x) to throw for at least three touchdowns and rush for one more in the same game and the first NFL guarterback since Manning at Dal. (10/6/13) to accomplish the feat in one half... Led his second career game-winning drive that resulted in a Brandon McManu's 37-yard field goal on the first possession of overtime vs. Cin. (12/28), finishing 27-of-39 (69.2%) for 299 yards with one touchdown (100.3 rtg.)... Active, but did not play in Denver's AFC Divisional Playoff Game vs. Pit. (1/17), AFC Championship Game vs. N.E. (1/24) and Super Bowl 50 victory vs. Car. (2/7).

2014: Osweiler saw action in four regular-season games, completing 4-of-10 passes for 52 yards with one touchdown... Saw his first game action of the year in the fourth quarter vs. S.F. (10/19) and attempted one pass in nine offensive snaps played... Named the NFLPA's Community MVP for the Week of Nov. 10 for his work with Rocky Mountain Hospital for Children... Threw his first career touchdown pass—a 1-yarder to tight end Virgil Green—in Denver's regular-season finale vs. Oak. (12/28).

2013: Osweiler appeared in four games, completing 11-of-16 passes (68.8%) for 95 yards... Played one snap on the field-goal block unit in overtime at N.E. (11/24)... Played the entire second half at Oak. (12/29) and completed 9-of-13 attempts (69.2%) for 85 yards.

2012: Selected by Denver in the second round (57th overall) of the 2012 NFL Draft, Osweiler played five games during his rookie season, completing 2-of-4 passes for 12 yards after earning the backup quarterback job out of training camp... Saw his first regular-season NFL action on Denver's final snap of its 37-6 win vs. Oak. (9/30)... Completed his first NFL pass for a 5-yard gain in Denver's regular-season finale vs. K.C. (12/30).

COLLEGE: Osweiler played 25 career games (15 starts) at Arizona State University and completed 412-of-680 passes (60.6%) for 5,082 yards with 33 touchdowns and 15 interceptions... Named a team captain as a junior in 2011 and totaled 4,036 yards on 326-of-516 (63.2%) passing with 26 touchdowns and 13 interceptions... Set school records for completions, attempts and yards while his 26 scores through the air marked the fourth most in ASU annals... Ranked second in the Pac-12 Conference and 11th in the nation with 317.3 passing yards per game... Became the first ASU true freshman quarterback to start a game since former Bronco Jake Plummer in 1993 when he opened the Sun Devils' game at No. 14 Oregon (11/14/09).

PERSONAL: Osweiler was named the 2008-09 Gatorade State Player of the Year for Montana following his senior season at Flathead High School in Kalispell, Mont., after completing 189-of-303 (62.4%) passes for 2,703 yards with 29 touchdowns... Averaged 24.9 points and 14.5 rebounds as a junior on the hardwood and was listed as a three-star basketball recruit by Scout.com... Originally committed to Gonzaga University to play basketball before deciding to pursue football collegiately... Studied sociology and political science at ASU... Selected as one of the NFLPA's Community MVPs in 2014 for his work with Rocky Mountain Hospital for Children... Brock Alan Osweiler was born on Nov. 22. 1990. in Coeur d'Alene. Idaho.

OSWEILER'S REGULAR SEASON RECORD

	PASSING														
Year	Club	G	S	Att.	Comp.	Pct.	Yds.	Yds./Att.	TD	%	Int.	%	LG	Sack/Yds.	Rtg.
2012	Denver	5	0	4	2	50.0	12	3.0	0	0.0	0	0.0	7	0/0	56.3
2013	Denver	4	0	16	11	68.8	95	5.9	0	0.0	0	0.0	19	2/8	84.1
2014	Denver	4	0	10	4	40.0	52	5.2	1	10.0	0	0.0	38	0/0	90.4
2015	Denver	8	7	275	170	61.8	1,967	7.2	10	3.6	6	2.2	72t	23/151	86.4
2016	Houston	15	14	510	301	59.0	2,957	5.8	15	2.9	16	3.1	53	27/206	72.2
2017	Denver	0	0	0	0	0	0	0/0	0	0	0	0	0	0/0	0
	ER TOTALS	36	21	815	488	59.9	5,083	6.2	26	3.2	22	2.7	72t	52/365	77.4
BRON	COS TOTALS	21	7	305	187	61.3	2,126	7.0	-11	3.6	6	2.0	72t	25/159	86.0
				RUSHIN	G							SCO	RING		
Year	Club	At	t.	Yds.	Avg.	LG	TD		1	D .	TDr	TDp	TDr	t 2pt	Pts.
2012	Denver		8	-13	-1.6	-1	0			0	0	0	(0	0
2013	Denver		3	2	0.7	4	0			0	0	0	(0	0
2014	Denver		8	0	0.0	4	0			1	0	1	(0	6
2015	Denver		1	61	2.9	8	1			10	1	9		0	60
2016	Houston		0	131	4.4	21	2			17	2	15		0	102
CARE	ER TOTALS	4	0	50	1.3	8	1		•	11	1	10	() 0	66

ADDITIONAL STATISTICS: Fumble recoveries — 2012 (1), 2015 (2), TOTAL (3).

OSWEILER'S POSTSEASON RECORD

PASSING														
Year Club	G	S	Att.	Comp.	Pct.	Yds.	Yds./Att.	TD	%	Int.	%	LG	Sack/Yds.	Rtg.
2016 Houston	2	2	65	37	56.9	365	5.6	2	3.1	3	4.6	38	3/17	63.9
CAREER TOTALS	2	2	65	37	56.9	365	5.6	2	3.1	3	4.6	38	3/17	63.9
	RUSHING SCORING													
Year Club	Att.	Yd	ls.	Avg.	LG	TD		T	D .	ΓDr	TDp	TDrl	t 2pt	Pts.
2016 Houston	7	٠ ;	33	4.7	18	1			4	1	3	0	0 '0	24
CAREER TOTALS	7	· ;	33	4.7	18	1			4	1	3	0	0	24

ADDITIONAL STATISTICS: Fumble recoveries — 2016 (1), TOTAL (1).

OSWEILER'S SINGLE-GAME HIGHS

(Postseason in parentheses)

Pass attempts — 51 vs. Oakland, 12/13/15 (40 at New England, 1/14/17). Pass completions — 35 vs. Oakland, 12/13/15 (23 at New England, 1/14/17). Passing yards — 308 vs. Oakland, 12/13/15 (197 at New England, 1/14/17). Longest pass completion — 72t vs. San Diego, 1/3/16 (38 vs. Oakland, 1/7/17). Touchdown passes — 3 at Pittsburgh, 12/20/15 (1, twice, last at New England, 1/14/17). Total Touchdowns — 4 at Pittsburgh, 12/20/15 (2 vs. Oakland, 1/7/17). Passer rating (min. 10 attempts) — 127.1 at Chicago, 11/22/15 (90.1 vs. Oakland, 1/7/17). Rushing attempts — 5 at Pittsburgh, 12/20/15 (6 vs. Oakland, 1/7/17). Rushing yards — 23, twice, last at Jacksonville, 11/27/16 (18 at New England, 1/14/17). Longest rush — 21 at Jacksonville, 11/27/16 (18 at New England, 1/14/17). Longest rush — 21



BROCK OSWEILER'S 2017 GAME-BY-GAME

2017 DENVER	(2-0)			P/	ASSI	NG						RUS	HINC	3	
Opponent vs. LAC (9/11)* vs. Dal. (9/17)*	P/S	Att.	Comp.	Yds.	Pct.		DID N	LG IOT P IOT P		Rtg.	Att.	Yds.	Avg.	LG	TD
Season Totals	0/0	0	0	0	0	0	0	0	0/0	0	0	0	0	0	0



MATT PARADIS

CENTER

6-3 • 300 • 3RD YR. • BOISE STATE
BORN: Oct. 12, 1989, in Council, Idaho
HIGH SCHOOL: Council (Idaho) High School
ACQUIRED: Draft #6 (207th overall), 2014
NFL YEAR: 3rd • YEAR WITH BRONCOS: 3rd

NFL GAMES PLAYED/STARTED: 34/34 • POSTSEASON GP/GS: 3/3

PARADIS AT A GLANCE:

- A third-year center who started all 34 regular-season games and three postseason contests played during the last three seasons with Denver.
- Participated in every offensive snap from 2015-16 after spending the entire 2014 season competing on the Broncos' practice squad.
- Voted by his teammates as the recipient of the 2016 Ed Block Courage Award after playing every snap while dealing with injuries to both hips.
- Played 35 career games (27 starts) at Boise State University after working his way up from a walk-on defensive lineman and a participant in 8-man high school football.
- Started his final 26 games at center for Boise State, earning All-Mountain West Conference accolades after his junior (first team) and senior (second team) campaigns.
- Selected by the Broncos in the sixth round (207th overall) of the 2014 NFL Draft.

<u>CAREER TRANSACTIONS:</u> Signed by Denver as a draft choice 6/2/14; Waived by Denver 8/30/14; Signed by Denver (practice squad) 8/31/14.



2017: Paradis started at center vs. LAC (9/11) and vs. Dal. (9/17).

2016: Paradis played every offensive snap for Denver for the second consecutive season... Voted by his teammates as the recipient of the 2016 Ed Block Courage Award for battling through injuries to his hips.

2015: Paradis played every offensive snap—the only Broncos player in 2015 to accomplish the feat—while starting all 16 regular season games and three postseason contests... Allowed just one sack and was called for only two penalties on the year... Made his NFL debut vs. Bal. (9/13).

2014: Selected by Denver in the sixth round (207th overall) of the 2014 NFL Draft, Paradis spent his rookie season competing on Denver's practice squad.

<u>COLLEGE:</u> Paradis was named a second-team All-Mountain West Conference selection after starting all 13 games at center for Boise State University and helping the offense rank ninth nationally red zone efficiency (.906), 16th in scoring (38.8 ppg) and 24th in total yards (470.8 per game)... Selected as Boise State's Outstanding Offensive Lineman and was named a game captain in four contests as senior... Opened all 13 games at center in 2012 and earned first-team all-conference recognition while contributing to a unit that ranked sixth in the nation in sacks allowed (0.77 per game)... Switched from defensive line to offensive line before the start of his sophomore season... Redshirted as a true freshman and was named the team's Defensive Scout Player of the Year after walking on to the squad.

PERSONAL: Paradis was named the 1A Idaho High School Player of the Year in 2008 while playing 8-man football for Council (Idaho) High School... Received first-team all-state recognition on both offense and defense as a junior in 2007... Majored in business economics at Boise State... Named to the National Football Foundation's Hampshire Honor Society in 2013 and was a member of the Academic All-Mountain West Team... Last name is pronounced PARE-ud-diss... Matt Paradis was born on Oct. 12, 1989.

PARADIS' REGULAR SEASON RECORD

Year	Club	G	S
2014	Denver	PRACTI	CE SQUAD
2015	Denver	16	16
2016	Denver	16	16
2017	Denver	2	2
CARF	P TOTALS	34	34

ADDITIONAL STATISTICS: Miscellaneous tackles — 2015 (1), TOTAL (1).

PARADIS' POSTSEASON RECORD

Year	Club	G	S
2015	Denver	3	3
CAREE	R TOTALS	3	3



WILL PARKS

SAFETY

6-1 • 194 • 2nd Yr. • Arizona Born: July 29, 1994, in Philadelphia

HIGH SCHOOL: Germantown High School, Philadelphia

Acquired: Draft #6 (219th overall), 2016

NFL Year: 2nd • Year with Broncos: 2nd

NFL GAMES PLAYED/STARTED: 18/0



PARKS AT A GLANCE:

- A second-year safety who played 18 games for Denver, totaling 22 tackles (17 solo), one interception, three passes defensed and five special-teams stops.
- Started 31-of-53 games played for the University of Arizona, totaling 197 tackles (130 solo), one sack (7 yds.), four interceptions (102 yds.) and 24 passes defensed.
- Attended Germantown High School in Philadelphia, where he was named a first-team All-Southeastern Pennsylvania selection as a cornerback his senior year.
- Selected by the Broncos in the sixth round (219th overall) of the 2016 NFL Draft.

CAREER TRANSACTIONS: Signed by Denver as a draft choice 5/12/16.



2017: Parks made one solo tackle vs. LAC (9/11)... Notched four solo stops vs. Dal. (9/17).

2016: Selected by Denver in the sixth round (219th overall) of the 2016 NFL Draft, Parks appeared in all 16 games on defense and special teams... Finished with 17 tackles (12 solo), one interception, three passes defensed and five special-teams stops... Made his NFL debut vs. Car. (9/8)... Intercepted his first career pass in addition to posting two solo tackles and one pass defensed at Cin. (9/25)... Returned a blocked extra point for a defensive conversion—the game-winning two points—in addition to making two defensive tackles at N.O. (11/13).

COLLEGE: Parks started 31-of-53 games played for the University of Arizona, totaling 197 tackles (130 solo), one sack (7 yds.), four interceptions (102 yds.) and 24 passes defensed... Opened all 13 games as a senior for the Wildcats and was named one of the teams' four captains... Tallied a team-best 76 tackles (53 solo), seven passes defensed and two forced fumbles... Earned honorable mention All-Pacific-12 Conference honors... Started all 14 contests at the 'spur' position as a junior, totaling 81 tackles (52 solo), one sack (7 yds.), two interceptions (14 yds.), 10 passes defensed and one fumble recovery.

HIGH SCHOOL: Parks played cornerback, receiver, running back and kick returner for Germantown High School in Philadelphia... Named to the All-Southeastern Pennsylvania first team as a senior after making 27 tackles and four interceptions (119 yards)... Played in the Chesapeake Bowl... Scored 13 touchdowns between his junior and senior year on offense... Also lettered in basketball and track and field.

PERSONAL: Parks majored in sports and society at Arizona... Will Parks was born on July 29, 1994, in Philadelphia.

		PA	RKS	'R	EGU	LAR S	SEAS	ON	RE	CO	RD			
Year Club	G	S	UT	Α	TT	S-Yds.	I-Yds.	PD	FF	FR	TD-Int.	TD-FR	S	Pts.
2016 Denver	16	0	12	5	17	0-0	1-0	3	0	0	0	0	0	0
2017 Denver	2	0	5	0	5	0-0	0-0	0	0	0	0	0	0	0
CAREER TOTALS	18	0	17	5	22	0-0	1-0	3	0	0	0	0	0	0

ADDITIONAL STATISTICS: Special-teams tackles — 2016 (5), TOTAL (5). Special-teams FR — 2016 (1), TOTAL (1). Returned a blocked extra point for a defensive conversion at New Orleans, 11/13/16.

WILL PARKS' 2017 GAME-BY-GAME

2017 D	ENVER (2-0)		T⊿	CKLE	ES					
Date	Opponent	P/S	UT	Α	TT	S-Yds.	I-Yds.	PD	FF	FR
Sep 11	vs. LA Chargers*	Р	1	0	1	0-0	0-0	0	0	0
Sep 17	vs. Dallas*	Р	4	0	4	0-0	0-0	0	0	0
Season	Totals	2/0	5	0	5	0-0	0-0	0	0	0



DOMATA PEKO SR.

NOSE TACKLE

6-3 • 325 • 12TH YR. • MICHIGAN STATE

BORN: Nov. 27, 1984, Pago Pago, American Samoa

HIGH SCHOOL: Samoana High School, Pago Pago, American Samoa

Acquired: Unrestricted Free Agent (Cincinnati), 2017

NFL YEAR: 12th . YEAR WITH BRONCOS: 1st

NFL GAMES PLAYED/STARTED: 173/158 • POSTSEASON GP/GS: 6/5

PEKO AT A GLANCE:

- A 12th-year nose tackle who played 173 games (158 starts) and six postseason contests (5 starts) during his first 12 NFL seasons with Cincinnati (2006-16) and Denver (2017).
- Recorded 516 tackles (263 solo), 18.5 sacks (108.5 yds.), 12 passes defensed, two forced fumbles and four fumble recoveries during his first 11 years in the league with the Bengals.
- Played and started 113 consecutive regular-season games entering to lead all defensive linemen in both categories (a streak that dates back to the 2010 season-opener).
- Voted as a team captain by his teammates in Cincinnati in eight consecutive seasons (2009-16).
- Opened all 16 games for Cincinnati in 2016, totaling 37 tackles (17 solo), three passes defensed and one fumble recovery.
- Produced his highest career sack total in 2015 (5-32), finishing his 10th professional season with 35 tackles (17 solo) and one pass defensed.
- Saw action in 24 games (12 starts) at Michigan State University (2004-05) after beginning his collegiate career at College of the Canyons in Santa Clarita, Calif.
- Chosen as Cincinnati's Walter Payton Man of the Year nominee in 2013.
- Joined the Broncos as an unrestricted free agent (Cincinnati) on March 13, 2017.
- Selected by Cincinnati in the fourth round (123rd overall) of the 2006 NFL Draft.

CAREER TRANSACTIONS: Signed by Cincinnati as a draft choice 7/28/06; Signed by Denver as an unrestricted free agent 3/3/17.



2017: Peko started and made two solo tackles vs. LAC (9/11)... Posted one solo stop vs. Dal. (9/17).

2016: Peko opened all 16 games for the seventh consecutive season with Cincinnati, bringing his games played and started streak to 112 games... Selected as a defensive captain for the eighth consecutive season... Finished the regular-season with 37 tackles (17 solo), three pass defensed and one fumble recovery.

2015: Peko contributed to Cincinnati winning their second AFC North Championship in three seasons and the team matching the franchise record with 12 wins... Produced his highest career sack total of his career (5-32), finishing his 10th professional season with 35 tackles (17 solo) and one pass defensed... Tied a career-high with two sacks (11 yds.) vs. K.C. (10/4)... Saw action in Cincinnati's AFC Wild Card Game vs. Pit. (1/9).

2014: Peko opened all 16 contests and played a key role in Cincinnati making the postseason for the fourth consecutive season... Completed the season with 46 tackles (26 solo) and one sack... Started and made three tackles (1 solo) in Cincinnati's AFC Wild Card Game at Ind. (1/4).

2013: Peko helped Cincinnati win its second division title since 2009... Started all 16 games and finished with 50 tackles (52) for the fifth time in his career... Tallied his second-highest single-season sack total (3-16.5), recording at least a half sack in four games... Made four tackles (2 solo) in Cincinnati's AFC Wild Card Game vs. S.D. (1/9).

2012: Peko opened all 16 games and one postseason contest... Finished the season with 53 tackles (23 solo), two sacks (14 yds.), three passes defensed and one fumble recovery... Helped Cincinnati win 10 games and make the postseason for the second consecutive season... Started and made four tackles (3 solo) in the AFC Wild Card Game at Hou. (1/5).

2011: Peko started all 16 games and one postseason contest, finishing with the second-highest tackle total (66) of his career... Added 2.5 sacks (19 yds.), one forced fumble and one fumble recovery... Started and made four solo stops in Cincinnati's AFC Wild Card Game at Hou. (1/7).

2010: Peko started all 16 games for the third time in his career... Finished his fifth campaign with 42 tackles (24 solo), 0.5 sacks (4 yds.) and one pass defensed.

2009: Peko started all 11 games played, helping Cincinnati reach the postseason for only the second time in 19 seasons... Chosen by his teammates as a defensive captain for the first time in his career... Finished the regular season with 23 tackles (12 solo) and one pass defensed... Missed Games 12-16 with a knee injury, but returned to start and record four tackles (1 solo) in Cincinnati's AFC Wild Card Game vs. NYJ (1/9).



PEKO ONE OF LEAGUE'S DEFENSIVE LINEMEN IRONMEN

MOST CONSECUTIVE GAME PLAYED, ACTIVE NFL DL

	Player	Team	GP	
1.	Domata Peko	Cin./Den.	114	
2.	Cameron Jordan	N.O.	98	
	Connor Barwin	Hou./Phi./LAR	98	
4.	Jerry Hughes	Buf.	85	
5.	Ndamukong Suh	Det./Mia.	84	

2008: Peko started all 16 games for the second consecutive season, tallying a career high 67 tackles (29 solo)... Added 0.5 sacks (0.5 yds.) and two passes defensed while also being credited with six tackles for loss... Finished with five or more tackles in seven games.

2007: Peko opened all 16 games for the first time in his career, finishing with 52 tackles (36 solo), 1.5 sacks (3.5 yds.), one pass defensed and one fumble recovery... Posted the highest single-game tackle total of his career (9) at S.F. (12/15).

2006; Selected by Cincinnati in the fourth round (123rd overall) of the 2006 NFL Draft, Peko appeared in all 16 games (1 start) as a rookie... Totaled 43 tackles (21 solo), 2.5 sacks (19 yds.) and one forced fumble... Made his NFL debut at K.C. (9/10)... Earned his first start vs. Bal. (11/30)... Notched two sacks (15 yds.) at Den. (12/24).

<u>COLLEGE</u>: Peko played at Michigan State ifrom 2004-05 after spending the 2002-03 seasons at College of the Canyons (Santa Clarita, Calif.)... Posted 53 tackles as a senior in 2005 in addition to recording one sack, two fumble recoveries, one forced fumble and one blocked PAT... Finished with 14 tackles (11 solo) as a junior in 2004... Selected as a JUCO All-American by the California Community College Football Coaches Association... Earned first-team All-Western State Conference honors as a sophomore.

PERSONAL: Peko attended Samoana High School in Pago Pago, American Samoa, where he played both offensive and defensive line... Selected as Cincinnati's Walter Payton Man of the Year nominee in 2013... Started the Domata Peko Foundation, which donates more than \$150,000 annually to those in need... Cousin, Kyle, is a second-year nose tackle with the Broncos... Brother, Siitupe, played guard with the Indianapolis Colts (2003-04)... Domata Peko (pronounced DOE-mah-tah PECK-o) was born on Nov. 27, 1984, in Pago Pago, American Samoa.

PEKO'S REGULAR SEASON RECORD

S Pts. 0

0 0

Year	Club	G	S	UT	Α	TT	S-Yds.	I-Yds.	PD	FF	FR	TD-Int.	TD-FR	
2006	Cincinnati	16	1	21	22	43	2.5-19	0-0	0	1	0	0	0	
2007	Cincinnati	16	16	36	16	52	1.5-3.5	0-0	- 1	0	1	0	0	
2008	Cincinnati	16	16	29	38	67	0.5-0.5	0-0	2	0	0	0	0	
2000	Cincinnati	44	44	40	44	22	0.0	0.0	4	0	^	0	0	

Ó Cincinnati 0.5-4 0-0 Ó Cincinnati 2.5-19 0-0 Ó Cincinnati n 2-14 Cincinnati 0-0Cincinnati 3-16.5 0-0 Cincinnati 1-0 0-0 Ó Ó Ó Ó Ó Ó Cincinnati 5-32 0-0 Cincinnati 0-0 0-0 Denver 0-0 0-0

PEKO'S POSTSEASON RECORD

0-0

12 2 4

ń

519 18.5-108.5

CAREER TOTALS

173 158

266 253

Year	Club	G	S	UT	Α	TT	S-Yds.	I-Yds.	PD	FF	FR	TD-Int.	TD-FR	S	Pts.
2009	Cincinnati	1	1	1	3	4	0-0	0-0	0	0	0	0	0	0	0
2011	Cincinnati	1	1	4	0	4	0-0	0-0	0	0	0	0	0	0	0
2012	Cincinnati	1	1	3	1	4	0-0	0-0	0	0	0	0	0	0	0
2013	Cincinnati	1	1	2	0	2	0-0	0-0	0	0	0	0	0	0	0
2014	Cincinnati	1	1	1	2	3	0-0	0-0	0	0	0	0	0	0	0
2015	Cincinnati	1	0	0	0	0	0-0	0-0	0	0	0	0	0	0	0
CARE	ER TOTALS	6	5	11	6	17	0-0	0-0	Ó	Ó	Ó	Ó	Ó	Ó	Ó


PEKO'S SINGLE-GAME HIGHS

(Postseason in parentheses)

Tackles — 9 at San Francisco, 12/15/07 (4, three times, last at Houston, 1/5/13). **Sacks** — 2, twice, last vs. Kansas City, 10/4/15 (none). **Sack Yards** — 15 at Denver, 12/24/06 (none).

DOMATA PEKO'S 2017 GAME-BY-GAME

2017 D	ENVER (2-0)		T₽	CKLE	ES						
Date	Opponent	P/S	UT	Α	TT	S-Yds.	I-Yds.	PD	FF	FR	
Sep 11	vs. LA Chargers*	S	2	0	2	0-0	0-0	0	0	0	
Sep 17	vs. Dallas*	S	1	0	1	0-0	0-0	0	0	0	
Season	Totals	2/2	3	0	3	0-0	0-0	0	0	0	



KYLE PEKO

7

NOSE TACKLE



NFL GAMES PLAYED/STARTED: 2/0



PEKO AT A GLANCE:

- A second-year nose tackle who has appeared in two games for Denver (2016-17) in addition to spending time on the team's practice squad.
- Started all 12 games played in his lone season at Oregon State University in 2015, earning honorable mention Pacific-12 Conference honors after tallying 45 tackles (24 solo), two sacks (17 yds.), two passes defensed and two blocked kicks.
- Entered the NFL with Denver as a college free agent on May 3, 2016.

CAREER TRANSACTIONS: Signed by Denver as a college free agent 5/3/16; Waived by Denver 9/20/16; Signed by Denver (practice squad) 9/22/16; Signed by Denver (active roster) 12/28/16; Waived by Denver 9/2/17; Signed by Denver 9/3/17; Waived by Denver 9/9/17; Signed by Denver (practice squad) 9/11/17; Signed by Denver (active roster) 9/16/17.



2017: Peko spent the first week of the season on Denver's practice squad... Signed to the active roster and played vs. Dal. (9/17).

2016: Peko, who entered the NFL with Denver as a college free agent on May 3, made the team out of training camp and spent the first two weeks of the season on the active roster before being waived... Signed with the practice squad on Sept. 22 and was elevated to the active roster on Dec. 28... Made his NFL debut and contributed two solo tackles in the Broncos' season finale vs. Oak. (1/1).

COLLEGE: Peko played one season for Oregon State University as a senior in 2015 after transferring from Cerritos Junior College prior to his junior year... Started all 12 games played as a senior, earning honorable mention all-Pacific-12 Conference honors... Tallied 45 tackles (24 solo), two sacks (17 yds.), two passes defensed and two blocked kicks in his lone season of action with Oregon State... Totaled 85 tackles and 11 sacks in his two seasons at Cherritos Junior College.

PERSONAL: Peko attended LaHabra (Calif.) High School and was named All-California Interscholastic Federation as a junior and senior... Helped his team win the CIF Championship as a sophomore... His cousin, Domata Peko, was signed by the Broncos in 2016 after playing 11 seasons (2006-16) with the Cincinnati Bengals... Another cousin, Tupe Peko, played for the Indianapolis Colts from 2003-04... Kyle Peko was born on July 25, 1993, in La Habra, Calif.

		PE	KO'	5 R	EGU	LAR :	SEAS	ON	RE	COI	RD			
Year Club	G	S	UT	Α	TT	S-Yds.	I-Yds.	PD	FF	FR	TD-Int.	TD-FR	S	Pts.
2016 Denver	1	0	2	0	2	0-0	0-0	0	0	0	0	0	0	0
2017 Denver	1	0	0	0	0	0-0	0-0	0	0	0	0	0	0	0
CAREER TOTALS	2	0	2	0	2	0-0	0-0	0	0	0	0	0	0	0

KYLE PEKO'S 2017 GAME-BY-GAME

2017 D	ENVER (2-0)		TA	CKLE	S						
Date	Opponent	P/S	UT	Α	TT	S-Yds.	I-Yds.	PD	FF	FR	
		SIGNED TO ACTIVE ROSTER SEPT. 16									
Sep 17	vs. Dallas*	Р	0	0	0	0-0	0-0	0	0	0	
Season	Totals	1/0	0	0	0	0-0	0-0	0	0	0	



BRADLEY ROBY

CORNERBACK

5-11 • 194 • 4TH YR. • OHIO STATE BORN: May 1, 1992, in Fort Worth, Texas

HIGH SCHOOL: Peachtree Ridge High School, Suwanee, Ga.

Acquired: Draft #1 (31st overall), 2014 NFL YEAR: 4th . YEAR WITH BRONCOS: 4th

NFL GAMES PLAYED/STARTED: 50/10 • POSTSEASON GP/GS: 4/0

ROBY AT A GLANCE:

- A fourth-year cornerback who played all 50 possible regular-season games (10 starts) and four postseason contests in his first four NFL seasons with the Broncos.
- Totaled 150 tackles (133 solo), six interceptions (121 yds.), two sacks (3 yds.), 34 passes defensed, four forced fumbles, three fumble recoveries and three defensive scores (2 INT-TD. 1 FR-TD) during his career.
- Tallied 39 tackles (34 solo), two interceptions returned for touchdowns (102 yds.), eight passes defensed and one forced fumble with Denver in 2016.
- Recorded 40 tackles (34 solo), 10 passes defensed, one interception, one forced fumble and one fumble recovery returned for a touchdown in 2015.
- Tied for the second-most passes defensed (13) and tackles (64) among rookie cornerbacks in 2014.
- Started all 37 games played during his career at Ohio State University, totaling eight interceptions and 44 passes defensed.
- Contributed five touchdowns during his collegiate career, including two interception returns. two blocked punt returns and one fumble return.
- Selected by the Broncos in the first round (31st overall) of the 2014 NFL Draft.

CAREER TRANSACTIONS: Signed by Denver as a draft choice 6/10/14.



2017: Roby recorded five tackles (3 solo), one interception and two passes defensed vs. LAC (9/11)... Tallied two solo tackles and one pass defensed vs. Dal. (9/17).

2016: Roby played all 16 games (4 starts), returning a pair of interceptions for touchdowns (102 yds.) and finishing with 39 tackles (34 solo), eight passes defensed and one forced fumble... Intercepted Philip Rivers and returned it 49 yards for a touchdown vs. S.D. (10/30)... Matched his career high with nine tackles (8 solo) and added one sack at Oak. (11/6)... Intercepted Blake Bortles and returned it 51 yards for a touchdown at Jac. (12/4)... Became just the ninth Bronco with multiple interceptions returned for a touchdown in a single season.

2015: Roby notched 40 tackles (34 solo), one interception (19 vds.), 10 passes defensed, one forced fumble and one fumble returned for a touchdown in 16 regular-season games... Totaled five solo tackles, three passes defensed and one forced fumble in three postseason contests... Returned a fumble 21 yards for a touchdown with 0:27 remaining in the fourth quarter for the game-winning score at K.C. (9/17)... Intercepted Lions QB Matthew Stafford (19 yds.) at Det. (9/27)... Recorded five solo tackles, one pass defensed and one forced fumble vs. Min. (10/4)... Totaled three solo tackles and forced a fumble that led to Denver's game-winning drive in Denver's AFC Divisional Playoff Game vs. Pit. (1/17)... Intercepted Patriots QB Tom Brady on a two-point conversion attempt with 0:13 seconds left in the game to seal Denver's victory in the AFC Championship Game vs. N.E. (1/24)... Posted two solo tackles and three passes defensed in Denver's Super Bowl 50 victory vs. Car. (2/7).

2014: Selected in the first round (31st overall) of the 2014 NFL Draft. Roby played 16 regular-season games

ROBY RECORDS TWO PICK-65 IN 2016 BRONCOS WITH MULTIPLE INTERCEPTIONS RETURNED FOR A TOUCHDOWN, SINGLE SEASON Plaver Year No. Nemiah Wilson 2 1967 2222222 John Rowser 1976 Mike Harden 1986 Jimmy Spencer 2000 Deltha O'Neal 2002 Champ Bailey 2005 Chris Harris Jr. 2012

2014

2015

Agib Talib

Aqib Talib

Bradley Roby

ROBY MAKES IMMEDIATE IMPACT AS A ROOKIE MOST PASSES DEFENSED BY A ROOKIE, NFL, 2014 MOST TACKLES BY A ROOKIE CB, NFL, 2014 Player GP PD Player GP GS GS TT E.J. Gaines, Stl. 15 15 15 E.J. Gaines, Stl. 15 15 70 Bradlev Roby, Den. Bradlev Roby, Den. 64 16 2 13 2. 16 2 3. Bashaud Breeland, Was. 16 15 13 Bashaud Breeland, Was. 16 15 58 4. Kyler Fuller, Chi. Kyle Fuller, Chi. 14 10 16 16 14 50 Travis Carrie, Oak 13 8 Travis Carrie, Oak. 13 4 37

(2 starts) and totaled 64 tackles (62 solo), one sack (3 yds.), two interceptions, 13 passes defensed, two forced fumbles and two fumble recoveries... Tied for the second-most passes defensed (13) and tackles (64) among rookie cornerbacks in 2014... Made his Broncos debut in the season opener vs. Ind. (9/7) and finished with seven solo tackles, three passes defensed and a fumble recovery... Recorded his first career sack (3 yds.) at NYJ (10/12)... Picked off quarterback Tom Brady at N.E. (11/2) for his first career interception... Tallied four solo tackles and one pass defensed in his first career start vs. Mia. (11/23)... Totaled a career-high nine solo tackles and one forced fumble vs. Buf. (12/7)... Picked off quarterback Andrew Luck in the second quarter of Denver's AFC Divisional Playoff Game vs. Ind. (1/11), joining safety Quinton Carter (2011) as the only rookies in team history with a postseason pick.

COLLEGE: Roby started all 37 games played during his career at Ohio State University, totaling eight interceptions (two returned for touchdowns) and 44 passes defensed... Returned two blocked punts for touchdowns and one recovered fumble for a touchdown as a Buckeye... Named a first-team All-Big Ten Conference selection for his 2013 campaign in which he totaled 69 tackles (54 solo), three interceptions (120 yds.) and 16 passes defensed... Opened all 12 games in 2012 for the undefeated Buckeyes and was named a second-team All-America selection in addition to a first-team all-conference pick... Led the nation and tied a school record with 19 passes defensed while being tabbed as a Jim Thorpe Award semifinalist... Finished his 2012 season as the only player in the country to score touchdowns three different ways (INT, FR, BP)... Started all 13 games as a redshirt freshman in 2011 and earned the Buckeyes' First Year Defensive Player Award after tying for the team lead with three interceptions (57 vds.).


PERSONAL: Roby played cornerback, wide receiver and kick returner at Peachtree Ridge High School in Suwanee, Ga., where he was a four-time scholar athlete... Received All-Gwinnett County accolades following his senior year in 2009 after leading his team to the state quarterfinals... Majored in communications at Ohio State... The son of Betty and James, Bradley Roby was born on May 1, 1992, in Fort Worth, Texas.

ROBY'S REGULAR SEASON RECORD														
Year Club 2014 Denver 2015 Denver 2016 Denver 2017 Denver CAREER TOTALS	G 16 16 16 2 50	\$ 2 4 4 0 10	UT 62 34 34 5 135	A 2 6 5 2 15	TT 64 40 39 7 150	S-Yds. 1-3 0-0 1-0 0-0 2-3	I-Yds. 2-0 1-19 2-103 1-0 6-121	PD 13 10 8 3 34	FF 2 1 1 0 4	FR 2 1 0 0 3	TD-Int. 0 0 2 0 2	TD-FR 0 1 0 0 1	\$ 0 0 0	Pts. 0 6 12 0 18
ROBY'S POSTSEASON RECORD														
Year Club 2014 Denver 2015 Denver CAREER TOTALS	G 1 3 4	\$ 0 0 0	UT 2 5 7	A 0 0 0	TT 2 5 7	S-Yds. 0-0 0-0 0-0	I-Yds. 1-2 0-0 1-2	PD 1 3 4	FF 0 1 1	FR 0 0 0	TD-Int. 0 0 0	TD-FR 0 0 0	\$ 0 0 0	Pts. 0 0 0
			RC	ORY	"S S	INGL	F-GAN	1E H	IIGI	15				

(Postseason in parentheses)

Tackles — 9, twice, last at Oakland, 11/6/16 (3 vs. Pittsburgh, 1/17/16). Interceptions — 1, five times, last at Jacksonville, 12/4/16 (1 vs. Indianapolis, 1/11/15). Interception return yards — 51t, twice, last at Jacksonville, 12/4/16 (2 vs. Indianapolis, 1/11/15). Passes defensed — 3 vs. Indianapolis, 9/7/14 (3 vs. Carolina, 2/7/16). Sacks — 1, twice, last at Oakland, 11/6/16 (none). Sack yards — 3 at N.Y. Jets, 10/12/14 (none). Forced fumbles — 1, 4x, last at New Orleans, 11/13/16 (1 vs. Pittsburgh, 1/17/16). Fumble recoveries — 1, three times, last at Kansas City, 9/17/15 (none). Fumble return yards — 21t at Kansas City, 9/17/15 (none)

BRADLEY ROBY'S 2017 GAME-BY-GAME (Victories asterisked) TAC 2017 **DENVER** (2-0) KIES Nate P/S UT S-Yds. I-Yds. PD FF FR Opponent Α TT vs. LA Chargers* Ρ 2 0-0 0 Sep 11 5 1-0 2 0 P 0 2 0-0 Sep 17 vs. Dallas* 2 0-0 1 0 0 2 7 Season Totals 2/0 5 0-0 3 Π 0 1-0



AHTYBA RUBIN

DEFENSIVE END

6-2• 310 • 10th Yr. • Iowa State

BORN: July 25, 1986, Fort Belvoir, Va.

HIGH SCHOOL: Escambia High School in Pensacola, Fla.

Acquired: Free Agent 2017

NFL YEAR: 10th . YEAR WITH BRONCOS: 1st

NFL GAMES PLAYED/STARTED: 132/107 • POSTSEASON GP/GS: 4/4

RUBIN AT A GLANCE:

- A 10th-year defensive lineman who played 132 games (107 starts) and opened four postseason contests during his first 10 NFL seasons with Cleveland (2008-14), Seattle (2015-16) and Denver (2017).
- Started at least 11 games in each of the last seven seasons, totaling 413 tackles (257 solo), 15 sacks (99.5 yds.), two interceptions, seven passes defensed, six forced fumbles and one fumble recovery.
- Opened every game for Seattle during the last two seasons, helping anchor a unit that ranked first in the NFL in run defense (87.2 ypg) during that span.
- Played 100 games for the Browns during his first seven seasons, seeing action in at least 12 games during every campaign.
- Totaled a career-best 83 tackles (56 solo) and five sacks (36.5 yds.) in 2011 while starting all 16 games for Cleveland.
- Started 21-of-24 games in two seasons at Iowa State University (2007-08) after transferring from Trinity Valley (Texas) Community College.
- Joined the Broncos as a free agent on Sept 15, 2017.
- Selected by Cleveland in the sixth round (190th overall) of the 2008 NFL Draft.

CAREER TRANSACTIONS: Signed by Cleveland as a draft choice 7/22/08; Signed by Seattle as an unrestricted free agent 3/20/15; Released by Seattle 9/2/17; Signed by Denver 9/15/17.

2017: Rubin was signed by Denver on Sept. 15 after competing with Seattle during training camp... Was inactive vs. Dal. (9/17).

2016: Rubin opened all 16 games and two postseason contests for Seattle, tallying 39 tackles (25 solo), one sack (9 yds.), one pass defensed and three forced fumbles... Forced one fumble in three different games... Had a season-best six solo stops at Ari. (10/23)... Registered three tackles (2 solo) and one sack (5 yds.) in Seattle's NFC Divisional Playoff Game at Atl. (1/14).

2015: Rubin started all 16 games and two postseason contests in his first season in Seattle... Finished with 36 tackles (20 solo), two sacks (9 yds.), one interception (2 yds.) and one pass defensed... Made his Seahawks debut at Stl. (9/13) and made three tackles... Finished with four tackles (3 solo) and one sack (3 yds.) at Cin. (10/11)... Delivered three solo tackles and one sack (6 yds.) vs. Ari. (11/15)... Opened Seattle's NFC Wild Card Game at Min. (1/10) and notched seven tackles (4 solo), one sack (9 yds.) and one fumble recovery... Posted three tackles (1 solo) in Seattle's NFC Divisional Playoff Game at Car. (1/17).

2014: Rubin saw action in 13 games (11 starts) in his final season in Cleveland... Tallied 28 tackles (14 solo), one sack (6 yds.) and one pass defensed.

2013; Rubin started all 14 games played and notched 52 tackles (25 solo) and two sacks (9 yds.)... Recorded eight tackles (5 solo) and one sack (9 yds.) vs. Buf. (10/3).

2012: Rubin opened all 13 games played, registering 44 tackles (30 solo), two sacks (13 yds.), two passes defensed and two forced fumbles... Post a season-best six tackles on three occasions... Missed Games 7-10 with a calf injury.

2011: Rubin started all 16 games and finished with career highs in sacks (5) and tackles (83)—the second-most among NFL defensive linemen... Finished with four or more tackles in 13 of 16 games played, including season-bests of nine tackles vs. Mia. (9/25) and vs. Pit. (1/1)... Notched a career-high 1.5 sacks (6 yds.) vs. Mia. (9/25).

2010: Rubin opened all 16 games for Cleveland, recording 82 tackles (57 solo), two sacks (17 yards), one interception and two passes defensed... Led all defensive linemen in tackles (82)... Tallied his first career sack (9 yds.) vs. N.E. (11/7)... Registered a career-best 10 tackles (5 solo) at Cin. (12/19).

2009: Rubin appeared in all 16 games (5 starts) and tallied 38 tackles (23 solo) and one forced fumble... Opened the final five games of the season and recorded 14 tackles (11 solo).

78



2008: Selected by Cleveland in sixth round (190th overall) of the 2008 NFL Draft, Rubin played 12 games... Recorded 11 tackles (7 solo) and recovered one fumble... Made his NFL debut at Bal. (9/21).

COLLEGE: Rubin played 24 games (21 starts) in two seasons at Iowa State University, where he recorded 76 tackles, 2.5 sacks, one pass breakup, one fumble recovery and one forced fumble... Named All-Big 12 Conference honorable mention as a senior... Lettered twice at Trinity Valley (Texas) Community College... Earned All-Southwest Football Junior College Conference first-team and NJCAA All-America honorable mention as an offensive lineman in 2005.

PERSONAL: Rubin attended Escambia High Schoo in Pensacola, Fla... Lettered as a defensive lineman and earned all-area and all-conference recognition as a senior... Also was on the power weight-lifting team... First name is pronounced ah-TAH-bah.

			RU	BIN	'S F	REGI	JLAR	SEAS	ON	RE	CO	RD			
Year	Club	G	S	UT	Α	TT	S-Yds.	I-Yds.	PD	FF	FR	TD-Int.	TD-FR	S	Pts.
2008	Cleveland	12	0	7	4	11	0-0	0-0	0	0	1	0	0	0	0
2009	Cleveland	16	5	23	15	38	0-0	0-0	0	1	0	0	0	0	0
2010	Cleveland	16	16	57	25	82	2-17	1-1	2	0	0	0	0	0	0
2011	Cleveland	16	16	56	27	83	5-36.5	0-0	0	0	0	0	0	0	0
2012	Cleveland	13	13	30	14	44	2-13	0-0	2	2	0	0	0	0	0
2013	Cleveland	14	14	25	27	52	2-9	0-0	0	0	0	0	0	0	0
2014	Cleveland	13	11	14	14	28	1-6	0-0	1	0	0	0	0	0	0
2015	Seattle	16	16	20	16	36	2-9	1-2	1	0	0	0	0	0	0
2016	Seattle	16	16	25	14	39	1-9	0-0	1	3	0	0	0	0	0
2017	Denver	0	0	0	0	0	0-0	0-0	0	0	0	0	0	0	0
CARE	ER TOTALS	132	107	257	156	413	15-99.5	2-3	7	6	1	0	0	0	0
				RUE	IN'S	5 PC	STSE	AS01	N RE	ECC	RD)			
Year	Club	G	S	UT	Α	TT	S-Yds.	I-Yds.	PD	FF	FR	TD-Int.	TD-FR	S	Pts.
2015	Seattle	2	2	5	5	10	1-9	0-0	0	0	1	0	0	0	0
2016	Seattle	2	2	2	2	4	1-5	0-0	0	0	0	0	0	0	0
CARE	R TOTALS	4	4	7	7	14	2-14	0-0	O	0	1	Ó	0	0	0

RUBIN'S SINGLE-GAME HIGHS (Postseason in parentheses)

Tackles — 10 at Cincinnati, 12/19/10 (7 at Minnesota, 1/1/16). Sacks — 1.5 vs. Miami, 9/25/11 (1, twice, last at Atlanta 1/14/17). Sack Yards — 10 at Baltimore, 12/24/11 (9 at Minnesota, 1/1/16).

	AHTYBA RUBIN'S 2017 GAME-BY-GAME											
	(Victories asterisked)											
2017 ₺	ENVER (2-0)		TA	CKLE	ES							
Date	Opponent	P/S	UT	A SIG	TT NED BY	S-Yds. Denver se	I-Yds. PT 15	PD	FF	FR		
Sep 17												
Season	Season Totals 0/0 0 0 0-0 0-0 0 0											



EMMANUEL SANDERS

WIDE RECEIVER

5-11 • 180 • 8th Yr. • Southern Methodist

BORN: March 17, 1987, in Bellville, Texas HIGH SCHOOL: Bellville (Texas) High School

Acquired: Unrestricted Free Agent (Pittsburgh), 2014

NFL YEAR: 8th . YEAR WITH BRONCOS: 4th

NFL GAMES PLAYED/STARTED: 105/67 • POSTSEASON GP/GS: 8/4

SANDERS AT A GLANCE:

 An eighth-vear wide receiver who saw action in 105 regular-season games (67 starts) and eight postseason contests (4 starts) during his first seven NFL seasons with Pittsburgh (2010-13) and Denver (2014-17), totaling 426 receptions for 5,689 yards (13.4 avg.) with 33 touchdowns during that span.

10's TROPHY CASE

Pro Bowls (2)2014. '16

- Recorded three consecutive 1,000-yard seasons during his first three years with Denver (2014-16), registering 14 100-yard receiving games, 20 touchdowns and 34 catches of 25-plus yards.
- Teamed with Demaryius Thomas to become just the seventh pair of teammates with three consecutive 1,000-yards receiving seasons.
- Became one of eight active NFL players with three consecutive 1.000-yard seasons (2014-16), totaling 79 catches for 1,032 yards with five touchdowns and earning his second Pro Bowl selection in 2016.
- Finished second on the Broncos with 76 receptions for 1,135 yards (14.9 avg.) and six touchdowns in the 2015 regular season in addition to ranking second among all NFL players with 230 yards on 16 catches in the postseason.
- Earned his first career Pro Bowl selection following his initial season with the Broncos in 2014 after ranking fifth in the NFL in receptions (101) and receiving yards (1,404)—figures that ranked fifth and fourth, respectively, in league history among players with a new team.
- Combined with Thomas (111-1.619) to record the most receiving yards (3,023) and tie for the most receptions (212) by an offensive tandem in the NFL in 2014—marking the second time a pair of Broncos teammates posted 100-plus receptions in the same season.
- Owns 1,083 career kickoff return yards on 45 attempts (24.1 avg.) and is one of just four NFL players since he entered the league in 2010 to post at least 3,000 yards receiving and 1,000 vards on kickoff returns.
- Named AFC Special Teams Player of the Week during his rookie season in 2010 after posting two kickoff returns of 35-plus yards, including a 37-yarder that set up the Steelers' game-winning field goal at Miami (10/24/10).
- Finished his collegiate career at Southern Methodist University as the school's all-time leader in career receptions (235), receiving yards (3,791), receiving touchdowns (34) and 100-yard receiving games (16).
- Joined the Broncos as an unrestricted free agent (Pittsburgh) on March 16, 2014.
- Selected by Pittsburgh in the third round (82nd overall) of the 2010 NFL Draft.

CAREER TRANSACTIONS: Signed by Pittsburgh as a draft choice 6/14/10; Signed by Denver as an unrestricted free agent 3/16/14.



2017: Sanders caught three passes for 26 yards (8.7 avg.) vs. LAC (9/11)... Tallied had six receptions for 62 vards (10.1 avg.) with two touchdowns vs. Dal. (9/17) to represent his sixth career multi-touchdown game.

	SANDER	5 А мс	NG NFL	RECEIV	ING LEADERS	IN 2014	•
	MOST RECEPTION	S, NFL, 2	2014		MOST RECEIVING	ARDS, NFI	L, 2014
	Plaver	Team	No.		Plaver	Team	No.
1.	Antonio Brown	Pit.	129	1.	Antonio Brown	Pit.	1,698
2.	Demaryius Thomas	Den.	111	2.	Demaryius Thomas	Den.	1,619
3.	Julio Jones	Atl.	104	3.	Julio Jones	Atl.	1,593
4.	Matt Forte	Chi.	102	4.	Jordy Nelson	G.B.	1,519
5.	Emmanuel Sanders	Den.	101	5.	Emmanuel Sanders	Den.	1,404

2016: Sanders became one of eight active NFL players with three consecutive 1,000-yard seasons, totaling 79 catches for 1,032 yards (13.1 avg.) with five touchdowns... Selected to his second career Pro Bowl... Recorded his 12th career 100-yard game, finishing with nine catches for 117 yards (13.0 avg.) with two touchdowns at Cin. (9/25)... Recorded the second-highest receiving total of his career (7-162, 1 TD) as well as his 13th overall 100-yard game vs. K.C. (11/27)... Caught three passes for 48 yards (16.0 avg.) vs. N.E. (12/18), surpassing 1,000 receiving yards for the third consecutive year.

2015: Sanders recorded his second consecutive 1,000-yard season, finishing with 76 receptions for 1,135 yards (14.9 avg.) with six touchdowns in addition to returning 17 punts for 103 yards (6.1 avg.)... Posted 16 catches for 230 yards (14.4 avg.) in Denver's three postseason contests... Recorded his first 100-yard game (9-111) of the season at Oak. (10/11)... Scored on a career-long 75-yard reception and finished with four catches for 109 yards (27.3) at Cle. (10/18)... Caught six passes for 90 yards (15.0 avg.) with a 64-yard touchdown reception at Ind. (11/8), making him the ninth Bronco with multiple 60-plus yard scores in a season... Set a career-high with 181 receiving yards (10-181) at Pit. (12/20), with his 205 yards from scrimmage (181 rec., 24 rush) representing the 25th time in team history a Broncos player topped 200 yards of offense... Caught five passes for 85 yards (17.0 avg.) in Denver's AFC Divisional Playoff Game vs. Pit. (1/17)... Posted five catches for a team-high 62 yards (12.4 avg.) in Denver's AFC Championship Game vs. N.E. (1/24)... Posted a game-high six catches for 83 yards (13.8 avg.) in Denver's Super Bowl 50 victory vs. Car. (2/7).

2014: Sanders started all 16 games and earned his first career Pro Bowl selection after setting career-highs in receptions (101), receiving yards (1,404) and touchdowns (9)... Recorded 16 catches of 25-plus yards, the second-best mark in the NFL in 2014... Ranked fourth and fifth, respectively, in NFL history for receiving yardage and reception totals for players in their first year with a new team... Combined with Demaryius Thomas (111) to become just the second 100-catch duo in franchise history (Rod Smith/Ed McCaffrey, 2000)... Registered seven 100-yard receiving games... Notched his first career 100-yard game vs. K.C. (9/14)... Had 11 receptions for 149 yards at Sea. (9/21) with eight of those receptions converting for first downs... Hauled in his first touchdown as a Bronco vs. S.F. (10/19)...Totaled nine receptions for 120 yards (13.3 avg.) and a career-high three touchdowns, which tied a team record, vs. S.D. (10/23)... Posted his fifth 100-yard receiving game of the season (10 rec. for a career-high 151 yds.) at N.E. (11/2) to become just the third Bronco (WR Rod Smith, 2000; WR Brandon Lloyd, 2010) to record at least five 100-yard receiving games through the team's first eight contests... Recorded his second career multi-touchdown game (5-67, 2 TDs) and his second such performance in three games at Oak. (11/9)... Notched his sixth 100-yard receiving game (5-102) before leaving the game with a concussion sustained in the third quarter at Stl. (11/16)... Made his first career postseason start in the AFC Divisional Playoff Game vs. Ind. (1/11) and finished with seven catches for 46 yards (6.6 avg.).

2013: Sanders played all 16 games for the second consecutive season and started 10 contests while finishing with 67 receptions, 740 receiving yards and six touchdowns... Totaled four catches of 40-plus yards, including a career-long 55-yard touchdown reception at NYJ (10/13)... Returned 10 kickoffs for 268 yards (26.8 avg.)... Made seven catches in the Steelers' regular-season opener vs. Ten. (9/8) to surpass 100 career receptions... Ran for a two-point conversion at Oak. (10/27)... Caught a touchdown in three consecutive contests (Games 11-13).

2012: Sanders appeared in all 16 regular-season games for the Steelers and registered 44 receptions for 626 yards (14.2 avg.) with one touchdown... Converted first downs on 15-of-18 third-down catches... Added nine punt returns for 93 yards (10.3 avg.) on special teams.

2011: Sanders saw action in 11 regular-season games and totaled 22 catches for 288 yards (13.1 avg.) with two touchdowns... Missed five games with knee and foot injuries... Led the Steelers with six receptions for 81 yards (13.5 avg.) in Pittsburgh's AFC Wild Card Game at Den. (1/8).

2010: Selected by Pittsburgh in the third round (82nd overall) of the 2010 NFL Draft, Sanders played in 13 regular-season games (1 start) for the Steelers and finished his rookie season with 28 receptions for 376 yards (13.4 avg.) with two touchdowns... Served as the club's primary kickoff returner and totaled 628 yards on 25 returns (25.1 avg.)... Appeared in all three postseason contests for the Steelers and contributed seven catches for 91 yards (13.0 avg.)... Caught his first career touchdown pass vs. N.E. (11/14)... Started his first career game in Pittsburgh's regular-season finale at Cle. (1/2)... Contributed two catches for 17 yards (8.5 avg.) in Super Bowl XLV vs. G.B. (2/6) before leaving the game with a foot injury.

COLLEGE: Sanders finished his collegiate career as Southern Methodist University's all-time career leader in receptions (235), receiving yards (3,791), receiving touchdowns (34) and 100-yard receiving games (16) as he topped the 600-yard mark in all four seasons on campus... Named first-team All-Conference USA following his senior year when he set single-season school records with 98 catches for 1,339 yards (13.7 avg.) to go along with seven touchdowns.

<u>PERSONAL:</u> Sanders was an all-district running back, wide receiver and safety at Bellville (Texas) High School, where he was named Team MVP and Tri-County Offensive Player of the Year following his senior campaign... Emmanuel Sanders was born on March 17, 1987.

SANDERS' REGULAR SEASON RECORD

					RE	CEIVII	CEIVING		K	ICKOF	F RETU	JRNS	;		PUNT	RETU	IRNS		
Year	Club	G	S	No.	Yds.	Avg.	LG	TD	No.	Yds.	Avg.	LG	TD	No.	FC	Yds.	Avg.	LG	TD
2010	Pittsburgh	13	1	28	376	13.4	35	2	25	628	25.1	48	0	4	- 1	60	15.0	38	0
2011	Pittsburgh	11	0	22	288	13.1	32	2	5	93	18.6	25	0	3	0	22	7.3	10	0
2012	Pittsburgh	16	7	44	626	14.2	37	- 1	1	27	27.0	27	0	9	9	93	10.3	63	0
2013	Pittsburgh	16	10	67	740	11.0	55t	6	10	268	26.8	46	0	0	0	0	0.0	_	0
2014	Denver	16	16	101	1,404	13.9	48	9	3	54	18.0	22	0	1	- 1	11	11.0	11	0
2015	Denver	15	15	76	1,135	14.9	75t	6	- 1	13	13.0	13	0	17	20	103	6.1	14	0
2016	Denver	16	16	79	1,032	13.1	64	5	0	0	_	_	0	0	0	0	_	_	0
2017	Denver	2	2	9	88	9.8	25	2	0	0	_	_	0	0	0	0	_	_	0
CARE	R TOTALS	105	67	426	5,689	13.4	75t	33	45	1,083	24.1	48	0	34	31	289	8.5	63	0
BRON	COS TOTALS	49	49	265	3,659	13.8	75t	22	4	67	16.8	35	0	18	21	114	6.3	14	0

ADDITIONAL STATISTICS: Special-teams tackles — 2010 (12), 2011 (2), TOTAL (14). Miscellaneous Tackles — 2014 (1), 2015 (2), 2016 (1), TOTAL (4). Special-teams fumbles — 2010 (1 FF), 2011 (1 FR), TOTAL (1 FF, 1 FR). Rushing — 2012 (1 for 4 yds.), 2013 (1 for 25 yds.), 2014 (8 for 44 yds.), 2015 (3 for 29 yds.), TOTAL (13 for 102 yds., 7.8 avg., 25 LG). Completed a 15-yard pass vs. Seattle (9/18/11). Sacked for a loss of seven yards on a pass attempt vs. Washington (10/28/12). Ran for a two-point conversion at Oakland (10/27/13).

SANDERS' POSTSEASON RECORD

.....

				REC	RECEIVING		K	CKUF	- KEIL	JKNS			PUNI	KEIU	KNS			
Year Club	G	S	No.	Yds.	Avg.	LG	TD	No.	Yds.	Avg.	LG T) (0.	FC	Yds.	Avg.	LG	TD
2010 Pittsburgh	3	0	7	91 1	13.0	12	0	0	0	0.0	_)	0	0	0	0.0	_	0
2011 Pittsburgh	1	0	6	81 1	13.5	18	0	0	0	0.0	_)	0	0	0	0.0	_	0
2014 Denver	1	1	7	46	6.6	17	0	0	0	0.0	_)	0	0	0	0.0	_	0
2015 Denver	3	3	16	230 1	14.4	34	0	0	0	0.0	_)	0	0	0	0.0	_	0
CAREER TOTALS	8	4	36	448 1	2.4	34	0	0	0	0.0	_	0	0	0	0	0.0	_	0

ADDITIONAL STATISTICS: Special-teams tackles — 2010 (5), TOTAL (5). Miscellaneous Tackles—2015 (1), TOTAL (1). Miscellaneous FR—2016 (1), TOTAL (1).

SANDERS' SINGLE-GAME HIGHS

(Postseason in parentheses)

Receptions — 11, twice, last at Tennessee, 12/11/16 (7 vs. Indianapolis, 1/11/15). Receiving yards — 181 at Pittsburgh, 12/20/15 (85 vs. Pittsburgh, 1/17/16). Longest reception — 75t at Cleveland, 10/18/15 (34 vs. Pittsburgh, 1/17/16). Receiving touchdowns — 3 vs. San Diego, 10/23/14 (none). Kick returns — 6 vs. New England, 11/14/10 (none). Kick return yards — 156 vs. New England, 11/14/10 (none). Longest kick return — 48 at Miami, 10/24/10 (none). Punt return — 3, four times, last vs. Baltimore, 9/13/15 (none). Punt return — 63 at N.Y. Giants, 11/4/12 (none).

SANDERS' 100 YARD RECEIVING GAMES (14)

*denotes win (Sanders' teams are 8-6 when he records 100 or more yards receiving in a game.)

Date	Opponent	No.	Yds.	Avg.	LG	TD
9/14/14	vs. Kansas City*	8	108	13.5	48	0
9/21/14	at Seattle	11	149	13.5	42	0
10/5/14	vs. Arizona*	7	101	14.4	30	0
10/23/14	vs. San Diego*	9	120	13.3	38	3
11/2/14	at New England	10	151	15.1	28	0
11/16/14	at St. Louis	5	102	20.4	42t	1
11/23/14	vs. Miami*	9	125	13.9	35	0
10/11/15	at Oakland*	9	111	12.3	45	0
10/18/15	at Cleveland*	4	109	27.3	75t	1
11/29/15	vs. New England*	6	113	18.8	39	0
12/20/15	at Pittsburgh	10	181	18.1	61t	1
9/25/16	at Cincinnati*	9	117	13.0	41t	2
11/27/16	vs. Kansas City	7	162	23.1	64	1
12/11/16	at Tennessee	11	100	9.8	17	1

EMMANUEL SANDERS' 2017 GAME-BY-GAME

2017 DI	ENVER (2-0)			REC	EIVIN	1G		SCOR	DNI
Date	Opponent	P/S	No.	Yds.	Avg.	LG	TD	2pt.	Pts.
Sep 11	vs. LA Chargers*	S	3	26	8.7	20	0	0	0
Sep 17	vs. Dallas*	S	6	62	10.3	25	2	0	12
Season T	Totals	2/2	9	88	9.8	25	2	0	12



TREVOR SIEMIAN

QUARTERBACK

6-3 • 220 • 3rd Yr. • Northwestern

BORN: Dec. 26, 1991, in Windermere, Fla.

Нідн School: Olympia High School, Windermere, Fla.

Acquired: Draft #7a (250th overall), 2015

NFL YEAR: 3rd • YEAR WITH BRONCOS: 3rd

NFL GAMES PLAYED/STARTED: 17/16



SIEMIAN AT A GLANCE:

- A third-year quarterback who has appeared in 17 games (16 starts), completing 328-of-546 passes (60.1 pct.) for 3,851 yards with 24 touchdowns (87.0 rtg.).
- Started 14 games for Denver in 2016, completing 289-of-486 passes (59.5%) for 3,401 yards with 18 touchdowns and 10 interceptions (84.6 rtg.).
- Totaled three games with at least 300 yards passing in 2016 to represent the second-highest total by a quarterback in his first season starting for the Broncos.
- Became the first quarterback in NFL history with 300 passing yards, four passing touchdowns and zero interceptions in his first career road start, accomplishing that feat at Cincinnati (9/26/16).
- Spent his rookie season in 2015 on Denver's active roster and appeared in one regular-season game.
- Played 44 games (14 starts) in his career at Northwestern University, completing 550-of-934 passes (58.9 pct.) for 5,931 yards with 27 touchdowns and 24 interceptions in addition to rushing for six touchdowns.
- Finished his career ranked fourth all-time at NU in career passing yardage (5,931), fourth in completions (550), sixth in total offense (5,908 yds.) despite only starting 14 games.
- Selected by the Broncos in the seventh round (250th overall) of the 2015 NFL Draft. CAREER TRANSACTIONS: Signed by Denver as a draft choice 5/15/15.



2017: Siemian completed 17-of-28 passes for 219 yards (60.7 pct.) with two touchdowns and one interception (94.2 rtg.) in addition to rushing for 19 yards and one touchdown... Completed 22-of-32 passes (68.8%) for 231 yards with a career-tying four touchdowns and one interception (116.0 rtg.) vs. Dal. (9/17)... Ran his streak of consecutive games with multiple touchdowns to three games (Week 17, 2016-Week 2, 2017).

2016: Siemian started all 14 games played, completing 289-of-486 passes (59.5%) for 3,401 yards with 18 touchdowns and 10 interceptions (84.6 rtg.)... Recorded the second-most 300-yard games (3) for a quarter-back in his first season starting for the Broncos... Posted a win in his first NFL start vs. Car. (9/8), finishing the regular-season opener completing 18-of-26 passes (69.2%) with one touchdown and two interceptions (69.1 rtg.) in addition to rushing five times for 20 yards (4.0 avg.)... Became the first player in NFL history with 300 passing yards, four passing touchdowns and zero interceptions in his first career road start at Cin. (9/25)... Finished the game 23-of-35 for 312 yards (65.7%) with four touchdowns (132.1 rtg.)... Completed 20-of-34 passes (58.8%) for 368 yards with three touchdowns (125.6 rtg.) vs. K.C. (11/27)... Joined Peyton Manning (4x) and John Elway as the only players in franchise history to throw for 350 yards and three touchdowns without an interception in a single game... Recored his third career 300-yard game, completing 35-of-51 passes (68.6%) for 334 yards with one touchdown (93.1 rtg.) at Ten. (12/11).

2015: Selected by the Broncos in the seventh round (250th overall) of the 2015 NFL Draft, Siemian was active for six regular-season games and played in one contest... Took one snap in his NFL debut at Pit. (12/20)... Inactive for Denver's three playoff contests.

COLLEGE: Siemian played 44 games (14 starts) during his career at Northwestern University, completing

SIEMIAN'S 300-YARD GAMES IN 2016 MOST 300-YARD PASSING GAMES IN FIRST SEASON STARTING FOR THE BRONCOS Plaver Year No. 1. Peyton Manning 2012 9 2. Trevor Siemian 2016 3 2 3. Kyle Orton 2009 Brian Griese 1999 Frank Tripucka 1960

SIEMIAN'S TOUCHDOWNS THROUGH FIRST 16 GAMES AS A STARTER

MOST PASSING TOUCHDOWNS THROUGH FIRST 16 STARTS AS A BRONCO Player Year(s) TD 1. Peyton Manning 37 2012 2. Frank Tripucka 1960-61 27 3. Trevor Siemian 2016-17 24 4. Charley Johnson 1972-73 23 22 5. Kyle Orton 2009-10

Jay Cutler

Jake Plummer

550-of-934 passes (58.9 pct.) for 5,931 yards with 27 touchdowns and 24 interceptions in addition to rushing for six scores... Started all 11 games played his redshirt senior season, recording 228 completions on 392 attempts for 2,214 yards with seven touchdown and 11 interceptions in addition to five rushing touchdowns before missing the remainder of the season with a torn ACL... Saw action in all 12 games as a junior, completing 178-of-298 passes for 2,149 yards with 11 touchdowns and nine interceptions.

2006-07

2003-04

22

PERSONAL: Siemian threw for an Orange County-record 6,144 career yards and 53 touchdowns in three seasons at Olympia High School in Winderemer, Fla., and was named the *Orlando Sentinel's* 2009 Central Florida Offensive Player of the Year... Selected a first-team All-Central Florida pick in 2009 and a second-team choice in 2008 as well as first-team all-metro in 2009... Also lettered in baseball... Majored in communication studies at Northwestern... Last name is pronounced sim-EE-in... Trevor Siemian was born on Dec. 26, 1991, in Windermere. Fla.

SIEMIAN'S REGULAR SEASON RECORD

PASSING															
Year	Club	G	S	Att.	Comp.	Pct.	Yds.	Yds./Att.	TD	%	Int.	%	LG	Sack/Yds.	. Rtg.
2015	Denver	1	0	0	Ó	_	0	_	0	_	0	_	_	0/0	_
2016	Denver	14	14	486	289	59.5	3,401	7.0	18	3.7	10	2.1	76t	31/187	84.6
2017	Denver	2	2	60	39	65.0	450	7.5	6	10.0	2	3.3	44	6/67	106.9
CARE	ER TOTALS	17	16	546	328	60.1	3,851	7.1	24	4.4	12	2.2	76t	37/254	87.0

SIEMIAN'S SINGLE-GAME HIGHS

(Postseason in parentheses)

Pass attempts — 51 at Tennessee, 12/11/16. Pass completions — 35 at Tennessee, 12/11/16. Passing yards — 368 vs. Kansas City, 11/27/16. Completion percentage (min. 10 att.) — 69.2% vs. Carolina, 9/8/16. Touchdown passes — 4, twice, last vs. Dallas, 9/17/17. Longest pass completion — 76t vs. Kansas City, 11/27/16.

TREVOR SIEMIAN'S 2017 GAME-BY-GAME

2017 DENVER	(2-0)			P/	ASSI	N	i					RUS	HING	3	
Opponent	P/S	Att.	Comp.	Yds.	Pct.	TD	INT	LG	S/Yds.	Rtg.	Att.	Yds.	Avg.	LG	TD
vs. LAC (9/11)*	S	28	17	219	60.7	2	1	44	4/38	94.2	6	19	3.2	8	1
vs. Dal. (9/17)*	S	32	22	231	68.8	4	1	27	2/29	116.0	5	14	2.8	6	0
Season Totals	2/2	60	39	450	65.0	6	2	44	6/67	106.9	11	33	3.0	8	1



JUSTIN SIMMONS

SAFETY

6-2 • 202 • 2ND YR. • BOSTON COLLEGE BORN: Nov. 19, 1993, in Manassas, Va.

HIGH SCHOOL: Martin County High School, Stuart, Fla.

Acquired: Draft #3 (98th overall), 2016

NFL Year: 2nd • Year with Broncos: 2nd

NFL GAMES PLAYED/STARTED: 15/5



SIMMONS AT A GLANCE:

- A second-year safety who played 15 games (5 starts) in his first two seasons with Denver, posting 36 tackles (27 solo), one sack (9 yds.), two interceptions (83 yds.), four passes defensed, one blocked extra point and five special-teams stops.
- Named AFC Special Teams Player of the Week (Week 10, 2016) after blocking an extra point that led to the game-winning defensive two-point conversion at New Orleans (11/3/16).
- Opened 32-of-50 games at Boston College, racking up 229 tackles (165 solo), eight interceptions (50 yds.), 22 passes defensed, four forced fumbles, four fumble recoveries and one sack (15 yds.).
- Attended Martin County High School in Stuart, Fla., earning All-Area Defensive Player of the Year honors in addition to being named second-team All-Florida.
- Selected by the Broncos in the third round (98th overall) of the 2016 NFL Draft.

CAREER TRANSACTIONS: Signed by Denver as a draft choice 5/13/16.



2017: Simmons recorded six tackles (3 solo) vs. LAC (9/11)... Notched six tackles (4 solo) vs. Dal. (9/17).

2016: Selected by the Broncos in the third round (98th overall) of the 2016 NFL Draft, Simmons played 13 games (3 starts) and recorded 24 tackles (20 solo), one sack (9 yds.), two interceptions (83 yds.), four passes defensed, one blocked extra point and five special-teams stops... Posted one solo tackle in his NFL debut vs. Car. (9/8)... Blocked an extra point with 1:22 remaining at N.O. (11/13) that was returned for the game-winning defensive two-point conversion to earn AFC Special Teams Player of the Week recognition... Made his first career start and finished with two tackles (1 solo) vs. N.E. (12/18).

COLLEGE: Simmons opened 32-of-50 games at Boston College, racking up 229 tackles (165 solo), eight interceptions (50 yds.), 22 passes defensed, four forced fumbles, four fumble recoveries and one sack (15 yds.)... Started all 12 games at safety for the nation's top-ranked defense (254.3 ypg.) as a senior... Finished with 67 tackles (49 solo), five interceptions (28 yds.), seven passes defensed, two forced fumbles and three fumble recoveries, earning All-Atlantic Coast Conference second-team honors... Opened all 13 games in his junior campaign, starting the first seven contests at safety before moving to cornerback for the final six games... Led the team with 76 tackles (63 solo) and added two interceptions (20 yds.), seven passes defensed and one sack (15 yds.)... Saw action in all 13 games as a sophomore, recording 34 tackles (22 solo), three passes defensed and one fumble recovery... Appeared in all 12 games as a true-freshman, starting six contests at safety and one at cornerback.

<u>HIGH SCHOOL:</u> Simmons attended Martin County High School in Stuart, Fla., where he earned All-Area Defensive Player of the Year honors from *Scripps Treasure Coast Newspapers...* Named second-team all-state as a senior in addition to first-team all-area as a junior and senior... Played in the Palm Beach County-Treasure Coast Senior All-Star Game... Totaled 24 career interceptions and returned two for touchdowns in addition to seeing action at wide receiver and running back.

PERSONAL: Simmons majored in communications at Boston College and was presented with the Jay McGillis Memorial Scholarship... Justin Simmons was born on Nov. 19, 1993, in Manassas, Va.

	S	IMI	10N	S'S	RE	GULA	R SEA	450	N F	REC	ORD			
Year Club	G	S	UT	Α	TT	S-Yds.	I-Yds.	PD	FF	FR	TD-Int.	TD-FR	S	Pts.
2016 Denver	13	3	20	4	24	1-9	1-38	3	0	0	0	0	0	0
2017 Denver	2	2	7	5	12	0-0	0-0	0	0	0	0	0	0	0
CAREER TOTALS	15	5	27	9	36	1-9	1-38	3	0	0	0	0	0	0

ADDITIONAL STATISTICS: Special-teams tackles — 2016 (5). TOTAL (5). Blocked an extra point at New Orleans. 11/13/16.



JUSTIN SIMMONS' 2017 GAME-BY-GAME

2017 D	ENVER (2-0)		T⊿	CKLE	ES					
Date	Opponent	P/S	UT	Α	TT	S-Yds.	I-Yds.	PD	FF	FR
Sep 11	vs. LA Chargers*	S	3	3	6	0-0	0-0	0	0	0
Sep 17	vs. Dallas*	S	4	2	6	0-0	0-0	0	0	0
Season	Totals	2/2	7	5	12	0-0	0-0	0	0	0



DONALD STEPHENSON

6-6 • 312 • 6th Yr. • Oklahoma

BORN: Sept. 30, 1988, in Kansas City, Mo.

Нідн School: Blue Springs High School, Kansas City, Mo.

Acquired: Unrestricted Free Agent (Kansas City), 2016

NFL YEAR: 6th • YEAR WITH BRONCOS: 2nd

NFL GAMES PLAYED/STARTED: 75/33 • POSTSEASON GP/GS: 3/3

STEPHENSON AT A GLANCE:

- A sixth-year offensive tackle who started 33-of-75 regular-season games and all three postseason contests played during his first five NFL seasons with Kansas City (2012-15) and Denver (2016-17).
- Opened 12-of-13 games played at right tackle in his first season with the Broncos in 2016.
- Started 15 games at left tackle, eight games at right tackle and one game as a short-yardage tight end in his first four years in the league with Kansas City.
- Saw action in all 16 games (6 starts at LT, 1 start at RT) in 2015 in addition to opening both postseason contests for the Chiefs at right tackle.
- Appeared in 32 games (23 starts at LT) along the offensive line at the University of Oklahoma, earning All-Big 12 Conference honorable-mention honors as senior in 2011.
- Joined the Broncos as an unrestricted free agent on March 9, 2016.
- Selected by Kansas City in the third round (74th overall) of the 2012 NFL Draft.

CAREER TRANSACTIONS: Signed by Kansas City as a draft choice 5/17/12; Signed by Denver as an unrestricted free agent 3/9/16.



- 2017: Stephenson played on offense and special teams vs. LAC (9/11) and vs. Dal. (9/17).
- **2016**: Stephenson opened 12-of-13 games played at right tackle in his first season with the Broncos... Made his Broncos debut at right tackle vs. Car. (9/8)... Missed three games due to injury.
- 2015: Stephenson appeared in all 16 regular-season games (7 starts) for the third time in his career and made two postseason starts... Opened the first six games of the season at left tackle before starting the season finale at right tackle... Helped the Chiefs rush for the sixth most yards per game (127.8) in the NFL... Allowed two or less sacks for the third consecutive season according to STATS, LLC... Started at right tackle in Kansas City's AFC Wild Card Playoff Game vs. Hou. (1/9) and AFC Divisional Playoff Game at N.E. (1/16).
- 2014: Stephenson appeared in 12 regular-season games for the Chiefs, allowing two sacks according to STATS, LLC... Helped the Chiefs rank 10th in the league in rushing yards per game (119.9) as RB Jamaal Charles posted his third consecutive 1,000-yard season... Made his season debut in Week 5 at S.F. (10/5).
- 2013: Stephenson started 7-of-16 games played and one postseason contest... Started three games at right tackle before shifting to left tackle for the final four games of the season... Contributed to Charles' 1,287-yard rushing total... Started at right tackle in the Chiefs' AFC Wild Card Playoff Game at Ind. (1/4).
- **2012**: Selected by the Chiefs in the third round (74th overall) of the 2012 NFL Draft, Stephenson started seven games and saw action in every regular-season contest as a rookie... Made his NFL debut on special teams vs. Atl. (9/9)... Made his first career start as short-yardage tight end at S.D. (11/1)... Started at left tackle in five of the final six games of the season.

<u>COLLEGE</u>: Stephenson appeared in 32 games at the University of Oklahoma with all 23 of his starts coming at left tackle between his junior and senior seasons... Opened 13 contests at left tackle his senior campaign en route to earning All-Big 12 Conference honorable mention honors... Saw action in 14 games (10 starts) his junior season.

PERSONAL: Stephenson attended Blue Springs High School outside of Kansas City, Mo., where he was named all-league as a junior... Missed most of his senior season due to injury... Donald Stephenson was born on Sept. 30, 1988, in Kansas City, Mo.

STEPHENSON'S REGULAR SEASON RECORD

Year	Club	G	S
2012	Kansas City	16	7
2013	Kansas City	16	7
2014	Kansas City	12	0
2015	Kansas City	16	7
2016	Denver	13	12
2017	Denver	2	0
CARE	ER TOTALS	75	33



STEPHENSON'S POSTSEASON RECORD

Year	Club	G	S
2013	Kansas City	1	- 1
2015	Kansas City	2	2
CARE	ER TOTALS	3	3



DARIAN STEWART

SAFEII

5-11 • 214 • 8th Yr. • South Carolina

BORN: Aug. 4, 1988, in Hunstville, Ala.

HIGH SCHOOL: Lee High School, Hunstville, Ala.

Acquired: Unrestricted Free Agent (Baltimore), 2015

NFL YEAR: 8th • YEAR WITH BRONCOS: 3rd

NFL GAMES PLAYED/STARTED: 102/64 • POSTSEASON GP/GS: 5/5

STEWART AT A GLANCE:

• An eighth-year safety who appeared in 102 career regular-season games (64 starts) and made five postseason starts during his first seven NFL seasons with St. Louis (2010-13), Baltimore (2014) and Denver (2015-17).

26's TROPHY CASE

Pro Bowls (1) 2016

- Totaled 336 tackles (245 solo), six interceptions (63 yds.), 37 passes defensed, six forced fumbles, five fumble recoveries, 24 special-teams stops and one blocked punt during his first eight NFL campaigns.
- eight NFL campaigns.
 Selected to his first career Pro Bowl in 2016 after posting 68 tackles (55 solo), three interceptions (36 yds.), six passes defensed, one forced fumble and one fumble recovery for the Broncos.
- Started 13-of-15 games played for Denver in 2015, posting 59 tackles (46 solo), one interception, 10 passes defensed, one forced fumble and two fumble recoveries.
- Saw action in all 16 games (14 starts) for the first time in his career with Baltimore in 2014, finishing fourth on the Ravens with 53 tackles (37 solo) and adding four passes defensed, one forced fumble and one blocked punt.
- Competed in the first two postseason games of his career for Baltimore in 2014 and recorded three tackles, one interception, one fumble recovery and two passes defensed.
- Played in 50 games (36 starts) at the University of South Carolina, totaling 197 tackles, two interceptions, 22 passes defensed, four forced fumbles and four fumble recoveries.
- Joined the Broncos as an unrestricted free agent (Baltimore) on March, 12, 2015.
- Entered the NFL with St. Louis as a college free agent on April 26, 2010.

CAREER TRANSACTIONS: Signed by St. Louis as a college free agent 4/26/10; Signed by Baltimore as an unrestricted free agent 3/23/14; Signed by Denver as an unrestricted free agent 3/12/15.



2017: Stewart posted six tackles (5 solo) vs. LAC (9/11)... Recorded three solo tackles vs. Dal. (9/17).

2016: Stewart was selected to his first career Pro Bowl after tying for the team lead with three interceptions (36 yds.) while adding 68 tackles (55 solo), six passes defensed, one forced fumble and one fumble recovery... Intercepted Saints quarterback Drew Brees twice (11 yds.) and returned a fumble 28 yards at N.O. (11/13)... Became the first Bronco since Deltha O'Neal (vs. K.C., 10/7/01) to record at least three turnovers in a single game... Registered seven tackles (3 solo) and one forced fumble vs. N.E. (12/18).

2015: Stewart started 13-of-15 regular-season games played in 2015, posting 59 tackles (46 solo), one interception, 10 passes defensed, one forced fumble and two fumble recoveries... Totaled 10 tackles (7 solo), one sack (8 yds.), one interception (8 yds.), one forced fumble and three passes defensed in three postseason starts... Intercepted Ravens QB Joe Flacco in the end zone with 0:28 seconds left in the fourth quarter to seal Denver's season-opening victory vs. Bal. (9/13)... Matched his career high with three passes defensed and added four solo tackles vs. N.E. (11/29)... Posted five tackles (4 solo) and one special-teams stop in Denver's AFC Divisional Playoff Game vs. Pit. (1/17)... Intercepted Patriots QB Tom Brady and added three tackles (1 solo) in Denver's AFC Championship Game vs. N.E. (1/24)... Recorded three solo tackles, one sack (8 yds.), two passes defensed and one forced fumble Denver's Super Bowl 50 victory vs. Car. (2/7).

2014: Stewart saw action in all 16 games (14 starts) for the first time in his career with Baltimore in 2014, producing 53 tackles (37 solo), four passes defensed, one forced fumble and one blocked punt... Started the first two playoff games of his career and tallied three tackles (3 solo), two passes defensed, one interception and one forced fumble... Made a season-high nine tackles in his Ravens debut vs. Cin. (9/7)... Blocked a punt that was returned 11 yards for a touchdown vs. Jac. (12/14)... Started and recorded one solo tackle, one interception, two passes defensed and one fumble recovery in Baltimore's AFC Wild Card Playoff Game at Pit. (1/3).

<u>2013:</u> Stewart appeared in 13 games (6 starts) for the Rams and collected 36 tackles (30 solo), five passes defensed, one forced fumble, one fumble recovery and three special-teams stops... Notched a season-best nine tackles (8 solo) and posted two passes defensed vs. N.O. (12/15)... Forced a fumble and returned it 19 yards vs. Jac. (10/6).

- **2012**: Stewart played 12 games for St. Louis and registered six solo tackles, one pass defensed and six special-teams stops... Recorded three solo tackles each at Buf. (12/9) and vs. Ari. (10/4).
- 2011: Stewart appeared in 15 games (13 starts) for the Rams and recorded 91 tackles, three sacks (23 yds.), one interception, 10 passes defensed, two forced fumbles and seven special-teams stops... Led the Rams in passes defensed (10) and ranked third on the team in tackles (91)... Posted a career-high 12 tackles (7 solo) to go along with one sack (8 yds.) and one special-teams stop vs. Sea. (11/20)... Returned his first career interception 27 yards for a touchdown vs. N.O. (10/30).
- **2010**: Stewart, who entered the NFL with St. Louis as a college free agent, played 13 games as a rookie and recorded 11 tackles (8 solo) to go along with one sack (8 yds.), one pass defensed and four special-teams stops.

COLLEGE: Stewart played 50 games (36 starts) for the University of South Carolina, compiling 197 tackles, two interceptions, 22 passes defensed, four forced fumbles and four fumble recoveries... Started all 13 games his senior season and was selected to play the East-West Shrine Game.

<u>PERSONAL</u>: Stewart played running back and free safety at Lee High School in Huntsville, Ala., where he was selected at the *Huntsville Times*' Super All-Metro Most Valuable Player as a senior... Excelled on the basketball court as a point guard, lettering four times and being named City MVP in 2004... Darian Stewart was born on Aug. 4, 1988, in Huntsville, Ala.

		9	TE	WAR	T'S	RE	GULA	R SEA	SO	NR	EC	ORD			
Year	Club	G	S	UT	Α	TT	S-Yds.	I-Yds.	PD	FF	FR	TD-Int.	TD-FR	S	Pts.
2010	St. Louis	13	0	8	3	11	1-8	0	2	0	1	0	0	0	0
2011	St. Louis	15	13	55	36	91	3-23	1-27	11	2	0	1	0	0	6
2012	St. Louis	12	0	6	0	6	0-0	0	0	0	0	0	0	0	0
2013	St. Louis	13	6	30	6	36	0-0	0	5	1	1	0	0	0	0
2014	Baltimore	16	14	37	16	53	0-0	1-0	3	1	0	0	0	0	0
2015	Denver	15	13	46	13	59	0-0	1-0	10	1	2	0	0	0	0
2016	Denver	16	16	55	13	68	0-0	3-36	6	1	1	0	0	0	0
2017	Denver	2	2	8	1	9	0-0	0-0	0	0	0	0	0	0	0
CARE	ER TOTALS	102	64	245	88	336	4-31	6-63	37	6	5	1	0	0	6
BRON	COS TOTALS	33	31	109	27	137	0-0	4-36	16	2	3	0	0	0	0

ADDITIONAL STATISTICS: Special-teams tackles — 2010 (4), 2011 (7), 2012 (6), 2013 (3), 2015 (4), TOTAL (24). Blocked a punt that was returned by Baltimore's Kamar Aiken for a TD vs. Jacksonville (12/14/14).

		SI	EW	AR	Γ'S F	POSTS	EASC	ON F	REC	OF	RD.			
Year Club	G	S	UT	Α	TT	S-Yds.	I-Yds.	PD	FF	FR	TD-Int.	TD-FR	S	Pts.
2014 Baltimore	2	2	3	0	3	0-0	1-0	2	0	1	0	0	0	0
2015 Denver	3	3	8	3	11	1-8	1-8	3	- 1	0	0	0	0	0
CAREER TOTALS	5	5	11	3	14	1-8	2-8	3	1	- 1	0	0	0	0

ADDITIONAL STATISTICS: Special-teams tackles — 2015 (1), TOTAL (1).

STEWART'S SINGLE-GAME HIGHS

(Postseason in parentheses)

Tackles — 12 vs. Seattle, 11/20/11 (5 vs. Pittsburgh, 1/17/15). Interceptions — 2 at New Orleans, 11/13/16 (1, twice, last vs. New England, 1/16/16). Interception return yards — 27 vs. New Orleans, 10/30/11 (8 vs. New England, 1/24/16). Passes Defensed — 3, three times, last vs. New England, 11/29/15 (2, twice, last vs. Carolina, 2/7/16). Fumble recoveries — 1, five times, last at New Orleans, 11/13/16 (1 at Pittsburgh, 1/3/15). Fumble return yards — 28 at New Orleans, 11/13/16 (0 at Pittsburgh, 1/3/15).

DARIAN STEWART'S 2017 GAME-BY-GAME

2017 D	ENVER (2-0)		TΔ	CKLE	ES					
Date	Opponent	P/S	UT	Α	TT	S-Yds.	I-Yds.	PD	FF	FR
Sep 11	vs. LA Chargers*	Š	5	1	6	0-0	0-0	0	0	0
Sep 17	vs. Dallas*	S	3	0	3	0-0	0-0	0	0	0
Season T	otals	2/2	8	1	9	0-0	0-0	0	0	0



AQIB TALIB

CORNERBACK

6-1 • 205 • 10TH YR. • KANSAS **BORN:** Feb. 13, 1986, in Cleveland

HIGH SCHOOL: Berkner High School, Richardson, Texas
ACQUIRED: Unrestricted Free Agent (New England), 2014

NFL YEAR: 10th • YEAR WITH BRONCOS: 4th

NFL GAMES PLAYED/STARTED: 122/108 • POSTSEASON GP/GS: 8/8



TALIB AT A GLANCE:

- A 10th-year cornerback who appeared in 122 career regular-season games (108 starts) and started eight playoff contests during his first nine seasons with Tampa Bay (2008-12), New England (2012-13) and Denver (2014-17).
- Totaled 425 tackles (334 solo), one sack (8 yds.), 34 interceptions (722 yds.), 114 passes defensed, three

 Pro Bowls (4)
 2013-16

 All-Pro (First Team) (1)
 2016

 All-Pro (Second Team) (1)
 2013

21's TROPHY CASE

forces fumbles and three fumble recoveries during his first nine seasons in the NFL.

- Posted the most interceptions (34) in the NFL among cornerbacks since he entered the league (2008) and is one of just three players at his position to be selected to the Pro Bowl in each of the last four seasons (2013-16).
- Ranks first in the NFL with 10 interceptions returned for touchdowns since becoming a regular starter in 2009 (fourth most all-time).
- Named an Associated Press First-Team All-Pro selection in 2016 for the first time in his career after recording 43 tackles (32 solo), three interceptions (86 yds., 1 TD) and 12 passes defensed for the Broncos.
- Earned his third consecutive Pro Bowl nod in 2015, finishing the season with 45 tackles (39 solo), three interceptions (123 yds., 2 TDs) and 13 passes defensed.
- Selected to his second consecutive Pro Bowl in his first year with the Broncos in 2014 after ranking third in the NFL opponent quarterback rating (72.2) when targeted defensively, according to Pro Football Focus.
- Helped Denver's defense allow the fewest yards per attempt (6.02) in the NFL as one of three Pro Bowlers in the Bronco's secondary in 2014.
- Named to his first career Pro Bowl in 2013 in addition to being recognized as a second-team All-Pro selection by the Associated Press.
- Selected as the NFL Alumni Defensive Back of the Year following his 2010 season when he totaled a career-high six interceptions for Tampa Bay.
- Named Conference Defensive Player of the Week on two occasions: at Arizona (10/31/10) and at San Diego (12/14/14).
- Matched a Buccaneers franchise record with a career-best three interceptions at Washington (10/4/09).
- Started 32-of-34 games played at the University of Kansas and earned consensus first-team All-America honors and unanimous first-team All-Big 12 Conference recognition following his final season for the Jayhawks in 2007.
- Joined the Broncos as an unrestricted free agent (New England) on March 12, 2014.
- Selected by Tampa Bay in the first round (20th overall) of the 2008 NFL Draft.

CAREER TRANSACTIONS: Signed by Tampa Bay as a draft choice 7/25/08; Traded to New England 11/1/12; Signed by Denver as an unrestricted free agent 3/12/14.



2017: Talib posted one solo tackle vs. LAC (9/11)... Recorded a 103-yard interception return, the third-longest such play in NFL history, and three passes defensed vs. Dal. (9/17)... Moved into sole possession of fourth place in league history with 10 career interceptions returned for a touchdown.

2016: Talib earned his first career Associated Press All-Pro first-team honor and was named to his fourth consecutive Pro Bowl... Finished the season with 43 tackles (32 solo), three interceptions (86 yds., 1 TD) and 12 passes defensed... Joined Patrick Peterson and Richard Sherman as the only NFL cornerbacks to make the Pro Bowl in each of the last four years... Recorded his ninth career interception returned for a touchdown (46



TALIB RACKS UP THE INTERCEPTIONS

MOST	INTERCEPTIONS BY A CB, NFL, (2008-PRES.)	MOS	T INTERCEPTIONS FOR A TD, NFL, (2008	-PRES.)
	Player	No.		Player	No.
1.	Aqib Talib, T.B./N.E./Den.	34	1.	Aqib Talib, T.B./N.E./Den.	10
2.	Richard Sherman, Sea.	30	2.	Charles Tillman, Chi.	7
	Brent Grimes, Atl./Mia.T.B.	30		Charles Woodson, G.B./Oak.	7
	D. Rodgers-Cromartie, Ari./Phi./Den./NYG	30	4.	Dominique Rodgers-Cromartie, Ari./Phi./Den./N	YG 6

yds.)—his Broncos franchise-record fifth—vs. Ind. (9/18)... Intercepted a pair of passes (40 yds.) at Tampa Bay (10/2) in his first game playing in the city where he was drafted.

- 2015: Talib became one of four cornerbacks to be selected to the last three Pro Bowls with his third career nod after posting 45 tackles (39 solo), three interceptions (123. yds., 2 TDs) and 14 passes defensed... Recorded 14 tackles (13 solo) and six passes defensed in Denver's three postseason contests... Intercepted Ravens QB Joe Flacco and returned it 51 yards for his seventh-career pick-six vs. Bal. (9/13)... Blocked an extra point at Det. (9/27)... Intercepted Browns QB Josh McCown at Cle. (10/18) and returned it 63 yards for a touchdown—tying him for the most interception returns for touchdown in a career (4) in Broncos history and giving him the most interceptions returned for touchdown since entering the league in 2008... Posted four solo tackles and two passes defensed in Denver's AFC Championship Game vs. Pit. (1/17)... Tallied five tackles (4 solo) and two passes defensed in Denver's Super Bowl 50 victory vs. Car. (2/7).
- 2014: Talib started 15 regular-season games and earned his second consecutive Pro Bowl selection after totaling 63 tackles (54 solo), four interceptions (62 yds.), 17 passes defensed, one sack (8 yds.) and one forced fumble... Returned two of his interceptions for touchdowns to become the eighth Bronco with multiple interception returns for touchdowns in franchise history (single season)... Secured the Broncos' win at NYJ (10/12) with a 22-yard interception return for a touchdown with 15 seconds remaining in the contest... Named AFC Defensive Player of the Week for his season-high eight tackles, one interception and three passes defensed in the team's win at S.D. (12/14), becoming the first NFL cornerback and fourth player in 2014 to reach those marks in a single game... Picked off quarterback Andy Dalton at Cin. (12/22) and returned the interception 33 yards for a touchdown on *Monday Night Football*... Recorded his first career sack (8 yds.) vs. Oak. (12/28).
- 2013: Talib started all 13 games played for the Patriots and earned his first career Pro Bowl selection in addition to being named second-team All-Pro by the Associated Press... Totaled 44 tackles (35 solo), four interceptions (12 yds.), 14 passes defensed, one forced fumble and one fumble recovery in the regular season... Added five tackles (3 solo) in two postseason starts... Combined to make four interceptions in Weeks 2-4 to represent the second three-game interception streak of his career... Matched his career high with three takeaways (2 INTs, 1 FF) vs. NYJ (9/12)... Tied a career high with four passes defensed at Atl. (9/29).
- 2012: Talib started 9-of-10 games played with Tampa Bay and New England, splitting time between the two clubs after a mid-season trade... Tallied 40 tackles (33 solo), two interceptions (59 yds.), 10 passes defensed and one fumble recovery on defense... Appeared in the season's first four games for the Buccaneers and recorded 21 tackles (20 solo), one interception and seven passes defensed... Blocked his first career punt in the season opener vs. Car. (9/9)... Traded to New England on Nov. 1 along with a 2013 seventh-round draft pick in exchange for a 2013 fourth-round selection... Opened 5-of-6 regular-season games for the Patriots and registered 19 tackles (13 solo), one interception (59 yds.), two passes defensed and one fumble recovery... Started both of New England's playoff games and contributed 10 tackles (9 solo) and one pass defensed... Intercepted Colts quarterback Andrew Luck and returned it 59 yards for a touchdown vs. Ind. (11/18) in his first game with the Patriots... Posted a career-best 10 tackles (9 solo) in New England's AFC Divisional Playoff Game vs. Hou. (1/13).
- **2011:** Talib opened all 13 games played for Tampa Bay and totaled 42 tackles (41 solo), two interceptions (55 yds., 2 TDs), 11 passes defensed and one forced fumble... Scored on a 27-yard interception return and forced a fumble at Ten. (11/27)... Placed on injured reserve (hamstring) on Dec. 19.
- 2010: Talib started all 11 games he appeared in for the Buccaneers and made a career-high six interceptions (91 yds.) to go along with 50 tackles (47 solo) and 11 passes defensed... Named NFL Alumni Defensive Back of the Year, joining teammate Ronde Barber (2001) as the only players in franchise history to receive the honor... Recorded interceptions in his first three games of the season... Selected as NFC Defensive Player of the Week after posting two interceptions, including one returned 45 yards for a score, at Ari. (10/31)... Placed on injured reserve (hip) on Dec. 6.
- 2009: Talib started 15 games for Tampa Bay and tallied a personal-best 69 tackles (62 solo), 15 passes defensed and one fumble recovery in addition to intercepting five passes.
- 2008: Selected by Tampa Bay in the first round (20th overall) of the 2008 NFL Draft, Talib appeared in 15 games (2 starts) as a rookie and contributed 27 tackles (19 solo), four interceptions (32 yds.) and nine passes

TALIB A PRO BOWLER IN FOUR CONSECUTIVE YEARS

MOST PRO BOWL SELECTIONS BY AN NFL CORNERBACK SINCE 2013

 Player
 Team(s)
 No.

 Aqib Talib
 N.E./Den.
 4

 Patrick Peterson
 Ari.
 4

 Richard Sherman
 Sea.
 4

TALIB RANKS FOURTH ALL-TIME IN PICK SIXES

MOST INTERCEPTIONS RETURN FOR A TOUCHDOWN, CAREER, NFL HISTORY

	Player	Team(s)	No.
1.	Rod Woodson	Pit./S.F./Bal./Oak.	12
2.	Darren Sharper	G.B./Min./N.O.	11
	Charles Woodson	G.B./Oak.	11
4.	Agib Talib	T.B./N.E./Den.	10

defensed... Recorded his first career interception vs. Atl. (9/14).

<u>COLLEGE</u>: Talib opened 32-of-34 career games played at the University of Kansas and totaled 162 tackles, 13 interceptions, 43 passes defensed, two forced fumbles and two fumble recoveries for the Jayhawks... Declared for the NFL Draft following his junior season after being named a consensus first-team All-American and unanimous first-team All-Big 12 Conference selection... Named MVP of the 2008 Orange Bowl vs. Virginia Tech (1/3/08) after giving Kansas its first lead with a 60-yard interception returned for a touchdown.

PERSONAL: Talib attended Berkner High School in Richardson, Texas, where he was a first-team all-district and all-city defensive back... Aqib Talib (pronounced UH-keeb TUH-leeb) was born on Feb. 13, 1986, in Cleveland.

			TA	LIB'	S R	EGL	JLAR	SEAS	ON	RE	COI	RD			
Year	Club	G	S	UT	Α	TT	S-Yds.	I-Yds.	PD	FF	FR	TD-Int.	TD-FR	S	Pts.
2008	Tampa Bay	15	2	19	8	27	0-0	4-32	9	0	0	0	0	0	0
2009	Tampa Bay	15	15	62	7	69	0-0	5-99	15	0	1	0	0	0	0
2010	Tampa Bay	11	11	47	3	50	0-0	6-91	11	0	0	1	0	0	6
2011	Tampa Bay	13	13	41	1	42	0-0	2-55	11	1	0	2	0	0	12
2012	T.B./N.E.	10	9	33	7	40	0-0	2-59	10	0	1	1	0	0	6
2013	New England	13	13	35	9	44	0-0	4-12	14	1	1	0	0	0	0
2014	Denver	15	15	54	9	63	1-8	4-62	16	1	0	2	0	0	12
2015	Denver	15	15	39	6	45	0-0	3-123	13	0	0	2	0	0	12
2016	Denver	13	13	32	11	43	0-0	3-86	12	0	0	1	0	0	6
2017	Denver	2	2	2	0	2	0-0	1-103	3	0	0	1	0	0	6
CARE	ER TOTALS	122	108	334	63	425	1-8	34-722	114	3	3	10	0	0	60
BRON	COS TOTALS	45	45	129	26	154	1-8	11-384	44	1	0	6	0	0	36

ADDITIONAL STATISTICS: Blocked a punt vs. Carolina, 9/9/12. Blocked an extra point at Detroit, 9/27/15

				TAL	IB'S	PO	STSE	ASON	I RE	CO	RD				
Year	Club	G	S	UT	Α	TT	S-Yds.	I-Yds.	PD	FF	FR	TD-Int.	TD-FR	S	Pts.
2012	New England	2	2	9	1	10	0-0	0-0	1	0	0	0	0	0	0
2013	New England	2	2	3	2	5	0-0	0-0	0	0	0	0	0	0	0
2014	Denver	1	1	4	0	4	0-0	0-0	1	0	0	0	0	0	0
2015	Denver	3	3	13	1	14	0-0	0-0	6	0	0	0	0	Ó	0
CARE	ER TOTALS	8	8	29	4	33	0-0	0-0	8	Ó	Ó	Ó	Ó	Ó	0

TALIB'S SINGLE-GAME HIGHS

(Postseason in parentheses)

Tackles — 9 vs. Carolina, 11/14/10 (10 vs. Houston, 1/13/13). Interceptions — 3 at Washington, 10/4/09 (none). Interception return yards — 103 vs. Dallas, 9/17/16 (None). Passes Defensed — 4, twice, last at Atlanta, 9/29/13 (2, three times, last vs. Carolina, 2/7/16). Sacks — 1 vs. Oakland, 12/28/14 (None). Sack yards — 8 vs. Oakland, 12/28/14 (None).

TALIB'S INTERCEPTIONS BY QUARTERBACK

Quarterback INTs	QuarterbackINTs
Jason Campbell 3	Max Hall1
Matt Ryan 3	Matt Hasselbeck1
Geno Smith 3	Colin Kaepernick1
Joe Flacco	Charlie Batch 1
Andrew Luck 2	Carson Palmer1
Jameis Winston 2	Philip Rivers1
Jimmy Clausen 1	Aaron Rodgers1
Andy Dalton 1	Tony Romo1
Jake Delhomme 1	Matthew Stafford1
Derek Anderson 1	Seneca Wallace1
Josh Freeman 1	Alex Smith1
Josh McCown1	Tom Brady1
Dak Prescott 1	•

AQIB TALIB'S 2017 GAME-BY-GAME

2017 D	ENVER (2-0)		T₽	CKLE	ES						
Date	Opponent	P/S	UT	Α	TT	S-Yds.	I-Yds.	PD	FF	FR	
Sep 11	vs. LA Chargers*	S	1	0	1	0-0	0-0	0	0	0	
Sep 17	vs. Dallas*	S	1	0	1	0-0	1-103	3	0	0	
Season	Totals	2/2	2	0	2	0-0	1-103	3	0	0	



JORDAN TAYLOR

WIDE RECEIVER

6-5 • 210 • 2ND YR. • RICE

BORN: Feb. 18, 1992, in Sherman, Texas
HIGH SCHOOL: Dennison (Texas) High School

Acquired: College Free Agent, 2015

NFL Year: 2nd • Year with Broncos: 2nd

NFL GAMES PLAYED/STARTED: 16/0



TAYLOR AT A GLANCE:

- A second-year wide receiver who appeared in 16 games for Denver in 2016 after spending the entire 2015 season competing on the club's practice squad.
- Caught 16 passes for 209 yards (13.1 avg.) with two touchdowns for the Broncos in 2016.
- Started 37-of-42 games at wide receiver for Rice University and amassed 175 receptions for 2,585 yards (14.8 avg.) with 20 touchdowns after converting from quarterback to wide receiver during his redshirt freshman season.
- Entered the NFL with Denver as a college free agent on May 2, 2015.

CAREER TRANSACTIONS: Signed by Denver as a college free agent 5/2/15; Waived by Denver 9/5/15; Signed by Denver (practice squad) 9/7/15.



2017: Taylor was inactive vs. LAC (9/11) and vs. Dal. (9/17).

2016: Taylor played all 16 games and caught 16 passes for 209 yards (13.1 avg.) with two touchdowns in addition to making two special-teams tackles and recovering a special-teams fumble... Made his NFL debut vs. Car. (9/8)... Caught his first career pass (20 yds.) vs. Ind. (9/18)... Scored his first career receiving touchdown (14 yds.) and finished with two catches for 32 yards (16.0 avg.) at N.O. (11/13)... Caught a 6-yard touchdown vs. K.C. (11/27)... Matched his career-high three with catches for a personal-best 41 yards (13.7 avg.) vs. Oak. (1/1).

2015: Taylor, who entered the NFL with Denver as a college free agent, spent his entire rookie season on the club's practice squad.

<u>COLLEGE:</u> Taylor started 37-of-42 games at wide receiver for Rice University and amassed 175 receptions for 2,585 yards (14.8 avg.) with 20 touchdowns after converting from quarterback to wide receiver during his redshirt freshman season... Recorded 100-yard games on eight occasions... Named a second-team All Conference-USA selection in 2013 and 2014... Finished 2014 with 54 catches for 842 yards (14.8 avg.) with seven touchdowns despite missing three games with an injury... Recorded 48 catches for 780 yards (16.3 avg.) with six scores in his last eight games of the 2014 season.

PERSONAL: Taylor threw for 3,766 yards and 40 touchdowns in addition to rushing for 2,500 yards and 39 touchdowns in his career... Earned all-district and honorable mention all-state honors as a wide receiver as a sophomore before moving to quarterback as a junior... Caught 29 passes for 546 yards (18.8) and 11 touchdowns as a sophomore... Played baseball and earned all-district honors as an outfielder as a junior as a senior... His brother, Ryan, was an offensive lineman at UCLA and is now the offensive line coach at Tyler (Texas) Junior College... Jordan Taylor was born on Feb. 18, 1992, in Sherman, Texas.

TAYLOR'S REGULAR SEASON RECORD RECEIVING SCORING G Club S Yds. LG TD TD **TDr** TDp **TDrt** 2pt Pts. Year Avg PRACTICE SQUAD 2015 Denver 2016 209 Denver 16 0 16 35 2 2 0 0 2 n 0 12 13.1 Õ Õ ō ŏ ō ŏ 0 2017 Denver 0 n 0 **CAREER TOTALS** 16 0 16 209 13.1 35 2 2 0 2 0 12 ADDITIONAL STATISTICS: Special-teams tackles 2016 (2), TOTAL (2). Special-teams FR — 2016 (1), TOTAL (1).

JORDAN TAYLOR'S 2017 GAME-BY-GAME

2017 DENVER (1-0)				REC	EIVIN	IG		SCOR	ING
Date Sep 11	Opponent vs. LA Chargers*	P/S	No.	Yds.	Avg. Nactivi	LG E	TD	2pt.	Pts.
Season T	otals	0/0	0	0	0	0	0	0	0



DEMARYIUS THOMAS

WIDE RECEIVER

6-3 • 229 • 8th Yr. • Georgia Tech

BORN: Dec. 25, 1987, in Montrose, Ga.

HIGH SCHOOL: West Laurens High School, Montrose, Ga.

Acquired: Draft #1a (22nd overall), 2010

NFL Year: 8th • Year with Broncos: 8th

NFL GAMES PLAYED/STARTED: 103/89 Postseason GP/GS: 10/10



 An eighth-year wide receiver and five-time Pro Bowl selection who played 103 regular-season games (889starts) and opened all 10 postseason contests for the Broncos during his first seven NFL seasons.

the Broncos during his first seven NFL seasons.

• Ranks first in franchise history with 34 total games with 100-plus receiving yards—a figure that ties for

88's TROPHY CASE

- first in the NFL since 2011 when he recorded his first 100-yard receiving output.

 Owns the NFL's longest active streak of 1,000-yard receiving seasons (5).
- Joined Torry Holt (6) and Marvin Harrison (5) as the only players in NFL history with five consecutive seasons totaling at least 90 receptions and 1,000 receiving yards.
- Teamed with Emmanuel Sanders in 2016 to become just the seventh pair of teammates in NFL history with three consecutive seasons totaling 1,000 receiving yards.
- Joined Ring of Fame safety Steve Atwater (8, 1990-97) and Pro Football Hall of Fame tight end Shannon Sharpe (7, 1992-98) as the only Broncos with five straight Pro Bowl selections.
- Established a franchise single-season record with 1,619 receiving yards and ranking second in team annals with 111 catches on the year in 2014.
- Set a team record in 2014 for most 100-yard receiving games (10), reaching the century mark in seven consecutive contests (Games 4-10) to tie for the second-longest streak in league history.
- Combined with teammate Emmanuel Sanders to post three consecutive 1,000-yard seasons, joining Rod Smith and Ed McCaffrey (1998-2000) as the only tandems in team history to do so.
- Established a Broncos single-game receiving yardage record with his 226-yard performance vs. Arizona (10/5/14) to earn AFC Offensive player of the Week recognition.
- Ranked second in the NFL with 14 receiving touchdowns and fourth in the league with 1,430 yards on 92 catches in 2013 to earn his second consecutive Pro Bowl selection and Associated Press second-team All-Pro recognition.
- Combined with teammate Eric Decker to represent the most prolific receiving tandem (2,718 yds.) in the NFL in 2013.
- Selected to his first Pro Bowl following the 2012 season in which he caught 94 passes for 1,434 yards (15.3 avg.) with 10 touchdowns, ranking fourth in the league in receiving yards and posting the second-most 25+yard receptions (18) in the NFL.
- Fueled Denver's 29-23 win against Pittsburgh in the AFC Wild Card round (1/8/12) with his four-catch, 204-yard performance that included an 80-yard game-winning touchdown reception on the first play of overtime.
- Totaled eight receptions for 97 yards (12.1 avg.) with one touchdown in his NFL debut vs. Seattle (9/19/10) to mark the second-most catches by a Broncos rookie in his pro debut and become just the ninth player (since 1970) to record at least eight catches in their first NFL game.
- Finished his career at Georgia Tech ranked fourth in school history in receiving yards (2,339), fourth in touchdown catches (15) and seventh in receptions (120).
- Averaged nearly 20 yards per reception during his collegiate career, posting the fifth-best receiving average (19.5) for a career in Atlantic Coast Conference history.
- Selected by the Broncos in the first round (22nd overall) of the 2010 NFL Draft.

CAREER TRANSACTIONS: Signed by Denver as a draft choice 8/1/10.



(11.8 avg.) vs. Dal. (9./17).

2016: Thomas produced his fifth consecutive 90-catch, 1,000-yard season in 2016 (90-1,083-5 TD) in addition to earning his fifth straight Pro Bowl nod... Led the team with five catches for 90 yards (18.0 avg.) and caught a two-point conversion vs. Ind. (9/18), moving past WR Ed McCaffrey into fourth place on the team's all-time receptions list (465)... Tallied his 33rd career 100-yard game (6-100-1 TD) at Cin. (9/25)... Posted six catches for 94 yards (15.7 avg.) with one touchdown, passing WR Lionel Taylor into third place in the franchise's all-time receiving yardage list... Caught his 50th career touchdown and finished with five catches for 49 yards (9.8 avg.) vs. Atl. (10/9)... Reached 500 catches in his career in his 94th game at Oak. (11/6), becoming the second-fastest Bronco to reach that milestone (Lionel Taylor, 80 gms.)... Delivered his 34th career 100-yard game (10-126) at Ten. (12/11)... Caught seven passes for 91 yards (13.0 avg.) vs. N.E. (12/18), marking his fifth consecutive season with 1,000 yards receiving.

2015: Thomas surpassed 1,300 receiving yards (105-1,304, 6 TDs) in 2015 to join Marvin Harrison (5) and Jerry Rice (4) as the only players in NFL history with four consecutive seasons totaling at least 90 receptions and 1,300 receiving yards... Started all 16 games and selected to the Pro Bowl for the fourth consecutive season... Posted seven catches for 60 yards (8.6 avg.) in Denver's three postseason contents... Moved up to fourth place all-time in club history with 6,228 career receiving yards vs. N.E. (11/29)... Tied former WR Ed McCaffrey for third place in Broncos history with his 46th career touchdown reception at Pit.(12/20)... Passed Ring of Fame WR Rod Smith for the most 100-yard receiving games (32) in team history (regular season and postseason) vs. S.D. (1/3)... Set Denver's career postseason reception record (50) and finished with four catches for 40 yards (10.0 avg.) and a two-point conversion in the team's AFC Divisional Playoff Game vs. Pit. (1/17)... Caught one pass for eight yards and drew a third-down pass interference call in the end zone on the team's final drive in Denver's Super Bowl 50 victory vs. Car. (2/7).

2014: Thomas, who was voted a captain by his teammates, started all 16 regular-season games, earning his third straight Pro Bowl selection and second consecutive All-Pro second-team nod from the Associated Press after setting a Broncos single-season record with 1,619 yards on 111 receptions (14.6 avg.) with 11 touchdowns... Set a franchise single-season record for most games with 100-plus yards receiving (10) and became just the seventh player in pro football history with 10 such games in a single year... Recorded 100 receiving yards in Games 4-10 to tie for the second-longest streak in league history and set a club record... Joined Marvin Harrison and Jerry Rice as the only players in NFL history with three consecutive 1,400-yard, 10-touchdown seasons... Joined Broncos Ring of Famer Rod Smith (2000-01, '05) as the only receivers in franchise history to be named to at least three Pro Bowls... Teamed with Emmanuel Sanders to become only the second 100-catch duo in club history (Rod Smith/Ed McCaffrey, 2000)... Combined with Sanders to record the most receiving yards (3,023) and tie for the most receptions (212) by an offensive tandem in the NFL in 2014... Caught the game-tying two-point conversion pass from quarterback Peyton Manning to force overtime at Sea. (9/21)... Set a Broncos single-game receiving yardage record with his 226 yards vs. Ari. (10/5) and was named AFC Offensive Player of the Week for his performance... Caught 11 passes for 108 yards (9.8 avg.) at Oak. (11/9) to top 1,000 yards on the year and become just the fourth player in Broncos history with three consecutive 1,000-yard receiving seasons... Caught seven passes for 103 yards (14.7) avg.) at Stl. (11/19) to represent his seventh consecutive game with at least 100 yards receiving, marking the longest streak of its kind in team history and tying for the second-longest such streak in league history... Topped the 100-reception mark for the first time in his career with seven catches for 115 yards (16.4 avg.) at Cin. (12/22)... Caught five passes for 59 yards (11.8 avg.) with one touchdown in Denver's AFC Divisional Playoff Game vs. Ind. (1/11) to tie Rod Smith for the most postseason scoring receptions in franchise history.

2013: Thomas started all 16 regular-season games, earning his second consecutive Pro Bowl selection and Associated Press second-team All-Pro honors after posting 92 receptions for 1,430 yards (15.5 avg.) with 14 touchdowns... Ranked fourth in the NFL in receiving yards and second in receiving scores... Led all NFL players in receptions (28) and receiving yards (327) in the postseason in addition to collecting two touchdown catches in three playoff games... Posted his first career 10-catch game (10-94) vs. Oak. (9/23)... Recorded his first three-touchdown game at S.D. (11/10) to earn AFC Offensive Player of the Week honors... Surpassed the 1,000-yard mark for the second straight season after catching three passes for 106 yards (35.3 avg.), including a game-long 77-yard reception, at K.C. (12/1)... Hauled in a game-high eight passes (54 yds.) and opened the scoring with a 2-yard touchdown catch in the first quarter of Denver's AFC Divisional Playoff Game vs. S.D. (1/12)... Caught seven passes for a game-high 134 yards (19.1 avg.) with one touchdown in Denver's AFC Championship Game vs. N.E. (1/19)... Set a Super Bowl record with 13 receptions for 118 yards (9.1 avg.) with one touchdown in Super Bowl XLVIII vs. Sea. (2/2).

2012: Thomas started all 16 regular-season games for the first time in his career and earned his first Pro

THOMAS TA	AKING I	Down FRA	NCHISE RECEIVING	RECORD	S
MOST REC. YDS., SINGLE SEA	SON, BRON	ICOS HISTORY	MOST RECEPTIONS, SINGLE S	EASON, BRONC	OS HISTORY
Plaver	Year	No.	Player	Year	No.
1. Demaryius Thomas	2014	1,619	1. Rod Smith	2000	113
2. Rod Smith	2000	1,602	2. Demaryius Thomas	2014	111
Brandon Lloyd	2010	1,448	3. Demaryius Thomas	2015	105
4. Demaryius Thomas	2012	1,434	4. Brandon Marshall	2008	104
Demaryius Thomas	2013	1,430	Brandon Marshall	2007	102



THOMAS OWNS BRONCOS SINGLE-GAME RECEIVING MARKS

MOST RECEIVING YARDS, SINGLE GAME, BRONCOS REGULAR-SEASON HISTORY Player Opponent Rec. Yds. Avg. TDs 1. Demaryius Thomas vs. Ari. (10/5/14 8 226 28.3 2

vs. Ari. (10/5/14 at K.C. (10/20/02) vs. K.C. (1/3/10) 2 Shannon Sharpe 12 214 213 17.8 14 15.2 0 Jabar Gaffney vs. Atl. (10/31/04) ġ 208 Rod Smith 23.1 at Ind. (12/13/09) 21 200 95 2 Brandon Marshall

MOST RECEIVING YARDS, SINGLE GAME, BRONCOS POSTSEASON HISTORY Opponent Rec. Yds. Ava. TDs Demaryius Thomas Steve Watson vs. Pit. (1/8/12) 204 vs. Pit. (12/30/84) 11 177 16.1 Haven Moses vs. Oak. (1/1/78) 5 168 33.6 2 Shannon Sharpe at LAA (1/9/94) 13 12.0 Rod Smith vs. Atl. (1/31/99) 152 5 30.4

Bowl selection after finishing as the team's leading receiver with 94 catches for 1,434 yards (15.3 avg.) and 10 touchdowns... Ranked in the league's top 10 in receiving yards (4th), receptions (8th), receiving average (2nd), touchdowns (7th) and 25+yard catches (2nd)... Topped the 100-yard mark in seven games... Caught quarterback Peyton Manning's 400th career touchdown throw when he took a screen pass 71 yards to the end zone in the third quarter vs. Pit. (9/9)... Surpassed the 1,000-yard mark for the first time in his career, finishing with a game-high 82 receiving yards (4-82) with one touchdown at K.C. (11/25)... Registered his second career multiple-touchdown game with a pair of scoring catches vs. T.B. (12/2)... Topped the 100-yard mark for the sixth game of the season vs. Cle. (12/23)... Made a 17-yard touchdown catch in Denver's AFC Divisional Playoff Game vs. Bal. (1/12).

2011: Thomas played 11 regular-season games (5 starts) and ranked second on the team with 32 receptions for 551 yards (17.2 avg.) with four touchdowns... Inactive for the first five games of the year while recovering from an offseason Achilles injury and a broken thumb suffered in training camp... Started both postseason contests and totaled 10 catches for 297 yards (29.7 avg.) with one score... Set a franchise record by leading the Broncos in receiving in the season's final seven games... Posted 25 receptions for 448 yards (17.9 avg.) with three touchdowns in Denver's final five regular-season games... Fueled Denver's 29-23 win vs. Pit. (1/8) in the AFC Wild Card Game when he caught an 80-yard touchdown on the first play of overtime (longest overtime scoring play in NFL postseason history)... Totaled four receptions for 204 yards against the Steelers to mark the most receiving yards by a Bronco in playoff history and the second-highest receiving average (51.0) in a single game in NFL annals.

2010: Selected by Denver in the first round (22nd overall) of the 2010 NFL Draft, Thomas played 10 games (2 starts) and totaled 22 receptions for 283 yards (12.9 avg.) with two touchdowns to go along with 16 kick-off returns for 398 yards (24.9 avg.)... Missed Denver's season opener at Jac. (9/12) with a foot injury that sidelined him the entire preseason... Recorded eight receptions for 97 yards (12.1 avg.) with one touchdown vs. Sea. (9/19) in his NFL debut to mark the second-most catches by a Broncos rookie in his pro debut and become just the ninth player in league history (since 1970) to record at least eight catches in his first NFL game... Caught a 17-yard touchdown over All-Pro cornerback Darrelle Revis vs. NYJ (10/17)... Inactive in Games 11-15 due to an ankle injury.

<u>COLLEGE</u>: Thomas played 39 games (36 starts) at Georgia Tech, where finished his career ranked fourth in school history in receiving yards (2,339), fourth in touchdown catches (15) and seventh in receptions (120)... Averaged nearly 20 yards per reception during his career, posting the fifth-best receiving average (19.5) in Atlantic Coast Conference history... Earned third-team All-America honors from the Associated Press and first-team All-ACC accolades as a senior in 2009 after ranking second in the nation with a school-record 25.1-yard average on 46 catches for 1,154 yards, which ranked second all-time in Georgia Tech annals.

PERSONAL: Thomas attended West Laurens High School in Montrose, Ga., where he was a first-team Class AA all-state selection by the Atlanta Journal Constitution and a two-time all-region and All-Heart of Georgia choice... Caught 56 passes for 756 yards (13.5 avg.) with seven touchdowns as a senior... Played on the school's state championship basketball team... First name is pronounced duh-MARE-ee-us... Demaryius Thomas was born on Dec. 25, 1987, in Montrose, Ga.

THOMAS' REGULAR SEASON RECORD RECEIVING KICKOFF RETURNS **SCORING** Avg. Avg. TDp Year Club G **S** 2 Yds. TD Yds. LG TD TDr TDrt 2pt Pts. No LG No. TD 22 283 2 24.9 2 2010 Denver 10 12.9 31 16 398 65 0 0 0 0 12 2011 Denver 11 5 32 551 17.2 47 4 0 0 0.0 0 4 0 4 0 0 24 94 Õ Õ 10 2012 16 16 1,434 15.3 71t 10 0.0 0 0 10 0 0 60 Denver 92 Ō 2013 14 0 0 0.0 14 0 0 84 Denver 16 16 1,430 15.5 78t 0 14 2014 16 16 111 1,619 14.6 86t 11 0 0 0.0 0 11 0 11 0 68 Denver 2015 Denver 16 16 105 1,304 12.4 48t 6 0 0 0.0 0 6 0 6 0 0 36 Ō 5 5 Ō 2016 Denver 16 16 90 1,083 12.0 55t 5 0 0 0.0 0 32 2017 Denver 11 138 12.5 29 0 0 0.0 0 0 0 0 0 0 0 CAREER TOTALS 103 89 557 7,842 14.1 86t 52 16 398 24.9 65 0 52 0 52 0 2

ADDITIONAL STATISTICS: Rushing — 2010 (2-1, 0.5 avg., 1 LG), 2011 (1 for 5), TOTAL (3-6, 2.0 avg., 5 LG). Special-teams tackles — 2010 (3), TOTAL (3). Miscellaneous tackles — 2010 (2), 2013 (2), 2015 (2), 2016 (1), TOTAL (7). Fumbles — 2010 (1 FR), TOTAL (1 FR).



THOMAS' POSTSEASON RECORD

				RECE	IVING				KICK	OFF RE	ETURN	S			SCO	RING		
Year Club	G	S	No.	Yds.	Avg.	LG	TD	No.	Yds.	Avg.	LG	TD	TD	TDr	TDp	TDrt	2pt	Pts.
2011 Denver	2	2	10	297	29.7	80t	1	0	0	0.0	_	0	- 1	0	i	0	.0	6
2012 Denver	- 1	1	3	37	12.3	17t	1	0	0	0.0	_	0	1	0	1	0	0	6
2013 Denver	3	3	28	306	10.9	30	3	0	0	0.0	_	0	1	0	1	0	0	6
2014 Denver	- 1	1	5	59	11.8	24	1	0	0	0.0	_	0	1	0	1	0	0	6
2015 Denver	3	3	7	60	8.6	15	0	0	0	0.0	_	0	0	0	0	0	1	2
CAREER TOTALS	10	10	53	759	14.3	80t	6	0	0	0.0	_	0	3	0	3	0	- 1	26

THOMAS' SINGLE-GAME HIGHS

(Postseason in parentheses)

Receptions — 11 at Oakland, 11/9/14 (13* vs. Seattle, 2/2/14). Receiving yards — 226^ vs. Arizona, 10/5/14 (204^ vs. Pittsburgh, 1/8/12). Longest reception — 86t vs. Arizona, 10/5/14 (80t vs. Pittsburgh, 1/8/12). Receiving touchdowns — 3^, twice, last vs. Miami, 11/23/14 (1, six times, last vs. Indianapolis, 1/11/15). Consecutive games with 100 receiving yards — 7^, Games 4-10, 2014 (2, 1/19/14-2/2/14). Kick returns — 5 at San Francisco (London), 10/31/10 (none). Kick return yards — 144 at Tennessee, 10/3/10 (none). Longest kick return — 65 at Tennessee, 10/3/10 (none). *Super Bowl Record; ^Broncos Record

THOMAS' 100-YARD RECEIVING GAMES (34: INCLUDES 3 POSTSEASON)

*denotes win (Thomas' teams are 27-7, including postseason, when he records 100 or more yards receiving in a game.)

DEMARYIUS THOMAS' 2017 GAME-BY-GAME

2017 D E	ENVER (2-0)			REC	EIVIN	IG		SCOR	ING
Date	Opponent	P/S	No.	Yds.	Avg.	LG	TD	2pt.	Pts.
Sep 11	vs. LA Chargers*	S	5	67	13.4	29	0	0	0
Sep 17	vs. Dallas*	S	6	71	11.8	27	0	0	0
Season T	otals	2/2	11	138	12.5	29	0	0	0



BILLY TURNER

6-5 • 310 • 4TH YR. • NORTH DAKOTA STATE

BORN: Oct. 17, 1991, in Shoreview, Minn.

HIGH SCHOOL: Mounds View High School, Arden Hills, Minn.

Acquired: Waivers (Bal.), 2016 NFL YEAR: 4th • YEAR WITH BRONCOS: 2nd

NFL GAMES PLAYED/STARTED: 23/14

TURNER AT A GLANCE:

- A fourth-year offensive lineman who appeared in 23 games (14 starts) with Miami (2014-16), Baltimore (2016) and Denver (2016-17) during his first four NFL seasons.
- Played three games for the Broncos and another five contests (2 starts) for Miami in 2016.
- Was a member of three FCS National Championship teams at North Dakota State University, staring 56-of-57 games played and earning FCS All-American honors as a junior and senior.
- Assigned to the Broncos via waivers from Baltimore on Oct. 17, 2016.
- Selected by the Dolphins in the third round (67th overall) of the 2016 NFL Draft.

CAREER TRANSACTIONS: Signed by Miami as a draft choice 7/23/14; Waived by Miami 10/11/16; Claimed off waivers by Baltimore 10/12/16; Waived by Baltimore 10/15/16; Claimed off waivers by Denver 10/17/16.



2017: Turner was inactive vs. LAC (9/11) and vs. Dal. (9/17).

2016: Turner played eight games (2 starts) with Denver and Miami and spent one week on Baltimore's active roster... Appeared in five games (1 start at LG; 1 start at LT) with Miami before being waived on Oct. 11... Claimed off waivers by Baltimore before being waived on Oct. 15... Claimed off waivers by Denver on Oct. 17... Made his Broncos debut vs. N.E. (12/18)... Saw action on offense at K.C. (12/25) and vs. Oak. (1/1).

2015: Turner started 12 consecutive games (Week 6-17) at right guard for Miami... Made his first NFL start at Ten. (10/18)... Was a gameday inactive from Weeks 2-5.

2014: Selected by the Dolphins in the third round (67th overall) of the 2014 NFL Draft, Turner appeared in the final two games of his rookie season... Made his NFL debut vs. Min. (12/21)... Was a gameday inactive for the first 14 games of the season.

COLLEGE: Turner started 56-of-57 games played at North Dakota State University... Was a member of three FCS national championship teams and was named an FCS All-American and All-Missouri Valley Conference first team choice as a junior and senior... Opened 44 consecutive games at left tackle after starting his first 12 collegiate games at right tackle.

PERSONAL: Turner attended Mounds View High School in Arden Hills, Minn., where he was an all-state lineman... Helped his high school to a 26-8 record and three state playoff appearances... His father, Maurice Turner, played four seasons with Minnesota (1984-85), Green Bay (1985) and the N.Y. Jets (1987)... His brother, Bryan Kehl, played six seasons with the N.Y. Giants (2008-10), St. Louis (2010-11), Kansas City (2012) and Washington (2012-13)... Turner was born on Oct. 17, 1991, in Shoreview, Minn.

TURNER'S REGULAR SEASON RECORD

Year	Club	G	S
2014	Miami	2	0
2015	Miami	13	12
2016	Mia./Den.	8	2
2017	Den.	0	0
CARE	ER TOTALS	23	14



DEMARCUS WALKER

OUTSIDE LINEBACKER

6-4 • 280 • R • FLORIDA STATE

BORN: Sept. 30, 1994, in Jacksonville, Fla.

HIGH SCHOOL: Sandalwood High School, Jacksonville, Fla.

Acquired: Draft #2 (51st overall), 2017

NFL Year: 1st • Year with Broncos: 1st

NFL GAMES PLAYED/STARTED: 2/0

WALKER AT A GLANCE:

- A rookie outside linebacker who has played two games with Denver as a rookie in 2017.
- Started 40-of-52 games played as a defensive lineman at Florida State University, totaling 164 tackles (90 solo), 28.5 sacks (189 yds.), eight passes defensed, eight forced fumbles and two fumble recoveries.
- Finished his collegiate career ranked third in FSU history with 28.5 sacks.
- Posted the third-highest single-season sack total (16.0-118) in Seminoles history as a senior in addition to finishing second on the team with 68 tackles (46 solo).
- Named a consensus All-American, ACC Defensive Player of the Year, Hendrick's Award finalist and Lombardi Award semifinalist following his senior season in 2016.
- Selected by the Broncos in the second round (51st overall) of the 2017 NFL Draft.

CAREER TRANSACTIONS: Signed by Denver as a draft choice 5/15/17.



2017: Walker made his NFL debut at LAC (9/11)... Saw action on defense and special teams vs. Dal. (9/17). COLLEGE: Walker was named a consensus All-American, the Atlantic Coast Conference Defensive Player of the Year, a Hendrick's Award finalist and a Lombardi Award semifinalist following his senior season at Florida State University as a senior... Posted the third-highest single-season sack total in school history and second-highest total in the NCAA (16.0-118) while opening all 13 games for the second consecutive season... Added 68 tackles (46 solo), two passes defensed, three forced fumbles and two fumble recoveries... Registered multiple sacks on five occasions... Earned National Player of the Week honors after recording 4.5 sacks against Ole Miss (9/5)... Opened all 13 games, totaling 58 tackles (26 solo), 10.5 sacks (58 yds.), six passes defensed and four forced fumbles... Earned All-ACC honors as his sack total was the second-highest in school history in four seasons... started 11-of-14 games as a sophomore, recording 38 tackles (27 solo), one sack (6 yds.), and one forced fumble.

<u>PERSONAL</u>: Walker played defensive line at Sandalwood High School in Jacksonville, Fla., where he was named all-state by the Associated Press and All-Area by the *Florida Times Union*... Invited to "The Opening" on the Nike campus and played in the U.S. Army All-American Game... Rated as a consensus five-star prospect during recruitment.... Majored in social science at Florida State... DeMarcus Walker was born on Sept. 30, 1994, in Jacksonville. Fla.

	V	VAL	.KEF	R 'S	REC	ULAF	SEA	SON	1 R	EC	ORD			
Year Club	G	S	UT	Α	TT	S-Yds.	I-Yds.	PD	FF	FR	TD-Int.	TD-FR	S	Pts.
2017 Denver	2	0	0	0	0	0-0	0-0	0	0	0	0	0	0	0
CAREER TOTALS	2	0	0	0	0	0-0	0-0	0	0	0	0	0	0	0

DEMARCUS WALKER'S 2017 GAME-BY-GAME

				•							
2017 D	ENVER (2-0)		T⊿	CKLE	ES						
Date	Opponent	P/S	UT	Α	TT	S-Yds.	I-Yds.	PD	FF	FR	
Sep 11	vs. LA Chargers*	Р	0	0	0	0-0	0-0	0	0	0	
Sep 17	vs. Dallas*	Р	0	0	0	0-0	0-0	0	0	0	
Season	Totals	2/0	0	0	0	0-0	0-0	0	0	Π	



MENELIK WATSON

/5

TACKLE

6-5 • 315 • 5th Yr. • Florida State

BORN: Dec. 22, 1988, in Manchester, England

HIGH SCHOOL: Burnage High School, Manchester, England

Acquired: Unrestricted Free Agent (Oak.), 2017

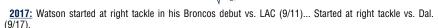
NFL Year: 5th • Year with Broncos: 1st

NFL GAMES PLAYED/STARTED: 29/19 • POSTSEASON GP/GS: 1/1

WATSON AT A GLANCE:

- A fifth-year offensive tackle who started 19-of-29 regular-season games and one postseason contest for Oakland (2013-16) and Denver (2017) during his first five NFL seasons.
- Started 5-of-10 games played for Oakland in 2016, allowing just one sack according to STATS LLC.
- Appeared in a career-high 12 games (9 starts) for Oakland in 2014 and saw action in five games (3 starts) for the Raiders as a rookie in 2013.
- Played one season at Florida State University in 2011, earning honorable mention All-Atlantic Coast Conference recognition.
- Began his collegiate career playing basketball at Marist College (2009-10) before transferring to Saddleback Junior College in 2011 and competing in football for the first time in his career.
- Joined the Broncos as an unrestricted free agent (Oakland) on March 10, 2017.
- Selected by the Raiders in the second round (42nd overall) of the 2013 NFL Draft.

<u>CAREER TRANSACTIONS</u>: Signed by Oakland as a draft choice 7/25/13; Signed by Denver as an unrestricted free agent 3/10/17.



2016: Watson started 5-of-10 games played for Oakland, allowing just one sack according to STATS LLC... Saw action at right tackle and as a sixth offensive lineman during the season before opening the team's AFC Wild Card Game at Hou. (1/7) at left tackle... Helped Oakland's offense ranks sixth in total offense (373.3 ypg) and seventh in scoring (26.0 ppg).

2015: Watson missed the entire 2015 season with a torn Achilles.

2014: Watson opened 9-of-12 games played for Oakland, appearing in the club's first 12 contests before missing the rest of the season with a foot injury... Started eight consecutive games at right tackle before suffering his season-ending injury.

2013: Selected by Oakland in the second round (42nd overall) of the 2013 NFL Draft, Watson saw action in five games (3 starts)... Made his NFL debut vs. Phi. (11/3), helping Oakland gain 560 yards of offense... Logged his first NFL start at right tackle at NYG (11/10).

COLLEGE: Watson played one collegiate season at Florida State University (2012) following stops at Saddleback Junior College (2011) in Mission Viejo, Calif., and Marist College (2009-10) in Poughkeepsie, N.Y.... Opened 12-of-13 games for the Seminoles at right tackle, earning honorable mention All-Atlantic Coast Conference recognition... Allowed only one sack and was part of an offensive line that contributed to the most productive offense in school history... Played football for the first time at Saddleback, where he named to the All-Southern California Football Association Second Team... Played basketball at Marist for two years, averaging 4.7 points and 3.3 rebounds per game as a redshirt freshman.

PERSONAL: Watson prepped at Burnage High School in Manchester, England, where he played basketball and soccer during his prep career... Attended the famed Canaria Basketball Academy in Gran Canaria, Las Palmas, Spain, while also playing for the Orellana traveling basketball team for two years following high school... Menelik (pronounce MEN-ah-lick) Watson was born on Dec. 22, 1988, in Manchester, England.

WATSON'S REGULAR SEASON RECORD

Year	Club	G	S	
2013	Oakland	5	3	
2014	Oakland	12	9	
2015	Oakland	INJURED	RESER!	lΕ
2016	Oakland	10	5	
2017	Denver	2	2	
CAREE	R TOTAL	S 29	19	

ADDITIONAL STATISTICS: Miscellaneous tackles — 2017 (1), TOTAL (1).



WATSON'S POSTSEASON SEASON RECORD

 Year
 Club
 G
 S

 2016
 Oakland
 1
 1

 CAREER TOTALS
 1
 1



DEREK WOLFE

DEFENSIVE END

6-5 • 285 • 6th Yr. • Cincinnati

BORN: Feb. 24, 1990, in Lisbon, Ohio

HIGH SCHOOL: Beaver Local High School, Lisbon, Ohio

Acquired: Draft #2a (36th overall), 2012

NFL Year: 6th • Year with Broncos: 6th

NFL GAMES PLAYED/STARTED: 71/71 • POSTSEASON GP/GS: 5/5

WOLFE AT A GLANCE:

- A sixth-year defensive lineman who started all 71 regular-season games and five postseason contests played during his first six NFL seasons with Denver, totaling 195 tackles (137 solo), 22.5 sacks (146.5 yds.), eight passes defensed and one fumble recovery.
- Totaled a career-best 51 tackles (38 solo), 5.5 sacks (32.0 yds.) and four passes defensed for the Broncos in 2016.
- Notched 49 tackles (35 solo) and 5.5 sacks (38.5 yds.) in 2015, finishing with at least half a sack in nine of his last 10 games (including the postseason).
- Named AFC Defensive Player of the Week after posting seven tackles (4 solo) vs. G.B. (11/1/15).
- Recorded 35 tackles (24 solo), 1.5 sacks (1 yd.), three passes defensed and one fumble recovery in addition to one blocked field goal for the Broncos in 2014.
- Opened all 16 contests in 2012 to join Barney Chavous (1973) as the only Broncos defensive linemen in team history to start every game as a rookie.
- Finished fourth on the team with six sacks (41 yds.) during his rookie campaign while participating in the seventh-most defensive snaps (903) on the club.
- Started his final 38 games at the University of Cincinnati, finishing fourth on the Bearcats' all-time list with 19.5 career sacks.
- Named Big East Conference co-Defensive Player of the Year and earned second-team All-America honors as a senior in 2011 after recording 9.5 sacks on the season and ranking first among Football Subdivision defensive tackles with 21.5 tackles for a loss.
- Selected by the Broncos in the second round (36th overall) of the 2012 NFL Draft.

CAREER TRANSACTIONS: Signed by Denver as a draft choice 5/21/12.



2017: Wolfe made pair of stops vs. LAC (9/11)... Recorded two tackles (1 solo), including a five-yard tackle for loss, vs. Dal. (9/17).

2016: Wolfe started all 14 games played and finished with a career-best 51 tackles (38 solo), 5.5 sacks (32.0 yds.) and four passes defensed... Notched a career-best 2.5 sacks (16 yds.), six tackles (5 solo) and five quarterback hits at T.B. (10/2)... Returned from injury to post eight tackles (5 solo) and one sack (7 yds.) vs. K.C. (11/27)... Tied for the team lead with six solo tackles at Jac. (12/4)... Made solo two tackles before leaving the game with a neck injury at K.C. (12/25).

2015: Wolfe tallied a career-best 49 tackles (35 solo) and 5.5 sacks (38.5 yds.) while starting all 12 games played in the regular season... Posted 15 tackles (10 solo) and 2.5 sacks (15 yds.) in Denver's three postseason contests... Finished the regular season and postseason with at least half a sack in seven straight contests and in nine of his last 10 games overall... Named AFC Defensive Player of the Week after leading the team with seven tackles (3 solo) vs. G.B. (11/1)... Led the team with a career-best eight tackles (6 solo) and sacked Patriots QB Tom Brady for 4 yards vs. N.E. (11/29)... Took down Steelers QB Ben Roethlisberger (8 yds.) and added four tackles (1 solo) in Denver's AFC Divisional Playoff Game vs. Pit. (1/17)... Posted six solo tackles, one sack (2 yds.) and one pass defensed in Denver's AFC Championship Game vs. N.E. (1/24)... Tallied five tackles (3 solo) and 0.5 sacks (5 yds.) in Denver's Super Bowl 50 victory vs. Car. (2/7).

2014: Wolfe started all 16 regular-season games for the second time in his career, totaling 35 tackles (24 solo), 1.5 sacks (1 yd.) and one pass defensed... Contributed to a defensive line that allowed just 79.8 rushing yards per game—the lowest single-season figure in team history and second-best mark in the NFL in 2014... Recorded season highs with five tackles each at NYJ (10/12) and N.E. (11/2)... Blocked his first career field goal at S.D. (12/14).

2013: Wolfe started the first 11 games for Denver, registering 16 tackles (11 solo) and four sacks (34 yds.) before missing six games and being placed on injured reserve (illness) on Jan. 14... Made a pair of tackles behind the line of scrimmage vs. Bal. (9/5)... Recovered his first career fumble and sacked quarterback Robert Griffin III vs. Was. (10/27).

2012: Wolfe opened all 16 regular-season games as well as Denver's postseason contest to join Barney Chavous (1973) as the only defensive linemen in Broncos history to start every game as a rookie... Finished third on the team with six sacks (41 yds.) and added 40 tackles (26 solo) while playing 903 defensive snaps... Became just the sixth Broncos rookie to register a sack in the team's season opener as he dropped quarterback Ben Roethlisberger for a 9-yard loss vs. Pit. (9/9)... Sacked quarterback Brady Quinn for a 5-yard loss in the second quarter vs. K.C. (12/30) to mark his third consecutive game with a quarterback takedown... Made three tackles in Denver's AFC Divisional Playoff Game vs. Bal. (1/12).

COLLEGE: Wolfe played 45 career games at the University of Cincinnati, starting his final 38 contests and totaling 161 tackles (89 solo), 19.5 sacks (126 yds.), two passes defensed, three forced fumbles and three fumble recoveries... Finished fourth on the school's all-time sack list... Named Big East Conference co-Defensive Player of the Year and a second-team All-America selection after totaling 70 tackles (37 solo), 9.5 sacks (66 yds.), two forced fumbles and one fumble recovery as a senior... Ranked fifth in the nation with 21.5 tackles for a loss—a total that represented the fourth-most in school history and the most by a Football Bowl Subdivision defensive tackle in 2011... Recorded 48 tackles (29 solo), four sacks (21 yds.) and one pass defensed as a junior to earn second-team all-conference honors from *The NFL Draft Report...* Contributed as a 13-game starter a as sophomore, totaling 41 tackles (21 solo), five sacks (32 yds.), one forced fumble and one fumble recovery... Played seven games at defensive tackle as a true freshman after being recruited to the Bearcats as an offensive tackle... Recognized as the All-American Strength and Conditioning Athlete of the Year by the National Strength and Conditioning Association (NSCA) in April 2011.

PERSONAL: Wolfe lettered three times as a defensive end, outside linebacker, tight end and offensive tackle at Beaver Local High School in Lisbon, Ohio, where he finished his prep career with 205 tackles... Collected 78 tackles and seven sacks as a senior in 2007 to earn Division III All-Ohio, All-Ohio Valley Athletic Conference, All-Eastern District and All-Ohio Valley Class AAAA first-team honors... Competed on the school's powerlifting team and qualified for the state finals as a junior and senior... Majored in criminal justice at Cincinnati and was named to the Big East Academic Honor Roll as a senior... Named the recipient of the 2015 Lou Holtz/Ohio Valley Hall of Fame Banquet's Lifetime Achievement Award... Derek J. Wolfe was born on Feb. 24. 1990. in Lisbon. Ohio.

		wo	LFE	'S I	REG	ULAR	SEAS	ON	RE	CO	RD			
Year Club	G	S	UT	Α	TT	S-Yds.	I-Yds.	PD	FF	FR	TD-Int.	TD-FR	S	Pts.
2012 Denver	16	16	26	14	40	6-41	0-0	2	0	0	0	0	0	0
2013 Denver	11	11	11	5	16	4-34	0-0	0	0	1	0	0	0	0
2014 Denver	16	16	24	11	35	1.5-1	0-0	1	0	0	0	0	0	0
2015 Denver	12	12	35	14	49	5.5-38.5	0-0	1	0	0	0	0	0	0
2016 Denver	14	14	38	13	51	5.5-32	0-0	4	0	0	0	0	0	0
2017 Denver	2	2	2	2	4	0-0	0-0	0	0	0	0	0	0	0
CAREER TOTALS	71	71	136	59	195	22.5-146.5	0-0	8	Ó	1	Ó	Ó	Ó	Ó

ADDITIONAL STATISTICS: Blocked a field goal at San Diego, 12/14/14.

		V	VOL	FE'	S PC	DSTSE	EASO	N RI	EC	ORI)			
Year Club	G	S	UT	Α	TT	S-Yds.	I-Yds.	PD	FF	FR	TD-Int.	TD-FR	S	Pts.
2012 Denver	1	1	2	1	3	0-0	0-0	0	0	0	0	0	0	0
2014 Denver	1	1	2	1	3	0-0	0-0	0	0	0	0	0	0	0
2015 Denver	3	3	10	5	15	2.5-15	0-0	- 1	0	0	0	0	0	0
CAREER TOTALS	5	5	14	7	21	2.5-15	0-0	1	0	0	0	0	0	0


WOLFE'S SINGLE-GAME HIGHS

(Postseason in parentheses)

Tackles — 9 vs. New England, 11/29/15 (6 vs. New England, 1/24/16). Sacks — 2.5 at Tampa Bay, 10/2/16 (1, twice, last vs. New England, 1/24/16). Sack yards — 16 at Tampa Bay, 10/2/16 (8 vs. Pittsburgh, 1/17/16). Pass defensed — 1, eight times, last vs. New England, 12/18/16 (1 vs. New England, 1/24/16). Fumble recoveries— 1 vs. Washington, 10/27/13 (none). Fumble return yards — 1 vs. Washington, 10/27/13 (none).

DEREK WOLFE'S 2017 GAME-BY-GAME

2017 D	ENVER (2-0)		T₽	CKLE	ES					
Date	Opponent	P/S	UT	Α	TT	S-Yds.	I-Yds.	PD	FF	FR
Sep 11	vs. LA Chargers*	S	1	1	2	0-0	0-0	0	0	0
Sep 17	vs. Dallas*	S	1	1	2	0-0	0-0	0	0	0
Season	Totals	2/2	2	2	4	0-0	0-0	0	0	0



JAKE BUTT

TIGHT END

6-6 • 250 • R • MICHIGAN

BORN: July 11, 1995, in Pickerington, Ohio
HIGH SCHOOL: Pickerington (Ohio) North High School

Acquired: Draft #5a (145th overall), 2017 NFL Year: 1st • Year with Broncos: 1st

NFL GAMES PLAYED/STARTED: 0/0



BUTT AT A GLANCE:


- A tight end who started 39-of-47 games played for the University of Michigan, finishing his career as the top player in his position in school history.
- Set the school record for receptions (138) and yards (1,646) as a tight end in addition to scoring 11 touchdowns.
- Won the John Mackey Award (nation's top tight end) following his senior season in 2016 after totaling 46 catches for 546 yards (11.9 avg.) with four touchdowns.
- Chosen as the NCAA's Senior CLASS (Celebrating Loyalty and Achievement for Staying in School) award winner in 2016 for his off-the-field impact.
- Named a consensus All-American as a senior in addition to being placed on the Big-10 Conference's first-team.
- Caught 51 passes for 654 yards (12.8 avg.) with three touchdowns as a junior, earning Associated Press Second-Team All-American and First-Team All-Big 10 honors.
- Combined for 41 catches for 446 yards (10.9 avg.) with four touchdowns between his freshman and sophomore seasons.
- Selected by the Broncos in the fifth round (145th overall) of the 2017 NFL Draft.



COLLEGE: Butt won the John Mackey Award (nation's top tight end) following his senior season at the University of Michigan after totaling 46 catches for 546 yards (11.9 avg.) with four touchdowns... Finished his career as the program's record holder for a tight end in receptions (138) and yards (1,646)... Earned consensus All-America honors in addition to being named to the Big-10 Conference's first team... Made seven catches for 86 yards (12.3 avg.) with two scores against Central Florida (9/10), giving him 100 receptions for his career as well as his first career multi-TD game... Grabbed three passes for 28 yards vs. Florida State in the Orange Bowl (12/30) before tearing his ACL in his final collegiate game... Oppened 11-of-13 games played, finishing with 51 receptions for 654 yards (12.8 avg.) with three touchdowns... Selected as a semifinalist for the Mackey Award... Earned Associated Press All-American Second-Team and First-Team All-Big 10 honors.

PERSONAL: Butt caught 96 passes for 1,361 yards (14.2 avg.) with 20 touchdowns and posted 142 tackles and 20.5 sacks during his high school career at Pickerington (Ohio) North High School... Hauled in 68 receptions for 907 yards (13.3 avg.) with 12 touchdowns as a senior... Received AP Division I All-Ohio first-team recognition as a senior... Attended but did not participate in the Army All-America Game due to injury... Chosen as the NCAA's Senior CLASS (Celebrating Loyalty and Achievement for Staying in School) award winner in 2016 for his off-the-field impact... Jake Butt was born on July 11, 1995, in Pickerington, Ohio.

	BU.	TT'S	CO	LLE	SIATE	RE	COR	D — M	ICH	IGAN	1		
			RE	CEIVING						SCO	ORING		
Year School	G	S	No.	Yds.	Avg.	LG	TD	TD	TDr	TDp	TDrt	2pt.	Pts.
2013 Michigan	13	8	20	245	11.8	37	2	2	0	2	0	. 0	12
2014 Michigan	10	5	21	211	10.0	29	2	2	0	2	0	1	14
2015 Michigan	13	11	51	654	12.8	56	3	3	0	3	Ó	0	18
2016 Michigan	13	13	46	546	11.9	37	4	4	0	4	Ó	0	24
CARFER TOTALS	49	37	138	1.646	11.9	56	11	11	ň	11	ň	1	68



CHAD KELLY

QUARTERBACK

6-2 • 224 • R • MISSISSIPPI

BORN: March 26, 1994, in Buffalo, N.Y.

HIGH SCHOOL: St. Joseph's Collegiate Institute, Buffalo, N.Y.

Acquired: Draft #7 (253rd overall), 2017

NFL Year: 1st • Year with Broncos: 1st

NFL GAMES PLAYED/STARTED: 0/0

KELLY AT A GLANCE:

- A quarterback who started 34-of-39 games played at the University of Mississippi (2015-16), East Mississippi Junior College (2014) and Clemson University (2012-13).
- Completed 816-of-1,256 passes (62.5%) for 10,763 yards with 97 touchdowns and 29 interceptions (157.8 rtg.) while rushing 263 times for 1,395 yards (4.1 avg.) with 20 touchdowns.
- Opened all 22 games played at Ole Miss, completing 503-of-786 passes (64.0%) for 6,800 yards with 50 touchdowns and 21 interceptions (152.3 rtg.) while adding 188 carries for 832 yards (4.4) with 15 touchdowns.
- Finished his career at Ole Miss ranked third in career passing yards (6,800) and passing touchdowns (50).
- Earned All-Southeastern Conference Honors as a redshirt junior and senior, setting the school record with 22 consecutive games with a passing touchdown during that span.
- Named one of 10 Manning Award finalists (nation's top quarterback) as a redshirt junior after passing for 4,042 yards with 31 touchdowns and 13 interceptions (155.9 rtg.)
- Selected by the Broncos with the final pick in the seventh round (253rd overall) of the 2017 NFL Draft, becoming the first 'Mr. Irrelevant' in team history.



COLLEGE: Kelly started 34-of-39 games played at the University of Mississippi (2015-16), East Mississippi Junior College (2014) and Clemson University (2012-13)... Opened all nine games played at Ole Miss in 2016, completing 205-of-328 passes (62.5%) for 2,758 yards with 19 touchdowns and eight interceptions (147.4 rtg.)... Earned second-team All-Southeastern Conference honors... Finished his collegiate career ranked third in school history with 6,800 passing yards and 50 passing touchdowns... Started all 13 games played in his first season at Ole Miss, completing 298-of-458 passes (65.1%) for 4,042 yards with 31 touchdowns and 13 interceptions (155.9 rtg.)... Named one of 10 Manning Award finalists in addition to a second-team All-SEC selection... Led the SEC in passing (310.9 ypg), total offense (349.4 ypg) and passing touchdowns (31)... Set Ole Miss single-season records for total offense (4,542 yds.), completions (303), completion percentage (65.1), passing yards (4,042), passing touchdowns (31) and 300-yard passing games (8)... Became the first quarterback in school history to lead the school to wins over Alabama, Auburn and LSU in the same season.

PERSONAL: Kelly passed for 3,050 yards and 27 touchdowns while rushing for 991 yards and 14 scores as a senior at St. Joseph's Collegiate Institute in Buffalo, N.Y.... Passed for 2,159 yards and 24 touchdowns while rushing for 1,059 yards and 15 touchdowns as a junior... Led his team to the state championship game as a junior and senior, winning the state title as a junior... Also played basketball and lacrosse... His uncle, Jim, is a Pro Football Hall of Fame quarterback who played 11 NFL seasons with Buffalo (1986-96)... Chad Kelly was born on March 26, 1994, in Buffalo, N.Y.

KE	LLY'S	COI	LLE	GIAT	E RE	ECOI	RD	— м	ISS	./E. N	ИISS	. JC	/CL	ΞM	SON
	PA	SSING								RUSHI	NG				
	School	P/S	Att.	Comp.	Yds.	Pct.	TD	INT	LG	Rtg.	Att.	Yds.	Avg.	LG	TD
2012	Clemson					R	EDSH	IRTED							
2013	Clemson	5/0	17	10	57	58.8	0	0	17	87.5	16	117	7.3	38	1
2014	E. Miss. JC	12/12	453	303	3,906	66.9	47	8	81	170.0	59	446	6.5	25	4
2015	Mississippi	13/13	458	298	4,042	65.1	31	13	73	155.9	107	500	4.8	43	10
2016	Mississippi	9/9	328	205	2,758	62.5	19	8	63	147.4	81	332	4.1	41	5
CAREE	R TOTALS	39/34	1,256	816	10,763	65.1	97	29	81	157.8	263	1,395	5.3	43	20



JARED CRICK

DEFENSIVE END

6-4 • 285 • 6YH YR. • NEBRASKA

BORN: Aug. 21, 1989, in Cozad, Neb.
HIGH SCHOOL: Cozad (Neb.) High School
ACQUIRED: Unrestricted Free Agent, 2016
NFL YEAR: 6th • YEAR WITH BRONCOS: 2nd

NFL Games Played/Started: 79/47 • Postseason GP/GS: 3/1



CRICK AT A GLANCE:

- A sixth-year defensive lineman who appeared in 79 regular-season games (47 starts) and three postseason contests (1 starts) with Houston (2012-15) and Denver (2016-17).
- Totaled 199 tackles (113 solo), 8.5 sacks (51.5 yds.), 19 passes defensed, three forced fumbles and two fumble recoveries during his first five NFL seasons.
- Started 15-of-16 games played with Denver in 2016, finishing with 53 tackles (32 solo), three sacks (17.5 yds.), two forced fumble and six passes defensed.
- Opened all 16 regular-season contests and one postseason game for Houston in 2015, recording 48 tackles (28 solo), two sacks (14 yds.), two forced fumbles and two fumble recoveries.
- Set career highs in 2014 for tackles (56), sacks (3.5) and passes defensed (6) while playing under Broncos Defensive Line Coach Bill Kollar.
- Played 42 games (33 starts) at the University of Nebraska, totaling 167 tackles (75 solo), 20 sacks (145 yds.), eight passes defensed and two blocked kicks.
- Named to the All-Big 12 Conference first team and Associated Press All-America second team as a junior for Nebraska after posting 73 tackles and 9.5 sacks (57 yds.)
- Joined the Broncos as an unrestricted free agent on April 6, 2016.
- Selected by the Texans in the fourth round (126th overall) of the 2012 NFL Draft.

<u>CAREER TRANSACTIONS</u>: Signed by Houston as a draft choice 5/14/12; Signed by Denver as an unrestricted free agent 4/6/16.



2017: Crick was inactive vs. LAC (9/11).

2016: Crick saw action in all 16 games (15 starts) in his first year with Denver, ending the season with 53 tackles (32 solo), three sacks (17.5 yds.), six passes defensed and two forced fumbles... Made one solo tackle vs. Car. (9/8) in his Broncos debut... Tallied three tackles (2 solo), 0.5 sacks (4.5 yds.) and four quarterback hits at T.B. (10/2)... Notched five tackles (3 solo) vs. Atl. (10/9)... Tallied five tackles (3 solo) and 0.5 sacks (6 yds.) at S.D. (10/13)... Totaled two tackles (1 solo), one sack (3 yds.) and two passes defensed vs. S.D. (10/30)... Posted four tackles (2 solo) and forced a fumble at N.O. (11/13)... Notched six tackles (3 solo) vs. K.C. (11/27)... Strip-sacked Tom Brady (4 yds.) and finished with seven tackles (6 solo) vs. N.E. (12/18).

2015: Crick opened all 16 games for the first time in his career, recording 48 tackles (28 solo), two sacks (14 yds.), two passes defensed, one forced fumble and two fumble recoveries... Tallied multiple defensive stops in 12 games... Started and recorded five tackles (2 solo) in Houston's AFC Wild Card Playoff Game vs. K.C. (1/9).

2014: Crick saw action in all 16 games (15 starts) and posted career highs in tackles (56), sacks (3.5) and passes defensed (6)... Tallied five or more tackles in six contests, including a career-best nine stops (2 solo) vs. Cin. (11/23)... Posted his first career sack vs. Buf. (9/28)... Finished the season with sacks in consecutive contests vs. Bal. (12/21) and vs. Jac. (12/28).

2013: Crick appeared in all 16 contests (1 start), registering 20 tackles (11 solo) and three passes defensed... Made his first career start in Houston's season opener at S.D. (9/9).

2012: Selected by the Houston Texans in the fourth round (126th overall) of the 2012 NFL Draft, Crick saw action in 15 regular-season games and two playoff contests during his rookie campaign... Posted 22 tackles (13 solo) and two passes defensed... Made his NFL debut vs. Mia. (9/9)... Appeared in both of Houston's postseason games, recording one tackle in Houston's AFC Divisional Playoff Game at N.E. (1/13).

COLLEGE: Crick appeared in 42 games for the University of Nebraska, opening 33 consecutive contests before suffering a season-ending pectoral injury his senior season... Totaled 167 tackles (75 solo), 20 sacks (145 yds.), eight passes defensed, one forced fumble, two fumble recoveries and two blocked kicks... Finished his collegiate career ranked eighth on Nebraska's all-time sacks list (20)... Named to the All-Big 12 Conference first team and Associated Press All-America second team as a junior after posting 73 tackles and 9.5 sacks (57 yds.)... Received All-Big 12 Conference first-team honors following his sophomore year... Earned the Brook Berringer Memorial Scholarship for his community work and was Nebraska's first-ever winner of a Big Ten



Sportsmanship Award.

PERSONAL: Crick was a three-sport star at Cozad (Neb.) High School, competing in football, basketball and track and field... Earned All-Nebraska honors as a junior and senior from the *Omaha World-Herald* and the *Lincoln Journal Star...* Played defensive end and tight end as a senior, making 68 tackles and catching 15 passes for 284 yards and four touchdowns... Jared Crick was born on Aug. 21, 1989.

		CF	RICK'	SF	EG	ULAR	SEAS	ON	RE	CO	RD			
Year Club	G	S	UT	Α	TT	S-Yds.	I-Yds.	PD	FF	FR	TD-Int.	TD-FR	S	Pts.
2012 Houston	15	0	13	9	22	0-0	0-0	2	0	0	0	0	0	0
2013 Houston	16	1	11	9	20	0-0	0-0	3	0	0	0	0	0	0
2014 Houston	16	15	29	27	56	3.5-20	0-0	6	0	0	0	0	0	0
2015 Houston	16	16	28	20	48	2.0-14	0-0	2	1	2	0	0	0	0
2016 Denver	16	15	32	21	53	3-17.5	0-0	6	2	0	0	0	0	0
2017 Denevr	0	0	0	0	0	0-0	0-0	0	0	0	0	0	0	0
CAREER TOTALS	79	47	113	86	199	8.5-51.5	0-0	19	3	2	0	0	0	0
			CRIC	CK'S	S PC	STSE	ASON	J RE	CC	RD				
Year Club	G	S	UT	Α	TT	S-Yds.	I-Yds.	PD	FF	FR	TD-Int.	TD-FR	S	Pts.
2012 Houston	2	0	0	1	1	0-0	0-0	0	0	0	0	0	0	0
2015 Houston	1	1	2	3	5	0-0	0-0	0	0	0	0	0	0	0
CAREER TOTALS	3	- 1	2	4	6	0-0	0-0	0	0	0	0	0	0	0

CRICK'S SINGLE-GAME HIGHS

(Postseason in parentheses)

Tackles — 9 vs. Cincinnati, 11/23/14 (5 vs. Kansas City, 1/9/16). Sacks — 1.5 vs. Buffalo, 9/28/14 (none). Sack yards — 10 vs. Baltimore, 12/21/14 (none). Forced Fumbles — 1, twice, last at New Orleans, 11/13/16 (none).

JARED CRICK'S 2017 GAME-BY-GAME

(Victories asterisked)

2017 D	ENVER (1-0)		T⊿	CKLE	ES						
Date Sep 11	Opponent vs. LA Chargers*	P/S	UT	Α	TT	S-Yds. Inactive	I-Yds.	PD	FF	FR	

Season Totals



CARLOS HENDERSON

WIDE RECEIVER

5-11 • 199 • R • Louisiana Tech

BORN: Dec. 19, 1994, in New Orleans

HIGH SCHOOL: McDonogh 35 High School, New Orleans

Acquired: Draft #3a (82nd overall), 2017
NFL Year: 1st • Year with Broncos: 1st

NFL GAMES PLAYED/STARTED: 0/0



HENDERSON AT A GLANCE:

- A wide receiver who started 28-of-36 games played in three seasons at Louisiana Tech, totaling 147 receptions for 2,878 yards (19.6 avg.) with 28 touchdowns and returning 79 kickoffs for 2,094 yards (26.5 avg.) with three touchdowns.
- Enjoyed his best collegiate season as a redshirt junior, averaging more than 100 yards per game receiving (118.0 ypg) and scoring 23 total touchdowns (19 receiving, 2 rushing, 2 return)—the fourth-most in FBS.
- Finished the 2016 season with 82 receptions for 1,535 yards (18.6 avg.) with 19 touchdowns while adding 133 yards rushing and two touchdowns on 14 carries (9.5 avg.).
- Named Conference USA's Offensive Player of the Year and Special Teams Player of the Year in 2016, marking the first time in league history a player captured both awards in one season.
- Earned All-Conference USA honors as a kick returner in all three years at La. Tech while also being recognized as a receiver in 2015 and '16.
- Received first-team all-state and first-team All-Parish honors as a senior at McDonogh 35 High School in New Orleans.
- Selected by the Broncos in the third round (82nd overall) of the 2017 NFL Draft.




COLLEGE: Henderson was named Conference USA's Offensive and Special Teams Player of the Year in 2016, marking the first time in league history a player captured both awards in the same season... Recorded 2,473 all-purpose yards (190.2 ypg) in 13 games played (12 starts)... Ranked fourth in FBS with 23 total touchdowns (19 receiving, 2 rushing, 2 return)... Registered 82 receptions for 1,535 yards (18.6 avg.) with 19 touchdowns in addition to rushing 14 times for 133 yards (9.5 avg.) with two scores... Contributed 25 kickoff returns for 805 yards (32.2 avg.) with two touchdowns... Caught eight passes for 232 yards (29.0 avg.) with three touchdowns and 12 passes for 326 yards (27.2 avg.) with five touchdowns against WKU and UMass, respectively... Opened 10-of-11 games played, earning honorable-mention All-Conference USA honors as a wide receiver and kick returner in 2015... Tallied 36 catches for 774 yards (21.5 avg.) with five touchdowns while adding five rushes for 54 yards (10.8 avg.)... Appeared in 12 games (6 starts) as a redshirt freshman... Named Honorable-Mention All-Conference USA as a kick returner after returning 33 kickoffs for 826 yards (25.0 avg.) with one touchdown.

HIGH SCHOOL: Henderson received first-team all-state and first team all-Parish honors along with all-New Orleans area and all-district honors as a high school senior at McDonogh 35 High School... Selected to play in the 2013 Lake Pontchartrain All-Star Classic... Carlos Henderson was born on Dec. 19, 1994, in New Orleans.

HENDERSON'S COLLEGIATE RECORD — LOUISIANA TECH

					KE	CEIVII	٧u			KUSI	IING				งบบห	ING		
Year	School	G	S	No.	Yds.	Avg.	LG	TD	No.	Yds.	Avg.	LG	TD	TD	TDr	TDp	TDrt	2pt Pts.
2013	La. Tech					-		R	EDSHIR	TED	-					- 1		•
2014	La. Tech	12	6	29	569	19.6	72	4	13	80	5.4	27	1	6	1	4	1	0 36
2015	La. Tech	11	10	36	774	21.5	55	5	5	54	10.8	19	0	5	0	5	0	0 30
	La. Tech	13	12	82	1,535	18.6	83	19	14	133	9.5	35	2	23	2	19	2	0 138
CAREE	R TOTALS	36	28	147	2,878	19.6	83	28	32	267	8.3	35	3	34	3	28	3	0 204

ADDITIONAL STATISTICS: Kickoff Returns — 2014 (33 for 826 yards, 25.0 avg., 96t LG, 1 TD), 2015 (21 for 463 yards, 22.0 avg., 57 LG, 0 TD), 2016 (25 for 805 yards, 32.2 avg., 92t LG, 2 TDs), TOTAL (79 for 2,094 yards, 26.5 avg., 96t LG, 3 TDs).



SHANE RAY

OUTSIDE LINEBACKER

6-3 • 245 • 3RD YR. • MISSOURI

BORN: May 18, 1993, in Shawnee Mission, Kan.

HIGH SCHOOL: Bishop Miege High School, Roeland Park, Kan.

Acquired: Draft #1 (23rd overall), 2015

NFL Year: 3rd • Year with Broncos: 3rd

NFL GAMES PLAYED/STARTED: 30/8 • POSTSEASON GP/GS: 3/0

RAY AT A GLANCE:

- A third-year outside linebacker who appeared in 30 regular-season games (8 starts) and three postseason contests during his first two NFL seasons with Denver.
- Totaled 68 tackles (48 solo), 12 sacks (71.5 yds.) and two fumble recoveries during his first two campaigns with the Broncos.
- Finished second on the team with eight sacks (43.5 yds.) in addition to posting 48 tackles (33 solo), one forced fumble and two fumble recoveries in 2016.
- Recorded 20 tackles (15 solo), four sacks (28 yds.) and one pass defensed during his initial season with the team in 2015.
- Started 14-of-40 games played at the University of Missouri in three seasons, totaling 120 tackles (82 solo) and 19 sacks (131 yds.).
- Received unanimous Southeastern Conference Defensive Player of the Year honors following
 his junior season in 2014 after leading the league in sacks (14.5) and tackles for loss (22.5) in
 addition to recording 65 tackles (47 solo) and three forced fumbles.
- Ranked third nationally in both sacks (14.5) and tackles for a loss (22.5) as a 2014 consensus first-team All-American.
- Selected by the Broncos in the first round (23rd overall) of the 2015 NFL Draft.

CAREER TRANSACTIONS: Signed by Denver as a draft choice 6/1/15.



2017: Ray did not play in the preseason.

2016: Ray ranked second on the team with eight sacks (43.5 yds.) in addition to posting 48 tackles (33 solo), one forced fumble and two fumble recoveries... Recovered a fourth-quarter fumble and returned it 15 yards for his first career touchdown vs. Ind. (9/18)... Posted three sacks (12 yds.) in addition to making six tackles (3 solo) in his first NFL start at Cin. (9/25)... Became the first player since 2002 (John Henderson, Jac.) to have three sacks in hist first career start... Recorded a career-best seven tackles (6 solo) vs. Atl. (10/9).

2015: Selected by the Broncos in the first round (23rd overall) of the 2015 NFL Draft, Ray posted 20 tackles (15 solo) and four sacks (28 yds.) in 14 regular-season games during his rookie campaign... Saw action in all three of Denver's postseason contests, making two solo tackles and forcing one fumble... Made his NFL debut vs. Bal. (9/13)... Recorded his first career sack (8 yds.) vs. Min. (10/4)... Played at Cle. (10/18) before leaving with a knee injury and was inactive the next two games... Made his postseason debut in Denver's AFC Divisional Playoff Game vs. Pit. (1/17)... Posted a pair of solo tackles and forced one fumble in Denver's Super Bowl 50 victory vs. Car. (2/7).

COLLEGE: Ray started 14-of-40 games played in three seasons at the University of Missouri, totaling 120 tackles (82 solo) and 19 sacks (131 yds.)... Started all 14 games as a senior and was named the 2014 Southeastern Conference Defensive Player of the Year after leading the conference in sacks (14.5-94) and tackles for loss (22.5-122) while adding 65 tackles (47 solo) and three forced fumbles... Earned consensus first-team All-American honors after ranking third in the nation in sacks (14.5) and tackles for loss (22.5)... Selected as finalist for the Hendricks Award (nation's top defensive end) and as a semifinalist for the Lombardi (top linemen) and Bednarik (top defensive player) awards after breaking Missouri's single-season sack record... Chosen as the SEC Defensive Player of the Week on four occasions... Appeared in all 14 games as a redshirt sophomore, registering 39 tackles (27 solo), 4.5 sacks (37 yds.) and one fumble recovery.

PERSONAL: Ray played defensive end at Bishop Miege High School in Roeland Park, Kan., earning first-team all-state honors as a senior and leading his team to a state title as a junior... Compiled 231 tackles, 48 tackles for loss, 25.5 sacks and seven forced fumbles in his junior and senior campaigns... Majored in agriculture at Missouri... His father, Wendell, played football at Missouri and was selected by Minnesota in the fifth round of the 1981 NFL Draft... Shane Ray was born on May 18, 1993, in Shawnee Mission, Kan.

						1								
		R	AY'S	RE	GU	LAR S	EASC	NF	EC	OR	D			
Year Club 2015 Denver 2016 Denver CAREER TOTALS	G 14 16 30	S 0 8 8	UT 15 33 48	A 5 15 20	TT 20 48 68	S-Yds . 4-28 8-43.5 12-71.5	I-Yds. 0-0 0-0 0-0	PD 1 0 1	FF 0 1 1	FR 0 2 2	TD-Int . 0 0 0	TD-FR 0 1 1	S 0 0 0	Pts. 0 6
			RA	Y'S	POS	STSEA	SON	RE	OF	RD				
Year Club 2015 Denver CAREER TOTALS	G 3 3	S 0 0	UT 2 2	A 0 0	TT 2 2	S-Yds . 0-0 0-0	I-Yds. 0-0 0-0	PD 0 0	FF 1 1	FR 0 0	TD-Int . 0 0	TD-FR 0 0	S 0 0	Pts.

RAY'S SINGLE-GAME HIGHS

(Postseason in parentheses)

Tackles — 7 vs. Atlanta, 10/9/16 (2 vs. Carolina, 2/7/16). Sacks — 3 at Cincinnati, 9/25/16 (none). Sack yards — 12 at Cincinnati, 9/25/16 (none). Forced fumbles — none (1 vs. Carolina, 2/7/16). Fumble recoveries — 1, twice, last at Jacksonville, 12/4/16 (none). Fumble return yards — 15t vs. Indianapolis, 9/18/16 (none).

RAY'S SACKS BY QUARTERBACK

	Figures in italics inclu	ıde postseason totals	
Quarterback	Sacks	Quarterback	Sacks
Andy Dalton	3.0	Teddy Bridgewater	1.0
Derek Carr	1.0	Philip Rivers	1.0
Ben Roethlisberger	1.0	Matt Ryan	1.0
Tom Brady	1.0	Connor Cook	1.0

SHANE RAY'S 2017 GAME-BY-GAME

(Victories asterisked)

2017 DE			T⊿	CKLE	S					
Date	Opponent	P/S	UT	Α	TT	S-Yds.	I-Yds.	PD	FF	FR
Aug 10	at Chicago*					DNP				
	at San Francisco*					DNP				
Aug 26	vs. Green Bay*					DNP				
Aug. 31	vs. Arizona*					DNP				

Preseason Totals



BILLY WINN

DEFENSIVE END

6-4 • 300 • 6TH YR. • BOISE STATE BORN: April 15, 1989, in Las Vegas

HIGH SCHOOL: Las Vegas (Nev.) High School

Acquired: Unrestricted Free Agent (Indianapolis), 2016

NFL YEAR: 6th • YEAR WITH BRONCOS: 2nd

NFL GAMES PLAYED/STARTED: 68/23

WINN AT A GLANCE:

- A sixth-year defensive end who saw action in 68 games (23 starts) in his first five NFL seasons with Cleveland (2012-14), Indianapolis (2015) and Denver (2016).
- Posted 111 tackles (68 solo), three sacks (19 yds.), two interceptions, five passes defensed, two forced fumbles and five fumble recoveries in his career.
- Saw action in all 16 games (2 starts) for Denver in 2016, finishing with 19 tackles (8 solo) and one fumble recovery.
- Played 12 games (3 starts) for Indianapolis in 2015, registering 14 tackles (6 solo) and two fumble recoveries before being placed on injured reserve on Dec. 21, 2015.
- Spent the first three seasons of his career and the 2015 preseason with Cleveland before being traded to Indianapolis on Sept. 11, 2015.
- Started 41-of-53 games at Boise State University, totaling 131 career tackles, 15.5 sacks, four fumble recoveries and one forced fumble.
- Joined the Broncos as an unrestricted free agent on Aug. 1, 2016.
- Selected by Cleveland in the sixth round (205th overall) of the 2012 NFL Draft.

<u>CAREER TRANSACTIONS:</u> Signed by Cleveland as a draft choice 5/11/12; Traded to Indianapolis 9/11/15; Signed by Denver 8/1/16.



2016: Winn played all 16 games (2 starts) for Denver, finishing with 19 tackles (8 solo) and one fumble recovery... Made his Broncos debut vs. Car. (9/8)... Made one tackle and recovered a fumble (4 yds.) at T.B. (10/2)... Registered four tackles (2 solo) vs. S.D. (10/30)... Started and assisted on one tackle at N.O. (11/13).

2015: Winn played 12 games (3 starts) for Indianapolis after being acquired in a trade before the start of the regular season... Spent training camp competing with the Browns... Recorded 14 tackles (11 solo) and two fumble recoveries... Matched a career-high with five tackles vs. N.O. (10/25)... Placed on injured reserve on Dec. 21.

2014: Winn saw action in 13 games (5 starts) for Cleveland, totaling a career-best 31 tackles (17 solo), one interception, one forced fumble and one blocked field goal... Blocked a 31-yard field goal vs. T.B. (11/2)... Picked off Panthers quarterback Cam Newton for his first second interception vs. Car. (12/21).

2013: Winn played 11 games (3 starts) for Cleveland, posting 30 tackles (21 solo), two sacks (13 yds.) and one forced fumble... Saw action at fullback in goal line situations... Forced a fumble that led to a touchdown vs. Chi. (12/15).

2012: Selected by the Browns in the sixth round (205th overall) of the 2012 NFL Draft, Winn started 10-of-16 games played as a rookie... Tallied 26 tackles (19 solo), one sack (6 yds.), one interception and two fumble recoveries... Made his NFL debut and earned his first start vs. Phi. (9/9)... Recorded first career fumble recovery and returned it 35 yards vs. Cin. (10/14)... Notched his first sack vs. S.D. (10/28)... Posted his first interception vs. Pit. (11/25).

COLLEGE: Winn opened 41-of-53 games at Boise State University, totaling 131 career tackles, 15.5 sacks, four fumble recoveries and one forced fumble... Tallied 33 tackles, three sacks and one fumble recovery as a senior... Posted 28 tackles and 4.5 sacks as a junior... Named a second-team All-Mountain West Conference pick as a sophomore after notching 44 tackles, six sacks and three passes defensed.

<u>PERSONAL:</u> Winn attended Las Vegas (Nev.) High School where he was named an first-team all-state choice as a senior after recording 18 sacks, three forced fumbles and two fumble recoveries... Also lettered in wrestling and track... Played in the East-West All-American Bowl following his senior season... Billy Winn was born on April 15, 1989, in Las Vegas.

9



			WI	NN'S	5 R	EGU	LAR S	SEAS	ON	RE	COF	RD			
Year	Club	G	S	UT	Α	TT	S-Yds.	I-Yds.	PD	FF	FR	TD-Int.	TD-FR	S	Pts.
2012	Cleveland	16	10	19	7	26	1-6	1-0	3	0	2	0	0	0	0
2013	Cleveland	11	3	18	3	21	2-13	0-0	0	1	0	0	0	0	0
2014	Cleveland	13	5	17	14	31	0-0	1-0	2	0	0	0	0	0	0
2015	Indianapolis	12	3	6	8	14	0-0	0-0	0	0	2	0	0	0	0
2016	Denver .	16	2	8	11	19	0-0	0-0	0	0	1	0	0	0	0
CARE	R TOTALS	68	23	68	43	111	3-19	2-0	5	2	5	0	0	0	0

WINN'S SINGLE-GAME HIGHS

(Postseason in parentheses)

 $\begin{tabular}{ll} \textbf{Tackles} & --5, four times, last vs. New Orleans, $10/25/15$. $\textbf{Sacks} & --1, three times, last at Pittsburgh, $12/29/13$. $\textbf{Sack yards} & --7 at Pittsburgh, $12/29/13$. \end{tabular}$

BILLY WINN'S 2016 GAME-BY-GAME

2016 D	ENVER (9-7)		TA	ACKLE	ES						
Date	Opponent	P/S	UT	Α	TT	S-Yds.	I-Yds.	PD	FF	FR	
Sep 8	vs. Carolina*	Р	0	0	0	0-0	0-0	0	0	0	
Sep 18	vs. Indianapolis*	Р	1	0	1	0-0	0-0	0	0	0	
Sep 25	at Cincinnati*	Р	1	0	1	0-0	0-0	0	0	0	
Oct 2	at Tampa Bay*	Р	0	1	1	0-0	0-0	0	0	1	
Oct 9	vs. Atlanta	Р	0	2	2	0-0	0-0	0	0	0	
Oct 13	at San Diego	Р	2	0	2	0-0	0-0	0	0	0	
Oct 24	vs. Houston*	Р	0	1	1	0-0	0-0	0	0	0	
Oct 30	vs. San Diego*	Р	2	2	4	0-0	0-0	0	0	0	
Nov 6	at Oakland	Р	0	0	0	0-0	0-0	0	0	0	
Nov 13	at New Orleans*	S	0	1	2	0-0	0-0	0	0	0	
Nov 27	vs. Kansas City	Р	0	1	1	0-0	0-0	0	0	0	
Dec 4	at Jacksonville*	Р	1	0	1	0-0	0-0	0	0	0	
Dec 11	at Tennessee	Р	0	0	0	0-0	0-0	0	0	0	
Dec 18	vs. New England	Р	1	1	2	0-0	0-0	0	0	0	
Dec 25	at Kansas City	Р	0	0	0	0-0	0-0	0	0	0	
Jan 1	vs. Oakland*	S	0	1	1	0-0	0-0	0	0	0	
Season	Totals	16/2	8	11	19	0-0	0-0	0	0	1	_

	/ WEER Z / IAR	OUGH MONDAI	, SEPIEMBER 10, 2	01/					
WON 2, LOST 0			* RUSHING		No.	Yds	Avg	Long	TD
09/11 W 24-21	L.A. Chargers	76,324	C. Anderson		45	199	4.4	28	1
09/17 W 42-17	Dallas	76.919	Charles		19	86	4.5	14	0
09/24	at Buffalo	,0,515	Siemian		11	33	3.0	8	1
10/01	Oakland		TEAM		75	318	4.2	28	2
10/15	N.Y. Giants		OPPONENTS		36	104	2.9	21	0
10/22	at L.A. Charger	S	* RECEIVING		No.	Yds	Avq	Long	TD
10/30	•	~	De. Thomas		11	138	12.5	29	0
	at Kansas City								
11/05	at Philadelphia		Sanders		9	88	9.8	25	2
11/12	New England		C. Anderson		4	43	10.8	16t	1
11/19	Cincinnati		Fowler		4	29	7.3	10	2
11/26	at Oakland		Green		3	55	18.3	44	1
12/03	at Miami		Derby		3	34	11.3	13	0
12/10	N.Y. Jets		Heuerman		2	35	17.5	20	0
12/14	at Indianapolis		Latimer		2	22	11.0	13	0
	-								
12/24	at Washington		Charles		1	6	6.0	6	0
12/31	Kansas City		TEAM		39	450	11.5	44	6
	Denv.	Opp.	OPPONENTS		52	430	8.3	38t	5
TOTAL FIRST DOWN	S 48	33	* INTERCEPTIONS		No.	Yds	Avg	Long	TD
							_	_	
Rushing	18	4	Talib			103 1		103t	1
Passing	26	24	C. Harris		1	23	23.0	23	0
Penalty	4	5	Roby		1	0	0.0	0	0
3rd Down: Made	/Att 17/30	6/26	TEAM		3	126	42.0	103t	1
					2		14.5		
3rd Down Pct.	56.7	23.1	OPPONENTS		_			25	0
4th Down: Made	/Att 0/0	3/7	* PUNTING	No.	Yds A	vg N	et TB	In Lg	В
4th Down Pct.	0.0	42.9	Dixon	6	273 45	.5 42	.8 0	3 53	0
POSSESSION AVG.	34:02	25:59	TEAM	6	273 45			3 53	
TOTAL NET YARDS	701	517	OPPONENTS	10	479 47			4 62	
Avg. Per Game	350.5	258.5	* PUNT RETURNS		Ret FC	Yds	Avg	Long	\mathtt{TD}
Total Plays	141	122	McKenzie		5 0	68	13.6	5 31	0
Avg. Per Play	5.0	4.2	TEAM		5 0				0
-									
NET YARDS RUSHIN		104	OPPONENTS		2 2	16			0
Avg. Per Game	159.0	52.0	* KICKOFF RETURNS		No.	Yds	Avg I	long	TD
Total Rushes	75	36	Latimer		2	61	30.5	36	0
NET YARDS PASSIN		413	TEAM		2		30.5	36	0
									-
Avg. Per Game	191.5	206.5	* FIELD GOALS	1-19	20-29			£9 50	+
Sacked/Yards L	ost 6/67	3/17	McManus	0/0) 1/1	0/	0 0/	1 0/	1
Gross Yards	450	430	TEAM	0/0	1/1	0/	0 0/	1 0/	1
Att./Completion		83/52		0/ (1
			OPPONENTS			0 /	0 0/	т т/	Τ
Completion Pct		62.7	McManus: (20G,50N)	(49N)				
Had Intercepte	d 2	3	OPP: (44B)(56G)						
PUNTS/AVERAGE	6/45.5	10/47.9							
NET PUNTING AVG.	6/42.8	10/39.1							
PENALTIES/YARDS	11/123	12/109							
FUMBLES/BALL LOS	Т 3/2	0/0							
TOUCHDOWNS	9	5							
	2	0							
Rushing									
Passing	6	5							
Returns	1	0							
* SCORE BY PERIO	DS Q1 Q2 Q3	Q4 OT PTS							
TEAM	14 21 24								
OPPONENTS	0 17 0								
* SCORING T	D-Ru-Pa-Rt K-PAT	FG S PTS							
	2 1 1 0	0 12							
	2 0 2 0	0 12							
McManus	0 0 0 0 9/9	1/ 3 0 12							
Sanders	2 0 2 0	0 12							
	1 0 1 0	0 6							
	1 1 0 0	0 6							
Talib	1 0 0 1	0 6							
TEAM	9 2 6 1 9/9	1/3066							
	5 0 5 0 5/5								
OE E OIMEIN I D		⊥/ △ U 30							
0 0 0 1									
2-Pt Conv: TM 0-	0, OPP 0-0								
2-Pt Conv: TM 0- SACKS: Miller 2,	0, OPP 0-0	, OPP 6							
SACKS: Miller 2,	0, OPP 0-0 Barrett 1, TM 3								
SACKS: Miller 2, FUM/LOST: Charle	0, OPP 0-0 Barrett 1, TM 3								
SACKS: Miller 2,	0, OPP 0-0 Barrett 1, TM 3								

DENVER BRONCOS / WEEK 2 / THROUGH MONDAY, SEPTEMBER 18, 2017

* PASSING	Att	Cmp	Yds	Cmp%	Yds/Att	TD	TD%	Int	Int%	Long	Sack/	Lost	Rating
Siemian	60	39	450	65.0	7.50	6	10.0	2	3.3	44	6/	67	106.9
TEAM	60	39	450	65.0	7.50	6	10.0	2	3.3	44	6/	67	106.9
OPPONENTS	83	52	430	62.7	5.18	5	6.0	3	3.6	38t	3/	17	80.9

			DENVER	RBRONC	OS 2017	DEFENS	SIVE STA	TISTICS	(2-0)				
				(ba	ased on	press bo	x totals)						
	PLAYER	TT	UT	AT	Sk.	Yds.	Int.	Yds.	TFL	QBH	PD	FF	FR
1	Brandon Marshall	15	11	4	0	0	0	0	1	1	0	0	0
2	Justin Simmons	12	7	5	0	0	0	0	0	1	0	0	0
3	Darian Stewart	9	8	1	0	0	0	0	2	0	0	0	0
	Adam Gotsis	9	7	2	0	0	0	0	0	0	0	0	0
5	Shaquil Barrett	8	5	3	1	7	0	0	1	2	0	0	0
6	Chris Harris Jr.	7	7	0	0	0	1	23	1	0	3	0	0
	Bradley Roby	7	5	2	0	0	1	0	0	0	3	0	0
8	Von Miller	6	6	0	2	10	0	0	2	6	1	0	0
9	Will Parks	5	5	0	0	0	0	0	0	0	0	0	0
10	Derek Wolfe	4	2	2	0	0	0	0	1	2	0	0	0
11	Domata Peko Sr.	3	3	0	0	0	0	0	0	0	0	0	0
	Todd Davis	3	1	2	0	0	0	0	1	0	0	0	0
	Shelby Harris	3	0	3	0	0	0	0	0	1	0	0	0
14	Aqib Talib	2	2	0	0	0	1	103	0	0	3	0	0
	Corey Nelson	2	2	0	0	0	0	0	0	0	0	0	0
16	Kasim Edebali	1	0	1	0	0	0	0	0	0	0	0	0
	Tyrique Jarrett	1	0	1	0	0	0	0	0	0	0	0	0
	TOTALS	97	71	26	3	17	3	126	9	13	10	0	0

		(SPECIAL	TEAMS S	STATIST	ICS (bas	ed on pre	ess box t	otals)
	PLAYER	TT	UT	AT	FF	FR	BK	ВР	TD
1	Cody Latimer	1	1	0	0	1	0	0	0
	Casey Kreiter	1	1	0	0	0	0	0	0
3	Shelby Harris	0	0	0	0	0	1	0	0
	TOTALS	2	2	0	0	1	1	0	0

MIS. TACKLES: Leary 2, Derby 1, Watson 1
MIS. FUMBLE RECOVERIES: None
MIS. FORCED FUMBLES: None
TWO-POINT CONVERSION STOPS: None

DEFENSIVE TOUCHDOWNS: Talib (103-yd. INT ret. vs. Dal, 9/17)

BLOCKED PUNTS: None

BLOCKED KICKS: S. Harris (BFG vs. LAC, 9/11/17)

						В	RONCOS	2017 G/	AME-BY-	GAME PA	RTICIPA	TION											
				_	-		_			_	_				_	_							
	<u>1</u>	vs. Dal. (9/17)	24)	vs. Oak. (10/1)	vs. NYG (10/15)	at LAC (10/22)	at K.C. (10/30)	(2)	vs. N.E. (11/12)	vs. Gin. (11/19)	at Oak. (11/26)	(3)	vs. NYJ (12/10)	at Ind. (12/14)	at Was. (12/24)	vs. K.C. (12/31)							
	(6)	6	%	<u>.</u>	G (1	<u>1</u>	Ε	Ε	Ξ.	Ξ.	Ξ	Ë	Ë	(12	Ë	Ξ.							
	vs. LAC (9/11)	Dal	at Buf. (9/24)	Oal	ž	LAC	S	at Phi. (11/5)	Z.	:5	0ak	at Mia. (12/3)	ž	펼	Was	×.					<u> </u>		_
	vs.		at	vs.	vs.	at	at	at	vs.	vs.	at	at	vs.	at	at	vs.	4	-	S	-	DNP	-	INA
Anderson, C.J.	RB	RB															2	-	2	-			0
Anderson, Zaire	Р	Р															2	•	0	-	0		0
Barbre, Allen Barrett, Shaquil	P SLB	P SLB															2	_	2	-	0		0
Bolles, Garett	LT	LT															2	•	2	-	0		0
Booker, Devontae	INA	INA															0	-	0	-	0		2
Carter, Jamal	P	P															2	-	0	-			0
Charles, Jamaal	Р	Р															2	-	0	-	0	-	0
Crick, Jared	INA	IR															0	-	0	-	0	-	1
Davis, Todd	ILB	ILB															2	-	2	-	_		0
Derby, A.J.	P	P															2	-	0	-			0
Dixon, Riley	P	Р															2	-	0	-	_		0
Doss, Lorenzo	INA P	P															1		0	-			1
Edebali, Kasim Fowler III, Bennie	P P	P WR															2	•	1	-	0		0
Garcia. Max	LG	LG															2	-	2	-	0		0
Gotsis, Adam	P	DE															2	-	1	-	_		0
Green, Virgil	TE	TE															2	-	2	-	0		0
Harris Jr., Chris	RCB	RCB															2	-	2	-	0	-	0
Harris, Shelby	DE	Р															2	•	1	-	0	•	0
Henderson, De'Angelo	Р	Р															2	-	0	-			0
Heuerman, Jeff	Р	Р															2	-	0	-	_		0
Janovich, Andy	FB	P															2	<u> </u>	1	-			0
Jarrett, Tyrique Kerr, Zach	P INA	NWT INA															0	•	0	-	-		0
Kreiter, Casey	INA P	P															2	-	0	-	0		0
Langley, Brendan	P	INA															1		0	-	0		1
Latimer, Cody	P	Р															2	-	0	-	0		0
Leary, Ron	RG	RG															2	-	2	-	0	-	0
Lynch, Paxton	INA	INA															0	-	0	-	0	-	2
Marshall, Brandon	ILB	ILB															2	-	2	-	0		0
McGovern, Connor	P	P															2	-	0	-			0
McKenzie, Isaiah	P	Р															2	<u> </u>	0	<u> </u>	0		0
McManus, Brandon Miller, Von	P	P WLB															2	-	2	-			0
Nelson, Corey	WLB P	WLB															2	-	0	-			0
Osweiler, Brock	DNP	DNP															0	-	0	-			0
Paradis, Matt	C	C															2	-	2	-			0
Parks, Will	P	P															2	-	0	-			0
Peko Sr., Domata	NT	NT															2	-	2	-	0		0
Peko, Kyle	PS	Р															1	-	0	-	0		0
Roby, Bradley	Р	Р															2	•	0	-			0
Rubin, Ahtyba	NWT	INA															0	-	0	-			1
Sanders, Emmanuel	WR	WR															2	•		-	_		0
Siemian, Trevor Simmons, Justin	QB SS	QB SS															2		2	-			0
Stephenson, Donald	P	P															2	•	0	-			0
Stewart, Darian	FS	FS															2	-	2	-			0
Talib, Aqib	LCB	LCB															2	-	2				0
Taylor, Jordan	INA	INA															0	-	0	-			2
Thomas, Demaryius	WR	WR															2	-	2	-	0		0
Turner, Billy	INA	INA															0	-	0	-	0		2
Walker, DeMarcus	P	P															2	-	0	-	0		0
Watson, Menelik	RT	RT															2	-	2	-	0		0
Wolfe, Derek	DE	DE	VEV. IF	2_injurad	rocorus:	INA inco	tivo: DA II	D_did not	nlav. M	MT-not	ith toom:	DC nros	tion oa	nd. Cile	cuenand	nd	2	•	2	•	0	-	0
			NET: II	1 -111JUTEO	ieselve;	INA-IIId0	LIVE, DN	r •uiu II01	μια y ; Ν	NT- not w	ıııı team;	ro-prac	nice squ	au, ასპ-	suspend	tu							

				201	7 GAME-BY	-GAME STAF	RTERS				
OFFENSE											
GAME	WR	LT	LG	C	RG	RT	TE	WR	QB	RB	FB (Other)
vs. LAC (9/11)	Thomas	Bolles	Garcia	Paradis	Leary	Watson	Green	Sanders	Siemian	C. Anderson	Janovich
vs. Dal (9/17)	Thomas	Bolles	Garcia	Paradis	Leary	Watson	Green	Sanders	Siemian	C. Anderson	Fowler III (WR)
at Buf. (9/24)											
vs. Oak. (10/1)											
rs. NYG (10/15)											
at LAC (10/22)											
at K.C. (10/30)											
nt Phi. (11/5)											
vs. N.E. (11/12)											
vs. Cin. (11/19)											
at Oak. (11/26)											
at Mia. (12/3)											
rs. NYJ (12/10)											
t Ind. (12/14)											
at Was. (12/24)											
vs. K.C. (12/31)											
DEFENSE											
GAME	LE	NT	DE	SLB	WLB	ILB	ILB	LCB	RCB	SS	FS
/s. LAC (9/11)	Wolfe	Peko Sr.	S. Harris	Barrett	Miller	Marshall	Davis	Talib	C. Harris Jr.	Simmons	Stewart
rs. Dal (9/17)	Wolfe	Peko Sr.	Gotsis	Barrett	Miller	Marshall	Davis	Talib	C. Harris Jr.	Simmons	Stewart
nt Buf. (9/24)											
rs. Oak. (10/1)											
rs. NYG (10/15)											
t LAC (10/22)											
t K.C. (10/30)											
it Phi. (11/5)											
s. N.E. (11/12)											
s. Cin. (11/19)											
it Oak. (11/26)											
nt Mia. (12/3)											
/s. NYJ (12/10)											
at Ind. (12/14)											
t Was. (12/24)											

				1111			COUNTS					
					Quarterb	acks						
Name	Pos	G	GS	OffPI	OffPI/G	OffPI%	DefPl	DefPI/G	DefPl%	SpTmPl	SpTmPI/G	SpTmPl%
Trevor Siemian	QB	2	2	146	73.0	100.0	0	0.0	0.0	0	0.0	0.0
Running Backs												
Name	Pos	G	GS	OffPI	OffPI/G	OffPI%	DefPl	DefPI/G	DefPI%	SpTmPl	SpTmPI/G	SpTmPl%
C.J. Anderson	RB	2	2	104	52.0	71.2	0	0.0	0.0	. 0	0.0	0.0
Jamaal Charles	RB	2	0	41	20.5	28.1	0	0.0	0.0	0	0.0	0.0
Andy Janovich	RB	2	1	24	12.0	16.4	0	0.0	0.0	32	16.0	57.1
De'Angelo Henderson	RB	2	0	0	0.0	0.0	0	0.0	0.0	26	13.0	46.4
	_				Receive			- 4-1/-	- 4-1-1		1/2	
Name	Pos	G	GS	OffPI	OffPI/G	OffPI%	DefPl	DefPI/G	DefPI%	•	SpTmPI/G	•
Demaryius Thomas	WR	2	2	128	64.0	87.7	0	0.0	0.0	0	0.0	0.0
Emmanuel Sanders	WR	2 2	2 2	122	61.0	83.6	0	0.0	0.0	0	0.0	0.0
Virgil Green Bennie Fowler	TE WR	2	1	91 61	45.5 30.5	62.3 41.8	0	0.0 0.0	0.0	25 19	12.5 9.5	44.6 33.9
A.J. Derby	TE	2	0	58	29.0	39.7	0	0.0	0.0	5	2.5	33.9 8.9
Jeff Heuerman	TE	2	0	40	20.0	27.4	0	0.0	0.0	10	5.0	17.9
Isaiah McKenzie	WR	2	0	30	15.0	20.5	0	0.0	0.0	14	7.0	25.0
Cody Latimer	WR	2	0	26	13.0	17.8	0	0.0	0.0	33	16.5	58.9
cody Edillici	VVIC		0		Offensive Li		0	0.0	0.0	33	10.5	30.3
Name	Pos	G	GS	OffPl	OffPI/G	OffPI%	DefPl	DefPI/G	DefPl%	SpTmPl	SpTmPI/G	SpTmPl%
Menelik Watson	T	2	2	146	73.0	100.0	0	0.0	0.0	13	6.5	23.2
Matt Paradis	c C	2	2	146	73.0	100.0	0	0.0	0.0	11	5.5	19.6
Garett Bolles	T	2	2	127	63.5	87.0	0	0.0	0.0	10	5.0	17.9
Ronald Leary	G	2	2	108	54.0	74.0	0	0.0	0.0	2	1.0	3.6
Allen Barbre	G	2	0	89	44.5	61.0	0	0.0	0.0	13	6.5	23.2
Max Garcia	G	2	2	74	37.0	50.7	0	0.0	0.0	13	6.5	23.2
Connor McGovern	G	2	0	38	19.0	26.0	0	0.0	0.0	0	0.0	0.0
Donald Stephenson	Т	2	0	7	3.5	4.8	0	0.0	0.0	3	1.5	5.4
Casey Kreiter	С	2	0	0	0.0	0.0	0	0.0	0.0	20	10.0	35.7
	_				Defensive Li		- 4-1	- 4-1/-	- 4-1-4			
Name	Pos	G	GS	OffPI	OffPI/G	OffPI%	DefPl	DefPI/G	DefPI%	-	SpTmPI/G	•
Derek Wolfe	DE	2	2	0	0.0	0.0	95	47.5	73.1	8	4.0	14.3
Adam Gotsis	DE	2	1	0	0.0	0.0	75	37.5	57.7	8	4.0	14.3
Shelby Harris	DE	2	1	0	0.0	0.0	66	33.0	50.8	8	4.0	14.3
Domata Peko	NT DE	2	2 0	0	0.0 0.0	0.0	46	23.0	35.4	17 0	8.5 0.0	30.4
DeMarcus Walker						0.0	15 7	7.5	11.5			0.0
Kyle Peko	NT NT	1 1	0	0	0.0 0.0	0.0		7.0 3.0	9.9 5.1	1	1.0	3.3
Tyrique Jarrett	INT		^							^		
Name		1	0	U		0.0	3	3.0	5.1	0	0.0	0.0
name	Pos				Lineback	ers						
	Pos LB	G 2	GS	OffPI		ers OffPl%	DefPl	DefPI/G	DefPl%	SpTmPl	SpTmPI/G	SpTmPl%
Shaquil Barrett Von Miller	Pos LB LB	G 2	GS 2	OffPI	Company Control Contro	OffPI% 0.0	DefPl 116	DefPI/G 58.0	DefPl% 89.2		SpTmPl/G 5.0	SpTmPl% 17.9
Shaquil Barrett Von Miller	LB	G	GS	OffPI 0	Lineback OffPI/G	ers OffPl%	DefPl	DefPI/G	DefPl%	SpTmPl	SpTmPI/G	SpTmPl%
Shaquil Barrett Von Miller Brandon Marshall	LB LB	G 2 2	GS 2 2	OffPI 0 0	OffPI/G 0.0 0.0	OffPI% 0.0 0.0	DefPl 116 110	DefPI/G 58.0 55.0	DefPl% 89.2 84.6	SpTmPl 10 4	SpTmPI/G 5.0 2.0	SpTmPl% 17.9 7.1
Shaquil Barrett Von Miller Brandon Marshall Todd Davis	LB LB LB	G 2 2 2	GS 2 2 2	OffPI 0 0 0	Construction Lineback OffPI/G 0.0 0.0 0.0	OffPI% 0.0 0.0 0.0	DefPl 116 110 107	DefPI/G 58.0 55.0 53.5	DefPl% 89.2 84.6 82.3	SpTmPl 10 4 2	SpTmPl/G 5.0 2.0 1.0	SpTmPl% 17.9 7.1 3.6
Shaquil Barrett Von Miller Brandon Marshall Todd Davis Kasim Edebali	LB LB LB LB	G 2 2 2 2	GS 2 2 2 2	OffPI 0 0 0 0 0	Lineback OffPI/G 0.0 0.0 0.0 0.0	OffPI% 0.0 0.0 0.0 0.0 0.0	DefPI 116 110 107 35	DefPI/G 58.0 55.0 53.5 17.5	DefPl% 89.2 84.6 82.3 26.9	SpTmPl 10 4 2 3	SpTmPI/G 5.0 2.0 1.0 1.5	SpTmPl% 17.9 7.1 3.6 5.4
Shaquil Barrett Von Miller Brandon Marshall Todd Davis Kasim Edebali	LB LB LB LB LB	G 2 2 2 2 2	GS 2 2 2 2 0	OffPI 0 0 0 0 0 0 0 0 0	Uneback OffPI/G 0.0 0.0 0.0 0.0 0.0	OffPI% 0.0 0.0 0.0 0.0 0.0 0.0	DefPl 116 110 107 35 24	DefPI/G 58.0 55.0 53.5 17.5 12.0	DefPl% 89.2 84.6 82.3 26.9 18.5	\$pTmPl 10 4 2 3 15	SpTmPl/G 5.0 2.0 1.0 1.5 7.5	SpTmPl% 17.9 7.1 3.6 5.4 26.8
Shaquil Barrett Von Miller Brandon Marshall Todd Davis Kasim Edebali Corey Nelson	LB LB LB LB LB	G 2 2 2 2 2 2 2	GS 2 2 2 2 0 0 0	OffPI 0 0 0 0 0 0 0 0 0 0 0 0 0 0 0 0 0 0 0	Uneback OffPI/G 0.0 0.0 0.0 0.0 0.0 0.0	OffPI% 0.0 0.0 0.0 0.0 0.0 0.0 0.0 0	DefPl 116 110 107 35 24 23	DefPI/G 58.0 55.0 53.5 17.5 12.0 11.5	DefPl% 89.2 84.6 82.3 26.9 18.5 17.7	\$pTmPI 10 4 2 3 15 41	\$pTmPl/G 5.0 2.0 1.0 1.5 7.5 20.5	\$pTmPl% 17.9 7.1 3.6 5.4 26.8 73.2
Shaquil Barrett Von Miller Brandon Marshall Todd Davis Kasim Edebali Corey Nelson Zaire Anderson	LB LB LB LB LB LB LP LB LB LB LB	G 2 2 2 2 2 2 2	GS 2 2 2 2 0 0 0	OffPI 0 0 0 0 0 0 0 0 0 0 0 0 0 0 0 0 0 0 0	Lineback OffPI/G 0.0 0.0 0.0 0.0 0.0 0.0 0.0 0.0 0.0	OffPI% 0.0 0.0 0.0 0.0 0.0 0.0 0.0 0	DefPl 116 110 107 35 24 23	DefPI/G 58.0 55.0 53.5 17.5 12.0 11.5	DefPl% 89.2 84.6 82.3 26.9 18.5 17.7	\$pTmPI 10 4 2 3 15 41 33	\$pTmPl/G 5.0 2.0 1.0 1.5 7.5 20.5	5pTmPl% 17.9 7.1 3.6 5.4 26.8 73.2 58.9
Shaquil Barrett Von Miller Brandon Marshall Todd Davis Kasim Edebali Corey Nelson Zaire Anderson	LB LB LB LB LB LB	G 2 2 2 2 2 2 2 2 G G 2	GS 2 2 2 2 0 0 0 0 GS 2	OffPI 0 0 0 0 0 0 0 0 0 0 0 0 0 0 0 0 0 0 0	Lineback OffPI/G	OffPI% 0.0 0.0 0.0 0.0 0.0 0.0 0.0 Backs	DefPI 116 110 107 35 24 23 0	DefPI/G 58.0 55.0 53.5 17.5 12.0 11.5 0.0	DefPI% 89.2 84.6 82.3 26.9 18.5 17.7 0.0	\$pTmPI 10 4 2 3 15 41 33	\$pTmPI/G 5.0 2.0 1.0 1.5 7.5 20.5 16.5	\$pTmPl% 17.9 7.1 3.6 5.4 26.8 73.2 58.9 \$\$\$\$
Shaquil Barrett Von Miller Brandon Marshall Todd Davis Kasim Edebali Corey Nelson Zaire Anderson Name Justin Simmons	LB LB LB LB LB LB S CB	G 2 2 2 2 2 2 2 2 2 2 2 2 2 2 2 2 2 2 2	GS 2 2 2 0 0 0 0 GS 2 2 2	OffPI 0 0 0 0 0 0 0 0 0 0 0 0 0 0 0 0 0 0 0	Lineback	OffPI% 0.0 0.0 0.0 0.0 0.0 0.0 0.0 0	DefPI 116 110 107 35 24 23 0 DefPI 129 128	DefPI/G 58.0 55.0 53.5 17.5 12.0 11.5 0.0	DefPl% 89.2 84.6 82.3 26.9 18.5 17.7 0.0 DefPl% 99.2 98.5	\$pTmPI 10 4 2 3 15 41 33 \$pTmPI	\$pTmPl/G 5.0 2.0 1.0 1.5 7.5 20.5 16.5 \$pTmPl/G 12.0 4.0	\$pTmPl% 17.9 7.1 3.6 5.4 26.8 73.2 58.9 \$\$spTmPl% 42.9 14.3
Shaquil Barrett Von Miller Brandon Marshall Todd Davis Kasim Edebali Corey Nelson Zaire Anderson Name Justin Simmons Aqib Talib Chris Harris Jr.	LB LB LB LB LB LB CB CCB	G 2 2 2 2 2 2 2 2 2 2 2 2 2 2 2 2 2 2 2	GS 2 2 2 0 0 0 0 GS 2 2 2 2 2	OffPI 0 0 0 0 0 0 0 0 0 0 0 0 0 0 0 0 0 0 0	Lineback	OffPI% 0.0 0.0 0.0 0.0 0.0 0.0 0.0 0	DefPI 116 110 107 35 24 23 0 DefPI 129 128 125	DefPI/G 58.0 55.0 53.5 17.5 12.0 11.5 0.0 DefPI/G 64.5	DefPl% 89.2 84.6 82.3 26.9 18.5 17.7 0.0 DefPl% 99.2 98.5 96.2	\$pTmPl 10 4 2 3 15 41 33 \$ 5pTmPl 24 8 1	SpTmPl/G 5.0 2.0 1.0 1.5 7.5 20.5 16.5 SpTmPl/G 12.0 4.0 0.5	\$pTmPl% 17.9 7.1 3.6 5.4 26.8 73.2 58.9 \$pTmPl% 42.9 14.3 1.8
Shaquil Barrett Von Miller Brandon Marshall Todd Davis Kasim Edebali Corey Nelson Zaire Anderson Name Justin Simmons Aqib Talib Chris Harris Jr. Darian Stewart	LB LB LB LB LB LB CB CS S CB CB S	G 2 2 2 2 2 2 2 2 2 2 2 2 2 2 2 2 2 2 2	GS 2 2 2 0 0 0 0 GS 2 2 2 1 1	OffPI 0 0 0 0 0 0 0 0 0 0 0 0 0 0 0 0 0 0 0	Lineback OffPI/G	OffPI% 0.0 0.0 0.0 0.0 0.0 0.0 0.0 0	DefPI 116 1107 35 24 23 0 DefPI 129 128 125 110	DefPI/G 58.0 55.0 53.5 17.5 12.0 11.5 0.0 DefPI/G 64.5 64.0 62.5 55.0	DefPl% 89.2 84.6 82.3 26.9 18.5 17.7 0.0 DefPl% 99.2 98.5 96.2 84.6	\$pTmPl 10 4 2 3 15 41 33 \$pTmPl 24 8	SpTmPl/G 5.0 2.0 1.0 1.5 7.5 20.5 16.5 SpTmPl/G 4.0 0.5 2.0	\$pTmPl% 17.9 7.1 3.6 5.4 26.8 73.2 58.9 \$pTmPl% 42.9 14.3 1.8 7.1
Shaquil Barrett Von Miller Brandon Marshall Todd Davis Kasim Edebali Corey Nelson Zaire Anderson Name Justin Simmons Aqib Talib Chris Harris Jr. Darian Stewart Bradley Roby	LB LB LB LB LB CB CCB CCB	G 2 2 2 2 2 2 2 2 2 2 2 2 2 2 2 2 2 2 2	GS 2 2 2 0 0 0 0 GS 2 2 2 1 1 1	OffPI 0 0 0 0 0 0 0 0 0 0 0 0 0 0 0 0 0 0 0	Lineback OffPI/G	OffPI% 0.0 0.0 0.0 0.0 0.0 0.0 0.0 0.0 0.0 0	DefPI 116 110 107 35 24 23 0 DefPI 129 128 125 110	DefPI/G 58.0 55.0 53.5 17.5 12.0 11.5 0.0 DefPI/G 64.5 64.0 62.5 55.0 51.0	DefPl% 89.2 84.6 82.3 26.9 18.5 17.7 0.0 DefPl% 99.2 98.5 96.2 84.6 78.5	\$pTmPl 10 4 2 3 15 41 33 \$ 5pTmPl 24 8 1 4 24	SpTmPl/G 5.0 2.0 1.0 1.5 7.5 20.5 16.5 SpTmPl/G 4.0 0.5 2.0 12.0	\$pTmPl% 17.9 7.1 3.6 5.4 26.8 73.2 58.9 \$pTmPl% 42.9 14.3 1.8 7.1 42.9
Shaquil Barrett Von Miller Brandon Marshall Todd Davis Kasim Edebali Corey Nelson Zaire Anderson Name Justin Simmons Aqib Talib Chris Harris Jr. Darian Stewart Bradley Roby Will Parks	LB LB LB LB LB CB CCB CCB CCB CCB CCB CC	G 2 2 2 2 2 2 2 2 2 2 2 2 2 2 2 2 2 2 2	GS 2 2 2 0 0 0 0 GS 2 2 2 1 1 0 0 0 0 0 0 0 0 0 0 0 0 0 0 0	OffPI 0 0 0 0 0 0 0 0 0 0 0 0 0 0 0 0 0 0 0	Lineback OffPI/G	OffPI% 0.0 0.0 0.0 0.0 0.0 0.0 0.0 0.0 0.0 0	DefPI 116 1107 35 24 23 0 DefPI 129 128 125 110 102 96	DefPI/G 58.0 55.0 53.5 17.5 12.0 11.5 0.0 DefPI/G 64.5 64.0 62.5 55.0 51.0 48.0	DefPl% 89.2 84.6 82.3 26.9 18.5 17.7 0.0 DefPl% 99.2 98.5 96.2 84.6 78.5 73.8	\$pTmPl 10 4 2 3 15 41 33 \$pTmPl 24 8 1 4 24 40	SpTmPl/G 5.0 2.0 1.0 1.5 7.5 20.5 16.5 SpTmPl/G 4.0 0.5 2.0 12.0 20.0	SpTmPl% 17.9 7.1 3.6 5.4 26.8 73.2 58.9 SpTmPl% 42.9 14.3 1.8 7.1 42.9 71.4
Shaquil Barrett Von Miller Brandon Marshall Todd Davis Kasim Edebali Corey Nelson Zaire Anderson Name Justin Simmons Aqib Talib Chris Harris Jr. Darian Stewart Bradley Roby Will Parks Jamal Carter	LB LB LB LB LB CB CCB CCB CCB CCB CCB CC	G 2 2 2 2 2 2 2 2 2 2 2 2 2 2 2 2 2 2 2	GS 2 2 2 0 0 0 0 GS 2 2 2 1 1 0 0 0 0	OffPI 0 0 0 0 0 0 0 0 0 0 0 0 0 0 0 0 0 0 0	Lineback OffPI/G	OffPI% 0.0 0.0 0.0 0.0 0.0 0.0 0.0 0.0 0.0 0	DefPI 116 110 107 35 24 23 0 DefPI 129 128 125 110 102 96 13	DefPI/G 58.0 55.0 53.5 17.5 12.0 11.5 0.0 DefPI/G 64.5 64.0 62.5 55.0 51.0 48.0 6.5	DefPl% 89.2 84.6 82.3 26.9 18.5 17.7 0.0 DefPl% 99.2 98.5 96.2 84.6 78.5 73.8 10.0	\$pTmPl 10 4 2 3 15 41 33 \$pTmPl 24 8 1 4 24 40 39	SpTmPl/G 5.0 2.0 1.0 1.5 7.5 20.5 16.5 SpTmPl/G 4.0 0.5 2.0 12.0 20.0 19.5	SpTmPl% 17.9 7.1 3.6 5.4 26.8 73.2 58.9 SpTmPl% 42.9 14.3 1.8 7.1 42.9 71.4 69.6
Shaquil Barrett Von Miller Brandon Marshall Todd Davis Kasim Edebali Corey Nelson Zaire Anderson Name Justin Simmons Aqib Talib Chris Harris Jr. Darian Stewart Bradley Roby Will Parks Jamal Carter Lorenzo Doss	LB LB LB LB LB CB CCB CCB CCB CCB CCB CC	G 2 2 2 2 2 2 2 2 2 2 2 2 1	GS 2 2 2 0 0 0 0 GS 2 2 2 1 1 0 0 0 0 0 0	OffPI 0 0 0 0 0 0 0 0 0 0 0 0 0 0 0 0 0 0 0	Lineback OffPI/G	OffPI% 0.0 0.0 0.0 0.0 0.0 0.0 0.0 0.0 0.0 0	DefPI 116 1107 35 24 23 0 DefPI 129 128 125 110 102 96 13 5	DefPI/G 58.0 55.0 53.5 17.5 12.0 11.5 0.0 DefPI/G 64.5 64.0 62.5 55.0 51.0 48.0 6.5 5.0	DefPl% 89.2 84.6 82.3 26.9 18.5 17.7 0.0 DefPl% 99.2 98.5 96.2 84.6 78.5 73.8 10.0 7.0	\$pTmPl 10 4 2 3 15 41 33 \$pTmPl 24 8 1 4 24 40 39 19	SpTmPl/G 5.0 2.0 1.0 1.5 7.5 20.5 16.5 SpTmPl/G 4.0 0.5 2.0 12.0 20.0 19.5 19.0	\$pTmPl% 17.9 7.1 3.6 5.4 26.8 73.2 58.9 \$pTmPl% 42.9 14.3 1.8 7.1 42.9 71.4 69.6 63.3
Shaquil Barrett Von Miller Brandon Marshall Todd Davis Kasim Edebali Corey Nelson Zaire Anderson Name Justin Simmons Aqib Talib Chris Harris Jr. Darian Stewart Bradley Roby Will Parks Jamal Carter Lorenzo Doss	LB LB LB LB LB CB CCB CCB CCB CCB CCB CC	G 2 2 2 2 2 2 2 2 2 2 2 2 2 2 2 2 2 2 2	GS 2 2 2 0 0 0 0 GS 2 2 2 1 1 0 0 0 0	OffPI 0 0 0 0 0 0 0 0 0 0 0 0 0 0 0 0 0 0 0	Lineback OffPI/G	OffPI% 0.0 0.0 0.0 0.0 0.0 0.0 0.0 0.0 0.0 0	DefPI 116 110 107 35 24 23 0 DefPI 129 128 125 110 102 96 13	DefPI/G 58.0 55.0 53.5 17.5 12.0 11.5 0.0 DefPI/G 64.5 64.0 62.5 55.0 51.0 48.0 6.5	DefPl% 89.2 84.6 82.3 26.9 18.5 17.7 0.0 DefPl% 99.2 98.5 96.2 84.6 78.5 73.8 10.0	\$pTmPl 10 4 2 3 15 41 33 \$pTmPl 24 8 1 4 24 40 39	SpTmPl/G 5.0 2.0 1.0 1.5 7.5 20.5 16.5 SpTmPl/G 4.0 0.5 2.0 12.0 20.0 19.5	5pTmPl% 17.9 7.1 3.6 5.4 26.8 73.2 58.9
Shaquil Barrett Von Miller Brandon Marshall Todd Davis Kasim Edebali Corey Nelson Zaire Anderson Name Justin Simmons Aqib Talib Chris Harris Jr. Darian Stewart Bradley Roby Will Parks Jamal Carter Lorenzo Doss Brendan Langley	LB LB LB LB LB CB S CB CB S CB CCB S CB CB CB	G 2 2 2 2 2 2 2 2 2 2 2 2 1 1	GS 2 2 2 0 0 0 0 GS 2 2 2 1 1 0 0 0 0 0 0 0 0	OffPI 0 0 0 0 0 0 0 0 0 0 0 0 0 0 0 0 0 0 0	Lineback OffPI/G	OffPI% 0.0 0.0 0.0 0.0 0.0 0.0 0.0 0.0 0.0 0	DefPI 116 110 107 35 24 23 0 DefPI 129 128 125 110 102 96 13 5 0	DefPI/G 58.0 55.0 53.5 17.5 12.0 11.5 0.0 DefPI/G 64.5 64.0 62.5 55.0 51.0 48.0 6.5 5.0 0.0	DefPl% 89.2 84.6 82.3 26.9 18.5 17.7 0.0 DefPl% 99.2 98.5 96.2 84.6 78.5 73.8 10.0 7.0 0.0	\$pTmPl 10 4 2 3 15 41 33 \$pTmPl 24 8 1 4 24 40 39 19 14	SpTmPl/G 5.0 2.0 1.0 1.5 7.5 20.5 16.5 SpTmPl/G 4.0 0.5 2.0 12.0 20.0 19.5 19.0 14.0	\$pTmPl% 17.9 7.1 3.6 5.4 26.8 73.2 58.9 \$pTmPl% 42.9 14.3 1.8 7.1 42.9 71.4 69.6 63.3 53.8
Shaquil Barrett Von Miller Brandon Marshall Todd Davis Kasim Edebali Corey Nelson Zaire Anderson Name Justin Simmons Aqib Talib Chris Harris Jr. Darian Stewart Bradley Roby Will Parks Jamal Carter Lorenzo Doss Brendan Langley Name	LB LB LB LB LB LB CB CCB CCB CCB CCB CCB	G 2 2 2 2 2 2 2 2 2 2 2 1 1 1 G	GS 2 2 2 0 0 0 0 GS 2 2 2 1 1 0 0 0 0 0 GS GS	OffPI 0 0 0 0 0 0 0 0 0 0 0 0 0 0 0 0 0 0 0	Lineback	OffPI% OffPI% OOO OOO OOO OOO OOO OOO OOO	DefPI 116 110 107 35 24 23 0 DefPI 129 128 125 110 102 96 13 5 0 DefPI	DefPI/G 58.0 55.0 53.5 17.5 12.0 11.5 0.0 DefPI/G 64.5 64.0 62.5 55.0 48.0 6.5 5.0 0.0 DefPI/G	DefPI% 89.2 84.6 82.3 26.9 18.5 17.7 0.0 DefPI% 99.2 98.5 96.2 84.6 78.5 73.8 10.0 7.0 0.0 DefPI%	\$pTmPI 10 4 2 3 15 41 33 \$pTmPI 24 8 1 4 24 40 39 19 14 \$spTmPI	SpTmPl/G 5.0 2.0 1.0 1.5 7.5 20.5 16.5 SpTmPl/G 4.0 0.5 2.0 12.0 20.0 19.5 19.0 14.0 SpTmPl/G	SpTmPl% 17.9 7.1 3.6 5.4 26.8 73.2 58.9 SpTmPl% 42.9 71.4 69.6 63.3 53.8 SpTmPl%
Von Miller Brandon Marshall Todd Davis Kasim Edebali Corey Nelson	LB LB LB LB LB CB S CB CB S CB CCB S CB CB CB	G 2 2 2 2 2 2 2 2 2 2 2 2 1 1	GS 2 2 2 0 0 0 0 GS 2 2 2 1 1 0 0 0 0 0 0 0 0	OffPI 0 0 0 0 0 0 0 0 0 0 0 0 0 0 0 0 0 0 0	Lineback OffPI/G	OffPI% 0.0 0.0 0.0 0.0 0.0 0.0 0.0 0.0 0.0 0	DefPI 116 110 107 35 24 23 0 DefPI 129 128 125 110 102 96 13 5 0	DefPI/G 58.0 55.0 53.5 17.5 12.0 11.5 0.0 DefPI/G 64.5 64.0 62.5 55.0 51.0 48.0 6.5 5.0 0.0	DefPl% 89.2 84.6 82.3 26.9 18.5 17.7 0.0 DefPl% 99.2 98.5 96.2 84.6 78.5 73.8 10.0 7.0 0.0	\$pTmPl 10 4 2 3 15 41 33 \$pTmPl 24 8 1 4 24 40 39 19 14	SpTmPl/G 5.0 2.0 1.0 1.5 7.5 20.5 16.5 SpTmPl/G 4.0 0.5 2.0 12.0 20.0 19.5 19.0 14.0	\$pTmPl% 17.9 7.1 3.6 5.4 26.8 73.2 58.9 \$pTmPl% 42.9 14.3 1.8 7.1 42.9 71.4 69.6 63.3 53.8

			0	PPONEN	ITS 201	7 SEAS(ON GAMI	E-BY-GA	ME STA	TISTICS	}						
	9/11)	9/17)		0/1)	15)	0/22)	<u>(</u>	(C	1/12)	1/19)	(56)	2/3)	=	=	2/24)	31)	
	vs. Chargers (9/11)	vs. Cowboys (9/17)	9/24)	vs. Raiders (10/1)	vs. Giants (10/15)	at Chargers (10/22)	at Chiefs (10/30)	at Eagles (11/5)	vs. Patriots (11/12)	vs. Bengals (11/19)	at Raiders (11/26)	at Dolphins (12/3)	vs. Jets (12/10)	at Colts (12/14)	at Redskins (12/24)	vs. Chiefs (12/31)	
	. Char	. Cow	at Bills (9/24)	s. Raid	s. Gian	Charg	Chiefs	Eagle	s. Patri	. Benç	Raide	Dolph	. Jets	Colts	Reds	. Chie	TOTALS
First Downs			at	SS.	SS			at	S	S	at	æ	SS	Æ	æ	88	
Total Rushing	17 3	16 1															33 4 24
Passing Penalty	12 2	12 3															24
Third-Down Efficiency		<u> </u>															5
Converted Attempts	3 12	3 14															6
Efficiency		21.0%															6 26 23.1%
Fourth-Down Efficiency Converted	1	2															
Attempts	2	5															3 7 43.0%
Efficiency Total Offense	50.0%	40.0%															43.0%
Net Yards	249	268															517
Plays Avg./play	56 4.4	66 4.1															122 4.2
Rushing																	
Net Yards Attempts	64 22	40 14															104 36
Avg./rush	2.9	2.9															36 2.9
TFL - yds. Passing	2-4	1-5															3-9
Net Yards	185	228															413
Sacks Yds. Lost	1 7	2 10															413 3 17 430
Gross Yds.	192	238															430
Attempts Compl.	33 22	50 30															<u>83</u>
Pct.	66.7%	60.0%															66.4%
int. Avg./play	1 5.4	2 4.4															83 52 66.4% 3 4.9
Kickoffs	3.4	4.4															
No. In End Zone-TB	4 4-3	4 4-3															8 8-6
Punts																	
No. Yards	5 230	5 249															10 479
Avg.	46.0	49.8															47.9
Net Avg. Had Blocked	36.4 0	49.8 0															43.1
Kicks, Had Blocked	0	0															0
Field Goals-PATs Punt Returns	1-0	0-0															1-0
No.	1	1															2 16
Yards Avg.	-3 -3.0	19 19.0															16 8.0
Kickoff Returns																	
No. Yards	5 0																12
Ava.	0.0	0.0															0.0
Interception Returns No.	1	1															2
Yards	4	25															29
Avg. Penalties	4.0	25.0															14.5
Number	4	8															12
Yds. Lost Fumbles	40	69															109
No.	0	0															0
Lost Touchdowns	0	0															0
Total TDs	3	2															5
Rush Pass	<u>0</u> 3	0 2															5 0 5
Returns	0	0															0
Extra Points Made-Attempts	3-3	2-2															5-5
Kicking MdAtt. Rushing MdAtt.	3-3 0-0	2-2 0-0															5-5 0-0
Passing MdAtt.	0-0	0-0															0-0
Field Goals Made-Attempts	0-1	1-1															1-2
Red Zone Efficiency																	
Scored-Attempts Efficiency	2-2 100.0%	1-3 33.0%															3-5 60.0%
Goal-to-Go Efficiency																	
Scored-Attempts Efficiency	1-1 100.0%	1-2 50.0%															2-3 66.7%
Safeties	0	0															0
Total Points Time of Poss. Avg.	21 25:47	17 26:10															38 25:58
rime of Foss. Avy.	20.47	20.10															20.00

			BR(ONCOS 2	017 SEA	SON GA	ME-BY-	GAME S	TATISTI	CS															
	(9/11)	(9/17)	_	10/1)	0/15)	10/22)	(30)	(2)	11/12)	(11/19)	1/26)	12/3)	<u>e</u>	<u>4</u>	at Redskins (12/24)	2/31)	11/12)	(11/19)	1/26)	12/3)	<u>e</u>	(4)	12/24)	2/31)	
	vs. Chargers (9/11)	vs. Cowboys (9/17)	at Bills (9/24)	vs. Raiders (10/1)	vs. Giants (10/15)	at Chargers (10/22)	at Chiefs (10/30)	at Eagles (11/5)	vs. Patriots (11/12)	vs. Bengals (11/19)	at Raiders (11/26)	at Dolphins (12/3)	vs. Jets (12/10)	at Colts (12/14)	Iskins	vs. Chiefs (12/31)	vs. Patriots (11/12)	vs. Bengals (11/19)	at Raiders (11/26)	at Dolphins (12/3)	us. Jets (12/10)	at Colts (12/14)	at Redskins (12/24)	vs. Chiefs (12/31)	S
	vs. CF	vs. Cc	at Bill	vs. Ra	vs. Gi	at Cha	at Chi	at Eag	vs. Pa	vs. Be	at Rai	at Dol	vs. Je	at Col	at Rec	vs. CF	vs. Pa	vs. Be	at Rai	at Dol	vs. Je	at Col	at Re	vs. Ch	TOTALS
First Downs Total	22	26																							
Rushing Passing	7 14	11 12																							48 18 26 4
Penalty Third-Down Efficiency	1	3																							4
Converted	8	9																							17
Attempts Efficiency	15 53.0% 6	15 0.0%																						į	30 56.7%
Fourth-Down Efficiency Converted	0	0																							0
Attempts Efficiency	0.0%	0.0%																						4	43.0%
Total Offense Net Yards	321	380																							701
Plays Avg./play	68 4.7	73 5.2																							141 5.0
Rushing Net Yards	140	178																							
Attempts	36	39																							75
Avg./rush TFL - yds.	3.9 1-2	4.6 3-6																							318 75 4.2 4-8
Passing Net Yards	181	202																							
Sacks Yds. Lost	4 38	2 29																							383 6 67
Gross Yds. Attempts	219 28	231 32																							450
Compl. Pct.	17	22																						-	60 39 64.7% 2 5.8
Int. Avg./play	1 5.7	5.9																						,	2 5.9
Kickoffs																									
No. In End Zone-TB	5 5-5	7 7-7																							12 12-12
Punts No.	3	3																							6
Yards Avg.	144 48.0	129 43.0																							6 273 45.5
Net Avg. Had Blocked	49.0 0	36.7																							43.1
Kicks, Had Blocked Field Goals-PATs	0 0-0	0-0																							43 0 0-0
Punt Returns No.	3	2																							
Yards Avg.	48 16.0	20																							5 68 13.0
Kickoff Returns No.	1	1																							
Yards	36	25																							61 20.5
Avg. Interception Returns	36.0	25.0																							30.5
No. Yards	1 0	2 126																							126 42.0
Avg. Penalties		63.0																							
Number Yds. Lost	3 62	8 61																							11 123
Fumbles No.	1	2																							3
Lost Touchdowns	1	1																							2
Total TDs Rush	3 2	6																							9 3 6
Pass Returns	1 0	5																							6
Extra Points																									
Made-Attempts Kicking MdAtt.	3-3 3-3	6-6 6-6																							9-9 9-9 0-0
Rushing MdAtt. Passing MdAtt.	0-0 0-0	0-0 0-0																							0-0
Field Goals Made-Attempts	1-2	0-1																							1-3
Red Zone Efficiency Scored-Attempts	3-5	4-4																							7-9
Efficiency Goal-to-Go Efficiency	60.0% 10																								77.8%
Scored-Attempts Efficiency	2-3 67.0% 10	3-3																						,	5-6 83.3%
Safeties Total Points	0	0																							0
Time of Poss. Avg.	24 34:13	42 33:50																							66 34:01

				FIRST	T QUA												S	ECON	D QU	ART	
Denver	Pts.	Yds. 70	Rush 19	Pass 51	1st Dwn.	Md. At	3rd Dwn t		Md. At	th Dwn. t. Pct. 0.0%	TOP 8:36	Penalt No. Y	ds. 40	Denver	Pts.	Yds. 80	Rush 56	Pass 24	1st Dwn.	Md. A	3rd Dwn. tt. Pct 3 33.3
s L.A. Chargers (9/11)	0	58	49	9	6	1	2	50.0%	0 0	0.0%	6:25	3	10	vs L.A. Chargers (9/11)	7	71	14	57	7	2	4 50.0
Denver is Dallas Cowboys (9/17)	7 0	141 52	49 12	92 40	8 5	1	4 :	50.0% 25.0%	0 0		7:44 7:16	0	5	Denver vs Dallas Cowboys (9/17)	14 10	135 68	48 0	87 68	12 5	0	5 60.0 2 0.0
Denver It Buffalo Bills (9/24)														Denver at Buffalo Bills (9/24)							
enver s Oakland Raiders (10/1)														Denver vs Oakland Raiders (10/1)							
Denver vs New York Giants (10/15)														Denver vs New York Giants (10/15)							
Denver at L.A. Chargers (10/22)														Denver at L.A. Chargers (10/22)							
Denver at Kansas City Chiefs (10/30)														Denver at Kansas City Chiefs (10/30)							
Denver at Philadelphia Eagles (11/5)														Denver at Philadelphia Eagles (11/5)							
Denver vs New England Patriots (11/12)														Denver vs New England Patriots (11/12)							
Denver vs Cincinnati Bengals (11/19)														Denver vs Cincinnati Bengals (11/19)							
Denver It Oakland Raiders (11/26)														Denver at Oakland Raiders (11/26)							
Denver at Miami Dolphins (12/3)														Denver at Miami Dolphins (12/3)							
Denver /s New York Jets (12/10)														Denver vs New York Jets (12/10)							
Denver et Indianapolis Colts (12/14)														Denver at Indianapolis Colts (12/14)							
enver t Washington Redskins (12/24)														Denver at Washington Redskins (12/24)							
enver s Kansas City Chiefs (12/31)			_											Denver vs Kansas City Chiefs (12/31)							
lenver TOTALS	14	211	68	143 49	12 11	5	7	65.0% 37.5%	0 0	0.0%	16:20 13:41	1 4	40	Denver TOTALS Opponent TOTALS	21	215	104	111 125	18 12	4	8 31.5 6 25.0
polient TOTALS	0	110	61		QÜA	-		37.3%	0 0	J U.U%	13:41	4	15	Opponent TOTALS	17	139	14		H QU	ARTI	
							3rd Dwn			th Dwn.		Penalt									3rd Dwn.
lenver s L.A. Chargers (9/11)	Pts. 10 0	Yds. 137 12	Rush 36 4	101 9	1st Dwn. 8 0	Md. Att	4	Pct. 75.0% 0.0%	0 0 0 0	0.0%	TOP 11:16 3:44	1	ds. 5 0	Denver vs L.A. Chargers (9/11)	Pts. 0 14	9ds. 62 139	18 6	44 133	1st Dwn. 2 9	Md. A	3 0.0° 4 0.0°
Denver is Dallas Cowboys (9/17)	14 0	104 47	59 14	45 33	9	5	5 1	100.0% 25.0%	0 0	0.0%	7:29 7:31	3 :	30 20	Denver vs Dallas Cowboys (9/17)	7	43 131	36 19	7 112	6	0	3 0.0° 4 25.0
Denver it Buffalo Bills (9/24)	•							20.070		00.770	7.01			Denver at Buffalo Bills (9/24)		101		112			1 20.0
enver														Denver							
os Oakland Raiders (10/1) Denver			_											vs Oakland Raiders (10/1) Denver							
vs New York Giants (10/15) Denver														vs New York Giants (10/15) Denver							
at L.A. Chargers (10/22) Denver														at L.A. Chargers (10/22) Denver							
at Kansas City Chiefs (10/30) Deriver														at Kansas City Chiefs (10/30) Denver							
t Philadelphia Eagles (11/5) Denver														at Philadelphia Eagles (11/5) Denver							
es New England Patriots (11/12) Denver														vs New England Patriots (11/12) Denver							
es Cincinnati Bengals (11/19) Denver														vs Cincinnati Bengals (11/19) Denver							
it Oakland Raiders (11/26)														at Oakland Raiders (11/26)							
Miami Dolphins (12/3)														at Miami Dolphins (12/3) Denver							
s New York Jets (12/10)														vs New York Jets (12/10) Denver							
enver t Indianapolis Colts (12/14)														at Indianapolis Colts (12/14)							
enver Washington Redskins (12/24)														Denver at Washington Redskins (12/24)							
enver s Kansas City Chiefs (12/31)	_	_												Denver vs Kansas City Chiefs (12/31)		_	_	_	_		
Denver TOTALS	_	241			17			87.5%		0.0%	18:45		35	Denver TOTALS		105	54				6 0.0

	FIRS	T QUARTER				SECOND QU	ARTER		
	Pts. Yds. Rush Pass	3rd Dwn. 1st Dwn. Md. Att. Pct.	4th Dwn. Md. Att. Pct.	Penalties TOP No. Yds.	Pts.	Yds. Rush Pass 1st Dwn.	3rd Dwn. Md. Att. Pct.	4th Dwn. Md. Att. Pct.	TOP N
Denver vs L.A. Chargers (9/11)	7 70 19 51 0 58 49 9	4 4 5 80.0% 6 1 2 50.0%	0 0 0.0%	8:36 1 40 6:25 3 10	Denver 7 vs L.A. Chargers (9/11) 7	80 56 24 6 71 14 57 7	1 3 33.3% 2 4 50.0%	0 0 0.0%	8:00 7:00
Denver is Dallas Cowboys (9/17)	7 141 49 92 0 52 12 40	8 1 2 50.0% 5 1 4 25.0%	0 0 0.0%	7:44 0 0 7:16 1 5	Denver 14 vs Dallas Cowboys (9/17) 10		3 5 60.0% 0 2 0.0%	0 0 0.0%	10:52 4:08
Denver at Buffalo Bills (9/24)					Denver at Buffalo Bills (9/24)				
Denver vs Oakland Raiders (10/1)					Denver vs Oakland Raiders (10/1)				
Denver vs New York Giants (10/15)					Denver vs New York Giants (10/15)				
Denver If L.A. Chargers (10/22)					Denver at L.A. Chargers (10/22)				
Denver It Kansas City Chiefs (10/30)					Denver at Kansas City Chiefs (10/30)				
Denver It Philadelphia Eagles (11/5)					Denver at Philadelphia Eagles (11/5)				
Denver is New England Patriots (11/12)					Denver vs New England Patriots (11/12)				
Denver is Cincinnati Bengals (11/19)					Denver vs Cincinnati Bengals (11/19)				
Denver at Oakland Raiders (11/26)					Denver at Oakland Raiders (11/26)				
Denver at Miami Dolphins (12/3)					Denver at Miami Dolphins (12/3)				
Denver is New York Jets (12/10)					Denver vs New York Jets (12/10)				
Denver at Indianapolis Colts (12/14)					Denver at Indianapolis Colts (12/14)				
Denver It Washington Redskins (12/24)					Denver at Washington Redskins (12/24)				
Denver					Denver				
vs Kansas City Chiefs (12/31) Denver TOTALS Deponent TOTALS	14 211 68 143 0 110 61 49	12 5 7 65.0% 11 2 6 37.5%	0 0 0.0% 0 0 0.0%	16:20 1 40 13:41 4 15	vs Kansas City Chiefs (12/31) Denver TOTALS 21 Opponent TOTALS 17	215 104 111 18 139 14 125 12	4 8 31.5% 2 6 25.0%	0 0 0.0%	18:52 11:08
Denver vs L.A. Chargers (9/11)		D QUARTER 3rd Dwn. 1st Dwn. Md. Att. Pct. 8 3 4 75.0% 0 0 2 0.0%	4th Dwn. Md. Att. Pct. 0 0 0.0% 0 0 0.0%	Penalties TOP No. Yds. 11:16 1 5 3:44 0 0	Pts. Deriver 0 vs L.A. Chargers (9/11) 14	62 18 44 2	ARTER 3rd Dwn. Md. Att. Pct. 0 3 0.0% 0 4 0.0%	4th Dwn. Md. Att. Pct. 0 0 0.0% 1 2 50.0%	TOP N 6:22 8:38
Denver vs Dallas Cowboys (9/17)	14 104 59 45 0 47 14 33	9 5 5 100.0% 8 1 4 25.0%	0 0 0.0%	7:29 3 30 7:31 3 20	Denver 7 vs Dallas Cowboys (9/17) 7	43 36 7 6	0 3 0.0%	0 0 0.0%	7:45 7:15
Denver it Buffalo Bills (9/24)					Denver at Buffalo Bills (9/24)				
lenver s Oakland Raiders (10/1)					Denver vs Oakland Raiders (10/1)				
Denver s New York Giants (10/15)					Denver vs New York Giants (10/15)				
Denver at L.A. Chargers (10/22)					Denver at L.A. Chargers (10/22)				
lenver t Kansas City Chiefs (10/30)					Denver at Kansas City Chiefs (10/30)				
Denver It Philadelphia Eagles (11/5)					Denver at Philadelphia Eagles (11/5)				
Denver Is New England Patriots (11/12)					Denver vs New England Patriots (11/12)				
Denver s Cincinnati Bengals (11/19)					Denver vs Cincinnati Bengals (11/19)				
lenver t Oakland Raiders (11/26)					Denver at Oakland Raiders (11/26)				
enver t Miami Dolphins (12/3)					Denver at Miami Dolphins (12/3)				
t Miami Dolphins (12/3) lenver s New York Jets (12/10)					Denver vs New York Jets (12/10)				
lenver					Denver at Indianapolis Colts (12/14)				
t Indianapolis Colts (12/14)					Denver				
at Washington Redskins (12/24) Denver					at Washington Redskins (12/24) Denver				
vs Kansas City Chiefs (12/31)		17 8 9 87.5%	0 0 0.0%	18:45 4 35	vs Kansas City Chiefs (12/31) Denver TOTALS 7		0 6 0.0%	0 0 0.0%	14:07

DENVER BRONCOS 2017 HALF-BY-HALF STATISTICS

							3rd l	Dwn.		4th [)wn.	ì	Pen	alties
	Pts.	Yds.	Rush	Pass	1st Dwn.	Md.	Att.	Pct.	Md.	Att.	Pct.	TOP	No.	Yds
Denver	14	153	88	65	12	5	8	63.0%	0	0	0.0%	16:35	1	40
vs L.A. Chargers (9/11)	7	110	58	52	8	3	6	50.0%	0	0	0.0%	13:25	2	10
Denver	21	246	96	179	17	4	7	57.0%	0	0	0.0%	18:36	0	0
vs Dallas Cowboys (9/17)	10	97	12	85	6	1	6	17.0%	0	0	0.0%	11:24	3	30
Denver														
at Buffalo Bills (9/24)														
Denver														
vs Oakland Raiders (10/1)														
Denver														
vs New York Giants (10/15)														
Denver						T			T					
at L.A. Chargers (10/22)														
Denver														
at Kansas City Chiefs (10/30)														
Denver						T			1					
at Philadelphia Eagles (11/5)														
Denver														
vs New England Patriots (11/12)														
Denver						T			1					
vs Cincinnati Bengals (11/19)														
Denver														
at Oakland Raiders (11/26)														
Denver						_			_					
at Miami (12/3)														
Denver						_			_					
vs New York Jets (12/10)														
Denver						Ħ								
at Indianapolis Colts (12/14)														
Denver														
at Washington Redskins (12/24)														
Denver						-								
vs Kansas City Chiefs (12/31)														
- ,	0.5	000	404	047	00		45	00.00			0.00/		-	-
DEN. SEASON TOT.	35 17	399 207	184 70	244 137	29 14	9	15 12	60.0% 33.3%	0	0	0.0%	35:11 12:24	1 5	40

				S	ECON	DΗ	ALF							
								Dwn.			Dwn.			alties
	Pts.	Yds.	Rush		1st Dwn.	Md.		Pct.	Md.		Pct.	TOP	No.	Yds
Denver vs L.A. Chargers (9/11)	10 14	168 139	52 12	116 133	11 9	3	7	42.9% 0.0%	0	4	0.0% 50.0%	17:38 12:22	2	22
										_				
Denver	21	134	82	52	9	5	8	62.5%	0	0	0.0%	15:14	8	61
vs Dallas Cowboys (9/17)	7	171	28	143	11	2	8	25.0%	2	5	40.0%	14:46	5	39
Denver														
at Buffalo Bills (9/24)														
Denver														
vs Oakland Raiders (10/1)														
Denver														
vs New York Giants (10/15)														
Denver														
at L.A. Chargers (10/22)														
Denver														
at Kansas City Chiefs (10/30)														
Denver														
at Philadelphia Eagles (11/5)														
Denver						1			1					
vs New England Patriots (11/12)														
Denver														
vs Cincinnati Bengals (11/19)														
Denver														
at Oakland Raiders (11/26)														
Denver						-			_					
at Miami (12/3)														
						-			_					
Denver vs New York Jets (12/10)														
Denver														
at Indianapolis Colts (12/14)														
Denver														
at Washington Redskins (12/24)														
Denver														
vs Kansas City Chiefs (12/31)														
DEN. SEASON TOT.	31	302	134	168	20	8	15	52.7%	0	4	0.0%	32:52	10	83
OPP. TOT.	21	310	40	276	20	2	14	12.5%	3	7	45.0%	3:08	7	6

DENVER BRONCOS 2017 TIME SPENT IN LEAD CHART

	LED TIED		ED	ВЕН	IND		
GAME	W/L	TIME	PCT	TIME	PCT	TIME	PCT
vs. LAC (9/11)	W, 24-21	40:22:00	67.3%	19:38:00	32.7%	0:00:00	0.0%
vs. Dal (9/17)	W, 42-17	47:40:00	79.4%	12:20:00	20.6%	0:00:00	0.0%
at Buf. (9/24)							
vs. Oak. (10/1)							
vs. NYG (10/15)							
at LAC (10/22)							
at K.C. (10/30)							
at Phi. (11/5)							
vs. N.E. (11/12)							
vs. Cin. (11/19)							
at Oak. (11/26)							
at Mia. (12/3)							
vs. NYJ (12/10)							
at Ind. (12/14)							
at Was. (12/24)							
vs. K.C. (12/31)							
	TOTAL	88:02:00	73.4%	31:58:00	26.6%	0:00:00	0.0%
	AVERAGE	44:01:00	70.7/0	15:59:00	20.0 /0	0:00:00	0.0 /0

BR	ONCO	S 2017	7 TD DRIVE	ANA	LYSIS	
	TD	TD Drive				
Yards	Length	Length	Posession Time	TDs	Plays	TDs
1-9 yards	5	-	00:00-00:59	1	1	-
10-19 yards	2	-	01:00-01:59	-	2	1
20-29 yards	1	1	02:00-02:59	1	3	-
30-39 yards	-	-	03:00-03:59	2	4	-
40-49 yards	-	1	04:00-04:59	1	5	-
50-59 yards	-	2	05:00-05:59	-	6	1
60-69 yards	-	-	06:00-06:59	2	7	-
70-79 yards	-	3	07:00-07:59	1	8	2
80-89 yards	-	1	08:00-08:59	-	9	1
90-99 yards	-	-	09:00-09:59	-	10	-
			10:00-10:59	-	11	-
			11:00-11:59	-	12	-
			12:00-12:59	-	13	1
			13:00-13:59	-	14	1
			14:00-14:59	-	15	1
			15:00 +	-	16	-
TOTAL	8	8		8		8

YARDS (MINUS) 0-9 10-19	TD - -	FG - -	TD - 1	FG -
0-9	-	-	- 1	-
	-	-	1	
10-19				-
	-	-	-	-
20-29	1	-	-	-
30-39	-	-	2	1
40-49	1	-	1	-
50-59	2	-	-	-
60-69	-	-	-	-
70-79	3	1	1	-
80-89	1	-	-	-
90-99	-	-	-	-
TOTAL	8	1	5	1

2017 LONGEST/SHORTEST SCORING DRIVES

MOST PLAYS		
Broncos:	15	(vs. Dal, Sept. 17, TD, 75 yds., 7:04)
Opponent:	9	(vs. LAC, Sept. 11, TD, 75 yds., 4:55)
FEWEST PLAYS		
Broncos:	2	(vs. Dal, Sept. 17, TD, 23 yds., 0:14)
Opponent:	1	(vs. LAC, Sept. 11, TD, 38 yds., 0:07)
MOSY YARDS		
Broncos:	81	(vs. Dal, Sept. 17, TD, 14 plays, 6:45)
Opponent:	75	(vs. LAC, Sept. 11, TD, 9 plays, 4:55)
FEWEST YARDS		
Broncos:	23	(vs. Dal, Sept. 17, TD, 2 plays, 0:14)
Opponent:	3	(vs. Dal, Sept. 17, TD, 2 plays, 0:46)
MOST TIME		
Broncos:	8:16	(vs. LAC, Sept. 11, FG, 14 plays, 78 yds.)
Opponent:	4:55	(vs. LAC, Sept. 11, TD, 9 plays, 75 yds.)
LEAST TIME		
Broncos:	0:14	(vs. Dal, Sept. 17, TD, 2 plays, 23 yds.)
Opponent:	0:07	(vs. LAC, Sept. 11, TD, 1 play, 38 yds.)

20	17 G <i>i</i>	AME-(OPENII	NG DR	IVES	
		BRONCO	OS	(OPPONEN	IT
	Pts.	FD	Yds.	Pts.	FD	Yds.
vs. LAC (9/11)	0	1	13	0	1	21
vs. Dal (9/17)	7	4	78	0	0	9
at Buf. (9/24)						
vs. Oak. (10/1)						
vs. NYG (10/15)						
at LAC (10/22)						
at K.C. (10/30)						
at Phi. (11/5)						
vs. N.E. (11/12)						
vs. Cin. (11/19)						
at Oak. (11/26)						
at Mia. (12/3)						
vs. NYJ (12/10)						
at Ind. (12/14)						
at Was. (12/24)						
vs. K.C. (12/31)						
TOTAL	7	5	91	0	1	30

2017	2ND	HALI	F-OPEI	NING D	RIVES	S
		BRONCO	OS		OPPONEN	IT
	Pts.	FD	Yds.	Pts.	FD	Yds.
vs. LAC (9/11)	7	2	43	0	0	4
vs. Dal (9/17)	7	6	75	0	1	10
at Buf. (9/24)						
vs. Oak. (10/1)						
vs. NYG (10/15)						
at LAC (10/22)						
at K.C. (10/30)						
at Phi. (11/5)						
vs. N.E. (11/12)						
vs. Cin. (11/19)						
at Oak. (11/26)						
at Mia. (12/3)						
vs. NYJ (12/10)						
at Ind. (12/14)						
at Was. (12/24)						
vs. K.C. (12/31)						
TOTAL	14	8	118	0	1	14

BRONCOS 2017 GAME-BY-GAME SCORING DRIVES												
Opponent	Plays	Yards	Time	Res.	Qtr	Scoring Play	Quarterback					
vs. LAC (9/11)	13	70	6:05	TD	1	Fowler III 5 yd. pass from Siemian	Siemian					
	9	56	4:38	TD	2	Siemian 1 yd. run	Siemian					
	6	43	3:00	TD	3	Fowler III 6 yd. pass from Siemian	Siemian					
	14	78	8:16	FG	3	McManus 20 yd. Field Goal	Siemian					
vs. Dal. (9/17)	8	78	3:45	TD	1	Sanders 10 yd. pass from Siemian	Siemian					
	14	81	6:45	TD	2	C. Anderson 16 yd. pass from Siemian	Siemian					
	8	51	2:42	TD	2	Sanders 6 yd. pass form Siemian	Siemian					
	15	75	7:04	TD	3	Green 2 yd. pass from Siemian	Siemian					
	2	23	0:14	TD	3	C. Anderson 23 yd. run	Siemian					
AVERAGE	9.9	61.7	4:43									
TD AVG.	9.4	59.6	4:16									
FG AVG.	14.0	78.0	8:16									

DENVER BRONCOS 2017 SEASON THIRD DOWN DISTANCE CHART																
0			DOWNS		RUSH			PASS			-	N TOTALS	YARDS		3RD DOWN	
Game	Md.		Pct.	Md.		Pct.	Md.		Pct.	Penalty	Yds. Needed	Yds. Gained	Run	Pass	Yds. Needed	Yds. Gained
Denver	8	15 12	53.0% 25.0%	1	2	50.0% 0.0%	7	13 11	53.8%	0	97	75 22	2	64 21	6.5	5.0 2.5
vs. L.A. Chargers (9/11)				0			3		27.3%		71	33			5.9	
Denver	9	15	60.0%	1	5	20.0%	9	10	90%	0	85	76	1	112	5.6	5.1
vs. Dal. (9/17)	3	14	21.0%	0	5	0.0%	4	9	44.4%	2	84	69	11	66	6.0	3.7
Denver																
at Buf. (9/24)																
Denver																
vs Oak (10/1)																
Denver																
vs. N.Y. Giants (10/15)																
Denver																
at L.A. Chargers (10/22)																
Denver																
at K.C. (10/30)																
Denver																
at Phi. (11/5)																
Denver																
vs. N.E. (11/12)																
Denver																
vs. Cin. (11/19)																
Denver																
at Oak. (11/26)																
Denver																
at Mia. (12/3)																
Denver																
vs. N.Y. Jets (12/10)																
Denver																
at Ind. (12/14)																
Denver																
at Wash. (12/24)																
Denver																
vs. K.C. (12/31)																
DENVER TOTAL	17	30	56.5%	2	7	35%	16	23	71.9%	0	182	151	3	176	6.1	5.1
OPPONENT TOTAL	6	26	23.0%	0	6	0.0%	7	20	35.9%	3	155	102	11	87	6.0	2.5

	DENVER I	BRONCOS 2017	7 SEASO	N FIELD	POSITIO	N CHAR	T		
		CUMULATIVE	AVG.	INSIDE	AT	INSIDE	AT	PAST	INSIDE
Game	OFF. DRIVES	STARTING LINE	START	OWN 20	OWN 20	50	50	50	OPP. 20
Denver	12	382	32	2	1	10	0	2	0
vs. vs. L.A. Chargers (9/11)	11	348	32	2	0	9	0	2	0
Denver	12	323	27	4	1	6	0	2	0
vs. Dal. (9/17)	13	489	38	1	0	9	0	2	0
Denver									
at Buf. (9/24)									
Denver									
vs Oak (10/1)									
Denver									
vs. N.Y. Giants (10/15)									
Denver									
at L.A. Chargers (10/22)									
Denver									
at K.C. (10/30)									
Denver									
at Phi. (11/5)									
Denver									
vs. N.E. (11/12)									
Denver									
vs. Cin. (11/19)									
Denver									
at Oak. (11/26)									
Denver									
at Mia. (12/3)									
Denver									
vs. N.Y. Jets (12/10)									
Denver									
at Ind. (12/14)									
Denver									
at Wash. (12/24)									
Denver									
vs. K.C. (12/31)									
DENVER TOTAL	24	705	59	6	2	16	0	4	0
OPPONENT TOTAL	24	837	70	3	0	18	0	4	0

	DENVER BRONCOS 2017 SEASON GOAL-TO-GO CHART										
		TI	D BREAKDOV	VN	SCOR	ING EFFIC	IENCY		FAI		
Game	Pos.	TDs	Run	Pass	TD%	FGs	Score%	MFG	DWN	TO	EOH
Denver	4	3	1	2	75.0%	1	100.0%	0	0	0	0
vs. L.A. Chargers (9/11)	2	2	0	2	100.0%	0	100.0%	0	0	0	0
Denver	3	5	1	4	100.0%	1	0.0%	1	0	0	0
vs. Dal. (9/17)	0	2	1	1	100.0%	1	100.0%	0	0	0	0
Denver											
at Buf. (9/24)											
Denver											
vs Oak (10/1)											
Denver											
vs. N.Y. Giants (10/15)											
Denver											
at L.A. Chargers (10/22)											
Denver											
at K.C. (10/30)											
Denver											
at Phi. (11/5)											
Denver											
vs. N.E. (11/12)											
Denver											
vs. Cin. (11/19)											
Denver	-		-	-	-		-				
at Oak. (11/26)											
Denver											
at Mia. (12/3)											
Denver											
vs. N.Y. Jets (12/10)											
Denver											
at Ind. (12/14)											
Denver											
at Wash. (12/24)											
Denver											
vs. K.C. (12/31)											
DENVER TOTAL	7	8	2	6	87.5%	2	100.0%	1	0	0	0
OPPONENT TOTAL	2	2	2	2	100.0%	1	100.0%	0	0	0	0

	DENVER BRONCOS 2017 SEASON RED ZONE CHART										
			D BREAKDOV			RING EFFICI			FAII		
Game	Pos.	TDs	Run	Pass	TD%	FGs	Score%	MFG	DWN	TO	EOH
Denver	5	3	1	2	60.0%	20.0%	80.0%	1	0	0	0
vs. L.A. Chargers (9/11)	2	2	0	2	100.0%	0.0%	100.0%	0	0	0	0
Denver	2	5	1	4	100.0%	0%	100.0%	0	0	0	0
vs. Dal. (9/17)	1	2	1	1	50.0%	0	50.0%	0	0	0	0
Denver											
at Buf. (9/24)											
Denver											
vs Oak (10/1)											
Denver											
vs. N.Y. Giants (10/15)											
Denver											
at L.A. Chargers (10/22)											
Denver											
at K.C. (10/30)											
Denver											
at Phi. (11/5)											
Denver											
vs. N.E. (11/12)											
Denver											
vs. Cin. (11/19)											
Denver											
at Oak. (11/26)											
Denver											
at Mia. (12/3)											
Denver											
vs. N.Y. Jets (12/10)											
Denver											
at Ind. (12/14)											
Denver											
at Wash. (12/24)											
Denver											
vs. K.C. (12/31)											
DENVER TOTAL	7	8	2	6	80%	20.0%	90%	1	0	0	0
OPPONENT TOTAL	2	2	0	2	75%	0.0%	75%	0	0	0	0

Category	Player	AFC Rank	AFC Leader	NFL Rank	NFL Leader
Scoring	Two Players	T-13th	K. Hunt, KC 30	T-8th	K. Hunt, KC 30
Rushing Yards	C. Anderson-199	2nd	K. Hunt, KC 229	2nd	K. Hunt, KC 229
Passing Yards	T. Siemian- 450	3rd	T. Brady, NE 714	6th	T. Brady, NE 714
Passer Rating	T. Siemian-106.9	2nd	A. Smith, KC 134.1	13th	S. Bradford, MIN 143.0
Receiving Yards	D. Thomas-138	7th	A. Brown, PIT 244	14th	A. Brown, PIT 244
Receptions	D. Thomas-11	T-8th	A. Brown, PIT 16	T-15th	J. Witten, DAL 17
Gross Punting Avg	R. Dixon-45.5	T-8th	M. King, OAK 54.0	T-15th	M. King, OAK 54.0
Net Punting Avg	R. Dixon-42.8	2nd	M. King, OAK 48.0	8th	M. King, OAK 48.0
Interceptions	Three Players	T-3rd	Two Players	T-3rd	Two Players
Sacks	V. Miller-2.0	T-7th	C. Campbell, JAX 4.0	T-14th	C. Campbell, JAX 4.0
Kickoff Ret. Avg	Codt Latimer- 30.5	3rd	C. Patterson, OAK 41.0	3rd	C. Patterson, OAK 41.0
Punt Ret. Avg	I. McKenzie-13.6	2nd	A. Jackson, TEN 20.0	3rd	J. Agnew, DET 24.8

HOW THE BRONCOS RANK IN THE AFC AND NFL — 2017 SEASON

Offense	Total	AFC Rank	AFC Leader	NFL Rank	NFL Leader
Points Per Game	33.0	3rd	Oakland - 35.5	T-3rd	Oakland - 35.5
Total Yards Per Game	350.5	5th	New England- 463.0	11th	New England - 463.0
Yards Per Play	4.97	7th	Kansas City - 4.97	16th	Kansas City - 7.59
Rushing Yards Per Game	159.0	1st	Dnever - 350.5	1st	Denver - 350.5
Net Passing Yds. Per Game	231.0	8th	Kansas City - 352	5th	Buffalo - 190.0
Interceptions (fewest)	1	11th	FourTeams - 0	T-18th	Nine Teams- 0
First Downs Per Game	24.0	2nd	New England - 27.0	3rd	New England - 27
Third-Down Efficiency	56.67%	1st	Denver - 56.67	1st	Denver - 33.33%
Fourth-Down Efficiency	0.00%	T-7th	Three Teams -100%	T-16th	Six teams- 100.0%
Red-Zone Efficiency	77.78%	3rd	Two Teams - 100%	4th	Detroit - 100.0%
Kickoff Ret. Avg.	30.5	1st	Denver - 30.5	1st	Denver - 30.5
Punt Ret. Avg.	13.6	2nd	Tennessee - 20.0	4th	Detroit - 24.8
Defense	Total	AFC Rank	AFC Leader	NFL Rank	NFL Leader
Points Per Game	19.0	8t	Baltimore - 5.0	T-13th	Carolina - 3.0
Total Yards Per Game	258.5	3rd	Buffalo - 234.5	4th	Carolina - 196.5
Yards Per Play	4.24	3rd	Buffalo - 3.88	5th	Carolina - 3.74
Rushing Yards Per Game	52.0	2nd	Miami - 367.0	3rd	Tampa Bay - 20.0
Net Passing Yds. Per Game	65.0	2nd	Buffalo - 234.5	5th	Baltimore - 139.5
Interceptions Thrown (most)	3	2nd	Baltimore - 8	5th	Baltimore - 10.96
First Downs Per Game	16.5	4th	Buffalo - 15.0	T-8th	Carolina - 11.5
Third-Down Efficiency	23.08%	1st	Denver - 23.08%	2nd	Los Angeles Rams - 21.74
Fourth-Down Efficiency	42.86	1st	Denver - 42.86%	24th	19 Teams - 0.00%
Red-Zone Efficiency	60.00%	12th	Baltimore - 0.00%	20th	Two teams - 0.00%
Kickoff Ret. Avg.	0.0	8th	Tenessee - 25.8	1st	Two teams - 0.00
Punt Ret. Avg.	8.0	8th	Tenessee - 3.0	T-19th	Minnesota3

		OFFENSE		DEFENSE				
Game	Total	Rush	Pass	Total	Rush	Pass		
vs. Los Angeles Chargers (9/11)	14th (321.0)	5th (140.0)	19th (181.0)	9th (249.0)	T-10th (64.0)	13th (185.0)		
vs. Dallas Cowboys (9/17)	12th (350.0)	1st (159.0)	21st (191.5)	4th (285.5)	4th (52.0)	4th (206.5)		
at Buffalo Bills (9/24)								
vs. Oakland Raiders (10/1)								
vs. New York Giants (10/15)								
at Los Angeles Chargers (10/22)								
at Kansas City Chiefs (10/30)								
at Philadelphia Eagles (11/5)								
vs. New England Patriots (11/12)								
vs. Cincinnati Bengals (11/19)								
at Oakland Raiders (11/26)								
at Dolphins (12/3)								
vs. New York Jets (12/10)								
at Indianapolis Colts (12/14)								
at Redskins (12/24)								
vs. Kansas City Chiefs (12/31)								

BRONCOS 2017 SEASON 100-YARD RUSHING AND RECEIVING / 300-YARD PASSING GAMES **100-YARD RUSHING GAMES BRONCOS OPPONENTS** GAME Player Yds. Avg. TDs Player TDs vs. Chargers (9/11) vs. Chargers (9/11) C. Anderson 25 118 4.7 28 vs. Cowboys (9/17) vs. Cowboys (9/17) at Bills (9/24) at Bills (9/24) vs. Raiders (10/1) vs. Raiders (10/1) BYE WEEK BYE WEEK vs. Giants (10/15) vs. Giants (10/15) at Chargers (10/22) at Chargers (10/22) at Cheifs (10/22) at Cheifs (10/22) at Eagles (11/5) at Eagles (11/5) vs. Patriots (11/12) vs. Patriots (11/12) vs. Bengals (11/19) vs. Bengals(11/19) at Raiders (11/26) at Raiders (11/26) at Dolphins (12/3) at Dolphins (12/3) vs. Jets (12/10) vs. Jets (12/10) at Colts (12/14) at Colts (12/14) at Redskins (12/24) at Redskins (12/24) vs. Cheifs (12/31) vs. Cheifs (12/31) 100-YARD RECEIVING GAMES **BRONCOS OPPONENTS** GAME GAME Player Red Yds. LG TDs Player Rec Yds LG TDs vs. Chargers (9/11) vs. Chargers (9/11) vs. Cowboys (9/17) vs. Cowboys (9/17) at Bills (9/24) at Bills (9/24) vs. Raiders (10/1) vs. Raiders (10/1) vs. New England (1/19) vs. New England (1/19) vs. Seattle (2/2) vs. Seattle (2/2) BYE WEEK BYE WEEK vs. Giants (10/15) vs. Giants (10/15) at Chargers (10/22) at Chargers (10/22) at Cheifs (10/22) at Cheifs(10/22) at Eagles (11/5) at Eagles (11/5) vs. Patriots (11/12) vs. Patriots (11/12) vs. Bengals (11/19) vs. Bengals (11/19) at Raiders (11/26) at Raiders (11/26) at Dolphins (12/3) at Dolphins (12/3) vs. Jets (12/10) vs. Jets (12/10) at Colts (12/14) at Colts (12/14) at Redskins (12/24) at Redskins (12/24) vs. Cheifs (12/31) vs. Cheifs (12/31) **300-YARD PASSING GAMES BRONCOS OPPONENTS** GAME Cmp.-Att. Yds. TDs INTs Rtg. GAME Player Cmp.-Att. Player Yds. TDs INTs Rtg. vs. Chargers (9/11) vs. Chargers (9/11) vs. Cowbovs (9/17) vs. Cowbovs (9/17) at Bills (9/24) at Bills (9/24) vs. Raiders (10/1) vs. Raiders (10/1) BYE WEEK BYE WEEK vs. Giants (10/15) vs. Giants (10/15) at Chargers (10/22) at Chargers (10/22) at Cheifs (10/22) at Cheifs (10/22) at Eagles (11/5) at Eagles (11/5) vs. Patriots (11/12) vs. Patriots (11/12) vs. Bengals (11/19) vs. Bengals (11/19) at Raiders (11/26) at Raiders (11/26) at Dolphins (12/3) at Dolphins (12/3) vs. Jets (12/10) vs. Jets (12/10) at Colts (12/14) at Colts (12/14) at Redskins (12/24) at Redskins (12/24) vs. Cheifs (12/31) vs. Cheifs (12/31)

	DENVER BRONCOS 2017 OP	PONENT SEASON BIG-PLAY LOG
	OPPONENT RUSHING (10+Yards)	OPPONENT PASSING (20+Yards)
Game	Qtr. Time Yards Player	Game Qtr. Time Yards Player (QB)
vs. Chargers (9/11)	1 12:30 21 M. Gordon 1 1:07 10 M. Gordon	vs. Chargers (9/11) 4 7:07 38t P. Rivers*
vs. Cowboys (9/17)		vs. Cowboys (9/17) 2 5:50 22 D. Prescott
at Buffalo (9/24)	_ ¬	at Buffalo (9/24)
at buildio (9/24)	_	at Buriato (9/24)
vs. Raiders (10/1)	_	vs. Raiders (10/1)
vs. Giants (10/15)		vs. Giants (10/15)
at Chargers (10/22)		at Chargers (10/22)
at Chiefs (10/30)	_	at Chiefs (10/30)
at Eagles (11/5)	_	at Eagles (11/5)
vs. Patriots (11/12)	_	vs. Patriots (11/12)
vs. Bengals (11/19)		vs. Bengals (11/19)
at Raiders (11/26)	<u> </u>	at Raiders (11/26)
at Miami (12/3)	_	at Miami (12/3)
vs. Jets (12/10)	-	vs. Jets (12/10)
at Colts (12/14)	<u> </u>	at Colts (12/14)
at Redskins (12/24)	_	at Redskins (12/24)
vs. Chiefs (12/31)	_	vs. Chiefs (12/31)
SEASON TOTALS	No. Yds. Avg. TDs 2 31 15.5 0	SEASON TOTALS No. Yds. Avg. TDs TOTALS 1 38 38.0 1

		DEN	/ER B	RONCOS 2	017 SE <i>A</i>	SON BIG	-PLAY L	.OG		
	ONCOS RU	-			1 [I		PASSING (2		
vs. Chargers (9/11)	Qtr. 1 2 3 3	9:05 8:40 6:58 6:18	11 18 12 12	C. Anderson C. Anderson J. Charles A. Derby	Game vs. Ch	argers (9/11)	Qtr. 1 3 3 4	8:20 12:51 4:46 7:00	20 29 20 44	T. Siemian T. Siemian T. Siemian T. Siemian T. Siemian T. Siemian
vs. Cowboys (9/17)	1 2 3 4	3:51 3:50 6:23 1:12	28 14 23t 103t	C. Anderson J. Charles C. Anderson A. Talib	vs. Co	wboys (9/17)	1 1	12:35 11:23	27 25	T. Siemian T. Siemian
at Buffalo (9/24)	_	1.12	1001	7. Tunb	at Buff	alo (9/24)				
vs. Raiders (10/1)					vs. Ra	ders (10/1)				
vs. Giants (10/15)					vs. Gia	nts (10/15)				
at Chargers (10/22)					at Cha	rgers (10/22)	<u> </u>			
at Chiefs (10/30)					at Chie	fs (10/30)				
at Eagles (11/5)					at Eag	es (11/5)				
vs. Patriots (11/12)	<u></u>					riots (11/12)				
vs. Bengals (11/19) at Raiders (11/26)	<u></u>					ngals (11/19)				
at Miami (12/3)						mi (12/3)				
vs. Jets (12/10)	_ 					s (12/10)	_ 			
at Colts (12/14)	⊐				at Colt	s (12/14)				
at Redskins (12/24)					at Red	skins (12/24)				
vs. Chiefs (12/31)	⊐				vs. Ch	efs (12/31)				
SEASON TOTALS	No. 4		Avg. 13.3	TDs 0	SEA:	SON TOTAL S	S No. 4	Yds. 122	Avg. 30.5	TDs 0

		DEN	VER BR	ONCOS	2017 T	AKEAW	AY CHART			
		Ī		BRO	NCOS		Ī	OPP0	NENTS	
GAME	W/L	+/-	INT	FUM	Total	Pts.	INT	FUM	Total	Pts.
vs. LAC (9/11)	W	-1	1	0	1	7	1	1	2	14
vs. Dal (9/17)	W	EVEN	2	0	1	14	1	1	2	14
at Buf. (9/24)										
vs. Oak. (10/1)										
vs. NYG (10/15)										
at LAC (10/22)										
at K.C. (10/30)										
at Phi. (11/5)										
vs. N.E. (11/12)										
vs. Cin. (11/19)										
at Oak. (11/26)										
at Mia. (12/3)										
vs. NYJ (12/10)										
at Ind. (12/14)										
at Was. (12/24)										
vs. K.C. (12/31)										
TOTALS	2-0	-1	3	0	2	21	2	2	4	28

					DENVE	R BRONC	OS 20	i	7 TURNOV	ER	LOG	(-1)				
T	AKE/	WAY	S (3 TO	T., 3	INT, O FUM,	21 pts.)		I	G	IVEA	WAYS	S (4 TO	T., 2 I	NT, 2 FUM,	28 pts.)	
Game	Qtr.	Time	Takeaw	ay	Player	Field Pos.	Pts.		Game	Qtr.	Time	Giveawa	ay	Player	Field Pos.	Pts.
vs. LAC (9/11)	3	13:33	Intercep	tion	Roby	LAC 43	7		vs. LAC (9/11)	4	10:44	Intercep	tion	Siemian	DEN 43	7
, ,									, ,	4	7:22	Fumble		Charles	DEN 38	7
vs. Dal. (9/17)	3	6:41	Intercep	tion	Harris Jr.	DAL 23	7		vs. Dal. (9/17)	2	13:35	Fumble		Siemian	DEN 3	7
, ,	4	1:12	Intercep	tion	Talib	TD	7			3	2:10	Intercep	tion	Siemian	DEN 39	7
BRONCOS 1	AKE	AWAY	LEADE	ERS					BRONCOS (GIVE	AWAY	LEADE	RS			
Player	INT	FUM	Totals	Pts.					Player	INT	FUM	Totals	Pts.			
Roby	1	0	1	7					Siemian	2	1	1	21			
Talib	1	0	1	7					Charles	0	1	1	7			
Harris	1	0	1	7												
TOTALS	3	0	3	21					TOTALS	2	2	4	28			

	2017 SEAS	ON IND	IVIDUAL GAN	IE-BY-0	GAME STATIS	STICS —	- BRONCOS I	EADERS	S	
	SCORING		RUSHE		RUSH Y		RECEPTI		REC. Y	DS
Game		~								
vs. Chargers (9/11)	B. Fowler	2	C. Anderson	20	C. Anderson	81	D. Thomas	5	D. Thomas	67
vs. Cowboys (9/17)	E. Sanders	2	C. Anderson	25	C. Anderson	138	Two Players	6	D. Thomas	71
at Bills (9/24)							,			
vs. Raiders (10/1)										
vs. Giants (10/15)										
at Chargers (10/22)										
at Chiefs (10/30)										
at Eagles (11/5)										
vs. Patriots (11/12)										
vs. Bengals (11/19)										
at Raiders (11/26)										
at Dolphins (12/3)										
vs. Jets (12/10)										
at Colts (12/14)										
at Redskins (12/24)										
vs. Chiefs (12/31)										
AVERAGE	TAOVIE	4.0	0.4040	45	INTO	219.0	DAGGEG	11.0	07 740	138.0
	TACKLES	•	SACKS		INTS		PASSES	JEF.	ST. TAC	KLE2
Game		_	la a			.				
vs. Chargers (9/11)	Two Players	5	S. Barrett	1.0	B. Roby	1	B. Roby	2	C. Latimer	1
vs. Cowboys (9/17)	Two Players	6	V. Miller	2.0	Two Players	2	A. Talib	3	C. Kreiter	1
at Bills (9/24)										
vs. Raiders (10/1)										
vs. Giants (10/15)										
at Chargers (10/22)										
at Chiefs (10/30) at Eagles (11/5)										
- ' '										
vs. Patriots (11/12)										
vs. Bengals (11/19)										
at Raiders (11/26) at Dolphins (12/3)										
vs. Jets (12/10)										
at Colts (12/14)										
at Redskins (12/24)										
vs. Chiefs (12/31)				-	_					
AVERAGE		11.0		3.0		3.0		5.0		2.0
	PUNT RE	Т.	PR YDS	;	KICKOFF F	RET.	KOR YI)S	PUNT	S
Game										
vs. Chargers (9/11)	I. McKenzie	3	I.McKenzie	48	C. Latimer	1	C. Latimer	41	R. Dixon	3
vs. Cowboys (9/17)	I. McKenzie	2	I.McKenzie	20	C. Latimer	1	C. Latimer	25	R. Dixon	3
at Bills (9/24)										
vs. Raiders (10/1)										
vs. Giants (10/15)										
at Chargers (10/22)										
at Chiefs (10/30)										
at Eagles (11/5)										
vs. Patriots (11/12)										
vs. Bengals (11/19)										
at Raiders (11/26)										
at Dolphins (12/3) vs. Jets (12/10)										
vs. Jets (12/10) at Colts (12/14)										
at Redskins (12/24)			1							
at Redskins (12/24) vs. Chiefs (12/31)				_						

	2017 SEASON	INDIV	IDUAL GAME	-BY-G/	AME STATIST	ics —	OPPONENTS	LEADER	RS	
	SCORING		RUSHES		RUSH YD		RECEPTIO	NS	REC. Y	DS
Game										
vs. Chargers (9/11)	Three Players	6	M. Gordon	18	M. Gordon	54	Three Players	5	Ty. Williams	54
vs. Cowboys (9/17)	Two Players	6	E. Elliott	9	D. Prescott	24	D. Bryant	16	J. Witten	97
at Bills (9/24)		_		-						
vs. Raiders (10/1)										
vs. Giants (10/15)										
at Chargers (10/22)										
at Chiefs (10/30)										
at Eagles (11/5)										
vs. Patriots (11/12)										
vs. Bengals (11/19)										
at Raiders (11/26)										
at Dolphins (12/3)										
vs. Jets (12/10)										
at Colts (12/14)										
at Redskins (12/24)										
vs. Chiefs (12/31)										
AVERAGE		6		13.5		39.0		10.5		75.5
	TACKLES		SACKS		INTS		PASSES D	EF.	ST. TACK	LES
Game		_		-		_		_		
vs. Chargers (9/11)	J. Brown	11	Two Players	1.5	A. Phillips	1	Five Players	1	Two Players	1
vs. Cowboys (9/17)	S. Lee	8	D. Lawrence	2.0	J. Lewis	1	Three Players	1	J. Heath	2
at Bills (9/24)										
vs. Raiders (10/1)										
vs. Giants (10/15)										
at Chargers (10/22)										
at Chiefs (10/30)										
at Eagles (11/5)										
vs. Patriots (11/12)										
vs. Bengals (11/19)										
at Raiders (11/26)										
at Dolphins (12/3)										
vs. Jets (12/10)										
at Colts (12/14)										
at Redskins (12/24)										
vs. Chiefs (12/31)										
AVERAGE		9.5		1.8		1.0		1.0		1.5
Game	PUNT RET		PR YDS		KICKOFF R	ET.	KOR YD	S	PUNT	S
vs. Chargers (9/11)	T. Benjamin	1	T. Benjamin	-3	-		-		D. Kaser	5
vs. Cowboys (9/17)	R. Switzer	1	R. Switzer	1	-		-		C. Jones	5
at Bills (9/24)										
vs. Raiders (10/1)										
vs. Giants (10/15)										
at Chargers (10/22)										
at Chiefs (10/30)										
at Eagles (11/5)										
vs. Patriots (11/12) vs. Bengals (11/19)										
at Raiders (11/26)										
at Dolphins (12/3)										
vs. Jets (12/10)										
at Colts (12/14)										
at Redskins (12/24)										
vs. Chiefs (12/31)										
AVERAGE		1		-1		-		-		5.0

	DENVER BRONCOS 2017 DEFENSIVE STATISTICS (2-0)														
	(based on press box totals)														
	PLAYER	TT	UT	AT	Sk.	Yds.	Int.	Yds.	TFL	QBH	PD	FF	FR		
1	Brandon Marshall	15	11	4	0	0	0	0	1	1	0	0	0		
2	Justin Simmons	12	7	5	0	0	0	0	0	1	0	0	0		
3	Darian Stewart	9	8	1	0	0	0	0	2	0	0	0	0		
	Adam Gotsis	9	7	2	0	0	0	0	0	0	0	0	0		
5	Shaquil Barrett	8	5	3	1	7	0	0	1	2	0	0	0		
6	Chris Harris Jr.	7	7	0	0	0	1	23	1	0	3	0	0		
	Bradley Roby	7	5	2	0	0	1	0	0	0	3	0	0		
8	Von Miller	6	6	0	2	10	0	0	2	6	1	0	0		
9	Will Parks	5	5	0	0	0	0	0	0	0	0	0	0		
10	Derek Wolfe	4	2	2	0	0	0	0	1	2	0	0	0		
11	Domata Peko Sr.	3	3	0	0	0	0	0	0	0	0	0	0		
	Todd Davis	3	1	2	0	0	0	0	1	0	0	0	0		
	Shelby Harris	3	0	3	0	0	0	0	0	1	0	0	0		
14	Aqib Talib	2	2	0	0	0	1	103	0	0	3	0	0		
	Corey Nelson	2	2	0	0	0	0	0	0	0	0	0	0		
16	Kasim Edebali	1	0	1	0	0	0	0	0	0	0	0	0		
	Tyrique Jarrett	1	0	1	0	0	0	0	0	0	0	0	0		
	TOTALS	97	71	26	3	17	3	126	9	13	10	0	0		

		(SPECIAL	TEAMS S	STATIST	ICS (bas	ed on pre	ess box t	otals)
	PLAYER	TT	UT	AT	FF	FR	BK	BP	TD
1	Cody Latimer	1	1	0	0	1	0	0	0
	Casey Kreiter	1	1	0	0	0	0	0	0
3	Shelby Harris	0	0	0	0	0	1	0	0
	TOTALS	2	2	0	0	1	1	0	0

MIS. TACKLES: Leary 2, Derby 1, Watson 1
MIS. FUMBLE RECOVERIES: None
MIS. FORCED FUMBLES: None
TWO-POINT CONVERSION STOPS: None

DEFENSIVE TOUCHDOWNS: Talib (103-yd. INT ret. vs. Dal, 9/17)

BLOCKED PUNTS: None

BLOCKED KICKS: S. Harris (BFG vs. LAC, 9/11/17)

DENVER BRONCOS 2017 SEASON MISCELLANEOUS GAME INFORMATION											
GAME	W/L	KICKOFF	LENGTH	ATTN.	TEMP.	TV	BROADCAST CREW	OFFICIALS			
vs Chargers (9/11)	W, 24-21	8:21 PM MDT	2:54	76,324	73°	ESPN	Beth Mowins Rex Ryan	REF: McAulay (77); UMP: Woods (54); HL: Bergman (91); LJ: Johnson (101); FJ: Banks (72); SJ: Monroe (120); BJ: Martinez (39); RO: Frantz (0)			
vs Dallas (9/17)	W-42-17	2:25 PM MDT	4:15	76, 919	72°	FOX	Erin Andrews Joe Buck Troy Aikman	REF: Allen (122); UMP: Bryan (11); DJ: Mello (48); LJ: Bolinger (40); FJ Hill (97); SJ: Walker (26); BJ: Hochuli (83); RO: Lapetina (0)			
at Buffalo (9/24)											
vs Oakland (10/1)											
vs Giants (10/15)											
at Chargers (10/22)											
at Cheifs (10/30)											
at Eagles (11/5)											
vs Patriots (11/12)											
vs Bengals (11/19)											
at Raiders (11/26)											
at Dolphins (12/4)											
vs Jets (12/10)											
at Colts (12/14)											
at Redskins (12/24)											
vs Cheifs (12/31)											

DRIVE ENGINEERING	Drives	Drive	es En	ded By							Points	Pts./	Quarterba	ick	Directi	ng Offe	nse**	
Quarterback	Started	TD	FG	FGA	PNT	DWN	TRN	SAF	CLK	RPL	Yielded	Drive	Drive Effic	ciency*	Plays	Yards	Avg.	3 & Out
T. SIEMIAN	24	8	1	2	6	0	4	0	3	0	59	2.46	37.5%	52.4%	139	703	5.1	8
Opponents	24	5	1	1	10	3	3	0	1	0	38	1.58	25.0%	30.4%	122	517	4.2	5

(*—the second number is the percentage the quarterback has put his team in position to score, allowing for missed field goals and subtracting those drives ended by the clock and replaced due to injury. Quarterbacks who leave the game during a drive only get a replacement credit if team goes on to earn at least one first down. Blocked punts for safeties counted as drive ended by punt; **—does not include plays when not at helm or not truly setting a play in motion, i.e., muffed punts/kneeldowns/spiked balls: Siemian 2-for-[-2]; Opponents 0-for-[0]. (3 & outs includes all drives without first downs, minus FGs and clock.)

KICKOFF ANALYSIS	No.	Opp,											OSY-		ASY			
Kicker	Total	Ret.	FC	MF	NA	TB E	Z+	In20/25	TD	ОВ	OnS SQB	FK	All	Ret.	All	Ret.	_1	In Denver
B. McMANUS	12	0	0	0	0	12	9	0/0	0	0	(0) (0)	(0)	300		025			12 KO / 12 TB / 9 EZ+
Opponents	8	2	0	0	0	6	4	1/1	0	0	(0) (0)	(0)	207	57	D26	D29		8 KO / 6 TB / 4 EZ+

(KEY: MF—muffed; EZ+—through or over end zone; OSY—Opponent Cumulative Starting Yardlines; ASY—Average Starting Yardline; Ret—averages using returned kicks only. Onsides (OnS), short squibs (SOB) and free kicks (FK) omitted in figuring the above (return counts could be off); out-of-bounds (OB) are not. Yardlines determined from spot of penalties. Returns on onside kicks/squibs are omitted from the above.)

FIRST DOWN TENDENCIES	Rushi	ng		Passing	j		Overall-			Time	s Gain	ed				Mis	cellany	
Team	Plays	Yards	Avg.	Plays	Yards	Avg.	Plays	Yards A	Avg.	20+	10+	5+	2-	0	Neg.	TD	QBS	TO
DENVER	37	125	3.4	25	168	6.7	62	293	4.73	1	7	23	26	12	5	2	1	1
Opponents	19	56	3.0	32	175	5.5	51	231	4.53	2	8	21	27	14	4	2	2	1

YARDS GAINED ANALYSIS

	1st L	Down		2nd E	own		3rd I	Jown		4th E	own		Seas	on		By Qua	ırter				Plus	Territor	y (50-ii	1)
Team	Att	Yards	Avg.	Att \	ards A	Avg.	Att	Yards	Avg.	Att	Yards	Avg.	Att.	Yards	Avg.	1st	2nd	3rd	4th	ОТ	Att.	Yards	Avg.	Pts
DENVER	62	293	4.7	49	269	5.5	30	139	4.6	0	0	0.0	141	701	4.97	224	175	224	78		60	365	6.1	59
Opponents	51	231	4.5	38	185	4.9	26	87	3.3	7	14	2.0	122	517	4.24	101	106	47	263		39	177	4.5	38
Drives In Opponent Territory (minus drives with 50+ scores or no plays): Denver 12/24 (50.0%, 30.4 ypd); Opponents 12/24 (50.0%, 14.8 ypd).																								

THIRD DOWN EFFICIENCY ANALYSIS Second Rush 3rd Down &: 11-14 15-19 20+ Half/OT 3- 3 1- 3 0-3 1-5 1-1 0- 1 0- 0 1- 2 Opponents..... 0- 2 0- 3 0- 1 0- 0 5- 22 6-26 23.1 **OVERTIME:** N/A. **AVERAGE YARDS TO GO:** Denver 6.6 (29/184); Opponents 6.2 (27/168).

DENVER DEFENSE: 0 QB sacks (0 yards), 1 INT (0 TD), 0 FR. OPPONENT DEFENSE: 3 QB sacks (42 yards), 0 INT, 1 FR.

SECOND DOWN EFFICIENCY: Denver 18-49 (36.7; 1-4 yds: 12-14); Opponent 10-38 (26.3; 1-4 yds: 5-11)

TURNOVER ANALYSIS

DENVER's **4** turnovers have led to **28** Opponent points: 4 TD, 0 FG; **73.7%** of Opponents' total points (38).

OPPONENTS' **3** turnovers have led to **21** Denver points: 3 TD, 0 FG; **31.8%** of Denver's total points (66).

BY QTR (4): 0 / 1 / 1 / 2 (0 OT)
BY QTR (3): 0 / 1 / 2 / 0 (0 OT)

AVERAGE STARTING FIELD POSITION

	Denver	Opponent
Drives Started	24	24
Cumulative Starting Yardlines	705	837
Average Field Position	D29	O35
Drives Started In Plus Territory	3	5
Scores/TD,FG	2/2,0	4/4,0
FGA/Punts/Downs	0/0/0	0/0/0
Turnovers/Clock/Ran Out Clock	1/0/0	1/0/0
Drives Started Inside Own 20/At Own 20	8 (6/2)	3 (3/0)
Points Scored (TD/FG)	10 (1/1)	0 (0/0)
Drives Started Inside Opponent 20 (Pts)	0 (0)	1 (7)

SCORING PERCENTAGE INSIDE-THE-20 (RED ZONE)

	Deliver	Opponent
Times Penetrated Opponent 20	9	5
Total Scores	8	3
Touchdowns (Rush/Pass)	7 (5/2)	3 (1/2)
Field Goals-Attempts	1-2	0-0
Turnovers/Downs/Punts/Clock	0/0/0/0	1/1/0/0
Scores From The 20 & Outside/TD,FG	1/1,0	3/2,1
Total Red Zone Plays-Yards	19-39/2.1	4-28/7.0
Third Down Efficiency	2-4/50.0	0-0/0.0
Fourth Down Efficiency	0-0/0.0	0-0/0.0
Overall Scoring Percentage	88.9	60.0
TD Percentage	77.8	60.0
#-Ran Out Clock Not Trying To Score	0	0
(#—not included in total count or any stats above	once choice is	made.)

(#	 UL	IIICI	ииеи	Ш	totai	COUIII	UI	ally	stats	above	once	CHOICE	is ilia	iae.)

YARDS LOST DUE TO PENALTIES	Denver	Opponent
Times Penalized After Offensive Gain/Score	3	1
Yards Lost Due To Penalties	9	22
Touchdowns Called Back	1	0
Field Goals Called Back	0	0
First Downs Lost	0	1

FIRST DOWNS EARNED

Player	Rush	Pass	Rec.	_	Total	(3/4)
T. SIEMIAN	2	26	0		28	(15)
C. ANDERSON	11	0	2	_	13	(3)
D. THOMAS	0	0	8	_	8	(5)
J. CHARLES	5	0	0	_	5	(1)
E. SANDERS	0	0	5	_	5	(1)
A. DERBY	0	0	3	_	3	(1)
B. FOWLER	0	0	3	_	3	(3)
J. HEUERMAN	0	0	2	_	2	(1)
V. GREEN	0	0	2	_	2	(1)
C. LATIMER	0	0	1	_	1	(0)
(3/4-first downs earned on the	nird and	fourth.	down n	avs)		` '

TRUE QUARTERBACK RUSHING

Player	Att.	Yds	Avg.	K-downs Abort	Adjus	ted		Spiked Ps
T SIEMIAN	11	33	3.0	2-(-2) 0	9	35	3.9	0

GOAL-TO-GO SITUATIONS

	Summa	ary						GTG F	Plays-		
Team	Total*	TD	FG F	GA	DWN	TO 0	CLK	Plays	TDs	Pct.	TD Pct.
DENVER	6	5	1	0	0	0	0	15	5	33.3	83.3
OPPONENTS	. 3	2	0	0	0	1	0	7	2	28.6	66.7
(*—does not include purposely running out the clock: Denver 0, Opponent 0.)											

TIME SPENT IN THE LEAD	Denver	Tied	Opponent	
2 Games (120:00 total time)	88:02	31:58	0:00	Denver has led in 2 games.
Percentage	73.3	26.7	0.0	Opponent has led in 0 games.

EXPANDED PUNTI	NG			No.	Return	Avg.	Long	Pct. Not	Net					(Own 2	25 & I	nside	Plus Terr.		Adjuste	ed 50 (& Out
Player	Punts	Yards	Avg.	Ret.	Yards	Return	Return	Returned	Avg.	In 20/15/10/5	TB	FC	60+ 5	0+ I	۱o. ۱	rds.	Avg.	NoYds (I	n20)	No.	Yds.	Avg.
R. DIXON	6	273	45.50	2	16	8.0	19	66.7	42.83	3/1/0/0	0	2	0	2	2	86	43.0	0-0	(0)	6	273	45.5





Denver 24, L.A. Chargers 21

Monday, Sept. 11, 2017 • 8:20 p.m. MDT • Sports Authority Field at Mile High • Denver

WEATHER: Mostly Cloudy, 73°, Wind SW 12 mph • TIME: 2:54 • ATTENDANCE: 76,324

Vance Joseph became the 12th head coach in Denver Broncos history to win his regular-season debut after his team defeated the Los Angeles Chargers 24-21 in front of 76,324 fans at Sports Authority Field at Mile High.

The Broncos took a 24-7 lead into the fourth quarter and sustained a Chargers rally to hold on for the three-point win. A blocked field goal by defensive end Shelby Harris with five seconds remaining sealed the victory for the home team.

Denver quarterback Trevor Siemian completed 17-of-28 passes (60.7%) for 219 yards with two touchdowns and one interception (94.2 rtg.)while accounting for 19 more yards and a score on six rushes.

The Broncos' defense, which allowed just one sustained scoring drive on the night, yielded just 249 yards and held the Chargers to 3-of-12 (25.0%) on third downs.

Denver scored the initial points of the game on its second drive after Siemian found wide receiver Bennie Fowler III in the end zone for a 5-yard touchdown pass.

The Chargers answered on the next possession converting two of their three third downs during the game—including one on a 40-yard defensive pass interference penalty—as quarterback Philip Rivers found running back Melvin Gordon for an 11-yard touchdown pass.

Siemian put the Broncos ahead again on a 1-yard touchdown run to give Denver a 14-7 lead at halftime.

Broncos cornerback Bradley Roby intercepted a pass from Rivers on the Chargers' first drive of the second half to set Denver up near midfield.

Siemian capped the ensuing possession with his second touchdown pass to Fowler III—a 6-yarder to make the score 21-7.

Denver's next drive spanned 14 plays and took more than a half quarter. Kicker Brandon McManus capitalized for the Broncos with a 20-yard field goal as time expired int he third quarter to put the home team ahead 24-7.

The Broncos stopped the Chargers on fourth down near midfield early in the fourth quarter and appeared poised to seal the game before a pair of turnovers halted their momentum.

Chargers safety Adrian Phillips intercepted a wide receiver screen pass from Siemian and cornerback Casey Hayward recovered a fumble from Broncos running back Jamaal Charles on back-to-back possessions. Eight plays and two touchdowns later, the visitors cut Denver's lead to 24-21.

After McManus missed a 50-yard field goal attempt, the Chargers had a chance to send the game into overtime with a field goal of their own. Rookie Younghoe Koo's 44-yard attempt was blocked by Harris to give Denver's win.

OFFICIALS:

Referee — Terry McAulay (77); Umpire — Steven Woods (54); Head Linesman — Jerry Bergman (91); Line Judge — Carl Johnson (101); Side Judge — Jonah Monroe (120); Field Judge — Michael Banks (72); Back Judge — Rich Martinez (39); Replay — Earnie Frantz

DENVER BRONCOS

OFFE	NSE		DEFEN	ISE-	
WR	88	D. Thomas	DE	95	D. Wolfe
LT	72	G. Bolles	NT	94	D. Peko
LG	76	M. Garcia	DE	96	S. Harris
C	61	M. Paradis	SLB	48	S. Barrett
RG	65	R. Leary	WLB	58	V. Miller
RT	75	M. Watson	ILB	54	B. Marshall
TE	85	V. Green	ILB	51	T. Davis
WR	10	E. Sanders	LCB	21	A. Talib
RB	22	C. Anderson	RCB	25	C. Harris
QB	13	T. Siemian	SS	31	J. Simmons
FB	32	A. Janovich	FS	26	D. Stewart

BRONCOS SUBSTITUTIONS: K 8 B.McManus, P 9 R.Dixon, WR 14 C.Latimer, WR 16 B.Fowler, S 20 J.Carter, CB 27 B.Langley, RB 28 J.Charles, CB 29 B.Roby, RB 33 D.Henderson, S 34 W.Parks, LS 42 C.Kreiter, ILB 50 Z.Anderson, ILB 52 C.Nelson, DE 57 D.Walker, G/C 60 C.McGovern, T 71 D.Stephenson, G 73 A.Barbre, TE 82 J.Heuerman, TE 83 A.Derby, WR 84 I.McKenzie, OLB 91 K.Edebali, DT 98 T.Jarrett, DE 99 A.Gotsis. DID NOT PLAY: QB 17 B.Osweiler. IMACTIVE: QB 12 P.Lynch, RB 23 D.Booker, CB 37 L.Doss, G 77 B.Turner, WR 87 J.Taylor, DE 92 Z.Kerr, DE 93 J.Crick.

LOS ANGELES CHARGERS

OFFE	MCE		- DEFEN	IQF_	
OIIL	.NOL		DELL	IJL	
WR	13	K. Allen	DE	99	J. Bosa
LT	76	R. Okung	NT	92	B. Mebane
LG	68	M. Slauson	DT	94	C. Liuget
C	73	S. Pulley	LE0	54	M. Ingram
RG	79	K. Wiggins	OTT0	51	K. Emanuel
RT	72	J. Barksdale	MIKE	56	K. Toomer
TE	85	A. Gates	WILL	57	J. Brown
WR	16	Ty. Williams	LCB	26	C. Hayward
QB	17	P. Rivers	SS	37	J. Addae
FB	34	D. Watt	FS	33	T. Boston
RB	28	M. Gordon	RCB	22	J. Verrett

CHARGERS SUBSTITUTIONS: QB 1 T.Knight, P 8 D.Kaser, K 9 Y.Koo, WR 11 G.Davis, WR-KR 12 T.Benjamin, CB 20 D.King, CB 24 Tr.Williams, S 25 R.Jenkins, RB 30 A.Ekeler, S 31 A.Phillips, RB 32 B.Oliver, DE 40 C.McCain, LS 47 M.Windt, OLB 49 J.Onwualu, LB 50 H.Pullard, OLB 58 N.Harris, G 66 D.Feeney, NT 71 D.Square, G-T 75 C.Hairston, G 78 M.Schofield, TE 80 S.Culkin, TE 86 H.Henry, DE 93 D.Philon, DE 98 I.Rochell. DID NOT PLAY: QB 10 K.Clemens. INACTIVE: QB 7 C.Jones, WR 15 D.Inman, S 23 D.McCoil, T 69 S.Tevi, WR 81 M.Williams, TE 84 S.McGrath, DE 97 J.Attaochu.

		1	2	3	4	OT	TOTAL	FIELD GOALS (made () & missed)
VISITOR	Los Angeles Chargers	0	7	0	14	0	21	Y. Koo 44
HOME	Denver Broncos	7	7	10	7	0	24	B. McManus (20) 50

Toom	Otr	Clock	DLAV DESCRIPTION (Feter Point) (Prive Info)	SCO	DRE
Team	ŲII	Time	PLAY DESCRIPTION (Extra Point) (Drive Info)	Visitor	Home
BRONCOS	1	4:50	B.Fowler 5 yd. pass from T.Siemian (B.McManus kick) (13-70, 6:05)	0	7
CHARGERS	2	14:55	M.Gordon 11 yd. pass from P.Rivers (Y.Koo kick) (9-75, 4:55)	7	7
BRONCOS	2	5:27	T.Siemian 1 yd. run (B.McManus kick) (9-56, 4:38)	7	14
BRONCOS	3	10:27	B.Fowler 6 yd. pass from T.Siemian (B.McManus kick) (6-43, 3:00)	7	21
BRONCOS	3	0:00	B.McManus 20 yd. Field Goal (14-78, 8:16)	7	24
CHARGERS	4	8:10	K.Allen 5 yd. pass from P.Rivers (Y.Koo kick) (6-43, 2:27)	14	24
CHARGERS	4	7:00	7:00 T.Benjamin 38 yd. pass from P.Rivers (Y.Koo kick) (1-38, 0:07)	21	24

								FINA	L IN	DIVIDI	JAL STATISTIC	S								
			Los	Anae	les Cl	arge	rs							Denv	er Bro	ncos				
RUSHING			ATT		YDS		AVG		LG	TD	RUSHING		ATT		YDS	AVG	·	LG		TI
M. Gordon			18		54		3.0		21	0	C. Anderson		20		81	4.1		18		
B. Oliver			4		10		2.5		6	0	J. Charles		10		40	4.0		12		
D. Olivei			7		10		2.0		U	Ü	T. Siemian		6		19	3.2		8		
TOTAL			22		64		2.9		21	0	TOTAL		36		140	3.9)	18		
						TKD/									Т	KD/				
PASSING		ATT	CMP	YD	S	YD	TD	LG	IN	Rtg.	PASSING	ATT	CMP	YD	S	YD 1	TD I	.G	IN	Rtg
P. Rivers		33	22	19	92	1/7	3	38	1	99.6	T. Siemian	28	17	21	9 4/	/38	2	44	1	94.2
TOTAL		33	22	19	92	1/7	3	38	1	99.6	TOTAL	28	17	21	9 4,	/38	2	44	1	94.2
PASS RECEIVI	NG			N	0 '	'DS	А	VG	LG	TD	PASS RECEIVING			1	00	YDS	A۱	/G	LG	TI
Ty. Williams					5	54	1	0.8	14	0	D. Thomas				5	67	13	3.4	29	
K. Allen					5	35		7.0	9	1	A. Derby				3	34	11	.3	13	(
M. Gordon					5	25		5.0	11	1	E. Sanders				3	26	8	3.7	20	(
T. Benjamin					3	43	1	4.3	38	1	B. Fowler				3	21	7	.0	10	:
A. Ekeler					2	18		9.0	11	0	V. Green				1	44		.0	44	
A. Gates					2	17		8.5	11	0	J. Heuerman				1	20		1.0	20	
					_					-	C. Anderson				1	7		.0	7	(
TOTAL				2	22	192		8.7	38	3	TOTAL				28	219	12		44	:
INTERCEPTION					VD		****			TD	INTEROFRETIONS				VDO		41/0			-
	12			NO	YD		AVG		LG	TD	INTERCEPTIONS			NO	YDS		AVG		LG	TE
A. Phillips TOTAL				1 0		4 0	4.0 0.0		4 0	0 0	B. Roby TOTAL			1 1	0 0		0.0 0.0		0 0	(
				U		U	0.0	,	U	U	TUTAL			<u>'</u>	U		0.0			- '
PUNTING		NO	YE	S	AVG	I	IET	TB	IN20	LG	PUNTING	N		YDS	AVG		ET	TB	IN20	LO
D. Kaser		5	23		46.0	3	6.4	0	2	62	R. Dixon		3	144	48.0		9.0	0	2	
TOTAL		5	23	30	46.0	3	6.4	0	2	62	TOTAL		3	144	48.0) 49	9.0	0	2	53
PUNT RETURN	IS		1	10	YDS	A۱	G	FC	LG	TD	PUNT RETURNS			NO	YDS	AV	G	FC	LG	TD
T. Benjamin				1	-3	-3	.0	2	-3	0	I. McKenzie			3	48	16	.0	0	31	(
RETURNS				1	-3	-3	.0	2	0	0	RETURNS			3	48	16.	.0	0	31	(
KICKOFF RETU	PNS		,	10	YDS	A۱	ıc	FC	LG	TD	KICKOFF RETURNS			NO	YDS	AV	ıc ı	FC	LG	TD
J. Ross				1	35	35		0	35	0	C. Latimer			1	36	36		0	36	
RETURNS				1	35	35		0	35	0	RETURNS			1	36	36		0	36	
Las Annalas C			0				0			Out	Danuar Branco		Own				0			Ou
Los Angeles C FUMBLES	Fum		Own Rec.	Yds	TD	FF	Opp. Rec.	Yds	TD	Bnds	Denver Broncos FUMBLES FI	ım Los	t Rec.	Yds	TD		Opp. Rec.	Yds	TD	Bnds
						1										0				
K. Toomer	0	0	0	0	0	-	0		0	0	J. Charles	1	1 0	0	0	U	0	0	0	(
C. Hayward TOTAL	0 0	0	0 0	0 0	0 0	0 1	1 1		0 0	0 0	TOTAL	1	1 0	0	0	0	0	0	0	(
											STATISTICS									
							CUVD	GERS		NCOS	OTATIOTIO					CH	ARGER	e e	BROI	NCOS
TOTAL FIRST	DOWI	NC 21					UHAH	17	DNU	22	FGs - PATs Had B	locked				UII		-0	bnui	0-0
By Rushing		VO.						3		7	Net Punting Avera						36			49.0
By Passing								12		14	TOTAL RETURN Y	ĀRDAG	E (Not	Includii	ng Kicko	offs)		1		48
By Penalty THIRD DOWI		IENIO.	v				2.10	2 2-25%	0.18	1 5-53%	No. and Yards No. and Yards							-3 -0		3-4 1-3
FOURTH DOV								2-50%		-0-0%	No. and Yards							-0 -4		1-3
TOTAL NET Y	'ARDS							249		321	PENALTIES Numb	er and `	/ards				4-4	10		3-6
Total Offen Average ga					wn pas	sing)		56 4.4		68 4.7	FUMBLES Numbe TOUCHDOWNS	r and Lo	st				0	-0 3		1-
NET YARDS			sive piay					64		140	Rushing							0		
Total Rush	ing Pla	ys						22		36	Passing							3		
								2.9		3.9	EXTRA POINTS M							-3		3-
Average ga			טטו מוום	yarus				2-4 185		1-2 181	Kicking Made- <i>F</i> FIELD GOALS Ma							-3 -1		3-3 1-3
Average ga Tackles for		ards lo	ost atter	npting	to pas	S		1-7		4-38	RED ZONE EFFICI	ENCY					-2-100	%		-60%
Average ga Tackles for NET YARDS Times thro								192		219	GOAL TO GO EFFI	CIENCY				1.	-1-100	%	2-3	-67%
Average ga Tackles for NET YARDS Times thro Gross yard	s passi		ETION	1145	INTER	OF5-	-D 01	00 4		1 47 4	CAFETIEO							0		
Average ga Tackles for NET YARDS Times thro Gross yard PASS ATTEN	s passi IPTS-C	OMPL					ED 32		28	3-17-1 5.7	SAFETIES FINAL SCORE							0		
Average ga Tackles for NET YARDS Times thro Gross yard PASS ATTEM Avg gain p KICKOFFS Nu	s passi IPTS-C er pass ımber-l	OMPL play In End	(inc.# tl d Zone-1	rown	passin			5.4 4-3-3		5.7 5-5-5	SAFETIES FINAL SCORE TIME OF POSSES	SION						21	;	24 24:13
Average ga Tackles for NET YARDS Times thro Gross yard PASS ATTEN Avg gain p	s passi IPTS-C er pass Imber-l ber and	OMPL play In End	(inc.# tl d Zone-1	rown	passin			5.4		5.7	FINAL SCORE	SION					2	21	;	24

							,	D D	av Tatala)								
							(1	Press B	ox Totals)								
PLAYER	UT	Α	TT	S-YDS	I-YDS	PD	FF	FR	PLAYER	UT	Α	TT	S-YDS	I-YDS	PD	FF	FF
B. Marshall	5	3	8	0-0	0-0	0	0	0	S. Harris	0	2	2	0-0	0-0	0	0	C
D. Stewart	5	1	6	0-0	0-0	0	0	0	S. Barrett	1	0	1	1-7	0-0	0	0	(
J. Simmons	3	3	6	0-0	0-0	0	0	0	C. Harris	1	0	1	0-0	0-0	1	0	(
A. Gotsis	5	0	5	0-0	0-0	0	0	0	C. Nelson	1	0	1	0-0	0-0	0	0	(
B. Roby	3	2	5	0-0	1-0	2	0	0	A. Talib	1	0	1	0-0	0-0	0	0	(
V. Miller	4	0	4	0-0	0-0	0	0	0	W. Parks	1	0	1	0-0	0-0	0	0	(
T. Davis	1	2	3	0-0	0-0	0	0	0	T. Jarrett	0	1	1	0-0	0-0	1	0	
D. Peko	2	0	2	0-0	0-0	0	0	0	TEAM TOTALS	34	15	49	1-7	1-0	3	0	
D. Wolfe	1	1	2	0-0	0-0	0	0	0									





Denver 42, Dallas 17

Sunday, Sept. 17, 2017 • 2:25 p.m. MDT • Sports Authority Field at Mile High • Denver

WEATHER: Partly Cloudy, 72°, Wind SW 5 mph • **TIME:** 4:15 • **ATTENDANCE:** 76,919

The Denver Broncos improved to 2-0 and extended their win streak over the Dallas Cowboys to six games after earning a 42-17 victory in front of 76,919 fans at Sports Authority Field at Mile High.

The Broncos' offense accounted for 35 points through a balanced attack. Defensively, Denver contained the Cowboys' rushers to 40 yards, including just eight yards on nine carries by the NFL's reigning rushing leader Ezekiel Elliott.

Broncos quarterback Trevor Siemian completed 22-of-32 passes (68.8%) for 231 yards and tied a career high with four touchdown passes. Running back C.J. Anderson recorded his sixth career 100-yard rushing performance, totaling 118 yards on 25 carries (4.7 avg.) with one touchdown while adding a receiving score.

Denver forced a Dallas three-and-out on the first possession of the game and the Broncos' offense responded by driving 78 yards on eight plays, capped by a 10-yard touchdown pass from Siemian to wide receiver Emmanuel Sanders.

Shortly after kicker Brandon McManus missed a 49-yard field goal for Denver, the game was suspended for just over an hour due to inclement weather

Following the delay, the Cowboys strip-sacked Siemian on third down deep in Denver territory and took over on the Broncos' 3-vard line.

Dallas quarterback Dak Prescott found wide receiver Dez Bryant in the end zone to tie the game up at 7-7.

On the ensuing drive, McManus connected on a 50-yard attempt but a Cowboys penalty gave the Broncos first down on Dallas' 17-yard line. Siemian found Anderson for a 16-yard touchdown pass to put Denver up 14-7.

After a turnover on downs by Dallas, Siemian threw his second touchdown pass to Sanders—from six yards out—to give Denver a 21-7 lead.

Dallas kicker Dan Bailey booted a 56-yard field goal for Dallas to make the score 21-10 at the half.

Denver took charge of the game with a pair of touchdowns in the third quarter to go up 35-10.

The first drive took 15 plays and nearly a half quarter before a 2-yard touchdown pass from Siemian to tight end Virgil Green. The second took just two plays—capped by a 23-yard scoring run from Anderson—following an interception by cornerback Chris Harris Jr.

The Cowboys cut the lead to 35-17 on a 28-yard touchdown pass from Prescott to tight end Jason Witten early in the fourth quarter, but linebacker Von Miller (2 sacks) and the Denver defense didn't allow Dallas to get any closer.

The Broncos put an exclamation on the win with a 103-yard interception return by cornerback Aqib Talib with less than one minute remaining to give the home team the 42-17 win.

OFFICIALS:

Referee — Brad Allen (122); Umpire — Fred Bryan (11); Head Linesman — Jim Mello (48); Line Judge — Brian Bolinger (40); Side Judge — Jabir Walker (26); Field Judge — Tom Hill (97); Back Judge — Shawn Hochuli (83); Replay — Jim Lapetina

DENVER BRONCOS

OFFE	NSF		- DEFEN	ISF -	
				-	D W 16
WR	88	D. Thomas	DE	95	D. Wolfe
LT	72	G. Bolles	NT	94	D. Peko
LG	76	M. Garcia	DE	99	A. Gotsis
C	61	M. Paradis	SLB	48	S. Barrett
RG	65	R. Leary	WLB	58	V. Miller
RT	75	M. Watson	ILB	54	B. Marshall
TE	85	V. Green	ILB	51	T. Davis
WR	10	E. Sanders	LCB	21	A. Talib
RB	22	C. Anderson	RCB	25	C. Harris
QB	13	T. Siemian	CB	29	B. Roby
WR	16	B. Fowler	SS	31	J. Simmons

BRONCOS SUBSTITUTIONS: K 8 B.McManus, P 9 R.Dixon, WR 14 C.Latimer, S 20 J.Carter, S 26 D.Stewart, RB 28 J.Charles, FB 32 A.Janovich, RB 33 D.Henderson, S 34 W.Parks, CB 37 L.Doss, LS 42 C.Kreiter, ILB 50 Z.Anderson, ILB 52 C.Nelson, DE 57 D.Walker, G/C 60 C.McGovern, T 71 D.Stephenson, G 73 A.Barbre, TE 82 J.Heuerman, TE 83 A.Derby, WR 84 I.McKenzie, DT 90 K.Peko, OLB 91 K.Edebali, DE 96 S.Harris. DID NOT PLAY: QB 17 B.Osweiler. IMACTIVE: QB 12 P.Lynch, RB 23 D.Booker, CB 27 B.Langley, G 77 B.Turner, NT 78 A.Rubin, WR 87 J.Taylor, DE 92 Z.Kerr.

DALLAS COWBOYS

UEEE	MCE		DEEEN	IQF_	
WR	88	D. Bryant	DT	96	M. Collins
LT	77	T. Smith	DT	55	S. Paea
LG	79	C. Green	DE	90	D. Lawrence
C	72	T. Frederick	DE	93	B. Mayowa
RG	70	Z. Martin	MLB	54	J. Smith
RT	71	L. Collins	WLB	50	S. Lee
TE	82	J. Witten	CB	24	N. Carroll
WR	11	C. Beasley	CB	30	A. Brown
WR	83	T. Williams	CB	33	C. Awuzie
QB	4	D. Prescott	SS	38	J. Heath
RB	21	E. Elliot	FS	31	B. Jones
	WR LT LG C RG RT TE WR WR	WR 88 LT 77 LG 79 C 72 RG 70 RT 71 TE 82 WR 11 WR 83 QB 4	WR 11 C. Beasley WR 83 T. Williams QB 4 D. Prescott	WR 88 D. Bryant DT LT 77 T. Smith DT LG 79 C. Green DE C 72 T. Frederick DE RG 70 Z. Martin MLB RT 71 L. Collins WLB TE 82 J. Witten CB WR 11 C. Beasley CB WR 83 T. Williams CB QB 4 D. Prescott SS	WR 88 D. Bryant DT 96 LT 77 T. Smith DT 55 LG 79 C. Green DE 90 C 72 T. Frederick DE 93 RG 70 Z. Martin MLB 54 RT 71 L. Collins WLB 50 TE 82 J. Witten CB 24 WR 11 C. Beasley CB 30 WR 83 T. Williams CB 33 QB 4 D. Prescott SS 38

COWBOYS SUBSTITUTIONS: K 5 D.Bailey, P 6 C.Jones, WR 10 R.Switzer, WR 19 B.Butler, S 25 X.Woods, CB 27 J.Lewis, S 35 K.Frazier, FB 41 K.Smith, RB 45 R.Smith, LB 51 K.Wilber, OLB 52 J.Durant, LB 57 D.Wilson, C 73 J.Looney, T 75 B.Bell, TE 84 J.Hanna, WR 85 N.Brown, TE 87 G.Swaim, LS 91 L.Ladouceur, DT 92 B.Price, DE 97 T.Charlton, DL 98 T.Crawford, DE 99 C.Tapper. DID NOT PLAY: QB 17 K.Moore, RB 46 A.Morris. INACTIVE: QB 7 C.Rush, RB 20 D.McFadden, CB 23 B.Benwikere, CB 32 O.Scandrick, LB 56 J.Elliott, LB 59 A.Hitchens, G 64 J.Cooper.

			1	2	3	4	OT.	TOTAL	FIELD GOALS (m	ade () & mi	ssed)
/ISITOR	Dallas Co	wboys	0	10	0	7	0	17	D. Bailey (50	6)	
HOME	Denver Br	oncos	7	14	14	7	0	42	B. McManus 49	ŴR	
T	04	Clock	DI AV DI	CODIDTIO	N (Festive D	nind) (Duis	- I-f-\			SCO	DRE
Team	Qtr	Time	PLAT DI	SURIPTIO	N (Extra P	טווונ) (טרונ	e iiio)			Visitor	Home
BRONCOS	1	9:25	E.Sanders	10 yd. pas	s from T.Siei	mian (B.Mcl	Manus kick) (8-78, 3:45)		0	7
COWBOYS	3 2	12:39	D.Bryant	3 yd. pass f	rom D.Presc	ott (D.Bailey	kick) (2-3	, 0:46)		7	7
BRONCOS	2	5:54	C.Anderso	on 16 yd. pa	ss from T.Si	emian (B.M	cManus kid	ck) (14-81, 6:45)	7	14
BRONCOS	2	1:38	E.Sanders	6 yd. pass	from T.Siem	ian (B.McM	anus kick)	(8-51, 2:42)		7	2
COWBOYS	3 2	0:02	D.Bailey 5	6 yd. Field	Goal (8-37, 1	:36)	,	,		10	2
BRONCOS	3	7:56	V.Green 2	yd. pass fr	om T.Siemia	n (B.McMar	us kick) (1	5-75, 7:04)		10	28
BRONCOS	3	6:14	C.Anderso	on 23 yd. ru	n (B.McMan	us kick) (2-	23, 0:14)	,		10	35
COWBOYS	6 4	14:24	J.Witten 2	28 yd. pass	from D.Preso	cott (D.Baile	y kick) (6-3	39, 2:35)		17	3
BRONCOS	4	0:53	A Talih 10	3 vd interc	eption return	(R McMan	us kick)	,		17	4

								FIN	AL IN	DIVID	UAL STATISTICS	3								
			- [Dallas	s Cowb	oys								Denve	er Bro	ncos				
RUSHING			ATT	Г	YDS	A۱	/G		LG	TD	RUSHING		ATT	,	YDS	AV	G	L	ì	Т
D. Prescott			3		24		3.0		11	0	C. Anderson		20		81	4.		18		
E. Elliot			é		8	(1.9		5	0	J. Charles		10		40	4.		13		
R. Smith			2	2	8	4	.0		8	0	T. Siemian		6		19	3.	2		3	
TOTAL			14	1	40	2	.9		11	0	TOTAL		36		140	3.	9	18	3	
						TKD/										KD/				
PASSING		ATT	CMP	YE	os	YD 1	D	LG	IN	Rtg.	PASSING	ATT	CMP	YD	S	YD	TD	LG	IN	Rtg
D. Prescott		50	30	23	38 2	10	2	28	2	68.6	T. Siemian	32	22	23		/29	4	27	1	116.
TOTAL		50	30	23	38 2,	10	2	28	2	68.6	TOTAL	32	22	23	1 2/	/29	4	27	1	116.
PASS RECEIV	ING			N	10 Y	DS	A۱	/G	LG	TD	PASS RECEIVING			N	10	YDS	ı	AVG	LG	Т
J. Witten					10	97	9	.7	28	1	D. Thomas				6	71	1	11.8	27	
D. Bryant					7	59	8	.4	15	1	E. Sanders				6	62	1	10.3	25	
C. Beasley					4	33	8	.3	10	0	C. Anderson				3	36	1	12.0	16	
T. Williams					4	17		.3	6	0	C. Latimer				2	22	1	11.0	13	
E. Elliot					4	14		.5	9	0	V. Green				2	11		5.5	9	
B. Butler					1	18	18		18	0	J. Heuerman				1	15		15.0	15	
D. Duttel					'	10	10		10	0	B. Fowler				1	8		8.0	8	
											J. Charles				1	6		6.0	6	
TOTAL					30 2	38	7	.9	28	2	TOTAL				22	231		0.0	27	
INTERCEPTIO	NC			NO	YDS		AVG	.9	LG	TD	INTERCEPTIONS			NO	YDS	201	AVG	0.5	LG	TI
C. Jones	No			1	25		25.0		25	0	A. Talib			1	103		103.0		103	- "
G. JUHES				'	2:		20.0		20	U	C. Harris			1	23		23.0		23	
TOTAL				1	25	i	25.0		25	0	TOTAL			2	126	1	23.0 1 03.0		103	
PUNTING		NO	v	DS	AVG	NE	т	ТВ	IN20	LG	PUNTING	NO	1	YDS	AVG	: 1	NET	ТВ	IN20	l Li
C. Jones		NU 5		249	49.8	41.		1	2	62	R. Dixon		3	129	43.0		NE 1 86.7	0	111120	
TOTAL		5	2	249	49.8	41.	ŏ	1	2	62	TOTAL	•	3	129	43.0	J	6.7	0	1	48
PUNT RETUR	NS			NO	YDS	AVG		FC	LG	TD	PUNT RETURNS			NO	YDS	A۱	/G	FC	LG	i TD
R. Switzer				1	19	19.0		0	19	0	I. McKenzie			2	20	10	0.0	0	20) (
RETURNS				1	19	19.0		0	19	0	RETURNS			2	20	10	1.0	0	20) (
KICKOFF RET	URNS			NO	YDS	AVG		FC	LG	TD	KICKOFF RETURNS			NO	YDS	A۱	/G	FC	LG	i TI
											C. Latimer			1	25	25	5.0	0	25	5 (
RETURNS				0	0	0.0		0	0	0	RETURNS			1	25	25	i.0	0	25	5 (
Dallas Cowbo	ıys		0wn				Opp.			Out	Denver Broncos		Own				Opp.			Ou
FUMBLES	Fum	Lost	Rec.	Yds	TD	FF I	Rec.	Yds	TD:	Bnds	FUMBLES Fu	m Lost	Rec.	Yds	TD	FF	Rec.	Yds	TD	Bnd:
J. Heath	0	0	0	0	0	1	0	(0	0	J. Charles	1 0) 1	0	0	0	0	0	0) (
D. Lawrence	0	0		0	0	1	0	(0	T. Siemian	1 1	0	0	0	0	0	0		
M. Collins	0	0		0	0	0	1	6		0	1. Glottilati		0	·	·	0	Ü			,
TOTAL	0			0	0	2	1	E		0	TOTAL	2 1	1	0	0	0	0	0	0) (
									INAL	TEAN	I STATISTICS									
						(OWE	BOYS	BRC	ncos						C	OWBO	YS	BRO	NCOS
TOTAL FIRS	T DOW	NS						16		26	FGs - PATs Had B	ocked					(0-0		0-0
By Rushin	g							1		11	Net Punting Avera	ge						1.8		36.
By Passing								12		12	TOTAL RETURN Y			Includir	ng Kicko	offs)		44		14
By Penalty	N EFF	CIENIO	·V				2 4 4	3		3	No. and Yards I							-19		2-2
THIRD DOW FOURTH DO								-21% -40%		5-60% I-0-0%	No. and Yards I No. and Yards I							0-0 -25		1-2 2-12
TOTAL NET			WO I				۷-5-	-40% 268		380	PENALTIES Numb			turris				-25 -69		8-6
Total Offer			inc. tim	es thro	own pass	sing)		66		73	FUMBLES Number							0-0		2-
Average ga	ain per	offen			p	٥,		4.1		5.2	TOUCHDOWNS							2		
NET YARDS								40		178	Rushing							0		
Total Rush			na nla					14		39 4.6	Passing							2		
Average ga Tackles fo								2.9 1-5		4.6 3-6	Interceptions EXTRA POINTS M	ade_Atto	mnte					0 2-2		6-
NET YARDS			וייטו מוול	ı yarus	,			228		202	Kicking Made-A		ıııhı9					2-2 2-2		6-
Times thro			ost atte	emptine	g to pass	3		2-10		2-29	FIELD GOALS Mad		pts					1-1		0-
Gross yard	ds pass	ing						238		231	RED ZONE EFFICIE	NCY	•				1-3-3	3%		1009
PASS ATTEN							50-			2-22-1	GOAL TO GO EFFI	CIENCY					1-2-5		3-3-	1009
Avg gain p KICKOFFS N						1)		4.4 4-4-3		5.9 7-7-7	SAFETIES FINAL SCORE							0 17		۱ ۱
PUNTS Num				- rouch	IDAUKS			4-4-3 -49.8		7-7-7 3-43.0	TIME OF POSSESS	SION						17 :10		42 33:50
Had Block			ago				J	0.0		0.45.0	111112 01 1 000100						20			55.50
5.0010																				

							(1	Press B	ox Totals)								
PLAYER	UT	Α	TT	S-YDS	I-YDS	PD	FF	FR	PLAYER	UT	Α	TT	S-YDS	I-YDS	PD	FF	FF
B. Marshall	6	1	7	0-0	0-0	0	0	0	B. Roby	2	0	2	0-0	0-0	1	0	(
S. Barrett	4	3	7	0-0	0-0	0	0	0	D. Wolfe	1	1	2	0-0	0-0	0	0	(
C. Harris	6	0	6	0-0	1-23	2	0	0	A. Talib	1	0	1	0-0	1-103	3	0	(
J. Simmons	4	2	6	0-0	0-0	0	0	0	D. Peko	1	0	1	0-0	0-0	0	0	
W. Parks	4	0	4	0-0	0-0	0	0	0	C. Nelson	1	0	1	0-0	0-0	0	0	
A. Gotsis	2	2	4	0-0	0-0	0	0	0	S. Harris	0	1	1	0-0	0-0	0	0	
D. Stewart	3	0	3	0-0	0-0	0	0	0	K. Edebali	0	1	1	0-0	0-0	0	0	
V. Miller	2	0	2	2-10	0-0	1	0	0	TEAM TOTALS	37	11	48	2-10	2-126	7	0	

Regular Season Game #2 National Football League Game Summary

NFL Copyright © 2017 by The National Football League. All rights reserved. This summary and play-by-play is for the express purpose of assisting media in their coverage of the game; any other use of this material is prohibited without the written permission of the National Football League.

Updated: 9/18/2017

Date: Sunday, 9/17/2017						Dallas Cowbo		Updated: 9/18/2017 Start Time: 2:25 PM MDT								
						at Sports Authority	•									
						——— Game	Day '	Weather —								
Game We		-	-							•	•	1%, Wind: SouthWest 5 m				
Played Ou	utdoor (on Turf: (Grass						Ou	itdoor Weathe	er: Chan	ce of Thunder	storms, F	-alling to I	Mid 60s,	
-							Offic	ials ———								
		e: Allen,				-	-	, Fred (11)				Judge: Mello				
	_	e: Boling				Field Judge: I					Side	Judge: Walk	er, Jabir	(26)		
вас	K Juage	e: Hochu	III, Sna	awn (83)		Replay Official: I	•									
							- Line	eups ———								
				Dallas Cowboys							Denver	Broncos				
		Offense				Defense		:		Offense				fense		
WR		.Bryant				M.Collins		WR		D. Thomas		DE	95 D.W			
LT		.Smith				S.Paea		LT		G.Bolles		NT	94 D.Pe			
LG		.Green				D.Lawrence		LG		M.Garcia		DE	99 A.G			
С		.Fredericl .Martin	(MLB		B.Mayowa J.Smith		C RG		M.Paradis R.Leary		SLB WLB	48 S.Ba			
RG RT		Collins		WLB		S.Lee		RT		M.Watson		ILB	54 B.M			
TE		Witten				N.Carroll		TE		V.Green		ILB	54 B.M			
WR		.Beasley		CB		A.Brown		WR		E.Sanders		LCB	21 A.Ta			
WR		.Williams				C.Awuzie		RB		C.Anderson		RCB	25 C.Ha			
QB		.Prescott				J.Heath		QB		T.Siemian		СВ	29 B.Rd			
RB		.Elliott				B.Jones		WR		B.Fowler		SS	31 J.Sir	-		
				- Substitutions —							– Subst	itutions —				
27 J.Lewi 52 J.Dura 85 N.Brov	s, S 35 int, LB ! wn, TE :	K.Frazier 57 D.Wils 87 G.Swa	FB 4 son, C nim, L	1 K.Smith, RB 45 F	R.Sm B.B∈	Butler, S 25 X.Woods ith, LB 51 K.Wilber, ell, TE 84 J.Hanna, W 2 B.Price, DE 97	OLB	RB 28 J.Cha L.Doss, LS 4 G/C 60 C.Mo	rles, 2 C.I Gove	FB 32 A.Jano Kreiter, ILB 50 ern, T 71 D.St	vich, RB) Z.Ande ephense	:.Latimer, S 20 33 D.Henders erson, ILB 52 (on, G 73 A.Bai 90 K.Peko, O	son, S 34 C.Nelson, bre, TE 8	W.Parks, DE 57 D. 82 J.Heue	CB 37 Walker, rman,	
				- Did Not Play —							– Did N	lot Play —				
QB 17 K.N	Moore,	RB 46 A.		,				QB 17 B.Osv	veile			,				
				- Not Active —							– Not	Active —				
				en, CB 23 B.Benwik G 64 J.Cooper	ere,	CB 32 O.Scandrick,	LB	,		RB 23 D.Booke J.Taylor, DE 9		7 B.Langley, G	3 77 B.Tu	rner, NT	78	
						Field Goals	s (mad	de () & miss	ed) _							
D.Bailey				(56)				B.McManus				49WR				
								1		2	3	4		ОТ	Total	
VISITOR:		Dallas	Cowk	ooys				0		10	0	7		0	17	
HOME:		Denve	er Broi	ncos				7		14	14	7		0	42	
						So	corin	g Plays ——								
Team	C	Ωtr -	Γime	Play Description) (E	xtra Point) (Drive	Info)							Visitor	Home	
Broncos		1	9:25	E.Sanders 10 yd.	pass	from T.Siemian (B.M	McMar	nus kick) (8-78	8, 3:4	45)				0	7	
Cowboys		2	12:39	D.Bryant 3 yd. pa	ss fr	om D.Prescott (D.Ba	iley ki	ck) (2-3, 0:46)					7	7	
Broncos		2		=		ss from T.Siemian (B								7	14	
Broncos		2		= :		from T.Siemian (B.M	cManı	us kick) (8-51,	, 2:42	2)				7	21	
Cowboys		2		D.Bailey 56 yd. Fi										10	21	
Broncos		3		- ·		om T.Siemian (B.McN			7:04	.)				10	28	
Broncos		3		=		(B.McManus kick) (. = '					10	35	
Cowboys						rom D.Prescott (D.Ba			35)					17	35	
Broncos		4	U:53	A. Falio 103 yd. in	lerce	eption return (B.McM	ıanus	KICK)						17	42	

Regular Season Game #2 National Football League Game Summary

NFL Copyright © 2017 by The National Football League. All rights reserved. This summary and play-by-play is for the express purpose of assisting media in their coverage of the game; any other use of this material is prohibited without the written permission of the National Football League.

Updated: 9/18/2017

Paid Attendance: 76,919 Time: 4:15

Final Individual Statistics

Dallas Cowboys										Denver Broncos									
RUSHING			ATT	YDS	AVG	LG	TD	RUSH	IING				ATT	YDS	AVG	LG	TD		
D.Prescott			3	24	8.0	11	0	C.And	erson				25	118	4.7	28	1		
E.Elliott			9	8	0.9	5	0	J.Char	les				9	46	5.1	14	0		
R.Smith			2	8	4.0	8	0	T.Sien	nian				5	14	2.8	6	0		
Total			14	40	2.9	11	0	Total					39	178	4.6	28	1		
PASSING	ATT	CMP	YDS	SK/YD	TD L	G IN	RT	PASS	ING		ATT	CMP	YDS	SK/YD	TD	LG IN	RT		
D.Prescott	50	30	238	2/10	2 2	8 2	68.6	T.Sien	nian		32	22	231	2/29	4	27 1	116.0		
Total	50	30	238	2/10	2 2	8 2	68.6	Total			32	22	231	2/29	4	27 1	116.0		
PASS RECEIVING		TAR	REC	YDS	AVG	LG	TD	PASS	RECE	IVING		TAR	REC	YDS	AVG	LG	TD		
J.Witten		13	10	97	9.7	28	1	D. Tho	omas			8	6	71	11.8	27	0		
D.Bryant		16	7	59	8.4	15	1	E.Sano				8	6	62	10.3	25	2		
C.Beasley		8	4	33	8.3	10	0	C.And				3	3	36	12.0	16	1		
T.Williams		5	4	17	4.3	6	0	C.Latir				2	2	22	11.0	13	0		
E.Elliott		5	4	14	3.5	9	0	V.Gree				3	2	11	5.5	9	1		
B.Butler		2	1	18	18.0	18	0	J.Heue				1	1	15	15.0	15	0		
								B.Fow				3	1	8	8.0	8	0		
								J.Char A.Derk				1 1	1	6 0	6.0 0.0	6 0	0		
Total		49	30	238	7.9	28	2	Total	Jy			30	22	231	10.5	27	4		
INTERCEPTIONS		47		YDS) (FDI	ΓIONS		30		YDS	AVG	LG			
			NO		AVG	LG	TD			TIONS			NO				TD		
J.Lewis			1	25	25.0	25	0	A.Talik					1	103	103.0	103	1		
Total			1	25	25.0	25	0	C.Harr Total	IS				1 2	23 126	23.0 63.0		0 1		
	NO	\/D0									NO	\/D0							
PUNTING	NO	YDS	AVG	NET	TB	IN20	LG	PUNT			NO	YDS	AVG	NET	ТВ	IN20	LG		
C.Jones	5	249	49.8	41.8	1	2	62	R.Dixo	n		3	129	43.0	36.7	0		48		
Total	5	249	49.8	41.8	1	2	62	Total			3	129	43.0	36.7	0	1	48		
PUNT RETURNS		NO	YDS	AVG	FC	LG	TD	PUNT		JRNS		NO	YDS	AVG	FC	LG	TD		
R.Switzer		1	19	19.0	0	19	0	I.McKe				2	20	10.0	0		0		
[DOWNED]		1	0	0.0	0	0	0	_		UNDS]		2	0	0.0	0		0		
[OUT OF BOUNDS]		1	0	0.0	0	0	0					1	0	0.0	0		0		
Total		1	19	19.0	0	19	0	Total				2	20	10.0	0		0		
KICKOFF RETURNS		NO	YDS	AVG	FC	LG	TD	KICK	OFF R	ETURNS		NO	YDS	AVG	FC	LG	TD		
[TOUCHBACK]		7	0	0.0	0	0	0	C.Latir				1	25	25.0	0	25	0		
Total		0	0	0.0	0	0	0	[TOUC	CHBAC	K]		3 1	0 25	0.0 25.0	0		0		
		U	U	0.0	U	U	U	TOtal				'	23	25.0	U	23	0		
Dallas Cowbo	oys																		
FUMBLES				FUM	LOST	OV	VN-REC	YDS	TD	FORCED	OPP	-REC	YDS	TD	OUT	-BDS			
J.Heath				0	0		0	0	0	1		0	0	0		0			
D.Lawrence				0	0		0	0	0	1		0	0	0		0			
M.Collins				0	0		0		0	0		1	6	0		0			
Total				0	0		0	0	0	2		1	6	0		0			
Denver Bron	cos																		
FUMBLES				FUM	LOST	OV	VN-REC	YDS	TD	FORCED	OPP	-REC	YDS	TD	OUT	-BDS			
C.Latimer				1	0		1	0	0	0		0	0	0		0			
T.Siemian				1	1		0	0	0	0		0	0	0		0			
Total				2	1		1	0	0	0		0	0	0		0			

Final Team Statistics

	Visitor Cowboys	Home Broncos
TOTAL FIRST DOWNS	16	26
By Rushing	1	11
By Passing	12	12
By Penalty	3	3
THIRD DOWN EFFICIENCY	3-14-21%	9-15-60%
FOURTH DOWN EFFICIENCY	2-5-40%	0-0-0%
TOTAL NET YARDS	268	380
Total Offensive Plays (inc. times thrown passing)	66	73
Average gain per offensive play	4.1	5.2
NET YARDS RUSHING	40	178
Total Rushing Plays	14	39
Average gain per rushing play	2.9	4.6
Tackles for a loss-number and yards	1-5	3-6
NET YARDS PASSING	228	202
Times thrown - yards lost attempting to pass	2-10	2-29
Gross yards passing	238	231
PASS ATTEMPTS-COMPLETIONS-HAD INTERCEPTED	50-30-2	32-22-1
Avg gain per pass play (inc.# thrown passing)	4.4	5.9
KICKOFFS Number-In End Zone-Touchbacks	4-4-3	7-7-7
PUNTS Number and Average	5-49.8	3-43.0
Had Blocked	0	0
FGs - PATs Had Blocked	0-0	0-0
Net Punting Average	41.8	36.7
TOTAL RETURN YARDAGE (Not Including Kickoffs)	44	146
No. and Yards Punt Returns	1-19	2-20
No. and Yards Kickoff Returns	0-0	1-25
No. and Yards Interception Returns	1-25	2-126
PENALTIES Number and Yards	8-69	8-61
FUMBLES Number and Lost	0-0	2-1
TOUCHDOWNS	2	6
Rushing	0	1
Passing	2	4
Interceptions	0	1
EXTRA POINTS Made-Attempts	2-2	6-6
Kicking Made-Attempts	2-2	6-6
FIELD GOALS Made-Attempts	1-1	0-1
RED ZONE EFFICIENCY	1-3-33%	4-4-100%
GOAL TO GO EFFICIENCY	1-2-50%	3-3-100%
SAFETIES	0	0
FINAL SCORE	17	42
TIME OF POSSESSION	26:10	33:50

Dallas Cowboys vs Denver Broncos 9/17/2017 at Sports Authority Field at Mile High

Ball Possession And Drive Chart

#	Time Recd	Time Lost		How Ball Obtained	Drive	# Play	Yds Gain	Yds Pen	Net Yds	1st Down	Last Scrm	How Given Up	
					Began	,						·	
1	15:00	13:10		Kickoff	DAL 25	3	9	0	9	0	DAL 34	Punt	
2	9:25	6:23	3:02	Kickoff 	DAL 25	4	20	-5 	15 	1	DAL 40	Punt	
3	2:24	14:48	2:36	Missed FG	DAL 39	6	22	0	22	1	DEN 39	Punt	
4	13:25	12:39	0:46	Fumble	DEN 3	2	3	0	3	1	* DEN 3	Touchdown	
5	5:54	4:20	1:34	Kickoff	DAL 25	3	6	-10	-4	0	DAL 21	Punt	
6	1:38	0:02	1:36	Kickoff	DAL 25	8	37	0	37	2	DEN 38	Field Goal	
7	7:56	6:28	1:28	Kickoff	DAL 25	2	-5	15	10	1	DAL 35	Interception	
8	6:14	2:10	4:04	Kickoff	DAL 25	11	33	0	33	2	DEN 42	Downs	
9	1:59	14:24	2:35	Interception	DEN 39	6	44	-5	39	2	DEN 28	Touchdown	
10	12:23	11:33	0:50	Punt	DAL 19	3	7	0	7	0	DAL 26	Punt	
11	6:13	3:46	2:27	Punt	DAL 35	8	53	5	58	3	* DEN 7	Downs	
12	3:22	0:53	2:29	Punt	DEN 37	9	31	0	31	3	* DEN 6	Interception	
13	0:53	0:00	0:53	Kickoff	DAL 25	2	8	0	8	0	DAL 33	End of Game	
				(489) Ave	rage DAL 38								
D	enver Br	oncos											
#	Time Recd	Time Lost		How Ball Obtained	Drive Began	# Play	Yds Gain	Yds Pen	Net Yds	1st Down	Last Scrm	How Given Up	
1	13:10	9:25	3:45	Punt	DEN 22	8	78	0	78	4	* DAL 10	Touchdown	
2	6:23	2:24	3:59	Punt	DEN 6	10	63	0	63	3	DAL 31	Missed FG	
3	14:48	13:25	1:23	Punt	DEN 20	3	-11	0	-11	0	DEN 25	Fumble	
4	12:39	5:54	6:45	Kickoff	DEN 19	14	66	15	81	6	* DAL 16	Touchdown	
5	4:20	1:38	2:42	Punt	DEN 49	8	51	0	51	4	* DAL 6	Touchdown	
6	0:02	0:00	0:02	Kickoff	DEN 25	1	-1	0	-1	0	DEN 25	End of Half	
7	15:00	7:56	7:04	Kickoff	DEN 25	15	75	0	75	6	* DAL 2	Touchdown	
8	6:28	6:14	0:14	Interception	DAL 23	2	23	0	23	1	DAL 23	Touchdown	
9	2:10	1:59	0:11	Downs	DEN 42	1	0	0	0	0	DEN 42	Interception	
10	14:24	12:23	2:01	Kickoff	DEN 25	3	8	0	8	0	DEN 33	Punt	
11	11:33	6:13	5:20	Punt	DEN 6	6	25	-1	24	2	DEN 30	Punt	
12	3:46	3:22	0:24	Downs	DEN 7	3	3	0	3	0	DEN 10	Punt	
				(323) Ave	rage DEN 27								
	scide on	onent's	20										
 * ir	iside opp												
	e of Poss	ession b	y Quar	ter				1st	: 2	2nd	3rd	4th OT	Tota
	of Poss	ession b las Cowb	_	ter				1st 7:16		?nd :08		4th OT 7:15	Tota 26:1

Cowboys: 7 - DAL 25

Broncos: 4 - DEN 24

Kickoff Drive No.-Start Average

Dallas Cowboys vs Denver Broncos 9/17/2017 at Sports Authority Field at Mile High

Final Defensive Statistics

Dallas Cowboys			R	egular	Defens	ive Pla	ays					S	pecial ⁻	Team	ıs			Misc		
	TKL	AST	COMB	SK	/ YDS	TFL	Q	IN	PD	FF	FR	TKL	AST	FF	FR	BL	TKL	AST	FF	FR
J.Smith	3	7	10	0	0	0	0	0	0	0	0	0	0	0	0	0	0	0	0	0
S.Lee	8	1	9	0	0	1	0	0	0	0	0	0	0	0	0	0	0	0	0	0
A.Brown	7	0	7	0	0	0	0	0	1	0	0	0	0	0	0	0	0	0	0	0
D.Lawrence	5	2	7	2	29	1	2	0	0	1	0	0	0	0	0	0	0	0	0	0
J.Lewis	6	0	6	0	0	0	0	1	1	0	0	0	0	0	0	0	0	0	0	0
B.Mayowa	2	2	4	0	0	0	0	0	0	0	0	0	0	0	0	0	0	0	0	0
K.Frazier	3	0	3	0	0	0	0	0	0	0	0	0	0	0	0	0	0	0	0	0
B.Price	3	0	3	0	0	0	0	0	0	0	0	0	0	0	0	0	0	0	0	0
J.Heath	2	1	3	0	0	0	0	0	1	0	0	2	0	1	0	0	0	0	0	0
D.Wilson	2	0	2	0	0	0	0	0	0	0	0	0	0	0	0	0	0	0	0	0
B.Jones	2	0	2	0	0	0	0	0	0	0	0	0	0	0	0	0	0	0	0	0
K.Wilber	1	0	1	0	0	0	0	0	0	0	0	1	0	0	0	0	0	0	0	0
N.Carroll	1	0	1	0	0	0	0	0	0	0	0	0	0	0	0	0	0	0	0	0
S.Paea	1	0	1	0	0	1	0	0	0	0	0	0	0	0	0	0	0	0	0	0
C.Tapper	1	0	1	0	0	0	0	0	0	0	0	0	0	0	0	0	0	0	0	0
T.Charlton	1	0	1	0	0	1	0	0	0	0	0	0	0	0	0	0	0	0	0	0
M.Collins	0	1	1	0	0	0	1	0	0	0	1	0	0	0	0	0	0	0	0	0
T.Crawford	0	1	1	0	0	0	0	0	0	0	0	0	0	0	0	0	0	0	0	0
R.Smith	0	0	0	0	0	0	0	0	0	0	0	1	0	0	0	0	0	0	0	0
C.Green	0	0	0	0	0	0	0	0	0	0	0	0	0	0	0	0	1	0	0	0
Total	48	15	63	2	29	4	3	1	3	1	1	4	0	1	0	0	1	0	0	0

TKL = Tackle AST = Assist COMB = Combined QH=QB Hit IN = Interception PD = Pass Defense FF = Forced Fumble FR = Fumble Recovery

Denver Broncos			R	egular	Defensi	ive Pla	ays					S	pecial [*]	Team	ıs			Misc		
Т	ΓKL	AST	COMB	SK	/ YDS	TFL (ЭΗ	IN	PD	FF	FR	TKL	AST	FF	FR	BL	TKL	AST	FF	FR
B.Marshall	6	1	7	0	0	0	0	0	0	0	0	0	0	0	0	0	0	0	0	0
S.Barrett	4	3	7	0	0	0	1	0	0	0	0	0	0	0	0	0	0	0	0	0
C.Harris	6	0	6	0	0	0	0	1	2	0	0	0	0	0	0	0	0	0	0	0
J.Simmons	4	2	6	0	0	0	0	0	0	0	0	0	0	0	0	0	0	0	0	0
W.Parks	4	0	4	0	0	0	0	0	0	0	0	0	0	0	0	0	0	0	0	0
A.Gotsis	2	2	4	0	0	0	0	0	0	0	0	0	0	0	0	0	0	0	0	0
D.Stewart	3	0	3	0	0	1	0	0	0	0	0	0	0	0	0	0	0	0	0	0
V.Miller	2	0	2	2	10	2	5	0	1	0	0	0	0	0	0	0	0	0	0	0
B.Roby	2	0	2	0	0	0	0	0	1	0	0	0	0	0	0	0	0	0	0	0
D.Wolfe	1	1	2	0	0	1	1	0	0	0	0	0	0	0	0	0	0	0	0	0
A.Talib	1	0	1	0	0	0	0	1	3	0	0	0	0	0	0	0	0	0	0	0
D.Peko	1	0	1	0	0	0	0	0	0	0	0	0	0	0	0	0	0	0	0	0
C.Nelson	1	0	1	0	0	0	0	0	0	0	0	0	0	0	0	0	0	0	0	0
S.Harris	0	1	1	0	0	0	0	0	0	0	0	0	0	0	0	0	0	0	0	0
K.Edebali	0	1	1	0	0	0	0	0	0	0	0	0	0	0	0	0	0	0	0	0
C.Kreiter	0	0	0	0	0	0	0	0	0	0	0	1	0	0	0	0	0	0	0	0
C.Latimer	0	0	0	0	0	0	0	0	0	0	0	0	0	0	1	0	0	0	0	0
R.Leary	0	0	0	0	0	0	0	0	0	0	0	0	0	0	0	0	2	0	0	0
Total	37	11	48	2	10	4	7	2	7	0	0	1	0	0	1	0	2	0	0	0

Dallas Cowboys vs Denver Broncos 9/17/2017 at Sports Authority Field at Mile High

First Half Summary

						FIL						,								
		PE	RIOD S	CORES							TIM	ME C	F POSSES	SION						
Cowboys			0	10 = 1	0			C	owbo	ys			11:24							
Broncos			7	14 = 2	1				ronco				18:36							
Toom	O+=	Tim -	Dlev: D	000011	tion (Fut		n+)				Plays ———						17	icite-		lom -
Team -	Qtr		•	•	tion (Ext		-	-									VI	isitor		lome
Broncos	1			-							s kick) (8-78, 3:4	5)						0		7
Cowboys	2		_	-					-		() (2-3, 0:46)							7		7
Broncos	2										nus kick) (14-81, 6)					7		14
Broncos	2			_	•				vicivian	ius	kick) (8-51, 2:42)						7		21
Cowboys	2	0:02	D.Balley	y 56 ya	. Field Go	ai (8-3	7, 1:	36)										10		21
TOTAL FIRE	- DOWNE												Dallas	Cowboy			Der	iver B		
TOTAL FIRST	wns Rushir	na-Pacci	na-hy P	enalty										0 - 5 -	5 0			8	- 8 -	17 - 1
THIRD DOWN		-	ilg-by i	Criaity										1-6-17	-				7-57	
TOTAL NET		•••)7			4-		46
	fensive Pla	VS													25					43
NET YARDS		yS													2					96
NET YARDS															2 35					50
	ards Passir	na													5					79
	rown-yards	Ū	empting	ı to pas	s									0-					2-2	
Pass Attempt	-												2	20 - 14 -	_			21 -		
Punts-Number	_			ССРІСС	-								_	4 - 46	-					- 0
Penalties-Nu		•												3 - 3					_	- 0
Fumbles-Nur														0 -					2 -	- 1
Red Zone Eff	iciency													1-1-100°	%			3-3	-100)%
Average Driv	•													DAL 3	9			D	EN:	24
			allas C	owboy	/S								D	enver E	Broncos	 S				
RUSHING				ATT	YDS	AVG	<u> </u>	LG	TD		RUSHING				ATT	YDS	AVG	i	LG	TD
D.Prescott				1	7	7.0		7	0		C.Anderson				12	58	4.8	<u> </u>	28	
E.Elliott				4	5	1.3		3	0		J.Charles				4	25	6.3		14	(
									_		T.Siemian				4	13	3.3		6	(
Total				5	12	2.4		7	0		Total				20	96	4.8		28	(
											PASSING		A T.T.							
PASSING		ATT	CMP	YDS	SK/YD	TD	LG	IN	RT		FASSING		ATT	CMP	YDS	SK/YD	TD	LG I	N	RT
						TD 1														
D.Prescott		ATT 20 20	14	85	0/0	TD 1 1	15	0 0	94.8		T.Siemian		21	16	179	2/29	TD 3 3	27	0	140.7
D.Prescott Total	MING	20	14 14	85 85	0/0	1	15 15	0	94.8 94.8		T.Siemian Total	VIC.		16 16	179 179	2/29 2/29	3	27 27	0	140.7 140.7
D.Prescott Total PASS RECEI	VING	20	14 14 TAR	85 85 REC	0/0 0/0 YDS	1 1 AVG	15 15	0 0 LG	94.8 94.8 TD		T.Siemian Total PASS RECEIVII	NG	21	16 16 TAR	179 179 REC	2/29 2/29 YDS	3 3 AVG	27 27	0 0 LG	140.7 140.7
D.Prescott Total PASS RECEI J.Witten	VING	20	14 14 TAR 5	85 85 REC	0/0 0/0 YDS 32	1 1 AVG 6.4	15 15	0 0 LG 9	94.8 94.8 TD		T.Siemian Total PASS RECEIVII D. Thomas	NG	21	16 16 TAR	179 179 REC	2/29 2/29 YDS 64	3 3 AVG 12.8	27 27	0 0 LG 27	140.7 140.7
D.Prescott Total PASS RECEI J.Witten D.Bryant	VING	20	14 14 TAR 5 6	85 85 REC 5 4	0/0 0/0 YDS 32 34	1 1 AVG 6.4 8.5	15 15	0 0 LG 9 15	94.8 94.8 TD 0 1		T.Siemian Total PASS RECEIVII D. Thomas E.Sanders	NG	21	16 16 TAR 5 5	179 179 REC 5 4	2/29 2/29 YDS 64 46	3 3 AVG 12.8 11.5	27 27	0 0 LG 27 25	140.7 140.7 TE
D.Prescott Total PASS RECEI J.Witten D.Bryant T.Williams	VING	20	14 14 TAR 5 6 3	85 85 REC 5 4 2	0/0 0/0 YDS 32 34 10	1 1 AVG 6.4 8.5 5.0	15 15	0 0 LG 9 15 6	94.8 94.8 TD 0 1		T.Siemian Total PASS RECEIVII D. Thomas E.Sanders C.Anderson	NG	21	16 16 TAR 5 5 2	179 179 REC 5 4 2	2/29 2/29 YDS 64 46 24	3 3 AVG 12.8 11.5 12.0	27 27	0 0 LG 27 25 16	140.7 140.7 TE
D.Prescott Total PASS RECEI J.Witten D.Bryant T.Williams E.Elliott	VING	20	14 14 TAR 5 6 3 2	85 85 REC 5 4 2	0/0 0/0 YDS 32 34 10 3	1 1 AVG 6.4 8.5 5.0 1.5	15 15	0 0 LG 9 15 6 4	94.8 94.8 TD 0 1 0	- -	T.Siemian Total PASS RECEIVIT D. Thomas E.Sanders C.Anderson C.Latimer	NG	21	16 16 TAR 5 5 2 2	179 179 REC 5 4 2	2/29 2/29 YDS 64 46 24 22	3 3 AVG 12.8 11.5 12.0 11.0	27 27	0 0 LG 27 25 16 13	140.7 140.7 TE
D.Prescott Total PASS RECEI J.Witten D.Bryant T.Williams E.Elliott C.Beasley	VING	20	14 14 TAR 5 6 3 2 3	85 85 REC 5 4 2 2	0/0 0/0 YDS 32 34 10 3 6	1 1 AVG 6.4 8.5 5.0 1.5 6.0	15 15	0 0 LG 9 15 6 4 6	94.8 94.8 TD 0 1 0 0		T.Siemian Total PASS RECEIVIT D. Thomas E.Sanders C.Anderson C.Latimer V.Green	NG	21	16 16 TAR 5 5 2 2 2	179 179 REC 5 4 2 2	2/29 2/29 YDS 64 46 24 22 9	3 3 AVG 12.8 11.5 12.0 11.0 9.0	27 27	0 0 27 25 16 13 9	140.7 140.7 TE
D.Prescott Total PASS RECEI J.Witten D.Bryant T.Williams E.Elliott	VING	20	14 14 TAR 5 6 3 2	85 85 REC 5 4 2	0/0 0/0 YDS 32 34 10 3	1 1 AVG 6.4 8.5 5.0 1.5	15 15	0 0 LG 9 15 6 4	94.8 94.8 TD 0 1 0		T.Siemian Total PASS RECEIVIT D. Thomas E.Sanders C.Anderson C.Latimer V.Green B.Fowler	NG	21	16 16 TAR 5 5 2 2 2 2	179 179 REC 5 4 2 2 1	2/29 2/29 YDS 64 46 24 22 9	3 3 AVG 12.8 11.5 12.0 11.0 9.0 8.0	27 27	0 0 27 25 16 13 9	140.7 140.7 TE
D.Prescott Total PASS RECEI J.Witten D.Bryant T.Williams E.Elliott C.Beasley	VING	20	14 14 TAR 5 6 3 2 3	85 85 REC 5 4 2 2	0/0 0/0 YDS 32 34 10 3 6	1 1 AVG 6.4 8.5 5.0 1.5 6.0	15 15 i	0 0 LG 9 15 6 4 6	94.8 94.8 TD 0 1 0 0		T.Siemian Total PASS RECEIVIT D. Thomas E.Sanders C.Anderson C.Latimer V.Green	NG	21	16 16 TAR 5 5 2 2 2	179 179 REC 5 4 2 2	2/29 2/29 YDS 64 46 24 22 9	3 3 AVG 12.8 11.5 12.0 11.0 9.0	27 27	0 0 27 25 16 13 9	140.7 140.7 TE
D.Prescott Total PASS RECEI J.Witten D.Bryant T.Williams E.Elliott C.Beasley B.Butler		20	14 14 TAR 5 6 3 2 3 1	85 85 REC 5 4 2 2 1 0	0/0 0/0 YDS 32 34 10 3 6 0	1 1 AVG 6.4 8.5 5.0 1.5 6.0 0.0	15 15	0 0 LG 9 15 6 4 6 0	94.8 94.8 TD 0 1 0 0 0		T.Siemian Total PASS RECEIVII D. Thomas E.Sanders C.Anderson C.Latimer V.Green B.Fowler J.Charles	NG	21	16 16 TAR 5 5 2 2 2 2 3 1 20	179 179 REC 5 4 2 2 1 1	2/29 2/29 YDS 64 46 24 22 9 8 6	3 3 AVG 12.8 11.5 12.0 11.0 9.0 8.0 6.0 11.2	27 27	0 0 27 25 16 13 9 8 6	140.7 140.7 TE
D.Prescott Total PASS RECEI J.Witten D.Bryant T.Williams E.Elliott C.Beasley B.Butler Total		20 20	14 14 TAR 5 6 3 2 3 1	85 85 REC 5 4 2 2 1 0	0/0 0/0 YDS 32 34 10 3 6 0	1 1 AVG 6.4 8.5 5.0 1.5 6.0 0.0	15 15 15	0 0 15 6 4 6 0 15	94.8 94.8 TD 0 1 0 0 0		T.Siemian Total PASS RECEIVIT D. Thomas E.Sanders C.Anderson C.Latimer V.Green B.Fowler J.Charles Total		21 21 Special	16 16 TAR 5 5 2 2 2 2 3 1 20	179 179 REC 5 4 2 2 1 1 1 16	2/29 2/29 YDS 64 46 24 22 9 8 6 179	3 3 AVG 12.8 11.5 12.0 11.0 9.0 8.0 6.0 11.2	27 27	0 0 27 25 16 13 9 8 6 27	140.7 140.7 TE
D.Prescott Total PASS RECEI J.Witten D.Bryant T.Williams E.Elliott C.Beasley B.Butler Total Dallas Cowb		20	14 14 TAR 5 6 3 2 3 1 20	85 85 REC 5 4 2 2 1 0	0/0 0/0 YDS 32 34 10 3 6 0 85 Regu	1 1 6.4 8.5 5.0 1.5 6.0 0.0	15 15 15 15	0 0 15 6 4 6 0 15	94.8 94.8 TD 0 1 0 0 0 1 Plays	IN	T.Siemian Total PASS RECEIVII D. Thomas E.Sanders C.Anderson C.Latimer V.Green B.Fowler J.Charles Total		21 21 Special	16 16 TAR 5 5 2 2 2 2 3 1 20 Teams	179 179 REC 5 4 2 2 1 1 1 16	2/29 2/29 YDS 64 46 24 22 9 8 6 179	3 3 12.8 11.5 12.0 11.0 9.0 8.0 6.0 11.2 M	27 27 27 3 3 3 3 3 3 3 3 3 3 3 3 3 3 3 3	0 0 0 27 25 16 13 9 8 6 27	140.7 140.7 TE
D.Prescott Total PASS RECEI J.Witten D.Bryant T.Williams E.Elliott C.Beasley B.Butler Total Dallas Cowb		20 20	14 14 TAR 5 6 3 2 3 1 20 L AS	85 85 REC 5 4 2 2 1 0 14	0/0 0/0 YDS 32 34 10 3 6 0 85 Regu	1 1 6.4 8.5 5.0 1.5 6.0 0.0 6.1 ular De	15 15 15 15 15 16 16 17 17 17 17 17 17 17 17 17 17 17 17 17	0 0 15 6 4 6 0 15	94.8 94.8 TD 0 1 0 0 0 0 1 Plays	IN (T.Siemian Total PASS RECEIVII D. Thomas E.Sanders C.Anderson C.Latimer V.Green B.Fowler J.Charles Total		21 21 Special TKL AS 0	16 16 TAR 5 5 2 2 2 3 1 20 Teams T FF 0 0	179 179 REC 5 4 2 2 1 1 1 16	2/29 2/29 YDS 64 46 24 22 9 8 6 179	3 3 3 12.8 11.5 12.0 11.0 9.0 6.0 11.2 M	27 27 27 Sisc ST I 0	0 0 1 27 25 16 13 9 8 6 27	140.7. TE
D.Prescott Total PASS RECEI J.Witten D.Bryant T.Williams E.Elliott C.Beasley B.Butler Total Dallas Cowb		20 20	14 14 TAR 5 6 3 2 3 1 20 L AS	85 85 REC 5 4 2 2 1 0 14	0/0 0/0 YDS 32 34 10 3 6 0 85 Regu	1 1 6.4 8.5 5.0 1.5 6.0 0.0 6.1 diar De	15 15 15 15 16 16 16 16 16 17 17 18 18 18 18 18 18 18 18 18 18 18 18 18	0 0 15 6 4 6 0 15 Sive P	94.8 94.8 TD 0 1 0 0 0 1 Plays Q	IN (T.Siemian Total PASS RECEIVII D. Thomas E.Sanders C.Anderson C.Latimer V.Green B.Fowler J.Charles Total	.)	Special TKL AS 0 0	16 16 TAR 5 5 2 2 2 2 3 1 20 Teams T FF 0 0	179 179 REC 5 4 2 2 1 1 1 16	2/29 2/29 YDS 64 46 24 22 9 8 6 179 BL TK 0	3 3 12.8 11.5 12.0 11.0 9.0 6.0 11.2 M	27 27 27 3 3 3 4 4 4 7 7 8 7 8 7 8 7 8 7 8 7 8 7 8 7 8	0 0 1 27 25 16 13 9 8 6 27	140.7. TE
D.Prescott Total PASS RECEI J.Witten D.Bryant T.Williams E.Elliott C.Beasley B.Butler Total Dallas Cowb		20 20	14 14 TAR 5 6 3 2 3 1 20 L AS 6 5	85 85 REC 5 4 2 2 1 0 14	0/0 0/0 YDS 32 34 10 3 6 0 85 Regu	1 1 6.4 8.5 5.0 1.5 6.0 0.0 6.1 ular De	15 15 15 15 15 16 16 17 17 17 17 17 17 17 17 17 17 17 17 17	0 0 0 LG 9 15 6 4 6 0 T5 Sive P	94.8 94.8 TD 0 1 0 0 0 0 1 Plays	IN ()	T.Siemian Total PASS RECEIVII D. Thomas E.Sanders C.Anderson C.Latimer V.Green B.Fowler J.Charles Total))	21 21 Special TKL AS 0	16 16 TAR 5 5 2 2 2 3 1 20 Teams T FF 0 0	179 179 REC 5 4 2 2 1 1 1 16	2/29 2/29 YDS 64 46 24 22 9 8 6 179	3 3 3 12.8 11.5 12.0 11.0 9.0 6.0 11.2 M	27 27 27 Sisc ST I 0	0 0 1 27 25 16 13 9 8 6 27	140 140 TE

Dallas Cowboys vs Denver Broncos 9/17/2017 at Sports Authority Field at Mile High

First Half Summary

Denver Broncos	Regular Defensive Plays							Special Teams						Misc						
	TKL	AST	COMB	SK	/ YDS	TFL	QH	IN	PD	FF	FR	TKL	AST	FF	FR	BL	TKL	AST	FF	FR
S.Barrett	1	3	4	0	0	0	1	0	0	0	0	0	0	0	0	0	0	0	0	0
C.Harris	3	0	3	0	0	0	0	0	1	0	0	0	0	0	0	0	0	0	0	0
D.Stewart	3	0	3	0	0	1	0	0	0	0	0	0	0	0	0	0	0	0	0	0
J.Simmons	2	1	3	0	0	0	0	0	0	0	0	0	0	0	0	0	0	0	0	0
Total	9	4	13	0	0	1	1	0	1	0	0	0	0	0	0	0	0	0	0	0

Play By Play First Quarter 9/17/2017

DAL wins toss, elects to Receive, and DEN elects to defend the North goal.

B.McManus kicks 65 yards from DEN 35 to end zone, Touchback.

Dallas (Cowboys	at	15:00
----------	---------	----	-------

1-10-DAL 25	(15:00) (Shotgun) D.Prescott pass short left to E.Elliott pushed ob at DAL 29 for 4 yards (B.Marshall).

2-6-DAL 29 (14:34) E.Elliott left guard to DAL 29 for no gain (S.Barrett; A.Gotsis).

- 3-6-DAL 29 (13:55) (Shotgun) D.Prescott pass short right to J.Witten to DAL 34 for 5 yards (C.Harris).
- 4-1-DAL 34 (13:19) C.Jones punts 44 yards to DEN 22, Center-L.Ladouceur, out of bounds.

Denver Broncos at 13:10

- 1-10-DEN 22 (13:10) (Shotgun) T.Siemian pass short middle to D. Thomas to DEN 26 for 4 yards (S.Lee).
- 2-6-DEN 26 (12:35) C.Anderson up the middle to DEN 28 for 2 yards (S.Lee).
- 3-4-DEN 28 (11:59) (Shotgun) T.Siemian pass short right to D. Thomas pushed ob at DAL 45 for 27 yards (K.Frazier).

P1

P2

R3

P4

P5

R6

R7

P2

- 1-10-DAL 45 (11:29) T.Siemian pass incomplete short left to E.Sanders [D.Lawrence].
- 2-10-DAL 45 (11:23) (Shotgun) T.Siemian pass short right to E.Sanders to DAL 20 for 25 yards (J.Heath; J.Smith).
- 1-10-DAL 20 (10:40) T.Siemian pass short left to C.Anderson pushed ob at DAL 12 for 8 yards (D.Wilson).
- 2-2-DAL 12 (10:08) (Shotgun) C.Anderson left tackle to DAL 10 for 2 yards (B.Price).
- $\underline{\text{1-}10\text{-}DAL\ 10} \qquad \qquad \textbf{(9:30) T.Siemian pass short middle to E.Sanders for 10 yards, TOUCHDOWN.}$

B.McManus extra point is GOOD, Center-C.Kreiter, Holder-R.Dixon.

DAL 0 DEN 7, 8 plays, 78 yards, 3:45 drive, 5:35 elapsed

B.McManus kicks 65 yards from DEN 35 to end zone, Touchback.

Dallas Cowboys at 9:25

- 1-10-DAL 25 (9:25) D.Prescott pass short left to D.Bryant to DAL 37 for 12 yards (C.Harris, J.Simmons).
- $\underline{\text{1-10-DAL 37}} \hspace{1cm} \text{(8:46) (Shotgun) D.Prescott pass short left to C.Beasley ran ob at DAL 43 for 6 yards.}$
- 2-4-DAL 43 (8:14) E.Elliott up the middle to DAL 46 for 3 yards (A.Gotsis, S.Barrett).
- 3-1-DAL 46 (7:30) J.Looney reported in as eligible. PENALTY on DAL-C.Green, False Start, 5 yards, enforced at DAL 46 No Play.

Timeout #1 by DAL at 07:04.

- 3-6-DAL 41 (7:04) (Shotgun) D.Prescott pass short left to E.Elliott to DAL 40 for -1 yards (D.Stewart) [D.Wolfe].
- 4-7-DAL 40 (6:31) C.Jones punts 54 yards to DEN 6, Center-L.Ladouceur, out of bounds.

Denver Broncos at 6:23

- $1\hbox{-}10\hbox{-}DEN\ 6 \qquad \qquad (6\hbox{:}23)\ C. Anderson\ right\ guard\ to\ DEN\ 12\ for\ 6\ yards\ (S. Lee;\ J. Smith).$
- 2-4-DEN 12 (5:48) (Shotgun) T.Siemian pass short left to D. Thomas pushed ob at DEN 21 for 9 yards (A.Brown).
- 1-10-DEN 21 (5:07) (Shotgun) T.Siemian pass short right to C.Latimer to DEN 30 for 9 yards (J.Lewis).
- 2-1-DEN 30 (4:32) C.Anderson right guard to DEN 33 for 3 yards (B.Jones).
- 1-10-DEN 33 (3:58) (Shotgun) T.Siemian pass incomplete short right.
- 2-10-DEN 33 (3:51) (Shotgun) C.Anderson right tackle pushed ob at DAL 39 for 28 yards (B.Jones).
- 1-10-DAL 39 (3:32) T.Siemian scrambles right end pushed ob at DAL 35 for 4 yards (J.Lewis).
- 2-6-DAL 35 (3:04) J.Charles right end pushed ob at DAL 31 for 4 yards (S.Lee).
- 3-2-DAL 31 (2:33) (Shotgun) T.Siemian pass incomplete short right to B.Fowler.
- 4-2-DAL 31 (2:29) B.McManus 49 yard field goal is No Good, Wide Right, Center-C.Kreiter, Holder-R.Dixon.

Dallas Cowboys at 2:24

- 1-10-DAL 39 (2:24) (Shotgun) E.Elliott up the middle to DAL 41 for 2 yards (A.Gotsis; S.Barrett).
- 2-8-DAL 41 (1:50) D.Prescott pass short left to D.Bryant to DAL 45 for 4 yards (C.Harris).
- 3-4-DAL 45 (1:14) (No Huddle, Shotgun) D.Prescott pass short left to J.Witten to DEN 46 for 9 yards (D.Stewart).

1-10-DEN 46 (:38) (No Huddle, Shotgun) D.Prescott pass incomplete deep left to D.Bryant.

The game has been suspended. Game halted due to the weather at 2:56 PM

The game has resumed. Game re-started at 3:58 PM

- 2-10-DEN 46 (:33) (Shotgun) D.Prescott pass incomplete short right to T.Williams.
- 3-10-DEN 46 (:28) (Shotgun) D.Prescott scrambles right end to DEN 39 for 7 yards (S.Barrett).

END OF QUARTER		Time	F	irst D	owns		Efficiencies			
	Score	Poss	R	P	X	T	3 Down	4 Down		
Dallas Cowboys	0	7:16	0	2	0	2	1/4	0/0		
Denver Broncos	7	7:44	3	4	0	7	1/2	0/0		

Second Quarter 9/17/2017 Play By Play

Dallas Cowboys continued.

(15:00) C.Jones punts 39 yards to end zone, Center-L.Ladouceur, Touchback. 4-3-DEN 39

Denver Broncos at 14:48

1-10-DEN 20 (14:48) C.Anderson up the middle to DEN 24 for 4 yards (J.Smith; D.Lawrence).

2-6-DEN 24 (14:11) C.Anderson right guard to DEN 25 for 1 yard (J.Smith; M.Collins).

3-5-DEN 25 (13:35) (Shotgun) T.Siemian sacked at DEN 9 for -16 yards (D.Lawrence), FUMBLES (D.Lawrence), RECOVERED by DAL-M.Collins at DEN

9. M.Collins to DEN 3 for 6 yards (R.Leary).

The Replay Official reviewed the runner was not down by contact ruling, and the play was Upheld. The ruling on the field stands.

P3

P10

P13

R14

R15

Dallas Cowboys at 13:25

1-3-DEN 3 (13:25) E.Elliott up the middle to DEN 3 for no gain (S.Harris; D.Wolfe).

2-3-DEN 3 (12:43) (Shotgun) D.Prescott pass short right to D.Bryant for 3 yards, TOUCHDOWN.

D.Bailey extra point is GOOD, Center-L.Ladouceur, Holder-C.Jones.

DAL 7 DEN 7, 2 plays, 3 yards, 0:46 drive, 2:21 elapsed

D.Bailey kicks 71 yards from DAL 35 to DEN -6. C.Latimer to DEN 19 for 25 yards (J.Heath). FUMBLES (J.Heath), and recovers at DEN 19. C.Latimer to DEN 19 for no gain (J.Heath).

Denver Broncos at 12:39, (1st play from scrimmage 12:32)

1-10-DEN 19	(12:32) (Shotgun) T.Siemian pass short left to V.Green to DEN 28 for 9 yards (J.Lewis).	
2-1-DEN 28	(11:57) (Shotgun) C.Anderson left tackle to DEN 33 for 5 yards (A.Brown).	R8

(11:23) (Shotgun) T.Siemian pass short middle to B.Fowler to DEN 41 for 8 yards (S.Lee). 1-10-DEN 33

2-2-DEN 41 (10:51) (Shotgun) C.Anderson up the middle to DEN 44 for 3 yards (J.Lewis). R9

1-10-DEN 44 (10:20) (Shotgun) T.Siemian pass short left to C.Latimer to DAL 43 for 13 yards (J.Lewis).

1-10-DAL 43 (10:20) (Shotgun) J.Charles right tackle to DAL 39 for 4 yards (S.Lee).

2-6-DAL 39 (9:00) (Shotgun) T.Siemian scrambles right end pushed ob at DAL 35 for 4 yards (J.Heath).

(8:28) (Shotgun) T.Siemian pass short right to D. Thomas to DAL 20 for 15 yards (N.Carroll). DAL-N.Carroll was injured during the play. His P11 3-2-DAL 35 return is Questionable.

1-10-DAL 20 (8:06) (Shotgun) T.Siemian pass incomplete deep left to B.Fowler. DEN-B.Fowler was injured during the play. His return is Probable.

2-10-DAL 20 (7:58) C.Anderson right end to DAL 19 for 1 yard (J.Heath).

3-9-DAL 19 (7:23) (Shotgun) T.Siemian sacked at DAL 32 for -13 yards (D.Lawrence).

4-22-DAL 32 (6:42) (Field Goal formation) B.McManus 50 yard field goal is GOOD, NULLIFIED by Penalty, Center-C.Kreiter, Holder-R.Dixon.

PENALTY on DAL-D.Lawrence, Leverage, 15 yards, enforced at DAL 32 - No Play.

X12

1-10-DAL 17 (6:38) (Shotgun) C.Anderson right guard to DAL 16 for 1 yard (D.Lawrence).

2-9-DAL 16 (6:06) (Shotgun) T.Siemian pass incomplete deep middle to V.Green (J.Heath).

3-9-DAL 16 (6:01) (Shotgun) T.Siemian pass short middle to C.Anderson for 16 yards, TOUCHDOWN.

B.McManus extra point is GOOD, Center-C.Kreiter, Holder-R.Dixon.

DAL 7 DEN 14, 14 plays, 81 yards, 1 penalty, 6:45 drive, 9:06 elapsed

B.McManus kicks 65 yards from DEN 35 to end zone, Touchback.

Dallas Cowboys at 5:54

1-10-DAL 25	(5:54) (Shotgun)	D.Prescott pass	incomplete short	t left to D.Bryant.
-------------	------------------	-----------------	------------------	---------------------

2-10-DAL 25 (5:50) (Shotgun) D.Prescott pass short middle to T.Williams to DAL 31 for 6 yards (J.Simmons).

3-4-DAL 31 (5:09) (No Huddle, Shotgun) D.Prescott pass deep right to D.Bryant to DEN 47 for 22 yards (A.Talib).

PENALTY on DAL-D.Bryant, Offensive Pass Interference, 10 yards, enforced at DAL 31 - No Play.

3-14-DAL 21 (4:42) (Shotgun) D.Prescott pass incomplete short left to B.Butler.

4-14-DAL 21 (4:36) C.Jones punts 50 yards to DEN 29, Center-L.Ladouceur. I.McKenzie to DEN 49 for 20 yards (R.Smith).

Denver Broncos at 4:20

1-10-DEN 49	(4:20) T.Siemian pass short right to J.Charles pushed ob at DAL 45 for 6 yards (D.Wilson).
1-10-DEN 42	(4.20) 1. Sieman pass short right to J. Charles pushed ob at DAL 45 for 6 yards (D. Wilson).

2-4-DAL 45 (3:50) J.Charles right tackle to DAL 31 for 14 yards (J.Lewis).

1-10-DAL 31 (3:07) (Shotgun) T.Siemian pass short left to D. Thomas to DAL 22 for 9 yards (A.Brown).

2-1-DAL 22 (2:30) J.Charles left tackle to DAL 19 for 3 yards (A.Brown, J.Smith).

Two-Minute Warning

1-10-DAL 19 (2:00) (Shotgun) C.Anderson left tackle to DAL 17 for 2 yards (B.Mayowa).

Timeout #2 by DAL at 01:55.

2-8-DAL 17 (1:55) (Shotgun) T.Siemian pass short left to E.Sanders to DAL 12 for 5 yards (A.Brown) [M.Collins].

The Replay Official reviewed the pass completion ruling, and the play was Upheld. The ruling on the field was confirmed.

Dallas Cowboys vs Denver Broncos at Sports Authority Field at Mile High

3-3-DAL 12	(1:51) (Shotgun) T.Siemian scrambles right end pushed ob at DAL 6 for 6 yards (K.Frazier).	R16
<u>1-6-DAL 6</u>	(1:43) T.Siemian pass short right to E.Sanders for 6 yards, TOUCHDOWN.	P17

B.McManus extra point is GOOD, Center-C.Kreiter, Holder-R.Dixon.

DAL 7 DEN 21, 8 plays, 51 yards, 2:42 drive, 13:22 elapsed

B.McManus kicks 65 yards from DEN 35 to end zone, Touchback.

Dallas Cowboys at 1:38

	DAL 10 DEN 21, 8 plays, 37 yards, 1:36 drive, 14:58 elapsed]
4-5-DEN 38	(:08) D.Bailey 56 yard field goal is GOOD, Center-L.Ladouceur, Holder-C.Jones.	
3-10-DEN 43	(:39) (No Huddle, Shotgun) D.Prescott pass short left to J.Witten to DEN 38 for 5 yards (W.Parks).	
2-10-DEN 43	(:45) (Shotgun) D.Prescott pass incomplete short right to C.Beasley [S.Barrett].	
1-10-DEN 43	The Replay Official reviewed the pass completion ruling, and the play was Upheld. The ruling on the field stands. (:50) (No Huddle, Shotgun) D.Prescott pass incomplete short middle to C.Beasley (C.Harris).	
2-4-DAL 42	(:57) (No Huddle, Shotgun) D.Prescott pass short left to D.Bryant ran ob at DEN 43 for 15 yards (J.Simmons) [V.Miller].	P5
1-10-DAL 36	(1:16) (No Huddle, Shotgun) D.Prescott pass short left to J.Witten to DAL 42 for 6 yards (W.Parks).	
2-3-DAL 32	(1:33) (Shotgun) D.Prescott pass short right to T.Williams to DAL 36 for 4 yards (A.Talib).	P4
	Timeout #1 by DEN at 01:33.	
1-10-DAL 25	(1:38) (Shotgun) D.Prescott pass short middle to J.Witten to DAL 32 for 7 yards (D.Stewart).	

D.Bailey kicks 65 yards from DAL 35 to end zone, Touchback.

Denver Broncos at 0:02

1-10-DEN 25 (:02) T.Siemian kneels to DEN 24 for -1 yards.

END OF QUARTER		Time	F	irst D	owns		Efficiencies		
	Score	Poss	R	P X		T	3 Down	4 Down	
Dallas Cowboys	10	4:08	0	3	0	3	0/2	0/0	
Denver Broncos	21	10:52	5	4	1	10	3/5	0/0	

Third Quarter Play By Play 9/17/2017

DEN elects to Receive, and DAL elects to defend the South goal.

D.Bailey kicks 65 yards from DAL 35 to end zone, Touchback.

Denver Broncos at 15:00

1-10-DEN 25	(15:00) C.Anderson left tackle to DEN 29 for 4 yards (J.Smith).	
2-6-DEN 29	(14:26) (Shotgun) T.Siemian pass incomplete short left to E.Sanders (A.Brown).	
3-6-DEN 29	(14:21) (Shotgun) C.Anderson right guard to DEN 38 for 9 yards (S.Lee).	R18
1-10-DEN 38	(13:52) C.Anderson left guard to DEN 35 for -3 yards (S.Paea).	
2-13-DEN 35	(13:18) (Shotgun) T.Siemian pass short left to E.Sanders ran ob at DEN 44 for 9 yards.	
3-4-DEN 44	(12:53) (Shotgun) T.Siemian pass short middle to J.Heuerman to DAL 41 for 15 yards (K.Frazier).	P19
<u>1-10-DAL 41</u>	(12:15) J.Charles right guard to DAL 36 for 5 yards (B.Price).	
2-5-DAL 36	(11:38) (Shotgun) T.Siemian pass incomplete deep left to D. Thomas.	
3-5-DAL 36	(11:31) (Shotgun) T.Siemian pass short left to D. Thomas to DAL 29 for 7 yards (A.Brown).	P20
<u>1-10-DAL 29</u>	(10:59) (No Huddle, Shotgun) C.Anderson left tackle to DAL 26 for 3 yards (S.Paea).	
	PENALTY on DEN-R.Leary, Offensive Holding, 10 yards, enforced at DAL 29 - No Play.	
1-20-DAL 39	(10:33) (Shotgun) T.Siemian pass incomplete deep right.	
2-20-DAL 39	(10:28) (Shotgun) J.Charles up the middle to DAL 30 for 9 yards (J.Smith).	
3-11-DAL 30	(9:49) (Shotgun) T.Siemian pass short middle to C.Anderson to DAL 18 for 12 yards (A.Brown).	P21
<u>1-10-DAL 18</u>	(9:01) (Shotgun) T.Siemian pass incomplete short left to E.Sanders.	
	PENALTY on DAL-A.Brown, Defensive Pass Interference, 10 yards, enforced at DAL 18 - No Play.	X22
<u>1-8-DAL 8</u>	(8:58) J.Charles up the middle to DAL 3 for 5 yards (B.Mayowa). DEN-G.Bolles was injured during the play. He is Out.	
2-3-DAL 3	(8:40) (Shotgun) C.Anderson up the middle to DAL 2 for 1 yard (B.Mayowa; T.Crawford).	
3-2-DAL 2	(8:01) T.Siemian pass short right to V.Green for 2 yards, TOUCHDOWN.	P23
	B.McManus extra point is GOOD, Center-C.Kreiter, Holder-R.Dixon.	

B.McManus kicks 65 yards from DEN 35 to end zone, Touchback.

Dallas Cowboys at 7:56

1-10-DAL 25	(7:56) E.Elliott left tackle to DAL 20 for -5 yards (D.Wolfe).	
2-15-DAL 20	(7:12) (Shotgun) D.Prescott sacked at DAL 19 for -1 yards (S.Barrett).	
	PENALTY on DEN-V.Miller, Defensive Offside, 5 yards, enforced at DAL 20 - No Play.	
2-10-DAL 25	(6:52) (Shotgun) D.Prescott pass incomplete short middle to D.Bryant (A.Gotsis) [V.Miller].	
1-10-DAL 40	Penalty on DEN-B.Marshall, Defensive Holding, declined. PENALTY on DEN-V.Miller, Roughing the Passer, 15 yards, enforced at DAL 25 - No Play. (6:47) PENALTY on DAL-J.Witten, False Start, 5 yards, enforced at DAL 40 - No Play.	X6
1-15-DAL 35	(6:41) (Shotgun) D.Prescott pass short left intended for D.Bryant INTERCEPTED by C.Harris at DAL 46. C.Harris to DAL 23 for 23 yards (C.Green).	
Denver Broncos at 6	5.28	

DAL 10 DEN 28, 15 plays, 75 yards, 1 penalty, 7:04 drive, 7:04 elapsed

Denver Broncos at 6:28

2-10-DAL 23 (6:23) C.Anderson left tackle for 23 yards, TOUCHDOWN.

B.McManus extra point is GOOD, Center-C.Kreiter, Holder-R.Dixon.

DAL 10 DEN 35, 2 plays, 23 yards, 0:14 drive, 8:46 elapsed

R24

B.McManus kicks 65 yards from DEN 35 to end zone, Touchback.

Dallas Cowboys at 6:14

•		
1-10-DAL 25	(6:14) (Shotgun) D.Prescott pass short right to C.Beasley pushed ob at DAL 34 for 9 yards (B.Marshall).	
2-1-DAL 34	(5:49) (No Huddle, Shotgun) D.Prescott pass incomplete short right to D.Bryant (A.Talib).	
3-1-DAL 34	(5:48) (Shotgun) D.Prescott pass short left to T.Williams pushed ob at DAL 37 for 3 yards (B.Roby).	P7
<u>1-10-DAL 37</u>	(5:15) (No Huddle, Shotgun) D.Prescott scrambles up the middle to DAL 43 for 6 yards (B.Marshall).	
2-4-DAL 43	(4:41) (No Huddle, Shotgun) E.Elliott up the middle to DAL 43 for no gain (D.Peko).	
3-4-DAL 43	(4:07) (No Huddle, Shotgun) D.Prescott pass incomplete deep left to D.Bryant [V.Miller].	
4-4-DAL 43	(4:02) (Shotgun) D.Prescott pass short middle to D.Bryant to DEN 48 for 9 yards (C.Harris).	P8
<u>1-10-DEN 48</u>	(3:24) E.Elliott left end pushed ob at DEN 46 for 2 yards (S.Barrett).	
2-8-DEN 46	(2:53) (Shotgun) D.Prescott pass short left to T.Williams to DEN 42 for 4 yards (B.Marshall).	
3-4-DEN 42	(2:19) (No Huddle, Shotgun) D.Prescott pass incomplete short left to C.Beasley.	

Dallas Cowboys vs Denver Broncos at Sports Authority Field at Mile High

4-4-DEN 42 (2:14) (Shotgun) D.Prescott pass incomplete short right to J.Witten [V.Miller].

Denver Broncos at 2:10

1-10-DEN 42 (2:10) T.Siemian pass deep right intended for D. Thomas INTERCEPTED by J.Lewis at DAL 36. J.Lewis pushed ob at DEN 39 for 25 yards (R.Leary).

Dallas Cowboys at 1:59

1-10-DEN 39	(1:59) D.Prescott pass incomplete short right to E.Elliott.
2-10-DEN 39	(1:54) (Shotgun) E.Elliott left guard to DEN 38 for 1 yard (S.Barrett).
3-9-DEN 38	(1:17) (Shotgun) D.Prescott pass short left to C.Beasley to DEN 30 for 8 yards (C.Harris).
4-1-DEN 30	(:42) (No Huddle, Shotgun) E.Elliott up the middle to DEN 25 for 5 yards (K.Edebali; J.Simmons).
1-10-DEN 25	(:16) (No Huddle, Shotgun) PENALTY on DAL-L.Collins, False Start, 5 yards, enforced at DEN 25 - No Play.

END OF QUARTER		Time	F	irst D	owns		Efficiencies		
	Score	Poss	R	P	X	T	3 Down	4 Down	
Dallas Cowboys	10	7:31	1	2	1	4	1/4	2/3	
Denver Broncos	35	7:29	2	4	1	7	5/5	0/0	

R9

Dallas Cowboys vs Denver Broncos at Sports Authority Field at Mile High **Fourth Quarter** Play By Play 9/17/2017 Dallas Cowboys continued. 1-15-DEN 30 (15:00) (Shotgun) D.Prescott pass short left to E.Elliott to DEN 28 for 2 yards (A.Gotsis). 2-13-DEN 28 (14:32) (No Huddle, Shotgun) D.Prescott pass deep left to J.Witten for 28 yards, TOUCHDOWN. P10 D.Bailey extra point is GOOD, Center-L.Ladouceur, Holder-C.Jones. DAL 17 DEN 35, 6 plays, 39 yards, 2:35 drive, 0:36 elapsed D.Bailey kicks 65 yards from DAL 35 to end zone, Touchback. Denver Broncos at 14:24 1-10-DEN 25 (14:24) C.Anderson right tackle to DEN 25 for no gain (D.Lawrence). 2-10-DEN 25 (13:52) (Shotgun) T.Siemian pass short right to E.Sanders ran ob at DEN 32 for 7 yards. 3-3-DEN 32 (13:20) (Shotgun) T.Siemian scrambles up the middle to DEN 33 for 1 yard (D.Lawrence). 4-2-DEN 33 (12:37) R.Dixon punts 48 yards to DAL 19, Center-C.Kreiter, downed by DEN-D.Henderson. Dallas Cowboys at 12:23 1-10-DAL 19 (12:23) (Shotgun) D.Prescott pass short right to D.Bryant to DAL 26 for 7 yards (J.Simmons, B.Marshall). 2-3-DAL 26 (11:56) (No Huddle, Shotgun) D.Prescott pass incomplete short right to D.Bryant (A.Talib). 3-3-DAL 26 (11:51) (Shotgun) D.Prescott pass incomplete short right to J.Witten (V.Miller). 4-3-DAL 26 (11:47) C.Jones punts 62 yards to DEN 12, Center-L.Ladouceur. I.McKenzie to DEN 12 for no gain (K.Wilber). Penalty on DEN-B.Roby, Illegal Block Above the Waist, declined. PENALTY on DEN-K.Peko, Offensive Holding, 6 yards, enforced at DEN 12. Denver Broncos at 11:33 1-10-DEN 6 (11:33) C.Anderson up the middle to DEN 14 for 8 yards (B.Mayowa; J.Smith). 2-2-DEN 14 (10:50) C.Anderson up the middle to DEN 20 for 6 yards (B.Price). R25 (10:08) C.Anderson up the middle to DEN 21 for 1 yard (K.Wilber). 1-10-DEN 20 2-9-DEN 21 (9:26) (Shotgun) T.Siemian pass incomplete short left to D. Thomas. X26 PENALTY on DAL-A.Brown, Defensive Pass Interference, 14 yards, enforced at DEN 21 - No Play. 1-10-DEN 35 (8:50) J.Charles right end pushed ob at DEN 39 for 4 yards (J.Heath). PENALTY on DEN-A.Derby, Illegal Block Above the Waist, 10 yards, enforced at DEN 35 - No Play. 1-20-DEN 25 (8:50) J.Charles up the middle to DEN 29 for 4 yards (J.Smith; D.Lawrence). 2-16-DEN 29 (8:04) (Shotgun) PENALTY on DEN-T.Siemian, False Start, 5 yards, enforced at DEN 29 - No Play. 2-21-DEN 24 (7:45) (Shotgun) C.Anderson up the middle to DEN 30 for 6 yards (J.Smith). 3-15-DEN 30 (7:00) C.Anderson left guard to DEN 30 for no gain (C.Tapper). 4-15-DEN 30 (6:21) R.Dixon punts 35 yards to DAL 35, Center-C.Kreiter, out of bounds. Dallas Cowboys at 6:13 1-10-DAL 35 (6:13) (Shotgun) D.Prescott pass short right to E.Elliott to DAL 44 for 9 yards (B.Marshall). 2-1-DAL 44 (5:43) (No Huddle, Shotgun) D.Prescott sacked at DAL 43 for -1 yards (S.Barrett). PENALTY on DEN-V.Miller, Defensive Offside, 5 yards, enforced at DAL 44 - No Play. X11 1-10-DAL 49 (5:20) (No Huddle, Shotgun) D.Prescott pass short middle to D.Bryant to DEN 42 for 9 yards (C.Harris). 2-1-DEN 42 (4:46) (No Huddle, Shotgun) D.Prescott pass deep right to B.Butler ran ob at DEN 24 for 18 yards. P12 Penalty on DEN-V.Miller, Defensive Offside, declined. P13 1-10-DEN 24 (4:41) (Shotgun) D.Prescott pass short left to C.Beasley pushed ob at DEN 14 for 10 yards (B.Roby). 1-10-DEN 14 (4:34) (Shotgun) D.Prescott pass incomplete short right to J.Witten. 2-10-DEN 14 (4:29) (Shotgun) D.Prescott sacked at DEN 18 for -4 yards (V.Miller). 3-14-DEN 18 (4:00) (No Huddle, Shotgun) D.Prescott left end pushed ob at DEN 7 for 11 yards (J.Simmons). 4-3-DEN 7 (3:51) (Shotgun) D.Prescott pass incomplete short left to D.Bryant (B.Roby). **Denver Broncos at 3:46** 1-10-DEN 7 (3:46) C.Anderson left guard to DEN 6 for -1 yards (T.Charlton). Timeout #1 by DAL at 03:41. 2-11-DEN 6 (3:41) C.Anderson left guard to DEN 12 for 6 yards (S.Lee). Timeout #2 by DAL at 03:37. 3-5-DEN 12 (3:37) J.Charles right guard to DEN 10 for -2 yards (S.Lee).

(3:34) R.Dixon punts 46 yards to DAL 44, Center-C.Kreiter. R.Switzer to DEN 37 for 19 yards (C.Kreiter).

Timeout #3 by DAL at 03:34.

4-7-DEN 10

Dallas Cowboys vs Denver Broncos at Sports Authority Field at Mile High

Dallas Cowboys at 3:22

1-10-DEN 37	(3:22) (Shotgun) D.Prescott pass short right to J.Witten to DEN 25 for 12 yards (B.Marshall).	P14
1-10-DEN 25	(2:56) (No Huddle, Shotgun) D.Prescott pass incomplete short middle to D.Bryant.	
2-10-DEN 25	(2:51) (Shotgun) D.Prescott pass incomplete short middle to R.Switzer (C.Harris).	
	PENALTY on DEN-C.Harris, Defensive Holding, 5 yards, enforced at DEN 25 - No Play.	X15
1-10-DEN 20	(2:46) (Shotgun) D.Prescott sacked at DEN 26 for -6 yards (V.Miller).	
2-16-DEN 26	(2:18) (No Huddle, Shotgun) D.Prescott pass short middle to J.Witten to DEN 16 for 10 yards (W.Parks).	
Two-Minute Warning	g	
3-6-DEN 16	(2:00) (Shotgun) D.Prescott pass short left to J.Witten ran ob at DEN 9 for 7 yards.	P16
<u>1-9-DEN 9</u>	(1:55) (Shotgun) D.Prescott pass incomplete short right.	
2-9-DEN 9	(1:47) (Shotgun) PENALTY on DAL-T.Smith, False Start, 5 yards, enforced at DEN 9 - No Play.	
2-14-DEN 14	(1:47) (Shotgun) D.Prescott pass short middle to J.Witten to DEN 6 for 8 yards (W.Parks).	
3-6-DEN 6	(1:18) (No Huddle, Shotgun) D.Prescott pass incomplete short middle to C.Beasley.	
4-6-DEN 6	(1:12) (Shotgun) D.Prescott pass short right intended for D.Bryant INTERCEPTED by A.Talib at DEN -3. A.Talib for 103 yards, TOUCHDOWN.	

Denver Broncos at 0:53

B.McManus extra point is GOOD, Center-C.Kreiter, Holder-R.Dixon.

DAL 17 DEN 42, 0 plays, 100 yards, 0:00 drive , 14:07 elapsed

B.McManus kicks 65 yards from DEN 35 to end zone, Touchback.

Dallas Cowboys at 0:53

1-10-DAL 25 (:53) (Shotgun) R.Smith right tackle to DAL 33 for 8 yards (C.Nelson).

Penalty on DEN-S.Barrett, Defensive Offside, declined.

2-2-DAL 33 (:47) (No Huddle, Shotgun) R.Smith right tackle to DAL 33 for no gain (S.Barrett).

END OF QUARTER		Time	F	irst D	owns		Efficiencies		
	Score	Poss	R	P	\mathbf{X}	T	3 Down	4 Down	
Dallas Cowboys	17	7:15	0	5	2	7	1/4	0/2	
Denver Broncos	42	7:45	1	0	1	2	0/3	0/0	

Miscellaneous Statistics Report

Dallas Cowboys vs Denver Broncos 9/17/2017 at Sports Authority Field at Mile High

<u>Ten Lo</u>	<u>ngest</u>	Plays for Dalla	<u>s Cowboys</u>
Yards	Qtr	Play Start	Play Description
28	4	2-13-DEN 28	(14:32) (No Huddle, Shotgun) D.Prescott pass deep left to J.Witten for 28 yards, TOUCHDOWN.
18	4	2-1-DEN 42	(4:46) (No Huddle, Shotgun) D.Prescott pass deep right to B.Butler ran ob at DEN 24 for 18 yards. Penalty on DEN-V.Miller, Defensive Offside, declined.
15	2	2-4-DAL 42	(:57) (No Huddle, Shotgun) D.Prescott pass short left to D.Bryant ran ob at DEN 43 for 15 yards (J.Simmons) [V.Miller]. The Replay Official reviewed the pass completion ruling, and the play was Upheld. The ruling on the field stands.
12	1	1-10-DAL 25	(9:25) D.Prescott pass short left to D.Bryant to DAL 37 for 12 yards (C.Harris, J.Simmons).
12	4	1-10-DEN 37	(3:22) (Shotgun) D.Prescott pass short right to J.Witten to DEN 25 for 12 yards (B.Marshall).
11	4	3-14-DEN 18	(4:00) (No Huddle, Shotgun) D.Prescott left end pushed ob at DEN 7 for 11 yards (J.Simmons).
10	4	1-10-DEN 24	(4:41) (Shotgun) D.Prescott pass short left to C.Beasley pushed ob at DEN 14 for 10 yards (B.Roby).
10	4	2-16-DEN 26	(2:18) (No Huddle, Shotgun) D.Prescott pass short middle to J.Witten to DEN 16 for 10 yards (W.Parks).
9	1	3-4-DAL 45	(1:14) (No Huddle, Shotgun) D.Prescott pass short left to J.Witten to DEN 46 for 9 yards (D.Stewart).
9	3	1-10-DAL 25	(6:14) (Shotgun) D.Prescott pass short right to C.Beasley pushed ob at DAL 34 for 9 yards (B.Marshall).
Ten Lo	ngest	Plays for Denv	<u>er Broncos</u>
V I -	04	DI Ctt	Disco Description

Yards	Qtr	Play Start	Play Description
28	1	2-10-DEN 33	(3:51) (Shotgun) C.Anderson right tackle pushed ob at DAL 39 for 28 yards (B.Jones).
27	1	3-4-DEN 28	(11:59) (Shotgun) T.Siemian pass short right to D. Thomas pushed ob at DAL 45 for 27 yards (K.Frazier).
25	1	2-10-DAL 45	(11:23) (Shotgun) T.Siemian pass short right to E.Sanders to DAL 20 for 25 yards (J.Heath; J.Smith).
23	3	2-10-DAL 23	(6:23) C.Anderson left tackle for 23 yards, TOUCHDOWN.
16	2	3-9-DAL 16	(6:01) (Shotgun) T.Siemian pass short middle to C.Anderson for 16 yards, TOUCHDOWN.
15	2	3-2-DAL 35	(8:28) (Shotgun) T.Siemian pass short right to D. Thomas to DAL 20 for 15 yards (N.Carroll). DAL-N.Carroll was injured
15	3	3-4-DEN 44	(12:53) (Shotgun) T.Siemian pass short middle to J.Heuerman to DAL 41 for 15 yards (K.Frazier).
14	2	2-4-DAL 45	(3:50) J.Charles right tackle to DAL 31 for 14 yards (J.Lewis).
13	2	1-10-DEN 44	(10:20) (Shotgun) T.Siemian pass short left to C.Latimer to DAL 43 for 13 yards (J.Lewis).
12	3	3-11-DAL 30	(9:49) (Shotgun) T.Siemian pass short middle to C.Anderson to DAL 18 for 12 yards (A.Brown).

Touchdown Sc	oring Information				C	Offense	Def	ense	Special	Teams					
VISITOR	Dallas Cowboys					2		0		0					
HOME	Denver Broncos					5		1		0					
Player Scoring	Information														
Club Player		TD	Rush TD	Rec K TD	(O TD	Punt Ir TD	nt TD	Fum TD	Misc TD	FG	XP	2Pt Rush	2Pt Rec	Sfty	Points
DAL J.Witten		0	0	1	0	0	0	0	0	0	0	0	0	0	6
DAL D.Bryant		0	0	1	0	0	0	0	0	0	0	0	0	0	6
DAL D.Bailey		0	0	0	0	0	0	0	0	1	2	0	0	0	5
DEN C.Anderso	on	0	1	1	0	0	0	0	0	0	0	0	0	0	12
DEN E.Sanders	S	0	0	2	0	0	0	0	0	0	0	0	0	0	12
DEN V.Green		0	0	1	0	0	0	0	0	0	0	0	0	0	6
DEN A.Talib		0	0	0	0	0	1	0	0	0	0	0	0	0	6
DEN B.McManu	us	0	0	0	0	0	0	0	0	0	6	0	0	0	6
Possession Detail		First	First Half			Second Half						Game			
		Visitor	Но	ome		Visit	or	Hom	ie		V	isitor	Hoi	me	

Possession Detail	First Half		Second I	Half	Game		
	Visitor	Home	Visitor	Home	Visitor	Home	
Largest Lead	0	14	0	25	0	25	
Drives Leading	0	4	0	6	0	10	
Time of Possession Leading	0:00	8:06	0:00	15:14	0:00	23:20	
Largest Deficit	-14	0	-25	0	-25	0	
Drives Trailing	5	0	7	0	12	0	
Time of Possession Trailing	9:34	0:00	14:46	0:00	24:20	0:00	
Times Score Tied Up		1		0		1	
Lead Changes		2		0		2	

Playtime Percentage

Percent of playtime per player on offense, defense and special teams

Percent of playtime per player on offense, defense and special teams Dallas Cowboys Denver Broncos													
	_		Defense	Special Teams			Offense			Defense Special Tea		Teams	
J Witten	TE	71 100%		3	10%	M Watson	Т	77 1	00%			8	27%
L Collins	Т	71 100%		3	10%	M Paradis	С	77 1	00%			8	27%
Z Martin	G	71 100%		3	10%	T Siemian	QB	77 1	00%				
C Green	G	71 100%		3		R Leary	G		94%				
T Frederick	С	71 100%		3		E Sanders	WR		90%				
T Smith	Т	71 100%		3		D Thomas	WR		88%				
D Prescott	QB	71 100%				G Bolles	Т		75%			5	17%
D Bryant	WR	66 93%				C Anderson	RB		73%			_	
E Elliott	RB	63 89%				A Barbre	G		69%			8	27%
C Beasley	WR	57 80%				V Green	TE		60%			13	43%
T Williams	WR	49 69%				M Garcia	G		53%			8	27%
B Butler	WR	22 31%		2	7%	I McKenzie	WR		39%			9	30%
J Hanna	TE	9 13%		16	53%	A Derby	TE		38%			4	13%
R Switzer	WR	6 8%		10	33%	J Heuerman	TE		30%			5	17%
N Brown	WR	5 7%		11	37%	B Fowler	WR		30%			5	17%
R Smith	FB	4 6%		19	63%	J Charles	RB		26%			3	1770
K Smith	FB	2 3%		14	47%	C Latimer	WR		18%			17	57%
A Morris	RB	1 1%				A Janovich	FB	7	9%			17	57%
A Brown	СВ		77 100%	15	50%	C McGovern	С	5	6%			17	3776
S Lee	LB		77 100%	8	27%		T	2				2	100/
J Heath	SS		76 99%	20	67%	D Stephenson	SS	2	3%	70	99%	3	10% 50%
B Jones	FS		76 99%	12	40%	J Simmons	SS CB			70		15	
J Smith	LB		68 88%			A Talib				69	97%	3	10% 3%
J Lewis	СВ		65 84%	8	27%	C Harris	CB			69	97%	1	
M Collins	DT		48 62%	8	27%	D Stewart	FS			63	89%	1	3%
S Paea	DT		46 60%	8	27%	B Roby	СВ			62	87%	13	43%
D Lawrence	DE		45 58%	7	23%	S Barrett	LB			62	87%	5	17%
B Mayowa	DE		40 52%			V Miller	LB			57	80%	3	10%
T Crawford	DE		37 48%	8	27%	B Marshall	LB			55	77%	1	3%
X Woods	FS		34 44%	17	57%	W Parks	FS			53	75%	20	67%
T Charlton	DE		33 43%	1	3%	D Wolfe	DE			52	73%	4	13%
B Price	DT		33 43%			A Gotsis	DE			44	62%	3	10%
C Tapper	DE		25 32%	7	23%	S Harris	DE			33	46%	4	13%
N Carroll	CB		25 32%	2	7%	D Peko	NT			19	27%	10	33%
D Wilson	LB		23 30%	27	90%	K Edebali	LB			19	27%	7	23%
K Frazier	SS		10 13%	19	63%	C Nelson	LB			16	23%	21	70%
C Awuzie	CB		5 6%	2	7%	T Davis	LB			16	23%	2	7%
K Wilber	LB		3 4%	27	90%	D Walker	LB			9	13%		
J Durant	LB		1 1%			K Peko	DT			7	10%	1	3%
G Swaim	TE			15	50%	L Doss	СВ			5	7%	19	63%
L Ladouceur	LS			8	27%	J Carter	SS			1	1%	19	63%
C Jones	Р			8	27%	Z Anderson	LB					17	57%
D Bailey	K			7	23%	B McManus	K					15	50%
B Bell	T			3	10%	D Henderson	RB					14	47%
J Looney	С			3	10%	R Dixon	Р					11	37%
						C Kreiter	LS					11	37%