



FORD FIELD - DETROIT, MI

MOTOR CITY MATCHUP

The Atlanta Falcons will head north to Detroit on Sunday, September 24 to face the Lions in Week 3. This will be the first meeting between the two teams since they met in London in 2014. Detroit holds the all-time series record 24-12, but the Falcons have won three of the last four games against the Lions.

In 2014, the Lions beat the Falcons 22-21, which was their first win against the Falcons since 2006. QB Matt Ryan went 20-of-27 for 228 yards with two touchdowns and a 108.3 passer rating. WR Julio Jones caught four passes for 58 yards.

Last week, the Falcons gained their first win in the new Mercedes-Benz Stadium, 34-23 over Green Bay. The Falcons offense recorded 364 total yards, including 141 rushing yards.

QB Matt Ryan finished the game 19-of-28 for 252 yards with one touchdown and a 108.0 passer rating. Ryan extended his streak of 200+ yards passing to 57 games and he is now up to 20 games with a passing touchdown.

RB Devonta Freeman scored two rushing touchdowns on the night, which were his 24th and 25th rushing touchdowns since 2015 - first in the NFL during that time-period. That was Freeman's eighth multi-touchdown game of his career, and his sixth game with two-plus rushing touchdowns. Freeman finished the game with 19 carries for 84 yards and two receptions for 16 yards.

WR Julio Jones finished the game with five receptions for 108 yards - his first 100-yard game of the season and the 36th of his career, which is three off from the franchise record.

The defense held the Packers to 59 rushing yards, and a 3.9 yards per carry average on the night. The Falcons also sacked Packers quarterback Aaron Rodgers three times, extending their sack streak to 17 straight games and two straight games with three-plus sacks: Adrian Clayborn(1), Vic Beasley Jr. (2), and De'Vondre Campbell (1). Desmond Trufant recorded his first defensive touchdown and first interception of the season. Trufant's pick was the eighth of his career and it was the second touchdown he's recorded in his career as well.

K Matt Bryant made two field goals of 50+ yards, which is the fourth time in his career he has made two 50+ yard field goals in a single game and marked his 200th and 201st field goal as a Falcon.

BROADCAST INFORMAT

TELEVISION Play-by-Play: Chris Myers Color Analyst: Daryl Johnston Sideline: Laura Okmin

Coverage Provided by: FOX

RADIO

Play-by-Play: Wes Durham Color Analyst: Dave Archer Sideline: John Michaels

Coverage Provided by: 92.9 The Game

NATIONAL RADIO Play-by-Play: Chris Carrino Color Analyst: Brian Baldinger

Coverage Provided by: Compass Media Networks

WEEKLY SCHEDULE

Below is the Atlanta Falcons media availability for the upcoming week. Practice begins at 2:20 p.m. on Wednesday and Thursday. Head Coach Dan Quinn will speak at the podium before practice, excpet on Fridays, when he'll speak outside after practice.

Weekly Media Schedule			
<u>Day</u>	<u>Time</u>	Ava	<u>ailability</u>
Wed. Sept. 20	1:30 p.m.	*QB	Matt Ryan
Thurs. Sept. 21	1:30 p.m.	WR.	Julio Jones
Fri. Sept. 22	^10:45 a.n	n.	Yes
Sat. Sept. 23	Walkthroug	jh	No
Sun. Sept. 24	at Detroit L	ions	Yes
*Available post practice ^ Practice start time			

#QUINNING

"I just want to acknowledge what a night this was for the city, for the fans and for us as a team. What a great night for Arthur Blank. He's put his heart and soul into this and that was our gratitude as a team. We wanted to make sure he saw that. We felt the fans."

Falcons Head Coach Dan Quinn

Brian Cearns

Director, Football Communications BCearns@Falcons.NFL.com - 470.341.4151

Matt Halev

Football Communications Manager MHaley@Falcons.NFL.com - 470.341.4152

Curtis D. Jackson III

Football Communications Coordinator CJackson@Falcons.NFL.com - 470.341.4153

Caleigh Lentz

Football Communications Assistant CLentz@Falcons.NFL.com - 470.341.4154

Morgan Shaw Parker

Vice President of AMBSE Media Group MShawParker@Falcons.NFL.com - 470.341.4150 Graham.Reynolds@Falcons.NFL.com

Graham Reynolds

Football Communications Seasonal Intern





2017 SCHEDULE

Falcons 2017 Season Schedule

Preseas Date Aug. 10 Aug. 20 Aug. 26 Aug. 31	Arizona	TimeNetwork7:00 p.m.L, 23-204:00 p.m.L, 17-137:00 p.m.L, 24-147:00 p.m.L, 13-7
Date	Season (2-0) Opponent at Chicago	Time Network W, 23-17
Sept. 10	' Green Bay	W, 23-17 W, 34-23
Sept. 24		1:00 p.m. FOX
Oct. 1	Buffalo	1:00 p.m. CBS
Oct. 8 Oct. 15	BYE Miami	1:00 p.m. CBS
Oct. 22	at New England	8:30 p.m. NBC
Oct. 29	at NYJ	1:00 p.m. FOX
Nov. 5	at Carolina	1:00 p.m. FOX
Nov. 12 Nov. 20	Dallas*	4:25 p.m. FOX 8:30 p.m. ESPN
Nov. 20 Nov. 26	at Seattle Tampa Bay*	1:00 p.m. FOX
Dec. 3	Minnesota*	1:00 p.m. FOX
Dec. 7	New Orleans*	8:25 p.m. NBC/
Dec. 10	at Tamana Davit	NFLN/Amazon 8:30 p.m. ESPN
Dec. 18 Dec. 24	at Tampa Bay* at New Orleans	8:30 p.m. ESPN 1:00 p.m. FOX
Dec. 31	Carolina*	1:00 p.m. FOX
Divisiona	d Round: Jan. 6-7 al Round: Jan. 13-	-14
	nce Championshi owl LII: Feb. 4	p: Jan. 21
Super Bo		
Super Bo	owi LII: Feb. 4 2017 SEASON	I LEADERS
Super Bo	2017 SEASON	I LEADERS
Super Bo	2017 SEASON Team Leaders Cmp. Att.	I LEADERS
Super Bo Falcons Passing Matt Rya	2017 SEASON Team Leaders Cmp. Att. n 40 58	I LEADERS S Yds TDs INT Rate 573 2 0 112.2
Super Bo Falcons Passing Matt Rya Rushing	2017 SEASON Team Leaders Cmp. Att. n 40 58	I LEADERS s Yds TDs INT Rate
Super Bo Falcons Passing Matt Rya Rushing	Description Feb. 4 2017 SEASON 2017 SEASON Team Leaders 2017 SEASON Cmp. Att. Y 2017 SEASON N 40 58 Matt. Y Freeman 31 1	LEADERS S Yds TDs INT Rate 573 2 0 112.2 ds Avg. Long TDs
Super Bo Falcons Passing Matt Rya Rushing Devonta Tevin Col	2017 SEASON Team Leaders Cmp. Att. n 40 58 Att. Y Freeman 31 1 Jeman 14 5	LEADERS S Yds TDs INT Rate 573 2 0 112.2 ds Avg. Long TDs 2 21 3.9 17 3 58 4.1 35 0
Super Bo Falcons Passing Matt Rya Rushing Devonta	American	LEADERS S Yds TDs INT Rate 573 2 0 112.2 ds Avg. Long TDs 2 21 3.9 17 3
Super Bo Falcons Passing Matt Rya Rushing Devonta Tevin Col Receivir	American	LEADERS S Yds TDs INT Rate 573 2 0 112.2 ds Avg. Long TDs 2 21 3.9 17 3 58 4.1 35 0 ds Avg. Long TDs 1
Super Bo Falcons Passing Matt Rya Rushing Devonta Tevin Col Receivin Julio Jona Austin Ha Mohamed	American	LEADERS Yds TDs INT Rate 573 2 0 112.2 ds Avg. Long TDs 21 3.9 17 3 58 4.1 35 0 ds Avg. Long TDs 74 19.3 34 0 35 33.8 88t 1 32 12.0 24 0
Super Bo Falcons Passing Matt Rya Rushing Devonta Tevin Col Receivir Julio Jona Austin Ho	American	LEADERS Yds TDs INT Rate 573 2 0 112.2 ds Avg. Long TDs 21 3.9 17 3 58 4.1 35 0 ds Avg. Long TDs 1 68 4.1 35 0 74 19.3 34 0 35 33.8 88t 1
Super Bo Falcons Passing Matt Rya Rushing Devonta Tevin Col Receivin Julio Jone Austin Ho Mohameo Taylor Ga	2017 SEASON 2017 SEASON Team Leaders Cmp. Att. n 40 n 40 5 Att. Y Freeman 31 Ieman 14 14 5 og Rec. opper 4 abriel 5 eam Leaders	LEADERS Yds TDs INT Rate 573 2 0 112.2 ds Avg. Long TDs 21 3.9 17 3 58 4.1 35 0 ds Avg. Long TDs 21 3.9 17 3 58 4.1 35 0 ds Avg. Long TDs 74 19.3 34 0 35 33.8 88t 1 32 12.0 24 0 50 10.0 18 0
Super Bo Falcons Passing Matt Rya Rushing Devonta Tevin Col Receivin Julio Jone Austin Ho Mohameo Taylor Ga Lions To Passing	2017 SEASON 2017 SEASON Team Leaders Cmp. Att. 1 1 1 1 1 1 1 1	LEADERS Yds TDs INT Rate 573 2 0 112.2 ds Avg. Long TDs 21 3.9 17 3 38 4.1 35 0 ds Avg. Long TDs 74 19.3 34 0 35 33.8 88t 1 32 12.0 24 0 50 10.0 18 0
Super Bo Falcons Passing Matt Rya Rushing Devonta Tevin Col Receivin Julio Jone Austin Ho Mohameo Taylor Ga Lions To Passing	2017 SEASON 2017 SEASON Team Leaders Cmp. Att. n 40 n 40 5 Att. Y Freeman 31 Ieman 14 14 5 og Rec. opper 4 abriel 5 eam Leaders	LEADERS Yds TDs INT Rate 573 2 0 112.2 ds Avg. Long TDs 21 3.9 17 3 38 4.1 35 0 ds Avg. Long TDs 74 19.3 34 0 35 33.8 88t 1 32 12.0 24 0 50 10.0 18 0
Super Bo Falcons Passing Matt Rya Rushing Devonta Tevin Col Receivin Julio Jone Austin Ho Mohamed Taylor Ga Lions To Passing Matthew S	American American 2017 SEASON Comp. Att. Team Leaders Cmp. Att. Cmp. Att. Y n 40 58 Att. Y Freeman 31 1 Ieman 14 5 Og Rec. Y es 9 1 ooper 4 1 abriel 5 5 eam Leaders Cmp. Att. Stafford 44 62	LEADERS S Yds TDs INT Rate 573 2 0 112.2 ds Avg. Long TDs 21 3.9 17 3 58 4.1 35 0 ds Avg. Long TDs 21 3.9 17 3 58 4.1 35 0 ds Avg. Long TDs 74 19.3 34 0 35 33.8 88t 1 32 12.0 24 0 50 10.0 18 0 Yds <tds int="" rate<="" th=""> 414 6 1 114.6</tds>
Super Bo Falcons Passing Matt Rya Rushing Devonta Tevin Col Receivin Julio Jone Austin Ho Mohamed Taylor Ga Lions To Passing Matthew S	American American 2017 SEASON Comp. Att. 3 Team Leaders Cmp. Att. 1 Cmp. Att. 1 Att.	LEADERS Yds TDs INT Rate 573 2 0 112.2 ds Avg. Long TDs 21 3.9 17 3 38 4.1 35 0 ds Avg. Long TDs 74 19.3 34 0 35 33.8 88t 1 32 12.0 24 0 50 10.0 18 0
Super Bo Falcons Passing Matt Rya Rushing Devonta Tevin Col Receivin Julio Jone Austin Ho Mohamed Taylor Ga Lions To Passing Matthew S Rushing Ameer A	Amage: Second	LEADERS S Yds TDs INT Rate 573 2 0 112.2 ds Avg. Long TDs 21 3.9 17 3 38 4.1 35 0 ds Avg. Long TDs 21 3.9 17 3 38 4.1 35 0 ds Avg. Long TDs 74 19.3 34 0 35 33.8 88t 1 32 12.0 24 0 50 10.0 18 0 Yds TDs INT Rate 414 6 1 114.6 ds Avg. Long TDs

GENERAL INFORMATION

ALL-TIME RESULTS

All-time Reg. Season results: Lions 24-12 Current Streak: Falcons three of last four Last Meeting: 2014: Lions 22-21 (London)

All-Time Results					
Year	Result	Loc.	Year	Result	Loc.
1966	Lions 28-10	Det	1988	Lions 31-17	Det
1967	Lions 24-3	Det	1989	Lions 31-24	Atl
1968	Lions 24-7	Atl	1990	Lions 21-14	Det
1969	Lions 27-21	Det	1993	Lions 30-13	Det
1971	Lions 41-38	Det	1994	Lions 31-28 OT	Det
1972	Lions 26-23	Atl	1995	Falcons 34-22	Atl
1973	Lions 31-6	Det	1996	Lions 28-24	Det
1975	Lions 17-14	Atl	1997	Lions 28-17	Det
1976	Lions 24-10	Det	1998	Falcons 24-17	Det
1977	Falcons 17-6	Atl	2000	Lions 13-10	Det
1978	Falcons 14-0	Atl	2002	Falcons 36-15	Atl
1979	Lions 24-23	Det	2004	Lions 17-10	Atl
1980	Falcons 43-28	Atl	2005	Falcons 27-7	Det
1983	Falcons 30-14	Det	2006	Lions 30-14	Det
1984	Lions 27-24 OT	Atl	2008	Falcons 34-21	Atl
1985	Lions 28-27	Atl	2011	Falcons 23-16	Det
1986	Falcons 20-6	Det	2012	Falcons 31-18	Det
1987	Lions 30-13	Atl	2014	Lions 22-21 *	Lon.
* - Game played in London					

NFC STANDINGS

NFC South	ר					
Team	Wins	Loss	Tie	Win%	Div	Conf
Falcons	2	0	0	1.000	0-0	2-0
Panthers	2	0	0	1.000	0-0	1-0
Buccaneers	s 1	0	0	1.000	0-0	0-0
Saints	0	2	0	.000	0-0	0-1
NFC East						
Team		Loss	Tie	Win%	Div	Conf
Cowboys	1	1	0	.500	1-0	1-0
Eagles	1	1	0	.500	1-0	1-0
Redskins	1	1	0	.500	0-1	1-1
Giants	0	2	0	.000	0-1	0-2
NFC North	ו					
Team	Win	Loss	Tie	Win%	Div	Conf
Lions	2	0	0	1.000	0-0	2-0
Packers	1	1	0	.500	0-0	1-1
Vikings	1	1	0	.500	0-0	1-1
Vikings Bears	1 0	1 2	0 0	.500 .000	0-0 0-0	1-1 0-2
5	•		•			
Bears NFC West	0	2	0	.000		
Bears NFC West	0	2	0	.000	0-0	0-2
Bears NFC West Team V	0 Vins L	2 .oss	0 Ties	.000 Win%	0-0 Div	0-2
Bears NFC West Team V Seahawks	0 Vins L 1	2 . <u>oss</u>	0 Ties 0	.000 Win%	0-0 Div 1-0	0-2 <u>Conf</u> 0-1
Bears NFC West Team V Seahawks Cardinals	0 Vins L 1 1	2 . oss 1 1	0 Ties 0 0	.000 Win% .500 .500	0-0 Div 1-0 0-0	0-2 <u>Conf</u> 0-1 0-1
Bears NFC West Team V Seahawks Cardinals Rams	0 Vins L 1 1 1 0	2 0ss 1 1 1 2	0 Ties 0 0 0 0	.000 Win% .500 .500 .500	0-0 Div 1-0 0-0 0-0	0-2 <u>Conf</u> 0-1 0-1 0-0

<u>Historic</u>

19

15.4 45t

21.3 31

0

2

2

9.4

Golden Tate

Marvin Jones

Kenny Golladay

14

5

3

132

77

64

Matt Ryan's career 65.0 completion percentage is the eighth highest in NFL history.





COACHING CAPSULE Coaching Years in NFL: 15th year Falcons Head Coach: 3rd year Regular Season: 21-13 (.617) Postseason: 2-1 (.666)

COACH QUINN VS. LIONS Regular Season: 0-0 (.000) Postseason: 0-0 (.000)

COACHING BACKGROUND

2015- 2013-14 2011-12 2009-10 2007-08 2005-06 2003-04 2001-02 2000 1996-99 1995 1994	Falcons Seahawks Florida Seahawks Jets Dolphins 49ers 49ers Hofstra Hofstra VA Military I William & M	Def. Coo Def. Coo nst.	Head Coach Def. Coord. ord/Def. Line Def. Line Def. Line Def. Line QC Coach rd./Def. Line Def. Line Def. Line Def. Line
1994	William & Ma	ary	Def. Line

TALE OF THE TAPE

2017 Regular Season Statistics Rankings

Faicons		LIONS	
28.5 (8)	Points/Game	29.5 (6)	
368.0 (8)	Total Offense	312.0 (17)	
102.5 (17)	Net Rushing Yards/Game	110.0 (14t)	
265.5 (8)	Net Passing Yards/Game	202.0 (19)	
29:36 (17)	Possession Average	33:04 (7)	
20.0 (15)	Opponent Points/Game	16.5 (7t)	
334.0 (22)	Opponent Total Offense	289.0 (7)	
92.0 (16)	Opp. Rushing Yards/Game	53.5 (4)	
242.0 (23)	Opp. Passing Yards/Game	235.5 (21)	
+2 (4t)	Turnover Differential	+3 (2t)	

FALCONS SUPERLATIVES

Falcons vs. Lions

Single Game Highs

Passing Yards: Steve Bartkowski - 366 (9/18/83) Touchdown Passes: Matt Ryan - 4 (12/22/12) Rushing Yards: Michael Turner - 220 (9/7/08) Rushing Touchdowns: Jamal Anderson - 3 (10/6/96) Receptions: Andre Rison - 14 (9/4/94) Receiving Yards: Andre Rison - 193 (9/4/94) Receiving Touchdowns: Five players - 2 (White 12/22/12) Longest Rush: Michael Turner - 66t (9/7/08) Longest Reception: Andre Rison - 69t (9/4/94) Longest Field Goal: Norm Johnson - 54 (9/5/93)



COACHING CAPSULE Coaching Years in NFL: 17th year Lions Head Coach: 4th year Regular Season: w/Lions: 28-21 (.571) w/Colts: 26-22 (.542) Postseason: w/Lions: 0-2 (.000) w/Colts: 2-2 (.500)

COACH CALDWELL VS. FALCONS Regular Season: w/Lions: 1-0 (1.000) w/Colts: 0-1 (.000) Postseason: 1-1 (.500)

COACHING BACKGROUND

2014	Lions	Head Coach
2012-13	Ravens	QBs/OC
2009-11	Colts	Head Coach
2002-08	Colts	Asst. HC/QBs
2001	Buccaneers	Quarterbacks Coach
1993-00	Wake Forest	Head Coach
1987-92	Penn State	QBs/Passing
1986	Penn State	Wide Receivers Coach
1985	Louisville	Wide Receivers Coach
1982-84	Colorado	Wide Receivers Coach
1981	Northwestern	Offensive Asst.
1978-80	S. Illinois	Wide Receivers Coach
1977	Iowa	Grad. Asst.

LAST TIME

The Last Time vs. Lions

100-Yard Rusher: Michael Turner - 220 (9/7/08) **300-Yard Passer:** Michael Vick - 337 (12/22/02) **100-Yard Receiver:** Roddy White - 153 (12/22/12)

Last Reg Season Game vs. Lions

Game: 2014 - Lions 22-21, London Passing: M. Ryan 228 yards /M. Stafford 325 yards Rushing: S. Jackson 60 yards / J. Bell 39 yards Receiving Yds: R. White 66 yards / G. Tate 151 yards Receptions: R. White 5 rec. / T. Riddick 8 rec. Tackles: K. Ishmael 7 TT / G. Quin 8 TT

Falcons Last

100-Yd Rusher: D. Freeman (139) 12/18/16 vs. SF **300-Yard Passer:** M. Ryan (344) 11/3/16 at T.B. **100-Yard Receiver:** J. Jones (108) 9/17/17 vs. G.B.

Opponents Last vs. Falcons

100-Yard Rusher: R. Matthews (109) - Phi 11/13/16 **300-Yard Passer:** A. Rodgers (343) - G.B. 9/17/17 **100-Yard Receiver:** T. Kelce (140) - K.C. 12/4/16





OFFENSIVE NOTES

ACTIVE STREAKS 95 Matt Ryan: Pass Attempts

> w/o INT Matt Ryan: Games w/200 passing yds *NFL record



28

20

6

3

2

2

57

Matt Ryan:Road Games w/200 passing yds Matt Ryan: Home

Games w/200 passing yds

Matt Ryan: Games with a passing TD

Team Defense: Games with a sack

Season Streaks

Matt Ryan:4,000yd seasons

Julio Jones: 1,000-receiving yds

Devonta Freeman: 1,000-rushing yards

Devonta Freeman: 1,000-scrimmage yds

RUNNING THE YARDS UP

The Falcons offense averaged 415.8 yards per game last year, which was a franchise record.

Yards p	per Game	
Team	<u>Yds/Gm</u>	
Patriots	463.0	
Chiefs	440.5	
Saints	386.5	
Raiders	384.5	
Eagles	381.0	
Titans	370.0	
Packers	368.5	
Falcons	368.0	
The team is currently eighth in the league		
The team is currently eighth in the league in yards per game.		

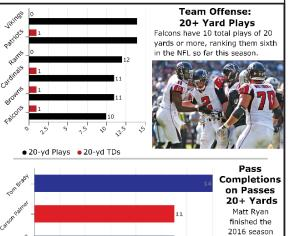
OFFENSIVE RANKINGS

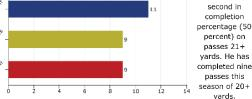
The Falcons offense recorded 364 total yards against the Packers, averaging 6.3 yards per play. The team also recorded 141 rushing yards and averaged 5.1 yards per carry, which is a season high.



MOVING THE BALL

The Falcons have recorded 10 plays of 20+ yards this season, which ranks tied for sixth in the NFL.



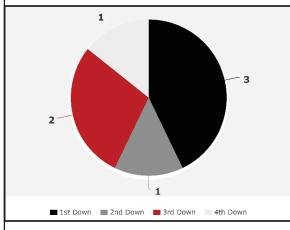


Out of those 10 plays of 20+ yards, the Falcons scored a touchdown on one of them - an 88-yard touchdown pass to TE Austin Hooper - ranked tied for sixth in league.



SACKS BY DOWN

The Falcons defense has recorded seven sacks through two games. Three of those seven sacks have come on first down, which is tied for the third best mark in the NFL.



The Falcons seven total sacks are ranked tied for sixth in the league.

NO FLY ZONE

The Falcons only allow 6.2 passing yards per attempt, which is the ninth-best mark in the NFL through two weeks.

Opponent's Passing	Yards per Attempt
<u>Team</u>	Pass Yds/Att
Denver Broncos	5.2
Carolina Panthers	5.3
Pittsburgh Steelers	5.7
San Francisco 49ers	5.8
Buffalo Bills	5.8
Seattle Seahawks	5.9
Cincinnati Benglas	6.0
Jacksonville Jaguars	6.0
Atlanta Falcons	6.2

2017 DEFENSIVE LEADERS

- Total Tackles: De'Vondre Campbell (14)
- Sacks: B. Reed/V. Beasley Jr. (2.0)
- Forced Fumbles: V. Beasley Jr./D. Kazee (1)
- Opp FR: Desmond Trufant (1)
- Pass Deflections: Robert Alford (3)
- Interceptions: Desmond Trufant (1)
- **TFL**: Brooks Reed (3)
- **QB Hits:** A. Clayborn/J. Crawford (3)
- SP Team Tkl: Derrick Coleman (3)
- **Def TDs:** Desmond Trufant (1)

DEFENSIVE RANKINGS

The defense held the Packers to 59 rushing yards, and a 3.9 yards per carry average in Week 2. The defense also recorded three sacks on Packers quarterback Aaron Rodgers.



BRING 'EM DOWN

The Falcons have recorded 7 sacks through two games, which ranks sixth in the NFI. They have recorded 3+ sacks in back-toback games

back games.			
Team Sacks			
<u>Team</u>	Sacks		
Jacksonville Jaguars	11		
Kansas City Chiefs	9		
Pittsburgh Steelers	9		
Baltimore Ravens	8		
Philadelphia Eagles	8		
Atlanta Falcons	7		

The longest streak of games in franchise history with 3-or-more sacks in a game is 26, according to Pro Football Reference.

HOME IMPROVEMENTS

The Falcons defense recorded 34 sacks last season, which is the most they've recorded since 2006 (37).

51166 2000 (07).				
Sacks Through 15 Games				
<u>Year</u>	<u>Sacks</u>	Sack Yds		
2006	37	235		
2016	34	228		
2008	33	240		
2013	32	231		
2011	32	229		
The team suprassed its sack total from				
2015 in Week 9 versus the Tampa Bay				
	Bucs.			



NUMBERS ON THE BOARD

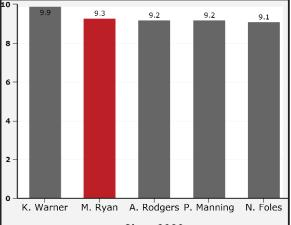
Last season, the team averaged a leaguehigh and franchise high 33.8 points per

game in 2016.			
Franchise Points per Game			
<u>Team</u>	<u>Pts/Gm</u>	<u>Tot/Pts</u>	
Raiders	35.5	71	
Chiefs	34.5	69	
Broncons	33.0	66	
Rams	33.0	66	
Patriots	31.5	63	
Lions	29.5	59	
Buccaneers	29.0	29	
Falcons	28.5	57	

Through two games, the Falcons are averaging 28.5 points per game, which is eighth in the NFL.

AIRING IT OUT

Matt Ryan averaged a career high 9.3 yards per attempt last season. This total was also the highest mark in the NFL last season.



Since 2000

Ryan is currently averaging 9.9 yards per attempt, which is second in the NFL early during the season.

NO PICKS FOR YOU

Matt Ryan threw for a career-high 38 touchdowns and a career-low seven interceptions last season.

	TD/Int F	Ratio	
<u>Player</u>	TD	Int	TD/INT
Tom Brady	28	2	14.0
Dak Prescott	23	4	5.8
Aaron Rodgers	40	7	5.7
Matt Ryan	38	7	5.4
Derek Carr	28	6	4.7
Ryan had a 5.4	touchd	own to i	nterception

ratio, which was fourth in the NFL.

STUFF YOU SHOULD KNOW

ON TARGET

Last season, Ryan completed at least 70-percent of his passes eight times this season. He completed a career high 69.9-percent of his passes this season, which was third in the NFL.

wor	Cm	n Dat		Cm
Com	pletion I	Percen	ntage	
which w	as thir	d in t	the N	ΗL.

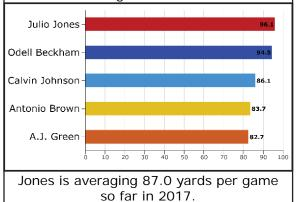
Player	<u>Cmp Pct.</u>	Cmp
Sam Bradford	71.6	395
Drew Brees	70.0	471
Matt Ryan	69.9	373
Dak Prescott	67.8	311
Tom Brady	67.4	291

Ryan is currently completing 69-percent of his passes, which is eighth in the NFL through two weeks.

RYAN'S 20 FRANCHISE RECORDS	
• 38,274 - Most passing yards (career)	
• 4,944 - Most passing yards (season, '1)	6)
• 5,122 - Most passes attempted (career)
• 3,328 - Most passes completed (career)
• 651 - Most passes attempted (season, '1	3)
• 503 - Most passing yards (single game, '1	6)
• 439 - Most passes completed (season, '1	3)
• 272 - Consecutive passes w/o an INT - "	12
• 242 - Most passing touchdowns (career)
 155.9 - Highest passer rating (single game, '1) 	4)
• 117.1- Highest passer rating (season, '1	5)
• 93.8 - Highest passer rating (career)	
• 87.5 - Highest completion pct. (single gm, '1	4)
• 69.9 - Highest completion pct. (season, '1	6)
• 65.0 - Highest completion pct. (career)	
• 38 - Most touchdown passes (season, '1	6)
 42 - Most 300-yard games (career) 	
22 - Most consecutive completions ('12))
• 7 - Most 300-yard games (season, '12 &'1	3)
• 12 - Games w/100+ passer rating (season, '10	5)

THE GOAT?

Julio Jones averages 96.1 yards per game for his career, which is first on the NFL's all-time career receiving yards per game list.





SCORING MACHINE

Devonta Freeman had his eighth multitouchdown game of his career in Week 2 versus the Packers.


	acitor	5.	
Multi-Toucha	lown Ga	imes	
Opponent	<u>TDs</u>	<u>Rush</u>	Rec
vs. 49ers '16	3	3	0
at Cowboys '15	3	3	0
vs. Texans '15	3	3	0
vs. Packers '17	2	2	0
vs. Chiefs '16	2	2	0
vs. Cardinals '16	2	2	0
vs. Packers '16	2	1	1
vs. Saints '15	2	1	1

Freeman has eight multi-touchdown games for his career, and he's recorded back-toback multi touchdown games twice in his career.

MAYOR OF PICK CITY

Last season, CB Robert Alford recorded two interceptions in Week 4 versus the Panthers. Since 2014, Alford is one of four players with three multi-interception

Mu	lti-Int Games	
<u>Player</u>	<u>Game</u>	<u>Date</u>
Mike Adams	gamesvs. N.E.	11/16/14
	vs. Hou	10/8/15
	vs. Ten	9/28/14
Robert Alford	vs. Bal	10/19/14
	vs. Car	10/2/16
	vs. Was	10/11/15
Marcus Peters	vs. Bal	12/20/15
	vs. NYJ	9/25/16
	vs. Hou	9/18/16
D. Rodgers-Cromartie	e vs. Cowboys	10/25/15
	vs. Rams	10/23/16
	vs. Redskins	1/1/17



QUICK SLANT Just Throw It Anywhere In 2016, the Falcons had 10 players with two-ormore TD receptions - first time in NFL history that a team has done that, according to STATS, LLC.

YOU SHOULD KNOW THIS TOO

ALL-TIME INT RETURNS

Last year versus the Saints, Rookie LB Deion Jones recorded his first career interception and touchdown in his hometown.

Longest INT F	Ret in Fra	nchise H	listory
<u>Player</u>	<u>Yards</u>	Year	<u> Opp</u>
Tom Pridemore	101	'81	SF
Chevis Jackson	95	'08	NO
Ken Reaves	90	'68	LA
Deion Jones	90	'16	NO

The return was 90 yards, which is tied for the third-longest interception return for a touchdown in franchise history.

100-YARD GAMES

Julio Jones passed the 100-yard mark for the first time in 2017 in Week 2 versus the Packers.

Most 10	0-Yd Games
<u>Player</u>	<u>100-Yd Gms</u>
Roddy White	e 39
Julio Jones	36
Alfred Jenkir	ns 16
Andre Rison	15
Terance Mat	his 14

Jones is now three games off the franchise record for most 100-yard games.

HISTORIC PERFORMANCE

Julio Jones' 300 receiving yards he put up against Carolina in Week 4 last season are the fourth most in the Super Bowl era.

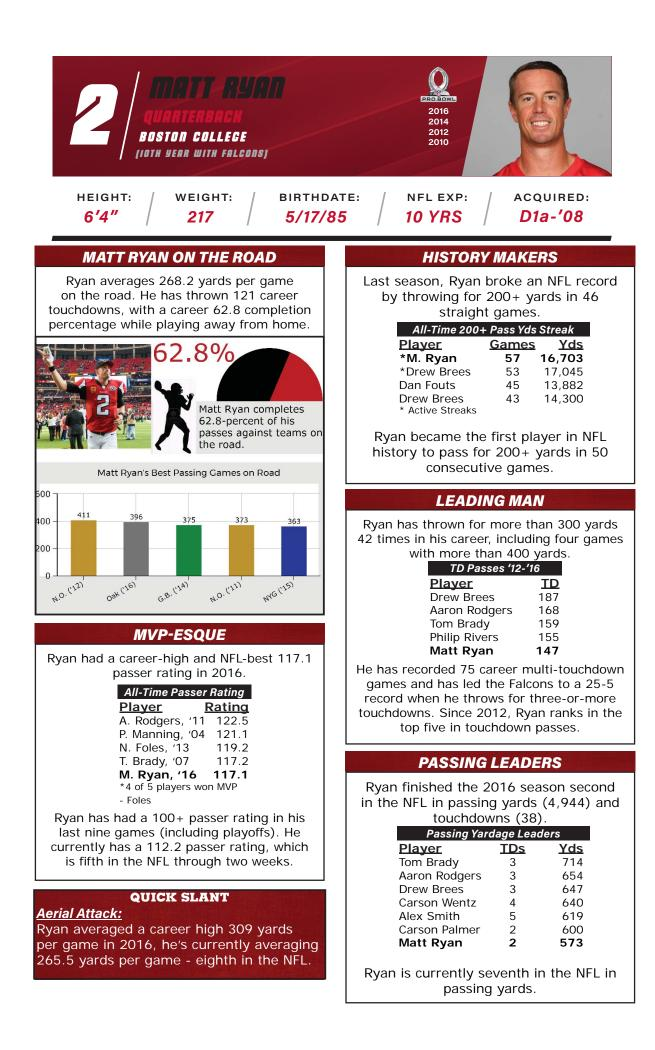
rour in most in the oupe	
Single Game Rec Yds Le	aders
<u>Player</u>	Yds
Flipper Anderson, L.A.	336
Calvin Johnson, Det	329
Stephone Paige, KC	309
Julio Jones, Atl	300

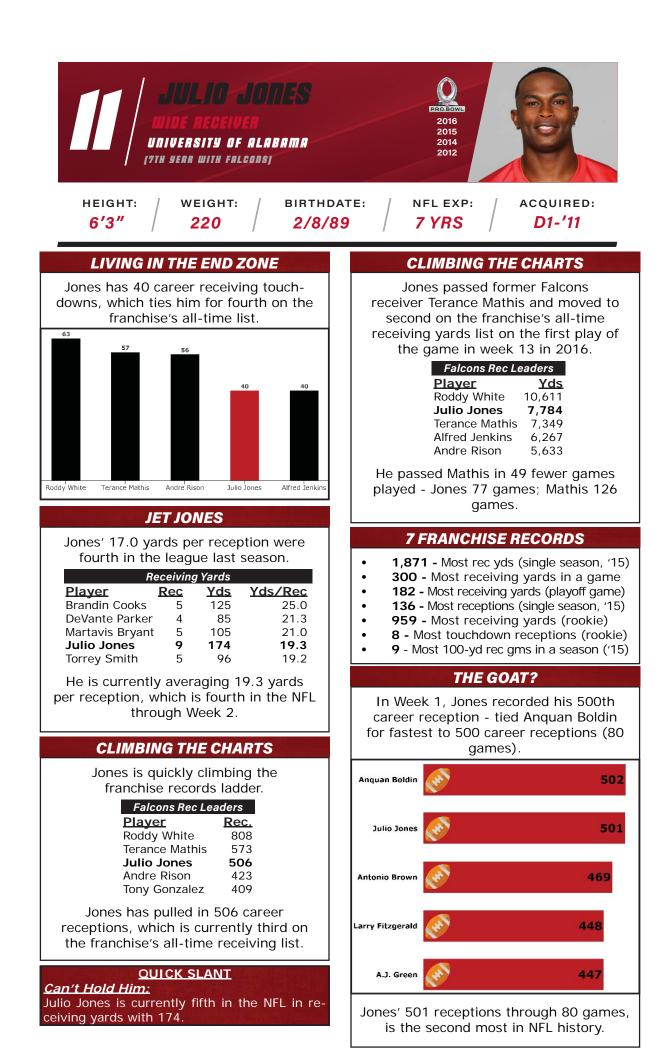
Jones' 497 catches in his first 79 games are the most in NFL history in a player's first 79 games.

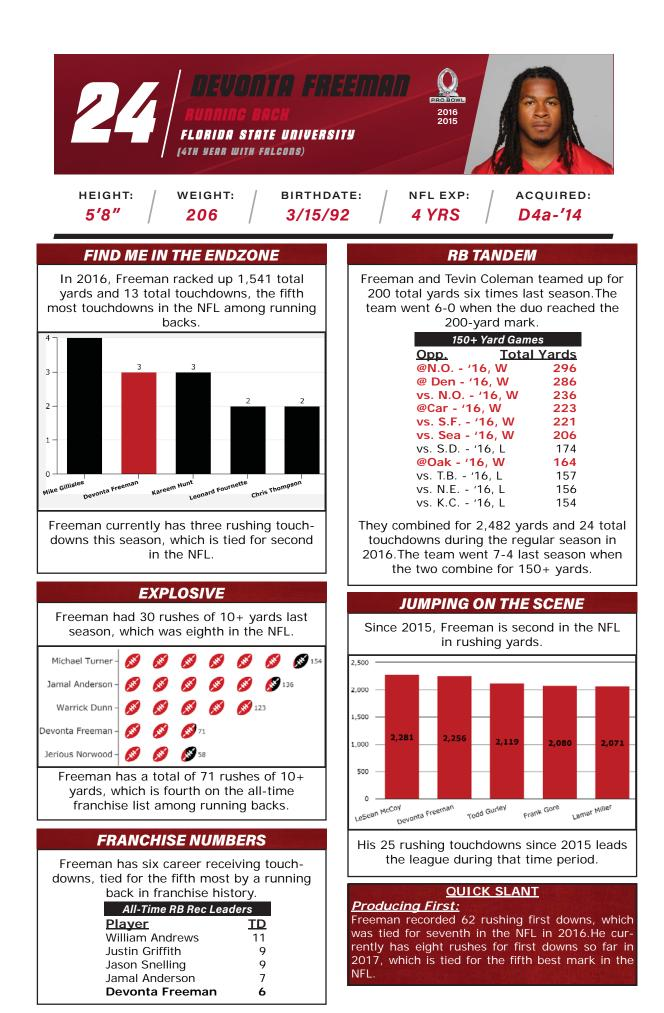
GAME WINNING DRIVES

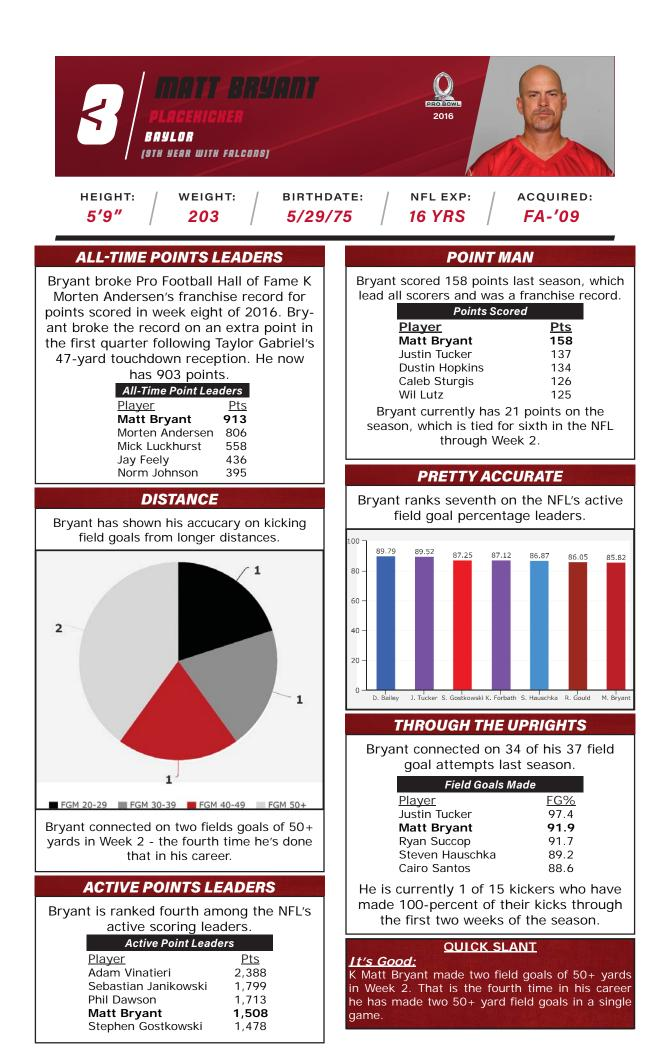
According to Pro Football Reference, QB Matt Ryan has led the Falcons on 33 game-winning drives and 25 fourth quarter comebacks (including postseason) in his career.

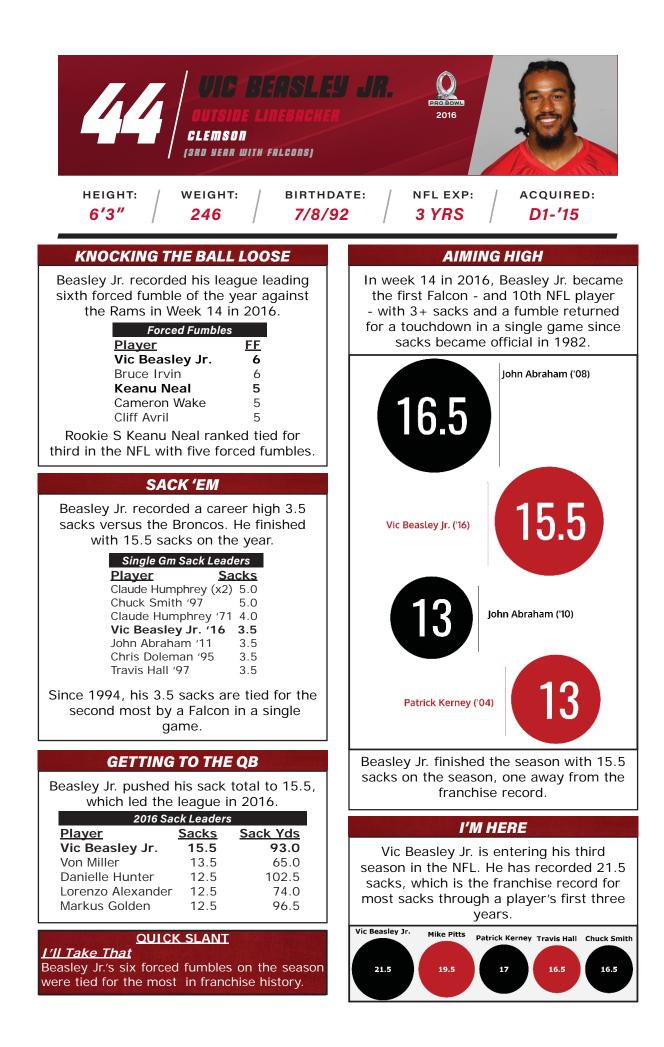














MAN BEHIND THE CURTAIN

Since acquiring the Falcons in 2002, Owner & Chairman Arthur M. Blank has raised the bar and level of expectations for the Falcons in constructing a talented and creative team to lead his club both on and off the field.



Since Blank purchased the team, Atlanta has posted a 131-110-1 record, which is the fifth best in the NFC over that span. In the last nine seasons, the Falcons have gone 87-59, which is the fifth-best record in the NFL.

Winning P	ct. Since '08
<u>Team</u>	W-L Pct.
New England	111-35 .760
Pittsburgh	95-51 .651
Green Bay	94-51-1 .647
Denver	89-57 .610
Atlanta	87-59 .596
Indianapolis	87-59.596
Baltimore	87-59.596
New Orleans	84-62 .575

Under Blank, the Falcons have posted a .543 winning percentage, better than the .394 winning percentage that the franchise posted in the 35 years prior to Blank's purchase of the team.



Six of the franchise's 10+ win seasons have come under of the ownership of Blank.



MERCEDES-BENZ STADIUM

Mercedes-Benz Stadium, the finest sports and entertainment facility in the world.

Mercedes-Benz Stadium incorporates the latest in sustainable advancements related to design, construction and operations, becoming a model of healthy environments for healthy bodies.

From Westside Works to the Mercedes-Benz Stadium construction site, the new stadium project is impacting individuals in the local community. Also, Mercedes-Benz Stadium incorporates the latest in sustainable advancements related to design, construction and operations, becoming a model of healthy environments for healthy bodies.

Mercedes-Benz Stadium is designed with functionality and flexibility in mind. The seating capacity can be expanded to up to 75,000 to play host to a potential future Super Bowl or FIFA World Cup, or to up to 83,000 for other events such as the NCAA Final Four.

OUTS<u>TANDING OW</u>NERSHIP

BLANK'S COMMITMENT

At the start of his tenure, Blank made a three-point commitment to Falcons fans which he maintains today as the leader of the franchise.



Put a perennially-winning product on the field.

Under Blank, the Falcons have earned six postseason berths, including a trip to the NFC Championship Game

in 2004, 2012 and 2016, three NFC South Division crowns over the last six seasons, and a trip to Super Bowl LI. In 2010 & 2012, the Falcons posted an NFC-best 13-3 record. This season the Falcons are making their second - first under Blank - Super Bowl appearance.



Provide a great game day experience.

Mercedes-Benz Stadium was designed with the fan in mind. It is a reimagined fan experience like none other. We are changing the game for everyone, and this is just the beginning. The goal is to continually evolve the stadium to meet your changing needs.



Have a winning team off the field and in the community.

One of the hallmarks of Blank's philosophy is giving back to the community. The Falcons' community out-

reach efforts are led by the Atlanta Falcons Youth Foundation (AFYF), the largest team-funded foundation in the NFL. Since 2002, the foundation has awarded more than \$16 million in grants to more than 700 non-profit organizations.

WESTSIDE WORKS

The Arthur M. Blank Family Foundation, in partnership with Construction Education Foundation of Georgia (CEFGA) and Integrity Community



CEFGA) and Integrity Community Development Corporation (Integrity CDC) will open Westside Works, a long-term neighborhood improvement program focused on creating employment opportunities and job training for residents of Westside communities.

Westside Works headquarters opened in June at the E.R. Carter School on Joseph E. Lowry Boulevard. For more information visit: www.westsideworks.org.

ATLANTA UNITED FC

We are a football club because we are more than just the team: we are the fans, we are the community, we are Atlanta, taken from the voices of the citizens.

We are Atlanta United FC.

This is our City. This is our Club.



MAN WITH A PLAN

Thomas Dimitroff is entering his 10th year as General Manager of the Atlanta Falcons.

Since being hired in 2008, Dimitroff has selected several franchise cornerstones, including QB Matt Ryan, WR Julio Jones, LT Jake Matthews, CB Desmond Trufant, RB Devonta Freeman, and OLB Vic Beasley Jr.. He has also added key veterans to the roster via free agency and trades like, DT Dontari Poe, C Alex Mack, and G Andy Levitre.

Dimitroff and Head Coach Dan Quinn are entering into the third year of their GM/HC partnership. They have continued to seek and craft a roster that highlights speed and physicality. Dimitroff re-signed core veterans LB LaRoy Reynolds, DT Courtney Upshaw, and S Kemal Ishmael. These players exemplified Quinn's fast and physical motto last season. Dimitroff also went out and added several players this offseason who would add substance to Quinn's program: FB Derrick Coleman, DT Dontari Poe, and WR Andre Roberts.

DEEP DRAFTS

GM Thomas Dimitroff and the Falcons have a successful history of selecting players deep in the draft who go on to become key contributors to the team. In the last eightdrafts, Atlanta has witnessed 51 players drafted in the second round or later compete in a combined 1,372 games.

Second Round:

2017 - LB Duke Riley 2016 - LB Deion Jones 2015 - CB Jalen Collins 2013 - CB Robert Alford

Third Round:

2016 - TE Austin Hooper 2015 - RB Tevin Coleman

Fourth Round:

2016 - LB DeVondre Campbell 2015 - WR Justin Hardy 2014 - RB Devonta Freeman 2013 - TE Levine Toilolo

Fifth Round:

2017 - S Damontae Kazee 2017 - TE Eric Saubert 2015 - DT Grady Jarrett

Sixth Round: 2016 - G Wes Schweitzer 2011 - P Matt Bosher

Seventh Round: 2013 - S Kemal Ishmael

* - Players listed are currently on the Falcons roster.



CB Robert Alford is ranked tied for second in career interceptions amona CB who were drafted in 2013

PRO BOWL FINDER

General Manager Thomas Dimitroff has drafted or signed eight current players that have made a Pro Bowl appearance. Those eight players have been to the Pro Bowl a combined 19 times.

Player	Pro Bowls	How Acquired
QB Matt Ryan	0000	'08 – 1 st Rd. (3 rd overall)
WR Julio Jones	0000	'11 – 1 st Rd. (6 th overall)
C Alex Mack	QQQQ	FA '16
DT Dontari Poe	QQ	FA '17
RB Devonta Freeman	22	4 th Rd. (103 rd overall)
CB Desmond Trufant	2	'13 – 1 st Rd. (22 nd overall)
K Matt Bryant	Q	FA '09
OLB Vic Beasley Jr.	Q	'15 - 1 st Rd. (8 th overall)

AN EYE FOR TALENT

Falcons General Manager Thomas Dimitroff worked his way up the NFL scouting ladder to become one of the NFL's most respected talent evaluators. Since Dimitroff overhauled Atlanta's roster in 2008, Falcons players have earned 29 trips to the Pro Bowl. Players acquired by Dimitroff represent 20 of those 29 trips, while his draft selections have earned seven trips to Hawaii.

Dimitroff's eye for talent extends beyond the NFL Draft to college players who go undrafted, also known as college free agents. The Falcons have five veteran players on their active roster who were originally signed by Atlanta as CFAs, including T Ryan Schraeder, CB Brian Poole, and RB Terron Ward. In addition to those veteran players, LB Jermaine Grace out of Miami is the most recent CFA to make the active roster.

College Fre	e Agents
2017 <u>Player</u> LB Jermaine Grace	<u>College</u> Miami
2016 <u>Player</u> CB Brian Poole S S. Neasman	College Florida Florida Atlantic
2015 <u>Player</u> RB Terron Ward	College Oregon St.
2013 <u>Player</u> T Ryan Schraeder	<u>College</u> Valdosta St.
2012 <u>Player</u> LS Josh Harris	<u>College</u> Auburn

2017 Atlanta Falcons Alphabetical Roster

							la Faicons Alpha		
#	PLAYER	POS	Н				COLLEGE	ACQUIRED	HOMETOWN
23	Alford, Robert	CB	5-10		11/1/88	5	Southeastern Louisiana	D2 '13	Hammond, LA
37	Allen, Ricardo	S	5-9		12/18/91	3	Purdue	D5a '14	Daytona Beach, FL
44	Beasley Jr., Vic	OLB	6-3	246	7/8/92	3	Clemson	D1 '15	Adairsville, GA
5	Bosher, Matt	Р	6-0	208	10/18/87	7	Miami (Fla.)	D6 '11	Jupiter, FL
3	Bryant, Matt	К	5-9	203	5/29/75	16	Baylor	FA '09	Orange, TX
59	Campbell, De'Vondre	LB	6-3	234	7/1/93	2	Minnesota	D4 '16	Fort Myers, FL
99	Clayborn, Adrian	DE	6-3	280	7/6/88	7	Iowa	FA '15	St. Louis, MO
40	Coleman, Derrick	FB	6-0	233	10/18/90	4	UCLA	FA '17	Los Angeles, CA
26	Coleman, Tevin	RB	6-1	210	4/16/93	3	Indiana	D3 '15	Tinley Park, IL
95	Crawford, Jack	DL	6-5	274	9/7/88	6	Penn State	FA '17	London, United Kingdom
24	Freeman, Devonta	RB	5-8	206	3/15/92	4	Florida State	D4a '14	Miami, FL
18	Gabriel, Taylor	WR	5-8	165	2/17/91	4	Abilene Christian	WA '16	Mesquite, TX
63	Garland, Ben	G	6-5	308	4/6/88	4	Air Force	FA '15	Grand Junction, CO
29	Goodwin, C.J.	CB	6-4	220	2/4/90	2	California (PA)	FA '15	Wheeling, WV
56	Grace, Jermaine	LB	6-1	223	11/8/93	R	Miami	CFA '17	Miami Gardens, FL
14	Hardy, Justin	WR	5-10	192	12/18/91	3	East Carolina	D4 '15	Vanceboro, NC
64	Harlow, Sean	G	6-4	284	3/28/95	R	Oregon State	D4 '17	San Clemente, CA
47	Harris, Josh	LS	6-1	240	4/27/89	6	Auburn	FA '12	Carrollton, GA
25	Hill, Brian	RB	6-1	219	11/9/95	R	Wyoming	D5 '17	Belleville, IL
81	Hooper, Austin	TE	6-3	254	10/29/94	2	Stanford	D3 '16	San Ramon, CA
36	Ishmael, Kemal	S	6-0	206	5/6/91	5	Central Florida	D7a '13	Miami, FL
97	Jarrett, Grady	DT	6-0	305	4/28/93	3	Clemson	D5 '15	Conyers, GA
45	Jones, Deion	LB	6-1	222	11/4/94	2	Louisiana State	D2 '16	New Orleans, LA
11	Jones, Julio	WR	6-3	220	2/8/89	7	Alabama	D1 '11	Foley, AL
27	Kazee, Damontae	S	5-11		6/5/93	, R	San Diego State	D5 '17	San Bernardino, CA
67	Levitre, Andy		6-2	303	5/15/86	9	-		
		G				9	Oregon State	TR '15 (Ten)	Santa Cruz, CA
51	Mack, Alex	С	6-4	311	11/19/85		California Texas A&M	FA '16	Santa Barbara, CA
70	Matthews, Jake	T	6-5	309	2/11/92	4		D1 '14	Missouri City, TX
98	McKinley, Takkarist	DE	6-2		11/2/95	R	UCLA	D1 '17	Oakland, CA
22	Neal, Keanu	S	6-0	211	7/26/95	2	Florida	D1 '16	Bushnell, FL
20	Neasman, Sharrod	S		213	10/14/91	2	Florida Atlantic	FA '16	Palmetto, FL
30	Olatoye, Deji	CB	6-1	205	7/20/91	2	North Carolina A&T	FA '16	Cleveland, OH
68	Pasztor, Austin	Т	6-7	305	11/26/90	5	Virginia	FA '17	Langton, ONT
92	Poe, Dontari	DT	6-3	346	9/18/90	6	Memphis	FA '17	Memphis, TN
34	Poole, Brian	CB	5-9	213	10/20/92	2	Florida	CFA '16	Bradenton, FL
50	Reed, Brooks	DE	6-3	254	2/28/87	7	Arizona	FA '15	Tucson, AZ
42	Riley, Duke	LB	6-1	218	8/9/94	R	LSU	D3 '17	Buras, LA
19	Roberts, Andre	WR	5-11	195	1/9/88	8	Citadel	FA '17	Columbia, SC
2	Ryan, Matt	QB	6-4	217	5/17/85	10	Boston College	D1a '08	Exton, PA
74	Sambrailo, Ty	Т	6-5	311	3/10/92	3	Colorado State	TR '17 (Den)	Watsonville, CA
12	Sanu, Mohamed	WR	6-2	210	10/22/89	6	Rutgers	FA '16	South Brunswick, NJ
85	Saubert, Eric	TE	6-5	253	5/1/94	R	Drake	D5 '17	Hoffman Estates, IL
8	Schaub, Matt	QB	6-6	245	6/25/81	14	Virginia	FA '16	Pittsburgh, PA
73	Schraeder, Ryan	Т	6-7	300	5/4/88	5	Valdosta State	FA '13	Wichita, KS
71	Schweitzer, Wes	G	6-4	300	9/11/93	2	San Jose State	D6' 16	Scottsdale, AR
90	Shelby, Derrick	DE	6-2	280	3/4/89	6	Utah	FA '16	Houston, TX
80	Toilolo, Levine	TE	6-8	265	7/30/91	5	Stanford	D4b '13	La Mesa, CA
52	Tripp, Jordan	LB	6-4	236	4/3/91	4	Montana	FA '17	Missoula, MT
21	Trufant, Desmond	СВ	6-0	190	9/10/90	5	Washington	D1 '13	Tacoma, WA
91	Upshaw, Courtney	DT	6-2	272	12/13/89	6	Alabama	FA '16	Eufaula, AL
28	Ward, Terron	RB	5-7		2/15/92	3	Oregon State	FA '15	San Francisco, CA
15	Williams, Nick	WR	5-10		11/23/90	4	Connecticut	FA '16	East Windsor, NJ
33	Wreh-Wilson, Blidi	СВ		190	12/5/89	5	Connecticut	FA '17	Malden, MA
							PRACTICE SQUAD		
38	Branch, Marcelis	FS	5-11	180	1/19/94	R	Robert Morris	CFA '17	Homestead, FL
76	Brunskill, Daniel	Т	6-5		1/27/94	R	San Diego State	CFA '17	Valley Center, CA
39	Burton, Deante	СВ	6-2		7/12/94	R	Kansas State	CFA '17	Manhattan, KS
75	Douglas, Jamil	G	6-4	309	2/22/92	2	Arizona State	FA '17	Compton, CA
89	Gray, Alex	TE	6-4		5/1/91	R	Barnard Castle School	FA '17	Bishop Auckland, UK
17	Hall, Marvin	WR	5-10		4/10/93	1	Washington	FA '17	Los Angeles, CA
55	Jones, J'Terius	DE	6-3		11/12/93	R	Miami (OH)	CFA '17	Atlanta, GA
9	Knight, Trevor	QB	6-1	245	10/3/93	R	Texas A&M	FA '17	San Antonio, TX
82	Perkins, Joshua	TE	6-3	223	8/5/93	2	Washington Washington	CFA '16	Cerritos, CA
93	Tupou, Taniela	DL	6-1	284	12/13/92	1	Washington	FA '17	Marysville, WA
94	Vellano, Joe	DT	6-2	300	10/30/88	4	Maryland	FA '16	Albany, NY
							INJURED RESERVE		
41	Mauger Quipov	c	6-0	204	3/1/05	р		FA '17	Mariotta CA
	Mauger, Quincy	S		206	3/4/95 11/3/90	R 5	Georgia		Marietta, GA
53	Reynolds, LaRoy	LB	6-1	240	11/3/90	5	Virginia	FA '16	Norfolk, VA
							RESERVE/SUSPENDED		
32	Collins, Jalen	СВ	6-1	203	3/20/93	3	Louisiana State	D2 '15	Olive Branch, MS
52		00	5 1	200	0,20,70	5		22 10	

COACHING STAFF Dan Quinn (Head Coach), Raheem Morris (Asst. Head Coach/Wide Receivers/Passing Game Coordinator), Steve Sarkisian (Offensive Coordinator), Marquand Manuel (Defensive Coordinator), Jesse Ackerman (Head Strength and Conditioning Coach), Keith Armstrong (Special Teams Coordinator), Jonas Beauchemin (Asst. Strength and Conditioning), Kyle Flood (Asst. Offensive Line), Bryant Young (Defensive Line), Wade Harman (Tight Ends), Jerome Henderson (Passing Game Coordinator) Bush Hamdan (Quarterbacks), Justin Outten (Offensive Assistant), Charlie Jackson (Defensive Assistant), Charlie Weis Jr. (Offensive Assistant), Chris Morgan (Offensive Line), Jess Simpson (Defensive Assistant) Doug Mallory (Defensive Backs), Eric Sutulovich (Asst. Special Teams), Keith Carter (Running Backs), Jeff Ulbrich (Linebackers)

2017 Atlanta Falcons Numerical Roster

		_							
#	PLAYER Math Duar	POS	H	W	AGE		COLLEGE		HOMETOWN
2	Matt Ryan	QB	6-4		5/17/85	10	Boston College	D1a '08	Exton, PA
3 5	Matt Bryant Matt Bosher	K P	5-9 6-0	203	5/29/75 10/18/87	16 7	Baylor Miami (Ela.)	FA '09	Orange, TX
э 8	Matt Schaub	QB	6-6	208 245	6/25/81	, 14	Miami (Fla.) Virginia	D6 '11 FA '16	Jupiter, FL
11	Julio Jones	WR	6-3	245 220	2/8/89	7	Alabama	D1 '11	Pittsburgh, PA
12	Mohamed Sanu	WR	6-2		10/22/89	6	Rutgers	FA '16	Foley, AL South Brunswick, NJ
14	Justin Hardy	WR			12/18/91	3	East Carolina	D4 '15	Vanceboro, NC
14	Nick Williams	WR			11/23/90	4	Connecticut	FA '16	East Windsor, NJ
18	Taylor Gabriel	WR		165	2/17/91	4	Abilene Christian	WA '16	Mesquite, TX
19	Andre Roberts	WR	5-11		1/9/88	8	Citadel	FA '17	Columbia, SC
20	Sharrod Neasman	S			10/14/91	2	Florida Atlantic	FA '16	Palmetto, FL
20	Desmond Trufant	CB	6-0	190	9/10/90	2 5	Washington	D1 '13	Tacoma, WA
22	Keanu Neal	S	6-0	211	7/26/95	2	Florida	D1 '16	Bushnell, FL
22	Robert Alford	CB	5-10		11/1/88	2 5	Southeastern Louisiana	D1 18 D2 '13	Hammond, LA
23	Devonta Freeman	RB	5-8	206	3/15/92	4	Florida State	D2 13 D4a '14	Miami, FL
25	Brian Hill	RB	6-1	219	11/9/95	R	Wyoming	D41 14 D5 '17	Belleville, IL
26	Tevin Coleman	RB	6-1	219	4/16/93	3	Indiana	D3 '15	Tinley Park, IL
27	Damontae Kazee	S	5-11	174	6/5/93	R	San Diego State	D5 15 D5 17	San Bernardino, CA
28	Terron Ward	RB	5-7	201	2/15/92	3	Oregon State	FA '15	San Francisco, CA
20	C.J. Goodwin	CB	6-4	2201	2/13/92	2	California (PA)	FA 15 FA 15	Wheeling, WV
30	Deji Olatoye	СВ	6-1	205	7/20/91	2	North Carolina A&T	FA 15 FA 16	Cleveland, OH
33	Blidi Wreh-Wilson	СВ	6-1	190	12/5/89	2 5	Connecticut	FA 10 FA 17	Malden, MA
33	Brian Poole	СВ	5-9		10/20/92	2	Florida	CFA '16	Bradenton, FL
34	Kemal Ishmael	S	6-0	213	5/6/91	2 5	Central Florida	D7a '13	Miami, FL
30	Ricardo Allen	S	6-0 5-9		12/18/91	3	Purdue	D7a 13 D5a '14	
40	Derrick Coleman	FB	5-9 6-0		12/18/91	3 4	UCLA	EA '17	Daytona Beach, FL Los Angeles, CA
40		LB	6-0 6-1	233 218	8/9/94	4 R	LSU	D3 '17	5
42	Duke Riley Vic Beasley Jr.	OLB	6-3	210	8/9/94 7/8/92	к 3	Clemson	D3 17 D1 '15	Buras, LA
44	Deion Jones	LB	6-3 6-1	240	11/4/94	2	Louisiana State	D1 15 D2 '16	Adairsville, GA New Orleans, LA
45	Josh Harris	LD	6-1	222	4/27/89	2	Auburn	FA '12	•
50	Brooks Reed	DE	6-3	240 254	4/2//89	7	Arizona	FA 12 FA '15	Carrollton, GA Tucson, AZ
50	Alex Mack	C	6-4		11/19/85	9	California	FA 15 FA 16	Santa Barbara, CA
52	Jordan Tripp	LB	6-4	236	4/3/91	4	Montana	FA 10 FA 17	Missoula, MT
52	Jermaine Grace	LB	6-1	2230	11/8/93	R	Miami	CFA '17	Miami Gardens, FL
59	De'Vondre Campbell	LB	6-3	223	7/1/93	2	Minnesota	D4 '16	Fort Myers, FL
63	Ben Garland	G	6-5	308	4/6/88	4	Air Force	FA '15	Grand Junction, CO
64	Sean Harlow	G	6-4	284	3/28/95	R	Oregon State	D4 '17	San Clemente, CA
67	Andy Levitre	G	6-2	303	5/15/86	9	Oregon State	TR '15 (Ten)	Santa Cruz, CA
68	Austin Pasztor	Т	6-7		11/26/90	5	Virginia	FA '17	Langton, ONT
70	Jake Matthews	Ť	6-5	309	2/11/92	4	Texas A&M	D1 '14	Missouri City, TX
71	Wes Schweitzer	Ġ	6-4	300	9/11/93	2	San Jose State	D6' 16	Scottsdale, AR
73	Ryan Schraeder	Т	6-7	300	5/4/88	5	Valdosta State	FA '13	Wichita, KS
74	Ty Sambrailo	Ť	6-5	311	3/10/92	3	Colorado State		Watsonville, CA
80	Levine Toilolo	TE	6-8	265	7/30/91	5	Stanford	D4b '13	La Mesa, CA
81	Austin Hooper	TE	6-3		10/29/94	2	Stanford	D3 '16	San Ramon, CA
85	Eric Saubert	TE	6-5	253	5/1/94	R	Drake	D5 '17	Hoffman Estates, IL
90	Derrick Shelby	DE	6-2	280	3/4/89	6	Utah	FA '16	Houston, TX
91	Courtney Upshaw	DT			12/13/89	6	Alabama	FA '16	Eufaula, AL
92	Dontari Poe	DT	6-3	346	9/18/90	6	Memphis	FA '17	Memphis, TN
95	Jack Crawford	DL	6-5	274	9/7/88	6	Penn State	FA '17	London, United Kingdom
97	Grady Jarrett	DT	6-0	305	4/28/93	3	Clemson	D5 '15	Convers, GA
98	Takkarist McKinley	DE	6-2	250	11/2/95	R	UCLA	D1 '17	Oakland, CA
99	Adrian Clayborn	DE	6-3	280	7/6/88	7	Iowa	FA '15	St. Louis, MO
	-								
							PRACTICE SQUAD		
17	Marvin Hall	WR	5-10		4/10/93	1	Washington	FA '17	Los Angeles, CA
38	Marcelis Branch	FS	5-11		1/19/94	R	Robert Morris	CFA '17	Homestead, FL
39	Deante Burton	СВ	6-2	205	7/12/94	R	Kansas State	CFA '17	Manhattan, KS
55	J'Terius Jones	DE	6-3		11/12/93	R	Miami (OH)	CFA '17	Atlanta, GA
75	Jamil Douglas	G	6-4	309	2/22/92	2	Arizona State	FA '17	Compton, CA
76	Daniel Brunskill	Т	6-5	260	1/27/94	R	San Diego State	CFA '17	Valley Center, CA
82	Joshua Perkins	ΤE	6-3	223	8/5/93	2	Washington	CFA '16	Cerritos, CA
89	Alex Gray	TE	6-4	231	5/1/91	R	Barnard Castle School	FA '17	Bishop Auckland, UK
93	Taniela Tupou	DL	6-1		12/13/92	1	Washington	FA '17	Marysville, WA
94	Joe Vellano	DT	6-2		10/30/88	4	Maryland	FA '16	Albany, NY
9	Trevor Knight	QB	6-1	201	10/3/93	R	Texas A&M	FA '17	San Antonio, TX
							INJURED RESERVE		
41	Quincy Mauger	S	6-0	206	3/4/95	R	Georgia	FA '17	Marietta, GA
53	LaRoy Reynolds	LB	6-0 6-1	208	11/3/90	к 5	Virginia	FA 17 FA '16	Norfolk, VA
- 33	Lancy neghting	20	J-1	270		5	• · · 9 · · · · ·		
							RESERVE/SUSPENDED		
32	Jalen Collins	СВ	6-1	203	3/20/93	3	Louisiana State	D2 '15	Olive Branch, MS

COACHING STAFF Dan Quinn (Head Coach), Raheem Morris (Asst. Head Coach/Wide Receivers/Passing Game Coordinator), Steve Sarkisian (Offensive Coordinator), Marquand Manuel (Defensive Coordinator) Jesse Ackerman (Head Strength and Conditioning Coach), Keith Armstrong (Special Teams Coordinator), Jonas Beauchemin (Asst. Strength and Conditioning), Kyle Flood (Asst. Offensive L Bryant Young (Defensive Line), Wade Harman (Tight Ends), Jerome Henderson (Passing Game Coordinator) Bush Hamdan (Quarterbacks), Justin Outten (Offensive Assistant), Charlie Jackson (Defensive Assistant), Charlie Weis Jr. (Offensive Assistant), Chris Morgan (Offensive Line), Jess Simpson (Defensive Assistant) Doug Mallory (Defensive Backs), Eric Sutulovich (Asst. Special Teams), Keith Carter (Running Backs), Jeff Ulbrich (Linebackers)

2017 Atlanta Falcons Roster By Experience

_							nta Faicons Ros	-	
#	PLAYER	POS			Birthdate			ACQUIRED	HOMETOWN
3	Bryant, Matt	К	5-9	203	5/29/75	16	Baylor	FA '09	Orange, TX
8	Schaub, Matt	QB	6-6	245	6/25/81	14	Virginia	FA '16	Pittsburgh, PA
2	Ryan, Matt	QB	6-4	217	5/17/85	10	Boston College	D1a '08	Exton, PA
67	Levitre, Andy	G	6-2	303	5/15/86	9	Oregon State	TR '15 (Ten)	Santa Cruz, CA
51	Mack, Alex	С	6-4	311		9	California	FA '16	Santa Barbara, CA
19	Roberts, Andre	WR	5-11	195	1/9/88	8	Citadel	FA '17	Columbia, SC
5	Bosher, Matt	Р	6-0	208	10/18/87	7	Miami (Fla.)	D6 '11	Jupiter, FL
99	Clayborn, Adrian	DE	6-3	280	7/6/88	7	Iowa	FA '15	St. Louis, MO
11	Jones, Julio	WR	6-3	220	2/8/89	7	Alabama	D1 '11	Foley, AL
50	Reed, Brooks	DE	6-3	254	2/28/87	7	Arizona	FA '15	Tucson, AZ
95	Crawford, Jack	DL	6-5	274	9/7/88	6	Penn State	FA '17	London, United Kingdom
47	Harris, Josh	LS	6-1	240	4/27/89	6	Auburn	FA '12	Carrollton, GA
92	Poe, Dontari	DT	6-3	346	9/18/90	6	Memphis	FA '17	Memphis, TN
12	Sanu, Mohamed	WR	6-2	210	10/22/89	6	Rutgers	FA '16	South Brunswick, NJ
90	Shelby, Derrick	DE	6-2	280	3/4/89	6	Utah	FA '16	Houston, TX
91	Upshaw, Courtney	DT	6-2	272	12/13/89	6	Alabama	FA '16	Eufaula, AL
23	Alford, Robert	CB	5-10	186	11/1/88	5	Southeastern Louisiana	D2 '13	Hammond, LA
36	Ishmael, Kemal	S	6-0	206	5/6/91	5	Central Florida	D7a '13	Miami, FL
68	Pasztor, Austin	Т	6-7	305	11/26/90	5	Virginia	FA '17	Langton, ONT
73	Schraeder, Ryan	Т	6-7	300	5/4/88	5	Valdosta State	FA '13	Wichita, KS
80	Toilolo, Levine	TE	6-8	265	7/30/91	5	Stanford	D4b '13	La Mesa, CA
21	Trufant, Desmond	CB	6-0	190	9/10/90	5	Washington	D1 '13	Tacoma, WA
33	Wreh-Wilson, Blidi	CB	6-1	190	12/5/89	5	Connecticut	FA '17	Malden, MA
40	Coleman, Derrick	FB	6-0	233	10/18/90	4	UCLA	FA '17	Los Angeles, CA
24	Freeman, Devonta	RB	5-8	206	3/15/92	4	Florida State	D4a '14	Miami, FL
18	Gabriel, Taylor	WR	5-8	165	2/17/91	4	Abilene Christian	WA '16	Mesquite, TX
63	Garland, Ben	G	6-5	308	4/6/88	4	Air Force	FA '15	Grand Junction, CO
70	Matthews, Jake	Т	6-5	309	2/11/92	4	Texas A&M	D1 '14	Missouri City, TX
52	Tripp, Jordan	LB	6-4	236	4/3/91	4	Montana	FA '17	Missoula, MT
15	Williams, Nick	WR	5-10	184	11/23/90	4	Connecticut	FA '16	East Windsor, NJ
37	Allen, Ricardo	S	5-9	186	12/18/91	3	Purdue	D5a '14	Daytona Beach, FL
44	Beasley Jr., Vic	OLB	6-3	246	7/8/92	3	Clemson	D1 '15	Adairsville, GA
26	Coleman, Tevin	RB	6-1	210	4/16/93	3	Indiana	D3 '15	Tinley Park, IL
14	Hardy, Justin	WR	5-10	192	12/18/91	3	East Carolina	D4 '15	Vanceboro, NC
97	Jarrett, Grady	DT	6-0	305	4/28/93	3	Clemson	D5 '15	Conyers, GA
74	Sambrailo, Ty	Т	6-5	311	3/10/92	3	Colorado State	TR '17 (Den)	Watsonville, CA
28	Ward, Terron	RB	5-7	201	2/15/92	3	Oregon State	FA '15	San Francisco, CA
59	Campbell, De'Vondre	LB	6-3	234	7/1/93	2	Minnesota	D4 '16	Fort Myers, FL
29	Goodwin, C.J.	CB	6-4	220	2/4/90	2	California (PA)	FA '15	Wheeling, WV
81	Hooper, Austin	TE	6-3	254	10/29/94	2	Stanford	D3 '16	San Ramon, CA
45	Jones, Deion	LB	6-1	222	11/4/94	2	Louisiana State	D2 '16	New Orleans, LA
22	Neal, Keanu	S	6-0	211	7/26/95	2	Florida	D1 '16	Bushnell, FL
20	Neasman, Sharrod	S	5-11	213		2	Florida Atlantic	FA '16	Palmetto, FL
30	Olatoye, Deji	CB	6-1	205	7/20/91	2	North Carolina A&T	FA '16	Cleveland, OH
34	Poole, Brian	CB	5-9	213	10/20/92	2	Florida	CFA '16	Bradenton, FL
71	Schweitzer, Wes	G	6-4	300	9/11/93	2	San Jose State	D6' 16	Scottsdale, AR
56	Grace, Jermaine	LB	6-1	223	11/8/93	R	Miami	CFA '17	Miami Gardens, FL
64	Harlow, Sean	G	6-4	284	3/28/95	R	Oregon State	D4 '17	San Clemente, CA
25	Hill, Brian	RB	6-1	219	11/9/95	R	Wyoming	D5 '17	Belleville, IL
27	Kazee, Damontae	S	5-11		6/5/93	R	San Diego State	D5 '17	San Bernardino, CA
98	McKinley, Takkarist	DE		250	11/2/95	R	UCLA	D1 '17	Oakland, CA
42	Riley, Duke	LB		218	8/9/94	R	LSU	D3 '17	Buras, LA
85	Saubert, Eric	TE	6-5	253	5/1/94	R	Drake	D5 '17	Hoffman Estates, IL
		DT	()		10/20/00		PRACTICE SQUA		AU
94	Vellano, Joe	DT	6-2		10/30/88	4	Maryland	FA '16	Albany, NY
75	Douglas, Jamil	G	6-4	309	2/22/92	2	Arizona State	FA '17	Compton, CA
82	Perkins, Joshua	TE		223	8/5/93	2	Washington	CFA '16	Cerritos, CA
17	Hall, Marvin	WR			4/10/93	1	Washington	FA '17	Los Angeles, CA
93	Tupou, Taniela	DL	6-1	284		1	Washington	FA '17	Marysville, WA
38	Branch, Marcelis	FS	5-11		1/19/94	R	Robert Morris	CFA '17	Homestead, FL
76	Brunskill, Daniel	T	6-5	260	1/27/94	R	San Diego State	CFA '17	Valley Center, CA
39	Burton, Deante	CB	6-2	205	7/12/94	R	Kansas State	CFA '17	Manhattan, KS
89	Gray, Alex	TE	6-4	231	5/1/91	R	Barnard Castle School	CFA '17	Bishop Auckland, UK
55	Jones, J'Terius	DE	6-3			R	Miami (OH)	CFA '17	Atlanta, GA
9	Knight, Trevor	QB	6-1	201	10/3/93	R	Texas A&M	FA '17	San Antonio, TX
							INJURED RESER	VF	
53	Reynolds, LaRoy	LB	6-1	240	11/3/90	5	Virginia	FA '16	Norfolk, VA
41	Mauger, Quincy	S		206	3/4/95	R	Georgia	FA '17	Marietta, GA
••		0	00	200	0, 1, 70				
							RESERVE/SUSPEN	<u>DED</u>	
32	Collins, Jalen	СВ	6-1	203	3/20/93	3	Louisiana State	D2 '15	Olive Branch, MS
	-								·

COACHING STAFF Dan Quinn (Head Coach), Raheem Morris (Asst. Head Coach/Wide Receivers/Passing Game Coordinator), Steve Sarkisian (Offensive Coordinator), Marquand Manuel (Defensive Coordinator), Jesse Ackerman (Head Strength and Conditioning Coach), Keith Armstrong (Special Teams Coordinator), Jonas Beauchemin (Asst. Strength and Conditioning), Kyle Flood (Asst. Offensive Line), Bryant Young (Defensive Line), Wade Harman (Tight Ends), Jerome Henderson (Passing Game Coordinator) Bush Hamdan (Quarterbacks), Justin Outten (Offensive Assistant), Charlie Jackson (Defensive Assistant), Charlie Weis Jr. (Offensive Assistant), Chris Morgan (Offensive Line), Jess Simpson (Defensive Assistant) Doug Mallory (Defensive Backs), Eric Sutulovich (Asst. Special Teams), Keith Carter (Running Backs), Jeff Ulbrich (Linebackers)

2017 Atlanta Falcons By Position Roster

#	PLAYER	POS	Н	W	Birthdate	FYD	COLLEGE	ACQUIRED	HOMETOWN
"	QUARTERBACKS	<u>2</u>		vv	Birthuate		COLLEGE	ACQUIRED	HOMETOWN
2		QB	6-4	217	5/17/85	10	Boston College	D1a '08	Exton, PA
8		QB	6-6	245	6/25/81	14	Virginia	FA '16	Pittsburgh, PA
	RUNNING BACKS	5					-		-
40	O Coleman, Derrick	FB	6-0	233	10/18/90	4	UCLA	FA '17	Los Angeles, CA
20		RB	6-1	210	4/16/93	3	Indiana	D3 '15	Tinley Park, IL
24		RB	5-8	206	3/15/92	4	Florida State	D4a '14	Miami, FL
2!		RB	6-1	219	11/9/95	R	Wyoming	D5 '17	Belleville, IL
28		RB	5-7	201	2/15/92	3	Oregon State	FA '15	San Francisco, CA
	WIDE RECEIVERS	<u>6</u>	- 0	1/5	2/17/01			14/4 14/	Manual TY
18		WR WR		165	2/17/91	4 3	Abilene Christian East Carolina	WA '16	Mesquite, TX
1		WR		220	12/18/91 2/8/89	3 7	Alabama	D4 '15 D1 '11	Vanceboro, NC Foley, AL
19		WR	5-11		1/9/88	8	Citadel	FA '17	Columbia, SC
1:		WR	6-2		10/22/89	6	Rutgers	FA '16	South Brunswick, NJ
1		WR			11/23/90	4	Connecticut	FA '16	East Windsor, NJ
	TIGHT ENDS	3	0.0		11/20/70	•	connocticut		
8		TE	6-3	254	10/29/94	2	Stanford	D3 '16	San Ramon, CA
8		TE	6-5	253	5/1/94	R	Drake	D5 '17	Hoffman Estates, IL
80) Toilolo, Levine	TE	6-8	265	7/30/91	5	Stanford	D4b '13	La Mesa, CA
	OFFENSIVE LINE	<u>9</u>							
63	3 Garland, Ben	G	6-5	308	4/6/88	4	Air Force	FA '15	Grand Junction, CO
64	4 Harlow, Sean	G	6-4	284	3/28/95	R	Oregon State	D4 '17	San Clemente, CA
6		G	6-2	303	5/15/86	9	Oregon State	• • •	Santa Cruz, CA
51		С	6-4	311	11/19/85	9	California	FA '16	Santa Barbara, CA
70		T	6-5	309	2/11/92	4	Texas A&M	D1 '14	Missouri City, TX
68		T	6-7		11/26/90	5	Virginia Calarada Stata	FA '17	Langton, ONT
74		T	6-5	311	3/10/92	3	Colorado State		Watsonville, CA
7:		T G	6-7 6-4	300 300	5/4/88 9/11/93	5 2	Valdosta State San Jose State	FA '13 D6' 16	Wichita, KS
1			0-4	300	9/11/93	2	San Jose State	D0 10	Scottsdale, AR
99	DEFENSIVE LINE Clayborn, Adrian	<u>8</u> DE	6-3	280	7/6/88	7	Iowa	FA '15	St. Louis, MO
9!		DL	6-5	274	9/7/88	6	Penn State	FA '17	London, United Kingdom
9		DT	6-0	305	4/28/93	3	Clemson	D5 '15	Conyers, GA
98		DE		250	11/2/95	R	UCLA	D1 '17	Oakland, CA
92	-	DT	6-3	346	9/18/90	6	Memphis	FA '17	Memphis, TN
50		DE	6-3	254	2/28/87	7	Arizona	FA '15	Tucson, AZ
90	Shelby, Derrick	DE	6-2	280	3/4/89	6	Utah	FA '16	Houston, TX
9'	I Upshaw, Courtney	DT	6-2	272	12/13/89	6	Alabama	FA '16	Eufaula, AL
	LINEBACKERS	<u>6</u>							
44		OLB	6-3	246	7/8/92	3	Clemson	D1 '15	Adairsville, GA
59		LB	6-3	234	7/1/93	2	Minnesota	D4 '16	Fort Myers, FL
50		LB	6-1	223	11/8/93	R	Miami	FA '17	Miami Gardens, FL
4		LB	6-1	222	11/4/94	2	Louisiana State	D2 '16	New Orleans, LA
42		LB	6-1	218	8/9/94	R	LSU	D3 '17	Buras, LA
5.	2 Tripp, Jordan	LB	6-4	236	4/3/91	4	Montana	FA '17	Missoula, MT
23	DEFENSIVE BACKS Alford, Robert	<u>11</u> СВ	5-10	186	11/1/88	5	Southeastern Louisiana	D2 '13	Hammond, LA
3		S	5-9	186	12/18/91	3	Purdue	D5a '14	Daytona Beach, FL
29		СВ	6-4	220	2/4/90	2	California (PA)	FA '15	Wheeling, WV
30		S		206	5/6/91	5	Central Florida	D7a '13	Miami, FL
2		S	5-11	174	6/5/93	R	San Diego State	D5 '17	San Bernardino, CA
22	2 Neal, Keanu	S	6-0	211	7/26/95	2	Florida	D1 '16	Bushnell, FL
20	Neasman, Sharrod	S	5-11	213	10/14/91	2	Florida Atlantic	FA '16	Palmetto, FL
30		CB	6-1	205	7/20/91	2	North Carolina A&T	FA '16	Cleveland, OH
34		СВ	5-9		10/20/92	2	Florida	CFA '16	Bradenton, FL
2		CB	6-0	190	9/10/90	5	Washington	D1 '13	Tacoma, WA
3:	3 Wreh-Wilson, Blidi	СВ	6-1	190	12/5/89	5	Connecticut	FA '17	Malden, MA
5	SPECIALISTS Bosher, Matt	<u>3</u> P	6-0	208	10/18/87	7	Miami (Ela.)	D6 '11	lupitor El
3		Р К	6-0 5-9	208	5/29/75	7 16	Miami (Fla.) Baylor	FA '09	Jupiter, FL Orange, TX
4		LS	6-1	203	4/27/89	6	Auburn	FA '12	Carrollton, GA
		LJ	0-1	240	4/2//0/	0	Auburn	17 12	carronton, GA
							PRACTICE SQUAD		
9	Knight, Trevor	QB	6-1	201	10/3/93	R	Texas A&M	FA '17	San Antonio, TX
39	9 Burton, Deante	CB	6-2	205	7/12/94	R	Kansas State	FA '17	Manhattan, KS
17	7 Hall, Marvin	WR	5-10	190	4/10/93	1	Washington	FA '17	Los Angeles, CA
89		TE		231	5/1/91	R	Barnard Castle School	FA '17	Bishop Auckland, UK
82		ΤE	6-3	223	8/5/93	2	Washington	CFA '16	Cerritos, CA
70		Т	6-5	260	1/27/94	R	San Diego State	FA '17	Valley Center, CA
7		G	6-4	309	2/22/92	2	Arizona State	FA '17	Compton, CA
5!		DE	6-3 4 1		11/12/93	R	Miami (OH) Washington	FA '17	Atlanta, GA
93		DL	6-1 4 2		12/13/92	1	Washington	FA '17	Marysville, WA
94 38		DT S	6-2 5-11	300 180	10/30/88 1/19/94	4 R	Maryland Robert Morris	FA '16 FA '17	Albany, NY Homestead, FL
- 38	Branch, Marcelis	ు	J-11	100	1/17/94	к	NUDELL WULLIS		Homesteau, I L
							INJURED RESERVE		
53	8 Reynolds, LaRoy	LB	6-1	240	11/3/90	5	Virginia	FA '16	Norfolk, VA
4		S	6-0	206	3/4/95	R	Georgia	FA '17	Marietta, GA
	-								
		~ -		.		_	RESERVE/SUSPENDED		
32	2 Collins, Jalen	СВ	6-1	203	3/20/93	3	Louisiana State	D2 '15	Olive Branch, MS

COACHING STAFF

Dan Quinn (Head Coach), Raheem Morris (Asst. Head Coach/Wide Receivers/Passing Game Coordinator), Steve Sarkisian (Offensive Coordinator), Marquand Manuel (Defensive Coordina Jesse Ackerman (Head Strength and Conditioning Coach), Keith Armstrong (Special Teams Coordinator), Jonas Beauchemin (Asst. Strength and Conditioning), Kyle Flood (Asst. Offensive Bryant Young (Defensive Line), Wade Harman (Tight Ends), Jerome Henderson (Passing Game Coordinator) Bush Hamdan (Quarterbacks), Justin Outten (Offensive Assistant), Charlie Jackson (Defensive Assistant), Charlie Weis Jr. (Offensive Assistant), Chris Morgan (Offensive Line), Jess Simpson (Defensive Assistant) Doug Mallory (Defensive Backs), Eric Sutulovich (Asst. Special Teams), Keith Carter (Running Backs), Jeff Ulbrich (Linebackers)

2016 Atlanta Falcons Pronunciation Guide

PLAYER	PRONUNCIATION
Matt Bosher	BOSH-er
De'Vondre Campbell	Da-Von-Dre
Devonta Freeman	Devon-TAY
Damontae Kazee	Kay-zee
Andy Levitre	La-Vee-Tree
Quincy Mauger	Mow-jaay
Deji Olatoye	Day-gee Oh-la-toy-A
Eric Saubert	Saw-bert
Taniela Tupou	Tan-ella Two-poe
Levine Toilolo	La-Veen Toy-low-low
Blidi Wreh-Wilson	Bleed-E Ray-Wilson



OFFENSE

WR	11 Julio Jones	14 Justin Hardy	19 Andre Roberts	
LT	70 Jake Matthews	74 Ty Sambrailo		
LG	67 Andy Levitre	64 Sean Harlow		
С	51 Alex Mack	63 Ben Garland		
RG	71 Wes Schweitzer	63 Ben Garland		
RT	73 Ryan Schraeder	68 Austin Pasztor		
TE	81 Austin Hooper	80 Levine Toilolo	85 Eric Saubert	
WR	12 Mohamed Sanu	18 Taylor Gabriel	15 Nick Williams	
QB	2 Matt Ryan	8 Matt Schaub		
RB	24 Devonta Freeman	26 Tevin Coleman	28 Terron Ward	25 Brian Hill
FB	40 Derrick Coleman			
DE	FENSE			
DE	50 Brooks Reed	99 Adrian Clayborn	98 Takk McKinley	
DT	92 Dontari Poe	95 Jack Crawford		
DT	97 Grady Jarrett			
DE	91 Courtney Upshaw	90 Derrick Shelby		
LB	44 Vic Beasley Jr.			
LB	45 Deion Jones	56 Jermaine Grace		
LB	59 De'Vondre Campbell	42 Duke Riley	36 Kemal Ishmael	52 Jordan Tripp
СВ	23 Robert Alford	29 C.J. Goodwin	33 Blidi Wreh-Wilson	
СВ	21 Desmond Trufant	34 Brian Poole	30 Deji Olatoye	
s	37 Ricardo Allen	20 Sharrod Neasman	27 Damontae Kazee	

SPECIALISTS

κ	3 Matt Bryant	
ко	5 Matt Bosher	
Ρ	5 Matt Bosher	
KR	19 Andre Roberts	14 Justin Hardy
PR	19 Andre Roberts	18 Taylor Gabriel
LS	47 Josh Harris	
н	5 Matt Bosher	



20	17	(2-0) NFC SOUTH Coach: Dan Quinn						
DATE		ATL	OPP					
9/10	@CHI	23	17	W	61,857			
9/17	GB	34	23	W	70,826			
9/24	@DET	-	-	-				
10/1	BUF	-	-	-				
10/15	MIA	-	-	-				
10/22	@NE	-	-	-				
10/29	@NYJ	-	-	-				
11/5	@CAR	-	-	-				
11/12	DAL	-	-	-				
11/20	@SEA	-	-	-				
11/26	ТВ	-	-	-				
12/3	MIN	-	-	-				
12/7	NO	-	-	-				
12/18	@TB	-	-	-				

12/24 @NO

12/31 CAR

PASSING	ATT	СМР	YDS	CP%	YD/AT	TD	TD%	INT	INT%	LG	SK/YDS	RTG
M.Ryan	58	40	573	69.0	9.9	2	3.4	0	0.0	88t	5/42	112.2
Falcons	58	40	573	69.0	9.9	2	3.4	0	0.0	88t	5/42	112.2
Opponents	90	59	556	65.6	6.2	3	3.3	1	1.1	33t	7/72	88.9
PUNTING		NO	YDS	;	AVG		NET	T	B I	20	LG	В
M.Bosher		7	343	3	49.0	2	12.6	(C	3	62	0
Falcons		7	343	3	49.0	4	2.6	(D	3	62	0
Opponents		8	363	,	45.4		39.9		1	4	69	0

NO 31 14	YDS 121 58	AVG 3.9 4.1	LG 17 35	TD 3
0.		0.7		
14	58	4.1	35	0
				•
4	19	4.8	13	0
1	7	7.0	7	0
50	205	4.1	35	3
34	184	5.4	46	2
	1 50	1 7 50 205	1 7 7.0 50 205 4.1	1 7 7.0 7 50 205 4.1 35

INTS	NO	YDS	AVG	LG	TD
D.Trufant	1	0	0.0	0	0
Falcons	1	0	0.0	0	0
Opponents	-	-		-	-

RECEIVING	NO	YDS	AVG	LG	TD
M.Sanu	11	132	12.0	24	0
J.Jones	9	174	19.3	34	0
T.Coleman	6	45	7.5	20	1
T.Gabriel	5	50	10.0	18	0
A.Hooper	4	135	33.8	88t	1
D.Freeman	4	18	4.5	10	0
J.Hardy	1	19	19.0	19	0
Falcons	40	573	14.3	88t	2
Opponents	59	556	9.4	33t	3

PUNT RET	RET	FC	YDS	AVG	LG	TD
A.Roberts	3	1	24	8.0	15	0
Falcons	3	1	24	8.0	15	0
Opponents	3	3	45	15.0	17	0

NO	YDS	AVG	LG	TD
3	42	14.0	16	0
3	42	14.0	16	0
3	70	23.3	27	0
	3 3	3 42 3 42	3 42 14.0 3 42 14.0	3 42 14.0 16 3 42 14.0 16

FGs	1-19	20-29 3	0-39 4	0-49	50+
M.Bryant	0/0	1/1	1/1	1/1	2/2
Falcons	0/0	1/1	1/1	1/1	2/2
Opponents	0/0	1/1	0/0	0/0	1/1

2016	ATL	OPP
TOTAL FIRST DOWNS	37	44
Rushing	11	10
Passing	24	29
Penalty	2	5
3rd Down: Made/Att	10/22	10/25
3rd Down Pct.	45.5	40.0
4th Down: Made/Att	0/0	4/5
4th Down Pct.	0.0	80.0
POSSESSION AVG.	29:36	30:25
TOTAL NET YARDS	736	668
Avg. Per Game	368.0	334.0
Total Plays	113	131
Avg. Per Play	6.5	5.1
NET YARDS RUSHING	205	184
Avg. Per Game	102.5	92.0
Total Rushes	50	34
NET YARDS PASSING	531	484
Avg. Per Game	265.5	242.0
Sacked/Yards Lost	5/42	7/72
Gross Yards	573	556
Att./Completions	58/40	90/56

SCORE/Q1	R	Q1	Q	2	Q3	Q4	ОТ	P	TS 🛛
Falcons		10	2	4	13	10	0		57
Opponents		7	1	0	3	20	0		40
SCORING	٢D	Ru	Ра	RT	P	AT	FG	2 '	TP
M.Bryant	0	0	0	0		6/6	5/5	0	21
D.Freeman	3	3	0	0	(0/0	0/0	0	18
T.Coleman	1	0	1	0	(0/0	0/0	0	6
A.Hooper	1	0	1	0	(0/0	0/0	0	6
D.Trufant	1	0	0	1	(0/0	0/0	0	6
Falcons	6	3	2	1		6/6	5/5	0	57
Opponents	5	2	3	0		4/4	2/2	0	40

Sacks: B.Reed 2.0, V.Beasley 2.0, A.Clayborn 1.0, B.Poole 1.0, D.Campbell 1.0

Falcons: 7.0 | Opponents: 5.0

2-Pt. Conversions: Team 0/0, Opponents: 0/1

Fumbles Lost:

Total: 0

Opponent Fumble Recoveries: D.Trufant 1

Total: 1

DEFENSIVE TACKLES	Т	Α	TOTAL TACKLES
Brian Poole	10	3	13
Deion Jones	10	2	12
De'Vondre Campbell	10	4	14
Brooks Reed	5	0	5
Keanu Neal	9	3	12
Duke Riley	6	4	10
Desmond Trufant	6	0	6
Robert Alford	10	2	12
Ricardo Allen	7	2	9
Vic Beasley Jr.	3	1	4
Takk McKinley	1	1	2
Adrian Clayborn	2	0	2
Damontae Kazee	1	0	1
Totals	80	22	102

QUARTERBACK SACKS	SACKS
Brooks Reed	2
Vic Beasley Jr.	2
Brian Poole	1
Adrian Clayborn	1
De'Vondre Campbell	1
Total	7.0

SPECIAL TEAMS TACKLES	т	Α	TOTAL TACKLES
Duke Riley	0	1	1
Damontae Kazee	1	0	1
Derrick Coleman	3	0	3
Eric Saubert	1	0	1
C.J. Goodwin	1	0	1
Josh Harris	0	1	1
Total	6	2	10

PASSES DEFENSED	PD
Robert Alford	3
De'Vondre Campbell	2
Brian Poole	1
Deion Jones	1
Desmond Trufant	1
Total	8

QUARTERBACK HITS	QBH
Brian Poole	2
Brooks Reed	2
Jack Crawford	3
Vic Beasley Jr.	2
De'Vondre Campbell	2
Dontari Poe	1
Adrian Clayborn	3
Takkarist McKinley	2
Total	17

TACKLES FOR LOSS	TFL
Brooks Reed	3
Brian Poole	1
Deion Jones	1
Vic Beasley	1
De'Vondre Campbell	1
Keanu Neal	1
Adrian Clayborn	1
Total	9
INTERCEPTIONS	INT
INTERCEPTIONS Desmond Trufant	INT 1
Desmond Trufant	1
Desmond Trufant	1
Desmond Trufant Total	1 1
Desmond Trufant Total FORCED FUMBLES	1 1 FF
Desmond Trufant Total FORCED FUMBLES Vic Beasley Jr.	1 1 FF 1
Desmond Trufant Total FORCED FUMBLES Vic Beasley Jr.	1 1 FF 1

Total

GAME 1 Soldier field - chicago, il



ATLANTA FALCONS								
PASSING	ATT	СР	YD	SK	TD	LG INT	RT	
M.Ryan	30	21	321	2/13	1	88 0	116.1	
TOTAL	30	21	321	2/13	1	88 0	116.1	
RUSHING	A	Т	YDS	5 A	VG	LG	TD	
D.Freeman		12	37	,	3.1	6	1	
T.Coleman		8	16	. 2	2.0	7	0	
M.Ryan		3	11		3.7	13	0	
TOTAL	2	23	64	. 2	2.8	13	1	

	CH	I E	E	BE	I R	5			
PASSING	ATT	СР	YD	SK	TD	LG	INT	RT	
M.Glennon	40	26	213	4/37	1	22	0	86.8	
TOTAL	40	26	213	4/37	1	22	0	86.8	

RUSHING	ATT	YDS	AVG	LG	TD
T.Cohen	5	66	13.2	46	0
Jo.Howard	13	52	4.0	11	1
M.Burton	1	7	7.0	7	0
TOTAL	19	125	6.6	46	1

RECEIVING	NO	YDS	AVG	LG	TD
M.Sanu	6	47	7.8	15	0
Ju.Jones	4	66	16.5	25	0
T.Coleman	4	42	10.5	20	0
T.Gabriel	3	36	12.0	18	0
A.Hooper	2	128	64.0	88	1
D.Freeman	2	2	1.0	2	0
TOTAL	21	321	15.3	88	1

RECEIVING	NO	YDS	AVG	LG	TD
T.Cohen	8	47	5.9	19	1
Z.Miller	4	39	9.8	12	0
J.Bellamy	3	27	9.0	14	0
Jo.Howard	3	14	4.7	9	0
D.Sims	2	31	15.5	22	0
K.White	2	6	3.0	6	0
TOTAL	26	213	8.2	22	1

	SCORING DRIVES											
TEAM	QTR	TIME	SCORING PLAY	ATL	CHI							
Falcons	1	7:56	M.Bryant 48 yd. Field Goal (11-62, 7:04)	3	0							
Bears	2	14:55	C.Barth 54 yd. Field Goal (10-41, 4:24)	3	3							
Falcons	2	4:29	D.Freeman 5 yd. run (M.Bryant kick) (11-83, 6:59)	10	3							
Bears	2	0:14	Jo.Howard 4 yd. run (C.Barth kick) (7-75, 4:15)	10	10							
Falcons	3	2:10	M.Bryant 28 yd. Field Goal (13-76, 6:29)	13	10							
Falcons	4	11:55	A.Hooper 88 yd. pass from M.Ryan (M.Bryant kick) (3-95, 0:59)	20	10							
Bears	4	7:26	T.Cohen 19 yd. pass from M.Glennon (C.Barth kick) (9-75, 4:29)	20	17							
Falcons	4	3:24	M.Bryant 37 yd. Field Goal (9-56, 4:02)	23	17							

GAME 2 mercedes-benz stadium - atlanta, ga



ATLANTA FALCONS												
PASSING	ATT	СР	YD	SK	TD	LG IN	T RT					
M.Ryan	28	19	252	3/29	1	34 0	108.0					
TOTAL	28	19	252	3/29	1	34 0	108.0					
RUSHING	AT	Т	YD5	5 A	VG	LG	TD					
D.Freeman	1	19	84	Ļ ∠	1.4	17	2					
T.Coleman		6	42	2	7.0 35		0					
M.Ryan		1	8	8 8	3.0	8	0					
T.Gabriel		1	7	,	7.0	7	0					
TOTAL	2	27	14	1 5	5.2	35	2					

	GREEI	7 E	<u>A</u> y	PA	F¦	ER	5		
PASSING	ATT	СР	YD	SK	TD	LG	INT	RT	
A.Rodgers	50	33	343	3/35	2	33t	1	90.7	
TOTAL	50	33	343	3/35	2	33t	1	90.7	

RUSHING	ATT	YDS	AVG	LG	TD
T.Montgomery	10	35	3.5	7	1
J.Williams	2	6	3.0	4	0
A.Rodgers	2	8	4.0	9	0
R.Cobb	1	10	10.0	10	0
TOTAL	15	59	3.9	10	1

RECEIVING	NO	YDS	AVG	LG	TD
Ju.Jones	5	108	21.6	34	0
M.Sanu	5	85	17.0	24	0
D.Freeman	2	16	8.0	10	0
T.Gabriel	2	14	7.0	12	0
A.Hooper	2	7	3.5	4	0
T.Coleman	2	3	1.5	3	1
J.Hardy	1	19	19.0	19	0
TOTAL	19	252	13.3	34	1

RECEIVING	NO	YDS	AVG	LG	TD
D.Adams	8	99	12.4	33	1
T.Montgomery	6	75	12.5	23	1
R.Cobb	6	60	10.0	18	0
M.Bennett	5	47	9.4	18	0
G.Allison	3	24	8.0	13	0
R.Rodgers	2	22	11.0	14	0
T.Davis	1	9	9.0	9	0
J.Williams	1	5	5.0	5	0
A.Ripkowski	1	2	2.0	2	0
TOTAL	33	343	10.4	33	2

			SCORING DRIVES		
TEAM	QTR	TIME	SCORING PLAY	GB	ATL
Falcons	1	9:51	D.Freeman 1 yd. run (M.Bryant kick) (9-86, 5:09)	0	7
Packers	1	3:43	T.Montgomery 1 yd. run (M.Crosby kick) (11-75, 6:08)	7	7
Falcons	2	11:10	D.Freeman 2 yd. run (M.Bryant kick) (10-87, 4:12)	7	14
Falcons	2	3:21	M.Bryant 51 yd. Field Goal (7-58, 3:53)	7	17
Falcons	2	0:19	T.Coleman 3 yd. pass from M.Ryan (M.Bryant kick) (4-36, 0:28)	7	24
Falcons	3	14:04	D.Trufant 15 yd. fumble return (M.Bryant kick)	7	31
Packers	3	9:33	M.Crosby 28 yd. Field Goal (11-65, 4:31)	10	31
Falcons	3	4:19	M.Bryant 53 yd. Field Goal (10-40, 5:14)	10	34
Packers	4	12:42	D.Adams 33 yd. pass from A.Rodgers (pass failed) (13-75, 6:37)	16	34
Packers	4	5:51	T.Montgomery 1 yd. pass from A.Rodgers (M.Crosby kick) (8-85, 3:44)	23	34

Player	@CHI	GB	@DET	BUF	MIA	@NE	@NYJ	@CAR	DAL	@SEA	ТВ	MIN	ON	@TB	@NO	CAR	PL	S	DNP	IA	
23 Alford, R.	СВ	СВ	-	-	-	-	-	-		-	-	_	-	_		_	2	2	0	0	
37 Allen, R.	S	S	-	-	-	-	-	-	-	-	-	-	-	-	-	-	2	2	õ	0	
44 Beasley, V.	P	LB	-	-	-	-	-	-	-	-	-	-	-	-	-	-	2	1	õ	0	
5 Bosher, M.	P	P	-	-	-	-	-	-	-	-	-	-	-	-	- 1	-	2	0	Ō	0	
3 Bryant, M.	Р	Р	-	-	-	-	-	-	-	-	-	-	-	-	-	-	2	0	0	0	
59 Campbell, D.	LB	LB	-	-	-	-	-	-	-	-	-	-	-	-	-	-	2	2	0	0	
99 Clayborn, A.	Ρ	DE	-	-	-	-	-	-	-	-	-	-	-	-	-	-	2	1	0	0	
40 Coleman, D.	Р	Р	-	-	-	-	-	-	-	-	-	-	-	-	-	-	2	0	0	0	
26 Coleman, T.	Р	Р	-	-	-	-	-	-	-	-	-	-	-	-	-	-	2	0	0	0	
95 Crawford, J.	Р	Р	-	-	-	-	-	-	-	-	-	-	-	-	-	-	2	0	0	0	
24 Freeman, D.	RB	RB	-	-	-	-	-	-	-	-	-	-	-	-	-	-	2	2	0	0	
18 Gabriel, T.	WR	WR	-	-	-	-	-	-	-	-	-	-	-	-	-	-	2	2	0	0	
63 Garland, B.	Р	Р	-	-	-	-	-	-	-	-	-	-	-	-	-	-	2	0	0	0	
29 Goodwin, C.	Р	Р	-	-	-	-	-	-	-	-	-	-	-	-	-	-	2	0	0	0	
56 Grace, J.	Р	Р	-	-	-	-	-	-	-	-	-	-	-	-	-	-	2	0	0	0	
14 Hardy, J.	P	Р	-	-	-	-	-	-	-	-	-	-	-	-	-	-	2	0	0	0	
64 Harlow, S.	IA	IA	-	-	-	-	-	-	-	-	-	-	-	-	-	-	0	0	0	2	
47 Harris, J.	P	P	-	-	-	-	-	-	-	-	-	-	-	-	-	-	2	0	0	0	
25 Hill, B.	IA	IA	-	-	-	-	-	-	-	-	-	-	-	-	-	-	0	0	0	2	
81 Hooper, A.	TE	TE	-	-	-	-	-	-	-	-	-	-	-	-	-	-	2	2	0	0	
36 Ishmael, K.	P	Р	-	-	-	-	-	-	1	-	-	-	-	-	-	-	2	0	0	0	
97 Jarrett, G.	DT	DT	-	-	-	-	-	-	-	-	-	-	-	-	-	-	2	2	0	0	
45 Jones, D.		LB	-	-	-	-	-	-		-	-	-	-	-	-	-	2 2	2 2	0	0	
11 Jones, J.	WR P	WR P	-	-	-	-	-	-		-	-	-	-	-	-	-	2	2	0	0 0	
27 Kazee, D. 67 Levitre, A.	LG		-	-	-	-	-	-	-	-	-	-	-	-	-	-	2	2	0	0	
51 Mack, A.	C	C			-		-			-	-		-				2	2	0	0	
70 Matthews, J.	LT	LT	-	-	-	_	-	-		-	-	_	-	_		-	2	2	ŏ	0	
98 McKinley, T.	P	P	-	-	-	_	-	-		-	-	_	-	_		-	2	0	ŏ	0	
22 Neal, K.	s	S	-	-	-	-	-	-	-	-	-	-	-	-	-	-	2	2	õ	0	
20 Neasman, S.	IA	IA	-	-	-	-	-	-	-	-	-	-	-	-	-	-	0	0	0	2	
30 Olatoye, D.	P	P	-	-	-	-	-	-	-	-	-	-	-	-	- 1	-	2	0	0	0	
68 Pasztor, A.	IA	IA	-	-	-	-	-	-	-	-	-	-	-	-	-	-	0	0	0	2	
92 Poe, D.	DT	DT	-	-	-	-	-	-	-	-	-	-	-	-	-	-	2	2	0	0	
34 Poole, B.	Р	СВ	-	-	-	-	-	-	-	-	-	-	-	-	- 1	-	2	1	0	0	
50 Reed, B.	DE	Р	-	-	-	-	-	-	-	-	-	-	-	-	-	-	2	1	0	0	
42 Riley, D.	LB	Р	-	-	-	-	-	-	-	-	-	-	-	-	-	-	2	1	0	0	
19 Roberts, A.	Р	Р	-	-	-	-	-	-	-	-	-	-	-	-	-	-	2	0	0	0	
2 Ryan, M.	QB	QB	-	-	-	-	-	-	-	-	-	-	-	-	-	-	2	2	0	0	
74 Sambrailo, T.	Р	Р	-	-	-	-	-	-	-	-	-	-	-	-	-	-	2	0	0	0	
12 Sanu, M.	WR	WR	-	-	-	-	-	-	-	-	-	-	-	-	-	-	2	2	0	0	
85 Saubert, E.	Р	Р	-	-	-	-	-	-	-	-	-	-	-	-	-	-	2	0	0	0	
8 Schaub, M.	DNP		-	-	-	-	-	-	-	-	-	-	-	-	-	-	0	0	2	0	
73 Schraeder, R.	RT	RT	-	-	-	-	-	-	-	-	-	-	-	-	-	-	2	2	0	0	
71 Schweitzer, W.		RG	-	-	-	-	-	-	-	-	-	-	-	-	-	-	2	2	0	0	
90 Shelby, D.	DE	P	-	-	-	-	-	-	-	-	-	-	-	-	-	-	2	1	0	0	
80 Toilolo, L.	P	Р	-	-	-	-	-	-	-	-	-	-	-	-	-	-	2	0	0	0	
52 Tripp, J.	IA	IA	-	-	-	-	-	-	-	-	-	-	-	-	-	-	0	0	0	2	
21 Trufant, D.	CB	CB	-	-	-	-	-	-	-	-	-	-	-	-	-	-	2	2	0	0	
91 Upshaw, C.	P	P	-	-	-	-	-	-	-	-	-	-	-	-	-	-	2	0	0	0	
28 Ward, T.	P	P	-	-	-	-	-	-	-	-	-	-	-	-	-	-	2	0	0	0	
15 Williams, N. 33 Wreh-Wilson, I	IA	IA	-	-	-	-	-	-	-	-	-	-	-	-	-	-	0	0	0	2	
53 vvren-vviison, l	d.IA	IA	-	-	-	-	-	-	•	-	-	-	-	-	-	-	0	0	0	2	

KEY: Position - start, P - played, IA - inactive, DNP - did not play, IR - injured reserve, SP - suspended by NFL

OFFENS	SE	WR	LT	LG	С	RG	RT	TE	WR	QB	RB	FB
9/10	@ CHI	J.Jones	J.Matthews	A.Levitre	A.Mack	W.Schweitzer	R.Schraeder	A.Hooper	M.Sanu	M.Ryan	D.Freeman	T.Gabriel (WR)
9/17	GB	J.Jones	J.Matthews	A.Levitre	A.Mack	W.Schweitzer	R.Schraeder	A.Hooper	M.Sanu	M.Ryan	D.Freeman	T.Gabriel (WR)
9/24	@ DET											
10/1	BUF											
10/15	МІА											
10/22	@ NE											
10/29	@ NYJ											
11/5	@ CAR											
11/12	DET											
11/20	@ SEA											
11/26	ТВ											
12/3	MIN											
12/7	NO											
12/18	@ TB											
12/24	@NO											
12/31	CAR											

DEFENS	E	DE	DT	DE	DE	LB	LB	LB	СВ	СВ	S	S
9/10	@ CHI	B.Reed	D.Poe	G.Jarrett	D.Shelby	D.Riley	D.Jones	D.Campbell	D.Trufant	R.Alford	R.Allen	K.Neal
9/17	GB E	3.Poole (CB)	D.Poe	G.Jarrett	A.Clayborn	V.Beasley	D.Jones	D.Campbell	D.Trufant	R.Alford	R.Allen	K.Neal
9/24	@ DET											
10/1	BUF											
10/15	MIA											
10/22	@ NE											
10/29	@ NYJ											
11/5	@ CAR											
11/12	DET											
11/20	@ SEA											
11/26	ТВ											
12/3	MIN											
12/7	NO											
12/18	@ TB											
12/24	@NO											
12/31	CAR											

	1 ^{s⊤}	DO	w	IS	3 RD D.	тот. с	OFF.	RUS	н.	PASS	SING			PENAL.	FUM.	PUNT.	
OFFENSE	т	R	Ρ	PN	PCT.	PLAYS	YDS	ATT	YDS	NET	SCK	GROSS	ATT-CP-TD-INT	NO-YDS	NO-LST	NO-AVG	T.O.P
@CHI	18	4	12	2	45%	55	372	23	64	308	2/13	321	30-21-1-0	8-73	0-0	3-59.3	30:34
GB	19	7	12	0	45%	58	364	141	27	223	3/29	252	28-19-1-0	6-34	0-0	4-41.3	28:37
@DET	-	-	-	-	-	-	-	-	-	-	-	-	-	-	-	-	-
BUF	-	-	-	-	-	-	-	-	-	-	-	-	-	-	-	-	-
MIA	-	-	-	-	-	-	-	-	-	-	-	-	-	-	-	-	-
@NE	-	-	-	-	-	-	-	-	-	-	-	-	-	-	-	-	-
@NYJ	-	-	-	-	-	-	-	-	-	-	-	-	-	-	-	-	-
@CAR	-	-	-	-	-	-	-	-	-	-	-	-	-	-	-	-	-
DAL	-	-	-	-	-	-	-	-	-	-	-	-	-	-	-	-	-
@SEA	-	-	-	-	-	-	-	-	-	-	-	-	-	-	-	-	-
ТВ	-	-	-	-	-	-	-	-	-	-	-	-	-	-	-	-	-
MIN	-	-	-	-	-	-	-	-	-	-	-	-	-	-	-	-	-
NO	-	-	-	-	-	-	-	-	-	-	-	-	-	-	-	-	-
@TB	-	-	-	-	-	-	-	-	-	-	-	-	-	-	-	-	-
@NO	-	-	-	-	-	-	-	-	-	-	-	-	-	-	-	-	-
CAR	-	-	-	-	-	-	-	-	-	-	-	-	-	-	-	-	-

				1			1	[
	1 st	DO	WN	IS	3 RD D.	тот. с	OFF.	RUS	н.	PAS	SING			PENAL.	FUM.	PUNT.	
DEFENSE	т	R	Ρ	PN	PCT.	PLAYS	YDS	ATT	YDS	NET	SCK	GROSS	ATT-CP-TD-INT	NO-YDS	NO-LST	NO-AVG	T.O.P
@CHI	20	6	11	3	38.0	63	301	19	125	176	4/37	213	40-26-1-0	4-40	2-0	5-48.8	29:26
GB	24	4	18	2	42%	68	367	15	59	308	3/35	343	50-33-2-1	10-70	1-1	3-39.7	31:23
@DET	-	-	-	-	-	-	-	-	-	-	-	-	-	-	-	-	-
BUF	-	-	-	-	-	-	-	-	-	-	-	-	-	-	-	-	-
MIA	-	-	-	-	-	-	-	-	-	-	-	-	-	-	-	-	-
@NE	-	-	-	-	-	-	-	-	-	-	-	-	-	-	-	-	-
@NYJ	-	-	-	-	-	-	-	-	-	-	-	-	-	-	-	-	-
@CAR	-	-	-	-	-	-	-	-	-	-	-	-	-	-	-	-	-
DAL	-	-	-	-	-	-	-	-	-	-	-	-	-	-	-	-	-
@SEA	-	-	-	-	-	-	-	-	-	-	-	-	-	-	-	-	-
ТВ	-	-	-	-	-	-	-	-	-	-	-	-	-	-	-	-	-
MIN	-	-	-	-	-	-	-	-	-	-	-	-	-	-	-	-	-
NO	-	-	-	-	-	-	-	-	-	-	-	-	-	-	-	-	-
@TB	-	-	-	-	-	-	-	-	-	-	-	-	-	-	-	-	-
@NO	-	-	-	-	-	-	-	-	-	-	-	-	-	-	-	-	-
CAR	-	-	-	-	-	-	-	-	-	-	-	-	-	-	-	-	-

PASSIN	IG					MAT	T RYA	N							ΠΑΝ	TT SC	:HA	UB			
GAME	ATL	OPP	ATT	CMP	CMP%	GROS	s net	LG	TD	N IN	T RATE	ATT	CMP	CMP%	GR	ROSS N	NET	LG	TD	NIN	r rate
			1																		
@ CHI	23	17	30	21	70.0	321	308	88t	1	0	116.1				DIE	NOT	PLA	Y			
GB	34	23	28	19	68.0	252	223	34	1	0	108.0				DIE	NOT	PLA	Y			
@ DET			-	-			-	-	-	-	-	-	-		-			-	-	-	-
BUF			-	-			-	-	-	-	-	-	-		-			-	-	-	-
MIA			-	-			-	-	-	-	-	-	-		-			-	-	-	-
@ NE			-	-			-	-	-	-	-	-	-		-			-	-	-	-
@ NYJ			-	-			-	-	-	-	-	-	-		-			-	-	-	-
@ CAR			-	-			-	-	-	-	-	-	-		-			-	-	-	-
DAL			-	-			-	-	-	-	-	-	-		-			-	-	-	-
@ SEA			-	-			-	-	-	-	-	-	-		-			-	-	-	-
тв			-	-			-	-	-	-	-	-	-		-			-	-	-	-
MIN			-	-			-	-	-	-	-	-	-		-			-	-	-	-
NO			-	-			-	-	-	-	-	-	-		-			-	-	-	-
@ TB			-	-			-	-	-	-	-	-	-		-			-	-	-	-
@ NO			-	-			-	-	-	-	-	-	-		-			-	-	-	-
CAR			-	-			-	-	-	-	-	-	-		-			-	-	-	-


RECEIV	/ING		Μ	она	MED) SA	NU		JULI	010	NES		1	TEVIN		EM	AN	TA	YLO	R GA	BR	IEL
GAME	ATL	OPP	REC	YDS	AVG	LG	TD	REC	YDS	AVG	LG	TD	REC	YDS	AVG	LG	TD	REC	YDS	AVG	LG	TD
@ CHI	23	17	6	47	7.8	15	0	4	66	16.5	25	0	4	42	10.5	20	0	3	36	12.0	18	0
GB	34	23	5	85	17.0	24	0	5	108	21.6	34	0	2	3	1.5	3t	1	2	14	7.0	12	0
@ DET			-	-		-	-	-	-		-	-	-	-		-	-	-	-		-	-
BUF			-	-		-	-	-	-		-	-	-	-		-	-	-	-		-	-
MIA			-	-		-	-	-	-		-	-	-	-		-	-	-	-		-	-
@ NE			-	-		-	-	-	-		-	-	-	-		-	-	-	-		-	-
@ NYJ			-	-		-	-	-	-		-	-	-	-		-	-	-	-		-	-
@ CAR			-	-	-,-	-	-	-	-		-	-	-	-		-	-	-	-		-	-
DAL			-	-		-	-	-	-		-	-	-	-		-	-	-	-		-	-
@ SEA			-	-	-,-	-	-	-	-		-	-	-	-		-	-	-	-		-	-
ТВ			-	-	~~	-	-	-	-		-	-	-	-		-	-	-	-		-	-
MIN			-	-		-	-	-	-		-	-	-	-		-	-	-	-		-	-
NO			-	-		-	-	-	-		-	-	-	-		-	-	-	-		-	-
@ TB			-	-		-	-	-	-		-	-	-	-		-	-	-	-		-	-
@ NO			-	-		-	-	-	-		-	-	-	-		-	-	-	-		-	-
CAR			-	-		-	-	-	-		-	-	-	-		-	-	-	-		-	-

RECEI	/ING		Α	USTI	N HO	DOF	PER		D. F	REEN	AN	1		JUST	IN H/	ARE	Y		
GAME	ATL	OPP	REC	YDS	AVG	G LG	TD	REC	C YDS	S AVG	G LG	TD	RE	C YDS	S AVG	LG	TD		
~ ~ ~ ~ ~ ~ ~		47	2	128	64.0	1 88	+ 1			1.0									
@ CHI	23	17						2	2	1.0	2	0	0	0	0.0	0	0		
GB	34	25	2	7	3.5	4	0	2	16	8.0	10	0	1	19	19.0	19	0		
@ DET			-	-		-	-	-	-		-	-	-	-		-	-		
BUF			-	-		-	-	-	-		-	-	-	-		-	-		
ΜΙΑ			-	-		-	-	-	-		-	-	-	-		-	-		
@ NE			-	-		-	-	-	-		-	-	-	-		-	-		
@ NYJ			-	-		-	-	-	-		-	-	-	-		-	-		
@ CAR			-	-		-	-	-	-		-	-	-	-		-	-		
DAL			-	-		-	-	-	-		-	-	-	-		-	-		
@ SEA			-	-		-	-	-	-		-	-	-	-		-	-		
тв			-	-		-	-	-	-		-	-	-	-		-	-		
MIN			-	-		-	-	-	-		-	-	-	-		-	-		
NO			-	-		-	-	-	-		-	-	-	-		-	-		
@ TB			-	-		-	-	-	-		-	-	-	-		-	-		
@ NO			-	-		-	-	-	-		-	-	-	-		-	-		
CAR			-	-	-,-	-	-	-	-		-	-	-	-		-	-		

RUSHI	١G			D. FF	REEM	AN		TE	VIN	COL	EM/	٨N		МАТ	T RY	'AN		ТА	YLO	R GA	BR	IEL
GAME	ATL	OPP	ATT	YDS	AVG	LG	TD	ATT	YDS	AVG	LG	TD	ATT	YDS	AVG	LG	TD	ATT	YDS	AVG	LG	TD
@ CHI	23	17	12	37	3.1	6	1	8	16	2.0	7	0	3	11	3.7	13	0	0	0	0.0	0	0
GB	34	23	19	84	4.4	17	2	6	42	7.0	35	0	1	8	8.0	8	0	1	7	7.0	7	0
@ DET			-	-		-	-	-	-		-	-	-	-		-	-	-	-		-	-
BUF			-	-		-	-	-	-		-	-	-	-		-	-	-	-		-	-
MIA			-	-		-	-	-	-		-	-	-	-		-	-	-	-		-	-
@ NE			-	-		-	-	-	-		-	-	-	-		-	-	-	-		-	-
@ NYJ			-	-		-		-	-		-	-	-	-		-	-	-	-		-	-
@ CAR			-	-		-	-	-	-		-	-	-	-		-	-	-	-		-	-
DAL			-	-		-		-	-		-	-	-	-		-	-	-	-		-	-
@ SEA			-	-		-	-	-	-		-	-	-	-		-	-	-	-		-	-
ТВ			-	-		-	-	-	-		-	-	-	-		-	-	-	-		-	-
MIN			-	-		-	-	-	-		-	-	-	-		-	-	-	-		-	-
NO			-	-		-		-	-		-	-	-	-		-	-	-	-		-	-
@ TB			-	-		-	-	-	-		-	-	-	-		-	-	-	-		-	-
@ NO			-	-		-	-	-	-		-	-	-	-		-	-	-	-		-	-
CAR			-	-		-	-	-	-		-	-	-	-		-	-	-	-		-	-

Player	@CHI	GB	@DET	BUF	MIA	@NE	(XN@	@CAR	DAL	@SEA	TB	MIN	ON	@TB	@NO	CAR	
SACKS	9/10	9/17	9/24	10/1	10/15	10/22	10/29	11/5	11/12	11/20	11/26	12/3	12/7	12/18	12/24	12/31	Total
V. Beasley Jr.	1/4	1/15															2.0/19
B. Reed	2/21																2.0/21
B. Poole	1/12																1.0/12
D. Campbell		1/8															1.0/8
A. Clayborn		1/12															1.0/12
Team Totals	0/0	3/29	0/0	0/0	0/0	0/0	0/0	0/0	0/0	0/0	0/0	0/0	0/0	0/0	0/0	0/0	7/66

Player	@CHI	GB	@DET	BUF	MIA	@NE	ωNYJ	@CAR	DAL	@SEA	ТВ	MIM	ON	@TB	@NO	CAR	
INTS	9/10	9/17	9/24	10/1	10/15	10/22	10/29	11/5	11/12	11/20	11/26	12/3	12/7	12/18	12/24	12/31	Total
D. Trufant		1/0															1/0
Team Totals	0/0	0/0	0/0	0/0	0/0	0/0	0/0	0/0	0/0	0/0	0/0	0/0	0/36	0/0	0/0	0/0	1/0





TRANSACTIONS

Selected as a second round (60th overall) draft choice by Atlanta in 2013.

2017 (FALCONS)

> Has tallied 12 total tackles (10 solo) with three passes defensed in two games.

2016 (FALCONS)

- Started all 16 games at cornerback while totaling 58 tackles (49 solo) with two interceptions, one touchdown, and a career-best 19 passes defensed.
- » Sealed Atlanta's 48-33 win over Carolina (10/2) with two interceptions in the final two minutes. Notched his second career pick-six with a 30-yard INT return touchdown and recorded his third career multi-interception game.
- Scored the third touchdown of his career on an 82-yard pick-six in Super Bowl LI - the secondlongest interception return touchdown in Super Bowl history.

CAREER

- In five NFL seasons, has seen action in 59 games with 47 starts while tallying 199 tackles (162 solo) with nine interceptions, one forced fumble, two fumble recoveries, two defensive touchdowns, and 57 passes defensed.
- Started 15 games in 2015 and totaled 50 tackles (42 solo) with two interceptions and a teamhigh 15 passes defensed. Scored his first career touchdown on a 59-yard INT return against Washington.
- Started ten games and recorded 36 total tackles (25 solo), three interceptions and 11 pass deflections, before being placed on Injured-Reserve in 2014. Recorded two interceptions, the first multi-interception game of his career, along with two solo tackles and two pass deflections at Baltimore (10/19).

	2017	G/	AME	-BY-0	AME	STA	TISI	rics		
DATE	OPP	тк	so	SK	YDS	INT	YDS	FF	FR	PD
9/10	@CHI	3	3	0.0	0.0	0	0	0	0	3
9/17	GB	8	7	0.0	0.0	0	0	0	0	0
9/24	@DET	-	-			-	-	-	-	-
10/1	BUF	-	-			-	-	-	-	-
10/15	MIA	-	-			-	-	-	-	-
10/22	@NE	-	-			-	-	-	-	-
10/29	@NYJ	-	-			-	-	-	-	-
11/5	@CAR	-	-			-	-	-	-	-
11/12	DAL	-	-			-	-	-	-	-
11/20	@SEA	-	-			-	-	-	-	-
11/26	ТΒ	-	-			-	-	-	-	-
12/3	MIN	-	-			-	-	-	-	-
12/7	NO	-	-			-	-	-	-	-
12/18	@TB	-	-			-	-	-	-	-
12/24	@NO	-	-			-	-	-	-	-
12/31	CAR	-	-			-	-	-	-	-
TOTALS		12	10	0.0	0.0	0	0	0	0	3
CAREER		199	162	0.0	0.0	9	131	- 1	1	57

Played in all 16 games with four starts during his rookie season in 2013. Tallied 43 tackles (36 solo) with seven passes defensed, two interceptions, and one fumble recovery.

COLLEGE

- Started 31-of-32 games at Southeastern Louisiana, recording 137 tackles (110 solo) with 20 passes defensed, 10 interceptions, six tackles for loss, three fumble recoveries and one forced fumble.
- In 2012, was named the NCAA Football Championship Subdivision National Defensive Player of the Year by the College Sports Journal and added FCS All American honors from the NFL Draft Report and the Sports Network.
- » Also added first-team All-Southland Conference honors and was named a finalist for the Buck Buchanan Award in 2012.
- In 2011, received second-team All-Southland Conference honors after starting all 11 games and notching 52 tackles (44 solo), seven passes defensed, five interceptions, one forced fumble and one fumble recovery.

- > His five interceptions in 2011 tied Billy Ladner (1961), Duriel Adams (2005) and Steve Keller (1969) for eighth on the school's all-time single-season list.
- Prior to redshirting the 2010 season, started nine of the 10 games he appeared in as a sophomore in 2009. Finished the season with 46 tackles (31 solo), five passes defensed, two fumble recoveries, and one interception.

- » Attended Hammond (La.) High School where he earned All-District 7-5A first-team honors after catching 10 touchdown passes as a senior.
- Also ran track, taking second in 400-meters at the 2007 Louisiana High School Athletic Association Track and Field Championships.

- >> His older brother, Fred Booker, was a cornerback at Louisiana State and played in the Arena Football League and NFL Europe before suiting up for 12 games with the New Orleans Saints in 2005.
- >> His other older brother, Duke Adams, was a safety for the Southeastern Louisiana Lions from 2003-06 and earned All-Southland Conference recognition as a junior
- » Became the first player from Southeastern Louisiana University to play in the Senior Bowl in over 40 years.
- » Son of Robert Cox and Gloria Bridgewater.

					ALF	DRD'S	s car	EER	STAI	ist	CS		1			
YEAR		GP/GS	тк	so	AST	SK	YDS	INT	YDS	LG	TD	PD	FF	FR	YDS	TD
2013	ATL	16/4	43	36	7	0.0	0.0	2	0	0	0	8	1	0	0	0
2014	ATL	10/10	36	25	11	0.0	0.0	3	21	0	0	12	0	0	0	0
2015	ATL	15/15	50	42	8	0.0	0.0	2	76	59t	1	15	0	0	0	0
2016	ATL	16/16	58	49	9	0.0	0.0	2	34	30t	1	19	0	0	0	0
2017	ATL	2/2	12	10	2	0.0	0.0	0	0	0	0	3	0	0	0	0
ΤΟΤΑΙ	L	59/47	199	162	37	0.0	0.0	9	131	59t	2	57	0	0	0	0

				R	LFOR	d's p	osts	1 19	d n s i	T.T.I	STIC	15					
YEAR		GP/GS	тк	SO	AST	SK	YDS	INT	YDS	LG	TD	PD	FF	FR	YDS	TD	
2016	ATL	3/3	19	17	2	0.0	0.0	1	82t	82t	1	6	0	1	0	0	
ΤΟΤΑ	L	3/3	19	17	2	0.0	0.0	1	82t	82t	1	6	0	1	0	0	

ALFORD'S BEST GAMES											
TACKLES	TOUCHDOWNS	INTERCEPTIONS	PASSES DEFENSED								
9 @ TB (11/9/14)	1, Two Times	3, Three Times	3, Four Times								
8, Three Times	Last vs. CAR (10/2/16)	Last vs. WAS (10/11/15)	Last @ CHI (9/10/17)								
Last vs. GB (9/17/17)			2, 15 Times								
			Last @ CAR (12/24/16)								

	2016	G/	AME	-BY-	GAME	STA	TIS	rics	;	
DATE	OPP	тк	SO	SK	YDS	INT	YDS	FF	FR	PD
9/11	ТВ	5	2	0.0	0.0	0	0	0	0	2
9/18	@OAK	5	5	0.0	0.0	0	0	0	0	0
9/26	@NO	8	7	0.0	0.0	0	0	0	0	1
10/2	CAR	3	3	0.0	0.0	2	34	0	0	3
10/9	@DEN	2	2	0.0	0.0	0	0	0	0	0
10/16	@SEA	3	3	0.0	0.0	0	0	0	0	1
10/23	SD	6	4	0.0	0.0	0	0	0	0	2
10/30	GB	5	5	0.0	0.0	0	0	0	0	1
11/3	@TB	4	4	0.0	0.0	0	0	0	0	0
11/23	@PHI	2	2	0.0	0.0	0	0	0	0	0
11/27	ARI	1	1	0.0	0.0	0	0	0	0	2
12/4	KC	2	2	0.0	0.0	0	0	0	0	0
12/11	@LA	1	0	0.0	0.0	0	0	0	0	3
12/18	SF	6	4	0.0	0.0	0	0	0	0	1
12/24	@CAR	2	2	0.0	0.0	0	0	0	0	2
1/1	NO	3	3	0.0	0.0	0	0	0	0	1
TOTALS		58	49	0.0	0.0	2	34	0	0	19
CAREER		187	152	0.0	0.0	9	131	- 1	1	54

DATE	OPP	тк	so	SK	YDS	INT	YDS	FF	FR	PD
9/14	PHI	1	0	0.0	0.0	0	0	0	0	1
9/20	@NYG	4	4	0.0	0.0	0	0	0	0	1
9/27	@DAL	1	1	0.0	0.0	0	0	0	0	0
10/4	HOU	1	1	0.0	0.0	0	0	0	0	3
10/11	WAS	1	1	0.0	0.0	2	76	0	0	2
10/15	@NO	5	5	0.0	0.0	0	0	0	0	0
10/25	@TEN	6	5	0.0	0.0	0	0	0	0	0
11/1	ТΒ	4	3	0.0	0.0	0	0	0	0	0
11/8	@SF			١N	IACTI\	/E				
11/22	IND	3	2	0.0	0.0	0	0	0	0	0
11/29	MIN	2	1	0.0	0.0	0	0	0	0	0
12/6	@TB	2	0	0.0	0.0	0	0	0	0	1
12/13	@CAR	5	5	0.0	0.0	0	0	0	0	2
12/20 (@JAX	1	1	0.0	0.0	0	0	0	0	2
12/27	CAR	7	6	0.0	0.0	0	0	0	0	2
1/3	NO	7	7	0.0	0.0	0	0	0	0	1
TOTALS		50	42	0.0	0.0	2	76	0	0	15
CAREER		129	103	0.0	0.0	7	97	1	1	34

	20	16 F	os	ISEA	SONS	SIAI	ISTI	cs			
DATE	OPP	тк	so	SK	YDS	INT	YDS	FF	FR	PD	
1/14	SEA	3	3	0.0	0.0	0	0	0	0	0	
1/22	GB	5	5	0.0	0.0	0	0	0	0	3	
2/5	NE	11	9	0.0	0.0	1	82t	0	1	3	

19 17 0.0 0.0 1 82t 0 1 6

TOTALS

	2014	G/	ME	-BY-0	GAME	STA	TIST	rics		
		_								
DATE	OPP	тк	so	SK	YDS	INT	YDS	FF	FR	PD
9/7	NO	5	3	0.0	0.0	0	0	0	0	2
9/15	@CIN	5	2	0.0	0.0	0	0	0	0	0
9/18	ТΒ	2	2	0.0	0.0	0	0	0	0	2
9/28	@MIN	3	3	0.0	0.0	0	0	0	0	0
10/5	@NYG	1	0	0.0	0.0	0	0	0	0	2
10/12	CHI	5	3	0.0	0.0	0	0	0	0	2
10/19	@BAL	2	2	0.0	0.0	2	21	0	0	2
10/26	DET	3	1	0.0	0.0	1	0	0	0	0
11/9	@TB	9	8	0.0	0.0	0	0	0	0	1
11/16	@CAR	1	1	0.0	0.0	0	0	0	0	0
11/23	CLE			IN	ΙΑΟΤΙΝ	/E				
11/30	ARI			IN	JACTI\	/E				
12/8	@GB			١N	ΙΑΟΤΙΝ	/E				
12/14	PIT			IN	JACTI\	/E				
12/21	@NO			IN	JURED	D-RES	SERVI	E		
12/28	CAR			IN	JURED	D-RES	SERVI	E		
TOTALS		36	25	0.0	0.0	3	21	0	0	11
CAREER		79	61	0.0	0.0	5	21	1	1	19

	2013	G/	ME	-BY-0	GAME	STA	TIST	rics	;	
DATE	OPP	тк	so	SK	YDS	INT	YDS	FF	FR	PD
9/8	@NO	3	3	0.0	0.0	1	0	0	0	2
9/15	STL	4	3	0.0	0.0	0	0	0	0	0
9/22	@MIA	0	0	0.0	0.0	0	0	0	0	0
9/29	NE	4	4	0.0	0.0	0	0	0	0	0
10/7	NYJ	0	0	0.0	0.0	0	0	0	0	0
10/20	ТΒ	2	1	0.0	0.0	0	0	0	0	2
10/27	@ARZ	2	2	0.0	0.0	0	0	0	0	1
11/3	@CAR	2	2	0.0	0.0	1	0	0	0	1
11/10	SEA	2	1	0.0	0.0	0	0	0	0	0
11/17	@TB	1	1	0.0	0.0	0	0	0	0	0
11/21	NO	1	0	0.0	0.0	0	0	0	0	0
12/1	@BUF	2	1	0.0	0.0	0	0	0	1	1
12/8	@GB	6	4	0.0	0.0	0	0	0	0	1
12/15	WAS	8	7	0.0	0.0	0	0	0	0	0
12/23	@SF	3	3	0.0	0.0	0	0	0	0	0
12/29	CAR	3	3	0.0	0.0	0	0	1	0	0
TOTALS		43	36	0.0	0.0	2	0	1	1	8
CAREER		43	36	0.0	0.0	2	0	1	1	8



Selected as a fifth round (147th overall) draft choice by Atlanta in 2014.

2017 (FALCONS)

» Posted nine tackles (seven solo) while starting two games at safety.

2016 (FALCONS)

- Started all 16 games at safety, totaling 90 tackles (61 solo) with two interceptions and three passes defensed.
- » Notched 14 tackles (six solo) with two interceptions during the postseason in Atlanta's run to Super Bowl LI.

CAREER

- In three seasons, has played in 33 games with 32 starts while totaling 167 tackles, one sack, five interceptions, one forced fumble and eight passes defensed.
- Made the switch from cornerback to safety during the 2015 offseason. Played in 15 games with 14 starts in his first year on the active roster.
- Played in 15 games with 14 starts in 2015. Totaled 68 tackles (59 solo) with three interceptions, one sack, one fumble recovery, and five passes defensed.
- Made his first NFL start vs. Philadelphia (9/14). Recorded seven tackles (five solo) and grabbed his first career interception, picking off QB Sam Bradford with 1:17 remaining in the game to secure a 26-24 Falcons win.
- » Spent the 2014 season as a member of the Falcons practice squad.

	2017	G/	AME	-BY-C	GAME	STA	TIST	rics		
DATE	OPP	тк	so	SK	YDS	INT	YDS	FF	FR	PD
9/10	@CHI	3	3	0.0	0.0	0	0	0	0	0
9/17	GB	6	4	0.0	0.0	0	0	0	0	0
9/24	@DET	-	-			-	-	-	-	-
10/1	BUF	-	-			-	-	-	-	-
10/15	MIA	-	-			-	-	-	-	-
10/22	@NE	-	-			-	-	-	-	-
10/29	@NYJ	-	-			-	-	-	-	-
11/5	@CAR	-	-			-	-	-	-	-
11/12	DAL	-	-			-	-	-	-	-
11/20	@SEA	-	-			-	-	-	-	-
11/26	ТΒ	-	-			-	-	-	-	-
12/3	MIN	-	-			-	-	-	-	-
12/7	NO	-	-			-	-	-	-	-
12/18	@TB	-	-			-	-	-	-	-
12/24	@NO	-	-			-	-	-	-	-
12/31	CAR	-	-			-	-	-	-	-
TOTALS		9	7	0.0	0.0	0	0	0	0	0
CAREER		167	127	1.0	0.0	5	16	0	1	8

COLLEGE

- Earned All-Big 10 honors all four years at Purdue and finished his career as the Boilermakers' record holder with four interception returns for touchdowns, 13 interceptions and 263 total tackles.
- » Led the Boilermakers with six interceptions during his senior season in 2013 while adding 53 tackles (42 solo), with four tackles for loss, and 12 passes defensed.
- Started 11 games as a junior in 2012, earning All-Big 10 honors after posting 46 tackles, (43 solo), four tackles for loss, one sack, one interception, four passes broken up, and one forced fumble.
- Tallied 81 total tackles (62 solo), three tackles for loss, and a team-high three interceptions as a sophomore in 2011.

- Started 12 games as a true freshman, earning second team Freshman All-America honors from Scout.com and was named a second team All-Big 10 selection. Tied for third on the team with 83 total tackles (56 solo), 3.5 tackles for loss, one sack, and a team-high three interceptions during his first season at Purdue in 2010.
- Returned a pair of interceptions for touchdowns as a freshman in games, vs. Michigan (94 yards) and at No. 11 Michigan State (35 yards), while leading the Big 10 Conference with 129 total interception return yards.

- » Attended Mainland (Daytona Beach, Fla.) High School where he was a first team Daytona Beach News Journal All-Area selection as senior after posting 64 tackles and two interceptions. Also played soccer and participated in track and field.
- » Majored in general health sciences at Purdue. Is a student of football as he enjoys training, studying film, and lifting weights.

					ALL	.EN'S	CARL	ER a	STATI	STI	FS		فتستخف			
YEAR		GP/GS	тк	SO	AST	SK	YDS	INT	YDS	LG	TD	PD	FF	FR	YDS	TD
2015	ATL	15/14	68	59	9	1.0	0.0	3	13	13	0	5	0	1	0	0
2016	ATL	16/16	90	61	29	0.0	0.0	2	3	0	0	3	0	0	0	0
2017	ATL	2/2	9	7	2	0.0	0.0	0	0	0	0	0	0	0	0	0
ΤΟΤΑ	L	32/31	167	127	38	1.0	0.0	5	16	13	0	8	0	1	0	0

	ALLEN'S POSTSEASON STATISTICS																
YEAR		GP/GS	ТК	so	AST	SK	YDS	INT	YDS	LG	TD	PD	FF	FR	YDS	TD	
2016	ATL	3/3	14	6	8	0.0	0.0	2	45	45	0	2	0	0	0	0	
ΤΟΤΑ	L	3/3	14	6	8	0.0	0.0	2	45	45	0	2	0	0	0	0	

ALLEN'S BEST GAMES												
TACKLES	SACKS	INTERCEPTIONS	PASSES DEFENSED									
8, Two Times	1 vs. TB (11/1/15)	1, Five Times	1, Seven Times									
Last vs. SD (10/23/16)		Last @ LA (12/11/16)	Last @ LA (12/11/16)									
7, Three Times												
Last @ OAK (9/18/16)												

	2016	G/	AME	-BY-(GAME	STA	TIST	rics	;	
DATE	OPP	тк	so	SK	YDS	INT	VDS	FF	FR	PD
9/11	TB	7	5	0.0	0.0	0	0	0	0	0
9/18	@OAK	7	4	0.0	0.0	0	0	0	0	0
9/26	@NO	6	5	0.0	0.0	0	0	0	0	0
10/2	CAR	5	3	0.0	0.0	0	0	0	0	0
10/9	@DEN	1	1	0.0	0.0	1	0	0	0	1
10/16	@SEA	6	0	0.0	0.0	0	0	0	0	0
10/23	SD	8	7	0.0	0.0	0	0	0	0	0
10/30	GB	4	4	0.0	0.0	0	0	0	0	0
11/3	@TB	7	4	0.0	0.0	0	0	0	0	0
11/23	@PHI	5	5	0.0	0.0	0	0	0	0	0
11/27	ARI	5	4	0.0	0.0	0	0	0	0	0
12/4	KC	8	5	0.0	0.0	0	0	0	0	0
12/11	@LA	6	5	0.0	0.0	1	3	0	0	1
12/18	SF	5	3	0.0	0.0	0	0	0	0	0
12/24	@CAR	4	2	0.0	0.0	0	0	0	0	0
1/1	NO	6	4	0.0	0.0	0	0	0	0	1
TOTALS		90	61	0.0	0.0	2	3	0	0	3
CAREER		158	120	1.0	0.0	5	16	0	1	8

	2015	G/	ME	-BY-0	GAME	STA	TISI	rics	;	
DATE	OPP	тк	so	SK	YDS	INT	YDS	FF	FR	PD
9/14	PHI	7	5	0.0	0.0	1	0	0	0	1
9/20	@NYG	3	3	0.0	0.0	0	-	-	-	0
9/27	@DAL	7	7	0.0	0.0	0	0	0	0	0
10/4	HOU		11	NACTI	VE					
10/11	WAS	3	2	0.0	0.0	0	0	0	0	0
10/15 @	NO	5	5	0.0	0.0	0	0	0	0	1
10/25 (@TEN	6	6	0.0	0.0	0	0	0	0	0
11/1	ТΒ	6	5	1.0	0.0	0	0	0	0	0
11/8	@SF	1	1	0.0	0.0	0	0	0	0	0
11/22	IND	3	3	0.0	0.0	1	13	0	0	1
11/29	MIN	6	3	0.0	0.0	1	0	0	0	1
12/6	@TB	8	8	0.0	0.0	0	0	0	1	0
12/13	@CAR	3	3	0.0	0.0	0	0	0	0	1
12/20 (@JAX	5	4	0.0	0.0	0	0	0	0	0
12/27	CAR	3	3	0.0	0.0	0	0	0	0	0
1/3	NO	2	1	0.0	0.0	0	0	0	0	0
TOTALS		68	59	1.0	0.0	3	13	0	1	5
CAREER		68	59	1.0	0.0	3	13	0	1	5

2016 POSTSEASON STATISTICS

DATE	OPP	тк	so	SK	YDS	INT	YDS	FF	FR	PD
1/14	SEA	2	0	0.0	0.0	1	45	0	0	1
1/22	GB	5	3	0.0	0.0	1	0	0	0	1
2/5	NE	7	3	0.0	0.0	0	0	0	0	0
TOTALS		14	6	0.0	0.0	2	45	0	0	2



Selected by the Falcons in the first round (8th overall) of the 2015 NFL Draft.

2017 (FALCONS)

» Recorded one sack in each of the Falcons first two games. Added four tackles (three solo) and one forced fumble. His strip-sack of QB Aaron Rodgers led to a 15-yard fumble return touchdown by CB Desmond Trufant.

2016 (FALCONS)

- Saw action in all 16 games with 12 starts. Led the NFL with 15.5 sacks and added 39 tackles (32 solo), 15 quarterback hits, 10 tackles for loss, and six forced fumbles. Also posted 28 quarterback hurries.
- » Named to his first Pro Bowl and earned AP All-Pro honors for his breakout performance in 2016.
- >> His 15.5 sacks are the second most by a Falcon in a single season since sacks became an official statistic in 1982. Only John Abraham had more with 16.5 in 2008.
- Had a breakout game at Denver (10/9), posting a career-best 3.5 sacks and eight total tackles along with a pair of forced fumbles. His 3.5 sacks are tied for the fourth most in a single game in franchise history (Chuck Smith/Claude Humphrey 5.0; Claude Humphrey 4.0; John Abraham 3.5) and were the most by a player in a single game this season.
- Became the first Falcons to record double-digit sacks in a single season since John Abraham (10) in 2012, dropping Alex Smith for a fouryard loss against Kansas City (12/4). Also tied Lester Archambeau for the second-most forced fumbles in a single season in club history with five.
- » Recorded his fourth multi-sack game of the season and scored his first career touchdown

	2017	G/	ME	-BY-(GAME	STA	TIST	rics		
DATE	ОРР	тк	SO	SK	YDS	INT	YDS	FF	FR	PD
9/10	@CHI	2	2	1.0	4.0	0	0	0	0	0
9/17	GB	2	1	1.0	15.0	0	0	1	0	0
9/24	@DET	-	-	-,-		-	-	-	-	-
10/1	BUF	-	-			-	-	-	-	-
10/15	MIA	-	-			-	-	-	-	-
10/22	@NE	-	-			-	-	-	-	-
10/29	@NYJ	-	-	-,-		-	-	-	-	-
11/5	@CAR	-	-			-	-	-	-	-
11/12	DAL	-	-			-	-	-	-	-
11/20	@SEA	-	-			-	-	-	-	-
11/26	ТΒ	-	-	-,-		-	-	-	-	-
12/3	MIN	-	-			-	-	-	-	-
12/7	NO	-	-	-,-		-	-	-	-	-
12/18	@TB	-	-			-	-	-	-	-
12/24	@NO	-	-	-,-		-	-	-	-	-
12/31	CAR	-	-			-	-	-	-	-
TOTALS		4	3	2.0	19.0	0	0	0	0	0
CAREER		70	55	21.5	147.0	0	0	8	1	5

in Atlanta's 42-14 win at Los Angeles (12/11). Forced his sixth fumble of the season and returned the ball 21 yards for a TD. Became the 10th player in NFL history - first Falcon - to have three sacks and a FR-TD in a game since sacks became an official statistic in 1982.

CAREER

- In three seasons, has played in 33 games with 28 starts while totaling 68 tackles (54 solo), 20.5 sacks, one interception, 14 tackles for loss, eight forced fumbles, and five passes defensed.
- Started all 16 games and led the team with four sacks. Added 27 tackles (20 solo), one interception, two forced fumbles, and two passes defensed. According to NFL True Media, Beasley's four sacks were a Falcons rookie record.
- Started his first NFL game and recorded three tackles (one solo) while adding one quarterback hit and one pass defense agains Philadelphia (9/14).
- » Notched his first NFL sack at New York (9/20), dropping QB Eli Manning and forcing a fumble. Also added five tackles (three solo).

» Posted four tackles, one pass defense, one forced fumble, and this fourth sack of the season against Carolina (12/27). Sealed the win with a 13-yard strip-sack of QB Cam Newton in the fourth quarter.

COLLEGE

- » Appeared in 48 games for Clemson, starting in 28 of those contests. He is the all-time sack leader for Clemson with 33 career sacks, fourth in tackles for loss with 52.5 and seventh in forced fumbles with seven.
- As a senior in 2014, he was one of three finalists for the Bednarik Award, one of four finalists for the Lombardi Award and one of six finalists for the Hendricks Award. He was first-team All-American by AFCA, AP, College Sports Madness and Walter Camp. He was also voted ACC defensive player of the year and first team all-ACC.
- In 2013, he was a first-team All-ACC selection and was a menace of the field recording 44 tackles, 23 tackles for loss, 13 sacks, six pass breakups, four caused fumbles and one recovered fumble in 13 starts.

» As a sophomore, he was voted honorable men-


tion sophomore All-American. He showed that he would be an impressive player when he lead the team in sacks with eight, which was fourth most in the ACC. He also had 18 tackles and eight tackles for loss.

- » Rated as the No. 16 athlete in the nation by ESPN, the number 37 athlete in the nation and No. 37 player in Georgia by Rivals.com.
- Played running back in high school. During his senior year he had 120 rushes for 828 yards and seven touchdowns. Also had seven punt returns for a 17.3-yard average and two touchdowns. In his only kickoff return he took it 80 yards for a touchdown.
- > He was first-team all-state by AP and Georgia Sportswriter Association. Also named allcounty and all-area as a junior and senior while playing high school and AAU basketball. He averaged a double-double for the Georgia All-Stars.
- » His late father, Victor, played football at Auburn from 1982 -1984.
- >> He graduated Aug. 8, 2014 before his final season at Clemson with a degree in sociology.

BEASLEY'S CAREER STATISTICS																
YEAR		GP/GS	ТК	SO	AST	SK	YDS	INT	YDS	LG	TD	PD	FF	FR	YDS	TD
2015	ATL	16/16	27	20	7	4.0	35.0	1	0	0	0	3	2	0	0	0
2016	ATL	16/12	39	32	7	15.5	93.0	0	0	0	0	2	6	1	21	1
2017	ATL	2/1	4	3	1	2.0	19.0	0	0	0	0	0	1	0	0	0
ΤΟΤΑ	L	34/29	70	55	15	21.5	147.0	1	0	0	0	5	9	1	21	1

	BEASLEY	'S BEST GAMES	
TACKLES	SACKS	INTERCEPTIONS	FORCED FUMBLES
8 @ DEN (10/9/16)	3.5 @ DEN (10/9/16)	1 @ SF (11/8/15)	2 @ DEN (10/9/16)
5 @ NYG (9/20/15)	3.0 @ LA (12/11/16)		1, Seven Times
4 vs. CAR (12/13/15)	2.0, Two Times		Last vs. GB (9/17/17)
	Last @ PHI (11/13/16)		

	BEASLEY'S POSTSEASON STATISTICS																
YEAR		GP/GS	тк	so	AST	SK	YDS	INT	YDS	LG	TD	PD	FF	FR	YDS	TD	
2016	ATL	3/2	2	0	2	0.0	0.0	0	0	0	0	2	0	0	0	0	
ΤΟΤΑ	L	3/2	2	0	2	0.0	0.0	0	0	0	0	2	0	0	0	0	



	2016	G/	IME	-BY-	GAME	SIA	IIIS	iics		
DATE	OPP	тк	so	SK	YDS	INT	YDS	FF	FR	PD
9/11	ТВ	0	0	0.0	0.0	0	0	0	0	0
9/18	@OAK	2	2	1.0	0.0	0	0	0	0	0
9/26	@NO	3	3	0.0	0.0	0	0	0	0	0
10/2	CAR	1	1	0.0	0.0	0	0	0	0	0
10/9	@DEN	8	7	3.5	26.0	0	0	2	0	0
10/16	@SEA	3	2	0.0	0.0	0	0	0	0	1
10/23	SD	3	2	2.0	13.0	0	0	1	0	0
10/30	GB	3	2	1.0	7.0	0	0	0	0	0
11/3	@TB	3	2	0.0	0.0	0	0	0	0	0
11/23	@PHI	4	3	2.0	10.0	0	0	1	0	0
11/27	ARI	0	0	0.0	0.0	0	0	0	0	1
12/4	KC	1	1	1.0	4.0	0	0	1	0	0
12/11	@LA	3	3	3.0	27.0	0	0	1	1	0
12/18	SF	1	1	1.0	5.0	0	0	0	0	0
12/24	@CAR	2	1	0.0	0.0	0	0	0	0	0
1/1	NO	2	2	1.0	1.0	0	0	0	0	0
TOTALS		39	32	15.5	93.0	0	0	6	1	2
CAREER		66	49	19.5	128.0	0	0	8	1	5

COAME DV CAME CTATICTIC

	20	16 F	os	TSEA	sons	TAT	ISTI	cs			
DATE	OPP	тк	so	SK	YDS	INT	YDS	FF	FR	PD	
1/14	SEA	2	0	0.0	0.0	0	0	0	0	0	
1/22	GB	0	0	0.0	0.0	0	0	0	0	1	
2/5	NE	0	0	0.0	0.0	0	0	0	0	1	
TOTALS		2	0	0.0	0	0	0	0	0	2	

	2015	G/	AME	-BY-(GAME	STA	TIS	rics		
DATE	OPP	тк	so	SK	YDS	INT	YDS	FF	FR	PD
9/14	PHI	3	1	0.0	0.0	0	0	0	0	1
9/20	@NYG	5	3	1.0	0.0	0	0	1	0	0
9/27	@DAL	2	2	1.0	9.0	0	0	0	0	0
10/4	HOU	1	1	0.0	0.0	0	0	0	0	0
10/11	WAS	1	1	0.0	0.0	0	0	0	0	0
10/15	@NO	3	2	0.0	0.0	0	0	0	0	0
10/25	@TEN	2	2	0.0	0.0	0	0	0	0	0
11/1	ТΒ	2	0	0.0	0.0	0	0	0	0	0
11/8	@SF	1	1	0.0	0.0	1	0	0	0	0
11/22	IND	1	1	0.0	0.0	0	0	0	0	0
11/29	MIN	0	0	0.0	0.0	0	0	0	0	0
12/6	@TB	0	0	0.0	0.0	0	0	0	0	0
12/13	@CAR	2	2	1.0	13.0	0	0	0	0	0
12/20	@JAX	0	0	0.0	0.0	0	0	0	0	0
12/27	CAR	4	4	1.0	13.0	0	0	1	0	1
1/3	NO	0	0	0.0	0.0	0	0	0	0	0
TOTALS		27	20	4.0	35.0	1	0	2	0	2
CAREER		27	20	4.0	35.0	1	0	2	0	2



Selected as a sixth round (192nd pick overall) draft choice by Atlanta in 2011.

2017 (FALCONS)

Punted seven times for 343 yards with a 49.0yard average (42.6 net) and a 62-yard long kick. Has also kicked off 13 times with 10 touchbacks.

2016 (FALCONS)

- Punted 44 times for 2,060 yards with a 46.8yard average (41.6 net average) one touchback and 21 kicks downed inside the 20 in 15 games this season.
- » Boomed a season long 68 yard punt at Denver (10/9). Averaged a career high 61.7 yards on three punts with on downed inside the Broncos 20-yard line.

CAREER

- In seven seasons, Bosher has punted 374 times for 17,204 yards while averaging a franchise best 46.0 yards per punt (40.5 net average). Has kicked off 526 times with 293 touchbacks.
- Punted 58 times for 2,735 yards and averaged 47.2 yards per kick - 40.4 net yards per punt in 2015. Also boomed a career long 69-yard punt and dropped 24 kicks inside the 20-yard line. Added 74 kickoffs and set a career high with 52 touchbacks.
- Held a 45.7 yard punting average, while also recording a 40.8 yard net punting average. Tied a career high with 27 punts dropped inside the 20-yard line in 2014.
- » Named NFC Special Teams Player of the Week in Week 15 at New Orleans when he downed four punts inside the 20, including three punts inside or at the 10-yard line.

- » Boasted a 46.6 yard punting average while breaking his own franchise record and ranking sixth in the NFL with a 41.1 yard net punting average in 2013. Also dropped 26 punts inside the 20-yard line.
- » Kicked off 73 times with 50 touchbacks and three recovered onside kicks. His consistency led to touchbacks on 68.5 percent of his kickoffs, a mark ranked third in the NFL in 2013.
- » Bosher's three successful onside kicks in 2013 were the most in the NFL since 2007 when Arizona's Neil Rackers also had three successful onside attempts.
- Punted 60 times for 2,827 yards, with a 47.1 yard average and set a franchise record with a 40.7 yard net punting average in 2012.
- » His three touchbacks on punts in 2012 were the lowest total by a Falcons punter since Michael Koenen had three in 2009.
- Set a franchise record with 45 touchbacks on kickoffs, breaking Koenen's club best 28 set in 2009.
- Punted 70 times pinning opponents inside their own 20 yard line 27 times, which was tied for the fourth-highest total in a single season in team history in 2011.
- » Averaged 42.7 per kick and the Falcons allowed 4.8 yards per punt return, which was tops in the NFL in 2011.
- In 2011, Falcons opponents started 62 of their 180 offensive possessions inside their own 20yard line, which led the League.

COLLEGE

Served as the Hurricanes primary placekicker and punter, appearing in 50 games during his career.

- Set a school record after connecting on 14 consecutive field goal attempts between 2009 and 2010.
- » Posted a string of 105-straight PATs, which is the second-best streak in Miami annals. His 127 PATs and 260 points scored both placed seventh in Hurricanes annals.
- Connected on 45 field goals as a Hurricane, posting a field goal percentage of 84.9 (45-of-53), including 9-of-13 attempts of 40-or-more yards.
- > As a punter, placed 70-of-234 attempts inside the 20-yard line, finishing with a 41.7-yard average, and averaged at least 40.0 yards in each of his four seasons handling punting duties.
- » Had 49 punts for 50 yards or longer and forced opponents to call for 82 fair catches.
- » Closed out his career ranked second in school history in consecutive PATs made (105), tied for fifth in field goals made (45), seventh in point after touchdowns made (127), in total points scored (260) and points scored kicking (260).
- » As a senior, earned first-team All-Atlantic Coast Conference honors as a punter from The NFL Draft Report and second-team accolades from the league's media and coaches. He was named the team's Special Teams Player of the Year and was a candidate for the Lowe's Senior Class Award.
- In his junior season, earned All-Atlantic Coast Conference first-team honors as a kicker and

second-team recognition as a punter. Ranked second in the league with a 42.53-yard average on 51 punts for 2,169 yards, placing 23 kicks inside the 20-yard line with 12 attempts for 50 yards or longer, seven touchbacks and 21 fair catches.

» As a sophomore, earned second-team All-ACC honors as a kicker and punter, while receiving the Jack Harding Award, given to the team's MVP. Was also a semi-finalist for the Lou Groza Award, given to the nation's top kicker.

- » Attended Jupiter (Fla.) High School where Scout.com regarded Bosher as the best kicker in the prep ranks, giving him a four-star prospect rating. He was also rated the top kicker in the nation by Rivals.com.
- Earned U.S. Army All-American honors and was selected to play in the U.S. Army All American Bowl game after his senior season.
- » Was rated the state of Florida's best kicking specialist by the Florida Times-Union and the two-time All-State selection was also the recipient of the Lou Groza Award for Palm Beach County as a junior and senior.
- » Named the Atlanta Falcons Walter Payton Man of the Year award in 2012. The Atlanta Falcons Man of the Year award recognizes a player's off-the-field community service. Each team in the NFL nominates one player from their organization for this prestigious honor.

					Bl	ISHE	R'S	C	RĘ		STE	i i i si	ies						
					PUN	TINC	à					FIEL	DG	ΟA	LS		K	пск	OFFS
YEAR	GP/	/GS	NO	O YDS AVG NET TB 20 LG E							FG	ATT	%	LG	PAT	ATT	PTS	КО	ТВ
2011 AT	FL 10	6/0	70	2,990	42.7	38.9	4	27	59	1	0	0	0.0	0	0	0	0	87	25
2012 AT	FL 16	6/0	60	2,847	46.7	40.7	4	22	63	2	0	0	0.0	0	0	0	0	93	45
2013 AT	FL 10	6/0	68	3,166	46.6	41.1	2	26	63	2	0	0	0.0	0	0	0	0	73	50
2014 AT	FL 10	6/0	67	3,063	45.7	40.8	4	27	66	0	0	0	0.0	0	0	0	0	83	46
2015 AT	TL 10	6/0	58	2,735	47.2	40.4	4	24	69	1	0	0	0.0	0	0	0	0	74	52
2016 AT	FL 1!	5/0	44	2,060	46.8	41.6	1	21	68	0	0	0	0.0	0	0	0	0	105	65
2017 AT	FL :	2/0	7	343	49.0	42.6	0	3	62	0	0	0	0.0	0	0	0	0	13	10
TOTALS	9	7/0	374	17,204	46.0	40.5	19	150	69	6	0	0	0.0	0	0	0	0	526	293

				BOSI	IER's	s Pl	IST	SE:	SU		STAT	S 7	es	1				
				PUN	TINC	G					FIEL	DG	ΟA	LS		K	ICK	OFFS
YEAR	GP/G	S NC) YDS	AVG	NET	ТВ	20	LG	BK	FG	ATT	%	LG	PAT	ATT	PTS	ко	ТВ
2011 AT	°L 1/0)	7 322	46.0	42.0	0	1	59	0	0	0	0.0	0	0	0	0	1	0
2012 AT	L 2/0) 4	1174	43.5	32.5	0	1	48	0	0	0	0.0	0	0	0	0	11	7
2016 AT	L 3/0) 1	1 492	44.7	39.4	1	7	60	0	0	0	0.0	0	0	0	0	21	14
TOTALS	6/0) 22	2 988	44.9	39.0	1	9	60	0	0	0	0.0	0	0	0	0	33	21





- » Originally signed as a free agent by the New York Giants in 2002 and was allocated to NFL Europa.
- Released by the Giants in 2004 and competed in four games between the Indianapolis Colts and Miami Dolphins.
- » Signed by Tampa Bay as a free agent on March 2, 2005.
- » Released by the Buccaneers on September 5, 2009 and competed with the Florida Tuskers of the UFL.
- » Signed by the Falcons as a free agent on December 1, 2009.
- » Signed by the Falcons as a free agent on July 29, 2011.

2017 (FALCONS)

Has converted all five of his field goal attemps in 2017, connecting from 50+ yards twiceagainst Green Bay in Week 2. Has four career games with two 50+ yard kicks.

2016 (FALCONS)

- » Named to his first career Pro Bowl in 2016. Converted 34-of-37 field goal attempts, including a 59-yard long, while adding 56 extra points. Lead the league in scoring with 158 points, setting a new franchise record.
- » Bryant's 158 points in 2016 led the NFL and rank tied for the 10th most in a single season in NFL history.
- » Became the Falcons all-time leading scorer, surpassing Morten Andersen (806) against Green Bay (10/30). Has totaled 884 points in his Falcons career.
- Surpassed Andersen's franchise record for career field goals with his 185th kick at Philadel-phia (11/13).

Booted a 59-yard field goal against Kansas City (12/4), his longest field goal of the season and the second longest kick of his career.

CAREER

- In nine seasons in Atlanta, has connected on 199 of 225 field goals (88.4 percent), including 24 of 32 kicks from beyond 50 yards. Has tallied 903 points during his Falcons career, breaking the franchise record of 806 points in 2016.
- Converted 14-of-18 field goals in 10 games before being placed on injured reserve in 2015. Also made all 26 of his PAT attempts.
- Connected on two of his four field goal attempts against Washington (10/11). His streak of 28 straight made field goals was the secondlongest in team history behind his stretch of 30 consecutive FGs between 2010 and 2011.
- Connected on 29 of his 32 field goals, including several game winners, and moved into second on the franchise's all-time scoring list. Also had an NFL best seven kicks from 50-yards-or-longer in 2014.
- Became the fourth player in NFL history to kick a 50+ yard field goal with less than a minute remaining in regulation to force overtime in addition to converting a 50+ game-winning field goal in overtime vs. New Orleans (9/7/14).
- > Was five-for-five on field goal attemps, which is a career high. His 17 total points tied him for the fourth-highest point total by any kicker in a single game in franchise history vs. Arizona (11/30/14).
- » Hit 33 of 38 field goal attempts (86.8 percent) in 2012, including all four of his attempts of 50 yards or longer. Also connected on all 44 of his extra point attempts and scored 143 points.
- » Hit a 49-yard game winning field goal with 13 seconds remaining in the Falcons NFC Divisional Playoff matchup with the Seattle Seahawks (1/13/13).

- In 2012, ranked third in the NFL and set a franchise record with 143 points, breaking Jay Feely's previous record of 138 set in 2002.
- In 2011, set a franchise record by connecting on 30 consecutive field goals, breaking K Norm Johnson's record of 26 in a row set between 1992 and 1993.
- » Kicked the second-longest game-winning field goal in NFL history after splitting the uprights on a 62-yarder against Philadelphia in 2006.
- >> Has earned NFC Player of the Week honors seven times (twice with the Buccaneers, the New York Giants and three times with the Falcons), including two times in 2010, and player of the month honors once during his career.

COLLEGE

- » A graduate of Baylor University, ranked seventh on the school's all-time scoring list with 105 points (21 field goals and 42 extra points).
- » His 21 field goals placed him fifth in Bears history while his 42 of 42 PATs set the school record with a 100 percent success rate.
- » Attended Trinity Valley Junior College for two years and was twice named a junior college All-America selection.

PERSONAL

» Attended Bridge City High School in Texas where his 52-yard field goal is still the school record.

- » Following the 2008 season, was honored by the PFWA with the Halas Award, which goes to the individual in the NFL who overcame the most adversity to succeed during a season.
- Was named the Buccaneers 2007 Man of the Year and a finalist for the NFL Walter Payton Man of the Year award for his work on and off the football field.
- » Was the Buccaneers 2008 Ed Block Courage Award recipient.
- » Married to Melissa, and the couple has seven children. The couple's youngest son, Matthew Tryson, passed away in September of 2008.
- Attended several events to support the March of Dimes Georgia chapter during the 2010 season. He attended a special Prematurity Town Hall Forum at Zoo Atlanta, Bowling for Babies and an Evening of Excellence, where he and his wife, Melissa, spoke about how the March of Dimes has impacted their lives and the great work that they do to support babies all across the nation.
- Participated in the Extra Yard partnership program and donated his tickets to the March of Dimes Georgia.
- » Attended a special night at Andretti's Indoor Karting & Games with several children from the Make A Wish Foundation of Georgia/Alabama, bowling for Challenged Child & Friends and Fishing with the Falcons (a special fishing outing on Lake Lanier with wounded military veterans).

					-	BRĽ	ANT	'S C	AREEI	i st	976	STI	es						
				F	IEL) G	OAL	S						KIC	KOF	FS			
YEAR	G	P/GS	FG	ATT	%	LG	PAT	ATT	PTS	ко	TB	NO	YD	AVG	ΝΕΤ	ТΒ	20	LG	ВК
2002	NYG	16/0	26	32	81.3	47	30	32	108	70	2	0	0	0.0	0	0	0	0	0
2003	NYG	11/0	11	14	78.6	47	17	17	50	38	2	0	0	0.0	0	0	0	0	0
2004I	ND/I	MIA 4/	03	4	75.0	47	12	12	21	18	0	0	0	0.0	0	0	0	0	0
2005	ТΒ	15/0	21	25	84.0	50	31	31	94	66	5	0	0	0.0	0	0	0	0	0
2006	ТΒ	16/0	17	22	77.3	62	23	23	73	53	4	0	0	0.0	0	0	0	0	0
2007	ТΒ	16/0	28	33	84.8	49	34	34	118	74	6	0	0	0.0	0	0	0	0	0
2008	ТΒ	16/0	32	38	84.2	49	35	36	131	81	6	0	0	0.0	0	0	0	0	0
2009	ATL	5/0	7	10	70.0	51	10	10	31	0	0	1	36	36.0	36	0	1	36	0
2010	ATL	16/0	28	31	90.3	51	44	44	128	0	0	0	0	0.0	0	0	0	0	0
2011	ATL	16/0	27	29	93.1	51	45	45	126	0	0	0	0	0.0	0	0	0	0	0
2012	ATL	16/0	33	38	86.8	55	44	44	143	0	0	0	0	0.0	0	0	0	0	0
2013	ATL	16/0	24	27	88.9	53	39	39	111	0	0	0	0	0.0	0	0	0	0	0
2014	ATL	16/0	29	32	90.6	54	40	40	127	0	0	0	0	0.0	0	0	0	0	0
2015	ATL	10/0	14	18	77.8	47	26	26	68	0	0	0	0	0.0	0	0	0	0	0
2016	ATL	16/0	34	37	91.9	59	56	57	158	0	0	0	0	0.0	0	0	0	0	0
2017	ATL	2/0	5	5	100.0	53	7	7	21	0	0	0	0	0.0	0	0	0	0	0
ΤΟΤΑΙ	LS 2	207/0	339	395	85.8	62	491	496	1,508	406	25	1	36	36.0	36	0	1	36	0

					B	RY		s pl	.AYOF	F SI	AT	ST	E £		المتعنون				
				1	FIELD	G	OAL	S						KIC	KOF	FS	\$		
YEAR	GF	P/GS	FG	ATT	%	LG	PAT	ATT	PTS	ко	тв і	NO	YD	AVG	NET	ТΒ	20	LG	вк
2002 N	IYG	1/0	1	2	50.0	21	5	5	8	7	0	0	0	0.0	0	0	0	0	0
2005	ТΒ	1/0	1	1	100.0	43	1	1	4	3	0	0	0	0.0	0	0	0	0	0
2007	ТΒ	1/0	0	0	-	-	2	2	2	3	0	0	0	0.0	0	0	0	0	0
2010 A	ATL	1/0	0	0	-	-	3	3	3	0	0	0	0	0.0	0	0	0	0	0
2012 A	ATL	2/0	4	4	100.0	49	6	6	18	0	0	0	0	0.0	0	0	0	0	0
2016 A	ATL	3/0	3	3	100.0	35	13	14	22	0	0	0	0	0.0	0	0	0	0	0
TOTALS	5	9/0	9	10	90.0	49	30	31	57	13	0	0	0	0.0	0	0	0	0	0



K Matt Bryant broke Morten Andersen's franchise scoring record in 2016 vs. Green Bay (Week 8).



Selected by the Falcons in the fourth round (115th overall) of the 2016 NFL Draft.

2017 (FALCONS)

Has recorded 14 tackles (10 solo) with one sack, two quarterback hits, two tackles for loss, and two passes defensed in two games. Tallied his first sack in Week 2, dropping QB Aaron Rodgers for an 8-yard loss.

2016 (FALCONS)

- In 10 games, notched 48 tackles (35 solo) with five tackles for loss, one quarterback hit, one forced fumble, one interception, and seven passes defensed.
- Started at linebacker in his NFL debut against Tampa Bay (9/11). Posted four tackles (four solo) with one tackle for loss.
- » Snagged his first career interception, picking off QB Carson Palmer, to seal Atlanta's 38-19 win over Arizona (11/27). Added four tackles and three passes defensed.

COLLEGE

- Played in 39 games with 27 starts during his three years with the Gophers. He finished his career at Minnesota with 208 tackles, 16 tackles for loss, and 6.5 sacks.
- During his senior season, Campbell was named All-Big Ten Honorable Mention after recording a team high four sacks, and posting three straight games with double-digit tackles.
- In 2015, competed in 13 games and started 11. finished third on the team with 92 tackles, including 6.5 tackles for loss (team-high 4.0 sacks). Broke up three passes to go along with an interception and forced fumble.
- Started all 13 games as a junior in 2014 and was named an Academic All-Big Ten selection. Finished third on the team with 75 tackles and

_	2017	GA	IME	-BA-6	AME	STA	TIST	ics		
DATE	OPP	тк	so	SK	YDS	INT	VDC	FF	FR	PD
9/10	@CHI	6	4	0.0	0.0	0	0	0	0	1
9/17	GB	8	6	1.0	8.0	0	0	0	0	1
9/24	@DET	-	-			-	-	-	-	-
10/1	BUF	-	-			-	-	-	-	-
10/15	MIA	-	-			-	-	-	-	-
10/22	@NE	-	-			-	-	-	-	-
10/29	@NYJ	-	-			-	-	-	-	-
11/5	@CAR	-	-			-	-	-	-	-
11/12	DAL	-	-			-	-	-	-	-
11/20	@SEA	-	-			-	-	-	-	-
11/26	ТΒ	-	-			-	-	-	-	-
12/3	MIN	-	-			-	-	-	-	-
12/7	NO	-	-			-	-	-	-	-
12/18	@TB	-	-			-	-	-	-	-
12/24	@NO	-	-	-,-	-,-	-	-	-	-	-
12/31	CAR	-	-			-	-	-	-	-
TOTALS		14	10	1.0	8.0	0	0	0	0	2
CAREER		62	45	1.0	8.0	1	7	1	0	8

added 6.5 tackles for loss with 2.5 sacks. Recovered three fumbles, returned an interception for a touchdown, and broke up one pass.

Played in 13 games and started three as a sophomore. Notched 41 tackles, including 3.0 tackles for loss. Broke up one pass and forced one fumble. Made his Minnesota debut against UNLV after transfering from Hutchinson Community College. Recorded three solo tackles, including one tackle for loss in that game.

- > Helped lead Hutchinson Community College to a 9-3 record and a win in the 2012 Salt City Bowl. Collared 83 tackles (25 solo), averaging 6.9 tackles per game. Recorded eight tackles for loss, 3.5 sacks, four passes defensed and one fumble recovery. Also returned an interception 34 yards for a touchdown.
- Son of Luther and Cathryn Campbell. Earned his degree in business and marketing education and is currently working on his certificate program in human resource development.

					CAMP	BELL	'S CA	REE	r str	ПS	TIC	5					
YEAR	2	GP/GS	тк	SO	AST	SK	YDS	INT	YDS	LG	TD	PD	FF	FR	YDS	TD	
2016	ATL	11/10	48	35	13	0.0	0.0	1	7	0	0	7	1	0	0	0	
2017	ATL	2/2	14	10	4	1.0	8.0	0	0	0	0	2	0	0	0	0	
ΤΟΤΑ	L.	13/12	62	45	17	1.0	8.0	1	7	0	0	9	1	0	0	0	

				CA	mpbe	LL'S	POST	SEA	SON S	STAI	IST	ies					
YEAR	2	GP/GS	тк	so	AST	SK	YDS	INT	YDS	LG	TD	PD	FF	FR	YDS	TD	
2016	ATL	3/3	11	8	3	0.0	0.0	0	0	0	0	0	0	0	0	0	
ΤΟΤΑ	۱L	3/3	11	8	3	0.0	0.0	0	0	0	0	0	0	0	0	0	

	2016	6 G/	ME	-BY-0	AME	STA	TIST	rics	;	
DATE	OPP	тк	SO	SK	YDS	INT	YDS	FF	FR	PD
9/11	ΤВ	4	4	0.0	0.0	0	0	0	0	0
9/18	@OAK	(IN	IACTI\	/E				
9/26	@NO			IN	IACTI\	/E				
10/2	CAR			IN	IACTI\	/E				
10/9	@DEN			IN	IACTI\	/E				
10/16	@SEA	3	2	0.0	0.0	0	0	0	0	0
10/23	SD	10	6	0.0	0.0	0	0	0	0	0
10/30	GB	5	4	0.0	0.0	0	0	0	0	0
11/3	@TB	9	8	0.0	0.0	0	0	1	0	1
11/23	@PHI	2	1	0.0	0.0	0	0	0	0	1
11/27	ARI	4	4	0.0	0.0	1	7	0	0	3
12/4	KC	5	3	0.0	0.0	0	0	0	0	0
12/11	@LA	1	1	0.0	0.0	0	0	0	0	1
12/18	SF	1	0	0.0	0.0	0	0	0	0	0
12/24	@CAR			IN	IACTI\	/E				
1/1	NO	4	2	0.0	0.0	0	0	0	0	1
TOTALS		48	35	0.0	0.0	1	7	1	0	7
CAREER		48	35	0.0	0.0	1	7	-1	0	7

	20)16 P	os	TSEA	SON S	STAT	ISTI	cs		
DATE	OPP	тк	so	SK	YDS	INT	YDS	FF	FR	PD
1/14	SEA	4	3	0.0	0.0	0	0	0	0	0
1/22	GB	3	2	0.0	0.0	0	0	0	0	0
2/5	NE	4	3	0.0	0.0	0	0	0	0	0
TOTALS		11	8	0.0	0.0	0	0	0	0	0



- » Originally selected by the Tampa Bay Buccaneers in the first round (20th overall) of the 2011 NFL Draft.
- » Signed by the Falcons on March 12, 2015.

2017 (FALCONS)

» Notched two tackles, one sack, one tackle for loss, and two quarterback hits in two games this season. Posted his first sack of the season in Week 2 against Green Bay.

2016 (FALCONS)

- Played in 13 games with six starts, totaling 22 tackles, 4.5 sacks, eight tackles for loss, 14 quarterback hit, one fumble recovery, one touchdown, and one pass defense.
- Scored his first career touchdown on a fiveyard fumble return against San Diego (10/23). Added three tackles, one sack, two tackles for loss, two quarterback hits and one pass defense.
- » Posted the first multi-sack game of his career, dropping Aaron Rodgers twice in a Week 8 meeting with Green Bay (10/30). Added three tackles, two quarterback hits, and two tackles for loss.

CAREER

- > Has played in 65 games with 47 starts, tallying 148 total tackles (109 solo) with 20.5 sacks, five forced fumbles, two fumble recoveries, and one pass defensed.
- Played in all 16 games with four starts in his first year with the Falcons in 2015. Collared 15 tackles (14 solo) with three sacks and one fumble recovery.

	2017	'GA	ME	-BY-	GAME	STA	TISI	rics		
DATE	OPP	тк	so	SK	YDS	INT	YDS	FF	FR	PD
9/10	@CHI	1	1	0.0	0.0	0	0	0	0	0
9/17	GB	1	1	1.0	12.0	0	0	0	0	0
9/24	@DET	-	-			-	-	-	-	-
10/1	BUF	-	-			-	-	-	-	-
10/15	MIA	-	-			-	-	-	-	-
10/22	@NE	-	-			-	-	-	-	-
10/29	@NYJ	-	-			-	-	-	-	-
11/5	@CAR	-	-			-	-	-	-	-
11/12	DAL	-	-			-	-	-	-	-
11/20	@SEA	-	-			-	-	-	-	-
11/26	ТΒ	-	-			-	-	-	-	-
12/3	MIN	-	-			-	-	-	-	-
12/7	NO	-	-			-	-	-	-	-
12/18	@TB	-	-			-	-	-	-	-
12/24	@NO	-	-			-	-	-	-	-
12/31	CAR	-	-			-	-	-	-	-
TOTALS		2	2	0.0	0.0	0	0	0	0	0
CAREER		150	111	21.5	143.0	0	0	5	2	1

- Started all 16 games and recorded a careerhigh with 64 tackles, including 19 for loss, six sacks, and two forced fumbles in 2013. His 19 tackles for loss that season ranked fourth in the NFL behind DE Robert Quinn (23), DE J.J. Watt (22), and LB Lavonte David (20). Added 14.5 run stuffs, which tied for the NFL lead, with David and Watt, according to STATS, LLC.
- Started the first three games of the 2012 season before seeing the year cut short by injury.
- » As a rookie in 2011, started all 16 game and posted 54 tackles (26 solo), 7.5 sacks, and three forced fumbles.

COLLEGE

» Was a two-time team captain that started in 37 of 50 games played, including his last 30 games during his lowa career (2007-10). He recorded 192 tackles to go with 19.0 sacks, 37.5 tackles for loss, seven forced fumbles, and one fumble recovery while earning All-Big Ten honors following his junior and senior seasons.

PERSONAL

Attended Webster Groves High School where he was a four-year letterman and team captain. Recorded 240 tackles, five sacks, four forced fumbles and three interceptions on defense in his career, while adding 42 receptions for 691 yards (16.45 ypc) and 10 touchdowns on offense.

»	Racked up 103 tackles with three sacks, a
	forced fumble and an interception as a senior
	while earning all-state and all-conference hon-
	ors as a linebacker and tight end. Was named
	the Missouri Player of the Year.

	2016	G/	AME	-BY-(GAME	STA	TIS	rics	;	
DATE	OPP	тк	so	SK	YDS	INT	YDS	FF	FR	PD
9/11	ТВ	2	2	0.0	0.0	0	0	0	0	0
9/18	@OAK	2	2	0.0	0.0	0	0	0	0	0
9/26	@NO	0	0	0.0	0.0	0	0	0	0	0
10/2	CAR	3	3	0.0	0.0	0	0	0	0	0
10/9	@DEN	3	2	0.5	3.0	0	0	0	0	0
10/16	@SEA	1	1	0.0	0.0	0	0	0	0	0
10/23	SD	3	3	1.0	5.0	0	0	0	1	1
10/30	GB	3	3	2.0	16.0	0	0	0	0	0
11/3	@TB	3	3	1.0	5.0	0	0	0	0	0
11/23	@PHI	0	0	0.0	0.0	0	0	0	0	0
11/27	ARI	0	0	0.0	0.0	0	0	0	0	0
12/4	KC			11	VACTI\	/E				
12/11	@LA			11	ΝΑΟΤΙΝ	/E				
12/18	SF			11	VACTI\	/E				
12/24	@CAR	2	0	0.0	0.0	0	0	0	0	0
1/1	NO	0	0	0.0	0.0	0	0	0	0	0
TOTALS		22	19	4.5	29.0	0	0	0	1	1
CAREER		148	109	20.5	131.0	0	0	5	2	1

	201	5 G/	AME	-BY-C	<i>JAME</i>	STA	TIST	les		
DATE	OPP	тк	so	SK	YDS	INT	YDS	FF	FR	PD
9/14	PHI	1	1	0.0	0.0	0	0	0	0	0
9/20@		0	0	0.0	0.0	0	0	0	0	0
9/27 @		2	2	1.0	3.0	0	0	0	0	0
10/4	HOU	0	0	0.0	0.0	0	0	0	0	0
10/11	WAS	2	2	0.0	0.0	0	0	0	0	0
10/15@	NO	2	2	1.0	8.0	0	0	0	0	0
10/25 @	DTEN	0	0	0.0	0.0	0	0	0	0	0
11/1	ТΒ	1	1	0.0	0.0	0	0	0	0	0
11/8 @	SF	0	0	0.0	0.0	0	0	0	0	0
11/22	IND	2	2	0.0	0.0	0	0	0	0	0
11/29	MIN	1	1	0.0	0.0	0	0	0	0	0
12/6 @	ТΒ	1	0	0.0	0.0	0	0	0	0	0
12/13@	CAR	1	1	0.0	0.0	0	0	0	0	0
12/20 @	JAX	1	1	1.0	7.0	0	0	0	0	0
12/27	CAR	0	0	0.0	0.0	0	0	0	1	0
1/3	NO	1	1	0.0	0.0	0	0	0	0	0
TOTALS		15	14	3.0	18.0	0	0	0	1	0
CAREER		124	88	16.0	18.0	0	0	0	1	0



- Signed by the Minnesota Vikings as a college free agent following the 2012 NFL Draft.
- » Signed by the Seattle Seahawks in December of 2012.
- » Signed by the Atlanta Falcons on March 21, 2017.

2017 (FALCONS)

Served as the lead blocker for an Atlanta rushing attack that tallied 141 yards on 27 carries (5.2 yards per carry) in a Week 2 win over Green Bay.

CAREER

- In three seasons, has seen action in 31 games with seven starts. Has recorded 10 carries for 35 yards in addition to 11 catches for 91 yards and a pair of touchdowns.
- > Coleman is the first deaf offensive player in the NFL.

COLLEGE

 Played in 48 games during his career at UCLA. Ran for 1,780 yards on 341 carries, averaging 5.2 yards per carry and scoring 19 touchdowns. Also added 17 catches for 66 yards.

- » Born Derrick Lamont Coleman, Jr. on October 18, 1990 in West Los Angeles, CA. Hobbies include all sports, but especially golf and lifting weights.
- Three-year varsity starter at running back and linebacker at Troy HS in Fullerton, CA. Named team MVP and first-team all-league as a senior.

			COLL	man's	CARE	ER STI	ALIST	es				
			R	USHIN	G			RE	CEIVI	NG		
YEAR	GP/GS	ATT	YDS	AVG	LG	TD	REC	YDS	AVG	LG	TD	
2013 SEA	12/3	2	3	1.5	4	0	8	62	7.8	12	1	
2014 SEA	5/1	0	0	0.0	0	0	2	29	14.5	15t	1	
2015 SEA	14/3	8	32	4.0	19	0	1	0	0.0	0	0	
TOTALS	31/7	10	35	3.5	19	0	11	91	8.3	15t	2	



Selected by the Falcons in the third round (72nd overall) of the 2015 NFL Draft.

2017 (FALCONS)

Dogged 14 carries for 58 yards, while adding six catches for 45 yards and one touchdown this season. Caught a 3-yard touchdown pass from QB Matt Ryan in a Week 2 win over Green Bay.

2016 (FALCONS)

- Dogged 118 carries for 520 yards with eight touchdowns, while adding 31 catches for 421 yards and three scores in 13 games this season. Finished second on the team with 12 total touchdowns.
- » Joined Devonta Freeman to become the first Falcons RB duo to post 10 total touchdowns each in a single season.
- » Caught a six-yard touchdown pass from Matt Ryan in Super Bowl LI against New England.
- > Caught five passes for 95 yards (19.0 yards per catch) while adding 22 yards on eight carries against Tampa Bay (9/11). One of 10 running backs in franchise history to record 95 receiving yards in a single game.
- » Rushed for three touchdowns in a Monday Night Football win at New Olreans (9/26). Carried the ball 12 times for 42 yards while adding three catches for 47 yards. Became the seventh player in franchise history to rush for three touchdowns in a single game.
- » Recorded three games with 100+ scrimmage yards.

CAREER

> Has played in 27 games with three starts in three seasons. Has logged 219 carries for 970 yards (4.4 yards per carry) with nine touchdowns. Has added 39 receptions for 480 yards and four touchdowns.

	201	7 GA	ME-	BY-G	A N	IE S	STA	TIST	ICS		
			RUS	6 H I N (G			RE	CEIV	/ I N (à
DATE	OPP	RUSH	YDS	AVG	LG	TD	REC	YDS	AVG	LG	TD
9/10	@CH	I 8	16	2.0	7	0	4	42	10.5	20	0
9/17	GB	6	42	7.0	35	0	2	3	1.5	3t	1
9/24	@DE	Γ-	-		-	-	-	-		-	-
10/1	BUF	-	-		-	-	-	-		-	-
10/15	MIA	-	-		-	-	-	-		-	-
10/22	@NE	-	-		-	-	-	-		-	-
10/29	@NY	J -	-		-	-	-	-		-	-
11/5	@CA	R -	-		-	-	-	-		-	-
11/12	DAL	-	-		-	-	-	-		-	-
11/20	@SE/	- /	-		-	-	-	-		-	-
11/26	ТΒ	-	-		-	-	-	-		-	-
12/3	MIN	-	-		-	-	-	-		-	-
12/7	NO	-	-		-	-	-	-		-	-
12/18	@TB	-	-		-	-	-	-		-	-
12/24	@NO	-	-		-	-	-	-		-	-
12/31	CAR	-	-		-	-	-	-		-	-
TOTALS		14	58	4.1	35	0	6	45	12.3	20	1
CAREER		219	970	4.4	55t	9	39	480	12.3	49	4

- Played in 12 games with three starts during his rookie season. Logged 87 carries for 392 yards with one touchdown. Also added two catches for 14 yards as a receiver out of the backfield.
- Totaled 80 yards on 20 carries against Philadelphia (9/14). His 80 rushing yards were the most by a Falcons rookie since RB Jerious Norwood ran for 107 yards against the Washington Redskins.
- Scored his first career touchdown, punching in a 1-yard run, at New York (9/20). Recorded 32 yards on nine carries before leaving the game with a rib injury.
- Had a career day against Minnesota (11/29), rushing for 110 yards on 18 carries while averaging 6.1 yards per carry. Recorded his first career 100-yard game giving Atlanta a 100-yard rusher in five games this season.

COLLEGE

Played in 33 games for the Hoosiers and logged 3,219 yards on 452 carries. He averaged 7.1 yards per carry and 97.5 yards per game, while tallying 28 touchdowns.

- In 2014, he became the 18th player in FBS history to reach 2,000 rushing yards in a single season. He recorded 2,036 yards, and averaged 169.7 rushing yards per game, finishing the season with 11 100-yard rushing games.
- >> His specatacular 2014 season allowed him to finish seventh in the Heisman Trophy voting, and he was a finalist for the Doak Walker Award. He also earned first team All-Big Ten honors and served as a team captain for the Hoosiers.
- He set a single game rushing record with 307 rushing yards on 32 carries against Rutgers in 2014.
- In 2013, he rushed for 958 yards on 131 carries and averaged 106.4 rushing yards per game with 12 touchdowns. He also tallied 1,275 allpurpose yards and earned honorable mention All-Big Ten honors, as well as Indiana's Corby Davis Memorial Award as the team's most outstanding running back.

During his freshman year in 2013, he was named to the freshman All-Big Ten team, and rushed for 225 yards on 51 carries and one touchdown. He led the Hoosiers in kick return yards with 566 on 24 returns. Also scored on a career-long 96-yard return touchdown.

- >> He attended Oak Forest High School and played running back, wide receiver and cornerback.
- He was named the Pepsi-Cola/Southtown Star as well as teh Suburban Conference and Daily Southtown Player of the Year.
- He was selected as a first team all-state choice after rushing for 949 yards on 83 carries with 13 touchdowns.



			COLL	man's	CAREL	R ST	atisti	CS						
			RUSHING RECEIVING											
YEAR	GP/GS	ATT	T YDS AVG LG TD REC YDS AVG LG TD											
2015 ATL	12/3	87	392	4.5	46	1	2	14	7.0	10	0			
2016 ATL	13/0	118	520	4.4	55t	8	31 421 13.6 49 3							
2017 ATL	2/0	14	58	4.1	35	0	6	45	7.5	20	1			
TOTALS	27/3	219	219 980 4.4 55t 9 39 480 12.3 49 4											

			COLE	man's	PLAYO	IFF SI	atist	ics					
			RUSHING RECEIVING										
YEAR	GP/GS	ATT	YDS	AVG	LG	TD	REC	YDS	AVG	LG	TD		
2016 ATL	3/0	29	115	4.0	15	1	7	63	9.0	14t	2		
TOTALS	3/0	29	115	4.0	15	1	7	63	9.0	14t	2		

	Coleman	'S BEST GAMES	
RUSHING ATT	RUSHING YDS	RUSH TOUCHDOWNS	RECEIVING YARDS
20 vs. PHI (9/14/15)	110 vs. MIN (11/29/15)	3@NO(9/26/16)	132 @ DEN (10/9/16)
18 vs. MIN (11/29/15)	90 @ CAR (12/24/16)	1, Six Times	95 vs. TB (9/11/16)
	80 vs. PHI (9/14/15)	Last @ CAR (12/24/16)	
RECEIVING TDS	SCRIM. YARDS		
1 Farm Time an			

1, Four Times
Last vs. GB (9/17/17)

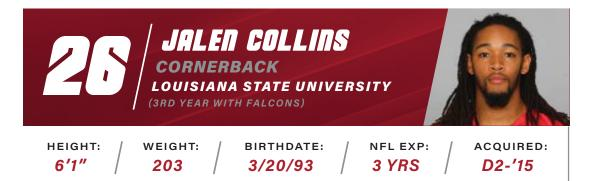
163 @ DEN (10/9/16) 135 @ CAR (12/24/16) 117 vs. TB (9/11/16)

	201			DV-	~ ^ /		~	T A3		100		
	201	0 0 4		BY-C			3					2
DATE	0.00	DUCU			-	TD		50				
DATE	OPP	RUSH	YDS	AVG	LG	TD	k	EC	YDS	AVG	LG	טו
9/11	ТΒ	8	22	2.8	7	0		5	95	19.0	47	0
9/18	@OA	K 12	46	3.8	13t	1		2	25	12.5	24	0
9/26	@NO	12	42	3.5	9	3		3	47	15.7	34	0
10/2	CAR	8	19	2.4	7	0		3	14	4.7	11	0
10/9	@DE	N 6	31	5.2	16	0		4	132	33.0	49	1
10/16	@SE/	A 5	10	2.0	4	0		1	7	7.0	7	0
10/23	SD	8	64	8.0	30t	1		1	10	10.0	10	0
10/30	GB			NAC	TIVE							
11/3	@TB		- I	NAC	TIVE							
11/13	@PH			NAC	TIVE							
11/27	ARI	8	9	1.1	7	1		2	4	2.0	2	0
12/4	KC	12	49	4.1	9	0		0	0	0.0	0	0
12/11	@LA	8	36	4.5	10	1		2	19	9.5	13	1
12/18	SF	14	58	4.1	29	0		2	8	8.0	8	0
12/24	@CA	R 9	90	10.0	55t	1		3	45	15.0	31	0
1/1	NO	8	44	5.5	25	0		3	15	5.0	7t	1
TOTALS		118	520	4.4	55t	8		31	421	13.9	49	3
CAREER		205	912	4.4	55t	9		33	435	13.2	49	3

			110	311114	u			n L	CLIV	114.0	J
DATE	OPP	RUSH	YDS	AVG	LG	TD	REC	YDS	AVG	LG	TD
9/14	PHI	20	80	4.0	20	0	0	0	-	-	0
9/20@	NYG	9	32	3.6	11	1	0	0	-	-	0
9/27@	DAL				NA	CTIV	∕E				
10/4	HOU				NA	CTI	∕E				
10/11	WAS	2	3	1.5	2	0	0	0	-	-	0
10/15@	NO	4	40	10.0	18	0	0	0	-	-	0
10/25@	TEN	3	14	4.7	10	0	0	0	-	-	
11/1	ТΒ	3	11	3.7	7	0	1	10	10	10	0
11/8 @	SF	1	3	3.0	3	0	0	0	-	-	0
11/22	IND	17	48	2.8	10	0	0	0	-	-	0
11/29	MIN	18	110	6.1	46	0	0	0	-	-	
12/6 @	ТΒ	3	13	4.3	10	0	1	4	4	4	0
12/13@	CAR	3	15	5.0	11	0	0	0	-	-	0
12/20@	JAX	4	23	5.8	9	0	0	0	-	-	0
12/27	CAR				NA						
1/3	NO				NA	CTI	/E				
TOTALS		87	392	4.5	46	1	2	14	7.0	10	0
CAREER		87	392	4.5	46	1	2	14	7.0	10	0

2015 GAME-BY-GAME STATISTICS RUSHING RECEIVING

	2	016 P	OST	SEAS	501	v s	TAT	ISTI	cs			
			RUSHING RECEIVING									
DATE	OPP	P RUSH YDS AVG LG TD REC YDS AVG LG TD										
1/14	SEA	11	57	5.2	15	0	3	22	7.3	14t	1	
1/22	GB	11	29	2.6	10	1	3	35	11.7	17	0	
2/5	NE	7	29	4.1	9	0	1	6	6.0	6t	1	
TOTALS	29 115 4.0 15 1 7 63 9.0 17 2											



Selected by the Falcons in the second round (42nd overall) of the 2015 NFL Draft.

2016 (FALCONS)

- Played in eight games with six starts, posting 28 tackles (25 solo), two tackles for loss, two interceptions, and 10 passes defensed.
- Saw his most extensive action against Arizona (11/28). Led the team with six total tackles, one tackle for loss and three passes defensed.
- » Recored his first career interception at Carolina (12/24). Picked off QB Cam Newton inside the final two minutes of the first half.
- » Notched his second interception in as many weeks, picking off Drew Brees in the regular season finale against New Orleans (1/1). Added five tackles and three passes defensed in the win.

CAREER

- In two seasons, has seen action in 24 games with eight starts while totaling 40 tackles (three solo), two interceptions, two tackles for loss and 10 passes defensed.
- » Played in all 16 games with two starts in 2015, posting 12 tackles and five special teams tackles.
- » Made his NFL debut, posting two tackles against Philadelphia (9/14).
- » Made his first career start at Tennessee (10/25).

COLLEGE

- Played in 39 games, with 10 starts, in three years for the LSU Tigers. Finished his career with 90 total tackles (58 solo), 17 passes defensed and three interceptions.
- During his final year at LSU in 2014, he played all 13 games, with seven starts. He tallied 38 total tackles (28 solo), nine passes defensed and one interception.
- In 2013, he played in all 13 games with two starts.He finished the season with 22 tackles (15 solo) and two passes defensed during his redshirt-sophomore year.
- During his redshirt-freshman year, he received freshman All-SEC honors by appearing in all 13 games with only one start, and finishing his season with 30 total tackles (15 solo), six passes defensed and two interceptions.

- He was a blue chip defensive back out of Olive Branch High School in Mississippi, and was rated a 4-star prospect by rivals.com and a 3-star by espn.com.
- He was named to the Mississippi 6A first team all-state by the Mississippi Association of Coaches. Also named to the first team all-state by the Clarion Ledger.
- » He recroded 45 total tackles, three interceptions and two blocked field goals during his senior season in high school.
- » His parents are Valencia Collins and Jon Wallace. Has three siblings and majored in sports administration at LSU.

					COL	LINS	' CAR	EER	STAT	IST.	CS		فترز				
YEAR		GP/GS	тк	so	AST	SK	YDS	INT	YDS	LG	TD	PD	FF	FR	YDS	TD	
2015	ATL	16/2	12	12	0	0.0	0.0	0	0	0	0	0	0	0	0	0	
2016	ATL	8/6	28	25	3	0.0	0.0	2	37	37	0	10	0	0	0	0	
ΤΟΤΑ	L	24/8	40	37	3	0.0	0.0	2	37	37	0	10	0	0	0	0	

				E	OLLII	ns' p	ostsi	ası	on st		STIC	\$	فتعتر				
YEAR		GP/GS	ТК	SO	AST	SK	YDS	INT	YDS	LG	TD	PD	FF	FR	YDS	TD	
2016	ATL	3/3	18	16	2	0.0	0.0	0	0	0	0	2	1	1	0	0	
ΤΟΤΑ	L	3/3	18	16	2	0.0	0.0	0	0	0	0	2	1	1	0	0	





- » Originally selected by the Oakland Raiders in the fifth round (158th overall) of the 2012 NFL Draft.
- Signed by the Dallas Cowboys on September 2, 2014.
- » Signed by the Atlanta Falcons as a free agent on March 9, 2017.

2017 (FALCONS)

Made his Falcons debut in the season opening win at Chicago. Has recorded two tackles and three quaterback hits in two games.

2016 (COWBOYS)

Made a career-high 10 starts, mostly at left defensive end, posting 27 tackles, 3.5 sacks, and 12 quarterback pressures.

CAREER

In six seasons, has played in 58 games with 11 starts while totaling 68 tackles (40 solo), 9.5 sacks, 14 tackles for loss, and one forced fumble.

COLLEGE

Played four years at Penn State. As a senior, played and started all 13 games and totaled 42 stops with 7.5 tackles for loss. Added 6.5 sacks, six passes defensed and two fumble recoveries.

	2017	G/	ME	-BY-(AME	STA	TIST	rics		
DATE	OPP	тк	so	SK	YDS	INT	YDS	FF	FR	PD
9/10	@CHI	0	0	0.0	0.0	0	0	0	0	0
9/17	GB	2	1	0.0	0.0	0	0	0	0	0
9/24	@DET	-	-			-	-	-	-	-
10/1	BUF	-	-			-	-	-	-	-
10/15	MIA	-	-			-	-	-	-	-
10/22	@NE	-	-			-	-	-	-	-
10/29	@NYJ	-	-			-	-	-	-	-
11/5	@CAR	-	-			-	-	-	-	-
11/12	DAL	-	-			-	-	-	-	-
11/20	@SEA	-	-			-	-	-	-	-
11/26	ТΒ	-	-			-	-	-	-	-
12/3	MIN	-	-			-	-	-	-	-
12/7	NO	-	-			-	-	-	-	-
12/18	@TB	-	-			-	-	-	-	-
12/24	@NO	-	-			-	-	-	-	-
12/31	CAR	-	-			-	-	-	-	-
TOTALS		2	1	0.0	0.0	0	0	0	0	0
CAREER		70	41	9.5	53.5	0	0	1	0	0

- » Attended St. Augustine High School in Longport, N.J. Played football, basketball, and soccer...
- » Born in London, England and moved to the United States while in high school before his junior year (2005), his first year of football.

				CRAW	FORL	i's cr	REE	r sti	9118	TIC	5	22				
YEAR	GP/GS	тк	so	AST	SK	YDS	INT	YDS	LG	TD	PD	FF	FR	YDS	TD	
2012 OAK	4/0	3	2	1	0.0	0.0	0	0	0	0	0	0	0	0	0	
2013 OAK	15/0	11	5	6	0.0	0.0	0	0	0	0	0	0	0	0	0	
2014 DAL	6/0	8	6	2	2.0	10.0	0	0	0	0	0	1	0	0	0	
2015 DAL	16/1	21	14	7	4.0	29.0	0	0	0	0	0	0	0	0	0	
2016 DAL	16/10	25	13	12	3.5	14.5	0	0	0	0	0	0	0	0	0	
2017 ATL	2/0	2	1	1	0.0	0.0	0	0	0	0	0	0	0	0	0	
TOTAL	60/11	70	41	29	9.5	53.5	0	0	0	0	0	1	0	0	0	



Selected by the Falcons in the fourth round (103rd overall) in the 2014 NFL Draft.

2017 (FALCONS)

- Has run for 121 yards on 31 carries with three touchdowns while adding four catches for 18 yards in two games this season.
- Recoreded the eighth multi-touchdown game of his career, rushing for two scores, in a Week
 win over Green Bay. Has six career games with two-plus rushing touchdowns.

2016 (FALCONS)

- Earned his second career Pro Bowl selection in 2016. Ran for 1,079 yards on 227 carries while scoring 11 rushing touchdowns. Also added 54 catches for 462 yards and two scores. Has totaled 100+ scrimmage yards in seven games this season.
- » Totaled 125 total yards on 18 touches in his playoff debut against Seattle in the Divisional Round. Scored his first playoff touchdown on a one-yard run.
- Totaled 121 yards from scrimmage, including a game-high 75 yards on the ground, in Super Bowl LI against New England.
- Paced the Falcons to a 45-32 win on Monday Night Football with 207 total yards on 19 touches, including a 13-yard touchdown reception from QB Matt Ryan, at New Orleans (9/26). Ran for 152 yards on 14 carries (10.9 yards per carry) while adding 55 yards on five receptions.
- Is the first Falcons running back since Michael Turner (2010-11) to post back-to-back seasons with 1000 scrimmage yards.
- > Is the only player in the NFL to rush for three touchdowns in a game multiple times (3) over the last two seasons.

	20	17 GA	ME-	BY-G	i A N	IE S	TA	rist	ICS		
			RUS	6 H I N (G			RE	CEIV	/ I N G	à
DATE	OPP	RUSH	YDS	AVG	LG	TD I	REC	YDS	AVG	LG	TD
9/10 @	CHI	12	37	3.1	6	1	2	2	1.0	2	0
9/17	GB	19	84	4.4	17	2	2	16	8.0	10	0
9/24@	DET	-	-		-	-	-	-		-	-
10/1	BUF	-	-		-	-	-	-		-	-
10/15	MIA	-	-		-	-	-	-		-	-
10/22@	NE	-	-		-	-	-	-		-	-
10/29@	NYJ	-	-		-	-	-	-		-	-
11/5 @	CAR	-	-		-	-	-	-		-	-
11/12	DAL	-	-		-	-	-	-		-	-
11/20@	SEA	-	-		-	-	-	-		-	-
11/26	ТΒ	-	-		-	-	-	-		-	-
12/3	MIN	-	-		-	-	-	-		-	-
12/7	NO	-	-		-	-	-	-		-	-
12/18@	ТΒ	-	-		-	-	-	-		-	-
12/24@	NO	-	-		-	-	-	-		-	-
12/31	CAR	-	-		-	-	-	-		-	-
TOTALS		31	121	3.9	17	3	4	18	4.5	10	0
CAREER		588 2	2,504	4.3	75t	26	161	1,283	8.0	44	6

Is the sixth Falcon and first since Michael Turner (2010-11) to rush for more than 1,000 yards in back to back seasons.

CAREER

- A two-time Pro Bowl selection. Has rushed for 2,504 yards and 26 touchdowns on 588 carries while adding 1,283 yards and six touchdowns on 161 catches in four seasons.
- Earned his first Pro Bowl selection after rushing for 1,056 yards with 11 touchdowns while adding 578 yards on 73 catches and three scores. Ranked fifth in the NFL with 1,634 total yards and tied for the League lead with 14 overall touchdowns.
- Became the first player since the 1970 AFL-NFL merger to rush for three touchdowns in each of his first two starts.
- » Was the first player in the Super Bowl era to record seven rushing touchdowns in his first three starts.
- Became the first Falcon RB since Michael Turner (2009) to record three straight 100-yard games (Weeks 5-7) in 2015.

Played in all 16 games and had 248 yards off of 65 carries and one touchdown as a rookie in 2014. Also had 30 catches for 225 yards and one touchdown.

COLLEGE

- » Became the first Florida State running back since Warrick Dunn to rush for over 1,000 yards when he logged 1,016 yards on 173 carries in 2013. He is the sixth player in Seminole history to accomplish that feat.
- » Led the team in rushing during both his freshman and junior campaigns, becoming the 15th player since 1947 to pace the offense in multiple seasons.
- > His 30 rushing touchdowns are tied for third in school history while his 2,255 career rushing yards are tied with former Falcons RB Antone Smith for the eighth most in school history.
- » Appeared in 39 games during three seasons at Florida State, starting 26 contests, including his final 19 appearances.
- Compiled 2,730 all-purpose yards, adding 475 yards on 47 receptions to his 404 carries and 2,255 career rushing yards, and averaged 70 yards per game.
- In 2013, earned All-Atlantic Coast Conference first-team honors from the league's coaches and media after leading the team in rushing for the second time in his career. averaged 5.9 yards per carry and ran for 14 touchdowns while his 1,016 yards were the seventh-highest single season total in school history.
- » Rushed 11 times for 73 yards, including a late second quarter touchdown in Florida State's 34-31 victory over Auburn in the BCS National Championship Game.

- As a sophomore in 2012, he ranked second on the team with 660 yards on 111 carries, averaging 5.9 yards per carry, and scoring eight touchdowns.
- Earned third-team Freshman All-America honors from the NFL Draft Report after leading the Seminoles with 579 yards on 120 carries, the fifth-highest yardage total by a true freshman in school history. Averaged 4.8 yards per carry and scored eight touchdowns while starting seven games.

- » Attended Miami (Fla.) Central High School, where he was a consensus four-star recruit. He led Miami Central to a Class 6A state championship as a senior in 2010 after posting 2,208 yards and 26 touchdowns.
- » Rivals.com regarded him as the 10th-best running back in the nation, placing him 22nd on their Florida Top 100 and 108th on the Rivals250 lists while Scout.com considered him to be the ninth-best running back in high school.
- » Was named the MVP of the state title game after gaining 308 yards on 36 carries - falling just 20 yards shy of a state championship game record.
- He recorded 663 rushing yards and six touchdowns in the final two games of the state playoffs, receiving first-team All-Dade recognition from The Miami Herald and was a member of the Times-Union's Florida Super 75 squad.

			FREE	man's	CAREE	R STI	atisti	CS	1			
			R	USHIN	G			RE	CEIVI	NG		
YEAR	GP/GS	ATT	YDS	AVG	LG	TD	REC	YDS	AVG	LG	TD	
2014 ATL	16/0	65	248	3.8	31t	1	30	225	7.5	36	1	
2015 ATL	15/13	265	1,056	4.0	39	11	73	578	7.9	44	3	
2016 ATL	16/16	227	1,079	4.8	75t	11	54	462	8.6	35	2	
2017 ATL	2/2	31	121	4.3	17	3	4	18	4.5	10	0	
TOTALS	49/31	588	2,504	4.3	75t	26	161	1,283	8.0	44	6	

			FREE	man's .	PLAYO	FF SI	atist	ics				
		RUSHING RECEIVING										
YEAR	GP/GS	ATT	YDS	AVG	LG	TD	REC	YDS	AVG	LG	TD	
2016 ATL	3/3	39	162	4.2	37	2	10	168	16.8	53	1	
TOTALS	3/3	39	162	4.2	37	2	10	168	16.8	53	1	

	FREEMAN	'S BEST GAMES	
RUSHING ATT	RUSHING YDS	RECEPTIONS	RECEIVING YARDS
30 @ DAL (9/27/15)	153 vs. WAS (10/11/15)	10 @ TB (12/6/15)	81, Two Times
27 vs. WAS (10/11/15)	152 @ NO (9/26/16)	8, Three Times	vs. NO (1/1/17)
25, Three Times	141 @ DAL (9/27/15)	Last @ Car (12/24/16)	67 @ SF (11/8/15)
Last vs. NO (1/3/16)	139 vs. SF (12/18/16)		
RUSHING TDS	RECEIVING TDS	SCRIM. YARDS	
3, Three Times	1, Six Times	207 @ NO (9/26/16)	
Last vs. SF (12/18/16)	Last vs. GB (10/30/16)	197 vs. WAS (10/11/15)	
2, Three Times		193 @ DAL (9/27/15)	
Last vs. GB (9/17/17)		177 vs. NO (1/1/17)	

	201	6 G.A	ME-	BY-(ЗАЛ	IE S	STA	TIST	ICS		
			RUS	SHIN	G			RE	ECEI\	/IN (G
DATE	OPP	RUSH	YDS	AVG	LG	TD	REC	YDS	AVG	LG	TD
9/11	ТΒ	11	20	1.8	10	0	4	20	5.0	11	0
9/18	@0A	K 17	93	5.5	18	0	0	0	0.0	0	0
9/26	@NO	14	152	10.9	48	0	5	55	11.1	34	1
10/2	CAR	13	57	4.4	19	1	2	7	3.5	6	0
10/9	@DE	N 23	88	3.8	15	1	3	35	11.7	14	0
10/16	@SE/	A 12	40	3.3	18	0	3	10	3.3	11	0
10/23	SD	15	58	3.9	15	0	5	42	8.4	15	0
10/30	GB	11	35	3.2	17	1	4	23	5.8	9	1
11/3	@TB	17	77	4.5	20	0	2	28	14.0	27	0
11/13	@PH	12	49	4.1	17	0	3	32	10.7	15	0
11/27	ARI	16	60	3.8	16	2	2	17	8.5	12	0
12/4	KC	15	56	3.7	14	2	4	49	12.3	16	0
12/11	@LA	6	6	1.0	6	0	2	12	6.0	9	0
12/18	SF	20	139	7.0	34t	3	2	16	8.0	8	0
12/24	CAR	13	53	4.1	13	0	8	35	4.4	9	0
1/1	NO	12	96	8.0	75t	1	5	81	16.2	35	0
TOTALS		227	1079	4.8	75t	11	54	462	8.6	35	2
CAREER		557	2383	4.3	75t	23	157	1265	8.1	44	6

	2	016 P	OST	SEAS	soi	V S	TAT	ISTI	cs		
			RUS	SHIN	G			RE	CEI\	/1N	G
DATE	OPP	RUSH	YDS	AVG	LG	TD	REC	YDS	AVG	LG	TD
1/14	SEA	14	45	3.2	13	1	4	80	20.0	53	0
1/22	GB	14	42	3.0	14	0	4	42	10.5	19	1
2/5	NE	11	75	6.8	37	1	2	46	23.0	39	0
TOTALS		39	162	4.2	37	2	10	168	16.8	53	1

	201	14 G.	AME	BY-C	ЭАЛ	1E :	S	ΤΑ	tist	ICS		
			RU	SHIN	G				RE	ECEI \	/ I N (à
DATE	OPP	RUSH	I YDS	AVG	LG	TD	R	EC	YDS	AVG	LG	TD
9/7	NO	2	2 15	7.5	10	0		2	18	9	13	0
9/14@	CIN	C) ()	0	0	0		2	22	11	18	0
9/18	ТΒ	1	1 12	1.1	6	0		1	7	7	7	0
09/28	@MI	N 2	2 8	4	5	0		2	12	6	6	0
10/5@	NYG	4	38	9.5	24	0		5	44	8.8	19	0
10/12	CHI	2	2 5	2.5	3	0		2	26	13	14	0
10/19@	BAL	2	20	10.0	18	0	T	5	17	3.4	9	0
10/26	DET	3	5	1.7	2	0		1	7	7	7	1
11/9 @	ТΒ	3	3 16	5.3	9	0		1	-2	-2.0	-2	0
11/16@	CAR	6	28	4.7	15	0		0	0	0	0	0
11/23	CLE	5	57	1.4	6	0	T	0	0	0	0	0
11/30	ARI	8	3 26	3.3	19	0		1	4	4.0	4	0
12/8 @	GB	2	2 -2	-1.0	0	0	T	2	10	5.0	6	0
12/14	PIT	4	21	5.3	10	0		1	9	9.0	9	0
12/21@	NO	5	36	7.2	31	1		3	48	16.0	36	0
12/28	CAR	6	5 13	2.2	5	0		2	3	1.5	2	0
TOTALS		65	5 248	3.8	24	1		30	225	7.5	36	1
CAREER		65	5 248	3.8	24	1		30	225	7.5	36	1

_	20	5 G/		BY-C		1E :	STA		ICS		-
DATE	OPP	RUSH	YDS	AVG	_	TD	REC	YDS	AVG	_	TD
9/14	PHI	10	18	1.8	9	0	3	29	9.7	12	0
9/20@	NYG	12	25	2.1	7	1	4	34	8.5	11	0
9/27 @		30	141	4.7	17	3	5	52	10.4	35	0
10/4	HOU	14	68	4.9	23t	3	5	81	16.2	44	0
10/11	WAS	27	153	5.7	18	1	7	44	6.3	9	0
10/15@	NO	13	100	7.7	25t	1	8	56	7.0	13t	1
10/25@	TEN	25	116	4.6	19	0	2	14	7.0	8	0
11/1	ТΒ	21	88	4.2	20	0	6	43	7.2	13	0
11/8 @	SF	12	12	1.0	7	0	8	67	8.4	17t	1
11/22	IND	3	43	14.3	39	0	0	0	0.0	0	0
11/29	MIN			l	NA	CTI	VE				
12/6 @	ТΒ	14	47	3.4	14	0	10	56	5.6	13	0
12/13@	CAR	12	40	3.3	22	0	3	22	7.3	12	0
12/20@	JAX	25	56	2.2	21	1	7	45	6.4	13	0
12/27	CAR	22	73	3.3	14	1	3	17	5.7	12	0
1/3	NO	25	76	3.0	10	0	2	18	9.0	14	1
TOTALS		265	1,056	4.0	39	11	73	578	7.9	44	3
CAREER		330	1,304	4.0	39	12	103	803	7.8	44	4



- Originally signed by the Cleveland Browns as a college free agent in 2014 after participating in the team's rookie minicamp on a tryout basis.
- » Claimed off of waivers by the Atlanta Falcons on September 4, 2016.

2017 (FALCONS)

> Has caught five passes for 50 yards while adding one carry for seven yards in two games this season.

2016 (FALCONS)

- Played in 13 games with three starts, catching 35 passes for 579 yards with six touchdowns and is averaging 16.5 yards per reception. Added three rushes for 51 yards and one touchdown. Caught four touchdowns of 35+ yards.
- Ranked as the top screen receiver by Pro Football Focus. According to PFF, he caught all 12 targets for 144 yards and was the only player in the NFL to score multiple touchdowns on screen passes.
- Caught a 47-yard touchdown pass from Matt Ryan against Green Bay (10/30). Finished the game with three receptions for 68 yards.
- Caught five passes for 52 yards at Tampa Bay (11/3). Rushed twice for 24 yards, including a nine-yard touchdown - his first career rushing score.
- Scored his third touchdown of the season on a 76-yard pass from QB Matt Ryan, the longest reception of his career, at Philadelphia (11/13).

CAREER

>> Has played in 44 games with 11 starts while totaling 104 receptions for 1,491 yards (14.3 yards per catch) with seven touchdowns. Has added nine rushes for 68 yards (7.6 yards per carry) with one touchdown.

	201	17 GA	ME-	BY-G	AN	IE S	TAT	IST	CS		
			REC	EIVIN	IG			RU	JSHI	NG	
DATE	OPP	REC	YDS	AVG	LG	TD	RUSI	H YDS	AVG	LG	TD
9/10@	CHI	3	36	12.0	18	0	0	0	0.0	0	0
9/17	GB	2	14	7.0	12	0	1	7	7.0	7	0
9/24@	DET	-	-		-	-	-	-		-	-
10/1	BUF	-	-		-	-	-	-		-	-
10/15	MIA	-	-		-	-	-	-		-	-
10/22@	NE	-	-		-	-	-	-		-	-
10/29@	NYJ	-	-		-	-	-	-		-	-
11/5 @	CAR	-	-		-	-	-	-		-	-
11/12	DAL	-	-		-	-	-	-		-	-
11/20@	SEA	-	-		-	-	-	-		-	-
11/26	ТΒ	-	-		-	-	-	-		-	-
12/3	MIN	-	-		-	-	-	-		-	-
12/7	NO	-	-		-	-	-	-		-	-
12/18@	ТΒ	-	-		-	-	-	-		-	-
12/24@	NO	-	-		-	-	-	-		-	-
12/31	CAR	-	-		-	-	-	-		-	-
TOTALS		5	50	10.0	18	0	1	7	7.0	7	0
CAREER		104	1,491	14.3	76t	7	9	68	7.6	27	1

- » A big-play threat, has caught 24 passes of 20 yards or longer, including eight passes over 40 yards.
- Played in 13 games with four starts and collected 28 receptions for 241 yards with the Browns in 2015.
- » Averaged 17.3 yards per catch, which led the AFC and was third in the NFL in 2014 while playing in all 16 games for the Browns. Finished second on the club with 621 receiving yards, while adding 36 receptions. Was one of six rookies with at least four 40-yard receptions. One of five college free agents who earned a spot on the Browns' opening day roster.

COLLEGE

- » Appeared in 45 games at Abilene Christian where he collected 215 receptions for 3,028 yards and 27 TDs. Amassed 262 rushing yards and two TDs on 28 carries while also adding 33 punt returns for 577 yards and three TDs at ACU.
- Set career highs as a senior with 73 receptions for 1,061 yards and 10 TDs. Added 209 yards on 12 punt returns.

- Threw a 50-yard TD pass in his senior year on his only career pass attempt.
- » Finished his junior season with 52 receptions for 684 yards and seven TDs. Also registered 64 receptions for 988 yards and 10 touchdowns as a sophomore.
- Returned 12 punts for 136 yards and one TD after playing in all 12 games as a freshman. Finished the season with 26 catches for 295 yards. Also totaled 100 punt-return yards and one TD on four attempts.

- » Given name Taylor James Gabriel...Born in Dallas, Texas
- Attended John Horn High School in Mesquite, Texas, where he earned all-state honors and was named district MVP as a senior. Also played basketball and ran track.
- Lists classical and jazz as his favorite types of music. Enjoys reading books, including his favorite Heaven is for Real.

			GAB	RIEL'S	CAREE	r sta	TISTIC	\$				
			RE	CEIVIN	١G			RU	JSHIN	G		
YEAR	GP/GS	REC						YDS	AVG	LG	TD	
2014 CLE	16/2	36	621	17.3	70	1	4	10	2.5	8	0	
2015 CLE	13/4	28	241	8.6	56	0	0	0	0.0	0	0	
2016 ATL	12/3	32	564	17.6	76t	6	4	51	12.8	27	1	
2017 ATL	2/2	5	50	10.0	18	0	1	7	7.0	7	0	
TOTALS	44/11	104	1,491	14.3	76t	7	9	68	7.6	27	1	

	GABRIEL'S PLAYOFF STATISTICS												
			RE	CEIVIN	IG			RU	JSHIN	G			
YEAR	GP/GS	REC	YDS	AVG	LG	TD	ATT	YDS	AVG	LG	TD		
2016 ATL	3/0	9	171	19.0	37	0	1	0	0.0	0	0		
TOTALS	3/0	9	171	19.0	37	0	1	0	0.0	0	0		

	201	6 0	āΑ	ME-	BY-	ĜАЛ	IE S	TAT	IST	CS		
				REC	EIVII	١G			RU	JSHII	١G	
DATE	OPP	RE	C	YDS	AVG	LG	TD	RUSI	H YDS	AVG	LG	TD
9/11	ТΒ		0	0	0.0	0	0	0	0	0.0	0	0
9/18 @	OAK		2	19	16.5	19	0	0	0	0.0	0	0
9/26@	NO		2	33	16.3	19	0	0	0	0.0	0	0
10/2	CAR		3	49	16.3	19	0	0	0	0.0	0	0
10/9@	DEN		0	0	0.0	0	0	0	0	0.0	0	0
10/16@	SEA		1	6	6.0	6	0	0	0	0.0	0	0
10/23	SD		0	0	0.0	0	0	0	0	0.0	0	0
10/30	GB		3	68	22.7	47t	1	0	0	0.0	0	0
11/3 @	ΤB		5	52	10.4	26	0	0	0	0.0	0	0
11/13@	PHI		1	76	76.0	76t	1	0	0	0.0	0	0
11/27	ARI		4	75	18.8	35t	2	0	0	0.0	0	0
12/4	KC		5	44	8.8	14	0	0	0	0.0	0	0
12/11	@LA		3	82	27.3	64t	0	0	0	0.0	0	0
12/18	SF		3	60	20.0	31	1	0	0	0.0	0	0
12/24	@CA	R	3	15	5.0	7	0	0	0	0.0	0	0
1/1	NO		0	0	0.0	0	0	0	0	0.0	0	0
TOTALS		3	35	579	16.5	76t	6	0	0	0.0	0	0
CAREER		9	99	1,441	14.6	76t	7	0	0	0.0	0	0

	2016 POSTSEASON STATISTICS														
			REC	EIVIN	IG	RUSHING									
DATE	OPP	REC	YDS	AVG	LG	TD	RUSH	YDS	AVG	LG	TD				
1/14	SEA	4	71	17.8	37	0	0	0	0.0	0	0				
1/22	GB	2	24	12.0	16	0	1	0	0.0	0	0				
2/5	NE	3	76	25.3	35	0	0	0	0.0	0	0				
TOTALS		9	9 171 19.0 37 0 1							0	0				



- Originally signed by the Denver Broncos as a college free agent in 2010.
- » Signed by the Falcons on September 9, 2015.
- » Promoted to the 53-man roster from the practice squad on December 15, 2015.

2017 (FALCONS)

» Saw action on special teams in each of Atlanta's first two games.

2016 (FALCONS)

- Saw action in 16 games on the offensive line and special teams. Has also been deployed as a defensive tackle, recording three tackles.
- Sacked Russell Wilson in the end zone for a safety in Atlanta's 36-20 Divisional Playoff win over Seattle.

CAREER

- » Has played in 26 games over three NFL seasons.
- Served as a member of the Falcons practice squad for the first 14 weeks of the season before being signed to the active roster for the final three games in 2015.
- In 2014, he saw action in eight games with Denver.
- In 2010, the Broncos placed him on the reserve/ military list to serve his two-year military commitment. Garland returned in 2012, and spent two years on the Broncos practice squad.

COLLEGE

Played in in 39 career games, starting 34, on the defensive line for the Air Force Falcons from 2006 to 2009. Totaled 115 tackles, 11.5 sacks, three forced fumbles and two blocked kicks.

- Started every game at nose guard during his junior season. Posted 39 total tackles, including 15 unassisted. Ranked fourth on the team with 7.5 tackles for loss and had four sacks.
- Played in all 13 games, starting the last eight, as a sophomore. Tallied 31 tackles (13 solo) with three sacks, and three tackles for loss.
- » Played in four games as a freshman, posting two tackles, and one tackle for loss.

- » Lettered four years in football and one in basketball...first-team all-state as a senior in football...was also an all-conference and all-district selection...all-conference as a junior...was a Wendy's Heisman nominee...member of the National Honor Society.
- » Member of Cadet Squadron 27...son of John Hildebrand and Syndee Garland...siblings include Jessica, Josh and Brandon...also recruited by New Mexico...majoring in systems engineering management...completed Global Engagement and Soaring in the summer of 2007...also completed Operation Air Force at McConnell AFB, Kan., that summer.
- Went to Lackland AFB in the summer of 2008 on Operation Air Force...also worked the Basic Cadet Training command center this past summer...completed the powered flight program last summer...was also part of the cadet leadership team for Basic Cadet Training at the Air Force Prep School...is an element leader in his squadron.



- » Originally signed by the Pittsburgh Steelers as a college free agent following the 2014 NFL Draft.
- » Signed to the Atlanta Falcons practice squad on November 3, 2015.
- » Signed a reserve/future free agent by the Atlanta Falcons on January 5, 2016.

2017 (FALCONS)

» Has seen action in each of Atlanta's first two games, tallying one special teams tackle.

2016 (FALCONS)

- » Played in 14 games with one start, seeing action on defense and special teams. His 10 special teams tackles rank second on the team.
- » Made his first career start against San Francisco (12/18), posting one tackle.

CAREER

- In four seasons, has played in 16 games with one start while totaling seven tackles and two passes defensed. Has also spent time as a member of the Falcons and Steelers practice squads.
- » Spent part of the 2015 season as a member of the Falcons practice squad.
- » Spent the 2014 season as a member of the Steelers practice squad.

COLLEGE

Finished his college career at California University of Pennsylvania. Caught 11 passes for 126 yards with one touchdown in 11 games.

	2017	GA	1 <i>III</i> E	-BY-C	AME	SIA	1151	ics		
DATE	OPP	ТΚ	so	SK	YDS	INT	YDS	FF	FR	PD
9/10	@CHI	0	0	0.0	0.0	0	0	0	0	0
9/17	GB	0	0	0.0	0.0	0	0	0	0	0
9/24	@DET	-	-			-	-	-	-	-
10/1	BUF	-	-			-	-	-	-	-
10/15	MIA	-	-			-	-	-	-	-
10/22	@NE	-	-			-	-	-	-	-
10/29	@NYJ	-	-			-	-	-	-	-
11/5	@CAR	-	-			-	-	-	-	-
11/12	DAL	-	-			-	-	-	-	-
11/20	@SEA	-	-			-	-	-	-	-
11/26	ТΒ	-	-			-	-	-	-	-
12/3	MIN	-	-			-	-	-	-	-
12/7	NO	-	-			-	-	-	-	-
12/18	@TB	-	-			-	-	-	-	-
12/24	@NO	-	-			-	-	-	-	-
12/31	CAR	-	-			-	-	-	-	-
TOTALS		0	0	0.0	0.0	0	0	0	0	0
CAREER		7	6	0.0	0.0	0	0	0	0	2

2017 CAME-DV-CAME STATISTICS

- » Began his college career at Bethany College where he played basketball for two years before transferring to Fairmont State University.
- » Walked onto the football team at Fairmont State and caught 24 passes for 440 yards with four touchdowns. Led the team averaging 18.3 yards per catch.

PERSONAL

Attended The Linsly School in Wheeling, West Virginia and began playing football his senior year. He was a standout wide receiver for Linsly's football team. In addition to football, also competed in track and basketball.



Selected by the Falcons in the fourth round (107th overall) of the 2015 NFL Draft.

2017 (FALCONS)

» Has caught one pass for 19 yards in two games this season.

2016 (FALCONS)

- In 16 games, Hardy caught 21 passes for 203 yards with four touchdowns.
- Caught his first career touchdown pass at Oakland (9/18). Pulled down a tipped ball and landed in the end zone for an eight-yard score on his lone catch of the day. His score put the Falcons ahead 28-21 with 9:29 remaining in the game.
- » Notched his second consecutive games with a touchdown catch after breaking the plane for a four-yard score to close out the first half at New Orleans (9/26). Finished the game with two catches for 26 yards.
- Started at wide receiver and caught two passes for nine yards, including his third touchdown of the season on a three-yard pass from Matt Ryan at Los Angeles.
- Caught four passes for 43 yards, along with his fourth touchdown of the season, against New Orleans (1/1).

CAREER

- > Has played in 27 games with four starts in three seasons. Has caught 43 passes for 416 yards with four touchdowns.
- Played in nine games with one start during his rookie campaign in 2015. Caught 21 passes for 194 yards and averaged 9.2 yards per reception.
- » Made his NFL debut against Tampa Bay (11/1). Caught two passes for 21 yards.

	201	17 GA	ME-	BY-G	AN	IE S	TAT	ST	cs		
			REC	EIVIN	G			R١	JSHI	١G	
DATE	OPP	REC	YDS	AVG	LG	TD	RUSH	YDS	AVG	LG	TD
9/10@	CHI	0	0	0.0	0	0	0	0	0.0	0	0
9/17	GB	1	19	19.0	19	0	0	0	0.0	0	0
9/24@	DET	-	-		-	-	-	-		-	-
10/1	BUF	-	-		-	-	-	-		-	-
10/15	MIA	-	-		-	-	-	-		-	-
10/22@	NE	-	-		-	-	-	-		-	-
10/29@	NYJ	-	-		-	-	-	-		-	-
11/5 @	CAR	-	-		-	-	-	-		-	-
11/12	DAL	-	-		-	-	-	-		-	-
11/20@	SEA	-	-		-	-	-	-		-	-
11/26	ТΒ	-	-		-	-	-	-		-	-
12/3	MIN	-	-		-	-	-	-		-	-
12/7	NO	-	-		-	-	-	-		-	-
12/18@	ТΒ	-	-		-	-	-	-		-	-
12/24@	NO	-	-		-	-	-	-		-	-
12/31	CAR	-	-		-	-	-	-		-	-
TOTALS		1	19	19.0	19	0	0	0	0.0	0	0
CAREER		43	416	9.7	27	4	0	0	0.0	0	0

COLLEGE

- » Played in 63 games for Eastern Carolina and set school records with 387 receptions, 4,541 yards and 35 touchdowns during his career.
- He caught more passes than any player in FBS history, and he is the only player in ECU's school history to post three consecutive 1,000 yard seasons.
- In 2014, he won the Burlsworth Trophy, given to the nation's most outstanding player who began his career as a walk on. He also set the school's single season records in receptions (121) and receiving yards (1,494), which he set the previous year.
- » Served as a team captain during his senior year.
- In 2013, he started all 13 games and recorded 114 recpetions and 1,284 receiving yards - both previous school records. He also caught eight touchdown passes.
- » He was named first team All-Conference USA and ranked fourth nationally in receptions per game with 8.8.

- In 2012, he was named a first team All-Conference USA selection. He became the fourth receiver in school history to reach 1,000 receiving yards (1,105) in a single season, while also recording 88 catches and 11 touchdowns.
- During his freshman year, he was a freshman all-conference choise and ECU's offensive MVP. He played in 10 games, with eight starts and set ECU freshman records with 64 receptions and 658 yards, along with six touchdowns.

- > He attended West Craven High School in North Carolina and earned all-are, all-conference and offensive player of the year honors.
- » He recorded 2,500 passing yards and 35 touchdowns, as well as 1,500 rushing yards and 10 scores during high school.
- He earned his bachelor's degree in sports studies in May 2014, and is pursuing a second undergraduate degree in industrial technology.

	HARDY'S CAREER STATISTICS												
			RE	CEIVIN	IG		RUSHING						
YEAR	GP/GS	REC	YDS	AVG	LG	TD	ATT	YDS	AVG	LG	TD		
2015 ATL	9/1	21	194	9.2	23	0	0	0	0.0	0	0		
2016 ATL	16/3	21	203	9.7	27	4	0	0	0.0	0	0		
2017 ATL	2/0	1	19	19.0	19	0	0	0	0.0	0	0		
TOTALS	27/4	43	416	9.7	27	4	0	0	0.0	0	0		

	HARDY'S PLAYOFF STATISTICS												
			RECEIVING RUSHING										
YEAR	GP/GS	REC	YDS	AVG	LG	TD	ATT	YDS	AVG	LG	TD		
2016 ATL	2/0	2	18	9.0	11	0	1	0	0.0	0	0		
TOTALS	2/0	2	18	9.0	11	0	1	0	0.0	0	0		

	201	6 G/	ME-	BY-C	A A	IE S	TAT	IST	ICS		
			REC	EIVIN	IG			R	JSHI	١G	
DATE	OPP	REC	YDS	AVG	LG	TD	RUSH	I YDS	AVG	LG	TD
9/11	ТΒ	1	0	0.0	0	0	0	0	0.0	0	0
9/18 @	OAK	1	8	8.0	8t	1	0	0	0.0	0	0
9/26@	NO	2	26	13.0	22	1	0	0	0.0	0	0
10/2	CAR	0	0	0.0	0	0	0	0	0.0	0	0
10/9@	DEN	0	0	0.0	0	0	0	0	0.0	0	0
10/16@	SEA	3	30	10.0	11	0	0	0	0.0	0	0
10/23	SD	2	6	3.0	4	0	0	0	0.0	0	0
10/30	GB	1	13	13.0	13	0	0	0	0.0	0	0
11/3 @	ΤB	0	0	0.0	0	0	0	0	0.0	0	0
11/13@	PHI	0	0	0.0	0	0	0	0	0.0	0	0
11/27	ARI	3	47	15.7	27	0	0	0	0.0	0	0
12/4	KC	1	5	5.0	5	0	0	0	0.0	0	0
12/11	@LA	2	9	4.5	6	1	0	0	0.0	0	0
12/18	SF	1	16	16.0	16	0	0	0	0.0	0	0
12/24	@CA	RΟ	0	0.0	0	0	0	0	0.0	0	0
1/1	NO	4	43	10.8	17	1	0	0	0.0	0	0
TOTALS		21	203	9.7	27	4	0	0	0.0	0	0
CAREER		42	397	9.5	27	4	0	0	0.0	0	0

	2016 POSTSEASON STATISTICS													
			REC	EIVIN	G		RUSHING							
DATE	OPP	REC	YDS	AVG	LG	TD	RUSH	YDS	AVG	LG	TD			
1/14	SEA	2	18	9.0	11	0	1	0	0.0	0	0			
1/22	GB	0	0	0.0	0	0	0	0	0.0	0	0			
2/5	NE	0	0	0.0	0	0	0	0	0.0	0	0			
TOTALS		2	18	9.0	11	0	1	0	0.0	0	0			



Signed by the Falcons as a college free agent on April 30, 2012.

2017 (FALCONS)

Snapped for K Matt Bryant and P Matt Bosher on placekicks and punts. Bryant has converted all five of his field goal attempts, while adding six PATs. Bosher has punted seven times for 343 yards with a 49.0 average (42.6 net) this season.

2016 (FALCONS)

Snapped for K Matt Bryant and P Matt Bosher on placekicks and punts. Bryant converted 34of-37 field goal attempts, including a 59-yard long, while adding 56 PATs and leading the league with 158 total points. Bosher punted 44 times for 2,060 yards with a 46.8 average (41.6 net) one touchback and 21 kicks downed inside the 20 in 15 games this season.

CAREER

- » Has played in 82 straight games, serving has the Falcons long snapper on placekicks and punts. K Matt Bryant has connected on 139 of 157 field goal attempts and 211 of 212 extra point attempts with Harris snapping the ball.
- Snapped for K Matt Bryant, K Shayne Graham, and P Matt Bosher on all placekicks and punts in 2015. Bryant and Graham combined to hit 25-of-31 field goals and 34-of-34 PATs. Bosher averaged 47.2 yards per punt with 24 kicks downed inside the 20.
- Served as the Falcons long snapper on field goals, PATs, and punts in all 16 games in 2014. Snapped for K Matt Bryant who connected on 29 of 32 field goal attempts, including an NFL best seven kicks from 50-yards-or-longer.

- Played in all 16 games in 2013. Snapped for P Matt Bosher who boasted a 46.6 yard punting average while breaking his own franchise record and ranking sixth in the NFL with a 41.1 yard net punting average.
- Snapped for K Matt Bryant who connected on 24 of 27 field goal attempts. Bryant's 88.9 field goal percentage was the third highest of his career and his best mark since making a careerhigh 93.1 percent of his kicks in 2013.
- » Played in all 16 games during his rookie season, serving as the Falcons long snapper on place kicks and punts.
- Snapped for K Matt Bryant who connected 33 of 38 field goal attempts (86.8 percent) in 2012, including all four of his attempts of 50 yards or longer. Also connected on all 44 of his extra point attempts and scored 143 points.

COLLEGE

Served as Auburn's long snapper on field goals, punts and PATs for the last three seasons, including 2010 when the Tigers won the BCS National Championship. The Carrollton, GA native was a SEC Academic Honor Roll selection in 2008 and 2009.

- » Native of Carrollton, GA. Began his career at Auburn as a walk on before earning a scholarship. Named the National Sigma Nu Athlete of the Year in 2011.
- » Majored in Political Science.



>> Selected by the Falcons in the third round (81st overall) of the 2016 NFL Draft.

2017 (FALCONS)

- » Posted the first 100-yard game of his career after catching two passes for 128 yards, including a career-best 88-yard touchdown, to help lift Atlanta to a 23-17 win over Chicago.
- » His 88-yard touchdown reception as Chicago was the longest by a tight end in a season opening game in NFL history.
- » In two games, has caught four passes for 135 yards and one touchdown.

2016 (FALCONS)

- In 14 games, Hooper caught 19 passes for 271 yards (14.3 yards per reception) with three touchdowns.
- » Caught a 19-yard touchdown pass from Matt Ryan in Super Bowl LI against New England.
- » Made his NFL debut against Tampa Bay (9/11), catching one pass for 14 yards.
- Had a breakout game at Oakland (9/18). Caught three passes for 84 yards, including a 44-yard grab. Combined with TE Jacob Tamme (75 yards) to become the first set of tight ends in franchise history to have 75+ receiving yards in the same game.
- Caught his first career touchdown on a 42-yard deep ball from QB Matt Ryan against Carolina (10/2).

COLLEGE

Played in 27 games in his two years as a Cardinal. Caught 74 passes for 937 yards and eight touchdowns during his career.

	201	17 GA	ME-	BY-C	A N	IE S	TAT	IST	cs		
			REC	EIVIN	١G			RU	JSHI	١G	
DATE	OPP	REC	YDS	AVG	LG	TD	RUSH	I YDS	AVG	LG	TD
9/10 @	CHI	2	128	64.0	88t	1	0	0	0.0	0	0
9/17	GB	2	7	3.5	4	0	0	0	0.0	0	0
9/24@	DET	-	-		-	-	-	-		-	-
10/1	BUF	-	-		-	-	-	-		-	-
10/15	MIA	-	-		-	-	-	-		-	-
10/22@	NE	-	-		-	-	-	-		-	-
10/29@	NYJ	-	-		-	-	-	-		-	-
11/5 @	CAR	-	-		-	-	-	-		-	-
11/12	DAL	-	-		-	-	-	-		-	-
11/20@	SEA	-	-		-	-	-	-		-	-
11/26	ТΒ	-	-		-	-	-	-		-	-
12/3	MIN	-	-		-	-	-	-		-	-
12/7	NO	-	-		-	-	-	-		-	-
12/18@	ТΒ	-	-		-	-	-	-		-	-
12/24@	NO	-	-		-	-	-	-		-	-
12/31	CAR	-	-		-	-	-	-		-	-
TOTALS		4	135	33.8	88t	1	0	0	0.0	0	0
CAREER		23	406	17.7	88t	4	0	0	0.0	0	0

- During his sophomore year in 2015, Hooper was a Mackey Award finalist and was selected to the All-Pac 12 first team. He recorded 34 catches for 438 yards and six receiving touchdowns during his final year at Stanford.
- Also earned third team All-America honors from the AP and second team honors from Phil Steele.
- Earned freshman All-American and secondteam All-Pac 12 honors in 2014 after posting 40 catches for 499 yards and two touchdowns.

- » Attended De La Salle (Calif.) while playing for head coach Bob Ladouceur. Was a 2012 Tacoma News Tribune Western 100 and a two-time San Francisco Chronicle all-Metro selection.
- Led De La Salle to the 2010, 2011 and 2012 CIF Open Division state titles. De La Salle went 15-0 and ranked No. 1 nationally by ESPN and MaxPreps in 2012.

- Caught 11 passes for 293 yards and three touchdowns with 39 tackles and 8.0 sacks in 2012. Posted nine catches for 182 yards and two touchdowns with 46 tackles and 10.5 sacks in 2011.
- >> Lettered in track and field and was all-league in the shot put with a 57-8 personal best.
- Born in San Mateo, Calif. His full name is Austin Manuel Hooper. Parents are Michael and Lillian Hooper. His father played football at San Diego State while his uncle also played at Stanford. His brother, Justin, plays baseball at UCLA. Majored in Psychology.

			HOO	PER'S	CAREE	r sta	TISTIC	\$	/				
			RE	CEIVIN	١G			RU	JSHIN	G			
YEAR	GP/GS	REC	C YDS AVG LG TD ATT YDS AVG LG TD										
2016 ATL	14/3	19	271	14.3	44	3	0	0	0.0	0	0		
2017 ATL	2/2	4	135	33.8	88t	1	0	0	0.0	0	0		
TOTALS	16/5	23	406	17.7	88t	4	0	0	0.0	0	0		

			HOOPE	R'S PO	STSEA	son s	TATISI	ics				
RECEIVING RUSHING												
YEAR	GP/GS	GS REC YDS AVG LG TD ATT YDS AVG LG TD										
2016 ATL	3/1	6	65	10.8	19t	1	0	0	0.0	0	0	
TOTALS	3/1	6	65	10.8	19t	1	0	0	0.0	0	0	

a and the second second	HOOPER'	s best cames	and the second second
RECEPTIONS	RECEIVING YARDS	LONG	TOUCHDOWNS
5 vs. GB (10/30/16	128 @ CHI (9/10/17)	88t @ CHI (9/10/17)	1, Four Times
3, Two Times	84 @ OAK (9/18/16)	44 @ OAK (9/18/16)	Last @ CHI (9/10/17)
Last @ TB (11/3/16)	46 @ TB (11/3/16)	42t vs. CAR (10/2/16)	

	201	6 G <i>i</i>	AME	BY-	ЭАЛ	IE S	TAT	ST	ICS		
			REC	EIVI	١G			R١	JSHI	١G	
DATE	OPP	REC	YDS	AVG	LG	TD	RUSH	YDS	AVG	LG	TD
9/11	TB	1	14	14.0	14	0	0	0	0.0	0	0
9/18 @	OAK	3	84	28.0	44	0	0	0	0.0	0	0
9/26@	NO	0	0	0.0	0	0	0	0	0.0	0	0
10/2	CAR	1	42	42.0	42t	1	0	0	0.0	0	0
10/9@	DEN	1	14	14.0	14	0	0	0	0.0	0	0
10/16@	SEA	0	0	0.0	0	0	0	0	0.0	0	0
10/23	SD	0	0	0.0	0	0	0	0	0.0	0	0
10/30	GB	5	41	8.2	17	0	0	0	0.0	0	0
11/3 @	TB	3	46	15.3	28	1	0	0	0.0	0	0
11/13 @	PHI	1	8	8.0	8	0	0	0	0.0	0	0
11/27	ARI	2	8	4.0	5	0	0	0	0.0	0	0
12/4	KC	0	0	0.0	0	0	0	0	0.0	0	0
12/11	@LA	1	5	5.0	5	0	0	0	0.0	0	0
12/18	SF	1	9	9.0	9t	0	0	0	0.0	0	0
12/24	@CA	R -	-		-	-	-	-		-	-
1/1	NO	-	-		-	-	-	-		-	-
TOTALS		19	271	14.3	44	3	0	0	0.0	0	0
CAREER		19	271	14.3	44	3	0	0	0.0	0	0

	20	016 P	ost	SEA	soi	V S7	ATIS	STIC	s		
			REC	EIVIN	١G			RU	JSHI	١G	
DATE	OPP	REC	YDS	AVG	LG	TD	RUSH	I YDS	AVG	LG	TD
1/14	SEA	1	10	10.0	10	0	0	0	0.0	0	0
1/22	GB	2	23	11.5	15	0	0	0	0.0	0	0
2/5	NE	3	32	10.7	19t	1	0	0	0.0	0	0
TOTALS		6	65	10.8	19t	1	0	0	0.0	0	0



Selected as the first of three seventh round (243rd overall) draft choices by Atlanta in 2013.

2016 (FALCONS)

Played in 13 games with four starts, posting 49 total tackles (29 solo). Saw action at both safety and linebacker before being placed on injured reserve.

CAREER

- In four seasons with the Falcons, has seen action in 50 games with 19 starts. Totaled 194 tackles (124 solo), five interceptions, one forced fumble, one fumble recovery, and 11 passes defensed.
- Played in 16 games with five starts in 2015. Collared 42 tackles (29 solo) with one interception and three passes defensed. Posted the sixth-longest INT return in franchise history (84-yards) after picking off Blake Bortles (12/20).
- Played in 16 games with 10 starts in 2014. Seeing his first significant action last season he recorded 103 total tackles (66 solo), four interceptions, one forced fumble and six pass deflections. Scored his first career touchdown on a 23-yard interception return against Tampa Bay (9/18/14).
- Played in four games as a rookie primarily on special teams, logging one special teams tackle. Made his professional debut at Arizona (10/27/13).

COLLEGE

» Collared 368 total tackles (213 solo) with 9.5 tackles for loss, six interceptions, six forced fumbles, six fumble recoveries, and one sack in 53 career games at Central Florida.

	2017	G/	AME	-BY-0	GAME	STA	TIST	rics		
DATE	OPP	тк	SO	SK	YDS	INT	YDS	FF	FR	PD
9/10	@CHI	0	0	0.0	0.0	0	0	0	0	0
9/17	GB	0	0	0.0	0.0	0	0	0	0	0
9/24	@DET	-	-			-	-	-	-	-
10/1	BUF	-	-			-	-	-	-	-
10/15	MIA	-	-			-	-	-	-	-
10/22	@NE	-	-			-	-	-	-	-
10/29	@NYJ	-	-			-	-	-	-	-
11/5	@CAR	-	-			-	-	-	-	-
11/12	DAL	-	-			-	-	-	-	-
11/20	@SEA	-	-			-	-	-	-	-
11/26	ТΒ	-	-			-	-	-	-	-
12/3	MIN	-	-			-	-	-	-	-
12/7	NO	-	-			-	-	-	-	-
12/18	@TB	-	-			-	-	-	-	-
12/24	@NO	-	-			-	-	-	-	-
12/31	CAR	-	-			-	-	-	-	-
TOTALS		0	0	0.0	0.0	0	0	0	0	0
CAREER		194	124	0.0	0.0	5	124	1_	1	11

- Finished his career as the Knights all-time leader in tackles among defensive backs and just the third player in UCF history to lead the team in tackles three times during his career.
- » Posted 124 total tackles (68 solo) with five tackles for loss, four passes defense, three interceptions, three forced fumbles, three fumble recoveries, and three forced fumbles in 2012.
- Closed out his Black and Gold career by starting his final 49 games and leading the Knights to the C-USA championship game.
- » As a senior in 2012, was named the Conference USA Defensive Player of the Year and a First Team All-C-USA selection.
- As a junior in 2011, earned All-C-USA honorable mention honors after starting all 12 games and posting a team-high 81 tackles (39 solo) with 2 three passes defensed and 2.5 tackles for loss.
- » Was a first team All-C-USA performer during his sophomore season in 2010 finishing the season with a team-high 93 tackles (57 solo), five passes defensed, two interceptions, two forced fumbles, and one fumble recovery.

Appeared in 13 games with nine starts as a true freshman in 2009 and posted 70 tackles (49 solo) with one tackle for loss, one interception, one pass broken up, and one fumble recovery.

PERSONAL

- » Was an All-Dade county performer at North Miami Beach High School.
- Helped North Miami Beach to the 2006 state semifinals, an undefeated campaign in 2007 and the state playoffs again in 2008.
- Son of Blessed and Darlene Ishmael. Majored in general studies with a minor in coaching at UCF.

					ISHI	NAEL'	s cai	i e e k	STA	181	ies						
YEAR		GP/GS	тк	so	AST	SK	YDS	INT	YDS	LG	TD	PD	FF	FR	YDS	TD	
2013	ATL	3/0	0	0	0	0.0	0.0	0	0	0	0	0	0	0	0	0	
2014	ATL	17/10	103	66	37	0.0	0.0	4	37	23	1	6	1	1	0	0	
2015	ATL	16/5	42	29	13	0.0	0.0	1	84	84	0	3	0	0	0	0	
2016	ATL	13/4	49	29	20	0.0	0.0	0	0	0	0	2	0	0	0	0	
2017	ATL	2/0	0	0	0	0.0	0.0	0	0	0	0	0	0	0	0	0	
ΤΟΤΑ	L	51/19	194	124	70	0.0	0.0	5	124	84	1	11	1	1	0	0	

	2016	G/	AME	-BY-(GAME	STA	TIST	ICS	;	
DATE	OPP	тк	so	SK	YDS	INT	YDS	FF	FR	PD
9/11	ТВ	7	5	0.0	0.0	0	0	0	0	0
9/18	@OAK	15	13	0.0	0.0	0	0	0	0	1
9/26	@NO	5	2	0.0	0.0	0	0	0	0	0
10/2	CAR	3	3	0.0	0.0	0	0	0	0	0
10/9	@DEN	10	4	0.0	0.0	0	0	0	0	1
10/16	@SEA	8	4	0.0	0.0	0	0	0	0	0
10/23	SD	0	0	0.0	0.0	0	0	0	0	0
10/30	GB	0	0	0.0	0.0	0	0	0	0	0
11/3	@TB	0	0	0.0	0.0	0	0	0	0	0
11/23	@PHI	0	0	0.0	0.0	0	0	0	0	0
11/27	ARI	0	0	0.0	0.0	0	0	0	0	0
12/4	KC	1	0	0.0	0.0	0	0	0	0	0
12/11	@LA	0	0	0.0	0.0	0	0	0	0	0
12/18	SF		11	JURE	d rese	RVE				
12/24	@CAR		11	VJURE	d rese	RVE				
1/1	NO		11	JURE	d rese	RVE				
TOTALS		49	29	0.0	0.0	0	0	0	0	2
CAREER		194	124	0.0	0.0	5	124	-1	1	11

	201	4 G A	ME	-BY-	GAME	STA	TIS	rics		
DATE	OPP	тк	so	SK	YDS	INT	YDS	FF	FR	PD
9/7	NO	1	0	0.0	0	0	0	0	0	0
9/14 @	CIN	5	4	0.0	0	1	23	0	0	1
9/18	ТΒ	0	0	0.0	0	0	0	0	0	0
9/28@	MIN	7	1	0.0	0	0	0	0	0	0
10/5@	NYG	15	9	0.0	0	0	0	0	0	1
10/12	CHI	9	6	0.0	0	0	0	0	0	0
10/19@	BAL	6	3	0.0	0.0	0	0	0	0	0
10/26	DET	9	6	0.0	0	0	0	0	0	0
11/9 @	ТΒ	3	3	0.0	0	1	0	0	0	1
11/16@	CAR	7	5	0.0	0	1	0	0	0	2
11/23	CLE	11	7	0.0	0	1	14	0	0	0
11/30	ARI	3	2	0.0	0	0	0	0	0	0
12/8 @	GB	7	5	0.0	0	0	0	0	0	1
12/14	PIT	9	5	0.0	0.0	0	0	0	0	0
12/21@	NO	4	3	0.0	0.0	0	0	1	1	0
12/28	CAR	7	7	0.0	0.0	0	0	0	0	0
TOTALS		103	66	0.0	0.0	4	37	1	1	6
CAREER		103	66	0.0	0.0	4	37	1	1	6

2013 GAME-BY-GAME STATISTICS

DATE	OPP	тк	so	SK	YDS	INT	YDS	FF	FR	PD
9/8 @	NO		11	VACTI	VE					
9/15	STL		11	VACTI	VE					
9/22@	MIA		11	VACTI	VE					
9/29	NE		11	VACTI	VE					
10/7	NYJ		11	VACTI	VE					
10/20	ТΒ		11	VACTI	VE					
10/27 @	ØARZ	0	0	0.0	0.0	0	0	0	0	0
11/3 @	CAR		11	VACTI	VE					
11/10	SEA		11	VACTI	VE					
11/17@	ТΒ		11	VACTI	VE					
11/21	NO		11	VACTI	VE					
12/1 @	BUF		11	VACTI	VE					
12/8 @	GB		11	VACTI	VE					
12/15	WAS	0	0	0.0	0.0	0	0	0	0	0
12/23@	0SF	0	0	0.0	0.0	0	0	0	0	0
12/29	CAR	0	0	0.0	0.0	0	0	0	0	0
TOTALS		0	0	0.0	0.0	0	0	0	0	0
CAREER		0	0	0.0	0.0	0	0	0	0	0



Selected by the Falcons in the fifth round (137th overall) of the 2015 NFL Draft.

2017 (FALCONS)

Has started each of the first two games of 2017 helping the Falcons defense hold opponents to 20 points per game.

2016 (FALCONS)

- Played in 16 games with 14 starts and totaled 47 tackles (20 solo) while adding three sacks, four tackles for loss, and one fumble recovery.
- Tied an NFL record with three sacks in Super Bowl LI against New England. Since sacks became an official statistic in 1982, three other players have posted three in the Super Bowl -Darnell Dockett, Kony Ealy, and Reggie White.

CAREER

- Has seen action in 32 games with 17 starts while totaling 72 tackles (34 solo) with four sacks, eight tackles for loss, one fumble recovery, and 11 quarterback hits.
- Played in 15 games, making two starts, and totaled 24 tackles (13 solo) with one sack, four tackles for loss and two quarterback hits as a rookie in 2015.
- Had his best game as a rookie at Tampa Bay (12/6), logging four tackles, one tackle for loss, and his first career sack.
- » Made his first career start at Carolina (12/13). Posted a career-best six tackles.

COLLEGE

Finished his career starting 37 of the 48 games he played in and tallied 207 total tackles, 29.5 tackles for loss, 5.5 sacks, two forced fumbles and four fumble recoveries.

	2017	G/	AME	-BY-0	AME	STA	7/S 1	rics		
DATE	OPP	тк	SO	SK	YDS	INT	YDS	FF	FR	PD
9/10	@CHI	0	0	0.0	0.0	0	0	0	0	0
9/17	GB	0	0	0.0	0.0	0	0	0	0	0
9/24	@DET	-	-			-	-	-	-	-
10/1	BUF	-	-			-	-	-	-	-
10/15	MIA	-	-			-	-	-	-	-
10/22	@NE	-	-			-	-	-	-	-
10/29	@NYJ	-	-			-	-	-	-	-
11/5	@CAR	-	-			-	-	-	-	-
11/12	DAL	-	-			-	-	-	-	-
11/20	@SEA	-	-			-	-	-	-	-
11/26	ТΒ	-	-			-	-	-	-	-
12/3	MIN	-	-			-	-	-	-	-
12/7	NO	-	-			-	-	-	-	-
12/18	@TB	-	-			-	-	-	-	-
12/24	@NO	-	-			-	-	-	-	-
12/31	CAR	-	-			-	-	-	-	-
TOTALS		0	0	0.0	0.0	0	0	0	0	0
CAREER		72	34	4.0	23.0	0	0	0	1	0

- In 2014, he was named a permanent co-captain, and was named a third team All-American by Athlon. He was also selected first team All-ACC.
- He started all 13 games during his senior year in 2014 and recorded 73 total tackles, 10 tackles for loss, 1.5 sacks, two forced fumbles and one fumble recovery.
- In 2013 he posted 83 tackles, 11 tackles for loss, two sacks and two fumble recoveries. He earned All-ACC honors from the media and coaches as well.
- In 2012, he was selected as an honorable mention sophomore All-American, an honorable mention All-ACC pick and was named the co-defensive player of the year by Clemson's coaching staff.

- » He attended Rockdale County High School in Conyers, GA and recorded 101 tackles, 31.5 tackles for loss and nine sacks as a senior.
- He graduated from Clemson with a degree in Management in December of 2014.

					JAR	RETT	s car	REER	STA	ISI	ics						
YEAR		GP/GS	тк	SO	AST	SK	YDS	INT	YDS	LG	TD	PD	FF	FR	YDS	TD	
2015	ATL	15/2	24	13	11	1.0	5.0	0	0	0	0	0	0	0	0	0	
2016	ATL	16/14	48	21	27	3.0	18.0	0	0	0	0	0	0	1	0	0	
2017	ATL	2/2	0	0	0	0.0	0.0	0	0	0	0	0	0	0	0	0	
ΤΟΤΑ	L	33/18	72	34	38	3.0	23.0	0	0	0	0	0	0	0	0	0	

				J	IRREI	t's i	posts	EAS	on s	TAT	STI	FS	فتحتج				
YEAR		GP/GS	тк	SO	AST	SK	YDS	INT	YDS	LG	TD	PD	FF	FR	YDS	TD	
2016	ATL	3/3	10	7	3	3.0	11.0	0	0	0	0	0	0	0	0	0	
ΤΟΤΑ	L	3/3	10	7	3	3.0	11.0	0	0	0	0	0	0	0	0	0	

	JARRETT	'S BEST GAMES	
TACKLES	SACKS	QB HIT	TACKLES FOR LOSS
7 @ SEA (10/16/16)	1.0, Four Times	2 @ TB (11/3/16)	2 @ TB (11/3/16)
6 @ CAR (12/13/15)	Last vs. NO (1/1/17)	1, Five Times	1, Four Times
5 @ PHI (11/13/16)		Last vs. ARI (11/28/16)	Last @ JAX (12/20/15)

	2016	G/	AME	-BY-	GAME	STA	TIST	rics	;	
DATE	OPP	тк	so	SK	YDS	INT	YDS	FF	FR	PD
9/11	ТΒ	3	1	0.0	0.0	0	0	0	0	0
9/18	@OAK	3	3	0.0	0.0	0	0	0	0	0
9/26	@NO	2	2	0.0	0.0	0	0	0	0	0
10/2	CAR	1	0	0.0	0.0	0	0	0	0	0
10/9	@DEN	3	1	1.0	5.0	0	0	0	0	0
10/16	@SEA	7	0	0.0	0.0	0	0	0	0	0
10/23	SD	1	0	0.0	0.0	0	0	0	0	0
10/30	GB	2	0	0.0	0.0	0	0	0	0	0
11/3	@TB	2	2	1.0	5.0	0	0	0	0	0
11/23	@PHI	5	4	0.0	0.0	0	0	0	0	0
11/27	ARI	3	1	0.0	0.0	0	0	0	0	0
12/4	KC	2	1	0.0	0.0	0	0	0	1	0
12/11	@LA	3	2	0.0	0.0	0	0	0	0	0
12/18	SF	3	0	0.0	0.0	0	0	0	0	0
12/24	@CAR	4	1	0.0	0.0	0	0	0	0	0
1/1	NO	3	1	1.0	8.0	0	0	0	0	0
TOTALS		48	21	3.0	18.0	0	0	0	1	0
CAREER		72	34	4.0	23.0	0	0	0	1	0

	20)16 P	os	TSEA	SON S	STAT	ISTI	CS		
DATE	OPP	тк	so	SK	YDS	INT	YDS	FF	FR	PD
1/14	SEA	4	3	0.0	0.0	0	0	0	0	0
1/22	GB	1	0	0.0	0.0	0	0	0	0	0
2/5	NE	5	4	3.0	11.0	0	0	0	0	0
TOTALS		10	7	3.0	11.0	0	0	0	0	0



Selected by the Falcons in the second round (52nd overall) of the 2016 NFL Draft.

2017 (FALCONS)

In two games, has tallied 12 tackles (10 solo) with one pass defense.

2016 (FALCONS)

- >> Has played in 15 games with 13 starts. Tied for the team lead with 106 total tackles (75 solo). Has also added three interceptions, two touchdowns, two quarterback hits, four tackles for loss, two forced fumbles and 11 passes defensed.
- Started at linebacker in his NFL debut against Tampa Bay (9/11). Posted six tackles (five solo) with one quarterback hit.
- > Totaled nine tackles, one interception and two passes defensed at New Orleans (9/26). Lifted the Falcons to victory with a 90-yard pick six in the third quarter. His interception return is tied for the third longest in franchise history with Ken Reaves and trails only Tom Pridemore (101), Chevis Jackson (95).
- Earned NFC Defensive Rookie of the Month in September. Recorded 25 total tackles, which led all rookies in that category during the month.
- Srabbed his third interception of the season and second touchdown in Atlanta's 42-14 win over Los Angeles (12/11). The rookie from LSU intercepted Jared Goff and returned the pick 33 yards for a score. With the INT, Jones became just the fourth Falcon - first Falcons rookie - to return two interceptions for touchdowns in a single season.

	2017	G/	ME	-BY-0	AME	STA	TIST	rics		
DATE	OPP	тк	SO	SK	YDS	INT	YDS	FF	FR	PD
9/10	@CHI	7	6	0.0	0.0	0	0	0	0	0
9/17	GB	5	4	0.0	0.0	0	0	0	0	1
9/24	@DET	-	-			-	-	-	-	-
10/1	BUF	-	-			-	-	-	-	-
10/15	MIA	-	-			-	-	-	-	-
10/22	@NE	-	-			-	-	-	-	-
10/29	@NYJ	-	-			-	-	-	-	-
11/5	@CAR	-	-			-	-	-	-	-
11/12	DAL	-	-			-	-	-	-	-
11/20	@SEA	-	-			-	-	-	-	-
11/26	ТΒ	-	-			-	-	-	-	-
12/3	MIN	-	-			-	-	-	-	-
12/7	NO	-	-			-	-	-	-	-
12/18	@TB	-	-			-	-	-	-	-
12/24	@NO	-	-			-	-	-	-	-
12/31	CAR	-	-			-	-	-	-	-
TOTALS		12	10	0.0	0.0	0	0	0	0	1
CAREER		118	85	0.0	0.0	3	90t	2	0	12

Sealed Atlanta's Divisional Round playoff win when he intercepted a Russell Wilson pass with just over two minutes remaining in the game. Added five tackles and one tackle for loss.

COLLEGE

- Played in 51 games with 12 starts, with 11 of those starts coming last season during his senior year for the Tigers. Jones made the most of his senior season by leading LSU in tackles with 100. He recorded a total of 165 tackles, 21.0 tackles for loss, and 5.0 sacks during his career in Baton Rouge.
- Earned recognition as a permanent team captain for the 2015 season in a post-season vote by the team. Was also named LSU's defensive MVP for 2015, along with defensive back Jamal Adams.

- Played in all 12 games with 11 starts as a senior in 2015. Named one of five finalists for the Butkus Award, which is given annually to the top linebacker in college football.
- Led Tigers with 100 tackles and 13.5 tackles for loss. Also added 5.0 sacks, six QB hurries and a pair of interceptions. Posted double-digit tackles in six of LSU's 12 games, including a careerbest 14 stops against Ole Miss.
- Saw action in all 13 games and started at Will linebacker in place of Kwon Alexander versus Louisiana Monroe during his junior season in 2014. Tallied 27 total tackles and 3.5 tackles for a loss. His eight special teams tackles ranked third on the team.
- Played in all 13 games as a sophomore in 2013. Continued to make his mark as a hard-hitting player on kickoff coverage. Tallied 15 total tackles.
- Saw action in 13 games as a true freshman. Made an impact on kickoff coverage and finished the year with 23 tackles, most of which came on special teams. Also added three tackles for loss and recovered a fumble.

- Led Jesuit High School to one of the best seasons in school history as a senior, finishing 12-1 and reaching the quarterfinals of the 5A playoffs. Named LSWA Class 5A Outstanding Defensive Player and first-team All-State in 2011 after posting 179 tackles, eight sacks, five forced fumbles, three interceptions and three fumble recoveries.
- » Named the New Orleans 5A Catholic League Defensive Player of the Year in 2011. Also named to the New Orleans Times-Picayune 2012 Blue Chip list and was listed on the 2011 Jackson Clarion Herald Elite Football Team in addition to earning the New Orleans Times-Picayune Metro Defensive Player of the Year award.
- Parents are Cal and Tahonas Jones. Nicknamed "Debo". Has a sister, Cassidy. Majored in sport administration.

					JD	NES'	CARE	ER S	STATI	STIC	5		22				
YEAR	2	GP/GS	тк	SO	AST	SK	YDS	INT	YDS	LG	TD	PD	FF	FR	YDS	TD	
2016	ATL	15/13	106	75	31	0.0	0.0	3	165	90t	2	11	2	0	0	0	
2017	ATL	2/2	12	10	2	0.0	0.0	0	0	0	0	1	0	0	0	0	
ΤΟΤΑ	۱L	17/15	118	85	33	0.0	0.0	3	165	90t	2	12	2	0	0	0	

					JONE	s' po	STSE	150	n str	TIS	TICS	7					
YEAR	2	GP/GS	тк	SO	AST	SK	YDS	INT	YDS	LG	TD	PD	FF	FR	YDS	TD	
2016	ATL	3/3	20	15	5	0.0	0.0	1	28	28	0	3	1	0	0	0	
ΤΟΤΑ	۱L	3/3	20	15	5	0.0	0.0	1	28	28	0	3	1	0	0	0	

	2016	6 G/	AME	-BY-0	GAME	STA	TIS	rics		
DATE	ОРР	тк	SO	SK	YDS	INT	YDS	FF	FR	PD
9/11	ТΒ	6	5	0.0	0.0	0	0	0	0	0
9/18	@OAK	10	7	0.0	0.0	0	0	0	0	0
9/26	@NO	9	8	0.0	0.0	1	90t	0	0	2
10/2	CAR	5	4	0.0	0.0	0	0	0	0	0
10/9	@DEN			IN	IACTI\	/E				
10/16	@SEA	4	1	0.0	0.0	0	0	1	0	1
10/23	SD	7	5	0.0	0.0	1	42	0	0	1
10/30	GB	4	3	0.0	0.0	0	0	0	0	0
11/3	@TB	6	6	0.0	0.0	0	0	0	0	0
11/23	@PHI	11	9	0.0	0.0	0	0	0	0	1
11/27	ARI	5	3	0.0	0.0	0	0	0	0	0
12/4	KC	7	4	0.0	0.0	0	0	0	0	0
12/11	@LA	5	4	0.0	0.0	1	33t	0	0	2
12/18	SF	8	3	0.0	0.0	0	0	1	0	0
12/24	@CAR	13	8	0.0	0.0	0	0	0	0	1
1/1	NO	6	5	0.0	0.0	0	0	0	0	3
TOTALS		106	75	0.0	0.0	3	90t	2	0	11
CAREER		106	75	0.0	0.0	3	90t	2	0	8

2016 POSTSEASON STATISTICS

DATE	OPP	тк	so	SK	YDS	INT	YDS	FF	FR	PD
1/14	SEA	5	3	0.0	0.0	1	28	0	0	1
1/22	GB	6	5	0.0	0.0	0	0	0	0	1
2/5	NE	9	7	0.0	0.0	0	0	1	0	1
TOTALS		20	15	0.0	0.0	1	28	1	0	3



- Selected as a first round (6th pick overall) draft choice by Atlanta in 2011.
- » Agreed to a five-year contract extension on August 29, 2015.

2017 (FALCONS)

- In two games, has compiled 174 yards on nine receptions while averaging 19.3 yards per catch.
- » Posted his 36th career 100-yard game, catching five passes for 108 yards against Green Bay in Week 2.
- Reached 500 career receptions in his 80 game to tie WR Anquan Boldin as the fastest player in NFL history to accomplish that feat. Pulled in four catches for 66 yards in Atlanta's season opening win at Chicago.

2016 (FALCONS)

- Earned his thrid consecutive Pro Bowl selection after finishing second in the NFL and leading the NFC with 1,409 receiving yards in 2016. Caught 83 passes with six touchdowns, including a 75-yard score. Was the only receiver in the NFL to average 100 yards per game.
- » Named a first team All-Pro by the Associated Press for the second straight season.
- » Moved into second in club annals with 7,610 career receiving yards, trailing Roddy White (10,863) for the franchise record.
- Set a franchise record with 300 receiving yards on 12 receptions, including a 75-yard TD, in Atlanta's 48-33 win over the Carolina Panthers (10/2). He became just the fourth player in the Super Bowl era to record 300 receiving yards in a single game. Shattered his own club record of 259 yards set in Green Bay in 2014 and became

	201	17 G.A	ME-	BY-G	AN	IE S	TAT	ISTI	cs		
			REC	EIVIN	IG			RU	JSHII	NG	
DATE	OPP	REC	YDS	AVG	LG	TD	RUSI	H YDS	AVG	LG	TD
9/10@	CHI	4	66	16.5	25	0	0	0	0.0	0	0
9/17	GB	5	108	21.6	34	0	0	0	0.0	0	0
9/24@	DET	-	-		-	-	-	-		-	-
10/1	BUF	-	-		-	-	-	-		-	-
10/15	MIA	-	-		-	-	-	-		-	-
10/22@	NE	-	-		-	-	-	-		-	-
10/29@	NYJ	-	-	-,-	-	-	-	-		-	-
11/5 @	CAR	-	-		-	-	-	-		-	-
11/12	DAL	-	-		-	-	-	-		-	-
11/20@	SEA	-	-		-	-	-	-		-	-
11/26	ТΒ	-	-		-	-	-	-		-	-
12/3	MIN	-	-		-	-	-	-		-	-
12/7	NO	-	-		-	-	-	-		-	-
12/18@	ТΒ	-	-		-	-	-	-		-	-
12/24@	NO	-	-		-	-	-	-		-	-
12/31	CAR	-	-		-	-	-	-		-	-
TOTALS		9	174	19.3	34	0	0	0	0.0	0	0
CAREER		506	7,784	15.4	81t	40	14	94	6.7	27	0

the only player in the Super Bowl era to post two games with 250+ yards. Earned NFC Offensive Player of the Week for his efforts.

- Tied Alfred Jenkins for fourth on the club's alltime receiving touchdown list with 40 career TDs.
- » Became the first player in NFL history to have two postseason games with at least 180 receiving yards and two touchdowns after catching nine passes for 180 yards with two scores in the NFC Championship game against Green Bay.

CAREER

- In seven seasons, Jones has established himself as one of the premier receivers in NFL history with 506 receptions for 7,784 yards (15.4 YPC) and 40 touchdowns, while playing in 81 games.
- » Established himself as one of the most explosive receivers in the NFL over the last six seasons as his 73 receptions over 25 yards rank tied for first.

- Since 2011, his 96.1 receiving yards per game lead the NFL. Additionally, his 6.2 catches per game rank second in the League during that span.
- > Has scored seven touchdowns of 60+ yards and 11 touchdowns of 40-or-more yards in his career.
- Has posted 36 100-yard games and 12 games with 10-or-more catches in his career.
- Description Second straight Pro Bowl selection after leading the NFL with 1,871 yards and tying for the League lead with 136 receptions. Named an All-Pro selection by the Associated Press, Pro Football Focus, Yahoo!, and Sporting News.
- » Posted one of the best seasons by a receiver in NFL history as he now ranks second in receiving yards and tied for second in receptions. Joined Pittsburgh's Antonio Brown as one of two players in NFL history with at least 136 catches and 1,800 yards in a single season.
- >> Earned his first NFC Player of the Week award for his performance in Week 1.
- » Became the first player in NFL history to post 135+ receiving yards in each of a team's first three games in a season. Also set an NFL record for the most catches in the first three games of a season (34).
- Was named NFC Player of the Month after his performance in September. Led the NFL with 34 receptions and 440 yards while adding four touchdowns in the first month of the season. Was the only player in the NFC to post multiple games with 10-or-more receptions and his four receiving touchdowns ranked second in the conference.
- » Became the second player in franchise history to post two 100-catch seasons.
- » Broke WR Roddy White's single-season receptions record (115) at Jacksonville (12/20) running his season total to 118 catches.
- He became the second player in NFL history with at least 125 catches and 1,700 receiving yards in a season, joining WR Marvin Harrison (2002).
- Passed Pro Football Hall of Famer Jerry Rice for second on the NFL's single season receiving list (1,871) and tied Antonio Brown for second in single season receptions (136) after catching nine passes for 149 yards against New Orleans (1/3).
- Had another impressive season in 2014. During his 15 starts he recorded 104 catches, which was good enough for third best in the NFL. He also recorded 1,593 receiving yards, which was also third best in the NFL, along with six touch-

downs. His impressive numbers earned him his second trip to the Pro Bowl.

- > Enjoyed the best game of his career at Green Bay (12/8/14) setting a franchise record with 259 yards on 11 catches while adding one touchdown. His 259 receiving yards was the best performance by any receiver that season. Jones also broke Roddy White's franchise record for single-season receiving yards (1,389) in the game.
- Caught 41 passes for 580 yards (14.1 avg.) with two touchdowns, including an 81-yard score in five games before being placed on Injured Reserve in 2013. Led the NFL in receptions and yards prior to his injury.
- » Built on the success of his impressive rookie campaign to earn his first career Pro Bowl selection in 2012. Set career-highs with 79 receptions for 1,198 yards and 10 touchdowns.
- » Posted four 100-yard games and two multitouchdown games in 2012.
- In 2012, teamed up with WR Roddy White to form one of the NFL's top receiving tandems posting an NFL-best 2,549 yards on 171 catches with 17 touchdowns.
- Had the best game of his career, catching 11 passes for 182 yards with two touchdowns in the NFC Championship Game against San Francisco (1/20/13).
- Set a Falcons franchise-record for the most receiving yards in a playoff game vs. San Francisco (1/20/13), topping Alfred Jenkins who posted 155 yards against the Cowboys in the NFC Divisional Playoff round in 1981.
- Tied White's club postseason record of 11 catches In the NFC Championship game against San Francisco (1/10/13). White caught 11 passes in Atlanta's Wild Card game at Arizona following the 2008 season.
- » Posted the first 100-yard playoff game by a Falcons receiver since WR Tony Martin posted 129 yards on five catches at Minnesota (1/17/99) in the NFC Championship game. Became the sixth Falcon receiver to post 100-plus receiving yards in a postseason game.
- Joined Roddy White to become the first Falcons teammates to post 1,000 receiving yards in the same season since WR Tony Martin (1,181) and Terance Mathis (1,136) each accomplished that feat in 1998.
- » Posted the best season by a Falcons rookie receiver in 2011 after notching 54 receptions for 959 yards and eight touchdowns. Recorded more yards and touchdowns than any Fal-

cons rookie before him and only Shawn Collins caught more passes in his first season when he pulled down 58 balls in 1989.

- Earned NFL Rookie of the Month honors for December/January after catching 24 passes for 461 yards and six touchdowns in the final five games of the regular season in 2011.
- » Posted back-to-back 100-yard games at Tampa Bay in Week 3 and at Seattle in Week 4. Became the first Falcons rookie since Alfred Jenkins in 1975 to accomplish that feat and the first NFL rookie to do so since DeSean Jackson in 2008.
- » Recorded five receptions for 71 yards in his NFL debut against Chicago (9/11/11), including a team-long 32-yard reception.
- Set career-highs in receptions (11) and receiving yards (127) and recorded his second-consecutive 100-yard receiving game at Seattle (10/2/11).
- » Became the first Falcons rookie to record 11 receptions in a game when he posted 11 catches for 127 yards at Seattle in Week 4. Became the first rookie to post 11-or-more catches in a game since Denver's Eddie Royal in 2008.
- Hauled in three passes for 131 yards, including his first two career touchdowns, and added two carries for 33 yards at Indianapolis (11/6/11).
- » Registered 104 yards and two touchdowns on three catches, including a long reception of 75 yards, at Carolina (12/11/11).
- » Logged eight catches for 128 yards, including his third consecutive game with a touchdown, at New Orleans (12/26/11).
- » Notched his third multi-touchdown game of the season after recording four catches for 76 yards and two scores vs. Tampa Bay (1/1/11).

COLLEGE

- Established himself as one of the premier wide receivers in college football at the University of Alabama. In 40 games he caught 179 passes for 2,653 yards with 15 touchdowns, and accumulated 3,084 all-purpose yards.
- > His 179 receptions rank second all-time at Alabama, while his 2,653 receiving yards rank second in school history and his 15 touchdowns are tied for fourth in Crimson Tide annals.
- In 2010, garnered second-team All-American honors and was a first-team All-Southeastern Conference selection.

- > Was a member of the watch lists for the Maxwell Award, given to the nation's top player, and the Biletnikoff Award, given to the nation's top receiver in both his sophomore and junior seasons.
- Started all 13 games and led the Tide with 78 receptions for 1,133 yards (14.53 avg.) and seven touchdowns as a junior in 2010. Also added 135 yards with two scores on eight carries on the ground.
- Set a single-season school record with 78 receptions, breaking D.J. Hall's previous mark of 67 set in 2007.
- » As a junior, set a new school record with 1,133 receiving yards, breaking Hall's mark of 1,056 yards set in 2006.
- Earned Freshman All-American first-team honors from the Football Writers Association of America and Sporting News.

- Attended Foley High School (AL), playing football for head coach Todd Watson where he was regarded as the nation's top receiver by Rivals. com, Scout.com and SuperPrep. He was also named the top high school player in the country by Sports Illustrated and Takkle.com.
- Concluded his prep career with 194 catches for 3,287 yards (16.94 avg.) with 43 touchdowns while adding three rushing touchdowns, two kickoff-return touchdowns, two punt-return touchdowns and two fumble returns for scores.
- » Was named a two-time All-America choice by Rivals.com and a two-time All-State selection by the Birmingham News & Alabama Sportswriters Association.
- » As a senior, caught 68 passes for 1,181 yards (17.37 avg.) with 16 touchdowns while leading the Lions to a 12-1 overall record, a Region 2 title and an appearance in the state quarterfinals.
- » Was named "Mr. Football" and Gatorade Player of the Year for the state of Alabama...All-American choice by Parade Magazine, USA Today, EA Sports and Scout.com in 2007.
- Is a two-time recipient of Alabama's Commitment to Academic Excellence Award (2009-10).
- » Led community service projects in high school which included Santa America Foundation and local Optimist International Club.

- > Credits his mother, Queen Mavin, as the largest influence in his life as she never let him quit at anything.
- » His given name is Quintorris Jones.
- Participated as a celebrity waiter for the 4th annual Huddle Up for Miracles hosted by Head Coach Mike Smith at 103 West in Atlanta to benefit Children's Miracle Network.
- In 2011, a participant in the Atlanta Falcons Rookie Club sponsored by UnitedHealthcare of Georgia, this program gives the players the opportunity to take part in several charitable events.

				J	nes' c	AREER	STAT	ISTICS		and the second second		
				RE	CEIVIN	١G			RU	JSHIN	G	
YEAR		GP/GS	REC	YDS	AVG	LG	TD	ATT	YDS	AVG	LG	TD
2011	ATL	13/13	54	959	17.8	80	8	6	56	9.3	19	0
2012	ATL	16/15	79	1,198	15.2	80t	10	6	30	5.0	27	0
2013	ATL	5/5	41	580	14.1	81t	2	1	7	7.0	7	0
2014	ATL	15/15	104	1,593	15.3	79	6	1	1	1	1	0
2015	ATL	16/16	136	1,871	13.8	70t	8	0	0	0	0	0
2016	ATL	14/14	83	1,409	17.0	75t	6	0	0	0	0	0
2017	ATL	2/2	9	174	19.3	34	0	0	0	0	0	0
τοτα	LS	81/80	506	7,784	15.4	81t	40	14	94	6.7	27	0

	JONES' PLAYOFF STATISTICS											
			RE	CEIVIN	١G		RUSHING					
YEAR	GP/GS	REC	YDS	AVG	LG	TD	ATT	YDS	AVG	LG	TD	
2011 ATL	1/1	7	64	9.1	20	0	1	13	13.0	13	0	
2012 ATL	2/2	17	241	14.2	46t	2	1	-1	-1.0	-1	0	
2016 ATL	3/3	19	334	17.6	73t	3	0	0	0.0	0	0	
TOTALS	6/6	43	639	14.9	73t	5	2	12	6.0	13	0	

Jones' Best Games

RECEPTIONS	RECEIVING YARDS	LONG	TOUCHDOWNS
13 @ NYG (9/20/15)	300 vs. CAR (10/2/16)	81t vs. STL (9/15/13)	2, Eight Times
12, Two Times	259 @ GB (12/8/14)	80t, Two Times	Last @ DAL (9/27/15)
Last vs. CAR (10/2/16)	189 vs. ARI (11/30/14)	Last at TB (11/25/12)	
	182 vs. STL (9/15/13)		

FALCONS	PLAY	DFF RECL	IVING
PLAYER	ОРР	REC	YARDS
Julio Jones	SF	11	182
Julio Jones	GB	9	180
Alfred Jenkins	Dal	4	155
Michael Haynes	NO	6	144

NFL SINGLE GAME RECEIVING											
PLAYER	YR	TEAM	YDS								
Flipper Anderson	1989	RAM	336								
Calvin Johnson	2013	DET	329								
Stephone Paige	1985	KC	309								
Jim Benton	1945	RAM	303								
Cloyce Box	1950	DET	302								
Julio Jones	2016	ATL	300								

FALCONS	S ALL-TII	ne reci	EIVING
PLAYER	YRS	REC	YARDS
Roddy White	2005-15	808	10,863
Julio Jones	2011-17	506	7,784
Terance Mathis	1994-01	573	7,349
Alfred Jenkins	1975-83	360	6,267

FALCONS	FALCONS ALL-TIME RECEIVING											
PLAYER	YRS	REC	TD									
Roddy White	2005-15	808	63									
Terance Mathis	1994-01	573	57									
Andre Rison	1990-94	423	56									
Julio Jones	2011-17	506	40									
Alfred Jenkins	1975-83	360	40									

most ri	most rec. In first 80 cames										
PLAYER	YRS	GMS	REC								
Anquan Boldin	2003-08	80	502								
Julio Jones	2011-17	80	501								
Antonio Brown	2010-2015	80	469								
Larry Fitzgerald	2004-2009	80	448								
A.J. Green	2011-2016	80	447								

	201	6 G/	ME-	BY-0	GAI	IE S	TATI	ST	cs		
			REC	EIVIN	١G			RU	JSHII	NG	
DATE	OPP	REC	YDS	AVG	LG	TD	RUSH	YDS	AVG	LG	TD
9/11	ТΒ	4	66	16.5	25t	1	0	0	0.0	0	0
9/18 @	OAK	5	106	21.2	48	1	0	0	0.0	0	0
9/26@	NO	1	16	16.0	16	0	0	0	0.0	0	0
10/2	CAR	12	300	25.0	75t	1	0	0	0.0	0	0
10/9@	DEN	2	29	14.5	20	0	0	0	0.0	0	0
10/16@	SEA	7	139	19.9	36t	1	0	0	0.0	0	0
10/23	SD	9	174	19.3	50	0	0	0	0.0	0	0
10/30	GB	3	29	9.7	12	0	0	0	0.0	0	0
11/3 @	ΤB	8	111	13.9	21	1	0	0	0.0	0	0
11/13@	PHI	10	135	13.5	29	0	0	0	0.0	0	0
11/27	ARI	4	35	8.8	15	0	0	0	0.0	0	0
12/4	KC	7	113	16.1	21	0	0	0	0.0	0	0
12/11@	LA			NAC	TIVE						
12/18	SF		1	NAC	TIVE						
12/24@	CAR	4	60	15.0	22	0	0	0	0.0	0	0
1/1	NO	7	96	13.7	23	1	0	0	0.0	0	0
TOTALS		83	1,409	17.0	75t	6	0	0	0.0	0	0
CAREER		497	7,610	15.3	81t	40	14	94	6.7	27	0

	20	016 P	ost	2016 POSTSEASON STATISTICS													
			REC	EIVI	١G			RU	ISHI	١G							
DATE	OPP	REC	YDS	AVG	LG	TD	RUSH	YDS	AVG	LG	TD						
1/14	SEA	6	67	11.2	20	1	0	0	0.0	0	0						
1/22	GB	9	180	20.0	73t	2	0	0	0.0	0	0						
2/5	NE	4	87	21.8	27	0	0	0	0.0	0	0						
TOTALS		19	334	17.6	73t	3	0	0	0.0	0	0						

	2012 POSTSEASON STATISTICS										
			REC	EIVIN	١G			R	изні	NG	
DATE	OPP	REC	YDS	AVG	LG	TD	RUS	H YD	s avg	LG	TD
1/13	SEA	6	59	9.8	21	0	1	-1	-1.0	-1	0
1/20	SF	11	182	16.5	46t	2	0	0	0.0	0	0
TOTALS		17	241	14.2	46t	2	1	-1	-1.0	-1	0

	2011 POSTSEASON STATISTICS											
RECEIVING RUSHING												
DATE	OPP	REC	YDS	AVG	LG	TD	RUS	H YDS	S AVG	i LG	TD	
1/8	@ NYG	7	64	9.1	20	0	1	13	13.0	13	0	
τοται	LS	7	64	9.1	20	0	1	13	13.0	13	0	

	201	5 G/	AME-	BY-0	ĜΑΙ	IE S	TAT	IST	cs		
			REC	EIVIN	١G			R١	JSHI	NG	
DATE	OPP	REC	YDS	AVG	LG	TD	RUSH	I YDS	AVG	LG	TD
9/14	PHI	9	141	15.7	44	2	0	0	0.0	0	0
9/20@	NYG	13	135	10.4	37	0	0	0	0.0	0	0
9/27@	DAL	12	164	13.74	45T	2	0	0	0.0	0	0
10/4	HOU	4	38	9.5	19	0	0	0	0.0	0	0
10/11	WAS	5	67	13.4	20	0	0	0	0.0	0	0
10/15@	NO	6	93	15.5	30	0	0	0	0.0	0	0
10/25@	TEN	9	92	10.2	21	1	0	0	0.0	0	0
11/1	TB	12	162	13.5	35	1	0	0	0.0	0	0
11/8 @	SF	10	137	13.7	54	0	0	0	0.0	0	0
11/22	IND	9	160	17.8	36	0	0	0	0.0	0	0
11/29	MIN	5	56	11.2	19	0	0	0	0.0	0	0
12/6 @	ТΒ	8	93	11.6	25	0	0	0	0.0	0	0
12/13@	CAR	7	88	12.6	46	0	0	0	0.0	0	0
12/20@	JAX	9	118	13.1	23	1	0	0	0.0	0	0
12/27	CAR	9	178	19.8	70	1	0	0	0.0	0	0
1/3	NO	9	149	16.6	29	0	0	0	0.0	0	0
TOTALS		136	1,871	13.8	70T	8	0	0	0.0	0	0
CAREER		414	6,201	15.0	81T	34	14	94	6.7	27	0

	201	14 GA	ME-	BY-C	ЭАЛ	IE S	TAT	IST	ICS		
			REC	EIVIN	١G			R	JSHI	NG	
DATE	OPP	REC	YDS	AVG	LG	TD	RUSH	H YDS	6 AVG	LG	TD
9/7	NO	7	116	16.6	27	0	0	0	0.0	0	0
9/14 @	CIN	7	88	12.6	24	1	0	0	0.0	0	0
9/18	ТΒ	9	161	17.9	40	2	0	0	0.0	0	0
9/28@	MIN	6	82	13.7	21	0	0	0	0.0	0	0
10/5@	NYG	11	105	9.5	22	0	0	0	0.0	0	0
10/12	CHI	4	68	17	29	0	1	1	1	1	0
10/19@	BAL	5	56	11.2	24	0	0	0	0.0	0	0
10/26	DET	4	58	14.5	22	0	0	0	0.0	0	0
11/9 @	ΤB	8	119	14.9	39	0	0	0	0.0	0	0
11/16@	CAR	6	59	9.8	11	0	0	0	0.0	0	0
11/23	CLE	5	68	13.6	24	1	0	0	0.0	0	0
11/30	ARI	10	189	18.9	41	1	0	0	0.0	0	0
12/8 @	GB	11	259	23.5	79	1	0	0	0.0	0	0
12/14	PIT			NACT	IVE			IN.	ACTI	VΕ	
12/21@	NO	7	107	15.3	24	0	0	0	0.0	0	0
12/28	CAR	4	58	14.5	20	0	0	0	0.0	0	0
TOTALS		104	1,593	15.3	79	6	1	1	1	1	0
CAREER		278	4,330	15.6	81T	26	14	94	6.7	27	0

	201	3 GA	ME-	BY-0	A I	IE S	TATI	ST	CS		
			REC	EIVIN	١G			R١	JSHII	١G	
DATE	OPP	REC	YDS	AVG	LG	TD	RUSH	YDS	AVG	LG	TD
9/8 @	NO	7	76	10.9	22	1	0	0	0.0	0	0
9/15	STL	11	182	16.5	81	1	0	0	0.0	0	0
9/22@	MIA	9	115	12.8	28	0	1	7	7.0	7	0
9/29	NE	6	108	12.4	25	0	0	0	0.0	0	0
10/7	NYJ	8	99	12.4	46	0	0	0	0.0	0	0
10/20	TB			NJUR	ED	RESE	RVE				
10/27@	ARZ		I	NJUR	ED	RESE	RVE				
11/3 @	CAR		I	NJUR	ED	RESE	RVE				
11/10	SEA			NJUR	ED	RESE	RVE				
11/17@	TB		1	NJUR	ED	RESE	RVE				
11/21	NO		1	NJUR	ED	RESE	RVE				
12/1 @	BUF		1	NJUR	ED	RESE	RVE				
12/8 @	GB			NJUR	ED	RESE	RVE				
12/15	WAS		1	NJUR	ED	RESE	RVE				
12/23@	SF			NJUR	ED	RESE	RVE				
12/29	CAR			NJUR	ED	RESE	RVE				
TOTALS		41	580	14.1	81	2	1	7	7.0	7	0
CAREER		174	2,737	15.7	81T	20	13	93	7.2	19	0

	201	2 GA	ME-	BY-0	ЭАЛ	IE S	TAT	IST	ICS		
			REC	EIVIN	١G			R	USHI	NG	
DATE	OPP	REC	YDS	AVG	LG	TD	RUSI	H YD	s avg	LG	TD
9/9 @	KC	6	108	18.0	31	2	0	0	0.0	0	0
9/17	DEN	4	14	3.5	6	0	1	1	1.0	1	0
9/23@	SD	5	67	13.4	15	1	0	0	0.0	0	0
9/30	CAR	1	30	30.0	30	0	0	0	0.0	0	0
10/7@	WSH	10	94	9.4	29	1	1	1	1.0	1	0
10/14	OAK	4	63	15.8	25	0	0	0	0.0	0	0
10/28@	PHI	5	123	24.6	63	1	1	9	9.0	9	0
11/4	DAL	5	129	25.8	48	0	1	8	8.0	8	0
11/11 @	NO	4	75	18.8	52	0	0	0	0.0	0	0
11/18	ARZ	3	33	11.0	20	0	0	0	0.0	0	0
11/25@	TB	6	147	24.5	80	1	0	0	0.0	0	0
11/29	NO	5	48	9.6	18	0	0	0	0.0	0	0
12/9@	CAR	5	66	13.2	21	1	0	0	0.0	0	0
12/16	NYG	6	74	12.3	40	2	1	18	18.0	18	0
12/22@	DET	7	71	10.1	16	1	1	-7	-7.0	-7	0
12/30	TB	3	56	18.7	28	0	0	0	0.0	0	0
TOTALS		79	1,198	15.2	80T	10	6	30	5.0	27	0
CAREER		133	2,1157	16.2	80T	18	12	86	7.2	19	0

	201	11 GA	ME-	BY-G	AN	IE S	TAT	IST	ICS		
			REC	EIVIN	١G			R	USH	NG	
DATE	OPP	REC	YDS	AVG	LG	TD	RUS	H YD	S AVG	G LG	TD
9/11 @	CHI	5	71	14.2	32	0	0	0	0.0	0	0
9/18	PHI	2	29	14.5	15	0	0	0	0.0	0	0
9/25@	TB	6	115	19.2	49	0	1	-9	-9.0	-9	0
10/2 @	SEA	11	127	11.5	45	0	0	0	0.0	0	0
10/9	GB	1	16	16.0	16	0	1	17	17.0	17	0
10/16	CAR			NACT	FIVE						
10/23@	DET			NAC	FIVE						
11/6 @	IND	3	131	43.7	80	2	2	33	16.5	19	0
11/13	NO	2	9	4.5	6	0	0	0	0.0	0	0
11/20	TEN		1	NACT	FIVE						
11/27	MIN	0	0	0.0	0	0	0	0	0.0	0	0
12/4 @	HOU	4	68	17.0	26	0	0	0	0.0	0	0
12/11@	CAR	3	104	34.7	75	2	0	0	0.0	0	0
12/15	JAX	5	85	17.0	29	1	1	6	6.0	6	0
12/26@	NO	8	128	16.0	40	1	0	0	0.0	0	0
1/1	TB	4	76	19.0	48	2	1	9	9.0	9	0
TOTALS		54	959	17.8	80	8	6	56	9.3	19	0
CAREER		54	959	17.8	80	8	6	56	9.3	19	0





- » Originally selected by the Buffalo Bills in the second round (51st overall) of the 2009 NFL Draft.
- » Signed by the Tennessee Titans as an unrestricted free agent on March 14, 2013.
- Traded to the Atlanta Falcons on September 4, 2015 in exchange for a 2016 sixth round draft selection and a future conditional pick.

2017 (FALCONS)

» Blocked for an offense that has averaged 368 yards of total offense this season.

2016 (FALCONS)

- Started all 16 games at left guard, blocking for an offense that set a franchise record with 540 points and averaged 415.8 yards per game.
- Started at left guard and helped the offense total 528 yards, the seventh-highest output in franchise history, at Oakland (9/18). Blocked for a rushing attack that put up 139 yards, which marked the 10th time in the last two seasons Atlanta has eclipsed 100 rushing yards.
- Started at left guard and blocked for an offense that set a franchise record with 571 total yards against Carolina (10/2). Protected QB Matt Ryan as he became the 19th player in NFL history to throw for 500+ yards in a single game.

CAREER

- > Has started all 128 games of his eight year career. Is the one of two member of the 2009 NFL Draft class to start all 128 regular season games from 2009-16.
- Started all 16 games at left guard and blocked for an offense that ranked seventh in the NFL averaging 374.1 yards per game in 2015.
- Spent four seasons with the Bills, and started all 64 games during those four years.

- Started all 16 games at left guard, bringing his consecutive starting streak to 96 games—every game since entering the NFL as a 2009 second-round selection (51st overall). The streak ranks first among all NFL guards.
- » Signed with the Tennessee Titans as an unrestricted free agent in 2013 and started all 32 games during his two year tenure with the club.
- In 2012, anchored a Bills offensive line that held opponents to 30 sacks (fifth fewest in the AFC), while blocking for a rushing attack that averaged 138.6 yards per game, which ranked second in the AFC.
- In 2011, was a member of a Bills offensive front that led the NFL in fewest sacks allowed with 23.
- As a rookie in 2009, started all 16 games and was named to Sporting News' All-Rookie Team, Pro Football Weekly/Pro Football Writers of America's All-Rookie Team and Football Outsiders' All-Rookie Team..

COLLEGE

- > Closed out his career with a string of 35 consecutive starts at Oregon State (39 total for his career). In his last two seasons, he started 17 times at left tackle and nine times at right tackle.
- In 2008, was an All-American first-team selection by the American Football Coaches Association and Pro Football Weekly. Earned second-team honors from the Associated Press and was a first-team All-Pac 10 Conference and Academic All-Pac 10 choice. As a senior, served as team co-captain and started all 13 games at left offensive tackle.
- As a junior in 2007, was a second team All-Pac 10 Conference and Academic All-Pac 10 selection. Started the team's first nine games at right offensive tackle before shifting to the left side for his final four contests.

- » As a sophomore in 2006, named second-team Academic All-Pac 10 Conference choice, adding All-Pac 10 honorable mention while starting the final 10 games at right tackle.
- > As a redshirt freshman in 2005, saw action in every game, serving as the team's top reserve at both guard positions for the first 10 contests. Earned his first career start at right tackle in the season finale against Oregon.
- » Redshirted as a freshman in 2004.
- » Graduated from Oregon State in March 2009 with degrees in finance and sociology.

- » Enjoys traveling around the world. In March 2012, he visited the Great Wall of China and tobogganed down a stretch of the wall. He has also been to Phuket, Thailand where he had the opportunity to ride an elephant.
- » Enjoys fishing and once caught a 250-pound yellowfin tuna in Puerto Vallarta, Mexico. Most recently, he caught an 88-inch sailfish in Cancun.
- Has a signature ice cream that is named after him. Lake Effect Artisan Ice Cream in Buffalo created the Levitreland flavor, which is strawberry cheesecake ice cream with chocolatecovered pretzels throughout.
- Fancies himself as a coffee connoisseur. He is also a skilled grillmaster, utilizing his Big Green Egg to cook masterpieces in his backyard.

- Devite married his wife, Katie, on July 4, 2015 and swam with sharks in Bora Bora on his honeymoon.
- Earned Academic All-Pac 10 Conference honors four times.
- Was a SuperPrep Magazine selection as a senior at San Lorenzo Valley High School. Also named first-team All-CIF, first team All-Santa Cruz Coast League, and named to the all-region team by the San Jose Mercury News.
- » Named team captain and co-MVP as a senior, while also competing on the defensive line.
- As a junior, his team finished 13-0 and won the Central Coast Section title. Was an honorable mention all-state and first team all-conference as an offensive lineman as a junior, and second team as a defensive tackle.
- > Earned two letters in track throwing the shot put.
- > He has four brothers Erick Travis, Logan, and Ryan. Erick was an offensive guard at the University of Arizona (2002-06).
- » Follow Levitre on Twitter: @LevitreAndy
- » His last name is pronounced Luh-Vee-Tree.
- » Born Andrew Steven Levitre on May 15, 1986 in Los Gatos, Calif.

		L	EVITRE's	S CARE	ER GAI	nes pl	AYED/	STARTED	
2017	2016	2015	2014	2013	2012	2011	2010	2009	
ATL	ATL	ATL	TEN	TEN	BUF	BUF	BUF	BUF	
2/2	16/16	16/16	16/16	16/16	16/16	16/16	16/16	16/16	
TOTAL	5 130/13	80							



- » Originally selected by Cleveland Browns in first round (21st overall) of 2009 NFL Draft.
- » Signed to offer sheet by Jacksonville Jaguars on April 11, 2014. Re-signed by Browns after team exercised first-refusal rights on April 14, 2014.
- » Signed by the Atlanta Falcons as an unrestricted free agent on March 9, 2016.

2017 (FALCONS)

» Blocked for an offense that has averaged 368 yards of total offense this season..

2016 (FALCONS)

- Started all 16 games at center, blocking for an offense that set a franchise record with 540 points and averaged 415.8 yards per game.
- > Earned his fourth career Pro Bowl selection after anchoring the offensive line for the NFL's top scoring unit.
- Started at center and blocked for an offense that set a franchise record with 571 total yards against Carolina (10/2). Protected QB Matt Ryan as he became the 19th player in NFL history to throw for 500+ yards in a single game.

CAREER

- A four-time Pro Bowler (2016, 2015, 2013, 2010), has started all 117 games in which he has played. Is one of three centers in Browns history to earn multiple Pro Bowl honors.
- In 2015, Mack returned from injury to play in all 16 games and was selected to his third career Pro Bowl.
- » Played every offensive snap (4,998 consecutive) through his first 80 career games, and was one of only four NFL offensive linemen to play every offensive snap for his team since at least 2009.

- Played and started in five games during the 2014 season in Cleveland before going down with an injury. During those five games the offense averaged 26.8 points per game, 383.2 total yards per game, 146.4 rushing yards per game, and 4.4 yards per carry.
- In 2013, earned his second career Pro Bowl selection and was named a second-team AP All-Pro. Started all 16 games at center, playing all 1,106 offensive snaps.
- » Was voted a first-alternate to the AFC Pro Bowl squad after starting all 16 games at center in 2012. Part of an offensive line that helped Trent Richardson set Browns rookie records in rushing yards (950), rushing TDs (11) and total scrimmage yards (1,317).
- Started all 16 games at center in 2011, and did not miss an offensive snap, despite undergoing an appendectomy in October.
- In 2010, Mack was anchored an offensive line that helped Peyton Hillis rush for 1,177 yards and 11 touchdowns. Earned his first career Pro Bowl selection and was named to Sports Illustrated's All-Pro team.
- During his rookie season in 2009, Mack became the fifth rookie to start all 16 games at center, and helped his team record four consecutive games with more than 160 rushing yards.
- » Was named to the Pro Football Weekly/Professional Football Writers of America All-Rookie team and selected to USA Today's All-Joe team.
- > One of four rookie offensive linemen to start all 16 games in 2009, along with Buffalo's Andy Levitre (LG), Seattle's Max Unger (13 at RG, 3 at C) and Baltimore's Michael Oher (12 at RT, 4 at LT).
- » Became just the fifth NFL rookie to start all 16 games at C since 1998, joining Damien Woody (New England, 1999), Alex Stepanovich (Arizona, 2004), Nick Mangold (Jets, 2006) and Samson Satele (Miami, 2007).

COLLEGE

- » Was a two-time Rimington Trophy finalist, a two-time All-American and a four-time league academic honor roll honoree at California.
- » Awarded the Draddy Trophy as a senior, given to college football's top scholar-athlete.
- Named the PAC-10 Conference's 2008 Scholar-Athlete of the Year and was a member of ES-PN's All-Bowl Team in 2006 and 2008. Was a finalist for the Lowe's Senior CLASS Award, given for academic and athletic accomplishment.
- The 2008 winner of the Schlessinger Coaches Award, which recognizes outstanding athletic ability, academic success and community service at Cal.
- Did not allow any quarterback sacks or pressures on 397 pass plays in 2008. Was penalized just twice on a total of 832 snaps as a senior.
- Became the third player in PAC-10 Conference annals to receive the Morris Trophy in backto-back seasons. Led a line that allowed just 11 sacks in 2007, the third-lowest figure in the country that year. Redshirted as a freshman.
- > Earned a degree in legal studies, spent his senior season as a graduate student and is working towards his master's degree.

PERSONAL

Participated in the NFL's second annual "NFL Pro Hollywood Boot Camp" during the 2013 offseason, which offered a comprehensive overview of creative disciplines in the film industry including screen writing, directing, producing and film financing.

- » Attended San Marcos High School (Santa Barbara, Calif.). Played on both the offensive and defensive lines. Named the Channel League's co-Most Valuable Player on defense and a first team all-league selection. Was a two-time All-CIF choice and a three-time all-county and allleague member.
- » Named to Prep Star's All-West team as a senior, helping his team rush for 2,031 yards in 2003.
- Added four letters in wrestling, advancing to the state wrestling tournament as a CIF heavyweight champion and compiled a 28-2 record on the mat as a senior, when he ranked second in the state.
- Embarked on a weeklong visit to U.S. troops at military bases throughout Afghanistan and Kyrgyzstan during the 2011 offseason as part of the NFL-USO program; his father and cousin both served in the military.
- » Enjoys helping children, including through school visits and reading to kids.
- » An avid traveler who has visited Australia, Brazil, England, France, Greece, Indonesia, Italy, Japan, Spain, Taiwan, Thailand and Turkey.
- » An avid reader with diverse tastes, including historical-fiction, science-fiction and fantasy books.

			MACK'S	CAREE	r gam	IES PLI	AYED/S	STARTED
2017	2016	2015	2014	2013	2012	2011	2010	2009
ATL	ATL	CLE	CLE	CLE	CLE	CLE	CLE	CLE
2/2	16/16	16/16	5/5	16/16	16/16	16/16	16/16	16/16
TOTAL	s 119/11	9						



» Selected as a first round (6th overall) draft choice by Atlanta in 2014.

2017 (FALCONS)

» Blocked for an offense that has averaged 368 yards of total offense this season.

2016 (FALCONS)

- Started all 16 games at left tackle, blocking for an offense that set a franchise record with 540 points and averaged 415.8 yards per game.
- Started at left tackle and blocked for an offense that set a franchise record with 571 total yards against Carolina (10/2). Protected QB Matt Ryan as he became the 19th player in NFL history to throw for 500+ yards in a single game.

CAREER

- In three seasons, has started all 47 games that he has played in, including 46 straight games dating back to Week 3 of his rookie season. Has helped protect QB Matt Ryan who has thrown for 14,229 yards and 87 touchdowns during that span.
- Started all 16 games at left tackle and blocked for an offense that ranked seventh in the NFL averaging 374.1 yards per game in 2015. Protected Matt Ryan's blindside as the quarterback became one of four passers to throw for 4,000 yards in each of the last five seasons.
- Started 15 games at left tackle during his rookie season in 2014, and blocked for an offense that broke several franchise records.
- Started at left tackle and helped block for an offense that generated a franchise record 548 yards of total offense vs. New Orleans (9/7/14).

Started at left tackle and helped block for an offense that scored 56 points (2nd most in franchise history) and recorded 488 total yards vs Tampa Bay (9/18/14).

COLLEGE

- » Appeared in 52 games for Texas A&M, starting his final 46 contests, the first 33 at right tackle and the final 13 on the left side.
- » As a senior, was a consensus All-American and a unanimous All-Southeastern Conference first-team selection. He was recipient of the Bobby Bowden Award, presented for high performance on the field, in class and in the community.
- In 2012, earned first-team All-American honors from The NFL Draft Report and the Football Writers of America Association, adding second-team accolades from the Walter Camp Football Foundation and third-team recognition from the Associated Press.
- » As a sophomore, quickly developed into the cornerstone of the Aggies' offensive front that allowed just nine sacks in 13 games and set then-school records for total offense (seventh in the nation at 490.2 ypg), passing (291.1 ypg) and scoring (11th nationally at 39.08 ppg) offense. The sophomore delivered 13 touch-down-resulting blocks and 96 key blocks/knockdowns while helping the Aggies rush for 199.2 yard per game.
- In 2011, was named to ESPN.com's All-Big 12 Conference Freshman team and was an honorable mention All-Big 12 pick. He was one of 10 freshman to letter for the Aggies, starting the final seven games of the season.

PERSONAL

- » Matthews is the next to carry on the family NFL tradition. He is the fourth family member to be selected in the first round of the draft and the seventh to reach the National Football League.
- » Matthews' NFL linage began with Clay Matthews Sr., who played four seasons for the San Francisco 49ers in the 1950's. His father, Bruce Matthews, was a 14-time Pro Bowl selection and Green Bay Packers LB Clay Matthews III is his cousin.
- » Attended Elkins High School in Missouri City, Texas. Was named first-team all-district and all-greater Houston honoree. Matthews also had offers from Oklahoma, Alabama, Arkansas, Oregon, Texas, Texas Tech, USC and Stanford.

- » Was a consensus All-American selection in high school. Earned a five-star rating from Scout.com, as that recruiting service regarded him as the best offensive guard in the nation.
- » Rated as the seventh-best offensive tackle in the prep ranks, placed 48th on the Rivals100 team while also being named the eighth-best overall prospect in the state of Texas by Rivals. com.
- » A university studies major in the Mays Business School at Texas A&M.
- » Son of Carrie and Bruce Matthews.

		MA	TTHEWS	S CAREER GAMES PLAYED/STARTED
2017	2016	2015	2014	
ATL	ATL	ATL	ATL	
2/2	16/16	16/16	15/15	
TOTAL	s 49/49			



T Jake Matthews has started 49 games in four seasons with the Falcons.



>> Selected by the Falcons in the first round (17th overall) of the 2016 NFL Draft.

2017 (FALCONS)

» Has recorded 12 tackles (nine solo) with one tackle for loss in two games this season.

2016 (FALCONS)

- Started all 14 games in which he played. His 105 total tackles (72 solo) ranked second to fellow rookie Deion Jones for the team lead. Ranked second to Jones in tackles among all rookies. Also added two tackles for loss, five forced fumbles, one fumble recovery and seven passes defensed.
- > His five forced fumbles were the most by a defensive back since Dwight Lowery had five in 2008.
- » Made his playoff debut with a team-high nine tackles (eight solo) in Atlanta's Divisional Round win over Seattle.

COLLEGE

Started 19 of the 34 games he played in during his three years as a Gator. During his first year as a starter in 2014 he racked up 45 total tackles and three interceptions, which was the second highest total on the team. Two of those interceptions that season came against the University of Kentucky, which became a new career high for most interceptions in a game.

	2017	G/	ME	-BY-0	AME	STA	TIST	rics		
DATE	OPP	тк	so	SK	YDS	INT	YDS	FF	FR	PD
9/10	@CHI	5	4	0.0	0.0	0	0	0	0	0
9/17	GB	7	5	0.0	0.0	0	0	0	0	0
9/24	@DET	-	-			-	-	-	-	-
10/1	BUF	-	-			-	-	-	-	-
10/15	MIA	-	-			-	-	-	-	-
10/22	@NE	-	-			-	-	-	-	-
10/29	@NYJ	-	-			-	-	-	-	-
11/5	@CAR	-	-			-	-	-	-	-
11/12	DAL	-	-			-	-	-	-	-
11/20	@SEA	-	-			-	-	-	-	-
11/26	ΤВ	-	-			-	-	-	-	-
12/3	MIN	-	-			-	-	-	-	-
12/7	NO	-	-			-	-	-	-	-
12/18	@TB	-	-			-	-	-	-	-
12/24	@NO	-	-	-,-		-	-	-	-	-
12/31	CAR	-	-			-	-	-	-	-
TOTALS		12	9	0.0	0.0	0	0	0	0	0
CAREER		117	81	0.0	0.0	0	0	5	1	8

- Played in 12 games and started 11 times at safety as a senior in 2015. Finished third on the team with 96 total tackles, including a teamhigh 51 solo tackles. Had 3.5 tackles-for-loss and 2.0 sacks on the year.Posted a career high 14 tackles against Tennessee and at LSU. Led the team in tackles five times on the season.
- Played in 10 games, starting eight times at safety in 2014. Totaled 45 tackles on the season and ranked second with three interceptions. Earned Honorable Mention CFPA Defensive Back of the Week honors after his performance at Alabama, leading the team with 10 tackles while forcing a fumble and returning a fumble 49 yards for a touchdown. Also led the team in tackles against Missouri (10 tackles) and East Carolina (8). Named to the SEC Academic Honor Roll.

- Played in all 12 games as a true freshman in 2013. Was a key member on special teams who tied for the team lead with five special teams tackles. Also saw time as a backup at safety.
- » Joined Florida teammate Vernon Hargreaves III to become the second set of SEC defensive backs from the same school to be selected during the first round of the NFL Draft.

COLLEGE

- > Totaled over 70 tackles and had four interceptions as a senior at South Sumter. Was an All-State selection as a junior. Invited to "The Opening", an all-star summer prospect camp held on the Nike Campus.
- » As a junior, Neal had 151 tackles (68 solo, 83 assists), four interceptions, one of which he returned 20 yards for a touchdown, as well as four forced fumbles, five pass deflections and one offensive touchdown as a goal-line fullback.
- » Picked the Gators over offers from UCF, USF, Duke, Georgia Tech, Kentucky and South Carolina...Coached by Inman Sherman.

					NE	AL'S	CARE	ER S	TATI	STIL	5						
YEAR	ł	GP/GS	тк	so	AST	SK	YDS	INT	YDS	LG	TD	PD	FF	FR	YDS	TD	
2016	ATL	14/14	105	72	33	0.0	0.0	0	0	0	0	7	5	1	0	0	
2017	ATL	2/2	12	9	3	0.0	0.0	0	0	0	0	0	0	0	0	0	
ΤΟΤΑ	۱L	16/16	117	81	36	0.0	0.0	0	0	0	0	7	5	1	0	0	

					neal	'S PO	STSE	ISOI	1 STA	TIS	TICS	1					
YEAR		GP/GS	тк	SO	AST	SK	YDS	ΙΝΤ	YDS	LG	TD	PD	FF	FR	YDS	TD	
2016	ATL	3/3	28	22	6	0.0	0.0	0	0	0	0	0	0	0	0	0	
ΤΟΤΑ	L	3/3	28	22	6	0.0	0.0	0	0	0	0	0	0	0	0	0	

DATE	OPP	тк	so	SK	YDS	INT	YDS	FF	FR	PD		
9/11	ТΒ			IN	ΙΑΟΤΙΝ	/E						
9/18	@OAK	@OAK INACTIVE										
9/26	@NO	4	3	0.0	0.0	0	0	0	0	1		
10/2	CAR	9	6	0.0	0.0	0	0	0	0	0		
10/9	@DEN	8	6	0.0	0.0	0	0	1	0	0		
10/16	@SEA	11	5	0.0	0.0	0	0	1	0	1		
10/23	SD	9	7	0.0	0.0	0	0	0	0	0		
10/30	GB	8	4	0.0	0.0	0	0	1	0	0		
11/3	@TB	8	6	0.0	0.0	0	0	0	0	0		
11/23	@PHI	9	9	0.0	0.0	0	0	1	0	1		
11/27	ARI	6	4	0.0	0.0	0	0	0	0	0		
12/4	KC	7	3	0.0	0.0	0	0	0	0	0		
12/11	@LA	8	6	0.0	0.0	0	0	0	0	1		
12/18	SF	10	5	0.0	0.0	0	0	0	1	2		
12/24	@CAR	3	3	0.0	0.0	0	0	0	0	1		
1/1	NO	5	5	0.0	0.0	0	0	1	0	1		
TOTALS		105	72	0.0	0.0	0	0	5	1	8		
CAREER		105	72	0.0	0.0	0	0	5	1	8		

	20)16 P	os	TSEA	SON S	STAT	ISTI	cs		
DATE	OPP	тк	so	sк	YDS	INT	YDS	FF	FR	PD
1/14	SEA	9	8	0.0	0.0	0	0	0	0	0
1/22	GB	6	5	0.0	0.0	0	0	0	0	0
2/5	NE	13	9	0.0	0.0	0	0	0	0	0
TOTALS		28	22	0.0	0.0	0	0	0	0	0

2016 GAME-BY-GAME STATISTICS



» Signed by the Atlanta Falcons as a college free agent following the 2016 NFL Draft.

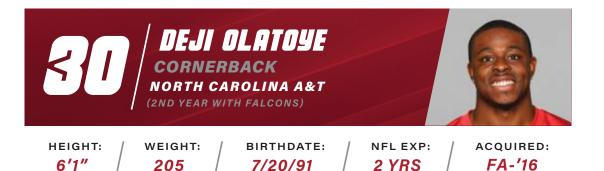
2016 (FALCONS)

» Promoted to the active roster on October 18. Saw action in three games, totaling three tackles (two solo).

COLLEGE

- > Team Captain as a senior in 2015. He was named the team's 2015 Student-Athlete of the Year.
- Started at nickel for the Owls in 2014. Ended his junior campaign fifth on the team with 60 tackles, two interceptions and three passes defended...named the team's Comeback Player of the Year at the season ending banquet.

- » Attended Braden River High School.
- » Majored in Mechanical engineering major.



- » Originally signed by the Baltimore Ravens as a college free agent following the 2014 NFL Draft.
- Signed to the Kansas City Chiefs practice squad on October 8, 2014. Signed to the active roster on December 30, 2014.
- » Signed to the Dallas Cowboys practice squad on September 9, 2015. Signed to the active roster on November 18, 2015.
- » Signed to the Atlanta Falcons pracitce squad on September 5. 2016. Promoted to the active roster on November 23, 2016.

2017 (FALCONS)

» Has seen action on special teams in two games this season.

2016 (FALCONS)

» Played in five games, making four tackles (three solo) with three passes defensed.

CAREER

» Spent the 2015 season as a member of the Dallas Cowboys. Made his first start in the fifteenth game of the season against the Buffalo Bills in place of an injured Morris Claiborne. He registered five tackles, one pass defensed and an interception.

COLLEGE

- » Spent the first two seasons of his college career at the University of Colorado...His presence made a strong Aggies secondary even stronger.
- > Has good size for a cornerback, which makes him good against the run and able to defend tall receivers...A second year in the Aggies defensive system will be a plus for the secondary...In addition to playing cornerback, he also played some free safety in 2012.

	2017	G/	AME	-BY-C	<i>AME</i>	STA	TISI	ICS		
DATE	OPP	тк	so	SK	YDS	INT	YDS	FF	FR	PD
9/10	@CHI	0	0	0.0	0.0	0	0	0	0	0
9/17	GB	0	0	0.0	0.0	0	0	0	0	0
9/24	@DET	-	-			-	-	-	-	-
10/1	BUF	-	-			-	-	-	-	-
10/15	MIA	-	-			-	-	-	-	-
10/22	@NE	-	-			-	-	-	-	-
10/29	@NYJ	-	-			-	-	-	-	-
11/5	@CAR	-	-			-	-	-	-	-
11/12	DAL	-	-			-	-	-	-	-
11/20	@SEA	-	-			-	-	-	-	-
11/26	ТΒ	-	-			-	-	-	-	-
12/3	MIN	-	-			-	-	-	-	-
12/7	NO	-	-			-	-	-	-	-
12/18	@TB	-	-			-	-	-	-	-
12/24	@NO	-	-	-,-	-,-	-	-	-	-	-
12/31	CAR	-	-			-	-	-	-	-
TOTALS		0	0	0.0	0.0	0	0	0	0	0
CAREER		17	13	0.0	0.0	1	0	0	0	4

Has impressive 98 ½ inch reach...Also has an outstanding 33 ½ inch vertical along with a nearly 10-foot broad jump...A speech major, Olatoye earned a 3.2 grade point average during the 2012-13 academic school year.

- He was born July 20, 1991, in Cleveland. He is an accomplished soccer player, having played through is freshman year in high school.
- > His teams won four state championships and he was a team captain and won most valuable player of a couple of tournaments. He played on a team that twice traveled to Europe to play, one time to Amsterdam and another to Spain.
- He is active in the community and his most memorable experience was when he visited the East Side Community Center and spent time with the kids.



- » Signed by the Minnesota Vikings on April 29,2012.
- » Signed to the Jacksonville Jaguars practice squad on September 17, 2012.
- >> Claimed off Waivers by the Browns on September 6, 2015.
- » Signed by the Atlanta Falcons on August 19,2017.

2017 (FALCONS)

» Inactive for two games this season.

CAREER

- He went on to play every game for the Browns in 2015, while starting in four. Last season, he played and started in all 16 games for Cleveland.
- » Played in 26 games, with 23 starts over three years for the Jaguars.

- » Native of Tillonsburg, Ontario.
- » Moved to the United States as a high school senior to attend Rok Union Military Academy in Fork Union, VA.



- » Originally selected by the Kansas City Chiefs in the first round (11th overall) of the 2012 NFL Draft.
- » Signed by the Atlanta Falcons as a free agent on March 16, 2017.

2017 (FALCONS)

Started two at defensive tackle and posted one tackle and one quarterback this season.

2016 (CHIEFS)

Played in all 16 games, while recording 27 total tackles - 18 solo - with 1.5 sacks, three passes defensed, and one forced fumble.

CAREER

- The two-time Pro Bowler from the University of Memphis has been a key contributor for the Kansas City Chiefs since being drafted in 2012. The former first round selection has recorded 201 total tackles in 80 games played - 78 started - while also recording 13 sacks, 12 passes defensed, two forced fumbles and one fumble recovery.
- Scored his first career rushing touchdown on a one-yard run against San Diego in Qualcomm Stadium on 11/22/15, making him the heaviest player in NFL history to find the end zone.
- In 2013, Poe was selected to his first career Pro Bowl. That season he recorded 4.5 sacks and 52 total tackles - 43 solo - along with four passes defensed. He followed that year up with another Pro Bowl selection in 2014, while posting a career high six sacks and 46 total tackles.
- » Was named second-team All-Pro by the Associated Press following the 2013 season.

	2017	G/	A M E	-BA-(<i>AME</i>	SIA	IISI	ics		
DATE	OPP	тк	so	SK	YDS	INT	VDC	FF	FR	PD
		IK	30	эк			105	rr.	гк	PD
9/10	@CHI	0	0	0.0	0.0	0	0	0	0	0
9/17	GB	1	1	0.0	0.0	0	0	0	0	0
9/24	@DET	-	-			-	-	-	-	-
10/1	BUF	-	-			-	-	-	-	-
10/15	MIA	-	-			-	-	-	-	-
10/22	@NE	-	-			-	-	-	-	-
10/29	@NYJ	-	-			-	-	-	-	-
11/5	@CAR	-	-			-	-	-	-	-
11/12	DAL	-	-			-	-	-	-	-
11/20	@SEA	-	-			-	-	-	-	-
11/26	ΤВ	-	-			-	-	-	-	-
12/3	MIN	-	-			-	-	-	-	-
12/7	NO	-	-			-	-	-	-	-
12/18	@TB	-	-			-	-	-	-	-
12/24	@NO	-	-			-	-	-	-	-
12/31	CAR	-	-			-	-	-	-	-
TOTALS		1	1	0.0	0.0	0	0	0	0	0
CAREER		201	156	13.0	65.0	0	0	2	1	12

» Earned Kansas City's Mack Lee Hill Award as the team's top rookie or first-year player after recording 38 tackles (28 solo), including three for loss, three QB pressures and four passes defensed in 2012.

COLLEGE

- » Became the third first-round draft selection in Memphis football history ... Saw action in 35 games (30 starts) in three seasons with the Tigers.
- Started all 12 games as a junior in 2011. Named to The NFL Draft Report's All-America Dream Team as the scouting information service rated him as the best down lineman eligible for the 2012 NFL Draft.
- » Named a second-team All-Conference USA choice and was named the Tigers' Most Valuable Player and Defensive Player of the Year.
- Started all 12 games at left defensive tackle as a sophomore in 2010. Earned All-Conference USA honorable mention accolades.

» Appeared in 11 games (six starts) as a true freshman in 2009. Named to the Conference USA All-Freshman team. Majored in Child and Family Studies at Memphis..

PERSONAL

- » Attended Wooddale High School in Memphis, Tenn., where he was a two-star prospect who ranked 19th on the Rivals.com Tennessee Top 20 List.
- » Added all-state honors from Tennessee Football Magazine and was an All-Shelby County and Class 5A All-Region VIII selection for the

Cardinals in 2007, posting 63 tackles with 8.0 sacks during his junior campaign.

- » Named a Best of the Preps All-Metro selection in track as a junior after capturing the shot put title for Class 3-A at the state meet with a throw of 56-3.25.
- » Defended his title as a senior with a throw of 54-1.25 and also won the discus event in the state meet with a throw of 156-1 while claiming city, district and region track titles.

	POE'S CAREER STATISTICS																
YEAR		GP/GS	тк	SO	AST	SK	YDS	INT	YDS	LG	TD	PD	FF	FR	YDS	TD	
2012	KC	16/16	38	28	10	0.0	0.0	0	0	0	0	4	0	0	0	0	
2013	KC	15/15	51	43	8	4.5	30.5	0	0	0	0	4	0	0	0	0	
2014	KC	16/16	45	37	8	6.0	30.5	0	0	0	0	1	0	0	0	0	
2015	KC	15/13	39	29	10	1.0	2.0	0	0	0	0	0	1	1	0	0	
2016	KC	16/16	27	18	9	1.5	2.5	0	0	0	0	3	1	0	0	0	
2017	ATL	2/2	1	1	0	0.0	0.0	0	0	0	0	0	0	0	0	0	
ΤΟΤΑΙ		80/78	201	156	45	13.0	65.5	0	0	0	0	12	2	1	0	0	



DT Dontari Poe has totaled 201 tackles in 80 career games.



» Signed by the Atlanta Falcons as a college free agent following the 2016 NFL Draft.

2017 (FALCONS)

> Has posted 13 tackles (10 solo) while adding one sack, one tackle for loss, two quarterback hits, and one pass defense.

2016 (FALCONS)

- Played in all 16 games with nine starts after making the team as a college free agent. Recorded 57 tackles (41 solo), nine passes defensed, three tackles for loss, one sack, and two fumble recoveries.
- Played 49 of 75 defensive snaps at Oakland (9/18). Collared four total tackles (three solo) and added one tackle on special teams. According to Pro Football Focus, allowed two receptions for 12 yards on three targets.
- » Posted the first sack of his career against Arizona (11/27). Dropped QB Carson Palmer for an eight-yard loss on a second-down play in the fourth quarter.

COLLEGE

Played in all 14 games and started six times at the nickel position in 2015...Totaled 40 tackles on the season and was second on the team with 10 pass breakups...Also had 3.5 tackles-forloss and recovered a fumble.

	2017	G/	ME	-BY-(GAME	STA	TIST	rics		
DATE	ОРР	тк	so	SK	YDS	INT	YDS	FF	FR	PD
9/10	@CHI	7	6	1.0	12.0	0	0	0	0	0
9/17	GB	6	4	0.0	0.0	0	0	0	0	1
9/24	@DET	-	-			-	-	-	-	-
10/1	BUF	-	-			-	-	-	-	-
10/15	MIA	-	-			-	-	-	-	-
10/22	@NE	-	-			-	-	-	-	-
10/29	@NYJ	-	-			-	-	-	-	-
11/5	@CAR	-	-			-	-	-	-	-
11/12	DAL	-	-			-	-	-	-	-
11/20	@SEA	-	-			-	-	-	-	-
11/26	ТΒ	-	-			-	-	-	-	-
12/3	MIN	-	-			-	-	-	-	-
12/7	NO	-	-			-	-	-	-	-
12/18	@TB	-	-			-	-	-	-	-
12/24	@NO	-	-			-	-	-	-	-
12/31	CAR	-	-			-	-	-	-	-
TOTALS		13	10	1.0	12.0	0	0	0	0	1
CAREER		71	52	2.0	20.0	1	24	0	2	10

In 2014, he played in all 12 games and started 10 times...Played corner and nickel positions... Totaled 45 tackles and led the team with four interceptions on the year...Ranked fifth in the SEC in passes defended per game (1.17).

- Participant in the 2012 Under Armour All-American Game...Selected to the AP Class 5A All-State First Team.
- Led Southeast High School to the regional finals and a 7-3 record as a senior.



- » Originally selected by the Houston Texans in the second round (42nd overall) of the 2011 NFL Draft out of Arizona.
- » Signed by the Atlanta Falcons as a free agent on March 10, 2015.

2017 (FALCONS)

» Enjoyed one of his best games as a Falcon, recording five tackles, two sacks, and three tackles for loss in Atlanta's season opening win. Sealed the victory, sacking QB Mike Glennon on fourth-and-goal from the Falcons 5-yard line at the end of the game.

2016 (FALCONS)

- Played in 15 games with seven starts while totaling 21 tackles, 2.0 sacks, two tackles for loss, one forced fumble, and one pass defense.
- » Posted his first sack as a Falcon against San Diego (10/23), dropping Philip Rivers for a fiveyard loss.
- Dropped QB Russell Wilson for a seven-yard sack and added three tackles in Atlanta's Divisional Playoff win over Seattle.

CAREER

- > Has started 89 of 65 career games, recording 253 tackles (152 solo), 18.5 sacks, one interception, one forced fumble, and two fumble recoveries in seven NFL seasons.
- Played in 13 games with five starts while posting 13 tackles (seven solo). Helped set the edge for a defense that allowed 105 rushing yards per game.
- » Made his Falcons debut, starting at linebacker and posting a pair of tackles and one tackle for loss against Houston (10/4).

	2017	G/	A M E	-BY-	<i>i</i> AME	SIA	1151	ics		
DATE	OPP	тк	so	SK	YDS	INT	YDS	FF	FR	PD
9/10	@CHI	5	5	2.0	21.0	0	0	0	0	0
9/17	GB	0	0	0.0	0.0	0	0	0	0	0
9/24	@DET	-	-			-	-	-	-	-
10/1	BUF	-	-			-	-	-	-	-
10/15	MIA	-	-			-	-	-	-	-
10/22	@NE	-	-			-	-	-	-	-
10/29	@NYJ	-	-			-	-	-	-	-
11/5	@CAR	-	-			-	-	-	-	-
11/12	DAL	-	-			-	-	-	-	-
11/20	@SEA	-	-			-	-	-	-	-
11/26	ТΒ	-	-			-	-	-	-	-
12/3	MIN	-	-			-	-	-	-	-
12/7	NO	-	-			-	-	-	-	-
12/18	@TB	-	-			-	-	-	-	-
12/24	@NO	-	-			-	-	-	-	-
12/31	CAR	-	-			-	-	-	-	-
TOTALS		5	5	2.0	21.0	0	0	0	0	0
CAREER		253	152	16.5	95.5	1	4	2	2	11

- Started 52 of 59 games, recording 211 tackles (122 solo), 14.5 sacks, one interception, one forced fumble, and two fumble recoveries in four seasons with the Houston Texans.
- Started 13 of 16 games and finished with 41 tackles, three sacks, 10 quarterback hits, five tackles for loss, four passes defensed, and one interception in 2014.
- » Snagged his first career interception at Oakland (9/14), picking off QB Derek Carr.
- Started all 16 games at strong side linebacker for the first time in his career and totaled career-highs with 87 tackles (48 solo) and nine tackles for loss to go along with six quarterback hits and three sacks in 2013.
- Started in all 12 games he played and recorded 42 tackles (23 solo), 2.5 sacks and a forced fumble in 2012.
- » As a rookie in 2011, started 11 of 16 games, and recorded 44 tackles (30 solo), two fumble recoveries, and a franchise-rookie record with six sacks.

COLLEGE

- Started 34 of 45 games at Arizona, recording 114 tackles (61 solo), 17 sacks and 25 tackles for loss for his career. He also forced four fumbles and deflected four pass attempts.
- Earned first-team All-Pac-10 honors after starting all 13 games in his senior season with the Wildcats, tallying a career-best 47 tackles, 6.5 sacks and 10 tackles for loss along with two passes defensed and one forced fumble.
- Started 8-of-10 games in 2009, recording 23 tackles (19 solo), 2.0 sacks, contributing to a defensive unit that ranked fourth in the Pac 10 and 29th nationally in yards per game allowed (120.5).
- Enjoyed a breakout season as a sophomore in 2008 when he started all 13 games at defensive end and garnered an All-Pac-10 honorable mention, as he delivered 38 tackles (26 solos) with 9.5 stops for losses for 59 yards and a team-high eight sacks for 57 yards and added three forced fumbles, a quarterback hurry and two pass deflections.

» Switched to defensive end in 2007 after opening the season contending for H-back duty and saw action in the final nine games of the season as a backup defensive end and on special teams and delivered seven tackles (four solos) with one assisted sack for five yards.

- Attended Sabino High School (Tucson, Ariz.), playing football for head coach Jay Campos. Helped the Sabercats to an 8-3 record as a junior in 2004 and earned first-team all-league, honorable mention all-state and Arizona Daily Star All-Southern Arizona honorable mention as a junior while rushing for 350 yards and seven touchdowns.
- Led the Sabercats to a 10-4 overall record as a senior in 2005 and earned Tucson Citizen first-team All-3A-4A and Arizona Daily Star first-team All-Southern Arizona while posting 38 tackles and three sacks from the defensive line as a senior.

	REED'S CAREER STATISTICS														
YEAR	GP/GS	тк	SO	AST	SK	YDS	INT	YDS	LG	TD	PD	FF	FR	YDS	TD
2011 HOU	16/11	44	30	14	6.0	36.0	0	0	0	0	3	0	2	0	0
2012 HOU	12/12	42	23	19	2.5	11.5	0	0	0	0	3	1	0	0	0
2013 HOU	16/16	87	48	39	3.0	17.0	0	0	0	0	0	0	0	0	0
2014 HOU	16/13	41	25	16	3.0	19.0	1	4	0	0	4	0	0	0	0
2015 ATL	13/5	13	7	6	0.0	0.0	0	0	0	0	0	0	0	0	0
2016 ATL	15/7	21	14	7	2.0	12.0	0	0	0	0	1	1	0	0	0
2017 ATL	2/1	5	5	0	2.0	21.0	0	0	0	0	0	0	0	0	0
TOTAL	90/65	253	152	101	16.5	95.5	1	4	0	0	11	2	2	0	0

	REED'S POSTSEASON STATISTICS														
YEAR	GP/GS	тк	so	AST	SK	YDS	INT	YDS	LG	TD	PD	FF	FR	YDS	TD
2011 HOU	2/2	13	9	4	3.5	23.0	0	0	0	0	0	1	0	0	0
2012 HOU	2/2	6	4	2	1.5	4.5	0	0	0	0	0	0	0	0	0
2016 ATL	3/1	7	6	1	1.0	7.0	0	0	0	0	0	0	0	0	0
TOTAL	7/5	26	19	7	6.0	34.5	0	0	0	0	0	1	0	0	0



- » Originally signed by the Jacksonville Jaguars as a college free agent following the 2013 NFL Draft.
- » Signed by the Chicago Bears on September 29, 2015.
- » Signed by the Atlanta Falcons on March 16, 2016.

2016 (FALCONS)

Played in all 16 games, seeing action on defense and special teams. Totaled 23 tackles (13 solo) and one fumble recovery. Also added seven tackles on special teams (five solo).

CAREER

- Has seen action in 59 games with seven starts as a member of the Falcons, Chicago Bears and Jacksonville Jaguars.
- Played in 16 games with three starts, notching 23 tackles (13 solo) on defense and seven special teams tackles.
- » Played in 13 games with one start in 2015. Logged 15 total tackles (14 solo).
- > Totaled 54 tackles (43 solo) with one pass defense in three seasons in the NFL.

COLLEGE

- » Played in 45 games over four seasons at the University of Virginia.
- > As a senior in 2012, earned All-ACC honorable mention honors as well as Coaches All-ACC honorable mention and was one of UVA's four team captains. Started 10 games and finished second on the team with 90 tackles.

- » Reynolds ranked eighth in the ACC with 90 tackles and was second on the team with 9.5 tackles for loss during his senior season.
- > One of 13 Cavaliers to start all 13 games in 2011. Ranked second on the team with 81 tackles and had seven tackles for a loss of 21 yards. Set a career high with 12 tackles against Southern Miss.
- During his sophomore season, moved from safety to linebacker. He appeared in all 12 games, making 11 starts, and led teh team with 66 tackles. Added seven tackles for loss.
- » Appeared in 10 games all on special teams during his freshman season.

- Attended Maury High School in Norfolk, Virginia where he played virtually all the skill positions including wide receiver, tailback, quarterback, safety and linebacker.
- » Earned first-team all-district at linebacker and second-team all-district at wide receiver as a senior. Was also named a second-team Virginian-Pilot all-Tidewater as a linebacker.
- Finished his senior year with 99 tackles. He caught 18 passes for 527 yards and four touch-downs as a junior and was named all-district wide receiver. Defensively, had 73 tackles and an interception and was a second-team all-district selection as a utility player. Also played basketball.



- Originally selected by the Arizona Cardinals in the third round (88th overall) of the 2010 NFL Draft.
- » Signed by the Washington Redskins on March 11, 2014.
- » Signed by the Detroit Lions on June 13, 2016.
- » Signed by the Atlanta Falcons on March 14, 2017.

2017 (FALCONS)

Has returned three punts for 24 yards (8.0 yards per return) and three kickoffs for 42 yards in two games this season.

2016 (LIONS)

- » Played in all 16 games, totaling 14 catches for 188 yards with one touchdown.
- » Averaged 12.3 yards per punt return with two return touchdowns. Totaled 246 yards on 20 punt returns. Also added 747 yards on 33 kickoff returns, averaging 22.6 yards per return.

CAREER

Has played in 103 career games with 40 starts, while tallying 243 receptions for 2,899 yards and 14 touchdowns over his seven-year career.

- Played in 62 games with 35 starts over four years with the Cardinals, while posting 182 receptions for 2,123 receiving yards and 11 touchdowns.
- Saw action in 25 games over two seasons in Washington. Caught 47 passes for 588 yards (12.5 yards per catch) with two touchdowns. Also averaged 7.4 yards per punt return and 25.4 kickoff return.

COLLEGE

- Played football and ran track at the Citadel the Military College of the South - where he recorded 286 receptions for 3,743 yards with 36 touchdowns.
- » Was a member of the the school's Penn Relays winning 4x100-meter relay team. Also competed in the 400 and 200 for the Bulldogs.

- » A native of Columbia, South Carolina, Roberts attended Spring Valley High School, where he was an all-region and all-area selection in football and was an all-state performer on the track.
- » Son of Stephen and Dorothy Roberts.
- Graduated in three and a half years with a degree in accounting.

				ROE	erts'	CAREEI	R STA	TISTIC	5	and the second second				
				RE	CEIVI	١G		RUSHING						
YEAR		GP/GS	REC	YDS	AVG	LG	TD	ATT	YDS	AVG	LG	TD		
2010	ARI	15/2	24	307	12.8	74	2	0	0	0.0	0	0		
2011	ARI	16/16	51	586	11.5	45	2	3	27	9.0	12	0		
2012	ARI	15/15	64	759	11.9	46	5	4	29	7.3	15	0		
2013	ARI	16/2	43	471	11.0	34	2	0	0	0.0	0	0		
2014 V	WAS	16/4	36	453	12.6	61	2	2	21	10.5	19	0		
2015 V	WAS	9/0	11	135	12.3	38	0	0	0	0.0	0	0		
2016 [DET	16/1	14	188	13.4	44	1	0	0	0	0	0		
TOTAL	LS	103/40	243	2,899	11.9	74	14	9	77	8.6	19	0		

			ROE	BERTS'	RETURI	T STA	TISTI	5	/			
			PUNT	Γ RETU	RNS			кіско	FF RE	TURM	١S	
YEAR	NO	FC	YDS	AVG	LG	TD	NO	YDS	AVG	LG	TD	
2010 ARI	35	8	263	7.5	25	0	14	326	23.3	47	0	
2011 ARI	2	0	-3	-1.5	-1	0	2	33	16.5	21	0	
2012 ARI	3	0	15	5.0	10	0	0	0	-	-	0	
2013 ARI	0	1	0	0.0	0	0	5	57	11.4	19	0	
2014 WAS	28	25	208	7.4	37	0	30	710	23.7	45	0	
2015 WAS	0	0	0	-	-	0	7	231	33.0	99t	1	
2016 DET	20	16	246	12.3	85t	2	33	747	22.6	42	0	
2017 ATL	3	1	24	8.0	15	0	3	42	14.0	16	0	
TOTALS	91	50	753	8.3	85t	2	89	2,089	23.5	99t	1	



- Selected as a first round (3rd pick overall) draft choice by Atlanta in 2008.
- » Signed a five-year contract extension on July 25, 2013.

2017 (FALCONS)

- > Has completed 69 percent of his passes (40of-58) for 573 yards with two touchdowns and a 112.2 QB rating in two games this season.
- Connected with TE Austin Hooper for an 88yard touchdown, the longest by a tight end in a Week 1 game in NFL history at Chicago.

2016 (FALCONS)

- Named NFL MVP and Offensive Player of the Year by the Associated Press after completing 69.9 percent of his passes for 4,944 yards with 38 touchdowns and a 117.1 passer rating. Posted a QB rating above 100 in 12 of 16 games in 2016, tying Tom Brady and Steve Young for the second most such games in a single season.
- > Earned his fourth career Pro Bowl nod and his first AP All Pro selection.
- Set franchise records for passing yards (4,944), touchdowns (38), passer rating (117.1), completion percentage (69.9), and 25+ yard passes (42).
- » Ryan's 117.1 passer rating was the fifth highest in a single season in NFL history.
- » Led the league with 9.3 yards per attempt, the highest mark since Kurt Warner in 2000 and the best average of any quarterback attempting 500 passes.
- Set an NFL record by completing touchdown pases to 13 different receivers in 2016.
- Completed 17-of-23 passes for 284 yards and threw a pair of touchdowns in Super Bowl LI against New England. His 144.1 passer rating was the fourth-highest in Super Bowl history.

2017 GAME-BY-GAME STATISTICS													
					PASS	5 I N	١G				R	US	Н
DATE	OPP	ATT	CON	1 YDS	PCT 1	٢D	INT	г lg	SK	RTG	ATT	YDS	TD
9/11	ТΒ	30	21	321	70.0	1	0	88t	2/13	116.1	3	11	0
9/18 @	OAK	28	19	252	68.0	1	0	34	3/29	108.0	1	8	0
9/26@	NO	-	-	-		-	-	-	-		-	-	-
10/2	CAR	-	-	-		-	-	-	-		-	-	-
10/9@	DEN	-	-	-		-	-	-	-		-	-	-
10/16@	SEA	-	-	-		-	-	-	-		-	-	-
10/23	SD	-	-	-		-	-	-	-		-	-	-
10/30	GB	-	-	-		-	-	-	-		-	-	-
11/3 @	ТΒ	-	-	-		-	-	-	-		-	-	-
11/13@	PHI	-	-	-		-	-	-	-		-	-	-
11/27	ARI	-	-	-		-	-	-	-		-	-	-
12/4	KC	-	-	-		-	-	-	-		-	-	-
12/11@	LA	-	-	-		-	-	-	-		-	-	-
12/18	SF	-	-	-		-	-	-	-		-	-	-
12/24@	CAR	-	-	-		-	-	-	-		-	-	-
1/1	NO	-	-	-		-	-	-	-		-	-	-
TOTALS		58	40	573	69.0	2	2 (D 88t	5/4	2 112.2	4	19	0
CAREER		5122	332	8 3827	74 65.0	24	2 11	14 9	Dt 260	93.8	323	8 8 9 9	95

- Led the Falcons to their second NFC title after throwing for 392 yards and four touchdowns in the conference championship game. Ryan completed 71.1 percent of his passes and finished the game with a 139.4 passer rating. He also scrambled for a 14-yard touchdown, his first TD run since 2012.
- » Opened the playoffs with a masterful performance against Seattle. Completed 26-of-37 passes for 338 yards with three touchdowns and a 125.7 passer rating to help Atlanta advance to the NFC Championship game.
- » Named NFC Player of the Month for the third time in his career, taking the award for the month of September.

CAREER

- In 10 seasons, has completed 3,328 of 5,122 (65.0 percent) for 38,274 yards and 242 touch-downs while posting a 93.8 passer rating.
- » Owns franchise records for career passing yards (37,701), career pass attempts (5,064), career completions (3,288), career touchdowns (240), career passing rating (93.6), career completion percentage (64.9), and career 300-yard games (42).

- Has led the Falcons to a 53-10 record when he records a passer rating of 100-or-better.
- > Has led the Falcons to a 26-5 record when he throws three-or-more touchdowns.
- Has set single-season franchise marks for passing yards (4,944), pass attempts (651), completions (439), completion percentage (69.9), touchdown passes (38), and 300-yard games (7). Also owns the club records for consecutive passes without an interception (272) and consecutive completions (22).
- Completed 407-of-614 pass attempts (66.3 percent) for 4,591 yards with 21 touchdowns, 16 interceptions, and an 89.0 quarterback rating in 2015. Became one of four passers to throw for 4,000 yards in each of the last five seasons. Also eclipsed 200 career touchdown passes.
- » Became the fifth fastest QB to pass for 30,000 yards, accomplishing the feat in his 117th game Kurt Warner (114 games), Dan Marino (114 games), Peyton Manning (115 games), and Aaron Rodgers (116 games).
- In 2014, set single game records for passer rating (155.9), completion percentage (87.5), and passing yards (448).
- Completed 415 of 628 passes (66.1 percent) for 4,694 yards and 28 touchdowns, while posting 93.9 passer rating in 2014. Posted his fifth straight season throwing for 4,000 yards - only QB in franchise history to do so.
- » Broke former Falcons QB Steve Bartkowski's franchise record for career passing touchdowns (181) in 2014.
- Completed 439 of 651 pass attempts (67.4 percent) for 4,515 yards with 26 touchdowns, 17 interceptions and an 89.6 quarterback rating. Became the first quarterback in club history to throw for 4,000 yards in three straight seasons in 2013.
- Continued to rewrite the Falcons record books in his sixth NFL season (2013), topping his own franchise records for attempts (651) and completions (439) while breaking QB Steve Bartkowski's record for career passing yards with 23,472.
- » Broke QB Steve Bartkowski's franchise record for career completions with his 1,872nd career completion on a 32-yard pass to WR Harry Douglas at Carolina (11/3/13). Bartkowski completed 1,871 passes in 11 seasons with the Falcons while Ryan completed 2,093 passes in his first six NFL seasons.
- » Earned his second career Pro Bowl nod in 2012 after completing 422 of 615 pass attempts

with an NFL-best 68.6 completion percentage for 4,719 yards with 32 touchdowns and a 99.1 passer rating.

- » Ryan earned his 50th career win in his 69th career start, with a 30-17 victory over the Eagles in Week 8 (10/28/12). He tied QB Ben Roeth-lisberger as the second fastest active quarterback to reach the 50 win milestone. QB Tom Brady is the only active quarterback to reach 50 wins in fewer games (65).
- Led the Falcons to a 13-3 regular season record and a trip to the NFC Championship Game in 2012. Picked up his first career playoff win, topping Seattle in the NFC Divisional round.
- » His 68.6 completion percentage led the NFL in 2012 and was the 13th best single-season performance by any NFL quarterback attempting at least 300 passes.
- Joined NFC South rival QB Drew Brees as the only quarterbacks in NFL history to attempt 600+ passes and complete 68+ percent of those passes in a single season in 2012.
- » Broke QB Steve Bartkowski's franchise record of 197 consecutive pass attempts without an interception by tossing 272 attempts without an INT before being picked off at San Diego (9/23/12).
- Set a franchise record by completing 22 consecutive pass attempts, including his first 12 at Detroit (12/22/12), which was tied for the third longest in NFL history.
- Completed 30 of 42 pass attempts for a Falcons' playoff record 396 yards with three touchdowns and a 114.8 passer rating in the NFC Championship Game vs. San Francisco (1/20).
- » Broke QB Steve Bartkowski franchise record of 23,470 career pasing yards in 2013.
- » His 56 wins in his first five seasons were the most by any starting quarterback in his first five seasons in NFL history.
- Completed 347 of 566 pass attempts (61.3 percent) for 4,177 yards with 29 touchdown passes, 12 interceptions and a 92.2 passer rating in 2011.
- » Joined QB Dan Marino and QB Joe Flacco as one of three quarterbacks since 1950 to post 40-or-more wins in their first four seasons after leading the Falcons to an 11-5 record in 2011.
- Earned his first Pro Bowl selection in 2010. In 16 starts, set franchise records with 357 completions on 571 pass attempts. Threw for careerhighs with 3,705 yards and 28 touchdowns with a career-low nine interceptions and a 91.0 passer rating.

- With a 31-10 win over the Carolina Panthers in the season finale in 2010, Ryan tied Hall of Fame QB Dan Marino for the most wins by a quarterback in his first three seasons since the 1970 AFL-NFL merger with 33. In three seasons, Ryan posted a 33-13 record.
- Earned NFC Offensive Player of the Month honors in November (2010) after completing 106 of 153 pass attempts (69.3 percent) for 1,001 yards, seven touchdowns and zero interceptions in leading the Falcons to a 4-0 record in the month.
- » Named Associated Press NFL Offensive Rookie of the Year and Sporting News Rookie of the Year after completing 265 of 434 passes for 3,440 yards, 16 touchdowns and 11 interceptions for an 87.7 passer rating in his first season.
- » His 3,440 passing yards in 2008 ranked sixth in a single season in team history as he became one of two rookie quarterbacks in NFL history to amass over 3,000 passing yards in his first season (Peyton Manning).
- » Became the first rookie quarterback in club history to win 11 games and, along with Baltimore Ravens quarterback Joe Flacco, was the first rookie quarterback to start all 16 games and lead their teams to the playoffs.
- Tied with Flacco by posting the best regular season record (since the 1970 merger) by a rookie quarterback who started all 16 games (11-5).
- » Became the first player in franchise history to earn NFC Rookie of the Month accolades (October of 2008) while earning conference offensive player of the week honors (9) and Diet Pepsi Rookie of the Week twice (Weeks 6 and 15).

COLLEGE

- » Following a stellar career at Boston College, emerged as a Heisman Trophy candidate while earning ACC Player of the Year honors as a senior.
- Ranked eighth in the nation in total offense and established school records for 400-yard passing performances in both a career and a season while tallying 4,507 yards in 2007. His five 400-yard performances in a career broke the school record set by Doug Flutie and his four games with over 400 yards in 2007 also set a Boston College season record.

- Completed 807 of 1,347 passes for 9,313 yards and 56 touchdowns in his Eagle career.
- » His 807 completions and 1,347 attempts established school career-records while his completion percentage of 59.9 ranked third in school annals.
- » His 9,313 passing yards placed him third on the Boston College all-time record list behind Doug Flutie and Glenn Foley.
- With his 388 pass completions in 2007, Ryan joined Philip Rivers of North Carolina State and Ben Bennett of Duke as the only quarterbacks in ACC history to complete 300 passes in a season.
- » Ryan's 31 touchdown passes in 2007 broke the old school season-record of 27 by Doug Flutie in 1984.
- » His career-high 435 yards against Georgia Tech in 2007 rank sixth on the school's game-record passing list.
- With five touchdown passes against Wake Forest in 2007, Ryan finished one shy of tying the school record of six, held by Flutie.
- » Of the Division I-A quarterbacks in the draft who started 24 or more games, Ryan won 76.5 percent of his 34 starts.

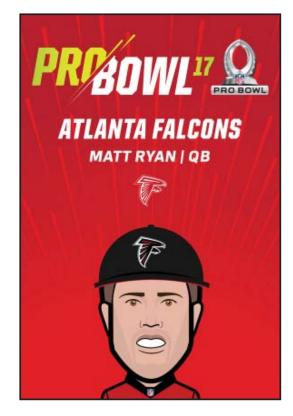
- » Attended William Penn Charter School in Philadelphia, Pa. and earned All-East honors from Tom Lemming's Prep Football Report.
- Captured All-Southeastern Pennsylvania accolades as a senior quarterback in addition to receiving All-City first-team honors in 2002 and second-team recognition in 2001.
- Threw for more than 1,300 yards with 15 touchdowns and just two interceptions as a senior.
- » Captained the school's basketball and baseball teams.
- » 2004 recipient of Boston College's Mall Scholar-Athlete Award.
- Son of Michael and Bernice Ryan and has three siblings.
- » Holds the annual Matt Ryan Celebrity Am Classic to benefit Children's Healthcare of Atlanta at TPC Sugarloaf.
- » Hosts the annual Matt Ryan Football camp at Centennial High School, providing area youth the opportunity to learn football fundamentals from some of Ryan's teammates as well as area youth coaches.

- Participated as a celebrity waiter for the 4th annual Huddle Up for Miracles hosted by Head Coach Mike Smith at 103 West in Atlanta to benefit Children's Miracle Network.
- Participated in the Extra Yard partnership program the past (3) seasons and has purchased (40) season tickets and t-shirts for the Metro Atlanta Boys & Girls Club.

	RYAN'S CAREER STATISTICS													
YEAR		GP/GS	ATT	сомр	РСТ	YDS	YDS/ATT	TD	ΙΝΤ	LG	SK	LOST	RTG	
2008	ATL	16/16	434	265	61.1	3,440	7.7	16	11	70t	17	104	87.7	
2009	ATL	14/14	451	263	58.3	2,916	6.5	22	14	90t	19	92	80.9	
2010	ATL	16/16	571	357	62.5	3,705	6.4	28	9	46	23	158	91.0	
2011	ATL	16/16	566	347	61.3	4,177	7.4	29	12	80	26	173	92.2	
2012	ATL	16/16	615	422	68.6	4,719	7.7	32	14	80t	28	185	99.1	
2013	ATL	16/16	651	439	67.4	4,515	6.9	26	17	81t	44	298	89.6	
2014	ATL	16/16	628	415	66.1	4,694	7.5	28	14	79	31	205	93.9	
2015	ATL	16/16	614	407	66.3	4,591	7.5	21	16	70t	30	218	89.0	
2016	ATL	16/16	534	373	69.9	4,944	9.3	38	7	76t	37	235	117.1	
2017	ATL	2/2	58	40	69.0	573	9.9	2	0	88t	5	42	112.2	
ΤΟΤΑΙ	LS 1	44/144	5,122	3,328	65.0	38,274	7.5	242	114	90t	260	1,723	93.8	

RYAN'S BEST GAMES											
COMPLETIONS	ATTEMPTS	YARDS	TOUCHDOWNS								
37, Two times	61 @ ARI (10/27/13)	503 vs. CAR (10/2/16)	4, Seven Times								
Last vs. TB (11/1/15)	54 vs. NE (9/29/13)	448 vs. NO (9/7/14)	Last vs. NO (1/1/17)								
36 vs. NYJ (10/7/13)	52, Four times	421 vs NE (9/29/13)	3, 28 Times								
	Last @ NO (11/11/12)	411 @. NO (11/11/12)	Last @ LA (12/11/16)								
LONG	PASSER RATING	COMPLETION PERCEN	TAGE								
90t @ SF (10/11/09)	155.9 vs. TB (9/18/14)	87.5 vs. TB (9/18/14)									
81t vs. STL (9/15/13)	148.4 vs. TB (10/20/13)	85.7 vs. GB (11/28/10)									
80t, Two times	146.3 vs TB (1/1/12)	82.2 vsTB (11/1/15)									
Last @ TB (11/25/12)	144.7 @ TB (11/3/16)										

	RYAN'S POSTSEASON STATISTICS													
YEAR	GP/GS	ATT	сомр	РСТ	YDS	YDS/ATT	TD	ΙΝΤ	LG	SK	LOST	RTG		
2008 ATL	1/1	40	26	65.0	199	5.0	2	2	28	3	9	72.8		
2010 ATL	1/1	29	20	69.0	186	6.4	1	2	22	5	37	69.0		
2011 ATL	1/1	41	24	58.5	199	4.9	0	0	21	2	16	71.1		
2012 ATL	2/2	77	54	70.1	646	8.4	6	3	47	1	0	105.2		
2016 ATL	3/3	98	70	71.4	1,014	10.3	9	0	73t	8	59	135.3		
TOTALS	8/8	285	194	68.1	2,244	7.9	18	7	73t	19	121	102.4		



					PASS	116	١G	i			F	RUS	н
DATE	OPP	ATT	сол	N YDS	PCT	TD	IN	t lg	SK	RTG	ATT	YDS	STD
9/11	ТΒ	39	27	334	69.2	2	0	59	3/12	112.6	3	10	0
9/18 @	OAK	34	26	396	76.5	3	1	48	1/7	131.5	0	0	0
9/26@	NO	30	20	240	66.7	2	0	34	2/15	113.2	5	23	0
0/2	CAR	37	28	503	75.7	4	1	75t	3/22	142.0	4	14	0
0/9@	DEN	28	15	267	53.6	1	0	49	2/17	98.4	3	3	0
0/16@	SEA	42	27	335	64.3	3	1	46t	4/25	102.8	1	2	0
0/23	SD	34	22	273	64.7	1	1	49	3/17	87.0	3	8	0
0/30	GB	35	28	288	80.0	3	0	47t	2/11	129.5	2	9	0
1/3 @	ТΒ	34	24	344	73.5	4	0	32t	2/19	144.7	2	0	0
1/13 @	PHI	33	18	267	54.5	1	1	76t	2/12	78.7	0	0	0
1/27	ARI	34	26	269	76.5	2	1	35t	3/25	106.1	4	15	0
2/4	KC	34	22	297	64.7	1	1	42	2/7	90.0	2	23	0
2/11@	LA	28	18	237	64.3	3	0	64t	2/17	126.6	0	0	0
2/18	SF	23	17	286	74.0	2	0	59	1/0	144.5	1	-1	0
2/24@	CAR	33	27	277	81.8	2	0	31	4/21	121.8	2	9	0
/1	NO	36	27	331	75.0	4	0	35	1/8	139.9	2	2	0
OTALS		534	373	4944	69.9	38	3	7 76t	37/23	35 117.1	33	3 115	0
,		534	373	4944	69.9	38	3	7 76t	37/23		33		;

	2016 POSTSEASON STATISTICS											
					PASS	SING	ì			F	RUS	Н
DATE	OPP	ATT	CON	N YDS	PCT	rd in	t lg	SK	RTG	ATT	YDS	STD
1/14	SEA	37	26	338	70.3	30	53	3	125.7	3	-3	0
1/22	GB	38	27	392	71.1	4 0	73t	0	139.4	3	23	1
2/5	NE	23	17	284	73.9	20	39	5	144.1	0	0	0
TOTALS		98	70	1014	71.4	9	0 73t	8	135.3	6	5 20	1

	2012 POSTSEASON STATISTICS												
PASSING RUS									н				
DATE	OPP	ATT	CON	N YDS	5 РСТ	TD	ΙΝΤ	' LG	SK	RTG	ATT	YDS	TD
1/13	SEA	35	24	250	68.6	3	2	47	0	93.8	1	6	0
1/20	SF	42	30	396	71.4	3	1	46	1	114.8	2	3	0
TOTALS		77	54	646	5 70.1	6	3	47	1	105.2	3	9	0

	2010 POSTSEASON STATISTICS											
	PASSING										R	USH
DATE	OPP	ATT	сом	YDS	PCT	rd In	١T	LG	SK	RTG	ATT	YDSTD
1/15	GB	29	20	186	69.0	12	2	22	5	69.0	1	0 0
TOTALS		29	20	186	69.0	1	2	22	5	69.0	1	00



2011 POSTSEASON STATISTICS													
	PASSING									R	USH		
DATE		OPP	ATT	сом	I YDS	PCT	TD I	NT	LG	SK	RTG	ATT	YDSTD
1/8	@	NYG	41	24	199	58.5	0	0	21	2	71.1	3	3 0
TOTAL	.s		41	24	199	58.5	0	0	21	2	71.1	3	30

	2008 POSTSEASON STATISTICS													
PASSING										R	USH			
DATE		OPP	ATT	сом	YDS	PCT	TD I	NT L	.G	SK	RTG	ATT `	YDST	D
1/3	@	ARZ	40	26	199	65.0	2	22	8	3	72.8	4	6 0)
ΤΟΤΑΙ	.s		40	26	199	65.0	2	2	28	3	72.8	4	60	



2015 GAME-BY-GAME STATISTICS													
					PASS	511	١G				F	RUS	н
DATE	OPP	ATT	COV	N YDS	PCT	TD	IN	r lg	SK	RTG	ATT	YDS	TD
9/14	PHI	34	23	298	67.6	2	2	44	1/8	90.1	5	7	0
9/20@	NYG	46	30	363	65.2	1	0	41	2/17	96.6	1	-1	0
9/27@	DAL	36	24	285	66.7	2	0	45	1/5	109.1	2	17	0
10/4	HOU	27	19	256	70.4	1	0	55	2/13	112.6	1	-1	0
10/11	WAS	42	24	254	57.1	0	2	25	3/12	55.1	3	20	0
10/15@	NO	44	30	295	68.2	2	0	30	5/32	102.0	4	10	0
10/25@	TEN	38	22	251	58.0	1	2	24	0/0	64.7	2	-3	0
11/1	ТΒ	45	37	397	82.2	2	1	35	1/2	109.0	3	2	0
11/8 @	SF	45	30	303	66.7	1	0	54	2/18	93.1	1	2	0
11/22	IND	46	25	280	54.3	3	3	36	1/5	67.3	2	7	0
11/29	MIN	31	22	230	70.9	1	2	22	2/20	76.0	1	-1	0
12/6 @	ТΒ	45	30	269	66.7	1			3/14	80.7	1	4	0
12/13@	CAR	34	22	224	64.7	0	1	46	3/42	71.2	1	-1	0
12/20@	JAX	35	22	246	62.9	1	1	23	1/1	81.4	3	0	0
12/27	CAR	30	20	306	76.7	1	0	70	2/29	119.6	6	1	0
1/3	NO	36	24	334	66.7	2	1	42	1/7	103.2	0	0	0
TOTALS		578	383	4257	66.3	19	9 15	5 55	5 29	88.1	36	63	0
CAREER		4530) 291	5 3275	7 64.3	20	2 10	07 90	OT 218	90.9	284	4 763	5

2013 GAN	IE-BV-CA	MESTAT	POITOR

					PASS	116	١G				F	US	н
DATE	OPP	ATT	COV	N YDS	PCT	TD	IN	t lg	SK	RTG	ATT	YDS	TD
9/8 @	NO	38	25	304	65	2	1	50	3	96.8	1	12	0-
9/15	STL	43	33	374	76.7	2	0	81	2	117.8	0	0	0
9/22@	MIA	38	23	231	60.5	2	1	34	0	84.4	0	0	0
9/29	NE	54	34	421	62.9	2	1	49	2	91.7	0	0	0
10/7	NYJ	45	36	319	80.0	2	0	46	2	111.0	0	0	0
10/20	ТΒ	26	20	273	76.9	3	0	54	0	148.4	3	-12	0
10/27@	ARZ	34	61	301	55.7	1	4	25	4	47.2	1	13	0
11/3 @	CAR	27	20	219	74.1	1	3	41	1	70.4	2	1	0
11/10	SEA	36	23	172	63.8	1	0	31	2	84.5	3	15	0
11/17@	ТΒ	36	19	254	52.7	2	2	80	3	70.8	2	10	0
11/21	NO	39	30	292	76.9	0	0	22	5	97.4	2	10	0
12/1 @	BUF	47	28	311	59.5	1	0	29	6	86.4	2	17	0
12/8 @	GB	35	20	206	57.1	2	1	36	1	81.4	0	0	0
12/15	WAS	38	29	210	76.3	1	1	19	3	86.5	1	-1	0
12/23@	SF	48	37	348	77.0	2	2	59	1	93.1	0	0	0
12/29	CAR	40	28	280	70.0	2	1	39	9	95.8	2	-1	0
TOTALS		611	411	4,325	67.3	24	1	6 81T	35	89.2	15	56	0
CAREER	-	3,248	3 2,06	523,19	92 63.6	15	i1	76 90T	148	90.6	21	7 556	5

	20	11 G	AN	IE-B	Y-G/	41	1E	ST/	TIS	TICS			
					PASS	611	١G				R	US	н
DATE	OPP	ATT	CON	1 YDS	PCT	TD	IN	Г LG	SK	RTG	ATT	YDS	TD
9/11 @	CHI	47	31	319	66.0	0	1	32	5	76.5	0	0	0
9/18	PHI	28	17	195	60.7	4	2	32	4	91.5	4	6	0
9/25@	ТΒ	47	26	330	55.3	1	1	49	4	75.7	1	12	0
10/2 @	SEA	42	28	291	66.7	1	0	45	0	94.4	4	26	0
10/9	GB	32	18	167	56.3	1	2	23	1	55.1	3	9	0
10/16	CAR	22	14	163	63.6	1	0	34	1	101.1	3	7	1
10/23@	DET	34	20	218	58.8	1	2	49	3	63.1	3	2	1
11/6 @	IND	24	14	275	58.3	3	1	80	1	120.7	2	0	0
11/13	NO	52	29	351	55.8	2	1	46	1	81.5	1	9	0
11/20	TEN	32	22	316	68.8	1	0	43	0	110.9	6	3	0
11/27	MIN	37	24	262	79.4	3	0	27	2	128.2	4	3	0
12/4 @	HOU	47	20	267	42.6	1	2	26	0	50.6	1	10	0
12/11@	CAR	38	22	320	57.9	4	0	75	3	120.5	3	0	0
12/15	JAX	26	19	224	73.1	3	0	29	1	137.3	0	0	0
12/26@	NO	52	34	373	65.4	1	0	40	0	92.9	2	-3	0
1/1	ТΒ	9	6	106	66.7	2	0	48	0	146.3	0	0	0
TOTALS		566	347	4,177	61.3	29	9 12	280T	26	92.2	37	84	2

	20	40	7A //	/IE-6	PASS			SIA	IIS	TICS			
DATE	OPP	ΔΤΤ	CON	A YDS		_		L I G	SK	RTG	_	RUS TYDS	_
9/7 @	NO	43		448	72	3	0	54	1	128.8	3	15	
.,	CIN	43			54.5	1	~	24	2	48.6	-	28	0-0
9/14 @ 9/18	TB	24		286	87.5	3	0	40	2	155.9	0	20	0
	MIN				60.9	3	2	36	1	87.2	2	2	0
10/5 @	NYG	45			64.4	1	2	74	1	83.2	0	0	0
10/12	CHI	37	19	271	51.3	1	1	41	4	73.1	1	-1	0
10/12@		44		228	65.9	1	0	24	5	42	1	7	0
10/26	DET				74.0	2	1	24	2	108.3	1	6	0
11/9 @	TB	31	20	219	64.5	1	0	39	1	96.0	3	9	0
11/16@	CAR	45	31	268	68.9	1	0	20	2	91.7	1	4	0
11/23	CLE	43	27	273	62.8	2	1	32	3	86.7	2	6	0
11/30	ARI	41	30	361	73.2	2	1	41	1	105.8	3	4	0
12/8 @	GB	39	24	375	61.5	4	1	79	1	116.9	2	23	0
12/14	PIT	37	26	310	70.3	2	1	46	0	102.3	3	27	0
12/21@	NO	40	30	322	75.0	1	0	36	0	106.5	2	7	0
12/28	CAR	47	29	260	61.7	0	2	20	6	58.8	1	6	0
TOTALS		628	415	4,694	66.1	28	3 14	479	31	93.9	29	9 145	0
CAREER		3.916	52.50	828.16	6 6 4.0	18	1	91 90T	188	90.5	24	7700	5

	201	12 6	ЪЛ	IE-B	Y-G	4 <i>1</i>	/E	STA	TIS	TICS			
					PASS	116	١G				F	RUS	н
DATE	OPP	ATT	CON	N YDS	PCT	ΓD	IN	r lg	SK	RTG	ATT	YDS	TD
9/9 @	KC	31	23	299	74.1	3	0	31	1	136.4	3	25	1
9/17	DEN	36	24	219	66.6	2	0	21	1	101.5	6	19	0
9/23@	SD	40	30	275	75.0	3	1	29	2	107.5	1	4	0
9/30	CAR	40	25	369	62.5	3	1	60	7	107.2	0	0	0
10/7@	WAS	52	34	345	65.4	2	1	29	1	89.0	5	7	0
10/14	OAK	37	24	249	64.9	1	3	26	1	59.4	1	15	0
10/28@	PHI	29	22	262	76.9	3	0	63	2	137.4	3	18	0
11/4	DAL	34	24	342	70.6	0	0	48	3	102.8	1	8	0
11/11 @	NO	52	34	411	65.4	3	1	52	1	100.7	2	2	0
11/18	ARI	46	28	301	60.9	0	5	37	1	40.5	3	-3	0
11/25@	ТΒ	32	26	353	81.3	1	1	80	1	110.0	1	13	0
11/29	NO	33	18	165	54.5	1	0	20	1	78.5	3	-2	0
12/9@	CAR	49	34	342	69.4	2	1	21	2	94.1	0	0	0
12/16	NYG	28	23	270	82.1	3	0	40	1	142.6	1	-1	0
12/22@	DET	32	25	279	78.1	4	0	44	1	142.6	2	25	0
12/30	ТΒ	44	28	238	63.6	1	0	28	2	85.2	2	11	0
TOTALS		615	422	4,719	68.6	32	2 14	480T	28	99.1	34	141	1
CAREER		2,637	71,65	4 18,95	7 62.7	12	7 e	60 90T	113	90.9	20	2500	5

	201	10 6	AI	IE-E	Y-G	4 <i>1</i>	1E	ST	4TIS	TICS			
					PASS	5 I N	١G				F	RUS	н
DATE	OPP	ATT	CON	N YDS	PCT	TD	INT	r lg	SK	RTG	ATT	YDS	TD
9/12 @	PIT	44	27	252	61.4	0	1	23	2	67.6	2	4	0
9/19	ARI	32	21	225	65.6	3	0	24	1	117.3	6	6	0
9/26@	NO	30	19	228	63.3	2	0	34	2	108.8	6	26	0
10/3	SF	43	26	273	60.5	1	2	34	3	67.3	4	15	0
10/10@	CLE	28	16	187	57.1	1	04	45T	2	89.4	5	5	0
10/17@	PHI	42	23	250	54.8	2	1	42	3	78.5	1	3	0
10/24	CIN	33	24	299	72.7	3	1	46	0	118.1	1	5	0
11/7	ΤB	36	24	235	66.7	1	0	43	0	94.1	3	5	0
11/11	BAL	50	32	316	64.0	3	03	33T	2	101.8	1	5	0
11/21@	STL	39	26	253	66.7	2	0	26	0	101.8	1	8	0
11/28	GB	28	24	197	85.7	1	0	21	2	107.9	0	0	0
12/5@	ТΒ	36	18	205	50.0	2	2	25	0	62.8	3	-3	0
12/12@	CAR	34	20	227	58.8	1	1	46	2	76.5	1	4	0
12/19@	SEA	35	20	174	57.1	3	12	24T	1	87.1	6	6	0
12/27	NO	29	15	148	51.7	1	0	19	1	77.9	4	26	0
1/2	CAR	32	22	236	68.8	2	0	22	1	110.9	2	7	0
TOTALS		571	357	3,705	62.5	28	3 9	9 46	23	91.0	46	122	0

	200	990	<u> </u>	NE-E	BY-G	AI	ИE	STA	TIS	TICS			
					PASS	5 I N	١G				F	RUS	н
DATE	OPP	ATT	COV	N YDS	PCT	TD	IN	Г LG	SK	RTG	ATT	YDS	TD
9/13	MIA	36	22	229	61.1	2	0	22	2	98.0	3	-4	0
9/20	CAR	27	21	220	77.7	3	1	27	0	122.2	2	3	0
9/27@	NE	28	17	199	60.7	0	0	26	0	82.3	1	-1	0
10/11@	SF	32	22	329	68.8	2	1	90T	0	110.0	2	31	
10/18	CHI	33	19	185	57.6	2	2	40T	0	68.4	3	8	0
10/25 @	DAL	35	19	198	54.3	2	23	30T	4	66.1	1	6	0
11/2 @	NO	42	19	289	45.2	3	36	58T	3	46.6	3	9	0
11/8	WSH	24	17	135	70.8	1	1	14	3	81.1	5	6	0
11/15@	CAR	41	22	224	53.7	2	2	34	0	57.4	2	4	0
11/22@	NYG	46	26	268	56.5	0	0	28	2	88.0	5	14	0
11/29	ТΒ	3	2	15	66.6	0	0	9	1	78.5	0	0	0
12/6	PHI				NAC	ΓI\	/E						
12/13	NO			I	NAC	ΓI\	/E						
12/20 @	J NYJ	34	16	152	47.1	0	0	38	0	69.7	2	-20	0
12/27	BUF	35	18	250	51.4	0	04	42T	3	103.3	0	0	0
1/3 @	ТΒ	35	23	223	65.7	2	2	32	1	78.6	1	3	0
TOTALS		451	263	2,916	58.3	22	2 14	190T	19	81.0	30	49	1

	2008 GAME-BY-GAME STATISTICS												
					PASS	511	١G				F	RUS	н
DATE	OPP	ATT	CON	N YDS	PCT	TD	IN	t lg	SK	RTG	ATT	YDS	TD
9/7	DET	13	9	161	69.2	1	06	52T	1	137.0	5	-2	0
9/14 @	ТΒ	33	13	158	39.4	0	2	23	4	29.6	6	10	0
9/21	KC	18	12	192	66.7	1	07	70T	0	120.6	1	15	0
9/28@	CAR	41	21	158	51.2	0	0	23	2	60.8	2	11	0
10/5@	GB	26	16	194	61.5	2	1	37	0	94.1	4	16	0
10/12	CHI	30	22	301	73.3	1	0	47	0	116.1	1	1	0
10/26@	PHI	44	23	277	52.3	2	25	55T	2	68.1	1	4	0
11/2 @	OAK	22	17	220	77.3	2	03	37T	3	138.4	4	1	0
11/9	NO	23	16	248	69.6	2	06	67T	0	134.0	2	-2	0
11/16	DEN	33	20	250	60.6	0	1	37	0	71.5	5	18	0
11/23	CAR	27	17	259	63.0	0	0	69	1	94.5	3	2	0
11/30@	SD	23	17	207	73.9	2	0	38	0	130.2	4	-3	0
12/7 @	NO	33	24	315	72.7	1	1	59	0	99.9	4	13	1
12/14	ТΒ	23	15	206	65.2	0	2	30	1	57.5	6	19	0
12/21@	MIN	24	13	134	54.2	1	0	22	2	84.4	3	2	0
12/28	STL	21	10	160	47.6	1	2	41	1	49.8	4	-1	0
TOTALS		434	265	3,440) 61.1	16	5 1	170T	17	87.7	55	104	1





- » Originally selected by the Denver Broncos in the second round (59th overall) of the 2015 NFL Draft.
- Traded to the Atlanta Falcons in exchange for a 2018 fifth-round draft pick on September 1, 2017.

2017 (FALCONS)

Saw action at right tackle against Green Bay in relief of an injured RT Ryan Schraeder.

CAREER

Has seen action in 13 games with seven starts during his career. Started the first three games of his career before being placed on injured reserve. Returned to play in 10 games, making four starts in 2016.

COLLEGE

Started 42-of-48 games at Colorado State, seeing time at all five positions along the offensive line in four seasons with the Rams. » Voted first-team All-Mountain West Conference as a senior for CSU in 2014 after grading out to 90 percent of above in each contest while adding more than 60 knockdown blocks at left tackle.

- » A native of Watsonville, California. Attended Saint Francis Central Coast Catholic High School, where he was a two-way lineman and three-year team captain.
- Was a first-team all-state selection as a senior and was named the Santa Cruz Coast Athletic League Offensive and Defensive Lineman of the Year.



- Originally selected by the Cincinnati Bengals in the third round (83rd overall) of the 2012 NFL Draft.
- » Signed by the Falcons as a free agent on March 10, 2016.

2017 (FALCONS)

> Has hauled in 11 passes for 132 yards while averaging 12.0 yards per reception in two games this season.

2016 (FALCONS)

- Started 15 games, catching 59 passes for 653 yards with four touchdowns in his first season in Atlanta.
- Description Caught five passes for 80 yards, including a game-best 59-yard long reception and a five-yard touchdown in his Falcons debut against Tampa Bay (9/11).
- Description of the sector o
- Caught four passes for 44 yards, including his first career playoff touchdown on a three-yard pass, in Atlanta's Divisional Round win over Seattle.

CAREER

- » Has played in 74 games with 51 starts during six NFL seasons, posting 222 receptions for 2,578 with 15 touchdowns.
- In four seasons with the Bengals, played in 57 games with 34 starts, while posting 152 receptions, 1,793 receiving yards, and 11 touchdowns.
- Played in all 16 games with four starts. Caught 33 passes for 394 yards. Also added 71 yards on 10 carries with two touchdowns, including a 25-yard score.

	201	7 GA	ME-	BY-G	AN	IE S	TAT	IST	CS		
			REC	EIVIN	IG			RU	JSHI	NG	
DATE	OPP	REC	YDS	AVG	LG	TD	RUS	H YDS	AVG	LG	TD
9/10 @	CHI	6	47	7.8	15	0	0	0	0.0	0	0
9/17	GB	5	85	17.0	24	0	0	0	0.0	0	0
9/24@	DET	-	-		-	-	-	-		-	-
10/1	BUF	-	-		-	-	-	-		-	-
10/15	MIA	-	-		-	-	-	-		-	-
10/22@	NE	-	-		-	-	-	-		-	-
10/29@	NYJ	-	-		-	-	-	-		-	-
11/5 @	CAR	-	-		-	-	-	-		-	-
11/12	DAL	-	-		-	-	-	-		-	-
11/20@	SEA	-	-		-	-	-	-		-	-
11/26	ТΒ	-	-		-	-	-	-		-	-
12/3	MIN	-	-		-	-	-	-		-	-
12/7	NO	-	-		-	-	-	-		-	-
12/18@	TB	-	-		-	-	-	-		-	-
12/24@	NO	-	-		-	-	-	-		-	-
12/31	CAR	-	-		-	-	-	-		-	-
TOTALS		11	132	12.0	24	0	0	0	0.0	0	0
CAREER		222	2,578	11.6	76t	15	27	158	5.9	26	2

- A three-way threat, has completed five-of-five passes for 177 yards and two TDs with a perfect 158.3 passer rating.
- Played in 16 games with 13 starts. Ranked third on team in receptions (56), second in receiving yards (790), and tied for fourth in TDs (five). Also ranked fourth on team in scrimmage yards (841).
- » Became first player since New England's David Patten in 2001 to log a reception of 75-plus yards and a completion of 50-plus in the same game against the Falcons in 2014.
- » Totaled 47 receptions for 455 yards and two touchdowns in 2013.
- Played in nine games as a rookie. Totaled 16 receptions for 154 yards and four touchdowns. Also added a 73-yard TD pass.
- During his rookie season, hit WR A.J. Green for a 73-yard touchdown pass on the first play from scrimmage at Washington (9/23). Completion to Green was longest by an NFL player on first career attempt since 2003.

COLLEGE

- Played three seasons (2009-11) at Rutgers, catching Big East-record 210 passes, for 2263 yards and 12 touchdowns. Played in 38 games with 37 starts.
- Passed for 207 yards with four touchdowns and no interceptions during career, and rushed for 653 yards with nine scores.
- >> His 115 receptions in 2011 shattered Larry Fitzgerald's Big East record of 92 set in 2003. Also broke the conference career receptions record of 207 set by former Scarlet Knight Brian Leonard (from 2003-06).
- > As a senior, helped Scarlet Knights to 9-4 record with Pinstripe Bowl win over Iowa State. His 16 receptions vs. Ohio in 2011 set a Big East single-game mark, and his 13 catches against both North Carolina and Army tied for the second-most in conference history.

- » Attended South Brunswick High School, where he played S, WR and QB, and he also punted during each of his three varsity seasons.
- > High school retired his uniform number (2) in 2013. In 2007, he passed for 900 yards and rushed for 700 on offense, and he had 90 tackles with five INTs on defense as South Brunswick gained its first playoff berth in nearly 40 years.
- » His parents are both natives of the West African nation of Sierra Leone.
- » Was a labor studies major at Rutgers. His favorite hobby is playing FIFA soccer video game.

			SA	nu's c	AREER	STAT	Istics		/		
			RE	CEIVIN	١G			RU	JSHIN	G	
YEAR	GP/GS	REC	YDS	AVG	LG	TD	ATT	YDS	AVG	LG	TD
2012 CIN	9/3	16	154	9.6	34	4	5	15	3.0	7	0
2013 CIN	16/14	47	455	9.7	32	2	4	16	4.0	9	0
2014 CIN	16/13	56	790	14.1	76t	5	7	51	7.3	26	0
2015 CIN	16/4	33	394	11.9	52	0	10	71	7.1	25t	2
2016 ATL	15/15	59	653	11.1	59	4	1	5	5.0	5	0
2017 ATL	2/2	11	132	12.0	15	0	0	0	0.0	0	0
TOTALS	74/51	222	2,578	11.6	76t	15	27	158	5.9	26	2

	SANU'S	BEST GAMES	
RECEPTIONS	RECEIVING YARDS	LONG	TOUCHDOWNS
10 vs. CAR (10/12/14)	125 vs. BAL (10/26/14)	76t vs. ATL (9/14/14)	2 vs. OAK (11/25/12)
8 vs. ARI (11/27/16)	120 vs. CAR (10/12/14)	59 vs. TB (9/11/16)	1, 13 Times
9 vs. GB (10/30/16)	95 vs. JAX (11/2/14)	53 vs. BAL (10/26/14)	Last vs. NO (1/1/17)
6, Two Times	85 vs. GB (9/17/17)		
Last @ CHI (9/10/17)			

				SA	nu's pi	LAYOFI	stal	ISTICS	;				
				RE	CEIVIN	١G			RU	JSHIN	G		
YEAR		GP/GS	REC	YDS	AVG	LG	TD	ATT	YDS	AVG	LG	TD	
2013	CIN	1/1	1	13	13.0	13	0	0	0	0.0	0	0	
2014	CIN	1/1	3	31	10.3	11	0	0	0	0.0	0	0	
2015	CIN	1/0	3	17	5.7	8	0	0	0	0.0	0	0	
2016	ATL	3/3	11	121	11.0	22	2	1	7	7.0	7	0	
тота	LS	6/5	18	182	10.1	22	2	1	7	7.0	7	0	



WR Mohamed Sanu caught a five-yard touchdown in his Falcons debut.

	201	6 GA	ME-	BY-C	A N	IE S	TAT	IST	ICS		
			REC	EIVIN	IG			RU	JSHI	NG	
DATE	OPP	REC	YDS	AVG	LG	TD	RUS	H YDS	AVG	LG	TD
9/11	ТΒ	5	80	16.0	59	1	0	0	0.0	0	0
9/18 @	OAK	3	19	6.3	15	0	0	0	0.0	0	0
9/26@	NO	3	31	10.3	16	0	0	0	0.0	0	0
10/2	CAR	2	22	11.0	18	0	0	0	0.0	0	0
10/9 @	DEN	3	43	14.3	22	0	0	0	0.0	0	0
10/16@	SEA	5	47	9.4	14	1	0	0	0.0	0	0
10/23	SD	2	16	8.0	11	0	0	0	0.0	0	0
10/30	GB	9	84	9.3	14	1	0	0	0.0	0	0
11/3 @	ТΒ	5	74	14.8	24	0	0	0	0.0	0	0
11/13@	PHI	2	14	7.0	15	0	0	0	0.0	0	0
11/27	ARI	8	65	8.1	12	0	1	5	5.0	5	0
12/4	KC	2	26	13.0	18	0	0	0	0.0	0	0
12/11@	LA		- I	NACI	IVE						
12/18	SF	3	44	14.7	18	0	0	0	0.0	0	0
12/24@	CAR	3	56	18.7	28	0	0	0	0.0	0	0
1/1	NO	4	32	8.0	15	1	0	0	0.0	0	0
TOTALS		59	653	11.1	59	4	1	5	5.0	5	0
CAREER		211 2	2,446	11.6	76t	15	27	158	5.9	26	2

	20	016 P	оѕт	SEA	soi	I ST	ATIS	TIC	s		
			REC	EIVIN	IG			RU	ISHI	١G	
DATE	OPP	REC	YDS	AVG	LG	TD	RUSH	YDS	AVG	LG	TD
1/14	SEA	4	44	11.0	22	1	0	0	0.0	0	0
1/22	GB	5	52	10.4	16	1	0	0	0.0	0	0
2/5	NE	2	25	12.5	13	0	1	7	7.0	7	0
TOTALS		11	121	11.0	22	2	1	7	7.0	7	0



- > Originally selected by the Falcons in the third round (90th overall) of the 2004 NFL Draft.
- » Traded to the Houston Texans on March 21, 2007.
- » Placed on Injured Reserve (foot) on November 23, 2011.
- » Signed a four-year contract extension with the Texans on September 9, 2012.
- » Traded to the Oakland Raiders on March 21, 2014.
- » Signed with the Baltimore Ravens on March 31, 2015.

2016 (FALCONS)

Saw action in four games, completing one of three passes while serving as Matt Ryan's backup.

CAREER

- In 13 seasons, has played in 145 games with 92 starts. Schaub has thrown for 24,867 yards with 133 touchdowns against 90 interceptions and has a career passer rating of 89.1.
- Schaub is a two-time Pro Bowler (2009 and 2012) and was the Pro Bowl MVP in 2009.
- He was named AFC Offensive Player of the Week (Week 11, 2012; Week 6, 2010; Week 2, 2009 and Week 14, 2008), FedEx Air NFL Player of the Week (Week 11, 2012; Week 2, 2010) and won the Texans Ed Block Courage Award winner in 2012.
- Threw for the second-most yards in a single game in NFL history (tied with Warren Moon), producing a Texans' franchise-record 527 yards and 5 TDs (a then-franchise record) on 43-of-55 passing (78.2%) vs. Jax. (11/18/12).
- Has thrown for 4,000 yards three times (4,770 in 2009, 4,370 in 2010 and 4,008 in 2012).

- >> Is the Texans' franchise leader in every major passing category and owns three of the top five single-game QB ratings in team history.
- Played in two games, starting both, and completed 52-of-80 passes (65 percent) for 540 yards with thre touchdowns, four interceptions, and a 76.0 passer rating as a member of the Ravens in 2015.
- Saw action in 11 games with the Raiders in 2014, throwing 10 passes (five completions) for 57 yards in a backup role for the Raiders after being aquired in a trade with the Texans.
- In 2013, completed 219 of 358 passes (61.2 percent) for 2,310 yards and 10 TDs despite not playing in six games in his final season with the Texans.
- » Named to his second Pro Bowl after completing 350 of 544 passes (64.3 percent) for 4,008 yards (his third-career 4,000-yard season) and 22 TDs for a 90.7 QB rating in 2012. Led the Texans to a franchise-best 12-4 record and their second-consecutive AFC South title.
- Threw for 2,479 yards and 15 TDs, completing 178 of 292 passes (61.0 percent) in 2011. Also rushed for nine yards and a career-high-tying two TDs, despite missing the final six games of the season after being placed on Injured Reserve (foot) on 11/23.
- Started every game for the second-consecutive season and completed 63.6 percent of his passes (365 of 574) for 4,370 yards (fourth in the NFL), 24 TDs and 12 INTs with a 92.0 QB rating in 2010.
- » Named to his first-career Pro Bowl after establishing Texans' franchise records and career highs in passing yards (4,770 - led the NFL), passing attempts (583), completions (396), TDs (29) and QB rating (98.6) in 2009.
- Produced 10 games with a QB rating of at least 90 and topped 300 yards passing in nine different games, tying for the second-most in a single season in NFL history

- Completed 251-of-380 passes (66.1 percent) for 3,043 yards and 15 TDs despite missing five games in 2008. Ranked second in the NFL in yards per pass attempt (8.01), fourth in passing yards per game (276.6) and completion percentage (66.1%) and eighth in QB rating (92.7).
- Finished the 2007 season completing 192-of-289 (66.4 percent) passes for 2,241 yards and 9 TDs for an 87.2 QB rating in his first full season as a starter.
- » Was the primary backup to QB Michael Vick in 2006 and threw for 208 yards, 1 TD and 2 INTs on 18-of-27 passing on the season.
- » Played in 16 games with one start in 2005. Completed 33 of 64 passes for 495 yards, four TDs and 0 INTs for a 98.1 QB rating.
- Saw action in six games with one start. Completed 33 of 70 passes for 330 yards, one TD and four INTs, serving as the primary backup to QB Michael Vick as a rookie in 2004.

COLLEGE

- Saw action in 40 games over four seasons at Virginia and left as the Cavaliers' all-time leader in passing yards (7,502), passing attempts (1,069), completions (716), total offensive yards (7,560), TD passes (56), 300-yard passing games (eight) and 200-yard passing games (20).
- Completed 66.9% of his passes during his career, the second-best mark at the time in NCAA Division I-A history (Tim Couch Kentucky 67.2 percent, 1996-98).
- Earned first-team All-Atlantic Coast Conference honors after completing 281-of-403 passes for 2,952 yards, 18 TDs and 10 INTs as a senior in 2003.
- » Named the ACC Player of the Year as a junior in 2002 after leading the conference and finishing sixth in the country in passing (2,976 yards) Also led the ACC in TD passes (28), completion percentage (68.9), completions (288), and attempts (418). Ranked second in the country in completion percentage, tied for sixth in TD passes and eighth in completions.

- Completed at least 70 percent of his passes eight times, including topping 80 percent twice and posted three of the ACC's top-seven passing performances.
- Saw action in 12 games and completed 140 of 240 passes for 1,524 yards and 10 TDs as a sophomore in 2001.
- » Played in eight games and threw 8 passes (7 completions) for 50 yards as a true freshman..

- Prepped at East (West Chester, PA) HS, where he lettered in football, baseball and basketball. Completed 277-of-544 passes for 3,990 yards and 35 TDs during his career, setting school records for pass attempts, completions, yards per game and total yards for the Vikings.
- » Matt and his wife, Laurie have three daughters, Madison (5) and twins, Makalya and Mackenzie (4) and one son, Matthew (1).
- » Established the GR8 Foundation in 2011 to provide resources and support to promote lasting improvements and bring healing to children with medical needs, hope for our future generations, and happiness to the children and their families enduring medical challenges.
- Participated in the Atlanta Falcons Coaches Academy in addition to various charity golf tournaments and community outreach programs in 2004.

			SCH	AUB'	s pos	TSEASON	STE	TIST	CS			
YEAR	GP/GS	ATT	сомр	РСТ	YDS	YDS/ATT	TD	INT	LG	SK	LOST	RTG
2004 ATL	6/1	70	33	47.1	330	4.7	1	4	59	4	14	42.0
2005 ATL	16/1	64	33	51.6	495	7.7	4	0	53	6	27	98.1
2006 ATL	16/0	27	18	66.7	208	7.7	1	2	47	2	8	71.2
2007 HOU	11/11	289	192	66.4	2241	7.8	9	9	77t	16	126	87.2
2008 HOU	11/11	380	251	66.1	3043	8.0	15	10	65	23	149	92.7
2009 HOU	16/16	583	396	67.9	4770	8.2	29	15	72t	25	149	98.6
2010 HOU	16/16	574	365	63.6	4370	7.6	24	12	60	32	226	92.0
2011 HOU	10/10	292	178	61.0	2479	8.5	15	6	80t	16	98	96.8
2012 HOU	16/16	544	350	64.3	4008	7.4	22	12	60t	27	216	90.7
2013 HOU	10/8	358	219	61.2	2310	6.5	10	14	46	21	162	73.0
2014 OAK	11/0	10	5	50.0	57	5.7	0	2	16	3	24	27.9
2015 BAL	2/2	80	52	65.0	540	6.8	3	4	48	3	27	76.0
2016 ATL	4/0	3	1	33.3	16	5.3	0	0	16	0	0	52.1
2017 ATL	0/0	0	0	0.0	0	0.0	0	0	0	0	0	0
TOTALS	145/92	3,274	2,093	63.9	24,867	7.6	133	4.1	90	178	1226	89.1

	SCHAUB	'S BEST GAMES	
COMPLETIONS	ATTEMPTS	YARDS	TOUCHDOWNS
43, vs. JAX (11/18/12)	62 vs BAL (12/13/10)	527 vs. JAX (11/18/12)	5 vs. JAX (11/18/12)
LONG	PASSER RATING		
80t @ TB (11/13/11)	154.9 @TB (11/13/11)		





- Signed by the Falcons as a college free agent on April 29, 2013.
- » Signed a five-year contract extension on November 21, 2016.

2017 (FALCONS)

» Blocked for an offense that posted the sixthhighest yardage total in Week 1, racking up 372 total yards.

2016 (FALCONS)

- Started all 16 games at right tackle, blocking for an offense that set a franchise record with 540 points and is averaging 415.8 yards per game.
- Started at right tackle and helped the offense total 528 yards, the sixth-highest output in franchise history, at Oakland (9/18). Blocked for a rushing attack that put up 139 yards, which marked the 10th time in the last two seasons Atlanta has eclipsed 100 rushing yards.
- Started at right tackle and blocked for an offense that set a franchise record with 571 total yards against Carolina (10/2). Protected QB Matt Ryan as he became the 19th player in NFL history to throw for 500+ yards in a single game.

CAREER

In four seasons, has played in 58 games with 46 starts at right tackle. Has helped block for an offense that averaged 377.8 yards per game and 294.7 gross passing yards per game.

- » Going into the 2015 season, Schraeder was named the Falcons Secrect Superstar by Pro Football Focus after a breakout season in 2014.
- Started all 16 games at right tackle and blocked for an offense that ranked seventh in the NFL averaging 374.1 yards per game. Earned All-Pro honors from Pro Football Focus for his performance in the trenches.
- Saw action on the offensive line in 13 games in 2014, started 10 of those games. Helped the offense average 378.2 total yards, including 284.6 passing yards.
- Played in 13 games with four starts at right tackle after being signed by the Falcons as a college free agent following the 2013 NFL Draft.
- » Made his first NFL career start at right tackle against Washington (12/15). Helped block for the offense who totaled 264 yards.

COLLEGE

- > Anchored the offensive line at Valdosta State for two seasons after earning All-America honors at Butler Community College.
- Helped the Grizzlies to the NJCAA National Championship game in his final season at Butler and earned All-America honors in 2011 at Valdosta.

- » Originally from Wichita, KS.
- Did not play high school football, but walkedon to the Butler Community College football team before transfering to Valdosta State.

		SCI	IRAEDEI	r's car	REER GAMES PLAYED/STARTED
2017	2016	2015	2014	2013	
ATL	ATL	ATL	ATL	ATL	
1/1	16/16	16/16	13/10	13/4	
TOTAL	S 59/47				



Pro Football Focus rated Ryan Schraeder as the second-best right tackle in the NFL in 2015.



Selected by the Falcons in the sixth round (195th overall) of the 2016 NFL Draft.

2017 (FALCONS)

» Made his NFL debut and first career start at Chicago (9/10). Has blocked for an offense that has averaged 368 yards per game this season.

2016 (FALCONS)

» Inactive in all 16 games in 2016.

COLLEGE

- » Played in 38 games for the Spartans, including 37 straight between 2013 and 2015.
- During his senior season, blocked for a team that averaged 27.9 points per game, 182.9 rushing yards per game and 221.7 passing yards per game. Was one of four co-captains on last year's team and was a four-time academic allconference honoree.
- Played in all 13 games in 2014 and anchored a unit that had three freshman starters. Named the team's Scholar-Athlete for the third year in a row

- > One of three offensive linemen to play and start all 12 games in 2013. Was a key member of an offensive line that helped set a school record, averaging 493.2 yards of total offense per game.
- Played in seven games with one start at left tackle as a redshirt freshman in 2012. Named the team's Scholar-Athlete at the team's annual awards banquet.

- Helped lead Hutchinson Community College to a 9-3 record and a win in the 2012 Salt City Bowl. Collared 83 tackles (25 solo), averaging 6.9 tackles per game. Recorded eight tackles for loss, 3.5 sacks, four passes defensed and one fumble recovery. Also returned an interception 34 yards for a touchdown.
- » A versatile offensive lineman at Chaparral High in Scottsdale, Ariz. Led his teams to a combined 27-1 win-loss record in 2009 and 2010 in Class 5A2 competition. As a senior, was an all-state selection by multiple outlets and was a first team all-city and all-region player.



- » Originally signed as a college free agent by the Miami Dolphins following the 2012 NFL Draft.
- » Signed by the Falcons as a free agent on March 10, 2016.

2016 (FALCONS)

Played in six games with four starts in his first season in Atlanta, posting eight tackles (six solo), two tackle for loss, and two quarterback hits before being placed on injured reserve.

CAREER

- > Has seen action in 69 games with 13 starts, while posting 110 total tackles (79 solo), nine sacks, four forced fumbles, two interceptions, one fumble recovery, and one defensive touchdown.
- Started eight of the 16 games he played in and recorded career highs in total tackles (37 - 25 solo) and sacks (3.5), as well as recording two forced fumbles and one interception, which he returned for a touchdown in 2015.
- Saw action in 15 games in 2014. Posted 26 tackles (21 solo) with three sacks, one interception, four tackles for loss and one fumble recovery.
- Played in all 16 games in 2013, making one start, while recording 32 tackles (21 solo), 2.5 sacks, one tackle for loss, and two forced fumbles.
- » Played in all 16 games as a rookie in 2012. Collared eight tackles.

COLLEGE

Played in 47 games for the Utes and recorded 169 total tackles, 28 tackles for loss, 11 sacks, five passes defensed, five forced fumbles, one interception, and one defensive touchdown.

	2017	GA	1 <i>III</i> E	-BY-C	<i>iAME</i>	SIA	1151	ics		
DATE	OPP	ТΚ	so	SK	YDS	INT	YDS	FF	FR	PD
9/10	@CHI	0	0	0.0	0.0	0	0	0	0	0
9/17	GB	1	1	0.0	0.0	0	0	0	0	0
9/24	@DET	-	-			-	-	-	-	-
10/1	BUF	-	-			-	-	-	-	-
10/15	MIA	-	-			-	-	-	-	-
10/22	@NE	-	-			-	-	-	-	-
10/29	@NYJ	-	-			-	-	-	-	-
11/5	@CAR	-	-			-	-	-	-	-
11/12	DAL	-	-			-	-	-	-	-
11/20	@SEA	-	-			-	-	-	-	-
11/26	ТΒ	-	-			-	-	-	-	-
12/3	MIN	-	-			-	-	-	-	-
12/7	NO	-	-			-	-	-	-	-
12/18	@TB	-	-			-	-	-	-	-
12/24	@NO	-	-			-	-	-	-	-
12/31	CAR	-	-			-	-	-	-	-
TOTALS		1	1	0.0	0.0	0	0	0	0	0
CAREER		192	112	9.0	66.5	2	24	4	1	0

- » A first-team all-Pac-12 selection after starting all 13 games at right end in 2011. Led the line and was fifth overall on the team with 55 tackles. Also posted a team-best 10 tackles for loss and 5.0 sacks.
- Played in 12 games, starting the final seven contests at left end, as a junior in 2010. Logged 39 tackles, including 6.5 tackles for loss and two sacks. Named an Academic All-Mountain West selection.
- » As a sophomore in 2009, started and played in 10 games at left end. Finished teh season with 44 total tackles eight tackles for loss and three sacks despite missing the final two games of the season due to injury. Earned academic allconference honors.
- » Appeared in the final 12 games, starting 10 as a redshirt freshman in 2008. Totaled 31 tackles with 3.5 for loss and was an academic All-Mountain West selection.

- Named to the all-district first team as a senior in 2006. Recorded 15 sacks and helped lead Hightower High School (Texas) to a district championship. Also lettered two years in track and won an academic excellence award.
- Son of Alisa and Derrick Shelby, Sr. Received his bachelor's degree in sociology in the fall of 2011.
- » His full name is Derrick Rodell Shelby II.

					SHE	LBY'S	s car	EER	STAI	ist	es						
YEAR		GP/GS	тк	so	AST	SK	YDS	INT	YDS	LG	TD	PD	FF	FR	YDS	TD	
2012	MIA	16/0	8	7	1	0.0	0.0	0	0	0	0	0	0	0	0	0	-
2013	MIA	16/1	32	22	11	2.5	12.0	0	0	0	0	0	2	0	0	0	
2014	MIA	15/0	26	21	5	3.0	17.0	1	2	2	0	1	0	1	0	0	
2015	MIA	16/8	37	25	12	3.5	37.5	1	22t	22t	1	4	2	0	0	0	
2016	ATL	6/4	8	6	2	0.0	0.0	0	0	0	0	1	0	0	0	0	
2017	ATL	2/1	1	1	0	0.0	0.0	0	0	0	0	0	0	0	0	0	
TOTAL		71/14	112	81	31	9.0	66.5	2	24	22t	1	6	4	1	0	0	

	SHELBY	s best games	
TACKLES	SACKS	QB HIT	TACKLES FOR LOSS
5 vs. NE (1/3/16)	2.0 @ OAK (9/28/14)	3 vs. BAL (12/6/15)	2 @ OAK (9/28/14)
4, Four Times	1.0, Six Times	2 @ Oak (9/28/14)	1, Nine Times
Last @ SD (12/20/15)	Last vs. NE (1/3/16)		Last @ SEA (10/16/16)

	2016	G/	AME	-BY-0	GAME	STA	TIST	ICS	;	
DATE	OPP	тк	so	SK	YDS	INT	YDS	FF	FR	PD
9/11	ТΒ	3	3	0.0	0.0	0	0	0	0	0
9/18	@OAK	1	0	0.0	0.0	0	0	0	0	0
9/26	@NO	0	0	0.0	0.0	0	0	0	0	1
10/2	CAR	2	1	0.0	0.0	0	0	0	0	0
10/9	@DEN	1	1	0.0	0.0	0	0	0	0	0
10/16	@SEA	1	1	0.0	0.0	0	0	0	0	0
10/23	SD			IN	IJURED	RES	SERVE			
10/30	GB			IN	IJURED	RES	SERVE			
11/3	@TB			IN	IJURED	RES	SERVE			
11/23	@PHI			IN	IJURED	RES	SERVE			
11/27	ARI			IN	IJURED	RES	SERVE			
12/4	KC			IN	IJURED	RES	SERVE			
12/11	@LA			IN	IJURED	RES	SERVE			
12/18	SF			IN	IJURED	RES	SERVE			
12/24	@CAR			IN	IJURED	RES	SERVE			
1/1	NO			IN	IJURED	RES	SERVE			
TOTALS		7	5	0.0	0.0	0	0	0	0	1
CAREER		110	79	9.0	66.5	2	22t	4	1	6



» Selected as the second of two fourth round (133rd overall) draft choices by Atlanta in 2013.

2016 (FALCONS)

- » Played in all 16 games with 11 starts this season, totaling 13 receptions for 264 yards, including two touchdowns.
- > Enjoyed the best game of his career at Seattle (10/16), catching three passes for 69 yards. Pulled in a career long 46-yard touchdown pass from QB Matt Ryan for his fifth career score and his first since 2014.

CAREER

- In four seasons with the Falcons, has played in 64 games with 45 starts while totaling 62 receptions for 601 yards and six touchdowns.
- Played in all 16 games, including 15 start, posting seven receptions for 44 yards. Helped block for an offense that that ranked seventh in the NFL averaging 374.1 yards per game.
- Played and started all 16 games in 2014. Caught 31 passes for 238 yards and two touchdowns.
- Saw action in all 16 games with three starts. Caught 11 passes for 55 yards with two touchdowns in his rookie season in 2013.

COLLEGE

- Caught 50 passes for 763 yards (15.3 yards per catch) with 10 touchdowns in 31 career games at Stanford.
- » Was an offensive mainstay as both a receiver and a blocker, earning All-Pac-12 honorable mention honors and the Cardinal's T.E.A.M. Technician Award for technique, effort, attitude and mental discipline after catching 24 passes for 393 yards (16.4 yards per catch) with four touchdowns as a senior in 2012.
- » Earned honorable mention all-conference hon-

	201	17 GA	ME-	BY-G	AM	IE S	TAT	ST	CS		
			RECE	EIVIN	IG			RU	JSHI	١G	
DATE	OPP	REC	YDS	AVG	LG	TD	RUSH	I YDS	AVG	LG	TD
9/10 @	CHI	0	0	0.0	0	0	0	0	0.0	0	0
9/17	GB	0	0	0.0	0	0	0	0	0.0	0	0
9/24@	DET	-	-		-	-	-	-		-	-
10/1	BUF	-	-		-	-	-	-		-	-
10/15	MIA	-	-		-	-	-	-		-	-
10/22@	NE	-	-		-	-	-	-		-	-
10/29@	NYJ	-	-		-	-	-	-		-	-
11/5 @	CAR	-	-		-	-	-	-		-	-
11/12	DAL	-	-		-	-	-	-		-	-
11/20@	SEA	-	-		-	-	-	-		-	-
11/26	ΤB	-	-		-	-	-	-		-	-
12/3	MIN	-	-		-	-	-	-		-	-
12/7	NO	-	-		-	-	-	-		-	-
12/18@	ТΒ	-	-		-	-	-	-		-	-
12/24@	NO	-	-		-	-	-	-		-	-
12/31	CAR	-	-		-	-	-	-		-	-
TOTALS		0	0	0.0	0	0	0	0	0.0	0	0
CAREER		62	601	9.7	46t	6	6	0	0.0	0	0

ors as a junior after pulling down 25 receptions for 343 yards and a career-high six touchdowns in 2011.

In 2012, Led all Stanford receivers with 16.4 yards per catch average and scored four touch-downs on five receptions inside the red zone.

- » Attended Helix Charter High School in La Mesa, California, where he was labeled a fourstar recruit by both Rivals and Scout.com.
- Earned PrepStar All-America honors, was named a first team all-state Division II and all-CIF San Diego Section pick, earned first team All-Grossmont League honors as a tight end and defensive end as well as first team honors from the San Diego Union-Tribune, San Diego Hall of Champions and MaxPreps.com.
- Selected as a Scholar Leader-Athlete for the 2008-09 academic year by the National Football Foundation and College Football Hall of Fame
- » Attended San Diego's H-Town Christian Academy for two years before transferring to Helix HS...also lettered in basketball.

- Parents are Raymond and Trina Young-Toilolo... one of four children...sister Chasity was a track athlete at the University of Utah.
- Has three uncles, Dan Saleaumua, Edwin Mulitalo and Joe Salave'a who played in the NFL.

			TOIL	.OLO'S	CAREE	r sta	TISTIC	\$			
			RE	CEIVIN	١G	RU	JSHIN	G			
YEAR	GP/GS	REC	YDS	AVG	LG	TD	ATT	YDS	AVG	LG	TD
2013 ATL	15/3	11	55	5.0	12	2	0	0	0.0	0	0
2014 ATL	16/16	31	238	7.7	20	2	0	0	0.0	0	0
2015 ATL	16/15	7	44	6.3	11	0	0	0	0.0	0	0
2016 ATL	16/11	13	264	20.3	46t	2	0	0	0.0	0	0
2017 ATL	1/0	0	0	0.0	0	0	0	0	0.0	0	0
TOTALS	65/45	62	601	9.7	46t	6	0	0	0.0	0	0

	201	4 GA	M.E.	DV-0	2.0.0		TATI	ст	00		
	201	4 GA						-	JSHI	١G	
DATE	OPP	REC	YDS	AVG	LG	TD	RUSH		AVG		TD
9/7	NO	3	19	6.3	12	1	0	0	0.0	0	0
9/14 @	CIN	2	13	6.5	10	0	0	0	0.0	0	0
9/18	ТΒ	2	25	12.5	13	0	0	0	0.0	0	0
9/28@	MIN	1	12	12	12	0	0	0	0.0	0	0
10/5@	NYG	0	0	0	0	0	0	0	0.0	0	0
10/12	CHI	3	34	11.3	15	0	0	0	0.0	0	0
10/19@	BAL	2	20	10.0	17	0	0	0	0.0	0	0
10/26	DET	2	26	13.0	15	0	0	0	0.0	0	0
11/9 @	ТΒ	0	0	0.0	0	0	0	0	0.0	0	0
11/16@	CAR	2	23	11.5	20	0	0	0	0.0	0	0
11/23	CLE	2	17	8.5	9	0	0	0	0.0	0	0
11/30	ARI	4	15	3.8	8	1	0	0	0.0	0	0
12/8 @	GB	1	-1	-1.0	-1	0	0	0	0.0	0	0
12/14	PIT	1	4	4.0	4	0	0	0	0.0	0	0
12/21@	NO	4	17	4.3	8	0	0	0	0.0	0	0
12/28	CAR	2	14	7.0	11	-	0	0	0.0	0	0
TOTALS		31	238	7.7	20	2	0	0	0.0	0	0
CAREER		42	293	6.9	20	4	0	0	0.0	0	0

_	201	3 GA				IE S	TAT				
DATE	OPP	REC	YDS	AVG	_	тр	DUC		AVG		TD
					LG						
9/8 @	NO	0	0	0.0	0	0	0	0	0.0	0	0
9/15	STL	1	4	4.0	4	0	0	0	0.0	0	0
9/22@	MIA	1	2	2.0	2	1	0	0	0.0	0	0
9/29	NE	1	4	4.0	4	0	0	0	0.0	0	0
10/7	NYJ	2	15	7.5	12	1	0	0	0.0	0	0
10/20	TB	0	0	0.0	0	0	0	0	0.0	0	0
10/27@	ARZ	3	6	2.0	7	0	0	0	0.0	0	0
11/3 @	CAR	0	0	0.0	0	0	0	0	0.0	0	0
11/10	SEA	0	0	0.0	0	0	0	0	0.0	0	0
11/17 @	TB	1	6	6.0	6	0	0	0	0.0	0	0
11/21	NO	1	6	6.0	6	0	0	0	0.0	0	0
12/1 @	BUF	1	12	5.0	12	0	0	0	0.0	0	0
12/8 @	GB	0	0	0.0	0	0	0	0	0.0	0	0
12/15	WAS	0	0	0.0	0	0	0	0	0.0	0	0
12/23@	SF	0	0	0.0	0	0	0	0	0.0	0	0
12/29	CAR	-	-		-	-	-	-		-	-
TOTALS		11	55	5.0	12	2	0	0	0.0	0	0
CAREER		11	55	5.0	12	2	0	0	0.0	0	0



- Selected in the fifth round (171st overall) of the 2014 Draft by the Miami Dolphins.
- » Signed by the Jacksonville Jaguars on October 10, 2015.
- » Signed to the Seattle Seahawks practice squad on September 5, 2016.
- Signed by the Green Bay Packers on December 14, 2016.
- Signed by the Atlanta Falcons on September 5, 2017.

CAREER

- In 2016, Tripp saw action in nine games for the Seattle Seahawks and the Green Bay Packers.
- In 2015, he played in 12 games with one start. for the Jacksonville Jaguars. Last season, Tripp saw action in nine games for the Seattle Seahawks and the Green Bay Packers.
- During his rookie season, he played in 13 games for the Dolphins.

COLLEGE

» Played in 53 career games, tallying 335 total tackles, including 29.5 tackles for loss. Also recorded 11 sacks.



>> Selected by the Atlanta Falcons in the first round (22nd overall) of the 2013 NFL Draft.

2017 (FALCONS)

- » Has logged six tackles with one interception, one fumble recovery, one pass defense, and one touchdown in two games this season.
- Returned a fumble 15-yards for his second career touchdown in Atlanta's Week 2 win over Green Bay. Also intercepted QB Aaron Rodgers and added a pair of tackles.

2016 (FALCONS)

Started nine games, posting 30 tackles (25 solo) with one interception, 2.0 sacks, two forced fumbles, and three passes defensed before being placed on injured reserve.

CAREER

- In five seasons with the Falcons, has developed into a Pro Bowl cornerback. Has started all 59 games in which he has played, totaling 223 tackles (185 solo), eight interceptions, three forced fumbles, five fumble recoveries, 54 passes defensed, and two touchdowns.
- » Named to his first Pro Bowl after notching 43 tackles (35 solo) with one interception, one sack, and 11 passes defensed while starting all 16 games in 2015. Scored his first career touchdown on a 24-yard fumble recovery in Week 4.
- Started all 16 games in his second season. Recorded 67 total tackles (57 solo), three interceptions and lead the team in pass deflections with 18, which ranked him among the top 10 in the League.
- Started all 16 games as a rookie and earned All-Rookie honors from the PFWA after notching 74 tackles (12 solo) with a club rookie record 17 passes defensed and two interceptions.

	2017	G/	ME	-BY-C	AME	STA	TIST	rics		
DATE	ОРР	тк	SO	SK	YDS	INT	YDS	FF	FR	PD
9/10	@CHI	4	4	0.0	0.0	0	0	0	0	0
9/17	GB	2	2	0.0	0.0	1	0	0	1	1
9/24	@DET	-	-			-	-	-	-	-
10/1	BUF	-	-			-	-	-	-	-
10/15	MIA	-	-			-	-	-	-	-
10/22	@NE	-	-			-	-	-	-	-
10/29	@NYJ	-	-			-	-	-	-	-
11/5	@CAR	-	-			-	-	-	-	-
11/12	DAL	-	-			-	-	-	-	-
11/20	@SEA	-	-			-	-	-	-	-
11/26	ТΒ	-	-			-	-	-	-	-
12/3	MIN	-	-			-	-	-	-	-
12/7	NO	-	-			-	-	-	-	-
12/18	@TB	-	-			-	-	-	-	-
12/24	@NO	-	-			-	-	-	-	-
12/31	CAR	-	-			-	-	-	-	-
TOTALS		6	6	0.0	0.0	1	0	0	1	1
CAREER		223	185	3.0	26.0	8	28	4	5	54

- » Finished the year tied for 10th in the NFL and tied for second among all rookie cornerbacks in passes defensed.
- According to Stats LLC., his 17 passes defensed in 2013 were the most by a Falcons rookie in a single season, surpassing Darnell Walker, who broke up 13 passes in 1993.
- » Named Defensive Rookie of the Year by Pro Football Focus.
- According to Stats LLC., allowed just 48.3 of passes thrown his way to be completed (42 of 87). Among players with at least 87 defensive targets, his 48.3 completion percentage was tied for the eighth-best in the NFL and he was one of nine players to allow less than 50 percent of passes to be completed.

COLLEGE

Started 47 of 50 career games at the University of Washington posting 195 tackles (151 solo) with a school record 39 passes defensed, 8.5 tackles for loss, and six interceptions.

- Allowed just eight of 54 pass completions (14.8 percent) on balls thrown in his direction as the Huskies ranked 23rd in the nation in pass defense, allowing 197.3 passing yards per game.
- » As a senior, won both the Sports Radio 950 KJR Most Outstanding Defensive Player and the Guy Flaherty Award (the team's oldest and most prestigious honor).
- » As a team captain in 2012, earned second-team All-American honors from The NFL Draft Report and Fox Sports as well as first-team All-Pac 12 honors after recording 36 tackles (27 solo) with nine passes defensed and one interception.
- In 2011, was named All-Pac 12 Conference honorable mention and won the team's Don James Perseverance Award after starting all 13 games and posting a career-high 64 tackles (46 solo), a team-leading 16 passes defensed, two interceptions, two forced fumbles and two fumble recoveries.
- Earned All-Pac 10 Conference honorable mention as a sophomore in 2010 starting all 13 games and logging 48 tackles (34 solo) with four passes defensed, one interception, and one fumble recovery.
- » Made an instant impact as a freshman as he was named to the Sporting News Freshman All-Pac 10 team and earn All-Pac 10 Conference honorable mention in 2009.
- Spent three games as a reserve cornerback before taking over the starting role for the final nine games posting 47 tackles (44 solo), six passes defensed, and two interceptions.

- » Attended Wilson High School (Tacoma, Wash.) where he was named a first-team all-state selection by the Seattle Times after recording 67 tackles on defense and 12 rushing touchdowns during his senior season.
- > As a junior, he posted 47 tackles and eight interceptions, along with four stops for loss, scoring five times while gaining 440 receiving yards and finding the end zone six more times on 36 carries for 360 yards.
- » Named a red chip prospect by the Seattle Times and a "Northwest Nugget" honorable mention by the Tacoma News-Tribune. Rated the sixthbest overall player in the state of Washington and the country's 56th-best cornerback by Rivals.com.
- » A standout long jumper and triple jumper at Wilson. Took second place in the Class 4A state track meet in the triple jump (46 feet, 5.75 inches) and placed 11th in the long jump (21 feet, 2.25 inches) as a junior in 2008. Also starred on the Rams basketball team.
- » His two older brothers Marcus and Isaiah also played in the NFL. Marcus was selected 11th overall by Seattle in the 2003 NFL Draft and spent 10 years with the Seahawks while Isaiah spent time in the AFL and UFL before breaking into the NFL as a practice squad player with the New York Jets and Philadelphia Eagles.
- » Son of Constance and Lloyd Trufant.

					TRUI	ANT'	s cah	REER	STA	ISI	ics		>>				
YEAR		GP/GS	тк	SO	AST	SK	YDS	INT	YDS	LG	TD	PD	FF	FR	YDS	TD	
2013	ATL	16/16	74	58	16	0.0	0.0	2	0	0	0	21	1	1	0	0	
2014	ATL	16/16	67	57	10	0.0	0.0	3	19	0	0	18	1	1	0	0	
2015	ATL	16/16	42	35	7	1.0	9.0	1	0	0	0	11	0	2	24	1	
2016	ATL	9/9	30	25	5	2.0	17.0	1	9	9	0	3	2	0	0	0	
2017	ATL	2/2	6	6	0	0.0	0.0	1	0	0	0	1	0	1	15	1	
ΤΟΤΑ	L	59/59	219	181	38	3.0	26.0	8	28	0	0	54	4	5	39	2	

	TRUFANT	s best games	
TACKLES	SACKS	INTERCEPTIONS	PASSES DEFENSED
7, Three Times	1, Three Times	1, Eight Times	3, Two Times
Last @ TB (11/9/14)	Last @ SEA (10/16/16)	Last vs. GB (9/17/17)	Last vs. Hou (10/4/15)



	2016	G/	A <i>ME</i>	-BY-(GAME	STA	TIST	rics		
DATE	OPP	тк	SO	SK	YDS	INT	YDS	FF	FR	PD
9/11	ТΒ	5	5	0.0	0.0	1	9	0	0	1
9/18	@OAK	4	3	0.0	0.0	0	0	0	0	1
9/26	@NO	3	3	1.0	8.0	0	0	0	0	0
10/2	CAR	2	1	0.0	0.0	0	0	0	0	0
10/9	@DEN	3	2	0.0	0.0	0	0	0	0	0
10/16	@SEA	4	2	1.0	9.0	0	0	1	0	0
10/23	SD	1	1	0.0	0.0	0	0	0	0	1
10/30	GB	4	4	0.0	0.0	0	0	0	0	0
11/3	@TB	4	4	0.0	0.0	0	0	1	0	0
11/23	@PHI			11	VACTI/	/E				
11/27	ARI			11	VACTI/	/E				
12/4	KC		11	JURE	d rese	RVE				
12/11	@LA		11	NJURE	d rese	RVE				
12/18	SF		11	NJURE	d rese	RVE				
12/24	@CAR		11	NJURE	d rese	RVE				
1/1	NO		11	JURE	d rese	RVE				
TOTALS		30	25	2.0	17.0	1	9	2	0	3
CAREER		213	175	3.0	26.0	7	28	4	4	53

	201	4 G/	A <i>ME</i>	-BY-	GAME	STA	TIST	rics	;	
DATE	OPP	тк	so	SK	YDS	INT	YDS	FF	FR	PD
9/7	NO	3	2	0.0	0.0	0	0	0	0	2
9/14 @	CIN	2	2	0.0	0.0	0	0	0	0	1
9/18	ТΒ	3	3	0.0	0.0	0	0	0	0	0
9/28@	MIN	4	4	0.0	0.0	0	0	0	0	0
10/5@	NYG	5	5	0.0	0.0	0	0	0	0	0
10/12	CHI	4	4	0.0	0.0	0	0	0	0	1
10/19@	BAL	6	3	0.0	0.0	0	0	0	0	1
10/26	DET	4	0	0.0	0.0	0	0	0	0	2
11/9 @	ТΒ	7	6	0.0	0.0	0	0	0	0	1
11/16@	CAR	3	2	0.0	0.0	1	19	0	0	3
11/23	CLE	3	3	0.0	0.0	1	0	0	0	2
11/30	ARI	6	6	0.0	0.0	0	0	0	1	1
12/8 @	GB	5	5	0	0	0	0	0	0	1
12/14	PIT	6	6	0.0	0.0	0	0	0	0	0
12/21@	NO	5	5	0.0	0.0	1	0	0	0	2
12/28	CAR	1	1	00	0.0	0	0	0	0	1
TOTALS		67	57	0	0	3	19	1	1	18
CAREER		141	115	0.0	0.0	4	19	2	2	39

	201	5 G/	A <i>ME</i>	-BY-	GAME	STA	TIST	rics		
DATE	OPP	тк	SO	SK	YDS	INT	YDS	FF	FR	PD
9/14	PHI	0	0	0.0	0.0	0	0	0	0	1
9/20@	NYG	3	1	0.0	0.0	0	0	0	0	0
9/27@	DAL	3	2	0.0	0.0	0	0	0	0	1
10/4	HOU	2	2	0.0	0.0	0	0	0	0	3
10/11	WAS	2	2	0.0	0.0	0	0	0	0	1
10/15 @	NO	1	1	0.0	0.0	0	0	0	0	0
10/25 @	DTEN	1	1	0.0	0.0	0	0	0	0	0
11/1	ТΒ	2	1	0.0	0.0	0	0	0	0	0
11/8 @	SF	4	3	0.0	0.0	0	0	0	0	1
11/22	IND	4	4	1.0	9.0	0	0	0	0	2
11/29	MIN	6	6	0.0	0.0	0	0	0	0	0
12/6 @	ТΒ	4	2	0.0	0.0	1	0	0	0	1
12/13@	CAR	1	1	0.0	0.0	0	0	0	0	0
12/20 @	JAX	3	3	0.0	0.0	0	0	0	0	0
12/27	CAR	3	3	0.0	0.0	0	0	0	0	1
1/3	NO	3	3	0.0	0.0	0	0	0	0	0
TOTALS		42	35	1.0	9.0	1	0	0	0	11
CAREER		129	103	0.0	0.0	7	97	1	1	34

201	3 G/	ME	-BY-	GAME	STA	TIS	rics		
DATE OPP	тк	so	SK	YDS	INT	YDS	FF	FR	PD
9/8 @ NO	5	4	0.0	0.0	0	0	0	0	1
9/15 STL	3	3	0.0	0.0	0	0	0	0	1
9/22 @ MIA	6	1	0.0	0.0	Ő	0	0	0	1
9/29 NE	6	4	0.0	0.0	0	0	0	0	1
10/7 NYJ	3	3	0.0	0.0	0	0	0	0	1
10/20 TB	7	6	0.0	0.0	0	0	1	0	3
10/27 @ARZ	4	4	0.0	0.0	0	0	0	0	1
11/3 @ CAR	7	6	0.0	0.0	1	0.0	0	0	1
11/10 SEA	6	5	0.0	0.0	0	0	0	0	2
11/17 @ TB	4	4	0.0	0.0	0	0	0	0	0
11/21 NO	5	4	0.0	0.0	0	0	0	0	0
12/1 @ BUF	1	1	0.0	0.0	0	0	0	0	1
12/8 @ GB	5	5	0.0	0.0	0	0	0	0	0
12/15 WAS	6	4	0.0	0.0	1	0	0	0	3
12/23 @SF	0	0	0.0	0.0	0	0	0	0	0
12/29 CAR	6	4	0.0	0.0	0	0	0	1	2
TOTALS	74	58	0.0	0.0	1	0	1	1	21
CAREER	74	58	0.0	0.0	1	0	1	1	21



- >> Originally selected by the Ravens in the second round (35th overall) of the 2012 NFL Draft.
- » Signed by the Atlanta Falcons as a free agent on March 25, 2016.

2016 (FALCONS)

Played in 13 games with five starts, posting 23 tackles (14 solo), one sack, three quarterback hits, one tackle for loss, one forced fumble, one fumble recovery, and one pass defense.

CAREER

- >> Has seen action in 77 games with 56 starts and has recorded 200 total tackles (120 solo), 21 tackles for loss, seven passes defensed, six sacks, six fumble recoveries, and four forced fumbles.
- In 2015, totaled 51 tackles (27 solo), adding career highs in sacks (two), PD (two, tied), FFs (two) and FRs (three), for the NFL's eighthranked defense (337.4 ypg), which finished No. 2 overall (291.1 ypg) and No. 1 vs. the pass (183.3 ypg) over the season's final eight games.
- Started and tied a career high with 6 tackles (4 solo) at Hou. (12/21/14).
- Led all Ravens rookies with a career-high 55 tackles (34 solo), 1.5 sacks (-10 yards), 2 PD and 2 FRs while playing in all 16 games (nine starts) in his rookie year (2012).
- » Started his first-career game (recording a career-high 6 tackles, since tied) at Phi. (9/16/12).
- » Played in his first-career NFL game vs. Cin. (9/10/12).
- Contributed 42 tackles (25 solo) and one PD for a defense that finished second in the league (tied with Philadelphia) with 49 sacks (Buffalo 54) in 2014. The Ravens allowed the sixthfewest points per game (18.9) in 2014.

	2017	' G/	ME	-BY-C	GAME	STA	TIST	rics		
DATE	OPP	тк	so	SK	YDS	INT	YDS	FF	FR	PD
9/10	@CHI	0	0	0.0	0.0	0	0	0	0	0
9/17	GB	0	0	0.0	0.0	0	0	0	0	0
9/24	@DET	-	-			-	-	-	-	-
10/1	BUF	-	-			-	-	-	-	-
10/15	MIA	-	-			-	-	-	-	-
10/22	@NE	-	-			-	-	-	-	-
10/29	@NYJ	-	-			-	-	-	-	-
11/5	@CAR	-	-			-	-	-	-	-
11/12	DAL	-	-			-	-	-	-	-
11/20	@SEA	-	-			-	-	-	-	-
11/26	ТΒ	-	-			-	-	-	-	-
12/3	MIN	-	-			-	-	-	-	-
12/7	NO	-	-			-	-	-	-	-
12/18	@TB	-	-			-	-	-	-	-
12/24	@NO	-	-			-	-	-	-	-
12/31	CAR	-	-			-	-	-	-	-
TOTALS		0	0	0.0	0.0	0	0	0	0	0
CAREER		320	200	6.0	43.0	0	0	3	6	7

- » Recorded 29 tackles (18 solo), two PD and 1.5 sacks (-13 yards) in 2013.
- Led all Ravens rookies with a career-high 55 tackles (34 solo), 1.5 sacks (-10 yards), two PD and two FRs as a rookie in 2012. Also contributed five special teams stops in his first season.

COLLEGE

- » Recorded 141 total tackles (88 solo), 17.5 sacks, 36.5 tackles for loss, six forced fumbles, five passes defensed, three fumble recoveries, and two defensive touchdowns during his time with the Crimson Tide.
- » Won two national championships at Alabama, and was named the BCS National Championship MVP in 2012.
- Earned first-team All-American honors by The NFL Draft Report, Football Writers Association, The Sporting News, CBSSports.com, Sports Illustrated and ESPN.com as a senior in 2011 and was a finalist for the Lombardi Award (nation's best LB or interior lineman) and the Butkus Award (nation's top LB)...Ranked third on the team, tying his career high with 52 tackles (37 solo), for National Champion Alabama.

- Had a team-leading 9.5 sacks (-62 yards), which tied for fourth in the SEC and tied for 16th nationally, en route to earning several All-American and first-team All-Conference honors...Finished second in the SEC and 18th nationally with a team-high 18 TFL (-90 yards), ranking seventh on the school's single-season record list.
- Registered 2 FFs, 1 PD and intercepted another for a 45-yard TD return...Helped the Crimson Tide lead the nation in rush defense (72.1 ypg), total defense (183.6 ypg) and scoring defense (8.2 ppg) on the way to the National Championship.
- Earned MVP honors after leading the team with 7 tackles (6 solo) and 1 FF in the BCS National Championship game against LSU.
- Stablished a career high with 52 tackles (32 solo), including 51 in the final 10 contests as a junior in 2010...Led the team with 14.5 TFL, including a team-high 7 sacks.
- Saw action in all 14 games (one start) and recorded 15 tackles (7 solo), including 1 TFL, and 4 QB hurries on the season as a sophomore in 2009.
- » Played in 13 games and netted 22 tackles (12 solo), with 3 TFL, 1 QB pressure and 2 PD as a freshman.

» Graduated with a degree in human development from Alabama.

- Prepped at Eufaula (AL) HS where he started at DE and TE. Rivals.com regarded him as the nation's 12th-best OLB prospect and the ninthbest player in the state, placing a four-star rating on the senior...Earned Alabama Class 5A Lineman of the Year honors from the Alabama Sports Writers Association.
- Was an ASWA Class 5A All-State selection after posting 150 tackles (95 solo), seven sacks, one INT, three FRs and four PD as a senior... Also caught 20 passes for 496 yards and three TDs...Was a consensus All-State pick as a junior, recording 96 tackles (61 solo) with 12 sacks and three INTs.
- In 2013, served as a mentor at the Big Brothers Big Sisters of the Greater Chesapeake's MentorZing event...In 2014, Upshaw joined teammate DeAngelo Tyson in donating and distributing 500 books to students at Moravia Park Elementary School (Baltimore City) in an effort to encourage childhood literacy.
- » Visited patients to spread holiday cheer at the Johns Hopkins Children Center.

					UPS	HAW'	s car	REER	STA	isi	ics					
YEAR		GP/GS	тк	SO	AST	SK	YDS	INT	YDS	LG	TD	PD	FF	FR	YDS	TD
2012	BAL	16/9	55	34	21	1.5	10.0	0	0	0	0	1	0	2	5	0
2013	BAL	16/13	29	18	11	1.5	13.0	0	0	0	0	2	0	0	0	0
2014	BAL	16/14	42	25	17	0.0	0.0	0	0	0	0	1	0	0	0	0
2015	BAL	16/15	51	29	22	2.0	13.0	0	0	0	0	2	2	3	0	0
2016	ATL	13/5	23	14	9	1.0	7.0	0	0	0	0	1	1	1	0	0
2017	ATL	2/0	0	0	0	0.0	0.0	0	0	0	0	0	0	0	0	0
ΤΟΤΑ	L	79/56	200	120	80	6.0	43.0	0	0	0	0	7	3	6	5	0



» Signed by the Falcons as a college free agent on May 3, 2015.

2016 (FALCONS)

» Played in five games, logging 31 carries for 151 yards (4.9 ypc) while also adding one reception for 11 yards.

CAREER

- > Has seen action in 18 games, logging 60 carries for 151 yards (4.9 yards per carry) with one touchdown. Has also added 10 catches for 84 yards.
- Played in 13 games as a reserve running back in 2015. Logged 95 yards on 29 carries (3.3 yards per carry) with one touchdown. Added nine receptions for 73 yards. Also provided solid pass protection, helping Matt Ryan throw for more than 4,000 yards.
- Scored his first career touchdown on an eightyard run against Houston (10/4). Finsihed the game with a game-high 72 yards on 19 carries and one score. Also added one reception for 18 yards.

COLLEGE

Finished his career with the Beavers with 1,843 rushing yards and 22 rushing touchdowns. Also recorded 87 receptions for 664 receiving yards.

	201	17 GA	ME-	BY-G	AN	IE S	STA	TIST	ICS		
			RUS	6 H I N G	G			RE	CEIV	'IN C	à
DATE	OPP	RUSH	YDS	AVG	LG	TD	REC	YDS	AVG	LG	TD
9/10@	CHI	0	0	0.0	0	0	0	0	0.0	0	0
9/17	GB	0	0	0.0	0	0	0	0	0.0	0	0
9/24@	DET	-	-		-	-	-	-		-	-
10/1	BUF	-	-		-	-	-	-		-	-
10/15	MIA	-	-		-	-	-	-		-	-
10/22@	NE	-	-		-	-	-	-		-	-
10/29@	NYJ	-	-		-	-	-	-		-	-
11/5 @	CAR	-	-		-	-	-	-		-	-
11/12	DAL	-	-		-	-	-	-		-	-
11/20@	SEA	-	-		-	-	-	-		-	-
11/26	ТΒ	-	-		-	-	-	-		-	-
12/3	MIN	-	-		-	-	-	-		-	-
12/7	NO	-	-		-	-	-	-		-	-
12/18@	ТΒ	-	-		-	-	-	-		-	-
12/24@	NO	-	-		-	-	-	-		-	-
12/31	CAR	-	-		-	-	-	-		-	-
TOTALS		0	0	0.0	0	0	0	0	0.0	0	0
CAREER		60	246	4.1	45	1	10	84	8.4	18	0

» He was a key player on the Beavers' special team units as well.

- » Is a native Antioch, CA and attended De La Salle High School.
- » His brother T.J. Ward is a safety for the Denver Broncos.
- » He majored in new media communication.



- » Originally signed as a college free agent by the Washington Redskins on May 2, 2013.
- » Signed by the Falcons as a free agent on February 24, 2015.

2016 (FALCONS)

- » Signed to the active roster on December 9, 2016.
- » Caught four passes for 49 yards in Atlanta's Week 14 win at Los Angeles (12/11).
- » Played in two games, catching five passes for 59 yards (11.8 yards per catch).

CAREER

- » Has played in 21 games in three NFL seasons, catching 25 passes for 233 yards and two touchdowns.
- Saw action in 14 games in 2015. Caught 17 passes for 159 yards (9.4 yards per catch) with two touchdowns in his first season in Atlanta.
- » Has played in 21 career games, five in Washington and 16 in Atlanta, catching 25 passes for 233 yards with two touchdowns.

COLLEGE

- » Appeared in 42 games at UConn from 2009-12. Recorded 43 career receptions for 588 yards and two receiving touchdowns; 11 career rushing attempts for 43 yards and one rushing touchdown.
- > Amassed 2,045 yards on 79 career kick returns with two touchdowns, an average of 25.9 yards per return with a career long of 100 yards. Also had 52 punt returns for 470 yards with two touchdowns and a long of 80 yards.

	201	17 GA	ME-	BY-G	AN	IE S	TAT	ISTI	cs		
			RECI	EIVIN	G			RU	SHI	١G	
DATE	OPP	REC	YDS	AVG	LG	TD	RUSI	I YDS	AVG	LG	TD
9/10@	CHI		11	NACT	IVE						
9/17	GB		- 11	NACT	IVE						
9/24@	DET	-	-		-	-	-	-		-	-
10/1	BUF	-	-		-	-	-	-		-	-
10/15	MIA	-	-		-	-	-	-		-	-
10/22@	NE	-	-		-	-	-	-		-	-
10/29@	NYJ	-	-		-	-	-	-		-	-
11/5 @	CAR	-	-		-	-	-	-		-	-
11/12	DAL	-	-		-	-	-	-		-	-
11/20	@SE/	A -	-		-	-	-	-		-	-
11/26	ТΒ	-	-		-	-	-	-		-	-
12/3	MIN	-	-		-	-	-	-		-	-
12/7	NO	-	-		-	-	-	-		-	-
12/18	@TB	-	-		-	-	-	-		-	-
12/24	@NO	-	-		-	-	-	-		-	-
12/31	CAR	-	-		-	-	-	-		-	-
TOTALS		-	-		-	*	-	-		-	-
CAREER		25	233	9.3	29	2	0	0	0.0	0	0

- » Holds the school record for career kickoff return yards (2,045) and ranks second in yards per return (25.9). He is the only player in UConn histroy with at least two kickoff returns and two punt returns for touchdowns in a career.
- » As a senior in 2012, earned second-team All-Big East honors after finishing with 253 punt return yards and two touchdowns. Had 334 receiving yards and one rushing touchdown.
- In 2011, appeared in 12 games as the primary kickoff returner for UConn with 37 returns for 920 yards and an average of 24.9 yards per return.
- In 2010, finished ranked first in the nation in kickoff returns with a single season record 35.29 yards per return, earning first-team All-Big East honors.
- » Was only the second player in school history to have two kickoff returns for a touchdown in a single season.
- » In 2009, appeared in seven games as a true freshman.

PERSONAL

Attended the Hun School in Princeton, NJ. As a senior in 2008, was named the Trenton Times Player of the Year. Earned all-conference honors on both offense and defense as a junior and senior. As a sophomore, in 2006 earned allconference honors on defense with 11 interceptions.

» Was an economics major at UConn.



- » Signed by the Tennessee Titans in the third round (70th overall) of the 2013 NFL Draft.
- Signed by the Atlanta Falcons on November 29, 2016.

2016 (FALCONS)

» Played in one game with the Falcons in 2016.

CAREER

- In 2014, Wreh-Wilson started 11 games at cornerback and ranked second on the team with 10 passes defensed. He notched 57 tackles, an interception and a quarterback pressure.
- > As a rookie in 2013, Wreh-Wilson played in 13 games in a reserve role and contributed nine tackles, one tackle for loss, one pass defensed and one forced fumble. On special teams, he added five tackles and one forced fumble.
- » As a senior at Connecticut, Wreh-Wilson started 11 games and was named the team's Most Valuable Player after contributing 47 tackles and an interception.

COLLEGE

- In four seasons at the University of Connecticut, Wreh-Wilson played in 46 games with 39 starts. He posted 181 total tackles, a half sack, three tackles for loss, eight interceptions, 27 passes defensed and a fumble recovery. He returned two of his interceptions for touchdowns.
- » As a senior (2012), played in and started 11 games. Totaled 47 tackles, an interception and nine passes defensed. Honored as the team's Most Valuable Player and named second-team All-Big East.

- » As a junior (2011), played in eight contests with seven starts and contributed 37 tackles, a half sack, two tackles for loss and two interceptions. Missed five games after suffering a knee injury in the Buffalo game (Sept. 24) and returned for the final three contests.
- » As a sophomore (2010), started all 13 games (career high) for the Huskies at cornerback and had four interceptions, including two he returned for touchdowns. Added 57 tackles, a tackles for loss, five passes defensed and a 24yard fumble return.
- » As a redshirt freshman (2009), played in all 13 games with nine starts, including starts in the final seven games of the season. Posted 40 tackles, one interception and six passes defensed.
- » Redshirted in 2008.
- » Graduated in December 2012 with a double major in economics and agricultural resource economics.

- » Single, splits time between Nashville and Edinboro, Pa.
- » Attended General McLane (Edinboro, Pa.) High School, where he was an honorable mention All-State pick as a senior—his only season playing high school football. Also named All-District and All-Region in 2007. Named to the Meadville Tribune's Dream Team.
- » As a senior running back for his high school team, averaged 11.2 yards on 37 carries (413 yards) with six touchdowns and added 18 receptions for 307 yards (17.1 avg.) and four touchdowns. As a cornerback, he registered 32 tackles with three interceptions and seven

pass deflections. He also returned 14 kickoffs for 365 yards (26.1 avg.) with two scores and averaged 10.0 yards per punt return.

- » Also participated on the soccer, basketball and track teams in high school.
- » Born Blidi Bertrand Wreh-Wilson on Dec. 5, 1989 in Malden, Mass.





» Selected by the Falcons in the first round (26th overall) of the 2017 NFL Draft.

2017 [FALCONS]

» Made his NFL debut in the season opener at Chicago. Has collared two tackles (one solo) with two quarterback hits in two games.

COLLEGE

- » Played in 34 games over three seasons at UCLA, totaling 102 tackles (80 solo) with 29 tackles for loss, 17 sacks, 10 passes defensed, six forced fumbles, and one fumble recovery.
- » Earned first-team All Pac-12 honors in 2016, finishing the season with 10 sacks which ranked third in the Pac-12 and his 18 tackles for loss ranked second in the conference.
- » Appeared in 13 games and made 12 starts along the defensive line in 2015. Finished the year tied for 10th on the team in tackles (35), third on the team with 7.5 tackles for loss and 4.0 sacks.
- » Entered UCLA in the fall quarter of 2014, after transfering from Contra Costa College. Saw action in 10 games, with one start, credited with six tackles, 3.5 for loss and 2.5 sacks.
- » Attended Contra Costa College and played one season of football. Was named first-team allleague after totaling 33 tackles, 18 for loss, and 10 sacks.

2017 GAME-BY-GAME STATISTICS DATE OPP тк со Sk YDS INT YDS FF FR PD 9/10 @CHI 2 1 0.0 0.0 0 0 0 0 0 9/17 0 0 GB 0.0 0.0 0 0 0 0 0 9/24 @DET -10/1 BUF -.--.-10/15MIA - -10/22 @NE -.-10/29 @NYJ -.--.-11/5 @CAR -.-11/12 DAL 11/20 @SEA -.--.-11/26 TR 12/3 MIN -.--.-12/7NO -.--.-12/18 @TB -.--.-12/24 @NO - . -12/31 CAR TOTALS 0.0 0.0 0 0 0 0 0 CAREER 0.0 0.0

PERSONAL

» Played football for coach Mack Cariminer at Kennedy High School in Richmond, California. Credited with 60 tackles in his senior season and 11 sacks. Totaled 15 sacks among his 50 tackles as a junior. Was also a standout on the track, making it to the state meet in the 100 and 200 meter events in his junior and senior seasons.

0

» Full Name: Takkarist Jaune McKinley...Parents: Sylvester and Peggy Wiggins...Born in Oakland, California...Has one brother Sylvester III and a sister, Marie...Ran a 10.58 100 meters in his first year running on the track...Hobbies include running...Afro-American Studies major.

				MCK	INLEY	's coi	LLEC	E STA	TIS	TICS	7	/			
YEAR	GP/GS	тк	SO	AST	SK	YDS	INT	YDS	LG	TD	PD	FF	FR	YDS	TD
2014 UCLA	10/-	6	3	3	2.5	26.0	0	0	0	0	0	1	0	0	0
2015 UCLA	13/-	35	28	7	4.5	38.0	0	0	0	0	4	2	0	0	0
2016 UCLA	11/-	61	49	12	10.0	54.0	0	0	0	0	6	3	1	0	0
TOTAL	34/-	102	80	22	17.0	118.0	0	0	0	0	10	6	1	0	0





Selected by the Falcons in the third round (75th overall) of the 2017 NFL Draft.

2017 (FALCONS)

Made his NFL debut and first career start in Atlanta's season opening win at Chicago. Has tallied 10 tackles (six solo) in two games this season.

COLLEGE

- Emerged as a defensive standout for the Tigers as a senior in 2016 after playing a significant role on special teams during his first three years with the program.
- Played in 50 games with 13 starts during his career. Accumulated 144 tackles, 10.0 tackles for loss and 1.5 sacks while adding three quarterback hurries, one interception, and two fumble recoveries.
- > Was voted as LSU's most valuable player and was cited as one of three permanent defensive team captains for the Tigers in 2016.
- > Took over as a starter at outside linebacker for the Tigers as a senior in 2016 and quickly became one of the leaders on the LSU defense. Started all 12 games for the Tigers and finished with 93 tackles, 9.0 tackles for loss and 1.5 sacks. Led the Tigers in total tackles (93) and ranked second on team in solo tackles (40).
- » Key member of LSU defense that allowed an FBS best 16 touchdowns all season, just 1.33 a contest. LSU also ranked second in the SEC in scoring defense (15.8 points per game), rushing defense (117.2 yards per game) and total defense (293.0 yards per game) and third in the league in pass defense (197.2 yards per game).
- Played in all 12 games as a junior, seeing time as a reserve linebacker and also on special teams units. Was one of the team's leading tacklers on special teams coverage and finished the year with 24 tackles.

2017 GAME-BY-GAME STATISTICS										
DATE	OPP	тк	so	SK	YDS	INT	YDS	FF	FR	PD
9/10	@CHI	5	3	0.0	0.0	0	0	0	0	0
9/17	GB	5	3	0.0	0.0	0	0	0	0	0
9/24	@DET	-	-			-	-	-	-	-
10/1	BUF	-	-			-	-	-	-	-
10/15	MIA	-	-			-	-	-	-	-
10/22	@NE	-	-			-	-	-	-	-
10/29	@NYJ	-	-			-	-	-	-	-
11/5	@CAR	-	-			-	-	-	-	-
11/12	DAL	-	-			-	-	-	-	-
11/20	@SEA	-	-			-	-	-	-	-
11/26	ТΒ	-	-			-	-	-	-	-
12/3	MIN	-	-			-	-	-	-	-
12/7	NO	-	-			-	-	-	-	-
12/18	@TB	-	-			-	-	-	-	-
12/24	@NO	-	-			-	-	-	-	-
12/31	CAR	-	-			-	-	-	-	-
TOTALS		10	6	0.0	0.0	0	0	0	0	0
CAREER		10	6	0.0	0.0	0	0	0	0	0

Saw action in all 13 games with one start as a sophomore and played in 13 games on special teams as a freshman in 2013.

- > Honored as the 2012 Most Outstanding Defensive Player in Class 2A by the Louisiana Sports Writers Association. Also named to the 2012 Class 2A All-State Team by LSWA after recordeding 124 tackles in his senior season.
- Ded John Curtis to the Class 2A State Championship in his junior and senior seasons. Racked up 10 total tackles and scored a touchdown on a 80-yard fumble recovery in the 2012 Class-2A State Championship Game.
- » Parents are Kesha Riley and Duke Bergham. Majoring in sport administration

					RIL	EY'S	COLL	EGE	STATI	STI	5		22			
YEAR	2	GP/GS	тк	so	AST	SK	YDS	INT	YDS	LG	TD	PD	FF	FR	YDS	TD
2013	LSU	13/0	7	1	6	0	0	0	0	0	0	0	0	0	0	0
2014	LSU	13/1	20	6	14	0	0	0	0	0	0	0	0	1	0	0
2015	LSU	12/0	24	12	12	0	0	0	0	0	0	0	0	0	0	0
2016	LSU	12/12	93	40	53	1.5	14	1	3	3	0	1	0	1	0	0
ΤΟΤΑ	۱L	50/13	144	59	85	1.5	14	1	3	3	0	1	0	2	0	0





Selected by the Falcons in the fourth round (136th overall) of the 2017 NFL Draft.

COLLEGE

- Started 37 career games, including 23 at left tackle and 14 at right tackle.
- > As a senior, served as a team captain and started final nine games of the season at left tackle. Helped the Beavers set the OSU single-season record with 5.2 yards per carry and was named second team All Pac-12
- » Was a preseason Pac-12 third team selection by Phil Steele as a junior.
- Started all 12 games on the offensive line durin g his sophomore season. Started the final nine games of his freshman season.

PERSONAL

- » His father, Pat Harlow, was selected 11th overall by the New England Patriots in the 1991 NFL Draft. He played eight seasons with New England and Oakland.
- Was an All-CIF, all-county and All-South Coast League selection as a junior and senior at San Clemente High School.



Selected by the Falcons in the fifth round (149th overall) of the 2017 NFL Draft.

2017 (FALCONS)

» Made his NFL debut in Atlanta's season opening win at Chicago.

COLLEGE

- Started the final 41 games of his career at right cornerback and is SDSU's all-time leader with 17 interceptions.
- > He finished his career ranked sixth with 30 PBUs, tied for sixth with six forced fumbles and seventh in interception yards (214).
- The first player in program history to record six-or-more interceptions in consecutive seasons and a two-time Mountain West Defensive Player of the Year (2015 & 2016).
- Earned his second straight Mountain West Defensive Player of the Year award after having 65 tackles (45 solo), three tackles for loss, seven interceptions for 156 yards and one touchdown during his senior season. Also added eight pass breakups and a quarterback hurry.
- >> Was named the Mountain West Defensive Player of the Year by the league's coaches and media as a junior, the first SDSU player to be named the MW Defensive Player of the Year since Kirk Morrison won it in back-to-back seasons in 2003-04.
- » Recorded 75 tackles (team-high 58 solo), a team-best eight interceptions, 5.5 tackles for loss, seven pass breakups and two forced fumbles in 14 starts in 2015.
- » A second-team all-Mountain West selection as a sophomore. Started all 13 games for SDSU, making 58 tackles (40 solo), with a team-high 13 pass breakups, an interception, a fumble recovery, 4.0 TFL and two quarterback hurries.

	2017	GA	IME	-BA-(<i>iAME</i>	SIA	1151	ics		
DATE	OPP	тк	so	SK	YDS	INT	YDS	FF	FR	PD
9/10	@CHI	0	0	0.0	0.0	0	0	0	0	0
9/17	GB	0	0	0.0	0.0	0	0	0	0	0
9/24	@DET	-	-			-	-	-	-	-
10/1	BUF	-	-			-	-	-	-	-
10/15	MIA	-	-			-	-	-	-	-
10/22	@NE	-	-			-	-	-	-	-
10/29	@NYJ	-	-			-	-	-	-	-
11/5	@CAR	-	-			-	-	-	-	-
11/12	DAL	-	-			-	-	-	-	-
11/20	@SEA	-	-			-	-	-	-	-
11/26	ТΒ	-	-			-	-	-	-	-
12/3	MIN	-	-			-	-	-	-	-
12/7	NO	-	-			-	-	-	-	-
12/18	@TB	-	-			-	-	-	-	-
12/24	@NO	-	-			-	-	-	-	-
12/31	CAR	-	-			-	-	-	-	-
TOTALS		0	0	0.0	0.0	0	0	0	0	0
CAREER		0	0	0.0	0.0	0	0	0	0	0

Had 41 tackles (28 solo), four forced fumbles, 3.0 TFL, two pass breakups, an interception, a sack and a blocked kick as a redshirt fresham in 2013.

PERSONAL

- > Three-time all-CIF athlete who played both sides of the ball at Cajon High in San Bernardino, California. Helped the Cowboys to a 9-2 overall record as a senior in 2011, including a 6-1 mark in league play. Recorded 27 tackles, two interceptions and a forced fumble on defense during his senior year.
- » Lettered in football, basketball and track at Cajon.
- Son of Latrease and Walter Kazee. Has three brothers and two sisters. Brother, Walter, was a four-year running back for the Aztecs from 2009-12.
- » Majoring in criminal justice.

				KAZ	ZEE'S	COLL	EGE	STATI	STI	5		فرز				
YEAR	GP/GS	тк	so	AST	SK	YDS	INT	YDS	LG	TD	PD	FF	FR	YDS	TD	
2013 SDSU	12/0	40	27	13	0.0	0.0	1	0	0	0	2	3	0	0	0	
2014 SDSU	13/13	58	40	18	0.0	0.0	1	0	0	0	12	0	1	0	0	
2015 SDSU	14/14	75	58	17	0.0	0.0	8	58	-	1	7	2	0	0	0	
2016 SDSU	14/14	67	46	21	0.0	0.0	7	156	-	1	8	1	0	0	0	
TOTAL	53/41	240	46	21	0.0	0.0	17	214	-	2	29	6	1	0	0	





» Selected by the Falcons in the fifth round (156th overall) of the 2017 NFL Draft.

COLLEGE

- Ran for 4,287 yards on 775 carries (5.5 yards per carry) with 35 touchdowns during his three seasons at Wyoming. He added 41 receptions for 403 yards and totaled at least 1,000 scrimmage yards for three years..
- > As a junior in 2016, Hill ran for 1,860 yards on 349 carries with 22 touchdowns. He totaled 19,27 scrimmage yards and averaged 5.4 yards per touch. Set a career high with 289 rushing yards and three touchdowns against Nevada.
- » As a sophomore, he had three games (Eastern Michigan, Appalachian State, and Utah State) in which he rushed for over 200 yards. Hill had 1,631 rushing yards (seventh among NCAA Division I FBS players) on 281 carries for an average of 5.8 yards per carry that season.
- » Was named a finalist for the Doak Walker Award after becoming Wyoming's first 1,000yard rusher since 2008. He broke Ryan Christopherson's single-season Wyoming record of 1,455 yards set in 1994.
- » As a freshman in 2014, Hill rushed for 796 yards.

			HI	LL'S CO	LLEGE	STAT	ISTICS		1000			
			R	USHING	G			RE	CEIVI	NG		
YEAR	GP/GS	ATT	YDS	AVG	LG	TD	REC	YDS	AVG	LG	TD	
2014 WY	11/-	145	796	5.5	-	7	13	204	15.7	-	0	
2015 WY	12/-	281	1,631	5.8	-	6	20	132	6.6	-	0	
2016 WY	14/-	349	1,860	5.3	-	22	8	67	8.4	-	0	
TOTALS	37/-	775	4,287	5.5	-	35	41	403	9.8	-	0	



» Selected by the Falcons in the fifth round (174th overall) of the 2017 NFL Draft.

2017 (FALCONS)

» Made his NFL debut in Atlanta's season opening win at Chicago.

COLLEGE

- Earned his fourth All-PFL accolade of his career after being named first-team PFL. Ranked 19th in the nation 10 receiving touchdowns. Was second among tight ends with 70.5 receiving yards per game. Recorded 56 receptions for 776 receiving yards.
- » Named to FCS ADA All-America team, AP FCS All-America third-team selection, and thirdteam honoree for the STATS FCS All-America team. Earned All-PFL first team honors, led the team with 48 receptions. Also tallied 506 receiving yards and six touchdowns.

- Earned honorable mention All-PFL honors after totaling 32 receptions for 348 yards and two touchdowns in 2014.
- » Named first team All-PFL and was second on the team in receiving with 47 catches for 549 yards. Scored two touchdowns and averaged 49.9 yards receiving per game.

PERSONAL

- Two-year football letterwinner at Hoffman Estates. Earned a spot on the A-Honor Roll as well as an Outstanding Service Award from Hoffman Estates High School.
- » Son of Michael and Kimberly Saubert.



Signed by the Atlanta Falcons as a college free agent following the 2017 NFL Draft.

2017 (FALCONS)

» Made his NFL debut in Atlanta's season opening win at Chicago.

COLLEGE

> Grace started his career as a special teams player in 2013 (eight tackles) and then was an oft-used back-up linebacker as a sophomore (60 tackles, 6.5 for loss, three sacks). He was the 'Canes top linebacker as a junior, racking up 79 tackles, six for loss, two sacks, and five pass break-ups.

PERSONAL

» Attended Miramar HS in nearby Miami Gardens, Fla. Had more than 140 tackles, two interceptions, nine sacks and 20 tackles for losses in final season.




- » Signed by the Atlanta Falcons as a college free agent following the 2017 NFL Draft.
- » Placed on injured reserve on September 2, 2017.

COLLEGE

Played four years at the University of Georgia where he totaled 187 tackles (129 solo) with seven interceptions, one half sack, 5.5 tackles for loss, 12 passes defensed, and one forced fumble.

PERSONAL

The Marietta native was an AJC Class AAAAA All-State selection at Kell High School. Played both safety and WR during his senior season, recording 46 total tackles and one interception, and 18 catches for 325 yards and one touchdown. Helped Kell to a 9-1 record and the Class AAAAA Region 7 Championship.



National Football League Game Summary

NFL Copyright © 2017 by The National Football League. All rights reserved. This summary and play-by-play is for the express purpose of assisting media in their coverage of the game; any other use of this material is prohibited without the written permission of the National Football League. Updated: 9/18/2017

	ıday, 9/17	/2017		C	Green Bay Packers at Mercedes-Benz						Sta	rt Time: 8:39	PM EDT
					———— Game Day	Weather —							
	ather: Cle door, Ope		urf: FieldTurf 360					Temp: 78°	. ,			72%, Wind: N r: Same, Wind	•
					Offic	cials ———							
	Referee	Anderson, \	Walt (66)		Umpire: Pagar	nelli Carl (124)		Down Judge	· Phill	ins .	lerod (6)	
		Boston, Byr			Field Judge: Jenkir				Side Judge		• •	.,	
	-	Wilson, Gre			Replay Official: Smith	,				,	, -		
					Line	eups ———							
		Gr	een Bay Packers					A	tlanta Falco	ns			
	Offe	ense			Defense			Offense				Defense	
WR	87 J.Ne	lson	NT	97	K.Clark	WR	11	Ju.Jones		CB	34	B.Poole	
LT	68 K.Mı	Irphy	DT	76	M.Daniels	LT	70	J.Matthews		DT	92	D.Poe	
LG	65 L.Ta	ylor	LOLB	52	C.Matthews	LG	67	A.Levitre		DT	97	G.Jarrett	
С	63 C.Lir	sley	ILB	42	M.Burnett	C	51	A.Mack		DE	99	A.Clayborn	
RG	73 J.Eva	ans	ILB	50	B.Martinez	RG	71	W.Schweitzer		LB	44	V.Beasley	
RT	64 J.Mc	Cray	ROLB	53	N.Perry	RT	73	R.Schraeder		LB	45	D.Jones	
TE	80 M.Be	ennett	LCB	31	D.House	TE	81	A.Hooper		LB	59	D.Campbell	
WR	18 R.Co	bb	RCB	23	D.Randall	WR	12	M.Sanu		CB	23	R.Alford	
WR	17 D.Ad	lams	CB	24	Q.Rollins	QB	2	M.Ryan		CB	21	D.Trufant	
QB	12 A.Ro	dgers	SS	29	K.Brice	RB	24	D.Freeman		S	37	R.Allen	
RB	88 T.Mc	ontgomery	FS	21	H.Clinton-Dix	WR	18	T.Gabriel		S	22	K.Neal	
25 M.Evai LB 47 J.R	ns, S 27 J. yan, LB 48	Jones, CB 2 3 J.Thomas,	8 J.Hawkins, RB 30 LB 51 K.Fackrell, L	K.King) J.Wi .S 61	g, FB 22 A.Ripkowski, S Iliams, RB 33 A.Jones, B.Goode, G 62 anis, TE 84 L.Kendricks,	K 3 M.Bryan T.Coleman, S 36 K.Ishm	t, P ! S 27 ael,	5 M.Bosher, WR D.Kazee, RB 28 FB 40 D.Colema Grace, G 63 B.G	3 T.Ward, CB an, LB 42 D.R	WR 19 29 C.0 iley, L	Good S 47	lwin, CB 30 D J.Harris, DE	.Olatoye 50
25 M.Evaı LB 47 J.R L.Patrick,	ns, S 27 J. yan, LB 48	Jones, CB 2 3 J.Thomas, Allison, TE 8 4 D.Lowry	11 T.Davis, CB 20 8 J.Hawkins, RB 30 LB 51 K.Fackrell, L 32 R.Rodgers, WR 8	K.King) J.Wi S 61 83 J.J	g, FB 22 A.Ripkowski, S Iliams, RB 33 A.Jones, B.Goode, G 62 anis, TE 84 L.Kendricks,	K 3 M.Bryan T.Coleman, S 36 K.Ishm B.Reed, LB S	t, P ! S 27 ael, 56 J.	5 M.Bosher, WR D.Kazee, RB 28 FB 40 D.Colema	14 J.Hardy, 3 T.Ward, CB an, LB 42 D.R Garland, T 74 DT 91 C.Upsh	WR 19 29 C.0 iley, L T.Sam aw, Dl	Good S 47 Ibrail L 95	lwin, CB 30 D J.Harris, DE lo, TE 80 L.To J.Crawford, D	.Olatoye, 50 bilolo, TE 9E 98
25 M.Evaı LB 47 J.R L.Patrick, DT 91 Q.I	ns, S 27 J. yan, LB 48 WR 81 G. Dial, DE 94	Jones, CB 2 3 J.Thomas, Allison, TE 8 4 D.Lowry	11 T.Davis, CB 20 8 J.Hawkins, RB 30 LB 51 K.Fackrell, L 32 R.Rodgers, WR 8	K.King) J.Wi S 61 83 J.J	g, FB 22 A.Ripkowski, S Iliams, RB 33 A.Jones, B.Goode, G 62	K 3 M.Bryan T.Coleman, S 36 K.Ishm B.Reed, LB 9 85 E.Sauber T.McKinley	t, P ! S 27 ael, 56 J. t, DE	5 M.Bosher, WR D.Kazee, RB 28 FB 40 D.Colema Grace, G 63 B.G	14 J.Hardy, 3 T.Ward, CB an, LB 42 D.R Garland, T 74 DT 91 C.Upsh	WR 19 29 C.0 iley, L T.Sam aw, Dl	Good S 47 Ibrail L 95	lwin, CB 30 D J.Harris, DE ! lo, TE 80 L.Tc	.Olatoye, 50 bilolo, TE 9E 98
25 M.Evaı LB 47 J.R L.Patrick, DT 91 Q.I	ns, S 27 J. yan, LB 48 WR 81 G. Dial, DE 94	Jones, CB 2 3 J.Thomas, Allison, TE 8 4 D.Lowry	11 T.Davis, CB 20 8 J.Hawkins, RB 30 LB 51 K.Fackrell, L 32 R.Rodgers, WR 8	K.King) J.Wi S 61 83 J.J	g, FB 22 A.Ripkowski, S Iliams, RB 33 A.Jones, B.Goode, G 62 anis, TE 84 L.Kendricks,	K 3 M.Bryan T.Coleman, S 36 K.Ishm B.Reed, LB S 85 E.Sauber	t, P ! S 27 ael, 56 J. t, DE	5 M.Bosher, WR D.Kazee, RB 28 FB 40 D.Colema Grace, G 63 B.G	14 J.Hardy, 3 T.Ward, CB an, LB 42 D.R Garland, T 74 DT 91 C.Upsh	WR 19 29 C.0 iley, L T.Sam aw, Dl	Good S 47 Ibrail L 95	lwin, CB 30 D J.Harris, DE lo, TE 80 L.To J.Crawford, D	.Olatoye, 50 bilolo, TE 9E 98
25 M.Evaı LB 47 J.R L.Patrick, DT 91 Q.I	ns, S 27 J. yan, LB 48 WR 81 G. Dial, DE 94	Jones, CB 2 3 J.Thomas, Allison, TE 8 4 D.Lowry 77 A.Pankey	11 T.Davis, CB 20 8 J.Hawkins, RB 30 LB 51 K.Fackrell, L 32 R.Rodgers, WR 8	K.King) J.Wi S 61 83 J.J	g, FB 22 A.Ripkowski, S Iliams, RB 33 A.Jones, B.Goode, G 62 anis, TE 84 L.Kendricks,	K 3 M.Bryan T.Coleman, S 36 K.Ishm B.Reed, LB 9 85 E.Sauber T.McKinley	t, P ! S 27 ael, 56 J. t, DE	5 M.Bosher, WR D.Kazee, RB 28 FB 40 D.Colema Grace, G 63 B.G	14 J.Hardy, 3 T.Ward, CB an, LB 42 D.R Garland, T 74 DT 91 C.Upsh	WR 19 29 C.(iley, L T.Sam aw, Dl y —	Good S 47 Ibrail L 95	lwin, CB 30 D J.Harris, DE lo, TE 80 L.To J.Crawford, D	.Olatoye, 50 bilolo, TE 9E 98
25 M.Eva LB 47 J.R L.Patrick, DT 91 Q.I QB 7 B.H RB 32 D.1	ns, S 27 J. yan, LB 48 WR 81 G. Dial, DE 94 undley, G 4ays, CB 4	Jones, CB 2 3 J.Thomas, Allison, TE 8 4 D.Lowry 77 A.Pankey	11 T.Davis, CB 20 1 18 J.Hawkins, RB 30 LB 51 K.Fackrell, L 32 R.Rodgers, WR 8 - Did Not Play — y, LB 98 C.Odom - Not Active — , LB 55 A.Brooks, T	K.King) J.Wi .S 61 83 J.J	g, FB 22 A.Ripkowski, S Iliams, RB 33 A.Jones, B.Goode, G 62 anis, TE 84 L.Kendricks,	K 3 M.Bryan T.Coleman, S 36 K.Ishm B.Reed, LB 9 85 E.Sauber T.McKinley QB 8 M.Scha WR 15 N.Wi	t, P ! S 27 ael, 56 J. t, DE	5 M.Bosher, WR D.Kazee, RB 28 FB 40 D.Colema Grace, G 63 B.G	14 J.Hardy, 3 T.Ward, CB an, LB 42 D.R Garland, T 74 DT 91 C.Upsh Did Not Pla Not Active nan, RB 25 B	WR 19 29 C.C iley, L T.Sam aw, DI y —	Good S 47 Ibrail	lwin, CB 30 D J.Harris, DE ! lo, TE 80 L.Tc J.Crawford, D	.Olatoye, 50 bilolo, TE 98
25 M.Eva LB 47 J.R L.Patrick, DT 91 Q.I QB 7 B.H RB 32 D.1	ns, S 27 J. yan, LB 48 WR 81 G. Dial, DE 94 undley, G 4ays, CB 4	Jones, CB 2 3 J.Thomas, Allison, TE 8 4 D.Lowry 77 A.Pankee 11 L.Pipkins,	11 T.Davis, CB 20 1 18 J.Hawkins, RB 30 LB 51 K.Fackrell, L 32 R.Rodgers, WR 8 - Did Not Play — y, LB 98 C.Odom - Not Active — , LB 55 A.Brooks, T	K.King) J.Wi .S 61 83 J.J	g, FB 22 A.Ripkowski, S Iliams, RB 33 A.Jones, B.Goode, G 62 anis, TE 84 L.Kendricks,	K 3 M.Bryan T.Coleman, S 36 K.Ishm B.Reed, LB 9 85 E.Sauber T.McKinley QB 8 M.Scha WR 15 N.Wi J.Tripp, G 64	t, P ! S 27 ael, 56 J. t, DE aub	5 M.Bosher, WR D.Kazee, RB 28 FB 40 D.Colema Grace, G 63 B.G 90 D.Shelby, E 90 D.Shelby, E s, S 20 S.Neasn larlow, G 68 A.F	14 J.Hardy, 3 T.Ward, CB an, LB 42 D.R Garland, T 74 DT 91 C.Upsh Did Not Pla Not Active nan, RB 25 B Pasztor	WR 19 29 C.C iley, L T.Sam aw, DI y —	Good S 47 Ibrail	lwin, CB 30 D J.Harris, DE ! lo, TE 80 L.Tc J.Crawford, D	.Olatoye, 50 bilolo, TE 98
25 M.Eva LB 47 J.R L.Patrick, DT 91 Q.I QB 7 B.Hu RB 32 D.N B.Bulaga,	ns, S 27 J. yan, LB 48 WR 81 G. Dial, DE 94 undley, G 4ays, CB 4	Jones, CB 2 3 J.Thomas, Allison, TE 8 4 D.Lowry 77 A.Pankee 11 L.Pipkins,	11 T.Davis, CB 20 1 18 J.Hawkins, RB 30 LB 51 K.Fackrell, L 32 R.Rodgers, WR 8 - Did Not Play — y, LB 98 C.Odom - Not Active — , LB 55 A.Brooks, T	K.King) J.Wi .S 61 83 J.J	g, FB 22 A.Ripkowski, S Iliams, RB 33 A.Jones, B.Goode, G 62 anis, TE 84 L.Kendricks, .Bakhtiari, T 75	K 3 M.Bryan T.Coleman, S 36 K.Ishm B.Reed, LB 9 85 E.Sauber T.McKinley QB 8 M.Scha WR 15 N.Wi J.Tripp, G 64	t, P ! S 27 ael, 56 J. t, DE aub	5 M.Bosher, WR D.Kazee, RB 28 FB 40 D.Colema Grace, G 63 B.G 90 D.Shelby, E 90 D.Shelby, E s, S 20 S.Neasn larlow, G 68 A.F	14 J.Hardy, 3 T.Ward, CB an, LB 42 D.R Garland, T 74 DT 91 C.Upsh Did Not Pla Not Active nan, RB 25 B Pasztor	WR 19 29 C.(lley, L T.Sam aw, Dl y Hill, C	Good S 47 Ibrail	lwin, CB 30 D J.Harris, DE ! lo, TE 80 L.Tc J.Crawford, D	.Olatoye, 50 bilolo, TE 98
25 M.Eva LB 47 J.R L.Patrick, DT 91 Q.I QB 7 B.H RB 32 D.1	ns, S 27 J. yan, LB 48 WR 81 G. Dial, DE 94 undley, G 4ays, CB 4	Jones, CB 2 3 J.Thomas, Allison, TE 8 4 D.Lowry 77 A.Pankee 11 L.Pipkins,	11 T.Davis, CB 20 1 18 J.Hawkins, RB 30 LB 51 K.Fackrell, L 32 R.Rodgers, WR 8 - Did Not Play — y, LB 98 C.Odom - Not Active — , LB 55 A.Brooks, T 0 M.Adams	K.King) J.Wi .S 61 83 J.J	g, FB 22 A.Ripkowski, S Iliams, RB 33 A.Jones, B.Goode, G 62 anis, TE 84 L.Kendricks, .Bakhtiari, T 75	K 3 M.Bryan T.Coleman, S 36 K.Ishm B.Reed, LB 9 85 E.Sauber T.McKinley QB 8 M.Scha WR 15 N.Wi J.Tripp, G 64 de () & miss	t, P ! S 27 ael, 56 J. t, DE aub	5 M.Bosher, WR D.Kazee, RB 28 FB 40 D.Colema Grace, G 63 B.G 90 D.Shelby, E 90 D.Shelby, E s, S 20 S.Neasn larlow, G 68 A.F	14 J.Hardy, 3 T.Ward, CB an, LB 42 D.R Garland, T 74 DT 91 C.Upsh Did Not Pla Not Active nan, RB 25 B Pasztor	WR 19 29 C.(lley, L T.Sam aw, Dl y Hill, C	Good S 47 Ibrail	lwin, CB 30 D J.Harris, DE ! lo, TE 80 L.Tc J.Crawford, D	.Olatoye, 50 bilolo, TE 98
25 M.Eva LB 47 J.R L.Patrick, DT 91 Q.I QB 7 B.H RB 32 D.N B.Bulaga, M.Crosby	ns, S 27 J. yan, LB 48 WR 81 G. Dial, DE 94 Jundley, G 4ays, CB 4 T 78 J.Sp	Jones, CB 2 3 J.Thomas, Allison, TE 8 4 D.Lowry 77 A.Pankee 11 L.Pipkins,	11 T.Davis, CB 20 1 18 J.Hawkins, RB 30 LB 51 K.Fackrell, L 32 R.Rodgers, WR 8 - Did Not Play — y, LB 98 C.Odom - Not Active — , LB 55 A.Brooks, T 0 M.Adams (28)	K.King) J.Wi .S 61 83 J.J	g, FB 22 A.Ripkowski, S Iliams, RB 33 A.Jones, B.Goode, G 62 anis, TE 84 L.Kendricks, .Bakhtiari, T 75	K 3 M.Bryan T.Coleman, S 36 K.Ishm B.Reed, LB 5 85 E.Sauber T.McKinley QB 8 M.Scha WR 15 N.Wi J.Tripp, G 64 de () & miss M.Bryant	t, P ! S 27 ael, 56 J. t, DE aub	5 M.Bosher, WR D.Kazee, RB 28 FB 40 D.Colema Grace, G 63 B.G 90 D.Shelby, E 	14 J.Hardy, 3 T.Ward, CB an, LB 42 D.R Garland, T 74 DT 91 C.Upsh Did Not Pla Not Active nan, RB 25 B Pasztor (51)	WR 19 29 C.C iley, L T.Sam aw, Dl y Hill, C (53)	Good S 47 Ibrail	lwin, CB 30 D J.Harris, DE 5 lo, TE 80 L.Tc J.Crawford, D B.Wreh-Wils	.Olatoye, 50 bilolo, TE 98 on, LB 52
25 M.Eva LB 47 J.R L.Patrick, DT 91 Q.I QB 7 B.Hu RB 32 D.N B.Bulaga,	ns, S 27 J. yan, LB 48 WR 81 G. Dial, DE 94 undley, G 4ays, CB 4 T 78 J.Sp	Jones, CB 2 3 J.Thomas, Allison, TE 8 4 D.Lowry 77 A.Panker 11 L.Pipkins, riggs, DT 90	11 T.Davis, CB 20 I 18 J.Hawkins, RB 30 LB 51 K.Fackrell, L 32 R.Rodgers, WR 8 - Did Not Play — y, LB 98 C.Odom - Not Active — , LB 55 A.Brooks, T 0 M.Adams (28) Packers	K.King) J.Wi .S 61 83 J.J	g, FB 22 A.Ripkowski, S Iliams, RB 33 A.Jones, B.Goode, G 62 anis, TE 84 L.Kendricks, .Bakhtiari, T 75 Field Goals (ma	K 3 M.Bryan T.Coleman, S 36 K.Ishm B.Reed, LB 9 85 E.Sauber T.McKinley QB 8 M.Scha WR 15 N.Wi J.Tripp, G 64 de () & miss M.Bryant 1 7 7	t, P ! S 27 ael, 56 J. t, DE aub	5 M.Bosher, WR D.Kazee, RB 28 FB 40 D.Colema Grace, G 63 B.G 90 D.Shelby, E s, S 20 S.Neasn larlow, G 68 A.F	A 14 J.Hardy, B T.Ward, CB an, LB 42 D.R Garland, T 74 DT 91 C.Upsh Did Not Plat Not Active nan, RB 25 B Pasztor (51) 3	WR 19 29 C.C. 29 C.C. 20 C.C.	Good S 47 Ibrail	lwin, CB 30 D J.Harris, DE 5 lo, TE 80 L.Tc J.Crawford, D B B.Wreh-Wils	Olatoye, 50 bilolo, TE bE 98 on, LB 52 Total
25 M.Evai LB 47 J.R L.Patrick, DT 91 Q.I QB 7 B.Hu RB 32 D.N B.Bulaga, M.Crosby VISITOR: HOME:	ns, S 27 J. yan, LB 48 WR 81 G. Dial, DE 94 undley, G 4ays, CB 4 T 78 J.Sp	Jones, CB 2 3 J.Thomas, Allison, TE 8 4 D.Lowry 77 A.Pankey 11 L.Pipkins, riggs, DT 90 Green Bay 1 Atlanta Falc	11 T.Davis, CB 20 I 18 J.Hawkins, RB 30 LB 51 K.Fackrell, L 32 R.Rodgers, WR 8 - Did Not Play — y, LB 98 C.Odom - Not Active — , LB 55 A.Brooks, T 0 M.Adams (28) Packers cons	K.King J J.Wi S 61 83 J.J	g, FB 22 A.Ripkowski, S lliams, RB 33 A.Jones, B.Goode, G 62 anis, TE 84 L.Kendricks, .Bakhtiari, T 75 Field Goals (mar	K 3 M.Bryan T.Coleman, S 36 K.Ishm B.Reed, LB 9 85 E.Sauber T.McKinley QB 8 M.Scha WR 15 N.Wi J.Tripp, G 64 de () & miss M.Bryant 1 7 7 g Plays —	t, P ! S 27 ael, 56 J. t, DE aub	5 M.Bosher, WR D.Kazee, RB 28 FB 40 D.Colema Grace, G 63 B.G 90 D.Shelby, D s, S 20 S.Neasn larlow, G 68 A.F 2 0	A 14 J.Hardy, 3 T.Ward, CB an, LB 42 D.R Garland, T 74 DT 91 C.Upsh Did Not Pla Not Active nan, RB 25 B Pasztor (51) 3 3	WR 19 29 C.C. ley, L: T.Sam aw, Dl y Hill, C (53) 4 13	Good S 47 Ibrail	lwin, CB 30 D J.Harris, DE 5 lo, TE 80 L.Tc J.Crawford, D B B.Wreh-Wils OT 0 0	.Olatoye, 50 iilolo, TE 98 on, LB 52 Total 23 34
25 M.Evai LB 47 J.R L.Patrick, DT 91 Q.I QB 7 B.Hi RB 32 D.N B.Bulaga, M.Crosby VISITOR: HOME:	ns, S 27 J. yan, LB 48 WR 81 G. Dial, DE 94 undley, G 4ays, CB 4 T 78 J.Sp	Jones, CB 2 3 J.Thomas, Allison, TE 8 4 D.Lowry 77 A.Pankey 11 L.Pipkins, riggs, DT 90 Green Bay I Atlanta Falc Time	11 T.Davis, CB 20 1 18 J.Hawkins, RB 30 LB 51 K.Fackrell, L 32 R.Rodgers, WR 8 - Did Not Play — y, LB 98 C.Odom - Not Active — , LB 55 A.Brooks, T D M.Adams (28) Packers cons Play Descriptior	K.King S 61 83 J.J 6 69 D	g, FB 22 A.Ripkowski, S Iliams, RB 33 A.Jones, B.Goode, G 62 anis, TE 84 L.Kendricks, .Bakhtiari, T 75 Field Goals (mar Scorin tra Point) (Drive Info)	K 3 M.Bryan T.Coleman, S 36 K.Ishm B.Reed, LB 9 85 E.Sauber T.McKinley QB 8 M.Scha WR 15 N.Wi J.Tripp, G 64 de () & miss M.Bryant 1 7 7 g Plays	t, P ! S 27 ael, 56 J. t, DE aub	5 M.Bosher, WR D.Kazee, RB 28 FB 40 D.Colema Grace, G 63 B.G 90 D.Shelby, D s, S 20 S.Neasn larlow, G 68 A.F 2 0	A 14 J.Hardy, 3 T.Ward, CB an, LB 42 D.R Garland, T 74 DT 91 C.Upsh Did Not Pla Not Active nan, RB 25 B Pasztor (51) 3 3	WR 19 29 C.C. ley, L: T.Sam aw, Dl y Hill, C (53) 4 13	Good S 47 Ibrail	lwin, CB 30 D J.Harris, DE 5 lo, TE 80 L.Tc J.Crawford, D 8 B.Wreh-Wils 0 0 0 Visitor	Olatoye, 50 iilolo, TE E 98 on, LB 52 Total 23 34 • Home
25 M.Evai LB 47 J.R L.Patrick, DT 91 Q.I QB 7 B.H QB 7 B.H B.Bulaga, M.Crosby VISITOR: HOME:	ns, S 27 J. yan, LB 48 WR 81 G. Dial, DE 94 Jundley, G 4ays, CB 4 T 78 J.Sp Qtr 1	Jones, CB 2 3 J.Thomas, Allison, TE 8 4 D.Lowry 77 A.Pankee 11 L.Pipkins, riggs, DT 90 Green Bay 1 Atlanta Falc Time 9:51	11 T.Davis, CB 20 1 18 J.Hawkins, RB 30 LB 51 K.Fackrell, L 32 R.Rodgers, WR 8 - Did Not Play — y, LB 98 C.Odom - Not Active — (LB 55 A.Brooks, T 0 M.Adams (28) Packers cons Play Description D.Freeman 1 yd. 1	K.King S 61 83 J.J 69 D	g, FB 22 A.Ripkowski, S Iliams, RB 33 A.Jones, B.Goode, G 62 anis, TE 84 L.Kendricks, .Bakhtiari, T 75 Field Goals (mar Scorin tra Point) (Drive Info) 4.Bryant kick) (9-86, 5:0	K 3 M.Bryan T.Coleman, S 36 K.Ishm B.Reed, LB 9 85 E.Sauber T.McKinley QB 8 M.Scha WR 15 N.Wi J.Tripp, G 64 de () & miss M.Bryant 1 7 7 g Plays	t, P ! S 27 ael, 56 J. t, DE aub	5 M.Bosher, WR D.Kazee, RB 28 FB 40 D.Colema Grace, G 63 B.G 90 D.Shelby, D s, S 20 S.Neasn larlow, G 68 A.F 2 0	A 14 J.Hardy, 3 T.Ward, CB an, LB 42 D.R Garland, T 74 DT 91 C.Upsh Did Not Pla Not Active nan, RB 25 B Pasztor (51) 3 3	WR 19 29 C.C. ley, L: T.Sam aw, Dl y Hill, C (53) 4 13	Good S 47 Ibrail	lwin, CB 30 D J.Harris, DE 5 lo, TE 80 L.Tc J.Crawford, D B.Wreh-Wils OT 0 0 Visitor 0	Olatoye, 50 iilolo, TE 98 on, LB 52 Total 23 34 Home
25 M.Evai LB 47 J.R L.Patrick, DT 91 Q.I QB 7 B.Hu RB 32 D.N B.Bulaga, M.Crosby VISITOR: HOME: ceam alcons ackers	ns, S 27 J. yan, LB 48 WR 81 G. Dial, DE 94 undley, G 4ays, CB 4 T 78 J.Sp Qtr 1 1	Jones, CB 2 3 J.Thomas, Allison, TE 8 4 D.Lowry 77 A.Pankee 1 L.Pipkins, riggs, DT 90 Green Bay I Atlanta Falc Time 9:51 3:43	11 T.Davis, CB 20 1 18 J.Hawkins, RB 30 LB 51 K.Fackrell, L 32 R.Rodgers, WR 8 - Did Not Play — y, LB 98 C.Odom - Not Active — , LB 55 A.Brooks, T 0 M.Adams (28) Packers cons Play Description D.Freeman 1 yd. 1 T.Montgomery 1 y	K.King S 61 83 J.J 69 D 69 D run (Ex run (I yd. ru	g, FB 22 A.Ripkowski, S Iliams, RB 33 A.Jones, B.Goode, G 62 anis, TE 84 L.Kendricks, .Bakhtiari, T 75 Field Goals (marget Field Goals (marget) Scorin tra Point) (Drive Info) 4.Bryant kick) (9-86, 5:00 n (M.Crosby kick) (11-75	K 3 M.Bryan T.Coleman, S 36 K.Ishm B.Reed, LB 9 85 E.Sauber T.McKinley QB 8 M.Scha WR 15 N.Wi J.Tripp, G 64 de () & miss M.Bryant 1 7 7 g Plays	t, P ! S 27 ael, 56 J. t, DE aub	5 M.Bosher, WR D.Kazee, RB 28 FB 40 D.Colema Grace, G 63 B.G 90 D.Shelby, D s, S 20 S.Neasn larlow, G 68 A.F 2 0	14 J.Hardy, 3 T.Ward, CB an, LB 42 D.R Garland, T 74 DT 91 C.Upsh Did Not Pla Not Active nan, RB 25 B Pasztor (51) 3 3	WR 19 29 C.C. ley, L: T.Sam aw, Dl y Hill, C (53) 4 13	Good S 47 Ibrail	lwin, CB 30 D J.Harris, DE 5 lo, TE 80 L.Tc J.Crawford, D 5 B.Wreh-Wils 0 0 0 Visitor 0 7	Olatoye, 50 iilolo, TE 98 on, LB 57 Total 23 34 Hom
25 M.Evai LB 47 J.R L.Patrick, DT 91 Q.I QB 7 B.Hu RB 32 D.N B.Bulaga, M.Crosby VISITOR: HOME: Ceam alcons ackers falcons	ns, S 27 J. yan, LB 48 WR 81 G. Dial, DE 94 undley, G 4ays, CB 4 T 78 J.Sp Qtr 1 1 2	Jones, CB 2 3 J.Thomas, Allison, TE 8 4 D.Lowry 77 A.Pankey 11 L.Pipkins, riggs, DT 90 Green Bay 1 Atlanta Falc Time 9:51 3:43 11:10	11 T.Davis, CB 20 1 18 J.Hawkins, RB 30 LB 51 K.Fackrell, L 32 R.Rodgers, WR 8 - Did Not Play — y, LB 98 C.Odom - Not Active — , LB 55 A.Brooks, T 0 M.Adams (28) Packers cons Play Description D.Freeman 1 yd. 1 T.Montgomery 1 y D.Freeman 2 yd. 1	K.Kin() J.Wi S 61 83 J.J 69 D 69 D 69 D 70 C 70 C 70 C 70 C 70 C 70 C 70 C 70 C	g, FB 22 A.Ripkowski, S Iliams, RB 33 A.Jones, B.Goode, G 62 anis, TE 84 L.Kendricks, .Bakhtiari, T 75 Field Goals (mar Field Goals (mar Scorin tra Point) (Drive Info) 4.Bryant kick) (9-86, 5:09 n (M.Crosby kick) (11-75 4.Bryant kick) (10-87, 4:	K 3 M.Bryan T.Coleman, S 36 K.Ishm B.Reed, LB 9 85 E.Sauber T.McKinley QB 8 M.Scha WR 15 N.Wi J.Tripp, G 64 de () & miss M.Bryant 1 7 7 g Plays	t, P ! S 27 ael, 56 J. t, DE aub	5 M.Bosher, WR D.Kazee, RB 28 FB 40 D.Colema Grace, G 63 B.G 90 D.Shelby, D s, S 20 S.Neasn larlow, G 68 A.F 2 0	14 J.Hardy, 3 T.Ward, CB an, LB 42 D.R Garland, T 74 DT 91 C.Upsh Did Not Pla Not Active nan, RB 25 B Pasztor (51) 3 3	WR 19 29 C.C. ley, L: T.Sam aw, Dl y Hill, C (53) 4 13	Good S 47 Ibrail	lwin, CB 30 D J.Harris, DE 5 lo, TE 80 L.Tc J.Crawford, D B B.Wreh-Wils O O Visitor 0 7 7 7	Olatoye, 50 iilolo, TE 98 on, LB 5: Total 23 34 Hom
25 M.Evai LB 47 J.R L.Patrick, DT 91 Q.I QB 7 B.Hi RB 32 D.N B.Bulaga, M.Crosby VISITOR: HOME: 'eam alcons alcons alcons alcons	ns, S 27 J. yan, LB 48 WR 81 G. Dial, DE 94 undley, G 4ays, CB 4 T 78 J.Sp Qtr 1 1 1 2 2	Jones, CB 2 3 J.Thomas, Allison, TE 8 4 D.Lowry 77 A.Pankey 11 L.Pipkins, riggs, DT 90 Green Bay 1 Atlanta Falc Time 9:51 3:43 11:10 3:21	11 T.Davis, CB 20 1 18 J.Hawkins, RB 30 LB 51 K.Fackrell, L 32 R.Rodgers, WR 8 - Did Not Play — y, LB 98 C.Odom - Not Active — , LB 55 A.Brooks, T 0 M.Adams (28) Packers cons Play Description D.Freeman 1 yd. 1 T.Montgomery 1 y D.Freeman 2 yd. 1 M.Bryant 51 yd. F	K.King) J.Wi S 61 83 J.J 69 D 69 D 69 D 7 69 D 7 69 D 7 69 D 7 69 D	g, FB 22 A.Ripkowski, S lliams, RB 33 A.Jones, B.Goode, G 62 anis, TE 84 L.Kendricks, .Bakhtiari, T 75 Field Goals (mac Field Goals (mac Scorin tra Point) (Drive Info) 4.Bryant kick) (9-86, 5:0° n (M.Crosby kick) (11-75 4.Bryant kick) (10-87, 4: Goal (7-58, 3:53)	K 3 M.Bryan T.Coleman, S 36 K.Ishm B.Reed, LB 9 85 E.Sauber T.McKinley QB 8 M.Scha WR 15 N.Wi J.Tripp, G 64 de () & miss M.Bryant 1 7 7 g Plays) 9) 5, 6:08) 12)	t, P ! S 27 ael, 56 J. t, DE aub Iliam 4 S.F ed) -	5 M.Bosher, WR D.Kazee, RB 28 FB 40 D.Colema Grace, G 63 B.G 90 D.Shelby, D s, S 20 S.Neasn larlow, G 68 A.F 2 0	14 J.Hardy, 3 T.Ward, CB an, LB 42 D.R Garland, T 74 DT 91 C.Upsh Did Not Pla Not Active nan, RB 25 B Pasztor (51) 3 3	WR 19 29 C.C. ley, L: T.Sam aw, Dl y Hill, C (53) 4 13	Good S 47 Ibrail	lwin, CB 30 D J.Harris, DE 5 lo, TE 80 L.Tc J.Crawford, D B B.Wreh-Wils O O Visitor 7 7 7 7	Olatoye, 50 iilolo, TE 98 on, LB 5 Total 23 34 Hom 1 1
25 M.Evai LB 47 J.R L.Patrick, DT 91 Q.I QB 7 B.Hi RB 32 D.N B.Bulaga, M.Crosby VISITOR: HOME: HOME: alcons alcons alcons alcons alcons	ns, S 27 J. yan, LB 48 WR 81 G. Dial, DE 94 undley, G 4ays, CB 4 T 78 J.Sp Qtr 1 1 2 2 2 2	Jones, CB 2 3 J.Thomas, Allison, TE 8 4 D.Lowry 77 A.Pankey 11 L.Pipkins, riggs, DT 90 Green Bay 1 Atlanta Falc Time 9:51 3:43 11:10 3:21 0:19	11 T.Davis, CB 20 I 18 J.Hawkins, RB 30 LB 51 K.Fackrell, L 32 R.Rodgers, WR 8 - Did Not Play — y, LB 98 C.Odom - Not Active — , LB 55 A.Brooks, T D M.Adams (28) Packers cons Play Descriptior D.Freeman 1 yd. I T.Montgomery 1 y D.Freeman 2 yd. I M.Bryant 51 yd. F T.Coleman 3 yd. p	K.King) J.Wi S 61 83 J.J 6 69 D 6 69 D 6 69 D 7 69 D 7 69 D 7 69 D 7 69 D 7 69 D	g, FB 22 A.Ripkowski, S Iliams, RB 33 A.Jones, B.Goode, G 62 anis, TE 84 L.Kendricks, .Bakhtiari, T 75 Field Goals (marking) Field Goals (marking) 4.Bryant kick) (9-86, 5:00 n (M.Crosby kick) (11-75 4.Bryant kick) (9-86, 5:00 n (M.Crosby kick) (11-75 4.Bryant kick) (10-87, 4: Soal (7-58, 3:53) rom M.Ryan (M.Bryant ki	K 3 M.Bryan T.Coleman, S 36 K.Ishm B.Reed, LB 9 85 E.Sauber T.McKinley QB 8 M.Scha WR 15 N.Wi J.Tripp, G 64 de () & miss M.Bryant 1 7 7 g Plays) 9) 5, 6:08) 12)	t, P ! S 27 ael, 56 J. t, DE aub Iliam 4 S.F ed) -	5 M.Bosher, WR D.Kazee, RB 28 FB 40 D.Colema Grace, G 63 B.G 90 D.Shelby, D s, S 20 S.Neasn larlow, G 68 A.F 2 0	14 J.Hardy, 3 T.Ward, CB an, LB 42 D.R Garland, T 74 DT 91 C.Upsh Did Not Pla Not Active nan, RB 25 B Pasztor (51) 3 3	WR 19 29 C.C. ley, L: T.Sam aw, Dl y Hill, C (53) 4 13	Good S 47 Ibrail	lwin, CB 30 D J.Harris, DE 5 lo, TE 80 L.Tc J.Crawford, E B.Wreh-Wils OT 0 0 Visitor 7 7 7 7 7	Olatoye, 50 iilolo, TE 98 on, LB 52 70 10 10 11 11 11 12
25 M.Evai LB 47 J.R L.Patrick, DT 91 Q.I QB 7 B.Hi RB 32 D.R B.Bulaga, M.Crosby VISITOR: HOME: 'eam alcons alcons alcons alcons alcons	ns, S 27 J. yan, LB 48 WR 81 G. Dial, DE 94 undley, G 4ays, CB 4 T 78 J.Sp 4ays, CB 4 T 78 J.Sp 1 1 1 2 2 2 3	Jones, CB 2 3 J.Thomas, Allison, TE 8 4 D.Lowry 77 A.Pankey 11 L.Pipkins, riggs, DT 90 Green Bay I Atlanta Falc Time 9:51 3:43 11:10 3:21 0:19 14:04	11 T.Davis, CB 20 1 18 J.Hawkins, RB 30 LB 51 K.Fackrell, L 32 R.Rodgers, WR 8 Did Not Play — y, LB 98 C.Odom Not Active — , LB 55 A.Brooks, T D.M.Adams (28) Packers cons Play Descriptior D.Freeman 1 yd. I T.Montgomery 1 y D.Freeman 2 yd. I M.Bryant 51 yd. F T.Coleman 3 yd. p D.Trufant 15 yd. f	K.King) J.Wi S 61 83 J.J 6 69 D 6 69 D 6 69 D 7 69 D	g, FB 22 A.Ripkowski, S Iliams, RB 33 A.Jones, B.Goode, G 62 anis, TE 84 L.Kendricks, .Bakhtiari, T 75 	K 3 M.Bryan T.Coleman, S 36 K.Ishm B.Reed, LB 9 85 E.Sauber T.McKinley QB 8 M.Scha WR 15 N.Wi J.Tripp, G 64 de () & miss M.Bryant 1 7 7 g Plays) 9) 5, 6:08) 12)	t, P ! S 27 ael, 56 J. t, DE aub Iliam 4 S.F ed) -	5 M.Bosher, WR D.Kazee, RB 28 FB 40 D.Colema Grace, G 63 B.G 90 D.Shelby, D s, S 20 S.Neasn larlow, G 68 A.F 2 0	14 J.Hardy, 3 T.Ward, CB an, LB 42 D.R Garland, T 74 DT 91 C.Upsh Did Not Pla Not Active nan, RB 25 B Pasztor (51) 3 3	WR 19 29 C.C. ley, L: T.Sam aw, Dl y Hill, C (53) 4 13	Good S 47 Ibrail	lwin, CB 30 D J.Harris, DE 5 lo, TE 80 L.Tc J.Crawford, E 8 B.Wreh-Wils 0 0 Visitor 0 7 7 7 7 7 7	Olatoye, 50 iilolo, TE 98 on, LB 52 34 Home 11 1 24 3
25 M.Evai LB 47 J.R L.Patrick, DT 91 Q.I QB 7 B.Hu RB 32 D.N B.Bulaga, M.Crosby VISITOR: HOME: Feam falcons falcons falcons falcons falcons falcons falcons falcons falcons falcons	ns, S 27 J. yan, LB 48 WR 81 G. Dial, DE 94 undley, G 4ays, CB 4 T 78 J.Sp Qtr 1 1 1 2 2 2 3 3 3	Jones, CB 2 3 J.Thomas, Allison, TE 8 4 D.Lowry 77 A.Pankey 11 L.Pipkins, riggs, DT 90 41 L.Pipk	11 T.Davis, CB 20 1 18 J.Hawkins, RB 30 LB 51 K.Fackrell, L 32 R.Rodgers, WR 8 Did Not Play — y, LB 98 C.Odom Not Active — , LB 55 A.Brooks, T 0 M.Adams (28) Packers cons Play Descriptior D.Freeman 1 yd. I T.Montgomery 1 y D.Freeman 2 yd. I M.Bryant 51 yd. F T.Coleman 3 yd. F D.Trufant 15 yd. F	K.King S 61 S 61 B J.J.J G 69 D G 60 G 60 G G 61 G 61	g, FB 22 A.Ripkowski, S lliams, RB 33 A.Jones, B.Goode, G 62 anis, TE 84 L.Kendricks, .Bakhtiari, T 75 Field Goals (marking) Field Goals (marking) A.Bryant kick) (9-86, 5:0° n (M.Crosby kick) (11-75 4.Bryant kick) (9-86, 5:0° n (M.Crosby kick) (11-75 4.Bryant kick) (10-87, 4: Goal (7-58, 3:53) rom M.Ryan (M.Bryant kick) Goal (11-65, 4:31)	K 3 M.Bryan T.Coleman, S 36 K.Ishm B.Reed, LB 9 85 E.Sauber T.McKinley QB 8 M.Scha WR 15 N.Wi J.Tripp, G 64 de () & miss M.Bryant 1 7 7 g Plays) 9) 5, 6:08) 12)	t, P ! S 27 ael, 56 J. t, DE aub Iliam 4 S.F ed) -	5 M.Bosher, WR D.Kazee, RB 28 FB 40 D.Colema Grace, G 63 B.G 90 D.Shelby, D s, S 20 S.Neasn larlow, G 68 A.F 2 0	14 J.Hardy, 3 T.Ward, CB an, LB 42 D.R Garland, T 74 DT 91 C.Upsh Did Not Pla Not Active nan, RB 25 B Pasztor (51) 3 3	WR 19 29 C.C. ley, L: T.Sam aw, Dl y Hill, C (53) 4 13	Good S 47 Ibrail	lwin, CB 30 D J.Harris, DE 5 lo, TE 80 L.Tc J.Crawford, D 8 B.Wreh-Wils 0 0 0 Visitor 0 7 7 7 7 7 7 7 10	Olatoye, 50 iilolo, TE 98 on, LB 52 Total 23 34 Home 14 12 24 33 34
25 M.Evai LB 47 J.R L.Patrick, DT 91 Q.I QB 7 B.Hi RB 32 D.R B.Bulaga, M.Crosby VISITOR: HOME: 'eam alcons alcons alcons alcons alcons	ns, S 27 J. yan, LB 48 WR 81 G. Dial, DE 94 undley, G 4ays, CB 4 T 78 J.Sp 4ays, CB 4 T 78 J.Sp 1 1 1 2 2 2 3	Jones, CB 2 3 J.Thomas, Allison, TE 8 4 D.Lowry 77 A.Pankey 11 L.Pipkins, riggs, DT 90 41 L.Pipkins, riggs, DT 90 41 L.Pipkins, riggs, DT 90 41 L.Pipkins, riggs, DT 90 41 L.Pipkins, 11 L.Pipkins, 12 L.Pipkins, 13 L.Pipkins, 14 L.Pipkins, 14 L.Pipkins, 15 L.Pipkins, 16 L.Pipkins, 17 A.Pankey 11 L.Pipkins, 11 L.Pipkins, 12 L.Pipkins, 13 L.Pipkins, 14 L.Pipkins, 14 L.Pipkins, 15 L.Pipkins, 16 L.Pipkins, 17 A.Pankey 11 L.Pipkins, 12 L.Pipkins, 13 L.Pipkins, 14 L.Pipkins, 14 L.Pipkins, 15 L.Pipkins, 16 L.Pipkins, 17 A.Pankey 10 L.Pipkins, 17 A.Pankey 11 L.Pipkins, 12 L.Pipkins, 13 L.Pipkins, 14 L.Pipkins, 14 L.Pipkins, 15 L.Pipkins, 16 L.Pipkins, 17 L.Pipkins, 17 L.Pipkins, 18 L.Pipkins,	11 T.Davis, CB 20 1 18 J.Hawkins, RB 30 LB 51 K.Fackrell, L 32 R.Rodgers, WR 8 Did Not Play — y, LB 98 C.Odom - Not Active — (LB 55 A.Brooks, T M.Adams (28) Packers cons Play Descriptior D.Freeman 1 yd. I T.Montgomery 1 y D.Freeman 2 yd. I M.Bryant 51 yd. F T.Coleman 3 yd. F M.Crosby 28 yd. F M.Bryant 53 yd. F	K.King S 61 S 61 B3 J.J 69 D 69 D 69 D 69 D 7 69 D 7 7 7 7 8 7 8 7 8 7 8 7 8 7 8 7 8 7 8	g, FB 22 A.Ripkowski, S lliams, RB 33 A.Jones, B.Goode, G 62 anis, TE 84 L.Kendricks, .Bakhtiari, T 75 Field Goals (marking) Field Goals (marking) A.Bryant kick) (9-86, 5:0° n (M.Crosby kick) (11-75 4.Bryant kick) (9-86, 5:0° n (M.Crosby kick) (11-75 4.Bryant kick) (10-87, 4: Goal (7-58, 3:53) rom M.Ryan (M.Bryant kick) Goal (11-65, 4:31)	K 3 M.Bryan T.Coleman, S 36 K.Ishm B.Reed, LB 9 85 E.Sauber T.McKinley QB 8 M.Scha WR 15 N.Wi J.Tripp, G 64 de () & miss M.Bryant 1 7 7 g Plays 9) 5, 6:08) 12) ick) (4-36, 0:2	t, P ! S 27 ael, 56 J. t, DE Iliam 4 S.F ed) -	5 M.Bosher, WR D.Kazee, RB 28 FB 40 D.Colema Grace, G 63 B.G 90 D.Shelby, D s, S 20 S.Neasn larlow, G 68 A.F 2 0	14 J.Hardy, 3 T.Ward, CB an, LB 42 D.R Garland, T 74 DT 91 C.Upsh Did Not Pla Not Active nan, RB 25 B Pasztor (51) 3 3	WR 19 29 C.C. ley, L: T.Sam aw, Dl y Hill, C (53) 4 13	Good S 47 Ibrail	lwin, CB 30 D J.Harris, DE 5 lo, TE 80 L.Tc J.Crawford, E 8 B.Wreh-Wils 0 0 Visitor 0 7 7 7 7 7 7	Olatoye, 50 iilolo, TE 98 on, LB 52 Total 23 34 Homo 12 12 12 12 12 12 12 12 12 12 12 12 12

National Football League Game Summary

NFL Copyright © 2017 by The National Football League. All rights reserved. This summary and play-by-play is for the express purpose of assisting media in their coverage of the game; any other use of this material is prohibited without the written permission of the National Football League. Updated: 9/18/2017

Packers 4 5:51 T.Montgomery 1 yd. pass from A.Rodgers (M.Crosby kick) (8-85, 3:44) Paid Attendance: 70,826 23 34 Time: 3:10

Final Individual Statistics

RUSHING			-	ATT														
T Montgome				ATT	YDS	AVG	LG	TD	RUSH	ING				ATT	YDS	AVG	LG	TD
Throntgome	ery			10	35	3.5	7	1	D.Free	eman				19	84	4.4	17	2
R.Cobb				1	10	10.0	10	0	T.Cole	man				6	42	7.0	35	0
A.Rodgers				2	8	4.0	9	0	M.Rya	n				1	8	8.0	8	0
J.Williams				2	6	3.0	4	0	T.Gabr	riel				1	7	7.0	7	0
Total				15	59	3.9	10	1	Total					27	141	5.2	35	2
PASSING		ATT	СМР	YDS	SK/YD	TD LO	i IN	RT	PASS	ING		ATT	СМР	YDS	SK/YD	TD L	G IN	RT
A.Rodgers		50	33	343	3/35	2 33	1	90.7	M.Rya	n		28	19	252	3/29	1 3	34 0	108.0
Total		50	33	343	3/35	2 33	8 1	90.7	Total			28	19	252	3/29	1 3	34 0	108.0
PASS RECE	IVING		TAR	REC	YDS	AVG	LG	TD	PASS	RECE	IVING		TAR	REC	YDS	AVG	LG	TD
D.Adams			10	8	99	12.4	33	1	Ju.Jon	es			9	5	108	21.6	34	0
T.Montgome	ery		7	6	75	12.5	23	1	M.San	u			6	5	85	17.0	24	0
R.Cobb			9	6	60	10.0	18	0	D.Free	eman			2	2	16	8.0	10	0
M.Bennett			11	5	47	9.4	18	0	T.Gabı	riel			3	2	14	7.0	12	0
G.Allison			5	3	24	8.0	13	0	A.Hoo	per			2	2	7	3.5	4	0
R.Rodgers			4	2	22	11.0	14	0	T.Cole	man			2	2	3	1.5	3	1
T.Davis			1	1	9	9.0	9	0	J.Hard	ly			2	1	19	19.0	19	0
J.Williams			1	1	5	5.0	5	0	A.Robe	erts			1	0	0	0.0	0	0
A.Ripkowski			1	1	2	2.0	2	0										
Total			49	33	343	10.4	33	2	Total				27	19	252	13.3	34	1
INTERCEP	TIONS			NO	YDS	AVG	LG	TD	INTER	RCEPT	IONS			NO	YDS	AVG	LG	TD
									D.Truf	ant				1	0	0.0	0	0
Total				0	0	0	0	0	Total					1	0	0.0	0	0
PUNTING		NO	YDS	AVG	NET	ТВ	IN20	LG	PUNT	ING		NO	YDS	AVG	NET	ТВ	IN20	LG
J.Vogel		3	119	39.7	39.7	0	1	47	M.Bosl	her		4	165	41.3	41.3	0	3	50
Total		3	119	39.7	39.7	0	1	47	Total			4	165	41.3	41.3	0	3	50
PUNT RETU	URNS		NO	YDS	AVG	FC	LG	TD	PUNT	RETL	JRNS		NO	YDS	AVG	FC	LG	TD
T.Davis			0	0	0.0	3	0	0	A.Robe	erts			1	0	0.0	0	0	0
[DOWNED]			1	0	0.0	0	0	0	[DOWI	NED]			2	0	0.0	0	0	0
Total			0	0	0.0	3	0	0	Total				1	0	0.0	0	0	0
KICKOFF R	RETURNS		NO	YDS	AVG	FC	LG	TD	кіско	OFF R	ETURNS		NO	YDS	AVG	FC	LG	TD
[TOUCHBAC	[K]		7	0	0.0	0	0	0	A.Robe				2	31	15.5	0	16	0
Total			0	0	0.0	0	0	0	[TOUC Total	CHBAC	K]		3 2	0 31	0.0 15.5	0 0	0 16	0 0
			0	0	0.0	0	0	0	Total				2	51	15.5	U	10	U
	reen Bay Pa UMBLES	ickers			FUM	LOST	ow	/N-REC	YDS	TD	FORCED	ОРР	-REC	YDS	TD	OUT-	BDS	
	.Rodgers				1			0		0	0		0	0	0		0	
	otal				1			0		0	0		0	0	0		0	
A	tlanta Falco	ns																
F	UMBLES				FUM	LOST	ow	/N-REC	YDS	TD	FORCED	OPP	-REC	YDS	TD	OUT-	BDS	
	.Beasley				0	0		0	0	0	1		0	0	0		0	
	-																	
	.Trufant				0	0		0	0	0	0		1	15 15	1		0	

Final Team Statistics

	Visitor Packers	Home Falcons
TOTAL FIRST DOWNS	24	19
By Rushing	4	7
By Passing	18	12
By Penalty	2	0
THIRD DOWN EFFICIENCY	5-12-42%	5-11-45%
FOURTH DOWN EFFICIENCY	3-3-100%	0-0-0%
TOTAL NET YARDS	367	364
Total Offensive Plays (inc. times thrown passing)	68	58
Average gain per offensive play	5.4	6.3
NET YARDS RUSHING	59	141
Total Rushing Plays	15	27
Average gain per rushing play	3.9	5.2
Tackles for a loss-number and yards	1-2	3-4
NET YARDS PASSING	308	223
Times thrown - yards lost attempting to pass	3-35	3-29
Gross yards passing	343	252
PASS ATTEMPTS-COMPLETIONS-HAD INTERCEPTED	50-33-1	28-19-0
Avg gain per pass play (inc.# thrown passing)	5.8	7.2
KICKOFFS Number-In End Zone-Touchbacks	5-4-3	7-7-7
PUNTS Number and Average	3-39.7	4-41.3
Had Blocked	0	0
FGs - PATs Had Blocked	0-0	0-0
Net Punting Average	39.7	41.3
TOTAL RETURN YARDAGE (Not Including Kickoffs)	0	0
No. and Yards Punt Returns	0-0	1-0
No. and Yards Kickoff Returns	0-0	2-31
No. and Yards Interception Returns	0-0	1-0
PENALTIES Number and Yards	10-70	6-34
FUMBLES Number and Lost	1-1	0-0
TOUCHDOWNS	3	4
Rushing	1	2
Passing	2	1
Fumbles	0	1
EXTRA POINTS Made-Attempts	2-3	4-4
Kicking Made-Attempts	2-2	4-4
Passing Made-Attempts	0-1	0-0
FIELD GOALS Made-Attempts	1-1	2-2
RED ZONE EFFICIENCY	2-3-67%	3-3-100%
GOAL TO GO EFFICIENCY	2-3-67%	3-3-100%
SAFETIES	0	0
FINAL SCORE	23	34
TIME OF POSSESSION	31:23	28:37

Ball Possession And Drive Chart

Green Bay Packers

#	Time Recd	Time Lost		How Ball Obtained	Drive Began	# Play	Yds Gain	Yds Pen	Net Yds	1st Down	Last Scrm	How Given Up
1	9:51	3:43	6:08	Kickoff	GB 25	11	66	9	75	5	* ATL 1	Touchdown
2	2:48	0:22		Punt	GB 36	3	7	-10	-3	0	GB 33	Punt
3	11:10	7:14		Kickoff	GB 25	6	24	-5	19	1	GB 44	Punt
4	3:21	1:59	1:22	Kickoff	GB 25	5	-2	5	3	1	GB 28	Punt
5	1:09	0:47	0:22	Punt	GB 5	2	8	-10	-2	0	GB 3	Interception
6	0:19	0:00	0:19	Kickoff	GB 25	1	-1	-5	-6	0	GB 20	End of Half
7	15:00	14:04	0:56	Kickoff	GB 25	2	-10	0	-10	0	GB 30	Fumble
8	14:04	9:33		Kickoff	GB 25	11	75	-10	65	5	* ATL 10	Field Goal
9	4:19	12:42		Kickoff	GB 25	13	85	-10	75	4	ATL 33	Touchdown
10	9:35	5:51	3:44	Punt	GB 15	8	85	0	85	6	* ATL 1	Touchdown
11	1:02	0:00	1:02	Punt	GB 12	7	30	0	30	2	GB 39	End of Game

(243) Average GB 22

At	lanta Fa	lcons									
#	Time Recd	Time Lost	Time How Ball Poss Obtained	Drive Began	# Play	Yds Gain	Yds Pen	Net Yds	1st Down	Last Scrm	How Given Up
1	15:00	9:51	5:09 Kickoff	ATL 14	9	86	0	86	4	* GB 1	Touchdown
2	3:43	2:48	0:55 Kickoff	ATL 25	3	-11	0	-11	0	ATL 14	Punt
3	0:22	11:10	4:12 Punt	ATL 13	10	87	0	87	5	* GB 2	Touchdown
4	7:14	3:21	3:53 Punt	ATL 9	7	58	0	58	2	GB 33	Field Goal
5	1:59	1:09	0:50 Punt	ATL 44	3	1	0	1	0	ATL 45	Punt
6	0:47	0:19	0:28 Interception	GB 36	4	36	0	36	2	* GB 3	Touchdown
7	9:33	4:19	5:14 Kickoff	ATL 25	10	40	0	40	3	GB 35	Field Goal
8	12:42	9:35	3:07 Kickoff	ATL 25	5	22	0	22	1	ATL 47	Punt
9	5:51	1:02	4:49 Kickoff	ATL 21	9	45	-10	35	2	GB 44	Punt

(240) Average ATL 27

* inside opponent's 20

Time of	Possession by Quarter	1st	2nd	3rd	4th	ОТ	Total
Visitor	Green Bay Packers	8:34	5:59	9:46	7:04		31:23
Home	Atlanta Falcons	6:26	9:01	5:14	7:56		28:37
Kickoff I	Drive NoStart Average	Packers: 7	- GB 25	F	alcons: 5 -	ATL 22	

Final Defensive Statistics

Green Bay Packers			Re	egular	Defens	ive Pl	ays					S	pecial '	Гeam	S			Misc		
	TKL	AST	СОМВ	SK	/ YDS	TFL	Q	IN	PD	FF	FR	TKL	AST	FF	FR	BL	TKL	AST	FF	FR
H.Clinton-Dix	4	2	6	0	0	0	0	0	0	0	0	0	0	0	0	0	0	0	0	C
B.Martinez	5	0	5	1	8	2	1	0	0	0	0	0	0	0	0	0	0	0	0	C
C.Matthews	2	3	5	1.5	15.5	1	3	0	0	0	0	0	0	0	0	0	0	0	0	C
M.Burnett	2	3	5	0	0	0	0	0	1	0	0	0	0	0	0	0	0	0	0	C
N.Perry	2	2	4	0	0	0	0	0	0	0	0	0	0	0	0	0	0	0	0	C
J.Ryan	1	3	4	0	0	0	0	0	0	0	0	0	0	0	0	0	0	0	0	C
J.Jones	3	0	3	0	0	1	0	0	0	0	0	1	0	0	0	0	0	0	0	C
K.Brice	3	0	3	0	0	0	0	0	0	0	0	0	0	0	0	0	0	0	0	C
D.Randall	3	0	3	0	0	0	0	0	0	0	0	0	0	0	0	0	0	0	0	C
K.King	2	1	3	0	0	0	0	0	1	0	0	0	0	0	0	0	0	0	0	C
Q.Rollins	2	1	3	0	0	0	0	0	0	0	0	0	0	0	0	0	0	0	0	C
Q.Dial	1	2	3	0	0	0	0	0	0	0	0	0	0	0	0	0	0	0	0	C
D.House	1	2	3	0	0	0	0	0	0	0	0	0	0	0	0	0	0	0	0	C
D.Lowry	2	0	2	0	0	0	0	0	0	0	0	0	0	0	0	0	0	0	0	C
J.Thomas	1	1	2	0.5	5.5	0	1	0	0	0	0	0	0	0	0	0	0	0	0	C
K.Clark	1	0	1	0	0	0	0	0	0	0	0	0	0	0	0	0	0	0	0	C
K.Fackrell	0	0	0	0	0	0	1	0	0	0	0	1	0	0	0	0	0	0	0	C
M.Evans	0	0	0	0	0	0	0	0	0	0	0	1	0	0	0	0	0	0	0	C
G.Allison	0	0	0	0	0	0	0	0	0	0	0	0	0	0	0	0	1	0	0	C
Total	35	20	55	3	29	4	6	0	2	0	0	3	0	0	0	0	1	0	0	0

TKL = Tackle AST = Assist COMB = Combined QH=QB Hit IN = Interception PD = Pass Defense FF = Forced Fumble FR = Fumble Recovery

Atlanta Falcons			R	egular	Defensi	ive Pla	ays					S	pecial ⁻	Team	S			Misc		
	TKL	AST	СОМВ	SK	/ YDS	TFL	QН	IN	PD	FF	FR	TKL	AST	FF	FR	BL	TKL	AST	FF	FR
R.Alford	7	1	8	0	0	0	0	0	0	0	0	0	0	0	0	0	0	0	0	0
D.Campbell	6	2	8	1	8	1	1	0	1	0	0	0	0	0	0	0	0	0	0	0
K.Neal	5	2	7	0	0	1	0	0	0	0	0	0	0	0	0	0	0	0	0	0
B.Poole	4	2	6	0	0	0	0	0	1	0	0	0	0	0	0	0	0	0	0	0
R.Allen	4	2	6	0	0	0	0	0	0	0	0	0	0	0	0	0	0	0	0	0
D.Jones	4	1	5	0	0	0	0	0	1	0	0	0	0	0	0	0	0	0	0	0
D.Riley	3	2	5	0	0	0	0	0	0	0	0	0	0	0	0	0	0	0	0	0
D.Trufant	2	0	2	0	0	0	0	1	1	0	1	0	0	0	0	0	0	0	0	0
V.Beasley	1	1	2	1	15	0	1	0	0	1	0	0	0	0	0	0	0	0	0	0
J.Crawford	1	1	2	0	0	0	1	0	0	0	0	0	0	0	0	0	0	0	0	0
A.Clayborn	1	0	1	1	12	1	2	0	0	0	0	0	0	0	0	0	0	0	0	0
D.Shelby	1	0	1	0	0	0	0	0	0	0	0	0	0	0	0	0	0	0	0	0
D.Poe	1	0	1	0	0	0	0	0	0	0	0	0	0	0	0	0	0	0	0	0
T.McKinley	0	0	0	0	0	0	2	0	0	0	0	0	0	0	0	0	0	0	0	0
Total	40	14	54	3	35	3	7	1	4	1	1	0	0	0	0	0	0	0	0	0

First Half Summary

		PE	RIOD SO	CORES									TIME	OF PO	SSESS	ION						
Packers			7	0 = 7				Р	ackers	5				14:33	;							
Falcons			7	17 = 24				F	alcons	5				15:27	,							
									Scori	ng P	Plays -											
Team	Qtr	Time	Play De	escription	on (Ext	ra Po	int) (Drive	Info)									٦	Visito	r F	lome
Falcons	1	9:51	D.Freem	nan 1 yd	. run (M	I.Bryar	nt kicł	k) (9-8	6, 5:0	9)											0	7
Packers	1	3:43	T.Montg	omery 1	l yd. rur	n (M.C	rosby	kick)	(11-75	5, 6:0	08)										7	7
Falcons	2	11:10	D.Freem	nan 2 yd	. run (M	I.Bryar	nt kicł	k) (10-	87, 4:	12)											7	14
Falcons	2	3:21	M.Bryan	it 51 yd.	Field G	oal (7-	·58, 3	:53)													7	17
Falcons	2	0:19	T.Colem	an 3 yd	. pass fr	om M.	.Ryan	(M.Br	yant k	(ick	(4-36,	0:28	3)								7	24
														Cro	n Pav	Packer	·c		Δ.	tlanta	Falco	
TOTAL FIRS														Gree	еп рау		s 7		A	uanta	гасс	13
	wns Rush		na-by P	enalty												2 - 3 -				3	- 10	
THIRD DOWI		•	ng-by i v	charty												2-5-50 3-6-50					2-5-4	
TOTAL NET																10-0-00				2		257
	ffensive Pl	ave															8				2	35
NET YARDS		-															:5					77
NET YARDS																	7				1	80
	ards Pass																5					201
	hrown-yar	-	omnting	to nase												1-						-21
Pass Attemp				•											18	3 - 10 -				20	- 13	
Punts-Numb	•			copica												3 - 39.					2 - 4	-
Penalties-Nu		•														7 - 5					2 - 4 -	
Fumbles-Nu																0 -						- 0
Red Zone Eff		LUSI													1	-1-100 ^o				3_	3-10	
Average Driv	-														'	GB 2				0	ATL	
		Gr	een Bay	/ Packe	rs										At	lanta F	alcons	5				
RUSHING				ATT	YDS	AVC	3	LG	TD	R	USHI	NG					ATT	YDS	AV	G	LG	TD
T.Montgome	ry			6	14	2.	3	7	1	Т	.Colen	nan					4	36	9	.0	35	0
R.Cobb				1	10	10.	0	10	0	D	.Freer	nan					7	26	3	.7	8	2
J.Williams				1	2	2.	0	2	0	Μ	I.Ryan						1	8	8	.0	8	0
A.Rodgers				1	-1	-1.	0	-1	0	Т	.Gabri	el					1	7	7.	.0	7	0
Total				9	25	2.	8	10	1	Т	otal						13	77	5	.9	35	2
PASSING		ΑΤΤ	СМР	YDS	SK/YD	TD	LG	IN	RT	Р	ASSI	NG			ATT	СМР	YDS	SK/YD	тр	LG	IN	RT
A.Rodgers		18	10	85	1/8	0	23	1	44.9		I.Ryan				20	13	201	2/21	1	34	0	114.8
Total		18	10	85	1/8	0	23	1	44.9		otal				20	13	201	2/21	1	34	0	114.8
			TAD	DEC	VDC		-		TD				T. /T			TAD	DEC	VDC		~		TD
D.Adams	IVING			REC	YDS 18	AVC 6.		LG	TD		J.Jone		IVING				REC 4	YDS 95	AV 23		LG 34	
R.Cobb			4	3	22	0. 11.		9 17	0		I.Sanu					7 4		95 69			24 24	0
			4	2					0								3		23			0
T.Montgome	гу		2	2	21	10.		23	0		.Hoop					2	2	7		.5	4	0
R.Rodgers			1	1	14	14.		14	0		Hardy					1	1	19	19		19	0
G.Allison			2	1	8	8.		8	0		.Freer					1	1	6		.0	6	0
A.Ripkowski			1	1	2	2.		2	0		.Colen					1	1	3	3.		3	1
M.Bennett			4	0	0	0.	0	0	0		.Gabri					2	1	2		.0	2	0
Total			18	10	85	8.	5	23	0		.Robe otal	rts				1 19	0 13	0 201	0. 15.		0 34	0 1
			10	10							Utai						13	201			Ъ	
Green Bay P	ackers				Regu	ılar D	efens	sive P	lays					Spe	ecial 1	ſeams			I	Misc		
		тк				SK /			-	IN	PD	FF	FR	TKL	AST		FR	1		AST	FF	FR
H.Clinton-Dix	K			1	5	0	0	-		0	0	0	0	0		0 0	0	0	0	0	0	0
K.Brice			3	0	3	0	0	() ()	0	0	0	0	0		0 0	0	0	0	0	0	0
C.Matthews			1	2	3	1.5	15.5	1	L 3	0	0	0	0	0		0 0	0	0	0	0	0	0
M.Burnett			0	3	3	0	0	(0 (0	1	0	0	0		0 0	0	0	0	0	0	0
Total			8	6 :	14 1	L.5	15.5	1	. 3	0	1	0	0	0		0 0	0	0	0	0	0	0

First Half Summary

Atlanta Falcons	nta Falcons Regular Defensive Plays Special Teams								Misc											
	TKL	AST	СОМВ	SK	/ YDS	TFL	QH	IN	PD	FF	FR	TKL	AST	FF	FR	BL	TKL	AST	FF	FR
K.Neal	4	1	5	0	0	1	0	0	0	0	0	0	0	0	0	0	0	0	0	0
B.Poole	3	0	3	0	0	0	0	0	1	0	0	0	0	0	0	0	0	0	0	0
D.Campbell	2	1	3	1	8	1	1	0	0	0	0	0	0	0	0	0	0	0	0	0
R.Alford	2	0	2	0	0	0	0	0	0	0	0	0	0	0	0	0	0	0	0	0
Total	11	2	13	1	8	2	1	0	1	0	0	0	0	0	0	0	0	0	0	0

	Green Bay Packers vs Atlanta Falcons at Mercedes-Benz Dome	
Play By Play	First Quarter	9/17/2017
	ss and elects to defer. ATL elects to Receive, and GB elects to defend the west goal.	-,,
M.Crosby kicks 66	yards from GB 35 to ATL -1. A.Roberts to ATL 14 for 15 yards (J.Jones).	
Atlanta Falcons at	15:00, (1st play from scrimmage 14:56)	
1-10-ATL 14	(14:56) (Shotgun) D.Freeman left guard to ATL 17 for 3 yards (H.Clinton-Dix).	
2-7-ATL 17	(14:23) M.Ryan pass short left to Ju.Jones pushed ob at ATL 36 for 19 yards (K.Brice).	P1
<u>1-10-ATL 36</u>	(13:54) D.Freeman left tackle to ATL 44 for 8 yards (J.Ryan; N.Perry).	
2-2-ATL 44	(13:18) M.Ryan pass deep right to Ju.Jones to GB 22 for 34 yards (D.Randall).	P2
<u>1-10-GB 22</u>	(12:29) (Shotgun) D.Freeman right guard to GB 16 for 6 yards (H.Clinton-Dix).	
2-4-GB 16	(11:50) (Shotgun) M.Ryan pass short right to D.Freeman to GB 10 for 6 yards (K.Brice).	P3
<u>1-10-GB 10</u>	(11:14) T.Gabriel left end pushed ob at GB 3 for 7 yards (K.Brice).	
2-3-GB 3	(10:36) (Shotgun) T.Coleman left guard to GB 1 for 2 yards (M.Burnett; N.Perry).	
3-1-GB 1	(9:55) D.Freeman right end for 1 yard, TOUCHDOWN. ATL-R.Schraeder was injured during the play. He is Out.	R4
	M.Bryant extra point is GOOD, Center-J.Harris, Holder-M.Bosher.	
	GB 0 ATL 7, 9 plays, 86 yards, 5:09 drive, 5:09 elapsed	
M.Bosher kicks 65	yards from ATL 35 to end zone, Touchback.	
Green Bay Packer	s at 9:51	
1-10-GB 25	(9:51) (Shotgun) A.Rodgers pass short left to D.Adams to GB 26 for 1 yard (B.Poole).	
2-9-GB 26	(9:15) T.Montgomery right tackle to GB 31 for 5 yards (R.Allen).	
3-4-GB 31	(8:30) R.Cobb right end to GB 41 for 10 yards (K.Neal).	R1
<u>1-10-GB 41</u>	(7:51) A.Rodgers pass short left to A.Ripkowski to GB 43 for 2 yards (B.Poole).	
2-8-GB 43	(7:13) T.Montgomery right guard to GB 44 for 1 yard (D.Shelby).	
3-7-GB 44	(6:32) (Shotgun) A.Rodgers pass short left to R.Rodgers to ATL 42 for 14 yards (K.Neal).	P2
<u>1-10-ATL 42</u>	(5:47) (Shotgun) A.Rodgers pass incomplete short left to M.Bennett.	
2-10-ATL 42	(5:43) T.Montgomery right guard to ATL 40 for 2 yards (D.Jones). ATL-C.Upshaw was injured during the play. He is Out.	
3-8-ATL 40	(5:11) (Shotgun) A.Rodgers pass incomplete short left to M.Bennett (K.Neal).	
	PENALTY on ATL-K.Neal, Defensive Pass Interference, 8 yards, enforced at ATL 40 - No Play.	X3
1-10-ATL 32	(5:07) (Shotgun) T.Montgomery right tackle to ATL 25 for 7 yards (J.Crawford; K.Neal).	
2-3-ATL 25	(4:23) (Shotgun) A.Rodgers pass short right to T.Montgomery pushed ob at ATL 2 for 23 yards (K.Neal).	P4
1-2-ATL 2	(3:51) (Shotgun) A.Rodgers pass incomplete short left to M.Bennett.	
	PENALTY on ATL-A. Clayborn, Defensive Offside, 1 yard, enforced at ATL 2 - No Play.	
1-1-ATL 1	(3:47) T.Montgomery left end for 1 yard, TOUCHDOWN.	R5
	M.Crosby extra point is GOOD, Center-B.Goode, Holder-J.Vogel.	
	GB 7 ATL 7, 11 plays, 75 yards, 2 penalties, 6:08 drive, 11:17 elapsed	
M.Crosby kicks 65	yards from GB 35 to end zone, Touchback.	
Atlanta Falcons at		
1-10-ATL 25	(3:43) (Shotgun) M.Ryan pass incomplete short left.	
2-10-ATL 25	(3:39) M.Ryan pass incomplete short left to M.Sanu.	
3-10-ATL 25	(3:34) (Shotgun) M.Ryan sacked at ATL 14 for -11 yards (sack split by C.Matthews and J.Thomas).	
4-21-ATL 14	(2:58) M.Bosher punts 50 yards to GB 36, Center-J.Harris, fair catch by T.Davis.	
Green Bay Packer	s at 2:48	
1-10-GB 36	(2:48) A.Rodgers pass short left to R.Cobb to GB 41 for 5 yards (B.Poole).	
2-5-GB 41	(2:02) J.Williams left end to GB 41 for no gain (D.Shelby).	
	PENALTY on GB-C.Linsley, Offensive Holding, 10 yards, enforced at GB 41 - No Play.	
2-15-GB 31	(1:32) (Shotgun) J.Williams left guard to GB 33 for 2 yards (D.Poe, D.Riley).	
3-13-GB 33	(:48) (Shotgun) A.Rodgers pass incomplete deep right to R.Cobb.	
4-13-GB 33	(:41) J.Vogel punts 44 yards to ATL 23, Center-B.Goode. A.Roberts to ATL 27 for 4 yards (K.Fackrell).	
	PENALTY on ATL-K.Ishmael, Offensive Holding, 10 yards, enforced at ATL 23. Penalty on ATL-D.Olatoye, Offensive Holding, declined.	
Atlanta Falcons at		
1-10-ATL 13	(:22) M.Ryan pass deep right to M.Sanu pushed ob at ATL 37 for 24 yards (H.Clinton-Dix).	P5

		Green	Bay Pa	ickers	s vs At	lanta I	Falcons at Me	rcedes-Benz Dome
END OF QUARTER	Time First Downs					Effici	encies	
	Score	Poss	R	Р	Х	Т	3 Down	4 Down
Green Bay Packers	7	8:34	2	2	1	5	2/3	0/0
Atlanta Falcons	7	6:26	1	4	0	5	1/2	0/0

	Green Bay Packers vs Atlanta Falcons at Mercedes-Benz Dome	
Play By Play	Second Quarter	9/17/2017
Atlanta Falcons cor	ntinued.	
<u>1-10-ATL 37</u>	(15:00) M.Ryan pass incomplete deep left to T.Gabriel.	
2-10-ATL 37	(14:55) (Shotgun) M.Ryan pass short middle to M.Sanu to GB 39 for 24 yards (M.Burnett; J.Ryan).	P6
<u>1-10-GB 39</u>	(14:11) (Shotgun) M.Ryan pass incomplete short middle to A.Roberts.	
2-10-GB 39	(14:06) T.Coleman right end to GB 41 for -2 yards (C.Matthews; Q.Dial).	
3-12-GB 41	(13:25) (Shotgun) M.Ryan pass short left to Ju.Jones ran ob at GB 26 for 15 yards (Q.Rollins).	P7
<u>1-10-GB 26</u>	(12:49) D.Freeman right guard to GB 21 for 5 yards (Q.Rollins; J.Ryan).	
2-5-GB 21	(12:08) M.Ryan pass short middle to J.Hardy to GB 2 for 19 yards (D.House; K.King).	P8
<u>1-2-GB 2</u>	(11:17) M.Ryan pass incomplete short left to Ju.Jones.	
2-2-GB 2	(11:14) D.Freeman right guard for 2 yards, TOUCHDOWN.	R9
	M.Bryant extra point is GOOD, Center-J.Harris, Holder-M.Bosher.	
	GB 7 ATL 14, 10 plays, 87 yards, 4:12 drive, 3:50 elapsed	
M.Bosher kicks 65	yards from ATL 35 to end zone, Touchback.	
Green Bay Packer	s at 11:10	
1-10-GB 25	(11:10) (Shotgun) A.Rodgers pass short left to D.Adams ran ob at GB 34 for 9 yards (D.Campbell).	
	Timeout #1 by ATL at 10:44.	
2-1-GB 34	(10:41) T.Montgomery right end to GB 32 for -2 yards (R.Allen; D.Campbell).	
3-3-GB 32	(10:03) (Shotgun) A.Rodgers pass short left to G.Allison pushed ob at GB 40 for 8 yards (R.Alford).	P6
<u>1-10-GB 40</u>	(9:33) A.Rodgers sacked at GB 32 for -8 yards (D.Campbell).	
2-18-GB 32	(8:44) (Shotgun) A.Rodgers pass short middle to R.Cobb to GB 49 for 17 yards (D.Trufant).	
3-1-GB 49	(7:57) (Shotgun) PENALTY on GB-J.McCray, False Start, 5 yards, enforced at GB 49 - No Play.	
3-6-GB 44	(7:34) (Shotgun) A.Rodgers pass incomplete short left to M.Bennett.	
4-6-GB 44	(7:29) J.Vogel punts 47 yards to ATL 9, Center-B.Goode, downed by GB.	
Atlanta Falcons at	7:14	
1-10-ATL 9	(7:14) T.Coleman right tackle pushed ob at ATL 44 for 35 yards (H.Clinton-Dix).	R10
<u>1-10-ATL 44</u>	(6:35) T.Coleman left guard to ATL 45 for 1 yard (Q.Dial).	
2-9-ATL 45	(5:58) M.Ryan pass deep right to Ju.Jones to GB 28 for 27 yards (K.King).	P11
<u>1-10-GB 28</u>	(5:09) (Shotgun) M.Ryan pass short left to T.Gabriel to GB 26 for 2 yards (M.Burnett; H.Clinton-Dix).	
2-8-GB 26	(4:43) M.Ryan pass short right to A.Hooper to GB 23 for 3 yards (B.Martinez).	
3-5-GB 23	(4:05) (Shotgun) M.Ryan sacked at GB 33 for -10 yards (C.Matthews).	
4-15-GB 33	(3:27) M.Bryant 51 yard field goal is GOOD, Center-J.Harris, Holder-M.Bosher.	
	GB 7 ATL 17, 7 plays, 58 yards, 3:53 drive, 11:39 elapsed	
M.Bosher kicks 65	yards from ATL 35 to end zone, Touchback.	
Green Bay Packer	s at 3:21	
1-10-GB 25	(3:21) (Shotgun) A.Rodgers pass short left to T.Montgomery to GB 23 for -2 yards (K.Neal).	
2-12-GB 23	(2:39) (Shotgun) A.Rodgers pass incomplete short left to M.Bennett [J.Crawford].	
3-12-GB 23	(2:33) (Shotgun) A.Rodgers pass incomplete short right to M.Bennett.	
	PENALTY on ATL-R.Alford, Defensive Holding, 5 yards, enforced at GB 23 - No Play.	X7
<u>1-10-GB 28</u>	(2:24) (Shotgun) A.Rodgers pass incomplete short left to M.Bennett (D.Jones).	
2-10-GB 28	(2:20) (Shotgun) A.Rodgers pass incomplete deep left to D.Adams.	
3-10-GB 28	(2:15) (Shotgun) A.Rodgers pass incomplete short middle to R.Cobb (B.Poole) [T.McKinley].	
4-10-GB 28	(2:09) J.Vogel punts 28 yards to ATL 44, Center-B.Goode, downed by GB-M.Evans.	
Two-Minute Warni	ng	
Atlanta Falcons at	1:59	
1-10-ATL 44	(1:59) (Shotgun) D.Freeman left guard to ATL 45 for 1 yard (K.Clark).	
2-9-ATL 45	(1:26) (Shotgun) M.Ryan pass incomplete short right to Ju.Jones (K.King) [C.Matthews].	
3-9-ATL 45	(1:21) (Shotgun) M.Ryan pass incomplete short right to Ju.Jones (M.Burnett).	
4-9-ATL 45	(1:17) M.Bosher punts 45 yards to GB 10, Center-J.Harris, fair catch by T.Davis.	
	PENALTY on GB-J.Janis, Illegal Block Above the Waist, 5 yards, enforced at GB 10.	
~ ~ -		

Green Bay Packers at 1:09

	Green Bay Packers vs Atlanta Falcons at Mercedes-Benz Dome	
1-10-GB 5	(1:09) (Shotgun) A.Rodgers pass short left to D.Adams ran ob at GB 13 for 8 yards (R.Alford).	
2-2-GB 13	(1:03) A.Rodgers pass short middle to R.Cobb to GB 49 for 36 yards (D.Campbell).	
	PENALTY on GB-M.Bennett, Offensive Pass Interference, 6 yards, enforced at GB 13 - No Play.	
2-8-GB 7	(:54) (Shotgun) PENALTY on GB-R.Cobb, False Start, 4 yards, enforced at GB 7 - No Play.	
2-12-GB 3	(:54) A.Rodgers pass deep right intended for G.Allison INTERCEPTED by D.Trufant at GB 36. D.Trufant to GB 36 for no gain (G.Allison).	
Atlanta Falcons at ():47	
1-10-GB 36	(:47) (Shotgun) M.Ryan scrambles right end to GB 28 for 8 yards (D.House).	
	Timeout #2 by ATL at 00:36.	
2-2-GB 28	(:36) M.Ryan pass deep middle to M.Sanu to GB 7 for 21 yards (D.Randall).	P12
	Timeout #3 by ATL at 00:29.	
<u>1-7-GB 7</u>	(:29) (Shotgun) M.Ryan pass short right to A.Hooper ran ob at GB 3 for 4 yards.	
2-3-GB 3	(:24) (Shotgun) M.Ryan pass short right to T.Coleman for 3 yards, TOUCHDOWN.	P13
	M.Bryant extra point is GOOD, Center-J.Harris, Holder-M.Bosher.	
	PENALTY on GB, Unsportsmanlike Conduct, 15 yards, enforced between downs.	
	GB 7 ATL 24, 4 plays, 36 yards, 0:28 drive, 14:41 elapsed]

M.Bosher kicks 50 yards from 50 to end zone, Touchback.

Green Bay Packers at 0:19

1-10-GB 25	(:19) PENALTY on GE	(:19) PENALTY on GB-L.Kendricks, False Start, 5 yards, enforced at GB 25 - No Play.										
1-15-GB 20	(:19) A.Rodgers kneels	s to GB	GB 19 for -1 yards.									
END OF QUARTER	ł		Time	Fi	irst D	owns		Efficiencies				
	S	Score	Poss	R	Р	Х	Т	3 Down	4 Down			
Green Bay Packers		7	5:59	0	1	1	2	1/3	0/0			
Atlanta Falcons		24	9:01	2	6	0	8	1/3	0/0			

Third Quarter

GB elects to Receive, and ATL elects to defend the West goal.

M.Bosher kicks 65 yards from ATL 35 to end zone, Touchback.

Green Bay Packers at 15:00

Play By Play

1-10-GB 25 (15:00) T.Montgomery right guard to GB 30 for 5 yards (D.Jones).

2-5-GB 30 (14:17) (Shotgun) A.Rodgers sacked at GB 21 for -9 yards (V.Beasley). FUMBLES (V.Beasley) [V.Beasley], RECOVERED by ATL-D.Trufant at GB 15. D.Trufant for 15 yards, TOUCHDOWN. The Replay Official reviewed the backward pass ruling, and the play was Upheld. The ruling on the field stands.

Atlanta Falcons at 14:04

M.Bryant extra point is GOOD, Center-J.Harris, Holder-M.Bosher.

GB 7 ATL 31, 0 plays, 15 yards, 0:00 drive, 0:56 elapsed

M.Bosher kicks 65 yards from ATL 35 to end zone, Touchback.

Green Bay Packers at 14:04, (1st play from scrimmage 14:01)

Green Day I ackers a	at 14.04, (1st play from set minage 14.01)								
1-10-GB 25	(14:01) A.Rodgers pass incomplete short left to R.Rodgers.								
2-10-GB 25	(13:54) (Shotgun) A.Rodgers pass short left to T.Montgomery pushed ob at GB 40 for 15 yards (R.Alford) [T.McKinley].	P8							
<u>1-10-GB 40</u>	(13:29) A.Rodgers pass short right to D.Adams pushed ob at ATL 44 for 16 yards (R.Alford).	P9							
<u>1-10-ATL 44</u>	(13:14) (Shotgun) A.Rodgers pass short left to R.Cobb to ATL 26 for 18 yards (R.Alford).	P10							
<u>1-10-ATL 26</u>	(12:41) (Shotgun) A.Rodgers pass short middle to R.Cobb to ATL 17 for 9 yards (D.Riley).								
2-1-ATL 17	(12:18) (Shotgun) J.Williams right guard to ATL 13 for 4 yards (J.Crawford, V.Beasley). ATL-V.Beasley was injured during the play. His return is Ouestionable.	R11							
<u>1-10-ATL 13</u>	(11:53) (Shotgun) A.Rodgers pass short left to R.Cobb to ATL 3 for 10 yards (R.Alford; D.Campbell).	P12							
<u>1-3-ATL 3</u>	(11:08) (Shotgun) A.Rodgers pass short right to R.Cobb for 3 yards, TOUCHDOWN NULLIFIED by Penalty.								
	PENALTY on GB-G.Allison, Offensive Pass Interference, 10 yards, enforced at ATL 3 - No Play.								
1-13-ATL 13	(11:03) (Shotgun) A.Rodgers sacked at ATL 25 for -12 yards (A.Clayborn).								
2-25-ATL 25	(10:19) (Shotgun) A.Rodgers pass short left to T.Montgomery pushed ob at ATL 10 for 15 yards (R.Allen).								
3-10-ATL 10	(9:40) (Shotgun) A.Rodgers pass incomplete short middle to R.Cobb.								
4-10-ATL 10	(9:37) M.Crosby 28 yard field goal is GOOD, Center-B.Goode, Holder-J.Vogel.								
GB 10 ATL 31, 11 plays, 65 yards, 4:31 drive, 5:27 elapsed									

M.Crosby kicks 65 yards from GB 35 to end zone, Touchback.

Atlanta Falcons at 9:33

	1-10-ATL 25	(9:33) (Shotgun) D.Freeman left end pushed ob at ATL 42 for 17 yards (M.Burnett).	R14
	<u>1-10-ATL 42</u>	(9:13) (No Huddle) D.Freeman right guard to 50 for 8 yards (C.Matthews; D.House).	
	2-2-50	(8:49) D.Freeman right end to GB 49 for 1 yard (C.Matthews).	
	3-1-GB 49	(8:06) T.Coleman right tackle to GB 43 for 6 yards (H.Clinton-Dix; Q.Dial).	R15
	<u>1-10-GB 43</u>	(7:32) M.Ryan pass incomplete deep right to J.Hardy.	
	2-10-GB 43	(7:26) M.Ryan pass short right to D.Freeman to GB 33 for 10 yards (N.Perry).	P16
	<u>1-10-GB 33</u>	(6:34) M.Ryan pass short middle to M.Sanu to GB 27 for 6 yards (M.Burnett).	
	2-4-GB 27	(5:46) M.Ryan pass short left to T.Coleman to GB 27 for no gain (K.King).	
	3-4-GB 27	(5:02) (Shotgun) M.Ryan sacked at GB 35 for -8 yards (B.Martinez).	
	4-12-GB 35	(4:25) M.Bryant 53 yard field goal is GOOD, Center-J.Harris, Holder-M.Bosher.	
Г		CD 10 ATL 24 10 slave 40 seconds 5.14 dates 10.41 slaves d	

GB 10 ATL 34, 10 plays, 40 yards, 5:14 drive, 10:41 elapsed
M.Bosher kicks 65 yards from ATL 35 to end zone, Touchback.

Green Bay Packers at 4:19

U.	cen Day I ackers a		
	1-10-GB 25	(4:19) (Shotgun) T.Montgomery right tackle to GB 32 for 7 yards (D.Jones).	
	2-3-GB 32	(3:47) (Shotgun) A.Rodgers pass short left to R.Cobb to GB 33 for 1 yard (D.Jones; B.Poole).	
	3-2-GB 33	(3:11) (Shotgun) A.Rodgers pass short right to D.Adams to GB 41 for 8 yards (R.Alford).	P13
	<u>1-10-GB 41</u>	(2:46) (Shotgun) A.Rodgers pass short right to M.Bennett to GB 45 for 4 yards (D.Trufant).	
	2-6-GB 45	(2:13) (Shotgun) A.Rodgers pass incomplete short right to G.Allison.	
		PENALTY on GB-A.Rodgers, Illegal Shift, 5 yards, enforced at GB 45 - No Play.	
	2-11-GB 40	(2:10) (Shotgun) A.Rodgers pass short left to M.Bennett to GB 46 for 6 yards (K.Neal; B.Poole).	
	3-5-GB 46	(1:28) (Shotgun) A.Rodgers pass incomplete short left to M.Bennett.	
	4-5-GB 46	(1:25) (Shotgun) A.Rodgers pass short middle to D.Adams to ATL 47 for 7 yards (R.Allen).	P14
	<u>1-10-ATL 47</u>	(:41) (Shotgun) A.Rodgers scrambles left end to ATL 38 for 9 yards (D.Campbell).	

		Green	Bay Pa	ickers	s vs At	lanta I	alcons at Me	rcedes-Benz Dome
END OF QUARTER	Time First Downs					Effici	encies	
	Score	Poss	R	Р	Х	Т	3 Down	4 Down
Green Bay Packers	10	9:46	1	6	0	7	1/3	1/1
Atlanta Falcons	34	5:14	2	1	0	3	1/2	0/0

	Green Bay Packers vs Atlanta Falcons at Mercedes-Benz Dome	
Play By Play	Fourth Quarter	9/17/2017
Green Bay Packers	continued.	
2-1-ATL 38	(15:00) (Shotgun) T.Montgomery left guard to ATL 36 for 2 yards (D.Campbell).	R15
<u>1-10-ATL 36</u>	(14:18) (Shotgun) PENALTY on GB-K.Murphy, False Start, 5 yards, enforced at ATL 36 - No Play.	
1-15-ATL 41	(13:43) A.Rodgers pass incomplete short right to D.Adams.	
2-15-ATL 41	(13:37) (Shotgun) A.Rodgers pass short left to R.Rodgers to ATL 33 for 8 yards (D.Jones).	
3-7-ATL 33	(12:54) (Shotgun) A.Rodgers pass incomplete short middle to R.Rodgers (D.Campbell). ATL-R.Allen was injured during the play.	
4-7-ATL 33	(12:50) (Shotgun) A.Rodgers pass deep left to D.Adams for 33 yards, TOUCHDOWN.	P16
	(Pass formation) TWO-POINT CONVERSION ATTEMPT. A.Rodgers pass to D.Adams is incomplete. ATTEMPT FAILS.	
	GB 16 ATL 34, 13 plays, 75 yards, 6:37 drive, 2:18 elapsed	
M.Crosby kicks 65	yards from GB 35 to end zone, Touchback.	
Atlanta Falcons at	12:42	
1-10-ATL 25	(12:42) D.Freeman left tackle to ATL 34 for 9 yards (J.Ryan).	
2-1-ATL 34	(12:00) D.Freeman right guard to ATL 43 for 9 yards (J.Jones).	R17
<u>1-10-ATL 43</u>	(11:15) D.Freeman right guard to ATL 46 for 3 yards (D.Lowry).	
2-7-ATL 46	(10:32) D.Freeman right guard to ATL 47 for 1 yard (N.Perry).	
3-6-ATL 47	(9:49) (Shotgun) M.Ryan pass incomplete deep right to Ju.Jones [K.Fackrell].	
4-6-ATL 47	(9:43) M.Bosher punts 38 yards to GB 15, Center-J.Harris, fair catch by T.Davis.	
	Penalty on GB-J.Ryan, Running Into the Kicker, declined.	
Green Bay Packer	s at 9:35	
1-10-GB 15	(9:35) (Shotgun) A.Rodgers pass short right to T.Montgomery ran ob at GB 38 for 23 yards (D.Riley).	P17
<u>1-10-GB 38</u>	(9:02) (Shotgun) T.Montgomery left guard to GB 45 for 7 yards (R.Allen; D.Riley).	
2-3-GB 45	(8:22) (Shotgun) A.Rodgers pass short left to J.Williams pushed ob at 50 for 5 yards (D.Riley).	P18
<u>1-10-50</u>	(7:56) A.Rodgers pass short right to M.Bennett pushed ob at ATL 37 for 13 yards (K.Neal).	P19
<u>1-10-ATL 37</u>	(7:37) (Shotgun) A.Rodgers pass short right to M.Bennett to ATL 31 for 6 yards (D.Campbell).	
2-4-ATL 31	(7:12) (Shotgun) A.Rodgers pass short left to G.Allison to ATL 18 for 13 yards (B.Poole). ATL-B.Poole was injured during the play.	P20
<u>1-10-ATL 18</u>	(6:28) (Shotgun) A.Rodgers pass short right to D.Adams to ATL 1 for 17 yards (R.Allen).	P21
<u>1-1-ATL 1</u>	(5:54) (Shotgun) A.Rodgers pass short middle to T.Montgomery for 1 yard, TOUCHDOWN.	P22
	M.Crosby extra point is GOOD, Center-B.Goode, Holder-J.Vogel.	
	GB 23 ATL 34, 8 plays, 85 yards, 3:44 drive, 9:09 elapsed	
M.Crosby kicks 60	yards from GB 35 to ATL 5. A.Roberts ran ob at ATL 21 for 16 yards (M.Evans).	
Atlanta Falcons at	5:51, (1st play from scrimmage 5:46)	
1-10-ATL 21	(5:46) D.Freeman right tackle to ATL 23 for 2 yards (D.Lowry). GB-D.Lowry was injured during the play.	
	Timeout #1 by GB at 05:40.	
2-8-ATL 23	(5:40) PENALTY on ATL-A.Hooper, False Start, 5 yards, enforced at ATL 23 - No Play.	
2-13-ATL 18	(5:40) M.Ryan pass short left to T.Gabriel to ATL 30 for 12 yards (J.Jones).	
3-1-ATL 30	(4:54) Direct snap to M.Sanu. D.Freeman right tackle to ATL 38 for 8 yards (B.Martinez).	R18
<u>1-10-ATL 38</u>	(4:46) PENALTY on ATL-A.Levitre, False Start, 5 yards, enforced at ATL 38 - No Play.	
1-15-ATL 33	(4:11) M.Ryan pass short right to Ju.Jones to ATL 46 for 13 yards (D.Randall).	
	Timeout #2 by GB at 04:05.	
2-2-ATL 46	(4:05) D.Freeman right end to ATL 45 for -1 yards (J.Jones).	
	Timeout #3 by GB at 03:59.	
3-3-ATL 45	(3:59) (Shotgun) M.Ryan pass short middle to M.Sanu to GB 45 for 10 yards (Q.Rollins).	P19
	Timeout #1 by ATL at 03:13.	
<u>1-10-GB 45</u>	(3:13) D.Freeman left end to GB 43 for 2 yards (B.Martinez).	
2-8-GB 43	(2:29) D.Freeman right end to GB 44 for -1 yards (B.Martinez).	
Two-Minute Warni	ng	
3-9-GB 44	(2:00) T.Coleman right end to GB 44 for no gain (J.Thomas).	
	Timeout #2 by ATL at 01:13.	

4-9-GB 44 (1:13) M.Bosher punts 32 yards to GB 12, Center-J.Harris, downed by ATL-J.Hardy.

Green Bay Packers at 1:02

1-10-GB 12	(1:02) (Shotgun) A.Rodgers	pass incomp	plete sl	hort rig	ght to	G.Allis	son.					
2-10-GB 12	(:52) (Shotgun) A.Rodgers	pass incompl	lete sho	ort left	E [A.C	layborı	n].					
3-10-GB 12	(:52) (Shotgun) A.Rodgers	(:52) (Shotgun) A.Rodgers pass incomplete short middle to T.Montgomery.										
	Penalty on GB-T.Davis, Ille	gal Shift, de	clined.									
4-10-GB 12	(:48) (Shotgun) A.Rodgers pass short middle to M.Bennett to GB 30 for 18 yards (D.Campbell).											
<u>1-10-GB 30</u>	(:24) (No Huddle, Shotgun)	(:24) (No Huddle, Shotgun) A.Rodgers pass short right to T.Davis ran ob at GB 39 for 9 yards.										
2-1-GB 39	(:17) (Shotgun) A.Rodgers	pass incomp	lete sho	ort left	to M.	Benne	tt.					
3-1-GB 39	(:10) (Shotgun) A.Rodgers	pass short let	ft to G.	Alliso	n to C	B 42 f	or 3 yards (R.A	Alford).				
END OF QUARTEI	ł	Time	F	'irst D	owns		Effici	encies				
	Score	Poss	R	Р	Х	Т	3 Down	4 Down				
Green Bay Packers	23	7:04	1	9	0	10	1/3	2/2				

0 3 2/4

0/0

2 1

7:56

34

Atlanta Falcons

P24

P23

Miscellaneous Statistics Report

Green Bay Packers vs Atlanta Falcons

9/17/2017 at Mercedes-Benz Dome

Ten Longest Plays for Green Bay Packers

Yards	Qtr	Play Start	Play Description
33	4	4-7-ATL 33	(12:50) (Shotgun) A.Rodgers pass deep left to D.Adams for 33 yards, TOUCHDOWN.
23	1	2-3-ATL 25	(4:23) (Shotgun) A.Rodgers pass short right to T.Montgomery pushed ob at ATL 2 for 23 yards (K.Neal).
23	4	1-10-GB 15	(9:35) (Shotgun) A.Rodgers pass short right to T.Montgomery ran ob at GB 38 for 23 yards (D.Riley).
18	3	1-10-ATL 44	(13:14) (Shotgun) A.Rodgers pass short left to R.Cobb to ATL 26 for 18 yards (R.Alford).
18	4	4-10-GB 12	(:48) (Shotgun) A.Rodgers pass short middle to M.Bennett to GB 30 for 18 yards (D.Campbell).
17	2	2-18-GB 32	(8:44) (Shotgun) A.Rodgers pass short middle to R.Cobb to GB 49 for 17 yards (D.Trufant).
17	4	1-10-ATL 18	(6:28) (Shotgun) A.Rodgers pass short right to D.Adams to ATL 1 for 17 yards (R.Allen).
16	3	1-10-GB 40	(13:29) A.Rodgers pass short right to D.Adams pushed ob at ATL 44 for 16 yards (R.Alford).
15	3	2-10-GB 25	(13:54) (Shotgun) A.Rodgers pass short left to T.Montgomery pushed ob at GB 40 for 15 yards (R.Alford) [T.McKinley].
15	3	2-25-ATL 25	(10:19) (Shotgun) A.Rodgers pass short left to T.Montgomery pushed ob at ATL 10 for 15 yards (R.Allen).

Ten Longest Plays for Atlanta Falcons

Yards	Qtr	Play Start	Play Description
35	2	1-10-ATL 9	(7:14) T.Coleman right tackle pushed ob at ATL 44 for 35 yards (H.Clinton-Dix).
34	1	2-2-ATL 44	(13:18) M.Ryan pass deep right to Ju.Jones to GB 22 for 34 yards (D.Randall).
27	2	2-9-ATL 45	(5:58) M.Ryan pass deep right to Ju.Jones to GB 28 for 27 yards (K.King).
24	1	1-10-ATL 13	(:22) M.Ryan pass deep right to M.Sanu pushed ob at ATL 37 for 24 yards (H.Clinton-Dix).
24	2	2-10-ATL 37	(14:55) (Shotgun) M.Ryan pass short middle to M.Sanu to GB 39 for 24 yards (M.Burnett; J.Ryan).
21	2	2-2-GB 28	(:36) M.Ryan pass deep middle to M.Sanu to GB 7 for 21 yards (D.Randall).
19	1	2-7-ATL 17	(14:23) M.Ryan pass short left to Ju.Jones pushed ob at ATL 36 for 19 yards (K.Brice).
19	2	2-5-GB 21	(12:08) M.Ryan pass short middle to J.Hardy to GB 2 for 19 yards (D.House; K.King).
17	3	1-10-ATL 25	(9:33) (Shotgun) D.Freeman left end pushed ob at ATL 42 for 17 yards (M.Burnett).
15	2	3-12-GB 41	(13:25) (Shotgun) M.Ryan pass short left to Ju.Jones ran ob at GB 26 for 15 yards (Q.Rollins).

Touchdown S	Scoring Information	Offense	Defense	Special Teams
VISITOR	Green Bay Packers	3	0	0
НОМЕ	Atlanta Falcons	3	1	0
Player Scorir	ng Information			

Club	Player	TD	Rush TD	Rec K(TD	D TD	Punt In TD	t TD	Fum TD	Misc TD	FG	ХР	2Pt Rush	2Pt Rec	Sfty	Points
GB	T.Montgomery	0	1	1	0	0	0	0	0	0	0	0	0	0	12
GB	D.Adams	0	0	1	0	0	0	0	0	0	0	0	0	0	6
GB	M.Crosby	0	0	0	0	0	0	0	0	1	2	0	0	0	5
ATL	D.Freeman	0	2	0	0	0	0	0	0	0	0	0	0	0	12
ATL	M.Bryant	0	0	0	0	0	0	0	0	2	4	0	0	0	10
ATL	T.Coleman	0	0	1	0	0	0	0	0	0	0	0	0	0	6

Possession Detail	First H	alf	Second	Half	Game					
	Visitor	Home	Visitor	Home	Visitor	Home				
Largest Lead	0	17	0	24	0	24				
Drives Leading	0	3	0	3	0	6				
Time of Possession Leading	0:00	5:11	0:00	13:10	0:00	18:21				
Largest Deficit	-17	0	-24	0	-24	0				
Drives Trailing	5	0	5	0	10	0				
Time of Possession Trailing	12:07	0:00	16:50	0:00	28:57	0:00				
Times Score Tied Up		1		0		1				
Lead Changes		2		0		2				

Playtime Percentage


Percent of playtime per player on offense, defense and special teams

Percent of playtime per player on offense, defense and special teams Green Bay Packers Atlanta Falcons													
		Offense	Defense	e Specia	l Teams		Offense	Defense	Special	Teams			
J Evans	G	76 100%		- 3	11%	A Levitre	G	58 100%		- 6	21%		
K Murphy	т	76 100%		3	11%	W Schweitzer	G	58 100%		6	21%		
J McCray	G	76 100%		3		A Mack	С	58 100%					
L Taylor	G	76 100%		3	11%	M Ryan	QB	58 100%					
C Linsley	С	76 100%				J Matthews	Т	57 98%		6	21%		
A Rodgers	QB	76 100%				T Sambrailo	т	49 84%		6	21%		
D Adams	WR	71 93%				J Jones	WR	48 83%		2	7%		
T Montgomery	RB	65 86%				M Sanu	WR	48 83%		2	7%		
M Bennett	TE	62 82%				A Hooper	TE	41 71%		8	29%		
G Allison	WR	61 80%		7	25%	-	RB	38 66%		-			
R Cobb	WR	54 71%				L Toilolo	TE	28 48%		12	43%		
T Davis	WR	17 22%		4	14%		WR	27 47%			10 / 0		
L Kendricks	TE	13 17%		7	25%		RB	23 40%					
J Williams	RB	11 14%				J Hardy	WR	19 33%		13	46%		
R Rodgers	TE	10 13%		5	18%	,	FB	19 55 % 14 24%		15	64%		
A Ripkowski	FB	8 11%		10	36%	R Schraeder	Т	9 16%		10	0170		
J Nelson	WR	7 9%				A Roberts	' WR	4 7%		8	29%		
J Janis	WR	1 1%		19	68%		TE	1 2%		16	29% 57%		
H Clinton-Dix	FS		58 100	% 6	21%	K Neal	FS	1 270	76 100%	5	18%		
M Burnett	SS		58 100	% 6	21%		CB		75 99%	11	39%		
N Perry	LB		53 919	% 6	21%	R Allen	SS				59% 14%		
C Matthews	LB		52 90 ⁰	% 6	21%	D Jones	LB			4			
D House	СВ		49 849	% 6	21%	D Jones D Trufant	СВ		72 95%	6	21%		
K Clark	NT		47 819	% 6	21%				71 93%	8	29%		
K King	СВ		46 799	% 11	39%	B Poole	CB		67 88%	5	18%		
B Martinez	LB		38 669	% 15	54%	D Campbell	LB		54 71%	1	4%		
Q Rollins	CB		34 599	% 9	32%	G Jarrett	DT		49 64%	4	14%		
D Lowry	DE		34 599	% 9	32%	D Poe	DT		44 58%	7	25%		
Q Dial	NT		33 579	% 9	32%	T McKinley	DE		44 58%		407		
J Jones	SS		29 509	% 25	89%	A Clayborn	DE		41 54%	1	4%		
D Randall	СВ		28 489	% 4	14%	B Reed	DE		39 51%	7	25%		
K Brice	FS		21 369	% 4	14%	J Crawford	DT		38 50%	6	21%		
K Fackrell	LB		19 339	% 28	100%	D Riley	LB		32 42%	7	25%		
J Ryan	LB		17 299	% 17	61%	D Shelby	LB		30 39%	3	11%		
J Thomas	LB		14 249	% 19	68%	V Beasley	LB		22 29%	1	4%		
M Daniels	DT		7 129	%		D Kazee	SS		5 7%	12	43%		
J Hawkins	CB		1 29	% 4	14%	C Goodwin	CB		2 3%	20	71%		
M Evans	SS			19	68%	B Garland	G		1 1%	9	32%		
M Crosby	К			8	29%	C Upshaw	DE		1 1%				
A Jones	RB			8	29%	K Ishmael	FS			20	71%		
L Patrick	G			7	25%	M Bosher	Р			17	61%		
J Vogel	Р			6	21%		RB			16	57%		
B Goode	LS			6	21%		LB			12	43%		
						J Harris	LS			10	36%		
						D Olatoye	CB			7	25%		

M Bryant

К

6 21%



FALCONS ALL-TIME RECORDS

Total Regular Season Games Played: 786

Regular Season Record: 343-437-6 (52 seasons)

Home: 201-190-2 Away: 140-247-4

Playoff Games Played: 23......(10 home, 11 away, 2 neutral)

Playoff Record: 9-13......(6-3 home, 3-8 away, 0-2 neutral)

Most Games Won, Season:

16 (14 regular — 2 playoff)	1998
13 (11 regular — 2 playoff)	2016
13 (all regular season)	2012
13 (all regular season)	2010
12 (all regular season)	1980
12 (11 regular — 1 playoff)	2004

Best Winning Percentage, Overall Season:

.842 (16-3)		1998
-------------	--	------

Best Win. Per., Reg. Season:

.875 (14-2)		1998
-------------	--	------

Playoff Berths:

13(1978, '80, '82, '91, '95, '98,'02,'04, '08, '10, '11, '12, '16)

Division Titles:

Conference Championships:

CONSECUTIVES

Most Consecutive Wins:

9.	 •	 ·	·	·	•	·	·							·						(1998)
9.	 																			(1980)

Most Consecutive Home Wins: 10.....(2 in 1997, 8 in 1998)

Most Consecutive Road Wins:

ATTENDANCE

Home Season (10 games)

703,423	(1992)
703,361	2006)
701,556	2005)

Largest Attendance, Home Game

71,151	. (10/22/06 vs. Pitt.)
71,102	(12/16/06 vs. Dal.)
71,079	(10/9/05 vs. N. E.)

Largest Attendance, Away Game

86,436 (12/3/06 at Was., FedEx Field)

Consecutive Sellouts, Home (Regular Season)

LARGEST MARGIN OF VICTORY

LARGEST MARGIN OF LOSSES

59..... at LA Rams, 0-59 (12/4/76)

BIGGEST COMEBACKS

21	vs. G.B. (11/27/83)
	Down 21-0, Won 47-41-OT
21	at NYJ. (10/23/83)
	Down 21-0, Won 27-21
18	at Stl. (11/9/80)
[Down 24-6, Won 33-27 OT

LONGEST GAME PLAYED

4:23..... S.F. (10/6/85)

SHORTEST GAME PLAYED

2:16at N.E. (9/24/72)

SCORING

Most Points, Season:

540																	(201	6)
442																	(199	8)
426																	. (198	(1)

Most Points, Game:

(1000)

62	at N.O. (7) (9/16/73)
56	. vs. T.B. (14) (9/18/14)
51	vs. Car. (23) (10/4/98)

Most Points, First Half:

```
35..... at S.F. (10/11/09)
```

Most Points, Second Half:

38..... at N.O. (9/16/73)

Most Points, One Quarter:

33..... vs. T.B., (2nd Qtr) (11/17/91)

Most Points, Each Quarter:

1st: 21 (Seven Times) Last vs. S.F. (12/18/16)
2nd: 33vs. T.B. (11/17/91)
3rd: 24 at N.O
4th:31 at G.B (9/13/81)

Most Points, Both Teams, Game

90	Atlanta (33) vs. Pitt. (57)	(12/18/66)
88	Atlanta (47) at G.B. (41)	(11/27/83)
85	Atlanta (44) vs. Sea. (41)	(12/30/07)

Most Points, Both Teams, By Quarter

1st: 34 Atlanta (13) at LA Rai. (21) . . (11/30/75) 2nd:.....41 Atlanta (20) at N.O.(21) (9/2/79) 3rd: 35 Atlanta (14) vs. Pitt. (21) (12/18/66) 4th: 43 Atlanta (28) vs. Car (15). (11/23/08)

Most Touchdowns, Season

63 (2016)53 (1998)52 (1981)

Most Touchdowns, Game 8, Two Times.....Last vs T.B. (9/18/14)L

Most Touchdowns, Both Teams, Game

12 Atlanta (5) vs. Pitt. (7)..... (12/18/66)

Most PATs, Season

56 (2016)

51 (1998)

51 (1981)

Most PATs, Game

8, Two Times.....Last vs T.B. (9/18/14)

Most Two-Point Conversions, Season

4 (4 for 4) (2005)

Most FG's, Season

34	(37 att.)	(2016)
33	(38 att.)	(2012)
33	(40 att.)	(1995)

Most FG's Made, Game

6 at N.O.(11/13/94)

Most FG's Made, Both Teams

8 Atlanta (6) at N.O.(2)(11/13/94)

Most FG's Attempted, Game

- 6 vs. Chi, (5 made) (10/12/08)
- 6 vs. Ari, (6 made)..... (10/1/06)

Most FG's Attempted, Both Teams

10 Atlanta (3) vs. Stl. (7).....(12/11/66)

Most Consecutive Games Scored In

176 (2004-2015)

FIRST DOWNS

Most First Downs, Season

379 (2016) 359 (2015) 353 (2010)

Most First Downs, Game

35	vs. N.O.(OT)	.(1979)
33	vs. Ari	(2010)

Most First Downs, Both Teams

58, TwiceLast ATL (28) vs N.O. (30) (OT) (9/18/14)

Most First Downs, Rushing, Season

149 (1986) 149 (1985)

Most First Downs, Rushing, Game

19 vs. N.O. (10/24/71)

Most First Downs, Passing, Season

246 (2012) 239 (2016) 233 (2014)

Most First Downs, Passing, Game

22 at Car. (12/9/12)22 vs. Det.(11/5/95)

Most First Downs, Penalty, Season

42 (2010)

Most First Downs, Penalty, Game

8 vs. Ari (9/19/10)

TOTAL YARDS

Most Net Yards Gained, Season

6,653	(2016)
6,051	(2014)
6,026	(2011)

Most Yards Gained, Game

571 vs. Car., (90-R, 481-P)(10/2/16) 568 vs. N.O., (123-R, 445-P)(9/7/14) 563 vs. STL, (209-R, 354-P)(11/9/180)

Most Yards Gained, Game, Both Teams

1,092.... Atlanta (447) at Pitt. (645)(11/10/02) 1,061..... Atlanta (552) at N.O.(509)(9/2/79)

Most Total Plays, Season

1,144	31)
1,097	10)
1,090	35)

RUSHING

Most Yards Gained, Season

*2,939(2006)
*2,672(2004)
*2,546
*NFL leader

Most Yards Gained, Game

318 vs. Det	
306vs. T.B	
297 vs. LA Rams (10/1/72)	

Most Yards Gained, Both Teams, Game

476 Atlanta (169) vs. Was. (307) (11/3/85)

Most Rushing Attempts, Season

582(1977) 578(1986) 560(2008)

Most Rushing Attempts, Game

58 at T.B. (11/27/77)

Most Rushing Att. Both Teams, Game

105 Atlanta (43) at Oak. (62) (11/30/75)

Best Rushing Average, Season

5.5 (2006) 5.1 (2004) 4.8 (2005)

Most TD's Rushing, Season

23 (2008)23 (2002)20 (2004)20 (2016)

Most TD's Rushing, Game

5 vs. Car.(11/23/08) 5 at S.D. (10/21/73)

PASSING

Most Net Yards Passing, Season

4,944	2016)
4,553 (2014)
4,509	2012)

Most Net Yards Passing, Game

481 vs Car	(10/2/16)
445 vs N.O	. (9/7/14)
434at N.O	(12/26/11)

Most Net Yds Passing, Both Teams, Game

807Atlanta (365) vs. S.F. (442).....(10/14/90)

Most Passing Attempts, Season

659(2013) 632(2014) 629(1994)

Most Passing Attempts, Game

66	vs. Det. (37 comp.)	(12/24/89)
61	at Arz. (34 comp.)	(10/27/13)
61	at N.O. (40 comp.)	(12/26/11)

Most Passing Att. Both Teams, Game

102 Atlanta (45) vs. S.F. (57) (10/6/85)

Most Passes Completed, Season

445(659 att.)	(2013)
422(615 att.)	(2012)
418 (632 att.)	(2014)

Most Passes Completed, Game

40	at N.O. (61 att.)(12/26/11)
	37, Four Times
	Last vs. TB (45 att.) (11/1/15)

Most Passes Comp. Both Teams, Game

68 Atlanta (31) vs. S.F. (37).....(10/6/85)

Best Completion Percentage, Season

69.9	(2016)
68.6	(2012)
67.5	(2013)

Most TD Passes, Season

38	(2016)
33	(1992)
32	(2012)

2 (2012)

Most TD Passes, Game

```
5 at T.B. ..... (12/13/92)
```

Most TD Passes, Both Teams, Game

Most Passes Had Intercepted, Season

32	(501 att.)
31	(355 att.)(1974)
30	(600 att.)

Fewest Passes, Intercepted, Season

7	(534 att.)	(2016)
9	(577 att.)	(2010)
10	(507 att.)	(1983)

Fewest Times Passer Thrown For Loss, Season

17	(434 att.)(2008)
23	(577 att.)
26	(594 att.)(2011)

Fewest Sacks Per Play, Season

1 per 33.4 plays (2	2014)
1 per 26.9 plays (2	2016)
1 per 25.5 plays(2	(800

PUNTING

Highest Punting Average, Season

46.7	(2016)
46.4	(2015)
45.9	(2012)

Most Punts, Season

110 (1978)

Most Punts, Game

12	vs. Was	(12/10/78)
. —		()=/) =/)

PUNT RETURNS

Highest Punt Return Average, Season							
14.3(2003))						
13.6)						
13.3 (2014))						

Most Punt Returns, Season 60 (1976)

Most Punt Returns, Game

8	Three Times
	Last at Det (11/12/00)

Most Yards Gained, Season

635(1974) 613 (2003) 536(1980)

Most Yards Gained, Game

Most TD Returns, Season

2 (1970, 1999)

Most TD Returns, Game

1 15 Times

KICKOFF RETURNS

Highest Kickoff Return Average, Season

26.5	 (2010)
25.7	 (2015)
25.2	 (1998)

Most Kickoff Returns, Season

87 (1996)

Most Yards Gained, Season

1,	890)															()	2(00	0)
1,	825	 															((19	99	6)
1,	737																((19	96	6)

Most Yards Gained, Game

257 at Den
249 vs. Pitt
237 vs. Sea(12/30/07)

Most TD Returns, Season

3 (2000)

TURNOVERS/TAKEAWAYS

Most Fumbles Had, Season 42 (1972)

Most Fumbles Lost, Season

24 (1974)

Most Fumbles Lost, Game

5 Three Times

Most Turnovers, Season

55 (24 Fum., 31 int.)(1974)

Most Takeaways, Season

48 (1977)

Biggest Turnover Differential, Season

+23 (48 Takeaways, 25 Turnovers) (1977) +20(44 Takeaways, 24 Turnovers) (1998)

Biggest Turnover Deficit, Season

```
-26 (29 Takeaways, 55 Turnovers) ......(1974)
-22 (27 Takeaways, 49 Turnovers) ..... (1987)
```

QUARTERBACK SACKS MADE

Most Sacks, Season 55 (1997) 48 (2004) 47 (2002) 47 (1978)

Most Sack Yardage, Season

425(1978) 396(1980) 391 (1977)

Most Sacks, Game

OPPONENT FUMBLES/RECOVERIES

Most Fumbles, Game

7	at Min
7	vs. Phi

PENALTIES

Most Penalties, Season	
130 (1,083 yds.)	(1978)

Most Penalties, Game

17 at S.F..... (11/5/78)

Fewest Penalties, Season

55	(415 yds.)(2012)*
	*NFL Record
58	(598 yds.) (2010)
63	(601 yds.) (1969)
63	(659 yds.) (1968)

Fewest Penalties, Game

1	18 Times
	Last at IND(11/06/11)

Most Yards, Penalties, Game

153 vs. G.B., (16 penalties)(12/26/72)

TIME OF POSSESSION

Largest Advantage, Game (Atlanta in regulation) (45:15) Atl. at Oak. (14:45) (11/2/08) (43:21) Atl. vs. LA Rams (16:39) (11/17/85) (42:39) Atl. vs. S.F. (17:21) (12/19/82)

INTERCEPTIONS

Most Interceptions, Season 26 (1980) 26 (1977)

Most Interceptions, Game

6	at N.O	(9/16/73)
6	vs. LA Rams	(10/1/72)

INDIVIDUAL RECORDS

SCORING

Most Points Career:

913.	
806	Morten Andersen (1995-00, 2006-07)
558	Mick Luckhurst (1981-87)
436	Jay Feely (2001-04)
395	Norm Johnson (1991-94)

Most Points, Season:

158	Matt Bryant (2016)
143	Matt Bryant (2012)
138	Jay Feely (2002)
129	Jason Elam (2008)
128	Matt Bryant (2010)

Most Points, Game:

24	Aichael Turner vs. Car. (11/23/08)
24	. T.J. Duckett vs. Oak. (12/12/04)
20	Norm Johnson at N.O. (11/13/94)

Most Consecutive Games Scoring:

124	. Morten Andersen (1995-WK 1, 2000,
2006 W2-	-W17, 2007 W 2-W 17)
95	Matt Bryant (2009-WK 13, 2015)

Most Touchdowns, Career:

63F	Roddy White (2005-15)
61Mi	chael Turner (2008-12)
57 Teran	ce Mathis (1994-2001)
56	Andre Rison (1990-94)
48	Gerald Riggs (1982-88)

Most Touchdowns, Season:

17	. Michael Turner (2008)
16	Jamal Anderson (1998)
15	Andre Rison (1993)
14	Devonta Freeman (2015)

Most Touchdowns, Game:

4.	 Michael Turner vs. Car. (11/23/08)
4.	 T.J. Duckett vs. Oak. (12/12/04)

Most Consecutive Games, TD Scored:

7	.Michael Turner (2009)
7	T.J. Duckett (2003)
6	. Terance Mathis (1998)

Most Two-Point Conversions, Career:

6 Te	erance Mathis (1994-2001)
3	Brian Finneran (2000-08)

Most Two-Point Conversions, Season:

3	. Terance Mathis (1995)
3	. Brian Finneran (2005)
2	. Terance Mathis (1994)

KICKING

Most PAT's Made, Career:

310.	Matt Bryant (2009-16)
254	Morten Andersen (1995-2000, 2006-07)
213	Mick Luckhurst (1981-87)
143	Norm Johnson (1991-94)
142.	Jay Feely (2001-04)

Most PAT's Attempted, Career:

311	Matt Bryant (2009-16)
256 Morten Anderser	n (1995-2000, 2006-07)
216 N	Aick Luckhurst (1981-87)
144	Norm Johnson (1991-94)
144	Jay Feely (2001-04)

Most PAT's Made, Season:

56	Matt Bryant (2016)
51	. Morten Andersen (1998)
51	Mick Luckhurst (1981)

Most PAT's Attempted, Season:

57	Matt Bryant (2016)
52	Morten Andersen (1998)
51	Mick Luckhurst (1981)

Most PAT's Made, Game:

8 (Twice) Last, Matt Bryant vs T.B. (9/18/14)

Most PAT's Attempted, Game:

8 (Twice) Last, Matt Bryant vs T.B. (9/18/14)

Most Consecutive PAT's Made:

257	Matt Bryant (2009 W13-2016 W10)
153	. Morten Anderson (1998 W4-2000, '06-07)
139	Norm Johnson (1991-94)
134	Mick Luckhurst (1983-87)

Most FG's Made, Career:

196	Matt Bryant (2009-16)
184 Morten Anderser	i (1995-2000, 2006-07)
115	Aick Luckhurst (1981-87)
98	Jay Feely (2001-04)

Most FG's Made, Season:

33	Matt Bryant (2012)
32	Jay Feely (2002)
31	Morten Andersen (1995)

Most FG's Made, Game:

6..... Norm Johnson at N.O. (11/13/94) **6**......Morten Andersen vs. Ari (10/1/06)

INDIVIDUAL RECORDS

Most FGs Attempted, Career:

- **224** Morten Andersen(1995-2000, '06-07)
- 164 Mick Luckhurst (1981-87)
- 127 Jay Feely.....(2001-04)

Most FGs Attempted, Season

- 40 Jay Feely.....(2002)
- 38 Matt Bryant (2012)
- 38 Nick Mike-Mayer (1973)

Most FGs Attempted, Game

- 6 Jason Elam vs. Chi. (10/12/08)
- 6 Norm Johnson.... at N.O. (11/13/94)

Most Consecutive FGs Made

30 Matt Bryant(2010) (16), (2011) (1st 14)

26Norm Johnson (1992) (5), (1993) (1st 21)

- 18 Morten Andersen... (1995) (Wks. 1-9)

Best FG Percentage, Career (Min. 35)

- .883 Matt Bryant (196 of 222) .. (2009-16)
- .866 Norm Johnson (84 of 97)... (1991-94)
- .821 Morten Andersen (184 of 224)(95-2000, 2006-07)

Best FG Percentage, Season

- .963 Norm Johnson (26 of 27) (1993)
- .935 Jason Elam (29 of 31).....(2008)
- .931 Matt Bryant (27 of 29).....(2011)

Most 50-yard FGs, Career

34 Matt Bryant(2009-2016)

- 15 Morten Andersen(1995-2000,2006-'07)
- 8 Norm Johnson..... (1991-94)
- 8 Mick Luckhurst (1981-87)

Most 50-yard FGs, Season

- 8 Morten Andersen.....(1995)
- 8 Matt Bryant (2016)
- 7 Matt Bryant (2014)

Most 50-yard FGs, Game

3 Morten Andersen* vs. N.O.(12/10/95) *(tied for NFL Record, Neil Rackers in '04)

Longest Field Goal, Career

59 yds Matt Bryant vs.K.C.., (12/4/16)

- 59 yds Morten Andersen. .vs. S.F., (12/24/95)
- 58yds Michael Koenen . . . vs. N.E., (10/9/05)

RUSHING

Most Yards Gained, Career

6,631	Gerald Riggs (1982-88)
6,081	Michael Turner
5,986	William Andrews (1979-86)
5,981	Warrick Dunn (2002-07)
5,336	Jamal Anderson (1994-01)

Most Yards Gained, Season

1,846	Jamal Anderson(1998)
1,719	Gerald Riggs(1985)
1,699	Michael Turner

Most 1,000-yard Seasons

- 4 Jamal Anderson(1996-98, 2000)
- 4 William Andrews (1979-81, 1983)
- 3 Warrick Dunn (2004-06)
- 3 Gerald Riggs(1984-86)
- 3 Michael Turner (2008, 10-11)

Most Consecutive 1,000-yard Seasons

- 3 Warrick Dunn (2004-06)
- 3 Jamal Anderson (1996-98)
- 3 Gerald Riggs (1984-86)
- 3 William Andrews (1979-81)

Most Yards Gained, Game

- 220 Michael Turnervs. Det. (22 att), (9/7/08)
- 208 Michael Turnervs. Stl. (25att), (12/28/08)
- 202 Gerald Riggs at N.O.(35 att), (9/2/84)

Most Rushing Attempts, Career

- 1,587 Gerald Riggs (1982-88)
- 1,413 Warrick Dunn (2002-07)
- 1,411 Michael Turner (2008-12)
- 1,329 Jamal Anderson (1994-01)
- 1,315 William Andrews (1979-1986)

Most Rushing Attempts, Season

- 410 Jamal Anderson(1998)
- 397 Gerald Riggs(1985)

Most Rushing Attempts, Game

41 Gerald Riggsvs. LA Rm. (123 yds), (11/17/85)

- 39 Gerald Riggsat N.O.(158 yds), (12/22/85)
- 37 Erric Pegramat Cin. (180 yds), (12/26/93)

Most 100-Yard Games, Career

- 27 Michael Turner (2008-12)
- 25 Gerald Riggs (1982-88)
- 22 William Andrews (1979-86)

Most 100-Yard Games, Season

- 12 Jamal Anderson(1998)
- 9 Gerald Riggs(1985)
- 8 Michael Turner (2008)

Most TD's Rushing, Career

- 60 Michael Turner (2008-12)
- 48 Gerald Riggs..... (1982-88)
- 34 Jamal Anderson.....(1994-2001)

Most TDs Rushing, Season

- 14 Jamal Anderson.....(1998)
- 13 Gerald Riggs..... (1984)

Most TD's Rushing, Game

- 4 Michael Turner vs. Car. (11/23/08)
- 4 T.J. Duckettvs. Oak., (12/12/04)

Most Consecutive Games, Rushing TD

/	Michael lurner (2009)
7	T.J. Duckett

Highest Average Gain, Career (750 carries)

4.6	William	Andrews		(1979-86)
-----	---------	---------	--	-----------

- 4.3 Michael Turner (2008-12)
- 4.2 Warrick Dunn(2002-07)
- 4.2 Gerald Riggs (1982-88)

Highest Average Gain, Season (Min. 150

Carries)

5.1	Warrick Dunn (2005)
4.9	Michael Turner (2009)

4.9 William Andrews (1980)

Highest Average Gain, Game (Min. 10 Carries)

- 17.3 Michael Vickat Min. (10-173), (12/1/02)
- 13.8 Michael Vickvs. N.O. (12-166), (11/26/06)

10.4 Warrick Dunn vs. NYG (14-146), (10/15/06)

PASSING

Most Yards Gained Passing, Career

38,274	Matt Ryan (2008-16)
23,470	Steve Bartkowski (1975-85)
14,066	Chris Miller (1987-93)

Most Gross Yards Passing, Season

4,944	Matt Ryan (2016)
4,719	Matt Ryan (2012)
4,694	Matt Ryan (2014)

Most 300-Yard Games, Career

- 42 Matt Ryan..... (2008-16)
- 12 Steve Bartkowski (1975-85)
- 8 Chris Miller (1987-93)

Most 300-Yard Games, Season

- 7 Matt Ryan.....(2013)
- 7 Matt Ryan..... (2012)
- 6 Matt Ryan..... (2014)
- 6 Matt Ryan.....(2011)

Most Gross Yards Passing, Game

- 503 Matt Ryan. . vs. Car (48-33), 10/2/16)
- 448 Matt Ryan...vs. N.O. (37-34), 9/7/14)
- 431 Chris Chandlervs.Buf.(28-40),(12/23/01)
- 421 Matt Ryan. . vs. NE. (23-30), 9/29/13)

Most Passes Attempted, Career

5,122	Matt Ryan	(2008-16)
3,330	Steve Bartkowski	(1975-85)
2 0 0 0	Chric Millor	(1007 02)

2,089 Chris Miller (1987-93)

Most Passes Attempted, Season

651	Matt Ryan(2013)
628	Matt Ryan (2014)
615	Matt Ryan (2012)

Most Passes Attempted, Game

- 66 Chris Millervs.Det.(37comp),(12/24/89)
- 61 Matt Ryanvs. NE (34 comp.), (9-29-13)
- 56 Steve Bartkowski
- vs. Oak. (34 comp),(9/19/82)

Most Passes Completed, Career

3,328	Matt Ryan	(2008-16)
1,871	Steve Bartkowski	(1975-85)

1,129 Chris Miller (1987-93)

Most Passes Completed, Season

439	Matt Ryan(2013)
422	Matt Ryan (2012)

415 Matt Ryan..... (2014)

Most Passes Completed, Game

- 37 Matt Ryan..... at SF., (12/23/13)
- 37 Matt Ryan..... vs. T.B., (11/1/15)
- 37 Chris Miller vs. Det., (12/24/89)

Highest Completion Percentage, Career (600 att.)

65.0	Matt Ryan	(2008-16)
60.5	Jeff George	(1994-96)
59.8	Bobby Hebert	(1993-96)

Highest Completion Percentage, Season

.699	Matt Ryan	(2016)
.686	Matt Ryan	(2012)

681	Wade	Wilson	(1992)
.001	vvauc	•••••••••••••••••••••••••••••••••••••••	.(

Highest Completion Percentage, Game (Minimum 20 Att.)

- .875 Matt Ryan vs. T.B.(56-14),(9/18/14)
- .857 Matt Ryan vs. G.B (24-28),(11/28/10)
- .857 Steve Bartkowskivs. Det. (24-28), (9/9/84)
- .826 Steve Bartkowskiat Pitt. (19-23),(10/28/84)
- .826 Steve BartkowskatS.F. (19-23), (9/25/83)

Best QB Rating, Career

93.6	Matt Ryan (2008-16)
87.4	Chris Chandler (1997-2001)

85.6 Jeff George. (1994-96)

Best QB Rating, Season (Minimum 100 Att.)

-		
117.1	Matt Ryan	(2016)
110.2	Wade Wilson	.(1992)
106.7	Bob Berry	.(1969)

Most TD Passes, Career

242	Matt	: Rya	ın	 (2008-16)
		-		

- 154 Steve Bartkowski (1975-85) 87
- Chris Chandler (1997-2001) 87

Most TD Passes, Season

38	Matt Ryan	(2016)
----	-----------	--------

- 32 Matt Ryan..... (2012)
- 31 Steve Bartkowski (1980)

Most TD Passes, Game

5 Wade Wilson vs. T.B. (12/13/92)

Most Consecutive Games, TD Pass

- Chris Chandler (1997-99) 27

Most Consecutive Passes Without Int.

- 197 Steve Bartkowski (1982-83)
- 185 Matt Ryan..... (2010)
- 185 Chris Miller(1989)

Most Consecutive Games Without Int.

- 5 Steve Bartkowski(1983)

Lowest Interception Pct., Career

- 2.3 Matt Ryan..... (2008-16)
- 2.7 Jeff George.....(1994-96)

Lowest Interception Pct., Season (Minimum 150 Att.)

- 1.3 Matt Ryan (7-534) (2016) 1.2Steve Bartkowski (5-432).....(1983)
 - 1.6 Matt Ryan (9-571) (2010)

RECEIVING

Most Passes Caught, Career

- 765 Roddy White (2005-14)
- 573 Terance Mathis......(1994-2001)
- 423 Andre Rison......(1990-94)

Most Passes Caught, Season

- 115
- Terance Mathis..... (1994) 111

Most 50+ Catch Seasons

- 8 Terance Mathis.....(1994-2001)

- 5 Andre Rison.....(1990-94)

Most Passes Caught, Game

15 William Andrews ... vs. Pitt. (124 yds), (11/15/81)

- 14 Andre Risonat Det. (193 yds), (9/4/94)
- 13 Five Times Last, Julio Jonesat NYG (135 yds),

(9/20/15)

Most Yards Gained Receiving, Career

10,863	Roddy White (2005-15)
7,784	Julio Jones(20011-16)
7,349	Terance Mathis(1994-2001)
6,267	Alfred Jenkins (1975-83)

Most Yards Gained Receiving, Season

1,871	Julio Jones	(2015)
1,593	Julio Jones	(2014)
1,409	Julio Jones	(2016)
1,389	Roddy White	(2010)

Most Yards Gained Receiving, Game

- 300 Julio Jones vs. Car (12 rec), (10/2/16)
- 259 Julio Jones . at G.B. (11 rec), (12/8/14)
- 210 Roddy Whiteat S.F. (8 rec), (10/11/09)
- 201 Roddy Whitevs. Cin. (11 rec), (10/24/10)

Most 100-Yard Games, Career

- 39 Roddy White (2005-14)
- 36 Julio Jones (2011-17)
- 16 Alfred Jenkins (1975-83

Most 100-Yard Receiving Games, Season

9	Julio Jones	(2015)
7	Julio Jones	(2014)
7	Julio Jones	(2016)

- 7 Roddy White (2012)

Most TD Receptions, Career

- 62 Roddy White (2005-14)
- 57 Terance Mathis......(1994-2001)
- 56 Andre Rison.....(1990-94)

Most TD Receptions, Season

15	Andre Rison(1993)
13	Alfred Jenkins (1981)
12	Andre Rison

Most TD Receptions, Game

3 Five Times Last vs. Stl (Terance Mathis)(11/19/95)

Highest Per Catch Average, Season

(minimum 20 catches)

22.5	Ken Burrow (33)(1971)
22.4	Michael Haynes (50)(1991)
21.3	Brian Finneran (23) (2001)

KICKOFF RETURNS

Most Return Yards, Career

5,489	Allen Rossum (2002-06)
3724	Eric Weems (2007-16)
3,388	Deion Sanders (1989-93)

Most Return Yards, Season

1,491	Darrick Vaughn (2001)
1,317	Jerious Norwood(2007)
1,311	Jerious Norwood(2008)

Most Return Yards, Game

- 249 Tony Smith.....vs. Pitt., (9/27/93)
- 220 Allen Rossum....vs. Pitt., (10/22/06)
- 198 Darrick Vaughn..... at Stl., (1/6/02)
- 198 Clarence Verdin . . vs. N.O., (12/11/94)

Highest Average Return, Career (Min. 75)

25.3	Eric Weems (2007-16)
25.5	Jerious Norwood (2006-09)
25.7	Darrick Vaughn(2000-01)

Highest Average Return, Season (Min. 25)

Most Returns, Career

250Allen	Rossum.	 	 (2002-06)

- 147 Deion Sanders..... (1989-93)
- 147 Eric Weems (2006-16)

Most Returns, Season

- 62 Allen Rossum. (2003)
- 61 Darrick Vaughn...... (2001)
- 58 Allen Rossum......(2004)

Longest Kickoff Returns

- 102t Eric Weemsat T.B., (12/5/10)
- 100t Darrick Vaughn.... at Den., (9/10/00)
- 100t Deion Sanders..... at S.F., (10/13/91)
- 100t Dennis Pearson.... at Stl., (12/17/78)

Most Touchdowns, Kickoff Returns, Career

- 4 Darrick Vaughn......(2000-01)
- 3 Deion Sanders..... (1989-93)
- 2 Byron Hanspard (1997-99)

PUNT RETURNS

Most Return Yards, Career

1,723	Allen Rossum (2002-0	6)
1,309	Eric Weems (2007-1	6)
1,251	Billy Johnson	7)

Most Return Yards, Season

545	Allen Rossum	003)
489	Billy Johnson	983)

457 Allen Rossum......(2004)

Most Return Yards, Game

- 139 Darrien Gordon vs. Dal. (11/11/01)
- 116 Billy Johnson at NYJ.....(10/23/83)

Highest Return Average, Career (Min. 75)

- 11.2 Allen Rossum. (2002-05)
- 10.9 Eric Weems (2007-15)
- 10.1 Billy Johnson (1982-87

Highest Return Average, Season (Min. 20)

- 14.1 Darrien Gordon..... (2001)

Highest Return Average, Game (Min. 3)

- 46.3 Darrien Gordon....vs. Dal., (11/11/01)
- 31.0 Harry Douglas.... vs. Car., (11/23/08)
- 31.0 Billy Johnson . . vs. LA Raid., (11/21/82)

Most Returns, Career

- 154 Allen Rossum..... (2002-06)
- 124 Billy Johnson (1982-87)

Most Returns, Season

- 52 Todd Kinchen(1997)
- 51 Rolland Lawrence......(1977)

Most Returns, Game

- 8 Tim Dwight at Det..... (11/12/00)
- 8 Rolland Lawrence... at S.F., (10/9/77)

Most Touchdowns, Punt Returns, Career

- 2 Allen Rossum..... (2002-06)
- 2 Tim Dwight (1998-2000)
- 2 Deion Sanders..... (1989-93)

Longest Punt Returns

- 79t Deion Sanders . . vs. Cin., (10/28/90)
- 77t Tom McCauley. vs. N.O., (10/25/70)
- 75t Allen Rossum . . . at K.C., (10/24/04)
- 75t John Mallory... vs. Min., (12/20/70)

COMBINED RETURNS

Combined Return Yards, Career

7,212	Allen Rossum (2002-06
5,033	Eric Weems (2007-16
4,177	Deion Sanders (1989-93

Most Combined Return Yards, Season

1,836	Allen Rossum
1,707	Allen Rossum(2004)
1.491	Darrick Vaughn

Most Combined Returns, Career

267	Fric Weems	(2006 - 16)
404	Allen Rossum	(2002-06)

- 240 Deion Sanders..... (1989-93)

Most Combined Returns, Season

101	Allen Rossum (2003)
95	Allen Rosum

COMBINED NET YARDS

(Rushing, Receiving, KO & Punt Returns)

Most Combined Yards, Career

```
10,882 Roddy White ..... (2005-15)
```

Most Combined Yards, Season

Most Combined Yards, Game

300 Julio Jones (0/300) vs. Car, (10/2/16)

- 296 Eric Metcalf . . . (0/97/176/23) vs. Phi., (9/22/96)
- 270 Jerious Norwood (56/22/192/0)vs. Stl.,(12/28/08)

PUNTING

Highest Punting Average, Career (Min. 100)

45.9	Matt Bosher	. (2011-16)
42.6	Rick Donnelly	(1985-88)

42.0 Michael Koenen (2005-10)

Highest Punting Average, Season (Min. 35)

47.5	Matt Bosher	(2012)
47.2	Matt Bosher	(2015)
46.8	Matt Bosher	(2016)

Highest Punting Average, Game (Min. 4)

66.6	Scott Fulhagevs. S.F., (10/14/90)	
52.1	Rick Donnellyat Phi., (11/10/85)	

50.0 Matt Bosher.....at Min., (9/28/14)

Highest Net Punting Average, Season

41.6	Matt Bosher (2016)
41.1	Matt Bosher
40.8	Matt Bosher (2014)

Most Punts, Career

- 873 John James. (1972-81)
- 469 Dan Stryzinski..... (1995-2000)

Most Punts, Season

	-	
109	John James	(1978)
102	John James	12707

- 105 John James.....(1977)
- 101 John James.....(1976)

Most Punts, Game

- 12 John James..... vs. Was., (12/10/78)
- 11 Rick Donnelly at Phi., (10/30/88)

Most Punts Inside 20, Season

Longest Punt

- 75 Harold Alexander... at Chi., (10/3/93)
- 75 John James.....vs. Oak., (11/30/75)
- 72 John James.....vs. N.O., (9/16/73)

Most Fair Catches Forced, Season

- 45 Dan Stryzinski.....(1997)
- 34 Dan Stryzinski.....(1999)
- 33 Chris Mohr..... (2003)

INTERCEPTIONS

Most Passes Intercepted, Career

- 31 Ray Brown(1971-77)
- 30 Ray Buchanan(1997-2003)
- 30 Scott Case (1984-94)

Most Passes Intercepted, Season

- 10 Scott Case(1988)
- 8 Ray Brown(1974)

Most Passes Intercepted, Game

2 33 Times Last time by, Robert Alford. . . vs. Car., (10/2/16)

Most Consecutive Games Pass Int.

- 4 D.J. Johnson (Weeks 2-5, 1994 Season)
- 4 Ken Reaves.... (3 games-1970, 1-1971)

Most Interception Return Yards, Career

- 658
 Rolland Lawrence
 (1973-80)

 574
 Ray Brown
 (1971-77)

 520
 Deion Sanders
 (1989-93)

 442
 Ray Buchanan
 (1997-03)
- 439 Ken Reaves..... (1966-73)

Most Interception Return Yards, Season

- 221
 Tom Pridemore
 (1981)

 177
 DeAngelo Hall
 (2005)
- 164 Ray Brown(1974)

Most Interception Return Yards, Game

101 Tom Pridemorevs. S.F. (1 INT), (9/20/81)

Most Interceptions For TD's, Career

3 Kevin Mathis (2002-04) Deion Sanders...... (1989-93)

Most Interceptions For TD's, Season

Most Interceptions For TD's, Game

2 Kenny Johnson . . . vs. G.B. (26 and 31), (11/27/83)

FUMBLE RECOVERIES

Most Recoveries, Career

- 14 Greg Brezina (12 yds) (1968-79)
- 13 Tom Pridemore (50 yds).... (1978-85)
- 13 Rolland Lawrence (20 yds). . (1973-80)
- 13 Tommy Nobis (6 yds) (1966-76)

Most Recoveries, Season

5 Four Times Last by Jeff Yeates (O yards) (1979)

Most Recoveries, Game

Seven Times,
 Last by Jonathan Babineaux...vs. Mia.,
 (9/13/09)

Most Yards, Fumble Recoveries, Career

- 155 Jessie Tuggle (10 recoveries) (1987-97)
- 113 Bob Glazebrook (4) (1978-83)
- 111 Joel Williams (8) (1979-89)

Most Yards, Fumble Recoveries, Season

- 91 Bob Glazebrook (2)(1982)
- 86 DeAngelo Hall (2) (2005)
- 75 Oliver Barnett (1) (1991)

Most TD's, Fumble Recoveries, Career

5 Jessie Tuggle (10 recoveries) (1987-98)

Most TD's, Fumble Recoveries, Season

2 Kenny Johnson (1981)

Most TD's Fumble Recoveries, Game

1 53 Times Last by Thomas DeCoudvs. TB., 30 yds, (10/20/13)

Safeties, Career

2 Three Times Last by Brian Jordan. (1989-91)

SACKS

Most Sacks, Career

94.5 (757 yds) Claude Humphrey (1968-78)
68.5 (463 yds) John Abraham ... (2006-12)
58.5 (321.5 yds) Chuck Smith (1992-99)

Most Sacks, Season

16.5	John Abraham(2008)
16.0	Joel Williams (1980)
15.5	Vic Beasley Jr(2016)

Most Sacks, Game

- 5.0 Chuck Smithat N.O., (10/12/97)
- 5.0 Claude Humphrey(Twice)
- 4.0 Claude Humphrey .at N.O., (12/19/71)

Most Sack Yards, Career

- 757.0 Claude Humphrey (1968-78)
- 463.0 John Abraham..... (2006-12)
- 395.0 John Zook..... (1969-75)

Most Sack Yards, Season

2017 ATLANTA FALCONS | RECORDS

CAREER SERVICE & STREAKS

SERVICE

Most Seasons Played

18	Jeff Van Note (1969-86)
17	Mike Kenn (1978-94)
14	Todd McClure (1999-12)
14	Jessie Tuggle (1987-00)
12	Bob Whitfield (1992-03)
12	Bobby Butler(1981-92)
12	Jonathan Babineaux (2005-16)
12 11	
	Jonathan Babineaux (2005-16)
11	Jonathan Babineaux
11 11	Jonathan Babineaux (2005-16) Keith Brooking (1998-08) Scott Case (1984-94)

Most Games Played

251	Mike Kenn (1978-94)
246	Jeff Van Note (1969-86)
209	Jessie Tuggle (1987-00)
197	Todd McClure (1999-12)
185	Jonathan Babineaux (2005-16)
178	Bob Whitfield (1992-03)
169	Bobby Butler(1981-92)
162	Scott Case (1984-94)
161	Keith Brooking(1998-08)
155	Jim Mitchell
155	Roddy White
151	Greg Brezina (1968-79)

Most Games Started

251 Mike Kenn

- 225 Jeff Van Note
- 197 Todd McClure
- **189** Jessie Tuggle
- 167 Bob Whitfield
- 145 Keith Brooking
- 133 Jonathan Babineaux
- 133 Tommy Nobis
- 133 Roddy White
- 127 Claude Humphrey

Most Consecutive Games Played

- **144** Todd McClure(2001-10)
- **130** Keith Brooking...... (2001-Week 16-08)
- **129** Bob Whitfield (1992-Week 11, '00)

Most Consecutive Games Started

144	Todd McClure	(2001-10)
128	Keith Brooking	(2000-08)
123	Bob Whitfield (Wk 1,	'93-Wk 11, '00)
112	Jeff Van Note	(1970-84)
100	Steve Bartkowski (Wk 8, '	77-Wk 10, '84)

Most Pro Bowl Appearances

6 Claude Humphrey.... (1970, 71, 72, 73, 74, 77) 6 Jeff Van Note.... (1974, 75, 79, 80, 81, 82) 5 Jessie Tuggle (1992, 94, 95, 97, 98) 5 Tommy Nobis (1966, 67, 68, 70, 72) 5 George Kunz(1969, 71, 72, 73, 74) 5 Mike Kenn (1980, 81, 82, 83, 84) 5 Keith Brooking..... (2001, 02, 03, 04, 05) 4 Alge Crumpler...... (2003, 04, 05, 06) 4 4 Elbert Shelley..... (1992, 93, 94, 95) Matt Ryan (2010, 12, 14, 16) 4

Most Consecutive Pro Bowl Appearances

5	Keith Brooking(2001-05)
5	Claude Humphrey (1970-74)
5	Mike Kenn (1980-84)
4	Roddy White
4	Tony Gonzalez
4	Alge Crumpler
4	Elbert Shelley (1992-95)
4	Andre Rison (1990-93)
4	William Andrews (1980-83)
4	Jeff Van Note (1979-82)
4	George Kunz

SCORING

Most Consecutive Games, Scoring

- 124 Morten Andersen....(1995 Week 1-2000, 2006 Week 2-2006, Week 17, 2007 Week 2-2007 Week 17)
- 95 Matt Bryant(2009-WK 13, 2015)

Most Consecutive Games Scoring TD

7	Michael Turner (all rushing) (2009)
7	T.J. Duckett, (all rushing) (2003)
6	Terance Mathis, (all receiving) (1998)
5	Devonta Freeman (9 rush, 1 rec) (2015)
5	Eric Metcalf, (4 receiving, 1 return)1995)
5	Michael Turner (all rushing)(2012)
4	Roddy White, (all receiving) (2011)
4	Roddy White, (all receiving) (2009)
4	Michael Turner (all rushing) (2008)
4	T.J. Duckett, (all rushing) (2005)
4	Bert Emanuel, (all receiving) (1997)
4	Andre Rison, (all receiving)(1993)
4	Gerald Riggs, (all rushing)(1986)
4	Jim Mitchell, (3 receiv., 1 fumble) (1975)
4	Dave Hampton, (3 rush, 1 receiv.)(1975)
Most	Consecutive Comes With TD Pass

Most Consecutive Games With TD Pass

27	Chris Chandler	(Wk 3, '97-Wk 3, '99)
20	Matt Ryan	(Wk. 13, '13-Wk. 16, '14)

- 18 Matt Ryan.....(Wk. 16 '15-)
- 15 Matt Ryan.....(2011)
- 15 Matt Ryan..... (2010

CAREER SERVICE & STREAKS

Most Consecutive Games With TD Catch

4	Roddy White	(2011)
4	Roddy White	(2009)
4	Bert Emanuel	(1997)

4	Andre	Rison.	 	 	 . (1991)

KICKING

Most Consecutive PAT's

222	Matt Bryant	(2009-14)

153	Morten Anderson (1998 WK 4-2000,
(200	6-07)
139	Norm Johnson

Most Consecutive Games FG Made

14	Jay Feely	1)
13	Jay Feely	2)
11	Matt Bryant (201	1)
11	Norm Johnson(1993	3)

Most Consecutive Field Goals

27	Matt Bryant	(2010-11)
26	Norm Johnson	(1992-93)
18	Todd Peterson	(2005)
18	Morten Andersen	(1995)

RUSHING

Most Consecutive 100-Yard Games

6	Jamal Anderson	.(1998)
4	Gerald Riggs	.(1985)
3	Devonta Freeman	.(2015)
3	Michael Turner	(2009)
3	Gerald Riggs	.(1986)
3	William Andrews	.(1983)

Most Consecutive 1,000-yard Seasons

3	Warrick Dunn	(2004-06)
3	Jamal Anderson	(1996-98)

0		(1
3	Gerald Riggs	(1984-86)

RECEIVING

Most Consecutive Games With Reception

127	Roddy White	(Wk 14 2006-present)
103	Alfred Jenkins	(1975-1983)
80	Tony Gonzalez	(2009-13)

Most Consecutive 100-Yard Games

-Nov. 27 10-124, Dec. 4 7-128) 4 Andre Rison.....(1990)

PASSING

Most Consecutive Passes Without INT

197	Steve Bartkowski	(1982-83)
185	Matt Ryan	(2010)
185	Chris Miller	(1989)

Most Consecutive Games With TD Pass

22	Matt Ryan	. (2010-2012)
22	Chris Chandler	(1997-99)
20	Matt Ryan	. (2013-2014)
18	Matt Ryan	(2015-)
14	Chris Miller	(1991-92)
14	Steve Bartkowski	(1980-81)

INTERCEPTIONS

Most Consecutive Games Pass INT

6 Matt Ryan..... (Weeks 5-10, 2009)

ALL-TIME LISTS

ALL-TIME FUMBLE RETURNS FOR TOUCHDOWN

Date Plav (10/19/69) Jim Weatherford for 74 yards at S.F. Claude Humphrey for 24 yards vs. (12/21/69) Min. (10/25/70) Randy Marshall rec. in end zone vs. N.O. (12/6/70) John Mallory for 17 yards at S.F. John Mallory for 54 yards vs. LA (10/17/71) Rams *(10/28/71) Jim Mitchell for 55 yards at Min. Tom Hayes for 60 yards vs. Oak. (12/5/71) (9/17/72) John Zook for 26 yards at Chi. (10/5/75) Jim Mitchell for 50 yards vs. N.O. (11/13/77) Ralph Ortega for 14 yards vs. Det. (10/29/79) Rick Byas for 40 yards vs. Sea. Buddy Curry for 30 yards vs. Det. (10/5/80) Joel Williams for 42 yards vs. Det. (10/5/80) (12/14/80) Al Richardson rec. in end zone vs. S.F. (10/6/81) Kenny Johnson for 35 yards vs. N.O. (10/13/81) Joel Williams for 57 yards at G.B. (10/5/81) Kenny Johnson for 20 yards at Phi. (11/29/81) Alfred Jackson rec. in end zone at Hou. (9/12/82) Bob Glazebrook for 91 yards at NYG **(1/9/83) Doug Rogers rec. in end zone at Min. (10/30/83) John Rade for 16 yards vs. N.E. (11/20/83) Blane Gaison for 64 yards vs. S.F. (10/20/85) Mike Gann for 42 yards vs. N.O. (10/21/86) Mike Pitts for 22 yards at Dal. (10/26/86) James Britt for 65 yards at LA Rams Robert Moore for 20 yards at Dal. (12/6/87) (10/30/88) Mike Gann for 36 yards at Phi. (12/11/88) Jessie Tuggle for two yards at LA Rams (10/17/89) Bobby Butler for 29 yards vs. Dal. (10/9/90) Jessie Tuggle for 65 yards vs. Hou. (10/22/91) Jessie Tuggle for 18 yards vs. LA Raiders (9/29/91) Ken Tippins for 23 yards vs. N.O. (11/17/91) Oliver Barnett for 75 yards vs. T.B. (12/1/91) Joe Fishback for 16 yards vs. G.B. (12/3/92) Jessie Tuggle for 69 yards vs. N.O. (9/27/93) Vinnie Clark for 46 yards vs. Pitt. (11/13/94) Eric Jack for 27 yards at N.O. (10/4/97) William White for 18 yards vs. Car. Antonio Edwards for two yards at (10/11/97) NYG (11/8/98) Chuck Smith for 71 yards at N.E. (11/15/98) Jessie Tuggle for one yard vs. S.F. (11/3/02) Patrick Kerney for four yards vs. Bal.

(10/26/04) (10/16/05) (10/24/05) NYJ	Brady Smith for zero yards vs. Stl. DeAngelo Hall for 66 yards at N.O. Chauncey Davis for 24 yards vs.
(10/7/07)	DeAngelo Hall for 56 yards at Ten.
^(12/21/08) Min.	Justin Blalock rec. in end zone at
(11/2/09)	Kroy Biermann for four yards at
N.O.	
(12/27/09)	Lawrence Sidbury for 11 yards vs.
Buf.	
(12/19/10)	Jonathan Babineaux in endzone at
Sea.	
(12/15/11)	Corey Peters for 13 yards vs. Jax
(11/18/12)	Jonathan Babineaux for 15 yards vs.
Az.	
(10/20/13)	Thomas Decoud for 30 yards vs. TB
(12/21/14)	Osi Umenyiora for 86 yards at N.O.
(10/4/15)	Desmond Trufant for 24 yards vs.
Hou	
(10/4/15)	Nate Stupar for 84 yards vs. Hou
(10/23/16)	Adrian Clayborn for 5 yards vs. S.D.
(12/11/16)	Vic Beasley Jr. 21 yards vs. L.A.

*Ball was fumbled by teammate and picked up and run back for a touchdown.

**1982 Playoffs

[^]Ball was fumbled by teammate in end zone and recovered for a touchdown.

ALL-TIME INTERCEPTIONS FOR A TOUCHDOWN

Date	Play
(12/4/66)	Bobby Riggle for 62 yards at Min.
(10/17/67)	Lee Calland for 77 yards at Bal.
(10/29/67)	Tommy Nobis for 41 yards vs. Min.
(10/20/68)	Ken Reaves for 90 yards at LA
Rams	
(12/15/68)	Jimmy Burson for 73 yards vs. S.F.
(10/31/71)	Don Hansen for 40 yards at Cle.
(10/1/72)	Tommy Nobis for 29 yards vs. LA
Rams	
(9/16/73)	Tom Hayes for 65 yards at N.O.
(12/9/73)	Tom Hayes for 38 yards vs. Stl.
(10/6/74)	Ray Brown for 59 yards at NYG
(11/23/75)	Ray Brown for 41 yards vs. Den.
(11/30/75)	Rolland Lawrence for 87 yards at
Oak.	
(11/13/77)	Robert Pennywell for 20 yards vs.
Det.	
(11/20/77)	Rick Byas for 72 yards at N.O.
(9/2/79)	James Mayberry for six yards at
N.O.	

ALL-TIME LISTS

(12/16/79) Robert Pennywell for 39 yards vs. S.F. (9/13/81) Fulton Kuykendall for 20 yards at G.B. (9/20/81) Tom Pridemore for 101 yards vs. S.F. Buddy Curry for 35 yards vs. Min. (11/23/81) *(1/9/83) Bob Glazebrook for 35 yards vs. Min. (11/27/83) Kenny Johnson (2) for 26 & 31 yds vs G.B. (9/23/84) Jeff Jackson for 35 yards vs. Hou. (9/22/85) John Rade for 38 yards vs. Den. (9/21/86) Bobby Butler for 33 yards at Dal. Joel Williams for 14 yards vs. Chi. (11/16/86) Robert Moore for 47 yards at S.F. (9/18/88) Deion Sanders for 82 yards vs. Hou. (9/9/90) (12/23/90) Scott Case for 36 yards vs. LA Rams (12/30/90) Deion Sanders for 61 yards vs. Dal. Deion Sanders for 55 yards vs. Sea. (12/15/91) (9/11/94) Darnell Walker for 44 yards vs. L.A. (11/5/95) Alton Montgomery for 71 yards vs. Det. (11/26/95) Jessie Tuggle for 27 yards at Arz. (10/18/98) Eugene Robinson for 25 yards vs. N.O. (12/27/98) Ronnie Bradford for 11 yards vs. Mia. (12/5/99) Ray Buchanan 52 yards vs. N.O. (9/3/00) Ashley Ambrose for 36 yards vs. S.F. (10/1/00) Tim Dwight for 70 yards at Phi. (11/24/02) Keion Carpenter for 41 yards at Car. Tod McBride for 15 yards at N.O. (11/16/03) (12/7/03) Kevin Mathis for 32 yards in OT vs. Car. (12/20/03) Juran Bolden for 41 yards at T.B. (10/3/04) Kevin Mathis for 35 yards at Car. (10/31/04) Kevin Mathis for 66 yards at Den. (12/12/04) Rod Coleman for 39 yards vs. Oak. (1/2/05) DeAngelo Hall for 48 yards at Sea. (9/21/08) Chris Houston 10 yards at K.C. (11/9/08) Chevis Jackson 95 yards vs. N.O. (11/8/09) Tye Hill 62 yards vs. Was. (10/10/10) Kroy Biermann 31 yards at Cle. (12/27/10) Chauncey Davis 26 yards vs. N.O. Kroy Beirmann 50 yards at Chi. (09/11/11) (01/01/12) Curtis Lofton 26 yards vs. T.B. Asante Samuel 79 yards vs. OAK (10/14/12) (9/15/13) Osi Umenyiora for 68 yards vs. STL (12/8/13) Sean Weatherspoon for 71 yards at GB (9/18/14) Kemal Ishmael for 23 yards vs T.B. (10/11/15) Robert Alford for 59 yards vs Was. (9/26/16) Deion Jones for 90 yards vs. N.O. (10/2/16)Robert Alford for 30 yards vs. Car (12/11/16) Deion Jones for 33 yards at L.A. *1982 NFC Playoffs.....

ALL-TIME 2-POINT CONVERSIONS

(10/2/94) (10/27/94) (12/18/94) (10/1/95) (11/5/95) (9/17/99) (9/22/96) (11/29/98) (10/15/00) (10/14/01) (9/18/05) (10/9/05) (11/13/05) (11/13/05) (11/16) (12/7/08) (10/24/10) (11/17/13) (11/9/14) (9/27/15)	Date Play Terance Mathis at LA Rams Terance Mathis vs. Phi. Andre Rison at G.B. Terance Mathis vs. N.E. Terance Mathis vs. Det. Terance Mathis vs. Det. Terance Mathis vs. Phi. Jamal Anderson at Stl. Jamal Anderson at Stl. Jamal Anderson at Stl. Shawn Jefferson vs. S.F. Alge Crumpler at Sea. Brian Finneran vs. G.B. Brian Finneran vs. G.B. Brian Finneran vs. Car Michael Jenkins at N.O. Roddy White vs. Cin. Tony Gonzalez at TB Harry Douglas at TB Levine Toilolo at Dal. Mohamed Sanu vs. T B
(11/9/14) (9/27/15) (9/11/16)	Harry Douglas at TB

ALL-TIME BLOCKED PUNT FOR TOUCHDOWN

	Date Play
(12/7/69)	Ron Acks rec. in the end zone vs.
N.O.	
(10/3/71)	Tom Hayes for 20 yards at Det.
(10/10/71)	Tom Hayes for 25 yards vs. Stl.
(9/3/78)	Tom Moriarty rec. in end zone vs.
Hou.	
(10/21/79)	Rolland Lawrence for 41 yards at
S.F.	
(10/5/80)	Frank Reed for 16 yards vs. Det.
(10/14/90)	Bobby Butler for 62 yards vs. S.F.
(1/4/03)	Artie Ulmer for 1 yd at G.B. in NFC
W.C.	

ALL-TIME BLOCKED FIELD GOAL FOR T.D.

	Date Play
(10/12/95)	Kevin Ross for 83 yards at Stl.
(10/16/05)	Demorrio Williams for 59 yards at
N.O.	

ALL-TIME KICKOFF RETURN FOR TOUCHDOWN

	Date Play
(9/17/67)	Ron Smith for 99 yards at Bal.
(11/16/69)	Mal Snider for 48 yards vs. Chi.
(12/17/78)	Dennis Pearson for 100 yards at Stl.
(10/20/85)	Cliff Austin for 94 yards vs. N.O.
(12/20/87)	Sylvester Stamps for 97 yards vs.
S.F.	

ALL-TIME LISTS

(12/30/90) Keith Jones for 76 yards vs. Dal. (10/13/91) Deion Sanders for 100 yards vs. S.F. (10/13/92) Deion Sanders for 99 yards at Was. (11/21/92) Deion Sanders for 73 yards at Buf. (9/27/93) Tony Smith for 97 yards vs. Pitt. (11/30/97) Byron Hanspard for 93 yards at Sea. (12/7/97) Byron Hanspard for 99 yards at S.D. (10/4/98) Tim Dwight for 93 yards vs. Car. (9/10/00) Darrick Vaughn for 100 yards at Den. (10/15/00) Darrick Vaughn for 96 yards at Stl. (12/17/00) Darrick Vaughn for 88 yards at N.O. Darrick Vaughn for 96 yards at Stl. (1/6/02) (12/15/02) . Allen Rossum for 91 yards vs. Sea. (12/5/10) Eric Weems for 102 yards at T.B. *(1/15/11) Eric Weems for 102 yards vs. G.B. * 2010 Divisional Round Playoff Game

ALL-TIME PUNT RETURN FOR TOUCHDOWN

(10/25/70)	Date Play Tom McCauley for 77 yards vs. N.O. (12/20/70) John Mallory for 75
yards vs. Mir	1.
(9/29/74)	Gerald Tinker for 72 yards vs. N.O.
(10/23/83)	Billy Johnson for 71 yards at NYJ
(9/10/89)	Deion Sanders for 68 yds. vs. LA
Rams	
(10/28/90)	Deion Sanders for 79 yards vs. Cin.
(10/12/95)	Eric Metcalf for 66 yards at Stl.
(12/12/99)	Winslow Oliver for 58 yards at S.F
(1/3/00)	Tim Dwight for 70 yards vs. S.F.
(10/1/00)	Tim Dwight for 70 yards at Phi.
(11/23/03)	Allen Rossum for 59 yards vs. Tenn.
(10/24/04)	Allen Rossum for 75 yards at K.C.
(11/23/08)	Harry Douglas for 61 yards vs. Car.
(1/2/11)	Eric Weems for 55 yards vs. Car.
(9/18/14)	Devin Hester for 62 yards vs T.B.

RUSHING YARDAGE

USH	ING YARDAGE
220	Michael Turner vs. Det., (22 att) (9/7/08)
208	Michael Turner vs. Stl., (25 att). (12/28/08)
202	Gerald Riggs vs. N.O., (35 att) (9/2/84)
197	Gerald Riggs vs. K.C., (26 att) (12/8/85)
192	Erric Pegram vs. S.F., (27 att) (9/19/93)
188	Jamal Anderson at Stl., (31 att) (11/29/98)
180	Erric Pegram at Cin., (37 att)(12/26/93)
178	Warrick Dunn at NYG., (25 att) (11/9/03)
173	Michael Vick at Min., (10 att) (12/1/02)
	Michael Turner vs. T.B., (17 att)(1/1/12)
172	
172	Jamal Anderson vs. Stl., (22 att)(11/1/98)
172	Gerald Riggs vs. Mia., (33 att) (11/30/88)
167	William Andrews vs. N.O., (30 att) (9/2/79)
166	Michael Turner vs. Was., (18 att) . (11/8/09)
166	Michael Vick vs. N.O., (12 att)(11/26/06)
162	Warrick Dunn at N.O., (23 att) (11/16/03)
162	Jamal Anderson vs. Stl., (20 att) (11/2/97)
162	Steve Broussard vs. Was., (26 att) (12/19/93)
161	William Andrews vs. Mia., (21 att) .(12/10/83)
161	Dave Hampton vs. L.A., (29 att) . (10/1/72)
158	Gerald Riggs vs. N.O., (39 att)(12/22/85)
158	William Andrews vs. Buf, (28 att) (12/17/83)
155	Warrick Dunn vs. NYJ, (24 att) (10/24/05)
155	Mike Rozier vs. Dal., (21 att) (12/30/90)
153	D. Freeman vs. Was., (27 att) . (12/30/90)
152	D. Freeman at N.O., (14 att)(9/26/16)
152	Michael Turner vs. T.B., (32 att) . (12/14/08)
152	Jamal Anderson at Arz., (33 att). (12/21/97)
151	Michael Turner at N.O., (20 att) (11/2/09)
150	William Andrews vs. Phi., (25 att) (10/2/83)
150	William Andrews vs. Det., (32 att)(9/18/83)
148	Maurice Smith vs. Dal., (27 att) (11/11/01)
148	Jamal Anderson at N.O., (27 att) (12/13/98)
147	Jason Snelling at T.B., (25 att)(1/3/10)
147	Jamal Anderson at Det., (30 att)(12/20/98)
146	Warrick Dunn vs. NYG, (14 att) . (10/15/06)
145	Lynn Cain vs. LA Rams (35 att) (10/7/84)
142	Warrick Dunn at N.O., (23 att) (10/27/02)
141	D. Freeman at Dal, (30 att) (9/27/15)
141	Michael Vick vs. Car., (14 att) (12/7/03)
141	Gerald Riggs vs. LA Rams, (35 att)(10/12/86)
140	Michael Turner at Cle., (19 att)(10/10/10)
139	D. Freeman vs. S.F., (20 att) (12/18/16)
139	Michael Turner at Car., (27 att)(10/16/11)
139	Michael Turner at Oak. (30 att) (11/2/08)
139	Gerald Riggs vs. Sea., (23 att) (10/13/85)
136	Gerald Riggs vs. S.F., (28 att) (9/30/84)
136	Gerald Riggs vs. J.F., (20 att) (9/30/84) Gerald Riggs vs. Ind., (30 att) (12/7/86)
135 124	Dave Hampton vs. Stl., $(23 \text{ att}) \dots (9/21/75)$
134	Warrick Dunn vs. T.B., (21 att) (9/17/06)
134	Warrick Dunn vs. Car., (28 att)(12/18/04)
134	Gerald Riggs vs. Was., (27 att) (11/5/84)
133	Gerald Riggs vs. S.F., (30 att)(12/2/84)
132	Warrick Dunn at Car., (29 att)(9/10/06)

132 Warrick Dunn at Sea., (25 att) (1/2/04) 132 Warrick Dunn vs. Det., (30 att).(12/22/02) Jamal Anderson vs. N.O., (25 att) (10/18/98) 132 131 Michael Turner at Stl., (28 att) ... (11/21/10) 131 Gerald Riggs vs. Det., (31 att)..... (9/8/85) 131 William Andrews vs. S.D., (21 att) (12/2/79) 129 Jason Snelling vs. Arz., (24 att)... (9/19/10) 129 Warrick Dunn at Pitt., (20 att) . . (11/10/02) Gerald Riggs vs. Phi., (27 att).... (11/10/85) 129 129 William Andrews vs. G.B., (20 att). . (11/27/83) 129 Haskel Stanback vs. N.O., (22 att)... (12/18/77) 129 Gerald Riggs vs. T.B., (27 att).... (9/28/86) 128 Erric Pegram at LA Rams, (27 att)(11/14/93) 127 Michael Vick vs. T.B., (14 att)..... (9/17/06) 127 Gerald Riggs vs. Was., (22 att) ... (11/3/85) 127 Gerald Riggs vs. Dal., (24 att) ... (10/27/85) 127 Jim Butler vs. S.F., (17 att)(10/4/70) 126 Warrick Dunn vs. Min., (18 att). (10/02/05) 126 William Andrews vs. S.F., (28 att) (9/25/83) 125 William Andrews vs. N.E., (25 att). (10/30/83) 125 John Settle vs. Den., (25 att) (10/16/88) William Andrews vs. N.E., (19 att) (9/14/80) 124 123 Jamal Anderson at S.F., (13 att)...(9/27/98) 123 Erric Pegram at N.O., (34 att) (10/24/93) 123 Gerald Riggs vs. LA Rams, (41 att) ... (11/17/85) 123 Lynn Cain vs. Min., (24 att).....(9/7/80) 123 Woody Thompson vs. N.O., (24 att) (11/20/77) 122 Jamal Anderson vs. Ind., (30 att) (12/6/98) Michael Turner at Det., (27 att) .. (10/23/11) 122 121 Michael Turner vs. Cin., (23 att) (10/24/10) 121 Michael Turner at G.B. (26 att) (10/5/08) 121 William Andrews vs. Phi., (24 att) (9/10/79) 120 Michael Turner at S.D., (31 att)..(11/30/08) 120 Craig Heyward vs. NYJ, (19 att)...(9/24/95) 120 Gerald Riggs vs. Was., (23 att) . . (9/20/87) 120 Gerald Riggs vs. Hou., (25 att)....(9/23/84) Jamal Anderson at Det., (25 att) (11/12/00) 119 William Andrews vs. Rams, (21 att). (11/21/82) 119 119 William Andrews vs. Rams, (21 att). .(10/11/81) Gerald Riggs vs. Dal., (30 att) (12/6/87) 119 117 Michael Turner vs. Car., (24 att). (11/23/08) 117 Warrick Dunn vs. Arz., (20 att). . (9/26/04) 117 Jamal Anderson vs. Car., (31 att).....(10/4/98) 117 Craig Heyward vs. Stl., (20 att)...(11/19/95) 117 Junior Coffey vs. Cle., (17 att) . . (10/30/66) 116 D. Freeman at Ten., (25 att)(10/25/15) 115 Michael Vick at Den., (12 att) ... (10/31/04) 115 William Andrews vs. Stl., (20 att) (11/9/80) 115 William Andrews vs. Rams, (23 att) (12/14/81) 115 Gerald Riggs vs. S.F., (19 att).....(9/18/88) 115 John Settle vs. Sea., (21 att)(10/2/88) 115 Mike Rozier vs. T.B., (23 att).....(12/2/90) 114 Michael Turner vs. Phi., (21 att)....(9/18/11) 114 Michael Turner at N.O., (30 att)..(9/26/10) Jim Butler vs. N.O., (20 att) (10/24/71) 114

113 Gerald Riggs vs. Hou., (21 att) ... (10/25/87) 112 Michael Turner at Car., (28 att) . (12/12/10) 112 Gerald Riggs vs. Cin., (23 att).....(11/15/87) 112 Haskel Stanback vs. T.B., (23 att) (9/24/78) 111 Michael Turner at Car., (9 att)... (11/15/09) 111 William Andrews vs. Rams, (20 att) .. (10/26/80) 111 William Andrews vs. Was., (24 att)(11/30/80) 111 Gerald Riggs vs. Stl., (29 att)(9/14/86) 110 Michael Turner vs. G.B., (23 att). (11/28/10) 110 Jamal Anderson vs. NYG, (29 att) . . (10/11/98) 110 Gerald Riggs vs. Chi., (30 att) ... (11/24/85) 109 Michael Vick vs. Stl., (12 att) (9/19/04) 109 Jamal Anderson vs. Car., (22 att). (11/3/96) 109 Gerald Riggs vs. Dal., (25 att) (9/21/86) 108 Jamal Anderson at Car., (14 att)... (9/1/96) 108 William Andrews vs. S.F., (24 att)..(12/19/82) 108 Gerald Riggs vs. Stl., (29 att)(9/14/86) 107 Michael Turner vs. T.B., (24 att) ... (11/7/10) 107 Jerious Norwood at Was., (9 att) (12/3/06) 107 Jamal Anderson vs. K.C., (28 att).. (12/24/00) 107 Sonny Collins vs. S.F., (31 att).....(11/14/76) 106 Jerious Norwood vs. Arz., (6 att) . (10/1/06) 106 Dave Hampton vs. Den., (26 att) (11/23/75) 105 Michael Turner vs. Car., (28 att). (9/20/09) 105 William Andrews vs. S.F., (18 att) (12/4/80) 104 Michael Turner vs. K.C., (23 att)..(9/21/08) 104 Jamal Anderson at N.E., (32 att). . (11/8/98) 104 Michael Vick at NYG, (15 att) ... (11/21/04) 104 Bubba Bean vs. Rams, (17 att) (11/19/79) Cliff Austin vs. N.O., (27 att) (9/7/86) 104 104 Steve Broussard vs. S.F., (10 att). (10/13/91) 104 Dave Hampton vs. N.O., (19 att).. (9/16/73) Michael Turner vs. Car., (13 att) ... (9/30/12) 103 103 Warrick Dunn vs. Oak., (25 att) . (12/12/04) 103 Jamal Anderson vs. Mia., (18 att)(12/27/98) 103 Jamal Anderson at Det., (16 att). . (10/6/96) 103 Art Malone vs. Rams, (18 att) (10/1/72) 102 Michael Turner vs. Dal, (20 att) ... (11/4/12) 102 Byron Hanspard vs Arz., (26 att) (12/26/99) Craig Heyward at N.O., (25 att) . . (9/17/95) 102 102 Lynn Cain vs. Det., (21 att)(10/5/80) 102 John Settle vs. N.O., (10 att) (9/11/88) 102 Mike Rozier vs. Rams, (21 att)...(12/23/90) 101 Michael Vick vs. Arz., (11 att)..... (10/1/06) 101 Warrick Dunn vs. Sea., (20 att). . (12/15/02) 101 William Andrews vs. Phi., (18 att) (12/7/80) 101 William Andrews vs. Hou., (25 att). (11/19/81) 101 Dave Hampton vs. N.O., (25 att) . (10/5/75) 101 Steve Broussard vs. S.D., (20 att). (9/15/91) 101 Steven Jackson vs. Ari., (18 att)...(9/30/14) 100 D. Freeman at N.O., (13 att) (10/15/15) 100 Michael Turner vs. Ten., (21 att) . . (11/20/11) 100 Michael Turner at Chi., (10 att).... (9/11/11) 100 Warrick Dunn at N.O., (22 att) . . (10/16/05) 100 T. J. Duckett at Car., (14 att) (9/28/030 100 Jamal Anderson vs. S.F., (31 att). (11/15/98) 100 Sonny Collins vs. Sea., (17 att).....(11/7/76)

- 100 William Andrews vs. S.F., (21 att) (9/28/80)
- 100 Warrick Dunn vs. S.F., (27 att).....(11/4/07)

RECEIVING YARDAGE

300 259	Julio Jones vs. Car (12 rec) (10/02/16) Julio Jones et C.P. (11 rec) $(12/9/14)$
	Julio Jones at G.B., (11 rec)(12/8/14)
210	Roddy White at S.F., (8 rec) (10/11/09)
201	Roddy White vs. Cin., (11 rec)(10/24/10)
198	Terance Mathis at N.O., (6 rec) (12/13/98)
193	Andre Rison at Det., (14 rec) (9/4/94)
193	Alfred Jackson vs. S.F., (11 rec)(12/2/84)
190	Michael Haynes vs. Was., (6 rec) (12/17/89)
190	Ken Burrow vs. Det., (6 rec) (10/3/71)
190	Ken Burrow vs. N.O., (8 rec)(12/19/71)
189	Julio Jones vs Ari., (10 rec)(11/30/14)
187	Michael Haynes vs. N.O., (6 rec) .(11/24/91)
184	Terance Mathis vs. Rams,(10 rec)(11/19/95)
182	Julio Jones vs. STL (11 rec) (9/15/13)
182	Quentin McCord vs. Det., (7 rec)(12/22/02)
182	Michael Haynes vs. N.O., (7 rec) . (9/12/93)
179	Alfred Jenkins vs. N.O., (5 rec) (11/1/81)
178	Julio Jones vs. Car, (9 rec) (12/27/15)
177	Andre Rison vs. Chi., (10 rec)(9/27/92)
174	Julio Jones vs. S.D., (9 rec) (20/23/16)
173	Bert Emanuel vs. Rams, (9 rec) (12/15/96)
172	Andre Rison vs. S.F., (9 rec)(10/14/90)
169	Roddy White vs. Car., (8 rec)(9/30/12)
169	Stacey Bailey vs. Dal., (4 rec)(9/25/88)
168	Peerless Price vs. Min., (12 rec)(10/5/03)
166	Terance Mathis at Pitt., (12 rec) (10/25/99)
164	Julio Jones at Car., (12 rec) (9/27/15)
164	Roddy White at N.O., (10 rec) (12/7/08)
164	
164 163	Ken Burrow vs. S.F., (5 rec)(10/28/73)
163 162	Terance Mathis at Den., (8 rec). (11/20/94)
	Julio Jones vs. T.B., (12 rec)(11/1/15)
162	Tim Dwight vs. S.F., (7 rec)(1/3/00)
161	Andre Rison vs. Rams, (5 rec) (10/21/90)
161	Julio Jones vs T.B., (9 rec)(9/18/14)
160	Julio Jones vs. Ind., (9 rec) (11/22/15)
159	Stacey Bailey vs. Was., (9 rec) (12/4/83)
158	Stacey Bailey vs. Rams, (7 rec) (10/7/84)
155	Eric Metcalf at N.O., (11 rec) (9/17/95)
154	Andre Rison vs. N.O., (10 rec) (10/7/90)
153	Roddy White at Det., (8 rec) (12/22/12)
153	Billy Johnson vs. N.O., (11 rec) (10/20/85)
153	Wallace Francis vs. NYG, (7 rec) . (10/1/78)
152	Alfred Jenkins vs. Was., (7 rec)(9/25/77)
149	Harry Douglas vs. TB, (7 rec.) (10/20/13)
149	Tony Gonzalez vs. NE (12 rec.) (9/29/13)
148	Shawn Jefferson vs. S.F., (7 rec) (9/3/00)
148	Wallace Francis vs. S.F., (4 rec)(12/14/80)
148	Michael Haynes vs. Dal., (5 rec) (12/22/91)
147	Julio Jones at T.B. (6 rec) (11/25/12)
147	Andre Rison vs. T.B., (11 rec) (12/31/93)
147	Alfred Jenkins vs. S.F., (7 rec) (12/14/75)
147	Roddy White vs. Ten., (7 rec)(11/20/11)
146	Roddy White at Stl., (10 rec) (12/2/07)

146	Floyd Dixon vs. Phi., (8 rec)(10/5/86)
144	Alex Hawkins vs. Phi., (9 rec)(9/18/66)
143	Roddy White at Buf., (10 rec.) (12/1/13)
143	Jim Mitchell vs. LA Rams, (4 rec). (9/26/71)
141	Julio Jones vs. Phi., (9 rec)(9/14/15)
141	Roddy White at SF, (12 rec) (12/23/13)
141	Roddy White at Arz., (12 rec)(12/23/07)
140	Roddy White at T.B., (9 rec)(9/25/11)
140	Tony Martin vs. Ind., (7 rec) (12/6/98)
140	Stacey Bailey vs. Phi., (8 rec) (12/16/84)
139	Julio Jones at Sea, (7 rec)(10/16/16)
139	Roddy White vs. Buf., (8 rec) (12/27/09)
138	Roddy White vs. Bal., (3 rec) (12/27/07) Roddy White vs. Bal., (12 rec) (11/11/10)
	-
138	Wallace Francis vs. Den., (8 rec) . (9/16/79)
137	Julio Jones at S.F., (10 rec) (11/8/15)
136	Bert Emanuel vs. Arz., (4 rec) (12/24/94)
136	Billy Johnson vs. Raid., (6 rec) (12/1/85)
136	Alfred Jenkins vs. Cle., (6 rec) (9/27/81)
136	Alfred Jenkins vs. Mia., (4 rec) (9/21/80)
135	Julio Jones at Phi, (135 rec) (11/13/16)
135	Julio Jones at NYG, (13 rec) (9/20/15)
135	Roddy White vs. Jax., (10 rec) (12/15/11)
134	Harry Douglas at TB, (6 rec.) (11/17/13)
134	Alfred Jenkins vs. S.F., (7 rec)(11/8/81)
133	Harry Douglas vs. N.O., (8 rec) (11/13/11)
132	Tevin Coleman at Den., (4 rec). (10/09/16)
132	Roddy White at G.B., (8 rec)(10/5/08)
132	William Andrews vs. Stl., (8 rec) (10/18/81)
131	Harry Douglas vs Pit., (10 rec) (12/14/14)
131	Julio Jones at Ind., (3 rec)(11/6/11)
131	Shawn Jefferson at Pitt., (9 rec). (11/10/02)
131	Alfred Jenkins vs. N.O., (7 rec) (9/2/79)
130	Terance Mathis at S.F., (7 rec) (9/27/98)
129	Julio Jones vs. Dal., (5 rec) (11/4/12)
129	Warrick Dunn vs. Ten., (9 rec) (11/23/03)
129	Alfred Jenkins vs. Den., (5 rec) (9/16/79)
128	Julio Jones at N.O., (8 rec) (12/26/11)
128	Terance Mathis at S.F., (7 rec) (12/4/94)
128	George Thomas vs. Min., (7 rec) (9/8/91)
128	Andre Rison vs. S.F., (11 rec) (9/23/90)
	Roddy White at N.O., (11 rec)(12/26/11)
127	-
127	Julio Jones at Sea., (11 rec) (10/2/11)
127	Roddy White vs. Car., (7 rec)(9/23/07)
126	Shawn Collins vs. G.B., (5 rec) (10/1/89)
125	Terance Mathis at N.O., (10 rec). (9/13/94)
124	Terance Mathis vs. Phi., (10 rec). (11/27/94)
124	Andre Rison vs. G.B., (8 rec)(12/1/91)
123	Roddy White vs. Arz., (8 rec)(11/18/12)
123	Julio Jones at Phi, (5 rec) (10/28/12)
123	Tony Gonzalez at Wsh., (13 rec) (10/7/12)
123	Terance Mathis at Car., (4 rec) (9/1/96)
123	Terance Mathis vs. K.C., (13 rec) (9/18/94)
123	Andre Rison vs. Rams, (12 rec) (9/11/94)
123	Alfred Jackson vs. Det., (5 rec) (9/18/83)
122	Tony Gonzalez at N.O. (11 rec) (11/11/12)

122	Eric Metcalf at Cin., (9 rec)(11/24/96)
122	Alfred Jenkins vs. Rams, (7 rec) (11/5/72)
121	Harry Douglas at ARZ, (12 rec.). (10/27/13)
121	Bert Emanuel at T.B., (9 rec)(10/22/95)
120	Andre Rison vs. Rams, (5 rec) (11/14/93)
120	
	Wes Chesson vs. Rams, (7 rec) (11/5/72)
120	Paul Flatley vs. Phi., (4 rec) (12/14/69)
120	Roddy White vs. Min., (10 rec) (11/27/11)
119	Julio Jones at T.B., (8 rec) (11/9/14)
119	Roddy White vs. K.C., (5 rec)(9/21/08)
119	Charlie Brown vs. N.O., (7 rec) (9/7/86)
118	Julio Jones at Jax, (9 rec)(12/20/15)
118	Roddy White vs. Dal. (7 rec) (11/4/12)
118	Alge Crumpler vs. T.B., (4 rec) (11/14/04)
118	Andre Rison at N.O., (8 rec) (11/13/94)
117	Roddy White at Car., (9 rec) (12/9/12)
117	Alge Crumpler vs. Pitt., (4 rec) . (10/22/06)
117	Terance Mathis at N.E., (8 rec) (11/8/98)
117	Junior Miller vs. N.E., (8 rec)(9/14/80
116	Harry Douglas vs Ari., (9 rec) (11/30/14)
116	Julio Jones vs N.O., (7 rec) (9/7/14)
116	Tony Martin vs. N.O., (7 rec) (10/18/98)
116	Bert Emanuel vs. Min., (9 rec)(9/8/96)
116	Billy Johnson vs. Det., (8 rec)(9/9/84)
115	Julio Jones at Mia, (9 rec) (9/22/13)
115	Julio Jones at T.B., (6 rec) (9/25/11)
115	Aubrey Matthews vs. Stl., (7 rec) (11/29/87)
114	Roddy White at N.O., (7 rec) (11/11/12)
114	Brian Finneran at Min., (5 rec) (12/1/02)
113	Julio Jones vs. K.C., (7 rec) (12/4/16)
113	Roddy White at Phi., (8 rec)(10/21/08)
113	Alfred Jackson vs. S.F., (4 rec) (11/22/78)
113	Michael Haynes vs. T.B., (5 rec) . (12/13/92)
113	
	Paul Flatley vs. Rams, (6 rec)(9/28/69)
112	Roddy White at S.D., (6 rec) (11/30/08)
112	Roddy White vs. Chi., (9 rec)(10/12/08)
112	Charlie Brown vs. NYJ, (6 rec) (11/9/86)
112	Michael Haynes vs. Rams, (6 rec) (12/8/91)
111	Aldrick Robinson vs. S.F., (4 rec)(12/18/16)
111	Julio Jones vs. T.B., (8 rec)(11/03/16)
111	Roddy White at Pitt., (13 rec) (9/12/10)
111	Jim Mitchell vs. N.O., (7 rec) (9/16/73)
110	Tony Gonzalez at N.O., (8 rec) (9/26/10)
110	Roddy White at N.O., (8 rec) (10/21/07)
110	Billy Johnson vs. Den., (7 rec) (9/22/85)
110	Paul Gibson vs. Rams, (5 rec) (11/22/70)
110	Lynn Cain vs. Oak., (6 rec)(10/24/79)
110	Charlie Brown vs. T.B., (7 rec) (9/28/86)
110	Michael Haynes vs. Rams,(4 rec) (10/27/91)
109	Shawn Jefferson at Oak., (7 rec) (11/26/00)
109	Tony Martin at N.O., (8 rec) (12/13/98)
109	Bert Emanuel at Rams, (4 rec) (11/10/96)
109	Stacey Bailey vs. N.O., (7 rec) (10/9/83)
109	Milton Barney vs. Rams, (6 rec) . (10/18/87)
109	Alfred Jackson vs. Pitt., (5 rec) (11/15/81)
109	AIII EU JACKSOII VS. FILL, (3 (EC) (11/15/81)

109	Jim Mitchell vs. Rams, (7 rec)(12/1/74)
108	Julio Jones vs. NE (6 rec)(9/29/13)
108	Julio Jones at K.C. (6 rec) (9/9/12)
108	Roddy White at N.O., (4 rec) (11/2/09)
108	Roddy White vs. T.B., (4 rec) (11/20/05)
108	Maurice Smith at Arz., (2 rec)(9/30/01)
108	Bert Emanuel vs. Stl., (6 rec) (11/2/97)
108	Wallace Francis vs. Rams, (10 rec)(12/9/79)
108	Arthur Cox vs. NYJ, (4 rec) (11/9/86)
107	Julio Jones at N.O., (7 rec) (12/21/14)
107	Terance Mathis at Car., (8 rec)(10/26/97)
107	Andre Rison vs. S.F., (6 rec)(12/11/93)
107	Drew Hill vs. Rams, (8 rec) (12/27/92)
107	Billy Ryckman vs. Chi., (8 rec) (11/19/78)
106	Julio Jones at Oak., (5 rec)(9/18/16)
106	Andre Rison vs. Det., (6 rec) (9/5/93)
106	Stacey Bailey vs. Phi., (7 rec) (10/2/83)
106	Stacey Bailey vs. Rams, (6 rec) (10/16/83)
106	William Andrews vs. Den., (3 rec) (12/5/82)
106	Alfred Jenkins vs. Oak., (4 rec) (11/30/75)
106	Alfred Jenkins vs. Den., (6 rec) (11/23/75)
106	John Settle vs. S.D., (10 rec)(11/13/88)
106	Eric Metcalf at T.B., (4 rec) (10/22/95)
105	Julio Jones at N.Y.G., (11 rec) (10/5/14)
105	Tony Martin vs. Mia., (3 rec) (12/27/98)
105	Floyd Dixon vs. Was., (5 rec) (9/20/87)
105	Alfred Jenkins vs. NYG, (6 rec) (11/11/79)
105	Harmon Wages vs. N.O., (3 rec) (12/7/69)
105	Michael Haynes vs. Was., (2 rec) (11/10/91)
105	Mike Pritchard vs. Dal., (9 rec) (12/21/92)
104	Roddy White vs Car., (8 rec)(12/28/14)
104	Julio Jones at Car., (3 rec)(12/11/11)
104	Roddy White vs. S.F., (7 rec) (10/3/10)
104	Roddy White vs. 51., (7 rec)(10/ 3/ 10) Roddy White vs. Phi., (9 rec)(12/6/09)
	-
104	Roddy White vs. Ind., (6 rec) (11/22/07)
104	Roddy White vs. Dal., (3 rec)(12/16/06)
104	Alge Crumpler vs. Det., (4 rec) (11/24/05)
104	Brian Finneran at Car., (5 rec) (11/24/02)
104	Bert Emanuel at N.O., (6 rec) (9/17/95)
104	Bert Emanuel vs. Det., (7 rec) (11/5/95)
104	Billy Johnson vs. S.F., (6 rec) (11/20/83)
103	L. Hankerson vs. Hou., (6 rec) (10/4/15)
103	Jacob Tamme vs. T.B., (10 rec)(11/1/15)
103	Brian Finneran vs. N.E., (5 rec)(10/9/05)
103	Alge Crumpler vs. N.O., (4 rec)(11/28/04)
102	Roddy White vs. Den., (8 rec) (9/17/12)
102	Roddy White vs. Den., (5 rec) (11/16/08)
	Tim Dwight at Car., (5 rec) (11/28/99)
102	
102	Terance Mathis at Car., (8 rec) (12/17/95)
102	Stacey Bailey vs. Min., (4 rec) (9/16/84)
102	Alfred Jenkins vs. N.O., (4 rec)(11/2/75)
102	Alfred Jenkins vs. Hou., (5 rec) (11/28/76)
102	Alfred Jenkins vs. Stl., (5 rec) (12/17/78)
101	Roddy White at Cle., (5 rec) (10/10/10)
101	Terance Mathis at Dal., (5 rec) . (10/20/96)

101 101 101 101 100	Paul Flatley vs. Bal., (3 rec) (10/5/69) Alfred Jenkins vs. G.B., (6 rec) (12/12/76) Alfred Jenkins vs. Stl., (4 rec) (10/18/81) Michael Haynes vs. Dal., (5 rec) . (12/21/92) Roddy White at Bal., (9 rec) (10/19/14)
100	Tony Gonzalez at Hou., (7 rec) (12/4/11)
100	Trevor Gaylor vs. N.O., (3 rec) (11/17/02)
100	Tony Martin vs. Chi., (6 rec) (11/22/98)
100	Bert Emanuel at Buf., (6 rec)(11/12/95)
100	Andre Rison vs. Cle., (6 rec)(12/16/90)
100	Andre Rison vs. Mia., (7 rec) (10/11/92)
	ING YARDAGE
448	Matt Ryan vs. Car (28-of-37) (10/02/16)
448	Matt Ryan vs. NE, (31-of-43) (9/7/14)
431	Chris Chandler vs. Buf., (28-of-40) (12/23/01)
421	Matt Ryan vs. NE, (34-of-54)(9/29/13)
416	Steve Bartkowski vs. Pitt., (33-of-50)(11/15/81)
411	Matt Ryan at N.O., (34-of-52)(11/11/12)
397	Matt Ryan vs. T.B., (37-of-45)(11/1/15)
396	Matt Ryan Oak., (23-of-34) (9/18/16)
386	Jeff George at N.O., (27-of-39) (9/17/95)
378	Steve Bartkowski vs. Stl., (31-of-47) . (11/9/80)
375	Matt Ryan vs. NE, (24-of-39)(12/8/14)
375	Steve Bartkowski vs. Raid., (36-of-54)(9/19/82)
374	Matt Ryan vs. Stl, (33-of-43) (9/15/13)
374	Wade Wilson vs. Rams, (31-of-47) (12/27/92)
373	Matt Ryan at N.O., (34-of-52) (12/26/11)
371	Steve Bartkowski vs. Hou., (18-of-25)(11/29/81)
369	Matt Ryan at Car., (25-of-40)(9/30/12)
366	Steve Bartkowski vs. Det. (24-of-34)(9/18/83)
366	Chris Miller vs. N.O.,(23-of-44)(10/7/90)
364	Jeff George vs. Phi., (26-of-46) . (11/27/94)
363	Matt Ryan at NYG, (30-of-46) (9/20/15)
363	Bobby Hebert vs. Rams, (28-of-49)(12/15/96)
362	Jeff George vs. Det., (31-of-40) (11/5/95)
361	Matt Ryan vs. NE, (30-of-41)(11/30/14)
361	J. Harrington vs. Car., (31-of-44)(9/23/07)
353	Matt Ryan at T.B., (26-of-32) (11/25/12)
352	Doug Johnson vs. Min., (28-of-40) .(10/5/03)
352	Chris Chandler at G.B., (29-of-50) (11/18/01)
352	Jeff George vs. Rams, (20-of-34) (11/19/95)
351	Matt Ryan vs. N.O., (29-of-52)(11/13/11)
351	Chris Miller vs. Chi., (30-of-48) (9/27/92)
350	Dave Archer vs. NYJ, (21-of-36) (11/9/86)
348	Matt Ryan at SF, (37-of-48) (12/23/13)
345	Matt Ryan at Wash., (34-of-52). (10/7/12)
345	Chris Chandler at N.O., (19–of–28) . (12/13/98)
344	Matt Ryan T.B., (25-of-34) (11/03/16)
342	Matt Ryan at Car., (34-of-49) (12/9/12)
342	Matt Ryan vs. Dal., (24-of34)(11/4/12)
340	Wade Wilson vs. Dal.,(30-of-41) (12/21/92)
340	Chris Miller vs. Rams, (28-of-39) (10/8/89)
337	Michael Vick vs. Det., (20-of-38) .(12/22/02)
337	Chris Miller vs. S.F., (25-of-41) (9/23/90)

335	Matt Ryan vs. Sea., (27-of-42)(10/16/16)
335	Erik Kramer vs. Rams,(27-of-46)(10/18/87)
334	Matt Ryan vs. T.B., (27-of-39) (9/11/16)
334	Chris Miller vs. Det., (37-of-66) (12/24/89)
332	Steve Bartkowski vs. Mia., (18-of-36). (9/21/80)
331	Matt Ryan vs. N.O., (27-of-36)(1/1/17)
330	Matt Ryan at T.B., (26-of-47)(9/25/11)
329	Matt Ryan at S.F., (22-of-32) (10/11/09)
328	Jeff George at N.O., (29-of-49) . (11/13/94)
326	Steve Bartkowski vs. Den., (20-of-29) (9/16/79)
325	Chris Miller vs. Dal., (19-of-39) . (12/22/91)
324	Wade Wilson vs. T.B., (19-of-26) (12/13/92)
322	Matt Ryan vs. NE, (30-of-40) (12/21/14)
320	Matt Ryan at Car., (22-of-38)(12/11/11)
319	Matt Ryan vs. NYJ, (36-of-45) (10/7/13)
319	Matt Ryan at Chi., (31-of-47)(9/11/11)
317	Bobby Hebert vs. Hou., (30-of-52)(12/5/93)
316	Matt Ryan vs. NE, (29-of-45)(10/5/14)
316	Matt Ryan vs. Ten., (22-of-32) (11/20/11)
316	Matt Ryan vs. Bal., (32-of-50)(11/11/10)
315	Matt Ryan at N.O., (24-of-33)(12/7/08)
315	Chris Chandler at Car., (24-of-42) (11/28/99)
315	Chris Redman at Arz.,(28-of-42)(12/23/07)
315	Bobby Hebert vs. Dal., (24-of-32) (11/21/93)
313	Steve Bartkowski vs. NYJ, (25–of–36). (10/23/83)
312	Steve Bartkowski vs. N.O., (22-of-38) (9/2/79)
311	Matt Ryan at Buf, (28-of-47) (12/1/13)
311	Steve Bartkowski vs. NYG, (24-of-28) (10/25/81)
310	Matt Ryan vs. NE, (26-of-37)(12/14/14)
310	Jeff George at Car., (29-of-53) (12/17/95)
310	Chris Miller vs. Was., (17-of-35) (12/17/89)
309	Bob Berry vs. Det., (13-of-23) (10/3/71)
306	Matt Ryan vs. Car., (23-of-30) (12/27/15)
306	Michael Vick vs. T.B., (21-of-38) (11/20/05)
306	Chris Chandler vs. S.F., (19–of–37). (1/3/00)
305	Steve Bartkowski vs. S.F., (19-of-37) (12/14/75)
304	Matt Ryan at NO, (25-of-38)(9/8/13)
304	Bobby Hebert at Cin.,(23-of-40)(11/24/96)
304	Matt Ryan at S.F., (30-of-45) (11/8/15)
303	Chris Redman vs. N.O., (23-of-34 (12/13/09)
303	Mike Moroski vs. G.B., (22-of-35) (11/27/83)
302	Bob Berry vs. G.B., (28-of-44) (9/27/70)
	-
301	Matt Ryan at Arz, (34 of 61)(10/27/13)
301 301	Matt Ryan vs. Arz., (28-of-46) . (11/18/12) Matt Ryan vs. Chi., (22-of-30). (10/12/08)
301	
301	Bob Berry vs. Rams, (15-of-22) (9/26/71)
301	Steve Bartkowski vs. S.F., (28-of-39)(11/20/83)
300	Chris Miller vs. Min., (27-of-41) (9/8/91)
ONG	EST PUNTS (65+ YARDS)
75	Harold Alexander vs. Chi (10/3/93)
75	

Billy Lothridge vs. Cle......(10/27/68) 70 Matt Bosher at NYG(9/20/15) 69 68 Matt Bosher at Den.....(10/9/16) 68 Rick Donnelly vs. Was..... (11/3/85) 68 Rick Donnelly vs. Phi.(10/5/86) 67 Michael Koenen at Sea.....(9/18/05) 66 65 Michael Koenen at Cin...... (10/29/06) 65 Rick Donnelly vs. Chi. (11/16/86) 65

LONGEST RUNS FROM SCRIMMAGE (50+ YARDS)

90t	Warrick Dunn vs. NYG	(10/15/06)
81t	Michael Turner vs. T.B	(1/1/12)
78t	Jerious Norwood vs. Arz	(10/1/06)
75	Devonta Freeman vs. N.O	(1/1/17)
77	Byron Hanspard vs. Oak	(9/14/97)
70	Michael Turner vs. Stl	(12/28/08)
69t	Jerious Norwood at Was	(12/3/06)
69t	Warrick Dunn vs. N.O	(10/19/03)
67t	Jerious Norwood vs. NYG	(10/15/07)
67	Mike Rozier vs. Dal	(12/30/90)
66t	Michael Turner at Det	(9/7/08)
66t	Harmon Wages vs. N.O	(12/7/69)
65	Warrick Dunn vs. NYJ	(10/24/05)
65	Ernie Wheelwright vs. Rams .	(9/11/66)
62	John Settle vs. N.O	(9/11/88)
61	Michael Turner vs. Phi	(9/18/11)
60t	Jim Butler vs. Det	(12/8/68)
60t	Bubba Bean vs. T.B	(11/4/79)
60	Warrick Dunn vs. Arz	(9/26/04)
59	Warrick Dunn at Buf	(9/25/05)
59t	Warrick Dunn at Pitt	(11/10/02)
58t	Michael Turner vs. Was	
58	Michael Vick vs. Arz	(9/26/04)
58	Maurice Smith vs. N.E	
57	Byron Hanspard vs. Den	(9/28/97)
57	Gerald Riggs vs. N.O	
56	Warrick Dunn at N.O	
56	Dave Hampton vs. Rams	
55	Tevin Coleman at Car	
55	Steven Jackson vs. Ari	
55	Michael Turner at Cle	(10/10/10)
55	T.J. Duckett vs. Min	
55t	Haskel Stanback vs. Det	
54	Warrick Dunn at N.O	
53	Michael Turner at Chi	
53	Bob Christian at Car	
53	Byron Hanspard vs. Phi	
51	Michael Vick vs. N.O.	
50	Steven Jackson at NO	
50	Michael Turner at Det	(10/23/11)

LC

- Rick Donnelly vs. NYJ (11/9/86) 71 70 Michael Koenen at Car. (11/15/09)

- 50 Gerald Riggs vs. K.C.....(12/8/85)
- 50t Steve Broussard vs. Cin..... (10/28/90)

LONGEST PASS COMPLETIONS (75+ YARDS)

9 +	YARDS)
98t	Bobby Hebert to Michael Haynes
0.44	vs. N.O(10/12/93) Chris Chandler to Jamal Anderson
94t	vs. Car(9/23/01)
90t	Matt Ryan to Roddy White
	at S.F (10/11/09)
89t	Chris Miller to Michael Haynes
001	vs. Was
88t	Bob Berry to Harmon Wages vs N.O
86t	Doug Johnson to Warrick Dunn
	vs. Ten
86t	Steve Bartkowski to William Andrews
	vs. Den
85t	Jeff George to Bert Emanuel vs. Arz(12/24/94)
84	Bob Berry to Ken Burrow
01	vs. N.O(12/19/71)
82t	Randy Johnson to Ray Ogden
	vs. S.F(12/10/67)
81t	Matt Ryan to Julio Jones
81	vs. Stl
01	at S.F(12/4/94)
81t	Steve Bartkowski to Wallace Francis
	vs. S.F(12/14/80)
80t	Matt Ryan to Harry Douglas
80t	at TB(11/17/13) Matt Ryan to Julio Jones
001	at T.B(11/25/12)
80t	Matt Ryan to Julio Jones
	at Ind(11/6/11)
80t	Chris Miller to Michael Haynes
79t	vs. N.O(11/24/91) Matt Ryan to Julio Jones
///	at G.B(12/8/14)
79t	Chris Chandler to Maurice Smith
	at Arz(9/30/01)
78t	Chris Chandler to Terance Mathis
75t	vs. S.F (11/15/98)
/50	Matt Ryan to Taylor Gabriel
	Matt Ryan to Taylor Gabriel at Phi(11/13/16)
76t	Matt Ryan to Taylor Gabrielat Phi
76t	at Phi(11/13/16) Steve Bartkowski to Floyd Hodge vs. S.F(9/25/83)
76t 75t	at Phi(11/13/16) Steve Bartkowski to Floyd Hodge vs. S.F(9/25/83) Matt Ryan to Julio Jones
75t	at Phi
	at Phi
75t	at Phi
75t 75t	at Phi
75t 75t	at Phi

vs. S.F(10/	′14/90)
-------------	---------

75t Billy Joe Tolliver to Michael Haynes vs. Was.....(11/10/91)

LONGEST FIELD GOALS (50+ YARDS)

59	Matt Bryant vs. K.C	(12/4/16)
59	Morten Andersen vs. S.F	(12/24/95)
58	Michael Koenen vs. N.E	(10/9/05)
55	Matt Bryant vs. N.O	(11/29/12)
55	Matt Bryant vs. Oak	(10/14/12)
55	Jay Feely, at Arz	
55	Morten Andersen at N.O	
55	Morten Andersen vs. N.O	
54	Matt Bryant vs. Chi	(10/12/14)
54	Shayne Graham vs. Car	. , , .
54	Morten Andersen at Dal	
54	Morten Andersen vs. N.E	
54	Norm Johnson vs. Det	(9/5/93)
54	Norm Johnson vs. NYJ	(9/6/92)
54	Norm Johnson vs. N.E	(11/29/92)
54	Paul McFadden vs. Buf	
53	Matt Bryant vs. Car	
53	Matt Bryant vs. Cle	(11/23/14)
53	Matt Bryant vs. Sea	
53	Matt Bryant at Wsh	
53	Morten Andersen at NYJ	(10/25/98)
53	Greg Davis vs. Phi	(11/18/90)
54	Shayne Graham at T.B	(12/6/15)
52	Matt Bryant vs. Chi	(10/12/14)
52	Matt Bryant vs. N.O	
52	Matt Bryant at Mia	(9/22/13)
52	Jay Feely, at G.B.	
52	Jay Feely, vs. Buf	
52	Morten Andersen vs. S.F	
52	Norm Johnson vs. Mia	
52	Greg Davis vs. G.B	
52	Mick Luckhurst vs. Sea	(10/13/85)
52	Mick Luckhurst vs. Rams	
52	Nick Mike-Mayer vs. S.F	
51	Matt Bryant at Car	
51	Matt Bryant vs. N.O	
51	Matt Bryant vs. Wsh	
51	Matt Bryant vs. Arz	
51	Matt Bryant at N.O	
50	Matt Bryant vs. S.F	
50	Matt Bryant vs. at T.B	
50	Matt Bryant at N.O	
50	Matt Bryant at G.B	
50	Matt Bryant at Sea	(10/2/11)
ONC		DETUDNO

LONGEST INTERCEPTION RETURNS (60+ YARDS)

 101t
 Tom Pridemore vs. S.F.
 (9/20/81)
 95t
 Chevis Jackson vs. N.O.
 (11/9/08)
 11/9/08)
 11/9/08)
 11/9/08)
 11/9/08)
 11/9/08)
 11/9/08)
 11/9/08)
 11/9/08)
 11/9/08)
 11/9/08)
 11/9/08)
 11/9/08)
 11/9/08)
 11/9/08)
 11/9/08)
 11/9/08)
 11/9/08)
 11/9/08)
 11/9/08)
 11/9/08)
 11/9/08)
 11/9/08)
 11/9/08)
 11/9/08)
 11/9/08)
 11/9/08)
 11/9/08)
 11/9/08)
 11/9/08)
 11/9/08)
 11/9/08
 11/9/08
 11/9/08
 11/9/08
 11/9/08
 11/9/08
 11/9/08
 11/9/08
 11/9/08
 11/9/08
 11/9/08
 11/9/08
 11/9/08
 11/9/08
 11/9/08
 11/9/08
 11/9/08
 11/9/08
 11/9/08
 11/9/08
 11/9/08
 11/9/08
 11/9/08
 11/9/08
 11/9/08
 11/9/08
 11/9/08
 11/9/08
 11/9/08
 11/9/08
 11/9/08
 11/9/08
 11/9/08
 11/9/08
 11/9/08
 11/9/08
 11/9/08
 11/9/08
 11/9/08
 11/9/08
 11/9/08
 11/9/08
 11/9/08

90t Deion Jones at N.O.....(9/26/16) 90t Ken Reaves vs. LA Rams (10/20/68) 87t Rolland Lawrence vs. Oak. (11/30/75) 82t 81t Rolland Lawrence vs. S.D. (10/21/73) 79t Asante Samuel vs. Oak...... (10/14/12) 77t Lee Calland vs. Bal.....(9/17/67) 71t Alton Montgomery vs. Car......(9/3/95) 66t Kevin Mathis at Den.....(10/31/04) 65 DeAngelo Hall at T.B.(12/24/05) 62t 62t 61t Deion Sanders vs. Dal. (12/30/90) 60 Deion Sanders at T.B.(12/24/05)

LONGEST PUNT RETURNS (50+ YARDS)

	-,	
79t	Deion Sanders vs. Cin	(10/28/90)
77t	Tom McCauley vs. N.O	(10/25/70)
75t	Allen Rossum at K.C	(10/24/04)
75t	John Mallory vs. Min	(12/20/70)
74	Darrien Gordon vs. Dal	(11/11/01)
73	Eric Weems at Oak	(9/18/16)
72	Allen Rossum vs. Phi	(11/2/03)
72t	Gerald Tinker vs. N.O	(9/29/74)
71t	Billy Johnson vs. NYJ	(10/23/83)
71	Billy Johnson vs. LA Rams	(11/21/82)
70t	Tim Dwight at Phi	(10/1/00)
70t	Tim Dwight vs. S.F	(1/3/00)
68t	Deion Sanders vs. LA Rams	(9/10/89)
67	Darrien Gordon at Ind	(12/16/01)
66t	Eric Metcalf at Stl	(10/12/95)
61t	Harry Douglas vs. Car	(11/23/08)
60	Dennis Pearson vs. Det	(9/23/79)
68	Lew Barnes vs. Phi	(10/30/88)
59t	Allen Rossum vs. Ten	(11/23/03)
58t	Winslow Oliver vs. S.F	(12/12/99)
57	Ray Brown vs. Phi	(11/11/73)
57	Al Dodd vs. Chi	(10/13/74)
56	Kenny Johnson vs. Chi	(9/23/80)
51	Tony Smith vs. T.B	(10/31/93)

LONGEST FUMBLE RETURNS (50+ YARDS)

91t Bob Glazebrook vs. NYG (9/12/82)

86	Osi Umenyiora at. N.O(12/21/14)
84t	Nate Stupar vs. Hou
75t	Oliver Barnett vs. T.B (11/17/91)
74t	Jim Weatherford vs. S.F (10/19/69)
71t	Chuck Smith at N.E (11/8/98)
69t	Jessie Tuggle vs. N.O
66t	DeAngelo Hall at N.O(10/16/05)
65t	James Britt vs. LA Rams (10/26/86)
65t	Jessie Tuggle vs. Hou(9/9/90)
64	Ray Edwards vs. Phi(9/18/11)
64t	Blane Gaison vs. S.F
60t	Tom Hayes vs. Oak (12/5/71)
57t	Joel Williams vs. G.B
56t	DeAngello Hall at Ten (10/7/07)
*55t	Jim Mitchell at Min(11/28/71)
54t	John Mallory vs. LA Rams(10/17/71)
50t	Jim Mitchell vs. N.O
*Ball v	vas fumbled by teammate and run in for a TD.

LONGEST KICKOFF RETURNS (90+ YARDS)

102t	Eric Weems vs. G.B (1/15/11)
102t	Eric Weems at T.B (12/5/10)
100t	Darrick Vaughn at Den(9/10/00)
100t	Deion Sanders vs. S.F (10/13/91)
100t	Dennis Pearson vs. Stl (12/17/78)
99t	Byron Hanspard at S.D (12/7/97)
99t	Deion Sanders vs. Was
99t	Ron Smith vs. Bal(9/17/67)
97t	Tony Smith vs. Pitt
97t	Sylvester Stamps vs. S.F(12/20/87)
96t	Darrick Vaughn at Stl (1/6/02)
96t	Darrick Vaughn at Stl(10/15/00)
94t	Cliff Austin vs. N.O (10/20/85)
93t	Tim Dwight vs. Car(10/4/98)
93t	Byron Hanspard at Sea (11/30/97)
92	Jerious Norwood vs. Stl (12/28/08)
*	2010 Divisional Playoff Game

LONGEST KICKOFF RETURNS (60+ YARDS)

91t	Allen Rossum vs. Sea (12/15/02)
88t	Darrick Vaughn at N.O (12/17/00)
85	Jerious Norwood vs. Chi(10/12/08)
82	Jim Butler vs. G.B(11/22/71)
80	Ron Smith vs. Chi(11/27/66)
76t	Keith Jones vs. Dal (12/30/90)
76	Jerious Norwood at Ten (10/7/07)
74	Sylvester Stamps vs. Hou(10/25/87)
73t	Deion Sanders vs. Buf (11/22/92)
72	Deion Sanders vs. N.O(10/29/89)
66	Devin Hester vs Car (12/28/14)
62	Eric Weems vs. Chi(10/18/09)
61	Adam Jennings vs. Sea(12/30/07)

CAREER 100 & 300 YARD GAMES

CAREER 100-YARD RUSHING GAMES

Michael Turner
Gerald Riggs
William Andrews
Jamal Anderson
Warrick Dunn
Michael Vick8
Dave Hampton7
Devonta Freeman6
Erric Pegram4
Steve Broussard3
Lynn Cain
Craig Heyward
Mike Rozier
John Settle
Jason Snelling2
Jerious Norwood2
Jim Butler2
Sonny Collins2
Haskel Stanback2
Cliff Austin1
Bubba Bean1
Junior Coffey1
T.J. Duckett1
Byron Hanspard1
Art Malone1
Maurice Smith1
Woody Thompson1
Steven Jackson1

CAREER 300-YARD PASSING GAMES

Matt Ryan	40
Steve Bartkowski	12
Chris Miller	
Jeff George	6
Chris Chandler	4
Bobby Hebert	
Bob Berry	3
Wade Wilson	3
Chris Redman	2
Michael Vick	
Dave Archer	1
Joey Harrington	1
Doug Johnson	1
Erik Kramer	1
Mike Moroski	1

CAREER 100-YARD RECEIVING GAMES

Roddy White	
Julio Jones	35
Alfred Jenkins	
Andre Rison	
Terance Mathis	14
Bert Emanuel	9

Michael Haynes	9
Stacey Bailey	.8
Harry Douglas	.6
Tony Martin	
Billy Johnson	. 5
Tony Gonzalez	. 5
Wallace Francis	.4
Alge Crumpler	.4
Charlie Brown	.3
Paul Flatley	.3
Shawn Jefferson	
Eric Metcalf	.3
Ken Burrow	
Brian Finneran	.3
Jim Mitchell	
William Andrews	. 3
Floyd Dixon	
Tim Dwight	
Aldrick Robinson	
Tevin Coleman	
Leonard Hankerson	
Jacob Tamme	
Milton Barney	
Lynn Cain	
Wes Chesson	
Shawn Collins	
Arthur Cox	
Warrick Dunn	
Paul Gipson	
Alex Hawkins	
Drew Hill	
Aubrey Matthews	
Quentin McCord	
Junior Miller	
Peerless Price	
Mike Pritchard	
Laurent Robinson	1
Billy Ryckman	
John Settle	
Maurice Smith	
George Thomas	
Harmon Wages	1

SCORING

YEAR	PLAYER	TD	XPM	ХРА	FGM	FGA	ТР
1966	Lou Kirouac	0	19	24	9	18	46
1967	Wade Traynham	0	22	22	7	18	43
1968	Bob Etter	0	17	19	11	21	50
1969	Bob Etter	0	33	33	15	30	78
1970	Kenny Vinyard	0	23	26	9	25	50
1971	Bill Bell	0	29	33	13	21	68
1972	Bill Bell	0	31	31	16	30	79
1973	Nick Mike-Mayer	0	34	34	26	38	112
1974	Nick Mike-Mayer	0	12	12	9	16	39
1975	Nick Mike-Mayer	0	30	33	4	10	42
1976	Nick Mike-Mayer	0	20	20	10	21	50
1977	Haskel Stanback	6	0	0	0	0	36
1978	Tim Mazzetti	0	18	18	13	16	57
1979	Tim Mazzetti	0	31	37	13	25	70
1980	Tim Mazzetti	0	46	49	19	27	103
1981	Mick Luckhurst	0	51	51	21	33	114
1982	Mick Luckhurst	0	21	22	10	14	51
1983	Mick Luckhurst	0	43	45	17	22	94
1984	Mick Luckhurst	0	31	31	20	27	91
1985	Mick Luckhurst	0	29	29	24	31	101
1986	Mick Luckhurst	0	21	21	14	24	63
1987	Mick Luckhurst	0	17	17	9	13	44
1988	Greg Davis	0	25	27	19	30	82
1989	Paul McFadden	0	18	18	15	20	63
1990	Greg Davis	0	40	40	22	33	106
1991	Norm Johnson	0	38	39	19	23	95
1992	Norm Johnson	0	39	39	18	22	93
1993	Norm Johnson	0	34	34	26	27	112
1994	Norm Johnson	0	32	32	21	25	95
1995	Morten Andersen	0	29	30	31	37	122
1996	Morten Andersen	0	31	31	22	29	97
1997	Morten Andersen	0	35	35	23	27	104
1998	Morten Andersen	0	51	52	23	28	120
1999	Morten Andersen	0	34	34	15	21	79
2000	Morten Andersen	0	23	23	25	31	98
2001	Jay Feely	0	28	28	29	37	115
2002	Jay Feely	0	42	43	32	40	138
2003	Jay Feely	0	32	33	19	27	89
2004	Jay Feely	0	40	40	18	23	94
2005	Todd Peterson	0	35	35	23	25	104
2006	Morten Andersen	0	27	27	20	23	87
2007	Morten Anderson	0	24	24	25	28	99
2008	Jason Elam	0	42	42	29	31	129
2009	Jason Elam	0	32	33	12	19	68
2010	Matt Bryant	0	44	44	28	31	128
2011	Matt Bryant	0	45	45	27	29	126
2012	Matt Bryant	0	44	44	33	38	143
2013	Matt Bryant	0	39	39	24	27	111

SCORING CONT...

YEAR	PLAYER	TD	XPM	ХРА	FGM	FGA	ТР
2014	Matt Bryant	0	40	40	29	32	127
2015	Devonta Freeman	14	0	0	0	0	84
2016	Matt Bryant	0	56	57	34	37	158

PASSING (MINIMUM 100 ATTEMPTS)

YEAR	PLAYER	ATT	COMP	РСТ	YDS	TD	INT
1966	Randy Johnson	295	129	43.7	1,795	12	21
1967	Randy Johnson	288	142	49.3	1,620	10	21
1968	Bob Berry	153	81	52.9	1,433	7	13
1969	Bob Berry	169	71	57.3	1,087	10	2
1970	Bob Berry	269	156	58.0	1,806	16	13
1971	Bob Berry	226	136	60.2	2,005	11	16
1972	Bob Berry	277	154	55.6	2,158	13	12
1973	Bob Lee	230	120	52.2	1,786	10	8
1974	Bob Lee	172	78	45.3	852	3	14
1975	Steve Bartkowski	255	115	45.1	1,662	13	15
1976	Steve Bartkowski	120	57	47.5	677	2	9
1977	Scott Hunter	151	70	46.4	898	2	3
1978	Steve Bartkowski	369	187	50.7	2,489	10	18
1979	Steve Bartkowski	379	203	53.6	2,502	17	20
1980	Steve Bartkowski	463	257	55.5	3,544	31	16
1981	Steve Bartkowski	533	297	55.7	3,830	30	23
1982	Steve Bartkowski	262	166	63.4	1,905	8	11
1983	Steve Bartkowski	432	274	63.4	3,167	22	5
1984	Steve Bartkowski	269	181	67.3	2,158	11	10
1985	Dave Archer	312	161	51.6	1,992	7	17
1986	Dave Archer	294	150	51.0	2,007	10	9
1987	Scott Campbell	260	136	52.3	1,728	11	14
1988	Chris Miller	351	184	52.4	2,133	11	12
1989	Chris Miller	526	280	53.2	3,459	16	10
1990	Chris Miller	388	222	57.2	2,735	17	14
1991	Chris Miller	413	220	53.3	3,103	26	18
1992	Chris Miller	253	152	60.1	1,739	15	6
1993	Bobby Hebert	430	263	61.2	2,978	24	17
1994	Jeff George	524	322	61.5	3,734	23	18
1995	Jeff George	557	336	60.3	4,143	24	11
1996	Bobby Hebert	488	294	60.2	3,152	22	25
1997	Chris Chandler	342	202	59.1	2,692	20	7
1998	Chris Chandler	327	190	58.1	3,154	25	12
1999	Chris Chandler	307	174	56.7	2,339	16	11
2000	Chris Chandler	331	192	58.0	2,236	10	12
2001	Chris Chandler	365	223	61.1	2,847	16	14
2002	Michael Vick	421	231	54.9	2,936	16	8
2003	Doug Johnson	243	136	56.0	1,655	8	12
2004	Michael Vick	321	181	56.4	2,313	14	12
2005	Michael Vick	387	214	55.3	2,412	15	13
2006	Michael Vick	388	204	52.6	2,474	20	13
2007	Joey Harrington	348	215	61.8	2,215	7	8
2008	Matt Ryan	434	265	61.1	3,440	16	11
2009	Matt Ryan	451	263	58.3	2,916	22	14
2010	Matt Ryan	571	357	62.5	3,705	28	9
2011	Matt Ryan	566	347	61.3	4,177	29	12
2012	Matt Ryan	615	422	68.6	4,719	32	14
2013	Matt Ryan	651	439	67.4	4,515	26	17

PASSING (MINIMUM 100 ATTEMPTS) CONT...

YEAR	PLAYER	ATT	COMP	РСТ	YDS	TD	INT
2014	Matt Ryan	628	415	66.1	4,694	28	14
2015	Matt Ryan	614	407	66.3	4,591	21	16
2016	Matt Ryan	534	373	69.9	4,944	38	7

RUSHING

YEAR	PLAYER	NO	YDS	AVG	LG	TD
1966	Junior Coffey	199	722	3.6	37	4
1967	Junior Coffey	180	722	4.0	20t	4
1968	Jim Butler	94	365	3.9	60t	2
1969	Jim Butler	163	655	4.0	39	3
1970	Jim Butler	166	636	3.8	33	0
1971	Jim Butler	186	594	3.2	19	2
1972	Dave Hampton	230	995	4.3	56t	6
1973	Dave Hampton	263	997	3.8	25	3
1974	Dave Hampton	127	464	3.7	34	2
1975	Dave Hampton	250	1,002	4.0	22	5
1976	Bubba Bean	124	428	3.5	30	2
1977	Haskel Stanback	247	873	3.4	35	6
1978	Bubba Bean	193	707	3.7	25	3
1979	William Andrews	239	1,023	4.3	23	2
1980	William Andrews	265	1,308	4.9	33	4
1981	William Andrews	289	1,301	4.5	29	10
1982	William Andrews	139	573	4.1	19t	5
1983	William Andrews	331	1,567	4.7	27	7
1984	Gerald Riggs	353	1,486	4.2	57	13
1985	Gerald Riggs	297	1,719	4.3	50	10
1986	Gerald Riggs	343	1,327	3.9	31	9
1987	Gerald Riggs	203	875	4.3	44	2
1988	John Settle	232	1,024	4.4	62	7
1989	John Settle	179	689	3.8	20	3
1990	Mike Rozier	153	675	4.4	67	4
1991	Steve Broussard	99	449	4.5	36	4
1992	Steve Broussard	84	363	4.3	27	1
1993	Erric Pegram	292	1,185	4.1	29	3
1994	Craig Heyward	183	779	4.3	17	7
1995	Craig Heyward	236	1,083	4.6	31	6
1996	Jamal Anderson	232	1,055	4.5	32t	5
1997	Jamal Anderson	290	1,002	3.5	39	7
1998	Jamal Anderson	410	1,846	4.5	48	14
1999	Ken Oxendine	141	452	3.2	20	1
2000	Jamal Anderson	282	1,024	3.6	42	6
2001	Maurice Smith	237	760	3.2	58	5
2002	Warrick Dunn	230	927	4.0	59	7
2003	T.J. Duckett	197	779	4.0	55	11
2004	Warrick Dunn	265	1,106	4.2	60	9
2005	Warrick Dunn	280	1,416	5.1	65	3
2006	Warrick Dunn	286	1,140	4.0	90t	4
2007	Warrick Dunn	227	720	3.2	38	4
2008	Michael Turner	376	1,699	4.5	70	17
2009	Michael Turner	178	871	4.9	58t	10
2010	Michael Turner	334	1,371	4.1	55	12
2011	Michael Turner	301	1,340	4.5	81t	11
2012	Michael Turner	222	800	3.6	43	10
2013	Steven Jackson	157	543	3.5	50	6

RUSHING CONT...

YEAR	PLAYER	NO	YDS	AVG	LG	TD
2014	Steven Jackson	190	707	3.7	55	6
2015	Devonta Freeman	265	1,056	4.0	39	11
2016	Devonta Freeman	227	1,079	4.8	75	11

RECEIVING

YEAR	PLAYER	NO	YDS	AVG	LG	TD
1966	Alex Hawkins	44	661	15.0	42	2
1967	Tommy McDonald	33	436	13.2	75	4
1968	Jerry Simmons	28	479	17.1	61	0
1969	Paul Flatley	45	834	18.5	71	6
1970	Jim Mitchell	44	650	14.8	51	6
1971	Art Malone	34	380	11.2	46	2
	Ken Burrow	33	741	22.5	84	6
1972	Art Malone	50	585	11.7	57	2
1973	Jim Mitchell	32	420	13.1	50	0
	Ken Burrow	31	567	18.3	57	7
1974	Ken Burrow	34	545	16.0	48	1
1975	Alfred Jenkins	38	767	20.2	68	6
1976	Alfred Jenkins	41	710	17.3	34	6
1977	Alfred Jenkins	39	677	17.4	73	4
1978	Wallace Francis	45	695	15.4	54	3
	Billy Ryckman	45	679	15.1	59	2
1979	Wallace Francis	74	1,013	13.7	42	8
1980	Alfred Jenkins	57	1,025	18.0	57	6
1981	William Andrews	81	736	9.1	70	2
	Alfred Jenkins	70	1,358	19.4	67	13
1982	William Andrews	42	503	12.0	86t	2
1983	Billy Johnson	64	709	11.1	47t	4
	Stacey Bailey	55	881	16.0	53	6
1984	Stacey Bailey	67	1,138	17.0	61	6
1985	Billy Johnson	62	830	13.4	62t	5
1986	Charlie Brown	63	918	14.6	42	4
1987	Floyd Dixon	36	600	16.7	51t	5
1988	John Settle	68	570	8.4	27	1
1989	Shawn Collins	58	862	14.9	47	3
1990	Andre Rison	82	1,208	14.7	75t	10
1991	Andre Rison	81	976	12.0	39t	12
1992	Andre Rison	93	1,121	12.1	71t	11
1993	Andre Rison	86	1,242	14.4	53t	15
1994	Terance Mathis	111	1,342	12.1	81	11
1995	Eric Metcalf	104	1,189	11.4	62t	8
1996	Bert Emanuel	75	921	12.3	53	6
1997	Bert Emanuel	65	991	15.2	56	9
1998	Tony Martin	66	1,181	17.9	62	6
.,,,,	Terance Mathis	64	1,136	17.8	78t	11
1999	Terance Mathis	81	1,016	12.5	52	6
2000	Shawn Jefferson	60	822	13.7	49	2
2000	Terance Mathis	51	564	11.1	34	2
2001	Brian Finneran	56	838	15.0	47	6
2002	Peerless Price	64	838	13.1	47	3
2003	Alge Crumpler	48	774	16.1	49t	6
2004	Alge Crumpler	65	877	13.5	491	58
2005	Alge Crumpler	56	780	13.9	46	8
2000	Roddy White	83	1,202	14.5	69t	6
2008	Roddy White	88	1,382	15.7	70t	7
2009	Roddy White	85	1,153	13.6	90t	11
	···· ,		,			

RECEIVING

YEAR	PLAYER	NO	YDS	AVG	LG	TD
2010	Roddy White	115	1,389	12.1	46	10
2011	Roddy White	100	1,296	13.0	43	8
2012	Tony Gonzalez	93	930	10.0	25	8
	Roddy White	92	1,351	14.7	59	7
2013	Harry Douglas	85	1,067	12.6	80	2
2014	Julio Jones	104	1,593	15.3	79	6
2015	Julio Jones	136	1,871	13.8	82t	8
2016	Julio Jones	83	1,409	17.0	75	6



WR JULIO JONES SET FRANCHISE RECORDS FOR RECEPTIONS AND RECEIVING YARDS IN 2015.

PUNT RETURNS

YEAR	PLAYER	NO	YDS	AVG	LG	TD
1966	Ron Smith	11	80	7.3	23	0
1967	Ron Smith	20	92	4.6	26	0
1968	Jim Burson	11	56	5.1	17	0
1969	John Mallory	13	42	3.2	15	0
1970	John Mallory	17	203	11.9	75t	1
1971	Willie Belton	30	163	5.4	32	0
1972	Willie Belton	17	110	6.5	34	0
1973	Ray Brown	40	360	9.0	57	0
1974	Al Dodd	27	344	12.7	57	0
1975	Mack Herron	10	94	9.4	24	0
1976	Rolland Lawrence	54	376	7.0	24	0
1977	Rolland Lawrence	51	352	6.9	37	0
1978	Billy Ryckman	28	227	8.1	38	0
1979	Dennis Pearson	12	115	9.6	60	0
1980	Kenny Johnson	23	281	12.2	56	0
1981	Scott Woerner	33	278	8.4	38	0
1982	Billy Johnson	24	273	11.4	71	0
1983	Billy Johnson	46	489	10.6	71t	1
1984	Billy Johnson	15	152	10.1	37	0
1985	Anthony Allen	21	141	6.7	19	0
1986	Floyd Dixon	26	151	5.8	16	0
1987	Billy Johnson	21	168	8.0	45	0
1988	Lew Barnes	34	307	9.0	68	0
1989	Deion Sanders	28	307	11.0	68t	1
1990	Deion Sanders	29	250	8.6	79t	1
1991	Deion Sanders	21	170	8.1	23	0
1992	Tony Smith	16	155	9.7	45	0
1993	Tony Smith	32	255	8.0	51	0
1994	Clarence Verdin	23	113	4.9	29	0
1995	Eric Metcalf	39	383	9.8	66t	1
1996	Eric Metcalf	27	296	11.0	39	0
1997	Todd Kinchen	52	446	8.6	38	0
1998	Tim Dwight	31	263	8.5	23	0
1999	Tim Dwight	20	220	11.0	70t	1
2000	Tim Dwight	33	309	9.4	70t	1
2001	Darrien Gordon	31	437	14.1	74	0
2002	Allen Rossum	24	288	12.0	36	0
2003	Allen Rossum	39	545	14.0	72	1
2004	Allen Rossum	37	457	12.4	75t	1
2005	Allen Rossum	17	145	8.5	29	0
2006	Allen Rossum	37	288	7.8	41	0
2007	Adam Jennings	30	186	6.2	23	0
2008	Harry Douglas	19	226	11.9	61t	1
2009	Eric Weems	27	270	10.0	28	0
2010	Eric Weems	18	230	12.8	55t	1
2011	Eric Weems	32	315	9.8	42	0
2012	Dominique Franks	21	163	7.8	28	0
2013	Robert McClain	19	193	10.2	25	0

PUNT RETURNS CONT...

YEAR	PLAYER	NO	YDS	AVG	LG	TD
2014	Devin Hester	18	240	13.3	68	1
2015	Eric Weems	19	221	11.6	41	0
2016	Eric Weems	24	273	11.4	73	0

KICKOFF RETURNS

YEAR	PLAYER	NO	YDS	AVG	LG	TD
1966	Ron Smith	43	1,013	23.6	80	0
1967	Ron Smith	39	976	25.0	99t	1
1968	Jim Butler	37	799	21.6	42	0
1969	Charlie Bryant	21	407	19.4	39	0
1970	Jim Butler	14	284	20.3	29	0
1971	Willie Belton	28	706	25.2	58	0
1972	Dave Hampton	25	535	21.0	52	0
1973	Joe Wash.	20	432	21.6	30	0
1974	Gerald Tinker	29	704	24.3	59	0
1975	Gerald Tinker	13	307	23.6	33	0
1976	Rolland Lawrence	21	521	24.8	36	0
1977	Karl Farmer	23	466	20.3	30	0
1978	Dennis Pearson	25	662	26.7	100t	1
1979	Dennis Pearson	30	577	19.2	29	0
1980	Reggie Smith	25	512	20.5	35	0
1981	Reggie Smith	47	1,143	24.3	52	0
1982	Reggie Brown	24	466	19.4	33	0
1983	Kenny Johnson	11	224	20.4	28	0
1984	Sylvester Stamps	19	452	23.8	50	0
1985	Cliff Austin	39	838	21.5	94t	1
1986	Sylvester Stamps	24	514	21.4	35	0
1987	Sylvester Stamps	24	660	27.5	97t	1
1988	Evan Cooper	16	331	20.7	28	0
1989	Deion Sanders	35	725	20.7	72	0
1990	Deion Sanders	39	851	21.8	50	0
1991	Deion Sanders	26	576	22.2	100t	1
1992	Deion Sanders	40	1,067	26.7	99t	2
1993	Tony Smith	38	948	24.9	97t	1
1994	Clarence Verdin	44	1,026	23.3	69	0
1995	Roell Preston	30	627	20.9	44	0
1996	Eric Metcalf	49	1,034	21.1	55	0
1997	Byron Hanspard	40	987	24.7	99t	2
1998	Tim Dwight	36	973	27.0	93t	1
1999	Tim Dwight	44	944	21.5	40	0
2000	Darrick Vaughn	39	1,082	27.7	100t	3
2001	Darrick Vaughn	61	1,491	24.4	96t	1
2002	Allen Rossum	53	1,164	22.0	91t	1
2003	Allen Rossum	62	1,291	20.8	52	0
2004	Allen Rossum	58	1,250	21.6	49	0
2005	Allen Rossum	31	702	22.6	47	0
2006	Allen Rossum	46	1,082	23.5	51	0
2007	Jerious Norwood	52	1,317	25.3	76	0
2008	Jerious Norwood	51	1,311	25.7	92	0
2009	Eric Weems	48	1,214	25.3	62	0
2010	Eric Weems	40	, 1,100	27.5	102t	1
2011	Eric Weems	24	563	23.5	37	0
2012	Jacquizz Rodgers	23	592	25.7	77	0
2013	Jacquizz Rodgers	25	575	23.0	34	0

KICKOFF RETURNS CONT...

YEAR	PLAYER	NO	YDS	AVG	LG	TD
2014	Devin Hester	45	1,128	25.1	66	0
2015	Eric Weems	15	403	26.9	50	0
2016	Eric Weems	17	391	23.0	42	0

YEARLY LEADERS TACKLES SACKS YEAR PLAYER TACKLES YEAR PLAYER TACKLES 1966 Tommy Nobis (173 solo) 296 1966 Sam Williams 7.5 4.5 1967 Tommy Nobis (41 solo) 67 1967 Ralph Heck/Jim Norton Tommy Nobis (39 solo) 69 1968 **Claude Humphrey** 11.5 1968 38 9.5 1969 Greg Brezina (22 solo) 1969 Claude Humphrey 1970 Tommy Nobis (48 solo) 94 1970 Claude Humphrey/John Zook 9.0 Don Hansen (43 solo) 95 Claude Humphrey 12.0 1971 1971 1972 Greg Brezina (80 solo) 130 1972 John Zook 6.5 10.0 1973 Greg Brezina (89 solo) 135 1973 Claude Humphrey 1974 Tommy Nobis (121 solo) 183 1974 Claude Humphrey 12.5 1975 Tommy Nobis (91 solo) 115 1975 John Zook 10.0 1976 Tommy Nobis (100 solo) 134 1976 Claude Humphrey 15.0 Jeff Merrow 1977 Greg Brezina (67 solo) 90 1977 10.0 1978 Fulton Kuykendall (98 solo) 284 Claude Humphrey 10.0 1979 Robert Pennywell (77 solo) 109 1978 Greg Brezina 9.0 Don Smith 1980 Buddy Curry (80 solo) 145 1979 9.0 1981 Buddy Curry (107 solo) 135 1980 Joel Williams 16.0 1982 Buddy Curry (38 solo) 61 1981 Al Richardson 10.0 Buddy Curry (127 solo) 229 Don Smith 3.5 1983 1982 1984 Rick Bryan (78 solo) 125 1983 Mike Pitts 7.0 1985 Buddy Curry (82 solo) 137 1984 Don Smith 6.5 Buddy Curry (84 solo) Rick Bryan 7.5 1986 157 1985 1987 John Rade (55 solo) 123 1986 **Rick Bryan** 7.0 1988 John Rade (67 solo) 137 1987 Buddy Moore 4.0 Jessie Tuggle (112 solo) 183 Aundray Bruce 6.0 1989 1988 1990 Jessie Tuggle (99 solo) 201 1989 Marcus Cotton 9.0 1991 Jessie Tuggle (106 solo) 207 1990 Tim Green 6.0 Tim Green 1992 Jessie Tuggle (90 solo) 193 1991 5.0 1993 Jessie Tuggle (120 solo) 185 1992 **Darion Conner** 7.0 1994 Jessie Tuggle (111 solo) 195 1993 Pierce Holt 6.5 1995 Jessie Tuggle (126 solo) 180 1994 Chuck Smith 11.0 1996 Jessie Tuggle (108 solo) 184 Chris Doleman 9.0 1995 1997 Jessie Tuggle (123 solo) 123 1996 **Clay Matthews** 6.5 1998 Cornelius Bennett (80 solo) 121 1997 Chuck Smith 12.0 1999 Jessie Tuggle (85 solo) 122 1998 Lester Archambeau 10.0 2000 Marty Carter (86 solo) 131 1999 Chuck Smith 10.0 4.5 2001 Keith Brooking (110 solo) 167 2000 Travis Hall/Brady Smith 2002 Keith Brooking (100 solo) 212 2001 Patrick Kerney 12.0 2003 Keith Brooking (130 solo) 207 Patrick Kerney 10.5 2002 Keith Brooking (71 solo) 8.0 2004 144 2003 Ellis Johnson 2005 Keith Brooking (88 solo) 148 2004 Patrick Kerney 13.0 Keith Brooking (88 solo) 10.5 2006 165 2005 Rod Coleman 2007 Keith Brooking (82 solo) 127 2006 Rod Coleman 6.0 2008 Keith Brooking (80 solo) 133 2007 John Abraham 10.0 2009 Curtis Lofton (118 solo) 160 2008 John Abraham 16.5 2010 Curtis Lofton (101 solo) 142 2009 Jonathan Babineaux 6.0 2011 Curtis Lofton (95 solo) 159 2010 John Abraham 13.0 2012 Stephen Nicholas (85 solo) 116 2011 John Abraham 9.5 Paul Worrilow (92 solo) John Abraham 10.0 2013 137 2012 2013 2014 Paul Worrilow (84 solo) 142 Osi Umenyiora 7.5 2015 Paul Worrilow (67 solo) 95 2014 **Kroy Biermann** 4.5 2016 Deion Jones (75 solo) 106 2015 Vic Beasley Jr. 4.0 2016 Vic Beasley Jr. 15.5

ALL PURPOSE YARDS

1966 Ron Smith 0 0 80 1,013 0 1,093 1967 Ron Smith 42 227 92 976 0 1,337 1968 Jim Butler 655 297 0 405 0 1,337 1970 Jim Butler 636 151 0 284 0 1,071 1971 Wille Belton 237 22 153 706 1,128 1972 Dave Hampton 997 273 0 258 0 1,744 1974 Gerald Tinker 5 12 195 70 0 1,838 1977 Haskel Stanback 873 261 0 0 1,137 1979 William Andrews 1,023 309 0 0 0 1,763 1979 William Andrews 1,023 309 0 0 1,764 1981 William Andrews 1,301 736 0 0 <	YEAR	PLAYER	RUSH	REC	PT RET	KO RET	INT RET	TOTAL
Jim Butler 365 127 0 799 0 1,291 1969 Jim Butler 655 297 0 405 0 1,357 1970 Jim Butler 636 151 0 284 0 1,357 1971 Wille Belton 237 22 163 706 0 1,128 1972 Dave Hampton 997 273 0 258 0 1,528 1974 Gerald Tinker 5 12 195 704 0 916 1975 Dave Hampton 1,002 195 0 0 0 1,137 1976 Rolland Lawrence 0 0 372 501 0 0 1,364 1979 William Andrews 1,308 456 0 0 1,764 1980 William Andrews 1,301 736 0 0 1,763 1981 William Andrews 1,327 136 0	1966	Ron Smith	0	0	80	1,013	0	1,093
1969 Jim Butler 655 297 0 405 0 1,357 1970 Jim Butler 636 151 0 284 0 1,771 1971 Willie Belton 237 22 163 706 0 1,128 1972 Dave Hampton 995 244 0 535 0 1,774 1973 Dave Hampton 997 273 0 258 0 916 1974 Gerald Tinker 5 12 195 704 0 916 1975 Dave Hampton 1,002 195 0 0 0 1,137 1976 Rolland Lawrence 0 0 372 521 0 0 1,332 1977 Haskel Stanback 873 266 0 0 0 2,037 1980 William Andrews 1,301 736 0 0 2,037 1981 William Andrews 1,567	1967	Ron Smith	42	227	92	976	0	1,337
1970 Jim Butler 636 151 0 284 0 1,071 1971 Willie Belton 237 22 163 706 0 1,28 1972 Dave Hampton 997 273 0 258 0 1,528 1974 Gerald Tinker 5 12 195 704 0 916 1975 Dave Hampton 1,002 195 0 0 0 1,197 1976 Rolland Lawrence 0 0 372 521 0 893 1977 Haskel Stanback 873 261 0 0 0 1,332 1978 Bubba Bean 707 209 0 0 0 2,037 1984 William Andrews 1,308 456 0 0 2,037 1984 Gerald Riggs 1,486 277 0 0 0 1,764 1984 Gerald Riggs 1,719 267 0 0 0 1,624 1985 Gerald Riggs 1,721 <	1968	Jim Butler	365	127	0	799	0	1,291
1971 Willie Belton 237 22 163 706 0 1,128 1972 Dave Hampton 995 244 0 535 0 1,728 1973 Dave Hampton 1,002 195 0 0 0 1,528 1974 Gerald Tinker 5 12 195 704 0 1,528 1975 Dave Hampton 1,002 195 0 0 0 1,134 1976 Rolland Lawrence 0 0 372 521 0 893 1977 Haskel Stanback 873 261 0 0 1,314 1978 Bubba Bean 707 209 0 0 0 1,324 1980 William Andrews 1,301 736 0 0 0 2,037 1984 Gerald Riggs 1,486 277 0 0 0 1,673 1984 Gerald Riggs 1,327 136 0 0 1,674 1985 Gerald Riggs 1,327 10	1969	Jim Butler	655	297	0	405	0	1,357
1972 Dave Hampton 995 244 0 535 0 1,774 1973 Dave Hampton 997 273 0 258 0 1,528 1974 Gerald Tinker 5 12 195 704 0 91 1975 Dave Hampton 1,002 195 0 0 0 1,197 1976 Rolland Lawrence 0 0 372 521 0 893 1977 Haskel Stanback 873 261 0 0 1,332 1980 William Andrews 1,023 309 0 0 0 1,332 1980 William Andrews 1,301 736 0 0 2,037 1984 Gerald Riggs 1,486 277 0 0 0 1,764 1984 Gerald Riggs 1,327 136 0 0 1,674 1985 Gerald Riggs 1,327 136 0 0	1970	Jim Butler	636	151	0	284	0	1,071
1973 Dave Hampton 997 273 0 258 0 1,528 1974 Gerald Tinker 5 12 195 704 0 916 1975 Dave Hampton 1,002 195 0 0 1,197 1976 Rolland Lawrence 0 0 372 521 0 893 1977 Haskel Stanback 873 261 0 0 1,332 1980 William Andrews 1,023 309 0 0 1,764 1981 William Andrews 1,301 736 0 0 2,037 1982 William Andrews 1,567 609 0 0 2,037 1983 William Andrews 1,567 609 0 0 1,763 1984 Gerald Riggs 1,277 136 0 0 1,764 1985 Gerald Riggs 1,271 136 0 0 1,594 1986 <	1971	Willie Belton	237	22	163	706	0	1,128
1974 Gerald Tinker 5 12 195 704 0 916 1975 Dave Hampton 1,002 195 0 0 1,197 1976 Rolland Lawrence 0 0 372 521 0 893 1977 Haskel Stanback 873 261 0 0 1,314 1978 Bubba Bean 707 209 0 0 0 1,332 1980 William Andrews 1,301 736 0 0 2,037 1981 William Andrews 1,567 609 0 0 1,763 1983 Gerald Riggs 1,486 277 0 0 0 1,686 1984 Gerald Riggs 1,227 136 0 0 1,626 1987 Gerald Riggs 1,212 0 0 0 1,617 1988 John Settle 1,024 570 0 0 1,122 1990	1972	Dave Hampton	995	244	0	535	0	1,774
1975 Dave Hampton 1,002 195 0 0 1,197 1976 Rolland Lawrence 0 0 372 521 0 893 1977 Haskel Stanback 873 261 0 0 1,134 1978 Bubba Bean 707 209 0 0 0 1,334 1980 William Andrews 1,023 309 0 0 0 1,764 1981 William Andrews 1,308 456 0 0 2,037 1982 William Andrews 1,567 609 0 0 1,763 1984 Gerald Riggs 1,719 267 0 0 1,763 1985 Gerald Riggs 1,327 136 0 0 1,631 1987 Gerald Riggs 875 199 0 0 1,594 1989 Deion Sanders 0 1,22 0 0 1,122 1984 Jahn Settle <td>1973</td> <td>Dave Hampton</td> <td>997</td> <td>273</td> <td>0</td> <td>258</td> <td>0</td> <td>1,528</td>	1973	Dave Hampton	997	273	0	258	0	1,528
1976 Rolland Lawrence 0 0 372 521 0 893 1977 Haskel Stanback 873 261 0 0 0 1,134 1978 Bubba Bean 707 209 0 0 0 1,134 1979 William Andrews 1,202 309 0 0 0 1,332 1980 William Andrews 1,301 736 0 0 1,764 1981 William Andrews 573 503 0 0 1,763 1984 Gerald Riggs 1,486 277 0 0 1,763 1984 Gerald Riggs 1,327 136 0 0 1,763 1986 Gerald Riggs 1,327 136 0 0 1,763 1987 Gerald Riggs 1,327 136 0 0 1,763 1987 Gerald Riggs 1,327 196 0 0 1,724 1988 John Settle 1,024 570 0 0 1,122	1974	Gerald Tinker	5	12	195	704	0	916
1977 Haskel Stanback 873 261 0 0 1,134 1978 Bubba Bean 707 209 0 0 0 1,332 1979 William Andrews 1,023 309 0 0 1,332 1980 William Andrews 1,301 736 0 0 2,037 1982 William Andrews 1,567 609 0 0 1,764 1983 William Andrews 1,567 609 0 0 1,766 1984 Gerald Riggs 1,486 277 0 0 1,768 1985 Gerald Riggs 1,327 136 0 0 1,463 1987 Gerald Riggs 1,327 136 0 0 1,463 1988 John Settle 1,024 570 0 0 1,574 1989 Deion Sanders 0 1,22 0 0 1,122 1990 Deion Sanders 0 1,342 0 0 1,342 1991 Michael Haynes <td< td=""><td>1975</td><td>Dave Hampton</td><td>1,002</td><td>195</td><td>0</td><td>0</td><td>0</td><td>1,197</td></td<>	1975	Dave Hampton	1,002	195	0	0	0	1,197
1978 Bubba Bean 707 209 0 0 916 1979 William Andrews 1,023 309 0 0 0 1,332 1980 William Andrews 1,308 456 0 0 2,037 1981 William Andrews 1,301 736 0 0 2,037 1982 William Andrews 1,567 609 0 0 2,176 1984 Gerald Riggs 1,486 277 0 0 0 1,763 1985 Gerald Riggs 1,327 136 0 0 1,643 1986 Gerald Riggs 1,327 136 0 0 1,674 1988 John Settle 1,024 570 0 0 1,674 1989 Deion Sanders 0 0 250 851 153 1,224 1990 Deion Sanders 0 1,222 0 0 1,342 1991 Mic	1976	Rolland Lawrence	0	0	372	521	0	893
1979 William Andrews 1,023 309 0 0 1,332 1980 William Andrews 1,308 456 0 0 2,037 1981 William Andrews 1,567 609 0 0 2,037 1982 William Andrews 1,567 609 0 0 2,176 1984 Gerald Riggs 1,486 277 0 0 0 1,633 1985 Gerald Riggs 1,327 136 0 0 1,633 1986 Gerald Riggs 1,327 136 0 0 1,643 1987 Gerald Riggs 1,327 136 0 0 1,674 1988 John Settle 1,024 570 0 0 1,574 1989 Deion Sanders 0 8 307 725 52 1,076 1990 Deion Sanders 0 1,122 0 0 1,122 1991 Michael Haynes 0 1,212 0 0 1,343 1992 Deion S	1977	Haskel Stanback	873	261	0	0	0	1,134
1980 William Andrews 1,308 456 0 0 1,764 1981 William Andrews 1,301 736 0 0 2,037 1982 William Andrews 573 503 0 0 0 2,176 1983 William Andrews 1,567 609 0 0 1,763 1984 Gerald Riggs 1,486 277 0 0 1,763 1985 Gerald Riggs 1,327 136 0 0 1,763 1987 Gerald Riggs 875 199 0 0 0 1,643 1988 John Settle 1,024 570 0 0 1,594 1989 Deion Sanders 0 8 307 725 52 1,076 1989 Deion Sanders 0 1,122 0 0 1,122 1990 Deion Sanders 1,122 0 0 1,342 1991 Michael Haynes 1,133 1,184 383 278 1,983 1994 Tera	1978	Bubba Bean	707	209	0	0	0	916
1981 William Andrews 1,301 736 0 0 2,037 1982 William Andrews 573 503 0 0 0 2,176 1984 Gerald Riggs 1,486 277 0 0 0 1,763 1985 Gerald Riggs 1,719 267 0 0 1,986 1986 Gerald Riggs 1,327 136 0 0 1,643 1987 Gerald Riggs 875 199 0 0 1,074 1988 John Settle 1,024 570 0 0 1,524 1990 Deion Sanders 0 1,122 0 0 1,122 1992 Deion Sanders 4 45 41 1,067 1,442 1993 Erric Pegram 1,185 302 0 63 0 1,550 1994 Terace Mathis 0 1,342 0 0 1,342 1995 Eric Metcalf <td>1979</td> <td>William Andrews</td> <td>1,023</td> <td>309</td> <td>0</td> <td>0</td> <td>0</td> <td>1,332</td>	1979	William Andrews	1,023	309	0	0	0	1,332
1982 William Andrews 573 503 0 0 1,767 1983 William Andrews 1,567 609 0 0 0 2,176 1984 Gerald Riggs 1,486 277 0 0 0 1,763 1985 Gerald Riggs 1,327 136 0 0 1,463 1987 Gerald Riggs 875 199 0 0 0 1,463 1988 John Settle 1,024 570 0 0 0 1,594 1989 Deion Sanders 0 8 307 725 52 1,076 1990 Deion Sanders 0 0 250 851 153 1,254 1991 Michael Haynes 0 1,122 0 0 1,122 1992 Deion Sanders 4 45 41 1,067 1,414 1993 Erric Pegram 1,185 302 0 0 1,342	1980	William Andrews	1,308	456	0	0	0	1,764
1983 William Andrews 1,567 609 0 0 2,176 1984 Gerald Riggs 1,486 277 0 0 0 1,763 1985 Gerald Riggs 1,719 267 0 0 0 1,763 1986 Gerald Riggs 1,327 136 0 0 1,463 1987 Gerald Riggs 875 199 0 0 0 1,074 1988 John Settle 1,024 570 0 0 0 1,594 1989 Deion Sanders 0 8 307 725 52 1,076 1990 Deion Sanders 0 1,122 0 0 1,122 1991 Michael Haynes 0 1,122 0 0 1,342 1992 Deion Sanders 4 45 41 1,067 1,149 1993 Erric Pegram 1,185 302 0 63 0 1,937 1994 Terance Mathis 0 1,342 0 0 0	1981	William Andrews	1,301	736	0	0	0	2,037
1984 Gerald Riggs 1,486 277 0 0 0 1,763 1985 Gerald Riggs 1,719 267 0 0 0 1,866 1986 Gerald Riggs 1,327 136 0 0 0 1,463 1987 Gerald Riggs 875 199 0 0 0 1,774 1988 John Settle 1,024 570 0 0 1,754 1989 Deion Sanders 0 8 307 725 52 1,076 1990 Deion Sanders 0 1,122 0 0 1,122 1992 Deion Sanders 4 45 41 1,067 1,149 1993 Erric Pegram 1,185 302 0 0 1,342 1994 Terance Mathis 0 1,342 0 0 1,343 1995 Eric Metcalf 133 1,189 383 278 0 1,375	1982	William Andrews	573	503	0	0	0	1,076
1985 Gerald Riggs 1,719 267 0 0 1,986 1986 Gerald Riggs 1,327 136 0 0 1,463 1987 Gerald Riggs 875 199 0 0 0 1,074 1988 John Settle 1,024 570 0 0 0 1,594 1989 Deion Sanders 0 8 307 725 52 1,076 1990 Deion Sanders 0 0 250 851 153 1,254 1991 Michael Haynes 0 1,122 0 0 0 1,149 1992 Deion Sanders 4 45 41 1,067 0 1,342 1994 Terance Mathis 0 1,342 0 0 1,342 1995 Eric Metcalf 8 599 296 1,034 0 1,937 1997 Byron Hanspard 335 53 0 98	1983	William Andrews	1,567	609	0	0	0	2,176
1986 Gerald Riggs 1,327 136 0 0 1,463 1987 Gerald Riggs 875 199 0 0 0 1,74 1988 John Settle 1,024 570 0 0 0 1,594 1989 Deion Sanders 0 0 250 851 153 1,254 1990 Deion Sanders 0 1,122 0 0 0 1,122 1992 Deion Sanders 4 45 41 1,067 0 1,149 1993 Erric Pegram 1,185 302 0 63 0 1,342 1994 Terance Mathis 0 1,342 0 0 1,342 1995 Eric Metcalf 133 1,189 383 278 0 1,375 1997 Byron Hanspard 335 53 0 987 0 1,361 2000 Jamal Anderson 1,024 382 0	1984	Gerald Riggs	1,486	277	0	0	0	1,763
1987 Gerald Riggs 875 199 0 0 0 1,074 1988 John Settle 1,024 570 0 0 0 1,594 1989 Deion Sanders 0 8 307 725 52 1,076 1990 Deion Sanders 0 0 250 851 153 1,254 1991 Michael Haynes 0 1,122 0 0 0 1,122 1992 Deion Sanders 4 45 41 1,067 0 1,149 1993 Erric Pegram 1,185 302 0 63 0 1,342 1994 Terace Mathis 0 1,342 0 0 1,342 1995 Eric Metcalf 133 1,189 383 278 0 1,937 1997 Byron Hanspard 335 53 0 987 0 1,342 2000 Jamal Anderson 1,024 382	1985	Gerald Riggs	1,719	267	0	0	0	1,986
1988John Settle1,0245700001,5941989Deion Sanders08307725521,0761990Deion Sanders002508511531,2541991Michael Haynes01,1220001,1221992Deion Sanders445411,06701,1421993Erric Pegram1,18530206301,5501994Terance Mathis01,3420001,3421995Eric Metcalf1331,18938327801,9831996Eric Metcalf85992961,03401,9371997Byron Hanspard33553098701,4062000Jamal Anderson1,8463190001,4062001Darrick Vaughn002881,16401,4522003Allen Rossum002881,16401,4522004Allen Rossum004571,25001,7072005Warrick Dunn1,4162200001,3102007Jerious Norwood61327701,31702,2072008Jerious Norwood48933801,31102,1382009Eric Weems53502701,2140	1986	Gerald Riggs	1,327	136	0	0	0	1,463
1989Deion Sanders08307725521,0761990Deion Sanders002508511531,2541991Michael Haynes01,1220001,1221992Deion Sanders445411,06701,1491993Erric Pegram1,18530206301,5501994Terance Mathis01,3420001,3421995Eric Metcalf1331,18938327801,9831996Eric Metcalf85992961,03401,9371997Byron Hanspard33553098701,3751998Jamal Anderson1,8463190002,1651999Tim Dwight2866922094401,8612000Jamal Anderson1,0243820001,4912002Allen Rossum002,881,16401,4522003Allen Rossum0024571,25001,7072005Warrick Dunn1,4162200001,4362006Warrick Dunn1,140170001,3102007Jerious Norwood48933801,31102,1382009Eric Weems53502701,21401,587 <td>1987</td> <td>Gerald Riggs</td> <td>875</td> <td>199</td> <td>0</td> <td>0</td> <td>0</td> <td>1,074</td>	1987	Gerald Riggs	875	199	0	0	0	1,074
1990Deion Sanders002508511531,2541991Michael Haynes01,1220001,1221992Deion Sanders445411,06701,1491993Erric Pegram1,18530206301,5501994Terance Mathis01,3420001,3421995Eric Metcalf1331,18938327801,9831996Eric Metcalf85992961,03401,9371997Byron Hanspard33553098701,3751998Jamal Anderson1,8463190002,1651999Tim Dwight2866922094401,8612000Jamal Anderson1,0243820001,4912002Allen Rossum0024881,16401,4522003Allen Rossum004571,25001,7072005Warrick Dunn1,4162200001,6362006Warrick Dunn1,41627701,31702,2072008Jerious Norwood48933801,31102,1382009Eric Weems53502701,21401,4562010Michael Turner1,340168000 <td>1988</td> <td>John Settle</td> <td>1,024</td> <td>570</td> <td>0</td> <td>0</td> <td>0</td> <td>1,594</td>	1988	John Settle	1,024	570	0	0	0	1,594
1991Michael Haynes01,1220001,1221992Deion Sanders445411,06701,1491993Erric Pegram1,18530206301,5501994Terance Mathis01,3420001,3421995Eric Metcalf1331,18938327801,9831996Eric Metcalf85992961,03401,9371997Byron Hanspard33553098701,3751998Jamal Anderson1,8463190002,1651999Tim Dwight2866922094401,8612000Jamal Anderson1,0243820001,4912002Allen Rossum002881,16401,4522003Allen Rossum004571,25001,7072005Warrick Dunn1,4162200001,3102006Warrick Dunn1,140170001,3132,1382009Eric Weems53502701,21401,5872010Michael Turner1,371850001,4562011Michael Turner1,340168001,5082012Jacquizz Rodgers362402055201,356<	1989	Deion Sanders	0	8	307	725	52	1,076
1992Deion Sanders445411,06701,1491993Erric Pegram1,18530206301,5501994Terance Mathis01,3420001,3421995Eric Metcalf1331,18938327801,9831996Eric Metcalf85992961,03401,9371997Byron Hanspard33553098701,3751998Jamal Anderson1,8463190002,1651999Tim Dwight2866922094401,8612000Jamal Anderson1,0243820001,4062001Darrick Vaughn002881,16401,4522003Allen Rossum0024551,29101,8362004Allen Rossum004571,25001,7072005Warrick Dunn1,140170001,3102,2072006Warrick Dunn1,140170001,31302,1382009Eric Weems53502701,21401,5872010Michael Turner1,340168001,4562011Michael Turner1,340168001,5082012Jacquizz Rodgers36240205920 <t< td=""><td>1990</td><td>Deion Sanders</td><td>0</td><td>0</td><td>250</td><td>851</td><td>153</td><td>1,254</td></t<>	1990	Deion Sanders	0	0	250	851	153	1,254
1993Erric Pegram1,18530206301,5501994Terance Mathis01,3420001,3421995Eric Metcalf1331,18938327801,9831996Eric Metcalf85992961,03401,9371997Byron Hanspard33553098701,3751998Jamal Anderson1,8463190002,1651999Tim Dwight2866922094401,8612000Jamal Anderson1,0243820001,4912002Allen Rossum002881,16401,4522003Allen Rossum004571,25001,7072005Warrick Dunn1,4162200001,3102007Jerious Norwood61327701,31702,2072008Jerious Norwood48933801,31102,1382009Eric Weems53502701,21401,5872010Michael Turner1,3401680001,4562011Michael Turner1,340168001,5082012Jacquizz Rodgers362402059201,3562013Jacquizz Rodgers33234157501,248<	1991	Michael Haynes	0	1,122	0	0	0	1,122
1994Terance Mathis01,3420001,3421995Eric Metcalf1331,18938327801,9831996Eric Metcalf85992961,03401,9371997Byron Hanspard33553098701,3751998Jamal Anderson1,8463190002,1651999Tim Dwight2866922094401,8612000Jamal Anderson1,024382001,4062001Darrick Vaughn002881,16401,4522003Allen Rossum002881,129101,8362004Allen Rossum004571,25001,7072005Warrick Dunn1,4162200001,6362006Warrick Dunn1,140170001,8312007Jerious Norwood61327701,31702,2072008Jerious Norwood48933801,31102,1382010Michael Turner1,3401680001,5082011Michael Turner1,340168001,5082012Jacquizz Rodgers362402059201,3562013Jacquizz Rodgers33234157501,248<	1992	Deion Sanders	4	45	41	1,067	0	1,149
1995Eric Metcalf1331,18938327801,9831996Eric Metcalf85992961,03401,9371997Byron Hanspard33553098701,3751998Jamal Anderson1,8463190002,1651999Tim Dwight2866922094401,8612000Jamal Anderson1,0243820001,4062001Darrick Vaughn002881,16401,4522003Allen Rossum0024551,29101,8362004Allen Rossum004571,25001,7072005Warrick Dunn1,4162200001,4312007Jerious Norwood613277701,31702,2072008Jerious Norwood48933801,31102,1382009Eric Weems53502701,21401,5872010Michael Turner1,371850001,4562011Michael Turner1,340168001,4562012Jacquizz Rodgers362402059201,5682013Jacquizz Rodgers33234157501,248	1993	Erric Pegram	1,185	302	0	63	0	1,550
1996Eric Metcalf85992961,03401,9371997Byron Hanspard33553098701,3751998Jamal Anderson1,8463190002,1651999Tim Dwight2866922094401,8612000Jamal Anderson1,0243820001,4062011Darrick Vaughn002881,16401,4522003Allen Rossum005451,29101,8362004Allen Rossum004571,25001,7072005Warrick Dunn1,4162200001,6362006Warrick Dunn1,140170001,31702,2072008Jerious Norwood61327701,31702,1382009Eric Weems53502701,21401,5872010Michael Turner1,3401680001,4562011Michael Turner1,3401680001,5862012Jacquizz Rodgers362402059201,3562013Jacquizz Rodgers33234157501,248	1994	Terance Mathis	0	1,342	0	0	0	1,342
1997Byron Hanspard33553098701,3751998Jamal Anderson1,8463190002,1651999Tim Dwight2866922094401,8612000Jamal Anderson1,0243820001,4062001Darrick Vaughn0001,49101,4912002Allen Rossum002881,16401,4522003Allen Rossum005451,29101,8362004Allen Rossum004571,25001,7072005Warrick Dunn1,4162200001,6362006Warrick Dunn1,140170001,31702,2072008Jerious Norwood61327701,31702,1382009Eric Weems53502701,21401,5872010Michael Turner1,3401680001,5082012Jacquizz Rodgers362402059201,3562013Jacquizz Rodgers33234157501,248	1995	Eric Metcalf	133	1,189	383	278	0	1,983
1998Jamal Anderson1,8463190002,1651999Tim Dwight2866922094401,8612000Jamal Anderson1,0243820001,4062001Darrick Vaughn0001,49101,4912002Allen Rossum002881,16401,4522003Allen Rossum005451,29101,8362004Allen Rossum004571,25001,7072005Warrick Dunn1,4162200001,6362006Warrick Dunn1,140170001,3102007Jerious Norwood61327701,31702,2072008Jerious Norwood48933801,31102,1382009Eric Weems53502701,21401,5872010Michael Turner1,3401680001,5082012Jacquizz Rodgers362402059201,3562013Jacquizz Rodgers33234157501,248	1996	Eric Metcalf	8	599	296	1,034	0	1,937
1999Tim Dwight2866922094401,8612000Jamal Anderson1,0243820001,4062001Darrick Vaughn0001,49101,4912002Allen Rossum002881,16401,4522003Allen Rossum005451,29101,8362004Allen Rossum004571,25001,7072005Warrick Dunn1,4162200001,6362006Warrick Dunn1,1401700001,3102007Jerious Norwood61327701,31702,2072008Jerious Norwood48933801,31102,1382009Eric Weems53502701,21401,5872010Michael Turner1,3401680001,5082012Jacquizz Rodgers362402059201,3562013Jacquizz Rodgers33234157501,248	1997	Byron Hanspard	335	53	0	987	0	1,375
2000Jamal Anderson1,0243820001,4062001Darrick Vaughn0001,49101,4912002Allen Rossum002881,16401,4522003Allen Rossum005451,29101,8362004Allen Rossum004571,25001,7072005Warrick Dunn1,4162200001,6362006Warrick Dunn1,140170001,3102007Jerious Norwood61327701,31702,2072008Jerious Norwood48933801,31102,1382009Eric Weems53502701,21401,5872010Michael Turner1,3401680001,5082012Jacquizz Rodgers362402059201,3562013Jacquizz Rodgers33234157501,248	1998	Jamal Anderson	1,846	319	0	0	0	2,165
2001Darrick Vaughn0001,49101,4912002Allen Rossum002881,16401,4522003Allen Rossum005451,29101,8362004Allen Rossum004571,25001,7072005Warrick Dunn1,4162200001,6362006Warrick Dunn1,1401700001,3102007Jerious Norwood61327701,31702,2072008Jerious Norwood48933801,31102,1382009Eric Weems53502701,21401,5872010Michael Turner1,3401680001,5082012Jacquizz Rodgers362402059201,3562013Jacquizz Rodgers33234157501,248	1999	Tim Dwight	28	669	220	944	0	1,861
2002Allen Rossum002881,16401,4522003Allen Rossum005451,29101,8362004Allen Rossum004571,25001,7072005Warrick Dunn1,4162200001,6362006Warrick Dunn1,1401700001,3102007Jerious Norwood61327701,31702,2072008Jerious Norwood48933801,31102,1382009Eric Weems53502701,21401,5872010Michael Turner1,3401680001,5082012Jacquizz Rodgers362402059201,3562013Jacquizz Rodgers33234157501,248	2000	Jamal Anderson	1,024	382	0	0	0	1,406
2003Allen Rossum005451,29101,8362004Allen Rossum004571,25001,7072005Warrick Dunn1,4162200001,6362006Warrick Dunn1,1401700001,3102007Jerious Norwood61327701,31702,2072008Jerious Norwood48933801,31102,1382009Eric Weems53502701,21401,5872010Michael Turner1,3401680001,5082012Jacquizz Rodgers362402059201,3562013Jacquizz Rodgers33234157501,248	2001	Darrick Vaughn	0	0	0	1,491	0	1,491
2004Allen Rossum004571,25001,7072005Warrick Dunn1,4162200001,6362006Warrick Dunn1,1401700001,3102007Jerious Norwood61327701,31702,2072008Jerious Norwood48933801,31102,1382009Eric Weems53502701,21401,5872010Michael Turner1,371850001,4562011Michael Turner1,340168001,5082012Jacquizz Rodgers362402059201,3562013Jacquizz Rodgers33234157501,248	2002	Allen Rossum	0	0	288	1,164	0	1,452
2005Warrick Dunn1,4162200001,6362006Warrick Dunn1,1401700001,3102007Jerious Norwood61327701,31702,2072008Jerious Norwood48933801,31102,1382009Eric Weems53502701,21401,5872010Michael Turner1,371850001,4562011Michael Turner1,340168001,5082012Jacquizz Rodgers362402059201,3562013Jacquizz Rodgers33234157501,248	2003	Allen Rossum	0	0	545	1,291	0	1,836
2006Warrick Dunn1,1401700001,3102007Jerious Norwood61327701,31702,2072008Jerious Norwood48933801,31102,1382009Eric Weems53502701,21401,5872010Michael Turner1,371850001,4562011Michael Turner1,340168001,5082012Jacquizz Rodgers362402059201,3562013Jacquizz Rodgers33234157501,248	2004	Allen Rossum	0	0	457	1,250	0	1,707
2007Jerious Norwood61327701,31702,2072008Jerious Norwood48933801,31102,1382009Eric Weems53502701,21401,5872010Michael Turner1,371850001,4562011Michael Turner1,3401680001,5082012Jacquizz Rodgers362402059201,3562013Jacquizz Rodgers33234157501,248	2005	Warrick Dunn	1,416	220	0	0	0	1,636
2008Jerious Norwood48933801,31102,1382009Eric Weems53502701,21401,5872010Michael Turner1,371850001,4562011Michael Turner1,3401680001,5082012Jacquizz Rodgers362402059201,3562013Jacquizz Rodgers33234157501,248	2006	Warrick Dunn	1,140	170	0	0	0	1,310
2009Eric Weems53502701,21401,5872010Michael Turner1,371850001,4562011Michael Turner1,3401680001,5082012Jacquizz Rodgers362402059201,3562013Jacquizz Rodgers33234157501,248	2007	Jerious Norwood	613	277	0	1,317	0	2,207
2010Michael Turner1,371850001,4562011Michael Turner1,3401680001,5082012Jacquizz Rodgers362402059201,3562013Jacquizz Rodgers33234157501,248	2008	Jerious Norwood	489	338	0	1,311	0	2,138
2011 Michael Turner 1,340 168 0 0 1,508 2012 Jacquizz Rodgers 362 402 0 592 0 1,356 2013 Jacquizz Rodgers 332 341 575 0 1,248	2009	Eric Weems	53	50	270	1,214	0	1,587
2011 Michael Turner 1,340 168 0 0 1,508 2012 Jacquizz Rodgers 362 402 0 592 0 1,356 2013 Jacquizz Rodgers 332 341 575 0 1,248	2010	Michael Turner	1,371	85	0	0	0	1,456
2013 Jacquizz Rodgers 332 341 575 0 1,248	2011	Michael Turner	1,340	168	0	0	0	
2013 Jacquizz Rodgers 332 341 575 0 1,248	2012	Jacquizz Rodgers	362	402	0	592	0	
2014 Devin Hester 36 504 240 1,128 0 1,908	2013	Jacquizz Rodgers	332	341		575	0	
	2014	Devin Hester	36	504	240	1,128	0	1,908

ALL PURPOSE YARDS

YEAR	PLAYER	RUSH	REC	PT RET	KO RET	INT RET	TOTAL
2015	Julio Jones	0	1,871	0	0	0	1,871
2016	Devonta Freeman	1,079	462	0	0	0	1,541

OFFENSIVE & DEFENSIVE RANKINGS

OFFENSE

BY YARDS 1970-2013 (NFL RANK)

YEAR	TOTAL	RUSH	PASS	
2016	415.8 (2)	120.5 (5)	295.3 (3)	
		100.4 (19)		
		93.6 (24)		
		77.9 (32)		
		87.3 (29)		
		114.6 (17)		
		118.2 (12)		
		117.3 (15)		
		152.7 (2)		
		95.0 (26)		
		183.7 (1)		
		159.1 (1)		
		167.0 (1)		
		121.8 (14)		
		148.0 (4)		
		110.8 (16)		
		75.9 (28)		
		74.8 (30)		
		131.3 (6)		
		102.7 (19)		
		91.3 (27)		
		87.1 (27)		
		99.4 (23)		
		79.4 (27)		
		104.0 (16)		
		99.6 (21)		
		72.2 (28)		
		126.0 (14)		
		86.5 (28)		
		157.8 (3)		
		154.1 (3)		
		124.6 (15)		
		139.0 (11)		
		131.2 (9)		
		122.8 (18)		
		150.3 (5)		
		137.5 (16)		
1978		103.8 (27)	150.1 (16)	
		135.0 (17)		
		120.6 (25)		
		128.1 (19)		
		106.6 (21)		
		145.5 (10)		
		149.4 (9)		
		121.6 (16)		
		114.3 (15)		

DEFFENSE

BY YARDS 1970-2013 (NFL RANK)

YEAR	TOTAL	RUSH	PASS
2016	371.2 (25)	104.5 (17)	266.7 (28)
2015	347.6 (16)	105.0 (14)	242.6 (18)
2014	378.2 (8)	93.6 (24)	284.6 (5)
2013	343.1 (14)	77.9 (32)	265.2 (7)
2012	369.1 (8)	87.3 (29)	281.8 (6)
		114.6 (17)	
		118.2 (12)	
		117.3 (15)	
		152.7 (2)	
		95.0 (26)	
		183.7 (1)	
		159.1 (1)	
		167.0 (1)	
		121.8 (14)	
		148.0 (4)	
		110.8 (16)	
		75.9 (28)	
		74.8 (30)	
		131.3 (6)	
		102.7 (19)	
		91.3 (27)	
		87.1 (27)	
		78.1 (28)	
		99.4 (23)	
		79.4 (27)	
		104.0 (16)	
		99.6 (21)	
		72.2 (28) 126.0 (14)	
		86.5 (28)	
		157.8 (3)	
		157.8 (3)	
		124.6 (15)	
		139.0 (11)	
		131.2 (9)	
		122.8 (18)	
		150.3 (5)	
		137.5 (16)	
		103.8 (27)	
		135.0 (17)	
		120.6 (25)	
		128.1 (19)	
		106.6 (21)	
		145.5 (10)	
		149.4 (9)	
		121.6 (16)	
1970	245.1 (23)	114.3 (15)	130.8 (23)

ALL-TIME STARTING QUARTERBACKS

YEAR-BY-YEAR RESULTS

YEAR	QUARTERBACK	RECORD	YEAR	QUART
1966	Randy Johnson			Scott Ca
	Dennis Claridge	0-3		Hugh Mi
1967	Randy Johnson		1991	Chris Mil
	Steve Sloan	0-1		Billy Joe
	Terry Nofsinger	0-1	1992	Chris Mil
1968	Randy Johnson	1-6		Billy Joe
	Bob Berry	1-6		Wade W
1969	Bob Berry		1993	Bobby He
	Randy Johnson	2-3		Chris Mil
	Bruce Lemmerman			Billy Joe
1970	Bob Berry	3-7-2	1994	Jeff Geor
	Randy Johnson	1-1	1995	Jeff Geor
1971	Bob Berry	4-6-1	1996	Bobby He
	Dick Shiner			Jeff Geor
1972	Bob Berry	7-7	1997	Chris Ch
1973	Bob Lee			Billy Joe
	Dick Shiner			Tony Gra
1974	Bob Lee		1998	Chris Ch
	Pat Sullivan			Steve De
	Kim McQuilken			Tony Gra
1975	Steve Bartkowski		1999	Chris Ch
	Kim McQuilken			Tony Gra
	Pat Sullivan			Danny Ka
1976	Steve Bartkowski		2000	Chris Ch
	Kim McQuilken			Doug Joł
	Scott Hunter			Danny Ka
1977	Scott Hunter		2001	Chris Ch
1070	Steve Bartkowski		2002	Michael
1978	Steve Bartkowski		2002	Michael
1070	June Jones		2002	Doug Joł
1979	Steve Bartkowski		2003	Doug Joł
1000	June Jones			Kurt Kitt Michael
1980 1981	Steve Bartkowski Steve Bartkowski		2004	Michael
1981	Steve Bartkowski		2004	Matt Sch
1982	Steve Bartkowski		2005	Michael
1903	Mike Moroski		2005	Matt Sch
1984	Steve Bartkowski		2006	Michael
1904	Mike Moroski		2000	Joey Har
1985	Steve Bartkowski		2007	Chris Red
1905	Dave Archer			Byron Le
1986	Dave Archer		2008	Matt Rya
1700	Turk Schonert		2008	Matt Rya
1987	Dave Archer		2007	Chris Red
1707	Scott Campbell		2010	Matt Rya
	Erik Kramer		2010	Matt Rya
	Chris Miller		2012	Matt Rya
1988	Chris Miller		2012	Matt Rya
1200	Steve Dils		2013	Matt Rya
1989	Chris Miller		2014	Matt Rya
	Hugh Millen		2015	Matt Rya
1990	Chris Miller		2010	iviall Nyd
1220				

(EAR	QUARTERBACK	RECORD
	Scott Campbell	0-2
	Hugh Millen	
991	Chris Miller	9-5
	Billy Joe Tolliver	1-1
992	Chris Miller	
	Billy Joe Tolliver	2-3
	Wade Wilson	1-2
993	Bobby Hebert	5-9
	Chris Miller	0-1
	Billy Joe Tolliver	1-0
994	Jeff George	7-9
995	Jeff George	
996	Bobby Hebert	
	Jeff George	0-3
997	Chris Chandler	7-7
	Billy Joe Tolliver	0-1
	Tony Graziani	
998	Chris Chandler	
	Steve DeBerg	
	Tony Graziani	
999	Chris Chandler	
	Tony Graziani	
	Danny Kanell	
2000	Chris Chandler	
	Doug Johnson	
	Danny Kanell	
2001	Chris Chandler	
	Michael Vick	
2002	Michael Vick	
	Doug Johnson	
2003	Doug Johnson	
	Kurt Kittner	
	Michael Vick	
2004	Michael Vick	
	Matt Schaub	0-1
2005	Michael Vick	
	Matt Schaub	
2006	Michael Vick	
2007	Joey Harrington	3-7
	Chris Redman	
	Byron Leftwich	0-2
2008	Matt Ryan	11-5
2009	Matt Ryan	
	Chris Redman	
2010	Matt Ryan	
2011	Matt Ryan	
2012	Matt Ryan	
2013	Matt Ryan	
2014	Matt Ryan	
2015	Matt Ryan	
2016	Matt Ryan	
	-	

PRESEASON RESULTS

1966 (1-4)

Philadelphia at Atlanta (20,072)	7-9
Atlanta at St. Louis (34,303)	.10-20
NY Giants at Atlanta (Nashville - 20,945).	7-14
Cleveland at Atlanta (48,548)	3-42
San Francisco vs. Atlanta (Columbia - 21,780).	24-17

1967 (2-2-1)

Atlanta at NY Giants (Ithaca - 20,000) 10-10
Atlanta at Miami (50,822) 27-17
Cleveland at Atlanta (52,240)
Atlanta vs. Minnesota (Cleveland - 84,236) . 3-16
Atlanta at New Orleans (67,486)14-27

1968 (1-4)

Atlanta vs. Washington (Tampa - 42,180) 14-16
Atlanta vs. NY Giants (Nashville - 14,555)13-17
Atlanta vs. NY Jets (Birmingham - 27,406). 12-27
NO at Atlanta (49,832) 16-10
Atlanta at Miami (36,122) 13-19

1969 (2-4)

Philadelphia vs. Atlanta (Portland - 21,625) 13-7
Atlanta at Boston (24,084)
Washington at Atlanta (56,990)7-24
Atlanta at New Orleans (69,898)17-21
Atlanta at Kansas City (37,273) 10-14
Atlanta vs. G.B. (Canton - 17,411)

1970 (4-1)

NY Jets vs. Atlanta (Winston-Salem - 19,700)	.33-7
Atlanta at Washington (35,186)	13-21
Kansas City at Atlanta (56,990)	22-17
Atlanta at Buffalo (30,869)	10-7
Atlanta at Miami (50,259)	20-17

1971 (3-2)

Atlanta at Kansas City (37,403)	. 10-12
Denver vs. Atlanta (Memphis - 22,474)	. 27-10
Buffalo at Atlanta (53,090)	.35-24
Atlanta at New England (48,631)	.45-35
Atlanta at San Diego (32,555)	. 14-21

1972 (1-4)

Atlanta at San Diego (41,404)	7-30
Pittsburgh at Atlanta (53,288)	17-31
Atlanta at Miami (75,372)	.10-24
New York Jets at Atlanta (37,806)	3-9
Atlanta at Cincinnati (55,804)	.44-14

1973 (2-3)

Atlanta vs. Baltimore (57,122)	.10-34
Atlanta vs. New England (56,238)	. 10-27
Atlanta vs. Cleveland (Knoxville - 40,831).	. 20-17
Atlanta vs. Cincinnati (55,863)	. 31-20
Atlanta at Pittsburgh (50,350)	0-19

1974 (4-2)

Atlanta at Philadelphia (15,379)	. 23-7
Atlanta at Oakland (Berkeley - 34,319)	16-28
Atlanta vs. Cincinnati (Grant Field 44,127) .	. 13-7
Atlanta at Houston (27,116)	.10-6
Atlanta vs. Baltimore (50,085)	. 7-23
Atlanta at Denver (43,253)	20-14

1975 (3-3)

Atlanta at Washington (18,444)	. 16-14
Atlanta vs. Baltimore (Lincoln, Neb - 43,09	7)3-10
Atlanta vs. Oakland (39,878)	22-7
Atlanta vs. N.Y. Jets (34,387)	. 16-13
Atlanta vs. Buffalo (Tampa, Fla 41,212)	. 14-16
Atlanta vs. Philadelphia (28,675)	. 14-17

1976 (2-4)

Atlanta vs. Washington (38,808) 10-17 Atlanta vs. Cleveland (Stillwater, Okla - 24,227)7-31 Atlanta at Tampa Bay (Jacksonville, Fla. - 11,342)3-17 Atlanta vs. New England (23,495) 17-28 Atlanta vs. Baltimore (24,986) 21-7 Atlanta at Green Bay (Milw - 54,989) 26-7

1977 (3-3)

Atlanta at St. Louis (24,667)	.3-0
Atlanta vs. N.Y. Jets (28,954)	2-17
Atlanta vs. Denver (21,239)	2-10
Atlantavs. Tampa Bay (Orlando - 31,123) 3	0-21
Atlanta at Kansas City (22,748)2	4-16
Atlanta at New England (41,346)10	0-29

1978 (2-2)

Atlanta at NY Jets (31,480)	. 20-17
Atlanta at Pittsburgh (46,444)	7-13
Atlanta vs. Philadelphia (51,306)	7-24
Atlanta at Washington (29,487)	10-7

1979 (0-4)

Atlanta vs. New England (53,228)	14-37
Atlanta at St. Louis (39,705)	17-42
Atlanta vs. Washington (52,478)	. 6-16
Atlanta at Green Bay (55,416)	35-45

1980 (1-3)

Atlanta at Seattle (59,555)	10-14
Atlanta vs. Pittsburgh (55,695)	14-17
Atlanta at San Diego (47,184)	. 9-17
Atlanta vs. Baltimore (42,983)	51-35

1981 (2-3)

Atlanta vs. Cleveland (Canton, Ohio - 23,921) 10	-24
Atlanta at Oakland (42,697)16	5-17
Atlanta vs. NY Jets (51,163) 21	-20
Atlanta at Minnesota (42,908) 19	-20
Atlanta vs. Tampa Bay (53,688)	27-7

PRESEASON RESULTS

1982 (2-2)

Atlanta vs. Minnesota (49,831)	20-17
Atlanta at Baltimore (Phoenix - 56,748)	.3-34
Atlanta vs. Philadelphia (51,175)	24-21
Atlanta at Tampa Bay (62,933)	.0-34

1983 (2-2)

Atlanta vs. Washington (46,052) 13-10
Atlanta at Denver (73,199) 10-21
Atlanta at Tampa Bay (57,237) 6-17
Atlanta vs. Baltimore (37,420) 10-7

1984 (1-3)

Atlanta at Minnesota (51,693)	. 6-37
Atlanta at New Orleans (58,502)	21-31
Atlanta vs. Tampa Bay (29,610)	52-21
Atlanta vs. Denver (30,988)	13-24

1985 (2-2)

Atlanta vs. Washington (30,574)	. 14-17
Atlanta at Tampa Bay (34,040)	23-17
Atlanta at Green Bay (Milw - 49,703)	24-28
Atlanta vs. Miami (32,768)	. 19-17

1986 (2-2)

Atlanta vs. NY Giants (25,445)	31-24
Atlanta at Tampa Bay (28,797)	20-17
Atlanta vs. Cleveland (33,637)	21-27
Atlanta at Washington (52,619)	21-29

1987 (1-3)

Atlanta vs. Buffalo (31,166)	19-14
Atlanta at Kansas City (39,164)	10-13
Atlanta vs. Cleveland (35,960)	3-23
Atlanta vs. New England (Jacksonville - 59,129)	13-14

1988 (2-2)

Atlanta at New England (32,949)	34-30
Atlanta vs. Kansas City (23,369)	. 13-27
Atlanta vs. Tampa Bay (18,141)	. 19-14
Atlanta at Washington (Birmingham - 51,400	0)17-34

1989 (1-3)
Atlanta at Philadelphia (40,145) 17-23
Atlanta at Tampa Bay (28,330)0-27
Atlanta vs. New England (21,118)
Atlanta at Buffalo (Jacksonville- 41,813) 36-17

1990 (4-0)

Atlanta at Washington (Chapel Hill, N.C 52,036)) 31-27
Atlanta vs. Cincinnati (43,472)	34-17
Atlanta at Green Bay (Milwaukee 51,069)	.17-14
Atlanta at New England (24,106)	45-14

1991 (2-2)

Atlanta vs. L.A. Rams (Jacksonville 66,531)	38-17
Atlanta at Houston (52,140)	. 36-7
Atlanta vs. Tampa Bay (41,983)	. 7-12
Atlanta at Dallas (53,689) OT	17-20

1992 (1-3)

Atlanta at Cleveland (59,566)	0-7
Atlanta at Tampa Bay (37,000)	28-40
Atlanta vs. Philadelphia (66,834)	.20-10
Atlanta vs. Buffalo (62,565)	. 21-27

1993 (1-3)

Atlanta vs. Miami (51,798)	. 27-28
Atlanta vs. Tampa Bay (49,108)	.20-10
Atlanta at Philadelphia (54,425)	.20-37
Atlanta at Buffalo (51,232)	. 16-17

1994 (3-2)

Atlanta at S.D (23,185) (HOF Game, Canton, Ohio). 21-17
Atlanta at Denver (72,231) 16-37
Atlanta vs. Buffalo (46,595) 27-7
Atlanta at Cleveland (51,602)7-28
Atlanta vs. Philadelphia (40,780) 20-12

1995 (2-2)

Atlanta at Philadelphia (43,678)	17-25
Atlanta vs. Miami (42,579)	37-0
Atlanta vs. Cleveland (41,813)	19-10
Atlanta at Buffalo (41,765)1	4-20

1996 (2-2)

Atlanta at Seattle (30,284)	17-19
Atlanta at Tampa Bay (32,855)	0-16
Atlanta vs. Oakland (30,553)	27-6
Atlanta vs. Arizona (29,306)	. 31-30

1997 (1-3)

Atlanta at Detroit (40,425)	17-20
Atlanta vs. Tampa Bay (34,219)	.17-12
Atlanta vs. Washington (37,984)	31-35
Atlanta at Jacksonville (67,743)	17-26

-23 **1998 (2-2)**

Atlanta vs. Detroit (47,653)	. 35-31
Atlanta vs. Baltimore (44,843)	6-19
Atlanta at Tennessee (65,729)	3-17
Atlanta at Cincinnati (39,651)	. 28-16

1999 (2-2)

Atlanta vs. Detroit (47,653)	35-31
Atlanta vs. Baltimore (44,843)	6-19
Atlanta at Tennessee (65,729)	3-17
Atlanta at Cincinnati (39,651)	28-16

PRESEASON RESULTS

2000 (4-1)

Atlanta at Indianapolis (47,985)	. 20-13
Atlanta at Dallas (42,178) (American Bowl, Tokyo Japa	n)20-9
Atlanta vs. Cincinnati (38,346)	. 31-16
Atlanta vs. San Diego (38,384)	. 14-28
Atlanta at Jacksonville (55,946)	. 31-20

2001 (3-1)

Atlanta vs. Pittsburgh (44,275)	. 16-17
Atlanta at NY Jets (76,658)	.20-10
Atlanta at Washington (67,211)	27-6
Atlanta vs. Tampa Bay (44,162)	36-7

2002 (4-0)

Atlanta vs. Jacksonville (43,264)	. 23-13
Atlanta vs. NY Giants (67,204)	.36-24
Atlanta at Dallas (62,942)	. 21-19
Atlanta at Cincinnati (40,530)	. 27-14

2003 (0-4)

Atlanta vs. Green Bay (68,818)	21-27
Atlanta vs. Baltimore (68,237)	10-13
Atlanta at Miami (59,093)	21-30
Atlanta at Cleveland (69,618)	.9-20

2004 (2-2)

Atlanta at Baltimore (69,299)	0-24
Atlanta vs. Minnesota (70,623)	. 27-24
Atlanta vs. Cincinnati (70,331)	. 37-10
Atlanta at Washington (72,892)	0-27

2005 (4-1)

Atlanta at Indianapolis (Tokyo, Japan, 45,203)27-21
Atlanta vs. Baltimore (67,123) 16-3
Atlanta vs. Tennessee (69,327) 21-24
Atlanta at Jacksonville (60,596) 23-7
Atlanta at Miami (71,616) 20-17

2006 (2-2)

Atlanta vs. New England (69,283)	.26-23
Atlanta at Green Bay (69,845)	.10-38
Atlanta at Tennessee (69,143)	20-6
Atlanta vs. Jacksonville (70,616)	. 17-20

2007 (3-1)

Atlanta at NY Jets (75,767)	16-31
Atlanta at Buffalo (50,577)	13-10
Atlanta vs. Cincinnati (65,525)	24-19
Atlanta vs. Baltimore (71,377)	13-10

2008 (2-2)

Atlanta at Jacksonville (63,194)	. 17-20
Atlanta vs. Indianapolis (59,693)	9-16
Atlanta vs. Tennessee (47,318)	17-3
Atlanta at Baltimore (70,149)	10-9

2009 (2-2)

Atlanta at Detroit (34,785)	.26-27
Atlanta at St. Louis (46,958)	. 20-13
Atlanta vs. San Diego (66,718)	. 27-24
Atlanta vs. Baltimore (66,610)	3-20

2010 (2-2)

Atlanta vs. Kansas City (65,726)	.20-10
Atlanta vs. New England (66,783)	.10-28
Atlanta at Miami (59,144)	16-6
Atlanta at Jacksonville (61,802)	9-13

2011 (0-4)

Atlanta vs. Miami (67,038)	23-28
Atlanta at Jacksonville (60,815)	13-15
Atlanta at Pittsburgh (56,754)	16-34
Atlanta vs. Baltimore (67,216)	7-21

2012 (1-3)

Atlanta vs. Baltimore (68,449)	17-31
Atlanta vs. Cincinnati (68,541)	. 19-24
Atlanta at Miami (41,550)	23-6
Atlanta at Jacksonville (62,362)	. 14-24

2013 (0-4)

Atlanta vs. Cincinnati (69,076)	.10-34
Atlanta at Baltimore (70,527)	. 23-27
Atlanta at Tennessee (69,143)	. 16-27
Atlanta vs. Jacksonville (69,555)	. 16-20

2014 (2-2)

Atlanta vs. Miami (68,540)	. 16-10
Atlanta at Houston (71,644)	7-32
Atlanta vs Tennessee (68,957)	. 17-24
Atlanta at Jacksonville (59,031)	. 24-14

2015 (2-2)

Atlanta vs. Tennessee (67,326)	31-24
Atlanta at NY Jets (78,160)	22-30
Atlanta at Miami (60,661)	9-13
Atlanta vs. Baltimore (67,393)	20-19

2016 (3-1)

 Atlanta vs. Washington (65.340)
 23-17

 Atlanta at Cleveland (58,327)
 24-13

 Atlanta at Miami (Orlando) (45,974)
 6-17

 Atlanta vs. Jacksonville (67,385)
 17-15

2017 (0-4)

Atlanta at Miami (64,271)	23-20
Atlanta at Pittsburgh (48,809)	17-13
Atlanta vs. Arizona (70,237)	24-14
Atlanta vs. Jacksonville (69,472)	13-7

ATLANTA VS. ARIZONA

Cardinals lead series, 15-14

Cardinals lead postseason, 1-0

Cardina	als lead postseason, I-O
1966	Falcons 16-10 (A)
1968	Cardinals 17-12 (StL)
1971	Cardinals
1973	Cardinals 32-10 (A)
1975	Cardinals 23-20 (StL)
1978	Cardinals42-21 (StL)
1980	Falcons
1981	Falcons
1982	Cardinals
1986	Falcons
1987	Cardinals
1989	Cardinals
1990	Cardinals (A)
1991	Cardinals 16-10 (Phx)
1992	Falcons
1993	Cardinals 27-10 (A)
1994	Falcons10-6 (A)
1995	Cardinals
1997	Cardinals
1999	Falcons
2001	Falcons
2004	Falcons
2006	Falcons
2007	Cardinals
*2008	Cardinals
2010	Falcons 41-7 (A)
2012	Falcons
2013	Cardinals 27-13 (Arz)
2014	Falcons
2016	Falcons
Points-Cardinals 621, Falcons 662	
*Postseason Points: Cardinals 30, Falcons 24	

ATLANTA VS. BALTIMORE

Baltimore lead series, 3-2		
1999	Ravens19-13 (A)(OT)	
2002	Falcons 20-17 (A)	
2006	Ravens 24-10 (B)	
2010	Falcons 26-21 (A)	
2014	Raves 29-7 (B)	
Points-Ravens 110, Falcons 76		

ATLANTA VS. BUFFALO

Falcons lead series, 7-4

1973	Bills 17-6 (A)
1977	Bills 3-0 (B)
1980	Falcons 30-14 (B)
1983	Falcons 31-14 (A)
1989	Falcons
1992	Bills41-14 (B)
1995	Bills23-17 (B)
2001	Falcons

2005	Falcons 24-21 (B)
2009	Falcons 31-3 (A)
2013	Falcons
Points-I	Bills 220, Falcons 250

ATLANTA VS. CAROLINA

Falcons lead series, 27-17

Falcons	i lead series, 27-17
1995	Falcons 23-20 (A)(OT)
	Panthers
1996	Panthers 29-6 (C)
	Falcons 20-17 (A)
1997	Panthers
	Panthers
1998	Falcons
	Falcons 51-23 (A)
1999	Falcons
	Panthers
2000	Falcons 15-10 (C)
	Falcons
2001	Falcons 24-16 (A)
	Falcons 10-7 (C)
2002	Falcons 30-0 (A)
	Falcons 41-0 (C)
2003	Panthers 23-3 (C)
	Falcons
2004	Falcons 27-10 (C)
	Falcons
2005	Panthers 24-6 (C)
	Panthers 44-11 (A)
2006	Falcons
	Panthers 10-3 (A)
2007	Panthers
	Falcons 20-13 (C)
2008	Panthers
	Falcons
2009	Falcons
	Panthers
2010	Falcons
0.011	Falcons
2011	Falcons
2012	Falcons
2012	Falcons
2012	Panthers
2013	Panthers
2014	Panthers
2014	Falcons
2015	Panthers
2013	Falcons
2016	Falcons
2010	Falcons
Points-	Falcons 965, Panthers 848
runits-raicons 703, railliers 040	

ATLANTA VS. CHICAGO

Bears	lead	series,	14-12
-------	------	---------	-------

1966	Bears
1967	Bears 23-14 (A)
1968	Falcons16-13 (C)
1969	Falcons
1970	Bears
1972	Falcons
1973	Falcons 46-6 (A)
1974	Falcons
1976	Falcons 10-0 (C)
1977	Falcons 16-10 (C)
1978	Bears
1980	Falcons
1983	Falcons 20-17 (C)
1985	Bears
1986	Bears 13-10 (A)
1990	Bears
1992	Bears
1993	Bears
1998	Falcons
2001	Bears
2002	Bears
2005	Bears 16-3 (C)
2008	Falcons
2009	Falcons 21-14 (A)
2011	Bears
2014	Bears
(Points	-Bears 498, Falcons 447)

(Points-Bears 498, Falcons 447)

ATLANTA VS. CINCINNATI

Bengals lead series, 8-5

1971	Falcons
1975	Bengals 21-14 (A)
1978	Bengals 37-7 (C)
1981	Bengals
1984	Bengals 35-14 (C)
1987	Bengals16-10 (A)
1990	Falcons 38-17 (A)
1993	Bengals
1996	Bengals41-31 (C)
2002	Falcons
2006	Falcons
2010	Falcons
2014	Bengals24-10 (C)
(Points	Bengals 310 Falcons 276)

(Points-Bengals 310, Falcons 276)

ATLANTA VS. CLEVELAND

Browns lead series, 11-3

1966	Browns	49-17 (A)
1968	Browns	30-7 (C)
1971	Falcons	31-14 (C)
1976	Browns	20-17 (A)
1978	Browns	24-16 (A)
1981	Browns	28-17 (C)

1984	Browns 23-7 (A)
1987	Browns
1990	Browns
1993	Falcons17-14 (A)
2002	Browns 24-16 (C)
2006	Browns
2010	Falcons 20-10 (C)
2014	Browns
(Points-	Browns 330, Falcons 215)

ATLANTA VS. DALLAS

Cowboys lead series, 14-10 Cowboys lead postseason, 2-0		
1966	Cowboys	
1967	Cowboys	
1969	Cowboys	
1970	Cowboys	
1974	Cowboys	
1976	Falcons 17-10 (A)	
*1978	Cowboys	
*1980	Cowboys	
1985	Cowboys	
1986	Falcons	
1987	Falcons 21-10 (D)	
1988	Cowboys	
1989	Falcons 27-21 (A)	
1990	Falcons	
1991	Cowboys 31-27 (D)	
1992	Cowboys 41-17 (A)	
1993	Falcons 27-14 (A)	
1995	Cowboys	
1996	Cowboys	
1999	Cowboys24-7 (D)	
2001	Falcons 20-13 (A)	
2003	Falcons 27-13 (D)	
2006	Cowboys	
2009	Cowboys 37-21 (D)	
2012	Falcons 19-13 (A)	
2015	Falcons	
(Regular Season Points: Cowboys 590, Falcons		
469)		
(*Postsoason Points: Cowhovs 57 Ealcons (7)		

(*Postseason Points: Cowboys 57, Falcons 47)

ATLANTA VS. DENVER

Broncos lead series, 8-6

Broncos	lead	postseason,	1-0
---------	------	-------------	-----

	-
1970	Broncos
1972	Falcons
1975	Falcons 35-21 (A)
1979	Broncos
1982	Falcons
1985	Broncos 44-28 (A)
1988	Broncos
1994	Broncos
1997	Broncos

*1998	Broncos	
2000	Broncos	
2004	Falcons 41-28 (A)	
2008	Broncos	
2012	Falcons 27-21 (A)	
2016	Falcons 23-16 (D)	
(Regular Season Points: (Broncos 350, Atlanta		
294)		
(Postseason Points: Broncos 34, Atlanta 19)		
*Super Bowl XXXIII		

ATLANTA VS. DETROIT

Lions lead series 24-12

1966	Lions	
1967	Lions	
1968	Lions	
1969	Lions 27-21 (D)	
1971	Lions 41-38 (D)	
1972	Lions	
1973	Lions 31-6 (D)	
1975	Lions	
1976	Lions	
1977	Falcons 17-6 (A)	
1978	Falcons14-0 (A)	
1979	Lions	
1980	Falcons	
1983	Falcons 30-14 (D)	
1984	Lions	
1985	Lions	
1986	Falcons	
1987	Lions	
1988	Lions	
1989	Lions 31-24 (A)	
1990	Lions 21-14 (D)	
1993	Lions 30-13 (D)	
1994	Lions 31-28 (D) (OT)	
1995	Falcons	
1996	Lions	
1997	Lions 28-17 (D)	
1998	Falcons 24-17 (D)	
2000	Lions 13-10 (D)	
2002	Falcons	
2004	Lions 17-10 (A)	
2005	Falcons 27-7 (D)	
2006	Lions	
2008	Falcons	
2011	Falcons 23-16 (D)	
2012	Falcons 31-18 (D)	
2014	Lions	
(Points-Lions 803, Falcons 744)		

ATLANTA VS. GREEN BAY

Green Bay leads series, 15-13		
Postseason series tied, 2-2		
1966	Packers	

1967	Packers 23-0 (Mil)	
1968	Packers	
1969	Packers	
1970	Packers 27-24 (GB)	
1971	Falcons 28-21 (A)	
1972	Falcons 10-9 (Mil)	
1974	Falcons 10-3 (A)	
1975	Packers	
1976	Packers	
1979	Falcons 25-7 (A)	
1981	Falcons 31-17 (GB)	
1982	Packers	
1983	Falcons 47-41 (A-OT)	
1988	Falcons 20-0 (A)	
1989	Packers	
1991	Falcons 35-31 (A)	
1992	Falcons 24-10 (A)	
1994	Packers 21-17 (Mil)	
*1995	Packers	
2001	Falcons	
2002	Packers	
*2002	Falcons 27-7 (GB)	
2005	Packers	
2008	Falcons	
2010	Falcons 20-17 (A)	
	[^] Packers48-21(A)	
2011	Packers 25-14 (A)	
2013	Packers 22-21 (GB)	
2014	Packers	
2016	Falcons	
2016	**Falcons	
(Points-Packers 692, Falcons 590)		
(Postseason Points- Packers 113, Falcons 112)		
*NFC Wild Card		
^ NFC Divisional Round		
** NFC Championship		

ATLANTA VS. HOUSTON

Houston leads series, 2-2

2003	Texans	17-13 (H)
2007	Falcons	
2011	Texans	17-10 (H)
2015	Falcons	48-21(A)
(Points-Falcons 97, Texans 71)		

ATLANTA VS. INDIANAPOLIS*

Colts lead series, 14-2

1966	Colts 19-7 (A)
1967	Colts 38-31 (B)
	Colts
1968	Colts
	Colts44-0 (B)
1969	Colts 21-14 (A)
	Colts
1974	Colts 17-7 (A)

1986	Colts	
1989	Colts 13-9 (I)	
1998	Falcons 28-21 (A)	
2001	Colts 41-27 (I)	
2003	Colts	
2007	Colts	
2011	Falcons	
2015	Colts 24-21 (A)	
(Points-Colts 432, Falcons 251)		

*Franchise in Baltimore prior to 1984.

ATLANTA VS. JACKSONVILLE

Series Tied, 3-3

1996	Jaguars
1999	Jaguars
2003	Falcons 21-14 (A)
2007	Jaguars
2011	Falcons 41-14 (A)
2015	Falcons
(Points-Falcons 116, Jaguars 104)	

ATLANTA VS. KANSAS CITY

Chiefs lead series, 6-3

1972	Chiefs	
1985	Chiefs	
1991	Chiefs 14-3 (KC)	
1994	Chiefs	
2000	Falcons 29-13 (A)	
2004	Chiefs	
2008	Falcons	
2012	Falcons 40-24 (KC)	
2016	Chiefs	
(Points-Chiefs 235, Falcons 182)		

ATLANTA VS. LOS ANGELES*

Rams lead series, 47-28-2

Falcons lead postseason, 1-0

1966	Rams 19-14 (A)
1967	Rams
	Rams 20-3 (LA)
1968	Rams
	Rams
1969	Rams
	Rams
1970	Tie 10-10 (LA)
	Rams
1971	Tie 20-20 (LA)
	Rams24-16 (A)
1972	Falcons 31-3 (A)
	Rams
1973	Rams 31-0 (LA)
	Falcons
1974	Rams21-0 (LA)
	Rams
1975	Rams 22-7 (LA)

1076	Rams
1976	Rams
1077	Rams 59-0 (LA)
1977	Falcons
1070	Rams
1978	Rams
1070	Falcons 15-7 (A)
1979	Rams
	Rams
1980	Falcons
	Rams
1981	Rams
	Rams 21-16 (LA)
1982	Falcons
1983	Rams 27-21 (LA)
	Rams 36-13 (A)
1984	Falcons 30-28 (LA)
	Rams 24-10 (A)
1985	Rams 17-6 (LA)
	Falcons
1986	Falcons 26-14 (A)
	Rams 14-7 (LA)
1987	Falcons
	Rams
1988	Rams
	Rams 22-7 (LA)
1989	Rams 31-21 (A)
	Rams
1990	Rams 44-24 (LA)
	Falcons 20-13 (A)
1991	Falcons 31-14 (A)
	Falcons 31-14 (LA)
1992	Falcons
	Rams
1993	Falcons
	Falcons 13-0 (LA)
1994	Falcons
	Falcons
1995	Rams 21-19 (StL)
	Falcons
1996	Rams
	Rams
1997	Falcons
	Falcons
1998	Falcons 37-15 (A)
	Falcons 21-10 (StL)
1999	Rams
	Rams 41-13 (A)
2000	Rams
	Rams 45-29 (StL)
2001	Rams
-	Rams
2003	Rams
2004	Falcons
^2005	Falcons

 2007
 Rams
 .28-16 (StL)

 2008
 Falcons
 .31-27 (A)

 2010
 Falcons
 .34-17 (StL)

 2013
 Falcons
 .31-24 (A)

 2016
 Falcons
 .42-14 (LA)

 (Points-Rams 1,810, Falcons 1,321)
 *

 *Franchise in LA prior to 1995.
 *

 *Franchise in STL prior to 2016
 *

*Franchise in STL prior to 2016 ^NFC Divisional Playoff

ATLANTA VS. MIAMI

Dolphins lead series, 8-4

1970	Dolphins	
1974	Dolphins	
1980	Dolphins	
1983	Dolphins	
1986	Falcons 20-14 (M)	
1992	Dolphins	
1995	Dolphins	
1998	Falcons	
2001	Dolphins	
2005	Falcons 17-10 (M)	
2009	Falcons 19-7 (A)	
2013	Dolphins	
(Points-Dolphins 250, Falcons 223)		

ATLANTA VS. MINNESOTA

Vikings lead series, 17-10

Postseason tied, 1-1

1966	Falcons
1967	Falcons
1968	Vikings
1969	Falcons 10-3 (A)
1970	Vikings
1971	Vikings
1973	Falcons 20-14 (A)
1974	Vikings
1975	Vikings 38-0 (M)
1977	Vikings 14-7 (A)
1980	Vikings 24-23 (M)
1981	Falcons
*1982	Vikings 30-24 (M)
1984	Vikings 27-20 (M)
1985	Falcons 14-13 (A)
1987	Vikings 24-13(M)
1989	Vikings43-17 (M)
1991	Vikings 20-19 (A)
1996	Vikings 23-17 (A)
**1998	Falcons
1999	Vikings17-14 (A)
2002	Falcons
2003	Vikings
2005	Falcons
2007	Vikings 24-3 (M)
2008	Falcons (M)
2011	Falcons 24-14 (A)

2014	Vikings	41-28 (M)
2015	Vikings	20-10 (A)
(Regular Season Points-Vikings 643, Falcons 452)		
(Postseason Points-Vikings 57, Falcons 54)		
*NFC Playoffs		
** NFC Championship		

ATLANTA VS. NEW ENGLAND

New England leads series, 7-6

New England lead postseason, 1-0		
1972	Patriots	
1977	Patriots 16-10 (A)	
1980	Falcons	
1983	Falcons 24-13 (A)	
1986	Patriots 25-17 (NE)	
1989	Falcons 16-15 (A)	
1992	Falcons 34-0 (A)	
1995	Falcons 30-17 (A)	
1998	Falcons 41-10 (NE)	
2001	Patriots	
2005	Patriots 31-28 (A)	
2009	Patriots	
2013	Patriots	
*2016	Patriots	
+0		

*Super LI

(Points-Falcons 300, Patriots 249)

(Postseason Points - Patriots 34, Falcons 28)

ATLANTA VS. NEW ORLEANS

Falcons lead series, 50-45 Falcons lead postseason, 1-0 1967 Saints 27-24 (NO) 1969 Falcons14-3 (NO) 1970 1971 Falcons 24-20 (NO) 1972 1973 Falcons 62-7 (NO) Falcons 14-10 (A) 1974 Saints 13-3 (A) 1975 Falcons, 14-7 (A) Saints 23-7 (NO) 1976 1977 Saints 21-20 (NO) 1978 Falcons 20-17 (NO) Falcons 20-17 (A) Falcons 40-34 (NO)(OT) 1979 1980 1981

	Falcons
1982	Falcons
	Saints
1983	Saints 19-17 (A)
	Saints
1984	Falcons
	Saints17-13 (A)
1985	Falcons
.,	Falcons
1986	Falcons
1200	Saints
1987	Saints
1988	Saints
1200	Saints 10-9 (NO)
1989	Saints
1707	Saints
1990	Falcons
1770	Saints
1991	Saints
1991	Falcons
	*Falcons
1992	Saints
1992	Saints 10-7 (A) Saints
1993	Saints
1995	Falcons
1994	Saints
1994	Saints
1995	Falcons
1995	Falcons
1996	Falcons
1990	Falcons
1997	Falcons
1777	Falcons
1998	Falcons
1770	Falcons
1999	Falcons
1999	Falcons
2000	Saints
2000	Saints
2001	Falcons
2001	Saints
2002	Falcons
2002	Falcons
2003	Saints
2003	Saints
2004	Falcons
2004	Saints
2005	Falcons
2005	Falcons
2006	Saints
2000	Saints
2007	Saints
2007	Saints
2008	Falcons
	Saints
2009	Saints
/ /	

	Saints
2010	Falcons 27-24 (NO) (OT)
	Saints
2011	Saints
	Saints 45-16 (NO)
2012	Saints
	Falcons 23-13 (A)
2013	Saints
	Saints17-13 (A)
2014	Falcons
	Falcons
2015	Saints
	Saints 20-17(A)
2016	Falcons 45-32 (NO)
	Falcons
(Points-	Falcons 2,113, Saints 1,982)

(Postseason Points-Falcons 27, Saints 20) *NFC Wild Card

ATLANTA VS. N.Y. GIANTS

Series Tied, 12-11 Giants lead postseason 1-0

Giants I	ead postseason, 1-0	
1966	Falcons	
1968	Falcons 24-21 (A)	
1971	Giants 21-17 (A)	
1974	Falcons 14-7 (New Haven)	
1977	Falcons 17-3 (A)	
1978	Falcons	
1979	Giants 24-3 (NY)	
1981	Giants	
1982	Falcons16-14 (NY)	
1983	Giants 16-13 (A) (OT)	
1984	Giants 19-7 (A)	
1988	Giants 23-16 (A)	
1998	Falcons 34-20 (NY)	
2000	Giants 13-6 (A)	
2002	Falcons 17-10 (NY)	
2003	Falcons	
2004	Falcons14-10 (NY)	
2006	Giants 27-14 (A)	
2007	Giants 31-10 (A)	
2009	Giants 34-31 OT (NY)	
^2011	Giants 24-2 (NY)	
2012	Falcons 34-0 (A)	
2014	Giants 30-20 (NY)	
2015	Falcons 24-20 (NY)	
(Points-	Falcons, 432, Giants 413)	
(Postseason Points-Giants 24, Falcons 2)		
ANEC Wildowd Dlawoff Came		

^NFC Wildcard Playoff Game

ATLANTA VS. N.Y. JETS

Falcons lead series, 6-5

1973	Falcons	28-20 (NY)
1980	Jets	14-7 (A)
1983	Falcons	.27-21 (NY)
1986	Jets	28-14 (A)

1989	Jets27-7 (NY)
1992	Falcons 20-17 (A)
1995	Falcons 13-3 (A)
1998	Jets 28-3 (NY)
2005	Falcons 27-14 (A)
2009	Falcons10-7 (NY)
2013	Jets
(Points-Jets 209, Falcons 184)	

ATLANTA VS. OAKLAND*

Series Tied, 7-7

001100 1	
1971	Falcons 24-13 (A)
1975	Raiders
1979	Raiders
1982	Raiders
1985	Raiders
1988	Falcons 12-6 (LA)
1991	Falcons 21-17 (A)
1994	Raiders
1997	Raiders
2000	Raiders 41-14 (O)
2004	Falcons
2008	Falcons
2012	Falcons
2016	Falcons
(Points-Raiders 360, Falcons 327)	

*Franchise in LA from 1983-1994.

ATLANTA VS. PHILADELPHIA

Eagles lead series, 16-13-1

Eagles	lead	postseason,	2-1
--------	------	-------------	-----

Eagles lead postseason, 2-1		
1966	Eagles 23-10 (P)	
1967	Eagles	i
1969	Falcons 27-3 (P)	ł
1970	Tie 13-13 (P)	
1973	Falcons	
1976	Eagles 14-13 (A)	
*1978	Falcons 14-13 (A)	
1979	Falcons14-10 (P)	
1980	Falcons 20-17 (P)	
1981	Eagles16-13 (P)	
1983	Eagles	
1984	Falcons	
1985	Eagles 23-17 (P)(OT)	
1986	Eagles 16-0 (A)	
1988	Falcons 27-24 (P)	
1990	Eagles	
1994	Falcons 28-21 (A)	
1996	Eagles 33-18 (A)	
1997	Falcons 20-17 (A)	
1998	Falcons17-12 (A)	
2000	Eagles 38-10 (P)	
#2002	Eagles 20-6 (P)	
2003	Eagles 23-16 (A)	
^2005	Eagles 27-10 (P)	

2005	Falcons 14-10 (A)	
2006	Eagles 24-17 (P)	
2008	Eagles	
2009	Eagles	
2010	Eagles	
2011	Falcons 35-31 (A)	
2012	Falcons 30-17 (P)	
2015	Falcons	
2016	Eagles 24-15 (P)	
(Points-Eagles 652, Falcons 562)		
(Postseason Points-Eagles 60, Falcons 30)		

* NFC Wild Card #NFC Divisional Playoff

[^]NFC Championship Game

ATLANTA VS. PITTSBURGH

Steelers lead series, 13-2-1

1966	Steelers	
1968	Steelers 41-21 (A)	
1970	Falcons 27-16 (A)	
1974	Steelers 24-17 (P)	
1978	Steelers	
1981	Steelers 34-20 (A)	
1984	Steelers 35-10 (P)	
1987	Steelers	
1990	Steelers	
1993	Steelers 45-17 (A)	
1996	Steelers	
1999	Steelers	
2002	Tie	
2006	Falcons 41-38 (A)	
2010	Steelers 15-9 (P) (OT)	
2014	Steelers	
(Points-Steelers 452, Falcons 283)		

ATLANTA VS. SAN DIEGO Falcons lead series 8-2

raicons	leau series, o-z	
1072	Falcons	

1973	Falcons 41-0 (SD)	
1979	Falcons	
1988	Chargers 10-7 (A)	
1991	Falcons 13-10 (SD)	
1994	Falcons 10-9 (A)	
1997	Falcons 14-3 (SD)	
2000	Falcons 21-20 (A)	
2008	Falcons 22-16 (SD)	
2012	Falcons 27-3 (SD)	
2016	Chargers	
(Points-Falcons 213, Chargers 130)		

ATLANTA VS. SAN FRANCISCO

49ers lead series, 46-30-1

Postseason series tied, 1-1		
1966	49ers	44-7 (A)
1967	49ers	38-7 (SF)
	49ers	34-28 (A)

1968	49ers	
	49ers	
1969	Falcons	24-12 (A)
	Falcons	21-7 (SF)
1970	Falcons	21-20 (A)
	49ers	.24-20 (SF)
1971	Falcons	. 20-17 (A)
	49ers	24-3 (SF)
1972	49ers	
	49ers	
1973	49ers	
	Falcons	
1974	49ers	
1271	49ers	
1975	Falcons	
1275	Falcons	
1976	49ers	
1270	Falcons	
1977	Falcons	
1977		
1070	49ers	
1978	Falcons	
1070	Falcons	
1979	49ers	
1000	Falcons	
1980	Falcons	
	Falcons	
1981	Falcons	
	49ers	
1982	Falcons	
1983	49ers	
	Falcons	
1984	49ers	
	49ers	
1985	49ers	. 35-16 (SF)
	49ers	38-17 (A)
1986	Tie	-10 (A)(OT)
	49ers	20-0 (SF)
1987	49ers	25-17 (A)
	49ers	35-7 (SF)
1988	Falcons	
	49ers	13-3 (A)
1989	49ers	
	49ers	
1990	49ers	
	49ers	
1991	Falcons	
	Falcons	
1992	49ers	
1772	49ers	
1993	49ers	
1770	Falcons	
1994		
1774	49ers	
1995		
CKEI	49ers	
	Falcons	zð-z/(A)

1996	49ers	39-17 (SF)
	49ers	34-10 (A)
1997	49ers	
	49ers	
1998	49ers	31-20 (SF)
	Falcons	
	*Falcons	20-18 (A)
1999	49ers	
	Falcons	
2000	Falcons	
	49ers	16-6 (SF)
2001	49ers	16-13 (SF) (OT)
	49ers	37-31 (A) (OT)
2004	Falcons	
2007	Falcons	20-16 (A)
2009	Falcons	45-10 (SF)
2010	Falcons	16-14 (A)
**2012	49ers	
2013	49ers	34-24 (SF)
2015	49ers	17-16 (SF)
2016	Falcons	41-13 (A)
(Points-	49ers 1,834, Falcons	1,358)
*NFC Di	visional Playoffs	
**2012	NFC Championship	

ATLANTA VS. SEATTLE Seahawks lead series, 10-5

Seahaw	/ks lead series, 10-5	
Falcons lead postseason series, 2-0		
1976	Seahawks 30-13 (S)	
1979	Seahawks	
1985	Seahawks	
1988	Seahawks	
1991	Falcons 26-13 (A)	
1997	Falcons 24-17 (S)	
2000	Seahawks	
2002	Seahawks 30-24 (A) (OT)	
2004	Seahawks 28-26 (S)	
2005	Seahawks21-18 (S)	
2007	Falcons44-41 (A)	
2010	Falcons 34-18 (S)	
2011	Falcons 30-28 (S)	
*2012	Falcons	
2013	Seahawks	
2016	Seahawks	
*2016	Atlanta	
*NFC Divisional Playoffs		
(Points-Seahawks 407, Falcons 357)		

ATLANTA VS. TAMPA BAY

Buccaneers lead series, 24-23

1977	Falcons 17-0 (TB)
1978	Bucs14-9 (TB)
1979	Falcons
1981	Bucs24-23 (TB)
1984	Bucs

1986	Falcons	.23-20 (TB) (OT)
1987	Bucs	48-10 (TB)
1988	Falcons	17-10 (A)
1990	Bucs	23-17 (TB)
1991	Falcons	
1992	Falcons	35-7 (TB)
1993	Bucs	31-24 (A)
1994	Falcons	34-13 (A)
1995	Falcons	
1997	Bucs	31-10 (A)
1999	Bucs	19-10 (TB)
2000	Bucs	27-14 (A)
2002	Bucs	
	Bucs	
2003	Bucs	31-10 (A)
	Falcons	
2004	Falcons	
	Bucs	
2005	Bucs	
	Bucs	
2006	Falcons	
	Falcons	
2007	Bucs	
	Bucs	
2008	Bucs	
	Falcons	
2009	Falcons	
	Falcons	
2010	Falcons	
	Falcons	
2011	Bucs	
	Falcons	
2012	Falcons	
	Bucs	
2013	Falcons	
	Bucs	
2014	Falcons	
	Falcons	
2015	Buccaneers	
	Buccaneers	
2016	Buccaneers	
	Falcons	
(Points-	Bucs 1,013, Falcons 969	9)

ATLANTA VS. TENNESSEE*

Series tied, 7-7

501105 0	cu, / /							
1972	Falcons							
1976	Oilers							
1978	Falcons 20-14 (A)							
1981	Falcons 31-27 (H)							
1984	Falcons 42-10 (A)							
1987	Oilers							
1990	Falcons							
1993	Oilers							
1996	Oilers 23-13 (A)							
1999	Titans							
2003	Titans							
2007	Titans 13-10 (T)							
2011	Falcons 23-17 (A)							
2015	Falcons 10-7 (T)							
(Points-Falcons 331, Titans 293)								
*Franchise in Houston prior to 1997 and known								

as Houston Oilers; Team name from 1997-98 was Tennessee Oilers; in 1999 team was renamed

Tennessee Titans.

ATLANTA VS. WASHINGTON

Redskins lead series, 14-8-1 Redskins lead postseason,1-0

Reaskin	is lead postseason, I-O	
1966	Redskins	.33-20 (W)
1967	Tie	. 20-20 (A)
1969	Redskins	.27-20 (W)
1972	Redskins	. 24-13 (W)
1975	Redskins	30-27 (A)
1977	Redskins	10-6 (W)
1978	Falcons	20-17 (A)
1979	Redskins	16-7 (A)
1980	Falcons	10-6 (A)
1983	Redskins	37-21(W)
1984	Redskins	. 27-14 (W)
1985	Redskins	44-10 (A)
1987	Falcons	21-20 (A)
*1989	Redskins	31-30 (A)
1991	Redskins	.56-17 (W)
*1991	Redskins	24-7 (W)
1992	Redskins	. 24-17 (W)
1993	Redskins	.30-17 (W)
2003	Redskins	33-31(A)
2006	Falcons	. 24-14 (W)
2009	Falcons	31-17 (A)
2012	Falcons	. 24-17 (W)
2013	Falcons	27-26 (A)
(Points	-Redskins 579, Falcons 444)	
*NFC D	Divisional Playoffs	

l] [35	(3-1	1) 7™	EAST	CONF.
	сол	ACH:	NOI	RВН	ECK	ER
9/11		LA	14	19	L	54,418
9/18	0	PHI	10	23	L	54,049
9/25	0	DET	10	28	L	47,615
10/2		DAL	14	47	L	56,990
10/9	@	WAS	20	33	L	50,116
10/16		SF	7	44	L	54,788
10/23	0	GB Mil	3	56	L	48,623
10/30		CLE	17	49	L	57,235
11/13		BAL	7	19	L	58,850
11/20	0	NYG	27	16	W	62,746
11/27	@	CHI	6	23	L	44,777
12/4	0	MIN	20	13	W	37,117
12/11		STL	16	10	W	57,169
12/18		PIT	33	57	L	56,229

ľ	150	(6	-8) 3	RD C	OASTAL
COA	CH: N	IORM	VAN	BR	OCKLIN
9/21	SF	24	12	W	45,940
9/28	@ LA	7	17	L	58,031
10/5	BA	L 14	21	L	57,806
10/12	DA	L 17	24	L	54,833
10/19	@ SF	21	7	W	28,684
10/26	@ GB	10	28	L	50,861
11/2	LA	6	38	L	58,850
11/9	@ DE	T 21	27	L	53,242
11/16	CH	I 48	31	W	53,722
11/23	@ WA	S 20	27	L	50,345
11/30	@ BA	L 6	13	L	60,238
12/7	NO	45	17	W	51,021
12/14	@ PH	27	3	W	60,658
12/21	MI	N 10	3	W	52,872

K		(7-7	7) 2NI	D NF(; WEST
COA	CH: NOF	RM۱	/AN	BRO	CKLIN
9/17	@ CHI	37	21	W	55,701
9/24	@ NE	20	21	L	60,999
10/1	LA	31	3	W	58,850
10/8	DET	23	26	L	58,850
10/15	@ NO	21	14	W	66,294
10/22	@ GB Mil	10	9	W	47,967
10/29	SF	14	49	L	58,850
11/5	@ LA	7	20	L	75,081
11/12	NO	36	20	W	58,850
11/20	@ WAS	13	24	L	53,039
11/26	DEN	23	20	W	58,850
12/3	HOU	20	10	W	58,850
12/10	@ SF	0	20	L	61,214
12/17	KC	14	17	L	58,850

	9 [7	(1-12	?-1) 4	тн са	DASTAL.
	СО	ACH:	NOI	RB H	ECK	ER
9/17	0	BAL	31	38	L	56,715
9/24	0	SF	7	38	L	30,207
10/1	0	GB Mil	0	23	L	49,467
10/8		PHI	7	38	L	53,868
10/15		WAS	20	20	Т	56,538
10/22	0	DET	3	24	L	50,601
10/29		MIN	21	20	W	52,859
11/5	0	DAL	7	37	L	54,751
11/12		BAL	7	49	L	58,850
11/19		LA	3	31	L	56,871
11/20	0	NO	24	27	L	83,437
12/3	0	LA	3	20	L	46,395
12/10		SF	28	34	L	51,798
12/17		CHI	14	23	L	54,107

K	370	(4) 3RD /EST.	NFC
COA	CH: NO	RM V			CKLIN
9/20	@ NO	14	3	W	77,042
9/27	@ GB	24	27	L	56,263
10/4	SF	21	20	W	58,850
10/11	@ DAL	0	13	L	53,611
10/18	@ DEN	10	24	L	50,705
10/25	NO	32	14	W	58,850
11/1	CHI	14	23	L	58,850
11/8	@ LA	10	10	Т	67,232
11/15	@ PHI	13	13	Т	55,425
11/22	LA	7	17	L	58,850
11/30	MIA	7	20	L	54,036
12/6	@ SF	20	24	L	41,387
12/13	PIT	27	16	W	54,162
12/20	MIN	7	37	L	57,992

K	78	(9-	5) 2N	D NFO	C WEST
COA	CH: NO	RM۱	VAN	BRO	CKLIN
9/16	@ NO	62	7	W	66,428
9/23	@ LA	0	31	L	64,528
10/1	@ DET	6	31	L	45,519
10/7	SF	9	13	L	58,850
10/14	CHI	46	6	W	58,850
10/21	@ SD	41	0	W	41,527
10/28	@ SF	17	3	W	56,825
11/4	LA	15	13	W	58,850
11/11	@ PHI	44	27	W	63,114
11/19	MIN	20	14	W	58,850
11/25	@ NYJ	28	20	W	61,327
12/2	BUF	6	17	L	58,850
12/9	STL	10	32	L	58,850
12/16	NO	14	10	W	58,850

ľ		8		(2-	-1	2) 4	T	H C	0A	STAL	
COA	CH: I	BRO	CK	LIN	(2	2–9),	н	ECł	<ei< td=""><td>R(0-3</td><td>)</td></ei<>	R(0-3)
9/14	@	MIN		7		47		L		45,56	53
9/22		BAL		20		28		L		50,42	28
9/29	0	SF		13		28		L		27,4	71
10/6		GB		7		38		L		58,85	0
10/13		NYG		24		21		W		49,96	52
10/20	0	LA		14		27		L		54,44	13
10/27	0	CLE		7		30		L		67,72	23
11/3		PIT		21		41		L		47,72	27
11/10		LA		10		17		L		53,97	9
11/17	0	CHI		16		13		W		44,2	14
11/24	0	STL		12		17		L		43,24	6
12/1	0	BAL		0		44		L		60,23	88
12/8		DET		7		24		L		49,43	37
12/15		SF		12		14		L		44,97	77

971	(7-6	-1) 3H	RD NF	C WEST.
CH: NOI	RM	VAN	BRO	CKLIN
SF	20	17	W	56,990
@ LA	20	20	Т	57,895
@ DET	38	41	L	54,418
STL	9	26	L	58,850
LA	16	24	L	58,850
NO	28	6	W	58,850
@ CLE	31	14	W	76,825
@ CIN	9	6	W	59,604
NYG	17	21	L	58,850
GB	28	21	W	58,850
@ MIN	7	24	L	49,784
OAK	24	13	W	58,850
@ SF	3	24	L	44,582
@ NO	24	20	W	75,954
	CH: NO SF @ LA @ DET STL LA NO @ CLE @ CIN NYG GB @ MIN OAK @ SF	CH: NO RM SF 20 @ LA 20 @ DET 38 STL 9 LA 16 NO 28 @ CLE 31 @ CIN 9 NYG 17 GB 28 @ MIN 7 OAK 24 @ SF 3	NORM VAN SF 20 17 @ LA 20 20 @ DET 38 41 STL 9 26 LA 16 24 NO 28 6 @ CLE 31 14 @ CIN 9 6 NYG 17 21 GB 28 21 @ MIN 7 24 OAK 24 13	CH: NORM VAN BRO SF 20 17 W @ LA 20 20 T @ DET 38 41 L STL 9 26 L LA 16 24 L NO 28 6 W @ CLE 31 14 W @ CIN 9 6 W NYG 17 21 L GB 28 21 W @ MIN 7 24 L OAK 24 13 W

I	974	(3-	11) 2N	D NF(C WEST.
COA	СН: NO	RΜ	VAN	BRO	CKLIN
9/15	DAL	0	24	L	57,322
9/22	SF	10	16	L	47,686
9/29	@ NO	13	14	L	62,273
10/6	@ NYG	14	7	W	50,415
10/13	CHI	13	10	W	47,835
10/20	NO	3	13	L	47,127
10/28	@ PIT	17	24	L	48,094
11/3	@ MIA	7	42	L	64,399
11/10	@ LA	0	21	L	70,056
11/17	BAL	7	17	L	41,278
11/24	@ SF	0	27	L	45,435
12/1	LA	7	30	L	18,648
12/7	@ MIN	10	23	L	47,105
12/15	GB	10	3	W	10,020

ŀ	545	(4-1)	0) 4N	DNF	C WEST.
CO	ACH: M	ARIC	DN C	AMP	BELL
9/21	@ STL	20	23	L	42,172
9/28	DET	14	17	L	45,218
10/5	NO	14	7	W	29,444
10/12	@ SF	17	3	W	44,043
10/19	@ LA	7	22	L	64,843
10/26	CIN	14	21	L	45,811
11/2	@ NO	7	23	L	49,342
11/9	@ MIN	0	38	L	43,751
11/16	LA	7	16	L	44,595
11/23	DEN	35	21	W	28,686
11/30	@ OAK	34	37(0	T)L	50,860
12/7	WAS	27	30	L	52,809
12/14	SF	31	9	W	38,501
12/21	@ GB	13	22	L	56,267

175	(4-1	0) 4N	D NF	C WEST			
COACH: MARION CAMPBELL							
LA	14	30	L	53,607			
@ DET	10	24	L	50,840			
@ CHI	10	0	W	41,029			
PHI	13	14	L	45,535			
@ NO	0	30	L	51,521			
CLE	17	20	L	33,364			
@ SF	0	15	L	50,240			
NO	23	20	W	34,127			
@ SEA	13	30	L	57,985			
SF	21	16	W	20,058			
DAL	17	10	W	54,992			
@ HOU	14	20	L	25,838			
@ LA	0	59	L	57,366			
GB	20	24	L	23,436			
	ACH: MA @ DET @ CHI PHI @ NO CLE @ SF NO @ SEA SF DAL @ HOU @ LA	AC H: MARIC LA 14 @ DET 10 @ CHI 10 PHI 13 @ NO 0 CLE 17 @ SF 0 NO 23 @ SEA 13 SF 21 DAL 17 @ HOU 14 @ LA 0	ACH: MARION C/LA 14 30 @ DET 10 24 @ CHI 10 0 PHI 13 14 @ NO 0 30 CLE 17 20 @ SF 0 15 NO 23 20 @ SEA 13 30 SF 21 16 DAL 17 10 @ HOU 14 20 @ LA 0 59	ACH: MARION CAMP LA 14 30 L @ DET 10 24 L @ CHI 10 0 W PHI 13 14 L @ NO 0 30 L CLE 17 20 L @ SF 0 15 L NO 23 20 W @ SEA 13 30 L SF 21 16 W DAL 17 10 W @ HOU 14 20 L @ LA 0 59 L			

K	377	(7-)	7) 2 N	D NFC	WEST		
	COACH: LEEMAN BENNETT						
9/18	LA	17	6	W	55,956		
9/25	@ WAS	6	10	L	55,031		
10/2	NYG	17	3	W	46,374		
10/9	@ SF	7	0	W	38,009		
10/16	@ BUF	0	3	L	27,348		
10/23	@ CHI	16	10	W	49,407		
10/30	MIN	7	14	L	59,257		
11/6	SF	3	10	L	46,577		
11/13	DET	17	6	W	47,451		
11/20	@ NO	20	21	L	43,135		
11/27	@ TB	17	0	W	43,592		
12/4	NE	10	16	L	57,911		
12/11	@ LA	7	23	L	52,574		
12/18	NO	35	7	W	36,895		

ŀ	978	(9-	7) 2N	DNF	C WEST
CC	ACH: L	EEM	AN	BEN	NETT
9/3	HOU	20	14	W	57,328
9/10	@ LA	0	10	L	46,201
9/17	CLE	16	24	L	56,648
9/24	@ TB	9	14	L	58,072
10/1	NYG	23	20	W	47,765
10/8	@ PIT	7	31	L	48,202
10/15	DET	14	0	W	51,172
10/22	@ SF	20	17	W	34,133
10/30	LA	15	7	W	57,250
11/5	SF	21	10	W	55,468
11/12	@ NO	20	17	W	70,323
11/19	@ CHI	7	13	L	46,022
11/26	NO	20	17	W	55,121
12/3	@ CIN	7	37	L	25,601
12/10	WASH	20	17	W	54,176
12/17	@ STL	21	42	L	40,022
		POS	STSEA	SON	
NFC W	ild Card G	ame			
12/24	PHI	14	13	W	49,447

NFC Divisional Playoff Game 12/31 @ DAL 20 27 L

CO	ACH: L	EEM	AN	BENN	VETT
9/7	@ MIN	23	24	L	44 773
9/14	@ NE	37	21	W	48,321
9/21	MIA	17	20	L	54,479
9/28	@ SF	20	17	W	56,518
10/5	DET	43	28	W	57,652
10/12	NYJ	7	14	L	57,458
10/19	@ NO	41	14	W	62,651
10/26	LA	13	10	W	57,401
11/2	@ BUF	30	14	W	57,959
11/9	@ STL	33	27(0	W(T	48,662
11/16	NO	31	13	W	53,871
11/23	CHI	28	17	W	49,164
11/30	WAS	10	6	W	55,665
12/7	@ PHI	20	17	W	70,205
12/14	SF	35	10	W	55,767
12/21	@ LA	17	20(0)T)L	62,469
		POS	TSEA	SON	
NFC W	ild Card G	ame			
1/4	DAL	27	30	L	60,022

60,338

1881 (12-4) 1ST NFC WEST

ľ	975	(6-1	0) 3R	D NF	C WEST
CO	ACH: L	EEM	ANE	BENI	NETT
9/2	@ NO	40	34(C	W(T	70,940
9/10	@ PHI	14	10	W	55,935
9/16	DEN	17	20 (0)T)L	57,677
9/23	@ DET	23	24	L	56,249
9/30	WAS	7	16	L	56,819
10/7	GB	25	7	W	56,184
10/14	@ OAK	19	50	L	52,900
10/21	@ SF	15	20	L	33,952
10/29	SEA	28	31	L	52,566
11/4	ТВ	17	14	W	55,150
11/11	@ NYG	3	24	L	60,860
11/19	@ LA	14	20	L	54,097
11/25	NO	6	37	L	42,815
12/2	@ SD	28	26	W	50,198
12/9	LA	13	34	L	49,236
12/16	SF	31	21	W	37,211

K	981	(7-9	9) 2N	D NF(: WEST
CO	ACH: L	EEM	AN	BENN	NETT
9/6	NO	27	0	W	57,406
9/13	@ GB	31	17	W	55,382
9/20	SF	34	17	W	56,653
9/27	@ CLE	17	28	L	78,283
10/5	@ PHI	13	16	L	71,488
10/11	LA	35	37	L	57,841
10/18	STL	41	20	W	51,428
10/25	NYG	24	27(0	T)L	48,410
11/1	@ NO	41	10	W	63,637
11/8	@ SF	14	17	L	59,127
11/15	PIT	20	34	L	57,485
11/23	MIN	31	30	W	54,086
11/29	@ HOU	31	27	W	40,201
12/6	@ TB	23	24	L	69,221
12/14	@ LA	16	21	L	57,054
12/20	CIN	28	30	L	35,972

1981 (7-9) 2ND NFC WEST

CO	ACH: L	EEM	AN	BENI	NETT
9/6	NO	27	0	W	57,406
9/13	@ GB	31	17	W	55,382
9/20	SF	34	17	W	56,653
9/27	@ CLE	17	28	L	78,283
10/5	@ PHI	13	16	L	71,488
10/11	LA	35	37	L	57,841
10/18	STL	41	20	W	51,428
10/25	NYG	24	27(0)T)L	48,410
11/1	@ NO	41	10	W	63,637
11/8	@ SF	14	17	L	59,127
11/15	PIT	20	34	L	57,485
11/23	MIN	31	30	W	54,086
11/29	@ HOU	31	27	W	40,201
12/6	@ TB	23	24	L	69,221
12/14	@ LA	16	21	L	57,054
12/20	CIN	28	30	L	35,972

1322 (5-4) 5RD NFC WEST* COACH: LEEMAN BENNETT 9/12 @ NYG 16 14 W 74,286 9/19 LA Rai. 14 38 L 54,774 11/21 LA Ram. 34 17 W 39,686 11/28 STL 20 23 L 33,411 12/5 @ DEN 34 17 W 75,103 12/12 NO 35 0 W 39,535 12/19 @ SF 17 7 W 53,234 12/26 GB 7 38 L 50,245 1/2 @ NO 6 35 L 47,336

POSTSEASON NFC Divisional Playoffs

			-						
1/9	@ MIN	24	30	L	60,560				
Seven	Seven games cancelled due to strike.								

18	88	(7-9) 4TH	NFC	WEST
С	OACH:	DAN	HEN	ININ	G
9/4	@ CHI	20	17	W	60,165
9/11	NYG	13	16(OT)L	52,850
9/18	@ DET	30	14	W	54,622
9/25	@ SF	20	24	L	57,814
10/2	PHI	24	28	L	50,621
10/9	NO	17	19	L	51,654
10/16	@ LA Ram.	21	27	L	50,404
10/23	@ NYJ	27	21	W	46,878
10/30	NE24	13	W	47,54	6
11/6	@ NO	10	27	L	67,062
11/14	LA Ram.	13	36	L	31,203
11/20	SF	28	24	W	32,782
11/27	GB	47	41(OT)W	35,688
12/4	@ WAS	21	37	L	52,074
12/10	@ MIA	24	31	L	56,725
12/18	BUF	31	14	W	31,01

1834 (4-12) 4TH NFC WE

(COACH:	DAI	л не	NNI	NG
9/2	@ NO	36	28	W	66,652
9/9	DET	24	27(C	T)L	49,878
9/16	@ MIN	20	27	L	53,955
9/23	HOU	42	10	W	45,248
9/30	@ SF	5	14	L	57,990
10/7	@ LA	30	28	W	47,832
10/14	NYG	7	19	L	50,268
10/22	LA	10	24	L	52,861
10/28	@ PIT	10	35	L	55,971
11/5	@ WAS	14	27	L	51,301
11/11	NO	13	17	L	40,590
11/18	CLE	7	23	L	28,280
11/25	@ CIN	14	35	L	44,678
12/2	SF	7	35	L	29,644
12/9	@ TB	6	23	L	33,808
12/16	PHI	26	10	W	15,582

1985 (4-12) 4TH NFC WEST

	COACH:	DAN	HE	INNI	NG
9/8	DET	27	28	L	37,785
9/15	@ SF.	16	35	L	58,923
9/22	DEN	28	44	L	37,903
9/29	@ LA Ram	. 6	17	L	49,870
10/6	SF	17	38	L	44,740
10/13	@ SEA	26	30	L	60,430
10/20	NO	31	24	W	44,784
10/27	@ DAL	10	24	L	57,941
11/3	WAS	10	44	L	42,209
11/10	@ PHI	17	23(0)T)L	63,694
11/17	LA Ram.	30	14	W	29,960
11/24	@ CHI	0	36	L	65,790
12/1	LA Rai.	24	34	L	20,585
12/8	@ KC	10	38	L	18,199
12/15	MIN	14	13	W	14,167
12/22	@ NO	16	10	W	37,717

1988 (7-8-1) 3RD NFC WEST

	COACH:	DAI	N HE	NNI	١G
9/7	@ NO	31	10	W	67,950
9/14	STL	33	13	W	46,463
9/21	@ DAL	37	35	W	62,880
9/28	@ TB	23	20(0	W(TC	38,950
10/5	PHI	0	16	L	57,104
10/12	LA Ram.	26	14	W	51,662
10/19	SF	10	10(0	T)T	55,306
10/26	@ LA Ram.	7	14	L	56,993
11/2	@ NE	17	25	L	60,597
11/9	NYJ	14	28	L	53,476
11/16	CHI	10	13	L	55,520
11/23	@ SF	0	20	L	58,747
11/30	@ MIA	20	14	W	53,762
12/7	IND	23	28	L	30,397
12/14	NO	9	14	L	39,994
12/21	@ DET	20	6	W	35,255

1	;	87	(3-12) 4TH NFC WEST
-			

		-			
COA	CH: MA	RIO	N CA	MPE	BELL
9/13	@ TB	10	48	L	51,250
9/20	WAS	21	20	W	50,882
9/27	@ NO	(Cano	celled b	y strike	2)
10/4	PIT	12	28	L	16,667
10/11	SF	17	25	L	8,684
10/18	LA Ram.	24	20	W	15,813
10/25	@ HOU	33	37	L	29,062
11/1	NO	0	38	L	42,196
11/8	@ CLE	3	38	L	71,135
11/15	CIN	10	16	L	25,758
11/22	@ MIN	13	24	L	53,866
11/29	STL	21	34	L	15,909
12/6	@ DAL	21	10	W	40,103
12/13	@ LA Ram.	0	33	L	43,310
12/20	@ SF	7	35	L	54,698
12/27	DET	13	30	L	13,906

1388 (5-11) 4TH NFC WEST

COA	CH: MA	RIO	N CA	MPB	ELL
9/4	@ DET	17	31	L	31,075
9/11	NO	21	29	L	48,901
9/18	@ SF	34	17	W	60,168
9/25	@ DAL	20	26	L	39,702
10/2	SEA	20	31	L	28,619
10/9	LA Ram.	0	33	L	30,852
10/16	@ DEN	14	30	L	75,287
10/23	NYG	16	23	L	45,092
10/30	@ PHI	27	24	W	60,091
11/6	GB	20	0	W	29,952
11/13	SD	7	10	L	26,329
11/20	@ LA Rai.	12	6	W	40,967
11/27	ТВ	17	10	W	14,020
12/4	SF	3	13	L	44,048
12/11	@ LA Ram.	7	22	L	42,828
12/18	@ NO	9	10	L	60,566

(3-13) 4TH NFC WEST

COA	CH: MA	RIO	NCA	MPE	ELL
9/10	LA Ram.	21	31	L	38,708
9/17	DAL	27	21	W	55,285
9/24	@ IND	9	13	L	57,816
10/1	@ GB Mil	21	23	L	54,647
10/8	@ LA Ram.	14	26	L	52,182
10/15	NE	16	15	W	39,697
10/22	@ PHO	20	34	L	33,894
10/29	@ NO	13	20	L	65,153
11/5	BUF	30	28	W	45,267
11/12	@ SF	3	45	L	59,914
11/19	NO	17	26	L	53,173
11/26	@ NYJ	7	27	L	40,429
12/3	SF	10	23	L	43,128
12/10	@ MIN	17	43	L	58,116
12/17	WASH	30	31	L	37,501
12/24	DET	24	31	L	7,792

1351 (5-11) 4TH NFC WEST

CO	ACH: JE	RRY	GLA	NVI	LLE
9/9	HOU	47	27	W	56,222
9/16	@ DET	14	21	L	48,961
9/23	@ SF	13	19	L	62,858
10/7	NO	28	27	W	57,401
10/14	SF	35	45	L	57,921
10/21	@ LA Ram.	24	44	L	54,761
10/28	CIN	38	17	W	53,214
11/4	@ PIT	9	21	L	57,09
11/11	@ CHI	24	30	L	62,855
11/18	PHI	23	24	L	53,755
11/25	@ NO	7	10	L	68,629
12/2	@ TB	17	23	L	42,839
12/9	PHO	13	24	L	36,222
12/16	@ CLE	10	13	L	46,536
12/23	LA Ram.	20	13	W	30,021
12/30	DAL	26	7	W	50,097

ŀ		(5-4)	5RD	NFC	WEST*		
СО	ACH: JE	RRY	GLA	NVI	LLE		
9/1	@ KC	3	14	L	74,246		
9/8	MIN	19	20	L	50,936		
9/15	@ SD	13	10	W	44,804		
9/22	LA Rai.	21	17	W	53,615		
9/29	NO	6	27	L	56,556		
10/13	@ SF	39	34	W	57,343		
10/20	@ PHO	10	16	L	24,124		
10/27	LA Ram.	31	14	W	50,187		
11/3	SF	17	14	W	51,259		
11/10	@ WAS	17	56	L	52,641		
11/17	ТВ	43	7	W	41,274		
11/24	@ NO	23	20(OT)W	68,591		
12/1	GB	35	31	W	43,270		
12/8	@ LA Ram.	31	14	W	35,315		
12/15	SEA	26	13	W	55,834		
12/22	@ DAL	27	31	L	60,962		
		POST	TSEAS	ON			
NFC Wi	NFC Wild Card Game						

NFC Wild Card Game									
12/29	@ NO	27	20	W	68,794				
NFC Divisional Playoff Game									
1/4/92	@ WAS	7	24	L	55,181				

1992 (6-10) 3RD NFC WEST

		0	<i>,</i> , , , , , , , , , , , , , , , , , ,		III LOI
CO	ACH: JE	RRY	GL/	ANVI	LLE
9/6	NYJ	20	17	W	65,585
9/13	@ WAS	17	24	L	54,343
9/20	NO	7	10	L	67,328
9/27	@ CHI	31	41	L	63,528
10/4	GB	24	10	W	63,769
10/11	@ MIA	17	21	L	68,633
10/18	@ SF	17	56	L	63,302
11/1	LA Ram.	30	28	W	62,168
11/9	SF	3	41	L	67,404
11/15	РНО	20	17	W	58,477
11/22	@ BUF	14	41	L	80,004
11/29	NE	34	0	W	54,494
12/3	@ NO	14	22	L	68,591
12/13	@ TB	35	7	W	39,056
12/21	DAL	17	41	L	67,036
12/27	@ LA Ram.	27	38	L	37,706
		-	-		_

K	KR -	(6-1)) 3RI	D NFC	WEST
СО	ACH: JE	RRY	GL/	ΑΝΥΙ	LLE
9/5	@ DET	13	30	L	56,216
9/12	NO	31	34	L	64,287
9/19	@ SF	30	37	L	63,032
9/27	PIT	17	45	L	65,477
10/3	@ CHI	0	6	L	57,441
10/14	LA Ram.	30	24	W	45,231
10/24	@ NO	26	15	W	69,043
10/31	ТВ	24	31	L	50,647
11/14	@ LA Ram.	13	0	W	37,073
11/21	DAL	27	14	W	67,337
11/28	CLE	17	14	W	54,510
12/05	@ HOU	17	33	L	58,186
12/11	SF	27	24	W	64,688
12/19	@ WAS	17	30	L	50,192
12/26	@ CIN	17	21	L	27,014
1/2	PHO	10	27	L	44,360

K	194	(7-9) 3RI	D NF	C WEST
	COACH:	JUI	NE J	ONE	S
9/4	@ DET	28	31(01)L	60,740
9/11	LA Ram.	31	13	W	55,378
9/18	КС	10	30	L	67,357
9/25	@ WAS	27	20	W	53,238
10/2	@ LA Ram.	8	5	W	34,599
10/9	ТВ	34	13	W	52,633
10/16	SF	3	42	L	67,298
10/23	@ LA Rai.	17	30	L	42,192
11/6	SD	10	9	W	59,217
11/13	@ NO	32	33	L	60,313
11/20	@ DEN	28	32	L	70,594
11/27	PHI	28	21	W	60,008
12/4	@ SF	14	50	L	60,549
12/11	NO	20	29	L	61,307
12/21	@ GB Mil	17	21	L	54,885
12/27	AZ	10	6	W	35,311

K	65	(9-7) 2ND	NFC	WEST
	COACH	1UL :	VE JO	DNES	6
9/4	CAR	23	20(OT)W(58,808
9/10	@ SF	10	41	L	63,627
9/17	@ NO	27	24(OT)W(57,442
9/24	NYJ	13	3	W	40,778
10/1	NE	30	17	W	47,114
10/12	@ STL	19	21	L	59,700
10/22	@ TB	24	21	W	66,135
10/29	DAL	13	28	L	70,089
11/5	DET	34	22	W	49,619
11/12	@ BUF	17	23	L	62,690
11/19	STL	31	6	W	46,309
11/26	@ AZ	37	40(01	T)L	35,147
12/3	@ MIA	20	21	L	63,395
12/10	NO	19	14	W	54,603
12/17	@ CAR	17	21	L	53,833
12/24	SF	28	27	W	51,785
		POS	TSEAS	ON	
NFC Wi	ld Card				

12/31 @ GB 20 37 L 60,453

K	355	(3-1	3) 41	HNF	C WEST
	COACH	l: JU	NE J	ONE	S
9/1	@ CAR	6	29	L	69,522
9/8	MIN	17	23	L	42,688
9/22	PHI	18	33	L	40,107
9/29	@ SF	17	39	L	62,995
10/6	@ DET	24	28	L	58,666
10/13	HOU	13	23	L	35,401
10/20	@ DAL	28	32	L	64,091
10/27	PIT	17	20	L	58,760
11/3	CAR	20	17	W	42,726
11/10	@ STL	16	59	L	58,776
11/17	NO	17	15	W	43,119
11/24	@ CIN	31	41	L	44,868
12/2	SF	10	34	L	46,318
12/8	@ NO	31	15	W	32,923
12/15	STL	27	34	L	26,519
12/22	@ JAC	17	19	L	71,449

		(7-9	9) 3R	D NF(C WEST
	COACH	: DA	NR	EEVE	ES
8/31	@ DET	17	28	L	61,244
9/7	CAR	6	9	L	51,829
9/14	OAK	31	36	L	47,922
9/21	@ SF	7	34	L	60,404
9/28	DEN	21	29	L	48,211
10/12	@ NO	23	17	W	65,619
10/19	SF	28	35	L	53,378
10/26	@ CAR	12	21	L	54,675
11/2	STL	34	31	W	36,583
11/9	TB	10	31	L	46,018
11/16	@ STL	27	21	W	64,299
11/23	NO	20	3	W	48,620
11/30	@ SEA	24	17	W	52,584
12/7	@ SD	14	3	W	46,317
12/14	PHI	20	17	W	42,866
12/21	@ ARZ	26	29	L	32,003

I	998	(14-	-2) IS	TNF	C WEST
	соасн	: DA	N RI	EEVE	S
9/6	@ CAR	19	14	W	65,129
9/13	PHI	17	12	W	46,456
9/27	@ SF	20	31	L	62,296
10/4	CAR	51	23	W	50,724
10/11	@ NYG	34	20	W	71,173
10/18	NO	31	23	W	60,774
10/25	@ NYJ	3	28	L	71,573
11/1	STL	37	15	W	37,996
11/8	@ NE	41	10	W	59,790
11/15	SF	31	19	W	69,828
11/22	CHI	20	13	W	60,804
11/29	@ STL	21	10	W	47,971
12/6	IND	28	21	W	61,141
12/13	@ NO	27	17	W	61,678
12/20	@ DET	24	17	W	67,143
12/27	MIA	38	16	W	69,754
		POS	TSEA	SON	

Divisional Playoff Game								
1/9	SF	20	18	W	70,262			
NFC C	NFC Championship Game							
1/17	@ MIN	30	27(0	W(T	64,060			
SUPER BOWL XXXIII								
1/31	vs DEN	19	34	L	74,803			

K		(5-1	1) 3R	DNF	C WEST
	соасн	I: DA	NR	EEVE	ES
9/12	MIN	14	17	L	69,555
9/20	@ DAL	7	24	L	63,663
9/26	@ STL	7	35	L	63,253
10/3	BAL	13	19(0	T)L	50,712
10/10	@ NO	20	17	W	57,289
10/17	STL	13	41	L	51,973
10/25	@ PIT	9	13	L	58,141
10/31	CAR	27	20	W	52,594
11/7	JAC	7	30	L	68,466
11/21	@ TB	10	19	L	65,158
11/28	@ CAR	28	34	L	55,507
12/5	NO	35	12	W	62,568
12/12	@ SF	7	26	L	67,465
12/19	@ TEN	17	30	L	66,196
12/26	ARZ	37	14	W	47,074
1/3	SF	34	29	W	57,980

2000 (4-12) 5TH NFC WEST

	COACH:	DA	NR	EEVE	S
9/3	SF	36	28	W	54,626
9/10	@ DEN	14	42	L	75,466
9/17	@ CAR	15	10	W	73,025
9/24	STL	20	41	L	58,761
10/1	@ PHI	10	38	L	65,424
10/8	NYG	6	13	L	50,947
10/15	@ STL	29	45	L	66,019
10/22	NO	19	21	L	56,508
10/29	CAR	13	12	W	46,178
11/5	ТВ	14	27	L	70,097
11/12	@ DET	10	13	L	74,309
11/19	@ SF	6	16	L	67,447
11/26	@ OAK	14	41	L	55,175
12/3	SEA	10	30	L	44,680
12/17	@ NO	7	23	L	64,900
12/24	КС	29	13	W	41,017

2001 (7-9) 4TH NFC SOUTH

	COACH:	DA	NR	EEVE	ES
9/9	@ SF	13	16(0	T)L	65,989
9/23	CAR	24	16	W	49,312
9/30	@ ARZ	34	14	W	28,878
10/7	CHI	3	31	L	47,640
10/14	SF	31	37(0	T)L	65,424
10/21	@ NO	20	13	W	70,020
11/4	NE	10	24	L	45,572
11/11	DAL	20	13	W	70,452
11/18	@ GB	23	20	W	59,849
11/25	@ CAR	10	7	W	72,234
12/2	STL	6	35	L	60,787
12/9	NO	10	28	L	68,826
12/16	@ IND	27	41	L	55,603
12/23	BUF	33	30	W	43,320
12/30	@ MIA	14	21	L	73,619
1/6	@ STL	13	31	L	66,033

\square	112	(9	9-6-1)	2N	D NFC
- 1	צעי		SO	UT	H
	COACH:	DA	N RE	ΕV	ES
9/8	@ GB	34	37(OT)L	63,127
9/15	CHI	13	14	L	68,081
9/22	CIN	30	3	W	68,129
10/6	ТВ	6	20	L	68,936
10/13	@ NYG	17	10	W	78,728
10/20	CAR	30	0	W	68,056
10/27	@ NO	37	35	W	67,883
11/3	BAL	20	17	W	68,532
11/10	@ PIT	34	34(OT)T	62,779
11/17	NO	24	17	W	70,382
11/24	@ CAR	41	0	W	72,533
12/1	@ MIN	30	24(OT)W	63,947
12/8	@ TB	10	34	L	65,648
12/15	SEA	24	30(OT)	L 69,551
12/22	DET	36	15	W	69,307
12/29	@ CLE	16	24	L	73,528
		POS	TSEAS	ON	
NFC W	ild Card Gar	ne			
1/4	at GB	27	7	W	65,358

2		(5-1	1) 4TI	H NFC	SOUTH
COA	CH:REEV	'ES (3	8-10),	PHILI	PS (2-1)
9/7	@ DAL	27	13	W	64,104
9/14	WAS	31	33	L	70,241
9/21	ТВ	10	31	L	70,871
9/28	@ CAR	3	23	L	72,765
10/5	MIN	26	39	L	70,427
10/13	@ STL	0	36	L	66,075
10/19	NO	17	45	L	70,837
11/2	PHI	16	23	L	70,064
11/9	@ NYG	27	7	W	78,813
11/16	@ NO	20	23(0	T)L	68,432
11/23	TEN	31	38	L	70,891
11/30	@ HOU	13	17	L	70,388
12/7	CAR	20	14(0	T)W	70,079
12/14	@ IND	7	38	L	57,103
12/21	@ TB	30	28	W	65,572
12/28	JAC	21	14	W	70,266

NFC Divisional Playoff Game

at PHI 6 20 L 66,452

1/11

2004 (11-5) IST NFC SOUTH

	COAC	H: JI	MN	IORA	1
9/12	@ SF	21	19	W 6	5,584
9/19	STL	34	17	W	70,882
9/26	ARZ	6	3	W	70,534
10/3	@ CAR	27	10	W	73,461
10/10	DET	10	17	L	70,434
10/17	SD 21	20	W	70,18	87
10/24	@ KC	10	56	L	78,260
10/31	@ DEN	41	28	W	75,083
11/14	ТВ	24	14	WZ	70,810
11/21	@ NYG	14	10	W	78,793
11/28	NO	24	21	W	70,521
12/5	@ TB	0	27	L	65,556
12/12	OAK	35	10	W	70,616
12/18	CAR	34	31(0	T)W	70,845
12/26	@ NO	13	26	L	64,900
1/2	@ SEA	26	28	L	66,740
POSTSEASON					

NFC Divisional Playoff Game

NFC Divisional Playoff Game									
1/15	STL	47	17	W	70,709				
NFC C	NFC Championship Game								
1/23	@ PHI	10	27	L	67,717				

2	1	П	3	(7-9) 3RD NFC SOUTH
1	'1	'1	1	(1 3) 3112 111 0 300111

	COAC	H: J	IM M	IORA	\
9/10	@ CAR	20	6	W	73,522
9/17	ТВ	14	3	W	70,828
9/25	@ NO	3	23	L	70,003
10/1	ARZ	32	10	W	68,981
10/15	NYG	14	27	L	70,840
10/22	PIT	41	38	W	71,151
10/29	@ CIN	29	27	W	65,978
11/5	@ DET	14	30	L	60,987
11/12	CLE	13	17	L	70,793
11/19	@ BAL	10	24	L	70,790
11/26	NO	13	31	L	70,933
12/3	@ WAS	24	14	W	86,436
12/10	@ TB	17	6	W	65,691
12/16	DAL	28	38	L	71,102
12/24	CAR	3	10	L	68,834
12/31	@ PHI	17	24	L	69,341

2008 (11-5) 2ND NFC SOUTH

	COACH	H:MI	KE S	MIT	н
9/7	DET	34	21	W	62,310
9/14	@ TB	9	24	L	63,611
9/21	KC38	14	W	62,4	34
9/28	@ CAR	9	24	L	72,688
10/5	@ GB	27	24	W	70,610
10/12	CHI	22	20	W	64,096
10/26	@ PHI	14	27	L	69,144
11/2	@ OAK	24	0	W	61,196
11/9	NO	34	20	W	64,826
11/16	DEN	20	24	L	64,358
11/23	CAR	45	28	W	64,841
11/30	@ SD	22	16	W	67,200
12/7	@ NO	25	29	L	70,011
12/14	ТВ	13	10(0	W(T	65,045
12/21	@ MIN	24	17	W	62,889
12/28	STL	31	27	W	64,617
	POST	SEASC	ON		
NFC W	ild Card				
1/3	@ ARZ	24	30	L	62,848

2	115	(8-8)) 3RI	D NFC	SOUTH	
	COAC	CH: J	IM N	10RA	1	
9/12	PHI	14	10	W 7	0,806	
9/18	@ SEA	18	21	L	66,030	
9/25	@ BUF	24	21	W	72,032	
10/2	MIN	30	10	W	69,552	
10/9	NE	28	31	L	71,079	
10/16	@ NO	34	31	W	65,562	
10/24	NYJ	27	14	W	70,995	
11/6	@ MIA	17	10	W	72,187	
11/13	GB	25	33	L	71,001	
11/20	ТВ	27	30	L	70,794	
11/24	@ DET	27	7	W	62,390	
12/4	@ CAR	6	24	L	73,661	
12/12	NO	36	17	W	70,083	
12/18	@ CHI	3	16	L	62,170	
12/25	@ TB	24	27(0)T)L	65,482	
1/1	CAR	11	44	L	70,796	

2	007	(4-12	2) 4TI	H NFC	SOUTH
COA	CH: PETR	INO (3	3-10), "	THON	1AS (1-2)
9/9	@ MIN	3	24	L	62,815
9/16	@ JAC	7	13	L	61,821
9/23	CAR	20	27	L	68,175
9/30	HOU	26	16	W	69,312
10/7	@ TEN	10	13	L	69,143
10/15	NYG	10	31	L	69,828
10/21	@ NO	16	22	L	69,994
11/4	SF	20	16	W	66,049
11/11	@ CAR	20	13	W	73,340
11/18	ТВ	7	31	L	69,480
11/22	IND	13	31	L	69,845
12/2	@ STL	16	28	L	52,051
12/10	NO	14	34	L	69,553
12/16	@ TB	3	37	L	65,133
12/23	@ ARZ	27	30(0)T)L	64,159
12/30	SEA	44	41	W	64,925

2		(9-7) 2ND	NFO	: SOUTH
	COAC	H:MI	KESI	ИІТ	н
9/13	MIA	19	7	W	67,606
9/20	CAR	28	20	W	67,313
9/27	@ NE	10	26	L	68,756
10/11	@ SF	45	10	W	69,732
10/18	CHI	21	14	W	68,082
10/25	@ DAL	21	37	L	81,521
11/2	@ NO	27	35	L	70,088
11/8	WAS	31	17	W	67,982
11/15	@ CAR	19	28	L	73,239
11/22	@ NYG	31	34 OT	L	78,491
11/29	ТВ	20	17	W	67,029
12/6	PHI	7	34	L	69,560
12/13	NO	23	26	L	68,930
12/20	@ NYJ	10	7	W	76,866
12/27	BUF	31	3	W	68,887
1/3	@ TB	20	10	W	62,578

2010 (13-3) 1ST NFC SOUTH

	COACH	H: MI	KE S	SMIT	Н
9/12	@ PIT	9	15(0	T)L	63,609
9/19	ARZ	41	7	W	66,824
9/26	@ NO	27	24(0	W(T	70,051
10/3	SF	16	14	W	66,874
10/10	@ CLE	20	10	W	65,290
10/17	@ PHI	17	31	L	69,144
10/24	CIN	39	32	W	67,665
11/7	ТВ	27	21	W	67,266
11/11	BAL	26	21	W	68,474
11/21	@ STL	34	17	W	53,005
11/28	GB	20	17	W	68,204
12/5	@TB	28	24	W	53,955
12/12	@ CAR	31	10	W	71,235
12/19	@ SEA	34	18	W	67,101
12/27	NO	14	17	L	70,144
1/2	CAR	31	10	W	67,349
	POST	SEASC	ON		
NFC Di	visional R	ound			
1/15	GB	21	48	L	69,210

2	012	(13-:	3) IS	T NFC	SOUTH
	COACH	H: MI	KE S	ылт	Н
9/9	@KC	40	24	W	71,180
9/17	DEN	27	21	W	70,427
9/23	@SD	27	3	W	61,297
9/30	CAR	30	28	W	69,594
10/7	@WSH	24	17	W	75,337
10/14	OAK	23	20	W	69,383
10/28	@PHI	30	17	W	69,144
11/4	DAL	19	13	W	70,840
11/11	@N0	27	31	L	73,126
1/18	ARZ	23	19	W	69,630
1/25	@TB	24	23	W	54,400
1/29	NO	23	13	W	70,514
12/9	@CAR	20	30	L	73,292
12/16	NYG	34	0	W	70,741
12/22	@DET	31	18	W	63,849
12/30	TB	17	24	L	69,644
		PLA	YOFF	S	
1/13	SEA	30	28	W	70,366
1/20	SF	24	28	L	70,863

2014 (6-10) 2ND NFC SOUTH

	COAC	H:MI	KE S	міті	Н
9/8	NO	37	34	W	70,706
9/15	@CIN	10	24	L	58,574
9/22	ТВ	56	14	W	70,318
9/29	@MIN	28	41	L	52,173
10/7	@NYG	20	30	L	80,307
10/20	CHI	13	27	L	70,712
10/27	@BAL	7	29	L	71,184
11/3	DET	21	22	L	83,532
11/10	@TB	27	17	W	57,751
11/17	@CAR	19	17	W	73,314
11/21	CLE	24	26	L 7	0,046
12/1	ARI	29	18	W	69,557
12/8	@GB	37	43	L	77,512
12/15	PIT	20	27	L	71,161
12/23	@N0	30	14	W	73,164
12/29	CAR	3	34	L	71,015

2	011	(10-6	5) 2N	D NFC	: SOUTH
	COAC	H: MI	KE S	бміт	н
9/11	@CHI	12	30	L	62,115
9/18	PHI	35	31	W	69,608
9/25	@TB	13	16	L	46,995
10/2	@SEA	30	28	W	66,266
10/9	GB	14	25	L	69,576
10/16	CAR	31	17	W	69,047
10/23	@DET	23	16	W	63,625
11/6	@IND	31	7	W	65,218
11/13	NO	23	26	L	70,359
11/20	TEN	23	17	W	68,164
11/27	MIN	24	14	W	68,115
12/4	@HOU	10	17	L	71,545
12/11	@CAR	31	23	W	72,680
12/15	JAX	41	14	W	68,856
12/26	@NO	16	45	L	70,086
1/1	TB	45	24	W	68,167
	POST	SEASO	N		

2	0K	(4-12	2) 3R	D NFC	SOUTH
	COAC	H: MI	KE S	бміт	н
9/8	@N0	17	23	L	72,348
9/15	STL	31	24	W	70,056
9/22	@MIA	23	27	L	70,660
9/29	NE	23	30	L	70,744
10/7	NYJ	28	30	L	70,246
10/20	ТВ	31	23	W	69,522
10/27	@ARZ	13	27	L	60,671
11/3	@CAR	10	34	L	73,720
11/10	SEA	10	33	L	70,309
11/17	@TB	28	41	L	55,360
11/21	NO	13	17	L 7	0,422
12/1	@BUF	34	31	W	38,969
12/8	@GB	21	22	L	77,550
12/15	WSH	27	26	W	70,069
12/23	@SF	24	34	L	69,732
12/29	CAR	20	21	L	70,427

2	015	(8-8)) 2NI	D NFC	SOUTH
	COACI	H: DA	AN C	UIN	N
9/14	PHI	26	24	W	70,516
9/20	@ NYG	24	20	W	77,678
9/27	@ DAL	39	28	W	90,345
10/4	HOU	48	21	W	69,904
10/11	WAS	25	19	W	70,178
10/15	@ NO	21	31	L	73,018
10/25	@ TEN	10	7	W	63,329
11/1	ТВ	20	23	L	70,524
11/8	@ SF	16	17	L	70,799
11/22	IND	21	24	L	70,433
11/29	MIN	10	20	L	70,610
12/6	@ TB	19	23	L	58,221
12/13	@ CAR	0	38	L	74,420
12/20	@ JAX	23	17	W	64,016
12/27	CAR	20	13	W	70,981
1/3	NO	17	20	L	69,699

NFC Wildcard Round

1/8 @NYG 2 24 L 79,909

	TR	(11-	5) IST	T NFC	SOUTH
	COACI	H: DA	AN C	UIN	N
9/11	ТВ	31	24	L	69,382
9/18	@Oak	35	28	W	54,081
9/26	@ NO	45	32	W	73,003
10/2	CAR	48	33	W	70,508
10/9	@ Den	23	16	W	76,802
10/16	@Sea	26	24	L	69,071
10/23	SD	33	30	L	69,832
10/30	GB	33	32	W	70,165
11/3	@ TB	43	28	W	57,797
11/13	@ Phi	24	15	L	69,596
11/27	Ari	38	19	W	69,233
12/4	КС	29	28	L	69,879
12/11	@ LA	42	14	W	82,495
12/18	SF	41	13	W	70,164
12/24	@ Car	33	16	W	73,549
1/1	NO	38	32	W	70,835
		POS	TSEA	SON	
Divisio	nal Playo	ff Gam	e		
1/14	Sea	36	20	W	71,155
NFC Ch	ampionsh	nip Gar	ne		
1/22	GB	44	21	W	71,127
SUPER	BOWL LI				
1/31	vs NE	34	28	L	70,807