

NEWS RELEASE

September 12, 2017

SEATTLE

SEAHAWKS

Seahawks Host San Francisco; Look to Win their Ninth-Consecutive Home Opener Seahawks vs. 49ers

Sunday, September 17

1:25 p.m. (PT), FOX

CenturyLink Field



2017 Schedule

Preseason (4-0)				
Day	Date	Opponent	Time (PT)	TV
Sun.	8/13	at L.A. Chargers	W	48-17
Fri.	8/18	Minnesota	W	20-13
Fri.	8/25	Kansas City	W	26-13
Thu.	8/31	at Oakland	W	17-13
Regu	lar Seas	on (0-1)		
Day	Date	Opponent	Time (PT)	TV
Sun.	9/10	at Green Bay	L	17-9
Sun.	9/17	San Francisco	1:25 p.m.	FOX
Sun.	9/24	at Tennessee	1:05 p.m.	FOX
Sun.	10/1	Indianapolis	5:30 p.m.	NBC
Sun.	10/8	at L.A. Rams*	1:05 p.m.	CBS
Sun.	10/15	Bye Week		
Sun.	10/22	at N.Y. Giants*	1:25 p.m.	CBS
Sun.	10/29	Houston*	1:05 p.m.	CBS
Sun.	11/5	Washington*	1:05 p.m.	FOX
Thu.	11/9	at Arizona	5:25 p.m.	NBC
Mon.	11/20	Atlanta	5:30 p.m.	ESPN
Sun.	11/26	at San Francisco*	1:05 p.m.	FOX
Sun.	12/3	Philadelphia*	5:30 p.m.	NBC
Sun.	12/10	at Jacksonville*	10:00 a.m.	FOX
Sun.	12/17	L.A. Rams*	1:05 p.m.	FOX
Sun.	12/24	at Dallas	1:25 p.m.	FOX
Sun.	12/31	Arizona*	1:25 p.m.	FOX
* Game time subject to NFL Flexible Scheduling				

Table of Contents

Page Note

- 2 What to Look for
- 3 Series vs. San Francisco
- 4-8 Team Notes
- 9-11 Russell Wilson
- 12-14 Player Notes (by jersey number)
- 15 Pete Carroll
- 16 Steve Hutchinson Eligible for Hall of Fame
- 17 CenturyLink Field Enhancements
- 18-19 Statistics
- 20-23 Transactions, Participation Chart, How Built
- 24-26 Rosters, Depth Chart, Pronunciation Guide

Seattle looks to extend its NFL-leading home-opener winning streak to nine games this week as it takes on the San Francisco 49ers. Kickoff is set for 1:25 p.m. (PT).

The Seahawks have won 13 of their last 14 home openers since 2003. Since a 2008 loss, Seattle has won eight straight home openers by a combined score of 202-52 and during the 13-1 run, the Seahawks have outscored opponents 355-129.

The Seahawks and 49ers meet for the 37th time with Seattle leading the all-time series, 21-15. The Seahawks have won six in a row and eight of the last nine dating back to the 2012 season.

Seattle is 11-4 vs. San Francisco in CenturyLink Field and won the last meeting in the 2016 season finale in the Bay Area, 25-23, on January 1, 2017.

Broadcast Information

Television	FOX (channel 13 in Seattle)	Sam Rosen (play-by-play) David Diehl (analyst) Jen Hale (sidelines)
Local Radio	710 ESPN Seattle KIRO Radio 97.3	Steve Raible (play-by-play) Warren Moon (analyst) Jen Mueller (sidelines) John Clayton (sidelines)
National Radio	ESPN Radio	Marc Kestecher (play-by-play) Brock Huard (analyst)

This Week's Schedule

Wednesday, September 13

12:25 p.m.	49ers Head Coach Kyle Shanahan conference call			
12:40 p.m.	Head Coach Pete Carroll press conference			
12:55 p.m.	Selected players available; open locker room			
2:00 p.m.	Practice*			
3:45 p.m.	Darrell Bevell, coaches available after practice			
Thursday, Septe	mber 14			
12:40 p.m.	QB Russell Wilson available			
12:50 p.m.	Selected players available; open locker room			
2:00 p.m.	Practice*			
3:45 p.m.	Kris Richard, coaches available after practice			
Friday, Septemb				
12:30 p.m.	Practice*			
2:00 p.m.	Coach Carroll available; open locker room			
Saturday, September 16				
	No media availability			
Sunday, Septem	ber 17			
1:25 p.m.	Seahawks vs. 49ers			
Monday, Septer	nber 18			
3:00 p.m.	Head Coach Pete Carroll press conference			
*Local TV cameras may shoot the first 5-10 minutes of practice				

What to Look for



Pete Carroll

* Needs one more win to tie Don Coryell for 36th place on the NFL's all-time coaches wins list with 114.

Cliff Avril - Houses for Haiti

* With every sack recorded, he is donating money to New Story Charity to build a house in Haiti for the communities that were affected by Hurricane Matthew.

* Needs one more forced fumble to tie Rufus Porter for thirdplace on Seattle's all-time forced fumbles list with 14.

* Ranks ninth on Seattle's all-time sacks list with 34.5.

Doug Baldwin

* Has played in 73 consecutive games, the fourth-longest active streak among wide receivers.

* Needs 28 receptions to pass Bobby Engram for fifth-place on Seattle's all-time receptions list with 400.

* Needs one touchdown to tie Joey Galloway for third-place on Seattle's all-time receiving touchdowns list with 37.

* Needs two touchdowns to tie Sherman Smith for eighth-place on Seattle's all-time total touchdowns list with 38.

* Ranks sixth on Seattle's all-time receptions list with 372.

* Ranks fourth on Seattle's all-time receiving yards list with 5,017.

* Ranks fourth on Seattle's all-time receiving touchdowns list with 36.

* Ranks ninth on Seattle's all-time total touchdowns list with 36.

Michael Bennett

* Ranks tenth on Seattle's all-time sacks list with 32.0.

Jimmy Graham

* Needs 15 more receptions to pass Jerramy Stevens for fourthplace on Seattle's all-time receptions by a tight end list with 131.

* Needs 148 yards to pass Christian Fauria for second-place on Seattle's all-time receiving yards by a tight end list with 1,684.

Richard Sherman

* Has started 91 consecutive games, the fourth-longest active streak among cornerbacks.

* Needs two more interceptions to tie Hall of Famer Kenny Easley on Seattle's all-time interceptions list with 32.

Most Consecutive Games Started by a CB, Active Streak

Brandon Carr, Bal	145	
Glover Quin, Det	117	
Patrick Peterson, Ari	97	
Richard Sherman, Sea	91	
Josh Norman, Was	42	

Bobby Wagner

* Needs 16 tackles to pass Cortez Kennedy for eighth-place on Seattle's all-time tackles list with 669.

Russell Wilson

* Has started 81 consecutive games, the fifth-longest active streak among quarterbacks.

Most Consecutive Games Started by	a QB, Active Streak
-----------------------------------	---------------------

Eli Manning, NYG	200
Philip Rivers, LAC	177
Matt Ryan, Atl	116
Matthew Stafford, Det	97
Russell Wilson, Sea	81

* Needs 685 passing attempts to pass Jim Zorn for third-place on Seattle's all-time passing attempts list with 2,993.

* Needs 104 completions to pass Jim Zorn for third-place on Seattle's all-time completions list with 1,594.

* Needs 1,772 passing yards to pass Jim Zorn for third-place on Seattle's all-time passing yards list with 20,123.

* Needs 120 rushing attempts to pass Maurice Morris for eighthplace on Seattle's all-time rushing attempts list with 605.

* Needs 701 rushing yards to pass Sherman Smith for seventhplace on Seattle's all-time rushing yards list with 3,430.

* Since becoming a Day 1 starter his rookie season, and not missing a start, Wilson became the fastest quarterback to win 50 games in NFL history.

* Tied (Matt Ryan) for the most wins by a quarterback in his first five seasons with 56 wins.

* Has started every game played with 93 (81 regular season, 12 postseason).

K.J. Wright

* Has started 49 consecutive games, tied for the second-longest active streak among linebackers.

Most Consecutive Games Started by a LB, Active Streak

Ryan Kerrigan, Was	97
K.J. Wright, Sea	49
Von Miller, Den	49
Khalil Mack, Oak	49
Thomas Davis, Car	45

Series vs. San Francisco



	///		//	
Regular Seaso	n: S	eahav	vks lead	21-15
September 26, 1976	L		37-21	59,108
October 7, 1979	W	@	35-24	44,592
November 25, 1985	L	@	19-6	57,482
September 25, 1988	L		38-7	63,382
December 8, 1991	L W		24-22	56,711
December 21, 1997 October 14, 2002	L		38-9 28-21	66,253 66,420
December 1, 2002	Ĺ	@	31-24	67,594
October 12, 2003	w	C	20-19	66,437
December 27, 2003	W	@	24-17	67,840
September 26, 2004	W		34-0	66,709
November 7, 2004	W	@	42-27	64,423
November 20, 2005	W	@	27-25	63,590
December 11, 2005	W	0	41-3	66,690
November 19, 2006	L	@	20-14	68,367
December 14, 2006 September 30, 2007	L W	@	24-14 23-3	67,650 67,651
November 12, 2007	W	ιψ	23-3	68,331
September 14, 2008	L		33-30 ot	
October 26, 2008	Ŵ	@	34-13	67,504
September 20, 2009	L	@	23-10	69,732
December 6, 2009	W		20-17	67,761
September 12, 2010	W		31-6	67,044
December 12, 2010	L	@	40-21	69,732
September 11, 2011	L	@	33-17	69,732
December 24, 2011	L		19-17	66,697
October 18, 2012	L W	@	13-6	69,732
December 23, 2012 September 15, 2013	W		42-13 29-3	68,161 68,338
December 8, 2013	L	@	19-17	69,732
November 27, 2014	Ŵ	@	19-3	70,799
December 14, 2014	W	C	17-7	68,526
October 22, 2015	W	@	20-3	70,799
November 22, 2015	W		29-13	68,993
September 25, 2016	W	-	37-18	69,010
January 1, 2017	W	@	25-23	70,178
Kingdome				
CenturyLink Field Record at San Francisco.				
Current Streaks	• • • •		ittle has w	on six in a row
Seahawks			6, 2003	-05 & 2014-16
49ers				4, 2010-12
Last Game Played in				
Seattle		Seahawl	ks 37, 49er	s 18 (9/25/16)
San Francisco		. Seahav	vks 25, 49e	ers 23 (1/1/17)
Total Points in Series				
Seahawks				
49ers		• • • • • • •		647 (17.9)
Largest Margin of Victory		20		1 2 (12 /11 /05)
Seahawks				
49ers	• • • •		31 points,	38-7 (9/25/88)
Combined Points	<u> </u>	C		7 = 11/7/04
Highest				
Lowest		19 (496)	rs win 13-6	o on 10/18/12)
Soobowks			06/04/02	۲ (11/12/07)
Seahawks		• •		
49ers				
With Seattle				
With New Englan				
Playoffs				
10,013	• • • •			

2017 Regular Season	Seahawks	49ers		
Record	0-1	0-1		
Total Yards Gained	225	217		
Total Offense (NFL Rank)	225.0 (T25)	217.0 (28)		
Rush Offense	90.0 (14)	51.0 (26)		
Pass Offense	135.0 (27)	166.0 (24)		
Points Per Game	9.0 (T25)	3.0 (T28)		
Total Yards Allowed	370	287.0		
Total Defense	370.0 (23)	287.0 (13)		
Rush Defense	84.0 (16)	116.0 (21)		
Pass Defense	286.0 (25)	171.0 (8)		
Points Allowed/Game	17.0 (T9)	23.0 (T19)		
Possession Avg.	20:47	25:39		
Sacked/Yds. Lost	3/23	4/27		
Sacks Made/Yds. Lost	4/25	0/0		
Interceptions By	1	1		
Penalties/Yds.	8/50	10/74		
Punts/Avg.	6/45.8	4/40.8		
Turnover Differential	0 (T10)	0 (T10)		
2017 Stat Leaders				

Head-to-Head Comparison

<u>Seahawks</u> <u>49ers</u> Rushing Russell Wilson Carlos Hyde 40 (2-20.0-0) 45 (9-5.0-0) Passing **Russell Wilson Brian Hoyer** 158 (27-14-0-0-69.7) 193 (35-24-0-1-70.3) Baldwin & P. Richardson Receiving Garcon & Hyde 4 rec. each 6 rec. each Scoring n/a n/a (Non kicker) Sacks Michael Bennett n/a 1.5 Naz Jones Jaquiski Tartt Int. 1 1 Jon Ryan Bradley Pinion Punting 45.8/45.8 net (4 In 20) 40.8/39.0 net (1 ln 20) Kicking Blair Walsh Robbie Gould 9 (3/3 FG, 0/0 PAT) 3 (1/1 FG, 0/0 PAT)

Top Single-Game Performances

Rushing	<u>Seahawks</u> Thomas Rawls	<u>49ers</u> Frank Gore		
Yards	30-209-7.0-1	24-212-8.8-0		
	11/22/15	11/19/06		
Passing	Matt Hasselbeck	J.T. O'Sullivan		
Yards	55-30-427-3-2	32-20-321-1-0		
	12/1/02	9/14/08		
Receiving	Doug Baldwin	Jerry Rice		
Yards	8-164-20.5-1	6-163-27.2-3		
	9/25/16	9/25/88		
Kyle Shanahan vs. Seahawks (Regular Season)				
With San Francisco0-0				
Playoffs				

3



123 Consecutive Sell Outs

Since the Seahawks trip to Super Bowl XL, NFC West crowns from 2004-07, 2010, 2013-14 and 2016, a Super Bowl XLVIII championship and Super Bowl XLIX appearance, Seattle's fans do not want to miss out on seeing their team in action. Since 2003, all but one game has sold out, giving the team 123 consecutive sell outs entering Week 2 of the 2017 season, including playoffs.

Fans set the CenturyLink Field attendance record (69,190) in Week 11 vs. Philadelphia (11/20/16).

For the fourth-consecutive year, Seattle posted at least a 99% season ticket renewal rate while selling all 61,000 available season tickets.

Training Camp presented by Safeway practices open to the public also sold out. In all, more than 30,000 fans attended the team's 12 open camp sessions.

155 False Starts at Home

Armed with the loudest fans in the NFL, CenturyLink Field and the 12s lead the NFL with 155 false start penalties since the 2005 season.

Opponent False Start Penalties at Home (2005-current)

	Games	Penalties	Average
Seattle Seahawks	96	155	1.61
Arizona Cardinals	88	147	1.67
Philadelphia Eagles	96	144	1.50
Detroit Lions	97	141	1.45
Houston Texans	97	138	1.42

85-35 NFC Home Record Since 2002

One thing that has been a constant from the early days of the Kingdome through the championship years of CenturyLink Field is that the 12s have given that extra edge to the Seahawks when playing in the Puget Sound.

Seattle has the NFC's second-best home winning percentage since moving to the NFC in 2002 with an 85-35 record, and is one of two teams with 80-plus wins during that span.

NFC Best Home Record Since 2002				
Team	Record	Pct.		
Green Bay	86-34-1	.715		
Seattle	85-35	.708		
Minnesota	77-44	.636		
Atlanta	72-48	.600		
Arizona	71-48-1	.596		
Philadelphia	71-49	.592		
Dallas	70-51	.579		
Carolina	68-52	.567		
New Orleans	68-52	.567		
Chicago	65-56	.537		

1,745 Roster Transactions Since 2010

Since forming their relationship in 2010, General Manager John Schneider and Pete Carroll have put together the NFL's most competitive, deep and talented roster over the last eight seasons.

As a result of the numerous transactions, Seattle has had 191 players play at least one NFL game with another team, and 119 play at least 10 games after being released, traded or un-signed after their time with Seattle since 2010.

Of the 53 players on Seattle's 2017 roster, 17 originally entered the league as undrafted free agents (six with Seattle) and the remaining 36 were drafted (five in the first-round, seven in the second-round, 11 in the third-round, three in the fourthround, six in the fifth-round, two in the sixth-round and two in the seventh-round), including 25 drafted by Seattle (exceptions: Aboushi, Alexander, Avril, Bass, Battle, Graham, Joeckel, Lacy, S. Richardson, Smith, Walsh).

44-10 When Winning the T.O. Battle

Since 2010, Seattle is 44-10 when winning the turnover battle. It led the NFL in 2013 with 39 takeaways and a +20 differential, ranked fourth in the league in 2014 at +10 and finished 2015 tied for fifth at +7.

Seattle Record when Winning the Turnover Battle

Ta when which which are rains				
Year	Record			
2010	4-0			
2011	6-2			
2012	7-1			
2013	10-1			
2014	6-2			
2015	4-4			
2016	7-0			
Totals	44-10			

Turnover Differential Since 2011, NFL

	Та	ke-aw	ays	Gi	ve-aw	/ays	
Team	Int	Fum	Total	Int	Fum	Total	Diff
New England	101	73	174	50	41	91	+83
Seattle	107	61	168	60	49	109	+59
Green Bay	111	47	158	55	48	103	+55
San Francisco	98	58	156	54	56	110	+46
Carolina	101	70	171	84	53	137	+34

13,234 Team Rushing Yards Since '11

Seattle leads the NFL with 13,234 team rushing yards since 2011.

Seattle's franchise-record 25-game streak of 100-plus rushing yards was snapped vs. St. Louis (12/27/15).

Most Team	Rushing	Yards	Since	2011,	NFL

Team	Yards
Seattle	13,234
Buffalo	13,179
Carolina	12,770
San Francisco	12,526
Minnesota	12,382



Only Three Losses by 10 or More Points in Last 89 games

Seattle's NFL-record streak of not losing by more than 10 points in 85 regular season games (95 games including playoffs) ended at Green Bay (12/11/16).

Also, the Seahawks largest defeat from Week 9 (11/6/11) of 2011 through Week 2 of 2015 was a 10-point loss at Green Bay (9/20/15), a span of 57 games (65 including playoffs).

Largest Defeats Since Week 9 of 2011				
Deficit	Score	Opponent	Date	
28	38-10	at Green Bay	12/11/16	
10	27-17	at Green Bay	9/20/15	
16	36-20	at Atlanta*	1/14/17	
9	14-5	at Tampa Bay	11/27/16	
9	30-21	at San Diego	9/14/14	
8	17-9	at Green Bay	9/10/17	
7	five times	last: at Carolina*	1/17/16	

* NFC Divisional Playoff

61-27-1 Record in Last 89 Games

Seattle has compiled a 61-27-1 record since the final half of the 2011 regular season and in those 27 losses, the average margin of victory for the opponent has been 6.1 points (164 points).

NFL-Record 98 Straight Games Within One Score in the 4th Quarter Ends

Seattle's NFL-record streak of 88 regular season games (98 games including playoffs) where it has led or been within one score in the fourth quarter came to an end at Tampa Bay (11/27/16) last season.

The previous time the Seahawks were not in the lead or within a score in the fourth quarter was at Pittsburgh (9/18/11), a 24-0 loss.

Seattle's NFL-record of holding a lead at some point in 62 straight games was snapped vs. St. Louis (12/27/15).

19-13-1 Road Record Since 2013

Seattle is 19-13-1 in its last 33 road games dating back to 2013 and posted an 8-6 record in its last 14 10 a.m. (PT) kickoff starts.

The Seahawks posted a franchise-best 6-2 road record in 2013 and 5-3 records in 2014 and 2015.

Best Road Records in Franchise History

Record	Year
6-2	2013
5-3	2015
5-3	2014
5-3	2005
5-3	1984
4-4	12 times

Defensive Consistency from 2012-16; Top-5 Offense in 2015

Following four seasons of leading the NFL in scoring defense (2012-15), Seattle finished 2016 with the third-ranked scoring defense (18.3). The Seahawks also finished in the top-five in total defense for the fifth-consecutive season during an era of unprecedented scoring and yardage numbers in NFL history.

Seattle also won 10 or more games for the fifth-consecutive season.

Seahawks	2012	<u>2013</u>	<u>2014</u>	<u>2015</u>	<u>2016</u>
Record	11-5	13-3	12-4	10-6	10-5-1
Total Yards Gained	5,610	5,424	6,012	6,058	5,715
Total Offense (NFL Rank)	350.6 (17)	339.0 (17)	375.8 (9)	378.6 (4)	357.2 (12)
Rush Offense	161.2 (3)	136.8 (4)	172.6 (1)	141.8 (3)	99.4 (25)
Pass Offense	189.4 (27)	202.3 (26)	203.1 (27)	236.9 (20)	257.8 (10)
Points Per Game	25.8 (9)	26.1 (T8)	24.6 (10)	26.4 (T4)	22.1 (T18)
Total Yards Allowed	4,899	4,378	4,274	4,668	5,099
Total Defense	306.2 (4)	273.6 (1)	267.1 (1)	291.8 (2)	318.7 (5)
Rush Defense	103.1 (10)	101.6 (T7)	81.5 (3)	81.5 (1)	92.9 (7)
Pass Defense	203.1 (6)	172.0 (1)	185.6 (1)	210.3 (2)	225.8 (8)
Points Allowed/Game	15.3 (1)	14.4 (1)	15.9 (1)	17.3 (1)	18.3 (3)
Possession Avg.	31:36	29:57	32:11	31:40	29:36
Sacked/Yds. Lost	33/203	44/272	42/242	46/271	42/298
Sacks Made/Yds. Lost	36/247	44/298	37/234	37/255	42/272
Interceptions By	18	28	13	14	11
Penalties/Yds.	110/890	128/1,183	130/1,009	117/1,007	117/970
Punts/Avg.	65/45.6	76/41.6	62/43.4	68/45.7	72/43.4
Turnover Differential	+13 (T5)	+20 (1)	+10 (4)	+7 (T5)	+1 (16)



23-8 on Monday Night Football

Seattle is 23-8 all-time in Monday night play and currently has an 11-game winning streak on Mondays. Its .742 winning percentage to start the work week ranks first all-time in the NFL.

The Seahawks are 17-5 at home and have outscored opponents 279-117 in their last 11 appearances, including three shutouts.

Best All-Time Winning %, Monday Night Football	Best All-Time	Winning	%, Monday	/ Night Football
--	----------------------	---------	-----------	------------------

Seattle	23-8	.742	
San Francisco	48-25	.658	
Pittsburgh	44-24	.647	
Carolina	9-6	.600	
Indianapolis	23-16	.590	
Oakland	38-27-1	.583	

Seahawks on Monday Night Football (23-8)

Oct. 29, 1979	W	31-28	at Atlanta
Nov. 26, 1979	W	30-7	N.Y. Jets
Nov. 17, 1980	L	19-17	Oakland
Nov. 16, 1981	W	44-23	San Diego
Oct. 29, 1984	W	24-0	at San Diego
Nov. 12, 1984	W	17-14	L.A. Raiders
Sept. 23, 1985	L	35-24	L.A. Rams
Nov. 25, 1985	L	19-6	at San Francisco
Oct. 6, 1986	W	33-7	San Diego
Dec. 8, 1986	W	37-0	L.A. Raiders
Nov. 9, 1987	L	30-14	at N.Y. Jets
Nov. 30, 1987	L	37-14	L.A. Raiders
Nov. 28, 1988	W	35-27	L.A. Raiders
Dec. 4, 1989	W	17-16	Buffalo
Oct. 1, 1990	W	31-16	Cincinnati
Nov. 30, 1992	W (ot)	16-13	Denver
Nov. 1, 1999	W	27-7	at Green Bay
Oct. 2, 2000	L	24-17	at Kansas City
Oct. 14, 2002	L	28-21	San Francisco
Dec. 6, 2004	L	43-39	Dallas
Dec. 5, 2005	W	42-0	at Philadelphia
Nov. 6, 2006	W	16-0	Oakland
Nov. 27, 2006	W	34-24	Green Bay
Nov. 12, 2007	W	24-0	San Francisco
Dec. 12, 2011	W	30-13	St. Louis
Sept. 24, 2012	W	14-12	Green Bay
Oct. 28, 2013	W	14-9	at St. Louis
Dec. 2, 2013	W	34-7	New Orleans
Oct. 6, 2014	W	27-17	at Washington
Oct. 5, 2015	W	13-10	Detroit
Nov. 7, 2016	W	31-25	Buffalo

11 Straight Wins on Monday Night Football

Seattle defeated Buffalo, 31-25, on Monday Night Football (11/7/16), its 11th-consecutive win on Mondays. Its 11-game winning streak on MNF ranks as the second-longest streak since 1970 (Raiders, 14).

Most consecutive Monday Night Football wins since 1970

Dates	Team	Wins
9/22/75 - 12/7/81	Oakland	14
12/5/05 - present	Seattle	11
11/24/08 - 9/30/13	New Orleans	9
12/2/96 - 9/27/99	San Francisco	9

19-3-1 in Prime Time Games Since 2010

Since Pete Carroll took over in 2010, the Seahawks have turned in prime time performances in prime time games, posting a 19-3-1 combined record in Sunday, Monday and Thursday night games, and **outscoring opponents 581-298**.

The Seahawks are 6-2-1 on Sunday Night Football, 7-0 on Monday Night Football and 6-1 on Thursday Night Football under Carroll, and are **12-1 at home in prime time games** dating back to 2010.

Seattle's Prime Time Games Under Pete Carroll (19-3-1)

Date	Opponent	W/L	Score
Sun, Jan. 2, 2011	vs. St. Louis	W	16-6
Thu, Dec. 1, 2011	vs. Philadelphia	W	31-14
Mon, Dec. 12, 2011	vs. St. Louis	W	30-13
Mon, Sept. 24, 2012	vs. Green Bay	W	14-12
Thu, Oct. 18, 2012	at San Francisco	L	13-6
Sun, Dec. 23, 2012	vs. San Francisco	W	42-13
Sun, Sept. 15, 2013	vs. San Francisco	W	29-3
Thu, Oct. 17, 2013	at Arizona	W	34-22
Mon, Oct. 28, 2013	at St. Louis	W	14-9
Mon, Dec. 2, 2013	vs. New Orleans	W	34-7
Thu, Sept. 4, 2014	vs. Green Bay	W	36-16
Mon, Oct. 6, 2014	at Washington	W	27-17
Thu, Nov. 27, 2014	at San Francisco	W	19-3
Sun, Dec. 21, 2014	at Arizona	W	35-6
Sun, Sept. 20, 2015	at Green Bay	L	27-17
Mon, Oct. 5, 2015	vs. Detroit	W	13-10
Thu, Oct. 22, 2015	at San Francisco	W	20-3
Su, Nov. 15, 2015	vs. Arizona	L	39-32
Sun, Oct. 23, 2016	at Arizona	Т	6-6 (ot)
Mon, Nov. 7, 2016	vs. Buffalo	W	31-25
Sun, Nov. 13, 2016	at New England	W	31-24
Sun, Dec. 4, 2016	vs. Carolina	W	40-7
Thu, Dec. 15, 2016	vs. Los Angeles	W	24-3



.848 Winning % in Prime Time

Seattle has played its best football in prime time, as its 19-3-1 record and .848 winning percentage rank first in the NFL since Pete Carroll took over in 2010.

Best Record in Prime Time Games Since 2010							
Team	W	L	т	Pct.			
Seattle Seahawks	19	3	1	.848			
New England Patriots	25	6	0	.806			
Baltimore Ravens	16	8	0	.667			
New Orleans Saints	19	10	0	.655			

Largest Comebacks & Overtime Record

Seattle's overtime record is 12-20-1 and 4-3-1 under Carroll.

Largest Comebacks	in Franchise I	<u>History</u>	
Opponent	Score	Result	

21	vs. Tampa Bay (11/3/13)	Trail 21-0	Won 27-24 (ot)
20	at Denver (12/10/95)	Trail 20-0	Won 31-27
18	at Oakland (12/14/97)	Trail 21-3	Won 22-21

34-6 at Home Since 2012

Points

Seattle's NFL Ranking for Last 40 Home Games

Wins	Wins		ways	
34	Seattle	82	Carolina	
34	New England	75	Seattle	
32	Denver	75	Arizona	
30	Green Bay	74	New England	
28	Pittsburgh	72	Cincinnati	
Point	Differential	Turnover Margin		
+510	New England	+40	New England	
+502	Seattle	+36	Seattle	
+421	Denver	+25	Green Bay	
			0.00.00	
+379	Green Bay	+17	Carolina	

Longest Home Winning Streak, Franchise History	

Most Consecutive Games Won, Franchise History

14	2012-13	11	2005
12	2004-06	9	2012-13
10	2002-04	8	1984

13 Special Teams Scores Since 2010

It takes all three phases to win in the NFL and special teams coach Brian Schneider has put together one of the best special teams units in the NFL over the last eight seasons.

Seattle Special Teams Scores Since 2010						
Play	Game	Date	Play		Game	Date
101-yd. KOR by Leon Washington	vs. SD	9/26/10	Muffed punt in endzo	one TD, Malcolm Smith	vs. Ari	12/9/12
99-yd. KOR by Leon Washington	vs. SD	9/26/10	90-yd. blocked field g	oal TD, Richard Sherman	vs. SF	12/23/12
10-yd. blocked punt TD, Earl Thomas	vs. KC	11/28/10	blocked punt out of e	ndzone, Jermaine Kearse	at Ind	10/6/13
92-yd. KOR by Leon Washington	vs. SF	12/12/10	25-yd. blocked punt 1	TD, Mike Morgan	vs. Dal	10/12/14
17-yd. blocked punt TD, Mike Robinson	vs. StL	11/12/11	57-yd. punt return by	v Tyler Lockett	at StL	9/13/15
3-yd. blocked punt TD, Jeron Johnson	vs. Dal	9/16/12	105-yd. kickoff return by Tyler Lockett		vs. Chi	9/27/15
98-yd. KOR by Leon Washington	at Mia	11/25/12				
Most Blocks Since 2010		Most TDs/	Safeties Since 2010	<u>Most Takeaways on Pu</u>	nt/KOR Sin	<u>ce 2010</u>
21 Oakland		15	Minnesota	21 Oaklar	nd	
18 Seattle		14	Philadelphia	18 N.Y. G	iants	
18 Miami		14	Baltimore	18 Kansas	s City	
17 Arizona		13	Seattle	16 New E	ngland	
13 Chicago		10	Denver	14 Seattle	e	



12 Flag Raisers at the Toyota Fan Deck

Just before every kickoff at CenturyLink Field, fans turn their attention to the Toyota Fan Deck in the south endzone with anticipation to see who is going to raise the team's signature 12 flag and turn CenturyLink Field in to a frenzy. From former Seahawks greats, to local celebrities and sports personalities, the flag has become a love affair for Seahawks supporters all over the Northwest and the spirit of community that the organization and fans share. Who will raise it next?

2017 Flag Raisers

Minnesota - Officer Mike McClaughry Kansas City - Seattle Storm G Sue Bird San Francisco -Indianapolis -Houston -

Washington -Atlanta -Philadelphia -L.A. Rams -Arizona -

25,688 Estimated Miles Flown During 2016

The team strives to offer first-class amenities and that has not changed this season a Seattle has signed on with Delta Airlines as its 2017 official charter.

The Boeing aircraft will carry the Seahawks "around the world" (a trip around the world 25,000 miles) as they travel the sixth-most miles, 25,688.

Season						
as	<u>2017 Total Mil</u>	es Traveled				
	(regular sea	ason)				
is	1. L.A. Rams	32,498				
	2. Arizona	30,422				

6. Seattle	25,688
5. L.A. Chargers	26,866
4. Miami	27,458
3. Oakland	29,048
2. Arizona	30,422

Flight Times

Seattle is among the league leaders in miles traveled each season, and this year is no different. Tucked away in the Northwest, Seattle takes a while to reach via air travel, especially traveling east to west.

2017 Flight Times

Seattle to L.A. Chargers - 2:07	Seattle to N.Y. Giants -
L.A. Chargers to Seattle - 2:07	N.Y. Giants to Seattle -
Seattle to Oakland - 1:34	Seattle to Arizona -
Oakland to Seattle - 1:32	Arizona to Seattle -
Seattle to Green Bay - 3:11	Seattle to San Francisco
Green Bay to Seattle - 3:37	San Francisco to Seattle
Seattle to Tennessee -	Seattle to Jacksonville -
Tennessee to Seattle -	Jacksonville to Seattle -
Seattle to L.A. Rams -	Seattle to Dallas -
L.A. Rams to Seattle -	Dallas to Seattle -

69,190 Largest Home Attendance Record

With the addition of the Toyota Fan Deck in the south end zone in 2016, adding 1,000 new seats, Seattle's home attendance record has been broken and will add to the record books as the season unfolds.

Week 11's game last season with 69,190 fans vs. Philadelphia (11/20/16) broke the Seahawks old record of 69,084, established vs. Buffalo (11/7/16).

Largest Home Attendance, Franchise History						
Att.	Opponent	Stadium	Date	W/L	Score	
69,190	Philadelphia	CenturyLink Field	11/20/16	W	26-15	
69,104	Carolina	CenturyLink Field	12/4/16	W	40-7	
69,084	Buffalo	CenturyLink Field	11/7/16	W	31-25	
69,080	St. Louis	CenturyLink Field	12/27/15	L	23-17	
69,071	Atlanta	CenturyLink Field	10/16/16	W	26-24	
69,067	L.A. Rams	CenturyLink Field	12/15/16	W	24-3	
69 <i>,</i> 055	Pittsburgh	CenturyLink Field	11/29/15	W	39-30	
69,050	Arizona	CenturyLink Field	12/24/16	L	34-31	
69,020	Carolina	CenturyLink Field	10/18/15	L	27-23	
69,012	Miami	CenturyLink Field	9/11/16	W	12-10	

#3 Russell Wilson



99.2 Career Passer Rating

Wilson is just one of three players with a passer rating over 99.0 since 2012 with a club-record **99.2 career rating (2nd in NFL history).**

He has 38-career 100-plus passer rating games in 81 starts, with the last coming vs. Arizona (12/24/16) with a 117.8 rating.

Russell Wilson Career Passing							
Year	Att	Comp	Pct	Yards	TD	Int	Rating
2012	393	252	64.1	3,118	26	10	100.0
2013	407	257	63.1	3 <i>,</i> 357	26	9	101.2
2014	452	285	63.1	3,475	20	7	95.0
2015	483	329	68.1	4,024	34	8	110.1
2016	546	353	64.7	4,219	21	11	92.6
2017	27	14	51.9	158	0	0	69.7
TOTAL	2,308	1,490	64.6	18,351	127	45	99.2

NFL Highest Passer Rating Since 2012

Player	Rating
Aaron Rodgers, GB	103.9
Drew Brees, NO	100.2
Russell Wilson, Sea	99.2
Tom Brady, NE	98.4
Matt Ryan, Atl	97.3

127 Career Touchdown Passes

Wilson's 127 touchdown passes (third-most in club history) ranked as the fourth-most in NFL history in a quarterback's first five seasons.

Most Passing TDs in a QB's First Six Seasons, NFL History

 <u></u>		5456115)
9.	Matthew Stafford	131
10.	Daunte Culpepper	129
11.	Drew Bledsoe	128
	Carson Palmer	128
13.	Russell Wilson, Sea	127 *
	Ben Roethlisberger	127

* through 81 games

34 Home Wins to Begin Career

Wilson is 34-6 at home during his career, ranking first in NFL history in home wins to begin a career.

In those games, he carries a 104.2 passer rating (2nd NFL history) completing 703 of 1,087 passes (64.7%) for 9,013 yards with 67 touchdowns and 18 interceptions.

Most Home Wins in a QB's First Six Seasons, NFL History

Joe Flacco	39
Matt Ryan	36
Russell Wilson, Sea	34 *
John Elway	34
Ben Roethlisberger	34
* through 40 home games	

56: Most Wins to Begin a Career

Wilson's 56 regular season wins rank tied for first in NFL history for most wins in a quarterback's first five seasons.

Most Regular Season Wins in a QB's First Six Seasons

	62
Joe Flacco	62
Ben Roethlisberger	60
Matt Ryan	60
Tom Brady	58
Russell Wilson, Sea	56 *
Donovan McNabb	56
Andy Dalton	56
R1 games	

*through 81 games

10 Combined 300-Yard Passing Games

Wilson has thrown for 10 combined 300-yard passing games, with a career-high 385 yards at Atlanta (1/13/13).

Wilson's 300-Yard Passing Games

385* at Atlanta (1/13/13) 366* at Carolina (1/17/16) 350 vs. Arizona (12/24/16) 348 at New England (11/13/16) 345 vs. Pittsburgh (11/29/15) 339 at Arizona (12/21/14) 320 at Carolina (9/8/13) 313 at St. Louis (10/19/14) 310 vs. New Orleans (12/2/13) 309 at N.Y. Jets (10/2/16)

* NFC Divisional Playoff Game

Top-12 Holder of QB Rushing Yards

Wilson holds the top-12 marks for rushing yards by a quarterback in franchise history.

His career-high 122 yards at Washington (10/6/14) also marked the most yards by a quarterback in Monday Night Football history.

At St. Louis (10/19/14), Wilson also became the **first player to record a 300-yard passing game and 100-yard rushing game in a single-game in NFL history**. He threw for 313 yards and rushed for 106.

He has four-career 100-yard rushing games.

Single-Game, Most Quarterback Rushing Yards, Club History					
Player	Opponent	Att.	Yds.	Avg.	TD
Russell Wilson	at Was (10/6/14)	11	122	11.1	1
Russell Wilson	NYG (11/9/14)	14	107	7.6	1
Russell Wilson	at StL (10/19/14)	7	106	15.1	1
Russell Wilson	at Ind (10/6/13)	13	102	7.8	0
Russell Wilson	at Buf (12/16/12)	9	92	10.2	3
Russell Wilson	at Ari (12/21/14)	6	88	14.7	1
Russell Wilson	at TB (11/27/16)	8	80	10.0	0
Russell Wilson	at GB (9/20/15)	10	78	7.8	0

#3 Russell Wilson



2nd All-Time in Passer Rating

Russell Wilson's franchise-record 99.2 passer rating ranks second all-time in NFL history.

Highest Passer Rating, NFL History (min. 1,500 att.)

Player	Rating
Aaron Rodgers, GB	104.0
Russell Wilson, Sea	99.2
Tony Romo	97.1
Tom Brady, NE	97.1
Steve Young	96.8

2nd All-Time in Home Passer Rating

Russell Wilson's **104.2 passer rating at home** ranks second all-time in NFL history.

Highest Passer Rating at Home, NFL History (min. 670 att.)

Player	Rating
Aaron Rodgers, GB	109.0
Russell Wilson, Sea	104.2
Drew Brees, NO	101.4
Steve Young	100.3
Peyton Manning	99.8

3rd All-Time TD/INT Ratio

Russell Wilson's 2.82 TD/INT ratio ranks third all-time in NFL history.

Highest TD/INT Ratio, NFL History (min. 1,500 att.)

Player	IDS	INIS	Katio
Aaron Rodgers, GB	298	73	4.08
Tom Brady, NE	456	152	3.00
Russell Wilson, Sea	127	45	2.82
Derek Carr, Oak	83	31	2.68
Colin Kaepernick	72	30	2.40

3rd All-Time in Home TD/INT Ratio

Russell Wilson's **3.72 TD/INT ratio at home** ranks third alltime in NFL history.

Highest TD/INT Ratio at Home, NFL History (min. 670 att.) Player TDs INTs Ratio

ridyei	103	11413	Natio
Aaron Rodgers, GB	162	31	5.23
Tom Brady, NE	220	59	3.73
Russell Wilson, Sea	67	18	3.72
Drew Brees, NO	270	106	2.55
Peyton Manning	277	109	2.54

.698 Winning Percentage

Best Winning Percentage of Current Notable NFL Quarterbacks			
Player	Record	Winning Pct.	
Dak Prescott, Dal	14-3	.824	
Tom Brady, NE	183-53	.775	
Russell Wilson, Sea 56-24-1 .698			
Ben Roethlisberger, Pit 124-60 .674			
Aaron Rodgers, GB	91-45	.669	
Andrew Luck, Ind	43-27	.614	
Andy Dalton, Cin	56-36-2	.606	
Joe Flacco, Bal	.604		
Matt Ryan, Atl 86-57 .601		.601	
Alex Smith, KC 80-56-1 .588			

Team Captains: 3, 31 & 54, 9

In a vote by teammates, Russell Wilson will be the offensive captain for the fifth time in his six seasons, Kam Chancellor will be the defensive captain for the third time, sharing duties with twotimer Bobby Wagner, while Jon Ryan serves as the special teams captain for the fourth time.

Player	Record	Winning Pct.
Cam Newton, Car	52-40-1	.565
Drew Brees, NO	131-102	.562
Philip Rivers, SD	97-80	.548
Eli Manning, NYG	108-92	.540
Carson Palmer, Ari	89-85-1	.511
Jay Cutler, Mia	68-71	.489
Matthew Stafford, Min	52-58	.472
Jameis Winston, TB	15-17	.469
Matthew Stafford, Det	52-58	.473
Derek Carr, Oak	23-25	.479
Kirk Cousins, Was	19-22-1	.464

127 Seattle Touchdown Passes

Russell Wilson ranks third in Seahawks history with 127 touchdown passes in his Seattle career.

Most Passing Touchdowns, Club History			
1.	195	Dave Krieg	1980-91
2.	174	Matt Hasselbeck	2001-10
3.	127	Russell Wilson	2012-
4.	107	Jim Zorn	1976-84
5.	49	Jon Kitna	1997-00

#3 Russell Wilson



21 Fourth-Quarter/Overtime Comebacks in 93 Games

Wilson has 21 fourth-quarter or overtime comeback victories in 93 career games (regular and postseason).

He had three game-winning drives last season, three game-winning drives in 2015, and directed come-from-behind victories in the 2013 and 2014 NFC Championship Games to advance Seattle to the Super Bowl.

In 2012, Wilson threw a game-winning touchdown pass in the final two minutes of regulation or overtime three times (vs. Green Bay, vs. New England, at Chicago), the most ever by a rookie since at least the 1970 merger, and won another (vs. St. Louis) with a 1-yard touchdown run.

His 21 fourth-quarter comebacks rank second in the NFL since the beginning of 2012.

Russell Wilson 4th Quarter/OT Comebacks				
Game	Score	Final	Play	
vs. Green Bay (9/24/12)	trail 12-7	Won 14-12	24-yd. pass to Golden Tate at 0:00	
vs. New England (10/14/12)	trail 23-17	Won 24-23	46-yd. pass to Sidney Rice at 1:18	
at Chicago (12/2/12)	trail 14-10		14-yd. pass to Golden Tate at :24	
	tied 17-17	Won 23-17 (ot)	13-yd. pass to Sidney Rice with 7:33 left in OT	
vs. St. Louis (12/30/12)	tied 13-13	Won 20-13	1-yd. touchdown run at 1:39	
at Washington (1/6/13)*	trail 14-13	Won 24-14	touchdown drive at 7:08	
at Carolina (9/8/13)	trail 7-6	Won 12-7	43-yd. TD pass to Jermaine Kearse at 10:13	
at Houston (9/29/13)	trail 20-6	Won 23-20 (ot)	45-yd. field goal drive with 3:19 left in overtime	
vs. Tennessee (10/13/13)	tied 10-10	Won 20-13	29-yd. field goal drive at 11:23	
vs. Tampa Bay (11/3/13)	trail 24-14	Won 27-24 (ot)	27-yd. field goal drive with 8:11 left in overtime	
vs. San Francisco (1/19/14) [^]	trail 17-13	Won 23-17	35-yd. pass to Jermaine Kearse at 13:44	
vs. Denver (9/21/14)	tied 20-20	Won 26-20	touchdown drive with 9:14 left in overtime	
at Carolina (10/26/14)	trail 9-6	Won 13-9	23-yd. pass to Luke Willson at 0:47	
vs. N.Y. Giants (11/9/14)	tied 17-17	Won 38-17	touchdown drive at 12:47	
vs. St. Louis (12/28/14)	tied 6-6	Won 20-6	touchdown drive at 12:07	
vs. Green Bay (1/18/15)^	tied 22-22	Won 28-22 (ot)	35-yd. pass to Jermaine Kearse with 11:41 left in OT	
at Dallas (11/1/15)	trail 12-10	Won 13-12	24-yd. field goal drive at 1:04	
vs. Pittsburgh (11/29/15)	trail 27-26	Won 39-30	30-yd. pass to Doug Baldwin at 8:12	
at Minnesota (1/10/16)*	trail 9-0	Won 10-9	46-yd. field goal drive at 8:04	
vs. Miami (9/11/16)	trail 10-6	Won 12-10	2-yd. pass to Doug Baldwin at 0:31	
vs. Atlanta (10/16/16)	trail 24-23	Won 26-24	44-yd. field goal drive at 1:57	
at New England (11/13/16)	trail 24-22	Won 31-24	23-yd. field goal drive at 8:56	

* NFC Wild Card Game

^ NFC Championship Game

	Most Game-Winning Drives in 4th Qtr./OT Since 2012	(Regular Season & Postseason)
--	--	-------------------------------

Matthew Stafford, Det	22
Russell Wilson, Sea	21
Andrew Luck, Ind	17
Matt Ryan, Atl	17
Joe Flacco, Bal	15

6-0 on Monday Night Football

Russell Wilson has won his first six starts on Monday Night Football, joining Neil O'Donnell (7-0) and Bob Griese (6-0) as the only quarterbacks to win their first six-plus starts in Monday Night Football history. Seattle defeated Buffalo, 31-25, in Week 9 last season.

Quarterbacks to Win their First Six-Plus Starts on MNF

Neil O'Donnell7-0Russell Wilson6-0Bob Griese6-0

Most Wins as a Starting QB on MNF Without a Loss

7 Neil O'Donnell6 Russell Wilson

Player Notes (by number)



#7 K Blair Walsh

<u>10 50-plus Yard Field Goals in a Season</u>

Kicker Blair Walsh earned first-team All-Pro and Pro Bowl honors as a rookie in 2012, setting NFL records with 10 field goals of 50-plus yards in single-season and three field goals of 50-plus in a single-game.

He led the NFL with 34 field goals made in 2015 and ended his Vikings career as the franchise leader with 24 field goals made from 50-plus yards.

#9 P Jon Ryan

144 Consecutive Games Played

In his tenth season in Seattle, punter Jon Ryan holds franchise records for most punts (684), punt yards (30,626), punts inside the 20 (251) and longest punt (77).

Ryan has also played in a franchise-record 144 consecutive games.

Most Consecutive Games Played, Club History

144	Jon Ryan	2008-
135	Chris Gray	1998-2006
125	Joe Nash	1988-95

#16 WR Tyler Lockett

45.6 Yards per Touchdown

Since 2015, Tyler Lockett has averaged 45.6 yards per touchdown.

Tyler Lockett Career Touchdowns

57-yard punt return at St. Louis (9/13/15) 105 kickoff return vs. Chicago (9/27/15) 43-yard reception at San Francisco (10/22/15) 24-yard & 11-yard reception vs. San Francisco (11/22/15) 49-yard & 8-yard reception at Baltimore (12/13/15) 27-yard reception vs. Cleveland (12/20/15) 75-yard rush vs. Carolina (12/4/16) 57-yard reception vs. Los Angeles (12/15/16)

#25 CB Richard Sherman

30 Interceptions Since 2011

Richard Sherman had 24 interceptions in his first four seasons, tying for third-place in NFL history with Seahawks Ring of Honor safety Kenny Easley.

With a career-high eight interceptions in 2012 and 2013, he became the first player since Champ Bailey (2005-06) to record back-to-back seasons of at least eight interceptions.

Most Interceptions Since 2011			
Player	No.		
Richard Sherman, Sea	30		
Reggie Nelson, Oak	26		
Kurt Coleman, Car	20		
Patrick Peterson, Ari	20		
Glover Quin, Det	19		

96 Passes Defensed Since 2011

Despite quarterbacks avoiding Richard Sherman's side of the field in recent years, he still ranks first in the NFL with 96 passes defensed since 2011.

Most Passes Defensed Since 2011

Player	No.
Richard Sherman, Sea	96
Johnathan Joseph, Hou	85
Joe Haden, Pit	84
Dominique Rodgers-Cromartie, NYG	82
Brent Grimes, TB	81

Most Interceptions in Club History

Richard Sherman and Earl Thomas rank fifth and sixth on Seattle's all-time interceptions list, respectively.

Most Career Interceptions, Club History

Dave Brown, 1976-86	50
Eugene Robinson, 1985-95	42
John Harris, 1978-85	41
Kenny Easley, 1981-87	32
Richard Sherman, 2011-	30
Faul Thomas 2010	22
Earl Thomas, 2010-	23
Marcus Trufant, 2003-12	23 21
•	
Marcus Trufant, 2003-12	21
Marcus Trufant, 2003-12 Darryl Williams, 1996-99	21 20

Player Notes (by number)



#34 RB Thomas Rawls

Rawls in the Record Books

Thomas Rawls had a career day vs. San Francisco (11/22/15), placing himself in the top-three of two of the best performances in Seattle history.

Most Rushing Yards in a Single-Game, Club History				
266	Shaun Alexander	vs. Oakland	11/11/01	
209	Thomas Rawls	vs. San Francisco	11/22/15	
207	Curt Warner	vs. Kansas City (ot)	11/27/83	

Most Scrimmage Yards in a Single-Game, Club History

		a subject of the second second	
273	Shaun Alexander	vs. Oakland	11/11/01
261	Steve Largent	vs. Detroit	10/18/87
255	Thomas Rawls	vs. San Francisco	11/22/15

#50 LB K.J. Wright

Named to his first-career Pro Bowl last season after setting career-highs with 126 tackles (72 solo) and 4.0 sacks.

It was his third-consecutive season with 100-plus tackles.

#54 LB Bobby Wagner

NFL Leading Tackler with 167

With his 15-tackle performance in Week 11 vs. Philadelphia (11/20/16), Bobby Wagner became the first player in franchise history to record five-consecutive 100-tackle seasons.

His career-high **167 tackles last season set the single-season** franchise mark.

2016 Leading Tacklers, NFL					
Player	Total	Solo	Ast.		
Bobby Wagner, Sea	167	85	82		
Zach Brown, Buf	149	97	52		
Kwon Alexander, TB	145	108	37		
Sean Lee, Dal	145	93	52		
Christian Kirksey, Cle	143	93	50		

Most Tackles, Club History

Player	Year	Total	Solo	Ast.
1. Bobby Wagner	2016	167	85	82
2. Terry Beeson	1978	153	n/a	n/a
3. Chad Brown	1998	150	119	31
4. Anthony Simmons	2000	147	119	28
5. Bobby Wagner	2012	140	86	54

#55 Frank Clark #56 Cliff Avril

11.5 Sacks in 2016

Cliff Avril led Seattle with a career-high 11.5 sacks while fellow linemate Frank Clark ranked second on the team (8th NFC, T15th NFL) with a career-high 10.0 sacks last season.

Seattle and Arizona were the **only teams with two players who each had double-digit sacks** in the regular season.

Avril's 26 quarterback hits ranked second in the NFL.

As a team, Seattle ranked third in the NFL with 42.0 sacks.

2016 Most Sacks, NFL

- 1. 15.5 Vic Beasley, Atl
- 2. 13.5 Von Miller, Den
- 12.5 Lorenzo Alexander, Buf
- 12.5 Markus Golden, Ari
- 12.5 Danielle Hunter, Min
- 6. 11.5 Cliff Avril, Sea
- 11.5 Cameron Wake, Mia
- 8. 11.0 five players tied
- 13. 10.5 Brian Orakpo, Ten
- 10.5 Joey Bosa, SD
- 15. 10.0 Frank Clark, Sea

26 Sack/Fumbles First in the NFL

Cliff Avril's 26 sack/fumbles since 2008 rank first in the NFL.

Most Sack/Fumbles Since 2008

26	Cliff Avril	Seattle
23	Tamba Hali	Kansas City

#72

Michael Bennett

Top-10 Seahawks Sack Leaders

Michael Bennett ranks tenth on the Seahawks all-time sacks leaders list.

Most Sacks, Franchise History

1. 116.0	Jacob Green, 1980-91
2. 73.5	Michael Sinclair, 1991-01
3. 63.0	Jeff Bryant, 1982-93
4. 58.0	Cortez Kennedy, 1990-2000
5. 48.0	Chad Brown, 1997-2004
6. 47.5	Joe Nash, 1982-96
7. 38.0	Chris Clemons, 2010-13
8. 37.5	Rufus Porter, 1988-94
9. 34.5	Cliff Avril, 2013-

10. 32.0 Michael Bennett, 2013-

Player Notes (by number)



#88 Jimmy Graham

100 Yard Games Back-to-Back

Jimmy Graham became the first tight end in franchise history to record back-to-back 100 yard games in Weeks 3-4 in 2016, and holds four of the top-nine 100-yard games in franchise history.

100-yard Games by a TE, Franchise History

Player	Att.	Yards	Avg.	LG	TD
Jimmy Graham vs. Car (10/18/15)	8	140	17.5	45	0
Charle Young at SD (10/9/83)	7	140	20.0	43	0
Luke Willson at Ari (12/21/14)	3	139	46.3	80t	2
Itula Mili at SD (12/29/02)	7	119	17.0	49	0
Jimmy Graham at NYJ (10/2/16)	6	113	18.8	27	0
John Carlson at Dal (11/27/08)	6	105	17.5	33	0
Anthony McCoy vs. Ari (12/9/12)	3	105	35.0	67	0
Jimmy Graham vs. Buf (11/7/16)	8	103	12.9	18t	2
Jimmy Graham vs. SF (9/25/16)	6	100	16.7	40	1

5 100-Yard Games Since 2014

Jimmy Graham had three 100-yard games last season, and since 2014, his five 100-yard games ranks fourth in the NFL.

100-yard Games by a TE Since 2014, NFL

Rob Gronkowski, NE	11
Greg Olsen, Car	8
Travis Kelce, KC	6
Jimmy Graham, Sea	5
Martellus Bennett, GB	5

#89 Doug Baldwin

372 Seahawks Receptions

In Week 2 at L.A. Rams (9/18/16), Doug Baldwin passed Joey Galloway for sixth-place on Seattle's all-time receptions list.

Most Receptions, Club History

1.	819	Steve Largent	1976-89
2.	581	Brian Blades	1988-98
3.	471	John L. Williams	1986-93
4.	441	Darrell Jackson	2000-06
5.	399	Bobby Engram	2001-08
6.	372	Doug Baldwin	2011-
		Doug Baldwin Joey Galloway	2011- 1995-99
7.	283	•	
7. 8.	283 244	Joey Galloway	1995-99

5,017 Seahawks Receiving Yards

Doug Baldwin ranks fourth in Seahawks history with 5,017 receiving yards.

Most Receiving Yards, Club History

1.	13,089	Steve Largent	1976-89
2.	7,620	Brian Blades	1988-98
3.	6,445	Darrell Jackson	2000-06
4.	5,017	Doug Baldwin	2011-
5.	4,859	Bobby Engram	2001-08
6.	4,457	Joey Galloway	1995-99
7.	4,151	John L. Williams	1986-93
8.	3,567	Koren Robinson	2001-04, '08
9.	3,409	Sam McCullum	1976-81
10.	2,347	Deion Branch	2006-10

36 Seahawks Receiving Touchdowns

In Week 16 vs. Arizona (12/24/16), Doug Baldwin moved in to fourth-place on Seattle's all-time receiving touchdowns list.

Most Receiving Touchdowns, Club History

1.	100	Steve Largent	1976-89
2.	47	Darrell Jackson	2000-06
3.	37	Joey Galloway	1995-99
4.	36	Doug Baldwin	2011-
	36	Daryl Turner	1984-87
6.	34	Brian Blades	1988-98
7.	21	Sam McCullum	1976-81
0	10	Bobby Engram	2001-08
8.	10	BODDY Eligiali	2001-08

94 Receptions (T7th NFL) in 2016

Doug Baldwin's career-high 94 receptions last season ranked seventh in the NFL and also tied the single-season high in franchise history.

2016 Leading Receivers, NFL

Player	Rec.	Yards	Long	TD
1. Larry Fitzgerald, Ari	107	1,023	32	6
2. Antonio Brown, Pit	106	1,284	51	12
3. Odell Beckham, Jr. NYG	101	1,367	75t	10
4. Julian Edelman, NE	98	1,106	77t	3
5. Jordy Nelson, GB	97	1,257	60	14
6. Mike Evans, TB	96	1,321	45t	12
7. Doug Baldwin, Sea	94	1,128	59	7

Most Receptions, Single-Season, Club History
--

94	Doug Baldwin	2016
	Bobby Engram	2007
87	Darrell Jackson	2004

Pete Carroll



Sixth-Winningest Active Head Coach

Pete Carroll ranks 37th in NFL history with 113 combined wins and became the 39th coach in NFL history with 100 wins in the regular season.

			M	lost (Combine	ed Wins in NF	L Hist	tory				
		F	Regular	Seas	son	Pos	stsea	son		Comb	ined	
	Coach	W	L	Т	Pct.	W	L	Pct.	W	L	Т	Pct.
30.	George Seifert	114	62	0	.648	10	5	.667	124	67	0	.649
31.	Sid Gillman	122	99	7	.552	1	5	.167	123	104	7	.542
32.	George Allen	116	47	5	.712	2	7	.222	118	54	5	.686
	Norv Turner	114	122	1	.483	4	4	.500	118	126	1	.484
	Marvin Lewis, Cin	118	104	3	.531	0	7	.000	118	111	3	.515
35.	Dennis Green	113	94	0	.546	4	8	.333	117	102	0	.534
36.	Don Coryell	111	83	1	.572	3	6	.333	114	89	1	.561
37.	Pete Carroll, Sea	103	73	1	.585	10	7	.588	113	80	1	.585
38.	John Madden	103	32	7	.759	9	7	.563	112	39	7	.739
	Mike Tomlin, Pit	104	57	0	.646	8	6	.571	112	63	0	.640

113 Career Wins for Pete Carroll (Regular + Postseason)

Pete Carroll became the 43rd head coach in NFL history with 100 combined wins.

Year Tea	m W	L	т	Pct.	Finish
1994 N.Y. J	ets 6	10	0	.375	5th, AFC East
1997 New Engla	nd 10	6	0	.625	1st, AFC East
0					Wild Card victory vs. Miami, 17-3
				Ľ	Divisional Playoff loss at Pittsburgh, 7-6
1998 New Engla	nd 9	7	0	.563	4th, AFC East
0					Wild Card loss at Jacksonville, 25-10
1999 New Engla	nd 8	8	0	.500	T4th, AFC East
2010 Seat	tle 7	9	0	.438	1st, NFC West
				W	ild Card victory vs. New Orleans, 41-36
				D	ivisional Playoff loss at Chicago, 35-24
2011 Seat	tle 7	9	0	.438	3rd, NFC West
2012 Seat	tle 11	. 5	0	.688	2nd, NFC West
				V	Vild Card victory at Washington, 24-14
				L	Divisional Playoff loss at Atlanta, 30-28
2013 Seat	tle 13	3	0	.813	1st, NFC West
			Divis	sional	Playoff victory vs. New Orleans, 23-15
		Chai	mpic	onship	Game victory vs. San Francisco, 23-17
				Sup	er Bowl XLVIII victory vs. Denver, 43-8
2014 Seat	tle 12	. 4	0	.750	
				Divisi	onal Playoff victory vs. Carolina, 31-17
		Cha	mpi	onship	Game victory vs. Green Bay, 28-22 ot
			S	Super	Bowl XLIX loss vs. New England, 28-24
2015 Seat	tle 10	6	0	.600	2nd, NFC West
					Wild Card victory at Minnesota, 10-9
				D	ivisional Playoff loss at Carolina, 31-24
2016 Seat	tle 10	5	1	.656	1st, NFC West
					Wild Card victory vs. Detroit, 26-6
				L	Divisional Playoff loss at Atlanta, 36-20
2017 Seat	tle 0	1	0	.000	
Reg. Season (12 Yrs	s.) 103	73	1	.585	
Postseason (8 Yrs.)	10	7	0	.588	
Combined Record	113	80	1	.585	

Steve Hutchinson Eligible for HOF



76 Steve Hutchinson

Guard 6-5 311 Michigan 5 Seahawks Seasons, 12 NFL Seasons 1st Round 2001 Seattle Games/Starts: 68/68 Career Games/Starts: 169/169 Birthdate: November 1, 1977 Fort Lauderdale, Fla.

Former Seahawks first-round draft choice (17th overall), left guard Steve Hutchinson, will be eligible for the Pro Football Hall of Fame's Class of 2018.

A seven-time All-Pro, he earned first-team honors in 2003, 2005, 2007-09 and second-team honors in 2004 and 2006, while being named to the NFL's All-Decade Team Offensive Line for the 2000s. He was also a seven-time Pro Bowler.

He started all 169 regular season games played and all eight postseason games played, helping his teams to four division titles, one conference title and a Super Bowl XL appearance after the 2005 season with Seattle.

Along with teammate and Hall of Fame left tackle Walter Jones, the two were the most dominant left-side duo of their time.

Hutchinson's running backs Shaun Alexander and Adrian Peterson earned eight Pro Bowls between each other running behind his blocks and Alexander earned NFL MVP honors after rushing for a franchise-record 1,880 yards and accumulating an NFL record 28 total touchdowns in 2005.

In 11 of his 12 seasons with Seattle (2001-05), Minnesota (2006-11) and Tennessee (2012), Hutchinson blocked for a 1,000vard rusher.

Hutchinson played four years at the University of Michigan, starting 46 of 47 games played, and became the second player in Michigan history to garner first-team All-Big Ten honors four times. He was also a first-team All-America his junior and senior seasons and named a freshman All-American his freshman year.



Pro Bowl Running Backs behind Steve Hutchinson

Shaun Alexander, Sea	2003-05
Adrian Peterson, Min	2007-10, 2012

NFL All-Decade Team Offensive Line for the 2000s

Guard: Steve Hutchinson, Larry Allen, Will Shields, Alan Faneca Tackle: Walter Jones, Jonathan Ogden, Orlando Pace, Willie Roaf Center: Kevin Mawae, Olin Kruetz

Hutchinson's 1,000-yard Rushers						
Player, Year	Yards					
Shaun Alexander, 2001	1,318					
Shaun Alexander, 2002	1,175					
Shaun Alexander, 2003	1,435					
Shaun Alexander, 2004	1,696					
Shaun Alexander, 2005	1,880 *					
Chester Taylor, 2006	1,216					
Adrian Peterson, 2007	1,341					
Adrian Peterson, 2008	1,760					
Adrian Peterson, 2009	1,383					
Adrian Peterson, 2010	1,298					
Adrian Peterson, 2011	970 ^					
Chris Johnson, 2012	1,243					

* NFL MVP

^ Injured, played in 12 games

CenturyLink Field Enhancements



On August 14, the Seattle Seahawks announced enhancements to the fan experience on gamedays at CenturyLink Field.

Last season, Seahawks fans rated the Seahawks' gameday experience No. 1 in the NFL, based on the NFL's Voice of the Fan survey data collected for each team from thousands of NFL fans league-wide. The Seahawks are always looking to exceed fan expectations at every opportunity and fan feedback collected throughout the season played a vital role in many of the new gameday upgrades. New enhancements in 2017 include:

• On March 1, the Seahawks and First & Goal, Inc. created First & Goal Hospitality as part of a continued effort to enhance the gameday experience at CenturyLink Field. FGH manages and operates all general concessions and premium dining at Seahawks games and other stadium and event center events. By managing concessions, it is easier to bring fans new offerings and expanded menu. New this season:

- Stadium Street Market: FGH partnered with award-winning executive chef and Huxley Wallace Collective founder Josh
 Henderson to celebrate local restaurant talent through marketplace concepts. The Stadium Street Market, located at section
 115, will showcase four local chefs each game who will bring the flair from their restaurants to your gameday experience.
- o Night Market: Located in the West Field Plaza, this marketplace will feature global offerings from popular local restaurants in the International District, Pioneer Square and SODO.
- o Tapped & Corked: Already a fan favorite in section 120, an additional open concept bar will be available in section 139 to offer local craft beers and select Washington wines.
- o Papa John's Pizza: Back by popular demand, Papa John's pizza will now be available at all former Pizza of Seattle locations at sections 107, 137, 307 and 333.
- o More Pho Rito: In section 105, fans will enjoy more unique concepts including the Pho Rito from our local partners at Pho Cyclo.
- o More Options Upstairs: New experiences have been added on the east side of the upper level, including Smokehouse BBQ in section 305 and an Elysian Brewing Company walk-in bar featuring local craft beers in section 309.
- o Farm-to-Stadium Ingredients: The Seahawks are proud to take their sustainability program full circle by partnering with Cedar Grove and their Sound Sustainable Farm to take compost and use it to grow fresh produce served at CenturyLink Field.
- After reviewing fan feedback collected through fan surveys, the Seahawks significantly increased the number of toilet fix tures in men's restrooms by 32% in the upper level of the stadium, including a 59% increase in the south end of the upper level near the Toyota Fan Deck. In total, 79 additional toilet fixtures have been added in men's and women's restrooms in the upper level.
- This past offseason, the Seahawks upgraded the video and audio elements at CenturyLink Field, including:
- o Upgraded to high definition (HD) 1080p on the primary video boards
- o Added live video display capabilities to the digital hustle boards
- o Launched a new wireless camera system to bring unique live footage angles and perspectives to the game presentation.
- o Increased the number of camera feeds from eight to 16 to showcase different camera angles on the primary video boards
- o Installed four new speakers in the corners of the upper deck to supplement the current audio system
- o Enhanced in-stadium Wi-Fi

Fans are also encouraged to download the Seahawks Mobile App to improve their game day experience. New this season, fans are able to stop by any Seahawks Pro Shop location and use their in-app mobile discount card to receive 15% off Seahawks merchandise. The app also allows fans quick access to a variety of stats, extensive gameday information and "Eye of the Hawk" video feature with live and on-demand video from 16 different angles for fans attending CenturyLink Field. Fans are able to manage their account in the app by transferring tickets to friends, securely posting tickets for resale on NFL Ticket Exchange and downloading game tickets to a mobile phone.

Seahawks Gameday Experience Ranked No. 1 in the NFL

NFL's Voice of the Fan survey

After each NFL game, the league surveys thousands of fans league-wide to get their input on their gameday experience, including the process of arriving and leaving the stadium, the guest services experience, sense of safety and security, the quality and variety of the food and beverages, and the overall game experience. For the 2016 season, Seahawks fans ranked the Seahawks' gameday experience No. 1 in the NFL.

WON 0, LOST 1			* RUSHING	No. Yds Avg Long TD
09/10 L 9-17	at Green Bay	78,381	Wilson	2 40 20.0 29 0
09/17	San Francisco		Carson	6 39 6.5 30 0
09/24	at Tennessee		Prosise	4 11 2.8 8 0
10/01	Indianapolis		Lacy	5 3 0.6 6 0
10/08	at L.A. Rams		Baldwin	1 -3 -3.0 -3 0
10/22	at N.Y. Giants		TEAM	18 90 5.0 30 0
10/29	Houston		OPPONENTS	28 84 3.0 13 1
11/05	Washington		* RECEIVING	No. Yds Avg Long TD
11/09	at Arizona		Baldwin	4 63 15.8 34 0
11/20	Atlanta		P. Richardson	4 59 14.8 28 0
11/26	at San Francisc	0	Graham	3 8 2.7 6 0
12/03	Philadelphia	-	Carson	1 10 10.0 10 0
	-			
12/10	at Jacksonville		Vannett	
12/17	L.A. Rams		Lockett	1 8 8.0 8 0
12/24	at Dallas		TEAM	14 158 11.3 34 0
12/31	Arizona		OPPONENTS	28 311 11.1 32t 1
	Sea.	Opp.	* INTERCEPTIONS	No. Yds Avg Long TD
TOTAL FIRST DOWN	IS 12	26	N. Jones	1 24 24.0 24 0
Rushing	3	8	TEAM	1 24 24.0 24 0
5				
Passing	8	16	OPPONENTS	0 0 0
Penalty	1	2	* PUNTING	No. Yds Avg Net TB In Lg B
3rd Down: Made	e/Att 3/12	9/16	Ryan	6 275 45.8 45.8 0 4 59 0
3rd Down Pct.	25.0	56.3	TEAM	6 275 45.8 45.8 0 4 59 0
4th Down: Made		0/0	OPPONENTS	5 219 43.8 42.4 0 1 57 0
4th Down Pct.	0.0	0.0	* PUNT RETURNS	Ret FC Yds Avg Long TD
				3 3
POSSESSION AVG.	20:47	39:13	Lockett	
TOTAL NET YARDS	225	370	TEAM	1 4 7 7.0 7 0
Avg. Per Game	225.0	370.0	OPPONENTS	2 1 0 0.0 0 0
Total Plays	48	74	* KICKOFF RETURNS	No. Yds Avg Long TD
Avg. Per Play	4.7	5.0	Lockett	3 91 30.3 43 0
NET YARDS RUSHIN		84	TEAM	3 91 30.3 43 0
Avg. Per Game	90.0	84.0	* FIELD GOALS	1-19 20-29 30-39 40-49 50+
5				
Total Rushes	18	28	Walsh	0/0 1/1 1/1 1/1 0/0
NET YARDS PASSIN		286	TEAM	0/0 1/1 1/1 1/1 0/0
Avg. Per Game	135.0	286.0	OPPONENTS	0/0 0/0 0/0 1/1 0/0
Sacked/Yards I	lost 3/23	4/25	Walsh: (33G,21G,41	.G)
Gross Yards	158	311	OPP: (40G)	
Att./Completic		42/28		
Completion Pct		66.7		
Had Intercepte		1		
PUNTS/AVERAGE	6/45.8	5/43.8		
NET PUNTING AVG.	6/45.8	5/42.4		
PENALTIES/YARDS	8/50	8/70		
FUMBLES/BALL LOS	ST 1/1	1/0		
TOUCHDOWNS	0	2		
Rushing	0	1		
Passing	0	1		
-	-			
Returns	0	0		
* SCORE BY PERIC				
TEAM	0 3 3	3 0 9		
OPPONENTS	0 0 14	3 0 17		
	D-Ru-Pa-Rt K-PAT			
Walsh	0 0 0 0 0/0			
TEAM				
OPPONENTS	2 1 1 0 2/2	1/1017		
2-Pt Conv: TM 0-				
	5, Avril 1, Gar	vin 1,		
Clark 0.5, TM 4,	OPP 3			
FUM/LOST: Wilson				
* PASSING		p Yds Cmr&	ז אַמד מאַ Yds/Att אַ	nt Int% Long Sack/Lost Rating
* PASSING Wilson	Att Cm	p Yds Cmp% 14 158 51 9		nt Int% Long Sack/Lost Rating
Wilson	Att Cm 27	14 158 51.	9 5.85 0 0.0	0 0.0 34 3/ 23 69.7
Wilson TEAM	Att Cm 27 27	14 158 51. 14 158 51.	9 5.85 0 0.0 9 5.85 0 0.0	0 0.0 34 3/ 23 69.7 0 0.0 34 3/ 23 69.7
Wilson	Att Cm 27	14 158 51.	9 5.85 0 0.0 9 5.85 0 0.0	0 0.0 34 3/ 23 69.7

SEATTLE SEAHAWKS / WEEK 1 / THROUGH MONDAY, SEPTEMBER 11, 2017

Defensive Statistics



	Total	Solo	Assist	Sacks	Yards	QH	Int	PD	FF	FR
Thomas, E.	11	7	4	0	0	0	0	1	0	0
Griffin, S.	10	10	0	0	0	0	0	1	0	0
Wright, K.	9	7	2	0	0	0	0	0	0	0
Wagner, B.	9	6	3	0	0	0	0	1	0	0
Richardson, S.	4	4	0	0	0	1	0	0	0	0
Chancellor, K.	4	3	1	0	0	0	0	0	0	0
Bennett, M.	3	2	1	1.5	9.5	2	0	0	0	0
Reed, J.	3	2	1	0	0	0	0	0	0	0
Garvin, T.	3	1	2	1.0	6.0	2	0	0	0	0
Coleman, J.	2	2	0	0	0	0	0	1	0	0
Sherman, R.	2	2	0	0	0	0	0	0	0	0
Avril, C.	1	1	0	1.0	6.0	2	0	0	0	0
Jones, N.	1	1	0	0	0	0	1	1	0	0
Lane, J.	1	1	0	0	0	0	0	0	0	0
Smith, M.	1	1	0	0	0	0	0	0	0	0
Clark, F.	1	0	1	0.5	3.5	1	0	0	0	0
Bass, D.	1	0	1	0	0	0	0	0	0	0

Special Teams Tackles								
	Total	Solo	Assist	FF	FR	Blocks		
Alexander, D.	1	1	0	0	0	0		
Thorpe, N.	1	1	0	0	0	0		

Fumbles							
	Fum	Lost	Own-Rec	O.B.			
Wilson, R.	1	1	0	0			

Transactions



1/3 Placed on injured reserve	LS Nolan Frese	5/12	cont. Signed	FB Algernon Brown	8/16	Waived/injured	S Jordan Simone
Signed	LS Tyler Ott			QB Skyler Howard		Released	WR Jamel Johnson
1/4 Released	S Tyvis Powell			DT Jeremy Liggins		Signed	CB Tramaine Brock
Signed	WR Devin Hester			LB Otha Peters			LB Rodney Butler
1/16 Signed 2017 future contract	C Ross Burbank			WR Darreus Rogers	8/17	Signed to extension	C Justin Britt
	FS Pierre Desir			G Jordan Roos	8/21	Waived/injured	T Justin Senior
	RB George Farmer			TE Tyrone Swoopes		Signed	T Tyrus Thompson
	DT Tylor Harris			LB Nick Usher		Waived/injured	TE Marcus Lucas
	DT Shaneil Jenkins			TE Bryce Williams		Traded to Philadelphia	2018 5th Rd. Choice
	FB Malcolm Johnson		Waived/injured	FB Malcolm Johnson		Acquired from Philadelphia	T Matt Tobin
	WR Kenny Lawler	5/15	Released	FB Brandon Cottom			2018 7th Rd. Choice
	TE Marcus Lucas			QB Skyler Howard	9/1	Traded to N.Y. Jets	WR Jermaine Kearse
	C/G Will Pericak		Signed	FB Kyle Coleman			'18 2nd Rd. draft pick
	RB Kelvin Taylor			WR Speedy Noil			'18 7th Rd. draft pick
1/19 Signed 2017 future contract	TE Chris Briggs	5/17	Signed draft pick	CB Mike Tyson		Acquired from N.Y. Jets	DT Sheldon Richardson
	DT Rodney Coe	5/19	Signed draft pick	DT Nazair Jones			'18 7th Rd. draft pick
	WR Jamel Johnson	5/23	Signed draft pick	WR Amara Darboh		Released	TE Steve Donatell
	DB Demetrius McCray	5/25	Signed draft pick	DT Malik McDowell		Traded to New England	'18 7th Rd. draft pick
	WR Rodney Smith	5/31	Released	WR Speedy Noil		Acquired from New England	CB Justin Coleman
1/20 Signed 2017 future contract	CB Perrish Cox			RB Troymaine Pope	9/2	Traded to Minnesota	CB Tramaine Brock
	T Robert Myers		Signed	FS Marcus Cromartie		Acquired from Minnesota	'18 7th Rd. draft pick
2/9 Signed	K Blair Walsh			SS Jordan Simone		Traded to New England	DE Cassius Marsh
3/11 Signed	G/T Luke Joeckel	6/5	Released	QB Jake Heaps		Acquired from New England	'18 5th Rd. draft pick
3/14 Signed	RB Eddie Lacy		Signed	QB Austin Davis			'18 7th Rd. draft pick
Re-signed	CB Neiko Thorpe	6/8	Released	TE Bryce Williams		Traded to Kansas City	'18 7th Rd. draft pick
3/17 Signed	LB Arthur Brown			TE Steve Donatell		Acquired from Kansas City	T Isaiah Battle
Re-signed	CB DeShawn Shead	6/9	Signed draft pick	G/T Ethan Pocic		Placed on injured reserve	S Marcus Cromartie
3/20 Re-signed	TE Luke Willson	6/15	Signed draft pick	CB Shaquill Griffin			CB DeAndre Elliott
Signed	G/T Oday Aboushi			S Delano Hill			T George Fant
3/22 Signed	K John Lunsford	7/28	Traded to Kansas City	LB Kevin Pierre-Louis		Placed on PUP	CB DeShawn Shead
	S Bradley McDougald		Acquired from Kansas City	LB D.J. Alexander		Placed on non-football inj.	DE Dion Jordan
3/24 Signed	LB Michael Wilhoite		Hired as offensive assistant	Lemuel Jeanpierre			DT Malik McDowell
3/28 Signed	LB Terence Garvin	7/29	Released	FB Algernon Brown		Waived/injured	LB Christian French
Re-signed	LB Dewey McDonald			LB Nick Usher			CB Demetrius McCray
4/10 Signed	WR Cyril Grayson, Jr.		Signed	FB Marcel Reece			DT Rodney Coe
4/14 Signed	DE Dion Jordan			DE Marcus Smith		Terminated veteran contract	LB Mike Morgan
4/18 Signed	LB Kache Palacio	7/30	Signed	DT Rodney Coe			FB Marcel Reece
Re-signed	RB Terrence Magee	7/31	Released	LB Arthur Brown			DT Ahtyba Rubin
	RB Troymaine Pope		Signed	LB Mike Morgan		Waived	QB Trevone Boykin
5/2 Signed	QB Jake Heaps	8/1	Signed contract extension	S Kam Chancellor			T Darrell Brown
5/5 Re-signed	FB Brandon Cottom	8/2	Released	LS Nolan Frese			LB Rodney Butler
5/8 Claimed	RB Mike Davis	8/3	Released	WR Rodney Smith			RB Alex Collins
5/9 Signed	DE David Bass		Signed	WR Jamel Johnson			RB Mike Davis
Released	CB Perrish Cox	8/6	Released	S Jordan Simone			CB Pierre Desir
	TE Chris Briggs		Signed	T Darrell Brown			WR Cyril Grayson, Jr.
	C Ross Burbank	8/8	Released	FB Kyle Coleman			DT Tylor Harris
	DT Rodney Coe		Waived/injured	T Robert Myers			C Joey Hunt
	RB George Farmer	8/9	Signed	DT Greg Milhouse			DT Quinton Jefferson
	WR Jamel Johnson			S Jordan Simone			WR Kenny Lawler
	K John Lunsford	8/10	Waived/injured	LB Ronald Powell			, DT Jeremy Liggins
	RB Terrence Magee		Signed	DE Christian French			DT Greg Milhouse
5/12 Signed draft picks	RB Chris Carson	8/12	Released	DT Shaneil Jenkins			WR David Moore
	WR David Moore		Signed	WR Rodney Smith			LB Kache Palacio
	T Justin Senior						C/G Will Pericak
	FS Tedric Thompson						LB Otha Peters
	•	I					
			20				

Transactions



WR Darreus Rogers 9/2 cont. Waived DT Garrison Smith WR Rodney Smith **TE Tyrone Swoopes** T Tyrus Thompson CB Mike Tyson WR Kasen Williams 9/4 Signed to practice squad QB Trevone Boykin LB Austin Calitro RB Mike Davis WR Cyril Grayson, Jr. C Joey Hunt T Jarron Jones WR David Moore DT Garrison Smith **TE Tyrone Swoopes** CB Mike Tyson 9/8 Released from practice sq. WR Cyril Grayson, Jr. Signed to practice squad WR Kenny Lawler (1,745th transaction since 2010)

Participation Chart



Come	1	2	<i>'</i> //	4	// 0	0	10	11	12	12	14	15	10			2017	-
Game	1 9/10	2	3 9/24	4	5 6 7 8 10/8 10/22 10/29 11/		10	11	12	13	14	15	16	G		2017 IN [
Date	-		9/24 @Ten		@LAR@NYG Hou Wa			@SF						G	S	IIN L	JNP
Game Aboushi, O.	@GB	35	@ren	ina	WLARWING HOU Wa	is @Ari	Ati	@SF	Phi	@Jac	LAK	@Dal	An	0	0	0	1
Alexander, D.	dnp Ib													1	0	0	1 0
Avril, C.	RDE													1	1	0	0
Baldwin, D.	WR													1	1	0	0
Bass, D.	de													1	0	0	0
Battle, I.	in													0	0	1	0
Bennett, M.	LDE													1	1	0	0
Britt, J.	C													1	1	0	0
Carson, C.	RB													1	1	0	0
Chancellor, K.	SS													1	1	0	0
Clark, F.	de													1	0	0	0
Coleman, J.	cb													1	0	0	0
Darboh, A.	wr													1	0	0	0
Davis, A.	dnp													0	0	0	1
Garvin, T.	OLB													1	1	0	0
Glowinski, M.	RG													1	1	0	0
Graham, J.	TE													1	1	0	0
Griffin, S.	cb													1	0	0	0
Hill, D.	in													0	0	1	0
Ifedi, G.	RT													1	1	0	0
Joeckel, J.	LG													1	1	0	0
Jones, N.	dt													1	0	0	0
Lacy, E.	rb													1	0	0	0
Lane, J.	RCB													1	1	0	0
Lockett, T.	wr													1	0	0	0
McDonald, D.	lb													1	0	0	0
McDougald, B.	S													1	0	0	0
McEvoy, T.	wr													1	0	0	0
McKissic, J.	in													0	0	1	0
Madden, T.	FB													1	1	0	0
Odhiambo, R.	LT													1	1	0	0
Ott, T.	sub													1	0	0	0
Pocic, E.	sub													1	0	0	0
Prosise, C.	rb													1	0	0	0
Rawls, T.	in													0	0	1	0
Reed, J.	LDT													1	1	0	0
Richardson, P.	WR													1	1	0	0
Richardson, S.	RDT													1	1	0	0
Roos, J.	in													0	0	1	0
Ryan, J.	р													1	0	0	0
Sherman, R.	LCB													1	1	0	0
Smith, M.	de													1	0	0	0
Thomas, E.	FS													1	1	0	0
Thompson, T.	in													0	0	1	0
Thorpe, N.	cb													1	0	0	0
Tobin, M.	dnp													0	0	0	1
Vannett, N.	te													1	0	0	0
Wagner, B.	MLB													1	1	0	0
Walsh, B.	k													1	0	0	0
Wilhoite, M.	in													0	0	1	0
Willson, L.	te													1	0	0	0
Wilson, R.	QB													1	1	0	0
Wright, K.	OLB													1	1	0	0

CAPS - starter; lower case - substitute at position; sub - special teams only; dnp - did not play; in - inactive; ps - practice squad; ir - injured reserve; nfi - non-football injury; sus - suspended, pup - physically unable to perform, exp - exempt

How Built



		/// //				
Year 2017	By Draft G/T Ethan Pocic (2b) CB Shaquill Griffin (3a) S Delano Hill (3b) DT Nazair Jones (3c) WR Amara Darboh (3d) S Tedric Thompson (4) RB Chris Carson (7b)	Trade/Waivers/Practice Squad LB D.J. Alexander (T) T Isaiah Battle (T) CB Justin Coleman (T) DT Sheldon Richardson (T) T Matt Tobin (T)	Free Agents G/T Oday Aboushi (UFA) DE David Bass (UFA) QB Austin Davis LB Terence Garvin (UFA) G/T Luke Joeckel (UFA) RB Eddie Lacy (UFA) S Bradley McDougald (UFA) G Jordan Roos DE Marcus Smith K Blair Walsh LB Michael Wilhoite (UFA)	P DE DE SS TE FS WR CB LB CB LB K LB	xperience Jon Ryan Cliff Avril Michael Bennett Kam Chancellor Jimmy Graham Earl Thomas Doug Baldwin Richard Sherman K.J. Wright Austin Davis Jeremy Lane Bobby Wagner Blair Walsh Michael Wilhoite	12 10 9 8 8 7 7 7 6 6 6 6 6 6
2016	G/T Germain Ifedi (1) DT Jarran Reed (2) RB C.J. Prosise (3a) TE Nick Vannett (3b) G Rees Odhiambo (3c)	LB Dewey McDonald (T) RB J.D. McKissic (W)	S Tanner McEvoy RB Tre Madden LS Tyler Ott CB Neiko Thorpe	QB G/T DE LB G/T RB FS	Russell Wilson Oday Aboushi David Bass Terence Garvin Luke Joeckel Eddie Lacy Bradley McDougald	6 5 5 5 5 5 5 5
2015	DE Frank Clark (2) WR Tyler Lockett (3) G Mark Glowinski (4b)	TE Jimmy Graham (T)	RB Thomas Rawls	DT CB T TE	Sheldon Richardson Neiko Thorpe Matt Tobin Luke Willson	5 5 5 5
2014	WR Paul Richardson (2a) T Justin Britt (2b)			C LB WR — DE	Justin Britt Dewey McDonald Paul Richardson Marcus Smith	4 4 4 4
2013	TE Luke Willson (5c)		DE Cliff Avril (UFA) DE Michael Bennett (UFA)	LB T DE	D.J. Alexander Isaiah Battle Frank Clark	3 3 3
2012	LB Bobby Wagner (2) QB Russell Wilson (3) CB Jeremy Lane (6a)			CB G WR LS	Justin Coleman Mark Glowinski Tyler Lockett Tyler Ott Thomas Rawls	3 3 3 3
2011	LB K.J. Wright (4a) CB Richard Sherman (5a)		WR Doug Baldwin	— RB G/T WR RB	Germain Ifedi Tanner McEvoy J.D. McKissic	3 2 2 2
2010	S Earl Thomas (1b) S Kam Chancellor (5)			FB G/T RB	Tre Madden Rees Odhiambo C.J. Prosise	2 2 2
2008			P Jon Ryan	DT TE RB WR CB SS DT G/T	Jarran Reed Nick Vannett Chris Carson Amara Darboh Shaquill Griffin Delano Hill Nazair Jones Ethan Pocic	2 2 R R R R R R

G

FS

Jordan Roos

Tedric Thompson

R

R

	2017 Seattle Seahawks Alphabetical Roster (Updated 9/8/17)									
No.	Name	Pos.	Ht.	Wt.	Birthdate	Age	Exp	o. College	Hometown	Acquired
75	Aboushi, Oday	G/T	6-5	315	6/5/1991	26	5	Virginia	Brooklyn, N.Y.	UFA(Hou)-'17
58	Alexander, D.J.	LB	6-2	233	9/30/1991	25	3	Oregon State	Long Beach, Calif.	T(KC)-'17
56	Avril, Cliff	DE	6-3	260	4/8/1986	31	10	Purdue	Green Cove Springs, Fla.	UFA(Det)-'13
89	Baldwin, Doug	WR	5-10	192	9/21/1988	28	7	Stanford	Gulf Breeze, Fla.	FA-'11
47	Bass, David	DE	6-4	267	9/11/1990	27	5	Missouri Western St.	St. Louis, Mo.	UFA(Ten)-'17
79	Battle, Isaiah	T	6-7	290	2/10/1993	24	3	Clemson	Brooklyn, N.Y.	T(KC)-'17
72	Bennett, Michael	DE	6-4	274	11/13/1985	31	9	Texas A&M	Alief, Texas	UFA(TB)-'13
68	Britt, Justin	C	6-6	315	5/29/1991	26	4	Missouri	Lebanon, Mo.	D2(b)-'14
32	Carson, Chris	RB	5-11	218	9/16/1994	20	R	Oklahoma State	Lilburn, Ga.	()
		SS	6-3	210		22	8		Norfolk, Va.	D7(b)-'17
<u>31</u> 55	Chancellor, Kam Clark, Frank	DE	6-3	225	4/3/1988 6/14/1993	29	<u> </u>	Virginia Tech	Cleveland, Ohio	D5-'10 D2-'15
	•	CB	6-3 5-11	200 190	3/27/1993	24 24	3 3	Michigan		
28 84	Coleman, Justin		6-2	219	2/1/1993	24 23		Tennessee	Brunswick, Ga.	T(NE)-'17
	Darboh, Amara	WR		-			R	Michigan	West Des Moines, Iowa	D3(d)-'17
6	Davis, Austin	QB	6-2	221	6/2/1989	28	6	Southern Mississippi	Collinsville, Miss.	FA-'17
52	Garvin, Terence	LB	6-3	235	1/1/1991	26	5	West Virginia	Upper Marlboro, Md.	UFA(Was)-'17
63	Glowinski, Mark	G	6-4	310	5/3/1992	25	3	West Virginia	Wilkes-Barre, Pa.	D4(b)-'15
88	Graham, Jimmy	TE	6-7	265	11/24/1986	30	8	Miami	Goldsboro, N.C.	T(NO)-'15
26	Griffin, Shaquill	CB	6-0	198	7/20/1995	22	R	Central Florida	St. Petersburg, Fla.	D3(a)-'17
42	Hill, Delano	SS	6-1	216	11/26/1995	21	R	Michigan	Detroit, Mich.	D3(b)-'17
76	lfedi, Germain	G/T	6-5	325	6/2/1994	23	2	Texas A&M	Houston, Texas	D1-'16
78	Joeckel, Luke	G/T	6-6	307	11/6/1991	25	5	Texas A&M	Arlington, Texas	UFA(Jac)-'17
92	Jones, Nazair	DT	6-5	304	12/13/1994	22	R	North Carolina	Roanoke Rapids, N.C.	D3(c)-'17
27	Lacy, Eddie	RB	5-11	250	6/2/1990	27	5	Alabama	Geismar, La.	UFA(GB)-'17
20	Lane, Jeremy	CB	6-0	190	7/14/1990	27	6	Northwestern St. (La.)	Tyler, Texas	D6(a)-'12
16	Lockett, Tyler	WR	5-10	182	9/28/1992	24	3	Kansas State	Tulsa, Okla.	D3-'15
41	McDonald, Dewey	LB	6-0	229	6/10/1990	27	4	California Univ. (Pa.)	Ranson, W. Va.	T(Oak)-'16
30	McDougald, Bradley	FS	6-1	215	11/15/1990	26	5	Kansas	Columbus, Ohio	UFA(TB)-'17
19	McEvoy, Tanner	WR	6-6	230	1/26/1993	24	2	Wisconsin	Hillsdale, N.J.	FA-'16
21	McKissic, J.D.	RB	5-10	195	8/15/1993	24	2	Arkansas State	Phenix City, Ala.	W(Atl)-'16
38	Madden, Tre	FB	6-0	235	8/16/1993	24	2	USC	Alisa Viejo, Calif.	FA-'16
70	Odhiambo, Rees	G/T	6-4	315	9/23/1992	24	2	Boise State	Mansfield, Ohio	D3(c)-'16
69	Ott, Tyler	LS	6-3	253	2/28/1992	25	3	Harvard	Tulsa, Okla.	FA-'16
77	Pocic, Ethan	G/T	6-6	309	8/5/1995	22	R	Louisiana State	Lemont, III.	D2(b)-'17
22	Prosise, C.J.	RB	6-1	225	5/20/1994	23	2	Notre Dame	Petersburg, Va.	D3(a)-'16
34	Rawls, Thomas	RB	5-9	215	8/3/1993	24	3	Central Michigan	Flint, Mich.	FA-'15
90	Reed, Jarran	DT	6-3	306	12/16/1992	24	2	Alabama	Goldsboro, N.C.	D2-'16
10	Richardson, Paul	WR	6-0	183	4/13/1992	25	4	Colorado	Los Angeles, Calif.	D2(a)-'14
91	Richardson, Sheldon	DT	6-3	295	11/29/1990	26	5	Missouri	St. Louis, Mo.	T(NYJ)-'17
64	Roos, Jordan	G	6-3	302	7/6/1993	24	R	Purdue	Celina, Texas	FA-'17
9	Ryan, Jon	P	6-0	217	11/26/1981	35	12	Regina	Regina, Saskatchewan	
25	Sherman, Richard	CB	6-3	195	3/30/1988	29	7	Stanford	Compton, Calif.	D5(a)-'11
97	Smith, Marcus	DE	6-3	258	3/31/1992	25	4	Louisville	Columbus, Ga.	FA-'17
29	Thomas, Earl	FS	5-10	202	5/7/1989	28	8	Texas	Orange, Texas	D1(b)-'10
33	Thompson, Tedric	FS	6-0	202	1/20/1995	22	R	Colorado	Valencia, Calif.	D4-'17
	• •							Auburn	Tucker, Ga.	
23	Thorpe, Neiko	CB	6-2	210	2/11/1990	27	5			FA-'16
73 01	Tobin, Matt	T TE	6-6	303	6/5/1990 2/6/1002	27	5	lowa Obio Stato	Dyersville, Iowa	T(Phi)-'17
81 54	Vannett, Nick	TE	6-6	261	3/6/1993	24	2	Ohio State	Westerville, Ohio	D3(b)-'16
54	Wagner, Bobby	LB	6-0	245	6/27/1990	27	6	Utah State	Ontario, Calif.	D2-'12
7	Walsh, Blair	K	5-10	175	1/8/1990	27	6	Georgia	Fort Lauderdale, Fla.	FA-'17
57	Wilhoite, Michael	LB	6-0	245	12/7/1986	30	6	Washburn	Topeka, Kan.	UFA(SF)-'17
82	Willson, Luke	TE	6-5	254	1/15/1990	27	5	Rice	LaSalle, Ontario	D5(c)-'13
3	Wilson, Russell	QB	5-11	215	11/29/1988	28	6	Wisconsin	Richmond, Va.	D3-'12
50	Wright, K.J.	LB	6-4	246	7/23/1989	28	7	Mississippi State	Olive Branch, Miss.	D4(a)-'11
Head	d Coach: Pete Carroll, I	Jarrell E	Bevell (C	Offensiv	e Coordinator). Kris I	Richa	rd. (Defensive Coordina	ator). Michael Barrow (A	sst. Head

Head Coach: Pete Carroll, Darrell Bevell (Offensive Coordinator), Kris Richard, (Defensive Coordinator), Michael Barrow (Asst. Head Coach/Defense/Linebackers), Dwaine Board (Asst. Defensive Line), Tom Cable (Asst. Head Coach/Offensive Line), Dave Canales (Wide Receivers), Chris Carlisle (Head Strength & Conditioning), Brennan Carroll (Asst. Offensive Line), Nate Carroll (Asst. Wide Receivers), Andre Curtis (Defensive Backs), Tom Donatell (Quality Control/Defense), Heath Farwell (Asst. Special Teams), Mondray Gee (Asst. Strength & Conditioning), John Glenn (Asst. Linebackers), Will Harriger (Asst. Quarterbacks), Clint Hurtt (Defensive Line), Lemuel Jeanpierre (Offensive Asst.), Travis Jones (Senior Defensive Asst.), Pat McPherson (Tight Ends), Ricky Manning, Jr. (Asst. Defensive Backs), Chad Morton (Running Backs), Pat Ruel (Asst. Offensive Line), Brian Schneider (Special Teams Coordinator), Carl Smith (Quarterbacks), Nick Sorensen (Secondary), Jamie Yanchar (Assistant Strength & Conditioning).

		20	017 Sea	attle S	Seahawks I	Nume	erica	Roster (updated s	9/8/17)	
No.	Name	Pos.	Ht.	Wt.	Birthdate	Age		. College	Hometown	Acquired
3	Russell Wilson	QB	5-11	215	11/29/1988	28	6	Wisconsin	Richmond, Va.	D3-'12
6	Austin Davis	QB	6-2	221	6/2/1989	28	6	Southern Mississippi	Collinsville, Miss.	FA-'17
7	Blair Walsh	K	5-10	175	1/8/1990	27	6	Georgia	Fort Lauderdale, Fla.	FA-'17
9	Jon Ryan	P	6-0	217	11/26/1981	35	12	Regina	Regina, Saskatchewan	
10	Paul Richardson	WR	6-0	183	4/13/1992	25	4	Colorado	Los Angeles, Calif.	D2(a)-'14
16	Tyler Lockett	WR	5-10	182	9/28/1992	24	3	Kansas State	Tulsa, Okla.	D3-'15
19	Tanner McEvoy	WR	6-6	230	1/26/1993	24	2	Wisconsin	Hillsdale, N.J.	FA-'16
20	Jeremy Lane	CB	6-0	190	7/14/1990	27	6	Northwestern St. (La.)	,	D6(a)-'12
21	J.D. McKissic	RB	5-10	195	8/15/1993	24	2	Arkansas State	Phenix City, Ala.	W(Atl)-'16
22	C.J. Prosise	RB	6-1	225	5/20/1994	23	2	Notre Dame	Petersburg, Va.	D3(a)-'16
23	Neiko Thorpe	CB	6-2	210	2/11/1990	27	5	Auburn	Tucker, Ga.	FA-'16
25 25	Richard Sherman	CB	6-3	195	3/30/1988	29	7	Stanford	Compton, Calif.	D5(a)-'11
23 26	Shaquill Griffin	CB	6-0	193	7/20/1905	29	R	Central Florida	St. Petersburg, Fla.	D3(a)-'17
20 27	Eddie Lacy	RB	5-11	250	6/2/1990	27	5	Alabama	Geismar, La.	UFA(GB)-'17
	Justin Coleman	CB			3/27/1990	24	3		•	· · /
28	Earl Thomas	FS	5-11	190 202	5/7/1989	24 28	3 8	Tennessee	Brunswick, Ga.	T(NE)-'17
29			5-10					Texas	Orange, Texas	D1(b)-'10
30	Bradley McDougald	FS	6-1	215	11/15/1990	26	5	Kansas	Columbus, Ohio	UFA(TB)-'17
31	Kam Chancellor	SS	6-3	225	4/3/1988	29	8	Virginia Tech	Norfolk, Va.	D5-'10
32	Chris Carson	RB	5-11	218	9/16/1994	22	R	Oklahoma State	Lilburn, Ga.	D7(b)-'17
33	Tedric Thompson	FS	6-0	204	1/20/1995	22	R	Colorado	Valencia, Calif.	D4-'17
34	Thomas Rawls	RB	5-9	215	8/3/1993	24	3	Central Michigan	Flint, Mich.	FA-'15
38	Tre Madden	FB	6-0	235	8/16/1993	24	2	USC	Alisa Viejo, Calif.	FA-'16
41	Dewey McDonald	LB	6-0	229	6/10/1990	27	4	California Univ. (Pa.)	Ranson, W. Va.	T(Oak)-'16
42	Delano Hill	SS	6-1	216	11/26/1995	21	R	Michigan	Detroit, Mich.	D3(b)-'17
47	David Bass	DE	6-4	267	9/11/1990	27	5	Missouri Western St.	St. Louis, Mo.	UFA(Ten)-'17
50	K.J. Wright	LB	6-4	246	7/23/1989	28	7	Mississippi State	Olive Branch, Miss.	D4(a)-'11
52 54	Terence Garvin	LB LB	6-3 6-0	235	1/1/1991	26 27	5 6	West Virginia	Upper Marlboro, Md.	UFA(Was)-'17
54 55	Bobby Wagner Frank Clark	DE	6-0 6-3	245 260	6/27/1990 6/14/1993	24	3	Utah State Michigan	Ontario, Calif. Cleveland, Ohio	D2-'12 D2-'15
56	Cliff Avril	DE	6-3	260	4/8/1986	31	3 10	Purdue	Green Cove Springs, Fla.	UFA(Det)-'13
57	Michael Wilhoite	LB	6-0	245	12/7/1986	30	6	Washburn	Topeka, Kan.	UFA(SF)-'17
58	D.J. Alexander	LB	6-2	233	9/30/1991	25	3	Oregon State	Long Beach, Calif.	T(KC)-'17
63	Mark Glowinski	G	6-4	310	5/3/1992	25	3	West Virginia	Wilkes-Barre, Pa.	D4(b)-'15
64	Jordan Roos	G	6-3	302	7/6/1993	24	R	Purdue	Celina, Texas	FA-'17
68	Justin Britt	С	6-6	315	5/29/1991	26	4	Missouri	Lebanon, Mo.	D2(b)-'14
69	Tyler Ott	LS	6-3	253	2/28/1992	25	3	Harvard	Tulsa, Okla.	FA-'16
70	Rees Odhiambo	G/T	6-4	315	9/23/1992	24	2	Boise State	Mansfield, Ohio	D3(c)-'16
72	Michael Bennett	DE	6-4	274	11/13/1985	31	9	Texas A&M	Alief, Texas	UFA(TB)-'13
73	Matt Tobin	Т	6-6	303	6/5/1990	27	5	lowa	Dyersville, Iowa	T(Phi)-'17
75	Oday Aboushi	G/T	6-5	315	6/5/1991	26	5	Virginia	Brooklyn, N.Y.	UFA(Hou)-'17
76	Germain Ifedi	G/T	6-5	325	6/2/1994	23	2	Texas A&M	Houston, Lexas	D1-'16
77	Ethan Pocic	G/T	6-6	309	8/5/1995	22	R	Louisiana State	Lemont, III.	D2(b)-'17
78 70	Luke Joeckel	G/T T	6-6	307	11/6/1991 2/10/1993	25	5	Texas A&M	Arlington, Texas	UFA(Jac)-'17
79 81	Isaiah Battle Nick Vannett	TE	6-7 6-6	290 261	3/6/1993	24 24	3 2	Clemson Ohio State	Brooklyn, N.Y. Westerville, Ohio	T(KC)-'17 D3(b)-'16
82	Luke Willson	TE	6-5	254	1/15/1990	24 27	5	Rice	LaSalle, Ontario	D5(c)-'13
84	Amara Darboh	WR	6-2	219	2/1/1994	23	R	Michigan	West Des Moines, Iowa	D3(d)-'17
88	Jimmy Graham	TE	6-7	265	11/24/1986	30	8	Miami	Goldsboro, N.C.	T(NO)-'15
89	Doug Baldwin	WR	5-10	192	9/21/1988	28	7	Stanford	Gulf Breeze, Fla.	FA-'11
90	Jarran Reed	DT	6-3	306	12/16/1992	24	2	Alabama	Goldsboro, N.C.	D2-'16
91	Sheldon Richardson	DT	6-3	295	11/29/1990	26	5	Missouri	St. Louis, Mo.	T(NYJ)-'17
92	Nazair Jones	DT	6-5	304	12/13/1994	22	R	North Carolina	Roanoke Rapids, N.C.	D3(c)-'17
97	Marcus Smith	DE	6-3	258	3/31/1992	25	4	Louisville	Columbus, Ga.	FA-'17
	tice Squad									
2	Trevone Boykin	QB	6-0	213	8/22/1993	24	2	TCU	Dallas, Texas	FA-'16
11	Kenny Lawler	WR	6-2	203	6/25/1994	22	2	California	Pomona, Calif.	D7(a)-'16
39	Mike Davis	RB	5-9	217	2/19/1993	24	3	South Carolina	Atlanta, Ga.	W(SF)-'17
40	Mike Tyson	CB	6-1	207	7/27/1993	24	R	Cincinnati	Norfolk, Va.	D6(a)-'17
46 49	Tyrone Swoopes Austin Calitro	TE LB	6-4 6-0	254 240	11/14/1994 1/10/1994	22	R R	Texas Villanova	Whitewright, Texas	FA-'17 FA-'17
49 53	Joey Hunt	С	6-0 6-2	240 299	2/22/1994	23 23	к 2	TCU	Danbury, Conn. El Campo, Texas	D6-'16
53 66	Jarron Jones	Т	6-2 6-6	299 320	3/11/1994	23 23	2 R	Notre Dame	Rochester, N.Y.	FA-'17
83	David Moore	WR	6-0 6-0	320 219	3/11/1994 1/15/1995	23 22	R	East Central (Okla.)	Gainesville, Texas	D7(a)-'17
98	Garrison Smith	DT	6-1	295	10/9/1991	25	4	Georgia	Atlanta, Ga.	W(SF)-'16
	sically Unable to Perfor		U 1	200		20	•		, mana, ca	
35	DeShawn Shead	CB	6-2	212	6/28/1989	28	6	Portland State	Palmdale, Calif.	FA-'12
	-Football Injury			-		-			-,	
94	Malik McDowell	DT	6-6	299	6/20/1996	21	R	Michigan State	Detroit, Mich.	D2(a)-'17
95	Dion Jordan	DE	6-6	275	3/5/1990	27	4	Oregon	Chandler, Ariz.	FA-'17

Depth Chart & Pronunciation Guide



				Offense		
WR	89	Doug Baldwin	16	Tyler Lockett		
LT	70	Rees Odhiambo	73	Matt Tobin		
LG	78	Luke Joeckel	64	Jordan Roos	77	<u>Ethan Pocic</u>
С	68	Justin Britt	77	Ethan Pocic		
RG	63	Mark Glowinski	75	Oday Aboushi	77	<u>Ethan Pocic</u>
RT	76	Germain Ifedi	79	Isaiah Battle		
TE	88	Jimmy Graham	82	Luke Willson	81	Nick Vannett
WR	10	Paul Richardson	19	Tanner McEvoy	84	<u>Amara Darboh</u>
QB	3	Russell Wilson	6	Austin Davis		
FB	38	Tre Madden				
RB	34	Thomas Rawls	27	Eddie Lacy	22	C.J. Prosise
			32	Chris Carson	21	J.D. McKissic
				Defense		
				Defense		
LDE	72			David Bass		
LDT	90	Jarran Reed		<u>Nazair Jones</u>		
RDT	91			Nazair Jones		
RDE	56	Cliff Avril		Frank Clark	97	Marcus Smith
OLB	52	Terence Garvin		D.J. Alexander		
MLB	54	, , ,		Michael Wilhoite		
OLB	50	K.J. Wright		Dewey McDonald		
LCB	25	Richard Sherman		Neiko Thorpe	28	Justin Coleman
RCB	20	Jeremy Lane		Shaquill Griffin		
SS	31	Kam Chancellor		<u>Delano Hill</u>	33	<u>Tedric Thompson</u>
FS	29	Earl Thomas	30	Bradley McDougald		
				Specialists		
V	7	Blair Walsh		Specialists		
K P	7 9	Jon Ryan				
P H	9		3	Russell Wilson		
п PR	9 16	Jon Ryan Tyler Lockett	-	J.D. McKissic		
KR	16	Tyler Lockett		Paul Richardson	21	J.D. McKissic
NΠ	10	I YIEI LUCKELL	TÜ	r aui Niciidi usuli	21	J.D. INICKISSIC

() injured; Underline Rookie or 1st Year

69 Tyler Ott

LS

	• • •	\sim · ·
Pronun	iciation.	Guide
I I O I O I		Garac

Oday Aboushi
OH-day ah-BOO-shee
Amara Darboh
uh-MAR-uh DAR-bo
Delano Hill
duh-LAY-no
Germain Ifedi
jermaine ih-FEH-dee

Luke Joeckel... JOKE-ull Nazair Jones... nah-ZAIR Bradley McDougald... mick-DOO-gull Rees Odhiambo... reese oh-dee-AHM-bo Ethan Pocic... PO-sick Jarran Reed... JAIR-in Tedric Thompson... TEH-drick Nick Vannett... van-NET

GREEN BAY 17, SEATTLE SEAHAWKS 9 SUNDAY, SEPTEMBER 10, 2017 LAMBEAU FIELD



The Seattle Seahawks could not sustain drives, converting just three of 12 on third downs, possessing the ball for just 20:47 to the Green Bay Packers' 39:13 as the Seahawks lost to the Packers in Green Bay by a score of 17-9. The Seahawks led the first scoring drive of the game at the end of the first half, as Russell Wilson drove the team into field goal range and Blair Walsh connected on a 33-yard field goal to take the 3-0 halftime lead. On Seattle's first drive of the second half, Wilson was sacked by Mike Daniels and fumbled, which the Packers recovered on the Seahawks'

6-yard line. Ty Montgomery ran into the end zone for a 6-yard score on the following play, giving Green Bay the 7-3 lead. Seattle responded with a 71-yard drive and Walsh kicked a 21-yard field goal to bring the score to 7-6. Aaron Rodgers caught the Seahawks in a substitution and hit Jordy Nelson on a 32-yard touchdown pass to push the lead to 14-6. Seattle was forced to punt and the Packers added a Mason Crosby 40-yard field goal on the ensuing possession to go up 17-6. The Seahawks added a third Walsh field goal, this time from 41 yards, to bring the score to 17-9, but the Packers were able to run the clock out on their final possession, sealing the Green Bay victory.

		eattle Ireen Bay		0 0		3 0			3 3		9 17				
SEA 2 GB 3 SEA 3 GB 3 GB 4 SEA 4 Att. 78,381	10:33 4:20 0:17 8:01	Walsh 33 F Montgome Walsh 21 F Nelson 32 F Crosby 40 Walsh 41 F	ry 6 run (0 G (11-71, pass Rodg FG (12-53,	Crosby 6:13) gers (C 5:37)	crosby)		S	eattle 3 6 6 6 9	1	n Bay 0 7 7 4 7 7		
							STATIS								
Seattle R. Wilson C. Carson C. Prosise E. Lacy D. Baldwin TOTAL	Att 2 6 4 5 1 18	Yds 40 39 11 3 -3 90	Avg 20.0 6.5 2.8 0.6 -3.0 5.0		.G 29 30 8 -3 30	TD 0 0 0 0 0 0		IING Green Bay T. Montgomery A. Rodgers J. Williams TOTAL	Att 19 7 2 28		Yds 54 21 9 84	Avg 2.8 3.0 4.5 3.0	LG 8 13 6 13	TD 1 0 0	
TOTAL	10	50	5.0		50	0	Pass	-	20		04	3.0	15		
Seattle R. Wilson TOTAL	A 27 27	C Yds14 15814 158	SK/YD 3/23 3/23	TD 0 0	LG 34 34	INT 0 0	RT 69.7 69.7	Green Bay A. Rodgers TOTAL	A 42 42	C 28 28	Yds 311 311	SK/YD 4/25 4/25	TD LG 1 32t 1 32t		RT 86.5 86.5
0		N/ I	•		~	TD	RECEN				X I	•		TD	
Seattle D. Baldwin P. Richardsco J. Graham C. Carson N. Vannett T. Lockett TOTAL	No 4 3 1 1 1 1 14	Yds 63 59 8 10 10 8 158	Avg 15.8 14.8 2.7 10.0 10.0 8.0 11.3		G 34 28 6 10 8 34	TD 0 0 0 0 0 0 0 0		Green Bay R. Cobb J. Nelson T. Montgomery D. Adams M. Bennett L. Kendricks TOTAL	No 9 7 4 3 2 28		Yds 85 79 39 47 43 18 311	Avg 9.4 11.3 9.8 15.7 14.3 9.0 11.1	LG 29 32t 20 21 26 9 32t	TD 0 1 0 0 0 0 0 1	

TEAM ST	ATISTICS						Def	ENSE					
	Seattle	Green Bay	Seattle	Т	S	Α	QB	Yds.	Int.	Yds.	PD	FF	FR
Total First Downs	12	26	E. Thomas	11	7	4	0.0	0.0	0	0	1	0	0
Third Down Eff.	3-12-25%	9-16-56%	S. Griffin	10	10	0	0.0	0.0	0	0	1	0	0
Total Net Yards	225	370	K. Wright	9	7	2	0.0	0.0	0	0	0	0	0
Total Off. Plays	48	74	B. Wagner	9	6	3	0.0	0.0	0	0	1	0	0
Avg. per Play	4.7	5.0	S. Richardson	4	4	0	0.0	0.0	0	0	0	0	0
Net Yards Rushing	90	84	Additional St	ats:	Sack	s: M.	Benn	ett 1.5	5. C. A	Avril, 1	.0. T	. Garv	/in
Total Rushing Plays	18	28	1.0, F. Clark 0.							,	- /		
Net Yards Passing	135	286	-,										
Times Sacked/Yards Lost	3/23	4/25	Green Bay	т	S	Α	QB	Yds.	Int.	Yds.	PD	FF	FR
Pass Atts-Comps-Ints	27-14-0	42-28-1	Q. Rollins	8	4	4	0.0	0.0	0	0	1	0	0
Punts-No. and Avg.	6-45.8	5-43.8	M. Daniels	7	5	2	1.5	12.0	Õ	Õ	0	1	Õ
Penalties-No. and Yards Fumbles-No. and Lost	8-50 1-1	8-70 1-0	D. Randall	6	6	0	0.0	0.0	Õ	Õ	1	0	Õ
Touchdowns	1-1	1-0	H. Clinton-Dix	4	4	õ	0.0	0.0	õ	õ	1	õ	õ
Field Goals Made-Att	3-3	2 1-1	M. Burnett	4	3	1	0.0	0.0	õ	õ	1	õ	õ
Time of Possession	20:47	39:13	Additional St		0	с. N	0.0	0.0	R •̃ K	Fackre	1 ااد	0	0
11116 01 1 0336321011	20.47	59.15	Additional of		outh	3. IN.	i ony	1.0, 1	IX.	I GORI			

The Last Time

OVERTIME GAME			300 YARDS PASSING	
Seattle 6, at Arizor	ia 6	10/23/16	BY SEAHAWKS: 350, R. Wilson vs. Arizona	12/24/16
OVERTIME WIN			BY OPPONENTS: 311, A. Rodgers at Green Bay	9/10/17
BY SEAHAWKS:	Seattle 26, vs. Denver 20	9/21/14	200 YARDS RECEIVING	
BY OPPONENTS:	at Cincinnati 27, Seattle 24	10/11/15	BY SEAHAWKS: 261, S. Largent at Detroit	10/18/87
OVERTIME TIE:	Seattle 6, at Arizona 6	10/23/16	BY OPPONENTS: 201, M. Wheaton vs. Pittsburgh	11/29/15
500 TOTAL YARDS			100 YARDS RECEIVING	
BY SEAHAWKS:	534, vs. Carolina	12/4/16	BY SEAHAWKS: 171, D. Baldwin vs. Arizona	12/24/16
BY OPPONENTS:	538, vs. Pittsburgh	11/29/15	BY OPPONENTS: 132, J. Nelson vs. Arizona	12/24/16
400 TOTAL YARDS			10 RECEPTIONS	
BY SEAHAWKS:	534, vs. Carolina	12/4/16	BY SEAHAWKS: 13-171, D. Baldwin vs. Arizona	12/24/16
BY OPPONENTS:	425, vs. Buffalo	11/7/16	BY OPPONENTS: 10-162, R. Woods vs. Buffalo	11/7/16
300 YARDS RUSHING		4410144	100 YD RUSHER, 300 YD PASSER, 100 YD RECEIVER	12/24/44
BY SEAHAWKS:	350, vs. New York Giants	11/9/14	BY SEAHAWKS: at Arizona	12/21/14
BY OPPONENTS:	356, vs. LA Raiders	11/30/87	339 (pass) R. Wilson, 113 (rush) M. Lynch,	
200 YARDS RUSHING		12/1/10	113 (rec) D. Baldwin, 139 (rec) L. Willson	0/20/42
BY SEAHAWKS:	240, vs. Carolina	12/4/16	BY OPPONENTS: at Houston	9/29/13
BY OPPONENTS:	205, vs. Tampa Bay	11/3/13	355 (pass) M. Schaub, 27-102 (rush) A. Foster,	
400 NET YARDS PASS		12/20/02	9-110 (rec) A. Johnson	
BY SEAHAWKS:	428, at San Diego	12/29/02 11/29/15	100 YD RUSHER, 100 YD RECEIVER BY SEAHAWKS: vs. San Francisco	0/25/16
BY OPPONENTS: 300 NET YARDS PASS	480, vs. Pittsburgh	11/29/15	BY SEAHAWKS: vs. San Francisco 20-106 (rush) Michael, 8-164 (rec) Baldwin, 6-100 (rec)	9/25/16
BY SEAHAWKS:	313, vs. Arizona	12/24/16	BY OPPONENTS: at Houston	9/29/13
BY OPPONENTS:	304, at New England	12/24/16	27-102 (rush) A. Foster, 9-110 (rec) A. Johnson	9/29/15
50 OR MORE POINTS		11/15/10	TWO 100 YD RECEIVERS, 300 YD PASSER	
BY SEAHAWKS:	50, at Buffalo (in Toronto)	12/16/12	BY SEAHAWKS: at Arizona	12/21/14
BY OPPONENTS:	51, at Dallas	11/27/80	3-139 (rec) Willson, 7-113 (rec) Baldwin, 339 (pass) Wi	
40 OR MORE POINTS	-	11/2//00	BY OPPONENTS: vs. Arizona	11/15/15
BY SEAHAWKS:	40, vs. Carolina	12/4/16	130 (rec) Fitzgerald, 113 (rec) Floyd, 363 (pass) Palmer	
BY OPPONENTS:	40, at San Francisco	12/12/10	100 YD RUSHER, 300 YD PASSER, TWO 100 YD RECEIVERS	
30 OR MORE POINTS	-	12, 12, 10	BY SEAHAWKS: at Arizona	12/21/14
BY SEAHAWKS:	31, vs. Arizona	12/24/16	113 (rush) M. Lynch, 339 (pass) R. Wilson	12/21/14
BY OPPONENTS:	34, vs. Arizona	12/24/16	139 (rec) L. Willson, 113 (rec) D. Baldwin	
SHUTOUT		,,	BY OPPONENTS: at Kansas City	10/29/06
BY SEAHAWKS:	26-0, vs. Chicago	9/27/15	312 (pass) D. Huard, 39-155 (rush) L. Johnson,	,,
		9/18/11	6-132 (rec) E. Kennison, 6-116 (rec) T. Gonzalez	
BY OPPONENTS:	24-0, at Pittsburgh	5/10/11		
BY OPPONENTS: TWO 100-YARD RUSH	24-0, at Pittsburgh IERS IN SAME GAME	9/10/11		
BY OPPONENTS: TWO 100-YARD RUSH BY SEAHAWKS:			FOUR TOUCHDOWNS RUSHING	11/9/14
TWO 100-YARD RUSH BY SEAHAWKS:	IERS IN SAME GAME vs. New York Giants	11/9/14	FOUR TOUCHDOWNS RUSHING BY SEAHAWKS: M. Lynch vs. New York Giants	11/9/14 11/4/07
TWO 100-YARD RUSH	IERS IN SAME GAME vs. New York Giants		FOUR TOUCHDOWNS RUSHING BY SEAHAWKS: M. Lynch vs. New York Giants	11/9/14 11/4/07
TWO 100-YARD RUSH BY SEAHAWKS: M. Lynch 21-140, I	IERS IN SAME GAME vs. New York Giants R. Wilson 14-107 at Philadelphia	11/9/14	FOUR TOUCHDOWNS RUSHINGBY SEAHAWKS:M. Lynch vs. New York GiantsBY OPPONENTS:J. Lewis at Cleveland	
TWO 100-YARD RUSH BY SEAHAWKS: M. Lynch 21-140, I BY OPPONENTS:	IERS IN SAME GAME vs. New York Giants R. Wilson 14-107 at Philadelphia Mike Hogan 104	11/9/14	FOUR TOUCHDOWNS RUSHINGBY SEAHAWKS:M. Lynch vs. New York GiantsBY OPPONENTS:J. Lewis at ClevelandTHREE TOUCHDOWNS RUSHING	11/4/07
TWO 100-YARD RUSH BY SEAHAWKS: M. Lynch 21-140, I BY OPPONENTS: Tom Sullivan 121,	IERS IN SAME GAME vs. New York Giants R. Wilson 14-107 at Philadelphia Mike Hogan 104	11/9/14	FOUR TOUCHDOWNS RUSHINGBY SEAHAWKS:M. Lynch vs. New York GiantsBY OPPONENTS:J. Lewis at ClevelandTHREE TOUCHDOWNS RUSHINGBY SEAHAWKS:M. Lynch (4) vs. New York Giants	11/4/07 11/9/14
TWO 100-YARD RUSH BY SEAHAWKS: M. Lynch 21-140, I BY OPPONENTS: Tom Sullivan 121, TWO 100-YARD RECE	IERS IN SAME GAME vs. New York Giants R. Wilson 14-107 at Philadelphia Mike Hogan 104 IVERS IN SAME GAME vs. San Francisco	11/9/14 12/12/76	FOUR TOUCHDOWNS RUSHINGBY SEAHAWKS:M. Lynch vs. New York GiantsBY OPPONENTS:J. Lewis at ClevelandTHREE TOUCHDOWNS RUSHINGBY SEAHAWKS:M. Lynch (4) vs. New York GiantsBY OPPONENTS:D. Johnson vs. Arizona	11/4/07 11/9/14
TWO 100-YARD RUSH BY SEAHAWKS: M. Lynch 21-140, I BY OPPONENTS: Tom Sullivan 121, TWO 100-YARD RECE BY SEAHAWKS:	IERS IN SAME GAME vs. New York Giants R. Wilson 14-107 at Philadelphia Mike Hogan 104 IVERS IN SAME GAME vs. San Francisco	11/9/14 12/12/76	FOUR TOUCHDOWNS RUSHINGBY SEAHAWKS:M. Lynch vs. New York GiantsBY OPPONENTS:J. Lewis at ClevelandTHREE TOUCHDOWNS RUSHINGBY SEAHAWKS:M. Lynch (4) vs. New York GiantsBY OPPONENTS:D. Johnson vs. ArizonaTWO TOUCHDOWNS RUSHING	11/4/07 11/9/14 12/24/16
TWO 100-YARD RUSH BY SEAHAWKS: M. Lynch 21-140, I BY OPPONENTS: Tom Sullivan 121, TWO 100-YARD RECE BY SEAHAWKS: D. Baldwin 8-164,	IERS IN SAME GAME vs. New York Giants R. Wilson 14-107 at Philadelphia Mike Hogan 104 IVERS IN SAME GAME vs. San Francisco J. Graham 6-100 vs. Arizona	11/9/14 12/12/76 9/25/16	FOUR TOUCHDOWNS RUSHINGBY SEAHAWKS:M. Lynch vs. New York GiantsBY OPPONENTS:J. Lewis at ClevelandTHREE TOUCHDOWNS RUSHINGBY SEAHAWKS:M. Lynch (4) vs. New York GiantsBY OPPONENTS:D. Johnson vs. ArizonaTWO TOUCHDOWNS RUSHINGBY SEAHAWKS:T. Rawls vs. Carolina	11/4/07 11/9/14 12/24/16 12/4/16
TWO 100-YARD RUSH BY SEAHAWKS: M. Lynch 21-140, I BY OPPONENTS: Tom Sullivan 121, TWO 100-YARD RECE BY SEAHAWKS: D. Baldwin 8-164, BY OPPONENTS:	IERS IN SAME GAME vs. New York Giants R. Wilson 14-107 at Philadelphia Mike Hogan 104 IVERS IN SAME GAME vs. San Francisco J. Graham 6-100 vs. Arizona	11/9/14 12/12/76 9/25/16	FOUR TOUCHDOWNS RUSHINGBY SEAHAWKS:M. Lynch vs. New York GiantsBY OPPONENTS:J. Lewis at ClevelandTHREE TOUCHDOWNS RUSHINGBY SEAHAWKS:M. Lynch (4) vs. New York GiantsBY OPPONENTS:D. Johnson vs. ArizonaTWO TOUCHDOWNS RUSHINGBY SEAHAWKS:T. Rawls vs. CarolinaBY SEAHAWKS:S. Draughn at San Francisco	11/4/07 11/9/14 12/24/16 12/4/16
TWO 100-YARD RUSH BY SEAHAWKS: M. Lynch 21-140, I BY OPPONENTS: Tom Sullivan 121, TWO 100-YARD RECE BY SEAHAWKS: D. Baldwin 8-164, BY OPPONENTS: L. Fitzgerald 10-13	IERS IN SAME GAME vs. New York Giants R. Wilson 14-107 at Philadelphia Mike Hogan 104 IVERS IN SAME GAME vs. San Francisco J. Graham 6-100 vs. Arizona	11/9/14 12/12/76 9/25/16 11/15/15 11/22/15	FOUR TOUCHDOWNS RUSHINGBY SEAHAWKS:M. Lynch vs. New York GiantsBY OPPONENTS:J. Lewis at ClevelandTHREE TOUCHDOWNS RUSHINGBY SEAHAWKS:M. Lynch (4) vs. New York GiantsBY OPPONENTS:D. Johnson vs. ArizonaTWO TOUCHDOWNS RUSHINGBY SEAHAWKS:T. Rawls vs. CarolinaBY OPPONENTS:S. Draughn at San FranciscoFIVE TOUCHDOWN PASSESBY SEAHAWKS:R. Wilson at BaltimoreBY OPPONENTS:J. Freeman at Tampa Bay	11/4/07 11/9/14 12/24/16 12/4/16 1/1/17
TWO 100-YARD RUSH BY SEAHAWKS: M. Lynch 21-140, I BY OPPONENTS: Tom Sullivan 121, TWO 100-YARD RECE BY SEAHAWKS: D. Baldwin 8-164, BY OPPONENTS: L. Fitzgerald 10-13 200 YARDS RUSHING	IERS IN SAME GAME vs. New York Giants R. Wilson 14-107 at Philadelphia Mike Hogan 104 IVERS IN SAME GAME vs. San Francisco J. Graham 6-100 vs. Arizona 0, M. Floyd 7-113	11/9/14 12/12/76 9/25/16 11/15/15	FOUR TOUCHDOWNS RUSHINGBY SEAHAWKS:M. Lynch vs. New York GiantsBY OPPONENTS:J. Lewis at ClevelandTHREE TOUCHDOWNS RUSHINGBY SEAHAWKS:M. Lynch (4) vs. New York GiantsBY OPPONENTS:D. Johnson vs. ArizonaTWO TOUCHDOWNS RUSHINGBY SEAHAWKS:T. Rawls vs. CarolinaBY OPPONENTS:S. Draughn at San FranciscoFIVE TOUCHDOWN PASSESBY SEAHAWKS:R. Wilson at BaltimoreBY OPPONENTS:J. Freeman at Tampa BayFOUR TOUCHDOWN PASSES	11/4/07 11/9/14 12/24/16 12/4/16 1/1/17 12/13/15
TWO 100-YARD RUSH BY SEAHAWKS: M. Lynch 21-140, I BY OPPONENTS: Tom Sullivan 121, TWO 100-YARD RECE BY SEAHAWKS: D. Baldwin 8-164, BY OPPONENTS: L. Fitzgerald 10-13 200 YARDS RUSHING BY SEAHAWKS: BY OPPONENTS: 100 YARDS RUSHING	IERS IN SAME GAME vs. New York Giants R. Wilson 14-107 at Philadelphia Mike Hogan 104 IVERS IN SAME GAME vs. San Francisco J. Graham 6-100 vs. Arizona 0, M. Floyd 7-113 209, T. Rawls vs. San Francisco 207, F. Gore at San Francisco	11/9/14 12/12/76 9/25/16 11/15/15 11/22/15 9/20/09	FOUR TOUCHDOWNS RUSHINGBY SEAHAWKS:M. Lynch vs. New York GiantsBY OPPONENTS:J. Lewis at ClevelandTHREE TOUCHDOWNS RUSHINGBY SEAHAWKS:M. Lynch (4) vs. New York GiantsBY OPPONENTS:D. Johnson vs. ArizonaTWO TOUCHDOWNS RUSHINGBY SEAHAWKS:T. Rawls vs. CarolinaBY OPPONENTS:S. Draughn at San FranciscoFIVE TOUCHDOWN PASSESBY SEAHAWKS:R. Wilson at BaltimoreBY OPPONENTS:J. Freeman at Tampa BayFOUR TOUCHDOWN PASSESBY SEAHAWKS:R. Wilson vs. Arizona	11/4/07 11/9/14 12/24/16 12/4/16 1/1/17 12/13/15 12/26/10 12/24/16
TWO 100-YARD RUSH BY SEAHAWKS: M. Lynch 21-140, I BY OPPONENTS: Tom Sullivan 121, TWO 100-YARD RECEI BY SEAHAWKS: D. Baldwin 8-164, BY OPPONENTS: L. Fitzgerald 10-13 200 YARDS RUSHING BY SEAHAWKS: BY OPPONENTS: 100 YARDS RUSHING BY SEAHAWKS:	IERS IN SAME GAME vs. New York Giants R. Wilson 14-107 at Philadelphia Mike Hogan 104 IVERS IN SAME GAME vs. San Francisco J. Graham 6-100 vs. Arizona 0, M. Floyd 7-113 209, T. Rawls vs. San Francisco 207, F. Gore at San Francisco 106, T. Rawls vs. Carolina	11/9/14 12/12/76 9/25/16 11/15/15 11/22/15 9/20/09 12/4/16	FOUR TOUCHDOWNS RUSHINGBY SEAHAWKS:M. Lynch vs. New York GiantsBY OPPONENTS:J. Lewis at ClevelandTHREE TOUCHDOWNS RUSHINGBY SEAHAWKS:M. Lynch (4) vs. New York GiantsBY OPPONENTS:D. Johnson vs. ArizonaTWO TOUCHDOWNS RUSHINGBY SEAHAWKS:T. Rawls vs. CarolinaBY OPPONENTS:S. Draughn at San FranciscoFIVE TOUCHDOWN PASSESS. Wilson at BaltimoreBY SEAHAWKS:R. Wilson at Tampa BayFOUR TOUCHDOWN PASSESBY SEAHAWKS:R. Wilson vs. ArizonaBY SEAHAWKS:R. Wilson vs. ArizonaBY SEAHAWKS:R. Wilson vs. ArizonaBY OPPONENTS:J. Freeman (5) at Tampa Bay	11/4/07 11/9/14 12/24/16 12/4/16 1/1/17 12/13/15 12/26/10
TWO 100-YARD RUSH BY SEAHAWKS: M. Lynch 21-140, I BY OPPONENTS: Tom Sullivan 121, TWO 100-YARD RECEI BY SEAHAWKS: D. Baldwin 8-164, BY OPPONENTS: L. Fitzgerald 10-13 200 YARDS RUSHING BY SEAHAWKS: BY OPPONENTS: 100 YARDS RUSHING BY SEAHAWKS: BY OPPONENTS:	IERS IN SAME GAME vs. New York Giants R. Wilson 14-107 at Philadelphia Mike Hogan 104 IVERS IN SAME GAME vs. San Francisco J. Graham 6-100 vs. Arizona 0, M. Floyd 7-113 209, T. Rawls vs. San Francisco 207, F. Gore at San Francisco	11/9/14 12/12/76 9/25/16 11/15/15 11/22/15 9/20/09	FOUR TOUCHDOWNS RUSHINGBY SEAHAWKS:M. Lynch vs. New York GiantsBY OPPONENTS:J. Lewis at ClevelandTHREE TOUCHDOWNS RUSHINGBY SEAHAWKS:M. Lynch (4) vs. New York GiantsBY OPPONENTS:D. Johnson vs. ArizonaTWO TOUCHDOWNS RUSHINGBY SEAHAWKS:T. Rawls vs. CarolinaBY OPPONENTS:S. Draughn at San FranciscoFIVE TOUCHDOWN PASSESBY SEAHAWKS:BY SEAHAWKS:R. Wilson at BaltimoreBY OPPONENTS:J. Freeman at Tampa BayFOUR TOUCHDOWN PASSESBY SEAHAWKS:R. Wilson vs. ArizonaBY OPPONENTS:J. Freeman (5) at Tampa BayTHREE TOUCHDOWN PASSES	11/4/07 11/9/14 12/24/16 1/1/17 12/13/15 12/26/10 12/24/16 12/26/10
TWO 100-YARD RUSH BY SEAHAWKS: M. Lynch 21-140, I BY OPPONENTS: Tom Sullivan 121, TWO 100-YARD RECE BY SEAHAWKS: D. Baldwin 8-164, BY OPPONENTS: L. Fitzgerald 10-13 200 YARDS RUSHING BY SEAHAWKS: BY OPPONENTS: 100 YARDS RUSHING BY SEAHAWKS: BY OPPONENTS: 30+ CARRIES	IERS IN SAME GAME vs. New York Giants R. Wilson 14-107 at Philadelphia Mike Hogan 104 IVERS IN SAME GAME vs. San Francisco J. Graham 6-100 vs. Arizona 0, M. Floyd 7-113 209, T. Rawls vs. San Francisco 207, F. Gore at San Francisco 106, T. Rawls vs. Carolina 102, T. Hightower at N.O.	11/9/14 12/12/76 9/25/16 11/15/15 11/22/15 9/20/09 12/4/16 10/30/16	FOUR TOUCHDOWNS RUSHINGBY SEAHAWKS:M. Lynch vs. New York GiantsBY OPPONENTS:J. Lewis at ClevelandTHREE TOUCHDOWNS RUSHINGBY SEAHAWKS:M. Lynch (4) vs. New York GiantsBY OPPONENTS:D. Johnson vs. ArizonaTWO TOUCHDOWNS RUSHINGBY SEAHAWKS:T. Rawls vs. CarolinaBY OPPONENTS:S. Draughn at San FranciscoFIVE TOUCHDOWN PASSESBY SEAHAWKS:R. Wilson at BaltimoreBY OPPONENTS:J. Freeman at Tampa BayFOUR TOUCHDOWN PASSESBY SEAHAWKS:R. Wilson vs. ArizonaBY OPPONENTS:J. Freeman (5) at Tampa BayTHREE TOUCHDOWN PASSESBY SEAHAWKS:R. Wilson (4) vs. ArizonaBY SEAHAWKS:R. Wilson (4) vs. Arizona	11/4/07 11/9/14 12/24/16 12/4/16 1/1/17 12/13/15 12/26/10 12/24/16 12/24/16 12/24/16
TWO 100-YARD RUSH BY SEAHAWKS: M. Lynch 21-140, I BY OPPONENTS: Tom Sullivan 121, TWO 100-YARD RECE BY SEAHAWKS: D. Baldwin 8-164, BY OPPONENTS: L. Fitzgerald 10-13 200 YARDS RUSHING BY SEAHAWKS: BY OPPONENTS: 100 YARDS RUSHING BY SEAHAWKS: BY OPPONENTS: 30+ CARRIES BY SEAHAWKS:	IERS IN SAME GAME vs. New York Giants R. Wilson 14-107 at Philadelphia Mike Hogan 104 IVERS IN SAME GAME vs. San Francisco J. Graham 6-100 vs. Arizona 0, M. Floyd 7-113 209, T. Rawls vs. San Francisco 207, F. Gore at San Francisco 106, T. Rawls vs. Carolina 102, T. Hightower at N.O. 30, T. Rawls vs. San Francisco	11/9/14 12/12/76 9/25/16 11/15/15 11/22/15 9/20/09 12/4/16 10/30/16 11/22/15	FOUR TOUCHDOWNS RUSHINGBY SEAHAWKS:M. Lynch vs. New York GiantsBY OPPONENTS:J. Lewis at ClevelandTHREE TOUCHDOWNS RUSHINGBY SEAHAWKS:M. Lynch (4) vs. New York GiantsBY OPPONENTS:D. Johnson vs. ArizonaTWO TOUCHDOWNS RUSHINGBY SEAHAWKS:T. Rawls vs. CarolinaBY OPPONENTS:S. Draughn at San FranciscoFIVE TOUCHDOWN PASSESBY SEAHAWKS:BY SEAHAWKS:R. Wilson at BaltimoreBY OPPONENTS:J. Freeman at Tampa BayFOUR TOUCHDOWN PASSESBY SEAHAWKS:R. Wilson vs. ArizonaBY OPPONENTS:J. Freeman (5) at Tampa BayTHREE TOUCHDOWN PASSESBY SEAHAWKS:R. Wilson (4) vs. ArizonaBY OPPONENTS:A. Rodgers at Green Bay	11/4/07 11/9/14 12/24/16 1/1/17 12/13/15 12/26/10 12/24/16 12/26/10
TWO 100-YARD RUSH BY SEAHAWKS: M. Lynch 21-140, I BY OPPONENTS: Tom Sullivan 121, TWO 100-YARD RECE BY SEAHAWKS: D. Baldwin 8-164, BY OPPONENTS: L. Fitzgerald 10-13 200 YARDS RUSHING BY SEAHAWKS: BY OPPONENTS: 100 YARDS RUSHING BY SEAHAWKS: BY OPPONENTS: 30+ CARRIES BY SEAHAWKS: BY OPPONENTS:	IERS IN SAME GAME vs. New York Giants R. Wilson 14-107 at Philadelphia Mike Hogan 104 IVERS IN SAME GAME vs. San Francisco J. Graham 6-100 vs. Arizona 0, M. Floyd 7-113 209, T. Rawls vs. San Francisco 207, F. Gore at San Francisco 106, T. Rawls vs. Carolina 102, T. Hightower at N.O.	11/9/14 12/12/76 9/25/16 11/15/15 11/22/15 9/20/09 12/4/16 10/30/16	FOUR TOUCHDOWNS RUSHINGBY SEAHAWKS:M. Lynch vs. New York GiantsBY OPPONENTS:J. Lewis at ClevelandTHREE TOUCHDOWNS RUSHINGBY SEAHAWKS:M. Lynch (4) vs. New York GiantsBY OPPONENTS:D. Johnson vs. ArizonaTWO TOUCHDOWNS RUSHINGBY SEAHAWKS:T. Rawls vs. CarolinaBY OPPONENTS:S. Draughn at San FranciscoFIVE TOUCHDOWN PASSESBY SEAHAWKS:BY SEAHAWKS:R. Wilson at BaltimoreBY OPPONENTS:J. Freeman at Tampa BayFOUR TOUCHDOWN PASSESBY SEAHAWKS:R. Wilson vs. ArizonaBY OPPONENTS:J. Freeman (5) at Tampa BayFHREE TOUCHDOWN PASSESBY SEAHAWKS:R. Wilson (4) vs. ArizonaBY OPPONENTS:A. Rodgers at Green BayFOUR TOUCHDOWN RECEPTIONS	11/4/07 11/9/14 12/24/16 1/1/17 12/13/15 12/26/10 12/24/16 12/24/16 12/24/16 12/11/16
TWO 100-YARD RUSH BY SEAHAWKS: M. Lynch 21-140, I BY OPPONENTS: Tom Sullivan 121, TWO 100-YARD RECEI BY SEAHAWKS: D. Baldwin 8-164, BY OPPONENTS: L. Fitzgerald 10-13 200 YARDS RUSHING BY SEAHAWKS: BY OPPONENTS: 100 YARDS RUSHING BY SEAHAWKS: BY OPPONENTS: 30+ CARRIES BY SEAHAWKS: BY OPPONENTS: 400 YARDS PASSING	IERS IN SAME GAME vs. New York Giants R. Wilson 14-107 at Philadelphia Mike Hogan 104 IVERS IN SAME GAME vs. San Francisco J. Graham 6-100 vs. Arizona 0, M. Floyd 7-113 209, T. Rawls vs. San Francisco 207, F. Gore at San Francisco 106, T. Rawls vs. Carolina 102, T. Hightower at N.O. 30, T. Rawls vs. San Francisco 33, D. Johnson at Arizona	11/9/14 12/12/76 9/25/16 11/15/15 11/22/15 9/20/09 12/4/16 10/30/16 11/22/15 10/23/16	FOUR TOUCHDOWNS RUSHINGBY SEAHAWKS:M. Lynch vs. New York GiantsBY OPPONENTS:J. Lewis at ClevelandTHREE TOUCHDOWNS RUSHINGBY SEAHAWKS:M. Lynch (4) vs. New York GiantsBY OPPONENTS:D. Johnson vs. ArizonaTWO TOUCHDOWNS RUSHINGBY SEAHAWKS:T. Rawls vs. CarolinaBY OPPONENTS:S. Draughn at San FranciscoFIVE TOUCHDOWN PASSESBY SEAHAWKS:R. Wilson at BaltimoreBY OPPONENTS:J. Freeman at Tampa BayFOUR TOUCHDOWN PASSESBY SEAHAWKS:R. Wilson vs. ArizonaBY OPPONENTS:J. Freeman (5) at Tampa BayFOUR TOUCHDOWN PASSESBY SEAHAWKS:R. Wilson (4) vs. ArizonaBY OPPONENTS:A. Rodgers at Green BayFOUR TOUCHDOWN RECEPTIONSBY SEAHAWKS:BY SEAHAWKS:R. Wilson (4) vs. ArizonaBY OPPONENTS:A. Rodgers at Green BayFOUR TOUCHDOWN RECEPTIONSBY SEAHAWKS:BY SEAHAWKS:Daryl Turner at San Diego	11/4/07 11/9/14 12/24/16 1/1/17 12/13/15 12/26/10 12/24/16 12/24/16 12/24/16 12/11/16 9/15/85
TWO 100-YARD RUSH BY SEAHAWKS: M. Lynch 21-140, I BY OPPONENTS: Tom Sullivan 121, TWO 100-YARD RECE BY SEAHAWKS: D. Baldwin 8-164, BY OPPONENTS: L. Fitzgerald 10-13 200 YARDS RUSHING BY SEAHAWKS: BY OPPONENTS: 100 YARDS RUSHING BY SEAHAWKS: BY OPPONENTS: 30+ CARRIES BY SEAHAWKS: BY OPPONENTS:	IERS IN SAME GAME vs. New York Giants R. Wilson 14-107 at Philadelphia Mike Hogan 104 IVERS IN SAME GAME vs. San Francisco J. Graham 6-100 vs. Arizona 0, M. Floyd 7-113 209, T. Rawls vs. San Francisco 207, F. Gore at San Francisco 106, T. Rawls vs. Carolina 102, T. Hightower at N.O. 30, T. Rawls vs. San Francisco	11/9/14 12/12/76 9/25/16 11/15/15 11/22/15 9/20/09 12/4/16 10/30/16 11/22/15	FOUR TOUCHDOWNS RUSHINGBY SEAHAWKS:M. Lynch vs. New York GiantsBY OPPONENTS:J. Lewis at ClevelandTHREE TOUCHDOWNS RUSHINGBY SEAHAWKS:M. Lynch (4) vs. New York GiantsBY OPPONENTS:D. Johnson vs. ArizonaTWO TOUCHDOWNS RUSHINGBY SEAHAWKS:T. Rawls vs. CarolinaBY OPPONENTS:S. Draughn at San FranciscoFIVE TOUCHDOWN PASSESBY SEAHAWKS:BY SEAHAWKS:R. Wilson at BaltimoreBY OPPONENTS:J. Freeman at Tampa BayFOUR TOUCHDOWN PASSESBY SEAHAWKS:R. Wilson vs. ArizonaBY OPPONENTS:J. Freeman (5) at Tampa BayFHREE TOUCHDOWN PASSESBY SEAHAWKS:R. Wilson (4) vs. ArizonaBY OPPONENTS:A. Rodgers at Green BayFOUR TOUCHDOWN RECEPTIONS	11/4/07 11/9/14 12/24/16 1/1/17 12/13/15 12/26/10 12/24/16 12/24/16 12/24/16 12/11/16

The Last Time Continued...

THREE TOUCHDOWN	RECEPTIONS		FOUR INTERCEPTION	S	
BY SEAHAWKS:	D. Baldwin at New England	11/13/16	BY SEAHAWKS:	None	
BY OPPONENTS:	A. Gates at San Diego	9/14/14	BY OPPONENTS:	Deron Cherry vs. Kansas City	9/29/85
TWO TOUCHDOWN R			THREE INTERCEPTION		
BY SEAHAWKS:	D. Baldwin (3) at New England	11/13/16	BY SEAHAWKS:	M. Trufant vs. Arizona	12/9/07
BY OPPONENTS:	J. Nelson at Green Bay	12/11/16	BY OPPONENTS:	Deron Cherry (4) vs. Kansas City	9/29/85
BY SEAHAWKS:	RUSHING AND RECEIVING YDS C. Prosise at New England	11/13/16	TWO INTERCEPTIONS BY SEAHAWKS:	R. Sherman at N.Y. Jets	10/2/16
DI SEARAVVINS.	66 (rushing), 87 (receiving)	11/15/10	BY OPPONENTS:	D. Randall at Green Bay	12/11/16
BY OPPONENTS:	S. Draughn at San Francisco	1/1/17	FOUR SACKS	D. Randan at Green bay	12/11/10
DI OII OILLIIS.	41 (rushing), 68 (receiving)	1, 1, 1,	BY SEAHAWKS:	C. Clemons vs. Green Bay	9/24/12
FIVE FIELD GOALS			BY OPPONENTS:	L. O'Neal vs. San Diego	10/22/95
BY SEAHAWKS:	S. Hauschka vs. Baltimore	11/13/11	THREE SACKS	E. O Neur VS. Sun Diego	10/22/33
BY OPPONENTS:	J. Carney vs. San Diego	9/21/97	BY SEAHAWKS:	M. Bennett (3.5) at San Francisco	10/22/15
FOUR FIELD GOALS	J. Carriey VS. San Diego	5/21/5/	BY OPPONENTS:	W. Hayes vs. St. Louis	12/27/15
BY SEAHAWKS:	S. Hauschka at San Francisco	1/1/17	10+ PUNTS	W. Hayes VS. St. Louis	12/27/15
BY OPPONENTS:	W. Lutz at New Orleans	10/30/16	BY SEAHAWKS:	10, J. Ryan at Chicago	10/17/10
THREE FIELD GOALS	W. Lutz at New Offeans	10/30/10	BY OPPONENTS:	10, P. O'Donnell vs. Chicago	9/27/15
BY SEAHAWKS:	B. Walsh at Green Bay	9/10/17	PUNT BLOCKED	10, F. O Donnen VS. Chicago	5/2//15
BY OPPONENTS:	W. Lutz at New Orleans (4)	10/30/16	BY SEAHAWKS:	T. McEvoy at Arizona	10/23/16
TWO 50-YARD FIELD (10/50/10	BY OPPONENTS:	J. Hughes vs. Buffalo	10/23/16
		1/2/10		5	11///10
BY SEAHAWKS:	S. Hauschka at Arizona (52 & 52)	1/3/16	FIELD GOAL BLOCKED		10/22/16
BY OPPONENTS:	G. Zuerlein at StL (58 & 60)	9/30/12	BY SEAHAWKS:	B. Wagner at Arizona	10/23/16
SAFETY	Usedia see in and see at TD	44/27/46	BY OPPONENTS:	R. Gunter vs. Arizona	12/24/16
BY SEAHAWKS:	Holding pen. in end zone, at TB	11/27/16	PAT BLOCKED	D. Durantan Marshinster	44/27/44
BY OPPONENTS:	Punt snap out of end zone, at SF	1/1/17	BY SEAHAWKS:	R. Bryant vs. Washington	11/27/11
KICKOFF RETURN TOL		0/07/45	BY OPPONENTS:	C. Jones at San Francisco	1/1/17
BY SEAHAWKS:	T. Lockett vs. Chicago, 105 yds.	9/27/15	PAT MISSED		
BY OPPONENTS:	C. Patterson at Minn, 101 yds.	12/6/15	BY SEAHAWKS:	S. Hauschka at San Francisco	1/1/17
PUNT RETURN TOUCH		0/10/10	BY OPPONENTS:	C. Catanzaro at Arizona	1/3/16
BY SEAHAWKS:	T. Lockett at St. Louis, 57 yds.	9/13/15	FAKE PAT KICK		
BY OPPONENTS:	T. Austin at St. Louis, 75 yds.	9/13/15	BY SEAHAWKS:	Feagles vs. Oakland, no good	12/16/00
INTERCEPTION RETUR			BY OPPONENTS:	None	
BY SEAHAWKS:	B. Irvin vs. St. Louis, 49 yards	12/28/14	FAKE PUNT		
BY OPPONENTS:	C. Munnerlyn at Car, 33 yards	10/7/12	BY SEAHAWKS:	vs. Los Angeles, successful	12/15/16
FUMBLE RETURN TOU			BY OPPONENTS:	vs. Los Angeles, unsuccessful	12/15/16
BY SEAHAWKS:	E. Thomas at New Orleans, 34 yds	10/30/16	FAKE FIELD GOAL		
BY OPPONENTS:	A. Ayers vs. St. Louis, 45 yards	12/27/15	BY SEAHAWKS:	at Washington, successful	10/6/14
BLOCKED PUNT RETU			BY OPPONENTS:	vs. Pittsburgh, unsuccessful	11/29/15
BY SEAHAWKS:	M. Morgan vs. Dallas, 25 yards	10/12/14	ONSIDE KICK		
BY OPPONENTS:	B. Butler vs. Oakland, 0 yds.	11/2/14	BY SEAHAWKS:	at Green Bay, unsuccessful	12/11/16
	RETURN TOUCHDOWN		BY OPPONENTS:	vs. Philadelphia, unsuccessful	11/20/16
BY SEAHAWKS:	R. Sherman vs. SF, 90 yards	12/23/12	TWO POINT CONVER		
BY OPPONENTS:	D. Howell at IND, 61 yds.	10/6/13	BY SEAHAWKS:	vs. Arizona, successful	12/24/16
			BY OPPONENTS:	vs. Philadelphia, successful	11/20/16

Seahawks Game-by-Game

	9/10 9/17 at GB SF	9/24 10/1 at Ten Ind	10/22 10/29 11/5 at NYG Hou Was	11/9 11/20 at Ari Atl	11/26 at SF	12/3 Phi	12/10 at Jac	12/17 LAR	12/24 at Dal	
Points	9									
1 Qtr	0									
2 Qtr	3									
3 Qtr	3									
4 Qtr	3									
ОТ	-									
First Down	12									
Rush	3									
Pass	8									
Penalty	1									
3rd Down Eff	3/12									
Percent	25%									
4th Down Eff	0/0									
Percent	-									
Total Net Yds	225									
Plays	48									
Avg	4.7									
Net Yds Rush	90									
Plays	18									
Avg	5.0									
Net Yds Pass	135									
Sack/loss	3/23									
Gross Yds	158									
Att/Comp	27/14									
Int	0									
Avg	4.5									
Punts/Avg	6/45.8									
Blocked	0									
Punt Ret/Yds	1/7									
Kickoff Ret/Yds										
Int Ret/Yds	1/24									
Penalties/Yds	8/50									
Fumbles/Lost	1/1									
Touchdowns	0									
Rush	0									
Pass	0									
Returns	0									
Defense	0									
Safeties	0									
1 Pt PAT/Att	0/0									
2 Pt PAT/Att	0/0									
FG/Att	3/3									
Time of Poss	20:47									
Take/Give Ratio										
Avg Drive Start	Seaza									

Opponent Game-by-Game

	9/10 9/17 at GB SF	9/24 at Ten		10/22 10/29 at NYG Hou	11/5 Was	11/9 at Ari	11/26 at SF	12/3 Phi	12/10 at Jac	12/24 at Dal	
Points	17										
1 Qtr	0										
2 Qtr	0										
3 Qtr	14										
4 Qtr	3										
ОТ	-										
First Down	26										
Rush	8										
Pass	16										
Penalty	2										
3rd Down Eff	9/16										
Percent	56%										
4th Down Eff	0/0										
Percent	0%										
Total Net Yds	370										
Plays	74										
Avg	5.0										
Net Yds Rush	84										
Plays	28										
Avg	3.0										
Net Yds Pass	286										
Sack/loss	4/25										
Gross Yds	311										
Att/Comp	42/28										
Int	1										
Avg	6.2										
Punts/Avg	5/43.8										
Blocked	0										
Punt Ret/Yds	2/0										
Kickoff Ret/Yds	0/0										
Int Ret/Yds	0/0										
Penalties/Yds	8/70										
Fumbles/Lost	1/0										
Touchdowns	2										
Rush	1										
Pass	1										
Returns	0										
Defense	0										
Safeties	0										
1 Pt PAT/Att	2/2										
2 Pt PAT/Att	0/0										
FG/Att	1/1										
Time of Poss	39:13										
Take/Give Ratio											
Avg Drive Start	GB26										

Drive Chart

Seahawks Drives Ended By...

		1			Jean		DIIVCJ	Enaea	<i>by</i>	1	1	1	1	1
Date	Teams	Drives	3/Out	TD	FG	FGA	Pnt	Dwn	Trn	Saf	Clk	Points	Pts/Drv	Eff
9/10	Seattle	10	5	0	3	3	6	0	1	0	0	9	0.9	0.300
at G	ireen Bay	10	1	2	1	1	5	0	1	0	1	17	1.7	0.300
9/17	Seattle													
San	Francisco													
9/24	Seattle													
at T	ennessee													
10/1	Seattle													
Inc	lianapolis													
10/8	Seattle													
at l	.A. Rams													
10/22	Seattle													
at N	.Y. Giants													
10/29	Seattle													
	Houston													
11/5	Seattle													
Wa	ashington													
11/9	Seattle													
a	it Arizona													
11/20	Seattle													
	Atlanta													
11/26	Seattle													
at San	Francisco													
12/3	Seattle													
Phi	ladelphia													
12/10	Seattle													
at Jac	cksonville													
12/17	Seattle													
I	.A. Rams													
12/24	Seattle													
	at Dallas													
12/31	Seattle													
	Arizona													
Totals	Seahawks	10	5	0	3	3	6	0	1	0	0	9	0.9	0.300
	Opponents	10	1	2	1	1	5	0	1	0	1	17	1.7	0.300

Drive Breakdown

Seahawks Longest Drives

iviust Plays					
Date	Opponent	# of Plays	Net Yards	Time	Result
09/10/17	at Green Bay	11	71	6:13	Field Goal
09/10/17	at Green Bay	8	74	0:55	Field Goal
09/10/17	at Green Bay	7	52	1:44	Field Goal
09/10/17	at Green Bay	6	23	2:24	Punt
09/10/17	at Green Bay	4	8	1:39	Punt
Most Net Yards					
Date	Opponent	Net Yards	# of Plays	Time	Result
09/10/17	at Green Bay	74	8	0:55	Field Goal
09/10/17	at Green Bay	71	11	6:13	Field Goal
09/10/17	at Green Bay	52	7	1:44	Field Goal
09/10/17	at Green Bay	23	6	2:24	Punt
09/10/17	at Green Bay	18	4	1:39	Punt
Longest Time of Poss	ession				
Date	Opponent	Time	Net Yards	# of Plays	Result
09/10/17	at Green Bay	6:13	71	11	Field Goal
09/10/17	at Green Bay	2:24	23	6	Punt
09/10/17	at Green Bay	1:46	4	3	Punt
09/10/17	at Green Bay	1:44	52	7	Field Goal
09/10/17	at Green Bay	1:39	18	4	Punt
	C	pponents Longe	est Drives		
Most Plays					
Date	Team	# of Plays	Net Yards	Time	Result
09/10/17	at Green Bay	12	53	5:37	Field Goal

Dute	ream	" of thays	Net Turus	Thine	nesure	
09/10/17	at Green Bay	12	53	5:37	Field Goal	
09/10/17	at Green Bay	12	48	6:17	End of Game	
09/10/17	at Green Bay	11	32	6:19	Punt	
09/10/17	at Green Bay	9	75	4:03	Touchdown	
09/10/17	at Green Bay	9	28	4:43	Punt	

Most Net Yards

Date	Team	Net Yards	# of Plays	Time	Result
09/10/17	at Green Bay	75	9	4:03	Touchdown
09/10/17	at Green Bay	53	12	5:37	Field Goal
09/10/17	at Green Bay	51	7	4:00	Interception
09/10/17	at Green Bay	48	12	6:17	End of Game
09/10/17	at Green Bay	32	11	6:19	Punt

Longest Time of Possession

Date	Team	Time	Net Yards	# of Plays	Result
09/10/17	at Green Bay	6:19	32	11	Punt
09/10/17	at Green Bay	6:17	48	12	End of Game
09/10/17	at Green Bay	5:37	53	12	Field Goal
09/10/17	at Green Bay	4:43	28	9	Punt
09/10/17	at Green Bay	4:03	75	9	Touchdown

Most Plays

Inside 20

Date 9/10	Teams	Scores/ Trips	TD						
	Conttle		TD	FG/ Att	Points	Int	Fum	Downs	Clock
a	Seattle	2/2	0	2 / 2	6	0	0	0	0
	t Green Bay	1 / 1	1	0 / 0	7	0	0	0	0
9/17	Seattle								
Sa	in Francisco								
9/24	Seattle								
at	t Tennessee								
10/1	Seattle								
I	ndianapolis								
10/8	Seattle								
ē	at L.A. Rams								
10/22	Seattle								
at	N.Y. Giants								
10/29	Seattle								
	Houston								
11/5	Seattle								
١	Washington								
11/9	Seattle								
	at Arizona								
11/20	Seattle								
	Atlanta								
11/26	Seattle								
at Sa	in Francisco								
12/3	Seattle								
	Philadelphia								
12/10	Seattle								
at	Jacksonville								
12/17	Seattle								
	L.A. Rams								
12/24	Seattle								
	at Dallas								
12/31	Seattle								
_,	Arizona								
Totals	Seahawks	2 / 2	0	2 / 2	6	0	0	0	0
	Opponents	1 / 1	1	0 / 0	7	0	0	0	0

Third Down Efficiency

	Yards to go									1			
Date	Teams	1	2	3	4	5	6	7	8	9	10+	Total	Pct.
9/10	Seattle	1/1	0/1	2/4	0/0	0/0	0/1	0/0	0/0	0/0	0/5	3 / 12	25%
at	Green Bay	0/0	2/2	0/0	3/3	1/1	0/0	0/4	0/0	0/0	3/6	9 / 16	56%
9/17	Seattle												
San	Francisco												
9/24	Seattle												
at	ennessee												
10/1	Seattle												
In	dianapolis												
10/8	Seattle												
at	L.A. Rams												
10/22	Seattle												
at N	I.Y. Giants												
10/29	Seattle												
	Houston												
11/5	Seattle												
W	ashington												
11/9	Seattle												
	at Arizona												
11/20	Seattle												
	Atlanta												
11/26	Seattle												
at San	Francisco												
12/3	Seattle												
Pł	iladelphia												
12/10	Seattle												
at Ja	cksonville												
12/17	Seattle												
	L.A. Rams												
12/24	Seattle												
	at Dallas												
12/31	Seattle												
	Arizona												
Totals	Seahawks	1/1	0 / 1	2 / 4	0 / 0	0 / 0	0/1	0 / 0	0 / 0	0 / 0	0 / 5	3 / 12	25%
	Opponents	0 / 0	2 / 2	0 / 0	3 / 3	1/1	0 / 0	0 / 4	0 / 0	0 / 0	3 / 6	9 / 16	56%

Passer Ratings

Date	Teams	Attempts	Completions	Pct.	Yards	тр	INT	Rating
9/10	Seattle	27	14	52%	158	0	0	69.7
at	Green Bay	42	28	67%	311	1	1	86.5
9/17	Seattle							
Sai	n Francisco							
9/24	Seattle							
at	Tennessee							
10/1	Seattle							
Ir	ndianapolis							
10/8	Seattle							
a	t L.A. Rams							
10/22	Seattle							
at	N.Y. Giants							
10/29	Seattle							
	Houston							
11/5	Seattle							
v	Vashington							
11/9	Seattle							
	at Arizona							
11/20	Seattle							
	Atlanta							
11/26	Seattle							
	n Francisco							
12/3	Seattle							
	hiladelphia							
12/10	Seattle							
	acksonville							
12/17	Seattle							
12/24	L.A. Rams Seattle							
12/24	at Dallas							
12/31	Seattle							
12/31	Arizona							
Totals	Seahawks	27	14	52%	158	0	0	69.7
Totals								
	Opponents	42	28	67%	311	1	1	86.5

Superlatives

Overall	0-1	When Leading at Halftime	0-1
Home	0-0	When Trailing at Halftime	0-0
Road	0-1	When Leading After 3 Quarters	0-0
	01	When Trailing After 3 Quarters	0-1
By Month		When Tied After 3 Quarters	0-0
September	0-1		
October	0-0	When Scoring	
November	0-0	First	0-1
December	0-0	Less than 20	0-1
January	0-0	20+	0-0
Turf		When Outrushing Opponents	0-1
Artificial	0-0	0 11	
Natural	0-1	When + in Time of Possession	0-0
		When - in Time of Possession	0-1
Indoors	0-0	When = in Time of Possession	0-0
Vs. AFC	0-0	When + in Takeaway/Giveaway	0-0
North	0-0	When - in Takeaway/Giveaway	0-0
West	0-0	When = in Takeaway/Giveaway	0-1
East	0-0		
South	0-0	With a 100-Yard Rusher	0-0
		With a 100-Yard Receiver	0-0
Vs. NFC	0-1	With a 300-Yard Passer	0-0
North	0-1		
West	0-0	Versus a 100-Yard Rusher	0-0
East	0-0	Versus a 100-Yard Receiver	0-0
South	0-0	Versus a 300-Yard Passer	0-1

Weekly Team Rankings

			Ν	FL						Ν	IFC		
		OFFENSE			DEFENSE				OFFENSE			DEFENSE	
Week	Total	Rush	Pass	Total	Rush	Pass	Week	Total	Rush	Pass	Total	Rush	Pass
1	25T	14	27	23	16	25	1	14	5	15	12	10	12
2							2						
3							3						
4							4						
5							5						
6							6						
7							7						
8							8						
9							9						
10							10						
11							11						
12							12						
13							13						
14							14						
15							15						
16							16						
17							17						
т	= Tied for	position		Italics = E	Bye week								

Individual Highs

	SCORING		
POINTS	(non kicker)		YA
Seahawks:	None		
Opponents:	6 T. Montgomery & J. Nelson at GB	9/10	
LONGEST TD Seahawks:	None		LO
Opponents:	32 J. Nelson at Green Bay	9/10	
	· · · · · · · · · · · · · · · · · · ·	-, -	то
	RUSHING		
ATTEMPTS		- 4	
Seahawks:	6 C. Carson at Green Bay	9/10	LO
Opponents: YARDS	19 T. Montgomery at Green Bay	9/10	
Seahawks:	40 Russell Wilson at Green Bay	9/10	
Opponents:	54 T. Montgomery at Green Bay	9/10	
LONGEST, NO TD			IN.
Seahawks:	30 C. Carson at Green Bay	9/10	
Opponents:	13 A. Rodgers at Green Bay	9/10	
TOUCHDOWNS			YA
Seahawks:	None	0/10	
Opponents: LONGEST TD	1 T. Montgomery at Green Bay	9/10	LO
Seahawks:	None		10
Opponents:	6 T. Montgomery at Green Bay	9/10	
			то
	PASSING		
ATTEMPTS			
Seahawks: Opponents:	27 R. Wilson at Green Bay42 A. Rodgers at Green Bay	9/10 9/10	
COMPLETIONS	42 A. Rougers at Green bay	5/10	RE
Seahawks:	14 R. Wilson at Green Bay	9/10	I.L
Opponents:	28 A. Rodgers at Green Bay	9/10	
YARDS			FA
Seahawks:	158 R. Wilson at Green Bay	9/10	
Opponents:	311 A. Rodgers at Green Bay	9/10	
COMPLETION PCT.	F1.0. P. Wilson at Croon Pay	9/10	YA
Seahawks: Opponents:	51.9 R. Wilson at Green Bay 66.7 A. Rodgers at Green Bay	9/10 9/10	
LONGEST, NO TD	oo., A. Rougers at oreen bay	5/10	LO
Seahawks:	34 R. Wilson at Green Bay	9/10	
Opponents:	32 A. Rodgers at Green Bay	9/10	
PASSER RATING			то
Seahawks:	69.7 R. Wilson at Green Bay	9/10	
Opponents:	86.5 A. Rodgers at Green Bay	9/10	
TOUCHDOWNS Seahawks:	None		
Opponents:	1 A. Rodgers at Green Bay	9/10	RE
LONGEST TD		-,	
Seahawks:	None	9/10	
Opponents:	32 A. Rodgers at Green Bay	9/10	YA
INTERCEPTIONS			
Seahawks:	None	0/40	
Opponents:	1 A. Rodgers at Green Bay	9/10	LO
1	RECEIVING		
RECEPTIONS			то
Seahawks:	4 D. Baldwin & P. Richardson at GB	9/10	
0		0/40	
Opponents:	9 R. Cobb at Green Bay	9/10	

YARDS		
Seahawks:	63 D. Baldwin at Green Bay	9/10
Opponents:	85 R. Cobb at Green Bay	9/10
LONGEST, NO TD		
Seahawks:	34 D. Baldwin at Green Bay	9/10
Opponents:	29 R. Cobb at Green Bay	9/10
TOUCHDOWNS		
Seahawks:	None	0 / 4 0
Opponents:	1 J. Nelson at Green Bay	9/10
LONGEST TD Seahawks:	Nana	
Opponents:	None 32 J. Nelson at Green Bay	9/10
opponents.	52 J. Welson at Green bay	5/10
	INTERCEPTIONS	
INTERCEPTIONS		
Seahawks:	1 N. Jones at Green Bay	9/10
Opponents:	None	
YARDS		
Seahawks:	24 N. Jones at Green Bay	9/10
Opponents:	None	
LONGEST		
Seahawks:	24 N. Jones at Green Bay	9/10
Opponents:	None	
TOUCHDOWNS Seahawks:	None	
	None	
Opponents:	None	
	PUNT RETURNS	
RETURNS		
Seahawks:	1 T. Lockett at Green Bay	9/10
Opponents:	2 T. Davis at Green Bay	9/10
FAIR CATCHES		
Seahawks:	4 T. Lockett at Green Bay	9/10
Opponents:	1 T. Davis at Green Bay	9/10
YARDS		0 / 4 0
Seahawks:	7 T. Lockett at Green Bay	9/10
Opponents: LONGEST	0 T. Davis at Green Bay	9/10
Seahawks:	7 T. Lockett at Green Bay	9/10
Opponents:	-	9/10
TOUCHDOWNS		0,10
Seahawks:	None	
Opponents:	None	
	KICKOFF RETURNS	
RETURNS		. /: -
Seahawks:	A L Lockott at Groop Bay	9/10
	3 T. Lockett at Green Bay	
Opponents:	None	
YARDS	None	0/10
YARDS Seahawks:	None 91 T. Lockett at Green Bay	9/10
YARDS Seahawks: Opponents:	None	9/10
YARDS Seahawks: Opponents: LONGEST	None 91 T. Lockett at Green Bay None	·
YARDS Seahawks: Opponents:	None 91 T. Lockett at Green Bay	9/10 9/10
YARDS Seahawks: Opponents: LONGEST Seahawks: Opponents:	None 91 T. Lockett at Green Bay None 43 T. Lockett at Green Bay	·
YARDS Seahawks: Opponents: LONGEST Seahawks:	None 91 T. Lockett at Green Bay None 43 T. Lockett at Green Bay	·
YARDS Seahawks: Opponents: LONGEST Seahawks: Opponents: TOUCHDOWNS	None 91 T. Lockett at Green Bay None 43 T. Lockett at Green Bay None	·

Top Performances

		Seatt	le:						C	Эрроі	nent	s:			
100 Yards Rus	hing							100 Yards Ru	ushing						
Player	Game	Date	Att.	Yds	Avg.	LG	TD	Player	Game	Date	Att.	Yds	Avg.	LG	TD
300 Yards Pass	sing					_		300 Yards Pa	esing					_	
Player	Game	Date	Att.	Comp.	Yds.	TD	Int	Player	Game	Date	Att.	Comp.	Yds.	TD	Int
				·				Aaron Rodgers	at GB	9/10	42	28	311	1	1
100 Yards Reco	eiving							100 Yards Re	eceiving						
Player	Game	Date		No.	Yds.	LG	TD	Player	Game	Date		No.	Yds.	LG	TD
Multi-Sack Ga	mes							Multi-Sack G	iames						
Player	Game	Date				No.		Player	Game	Date				No.	
Michael Bennett	at GB	9/10				1.5		Mike Daniels	at GB	9/10 9/10				1.5	
								Nick Perry	at GB	5/ 10				1.5	

Offensive Starters

Date	Game	WR	LT	LG	С	RG	RT	TE	WR	QB	RB	FB	К
9/10	at Green Bay	Baldwin	Odhiambo	Joeckel	Britt	Glowinski	Ifedi	Graham	Richardson	Wilson	Carson	Madden	Walsh
9/17	San Francisco												
9/24	at Tennessee												
10/1	Indianapolis												
10/8	at L.A. Rams												
10/22	at N.Y. Giants												
10/29	Houston												
11/5	Washington												
11/9	at Arizona												
11/20	Atlanta												
11/26	at San Francisco												
12/3	Philadelphia												
12/10	at Jacksonville												
12/17	L.A. Rams												
12/24	at Dallas												
12/31	Arizona												

Defensive Starters

Date	Game	LDE	LDT	RDT	RDE	OLB	MLB	OLB	LCB	RCB	SS	FS	Р
9/10	at Green Bay	Bennett	Reed	Richardson	Avril	Garvin	Wagner	Wright	Sherman	Lane	Chancellor	Thomas	Ryan
9/17	San Francisco												
9/24	at Tennessee												
10/1	Indianapolis												
10/8	at L.A. Rams												
10/22	at N.Y. Giants												
10/29	Houston												
11/5	Washington												
11/9	at Arizona												
11/20	Atlanta												
11/26	at San Francisco												
12/3	Philadelphia												
12/10	at Jacksonville												
12/17	L.A. Rams												
12/24	at Dallas												
12/31	Arizona												

Miscellaneous Statistics

DRIVE ENGINEERING

Drives				Drive	es Ended By	·				POINTS	POINTS	DRIVE
tarted	TD	FG	FGA	Punt	Down	Trn	Saf	Gm	HIf	Yld	Drive	Eff
10	0	3	3	6	0	1	0	0	0	9	0.9	0.300
10	0	3	3	6	0	1	0	0	0	9	0.9	0.300
10	2	1	1	5	0	1	0	1	0	17	1.7	0.300
	tarted 10 10	tarted TD 10 0 10 0	tarted TD FG 10 0 3 10 0 3	tarted TD FG FGA 10 0 3 3 10 0 3 3	tarted TD FG FGA Punt 10 0 3 3 6 10 0 3 3 6	tarted TD FG FGA Punt Down 10 0 3 3 6 0 10 0 3 3 6 0 10 0 3 3 6 0	tarted TD FG FGA Punt Down Trn 10 0 3 3 6 0 1 10 0 3 3 6 0 1	tarted TD FG FGA Punt Down Trn Saf 10 0 3 3 6 0 1 0 10 0 3 3 6 0 1 0 10 0 3 3 6 0 1 0	tarted TD FG FGA Punt Down Trn Saf Gm 10 0 3 3 6 0 1 0 0 10 0 3 3 6 0 1 0 0 10 0 3 3 6 0 1 0 0	tartedTDFGFGAPuntDownTrnSafGmHlf1003360100010033601000	tartedTDFGFGAPuntDownTrnSafGmHlfYld1003360100910033601009	tartedTDFGFGAPuntDownTrnSafGmHlfYldDrive100336010090.9100336010090.9

YARDS GAINED BY DOWN

		1st Dow	n	1	2nd Down			3rd Down		4	4th Down	ī		Season	
TEAM	Att	Yds	Avg	Att	Yds	Avg	Att	Yds	Avg	Att	Yds	Avg	Att	Yds	Avg
SEATTLE	22	174	7.9	14	37	2.6	12	14	1.2	0	0	0.0	48	225	4.7
OPPONENTS	32	122	3.8	26	128	4.9	16	121	7.6	0	0	0.0	74	371	5.0

FIRST DOWN TENDENCIES

		Rushing	1	1	Passing		I.	Overall			Times G	Gained	
TEAM	Plays	Yds	Avg	Plays	Yds	Avg	Plays	Yds	Avg	10+	5+	0	Neg
SEATTLE	10	62	6.2	12	112	9.3	22	174	7.9	11	6	17	8
OPPONENTS	13	31	2.4	19	91	4.8	32	122	3.8	15	17	17	9

THIRD DOWN EFFICIENCY

OPPONENTS

4

3

1

						Зra	l Down Sit	uation						
TEAM		1	2	3	4	5	6	7	8	9	10+	то	TAL	РСТ
SEATTLE		1/1	0/1	2/4	0/0	0/0	0/1	0/0	0/0	0/0	0/5	3 /	12	25.0%
OPPONENTS		0/0	2/2	0/0	3/3	1/1	0/0	0/4	0/0	0/0	3/6	9 /	16	56.3%
INSIDE THE 20														
		NO		TD	FG	FGA		Int	Fmb	Down		Game	Half	Points
SEATTLE		2		0	2	2		0	0	0		0	0	6
OPPONENTS		1		1	0	0		0	0	0		0	0	7
GOAL-TO-GO														
		NO		TD	FG	FGA		Int	Fmb	Down		Game	Half	Points
SEATTLE		1		0	1	1		0	0	0		0	0	3
OPPONENTS		1		1	0	0		0	0	0		0	0	7
TAKEAWAYS /	GIVEAU	NAYS												
	NO	Resulti	ng in	TD	FG	FGA	Saf	Int	Fmb	Punt	Down	Gm	Half	Points
TAKEAWAYS	1			0	1	1	0	0	0	0	0	0	0	3
	NO	Resulti	ng in	TD	FG	FGA	Saf	Int	Fmb	Punt	Down	Gm	Half	Points
GIVEAWAYS	1			1	0	0	0	0	0	0	0	0	0	7
KICKOFF ANAL	YSIS													
	Т	otal	Re	eturn	Touc	hback	Sq	uib	On	side	Out-of-	Bounds	FC	Avg Opp Star
B. Walsh		3		0		3		0		0	0)	0	25.0
TOTAL		3		0		3		0		0	0)	0	24.8

0

0

0

0

29.0

Takeaways/Giveaways

		Take	aways	Give	aways	
Date	Opponent	Fumbles	Interceptions	Fumbles	Interceptions	+/-
9/10	at Green Bay	0	1	1	0	0
9/17	San Francisco					
9/24	at Tennessee					
10/1	Indianapolis					
10/8	at L.A. Rams					
10/22	at N.Y. Giants					
10/29	Houston					
11/5	Washington					
11/9	at Arizona					
11/20	Atlanta					
11/26	at San Francisco					
12/3	Philadelphia					
12/10	at Jacksonville					
12/17	L.A. Rams					
12/24	at Dallas					
12/31	Arizona					
	Totals	0	1	1	0	0

Longest Plays

Passes 20+ Yards (Top 5 in bold)		TOP 5	Runs 10+ Yards (Top 5 in bold)	
9/10 at Green Bay Russell Wilson to Doug Baldwin Russell Wilson to Paul Richardson	34 28	Passes 34 28	9/10 at Green Bay Chris Carson Russell Wilson Russell Wilson	30 29 11
		Runs 30 29 11		



ABOUSHI'S 2017 SEASON

at GB (9/10): Saw limited action on special teams.



D.J. ALEXANDER LINEBACKER

6-2 233 Oregon State NFL 3rd, Seahawks 1st September 30, 1991 Long Beach, Calif. Hometown

ALEXANDER'S 2017 SEASON

at GB (9/10): Saw action on special teams and had one tackle.

ALEXANDER'S 2017 GAME-BY-GAME

Height

Weight College

Seasons

Born

Game	G/S	т	S	Α	QB	Yds.	QH	Int.	Yds.	PD	FF	FR	Yds.
at GB (9/10)	1/0	Sp	Special Teams Only										
Totals	1/0	0	0	0	0.0	0.0	0	0	0	0	0	0	0

Special Teams Tackles: 1

ALEXANDER'S NFL RECORD

		Т	ackl	ckles Sacks		cks		Interd	eptio	ns					
Club	G/S	Tkl	So	Ast	QB	Yds	No	Yds	Avg	LG	TD	PD	FF	FR `	Yds
2015 K.C.	16/0	2	1	1	0.0	0.0	0	0	0.0	0	0	0	0	0	0
2016 K.C.	16/1	5	5	0	0.0	0.0	0	0	0.0	0	0	0	1	0	0
2017 Seattle	1/0	0	0	0	0.0	0.0	0	0	0.0	0	0	0	0	0	0
NFL TOTALS	33/1	7	6	1	0.0	0.0	0	0	0.0	0	0	0	1	0	0
POSTSEASON															
		Т	ackl	es	Sa	cks		Interd	eptio	ns					
Club	G/S	Tkl	So	Ast	QB	Yds	No	Yds	Avg	LG	TD	PD	FF	FR `	Yds
2015 K.C.	2/0	0	0	0	0.0	0.0	0	0	0.0	0	0	0	0	0	0
2016 K.C.	1/0	0	0	0	0.0	0.0	0	0	0.0	0	0	0	0	0	0
NFL TOTALS	3/0	0	0	0	0.0	0.0	0	0	0.0	0	0	0	0	0	0

ALEXANDER'S SINGLE-GAME HIGHS

Tackles: 4 vs. Tennessee (12/18/16) Sacks: None INT: None

FF: 1 vs. Jacksonville (11/6/16) FR: None

ADDITIONAL STATS

Special Teams Tackles: 2015 (11), 2016 (12), 2017 (1); Career: (24). Postseason Special Teams Tackles: 2015 (1), 2016 (0); Career: (1).

ABOUSHI'S NFL RECORD

Year	Team	_	GP/GS	Postseason
2013	N.Y. Jets	—	0/0	
2014	N.Y. Jets	—	15/10	
2015	N.Y Jets	—	0/0	
	Houston	—	7/5	0/0
2016	Houston	—	4/3	2/0
2016	Seattle	—	1/0	
NFL	TOTALS	_	27/18	2/0



AVRIL'S 2017 SEASON

at GB (9/10): Collected a sack and two QB hits.

AVRIL'S 2017 GAME-BY-GAME

Game	G/S	т	s	Α	QB	Yds.	QH	Int.	Yds.	PD	FF	FR	Yds.
at GB (9/10)	1/1	1	1	0	1.0	6.0	2	0	0	0	0	0	0
Totals	1/1	1	1	0	1.0	6.0	2	0	0	0	0	0	0

AVRIL'S NFL RECORD

		т	Tackles		Sa	cks		Interc	eptio	ns					
Club	G/S	Tkl	So	Ast	QB	Yds	No	Yds	Avg	LG	TD	PD	FF	FR	Yds
2008 Detroit	15/4	22	17	5	5.0	30.0	0	0	0.0	0	0	0	4	1	10
2009 Detroit	13/11	40	26	14	5.5	37.5	0	0	0.0	0	0	3	3	0	0
2010 Detroit	13/13	31	22	9	8.5	61.0	0	0	0.0	0	0	5	1	1	10
2011 Detroit	16/16	36	29	7	11.0	92.0	1	4	4.0	4t	1	4	6	3	24
2012 Detroit	16/16	34	27	7	9.5	67.0	0	0	0.0	0	0	1	2	0	0
2013 Seattle	15/2	20	14	6	8.0	43.5	0	0	0.0	0	0	4	5	1	0
2014 Seattle	16/16	23	16	7	5.0	28.5	0	0	0.0	0	0	1	1	1	0
2015 Seattle	16/16	47	31	16	9.0	64.0	0	0	0.0	0	0	7	2	0	0
2016 Seattle	16/16	39	20	19	11.5	83.5	0	0	0.0	0	0	3	5	0	0
2017 Seattle	1/1	1	1	0	1.0	6.0	0	0	0.0	0	0	0	0	0	0
NFL TOTALS	137/111	293	203	90	74.0	516.0	1	4	4.0	4t	1	28	29	7	44

POSTSEASON

		Tackles		Sa	cks	1	Interc	eptio	ns						
Club	G/S	Tkl	So	Ast	QB	Yds	No	Yds	Avg	LG	TD	PD	FF	FR \	íds 🛛
2011 Detroit	1/1	2	1	1	0.5	3.0	0	0	0.0	0	0	0	0	0	0
2013 Seattle	3/1	5	4	1	1.5	10.0	0	0	0.0	0	0	3	2	0	0
2014 Seattle	3/3	7	5	2	2.0	15.0	0	0	0.0	0	0	0	0	0	0
2015 Seattle	2/2	8	7	1	1.0	6.0	0	0	0.0	0	0	0	0	0	0
2016 Seattle	2/2	4	4	0	2.0	16.0	0	0	0.0	0	0	0	0	0	0
NFL TOTALS	11/9	26	21	5	7.0	50.0	0	0	0.0	0	0	3	2	0	0

AVRIL'S SINGLE-GAME HIGHS

 Tackles:
 8, vs. Minnesota (12/12/11)

 Sacks:
 3.0, vs. Chicago (12/5/10)

 INT:
 1, vs. San Diego (12/24/11)

 INT TD:
 1, vs. San Diego (12/24/11)

FF: 2, at Denver (10/30/11) **FR:** 1, 7 Times, Last at Carolina (10/26/14) **FR TD:** 1, at Denver (10/30/11)

ADDITIONAL STATS

Special Teams Tackles: 2008 (1), 2009 (1), 2010 (1); Career: (3).



BALDWIN'S 2017 SEASON

at GB (9/10): Led team with 63 yards and tied team high with four receptions. Had a key 34-yard reception with under 1:00 to play in the first half that helped set up the game's first score.

2017 Opponent	No	Yds	Avg	LG	TD
09/10 at Green Bay	4	63	15.8	34	0
TOTALS (1/1)	4	63	15.8	34	0

BALDWIN'S NFL RECORD

				Receiv	ing				F	Rushing	3	
	Club	G/S	No	Yds	Avg	LG	TD	Att	Yds	Avg	LG	TD
2011	Seattle	16/1	51	788	15.5	55t	4	1	-2	-2.0	-2	0
2012	Seattle	14/4	29	366	12.6	50	3	0	0	0.0	0	0
2013	Seattle	16/9	50	778	15.6	52	5	2	6	3.0	0	0
2014	Seattle	16/16	66	825	12.5	49	3	1	8	8.0	8	0
2015	Seattle	16/16	78	1,069	13.7	80t	14	0	0	0.0	0	0
2016	Seattle	16/15	94	1,128	12.0	59	7	3	2	0.7	4	0
2017	Seattle	1/1	4	63	15.8	34	0	1	-3	-3.0	-3	0
NFL T	OTALS	95/62	372	5,017	13.5	80t	36	8	11	1.4	8	0
				Р	OSTSE	EASO	N					
				Recei	ving				1	Rushing	g	
	Club	G/S	No	Yds	Avg	LG	TD	Att	Yds	Avg	LG	TD
2012	Seattle	2/0	3	45	15.0	33	0	0	0	0.0	0	0
2013	Seattle	3/2	13	202	15.5	51	1	0	0	0.0	0	0
2014	Seattle	3/3	10	147	14.7	35	2	1	0	0.0	0	0
2015	Seattle	2/2	13	124	9.5	22	1	0	0	0.0	0	0
2016	Seattle	2/1	16	184	11.5	42	2	2	7	3.5	6	0
NFL T	OTALS	12/8	55	702	12.8	51	6	2	6	3.0	6	0

BALDWIN'S SINGLE-GAME HIGHS

Most Receptions: 8, 2 Times, Last vs. StL (12/27/15) Most Receiving Yards: 145, vs. Pittsburgh (11/29/15) Longest Reception: 80t, vs. Pittsburgh (11/29/15) Most Touchdowns: 3, 2 Times, Last at Balt (12/13/15) **ADDITIONAL STATS**

Special Teams: 2011: Blocked punt (1 vs. St. Louis 12/12/11); Kickoff returns (1 for 37 yards vs. St. Louis 12/12/11). 2012: Tackles 1. Kickoff returns (1 for 3 yards at Carolina 10/7/12). 2013: Kickoff returns (2 for 57 yards - long 37 - vs. Arizona 12/22/13). **2014**: Kickoff returns (5 for 81 yards - 16.2 avg. - 24 long); Punt returns (6 for 42 yards - 7.0 avg. - 38 long); Blocked punt (1 vs. Dallas 10/12/14). **Passing: 2016:** 1-1 for 15 yards and a TD; Career: 1-1 for 15 yards and a TD.

Postseason Special Teams: 2014: Tackles 1. Kickoff returns (3 for 58 yards - 19.3 avg. - 28 long).

BALDWIN'S GAME-BY-GAME RECEIVING

2011 9/11 9/25 10/2 10/9 10/23 10/20 11/6	Opponent at San Francisco at Pittsburgh Arizona Atlanta at NY Giants at Cleveland Cincinnati at Dallas	No 4 1 2 5 8 0 5 3	Yds 83 4 23 84 136 0 73 31	Avg 20.8 4.0 11.5 16.8 17.0 0.0 14.6 10.3	LG 55t 4 20 30 27t 0 31 25	TD 1 0 0 1 0 0 0	2012 9/9 9/16 9/24 9/30 10/7 10/14 10/18 10/28	Opponent at Arizona Dallas GB at St. Louis at Carolina New England at San Francisco at Detroit	1 3 2 2	10 37 74 15	Avg 2.5 8.0 (should 10.0 12.3 37.0 7.5 (ankle)	10 19 50 8	TD 0 0 0 1 0
11/13 11/20	Baltimore at St. Louis	1 3	50 60	50.0 20.0	50 35	0	11/4 11/11	Minnesota N.Y. Jets	1	6 42	6.0 14.0	6 18	0 0
11/27 12/1	Washington Philadelphia	5 1	60 21	12.0 21.0	24 21	0 0	11/25 12/2	at Miami at Chicago	1 4	14 46	14.0 11.5	14 20	0 0
12/12		7	93	13.3	29t	1	12/9	Arizona	2	29	14.5	27	0
12/18 12/24	at Chicago San Francisco	1 2	13 17	13.0 8.5	13 13t	0 1	12/16 12/23	at Buffalo San Francisco	1 4	8 53	8.0 13.3	8 43	0 2
1/1	at Arizona .S (16/1)	3 51	40 788	13.3 15.5	21 55t	0	12/30	St. Louis	2 29	19 366	9.5 12.6	12 50	0
TOTAL	.5 (10/1)	51	100	15.5	551	4	1/6	-S (14/4) at Washington	29	300	12.0 19.5	50 33	0
							1/13	at Atlanta DFF TOTALS (2/0)	1 3	6 45	6.0 15.0	6 33	0
0010	Onnonat	Na	Vda	A	10	TD							
2013 9/8	Opponent at Carolina	No 7	Yds 91	Avg 13.0	LG 25	TD 0	2014 9/4	Opponent Green Bay	No 3	Yds 14	Avg 4.7	LG 6	TD 0
9/15	San Francisco	1	51	51.0	51	0	9/14	at San Diego	3	35	11.7	16	0
9/22 9/29	Jacksonville at Houston	1 3	35 39	35.0 13.0	35t 24	1 0	9/21 10/6	Denver at Washington	4	56 50	14.0 12.5	16 20	0 0
10/6	at Indianapolis	5	80	16.0	27	0	10/12	Dallas	2	32	16.0	20	0
10/13	Tennessee	4	48	12.0	28	0	10/19	at St. Louis	7	123	17.6	49	1
10/17 10/28	at Arizona at St. Louis	1	16 12	16.0 12.0	16 12	0 0	10/26 11/2	at Carolina Oakland	6 5	61 38	10.2 7.6	18 20	0 0
11/3	Tampa Bay	6	75	12.5	28	1	11/9	N.Y. Giants	4	31	7.8	14	Ő
11/10	at Atlanta	5	76	15.2	30	0	11/16	,	6	45	7.5	23	1
11/17 12/2	Minnesota New Orleans	2 4	63 77	31.5 19.3	44 52	1	11/23 11/27	Arizona at San Francisco	2 2	6 28	3.0 14.0	3 24	0 0
12/8	at San Francisco	3	36	12.0	14	0	12/7	at Philadelphia	5	97	19.4	25	1
12/15	at N.Y. Giants	6	71	11.8	25	1	12/14	San Francisco	3	53	17.7	35	0
12/22 12/29	Ariziona St. Louis	1 0	8 0	8.0 0.0	8 0	0 0	12/21 12/28	at Arizona St. Louis	7 3	113 43	16.1 14.3	49 38	0 0
	.S (16/9)	50	778	15.6	52	5		-S (16/16)	66	825	12.5	49	3
1/11	New Orleans	2	30	15.0	24	0	1/10	Carolina	3	38	12.7	16t	
1/19 2/2	San Francisco Denver	6 5	106 66	17.7 13.2	51 37	0 1	1/18 2/1	Green Bay New England	6 1	106 3	17.7 3.0	35 3t	0 1
	OFF TOTALS (3/2)	13	202	15.5	51	1		OFF TOTALS (3/3)	10	147	14.7	35	2
2015	Opponent	No	Yds	Avg	LG	TD	2016	Opponent	No	Yds	Avg	LG	TD
9/13	at St. Louis	7	35	5.0	8	0	9/11	Miami	9	92	10.2	22	1
9/20 9/27	at Green Bay	7 3	92 35	13.1 11.7	32 22	1 0	9/18 9/25	at L.A. Rams San Francisco	3 8	20 164	6.7 20.5	8 59	0 1
9/27 10/5	Chicago Detroit	3	36	12.0	22 24t	1	9/25 10/2	at N.Y. Jets	o 4	54	13.5	38	0
10/11	at Cincinnati	3	70	23.3	46	0	10/16	Atlanta	4	31	7.8	11	0
10/18 10/22	Carolina at San Francisco	3 2	23 19	7.7 9.5	14 15	0 0	10/23 10/30	at Arizona at New Orleans	6 4	69 51	11.5 12.8	27 27	0 0
11/1	at Dallas	2	35	9.5 11.7	15	0	11/7	Buffalo	4	89	12.0	50	0
11/15	Arizona	7	134	19.1	33	1	11/13	at New England	6	59	9.8	18t	
11/22	San Francisco	6	60	10.0	21	0	11/20	Philadelphia	4	104	26.0	44	0
11/29 12/6	Pittsburgh at Minnesota	6 5	145 94	24.2 18.8	80t 53t	3 2	11/27 12/4	at Tampa Bay Carolina	7 7	34 65	4.9 9.3	12 29	0 0
12/13	at Baltimore	6	82	13.7	22t	3	12/11	at Green Bay	6	46	7.7	10	0
12/20		4	45	11.3	27	2		L.A. Rams	5	35	7.0	17	1
12/27 1/3	St. Louis at Arizona	8 5	118 46	14.8 9.2	28 15	1 0	12/24 1/1	Arizona at San Francisco	13 2	171 44	13.2 22.0	42t 41	1 0
TOTAL	.S (16/16)	78	1,069	13.7	80t	14	TOTAL	_S (16/15)	94	1,128	12.0	59	7
1/10	at Minnesota	5 8	42	8.4	22	1	1/7	Detroit	11 5	104	9.5 16.0	42	1
1/17 PLAYC	at Carolina DFF TOTALS (2/2)	13	82 124	10.3 9.5	20 22	0	1/14 TOTAL	at Atlanta .S (2/1)	5 16	80 184	16.0 11.5	31t 42	1 2
	- (/	-		-				• •	-		-		



BASS' 2017 SEASON

at GB (9/10): Assisted on one tackle in Seahawks debut.

BASS' 2017 GAME-BY-GAME

Game	G/S	т	s	Α	QB	Yds.	QH	Int.	Yds.	PD	FF	FR	Yds.
at GB (9/10)	1/0	1	0	1	0.0	0.0	0	0	0	0	0	0	0
Totals	1/0	1	0	1	0.0	0.0	0	0	0	0	0	0	0

BASS' NFL RECORD

		т	Tackles			cks		Interd	ceptio	ns					
Club	G/S	Tkl	So	Ast	QB	Yds	No	Yds	Avg	LG	TD	PD	FF	FR	Yds
2013 Chicago	12/1	23	9	14	1.0	9.0	1	24	24.0	24t	1	2	0	0	0
2014 Chicago	8/1	9	5	4	3.0	34.0	0	0	0.0	0	0	0	1	0	0
2015 Tennessee	16/7	42	23	19	1.5	11.5	1	8	8.0	8	0	5	0	2	0
2016 Tennessee	13/0	16	8	8	0.0	0.0	0	0	0.0	0	0	0	0	0	0
2017 Seattle	1/0	1	0	1	0.0	0.0	0	0	0.0	0	0	0	0	0	0
NFL TOTALS	50/9	91	45	46	5.5	54.5	2	32	16.0	24t	1	7	1	2	0

BASS' SINGLE-GAME HIGHS

Tackles: 7, at Indianapolis (1/3/15) Sacks: 1.0, 5 Times, Last at Indianapolis (1/3/15) INT: 1, 2 Times, Last vs. Atlanta (10/25/15) INT TD: 1, vs. Baltimore (11/17/13)

9

FF: 1, vs. Tampa Bay (11/23/14) FR: 1, 2 Times, Last vs. Houston (12/27/15)

ADDITIONAL STATS

Special Teams Tackles: 2015 (8), 2016 (6); Career: (14).



Height6-7Weight290CollegeClemsonSeasonsNFL 3rd, Seahawks 1stBornFebruary 10, 1993HometownBrooklyn, N.Y.

NFL TRANSACTIONS:

07/09/15:	Drafted by St. Louis Rams in the
	Supplemental Draft in 2015
09/05/15:	Waived by St. Louis
09/07/15:	Signed to St. Louis PS
11/17/15:	Signed by St. Louis as FA
09/03/16:	Waived by L.A. Rams
09/04/16:	Signed with L.A. Rams PS
01/03/17:	Signed reserve/future contract with
	Kansas City
02/06/17:	Activated from reserve by Kansas City
00/00/17	Tradad to Saattla

09/02/17: Traded to Seattle

NFL CAREER HIGHLIGHTS:

• Originally entered the NFL as a fifth-round pick of the NFL's Supplemental Draft with the St. Louis Rams in 2015.

• Second-year offensive lineman enters his first season with the Seahawks in 2017. Was inactive for seven games in 2015 with the Rams and spent 12 weeks in 2016 on the Rams' practice squad.

COLLEGE: A standout at Clemson University, Battle tallied 32 knockdowns in 1,336 snaps across 27 games (15 starts). Finished Clemson career rank-

BATTLE'S 2017 SEASON

at GB (9/10): Inactive.

ing eighth all-time in snaps by an offensive tackle. Named preseason fourth-team All-ACC by Athlon prior to Junior season. Two-time letter recipient.

PERSONAL: Attended Blue Ridge (Va.) High School, where he collected several accolades as a senior: was a two-time first-team all-state selection, first-team All-Virginia Independent Conference selection and was named all-conference as an offensive and defensive lineman. Also competed in basketball as a prep at Fork Union Military Academy and Blue Ridge High School. Majored in parks, recreation & tourism management at Clemson. Born February 10, 1993. Native of Brooklyn N.Y.

BAT	TLE'S I	NFL R	ECORD
Year	Team —	GP/GS	Postseason
2015	St. Louis —	0/0	0/0
2016	LA Rams –	0/0	0/0
2017	Seattle -	0/0	0/0
NFL 1	TOTALS -	0/0	0/0

seahawksmedia.com

10



BENNETT'S 2017 SEASON

at GB (9/10): Led team with 1.5 sacks and had three total tackles.

BENNETT'S 2017 GAME-BY-GAME

Game	G/S	т	s	Α	QB	Yds.	QH	Int.	Yds.	PD	FF	FR	Yds.
at GB (9/10)	1/1	3	2	1	1.5	9.5	2	0	0	0	0	0	0
Totals	1/1	3	2	1	1.5	9.5	2	0	0	0	0	0	0

BENNETT'S NFL RECORD

		Тас	kles	Sa	cks		Interc	eptio	ns					
Club G	G/S T	kl S	o Ast	QB	Yds	No	Yds	Avg	LG	TD	PD	FF	FR	Yds
2009 Tampa Bay	7/0	5	4 1	1.0	5.0	0	0	0.0	0	0	0	0	0	0
2010 Tampa Bay 13	3/2 2	21 1	4 7	1.0	2.0	0	0	0.0	0	0	0	0	0	0
2011 Tampa Bay 14/	/10 4	17 3	2 15	4.0	25.0	0	0	0.0	0	0	0	1	2	0
2012 Tampa Bay 16/	/16 4	1 3	4 7	9.0	57.0	0	0	0.0	0	0	2	3	0	0
2013 Seattle 10	6/3 ;	31 1	7 14	8.5	59.5	0	0	0.0	0	0	0	1	1	22
2014 Seattle 16/	/16 ;	39 2	7 12	7.0	38.0	0	0	0.0	0	0	0	1	0	0
2015 Seattle 16/	/16	52 3	3 19	10.0	61.0	0	0	0.0	0	0	0	2	0	0
2016 Seattle 11/	/11 ;	34 2	3 11	5.0	40.0	0	0	0.0	0	0	0	0	0	0
2017 Seattle	1/1	3	2 1	1.5	9.5	0	0	0.0	0	0	0	0	0	0
NFL TOTALS 110/	/75 2	'3 18	6 87	47.0	297.0	0	0	0.0	0	0	2	8	3	22

POSISEASON														
	Ta	ckle	s	Sa	cks		Interc	eptio	ns					
G/S	Tkl	So	Ast	QB	Yds	No	Yds	Avg	LG	TD	PD	FF	FR	Yds
e 3/1	11	6	5	1.5	4.0	0	0	0.0	0	0	0	2	2	17
e 3/3	9	5	4	0.0	0.0	0	0	0.0	0	0	0	0	0	0
2/2	10	7	3	0.0	0.0	0	0	0.0	0	0	2	1	0	0
2/2	6	5	1	2.0	11.0	0	0	0.0	0	0	1	0	0	0
S 10/8	36	23	13	3.5	15.0	0	0	0.0	0	0	3	3	2	17
	e 3/1 e 3/3 e 2/2 e 2/2	G/S Tkl 3/1 11 3/3 9 2/2 10 2/2 6	G/S Tkl So a 3/1 11 6 a 3/3 9 5 a 2/2 10 7 a 2/2 6 5	Tackles G/S Tkl So Ast a 3/1 11 6 5 a 3/3 9 5 4 a/2 2/2 10 7 3 a/2 2/2 6 5 1	Tackles Sa G/S Tkl So Ast QB a 3/1 11 6 5 1.5 a/3 9 5 4 0.0 a/2 10 7 3 0.0 a/2 2/2 6 5 1 2.0	Tackles Sacks G/S Tkl So Ast QB Yds a 3/1 11 6 5 1.5 4.0 a/3 9 5 4 0.0 0.0 a/2 10 7 3 0.0 0.0 a/2 2/2 6 5 1 2.0 11.0	Tackles Sacks G/S Tkl So Ast QB Yds No a 3/1 11 6 5 1.5 4.0 0 a 3/3 9 5 4 0.0 0.0 0 a 2/2 10 7 3 0.0 0.0 0 a 2/2 6 5 1 2.0 11.0 0	G/S Tkl So Ast QB Yds No Yds a 3/1 11 6 5 1.5 4.0 0 0 a 3/3 9 5 4 0.0 0.0 0 0 a 2/2 10 7 3 0.0 0.0 0 0 a 2/2 6 5 1 2.0 11.0 0 0	Tackles Sacks Interception G/S Tkl So Ast QB Yds No Yds Avg a 3/1 11 6 5 1.5 4.0 0 0 0.0 a/3 9 5 4 0.0 0.0 0 0.0 a/2 10 7 3 0.0 0.0 0 0.0 a/2 2/2 6 5 1 2.0 11.0 0 0 0.0	Tackles Sacks Interceptions G/S Tkl So Ast QB Yds No Yds Avg LG a 3/1 11 6 5 1.5 4.0 0 0 0.0 0 a 3/3 9 5 4 0.0 0.0 0 0.0 0 a 2/2 10 7 3 0.0 11.0 0 0 0.0 0 a 2/2 6 5 1 2.0 11.0 0 0 0.0 0	Tackles Sacks Interceptions G/S Tkl So Ast QB Yds No Yds Avg LG TD a 3/1 11 6 5 1.5 4.0 0 0 0.0 0 0 a 3/3 9 5 4 0.0 0.0 0	Tackles Sacks Interceptions G/S Tkl So Ast QB Yds No Yds Avg LG TD PD a 3/1 11 6 5 1.5 4.0 0 0 0.0 0 <t< td=""><td>Tackles Sacks Interceptions G/S Tkl So Ast QB Yds No Yds Avg LG TD PD FF 3/1 11 6 5 1.5 4.0 0 0 0.0 0 0 2 3/3 9 5 4 0.0 0.0 0 0.0 1 0 0</td><td>Tackles Sacks Interceptions G/S Tkl So Ast QB Yds No Yds Avg LG TD PD FF FR a 3/1 11 6 5 1.5 4.0 0 0 0 0 0 0 2 2 a/3 9 5 4 0.0 0.0 0</td></t<>	Tackles Sacks Interceptions G/S Tkl So Ast QB Yds No Yds Avg LG TD PD FF 3/1 11 6 5 1.5 4.0 0 0 0.0 0 0 2 3/3 9 5 4 0.0 0.0 0 0.0 1 0 0	Tackles Sacks Interceptions G/S Tkl So Ast QB Yds No Yds Avg LG TD PD FF FR a 3/1 11 6 5 1.5 4.0 0 0 0 0 0 0 2 2 a/3 9 5 4 0.0 0.0 0

BENNETT'S SINGLE-GAME HIGHS

Tackles: 6, at Cincinnati (10/11/15) Sacks: 3.5, at San Francisco (10/22/15) TDs: 1, 22 yd FR vs. New Orleans (12/2/13) **FF:** 1, 8 Times, Last vs. Cleveland (12/20/15) **FR:** 1, 3 Times, Last vs. New Orleans (12/2/13)



BRITT'S 2017 SEASON

at GB (9/10): Started at center.



CHRIS CARSON RUNNING BACK

Height 5-11 Weight 218 College Oklahon NFL Seasons Rookie 5-11 218 Oklahoma State September 16, 1994 Lilburn, Ga. Hometown

CARSON'S 2017 SEASON

at GB (9/10): Started first-career game and rushed six times for 39 yards and caught one 10-yard pass.

Born

BRITTS	NF		CORD
Year Team	_	GP/GS	Postseason
2014 Seattle	_	16/16	2/2
2015 Seattle	—	16/16	2/2
2016 Seattle	_	15/15	2/2
2017 Seattle	_	1/1	
NFL TOTALS	_	48/48	6/6

DDITTIC NEL DECODD

			F	Rushing					Receivi	ng		
2017	Opponent	Att	Yds	Avg	LG	TD	Rec	Yds	Avg	ĽG	TD	Total
09/10	at Green Bay	6	39	6.5	30	0	1	10	10.0	10	0	49
TOTAL	S (1/1)	6	39	6.5	30	0	1	10	10.0	10	0	49



CHANCELLOR'S 2017 SEASON

at GB (9/10): Notched four tackles (3 solo).

CHANCELLOR'S 2017 GAME-BY-GAME

Game	G/S	т	S	Α	QB	Yds.	QH	Int.	Yds.	PD	FF	FR	Yds.
at GB (9/10)	1/1	4	3	1	0.0	0.0	0	0	0	0	0	0	0
Totals	1/1	4	3	1	0.0	0.0	0	0	0	0	0	0	0

CHANCELLOR'S NFL RECORD

		Tao	ckles	5	Sa	cks	1	ntero	eptio	ns					
Club	G/S	Tkl	So	Ast	QB	Yds	No	Yds	Avg	LG	TD	PD	FF	FR	Yds
2010 Seattle	16/0	12	10	2	1.0	3.0	0	0	0.0	0	0	1	0	0	0
2011 Seattle	15/15	94	73	21	1.0	10.0	4	27	6.7	9	0	13	1	1	0
2012 Seattle	16/16	94	71	23	0.0	0.0	0	0	0.0	0	0	5	1	1	0
2013 Seattle	16/16	93	61	32	0.0	0.0	3	78	26.0	32	0	6	1	0	0
2014 Seattle	14/14	76	58	18	0.0	0.0	1	52	52.0	52	0	6	1	0	0
2015 Seattle	11/11	74	44	30	0.0	0.0	2	6	3.0	6	0	4	1	0	0
2016 Seattle	12/12	80	46	34	0.0	0.0	2	5	2.5	5	0	8	1	0	0
2017 Seattle	1/1	4	3	1	0.0	0.0	0	0	0.0	0	0	0	0	0	0
NFL TOTALS	101/85	527	366	161	2.0	13.0	12	168	14.0	52	0	43	6	2	0
					POS	TSEA	SON	J							
							001								
		Тас	kles		Sa	cks		-	cepti	ons					
Club	G/S			Ast				Inter	cepti Avg		TD	PD	FF	FR \	/ds
Club 2010 Seattle	G/S 2/0			Ast 0		cks		Inter	•				FF 0	FR \ 0	′ds 0
		Tkl	So		QB	cks Yds	No	Inter Yds	Avg 0.0	LG	0	0			
2010 Seattle 2012 Seattle	2/0	Tkl 0	So 0	0	QB 0.0	cks Yds 0.0	No 0	Inter Yds 0	Avg 0.0 0.0	LG 0		0	0	0	0
2010 Seattle 2012 Seattle 2013 Seattle	2/0 2/2	Tki 0 9	So 0 4	0 5 20	QB 0.0 0.0	cks Yds 0.0 0.0	No 0 0	Inter Yds 0 0	Avg 0.0 0.0 1.0	LG 0		0	0	0	0
2010 Seattle	2/0 2/2 3/3	Tki 0 9 34	So 0 4 14	0 5 20 6	QB 0.0 0.0 0.0	cks Yds 0.0 0.0 0.0	No 0 0 2	Inter Yds 0 0 2	Avg 0.0 0.0 1.0	LG 0 0 2	0 0 0	0 0 0 6 1	0 0 0	0 0 0	0 0 0
2010 Seattle 2012 Seattle 2013 Seattle 2014 Seattle	2/0 2/2 3/3 3/3	Tkl 0 9 34 25	So 0 4 14 19	0 5 20 6 4	QB 0.0 0.0 0.0 0.0	cks Yds 0.0 0.0 0.0 0.0	No 0 2 1	Inter Yds 0 0 2 90	Avg 0.0 0.0 1.0 90.0	LG 0 2 90t		0 0 6 1	0 0 0 0	0 0 0 0	0 0 0 0

CHANCELLOR'S SINGLE-GAME HIGHS

 Ff:
 1, 6
 File
 1, 6
 File
 1, 6
 File
 1, 6
 File
 1, 2
 Times, Last at Cleveland (10/23/11)
 File
 1, 2
 Times, Last at Cleveland (12/23/12)
 File
 1, 2
 Times, Last at New England (12/23/12)
 File
 1, 2
 Times, Last at New England (12/23/12)
 File
 1, 2
 Times, Last at New England (12/23/12)
 File
 1, 2
 Times, Last at New England (12/23/12)
 File
 1, 2
 Times, Last at New England (12/23/12)
 File
 1, 2
 Times, Last at New England (12/23/12)
 File
 1, 2
 Times, Last at New England (12/23/12)
 File
 1, 2
 Times, Last at New England (12/23/12)
 File
 1, 2
 Times, Last at New England (12/23/12)
 File
 New England (12/23/12)
 New Engla

ADDITIONAL STATS

Special Teams Tackles: 2010 (11, FF), 2011 (3, FF), 2012 (6, FR) 2013 (6), 2014 (2), 2015 (2), 2016 (5); Career: 35, 2 FF, 1 FR. Postseason: 2010 (1), 2012 (1), 2014 (1), 2015 (1), 2016 (1); Career: (5).

* Club Record



CLARK'S 2017 SEASON

at GB (9/10): Assisted on one of Seattle's four sacks.

CLARK'S 2017 GAME-BY-GAME

Game	G/S	т	s	Α	QB	Yds.	QH	Int.	Yds.	PD	FF	FR	Yds.
at GB (9/10)	1/0	1	0	1	0.5	3.5	1	0	0	0	0	0	0
Totals	1/0	1	0	1	0.6	3.5	1	0	0	0	0	0	0

CLARK'S NFL RECORD

		Tao	kles	5	Sac	ks	I	nterc	eptio	ns					
Club	G/S	Tkl	So	Ast	QB	Yds	No	Yds	Ávg	LG	TD	PD	FF	FR	Yds
2015 Seattle	15/0	16	15	1	3.0	16.0	0	0	0.0	0	0	2	1	0	0
2016 Seattle	15/5	47	25	22	10.0	68.5	0	0	0.0	0	0	1	2	1	27
2017 Seattle	1/0	1	0	1	0.5	3.5	0	0	0.0	0	0	0	0	0	0
NFL TOTALS	31/5	64	40	24	13.5	88.0	0	0	0.0	0	0	3	3	1	27
				_				_							
					POST	ISEA	SON	1							
		Тас	kles		Sac	ks		Inter	cepti	ons					
Club	G/S	Tkl	So	Ast	QB	Yds	No	Yds	Avg	LG	TC) PD	FF	FR \	Y ds
2015 Seattle	2/0	3	2	1	1.0	10.0	0	0	0.0	0) () 1	0	0	0
2016 Seattle	2/0	1	1	0	1.0	6.0	0	0	0.0	0) (0 0	1	0	0
NFL TOTALS	4/0	4	3	1	2.0	16.0	0	0	0.0	0) () 1	1	0	0

CLARK'S SINGLE-GAME HIGHS

Tackles: 6, at New Orleans (10/30/16) Sacks: 2, 2 Times, Last at L.A. (9/18/16) Interceptions: None **FF:** 1, 3 Times, at San Francisco (1/1/17) **FR:** 1 at San Francisco (1/117)



• Played in 20 games with 3 starts for the Patriots from 2015-16. Tallied 29 tackles (25 solo), 8 pass-

· Played in two postseason games in the 2015

season, logging 7 tackles (7 solo) and 2 passes

COLLEGE: Started 38-of-50 games he appeared

in at Tennessee and compiled five interceptions in

his collegiate career. As a senior in 2014, tied for

fourth in the SEC with four interceptions. Became

the first true freshman DB to start for the Vols

PERSONAL: Participated in track and field in

es defensed and 1 fumble recovery.

NFL TRANSACTIONS:

 05/08/15:
 Signed with Minnesota as undrafted rookie free agent

 08/31/15:
 Waived by Minnesota

 09/04/15:
 Signed with New England as FA

 09/05/15:
 Waived by New England

 09/07/15:
 Signed to Seattle PS

 09/09/15:
 Released from Seattle PS

 09/09/15:
 Signed with New England as FA

 04/12/16:
 Re-signed with New England

 03/16/17:
 Re-signed with New England

 09/01/17:
 Traded to Seattle

NFL CAREER HIGHLIGHTS:

• Originally signed with Minnesota as an undrafted free agent in 2015. addition to football in high school. Born March 27, 1993.

COLEMAN'S 2017 SEASON

at GB (9/10): Saw action as an extra defensive back and on special teams. Had two solo stops and a pass defensed.

defensed.

since Eric Berry.

COLEMAN'S 2017 GAME-BY-GAME

Game	G/S	т	S	Α	QB	Yds.	QH	Int.	Yds.	PD	FF	FR	Yds.
at GB (9/10)	1/0	2	2	0	0.0	0.0	0	0	0	1	0	0	0
Totals	1/0	2	2	0	0.0	0.0	0	0	0	1	0	0	0

COLEMAN'S NFL RECORD

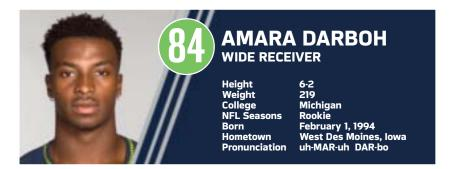
		Та	ackle	s	Sa	cks		Interd	eptio	ns					
Club	G/S	Tkl	So	Ast	QB	Yds	No	Yds	Avg	LG	TD	PD	FF	FR `	Yds
2015 New England	10/2	21	17	4	0.0	0.0	0	0	0.0	0	0	5	0	1	0
2016 New England	10/1	8	8	0	0.0	0.0	0	0	0.0	0	0	3	0	0	0
2017 Seattle	1/0	2	2	0	0.0	0.0	0	0	0.0	0	0	1	0	0	0
NFL TOTALS	21/3	31	27	4	0.0	0.0	0	0	0.0	0	0	9	0	1	0
				F	POS	TSEA	SO	N							
		Та	ackle	s	Sa	cks		Interd	eptio	ns					
Club	G/S	Tkl	So	Ast	QB	Yds	No	Yds	Ávg	LG	TD	PD	FF	FR `	Yds
2015 New England	2/0	7	7	0	0.0	0.0	0	0	0.0	0	0	2	0	0	0
NFL TOTALS	2/0	7	7	0	0.0	0.0	0	0	0.0	0	0	2	0	0	0

COLEMAN'S SINGLE-GAME HIGHS

Tackles: 5, vs. Miami (10/29/15) Sacks: None INT: None FF: None FR: 1, at N.Y. Giants (11/15/15)

ADDITIONAL STATS

Special Teams Tackles: None; Career: None.



DARBOH'S 2017 SEASON

at GB (9/10): Saw action at WR and had one target.

2017	Opponent	No	Yds	Avg	LG	TD
09/10	at Green Bay	0	0	0.0	0	0
TOTAL	.S (1/0)	0	0	0.0	0	0



DAVIS' 2017 SEASON

at GB (9/10): Did not play.

2017					PASSIN	IG					
Date	Opponent	P/S	Att	Com	Yds	Pct	TD	Int	LG	Sacked	W/L Rating
09/10	at Green Bay	0/0	0	0	0	0.0	0	0	0	0/0	0.0
TOTAL	S	(0/0)	0	0	0	0.0	0	0	0	0/0	0.0
W/L rec	ord reflects game	es starteo	only								

2017	RUSHING										
Date	Opponent	P/S	Att	Yds	Avg	LG	TD				
09/10	at Green Gay	0/0	0	0	0.0	0	0				
TOTALS		(0/0)	0	0	0.0	0	0				

A. DAVIS' NFL RECORD

	PASSING												
Year	Club	G/S	Att	Comp	Yds	Pct	TD	Int	LG	Sacked	Rate		
2012	St. Louis	0/0	0	0	0	0.0	0	0	0	0/0	0.0		
2013	St. Louis	0/0	0	0	0	0.0	0	0	0	0/0	0.0		
2014	St. Louis	10/8	284	180	2,001	63.4	12	9	59t	29/179	85.1		
2015	Cleveland	3/2	94	56	547	59.6	1	3	42t	11/96	66.2		
2016	Denver	0/0	0	0	0	0.0	0	0	0	0/0	0.0		
2017	Seattle	0/0	0	0	0	0.0	0	0	0	0/0	0.0		
NFL T	OTALS	13/10	378	236	2,548	62.4	13	12	59t	40/275	80.4		
				R	JSHING								
Year	Club	G/S	At	t Yds	Avg	LG	TD						
2012	St. Louis	0/0	C) 0	0.0	0	0						
2013	St. Louis	0/0	C) 0	0.0	0	0						
2014	St. Louis	10/8	16	36	2.3	12	0						
2015	Cleveland	3/2	7	7 33	4.7	17	0						
2016	Denver	0/0	C) 0	0.0	0	0						
2017	Seattle	0/0	C) 0	0.0	0	0						
NFL T	OTALS	13/10	23	69	3.0	17	0						

A. DAVIS' SINGLE-GAME HIGHS

Attempts:	49 at Philadelphia	(10/5/14)
Completions:	30 vs. Dallas	(9/21/14)
Completion %:*	85.0 vs. Seattle (17/20)	(10/19/14)
Yards:	375 at Philadelphia	(10/5/14)
Longest, No TD:	43, 2 Times, Last at Kansas City	(10/26/14)
Longest TD:	59 at Arizona	(11/9/14)
Most TDs:	3, 2 Times, Last at Philadelphia	(10/5/14)
Highest Pass Rating (Home):	132.3 vs. Seattle	(10/19/14)
Highest Pass Rating (Away):	103.7 at Philadelphia	(10/5/14)
Interceptions:	2, 4 Times, Last vs. Pittsburgh	(1/3/16)
Rushes:	3, 4 Times Last vs. Pittsburgh	(1/3/16)
Rushing Yds.:	30 at Philadelphia	(10/5/14)
Longest Rush:	17 vs. Pittsburgh	(1/3/16)
Rushing TD:	None	

A. DAVIS' GAME-BY-GAME

2012					PASSIN	IG							
Date 9/9	Opponent at Detroit	P/S Did	Att Not Pla	Com av	Yds	Pct	TD	Int	LG	Sacked	W/L R	ating	
Games 2 TOTALS	-16	Inac (0/0)		0	0	0.0	0	0	0	0/0	0-0	0.0	
W/L reco	ord reflects garr	nes started	only										
2013					PASSI	IG							

:013			PASSI	NG	

Date	Opponent	P/S	Att	Com	Yds	Pct	TD	Int	LG	Sacked	W/L R	ating	
Games ⁻	1-7	Not v	vith a te	eam									
Games 8	3-16	Did N	lot Play										
TOTALS	5	(0/0)	0	0	0	0.0	0	0	0	0/0	0-0	0.0	
W/L reco	ord reflects gam	es started	only										

2014					PASSI	NG						
Date	Opponent	P/S	Att	Com	Yds	Pct	TD	Int	LG	Sacked	W/L F	Rating
09/07	Minnesota	1/0	23	16	192	69.6	0	1	28	4/21		76.7
09/14	at Tampa Bay	1/1	29	22	235	75.9	0	0	27	2/15	W	99.1
09/21	Dallas	1/1	42	30	327	71.4	3	2	51t	0/0	L	98.0
10/05	at Philadelphia	1/1	49	29	375	59.2	3	0	43	4/34	L	103.7
10/13	San Francisco	1/1	42	21	236	50.0	1	1	39	5/20	L	65.2
10/19	Seattle	1/1	20	17	155	85.0	2	0	30	0/0	W	132.3
10/26	at Kansas City	1/1	25	15	160	60.0	1	1	43	7/44	L	75.4
11/02	at San Franciso	co 1/1	24	13	105	54.2	1	2	21t	1/3	W	44.6
11/09	at Arizona	1/1	30	17	216	56.7	1	2	59t	6/42	L	62.6
11/30	Oakland	1/0	0	0	0	0.0	0	0	0	0/0		0.0
TOTALS W/L rec	3 ord reflects game	(10/8) es started	284 I only	180	2,001	63.4	12	9	59t	29/179	3-5	85.1

2014	R	USHII	NG				
Date	Opponent	P/S	Att	Yds	Avg	LG	TD
09/07	Minnesota	1/0	1	0	0.0	0	0
09/14	at Tampa Bay	1/1	1	0	0.0	0	0
09/21	Dallas	1/1	2	-1	-0.5	0	0
10/05	at Philadelphia	1/1	3	30	10.0	12	0
10/13	San Francisco	1/1	1	-1	-1.0	-1	0
10/19	Seattle	1/1	2	-2	-1.0	-1	0
10/26	at Kansas City	1/1	1	1	1.0	1	0
11/02	at San Francisco	1/1	2	9	4.5	10	0
11/09	at Arizona	1/1	3	0	0.0	3	0
11/30	Oakland	1/0	0	0	0.0	0	0
TOTALS		(10/8)	16	36	2.3	12	0

A. DAVIS' GAME-BY-GAME

2015				PASSII	NG						
Date Opponent	P/S	Att	Com	Yds	Pct	TD	Int	LG	Sacked	W/L F	Rating
11/30 Baltimore	1/0	10	7	77	70.0	1	0	42t	1/8		125.8
12/06 Cincinnati	1/1	38	25	230	65.8	0	1	24	3/25	L	71.2
01/03/16 Pittsburgh	1/1	46	24	240	52.2	0	2	42	7/63	L	49.2
TOTALS	(3/2)	94	56	547	59.6	1	3	42t	11/96	0-2	66.2
W/L record reflects gar	nes starteo	l only									

2015 RUSHING

Opponent	P/S	Απ	ras	Avg	LG	ID	
Baltimore	1/0	1	7	7.0	7	0	
Cincinnati	1/1	3	4	1.3	8	0	
Pittsburgh	1/1	3	22	7.3	17	0	
	(3/2)	7	33	4.7	17	0	
	Baltimore	Baltimore1/0Cincinnati1/1Pittsburgh1/1	Baltimore1/01Cincinnati1/13Pittsburgh1/13	Baltimore 1/0 1 7 Cincinnati 1/1 3 4 Pittsburgh 1/1 3 22	Baltimore 1/0 1 7 7.0 Cincinnati 1/1 3 4 1.3 Pittsburgh 1/1 3 22 7.3	Baltimore 1/0 1 7 7.0 7 Cincinnati 1/1 3 4 1.3 8 Pittsburgh 1/1 3 22 7.3 17	Baltimore 1/0 1 7 7.0 7 0 Cincinnati 1/1 3 4 1.3 8 0 Pittsburgh 1/1 3 22 7.3 17 0



TERENCE GARVIN LINEBACKER

Height6-3Weight235CollegeWest VirginiaSeasonsNFL 5th, Seahawks 1stBornJanuary 1, 1991HometownUpper Marlboro, Md.

GARVIN'S 2017 SEASON

at GB (9/10): Started first game for Seattle and had three tackles, including a sack - first solo sack of his career.

				GAF	RVIN'S	S 2017	GAM	E-BY-G	AME				
Game	G/S	т	S	Α	QB	Yds.	QH	Int.	Yds.	PD	FF	FR	Yds.
at GB (9/10)	1/1	3	1	2	1.0	6.0	2	0	0	0	0	0	0
Totals	1/1	3	1	2	1.0	6.0	2	0	0	0	0	0	0

GARVIN'S															
		Т	ackl	es	Sa	cks		Interc	eptio	ns					
Club	G/S	Tkl	So	Ast	QB	Yds	No	Yds	Avg	LG	TD	PD	FF	FR `	Yds
2013 Pittsburgh	15/1	2	2	0	0.0	0.0	0	0	0.0	0	0	0	0	0	0
2014 Pittsburgh	16/0	0	0	0	0.0	0.0	0	0	0.0	0	0	0	0	0	0
2015 Pittsburgh	12/0	0	0	0	0.0	0.0	0	0	0.0	0	0	0	0	0	0
2016 Washington	16/0	8	6	2	0.5	4.0	0	0	0.0	0	0	0	0	0	0
2017 Seattle	1/1	3	1	2	1.0	6.0	0	0	0.0	0	0	0	0	0	0
NFL TOTALS	60/2	13	9	4	1.5	10.0	0	0	0.0	0	0	0	0	0	0
					POS	TSEA	SO	N							
		Т	ackl	es	Sa	cks		Interc	eptio	ns					
Club	G/S	Tkl	So	Ast	QB	Yds	No	Yds	Avg	LG	TD	PD	FF	FR `	Yds
2014 Pittsburgh	1/0	0	0	0	0.0	0.0	0	0	0.0	0	0	0	0	0	0
2015 Pittsburgh	2/0	0	0	0	0.0	0.0	0	0	0.0	0	0	0	0	0	0
NFL TOTALS	3/0	0	0	0	0.0	0.0	0	0	0.0	0	0	0	0	0	0

GARVIN'S SINGLE-GAME HIGHS

Tackles: 5, at Chicago (12/24/16) Sacks: 1, at Green Bay (9/10/17) INT: None FF: None FR: None

ADDITIONAL STATS

Special Teams Tackles: 2013 (9), 2014 (15), 2015 (9), 2016 (8); Career: (41).

25 Seahawks 2017 Media Guide



GLOWINSKI'S 2017 SEASON

at GB (9/10): Started at RG.



JIMMY GRAHAM TIGHT END

6-7 265 Miami (Fla.) NFL 8th, Seahawks 3rd November 24, 1986 Goldsboro, N.C. Hometown

GRAHAM'S 2017 SEASON

at GB (9/10): Had three receptions for 8 yards. Reception total put him over 500 for his career.

Height Weight College Seasons

Born

GLO	DWIN	SKI'S	NFL	RECORD
Year	Team	_	GP/GS	Postseason

NFL TOTALS	-	26/18	2/2
2017 Seattle	_	1/1	
2016 Seattle	_	16/16	2/2
2015 Seattle	_	9/1	0/0

2017	Opponent	No	Yds	Avg	LG	TD	
09/10	at Green Bay	3	8	2.7	6	0	
TOTAL	_S (1/1)	3	8	2.7	6	0	

GR	AHAM'S	S NFL	RE	COR	D							
			Re	ceiving					R	ushing		
	Club	G/S	No	Yds	Avg	LG	TD	Att	Yds	Avg	LG	TD
2010	New Orleans	15/5	31	356	11.5	52	5	1	3	3.0	3	0
2011	New Orleans	16/11	99	1,310	13.2	59	11	0	0	0.0	0	0
2012	New Orleans	15/9	85	982	11.6	46	9	0	0	0.0	0	0
2013	New Orleans	16/12	86	1,215	14.1	56t	16	0	0	0.0	0	0
2014	New Orleans	16/13	85	889	10.5	29	10	0	0	0.0	0	0
2015	Seattle	11/11	48	605	12.6	45	2	0	0	0.0	0	0
2016	Seattle	16/15	65	923	14.2	42	6	1	0	0.0	0	0
2017	Seattle	1/1	3	8	2.7	6	0	0	0	0.0	0	0
NFL T	OTALS	106/77	502	6,288	12.6	59	59	2	3	1.5	0	0
				POS	TSEAS	SON						
			R	eceiving	3				R	ushing		
	Club	G/S	No	Yds	Avg	LG	TD	Att	Yds	Avg	LG	TD
2011	New Orleans	2/2	12	158	13.2	66t	3	0	0	0.0	0	0
2013	New Orleans	2/1	4	52	13.0	21	0	0	0	0.0	0	0
2015	Seattle			Reserve (
2016	Seattle	2/2	6	59	9.8	14	1	0	0	0.0	0	0
NFL T	OTALS	6/5	22	269	12.2	66t	4	0	0	0.0	0	0

GRAHAM'S SINGLE-GAME HIGHS

Most Receptions: 10, 5 Times, Last vs. SF (11/9/14) Longest Reception: 59, at Jacksonville (10/2/11)

Most Receiving Yards: 179, at Tampa Bay (9/15/13) Most TDs: 2, 13 Times, Last vs. Buffalo (11/7/16)

ADDITIONAL STATS

Special Teams: 2010: Tackles (1). Career: Tackles 1.

100-YARD RECEIVING GAMES (17)

Yards	Opponent	Date	Rec.	Avg.	LG	TD
179	Tampa Bay	9/15/13	10	17.9	56t	1
146	Atlanta	11/11/12	7	20.9	46	2
140	Carolina	10/18/15	8	17.5	45	0
135	at Chicago	10/6/13	10	13.5	38	0
134	Arizona	9/22/13	9	14.9	29	2
132	at Jacksonville	10/2/11	10	13.2	59	1
129	at Carolina	10/9/11	8	16.1	30	0
124	at Tampa Bay	10/16/11	7	17.7	43	0
118	at Cleveland	9/16/14	10	11.8	23	2
115	Carolina	12/30/12	9	12.8	27	1
115	at N.Y. Jets	11/3/13	9	12.9	51t	2
113	at N.Y. Jets	10/2/16	6	18.8	27	0
103	Buffalo	11/7/16	8	12.9	18t	2
100	Houston	9/25/11	4	25.0	32	1
100	Miami	9/30/13	4	25.0	43t	2
100	at Atlanta	11/21/13	5	20.0	44t	1
100	San Francisco	9/25/16	6	16.7	40	1

GRAHAM'S GAME-BY-GAME RECEIVING

2010	Opponent	No	Yds	Avg	LG	TD	2011	Opponent	No	Yds	Avg	LG	TD
9/9	Minnesota	D	id Not	Play			9/8	at Green Bay	4	56	14.0	21	1
9/20	at San Francisco	0	0	0.0	0	0	9/18	Chicago	6	79	13.2	31	0
9/26	Atlanta	0	0	0.0	0	0	9/25	Houston	4	100	25.0	32	1
10/3	Carolina	0	0	0.0	0	0	10/2	at Jacksonville	10	132	13.2	59	1
10/10	at Arizona	0	0	0.0	0	0	10/9	at Carolina	8	129	16.1	30	0
10/17	at Tampa Bay	1	11	11.0	11	0	10/16	at Tampa Bay	7	124	17.7	43	0
10/24	Cleveland	4	38	9.5	14	0	10/23	Indianapolis	6	54	9.0	16	2
10/31	Pittsburgh	0	0	0.0	0	0	10/30	at St. Louis	4	39	9.8	13	0
11/7	at Carolina	3	49	16.3	19t	1	11/6	Tampa Bay	6	78	13.0	23	0
11/21	Seattle	5	72	14.4	27	0	11/13	at Atlanta	7	82	11.7	29	1
11/25	at Dallas	3	23	7.7	14	0	11/28	N.Y. Giants	5	84	16.8	29t	2
12/5	at Cincinnati	3	72	24.0	52	0	12/4	Detroit	8	89	11.1	16	0
12/12	St. Louis	1	21	21.0	21	0	12/11	at Tennessee	5	55	11.0	33	0
12/19	at Baltimore	5	29	5.8	18t	2	12/18	at Minnesota	7	70	10.0	18	1
12/27	at Atlanta	4	26	6.5	10	1	12/26	Atlanta	4	42	10.5	17	1
1/2/11	Tampa Bay	2	15	7.5	11	1	1/1/12	Carolina	8	97	12.1	29	1
TOTAL	.S (15/5)	31	356	11.5	52	5	TOTAL	.S (16/11)	99	1310	13.2	59	11
							1/7	Detroit	7	55	7.9	14	1
							1/14	at San Francisco	5	103	20.6	66t	2
							PLAYO	OFF TOTALS (2/2)	12	158	13.2	66t	3

2012 9/9 9/16 9/23 9/30 10/7 10/21 10/28 11/11 11/18 11/25 11/29 12/9 12/9 12/9 12/23 12/30 TOTAL	Opponent Washington at Carolina Kansas City at Green Bay San Diego at Tampa Bay at Denver Philadelphia Atlanta at Oakland San Francisco at Atlanta at N.Y. Giants Tampa Bay at Dallas Carolina S (15/9)	No 6 7 4 7 1 1 5 8 7 6 4 4 5 5 7 9 85	Yds 85 71 16 76 4 nactive 63 72 146 29 33 59 56 69 88 115 982	Avg 14.2 10.1 4.0 (ankle) 12.6 9.0 20.9 4.8 8.3 14.8 11.2 13.8 12.6 12.8 11.6	LG 23 17 7 24 4 20 17 46 10 12 25 27 24 26 27 46	TD 1 1 0 0 1 1 2 1 0 0 0 0 0 0 0 0 1 9		Opponent Atlanta at Tampa Bay Arizona Miami at Chicago at New England Buffalo at N.Y. Jets Dallas San Francisco at Atlanta at Seattle Carolina at St. Louis at Carolina Tampa Bay		Yds 45 179 134 100 135 0 37 116 59 41 100 42 58 25 73 71 1215	Avg 11.3 17.9 14.9 25.0 13.5 0.0 12.3 12.9 11.8 6.8 20.0 14.0 9.7 12.5 14.6 14.2 14.1	LG 21 56t 29 43t 38 0 15t 51t 26 13 44t 20 22 13 46 33 56t	TD 1 1 2 2 0 0 2 2 0 0 1 1 2 0 0 1 1 2 0 0 1 1 2 2 0 0 0 2 2 0 0 1 1 2 2 0 0 0 1 1 2 2 0 0 0 1 1 2 2 0 0 0 1 1 1 2 2 0 0 0 1 1 1 1 2 2 0 0 0 1 1 1 1 1 1 1 1 1 1 1 1 1
							1/4 1/8	at Philadelphia at Seattle	3 1	44 8	14.7 8.0	21 8	0 0
								OFF TOTALS (2/1)	4	52	13.0	21	0
									·				•
2014 9/7 9/14 9/21 9/28 10/5 10/19 10/26 10/30 11/9 11/16 11/24 11/30 12/7 12/15 12/21 12/28 TOTAL	Opponent at Atlanta at Cleveland Minnesota at Dallas Tampa Bay at Detroit Green Bay at Carolina San Francisco Cincinnati Baltimore at Pittsburgh Carolina at Chicago Atlanta at Tampa Bay S (16/13)	No 8 10 6 8 2 0 5 7 10 3 6 0 3 5 6 6 85	Yds 82 118 54 86 36 36 0 59 83 76 29 83 76 29 47 0 25 87 53 54 889	Avg 10.3 11.8 9.0 10.8 18.0 0.0 11.8 11.9 7.6 9.7 7.8 0.0 8.3 17.4 8.3 17.4 8.3 9.0 10.5	LG 17 23 15 17 23 0 22t 27 15 13 11 0 0 29 5 14 29	TD 2 0 1 0 1 1 2 0 0 1 1 2 0 0 0 1 1 2 0 0 1 1 2 0 0 1 1 2 0 0 1 1 2 0 0 1 1 2 0 0 1 1 0 0 1 1 2 0 0 1 1 1 2 0 0 1 1 1 2 0 0 1 1 1 2 0 0 1 1 1 2 0 0 0 1 1 1 2 0 0 0 1 1 1 2 0 0 0 1 1 1 2 0 0 0 1 1 1 2 0 0 0 1 1 1 2 0 0 0 1 1 1 2 0 0 0 0 1 1 1 2 0 0 0 0 0 0 1 1 1 2 0 0 0 0 0 0 0 0 0 0 0 0 0	2015 9/13 9/20 9/27 10/5 10/11 10/18 10/22 11/1 11/15 11/29 TOTAL	Opponent at St. Louis at Green Bay Chicago Detroit at Cincinnati Carolina at San Francisco at Dallas Arizona San Francisco Pittsburgh -S (11/11)	No 6 1 7 4 3 8 2 7 3 3 4 4 8 4 8 4 8	Yds 51 11 83 29 30 140 31 75 41 39 75 605	Avg 8.5 11.0 11.9 7.3 10.0 17.5 15.5 10.7 13.7 13.0 18.8 12.6	LG 19 11 30t 22 45 23 19 30 20 36 45	TD 1 0 1 0 0 0 0 0 0 0 2
	Opponent Miami at L.A. Rams San Francisco at N.Y. Jets Atlanta at Arizona at New Orleans Buffalo at New England Philadelphia at Tampa Bay Carolina at Green Bay L.A. Rams Arizona at San Francisco S (16/15) Detroit at Atlanta S (2/2)	No 1 3 6 6 6 5 3 8 4 3 6 6 1 1 2 4 6 5 3 3 3 3 6 6 6 5 5 3 8 4 3 6 6 6 6 5 5 3 8 4 3 6 6 6 6 6 6 6 6 6 6 6 6 6 6 6 6 6 6	Yds 11 42 100 113 89 53 34 103 48 46 67 63 16 67 63 16 67 63 31 43 64 923 37 22 59	Avg 11.0 14.0 16.7 18.8 14.8 10.6 11.3 12.9 12.0 15.3 11.2 10.5 16.0 31.0 21.4 16.0 31.0 21.4 12.3 7.3 9.8	LG 11 17 40 27 25 14 15 18t 19 35t 21 18 16 31 37t 42 42 14 11 14	TD 0 1 0 0 0 2 0 1 0 1 0 1 0 1 0 1 0 0 1 0 1							



GRIFFIN'S 2017 SEASON

at GB (9/10): Saw first NFL action in nickel, but was forced to play CB in base after starter Jeremy Lane was ejected. Had 10 solo stops and a pass defensed.

GRIFFIN'S 2017 GAME-BY-GAME

Game	G/S	т	s	Α	QB	Yds.	QH	Int.	Yds.	PD	FF	FR	Yds.
at GB (9/10)	1/0	10	10	0	0.0	0.0	0	0	0	1	0	0	0
Totals	1/0	10	10	0	0.0	0.0	0	0	0	1	0	0	0



DELANO HILL

it	6-1
ht	216
ge	Michigan
easons	Rookie
	November 26, 1995
town	Detroit, Mich.
Inciation	duh-LAY-no

HILL'S 2017 SEASON

at GB (9/10): Inactive

HILL'S 2017 GAME-BY-GAME

Game	G/S	т	s	Α	QB	Yds.	QH	Int.	Yds.	PD	FF	FR	Yds.
at GB (9/10)		Inac	ctive										
Totals	0/0	0	0	0	0.0	0.0	0	0	0	0	0	0	0



IFEDI'S 2017 SEASON

at GB (9/10): Started at RT.

GERMAIN IFEDI GUARD/TACKLE

6-5 325 Texas A&M NFL 2nd, Seahawks 2nd June 2, 1994 Houston, Texas Jermaine ih-FEH-dee

LUKE JOECKEL GUARD/TACKLE

Height Weight

College

Seasons

Born

6-6 307 Texas A&M NFL 5th, Seahawks 1st November 6, 1991 Arlington, Texas JOKE-ull Hometown Pronunciation

JOECKEL'S 2017 SEASON

at GB (9/10): Made first start with Seattle at LG.

JOECKEL'S NFL RECORD

Year	Team	_	GP/GS	Postseason
2013	Jacksonville	_	5/5	-
2014	Jacksonville	_	16/16	-
2015	Jacksonville	_	14/14	-
2016	Jacksonville	_	4/4	
2017	Seattle	_	1/1	
NFL 1	TOTALS	_	40/40	-

IFEDI'S	NFL	. REC	ORD
Year Team	_	GP/GS	Postseason
2016 Seattle	_	13/13	2/2
2017 Seattle	_	1/1	
NFL TOTALS	-	14/14	2/2



JONES' 2017 SEASON

at GB (9/10): Saw first NFL action in defensive line rotation and intercepted Aaron Rodgers and returned it 64 yards for an apparent TD before a penalty negated the return. Also had one solo stop and a pass defensed.

JONES' 2017 GAME-BY-GAME

Game	G/S	т	s	Α	QB	Yds.	QH	Int.	Yds.	PD	FF	FR	Yds.
at GB (9/10)	1/0	1	1	0	0.0	0.0	0	1	24	1	0	0	0
Totals	1/0	1	1	0	0.0	0.0	0	1	24	1	0	0	0



DION JORDAN

6-6 275 Oregon s NFL 4th, Seahawks 1st March 5, 1990 wn Chandler, Ariz.

JORDAN'S 2017 SEASON

Began the season on NFI.

JORDAN'S NFL RECORD

			Ta	ckle	s	Sa	cks		Interc	eptio	ns					
	Club	G/S	Tkl	So	Ast	QB	Yds	No	Yds	Ávg	LG	TD	PD	FF	FR \	íds 🖌
2013	Miami	16/0	24	18	6	2.0	18.0	0	0	0.0	0	0	2	0	0	0
2014	Miami	10/1	13	13	0	1.0	7.0	0	0	0.0	0	0	1	0	0	0
2015						5	Suspen	ded	by NF	Ľ						
2016	Miami	0/0			R	eserv	/e/Non	-Foo	tball li	njury l	_ist					
2017	Seattle	0/0														
NFL	TOTALS	26/1	37	31	6	3.0	25.0	0	0	0	0	0	3	0	0	0

JORDAN'S SINGLE-GAME HIGHS

 Tackles: 4 at Buffalo (12/22/13)
 FI

 Sacks: 1.0 three times, last vs. Minnesota (12/21/14)
 FI

 Int.: None
 FI

FF: None FR: None



LACY'S 2017 SEASON

at GB (9/10): Saw action in first game with Seattle against his former team the Packers.

			F	lushing					Receiv	ing		
2017	Opponent	Att	Yds	Avg	LG	TD	Rec	Yds	Avg	ĽG	TD	Total
09/10	at Green Bay	5	3	0.6	6	0	0	0	0.Ō	0	0	3
TOTAL	S (1/0)	5	3	0.6	6	0	0	0	0.0	0	0	3

LACY'S NFL RECORD

				Rus	shing				R	eceivi	۱g	
	Club	G/S	Att	Yds	Avg	LG	TD	No	Yds	Avg	LG	TD
2013	Green Bay	15/15	284	1,178	4.1	60	11	35	257	7.3	34	0
2014	Green Bay	16/16	246	1,139	4.6	44t	9	42	427	10.2	67	4
2015	Green Bay	15/12	187	758	4.1	29	3	20	188	9.4	28t	2
2016	Green Bay	5/5	71	360	5.1	31	0	4	28	7.0	17	0
2017	Seattle	1/0	5	3	0.6	6	0	0	0	0.0	0	0
NFL T	OTALS	52/48	793	3,438	4.4	60	23	101	900	8.9	67	6
				1	POST	SEAS	ON					
				Rus	shing				Re	eceivin	g	
	Club	G/S	Att	Yds	Avg	LG	TD	No	Yds	Avg.	LG	TD
2013	Green Bay	1/1	21	81	3.9	8	0	2	7	3.5	4	0
2014	Green Bay	2/2	40	174	4.4	29	0	1	10	10.0	10	0
2015	Green Bay	2/2	24	152	6.3	61	1	2	2	1.0	4	0
2015 Green Bay 2/2 24 152 6.3 61 1 2 2 1.0 4 0 NFL TOTALS 5/5 85 407 4.8 61 1 5 19 3.8 10 0												

LACY'S GAME-BY-GAME

					Receiv	ing						
2013	Opponent	Att	Yds	Avg	LG	TD		Yds	Avg	ĽG	TD	Total
9/8	at San Francisco	14	41	2.9	7	1	1	31	31.0	31	0	72
9/15	Washington	1	10	10.0	10	0	0	0	0.0	0.0	0	10
9/22 10/6	at Cincinnati	23	99	4.3	13	active (c		ion) -2	-2.0	-2	0	97
10/6	Detroit at Baltimore	23	120	4.3 5.2	37	0 0	1	-2	-2.0	-2	0	125
10/13	Cleveland	23	82	3.7	13	1	5	26	5.0	7	0	125
10/20	at Minnesota	29	94	3.2	17	1	4	18	4.5	9	0	112
11/4	Chicago	22	150	6.8	56	1	0	0	0.0	ŏ	õ	150
11/10	Philadelphia	24	73	3.0	11	Ö	2	11	5.5	13	õ	84
11/17	at N.Y. Giants	14	27	1.9	5	ĭ	2	21	10.5	16	ŏ	48
11/24	Minnesota	25	110	4.4	17	1	6	48	8.0	16	Ō	158
11/28	at Detroit	10	16	1.6	4	Ó	2	23	11.5	20	Ō	39
12/8	Atlanta	20	65	3.3	11	1	3	25	8.3	16	0	90
12/15	at Dallas	21	141	6.7	60	1	4	30	7.5	34	0	171
12/22	Pittsburgh	15	84	5.6	14t	2	2	6	3.0	5	0	90
12/29	at Chicago	21	66	3.1	17	1	2	15	7.5	8	0	81
	S (15/15)		1,178	4.1	60	11	35	257	7.3	34	0	1,435
1/5	San Francisco	21	81	3.9	8	0	2	7	3.5	4	0	88
PLAYO	OFFS (1/1)	21	81	3.9	8	0	2	7	3.5	4	0	88
				Rushing					Receiv			
2014	Opponent	Att	Yds	Avg	LG	TD	Rec	Yds	Avg	ĽG	TD	Total
9/4	at Seattle	Att 12	Yds 34	Avg 2.8	LG 15	TD 0	Rec 3	Yds 11	Avg 3.7	ĽG 12	0	45
9/4 9/14	at Seattle N.Y. Jets	Att 12 13	Yds 34 43	Avg 2.8 3.3	LG 15 10	TD 0 0	Rec 3 2	Yds 11 18	Avg 3.7 9.0	ĽG 12 11	0 0	45 61
9/4 9/14 9/21	at Seattle N.Y. Jets at Detroit	Att 12 13 11	Yds 34 43 36	Avg 2.8 3.3 3.3	LG 15 10 17	TD 0 0 0	Rec 3 2 1	Yds 11 18 9	Avg 3.7 9.0 9.0	ĽG 12 11 9	0 0 0	45 61 45
9/4 9/14 9/21 9/28	at Seattle N.Y. Jets at Detroit at Chicago	Att 12 13 11 17	Yds 34 43 36 48	Avg 2.8 3.3 3.3 2.8	LG 15 10 17 10	TD 0 0 1	Rec 3 2 1 1	Yds 11 18 9 11	Avg 3.7 9.0 9.0 11.0	ĽG 12 11 9 11	0 0 0 0	45 61 45 59
9/4 9/14 9/21 9/28 10/2	at Seattle N.Y. Jets at Detroit at Chicago Minnesota	Att 12 13 11 17 13	Yds 34 43 36 48 105	Avg 2.8 3.3 3.3 2.8 8.1	LG 15 10 17 10 29	TD 0 0 1 2	Rec 3 2 1 1 3	Yds 11 18 9 11 27	Avg 3.7 9.0 9.0 11.0 9.0	ĽG 12 11 9 11 21	0 0 0 0	45 61 45 59 132
9/4 9/14 9/21 9/28 10/2 10/12	at Seattle N.Y. Jets at Detroit at Chicago	Att 12 13 11 17 13 14	Yds 34 43 36 48 105 40	Avg 2.8 3.3 3.3 2.8 8.1 2.9	LG 15 10 17 10	TD 0 0 1 2 0	Rec 3 2 1 1 3 0	Yds 11 18 9 11	Avg 3.7 9.0 9.0 11.0 9.0 0.0	ĽG 12 11 9 11 21 0	0 0 0 0	45 61 45 59 132 40
9/4 9/14 9/21 9/28 10/2	at Seattle N.Y. Jets at Detroit at Chicago Minnesota at Miami	Att 12 13 11 17 13	Yds 34 43 36 48 105	Avg 2.8 3.3 3.3 2.8 8.1	LG 15 10 17 10 29 10	TD 0 0 1 2	Rec 3 2 1 1 3	Yds 11 18 9 11 27 0	Avg 3.7 9.0 9.0 11.0 9.0	ĽG 12 11 9 11 21	0 0 0 0 0	45 61 45 59 132
9/4 9/14 9/21 9/28 10/2 10/12 10/12	at Seattle N.Y. Jets at Detroit at Chicago Minnesota at Miami Carolina	Att 12 13 11 17 13 14 12	Yds 34 43 36 48 105 40 63	Avg 2.8 3.3 2.8 8.1 2.9 5.3	LG 15 10 17 10 29 10 11	TD 0 0 1 2 0 1	Rec 3 2 1 1 3 0 3	Yds 11 18 9 11 27 0 10	Avg 3.7 9.0 9.0 11.0 9.0 0.0 3.3	ĽG 12 11 9 11 21 0 5	0 0 0 0 0 0	45 61 45 59 132 40 73
9/4 9/14 9/21 9/28 10/2 10/12 10/19 10/26	at Seattle N.Y. Jets at Detroit at Chicago Minnesota at Miami Carolina at New Orleans	Att 12 13 11 17 13 14 12 13	Yds 34 43 36 48 105 40 63 59	Avg 2.8 3.3 2.8 8.1 2.9 5.3 4.5	LG 15 10 17 10 29 10 11 19	TD 0 0 1 2 0 1 0	Rec 3 2 1 1 3 0 3 8	Yds 11 18 9 11 27 0 10 123	Avg 3.7 9.0 9.0 11.0 9.0 0.0 3.3 15.4	ĽG 12 11 9 11 21 0 5 67	0 0 0 0 0 0 0	45 61 45 59 132 40 73 182
9/4 9/14 9/21 9/28 10/2 10/12 10/19 10/26 11/9	at Seattle N.Y. Jets at Detroit at Chicago Minnesota at Miami Carolina at New Orleans Chicago	Att 12 13 11 17 13 14 12 13 14	Yds 34 43 36 48 105 40 63 59 50	Avg 2.8 3.3 2.8 8.1 2.9 5.3 4.5 3.6	LG 15 10 17 10 29 10 11 19 16	TD 0 1 2 0 1 0 1 0 1	Rec 3 2 1 1 3 0 3 8 3 3 2	Yds 11 18 9 11 27 0 10 123 68	Avg 3.7 9.0 9.0 11.0 9.0 0.0 3.3 15.4 22.7	ĽG 12 11 9 11 21 0 5 67 56t	0 0 0 0 0 0 1	45 61 45 59 132 40 73 182 118
9/4 9/14 9/21 9/28 10/2 10/12 10/19 10/26 11/9 11/16 11/23 11/30	at Seattle N.Y. Jets at Detroit at Chicago Minnesota at Miami Carolina at New Orleans Chicago Philadelphia	Att 12 13 11 17 13 14 12 13 14 10 25 21	Yds 34 43 36 48 105 40 63 59 50 69 125 98	Avg 2.8 3.3 2.8 8.1 2.9 5.3 4.5 3.6 6.9 5.0 4.7	LG 15 10 17 10 29 10 11 19 16 37 16 24	TD 0 1 2 0 1 0 1 0 1 1 0	Rec 3 2 1 1 3 0 3 8 3 2 2	Yds 11 18 9 11 27 0 10 123 68 45 13 17	Avg 3.7 9.0 9.0 11.0 9.0 0.0 3.3 15.4 22.7 15.0 6.5 8.5	ĽG 12 11 9 11 21 0 5 67 56t 32t 10t 12	0 0 0 0 0 0 0 1 1	45 61 45 59 132 40 73 182 118 114 138 115
9/4 9/14 9/21 9/28 10/2 10/12 10/19 10/19 11/16 11/23 11/30 12/8	at Seattle N.Y. Jets at Detroit at Chicago Minnesota at Miami Carolina at New Orleans Chicago Philadelphia at Minnesota New England Atlanta	Att 12 13 11 17 13 14 12 13 14 10 25 21 13	Yds 34 43 36 48 105 40 63 59 50 69 125 98 73	Avg 2.8 3.3 2.8 8.1 2.9 5.3 4.5 3.6 6.9 5.0 4.7 5.6	LG 15 10 17 10 29 10 11 19 16 37 16 24 22	TD 0 0 1 2 0 1 0 0 1 1 0 0	Rec 3 2 1 1 3 0 3 8 3 2 2 5	Yds 11 18 9 11 27 0 10 123 68 45 13 17 33	Avg 3.7 9.0 9.0 11.0 9.0 0.0 3.3 15.4 22.7 15.0 6.5 8.5 6.6	ĽG 12 11 9 11 21 0 5 67 56t 32t 10t 12 13	0 0 0 0 0 0 1 1 1 0	45 61 45 59 132 40 73 182 118 114 138 115 106
9/4 9/14 9/21 9/28 10/2 10/12 10/12 10/19 10/26 11/9 11/16 11/23 11/30 12/8 12/14	at Seattle N.Y. Jets at Detroit at Chicago Minnesota at Miami Carolina at New Orleans Chicago Philadelphia at Minnesota New England Atlanta at Buffalo	Att 12 13 11 17 13 14 12 13 14 10 25 21 13 15	Yds 34 43 36 48 105 40 63 59 50 69 125 98 73 97	Avg 2.8 3.3 2.8 8.1 2.9 5.3 4.5 3.6 6.9 5.0 4.7 5.6 6.5	LG 15 10 17 10 29 10 11 19 16 37 16 24 22 22	TD 0 0 1 2 0 1 0 0 1 1 0 1 1	Rec 3 2 1 1 3 0 3 8 3 3 2 2 5 2	Yds 11 18 9 11 27 0 10 123 68 45 13 17 33 11	Avg 3.7 9.0 9.0 11.0 9.0 0.0 3.3 15.4 22.7 15.0 6.5 8.5 6.6 5.5	ĽG 12 11 9 11 21 0 5 67 56t 32t 10t 12 13 12	0 0 0 0 0 1 1 1 0 1 0	45 61 45 59 132 40 73 182 118 114 138 115 106 108
9/4 9/14 9/21 9/28 10/2 10/12 10/19 10/26 11/9 11/16 11/23 11/30 12/8 12/14 12/21	at Seattle N.Y. Jets at Detroit at Chicago Minnesota at Miami Carolina at New Orleans Chicago Philadelphia at Minnesota New England Atlanta at Buffalo at Tampa Bay	Att 12 13 11 17 13 14 12 13 14 10 25 21 13 15 17	Yds 34 43 36 48 105 40 63 59 50 69 125 98 73 97 99	Avg 2.8 3.3 2.8 8.1 2.9 5.3 4.5 3.6 6.9 5.0 4.7 5.6 6.5 5.8	LG 15 10 17 10 29 10 11 19 16 37 16 24 22 22 44t	TD 0 0 1 2 0 1 0 1 1 0 1 1 1	Rec 3 2 1 1 3 0 3 8 3 2 2 5 2 1	Yds 11 18 9 11 27 0 10 123 68 45 13 17 33 11 5	Avg 3.7 9.0 9.0 11.0 9.0 0.0 3.3 15.4 22.7 15.0 6.5 8.5 6.6 5.5 5.0	ĽG 12 11 9 11 21 0 5 67 56t 32t 10t 12 13 12 5	0 0 0 0 0 1 1 1 0 1 0	45 61 45 59 132 40 73 182 118 114 138 115 106 108 104
9/4 9/14 9/21 9/28 10/2 10/12 10/19 10/26 11/9 11/16 11/23 11/30 12/8 12/14 12/21 12/28	at Seattle N.Y. Jets at Detroit at Chicago Minnesota at Miami Carolina at New Orleans Chicago Philadelphia at Minnesota New England Atlanta at Buffalo at Tampa Bay Detroit	Att 12 13 11 17 13 14 12 13 14 12 13 14 10 25 21 13 15 17 26	Yds 34 43 36 48 105 40 63 50 69 125 98 73 97 99 100	Avg 2.8 3.3 2.8 8.1 2.9 5.3 4.5 3.6 6.9 5.0 4.7 5.6 6.5	LG 15 10 17 10 29 10 11 19 16 37 16 24 22 22 44t 22	TD 0 0 1 2 0 1 0 0 1 1 0 1 1 1 0	Rec 3 2 1 1 3 0 3 8 3 2 2 5 2 1 3 3 3 3 3 3 3 3 3 3 3 3 3	Yds 11 18 9 11 27 0 10 123 68 45 13 17 33 11 5 26	Avg 3.7 9.0 9.0 11.0 9.0 0.0 3.3 15.4 22.7 15.0 6.5 8.5 6.6 5.5 5.0 8.7	ĽG 12 11 9 11 21 0 5 67 56t 32t 10t 12 13 12 5 15	0 0 0 0 0 1 1 1 0 1 0	45 61 45 59 132 40 73 182 118 118 118 115 106 108 104 126
9/4 9/14 9/21 9/28 10/2 10/12 10/19 10/26 11/9 11/16 11/23 11/30 12/8 12/14 12/21 12/28 TOTAL	at Seattle N.Y. Jets at Detroit at Chicago Minnesota at Miami Carolina at New Orleans Chicago Philadelphia at Minnesota New England Atlanta at Buffalo at Tampa Bay Detroit S (16/16)	Att 12 13 11 17 13 14 12 13 14 10 25 21 15 17 26 246	Yds 34 43 36 48 105 40 63 59 50 69 125 98 73 97 99 100 1,139	Avg 2.8 3.3 2.8 3.3 2.8 8.1 2.9 5.3 4.5 3.6 6.9 5.0 4.7 5.6 6.5 5.8 3.8 4.6	LG 15 10 17 29 10 11 19 16 37 16 24 22 22 44t 22 44t 22 44t	TD 0 0 1 2 0 1 0 1 1 0 1 1 1 0 1 1 9	Rec 3 2 1 1 3 0 3 8 3 2 2 5 2 1 3 42 42	Yds 11 18 9 11 27 0 10 123 68 45 13 17 33 11 5 26 427	Avg 3.7 9.0 9.0 11.0 9.0 11.0 9.0 3.3 15.4 22.7 15.0 6.5 8.5 5.0 8.7 10.2	ĽG 12 11 9 11 21 0 5 67 56t 32t 10t 12 13 12 5 15 67t	0 0 0 0 0 0 0 0 1 1 1 0 0 0 0 4	45 61 45 59 132 40 73 182 118 118 118 115 106 108 104 126 1,566
9/4 9/14 9/21 9/28 10/2 10/12 10/12 10/26 11/9 11/16 11/23 11/30 12/8 12/14 12/21 12/28 TOTAL 1/11	at Seattle N.Y. Jets at Detroit at Chicago Minnesota at Miami Carolina at New Orleans Chicago Philadelphia at Minnesota New England Atlanta at Buffalo at Tampa Bay Detroit S (16/16) Dallas	Att 12 13 11 17 13 14 12 13 14 10 25 21 13 15 17 26 246 19	Yds 34 43 36 48 105 40 63 59 50 69 125 98 73 97 99 100 1,139 101	Avg 2.8 3.3 2.8 8.1 2.9 5.3 4.5 3.6 6.9 5.0 4.7 5.6 6.5 5.8 3.8 4.6 5.3	LG 15 10 17 29 10 11 19 16 37 16 24 22 22 44t 22 24 44t 22 44t 29	TD 0 1 2 0 1 1 0 0 1 1 1 0 1 1 0 9 0	Rec 3 2 1 1 3 0 3 8 3 3 2 2 5 2 1 3 42 1 1 3 1 1 3 0 3 8 3 3 2 2 5 2 1 1 3 1 1 1 3 1 1 1 3 1 1 1 3 1 1 1 3 1 1 1 1 1 1 1 1 1 1 1 1 1	Yds 11 18 9 11 27 0 10 123 68 45 13 17 33 11 5 26 427 10	Avg 3.7 9.0 9.0 11.0 9.0 11.0 9.0 15.4 22.7 15.0 6.5 8.5 5.0 8.7 10.2 10.0	ĽG 12 11 9 11 21 0 5 67 56t 32t 10t 12 13 12 5 15 67t 10	0 0 0 0 0 0 0 0 1 1 1 1 0 0 0 0 4 0	45 61 45 59 132 40 73 182 118 114 138 115 106 108 104 126 1,566 111
9/4 9/14 9/28 10/2 10/12 10/12 10/12 10/26 11/9 11/16 11/23 11/30 12/8 12/14 12/21 12/21 12/21 TOTALL 1/11 1/18	at Seattle N.Y. Jets at Detroit at Chicago Minnesota at Miami Carolina at New Orleans Chicago Philadelphia at Minnesota New England Atlanta at Buffalo at Tampa Bay Detroit S (16/16)	Att 12 13 11 17 13 14 12 13 14 10 25 21 15 17 26 246	Yds 34 43 36 48 105 40 63 59 50 69 125 98 73 97 99 100 1,139	Avg 2.8 3.3 2.8 3.3 2.8 8.1 2.9 5.3 4.5 3.6 6.9 5.0 4.7 5.6 6.5 5.8 3.8 4.6	LG 15 10 17 29 10 11 19 16 37 16 24 22 22 44t 22 44t 22 44t	TD 0 0 1 2 0 1 0 1 1 0 1 1 1 0 1 1 9	Rec 3 2 1 1 3 0 3 8 3 2 2 5 2 1 3 42 42	Yds 11 18 9 11 27 0 10 123 68 45 13 17 33 11 5 26 427	Avg 3.7 9.0 9.0 11.0 9.0 11.0 9.0 3.3 15.4 22.7 15.0 6.5 8.5 5.0 8.7 10.2	ĽG 12 11 9 11 21 0 5 67 56t 32t 10t 12 13 12 5 15 67t	0 0 0 0 0 0 0 0 1 1 1 0 0 0 0 4	45 61 45 59 132 40 73 182 118 118 118 115 106 108 104 126 1,566

LACY'S SINGLE-GAME HIGHS

Rushing

Rush Attempts: 29 at Minnesota (10/27/13) Rush Yards: 150 vs. Chicago (11/4/13) Longest Rush: 60 at Dallas (12/15/13)

Receiving Most Rec.: 8 at New Orleans (10/26/14) Most Rec. Yards: 123 at New Orleans (10/26/14) Longest Reception: 67 at New Orleans (10/26/14) Most Rush TDs: 2 twice, last vs. Minnesota (10/2/14) Most Rec. TDs: 1 six times, last at Arizona (12/27/15)

			F	lushing					Receiv	ing		
2015	Opponent	Att	Yds	Avg	LG	TD	Rec	Yds	Avg	ĹG	TD	Total
9/13	at Chicago	19	85	4.5	16	1	2	14	7.0	9	0	99
9/20	Seattle	3	9	3.0	8	0	0	0	0.0	0	0	9
9/28	Kansas City	10	46	4.6	13	0	3	41	13.7	26	0	87
10/4	at San Francisco	18	90	5.0	15	0	1	3	3.0	3	0	93
10/11	St. Louis	13	27	2.1	8	0	1	8	8.0	8	0	35
10/18	San Diego	4	3	0.8	3	0	2	17	8.5	12	0	20
11/1	at Denver	11	38	3.5	15	1	1	9	9.0	0	0	47
11/8	at Carolina	5	10	2.0	7	0	0	0	0.0	0	0	10
11/15	Detroit				In	active (g	groin)					
11/22	at Minnesota	22	100	4.5	27	0	1	6	6.0	6	0	106
11/26	Chicago	17	105	6.2	29	0	4	34	8.5	25t	1	139
12/3	at Detriot	5	4	0.8	2	0	1	-3	-3.0	-3	0	1
12/13	Dallas	24	124	5.2	24	1	1	24	24.0	24	0	148
12/20	at Oakland	11	23	2.1	8	0	0	0	0.0	0	0	23
12/27	at Arizona	12	60	5.0	25	0	1	28	28.0	28t	1	88
1/3	Minnesota	13	34	2.6	11	0	2	7	3.5	14	0	41
TOTAL	S (15/12)	187	758	4.1	29	3	20	188	9.4	28t	2	946
1/10	at Washington	12	63	5.3	30	1	0	0	0.0	0	0	63
1/16	at Arizona	12	89	7.4	61	0	2	2	1.0	4	0	91
PLAYO	FF TOTALS (2/2)	24	152	6.3	61	1	2	2	1.0	4	0	154
			F	lushing					Receiv	ing		
2016	Opponent	Att	Yds	Avg	LG	TD	Rec	Yds	Avg	ĽG	TD	Total
9/11	at Jacksonville	14	61	4.4	28	0	1	17	17.0	17	0	78
9/18	at Minnesota	12	50	4.2	13	0	0	0	0.0	0	0	50
9/25	Detroit	17	103	6.1	25	0	1	2	2.0	2	0	105
10/9	N.Y. Giants	11	81	7.4	31	0	1	3	3.0	3	0	84
10/16	Dallas	17	65	3.8	25	0	1	6	6.0	6	0	71
Games	6-16			In	ijured F	Reserve	(ankle)					
TOTAL	S (5/5)	71	360	5.1	31	0	4	28	7.0	17	0	388



LANE'S 2017 SEASON

at GB (9/10): Started at RCB in base and had one solo tackle before being ejected after apparently throwing a punch at an opponent.

LANE'S 2017 GAME-BY-GAME

Game	G/S	т	s	Α	QB	Yds.	QH	Int.	Yds.	PD	FF	FR	Yds.
at GB (9/10)	1/1	1	1	0	0.0	0.0	0	0	0	0	0	0	0
Totals	1/1	1	1	0	0.0	0.0	0	0	0	0	0	0	0

LANE'S NFL RECORD

		Ta	ckle	5	Sa	cks	I	Interd	eptio	ns					
Club	G/S	Tkl	So	Ast	QB	Yds	No	Yds	Avg	LG	TD	PD	FF	FR \	íds 🛛
2012 Seattle	13/3	10	5	5	0.0	0.0	0	0	0.0	0	0	0	0	0	0
2013 Seattle	15/0	12	9	3	0.0	0.0	0	0	0.0	0	0	4	0	0	0
2014 Seattle	7/1	12	8	4	0.0	0.0	0	0	0.0	0	0	3	1	0	0
2015 Seattle	6/2	11	10	1	0.0	0.0	2	60	30.0	54	0	6	0	0	0
2016 Seattle	16/9	46	33	13	0.0	0.0	0	0	0.0	0	0	3	0	0	0
2017 Seattle	1/1	1	1	0	0.0	0.0	0	0	0.0	0	0	0	0	0	0
NFL TOTALS	58/16	92	66	26	0.0	0.0	2	60	30.0	54	0	16	1	0	0

POSTSEASON

		Та	ackle	s	Sa	cks		Inter	ceptio	ns					
Club	G/S	Tkl	So	Ast	QB	Yds	No	Yds	Avg	LG	TD	PD	FF	FR \	Y ds
2012 Seattle	2/0			5	Speci	al Tear	ns On	ly							
2013 Seattle	3/0	1	1	0	0.0	0.0	0	0	0.0	0	0	0	0	0	0
2014 Seattle	3/0	7	5	2	0.0	0.0	1	14	14.0	14	0	1	0	0	0
2015 Seattle	2/1	4	2	2	0.0	0.0	0	0	0.0	0	0	1	0	0	0
2016 Seattle	2/1	7	5	2	0.0	0.0	0	0	0.0	0	0	0	0	0	0
NFL TOTALS	12/2	19	13	6	0.0	0.0	1	14	14.0	14	0	2	0	0	0

LANE'S SINGLE-GAME HIGHS

Tackles: 7 at Arizona (10/23/16) Sacks: None Int.: 1 twice, last at Arizona (1/3/16) FF: 1 vs. Arizona (11/23/14) FR: None

ADDITIONAL STATS

Special Teams Tackles: 2012 (5), 2013 (13), 2014 (1), 2015 (1), 2016 (3); Career: (23). Postseason Special Teams Tackles: 2012 (2), 2013 (3), 2014 (3), 2015 (0); Career: (8).



LOCKETT'S 2017 SEASON

at GB (9/10): Saw action at WR and as the punt and kickoff returner. Averaged 30.3 yards on three kickoff returns.

2017	Opponent	No	Yds	Avg	LG	TD
	at Green Bay	1	8	8.0	8	0
TOTAL	_S (1/0)	1	8	8.0	8	0

LOCKETT'S NFL RECORD

Year	Club	G/3	s	No		Yds		Avg	LC)	T)
2015	Seattle	16/		51		664		13.0	49	t	6	
2016		15/		41		597		14.6	57			
2017	Seattle	1/	0	1		8		8.8	-	8	()
NFL	TOTALS	32/1	7	93		1,269		13.6	57	t	7	7
				Kicka	off Re	turns			Punt	Retur	ns	
Year	Club	G/S	No	Yds	Avg	LG	TD	No	Yds	Avg	LG	TD
2015	Seattle	16/8	33	852	25.8	105t	1	40	379	9.5	66	1
2016	Seattle	15/9	23	606	26.3	46	0	29	243	8.4	62	0
2017	Seattle	1/0	3	91	30.3	43	0	1	7	7.0	7	0
NFL TO	DTALS	32/17	59	1,549	26.3	105t	1	70	629	8.9	66	1
					POS	TSEAS	SON					
Year	Club	G/3	s	No		Yds		Avg	LC	3	Т)
2015	Seattle	2/	0	4		110		27.5	3	5		I
NFL	TOTALS	2/	0	4		110		27.5	3	5	-	I
				Kicka	off Re	turns			Punt	Retur	ns	
Year	Club	G/S	No	Yds	Avg	LG	TD	No	Yds	Avg	LG	TD
2015	Seattle	2/0	4	104	26.0	50	0	4	18	4.5	8	0
NFL TO	DTALS	2/0	4	104	26.0	50	0	4	18	4.5	8	0

LOCKETT'S SINGLE-GAME HIGHS

 Most Rec.: 7, 2 Times, Last vs. L.A. Rams (12/15/16)
 Most Yards: 130 vs. L.A. Rams (12/15/16)

 Most TDs: 2, 2 Times, Last at Baltimore (12/13/15)
 Longest Rec.: 57t vs. L.A. Rams (12/15/16)

ADDITIONAL STATS

Rushing: 2015: (Rushed 5 times for 20 yards, 4.0 avg., with a long of 8.), 2016: (Rushed 6 times for 114 yards, 19.0 avg, with a long of 75 and 1 TD); Career: (Rushed 11 times for 134 yards, 12.2 avg, with a long of 75 and 1 TD).

LOCKETT'S GAME-BY-GAME RECEIVING

2015	Opponent	No	Yds	Avg	LG	TD	2016	Opponent	No	Yds	Avg	LG	TD
9/13	at St. Louis	4	34	8.5	12	0	9/11	Miami	3	17	5.7	6	0
9/20	at Green Bay	2	17	8.5	17	0	9/18	at L.A. Rams	4	99	24.8	53	0
9/27	Chicago	0	0	0.0	0	0	9/25	San Francisco	0	0	0.0	0	0
10/5	Detroit	4	58	14.5	23	0	10/2	at N.Y. Jets	1	13	13.0	13	0
10/11	at Cincinnati	2	29	14.5	22	0	10/16	Atlanta	3	23	7.7	10	0
10/18	Carolina	0	0	0.0	0	0	10/23	at Arizona	2	13	6.5	8	0
10/22	at San Francisco	5	79	15.8	43t	1	10/30	at New Orleans	4	32	8.0	10	0
11/1	at Dallas	3	36	12.0	16	0	11/7	Buffalo	1	17	17.0	17	0
11/15	Arizona	1	7	7.0	7	0	11/13	at New England	3	72	24.0	36	0
11/22	San Francisco	4	48	12.0	24t	2	11/20	Philadelphia	2	39	19.5	30	0
11/29	Pittsburgh	3	38	12.7	16	0	11/27	at Tampa Bay	0	0	0.0	0	0
12/6	at Minnesota	7	90	12.9	29	0	12/4	Carolina	5	63	12.6	40	0
12/13	at Baltimore	6	104	17.3	49t	2	12/11	at Green Bay	4	41	10.3	15	0
12/20	Cleveland	5	55	11.0	27t	1	12/15	L.A. Rams	7	130	18.6	57t	1
12/27	St. Louis	3	33	11.0	16	0	12/24	Arizona	2	38	19.0	28	0
1/3	at Arizona	2	36	18.0	36	0	TOTAL	LS (15/9)	41	597	14.6	57t	1
TOTAL	LS (16/8)	51	664	13.0	49t	6							
1/10	at Minnesota	1	35	35.0	35	0							
1/17	at Carolina	3	75	25.0	33t	1							
		4	440	07 5	25								

PLAYOFF TOTALS (2/0) 4 110 27.5 35 1





at GB (9/10): Saw limited action at linebacker and a key member of special teams.



BRADLEY **McDOUGALD** SAFETY

Height

Weight College

Seasons

Born

6-1 215 Kansas NFL 5th, Seahawks 1st November 15, 1990 Columbus, Ohio Hometown mick-D00-gull Pronunciation

McDOUGALD'S NFL RECORD

at GB (9/10): Saw limited action at safety and a key member of special teams.

McDONALD'S 2017 GAME-BY-GAME

Game	G/S	т	s	Α	QB	Yds.	QH	Int.	Yds.	PD	FF	FR	Yds.
at GB (9/10)	1/0	0	0	0	0.0	0.0	0	0	0	0	0	0	0
Totals	1/0	0	0	0	0.0	0.0	0	0	0	0	0	0	0

McDOUGALD'S 2017 GAME-BY-GAME

Game	G/S	т	s	Α	QB	Yds.	QH	Int.	Yds.	PD	FF	FR	Yds.
at GB (9/10)	1/0	0	0	0	0.0	0.0	0	0	0	0	0	0	0
Totals	1/0	0	0	0	0.0	0.0	0	0	0	0	0	0	0

McDONALD'S NFL RECORD

		Та	ckle	s	Sa	cks		Interd	eptio	ns					
Club	G/S	Tkl	So	Ast	QB	Yds	No	Yds	Avg	LG	TD	PD	FF	FR \	/ds
2014 Indianapolis	12/0	0	0	0	0.0	0.0	0	0	0.0	0	0	0	0	0	0
2015 Indianapolis	1/0	1	0	1	0.0	0.0	0	0	0.0	0	0	0	0	0	0
New England	1/0	0	0	0	0.0	0.0	0	0	0.0	0	0	0	0	0	0
Oakland	1/0	0	0	0	0.0	0.0	0	0	0.0	0	0	0	0	0	0
2016 Seattle	14/0	0	0	0	0.0	0.0	0	0	0.0	0	0	1	0	0	0
2017 Seattle	1/0	0	0	0	0.0	0.0	0	0	0.0	0	0	0	0	0	0
NFL TOTALS 30/		1	0	1	0.0	0.0	0	0	0.0	0	0	1	0	0	0
					POS	TSEA	SO	N							
		Та	ckle	s	Sa	cks		Interd	ceptio	ns					
Club	G/S	Tkl	So	Ast	QB	Yds	No	Yds	Avg	LG	TD	PD	FF	FR \	íds 🛛
2014 Indianapolis	3/0	0	0	0	0.0	0.0	0	0	0.0	0	0	0	0	0	0
2016 Seattle	2/0	0	0	0	0.0	0.0	0	0	0.0	0	0	0	0	0	0
2016 Seattle 2/0 0 0 NFL TOTALS 5/0 0 0				0	0.0	0.0	0	0	0.0	0	0	0	0	0	0

McDONALD'S SINGLE-GAME HIGHS

Tackles: 1 vs. New Orleans (10/25/15) Sacks: None Int.: None

FF: None FR: None

ADDITIONAL STATS

Special Teams Tackles: 2014 (13), 2015 (0), 2016 (8); Career: 21.

McDOUGALD'S NFL RECORD

			Та	Tackles Tkl So Ast (Sa	cks	I	ntero	eptio	ns					
	Club	G/S	Tkl	So	Ast	QB	Yds	No	Yds	Avg	LG	TD	PD	FF	FR \	íds 🛛
2013	Kansas City	1/0	0	0	0	0.0	0.0	0	0	0.0	0	0	0	0	0	0
	Tampa Bay	3/0	0	0	0	0.0	0.0	0	0	0.0	0	0	0	0	0	0
2014	Tampa Bay	15/5	46	37	9	0.0	0.0	1	0	0.0	0	0	7	0	0	0
2015	Tampa Bay	16/15	87	67	20	0.0	0.0	2	1	0.5	1	0	4	0	0	0
2016	Tampa Bay	16/16	91	79	12	0.0	0.0	2	32	16.0	32	0	10	0	1	6
2017	Seattle	1/0	0	0	0	0.0	0.0	0	0	0.0	0	0	0	0	0	0
NFL 1	TOTALS	52/36	224	183	41	0.0	0.0	5	33	6.6	32	0	21	0	1	6

McDOUGALD'S SINGLE-GAME HIGHS Tackles: 15 at Carolina (12/14/14)

Sacks: None Int.: 1 five times, last vs. Seattle (11/27/16) FF: None FR: 1 vs. Chicago (11/13/16)

ADDITIONAL STATS

Special Teams Tackles: 2014 (4); Career: (4).

45 Seahawks 2017 Media Guide



McDOWELL'S 2017 SEASON

Began the season on NFI.



TANNER McEVOY WIDE RECEIVER

6-6 230 Wisconsin NFL 2nd, Seahawks 2nd January 26, 1993 Hillsdale, N.J. Hometown

McEVOY'S 2017 SEASON

at GB (9/10): Saw action at WR and on special teams.

2017 09/10	Opponent at Green Bay	No 0	Yds 0	Avg 0.0	LG 0	TD 0	2016 09/11	Opponent Miami	No 0	Yds 0	Avg 0.0	LG 0	TD
	.S (1/0)	0	0	0.0	0	0	09/18	at L.A. Rams	-	nactive		0	0
10174		v	v	0.0	v	v	09/25	San Francisco	0	0	0.0	0	0
							10/02	at N.Y. Jets	1	42	42.0	42t	1
							10/16	Atlanta	- i	17	17.0	17	Ö
							10/23	at Arizona	1	10	10.0	10	0
							10/20	at New Orleans	0	0	0.0	0	0
							11/07	Buffalo	Ő	0	0.0	Ő	Ő
							11/13	at New England	•	nactive		0	0
							11/20	Philadelphia	0	0	0.0	0	0
							11/27	at Tampa Bay	Ő	0	0.0	Ő	Ő
							12/04	Carolina	1	14	14.0	14	Ő
							12/11	at Green Bay	3	41	13.7	21t	1
							12/15	L.A. Rams	0	0	0.0	0	Ö
							12/13	Arizona	0	0	0.0	0	0
								at San Francisco	2	16	8.0	9	Ő
								.S (14/0)	9	140	15.6	42t	2
							01/07	Detroit	0	0	0.0	-21	0
							01/14	at Atlanta	0	0	0.0	0	0
								-S (2/0)	0	0	0.0	0	0
							IUIA	-0 (2/0)	U	0	0.0	0	J

Height Weight College

Seasons

Born

McE	voy's	NFL I	RECO	RD									
Year	Club	G/S	No	Yds	Avg	LG	TD						
2016	Seattle	14/0	9	140	15.6	42t	2						
2017	Seattle	1/0	0	0	0.0	0	0						
NFL TO	DTALS	15/0	9	140	15.6	42t	2						
POSTSEASON													
Year	Club	G/S	No	Yds	Avg	LG	TD						
2016	Seattle	2/0	0	0	0.0	0	0						
NFL TO		2/0	0	0	0.0	0	0						

McEVOY'S SINGLE-GAME HIGHS

Most Rec.: 3 at Green Bay (12/11/16) Most TDs: 1, 2 Time, Last Green Bay (12/11/16) Most Yards: 42 at N.Y. Jets (10/2/16) Longest Reception: 42t at N.Y. Jets (10/2/16)

ADDITIONAL STATS

Special Teams Tackles: 2016 (blocked punt). Passing: 2016 (1 for 1, 43 yards).



McKISSIC'S 2017 SEASON

McKISSIC'S NFL RECORD

at GB (9/10): Inactive.



TRE MADDEN FULLBACK

6-0 235 Southern California NFL 2nd, Seahawks 2nd August 16, 1993 Aliso Viejo, Calif.

MADDEN'S 2017 SEASON

at GB (9/10): Made first-career start at fullback..

			R	ushing					Receivi	ng			
2017	Opponent			Avg	LG	TD	Rec	Yds	Avg	ĽG	TD	Total	
	at Green Bay	Ina	ictive										
TOTAL	TOTALS (0/0)		0	0.0	0	0	0	0	0.0	0	0	0	

			F	Rushing					Receivi	ing		
2017	Opponent	Att	Yds	Avg	LG	TD	Rec	Yds	Avg	ĽG	TD	Total
09/10	at Green Bay	0	0	0.0	0	0	0	0	0.0	0	0	0
TOTALS (1/1)		0	0	0.0	0	0	0	0	0.0	0	0	0

				Rus	shing				R	eceivir	ng	
	Club	G/S	Att	Yds	Avg	LG	TD	No	Yds	Avg	LG	TD
2016	Seattle	1/0	1	2	2.0	2	0	2	16	8.0	10	0
2017	Seattle	0/0	0	0	0.0	0	0	0	0	0.0	0	0
NFL T	OTALS	1/0	1	2	2.0	2	0	2	16	8.0	10	0
					DOCT							

	POSISEASON Rushing Receiving												
Club	G/S	Att	Yds	Avg	LG	TD	No	Yds	Avg.	ĽG	TD		
2016 Seattle	2/0	1	3	3.0	3	0	1	5	5.0	5	0		
NFL TOTALS	2/0	1	3	3.0	3	0	1	5	5.0	5	0		

Mckissic's single-game highs

Rushing

Rush Attempts: 1 at San Francisco (1/1/17) Rush Yards: 2 at San Francisco (1/1/17) Longest Rush: 2 at San Francisco (1/1/17) Most Rush TDs: None

Receiving

Most Rec.: 2 at San Francisco (1/1/17) Most Rec. Yards: 16 at San Francisco (1/1/17) Longest Reception: 10 at San Francisco (1/1/17) Most Rec. TDs: None

MADDEN'S NFL RECORD

			Rus	shing				R	eceivir	ıg	
Club	G/S	Att	Yds	Avg	LG	TD	No	Yds	Avg	LG	TD
2016 Seattle	Injur	ed Res	serve								
2017 Seattle	1/1	0	0	0.0	0	0	0	0	0.0	0	0
NFL TOTALS	1/1	0	0	0.0	0	0	0	0	0.0	0	0

MADDEN'S SINGLE-GAME HIGHS

Rushing Rush Attempts: None Rush Yards: None Longest Rush: None Most Rush TDs: None Receiving Most Rec.: None Most Rec. Yards: None Longest Reception: None Most Rec. TDs: None

49 Seahawks 2017 Media Guide



ODHIAMBO'S 2017 SEASON

at GB (9/10): Made first-career start at LT.



TYLER OTT LONG SNAPPER Height Weight College

Seasons

Hometown

Born

6-3 253 Harvard NFL 3rd, Seahawks 2nd February 28, 1992 Tulsa, Okla.

OTT'S 2017 SEASON

at GB (9/10): Handled snapping duties.

ODł	IIAMB	0'S	NFL R	RECORD
Year	Team	_	GP/GS	Postseason
2016	Seattle	_	8/0	1/0
2017	Seattle	_	1/1	
NFL	TOTALS	_	9/1	1/0
NFL	TOTALS	-	9/1	1/0

OTT'S NFL RECORD

Year	Team		GP/GS	Postseason
2015	N.Y. Giants	—	1/0	
2016	Cincinnati	-	3/0	
	Seattle	—	-	2/0
2017	Seattle	_	1/0	
NFL 1	TOTALS	—	5/0	2/0
	2015 2016 2017	2016 Cincinnati	2015 N.Y. Giants – 2016 Cincinnati – Seattle – 2017 Seattle –	2015 N.Y. Giants 1/0 2016 Cincinnati 3/0 Seattle - - 2017 Seattle - 1/0



POCIC'S 2017 SEASON

at GB (9/10): Saw action on special teams.



Height 6-1 Weight 225 College Notr Seasons NFL Born May Hometown Pete

C.J. PROSISE

RUNNING BACK

6·1 225 Notre Dame NFL 2nd, Seahawks 2nd May 20, 1994 n Petersburg, Va.

PROSISE'S 2017 SEASON

at GB (9/10): Saw action at running back.

			F	Rushing					Receiv	ing		
2017	Opponent	Att	Yds	Avg	LG	TD	Rec	Yds	Avg	LG	TD	Total
09/10	at Green Bay	4	11	2.8	8	0	0	0	0.0	0	0	11
TOTAL	LS (1/0)	4	11	2.8	8	0	0	0	0.0	0	0	11

POCIC'S N	IFL	RECO	RD
Year Team	_		Postseason
2017 Seattle	-	1/0	
NFL TOTALS	-	1/0	0/0

PROSISE'S NFL RECORD														
Rushing Receiving														
eam	G/S	TD	No	Yds	Avg	LG	TD							
eattle	6/2	30	172	5.7	72t	1	17	208	12.2	43	0			
eattle	1/0	4	11	2.8	8	0	0	0	0.0	0	0			
TALS	7/2	34	183	5.7	72t	1	17	208	12.2	43	0			
6	eattle eattle	eattle 6/2 eattle 1/0	eattle 6/2 30 eattle 1/0 4	eam G/S Att Yds eattle 6/2 30 172 eattle 1/0 4 11	eam G/S Att Yds Avg eattle 6/2 30 172 5.7 eattle 1/0 4 11 2.8	eam G/S Att Yds Avg LG eattle 6/2 30 172 5.7 72t eattle 1/0 4 11 2.8 8	eam G/S Att Yds Avg LG TD eattle 6/2 30 172 5.7 72t 1 eattle 1/0 4 11 2.8 8 0	eam G/S Att Yds Avg LG TD No eattle 6/2 30 172 5.7 72t 1 17 eattle 1/0 4 11 2.8 8 0 0	eam G/S Att Yds Avg LG TD No Yds eattle 6/2 30 172 5.7 72t 1 17 208 eattle 1/0 4 11 2.8 8 0 0 0	eam G/S Att Yds Avg LG TD No Yds Avg eattle 6/2 30 172 5.7 72t 1 17 208 12.2 eattle 1/0 4 11 2.8 8 0 0 0 0.0	eam G/S Att Yds Avg LG TD No Yds Avg LG eattle 6/2 30 172 5.7 72t 1 17 208 12.2 43 eattle 1/0 4 11 2.8 8 0 0 0 0.0 0			

PROSISE'S SINGLE-GAME HIGHS

RUSHING

Rush Attempts: 17 at New England (11/13/16) Rush Yards: 76 vs. Philadelphia (11/20/16) Longest Rush: 72t vs. Philadelphia (11/20/16) Most Rush TDs: 1 vs. Philadelphia (11/20/16) RECEIVING Most Rec.: 7 at New England (11/13/16) Most Rec. Yards: 87 at New England (11/13/16) Longest Reception: 43 at New Orleans (10/30/16) Most Rec. TDs: None

PROSISE'S GAME-BY-GAME

			F	Rushing					Receiv	ing			
2016	Opponent	Att	Yds	Avg	LG	TD	Rec	Yds	Avg	LG	TD	Total	
9/11	Miami	1	-2	-2.0	-2	0	1	13	13.0	13	0	11	
Games	2-5			lr	nactive	(wrist)							
10/23	at Arizona	1	0	0.0	0	0	2	17	8.5	9	0	17	
10/30	at New Orleans	4	23	5.8	8	0	4	80	20.0	43	0	103	
11/7	Buffalo	3	9	3.0	4	0	1	6	6.0	6	0	15	
11/13	at New England	17	66	3.9	10	0	7	87	12.4	38	0	153	
11/20	Philadelphia	4	76	19.0	72t	1	2	5	2.5	5	0	81	
Games	11-16			Ir	nactive	(shoulder))						
TOTAL	_S (6/2)	30	172	5.7	72T	1	17	208	12.2	43	0	380	
1/7	Detroit			lr	nactive	(shoulder))						
1/14	at Atlanta			lr	nactive	(shoulder))						
TOTAL	_S (0/0)	0	0 0 0.0 0 0 0 0 0.									0	



RAWLS' 2017 SEASON

at GB (9/10): Inactive (ankle).

			F	lushing					Receiv	ing		
	Opponent			Avg	LG	TD	Rec	Yds	Avg	ĹG	TD	Total
09/10	at Green Bay	Ir	nactive	(ankle)								
TOTAL	_S (0/0)	0	0	0.0	0	0	0	0	0.0	0	0	0

RAWLS' GAME-BY-GAME

			F	Rushing					Receiv	ing		
2015	Opponent	Att	Yds	Avg	LG	TD	Rec	Yds	Avg	ĹĠ	TD	Total
9/13	at St. Louis	2	5	2.5	4	0	0	0	0.0	0	0	5
9/20	at Green Bay	0	0	0.0	0	0	0	0	0.0	0	0	0
9/27	Chicago	16	104	6.5	21	0	0	0	0.0	0	0	104
10/5	Detroit	17	48	2.8	10	0	1	-1	-1.0	-1	0	47
10/11	at Cincinnati	23	169	7.3	69t	1	0	0	0.0	0	0	169
10/18	Carolina	1	8	8.0	8	0	0	0	0.0	0	0	8
10/22	at San Francisco	6	32	5.3	17	0	2	9	4.5	5	0	41
11/1	at Dallas	4	10	2.5	7	0	0	0	0.0	0	0	10
11/15	Arizona	2	19	9.5	13	0	0	0	0.0	0	0	19
11/22	San Francisco	30	209	7.0	30	1	3	46	15.3	31t	1	255
11/29	Pittsburgh	21	81	3.9	17	1	0	0	0.0	0	0	81
12/6	at Minnesota	19	101	5.3	20	1	3	22	7.3	9	0	123
12/13	at Baltimore	6	44	7.3	16	0	0	0	0.0	0	0	44
TOTAL	S (13/7)	147	830	5.6	69t	4	9	76	8.4	31t	1	906

			F	Rushing					Receiv	ing			
2016	Opponent	Att	Yds	Avg	LG	TD	Rec	Yds	Avg	ĹĠ	TD	Total	
9/11	Miami	12	32	2.7	8	0	3	26	8.7	11	0	58	
9/18	at L.A. Rams	7	-7	-1.0	-11	0	3	15	5.0	11	0	8	
Games	3-9			In	active	(fibula)							
11/20	Philadelphia	14	57	4.1	18	0	3	31	10.3	20	0	88	
11/27	at Tampa Bay	12	38	3.2	8	0	0	0	0.0	0	0	38	
12/4	Carolina	15	106	7.1	45t	2	1	12	12.0	12	0	118	
12/11	at Green Bay	12	67	5.6	15	0	1	7	7.0	7	0	74	
12/15	L.A. Rams	21	34	1.6	12	0	2	5	2.5	6	0	39	
12/24	Arizona	8	8	1.0	4	0	0	0	0.0	0	0	8	
1/1/17	at San Francisco	8	14	1.8	7	1	0	0	0.0	0	0	14	
TOTAL	S (9/7)	109	349	3.2	45t	3	13	96	7.4	20	0	393	
1/7	Detroit	27	161	6.0	32	1	1	1	1.0	1	0	162	
1/14	at Atlanta	11	34	3.1	11	0	0	0	0.0	0	0	34	
TOTAL	.S (2/2)	38	195	5.1	32	1	1	1	1.0	1	0	196	

RA	WLS'	NFL	REC	COR	D							
					Rushir	ng			R	eceiving		
Club	Team	G/S	Att	Yds	Avg	LG	TD	No	Yds	Avg	LG	TD
2015	Seattle	13/7	147	830	5.6	69t	4	9	76	8.4	31t	1
2016	Seattle	9/7	109	349	3.2	45t	3	13	96	7.4	20	0
2017	Seattle	0/0	0	0	0.0	0	0	0	0	0.0	0	0
NFL TO	DTALS	22/14	256	1,179	4.6	69t	7	22	172	7.8	31t	1
					POST	SEAS	ON					
					Rushin	g			R	eceiving		
Club	Team	G/S	Att	Yds	Avg	LG	TD	No	Yds	Avg	LG	TD
2015	Seattle			Ir	njured F	Reserve	e (ankle)					
2016	Seattle	2/2	38	195	5.1	32	1	1	1	1.0	1	0
NFL TO	DTALS	2/2	38	195	5.1	32	1	1	1	1.0	1	0

RAWLS' SINGLE-GAME HIGHS

RECEIVING

RUSHING Rush Attempts: 30 vs. San Francisco (11/22/15) Rush Yards: 209 vs. San Francisco (11/22/15) Longest Rush: 69t at Cincinnati (10/11/15) Most Rush TDs: 2 vs. Carolina (12/4/16)

Most Rec.: 3 three times, last at L.A. Rams (9/18/16) Most Rec. Yards: 46 vs. San Francisco (11/22/15) Longest Reception: 31t vs. San Francisco (11/22/15) Most Rec. TDs: 1 vs. San Francisco (11/22/15)



REED'S 2017 SEASON

at GB (9/10): Started at DT and had three tackles.



PAUL RICHARDSON WIDE RECEIVER

Height Weight 6-0 183 College Colorado NFL 4th, Seahawks 4th April 13, 1992 Seasons Los Angeles, Calif. Hometown

P. RICHARDSON'S 2017 SEASON

at GB (9/10): Made first start since 2014 and had four receptions for 59 yards.

Born

REED'S 2017 GAME-BY-GAME

Game	G/S	т	S	Α	QB	Yds.	QH	Int.	Yds.	PD	FF	FR	Yds.
at GB (9/10)	1/1	3	2	1	0.0	0.0	0	0	0	0	0	0	0
Totals	1/1	3	2	1	0.0	0.0	0	0	0	0	0	0	0

2017 Opponent	No	Yds	Avg	LG	TD	
09/10 at Green Bay	4	59	14.8	28	0	
TOTALS (1/1)	4	59	14.8	28	0	

RICHARDSON'S NFL RECORD									
Year	Club	G/S	No	Yds	Avg	LG	TD		
2014	Seattle	15/6	29	271	9.3	32	1		
2015	Seattle	1/0	1	40	40.0	40	0		
2016	Seattle	15/0	21	288	13.7	39	1		
2017	Seattle	1/1	4	59	14.8	28	0		
NFL TO	DTALS	32/7	55	658	11.9	40	2		
POSTSEASON									
Year	Club	G/S	No	Yds	Avg	LG	TD		
2014	Seattle	1/0	1	21	21.0	21	0		
2015 Seattle Injured Reserve (hamstring)									
2016	Seattle	2/1	7	131	18.7	40	1		
NFL TO	DTALS	3/1	8	152	19.0	40	1		

RICHARDSON'S SINGLE-GAME HIGHS

Most Receptions: 5, 2 Times, Last vs. St. Louis (12/28/14) Most TDs: 1. 2 Times. Last vs. Arizona (12/24/16)

Most Yards: 60 vs. St. Louis (12/28/14) Longest Reception: 40 vs. SF (11/22/15)

ADDITIONAL STATS

Special Teams Tackles: 2016 (2); Career: (2). Kickoff Returns: 2014 (16 for 376 yards, 23.5 avg., long of 47), 2016 (5 for 105 yards, 21.0 avg., long of 32); Career: (21 for 481 yards, 22.9 avg. long of 47). Rushing: 2016 (1 for 5 yards); Career: (1 for 5 yards).

REED'S NFL RECORD													
			Tackles			Sa	cks	Interceptions					
CI	lub	G/S	Tkl	So	Ast	QB	Yds	No	Yds	Avg	LG	TD	
2016 Se	eattle	15/6	35	13	22	1.5	3.5	0	0	0.0	0	0	

16/7 38 15 23 1.5 3.5 0

2 1 0.0 0.0

3

1/1

REED'S SINGLE-GAME HIGHS

Tackles: 5 at New England (11/13/16) Sacks: 1.0 vs. Atlanta (10/16/16) Int.: None

2017 Seattle

NFL TOTALS

FF: None FR: None

0 0.0

0 0.0

0

0 0 3

0 0

0

EF.

0 0

0 0 0

0

PD

3

FR Yds

0 0

0

P. RICHARDSON'S GAME-BY-GAME RECEIVING

2014	Opponent	No	Yds	Avg	LG	TD	2015	Opponent		Yds	Avg	LG	TD
09/04	Green Bay	0	0	0.0	0	0	Games		1	20P (K 40	nee) 40.0	40	0
09/14	at San Diego	0	0	0.0	0	0	11/15	Arizona					0
09/21	Denver			7.0	7	0	11/22	San Francisco			e (Hams		
10/06	at Washington	0	0	0.0	0	0	11/29	Pittsburgh		nactive	e (Hams	tring)	
10/12	Dallas		nactive				TOTAL	.S (1/0)	1	40	40.0	40	0
10/19	at St. Louis	4	33	8.3	11	0							
10/26	at Carolina	2	20	10.0	11	0	2016	Opponent	No	Yds	Avg	LG	TD
11/02	Oakland	3	12	4.0	10	0	9/11	Miami	1	11	11.0	11	0
11/09	NY Giants	0	0	0.0	0	0	9/18	at L.A. Rams	3	35	11.7	14	0
11/16	at Kansas City	3	24	8.0	10	0	9/25	San Francisco	0	0	0.0	0	0
11/23	Arizona	0	0	0.0	0	0	10/2	at N.Y. Jets	1	27	27.0	27	0
11/27	at San Francisco	1	6	6.0	6	0	10/16	Atlanta	0	0	0.0	0	0
12/07	at Philadelphia	2	27	13.5	20	0	10/23	at Arizona	1	10	10.0	10	0
12/14	San Francisco	3	30	10.0	11	1	10/30	at New Orleans	2	33	16.5	23	0
12/21	at Arizona	5	52	10.4	22	0	11/7	Buffalo	1	15	17.0	15	0
12/28	St. Louis	5	60	12.0	32	0	11/13	at New England	2	52	26.0	39	0
TOTAL	_S (15/6)	29	271	9.3	32	1	11/20	Philadelphia	1	6	6.0	6	Ō
1/10	Carolina	1	21	21.0	21	0	11/27	at Tampa Bay	1	17	17.0	17	0
		1	21	21.0	21	0	12/4	Carolina	L.	nactive	e (hamst	tring)	
PLAT	OFFS (1/0)		21	21.0	21	0	12/11	at Green Bay	0	0	0.0	Ő	0
							12/15	L.A. Rams	0	0	0.0	0	0
							12/24	Arizona	4	42	10.5	16	1
							1/1/17	at San Francisco	4	40	10.0	18	0
							TOTA	LS (15/0)	21	288	13.7	39	1
							1/7	Detroit	3	48	16.0	27	1
							1/14	at Atlanta	4	83	20.8	40	0
							TOTA	LS (2/1)	7	131	18.7	40	1



SHELDON RICHARDSON **DEFENSIVE TACKLE**

6-3 295 Missouri NFL 5th, Seahawks 1st November 29, 1990 St. Louis. Mo.



NFL TRANSACTIONS:

04/25/13: Drafted by N.Y. Jets (1st Round, 13th) 09/05/15: Reserve/Suspended 09/03/16: Reserve/Suspended 09/01/17: Traded to Seattle

NFL CAREER HIGHLIGHTS:

• Originally drafted by the New York Jets in the first round (13th overall) in the 2013 NFL Draft.

• Started 56-of-58 games and posted 298 tackles, 18.0 sacks, six forced fumbles and three fumble recoveries in four seasons with the Jets.

• In 2014, led the team with a career-best 8.0 sacks, adding 84 tackles and earning his first Pro Bowl

· Named NFL Defensive Rookie of the Year (2013) after starting 15-of-16 games, amassing 101 tackles, 3.5 sacks, one forced fumble, one pass defensed and two rushing touchdowns.

• Tied with DL William "The Refrigerator" Perry for the most rushing touchdowns in a season and career by a defensive lineman with two.

HONORS: 2014: Pro Bowl. 2013: NFL Defensive Rookie of the Year.

COLLEGE: Started 23-of-34 college games he played, including 13-of-24 in two seasons at Missouri. In his time with the Tigers, recorded 116 tackles, 6.0 sacks, nine QB pressures, two fumble recoveries and four forced fumbles. Started all 11 games as a redshirt junior and earned All-American Dream Team and All-SEC second-team honors from The NFL Draft Report. Led SEC defensive tackles with a career-high 79 tackles. Registered 4.0 sacks, seven QB pressures, three forced fumbles, two fumble recoveries, three passes defensed and blocked a kick. In his lone season at College of the Sequoias, he registered 65 tackles (including 17.0 for loss), 2.5 sacks, 15 QB pressures and two passes defensed.

PERSONAL: Played high school football at Gateway Technical (MO) HS. As a senior, was considered the best defensive tackle and fourthbest player overall in the nation by Rivals.com. Named first-team All-American by EA Sports after he scored six defensive touchdowns and recorded 88 tackles and 19.0 sacks, while adding seven fumble recoveries, five forced fumbles and one interception. The five-star recruit (Rivals.com) also added 27 recep-tions for 541 vards and eight touchdowns from the tight end position. Son of Zelda and Michael Richardson. While in high school, he lettered in basketball and baseball. Also participated in track and field as a weight man.

S. RICHARDSON'S NFL RECORD

		٦	Tackles			acks		Inter	eptio	ns					
Club	G/S	Tkl	So	Ast	QB	Yds	No	Yds	Avg	LG	TD	PD	FF	FR	Yds
2013 N.Y. Jets	16/15	78	42	36	3.5	29.0	0	0	0.0	0	0	1	1	0	0
2014 N.Y. Jets	16/16	67	42	25	8.0	41.5	0	0	0.0	0	0	1	1	1	0
2015 N.Y. Jets	11/11	35	20	15	5.0	28.5	0	0	0.0	0	0	2	2	0	0
2016 N.Y. Jets	15/14	62	38	24	1.5	13.0	0	0	0.0	0	0	2	1	2	0
2017 Seattle	1/1	4	4	0	0.0	0.0	0	0	0.0	0	0	0	0	0	0
NFL TOTALS	59/57	246	146	100	18.0	112.0	0	0	0.0	0	0	6	5	3	0

S. RICHARDSON'S SINGLE-GAME HIGHS

Tackles: 9, 3 Times, Last vs. Buffalo (10/26/14) Sacks: 3.0, at Minnesota (12/7/14) INT: None

FF: 1, 5 Times, Last vs. Buffalo (1/1/17) FR: 1, 3 Times, Last vs. Buffalo (1/1/17)

ADDITIONAL STATS

Safeties: 2014 (1); Career: (3). Rushing: 2013 (4 rushes, 4 yards, 1.0 avg., 1 long); Career: (4 rushes, 4 yards, 1.0 avg., 1 long). Rushing Touchdowns: 2013 (2); Career: (2).

S. RICHARDSON'S 2017 SEASON

at GB (9/10): Started at DT in first game with Seattle and had four solo stops.

S. RICHARDSON'S 2017 GAME-BY-GAME

Game	G/S	т	s	Α	QB	Yds.	QH	Int.	Yds.	PD	FF	FR	Yds.
at GB (9/10)	1/1	4	4	0	0.0	0.0	1	0	0	0	0	0	0
Totals	1/1	4	4	0	0.0	0.0	1	0	0	0	0	0	0

61 Seahawks 2017 Media Guide



ROOS' 2017 SEASON

at GB (9/10): Inactive.

ROOS' NF	L RI	ECORI)
Year Team	-		Postseason
2017 Seattle	-	0/0	
NFL TOTALS	-	0/0	0/0
NFL TOTALS	-	0/0	0/0



RYAN'S 2017 SEASON

2017 Opponent	No	Yds	Avg	Net Avg	LG	120	тв	Blk
09/10 at Green Bay	6	275	45.8	45.8	59	4	0	0
TOTALS	6	275	45.8	45.8	59	4	0	0

	Club	G/S	No	Yds	Avg	Net Avg	LG	120	TB	Blk
2006	Green Bay	16/0	84	3,739	44.5	35.7	66	17	12	0
2007	Green Bay	16/0	60	2,664	44.4	37.6	72	18	11	2
2008	Seattle	15/0	78	3,557	45.6	37.9	63	22	12	1
2009	Seattle	16/0	88	4,068	46.2	38.7	70	28	9	0
2010	Seattle	16/0	78	3,254	41.7	37.3	63	27	1	0
2011	Seattle	16/0	95	4,431	46.6*	39.3	77*	34	8	0
2012	Seattle	16/0	65	2,963	45.6	40.8*	73	30	3	0
2013	Seattle	16/0	74	3,159	42.7	39.2	69	28	5	2
2014	Seattle	16/0	61	2,688	44.1	38.3	66	28	6	1
2015	Seattle	16/0	68	3,105	45.7	37.9	73	24	7	0
2016	Seattle	16/0	71	3,126	44.0	39.3	64	26	3	1
2017	Seattle	1/0	6	275	45.8	45.8	59	4	0	0
NFL 1	TOTALS	176/0	828	37,029	44.7	38.3	77	286	77	7
				POS	STSEA	SON				
	Club	G/S	No	Yds	Avg	Net Avg	LG	120	тв	Blk
2007	Green Bay	2/0	9	298	33.1	28.2	43	3	1	0
2010	Seattle	2/0	13	470	36.2	33.0	52	4	0	0
2012	Seattle	2/0	6	214	35.7	30.3	50	2	1	0
2013	Seattle	3/0	9	356	39.6	28.9	46	2	0	0
2014	Seattle	3/0	15	635	42.3	36.2	61	6	0	0
2015	Seattle	2/0	8	286	35.8	34.9	42	4	0	0
2016	Seattle	2/0	5	232	46.4	44.4	60	2	0	0
	TOTALS	16/0	65	2,491	38.3	35.1	61	23	2	0

RYAN'S SINGLE-GAME HIGHS

Punts: 11 vs. Philadelphia (11/2/08) Avg. (3 min.): 61.0 at Dallas (11/6/11) Net (3 min.): 58.3 at Dallas (11/6/11) Longest: 77* at San Francisco (9/11/11) Inside 20: 6, 3 Times, Last at Miami (11/25/12)

ADDITIONAL STATS

Special Teams Tackles: 2006 (1), 2007 (FR), 2009 (3), 2011 (3), 2015 (2); Career: (9, FR). Passing: 2007: 1-1 for 18 yards, 2009: 1-1 for 42 yards, 2016: 0-1 for 0 yards; Career: 2-3 for 60 yards.
 Rushing: 2006: One for -11, 2007: Two for 7, 2009: One for 0, 2010: One for -9; 2014: Two for 5 (fake FG and fumble punt snap), 2016: One for 26 (fake punt); Career: Eight for 18 yards.
 Postseason Special Teams Passing: 2014 (1-1, 19-yard TD on Fake FG). Rushing: 2015 (One for 4 yards following a low snap).



SHERMAN'S 2017 SEASON

at GB (9/10): Started at left CB and had two solo tackles.

SHERMAN'S 2017 GAME-BY-GAME

Game	G/S	т	s	Α	QB	Yds.	QH	Int.	Yds.	PD	FF	FR	Yds.
at GB (9/10)	1/1	2	2	0	0.0	0.0	0	0	0	0	0	0	0
Totals	1/1	2	2	0	0.0	0.0	0	0	0	0	0	0	0

SHERMAN'S NFL RECORD

	Tackle	s Sa	icks	Ir	nterception	S					
Club	G/S Tkl S	o Ast QB	Yds	No	Yds Avg	LG	TD	PD	FF	FR	Yds
2011 Seattle	16/10 53 4	6 7 0.0	0.0	4	45 11.3	33	0	17	1	0	0
2012 Seattle	16/16 62 5	2 10 1.0	16.0	8	57 7.1	29	1	24	3	1	0
2013 Seattle	16/16 49 3	3 11 0.0	0.0	8	125 15.6	58t	1	19	0	0	0
2014 Seattle	16/16 57 4	5 12 0.0	0.0	4	81 10.3	53	0	8	1	0	0
2015 Seattle	16/16 50 3	2 18 0.0	0.0	2	30 15.0	26	0	15	0	0	0
2016 Seattle	16/16 58 3	3 20 0.0	0.0	4	37 9.3	31	0	13	0	1	14
2017 Seattle	1/1 2 2	2 0 0.0	0.0	0	0 0.0	0	0	0	0		
NFL TOTALS	6 97/91 331 25	3 78 1.0	16.0	30	375 12.5	58t	2	96	5	2	14

POSTSEASON																
		Tac	kles		Sa	cks	h	nterce	eption	S						
Club G/S Tkl So Ast QB Yds No Yds Avg LG TD													FF	FR)	íds 🕯	
2012 Seattle	2/2	0	0	0	0.0	0.0	0	0	0.0	0	0	3	0	0	0	
2013 Seattle	3/3	10	4	6	0.0	0.0	0	0	0.0	0	0	2	0	0	0	
2014 Seattle	3/3	10	7	3	0.0	0.0	2	0	0.0	0	0	3	0	0	0	
2015 Seattle	2/2	9	8	1	0.0	0.0	0	0	0.0	0	0	2	0	0	0	
2016 Seattle	2/2	13	7	6	0.0	0.0	0	0	0.0	0	0	0	0	0	0	
NFL TOTALS	10/10	42	26	16	0.0	0.0	2	0	0.0	0	0	10	0	0	0	

SHERMAN'S SINGLE-GAME HIGHS

Interceptions: 2, 5 Times, Last at N.Y. Jets (10/2/16) Sacks: 1.0, vs. N.Y. Jets (11/11/12)

Tackles: 8, 5 Times, Last at New Orleans (10/30/16) Forced Fumbles: 1, 5 Times, Last vs. Oakland (12/9/14) Fumble Recoveries: 1, 2 Times, Last vs. N.E. (12/9/12)

ADDITIONAL STATS

Special Teams Tackles: 2011 (2); Career: (2).

Punt Returns: 2013 (1 for -6), 2014 (1 for 0), 2015 (1 for 64), 2016 (1 for 6); Career: (4 for 64, 16.0 avg.). Touchdowns: 2012 (19 yd. INT return, 90 yd. FG block return); 2013 (58 yd. INT return).



SMITH'S 2017 SEASON

at GB (9/10): Saw limited action at DE and had a solo stop for a loss.

SMITH'S 2017 GAME-BY-GAME

Game	G/S	т	s	Α	QB	Yds.	QH	Int.	Yds.	PD	FF	FR	Yds.
at GB (9/10)	1/1	1	1	0	0.0	0.0	0	0	0	0	0	0	0
Totals	1/1	1	1	0	0.0	0.0	0	0	0	0	0	0	0

M. SMITH'S NFL RECORD

		т	Tackles			cks		Interd	eptio	ns					
Club	G/S	Tkl	So	Ast	QB	Yds	No	Yds	Avg	LG	TD	PD	FF	FR \	Yds
2014 Philadelph	ia 8/0	1	0	1	0.0	0.0	0	0	0.0	0	0	0	0	0	0
2015 Philadelph	ia 13/0	7	2	5	1.5	8.5	0	0	0.0	0	0	0	0	0	0
2016 Philadelph	ia 16/0	16	9	7	2.5	4.0	0	0	0.0	0	0	0	0	0	0
2017 Seattle	1/0	1	1	0	0.0	0.0	0	0	0.0	0	0	0	0	0	0
NFL TOTALS	38/0	25	12	13	4.0	12.0	0	0	0.0	0	0	0	0	0	0

M. SMITH'S SINGLE-GAME HIGHS

Tackles: 3, 2 times, Last vs. NYG (12/22/16) Sacks: 1.0, 3 times, Last vs. Dallas (1/1/17) INT: None FF: None FR: None

ADDITIONAL STATS

Special Teams Tackles: 2015 (3), 2016 (4); Career: (7).



THOMAS' 2017 SEASON

at GB (9/10): Led team with 11 tackles, one shy of tying a career high. Also had a pass defensed.

THOMAS' 2017 GAME-BY-GAME

Game	G/S	т	s	Α	QB	Yds.	QH	Int.	Yds.	PD	FF	FR	Yds.
at GB (9/10)	1/1	11	7	4	0.0	0.0	0	0	0	1	0	0	0
Totals	1/1	11	7	4	0.0	0.0	0	0	0	1	0	0	0

THOMAS' NFL RECORD

	Ta	ckles		Sa	cks	1	nterc	eptior	IS					
Club	G/S Tkl	So	Ast	QB	Yds	No	Yds	Avg	LG	TD	PD	FF	FR	Yds
2010 Seattle	16/16 71	60	11	0.0	0.0	5	68	13.6	34	0	7	1	0	0
2011 Seattle	16/16 92	67	25	0.0	0.0	2	19	9.5	11	0	6	1	2	0
2012 Seattle	16/16 61	39	22	0.0	0.0	3	80	26.7	57t	1	10	1	1	0
2013 Seattle	16/16 100	75	25	0.0	0.0	5	9	1.8	11	0	8	2	0	0
2014 Seattle	16/16 95	69	26	0.0	0.0	1	47	47.0	47	0	6	3	1	0
2015 Seattle	16/16 61	42	19	0.0	0.0	5	67	13.4	32	0	9	1	0	C
2016 Seattle	11/11 46	24	22	0.0	0.0	2	5	2.5	5	0	10	0	1	341
2017 Seattle	1/1 11	7	4	0.0	0.0	0	0	0.0	0	0	1	0	0	C
NFL TOTALS	108/108 537	7 383	154	0.0	0.0	23	295	12.8	57t	1	57	9	5	34
				PO	STSE	EASC	N							
	Ta	ckles		Sa	cks	1	nterc	eptior	IS					
Club	G/S Tkl	So	Ast	QB	Yds	No	Yds	Avg	LG	TD	PD	FF	FR	Yds
2010 Seattle	2/2 12	12	0	0.0	0.0	0	0	0.0	0	0	1	0	0	0
2012 Seattle	2/2 8	3	5	0.0	0.0	2	1	0.5	2	0	2	0	0	C
2013 Seattle	3/3 24	17	7	0.0	0.0	0	0	0.0	0	0	3	0	0	C
2014 Seattle	3/3 25	17	8	0.0	0.0	0	0	0.0	0	0	2	1	0	0
2015 Seattle	2/2 13	5	8	0.0	0.0	0	0	0.0	0	0	1	0	0	C
NFL TOTALS	12/12 82	54	28		0.0	2		0.5	2	0	9		0	0

THOMAS' SINGLE-GAME HIGHS

Tackles: 12, 2 Times, Last vs. St. Louis (12/28/14) Interceptions: 2, vs. San Diego (9/26/10) Sacks: None Forced Fumbles: 2, at Kansas City (11/16/14) Fumble Recoveries: 1, 5 Times, Last at NO (10/30/16) Touchdowns: 1, 3 Times Kansas City (11/28/10) - blocked punt return at Buffalo (12/16/12) - 57 INT return at New Orleans (10/30/16) - 34 fumble return

ADDITIONAL STATS

Special Teams Tackles: 2010 (4), 2011 (6), 2012 (5, FR), 2013 (5), 2014 (2), 2015 (3), 2016 (2); Career: (27, FR). Punt Returns: 2014 (2 punt returns for 3 yards, 1.5 avg.) Special Teams Touchdowns: 10-yard return of a blocked punt for a TD.



THOMPSON'S 2017 SEASON

at GB (9/10): Inactive.



NEIKO THORPE

	6-2
	210
	Auburn
s	NFL 5th, Seahawks 2nd
	February 11, 1990
wn	Tucker, Ĝa.

THORPE'S 2017 SEASON

THORDE'S NEL RECORD

at GB (9/10): Saw action at CB and on speicial teams where he had one tackle.

THOMPSON'S 2017 GAME-BY-GAME

Game				QB	Yds.	QH	Int.	Yds.	PD	FF	FR	Yds.
at GB (9/10) Totals	0/0 0/0	lna 0		0.0	0.0	0	0	0	0	0	0	0

THORPE'S 2017 GAME-BY-GAME

Height Weight College

Season

Born <u>Hom</u>eto

Game	G/S	т	s	Α	QB	Yds.	QH	Int.	Yds.	PD	FF	FR	Yds.
at GB (9/10)	1/0	0	0	0	0.0	0.0	0	0	0	0	0	0	0
Totals	1/0	0	0	0	0.0	0.0	0	0	0	0	0	0	0

Special Teams Tackles: 1

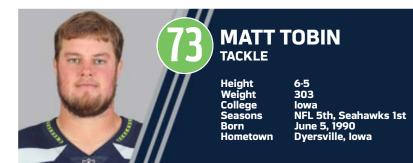
INORPE 3																	
		Тас	kles		Sac	ks	I	nte	rcept	ions							
Club	G/S	Tkl	So	Ast	QB	Yd	s I	No	Yds	Avg	LG	TD	PD) F	F FI	R Yd	s
2012 Kansas City	9/0	4	4	0	0.0	0.	0	0	0	0.0	0	0	()	0	0	0
2014 Oakland	14/0	2	1	1	0.0	0.	0	0	0	0.0	0	0	3	3	0	0	0
2015 Oakland	14/2	36	33	3	0.0	0.	0	1	-12	-12.0	-12	0	6	6	0	0	0
2016 Seattle	15/0	10	7	3	0.0	0.	0	0	0	0.0	0	0	()	0	0	0
2017 Seattle	1/0	0	0	0	0.0	0.	0	0	0	0.0	0	0	()	0	0	0
NFL TOTALS	53/2	52	45	7	0.0	0.	0	1	-12	-12.0	-12	0	ę)	0	0	0
				F	osi	SE/	ASC	N									
		Тас	kles		Sac	ks	1	nte	rcept	ions							
Club	G/S 1	kl s	So A	st	QB	Yds	No	Yo	ds A	vg L	_G `	TD	PD	FF	FR	Yds	
2016 Seattle	2/2	2	2	0	0.0	0.0	0		0 0	0.0	0	0	0	0	0	0	_
NFL TOTALS	2/0	2	2	0	0.0	0.0	0		0 0	0.0	0	0	0	0	0	0	

THORPE'S SINGLE-GAME HIGHS

Tackles: 7 vs. N.Y. Jets (11/1/15) Interceptions: 1 vs. Baltimore (9/20/15) Sacks: None Forced Fumbles: None Fumble Recoveries: None Touchdowns: None

ADDITIONAL STATS

Special Teams Tackles: 2014 (6), 2015 (4), 2016 (9), 2017 (1); Career: (20). Postseason Special Teams Tackles: 2016 (1); Career: (1).



NFL TRANSACTIONS:

05/10/13: Signed with Philadelphia as undrafted FA 05/16/16: Re-signed with Philadelphia 12/13/16: Placed on IR (knee) 08/22/17: Traded to Seattle

NFL CAREER HIGHLIGHTS:

• Started 21 of 42 games played for Philadelphia from 2013-16.


 In 2015, replaced T/G Andrew Gardner as the starting RG after Gardner suffered a season-ending injury in Week 3 at NYJ (9/27/15). Went on to start 13 games.

• Made his first NFL start at SF (9/28/14), filling in for an injured Evan Mathis at left guard.

COLLEGE: Started the final 22 games of his collegiate career, seeing time at both tackle and guard for the Hawkeyes. Honored with the 2012 Brett Greenwood Award, which is awarded to a walk-on student-athlete who embodies the values and behaviors of former Hawkeye walk-on Brett Greenwood. Started all 12 contests for the Hawkeyes as a senior, seeing time at both tackle and guard. Saw action in all 13 games as a junior in 2011, with 10 starts at left guard.

PERSONAL: Earned second-team all-state honors as a senior captain at Beckman Catholic High School in Dyersville, IA. Played on both the offensive and defensive lines. Also earned first-team All-District honors and was named captain of the All-Area squad. Also earned two letters in baseball and track and field at Beckman Tobin is married to wife Shawna Determann.Tobin earned his degree from lowa in geoscience.

ТС	BIN'S	NF	L R	ECORD
Year	Team	_	GP/GS	Postseason
2013	Philadelpha	—	1/0	1/0
2014	Philadelpha	_	13/7	0/0
2015	Philadelpha	_	16/13	0/0
2016	Philadelpha	_	12/1	0/0
2017	Seattle	_	1/0	0/0
NFL 1	OTALS	_	43/21	1/0



NICK VANNETT

Height 6-6 Weight 261 College Ohio State Seasons NFL 2nd, Seahawks 2nd Born March 6, 1993 Hometown Westerville, Ohio Pronunciation VAN-NET

VANNETT'S 2017 SEASON

at GB (9/10): Saw action at TE and had a 10-yard reception.

VANNETT'S GAME-BY-GAME

2017

09/10

ΤΟΤΑ

	Re	ceivi	ng					Re	ceivi	ng			
	Opponent	No	Ýds	Avg	LG	TD	2016	Opponent	No	Ýds	Avg	LG	TD
)	at Green Bay	1	10	10.0	10	0	Games	1-4	Ir	nactive	(Ankle)		
۱L	S (1/0)	1	10	10.0	10	0	10/16	Atlanta	0	0	0.0	0	0
		-				-	10/23	at Arizona	0	0	0.0	0	0
							10/30	at New Orleans	1	7	7.0	7	0
							11/7	Buffalo	0	0	0.0	0	0
							11/13	at New England	0	0	0.0	0	0
							11/20	Philadelphia	Ir	nactive			
							11/27	at Tampa Bay	0	0	0.0	0	0
							12/4	Carolina	2	25	12.5	21	0
							12/11	at Green Bay	0	0	0.0	0	0
							12/15	L.A. Rams	0	0	0.0	0	0
							12/24	Arizona	Ir	nactive			
							1/1/17	at San Francisco	Ir	nactive			
							TOTAL	S (9/2)	3	32	10.7	21	0
							1/7	Detroit	Ir	nactive			
							1/14	at Atlanta	Ir	nactive			
							Playof	Totals (0/0)	0	0	0.0	0	0

VANNETT'S NFL RECORD

	Seattle 1/0 1 10 10.0 10 0 TOTALS 10/2 4 42 10.5 21 0 POSTSEASON													
Club	Club G/S No Yds Avg LG 6 Seattle 9/2 3 32 10.7 21 7 Seattle 1/0 1 10 10.0 10 TOTALS 10/2 4 42 10.5 21 POSTSEASON Club G/S No Yds Avg LG													
2016 Seattle	9/2	3	32	10.7	21	0								
2017 Seattle	1/0	1	10	10.0	10	0								
NFL TOTALS	10/2	4	42	10.5	21	0								
			POSTS	EASON										
Club	G/S	No	Yds	Avg	LG	TD								
2016 Seattle	0/0	0	0	0.0	0	0								
NFL TOTALS	0/0	0	0	0.0	0	0								

VANNETT'S SINGLE-GAME HIGHS

Receptions: 2 vs. Carolina (12/4/16) Touchdowns: None Receiving Yards: 25 vs. Carolina (12/4/16) Longest Reception: 21 vs. Carolina (12/4/16)



WAGNER'S 2017 SEASON

at GB (9/10): Started at MLB and had nine tackles and a pass defensed.

WAGNER'S 2017 GAME-BY-GAME

Game	G/S	т	s	Α	QB	Yds.	QH	Int.	Yds.	PD	FF	FR	Yds.
at GB (9/10)	1/1	9	6	3	0.0	0.0	0	0	0	1	0	0	0
Totals	1/1	9	6	3	0.0	0.0	0	0	0	1	0	0	0

WAGNEF	'S NFL	RECOF	RD

	Tackles	Sacks	Interception	s		
Club	G/S Tkl So Ast	QB Yds	No Yds Avg	LG TD	PD FF FR	Yds
2012 Seattle	16/15 140 86 54	2.0 11.0	3 55 18.3	45 0	4 0 0	0
2013 Seattle	14/14 119 71 48	5.0 36.5	2 9 4.5	9 0	601	0
2014 Seattle	11/11 104 67 37	2.0 13.0	0 0 0.0	0 0	3 0 0	0
2015 Seattle	15/15 114 67 47	0.5 4.5	0 0 0.0	0 0	723	55
2016 Seattle	16/16 167 85 82	4.5 27.0	1 9 9.0	9 0	3 0 1	0
2017 Seattle	1/1 9 6 3	0.0 0.0	0 0 0.0	0 0	1 0 0	0
NFL TOTALS	73/72 653 382 271	14.0 92.0	6 73 12.2	45 0	24 2 5	55

POSTSEASON

		Tac	kles		Sa	acks		Interd	eptio	ns					
Club	G/S	Tkl	So	Ast	QB	Yds	No	Yds	Avg	LG	TD	PD	FF	FR	Yds
2012 Seattle	2/2	17	12	5	0.0	0.0	1	4	4.0	4	0	1	0	0	0
2013 Seattle	3/3	34	17	17	0.0	0.0	0	0	0.0	0	0	1	0	0	0
2014 Seattle	3/3	31	16	15	0.0	0.0	1	0	0.0	0	0	1	0	0	0
2015 Seattle	2/2	20	12	8	0.0	0.0	0	0	0.0	0	0	0	0	0	0
2016 Seattle	2/2	18	11	7	0.0	0.0	0	0	0.0	0	0	0	0	0	0
NFL TOTALS	12/12	120	68	52	0.0	0.0	2	4	4.0	4	0	3	0	0	0

WAGNER'S SINGLE-GAME HIGHS

Tackles: 16, vs. Buffalo (11/7/16) Forced Fumbles: 1 vs. Pittsburgh (11/29/15) Fumble Recoveries: 1, 5 Times, Last at SF (1/1/17) Touchdowns: 1, 2 Times, Last FR vs. Ari. (11/15/15)

Sacks: 2.0, at San Francisco (1/1/17) Interceptions: 2, vs. Arizona (12/9/12)

ADDITIONAL STATS

Special Teams Tackles: 2016 (Block FG); Career: (Block FG).



BLAIR WALSH

KICKER

Height Weight College 5-10 175 Georgia NFL 6th, Seahawks 1st Seasons Born January 8, 1990 Hometown Fort Lauderdale, Fla.

40-49 50+ FG% LG Pts

Most PATs Att.: 6 vs. Philadelphia (12/15/13)

Points Scored: 18, 2 Times, Last vs. NYG (12/27/15)

7-9 10-10 92.1 56 141

WALSH'S 2017 SEASON

at GB (9/10): Made all three FG attempts in first game with the Seahawks.

2017	Орр	Pts	PAT-Att	FG-FGA	Made
09/10	at GB	9	0-0	3-3	33,21,41
TOTALS (1/0)		9	0-0	3-3	Long:41

WALSH'S NFL RECORD

				KICKING								
	Club	G	PAT-Att	FG-Att	1-19	20-29	30-39					
2012	Minnesota	16/0	36-36	35-38	0-0	10-10	8-9					
2013	Minnesota	16/0	43-44	26-30	0-0	7-7	12-12					

Clu 2012 Min 2015 Min	nesota 1/	D 1-1	1-1	1-19 0-0 0-0	20-29 0-0 1-2	30-39 1-1 0-0	40-49 0-0 2-2		FG% 100.0 75.0	LG 33 47	Pts 4 9
									/ -		
Clu	5 G	PAT-Att	FG-Att	1-19	20-29	30-39	40-49	50+	FG%	LG	Pts
POSTSEASON											
NFL TOTA	LS 74	0 156-165	136-161	3-3	32-33	47-53	30-38	24-34	84.5	56	564
2017 Sea	ttle 1/	D-O	3-3	0-0	1-1	1-1	1-1	0-0	100.0	41	9
2016 Min	nesota 9/	0 15-19	12-16	1-1	1-1	5-6	4-6	1-2	75.0	50	51
2015 Min	nesota 16	0 33-37	34-39	0-0	9-9	13-15	6-7	6-8	87.2	54	135
2014 10111	nesota 16	0 29-29	26-35	2-2	4-5	8-10	7-9	5-9	74.3	55	107
2014 Min								2-5	86.7	54	

WALSH'S SINGLE-GAME HIGHS

Most FGs Att.: 6 at Tennessee (9/11/16) Most FGs Made: 5, 3 Times, Last vs. NYG (12/27/15) Most PATs Made: 6 vs. Philadelphia (12/15/13) Longest FG Att.: 57* vs. Chicago (12/1/13) Longest FG Made: 56 at Houston (12/23/12)

Consecutive Games with FG: 11 (12/21/14 -1/15/15)

* - Minnesota franchise record

WALSH'S GAME-BY-GAME KICKING

	Opp	Pts		FG-FGA		2013	Орр	Pts		FG-FGA	
9/9	Jac	14	2-2	4-4	20,42,55,38	9/8	at Det	6	3-3	1-1	52
9/16	at Ind	8	2-2	2-2	51,29	9/15	at Chi	12	3-3	3-3	28,28,22
9/23	SF	6	3-3	1-1	52	9/22	Cle	9	3-3	2-2	43,30
9/30	at Det	8	2-2	2-3	49,27,(46)	9/29	Pit	10	4-4	2-3	54,37,(44)
10/7	Tenn	12	3-3	3-3	42,36,26	10/13	Car	4	1-1	1-1	22
10/14	at Was	12	0-0	4-4	20,27,27,37	10/21	at NYG	1	1-1	0-1	(54)
10/21	Ari	3	3-3	0-0		10/27	GB	7	4-4	1-1	36
10/25	ТВ	5	2-2	1-1	51	11/3	at Dal	5	2-3	1-1	23
11/4	at Sea	8	2-2	2-2	36,55	11/7	Was	10	4-4	2-2	39,40
11/11	Det	14	2-2	4-4	48,23,23,33	11/17	at Sea	8	2-2	2-2	32,45
11/25	at Chi	4	1-1	1-2	40,(30B)	11/24	at GB	14	2-2	4-4	36,47,29,35
12/2	at GB	2	2-2	0-1	(42)	12/1	Chi	11	2-2	3-4	32,30,(57)34
12/9	Chi	3	3-3	0-0		12/8	at Bal	8	2-2	2-2	39,40
12/16	at StL	18	3-3		0,38,42,53,51	12/15	Phi	12	6-6	2-3	(55),21,38
12/23	at Hou	11	2-2	3-3	56,41,39	12/22	at Cin	2	2-2	0-0	
12/30	GB	13	4-4	3-3	54,37,29	12/29	Det	2	2-2	0-0	
	.S (16/0)		36-36	35-38	Long: 56	TOTAL	S (16/0)	121	43-44	26-30	Long: 54
1/5/13	at GB	4	1-1	1-1	33						
PLAYO	OFFS (1/0) 4	1-1	1-1	Long: 33						
2014	Орр	Pts	PAT-Att	FG-FGA	Made	2015	Орр	Pts	PAT-Att	FG-FGA	Made
2014 9/7	Opp at StL	Pts 10	PAT-Att 4-4	FG-FGA 2-2	Made 52,46	2015 9/14	Opp at SF	Pts 3	PAT-Att 0-0	FG-FGA 1-2	Made (44),37
9/7	at StL	10	4-4	2-2	52,46	9/14	at SF	3	0-0	1-2	(44),37
9/7 9/14	at StL NE	10 1	4-4 1-1	2-2 0-1 3-3	52,46 (48)	9/14 9/20	at SF Det	3 8	0-0 2-3	1-2 2-2	(44),37 28,23
9/7 9/14 9/21	at StL NE at NO	10 1 9	4-4 1-1 0-0	2-2 0-1 3-3	52,46 (48) 25,30,40	9/14 9/20 9/27	at SF Det SD	3 8 7	0-0 2-3 4-4	1-2 2-2 1-1	(44),37 28,23 24
9/7 9/14 9/21 9/28	at StL NE at NO Atl	10 1 9 15	4-4 1-1 0-0 3-3	2-2 0-1 3-3 4-518,	52,46 (48) 25,30,40 33,41,55,(48)	9/14 9/20 9/27 10/4	at SF Det SD at Den	3 8 7 8	0-0 2-3 4-4 2-2	1-2 2-2 1-1 2-3 3-3	(44),37 28,23 24 (38),38,33
9/7 9/14 9/21 9/28 10/2	at StL NE at NO Atl at GB	10 1 9 15 4	4-4 1-1 0-0 3-3 1-1	2-2 0-1 3-3 4-518, 1-1	52,46 (48) 25,30,40 33,41,55,(48) 26	9/14 9/20 9/27 10/4 10/18	at SF Det SD at Den KC	3 8 7 8 10	0-0 2-3 4-4 2-2 1-1	1-2 2-2 1-1 2-3 3-3	(44),37 28,23 24 (38),38,33 24,45,45
9/7 9/14 9/21 9/28 10/2 10/12	at StL NE at NO Atl at GB Det	10 1 9 15 4 3	4-4 1-1 0-0 3-3 1-1 0-0	2-2 0-1 3-3 4-518, 1-1 1-1	52,46 (48) 25,30,40 33,41,55,(48) 26 40	9/14 9/20 9/27 10/4 10/18 10/25	at SF Det SD at Den KC at Det	3 8 7 8 10 16	0-0 2-3 4-4 2-2 1-1 1-2	1-2 2-2 1-1 2-3 3-3 5-5 31	(44),37 28,23 24 (38),38,33 24,45,45 7,53,51,35,22
9/7 9/14 9/21 9/28 10/2 10/12 10/19	at StL NE at NO Atl at GB Det at Buf	10 1 9 15 4 3 10	4-4 1-1 0-0 3-3 1-1 0-0 1-1	2-2 0-1 3-3 4-518, 1-1 1-1 3-3	52,46 (48) 25,30,40 33,41,55,(48) 26 40 33,40,55	9/14 9/20 9/27 10/4 10/18 10/25 11/1	at SF Det SD at Den KC at Det at Chi	3 8 7 10 16 11	0-0 2-3 4-4 2-2 1-1 1-2 2-2	1-2 2-2 1-1 2-3 3-3 5-5 3 3-3 2-2	(44),37 28,23 24 (38),38,33 24,45,45 7,53,51,35,22 43,48,36
9/7 9/14 9/21 9/28 10/2 10/12 10/19 10/26	at StL NE at NO Atl at GB Det at Buf at TB	10 1 9 15 4 3 10 7	4-4 1-1 0-0 3-3 1-1 0-0 1-1 1-1	2-2 0-1 3-3 4-518, 1-1 1-1 3-3 2-3	52,46 (48) 25,30,40 33,41,55,(48) 26 40 33,40,55	9/14 9/20 9/27 10/4 10/18 10/25 11/1 11/8	at SF Det SD at Den KC at Det at Chi StL	3 8 7 8 10 16 11 7	0-0 2-3 4-4 2-2 1-1 1-2 2-2 1-1	1-2 2-2 1-1 2-3 3-3 5-5 3 3-3 2-2	(44),37 28,23 24 (38),38,33 24,45,45 7,53,51,35,22 43,48,36 34,40
9/7 9/14 9/21 9/28 10/2 10/12 10/19 10/26 11/2	at StL NE at NO Atl at GB Det at Buf at TB Was	10 1 9 15 4 3 10 7 3	4-4 1-1 0-0 3-3 1-1 0-0 1-1 1-1 3-3	2-2 0-1 3-3 4-518, 1-1 1-1 3-3 2-3 0-0	52,46 (48) 25,30,40 33,41,55,(48) 26 40 33,40,55 38,46,(56)	9/14 9/20 9/27 10/4 10/18 10/25 11/1 11/8 11/15	at SF Det SD at Den KC at Det at Chi StL at Oak	3 8 7 10 16 11 7 12	0-0 2-3 4-4 2-2 1-1 1-2 2-2 1-1 3-3	1-2 2-2 1-1 2-3 3-3 5-5 3 3-3 2-2 3-5 20	(44),37 28,23 24 (38),38,33 24,45,45 7,53,51,35,22 43,48,36 34,40
9/7 9/14 9/21 9/28 10/2 10/12 10/19 10/26 11/2 11/16	at StL NE at NO Atl at GB Det at Buf at TB Was at Chi	10 1 9 15 4 3 10 7 3 7	4-4 1-1 0-0 3-3 1-1 0-0 1-1 1-1 3-3 1-1	2-2 0-1 3-3 4-518, 1-1 1-1 3-3 2-3 0-0 2-3	52,46 (48) 25,30,40 33,41,55,(48) 26 40 33,40,55 38,46,(56) 26,50,(38)	9/14 9/20 9/27 10/4 10/18 10/25 11/1 11/8 11/15 11/22	at SF Det SD at Den KC at Det at Chi StL at Oak GB	3 8 7 8 10 16 11 7 12 1	0-0 2-3 4-4 2-2 1-1 1-2 2-2 1-1 3-3 1-2	1-2 2-2 1-1 2-3 3-3 5-5 3 3-3 2-2 3-5 20 0-0	(44),37 28,23 24 (38),38,33 24,45,45 7,53,51,35,22 43,48,36 34,40 0,38,(53),(39),34
9/7 9/14 9/21 9/28 10/2 10/12 10/19 10/26 11/2 11/16 11/23	at StL NE at NO Atl at GB Det at Buf at TB Was at Chi GB	10 1 9 15 4 3 10 7 3 7 7	4-4 1-1 0-0 3-3 1-1 0-0 1-1 1-1 3-3 1-1 1-1	2-2 0-1 3-3 4-518, 1-1 1-1 3-3 2-3 0-0 2-3 2-2	52,46 (48) 25,30,40 33,41,55,(48) 26 40 33,40,55 38,46,(56) 26,50,(38) 39,51	9/14 9/20 9/27 10/4 10/18 10/25 11/1 11/8 11/15 11/22 11/29	at SF Det SD at Den KC at Det at Chi StL at Oak GB at Atl	3 8 7 8 10 16 11 7 12 1 8	0-0 2-3 4-4 2-2 1-1 1-2 2-2 1-1 3-3 1-2 2-2	1-2 2-2 1-1 2-3 3-3 5-5 3 3-3 2-2 3-5 20 0-0 2-3	(44),37 28,23 24 (38),38,33 24,45,45 7,53,51,35,22 43,48,36 34,40 0,38,(53),(39),34
9/7 9/14 9/21 9/28 10/2 10/12 10/19 10/26 11/2 11/16 11/23 11/30	at StL NE at NO Atl at GB Det at Buf at TB Was at Chi GB Car	10 1 9 15 4 3 10 7 3 7 7 7	4-4 1-1 0-0 3-3 1-1 0-0 1-1 1-1 3-3 1-1 1-1 4-4	2-2 0-1 3-3 4-518, 1-1 1-1 3-3 2-3 0-0 2-3 2-2 1-1	52,46 (48) 25,30,40 33,41,55,(48) 26 40 33,40,55 38,46,(56) 26,50,(38) 39,51 39 20,(39),(56)	9/14 9/20 9/27 10/4 10/18 10/25 11/1 11/8 11/15 11/22 11/29 12/6	at SF Det SD at Den KC at Det at Chi StL at Oak GB at Atl Sea	3 8 7 8 10 16 11 7 12 1 8 1	0-0 2-3 4-4 2-2 1-1 1-2 2-2 1-1 3-3 1-2 2-2 1-1	1-2 2-2 1-1 2-3 3-3 5-5 3 3-3 2-2 3-5 20 0-0 2-3 0-0	(44),37 28,23 24 (38),38,33 24,45,45 7,53,51,35,22 43,48,36 34,40),38,(53),(39),34 (51),29,39
9/7 9/14 9/21 9/28 10/2 10/12 10/19 10/26 11/2 11/16 11/23 11/30 12/7	at StL NE at NO Atl at GB Det at Buf at TB Was at Chi GB Car NYJ	10 1 9 15 4 3 10 7 3 7 7 7 6	4-4 1-1 0-0 3-3 1-1 0-0 1-1 1-1 3-3 1-1 1-1 4-4 3-3	2-2 0-1 3-3 4-518, 1-1 1-1 3-3 2-3 0-0 2-3 2-2 1-1 1-3	52,46 (48) 25,30,40 33,41,55,(48) 40 33,40,55 38,46,(56) 26,50,(38) 39,51 39	9/14 9/20 9/27 10/4 10/18 10/25 11/1 11/8 11/15 11/22 11/29 12/6 12/10	at SF Det SD at Den KC at Det at Chi StL at Oak GB at Atl Sea at Ari	3 8 7 10 16 11 7 12 1 8 1 8	0-0 2-3 4-4 2-2 1-1 1-2 2-2 1-1 3-3 1-2 2-2 1-1 2-2	1-2 2-2 1-1 2-3 3-3 5-5 3-3 2-2 3-5 20 0-0 2-3 0-0 2-2 1-1	(44),37 28,23 24 (38),38,33 24,45,45 7,53,51,35,22 43,48,36 34,40),38,(53),(39),34 (51),29,39 44,54
9/7 9/14 9/21 9/28 10/2 10/12 10/19 10/26 11/2 11/16 11/23 11/30 12/7 12/14	at StL NE at NO Atl at GB Det at Buf at Buf at Buf at Buf at Chi GB Car NYJ at Det	10 1 9 15 4 3 10 7 3 7 7 7 6 2	4-4 1-1 0-0 3-3 1-1 1-1 1-1 1-1 1-1 4-4 3-3 2-2	2-2 0-1 3-3 4-518, 1-1 1-1 3-3 2-3 0-0 2-3 2-2 1-1 1-3 0-3	52,46 (48) 25,30,40 33,41,55,(48) 26 33,40,55 38,46,(56) 26,50,(38) 39,51 39 20,(39),(56) (26),(53),(68)	9/14 9/20 9/27 10/4 10/18 10/25 11/1 11/8 11/15 11/22 11/29 12/6 12/10 12/20	at SF Det SD at Den KC at Det at Chi StL at Oak GB at Atl Sea at Ari Chi	3 8 7 10 16 11 7 12 1 8 1 8 8 8	0-0 2-3 4-4 2-2 1-1 1-2 2-2 1-1 3-3 1-2 2-2 1-1 2-2 5-5	1-2 2-2 1-1 2-3 3-3 5-5 3-3 2-2 3-5 20 0-0 2-3 0-0 2-2 1-1	(44),37 28,23 24 (38),38,33 24,45,45 7,53,51,35,22 43,48,36 34,40 0,38,(53),(39),34 (51),29,39 44,54 53

2010	Opp	Pts	PAI-All	FG-FGA	wade
9/11	at Ten	13	1-2	4-6(37),(56),50,33,45,30
9/18	GB	5	2-2	1-1	46
9/25	at Car	6	0-1	2-2	28,31
10/3	NYG	6	3-3	1-2	(46),44
10/9	Hou	7	4-4	1-1	19
10/23	at Phi	4	1-1	1-1	48
10/31	at Chi	4	1-1	1-1	30
11/6	Det	4	1-2	1-2	33,(46B)
11/13	at Was	2	2-3	0-0	
TOTAL	.S (9/0)	51	15-19	12-16	Long:50

2016 Opp Dtc DAT Att EC.ECA

Mada



WILHOITE'S 2017 SEASON

at GB (9/10): Inactive (calf).

WILHOITE'S 2017 GAME-BY-GAME

Game	G/S					Yds.	QH	Int.	Yds.	PD	FF	FR	Yds.
GameG/STSAQEat GB (9/10)Inactive (calf)					lf)								
Totals	0/0	0	0	0	0.0	0.0	0	0	0	0	0	0	0

WILHOITE'S NFL RECORD

Tackles					Sa	cks		nterc	eptior	ıs					
Club	G/S	Tkl	So	Ast	QB	Yds	No	Yds	Avg	LG	TD	PD	FF	FR	Yds
2012 San Fran	5/0	0	0	0	0.0	0.0	0	C	0.0	0	0	0	0	0	0
2013 San Fran	16/2	24	14	10	0.0	0.0	0	C	0.0	0	0	1	0	0	0
2014 San Fran	16/16	121	72	49	0.0	0.0	2	1	1.0	1	0	6	; 1	0	0
2015 San Fran	12/12	86	65	21	0.0	0.0	1	C	0.0	0	0	1	0	0	0
2016 San Fran	16/6	59	41	18	0.5	4.0	0	C	0.0	0	0	0	1	1	0
2017 Seattle	0/0	0	0	0	0.0	0.0	0	C	0.0	0	0	0	0	0	0
NFL TOTALS	65/36	290	192	98	0.5	4.0	3	1	0.3	1	0	8	2	1	0
					PC	STS	EAS	ON							
		Tac	kles		Sa	cks	I	nterc	eptior	าร					
Club	G/S	Tkl	So	Ast	QB	Yds	No	Yds	Avg	LG	TD	PD	FF	FR	Yds
2012 San Fran	3/0	0	0	0	0.0	0.0	0	0	0.0	0	0	0	0	0	0
2013 San Fran	3/0	0	0	0	0.0	0.0	0	0	0.0	0	0	0	0	0	0
NFL TOTALS	6/0	0	0	0	0.0	0.0	0	0	0.0	0	0	0	0	0	0

WILHOITE'S SINGLE-GAME HIGHS

Tackles: 15, at N.Y. Giants (10/11/15) Forced Fumbles: 1, 2 Times, Last vs. S.D. (12/20/14) Fumble Recoveries: 1, at Atlanta (12/18/16) Sacks: 0.5, vs. Arizona (10/6/16) Interceptions: 1, 3 Times, Last at Baltimore (10/18/15) Touchdowns: None

ADDITIONAL STATS

Special Teams Tackles: 2012 (7), 2013 (17), 2014 (3), 2016 (9); Career: 36. Postseason Special Teams Tackles: 2012 (3), 2013 (3); Career: 6.

NAME



 Bigs
 LUKE WILLSON

 TIGHT END

 Height
 6-5

 Veight
 254

 College
 Rice

 Seasons
 NFL 5th, Seahawks 5th

 January 15, 1990
 Lasalle, Ontario, Can.

WILLSON'S 2017 SEASON

at GB (9/10): Saw action at TE.

Receiving										
2017	Opponent	No	Yds	Avg	LG	TD				
09/10	at Green Bay	0	0	0.0	0	0				
TOTAL	.S (1/0)	0	0	0.0	0	0				

WILLSON	I'S N	FL R	ECO	RD
WIELOUI				

	RECEIVING											
Club	G/S	No	Yds	Avg	LG	TD						
2013 Seattle	16/7	20	272	13.6	39t	1						
2014 Seattle	15/10	22	362	16.5	80t	3						
2015 Seattle	14/7	17	213	12.5	24	1						
2016 Seattle	11/6	15	129	8.6	19	2						
2017 Seattle	1/0	0	0	0.0	0	0						
NFL TOTALS	57/30	74	976	13.2	80t	7						
			POSTS	EASON								
Club	G/S	No	Yds	Avg	LG	TD						
2013 Seattle	3/0	2	17	8.5	12	0						
2014 Seattle	3/3	6	79	13.2	29	1						
2015 Seattle	1/1	4	54	13.5	22	0						
2016 Seattle	2/1	1	4	4.0	4	0						
NFL TOTALS	9/5	13	154	11.8	29	1						

WILLSON'S SINGLE-GAME HIGHS

Receptions: 5 vs. Jacksonville (9/22/13) Touchdowns: 2 at Arizona (12/21/14) Receiving Yards: 139 at Arizona (12/21/14) Longest Reception: 80t at Arizona (12/21/14)

WILLSON'S	GAME-BY-GAME

	Re	ceivi	ng				Receiving							
2013	Opponent	No	Yds	Avg	LG	TD	2014	Opponent	No	Yds	Avg	LG	TD	
9/8	at Carolina	0	0	0.0	0	0	9/04	Green Bay	1	1	1.0	1	0	
9/15	San Francisco	0	0	0.0	0	0	9/14	at San Diego	0	0	0.0	0	0	
9/22	Jacksonville	5	76	15.2	35	0	9/21	Denver	0	0	0.0	0	0	
9/29	at Houston	0	0	0.0	0	0	10/06	at Washington	3	28	9.3	19	0	
10/6	at Indianapolis	2	28	14.0	17	0	10/12	Dallas	2	11	5.5	10	0	
10/13	Tennessee	2	17	8.5	14	0	10/19	at St. Louis	h	nactive	(groin)			
10/17	at Arizona	1	23	23.0	23	0	10/26	at Carolina	1	23	23.0	23t	1	
10/28	at St. Louis	0	0	0.0	0	0	11/02	Oakland	1	16	16.0	16	0	
11/3	Tampa Bay	0	0	0.0	0	0	11/09	NY Giants	0	0	0.0	0	0	
11/10	at Atlanta	1	19	19.0	19	0	11/16	at Kansas City	3	51	17.0	27	0	
11/17	Minnesota	1	7	7.0	7	0	11/23	Arizona	1	21	21.0	21	0	
12/2	New Orleans	1	2	2.0	2	0	11/27	at San Francisco	4	39	9.8	15	0	
12/8	at San Francisco	3	70	23.3	39t	1	12/07	at Philadelphia	1	1	1.0	1	0	
12/15	at NY Giants	2	23	11.5	15	0	12/14	San Francisco	0	0	0.0	0	0	
12/22	Arizona	1	3	3.0	3	0	12/21	at Arizona	3	139	46.3	80t	2	
12/29	St. Louis	1	4	4.0	4	0	12/28	St. Louis	2	32	16.0	28	0	
TOTAL	LS (16/7)	20	272	13.6	39t	: 1	TOTAL	_S (15/10)	22	362	16.5	80t	3	
1/11	New Orleans	0	0	0.0	0	0	1/10	Carolina	4	68	17.0	29	1	
1/19	San Francisco	0	0	0.0	0	0	1/18	Green Bay	2	11	5.5	8	0	
2/2	Denver	2	17	8.5	12	0	2/1	New England	0	0	0.0	0	0	
Playof	ff Totals (3/0)	2	17	8.5	12	0	TOTAL	_S (3/3)	6	79	13.2	29	1	

	Re	ceivi	ng					Re	ceivi	ng			
2015	Opponent	No	Yds	Avg	LG	TD	2016	Opponent	No	Yds	Avg	LG	TD
9/13	at St. Louis	0	0	0.0	0	0	9/11	Miami	2	26	13.0	19	0
9/20	at Green Bay	2	36	18.0	24	0	9/18	at L.A. Rams	1	6	6.0	6	0
9/27	Chicago	Ir	nactive	(Back)			9/25	San Francisco	2	9	4.5	7	0
10/05	Detroit	2	15	7.5	9	0	10/2	at N.Y. Jets	0	0	0.0	0	0
10/11	at Cincinnati	2	17	8.5	9	0	10/16	Atlanta	1	9	9.0	9	0
10/18	Carolina	1	16	16.0	16	0	Games	s 6-9	Ir	nactive	(Knee)		
10/22	at San Francisco	0	0	0.0	0	0	11/20	Philadelphia	1	12	12.0	12	0
11/01	at Dallas	2	41	20.5	22t	1	11/27	at Tampa Bay	1	11	11.0	11	0
11/15	Arizona	0	0	0.0	0	0	12/4	Carolina	Ir	nactive	(Knee)		
11/22	San Francisco	2	15	7.5	10	0	12/11	at Green Bay	1	11	11.0	11	0
11/29	Pittsburgh	1	12	12.0	12	0	12/15	L.A. Rams	3	19	6.3	9	1
12/06	at Minnesota	2	36	18.0	22	0	12/24	Arizona	0	0	0.0	0	0
12/13	at Baltimore	1	8	8.0	8	0	1/1/17	at San Francisco	3	26	8.7	11t	1
12/20	Cleveland	2	17	8.5	11	0	TOTAL	.S (11/6)	15	129	8.6	19	2
12/27	St. Louis	0	0	0.0	0	0	1/7	Detroit	1	4	4.0	4	0
1/03	at Arizona	lr	nactive	(Concu	ission	ı)	1/14	at Atlanta	0	0	0.0	0	0
TOTAL	LS (14/7)	17	213	12.5	24	1	TOTAL	.S (2/1)	1	4	4.0	4	0
1/10	at Minnesota	Ir	nactive	(Concu	ission	ı)			•	•		•	-
1/17	at Carolina	4	54	13.5	22	0							
TOTAL	LS (1/1)	4	54	13.5	22	0							



WILSON'S 2017 SEASON

at GB (9/10): Started at QB.

2017 PASSING													
Date	Opponent	P/S	Att	Com	Yds	Pct	TD	Int	LG	Sacked	W/L F	Rating	
09/10	at Green Bay	(S)	27	14	158	51.9	0	0	34	3/23	L	69.7	
TOTALS	6	(1/1)	27	14	158	51.9	0	0	34	3/23	0-1	69.7	

2017 RUSHING

Date	Opponent	P/S	Att	Yds	Avg	LG	TD
09/10	at Green Bay	(S)	2	40	20.0	29	0
TOTALS		(1/1)	2	40	20.0	29	0

4TH-QUARTER WINS (BEHIND OR TIED ENTERING 4TH QUARTER)

Date (Орр	Situation	n	Resul	t	Play/Drive & Time Remaining
09/24/12 (GB	Behind	12-7	Won	14-12	24 yd TD pass as time expired
10/14/12	NE	Behind	23-17	Won	24-23	46 yd TD pass @1:18
12/02/12 a	at Chi	Behind	14-10			14 yd TD pass @ :24
		Tied	17-17	Won	23-17 (ot)	13 yd TD pass @7:33 in OT
12/30/12 \$	StL	Tied	13-13	Won	20-13	1 yd TD run @ 1:39
01/06/13* a	at Wash	Behind	14-13	Won	24-14	TD drive @ 7:08
09/08/13 a	at Car	Behind	7-6	Won	12-7	43 yd TD pass at 10:13
09/29/13 a	at Hou	Behind	20-6	Won	23-20 (ot)	45 yd FG @ 3:19 in OT
10/13/13	Tenn	Tied	10-10	Won	20-13	Lynch 3-yd TD run @ 7:33
11/03/13	TB	Behind	24-14	Won	27-24 (ot)	27 yd FG @ 8:11 in OT
01/19/14* \$	SF	Behind	17-13	Won	23-17	35-yd TD pass @ 13:44
09/21/14	Den	Tied	20-20	Won	26-20 (ot)	TD drive @ 9:14 in OT
10/26/14 a	at Car	Behind	9-6	Won	13-9	23-yd TD pass @0:47
11/09/14 I	NYG	Tied	17-17	Won	38-17	TD drive @ 12:47
12/28/14	StL	Tied	6-6	Won	20-6	TD drive @ 12:07
01/18/15* (GB	Tied	22-22	Won	28-22	35-yd TD pass @ 11:41 in OT
11/01/15 a	at Dal	Behind	12-10	Won	13-12	24-yard FG drive @ 1:04
11/29/15 I	Pitt	Behind	27-26	Won	39-30	30-yd TD pass @ 8:12
01/10/16* a	at Minn	Behind	9-0	Won	10-9	46-yd FG drive @ 8:04
09/11/16 I	Mia	Behind	10-6	Won	12-10	2-yd TD pass @ 0:31
10/16/16	Atlanta	Behind	24-23	Won	26-24	44-yd FG @ 1:57
11/13/16 a	at NE	Behind	24-22	Won	31-24	23 yd FG @ 8:56
*Playoffs						

WILSON'S NFL RECORD

				PA	SSING						
Year	Club	G/S	Att	Comp	Yds	Pct	TD	Int	LG	Sacked	Rate
2012	Seattle	16/16	393	252	3,118	64.1	26	10	67	33/203	100.0
2013	Seattle	16/16	407	257	3,357	63.1	26	9	80t	44/272	101.2
2014	Seattle	16/16	452	285	3,475	63.1	20	7	80t	42/242	95.0
2015	Seattle	16/16	483	329	4,024	*68.1	*34	8	80t	45/265	*110.
2016	Seattle	16/16	546	*353	*4,219	64.7	21	11	59	41/293	92.0
2017	Seattle	1/1	27	14	158	51.9	0	0	34	3/23	69.7
NFL TOTALS 81/81 2,308 1,490 18,351 64.6 127 45 80t 208/1,298 99.2											
				RU	SHING						
Year	Club	G/S	Att	Yds	Avg	LG	TD				
2012	Seattle	16/16	94	489	5.2	25t	4				
2013	Seattle	16/16	96	539	5.6	27	1				
2014	Seattle	16/16	**118	**849	**7.2	**55	**6				
2015	Seattle	16/16	103	553	5.4	24	1				
2016	Seattle	16/16	72	259	3.6	18	1				
2017	Seattle	1/1	2	40	20.0	29	0				
NFL TOTALS 81/81 485 2,729 5.6 55 13											
*Club r	ecord **Clu	ib record b	y QB								

POSTSEASON

					PASS	SING					
Year	Club	G/S	Att	Comp	Yds	Pct	TD	Int	LG	Sacked	Rate
2012	Seattle	2/2	62	39	572	62.9	3	1	34	7/48	101.0
2013	Seattle	3/3	68	43	524	63.2	3	0	51	7/22	101.6
2014	Seattle	3/3	72	41	724	56.9	6	5	63t	10/58	81.9
2015	Seattle	2/2	74	44	508	59.5	4	3	35	7/54	81.4
2016	Seattle	2/2	60	40	449	66.7	4	2	42	6/31	97.2
NFL T	OTALS	12/12	336	207	2,777	61.6	20	11	63t	37/213	94.1


				RUS	SHING		
Year	Club	G/S	Att	Yds	Avg	LG	TD
2012	Seattle	2/2	15	127	8.5	17	1
2013	Seattle	3/3	11	42	3.8	16	0
2014	Seattle	3/3	17	86	5.1	17	1
2015	Seattle	2/2	8	53	6.6	14	0
2016	Seattle	2/2	9	46	5.1	14	0
NFL T	OTALS	12/12	60	354	5.9	28	2

SINGLE-GAME HIGHS

Attempts:	45 vs. Arizona	(12/24/16)
Completions:	32 at St. Louis	(9/13/15)
Completion %:*	82.8 vs. San Francisco (24/29)	(11/22/15)
Yards:	350 vs. Arizona	(12/24/16)
Longest, No TD:	67 vs. Arizona	(12/9/12) to Anthony McCoy
Longest TD:	80t, 3 Times, Last vs. Pittsburgh	(11/29/15) to Doug Baldwin
Most TDs:	5, 2 Times, Last at Baltimore	(12/13/15)
Highest Pass Rating (Home)	151.4 vs. Minnesota	(11/17/13)
Highest Pass Rating (Away):	146.0 at Minnesota	(12/6/15)
Interceptions:	5 at Green Bay	(12/11/16)
Rushes:	14** vs. N.Y. Giants	(10/6/13)
Rushing Yds.:	122** at Washington	(10/6/13)
Longest Rush:	55**, at Arizona	(12/21/14)
Rushing TD:	3** at Buffalo	(12/16/12)
*Min. 20 attempts **Club	record by QB	

WILSON'S GAME-BY-GAME

2012					PASSI	NG						
Date	Opponent	P/S	Att	Com	Yds	Pct	TD	Int	LG	Sacked	W/L	Rating
09/09	at Arizona	(S)	34	18	153	52.9	1	1	27	3/14	L	62.5
09/16	Dallas	(S)	20	15	151	75.0	1	0	22t	2/18	W	112.7
09/24	Green Bay	(S)	21	10	130	47.6	2	0	41t	1/19	W	99.3
09/30	at St. Louis	(S)	25	17	160	68.0	0	3	17	2/20	L	45.8
10/07	at Carolina	(S)	25	19	221	76.0	1	2	30	2/9	W	82.3
10/14	New England	(S)	27	16	293	59.3	3	0	51	2/10	W	133.7
10/18	at San Francisc	:o (S)	23	9	122	39.1	0	1	36	2/7	L	38.7
10/28	at Detroit	(S)	35	25	236	71.4	2	1	19	0/0	L	96.8
11/04	Minnesota	(S)	24	16	173	66.7	3	0	23	1/8	W	127.3
11/11	N.Y. Jets	(S)	19	12	188	63.2	2	0	38t	4/22	W	131.0
11/25	at Miami	(S)	27	21	224	77.8	2	0	32	2/8	L	125.9
12/02	at Chicago	(S)	37	23	293	62.2	2	0	49	2/0	W	104.9
12/09	Arizona	(S)	13	7	148	53.8	1	1	67	1/7	W	88.0
12/16	at Buffalo	(S)	23	14	205	60.9	1	0	44	2/9	W	104.4
12/23	San Francisco	(S)	21	15	171	71.4	4	1	43	1/1	W	115.3
12/30	St. Louis	(S)	19	15	250	78.9	1	0	49	6/41	W	136.3
TOTALS		(16/16)	393	252	3,118	64.1	26	10	67	33/203	11-5	100.0
01/06/13	3 at Washington	(S)	26	15	187	57.7	1	0	33	5/31	W	92.9
01/13/13	3 at Atlanta	(S)	36	24	385	66.7	2	1	34	2/17	L	109.1
	F TOTALS	(2/2)	62	39	572	62.9	3	1	34	7/48	1-1	101.0
W/L rec	ord reflects game	es starteo	only									



2012	R	USHI	IG				
Date	Opponent	P/S	Att	Yds	Avg	LG	TD
09/09	at Arizona	(S)	8	20	2.5	5	0
09/16	Dallas	(S)	4	28	7.0	14	0
09/24	Green Bay	(S)	3	18	6.0	12	0
09/30	at St. Louis	(S)	7	14	2.0	8	0
10/07	at Carolina	(S)	5	12	2.4	9	0
10/14	New England	(S)	5	17	3.4	9	0
10/18	at San Francisco	(S)	3	10	3.3	9	0
10/28	at Detroit	(S)	1	9	9.0	9	0
11/04	Minnesota	(S)	9	27	3.0	13	0
11/11	N.Y. Jets	(S)	7	34	4.9	18	0
11/25	at Miami	(S)	5	38	7.6	20	0
12/02	at Chicago	(S)	9	71	7.9	13	0
12/09	Arizona	(S)	3	12	4.0	6	0
12/16	at Buffalo	(S)	9	92	10.2	25t	3
12/23	San Francisco	(S)	6	29	4.8	9	0
12/30	St. Louis	(S)	10	58	5.8	15	1
TOTALS		(16/16)	94	489	5.2	25t	4
01/06/13	at Washington	(S)	8	67	8.4	28	0
01/13/13	at Atlanta	(S)	7	60	8.6	17	1
PLAYOF	F TOTALS	(2/2)	15	127	8.5	28	1

WILSON'S GAME-BY-GAME

2013					PASSI	NG						
Date	Opponent	P/S	Att	Com	Yds	Pct	TD	Int	LG	Sacked	W/L	Rating
09/8	at Carolina	(S)	33	25	320	75.8	1	0	43t	2/20	W	115.7
09/15	San Francisco	(S)	19	8	142	42.1	1	1	51	4/24	W	63.9
09/22	Jacksonville	(S)	21	14	202	66.7	4	1	30	2/8	W	117.5
09/29	at Houston	(S)	23	12	123	52.2	0	1	24	5/32	W	49.7
10/06	at Indianapolis	(S)	31	15	210	48.4	2	1	28t	2/5	L	78.7
10/13	Tennessee	(S)	31	23	257	74.2	0	0	55	2/4	W	98.5
10/17	at Arizona	(S)	29	18	235	62.1	3	0	32	3/26	W	122.1
10/28	at St. Louis	(S)	18	10	139	55.6	2	0	80t	7/48	W	117.6
11/03	Tampa Bay	(S)	26	19	217	73.1	2	2	28	0/0	W	91.3
11/10	at Atlanta	(S)	26	19	287	73.1	2	0	46	1/8	W	134.6
11/17	Minnesota	(S)	18	13	230	72.2	2	0	44	1/6	W	151.4
12/02	New Orleans	(S)	30	22	310	73.3	3	0	60	1/8	W	139.6
12/08	at San Franciso	co (S)	25	15	199	60.0	1	1	39t	2/21	L	81.9
12/15	at NY Giants	(S)	27	18	206	66.7	1	1	30	4/29	W	86.3
12/22	Arizona	(S)	27	11	108	40.7	1	1	28	4/19	L	49.6
12/29	St. Louis	(S)	23	15	172	65.2	1	0	47t	4/14	W	102.1
TOTALS	i	(16/16)	407	257	3,357	63.1	26	9	80t	44/272	13-3	101.2
01/11	New Orleans	(S)	18	9	103	50.0	0	0	25	3/0	W	67.6
01/19	San Francisco	(S)	25	16	215	64.0	1	0	51	4/22	W	104.6
02/02	Denver	(S)	25	18	206	72.0	2	0	37	0/0	W	123.1
PLAYOF	F TOTALS	(3/3)	68	43	524	63.2	3	0	51	7/22	3-0	101.6
W/L reco	ord reflects game	es started	only									

2013 RUSHING

Date	Opponent	P/S	Att	Yds	Avg	LG	TD
09/08	at Carolina	(S)	5	7	1.4	7	0
09/15	San Francisco	(S)	10	33	3.3	11	0
09/22	Jacksonville	(S)	2	14	7.0	10	0
09/29	at Houston	(S)	10	77	7.7	25	0
10/06	at Indianapolis	(S)	13	102	7.8	22	0
10/13	Tennessee	(S)	10	61	6.1	23	0
10/17	at Arizona	(S)	8	29	3.6	11	0
10/28	at St. Louis	(S)	3	16	5.3	17	0
11/03	Tampa Bay	(S)	6	36	6.0	16	1
11/10	at Atlanta	(S)	3	20	6.7	10	0
11/17	Minnesota	(S)	2	14	7.0	12	0
12/02	New Orleans	(S)	8	47	5.9	15	0
12/08	at San Francisco	(S)	1	2	2.0	2	0
12/15	at NY Giants	(S)	8	50	6.3	16	0
12/22	Arizona	(S)	2	32	16.0	27	0
12/29	St. Louis	(S)	5	-1	-0.2	8	0
TOTALS	6 (16/16)	96	539	5.6	27	1
01/11	New Orleans	(S)	3	16	5.3	8	0
01/19	San Francisco	(S)	5	0	0.0	3	0
02/02	Denver	(S)	3	26	8.7	16	0
PLAYOF	FF TOTALS	(3/3)	11	42	3.8	16	0




WILSON'S GAME-BY-GAME

2014					PASSI	NG						
Date	Opponent	P/S	Att	Com	Yds	Pct	TD	Int	LG	Sacked	W/L	Rating
09/04	Green Bay	(S)	28	19	191	67.9	2	0	33t	1/0	W	110.9
09/14	at San Diego	(S)	25	17	202	68.0	2	0	32	2/22	L	119.1
09/21	Denver	(S)	34	24	258	70.6	2	1	39t	3/20	W	99.9
10/06	at Washington	(S)	24	18	201	75.0	2	0	36	3/23	W	127.3
10/12	Dallas	(S)	28	14	126	50.0	0	1	53	2/0	L	47.6
10/19	at St. Louis	(S)	36	23	313	63.9	2	0	49	3/21	L	110.1
10/26	at Carolina	(S)	32	20	199	62.5	1	1	23t	1/8	W	77.5
11/02	Oakland	(S)	35	17	179	48.6	0	0	39	1/2	W	63.9
11/09	NY Giants	(S)	17	10	172	58.8	0	2	60	2/12	W	53.7
11/16	at Kansas City	(S)	32	20	178	62.5	2	0	27	2/10	L	98.2
11/23	Arizona	(S)	22	17	211	77.3	1	0	48	7/42	W	121.6
11/27	at San Franciso	co (S)	22	15	236	68.2	1	0	63	4/14	W	118.8
12/07	at Philadelphia	(S)	37	22	263	59.5	2	0	25	2/11	W	99.3
12/14	San Francisco	(S)	24	12	168	50.0	1	1	47	5/30	W	69.4
12/21	at Arizona	(S)	31	20	339	64.5	2	0	80t	1/10	W	122.9
12/28	St. Louis	(S)	25	17	239	68.0	0	1	38	3/17	W	81.9
TOTALS	6	(16/16)	452	285	3,475	63.1	20	7	80t	42/242	12-4	95.0
01/10	Carolina	(S)	22	15	268	68.2	3	0	63t	2/20	W	149.2
01/18	Green Bay	(S)	29	14	209	48.3	1	4	35t	5/25	W	44.3
02/01	New England	(S)	21	12	247	57.1	2	1	45	3/13	L	110.6
TOTALS	6	(3/3)	72	41	724	56.9	6	5	63t	10/58	2-1	81.9
W/L rec	ord reflects game	es started	only									

W/L record reflects games started only

2014	R	USHI	NG				
Date	Opponent	P/S	Att	Yds	Avg	LG	TD
09/04	Green Bay	(S)	7	29	4.1	13	0
09/14	at San Diego	(S)	2	18	9.0	13	0
09/21	Denver	(S)	9	40	4.4	9	0
10/06	at Washington	(S)	11	122*	11.1	29	1
10/12	Dallas	(S)	2	12	6.0	9t	1
10/19	at St. Louis	(S)	7	106	15.1	52	1
10/26	at Carolina	(S)	6	35	5.8	15	0
11/02	Oakland	(S)	8	31	3.9	19	0
11/09	NY Giants	(S)	14*	107	7.6	26	1
11/16	at Kansas City	(S)	8	71	8.9	14	0
11/23	Arizona	(S)	10	73	7.3	40	0
11/27	at San Francisco) (S)	7	35	5.0	12	0
12/07	at Philadelphia	(S)	10	48	4.8	26t	1
12/14	San Francisco	(S)	5	27	5.4	19	0
12/21	at Arizona	(S)	6	88	14.7	55*	1
12/29	St. Louis	(S)	6	7	1.2	6	0
TOTALS		(16/16)	118	849	7.2	55	6
01/10	Carolina	(S)	7	22	3.1	14	0
01/18	Green Bay	(S)	7	25	3.6	15	1
02/01	New England	(S)	3	39	13.0	17	0
TOTALS		(3/3)	17	86	5.1	17	1
*Club red	cord by QB						



WILSON'S GAME-BY-GAME

2015	5				PASSI	NG						
Date	Opponent	P/S	Att	Com	Yds	Pct	TD	Int	LG	Sacked	W/L	Rating
09/13	at St. Louis	(S)	41	32	251	78.0	1	1	23	6/32	L	90.1
09/20	at Green Bay	(S)	30	19	206	63.3	2	1	32	2/1	L	91.8
09/27	Chicago	(S)	30	20	235	66.7	1	0	30t	4/23	W	101.4
10/05	Detroit	(S)	26	20	287	76.9	1	0	50	6/52	W	125.0
10/11	at Cincinnati	(S)	23	15	213	65.2	1	1	46	4/16	L	91.4
10/18	Carolina	(S)	30	18	241	60.0	1	0	45	4/22	L	96.7
10/22	at San Francis	co (S)	24	18	235	75.0	1	2	43t	5/23	W	84.5
11/01	at Dallas	(S)	30	19	210	63.3	1	1	22t	0/0	W	81.3
11/15	Arizona	(S)	32	14	240	43.8	1	1	40	2/12	L	67.2
11/22	San Francisco	(S)	29	24	260	82.8	3	0	31t	2/7	W	138.6
11/29	Pittsburgh	(S)	30	21	345	70.0	5	0	80t	2/9	W	147.9
12/06	at Minnesota	(S)	27	21	274	77.8	3	0	53t	1/8	W	146.0
12/13	at Baltimore	(S)	32	23	292	71.9	5	0	49t	0/0	W	139.6
12/20	Cleveland	(S)	30	21	249	70.0	3	0	39	2/8	W	128.3
12/27	St. Louis	(S)	41	25	289	61.0	2	1	28	4/36	L	88.4
01/03	at Arizona	(S)	28	19	197	67.9	3	0	36	1/16	W	123.7
TOTAL	LS	(16/16)	483	329	4,024	68.1	34	8	80t	45/265	10-6	110.1
01/10	at Minnesota	(S)	26	13	142	50.0	1	1	35	2/13	W	63.3
01/17	at Carolina	(S)	48	31	366	64.6	3	2	33t	5/41	L	91.1
PLAY	OFF TOTALS	(2/2)	74	44	508	59.5	4	3	35	7/54	1-1	81.4
W/L re	ecord reflects gam	es started	only									

2015 RUSHING


Date	Opponent	P/S	Att	Yds	Avg	LG	TD	
09/13	at St. Louis	(S)	8	31	3.9	10	0	
09/20	at Green Bay	(S)	10	78	7.8	17	0	
09/27	Chicago	(S)	6	28	4.7	13	0	
10/05	Detroit	(S)	10	40	4.0	15	0	
10/11	at Cincinnati	(S)	3	21	7.0	9	0	
10/18	Carolina	(S)	8	53	6.6	24	0	
10/22	at San Francisco) (S)	7	20	2.9	9	0	
11/01	at Dallas	(S)	6	32	5.3	10	0	
11/15	Arizona	(S)	6	52	8.7	20	0	
11/22	San Francisco	(S)	9	30	3.3	8	0	
11/29	Pittsburgh	(S)	4	14	3.5	10	0	
12/06	at Minnesota	(S)	9	51	5.7	14	1	
12/13	at Baltimore	(S)	1	6	6.0	6	0	
12/20	Cleveland	(S)	5	46	9.2	16	0	
12/27	St. Louis	(S)	6	38	6.5	21	0	
01/03	at Arizona	(S)	5	13	2.6	9	0	
TOTALS		(16/16)	103	553	5.4	24	1	
01/10	at Minnesota	(S)	5	21	4.2	11	0	
01/17	at Carolina	(S)	3	32	10.7	14	0	
PLAYOF	F TOTALS	(2/2)	8	53	6.6	14	0	



WILSON'S GAME-BY-GAME

2016					PASSI	NG						
Date	Opponent	P/S	Att	Com	Yds	Pct	TD	Int	LG	Sacked	W/L	Rating
09/11	Miami	(S)	43	27	258	62.8	1	1	24	3/18	W	77.5
09/18	at L.A.	(S)	35	22	254	62.9	0	0	53	2/15	L	84.7
09/25	San Francisco	(S)	23	15	243	65.2	1	0	59	2/17	W	114.9
10/02	at N.Y. Jets	(S)	32	23	309	71.9	3	0	42t	2/21	W	133.5
10/16	Atlanta	(S)	37	25	270	67.6	0	0	25	1/9	W	88.8
10/23	at Arizona	(S)	37	24	225	64.9	0	0	31	1/20	Т	81.5
10/30	at New Orleans	s (S)	34	22	253	64.7	0	1	27	1/11	L	74.8
11/07	Buffalo	(S)	26	20	282	76.9	2	0	50	4/37	W	137.0
11/13	at New Englan	d (S)	37	25	348	67.6	3	0	39	3/24	W	124.6
11/20	Philadelphia	(S)	31	18	272	58.1	1	0	44	1/0	W	97.8
11/27	at Tampa Bay	(S)	33	17	151	51.5	0	2	21	6/33	L	38.8
12/4	Carolina	(S)	36	26	277	72.2	1	1	40	3/21	W	92.0
12/11	at Green Bay	(S)	39	22	240	56.4	1	5	31	3/22	L	43.7
12/15	L.A. Rams	(S)	26	19	229	73.1	3	1	57t	2/2	W	122.1
12/24	Arizona	(S)	45	29	350	64.4	4	0	42t	6/37	L	117.8
1/1/17	at San Francis	co (S)	32	19	258	59.4	1	0	42	1/6	W	95.6
TOTAL	S	(16/16)	546	353	4,219	64.7	21	11	59	41/293	10-5-1	92.6
1/7	Detroit	(S)	30	23	224	76.7	2	0	42	3/14	W	119.3
1/14	at Atlanta	(S)	30	17	225	56.7	2	2	40	3/17	L	75.0
TOTAL	S	(2/2)	60	40	449	66.7	4	2	42	6/31	1-1	97.2
W/L rec	ord reflects gam	es starteo	l only									







K.J. WRIGHT

	6-4
	246
	Mississippi State
	NFL 7th, Seahawks 7th
	July 23, 1989
'n	Olive Branch, Miss.

WRIGHT'S 2017 SEASON

at GB (9/10): Started and LB and had nine tackles.

WRIGHT'S 2017 GAME-BY-GAME

Game	G/S	т	S	Α	QB	Yds.	QH	Int.	Yds.	PD	FF	FR	Yds.
at GB (9/10)	1/1	9	7	2	0.0	0.0	0	0	0	0	0	0	0
Totals	1/1	9	7	2	0.0	0.0	0	0	0	0	0	0	0

WRIGHT'S NFL RECORD

		Tac	kles		Sa	cks	li	nterce	eption	S					
Club	G/S	Tkl	So	Ast	QB	Yds	No	Yds	Avg	LG	TD	PD	FF	FR	Yds
2011 Seattle	16/12	61	46	15	2.0	9.0	0	0	0.0	0	0	2	1	1	30
2012 Seattle	15/15	96	66	30	1.0	13.0	1	24	24.0	24	0	5	1	0	0
2013 Seattle	13/13	80	46	34	1.5	4.5	0	0	0.0	0	0	4	0	1	0
2014 Seattle	16/16	107	74	33	2.0	8.0	0	0	0.0	0	0	4	2	1	0
2015 Seattle	16/16	116	71	45	1.0	11.0	0	0	0.0	0	0	3	4	2	4
2016 Seattle	16/16	126	72	54	4.0	7.0	0	0	0.0	0	0	5	1	1	0
2017 Seattle	1/1	9	7	2	0.0	0.0	0	0	0.0	0	0	0	0	0	0
NFL TOTALS	93/89	595	382	213	11.5	52.5	1	24	24.0	24	0	23	9	6	34

					PO	STSE	ASO	Ν							
		Tac	kles		Sa	cks	li li	nterce	eption	s					
Club	G/S	Tkl	So	Ast	QB	Yds	No	Yds	Avg	LG	TD	PD	FF	FR `	Yds
2012 Seattle	2/2	16	8	8	0.0	0.0	0	0	0.0	0	0	2	0	0	0
2013 Seattle	2/1	8	5	3	0.0	0.0	0	0	0.0	0	0	0	0	0	0
2014 Seattle	3/3	23	16	7	0.0	0.0	0	0	0.0	0	0	1	0	0	0
2015 Seattle	2/2	21	11	10	0.5	3.0	0	0	0.0	0	0	0	0	0	0
2016 Seattle	2/2	16	8	8	0.0	0.0	0	0	0.0	0	0	0	0	0	0
NFL TOTALS	11/10	84	48	36	0.5	3.0	0	0	0.0	0	0	3	0	0	0

WRIGHT'S SINGLE-GAME HIGHS

Tackles: 13, vs. Oakland (11/2/14) Forced Fumbles: 1, 9 Times, Last vs. Carolina (12/4/16)Interceptions: 1, at Buffalo (12/16/12)

Fumble Recoveries: 1, 6 Times, Last vs. Arizona (12/24/16) Sacks: 1.0, 11 Times, Last at San Francisco (1/1/17) Touchdowns: 1, FR at Dallas (11/1/15)

ADDITIONAL STATS

Special Teams Tackles: 2011 (4), 2012 (3); Career: (7). Postseason: 2013 (1), 2014 (1); Career: (2).

National Football League Game Summary

NFL Copyright © 2017 by The National Football League. All rights reserved. This summary and play-by-play is for the express purpose of assisting media in their coverage of the game; any other use of this material is prohibited without the written permission of the National Football League. Updated: 9/11/2017

	ay, 5/10/2	2017		Seattle Seaha			-	Packers		Sta	rt Time: 3:25	PM CD1
						d, Green Bay,						
Game Weat				Gar	ne Day	weather —			1° F (21.7° C) Hum			
Played Outo		, ,	rassMaster					Temp: 7	1° F (21.7° C) Hum	iaity:	49%, Wind: :	5 11 mpr
					06							
			(100)			.1015						
		arry, John				Mark (131)	、		Down Judge: Spa			
	-	eeman, Je aganelli, F	. ,	Replay Officia		w, David (118 m. James (0))		Side Judge: Wa	sning	ton, Keith (7)	
Dack	Judge. 1	aganem, i	eny (40)	Replay Officia								
					— Line	eups						
			eattle Seahawks						een Bay Packers			
	Offer	ise		Defense				Offense			Defense	
	89 D.Balo			72 M.Bennett		WR		J.Nelson			D.Lowry	
	70 R.Odh			90 J.Reed		LT		D.Bakhtiari			K.Clark	
	78 L.Joec			91 S.Richardson		LG		L.Taylor			M.Daniels	
	68 J.Britt			56 C.Avril		C		C.Linsley	LOLE		C.Matthews	
	63 M.Glov 76 G.Ifed			52 T.Garvin		RG		J.Evans			J.Ryan B.Martinez	
	76 G.freu 88 J.Grah			54 B.Wagner 50 K.Wright		RT TE		K.Murphy M.Bennett	ILE		N.Perry	
	10 P.Rich			25 R.Sherman		WR		R.Cobb			D.House	
QB	3 R.Wils			20 J.Lane				D.Adams			D.Randall	
	38 T.Mad			31 K.Chancellor		QB		A.Rodgers			M.Burnett	
	32 C.Cars			29 E.Thomas		RB		T.Montgomer			H.Clinton-Dix	x
K 7 B.Walsh	ι, Ρ 9 J.R ₎	yan, WR 1		T.McEvoy, RB 22 C.P	rosise,	K 2 M.Crosby	у, Р 8	8 J.Vogel, WR	Substitutions —	(.King		kowski,
K 7 B.Walsh CB 23 N.Th B.McDougal D.Alexande	n, P 9 J.Ry orpe, CB ld, LB 41 r, LS 69 T	yan, WR 1 26 S.Griffi D.McDona 7.Ott, T 73	6 T.Lockett, WR 19 n, RB 27 E.Lacy, CB Ild, DE 47 D.Bass, D	T.McEvoy, RB 22 C.P 28 J.Coleman, FS 30 E 55 F.Clark, LB 58 Pocic, TE 81 N.Vanne	rosise,	K 2 M.Crosby CB 24 Q.Roll RB 32 D.May A.Brooks, LS	y, P a lins, /s, C 5 61 I	8 J.Vogel, WR S 25 M.Evans, B 36 L.Gunter, B.Goode, G 64		K.King K.Bri B 51 prigg:	g, FB 22 A.Rip ce, RB 30 J.Wi K.Fackrell, LB s, TE 82 R.Roo	kowski, illiams, 55
K 7 B.Walsh CB 23 N.Th B.McDougal D.Alexande	n, P 9 J.Ry orpe, CB ld, LB 41 r, LS 69 T n, WR 84	yan, WR 1 26 S.Griffi D.McDona .Ott, T 73 A.Darboh,	6 T.Lockett, WR 19 n, RB 27 E.Lacy, CB ald, DE 47 D.Bass, D M.Tobin, G/T 77 E. DT 92 N.Jones, DE	T.McEvoy, RB 22 C.P 28 J.Coleman, FS 30 E 55 F.Clark, LB 58 Pocic, TE 81 N.Vanne	rosise, ett, TE	K 2 M.Crosb CB 24 Q.Roll RB 32 D.May A.Brooks, LS 83 J.Janis, T	y, P a lins, /s, C 5 61 l E 84	8 J.Vogel, WR S 25 M.Evans, B 36 L.Gunter, B.Goode, G 64 L.Kendricks, L	11 T.Davis, CB 20 H S 27 J.Jones, S 29 LB 48 J.Thomas, L J.McCray, T 78 J.S B 98 C.Odom, DT 9	K.King K.Brid B 51 prigg: 99 R.J	g, FB 22 A.Rip ce, RB 30 J.Wi K.Fackrell, LB s, TE 82 R.Roo lean Francois	kowski, illiams, 55 dgers, W
K 7 B.Walsh CB 23 N.Th B.McDougal D.Alexande 82 L.Willsor	n, P 9 J.Ry orpe, CB ld, LB 41 r, LS 69 T n, WR 84	yan, WR 1 26 S.Griffi D.McDona Ott, T 73 A.Darboh,	6 T.Lockett, WR 19 n, RB 27 E.Lacy, CB ald, DE 47 D.Bass, D M.Tobin, G/T 77 E. DT 92 N.Jones, DE – Did Not Play — hi	T.McEvoy, RB 22 C.P 28 J.Coleman, FS 30 E 55 F.Clark, LB 58 Pocic, TE 81 N.Vanne 97 M.Smith	rosise, ett, TE	K 2 M.Crosb CB 24 Q.Roll RB 32 D.May A.Brooks, LS 83 J.Janis, T QB 7 B.Hund	y, P a lins, 1 /s, C 61 l E 84 dley	8 J.Vogel, WR S 25 M.Evans, B 36 L.Gunter, B.Goode, G 64 L.Kendricks, L	11 T.Davis, CB 20 H S 27 J.Jones, S 29 LB 48 J.Thomas, L J.McCray, T 78 J.S B 98 C.Odom, DT 9 Did Not Play —	K.King K.Bri B 51 prigg 99 R.:	g, FB 22 A.Rip ce, RB 30 J.Wi K.Fackrell, LB s, TE 82 R.Roc lean Francois	kowski, illiams, 55 dgers, W
K 7 B.Walsh CB 23 N.Th B.McDougal D.Alexande 82 L.Willsor	n, P 9 J.Ry orpe, CB ld, LB 41 r, LS 69 T n, WR 84	yan, WR 1 26 S.Griffi D.McDona Ott, T 73 A.Darboh,	6 T.Lockett, WR 19 n, RB 27 E.Lacy, CB ald, DE 47 D.Bass, D M.Tobin, G/T 77 E. DT 92 N.Jones, DE – Did Not Play — hi	T.McEvoy, RB 22 C.P 28 J.Coleman, FS 30 E 55 F.Clark, LB 58 Pocic, TE 81 N.Vanne 97 M.Smith	rosise, ett, TE	K 2 M.Crosb CB 24 Q.Roll RB 32 D.May A.Brooks, LS 83 J.Janis, T QB 7 B.Hund	y, P a lins, 1 /s, C 61 l E 84 dley	8 J.Vogel, WR S 25 M.Evans, B 36 L.Gunter, B.Goode, G 64 L.Kendricks, L	11 T.Davis, CB 20 H S 27 J.Jones, S 29 LB 48 J.Thomas, L J.McCray, T 78 J.S B 98 C.Odom, DT 9 Did Not Play —	K.King K.Bri B 51 prigg 99 R.:	g, FB 22 A.Rip ce, RB 30 J.Wi K.Fackrell, LB s, TE 82 R.Roc lean Francois	kowski, illiams, 55 dgers, W
K 7 B.Walsh CB 23 N.Th B.McDougal D.Alexande 82 L.Willsor QB 6 A.Dav RB 21 J.Mcl	n, P 9 J.Ry orpe, CB Id, LB 41 r, LS 69 T n, WR 84 is, G/T 75 Kissic, FS	yan, WR 1 26 S.Griffi D.McDona COtt, T 73 A.Darboh, 5 O.Abousl 33 T.Thor	6 T.Lockett, WR 19 n, RB 27 E.Lacy, CB ald, DE 47 D.Bass, D M.Tobin, G/T 77 E. DT 92 N.Jones, DE – Did Not Play — hi – Not Active — npson, RB 34 T.Raw	T.McEvoy, RB 22 C.P 28 J.Coleman, FS 30 E 55 F.Clark, LB 58 Pocic, TE 81 N.Vanne 97 M.Smith	rosise, ett, TE	K 2 M.Crosb CB 24 Q.Roll RB 32 D.May A.Brooks, LS 83 J.Janis, T QB 7 B.Hunc CB 28 J.Haw	y, P i lins, i /s, C 61 l E 84 dley	8 J.Vogel, WR S 25 M.Evans, B 36 L.Gunter, B.Goode, G 64 L.Kendricks, L	11 T.Davis, CB 20 F S 27 J.Jones, S 29 LB 48 J.Thomas, L J.McCray, T 78 J.S B 98 C.Odom, DT 9 Did Not Play — Not Active — s, CB 41 L.Pipkins,	K.King K.Brid B 51 prigg: 99 R.2	g, FB 22 A.Rip ce, RB 30 J.Wi K.Fackrell, LB s, TE 82 R.Roc lean Francois	kowski, illiams, 55 dgers, W
K 7 B.Walsh CB 23 N.Th B.McDougal D.Alexande 82 L.Willsor QB 6 A.Dav RB 21 J.Mcl	n, P 9 J.Ry orpe, CB Id, LB 41 r, LS 69 T n, WR 84 is, G/T 75 Kissic, FS	yan, WR 1 26 S.Griffi D.McDona COtt, T 73 A.Darboh, 5 O.Abousl 33 T.Thor	6 T.Lockett, WR 19 n, RB 27 E.Lacy, CB ald, DE 47 D.Bass, D M.Tobin, G/T 77 E. DT 92 N.Jones, DE – Did Not Play — hi – Not Active — npson, RB 34 T.Raw	T.McEvoy, RB 22 C.P 28 J.Coleman, FS 30 E 55 F.Clark, LB 58 Pocic, TE 81 N.Vanne 97 M.Smith	rosise, ett, TE	K 2 M.Crosb CB 24 Q.Roll RB 32 D.May A.Brooks, LS 83 J.Janis, T QB 7 B.Hunc CB 28 J.Haw	y, P lins, /s, C 61 l E 84 dley /kins, F 90	8 J.Vogel, WR S 25 M.Evans, B 36 L.Gunter, B.Goode, G 64 L.Kendricks, L , RB 33 A.Jone M.Adams, DT	11 T.Davis, CB 20 F S 27 J.Jones, S 29 LB 48 J.Thomas, L J.McCray, T 78 J.S B 98 C.Odom, DT 9 Did Not Play — Not Active — s, CB 41 L.Pipkins,	K.King K.Brid B 51 prigg: 99 R.2	g, FB 22 A.Rip ce, RB 30 J.Wi K.Fackrell, LB s, TE 82 R.Roc lean Francois	kowski, illiams, 55 dgers, W
K 7 B.Walsh CB 23 N.Th B.McDougal D.Alexande 82 L.Willsor QB 6 A.Dav RB 21 J.Mcl M.Wilhoite,	n, P 9 J.Ry orpe, CB Id, LB 41 r, LS 69 T n, WR 84 is, G/T 75 Kissic, FS	yan, WR 1 26 S.Griffi D.McDona COtt, T 73 A.Darboh, 5 O.Abousl 33 T.Thor	6 T.Lockett, WR 19 n, RB 27 E.Lacy, CB ald, DE 47 D.Bass, D M.Tobin, G/T 77 E. DT 92 N.Jones, DE – Did Not Play — hi – Not Active — npson, RB 34 T.Raw	T.McEvoy, RB 22 C.P 28 J.Coleman, FS 30 E 55 F.Clark, LB 58 Pocic, TE 81 N.Vanne 97 M.Smith //s, SS 42 D.Hill, LB 5	rosise, ett, TE	K 2 M.Crosb CB 24 Q.Roll RB 32 D.May A.Brooks, LS 83 J.Janis, T QB 7 B.Hunc CB 28 J.Haw B.Bulaga, DT	y, P lins, /s, C 61 l E 84 dley /kins, F 90	8 J.Vogel, WR S 25 M.Evans, B 36 L.Gunter, B.Goode, G 64 L.Kendricks, L , RB 33 A.Jone M.Adams, DT	11 T.Davis, CB 20 F S 27 J.Jones, S 29 LB 48 J.Thomas, L J.McCray, T 78 J.S B 98 C.Odom, DT 9 Did Not Play — Not Active — s, CB 41 L.Pipkins,	K.King K.Brid B 51 prigg: 99 R.2	g, FB 22 A.Rip ce, RB 30 J.Wi K.Fackrell, LB s, TE 82 R.Roc lean Francois	kowski, illiams, 55 dgers, W
K 7 B.Walsh CB 23 N.Th B.McDougal D.Alexande 82 L.Willsor QB 6 A.Dav	n, P 9 J.Ry orpe, CB Id, LB 41 r, LS 69 T n, WR 84 is, G/T 75 Kissic, FS	yan, WR 1 26 S.Griffi D.McDona COtt, T 73 A.Darboh, 5 O.Abousl 33 T.Thor	6 T.Lockett, WR 19 n, RB 27 E.Lacy, CB ald, DE 47 D.Bass, D M.Tobin, G/T 77 E. DT 92 N.Jones, DE – Did Not Play — hi – Not Active — npson, RB 34 T.Raw I.Battle	T.McEvoy, RB 22 C.P 28 J.Coleman, FS 30 E 55 F.Clark, LB 58 Pocic, TE 81 N.Vanne 97 M.Smith //s, SS 42 D.Hill, LB 5	rosise, ett, TE	K 2 M.Crosb CB 24 Q.Roll RB 32 D.May A.Brooks, LS 83 J.Janis, T QB 7 B.Hund CB 28 J.Haw B.Bulaga, DT de () & miss	y, P lins, /s, C 61 l E 84 dley /kins, F 90	8 J.Vogel, WR S 25 M.Evans, B 36 L.Gunter, B.Goode, G 64 L.Kendricks, L , RB 33 A.Jone M.Adams, DT	11 T.Davis, CB 20 F S 27 J.Jones, S 29 LB 48 J.Thomas, L J.McCray, T 78 J.S B 98 C.Odom, DT 9 Did Not Play — Not Active — s, CB 41 L.Pipkins, 91 Q.Dial	K.King K.Brid B 51 prigg: 99 R.2	g, FB 22 A.Rip ce, RB 30 J.Wi K.Fackrell, LB s, TE 82 R.Roc lean Francois	kowski, illiams, 55 dgers, W
K 7 B.Walsh CB 23 N.Th B.McDougal D.Alexande 82 L.Willsor QB 6 A.Dav RB 21 J.Mcl M.Wilhoite,	n, P 9 J.Ry orpe, CB 1 Id, LB 41 r, LS 69 T n, WR 84 is, G/T 75 Kissic, FS G 64 J.Ro	yan, WR 1 26 S.Griffi D.McDona COtt, T 73 A.Darboh, 5 O.Abousl 33 T.Thor	6 T.Lockett, WR 19 n, RB 27 E.Lacy, CB ald, DE 47 D.Bass, D M.Tobin, G/T 77 E. DT 92 N.Jones, DE – Did Not Play — hi – Not Active — npson, RB 34 T.Raw I.Battle (33) (21)	T.McEvoy, RB 22 C.P 28 J.Coleman, FS 30 E 55 F.Clark, LB 58 Pocic, TE 81 N.Vanne 97 M.Smith //s, SS 42 D.Hill, LB 5	rosise, ett, TE	K 2 M.Crosby CB 24 Q.Roll RB 32 D.May A.Brooks, LS 83 J.Janis, T QB 7 B.Hunc CB 28 J.Haw B.Bulaga, DT de () & misso M.Crosby	y, P lins, /s, C 61 l E 84 dley /kins, F 90	8 J.Vogel, WR S 25 M.Evans, B 36 L.Gunter, B.Goode, G 64 L.Kendricks, L , RB 33 A.Jone M.Adams, DT 2 3	11 T.Davis, CB 20 H S 27 J.Jones, S 29 LB 48 J.Thomas, L J.McCray, T 78 J.S B 98 C.Odom, DT 9 Did Not Play — Not Active — s, CB 41 L.Pipkins, 91 Q.Dial (40)	K.King K.Brid B 51 prigg: 99 R.2	g, FB 22 A.Rip ce, RB 30 J.W K.Fackrell, LB s, TE 82 R.Roo lean Francois	kowski, illiams, 55 dgers, Wi
K 7 B.Walsh CB 23 N.Th B.McDougal D.Alexande 82 L.Willsor QB 6 A.Dav RB 21 J.McI M.Wilhoite, B.Walsh	n, P 9 J.Ry orpe, CB 3 Id, LB 41 r, LS 69 T n, WR 84 is, G/T 75 G 64 J.Rc	yan, WR 1 26 S.Griffi D.McDona .Ott, T 73 A.Darboh, 5 O.Abousl 33 T.Thor pos, T 79 1	6 T.Lockett, WR 19 n, RB 27 E.Lacy, CB ald, DE 47 D.Bass, D M.Tobin, G/T 77 E. DT 92 N.Jones, DE - Did Not Play — hi - Not Active — npson, RB 34 T.Raw I.Battle (33) (21)	T.McEvoy, RB 22 C.P 28 J.Coleman, FS 30 E 55 F.Clark, LB 58 Pocic, TE 81 N.Vanne 97 M.Smith //s, SS 42 D.Hill, LB 5	rosise, ett, TE	K 2 M.Crosb CB 24 Q.Roll RB 32 D.May A.Brooks, LS 83 J.Janis, T QB 7 B.Hund CB 28 J.Haw B.Bulaga, DT de () & miss M.Crosby 1	y, P lins, /s, C 61 l E 84 dley /kins, F 90	8 J.Vogel, WR S 25 M.Evans, B 36 L.Gunter, B.Goode, G 64 L.Kendricks, L , RB 33 A.Jone M.Adams, DT 9	11 T.Davis, CB 20 H S 27 J.Jones, S 29 LB 48 J.Thomas, L J.McCray, T 78 J.S B 98 C.Odom, DT 9 Did Not Play — Not Active — s, CB 41 L.Pipkins, 91 Q.Dial (40) 3 4	K.King K.Brid B 51 prigg: 99 R.2	g, FB 22 A.Rip ce, RB 30 J.Wi K.Fackrell, LB s, TE 82 R.Roc lean Francois L.Patrick, T 7!	kowski, illiams, 55 dgers, W 5 5 Total 9
K 7 B.Walsh CB 23 N.Th B.McDougal D.Alexande 82 L.Willsor QB 6 A.Dav QB 6 A.Dav RB 21 J.McI M.Wilhoite, B.Walsh	n, P 9 J.Ry orpe, CB 3 Id, LB 41 r, LS 69 T n, WR 84 is, G/T 75 G 64 J.Rc	yan, WR 1 26 S.Griffi D.McDona Cott, T 73 A.Darboh, 5 O.Abousl 33 T.Thor pos, T 79 1 ceattle Sea	6 T.Lockett, WR 19 n, RB 27 E.Lacy, CB ald, DE 47 D.Bass, D M.Tobin, G/T 77 E. DT 92 N.Jones, DE - Did Not Play — hi - Not Active — npson, RB 34 T.Raw I.Battle (33) (21)	T.McEvoy, RB 22 C.P 28 J.Coleman, FS 30 E 55 F.Clark, LB 58 Pocic, TE 81 N.Vanne 97 M.Smith //s, SS 42 D.Hill, LB 5	rosise, ett, TE 7 pals (mae	K 2 M.Crosb CB 24 Q.Roll RB 32 D.May A.Brooks, LS 83 J.Janis, T QB 7 B.Hund CB 28 J.Haw B.Bulaga, DT de () & misso M.Crosby 1 0	y, P lins, /s, C 61 l E 84 dley /kins, F 90	8 J.Vogel, WR S 25 M.Evans, B 36 L.Gunter, B.Goode, G 64 L.Kendricks, L , RB 33 A.Jone M.Adams, DT 2 3	11 T.Davis, CB 20 H S 27 J.Jones, S 29 LB 48 J.Thomas, L J.McCray, T 78 J.S B 98 C.Odom, DT 9 Did Not Play — Not Active — s, CB 41 L.Pipkins, 91 Q.Dial (40) 3 4 3 3	K.King K.Brid B 51 prigg: 99 R.2	g, FB 22 A.Rip ce, RB 30 J.Wi K.Fackrell, LB s, TE 82 R.Roc lean Francois L.Patrick, T 7! OT 0	kowski, illiams, 55 dgers, W 5 5 Total
K 7 B.Walsh CB 23 N.Th B.McDougal D.Alexande 82 L.Willsor QB 6 A.Dav RB 21 J.Mcl M.Wilhoite, B.Walsh VISITOR: HOME:	n, P 9 J.Ry orpe, CB 3 Id, LB 41 r, LS 69 T n, WR 84 is, G/T 75 G 64 J.Rc	yan, WR 1 26 S.Griffi D.McDona Cott, T 73 A.Darboh, 5 O.Aboush 33 T.Thor 5 os, T 79 1 eattle Sea Green Bay	6 T.Lockett, WR 19 n, RB 27 E.Lacy, CB ald, DE 47 D.Bass, D M.Tobin, G/T 77 E. DT 92 N.Jones, DE Did Not Play — hi Not Active — npson, RB 34 T.Raw I.Battle (33) (21) hawks Packers	T.McEvoy, RB 22 C.P 28 J.Coleman, FS 30 E 55 F.Clark, LB 58 Pocic, TE 81 N.Vanne 97 M.Smith //s, SS 42 D.Hill, LB 5	rosise, ett, TE 7 pals (mac	K 2 M.Crosby CB 24 Q.Roll RB 32 D.May A.Brooks, LS 83 J.Janis, T QB 7 B.Hund CB 28 J.Haw B.Bulaga, D de () & miss M.Crosby 1 0 0 g Plays	y, P lins, /s, C 61 l E 84 dley /kins, F 90	8 J.Vogel, WR S 25 M.Evans, B 36 L.Gunter, B.Goode, G 64 L.Kendricks, L , RB 33 A.Jone M.Adams, DT 2 3	11 T.Davis, CB 20 H S 27 J.Jones, S 29 LB 48 J.Thomas, L J.McCray, T 78 J.S B 98 C.Odom, DT 9 Did Not Play — Not Active — s, CB 41 L.Pipkins, 91 Q.Dial (40) 3 4 3 3	K.King K.Brid B 51 prigg: 99 R.2	g, FB 22 A.Rip ce, RB 30 J.Wi K.Fackrell, LB s, TE 82 R.Roc lean Francois L.Patrick, T 7! OT 0	kowski, illiams, 55 dgers, W 5 5 Total 9 17
K 7 B.Walsh CB 23 N.Th B.McDougal D.Alexande 82 L.Willsor QB 6 A.Dav RB 21 J.McI M.Wilhoite, B.Walsh VISITOR: HOME:	n, P 9 J.Ry orpe, CB 3 Id, LB 41 r, LS 69 T n, WR 84 is, G/T 75 G 64 J.Rc G 64 J.Rc	yan, WR 1 26 S.Griffi D.McDona C.Ott, T 73 A.Darboh, 5 O.Abousl 33 T.Thor 5 O.Abousl 34 T.Thor 5 O.Abousl 35 T.Thor 7 O.Abousl 36 T.Thor 7 O.Abousl 37 T.Thor 7 O.Abousl 37 T.Thor 7 O.Abousl 30 T.Tho	6 T.Lockett, WR 19 n, RB 27 E.Lacy, CB M.Tobin, G/T 77 E. DT 92 N.Jones, DE - Did Not Play — hi - Not Active — mpson, RB 34 T.Raw I.Battle (33) (21) hawks Packers Play Description B.Walsh 33 yd. Fie	T.McEvoy, RB 22 C.P 28 J.Coleman, FS 30 E 55 F.Clark, LB 58 Pocic, TE 81 N.Vanne 97 M.Smith //s, SS 42 D.Hill, LB 5 Field Go (41) (41)	rosise, ett, TE 7 pals (mac - Scorin ve Info)	K 2 M.Crosby CB 24 Q.Roll RB 32 D.May A.Brooks, LS 83 J.Janis, T QB 7 B.Hunc CB 28 J.Haw B.Bulaga, DT de () & misse M.Crosby 1 0 0 9 Plays	y, P lins, /s, C 61 l E 84 dley /kins, F 90	8 J.Vogel, WR S 25 M.Evans, B 36 L.Gunter, B.Goode, G 64 L.Kendricks, L , RB 33 A.Jone M.Adams, DT 2 3	11 T.Davis, CB 20 H S 27 J.Jones, S 29 LB 48 J.Thomas, L J.McCray, T 78 J.S B 98 C.Odom, DT 9 Did Not Play — Not Active — s, CB 41 L.Pipkins, 91 Q.Dial (40) 3 4 3 3	K.King K.Brid B 51 prigg: 99 R.2	g, FB 22 A.Rip ce, RB 30 J.Wi K.Fackrell, LB s, TE 82 R.Roc lean Francois L.Patrick, T 7! OT 0 0	kowski, illiams, 55 dgers, W 5 5 Total 9 17
K 7 B.Walsh CB 23 N.Th B.McDougal D.Alexande 82 L.Willsor QB 6 A.Dav QB 6 A.Dav RB 21 J.McI M.Wilhoite, B.Walsh VISITOR: HOME: Team Seahawks Packers	n, P 9 J.Ry orpe, CB 3 Id, LB 41 r, LS 69 T n, WR 84 is, G/T 75 Kissic, FS G 64 J.Ro G G G Qtr	yan, WR 1 26 S.Griffi D.McDona C.Ott, T 73 A.Darboh, 5 O.Abousl 33 T.Thor bos, T 79 1 eattle Sea Green Bay Time 0:00 10:33	6 T.Lockett, WR 19 n, RB 27 E.Lacy, CB M.Tobin, G/T 77 E. DT 92 N.Jones, DE - Did Not Play	T.McEvoy, RB 22 C.P 28 J.Coleman, FS 30 E 55 F.Clark, LB 58 Pocic, TE 81 N.Vanne 97 M.Smith //s, SS 42 D.Hill, LB 5 Field Go (41) (41)	rosise, ett, TE 7 - Scorin ve Info)	K 2 M.Crosby CB 24 Q.Roll RB 32 D.May A.Brooks, LS 83 J.Janis, T QB 7 B.Hunc CB 28 J.Haw B.Bulaga, DT de () & misse M.Crosby 1 0 0 9 Plays	y, P lins, /s, C 61 l E 84 dley /kins, F 90	8 J.Vogel, WR S 25 M.Evans, B 36 L.Gunter, B.Goode, G 64 L.Kendricks, L , RB 33 A.Jone M.Adams, DT 2 3	11 T.Davis, CB 20 H S 27 J.Jones, S 29 LB 48 J.Thomas, L J.McCray, T 78 J.S B 98 C.Odom, DT 9 Did Not Play — Not Active — s, CB 41 L.Pipkins, 91 Q.Dial (40) 3 4 3 3	K.King K.Brid B 51 prigg: 99 R.2	g, FB 22 A.Rip ce, RB 30 J.Wi K.Fackrell, LB s, TE 82 R.Roo lean Francois L.Patrick, T 7! OT 0 0 Visitor 3 3	kowski, illiams, 55 dgers, W 5 5 Total 9 17 Hom e
K 7 B.Walsh CB 23 N.Th B.McDougal D.Alexande 82 L.Willsor QB 6 A.Dav QB 6 A.Dav RB 21 J.McI M.Wilhoite, B.Walsh VISITOR: HOME: Feam Seahawks Fackers Feahawks	n, P 9 J.Ry orpe, CB 3 Id, LB 41 r, LS 69 T n, WR 84 is, G/T 75 Kissic, FS G 64 J.Rc S G 4 Qtr 2 3 3 3	yan, WR 1 26 S.Griffi D.McDona C.Ott, T 73 A.Darboh, 5 O.Abousl 33 T.Thor bos, T 79 1 eattle Sea Green Bay Time 0:00 10:33 4:20	6 T.Lockett, WR 19 n, RB 27 E.Lacy, CB M.Tobin, G/T 77 E. DT 92 N.Jones, DE - Did Not Play	T.McEvoy, RB 22 C.P 28 J.Coleman, FS 30 E 55 F.Clark, LB 58 Pocic, TE 81 N.Vanne 97 M.Smith //s, SS 42 D.Hill, LB 5 Field Go (41) (41) (Extra Point) (Driveld Goal (8-74, 0:55) d. run (M.Crosby kickeld Goal (11-71, 6:13)	rosise, ett, TE 7 - Scorin ve Info)	K 2 M.Crosby CB 24 Q.Roll RB 32 D.May A.Brooks, LS 83 J.Janis, T QB 7 B.Hunc CB 28 J.Haw B.Bulaga, DT de () & miss M.Crosby 1 0 0 9 g Plays	y, P ilins, , C ; 61 I E 84 dley rkins, Γ 90 ed) _	8 J.Vogel, WR S 25 M.Evans, B 36 L.Gunter, B.Goode, G 64 L.Kendricks, L , RB 33 A.Jone M.Adams, DT 2 3	11 T.Davis, CB 20 H S 27 J.Jones, S 29 LB 48 J.Thomas, L J.McCray, T 78 J.S B 98 C.Odom, DT 9 Did Not Play — Not Active — s, CB 41 L.Pipkins, 91 Q.Dial (40) 3 4 3 3	K.King K.Brid B 51 prigg: 99 R.2	g, FB 22 A.Rip ce, RB 30 J.Wi K.Fackrell, LB s, TE 82 R.Roc lean Francois L.Patrick, T 7! OT 0 0 Visitor 3 3 6	kowski, illiams, 55 dgers, W 5 5 Total 9 17 Hom
K 7 B.Walsh CB 23 N.Th B.McDougal D.Alexande 82 L.Willsor QB 6 A.Dav QB 6 A.Dav RB 21 J.Mcf M.Wilhoite, B.Walsh VISITOR: HOME: 'eam eahawks ackers eahawks ackers	n, P 9 J.Ry orpe, CB 3 Id, LB 41 r, LS 69 T n, WR 84 is, G/T 75 Kissic, FS G 64 J.Rc G Qtr 2 3 3 3 3 3	yan, WR 1 26 S.Griffi D.McDona C.Ott, T 73 A.Darboh, 5 O.Abousl 33 T.Thor bos, T 79 1 eattle Sea Green Bay Time 0:00 10:33 4:20 0:17	6 T.Lockett, WR 19 n, RB 27 E.Lacy, CB M.Tobin, G/T 77 E. DT 92 N.Jones, DE – Did Not Play — hi – Not Active — mpson, RB 34 T.Raw I.Battle (33) (21) hawks Packers Play Description B.Walsh 33 yd. Fie T.Montgomery 6 y B.Walsh 21 yd. Fie J.Nelson 32 yd. pa	T.McEvoy, RB 22 C.P 28 J.Coleman, FS 30 E 55 F.Clark, LB 58 Pocic, TE 81 N.Vanne 97 M.Smith //s, SS 42 D.Hill, LB 5 Field Go (41) f (Extra Point) (Drivel eld Goal (8-74, 0:55) d. run (M.Crosby kick eld Goal (11-71, 6:13) ass from A.Rodgers (N	rosise, ett, TE 7 pals (mac - Scorin ve Info) () (1-6, 0) 4.Crosby	K 2 M.Crosby CB 24 Q.Roll RB 32 D.May A.Brooks, LS 83 J.Janis, T QB 7 B.Hunc CB 28 J.Haw B.Bulaga, DT de () & miss M.Crosby 1 0 0 9 g Plays	y, P ilins, , C ; 61 I E 84 dley rkins, Γ 90 ed) _	8 J.Vogel, WR S 25 M.Evans, B 36 L.Gunter, B.Goode, G 64 L.Kendricks, L , RB 33 A.Jone M.Adams, DT 2 3	11 T.Davis, CB 20 H S 27 J.Jones, S 29 LB 48 J.Thomas, L J.McCray, T 78 J.S B 98 C.Odom, DT 9 Did Not Play — Not Active — s, CB 41 L.Pipkins, 91 Q.Dial (40) 3 4 3 3	K.King K.Brid B 51 prigg: 99 R.2	g, FB 22 A.Rip ce, RB 30 J.Wi K.Fackrell, LB s, TE 82 R.Roc lean Francois L.Patrick, T 7! O O Visitor 3 3 6 6	kowski, illiams, 55 dgers, W 5 5 Total 9 17 Hom
K 7 B.Walsh CB 23 N.Th B.McDougal D.Alexande 82 L.Willsor QB 6 A.Dav RB 21 J.McI M.Wilhoite, B.Walsh VISITOR: HOME: Team Teahawks Packers Teahawks Packers	n, P 9 J.Ry orpe, CB 3 Id, LB 41 r, LS 69 T n, WR 84 is, G/T 75 Kissic, FS G 64 J.Rc G Qtr 2 3 3 4	yan, WR 1 26 S.Griffi D.McDona Cott, T 73 A.Darboh, 5 O.Abousl 33 T.Thor bos, T 79 1 eattle Sea Green Bay Time 0:00 10:33 4:20 0:17 8:01	6 T.Lockett, WR 19 n, RB 27 E.Lacy, CB ald, DE 47 D.Bass, D M.Tobin, G/T 77 E. DT 92 N.Jones, DE - Did Not Play — hi - Not Active — npson, RB 34 T.Raw I.Battle (33) (21) hawks Packers Play Description B.Walsh 33 yd. Fie J.Nelson 32 yd. pa M.Crosby 40 yd. F	T.McEvoy, RB 22 C.P 28 J.Coleman, FS 30 E 55 F.Clark, LB 58 Pocic, TE 81 N.Vanne 97 M.Smith //s, SS 42 D.Hill, LB 5 Field Go (41) f (Extra Point) (Drivel eld Goal (8-74, 0:55) d. run (M.Crosby kick eld Goal (11-71, 6:13) pass from A.Rodgers (N ield Goal (12-53, 5:3)	rosise, ett, TE 7 pals (mac - Scorin ve Info) () (1-6, 0) 4.Crosby	K 2 M.Crosby CB 24 Q.Roll RB 32 D.May A.Brooks, LS 83 J.Janis, T QB 7 B.Hunc CB 28 J.Haw B.Bulaga, DT de () & miss M.Crosby 1 0 0 9 g Plays	y, P ilins, , C ; 61 I E 84 dley rkins, Γ 90 ed) _	8 J.Vogel, WR S 25 M.Evans, B 36 L.Gunter, B.Goode, G 64 L.Kendricks, L , RB 33 A.Jone M.Adams, DT 2 3	11 T.Davis, CB 20 H S 27 J.Jones, S 29 LB 48 J.Thomas, L J.McCray, T 78 J.S B 98 C.Odom, DT 9 Did Not Play — Not Active — s, CB 41 L.Pipkins, 91 Q.Dial (40) 3 4 3 3	K.King K.Brid B 51 prigg: 99 R.2	G, FB 22 A.Rip ce, RB 30 J.Wi K.Fackrell, LB s, TE 82 R.Roo lean Francois L.Patrick, T 7! OT 0 0 Visitor 3 3 6 6 6	kowski, illiams, 55 dgers, W 5 5 Total 9 17 • Home (1 ²
K 7 B.Walsh CB 23 N.Th B.McDougal D.Alexande 82 L.Willsor QB 6 A.Dav RB 21 J.Mcl M.Wilhoite, B.Walsh	n, P 9 J.Ry orpe, CB 3 Id, LB 41 r, LS 69 T n, WR 84 is, G/T 75 Kissic, FS G 64 J.Rc S G Qtr 2 3 3 4 4 4	yan, WR 1 26 S.Griffi D.McDona Cott, T 73 A.Darboh, 5 O.Abousl 33 T.Thor 5 O.Abousl 33 T.Thor 10 O. 10 O.	6 T.Lockett, WR 19 n, RB 27 E.Lacy, CB ald, DE 47 D.Bass, D M.Tobin, G/T 77 E. DT 92 N.Jones, DE - Did Not Play — hi - Not Active — npson, RB 34 T.Raw I.Battle (33) (21) hawks Packers Play Description B.Walsh 33 yd. Fie J.Nelson 32 yd. pa M.Crosby 40 yd. F	T.McEvoy, RB 22 C.P 28 J.Coleman, FS 30 E 55 F.Clark, LB 58 Pocic, TE 81 N.Vanne 97 M.Smith //s, SS 42 D.Hill, LB 5 Field Go (41) f (Extra Point) (Drivel eld Goal (8-74, 0:55) d. run (M.Crosby kick eld Goal (11-71, 6:13) ass from A.Rodgers (N	rosise, ett, TE 7 pals (mac - Scorin ve Info) () (1-6, 0) 4.Crosby	K 2 M.Crosby CB 24 Q.Roll RB 32 D.May A.Brooks, LS 83 J.Janis, T QB 7 B.Hunc CB 28 J.Haw B.Bulaga, DT de () & miss M.Crosby 1 0 0 9 g Plays	y, P ilins, , C ; 61 I E 84 dley rkins, Γ 90 ed) _	8 J.Vogel, WR S 25 M.Evans, B 36 L.Gunter, B.Goode, G 64 L.Kendricks, L , RB 33 A.Jone M.Adams, DT 2 3	11 T.Davis, CB 20 H S 27 J.Jones, S 29 LB 48 J.Thomas, L J.McCray, T 78 J.S B 98 C.Odom, DT 9 Did Not Play — Not Active — s, CB 41 L.Pipkins, 91 Q.Dial (40) 3 4 3 3	K.King K.Brid B 51 prigg: 99 R.2	9, FB 22 A.Rip ce, RB 30 J.Wi K.Fackrell, LB s, TE 82 R.Roo lean Francois L.Patrick, T 7! OT 0 0 Visitor 3 3 6 6 6 9	kowski, illiams, 55 dgers, W 5 5 Total 9 17 • Home (1 ²

Final Individual Statistics

	Sea	ttle S	eahav	wks							Gre	en Ba	y Pac	kers			
RUSHING			ATT	YDS	AVG	LG	TD	RUSH	ING				ATT	YDS	AVG	LG	TD
R.Wilson			2	40	20.0	29	0	T.Mon	tgome	ery			19	54	2.8	8	1
C.Carson			6	39	6.5	30	0	A.Rod	gers				7	21	3.0	13	0
C.Prosise			4	11	2.8	8	0	J.Willia	ams				2	9	4.5	6	0
E.Lacy			5	3	0.6	6	0										
D.Baldwin			1	-3	-3.0	-3	0										
Total			18	90	5.0	30	0	Total					28	84	3.0	13	1
PASSING	ATT	СМР	YDS	SK/YD	TD L	G IN	RT	PASS	ING		ATT	СМР	YDS	SK/YD	TD	LG IN	RT
R.Wilson	27	14	158	3/23	0 3	84 0	69.7	A.Rod	gers		42	28	311	4/25	1	32 1	86.5
Total	27	14	158	3/23	0 3	84 0	69.7	Total			42	28	311	4/25	1	32 1	86.5
PASS RECEIVING		TAR	REC	YDS	AVG	LG	TD	PASS	RECE	IVING		TAR	REC	YDS	AVG	LG	TD
D.Baldwin		4	4	63	15.8	34	0	R.Cob	b			13	9	85	9.4	29	0
P.Richardson		7	4	59	14.8	28	0	J.Nels	on			8	7	79	11.3	32	1
J.Graham		7	3	8	2.7	6	0	T.Mon	tgome	ery		4	4	39	9.8	20	0
C.Carson		1	1	10	10.0	10	0	D.Ada	ms			7	3	47	15.7	21	0
N.Vannett		1	1	10	10.0	10	0	M.Ben	nett			6	3	43	14.3	26	0
T.Lockett		3	1	8	8.0	8	0	L.Kend	dricks			4	2	18	9.0	9	0
T.McEvoy		2	0	0	0.0	0	0										
L.Willson		1	0	0	0.0	0	0										
A.Darboh		1	0	0	0.0	0	0										
Total		27	14	158	11.3	34	0	Total				42	28	311	11.1	32	1
INTERCEPTIONS			NO	YDS	AVG	LG	TD	INTE	RCEP	TIONS			NO	YDS	AVG	LG	TD
N.Jones			1	24	24.0	24	0										
Total			1	24	24.0	24	0	Total					0	0	0	0	0
PUNTING	NO	YDS	AVG	NET	ТВ	IN20	LG	PUNT	ING		NO	YDS	AVG	NET	ТВ	IN20	LG
J.Ryan	6	275	45.8	45.8	0	4	59	J.Voge	el		5	219	43.8	42.4	0	1	57
Total	6	275	45.8	45.8	0	4	59	Total			5	219	43.8	42.4	0	1	57
PUNT RETURNS		NO	YDS	AVG	FC	LG	TD	PUNT	RETU	JRNS		NO	YDS	AVG	FC	LG	TD
T.Lockett		1	7	7.0	4	7	0	T.Davi				2	0	0.0	1	0	0
								[DOW	NED]			3	0	0.0	0	0	0
Total		1	7	7.0	4	7	0	Total				2	0	0.0	1	0	0
KICKOFF RETURNS		NO	YDS	AVG	FC	LG	TD			ETURNS		NO	YDS	AVG	FC	LG	TD
T.Lockett		3	91	30.3	0	43	0	[TOUC	CHBAC	K]		3	0	0.0	0	0	0
[TOUCHBACK]		1	0	0.0	0	0	0										
Total		3	91	30.3	0	43	0	Total				0	0	0.0	0	0	0
Seattle Seal	hawks																
FUMBLES				FUM	LOST	. 0/	WN-REC	YDS	TD	FORCED	OPP	-REC	YDS	TD	OUT-	BDS	
R.Wilson				1	. 1	_	0	0	0	0		0	0	0		0	
Total				1	. 1	<u>.</u>	0	0	0	0		0	0	0		0	
Green Bay F	Packers																
FUMBLES					LOST		WN-REC		TD	FORCED	OPP	-REC	YDS	TD	OUT-		
C.Linsley				1			0		0	0		0	0	0		0	
A.Rodgers				C			1		0	0		0	0	0		0	
M.Daniels				C) ()	0	0	0	1		0	0	0		0	
K.Fackrell				C)	0		0	0		1	0	0		0	
Total				1	. ()	1	-6	0	1		1	0	0		0	

Final Team Statistics

	Visitor Seahawks	Home Packers
TOTAL FIRST DOWNS	12	26
By Rushing	3	8
By Passing	8	16
By Penalty	1	2
THIRD DOWN EFFICIENCY	3-12-25%	9-16-56%
FOURTH DOWN EFFICIENCY	0-0-0%	0-0-0%
TOTAL NET YARDS	225	370
Total Offensive Plays (inc. times thrown passing)	48	74
Average gain per offensive play	4.7	5.0
NET YARDS RUSHING	90	84
Total Rushing Plays	18	28
Average gain per rushing play	5.0	3.0
Tackles for a loss-number and yards	4-9	1-1
NET YARDS PASSING	135	286
Times thrown - yards lost attempting to pass	3-23	4-25
Gross yards passing	158	311
PASS ATTEMPTS-COMPLETIONS-HAD INTERCEPTED	27-14-0	42-28-1
Avg gain per pass play (inc.# thrown passing)	4.5	6.2
KICKOFFS Number-In End Zone-Touchbacks	3-3-3	4-2-1
PUNTS Number and Average	6-45.8	5-43.8
Had Blocked	0	0
FGs - PATs Had Blocked	0-0	0-0
Net Punting Average	45.8	42.4
TOTAL RETURN YARDAGE (Not Including Kickoffs)	31	0
No. and Yards Punt Returns	1-7	2-0
No. and Yards Kickoff Returns	3-91	0-0
No. and Yards Interception Returns	1-24	0-0
PENALTIES Number and Yards	8-50	8-70
FUMBLES Number and Lost	1-1	1-0
TOUCHDOWNS	0	2
Rushing	0	1
Passing	0	1
EXTRA POINTS Made-Attempts	0-0	2-2
Kicking Made-Attempts	0-0	2-2
FIELD GOALS Made-Attempts	3-3	1-1
RED ZONE EFFICIENCY	0-2-0%	1-1-100%
GOAL TO GO EFFICIENCY	0-1-0%	1-1-100%
SAFETIES	0	0
FINAL SCORE	9	17
TIME OF POSSESSION	20:47	39:13

Ball Possession And Drive Chart

Seattle Seahawks

#	Time Recd	Time Lost		How Ball Obtained	Drive Began	# Play	Yds Gain	Yds Pen	Net Yds	1st Down	Last Scrm	How Given Up
1	15:00	13:26	1:34	Kickoff	SEA 39	3	-9	0	-9	0	SEA 30	Punt
2	9:26	7:53		Interception	50	3	8	0	8	0	GB 42	Punt
3	1:34	14:48		Punt	SEA 25	3	4	0	4	0	SEA 29	Punt
4	11:13	8:49	2:24	Punt	SEA 20	6	23	0	23	1	SEA 43	Punt
5	7:12	5:38	1:34	Punt	SEA 32	3	-1	0	-1	0	SEA 31	Punt
6	0:55	0:00	0:55	Punt	SEA 11	8	74	0	74	3	* GB 15	Field Goal
7	12:04	10:39	1:25	Punt	SEA 21	3	-15	0	-15	0	SEA 13	Fumble
8	10:33	4:20		Kickoff	SEA 26	11	71	0	71	4	* GB 3	Field Goal
9	0:17	13:38		Kickoff	SEA 26	4	18	0	18	1	SEA 44	Punt
10	8:01	6:17	1:44	Kickoff	SEA 25	7	52	0	52	3	GB 23	Field Goal

(275) Average SEA 28

#	Time Recd	Time Lost		How Ball Obtained	Drive Began	# Play	Yds Gain	Yds Pen	Net Yds	1st Down	Last Scrm	How Given Up
1	13:26	9:26	4:00 F	Punt	GB 17	7	66	-15	51	4	SEA 32	Interception
2	7:53	1:34	6:19 F	Punt	GB 2	11	32	0	32	3	GB 34	Punt
3	14:48	11:13	3:35 F	Punt	GB 12	6	23	0	23	3	GB 35	Punt
4	8:49	7:12	1:37 F	Punt	GB 5	3	3	0	3	0	GB 8	Punt
5	5:38	0:55	4:43 F	Punt	GB 29	9	28	0	28	2	SEA 43	Punt
6	15:00	12:04	2:56 k	Kickoff	GB 25	5	15	-5	10	1	GB 35	Punt
7	10:39	10:33	0:06 F	Fumble	SEA 6	1	6	0	6	1	* SEA 6	Touchdown
8	4:20	0:17	4:03 k	Kickoff	GB 25	9	85	-10	75	4	SEA 32	Touchdown
9	13:38	8:01	5:37 F	Punt	GB 25	12	53	0	53	4	SEA 22	Field Goal
10	6:17	0:00	6:17 k	Kickoff	GB 25	12	53	-5	48	4	SEA 26	End of Game

(259) Average GB 26

* inside opponent's 20

Time of	Possession by Quarter	1st	2nd	3rd	4th	ОТ	Total
Visitor	Seattle Seahawks	4:41	5:05	7:55	3:06		20:47
Home	Green Bay Packers	10:19	9:55	7:05	11:54		39:13
Kickoff I	Drive NoStart Average	Seahawks: 4 -	SEA 29		Packers: 3	- GB 25	

Final Defensive Statistics

Seattle Seahawks			R	egular	Defens	ive Pl	ays					S	Special [·]	Team	S			Misc		
	TKL	AST	СОМВ	SK	/ YDS	TFL	Q	IN	PD	FF	FR	TKL	AST	FF	FR	BL	TKL	AST	FF	FR
E.Thomas	7	4	11	0	0	0	0	0	1	0	0	0	0	0	0	0	0	0	0	0
S.Griffin	10	0	10	0	0	0	0	0	1	0	0	0	0	0	0	0	0	0	0	0
K.Wright	7	2	9	0	0	0	0	0	0	0	0	0	0	0	0	0	0	0	0	0
B.Wagner	6	3	9	0	0	0	0	0	1	0	0	0	0	0	0	0	0	0	0	0
S.Richardson	4	0	4	0	0	0	1	0	0	0	0	0	0	0	0	0	0	0	0	0
K.Chancellor	3	1	4	0	0	0	0	0	0	0	0	0	0	0	0	0	0	0	0	0
M.Bennett	2	1	3	1.5	9.5	1	2	0	0	0	0	0	0	0	0	0	0	0	0	0
J.Reed	2	1	3	0	0	1	0	0	0	0	0	0	0	0	0	0	0	0	0	0
T.Garvin	1	2	3	1	6	1	2	0	0	0	0	0	0	0	0	0	0	0	0	0
J.Coleman	2	0	2	0	0	0	0	0	1	0	0	0	0	0	0	0	0	0	0	0
R.Sherman	2	0	2	0	0	0	0	0	0	0	0	0	0	0	0	0	0	0	0	0
C.Avril	1	0	1	1	6	1	2	0	0	0	0	0	0	0	0	0	0	0	0	0
N.Jones	1	0	1	0	0	0	0	1	1	0	0	0	0	0	0	0	0	0	0	0
J.Lane	1	0	1	0	0	0	0	0	0	0	0	0	0	0	0	0	0	0	0	0
M.Smith	1	0	1	0	0	1	0	0	0	0	0	0	0	0	0	0	0	0	0	0
F.Clark	0	1	1	0.5	3.5	0	1	0	0	0	0	0	0	0	0	0	0	0	0	0
D.Bass	0	1	1	0	0	0	0	0	0	0	0	0	0	0	0	0	0	0	0	0
N.Thorpe	0	0	0	0	0	0	0	0	0	0	0	1	0	0	0	0	0	0	0	0
D.Alexander	0	0	0	0	0	0	0	0	0	0	0	1	0	0	0	0	0	0	0	0
J.Britt	0	0	0	0	0	0	0	0	0	0	0	0	0	0	0	0	1	0	0	0
Total	50	16	66	4	25	5	8	1	5	0	0	2	0	0	0	0	1	0	0	0

TKL = Tackle AST = Assist COMB = Combined QH=QB Hit IN = Interception PD = Pass Defense FF = Forced Fumble FR = Fumble Recovery

Green Bay Packers			R	egular	Defensi	ive Pla	ays					S	pecial [·]	Team	IS			Misc		
	TKL	AST	СОМВ	SK	/ YDS	TFL	QН	IN	PD	FF	FR	TKL	AST	FF	FR	BL	TKL	AST	FF	FR
Q.Rollins	4	4	8	0	0	1	0	0	1	0	0	0	0	0	0	0	0	0	0	0
M.Daniels	5	2	7	1.5	12	1	4	0	0	1	0	0	0	0	0	0	0	0	0	0
D.Randall	6	0	6	0	0	0	0	0	1	0	0	0	0	0	0	0	0	0	0	0
H.Clinton-Dix	4	0	4	0	0	0	0	0	1	0	0	0	0	0	0	0	0	0	0	0
M.Burnett	3	1	4	0	0	0	0	0	1	0	0	0	0	0	0	0	0	0	0	0
K.Brice	2	1	3	0	0	0	0	0	0	0	0	1	0	0	0	0	0	0	0	0
D.House	2	1	3	0	0	1	0	0	0	0	0	0	0	0	0	0	0	0	0	0
N.Perry	1	2	3	1.5	11	1	2	0	0	0	0	0	0	0	0	0	0	0	0	0
B.Martinez	2	0	2	0	0	1	0	0	0	0	0	0	0	0	0	0	0	0	0	0
C.Matthews	2	0	2	0	0	0	0	0	0	0	0	0	0	0	0	0	0	0	0	0
J.Ryan	1	1	2	0	0	1	0	0	0	0	0	0	0	0	0	0	0	0	0	0
K.Clark	1	0	1	0	0	0	0	0	1	0	0	0	0	0	0	0	0	0	0	0
A.Brooks	1	0	1	0	0	0	0	0	0	0	0	0	0	0	0	0	0	0	0	0
K.Fackrell	0	0	0	0	0	0	1	0	0	0	1	1	0	0	0	0	0	0	0	0
M.Evans	0	0	0	0	0	0	0	0	0	0	0	1	0	0	0	0	0	0	0	0
J.Jones	0	0	0	0	0	0	0	0	0	0	0	1	0	0	0	0	0	0	0	0
A.Rodgers	0	0	0	0	0	0	0	0	0	0	0	0	0	0	0	0	0	0	0	1
Total	34	12	46	3	23	6	7	0	5	1	1	4	0	0	0	0	0	0	0	1

First Half Summary

Team	Qtr	Time Play Description (Extra	Point) (Drive Info)									
Scoring Plays												
Packers		$0 \ 0 = 0$	Packers	20:14								
Seahawks		0 3 = 3	Seahawks	9:46								
		PERIOD SCORES		TIME OF POSSESSION								
				-								

Team	Qtr	Time	Play Description (Extra Point) (Drive Info)		Visitor Home
Seahawks	2	0:00	B.Walsh 33 yd. Field Goal (8-74, 0:55)		3 0
				Seattle Seahawks	Green Bay Packers
TOTAL FIRS	T DOWN	S		4	12
First Do	wns Rusł	ning-Pase	sing-by Penalty	2 - 2 - 0	2 - 8 - 2
THIRD DOW	N EFFICI	ENCY		2-7-29%	5-9-56%
TOTAL NET	YARDS			99	152
Total O	ffensive P	lays		25	36
NET YARDS	RUSHIN	G		47	24
NET YARDS	PASSING	G		52	128
Gross \	ards Pas	sing		58	153
Times t	hrown-yai	rds lost a	ttempting to pass	1-6	4-25
Pass Attemp	ots-Comp	letions-H	lad Intercepted	13 - 6 - 0	22 - 14 - 1
Punts-Numb	er and A	verage		5 - 48.8	4 - 43.8
Penalties-Nu	umber an	d Yards		4 - 30	3 - 25
Fumbles-Nu	mber and	l Lost		0 - 0	0 - 0
Red Zone Ef	ficiency			0-1-0%	0-0-0%
Average Driv	ve Start			SEA 30	GB 13

	Se	attle Se	eahaw	ks											Gre	en Bay	Packe	ers					
RUSHING			ATT	YDS	AV	G	LG	т	D	RUS	SHI	NG					ATT	YD	s	AVC	3	LG	TC
R.Wilson			1	29	29.	0	29		0	T.M	onto	jome	ry				8	1	6	2.0	0	3	(
C.Prosise			4	11	2.	8	8		0	A.R	odge	ers					1		5	5.0	0	5	(
E.Lacy			4	6	1.	5	6		0	J.W	illian	ns					1		3	3.0	0	3	(
C.Carson			1	4	4.	0	4		0														
D.Baldwin			1	-3	-3.	0	-3		0														
Total			11	47	4.	3	29		0	Tota	al						10	2	4	2.4	4	5	(
PASSING	ATT	СМР	YDS	SK/YD	TD	LG	IN	R	T	PAS	SSI	١G			ATT	СМР	YDS	SK/N	D	TD	LG	IN	RT
R.Wilson	13	6	58	1/6	0	34	0	59.	1	A.R	odge	ers			22	14	153	4/	25	0	29	1	65.2
Total	13	6	58	1/6	0	34	0	59.	1	Tota	al				22	14	153	4/	25	0	29	1	65.2
PASS RECEIVING		TAR	REC	YDS	AV	G	LG	т	D	PAS	SS R	ECE	IVING	;		TAR	REC	YD	S	AVC	5	LG	TD
J.Graham		4	3	8	2.	7	6		0	R.C	obb					7	5	5	6	11.2	2	29	(
D.Baldwin		1	1	34	34.	0	34		0	D.A	dam	S				6	3	4	7	15.	7	21	(
C.Carson		1	1	10	10.	0	10		0	J.Ne	elsor	۱				3	3	2	4	8.0	0	13	(
P.Richardson		2	1	6	6.	0	6		0	M.B	enne	ett				3	1	1	2	12.0	0	12	0
T.Lockett		2	0	0	0.	0	0		0	L.Ke	endr	icks				2	1		9	9.0	0	9	(
T.McEvoy		2	0	0	0.	0	0		0	T.M	ontg	jome	ry			1	1		5	5.0	0	5	(
L.Willson		1	0	0	0.	0	0		0														
Total		13	6	58	9.	7	34		0	Tota	al					22	14	15	3	10.9	9	29	C
Seattle Seahawks				Regu	lar D	efen	sive I	Plays	s					Sp	ecial	Teams				Ν	lisc		
	тк	L AST	CON	4B S	5K /	YDS	5 TFL	. Q	I	N F	PD	FF	FR	TKL	AS	T FF	FR	BL	тк	LA	ST	FF	FR
K.Wright		5	1	6	0	()	0 (0	0	0	0	0	0		0 0	0	0		0	0	0	0
E.Thomas		4	1	5	0	()	0 (0	0	1	0	0	0		0 0	0	0		0	0	0	0
B.Wagner		3 2	2	5	0	()	0 (0	0	1	0	0	<u>ј</u> о		0 0	0	0		0	0	0	0
S.Griffin		4 (0	4	0	()	0 (0	0	0	0	0	0		0 0	0	0		0	0	0	0
Total	1	.6 4	4	20	0	C)	0 0	0	0	2	0	0	0		0 0	0	0		0	0	0	0

First Half Summary

Green Bay Packers			R	egular	Defens	ive Pla	ays				-	S	pecial [•]	Team	าร			Misc		
	TKL	AST	СОМВ	SK	/ YDS	TFL	QH	IN	PD	FF	FR	TKL	AST	FF	FR	BL	TKL	AST	FF	FR
Q.Rollins	1	3	4	0	0	1	0	0	1	0	0	0	0	0	0	0	0	0	0	0
D.Randall	3	0	3	0	0	0	0	0	0	0	0	0	0	0	0	0	0	0	0	0
M.Burnett	2	1	3	0	0	0	0	0	0	0	0	0	0	0	0	0	0	0	0	0
M.Daniels	2	1	3	0	0	0	1	0	0	0	0	0	0	0	0	0	0	0	0	0
Total	8	5	13	0	0	1	1	0	1	0	0	0	0	0	0	0	0	0	0	0

9/10/2017

Play By Play

Green Bay Packers

0

10:19

2 4 1 7

3/4

0/0

First Quarter

r lay by r lay					~	X					5/10/2017
	and elects to defer. SEA elects						e				
	ards from GB 35 to SEA -4. T.I	-	ned ob	at SEA	. 39 fo	r 43 ya	rds (K.Brice)	e).			
	15:00, (1st play from scrimm	age 14:53)									
1-10-SEA 39	(14:53) (Shotgun) R.Wilson	pass incomp	lete sh	ort left	to J.C	braham.					
	Timeout #1 by GB at 14:48.										
2-10-SEA 39	(14:48) D.Baldwin right end	to SEA 36 f	or -3 y	ards (I	D.Hou	se, M.B	urnett).				
3-13-SEA 36	(14:12) (Shotgun) R.Wilson	sacked at SE	EA 30 t	for -6 y	ards (N.Perry	/).				
4-19-SEA 30	(13:34) J.Ryan punts 53 yard	s to GB 17,	Center	r-T.Ott	. T.Da	vis to C	BB 17 for no	gain	(N.Thorp	e).	
Green Bay Packers a	at 13:26										
1-10-GB 17	(13:26) (Shotgun) A.Rodgers	s pass incom	plete s	hort le	ft to J.	Nelson					
	PENALTY on SEA-J.Lane, D	efensive Pas	ss Inter	rferenc	е, 5 ус	ırds, en	forced at GE	B 17 -	No Play.		X1
<u>1-10-GB 22</u>	(13:22) (Shotgun) A.Rodgers	s pass short i	right to	J.Nels	son to	GB 32	for 10 yards	s (B.W	agner).		P2
<u>1-10-GB 32</u>	(12:41) (Shotgun) A.Rodgers	s pass short l	left to 1	R.Cobb	to Gl	B 32 for	r no gain (E.'	.Thom	as).		
2-10-GB 32	(12:00) A.Rodgers pass short	t right to R.C	Cobb p	ushed	ob at C	GB 46 f	or 14 yards ((J.Lar	e).		P3
	PENALTY on GB-R.Cobb, To	aunting, 15 y	yards,	enforce	ed betv	veen do	owns.				
<u>1-10-GB 31</u>	(12:00) PENALTY on GB-A.	Rodgers, De	lay of	Game,	5 yara	ls, enfo	rced at GB 3	31 - N	o Play.		
1-15-GB 26	(11:07) (Shotgun) A.Rodgers	s pass incom	plete s	hort m	iddle t	o M.Be	ennett (B.Wa	agner)			
2-15-GB 26	(11:02) A.Rodgers pass short	t left to J.Ne	lson pı	ushed o	ob at C	6B 39 fo	or 13 yards ((S.Gri	ffin).		
3-2-GB 39	(10:26) (Shotgun) A.Rodgers	s pass short i	middle	to R.C	obb to	SEA 3	32 for 29 yar	rds (E	Thomas)		P4
<u>1-10-SEA 32</u>	(9:37) (Shotgun) A.Rodgers TOUCHDOWN NULLIFIEI Penalty on SEA-J.Lane, Disg PENALTY on SEA-C.Avril, I.	D by Penalty mualification,	r. , declir	1ed.						Jones at SEA 36. N.Jones for 64 yards,	
Seattle Seahawks at		πεχαι Βιοсκ	ADOVE	ine wo	usi, 1	o yaras	, enforcea ai	<i>i</i> GD 4	0. SEA 2	o was ejectea ane to penaity	
1-10-50	(9:26) E.Lacy left end to GB	48 for 2 yar	ds (D.	Randal	l, Q.R	ollins).					
2-8-GB 48	(8:52) (Shotgun) E.Lacy up t	he middle to	GB 4	2 for 6	yards	(M.Da	niels).				
3-2-GB 42	(8:06) (Shotgun) R.Wilson p	ass incomple	ete sho	ort mide	ile to '	Г.МсЕу	voy (K.Clark	s).			
4-2-GB 42	(8:03) J.Ryan punts 40 yards	to GB 2, Ce	enter-T	.Ott, d	owned	by SE.	A-T.Ott.				
Green Bay Packers a	at 7:53										
1-10-GB 2	(7:53) T.Montgomery up the	middle to G	B 5 fo	or 3 yar	ds (K.	Wright).				
2-7-GB 5	(7:19) T.Montgomery left tac	kle to GB 8	for 3	yards (K.Wri	ght).					
3-4-GB 8	(6:34) (Shotgun) A.Rodgers	scrambles ri	ght en	d to GE	B 13 fc	or 5 yar	ds (S.Richard	dson)			R5
<u>1-10-GB 13</u>	(5:48) T.Montgomery right e	nd to GB 15	o for 2	yards (R.She	rman).					
2-8-GB 15	(5:10) T.Montgomery right g	uard to GB	18 for	3 yards	s (T.G	arvin; E	B.Wagner).				
3-5-GB 18	(4:25) (Shotgun) A.Rodgers	pass short le	ft to R	.Cobb	to GB	28 for	10 yards (R.S	.Shern	nan).		P6
<u>1-10-GB 28</u>	(3:51) A.Rodgers pass short	middle to L.	Kendr	icks to	GB 37	7 for 9 y	yards (K.Wri	ight).			
2-1-GB 37	(3:13) J.Williams up the mid	dle to GB 40) for 3	yards (B.Wa	gner).					R7
<u>1-10-GB 40</u>	(2:26) A.Rodgers pass incom	plete deep l	eft to I	D.Adan	ns.						
2-10-GB 40	(2:20) A.Rodgers pass incom	plete deep l	eft to I	D.Adan	ns.						
3-10-GB 40	(2:15) (Shotgun) A.Rodgers	sacked at GI	B 34 fo	or -6 ya	rds (C	Avril)					
4-16-GB 34	(1:41) J.Vogel punts 41 yard	s to SEA 25	, Cente	er-B.Go	oode, f	àir catc	h by T.Lock	cett.			
Seattle Seahawks at	1:34										
1-10-SEA 25	(1:34) M.Tobin reported in a	s eligible. E	E.Lacy	left en	d to SI	EA 23 f	for -2 yards (.	(J.Rya	n).		
2-12-SEA 23	(:52) (Shotgun) C.Prosise rig	ht tackle to	SEA 2	3 for n	o gain	(B.Ma	rtinez, M.Da	aniels)			
3-12-SEA 23	(:14) (Shotgun) R.Wilson pas	ss short left	to J.Gr	aham t	o SEA	29 for	6 yards (M.	.Burne	ett, Q.Rol	lins).	
END OF QUARTER	ł	Time	Fi	irst Do	wns		Effici	iencie	s		
	Score	Poss	R	Р	X	Т	3 Down		Down		
Seattle Seahawks	0	4:41	0	0	0	0	0/3		0/0		

9/10/2017

P8 P9

X10

P1

P11

P12

Play By Play	Second Quarter	9/1
Seattle Seahawks co		
4-6-SEA 29	(15:00) J.Ryan punts 59 yards to GB 12, Center-T.Ott. T.Davis to GB 12 for no gain (D.Alexander).	
Green Bay Packers		
1-10-GB 12	(14:48) (Shotgun) A.Rodgers pass incomplete short right to M.Bennett.	
2-10-GB 12	(14:40) A.Rodgers pass short left to D.Adams ran ob at GB 25 for 13 yards (S.Griffin).	
<u>1-10-GB 25</u>	(14:09) (No Huddle, Shotgun) A.Rodgers pass short left to D.Adams pushed ob at GB 38 for 13 yards (S.Griffin).	
<u>1-10-GB 38</u>	(13:51) (No Huddle, Shotgun) A.Rodgers pass short left to R.Cobb pushed ob at GB 43 for 5 yards (J.Coleman).	
1 10 CD 42	PENALTY on SEA-S.Griffin, Defensive Holding, 5 yards, enforced at GB 38 - No Play.	
<u>1-10-GB 43</u>	(13:28) T.Montgomery left end to GB 45 for 2 yards (K.Wright).	
2-8-GB 45	(12:53) (No Huddle, Shotgun) A.Rodgers pass short right to J.Nelson to GB 46 for 1 yard (E.Thomas).	
3-7-GB 46	(12:10) (Shotgun) A.Rodgers sacked at GB 40 for -6 yards (M.Bennett).	
4-13-GB 40	(12:10) (Punt formation) PENALTY on GB-M.Evans, False Start, 5 yards, enforced at GB 40 - No Play.	
4-18-GB 35	(11:21) J.Vogel punts 45 yards to SEA 20, Center-B.Goode, fair catch by T.Lockett.	
Seattle Seahawks a		
1-10-SEA 20	(11:13) (Shotgun) R.Wilson pass short left to P.Richardson pushed ob at SEA 26 for 6 yards (D.Randall).	
2-4-SEA 26	(10:43) R.Wilson pass short left to J.Graham pushed ob at SEA 29 for 3 yards (M.Burnett).	
3-1-SEA 29	(10:06) R.Wilson pass short right to C.Carson pushed ob at SEA 39 for 10 yards (D.House).	
	Penalty on GB-D.House, Defensive Holding, declined.	
<u>1-10-SEA 39</u>	(9:48) C.Carson up the middle to SEA 43 for 4 yards (C.Matthews).	
2-6-SEA 43	(9:11) R.Wilson pass incomplete short right to L.Willson.	
3-6-SEA 43	(9:03) (Shotgun) R.Wilson pass incomplete deep right to T.Lockett [M.Daniels].	
4-6-SEA 43	(8:57) J.Ryan punts 52 yards to GB 5, Center-T.Ott, fair catch by T.Davis.	
Green Bay Packers	s at 8:49	
1-10-GB 5	(8:49) T.Montgomery left tackle to GB 8 for 3 yards (J.Reed). SEA-C.Avril was injured during the play. His return is Questionable.	
2-7-GB 8	(8:12) T.Montgomery left end to GB 8 for no gain (K.Wright, J.Reed).	
3-7-GB 8	(7:29) (Shotgun) A.Rodgers pass incomplete short right to R.Cobb.	
4-7-GB 8	(7:24) J.Vogel punts 57 yards to SEA 35, Center-B.Goode. T.Lockett pushed ob at SEA 42 for 7 yards (M.Evans).	
	PENALTY on SEA-T.Madden, Illegal Block Above the Waist, 10 yards, enforced at SEA 42.	
Seattle Seahawks a	at 7:12	
1-10-SEA 32	(7:12) M.Tobin reported in as eligible. E.Lacy left tackle to SEA 32 for no gain (A.Brooks, J.Ryan).	
2-10-SEA 32	(6:35) (Shotgun) R.Wilson pass incomplete deep left to P.Richardson.	
3-10-SEA 32	(6:30) (Shotgun) R.Wilson pass short right to J.Graham to SEA 31 for -1 yards (Q.Rollins).	
4-11-SEA 31	(5:48) J.Ryan punts 40 yards to GB 29, Center-T.Ott, downed by SEA-N.Vannett.	
Green Bay Packers	s at 5:38	
1-10-GB 29	(5:38) (Shotgun) A.Rodgers sacked at GB 23 for -6 yards (T.Garvin).	
2-16-GB 23	(4:55) (Shotgun) A.Rodgers pass short right to T.Montgomery to GB 28 for 5 yards (B.Wagner; E.Thomas).	
	Timeout #1 by SEA at 04:31.	
3-11-GB 28	(4:30) (Shotgun) A.Rodgers pass short middle to M.Bennett to GB 40 for 12 yards (E.Thomas).	
<u>1-10-GB 40</u>	(3:48) (No Huddle) T.Montgomery left end to GB 40 for no gain (B.Wagner, K.Wright).	
2-10-GB 40	(3:18) (Shotgun) A.Rodgers sacked at GB 33 for -7 yards (sack split by F.Clark and M.Bennett). SEA-S.Richardson was injured during th	e play.
3-17-GB 33	(2:37) (Shotgun) A.Rodgers pass deep right to D.Adams to SEA 46 for 21 yards (K.Chancellor).	
Two-Minute Warning	ng	
1-10-SEA 46	(2:00) (Shotgun) A.Rodgers pass incomplete deep left to D.Adams (E.Thomas).	
2-10-SEA 46	(1:52) (Shotgun) A.Rodgers pass short left to R.Cobb to SEA 43 for 3 yards (S.Griffin).	
3-7-SEA 43	(1:07) (No Huddle, Shotgun) A.Rodgers pass incomplete short right to R.Cobb.	
4-7-SEA 43	(1:03) (Punt formation) Penalty on GB-J.Vogel, Delay of Game, declined.	
4-7-SEA 43	(1:03) J.Vogel punts 32 yards to SEA 11, Center-B.Goode, fair catch by T.Lockett.	
Seattle Seahawks a		
1 10 07 1 11		

1-10-SEA 11 (:55) C.Prosise left end to SEA 10 for -1 yards (B.Martinez, Q.Rollins).

Timeout #2 by GB at 00:48.

	······································	
2-11-SEA 10	(:48) C.Prosise up the middle to SEA 18 for 8 yards (C.Matthews, D.House).	
	Timeout #3 by GB at 00:43.	
3-3-SEA 18	(:43) C.Prosise right tackle to SEA 22 for 4 yards (M.Daniels).	R2
	Timeout #2 by SEA at 00:30.	
<u>1-10-SEA 22</u>	(:29) (Shotgun) R.Wilson pass deep right to D.Baldwin ran ob at GB 44 for 34 yards (H.Clinton-Dix).	P3
<u>1-10-GB 44</u>	(:20) (No Huddle, Shotgun) R.Wilson scrambles up the middle ran ob at GB 15 for 29 yards (D.Randall).	R4
<u>1-10-GB 15</u>	(:12) (Shotgun) R.Wilson pass incomplete short middle to T.McEvoy.	
2-10-GB 15	(:09) (Shotgun) R.Wilson pass incomplete short middle to T.Lockett (Q.Rollins).	
3-10-GB 15	(:04) B.Walsh 33 yard field goal is GOOD, Center-T.Ott, Holder-J.Ryan.	
	Penalty on GB-D.House, Running Into the Kicker, declined.	

		SEA 3 GB 0, 8 plays, 74 yards, 0:55 drive, 15:00 elapsed									
END OF QUARTER		Time	F	irst D	owns		Effici	encies			
	Score	Poss	R	Р	Х	Т	3 Down	4 Down			
Seattle Seahawks	3	5:05	2	2	0	4	2/4	0/0			
Green Bay Packers	0	9:55	0	4	1	5	2/5	0/0			

Third Quarter

Play By Play

GB elects to Receive, and SEA elects to defend the goal.

B.Walsh kicks 65 yards from SEA 35 to end zone, Touchback. Green Bay Packers at 15:00 1-10-GB 25 (15:00) T.Montgomery left tackle to GB 29 for 4 yards (B.Wagner). 2-6-GB 29 P13 (14:27) (No Huddle) A.Rodgers pass short left to J.Nelson to GB 38 for 9 yards (S.Griffin). 1-10-GB 38 (14:01) (No Huddle) A.Rodgers pass incomplete short left to J.Nelson [S.Richardson]. PENALTY on GB-J.Evans, Offensive Holding, 10 yards, enforced at GB 38 - No Play. 1-20-GB 28 (13:56) T.Montgomery left tackle to GB 36 for 8 yards (E.Thomas). 2-12-GB 36 (13:12) (Shotgun) A.Rodgers pass incomplete short right to R.Cobb. 3-12-GB 36 (13:03) (Shotgun) A.Rodgers pass incomplete deep right to D.Adams. PENALTY on SEA-D.Bass, Defensive Offside, 5 yards, enforced at GB 36 - No Play. 3-7-GB 41 (12:56) (Shotgun) A.Rodgers Aborted. C.Linsley FUMBLES at GB 35, recovered by GB-A.Rodgers at GB 35. A.Rodgers to GB 35 for no gain (M.Smith). 4-13-GB 35 (12:10) J.Vogel punts 44 yards to SEA 21, Center-B.Goode, fair catch by T.Lockett. Seattle Seahawks at 12:04 1-10-SEA 21 (12:04) R.Wilson sacked at SEA 11 for -10 yards (sack split by M.Daniels and N.Perry). 2-20-SEA 11 (11:27) (Shotgun) C.Carson up the middle to SEA 13 for 2 yards (K.Clark). 3-18-SEA 13 (10:46) (Shotgun) R.Wilson sacked at SEA 3 for -10 yards (M.Daniels). FUMBLES (M.Daniels) [M.Daniels], RECOVERED by GB-K.Fackrell at SEA 6. K.Fackrell to SEA 6 for no gain (J.Britt). Green Bay Packers at 10:39 R14 1-6-SEA 6 (10:39) (Shotgun) T.Montgomery left tackle for 6 yards, TOUCHDOWN. M.Crosby extra point is GOOD, Center-B.Goode, Holder-J.Vogel. SEA 3 GB 7, 1 plays, 6 yards, 0:06 drive, 4:27 elapsed M.Crosby kicks 64 yards from GB 35 to SEA 1. T.Lockett to SEA 26 for 25 yards (J.Jones). Seattle Seahawks at 10:33, (1st play from scrimmage 10:29) 1-10-SEA 26 (10:29) C.Carson right end to SEA 29 for 3 yards (M.Daniels, N.Perry). 2-7-SEA 29 (9:46) PENALTY on SEA-L. Willson, False Start, 5 yards, enforced at SEA 29 - No Play. 2-12-SEA 24 (9:26) (Shotgun) R.Wilson scrambles up the middle to SEA 35 for 11 yards (K.Brice). 3-1-SEA 35 (8:42) (Shotgun) R.Wilson sacked at SEA 35 for 0 yards (K.Clark). PENALTY on GB-N.Perry, Defensive Offside, 5 yards, enforced at SEA 35 - No Play. X5 (8:28) C.Carson up the middle to GB 30 for 30 yards (Q.Rollins, K.Brice). 1-10-SEA 40 R6 1-10-GB 30 (7:39) (Shotgun) R.Wilson pass short left to P.Richardson pushed ob at GB 18 for 12 yards (D.Randall). **P7** 1-10-GB 18 (7:05) E.Lacy right end to GB 21 for -3 yards (M.Daniels). 2-13-GB 21 (6:22) (Shotgun) R.Wilson pass short left to N.Vannett to GB 11 for 10 yards (H.Clinton-Dix, Q.Rollins). **P**8 3-3-GB 11 (5:40) (Shotgun) R.Wilson pass short right to T.Lockett to GB 3 for 8 yards (Q.Rollins) [K.Fackrell]. 1-3-GB 3 (5:11) (No Huddle) C.Carson left tackle to GB 3 for no gain (K.Brice). 2-3-GB 3 (4:36) R.Wilson pass incomplete short left to P.Richardson (D.Randall). 3-3-GB 3 (4:30) (Shotgun) R.Wilson pass incomplete short right to J.Graham [M.Daniels]. 4-3-GB 3 (4:23) B.Walsh 21 yard field goal is GOOD, Center-T.Ott, Holder-J.Ryan. SEA 6 GB 7, 11 plays, 71 yards, 1 penalty, 6:13 drive, 10:40 elapsed B.Walsh kicks 65 yards from SEA 35 to end zone, Touchback. Green Bay Packers at 4:20 1-10-GB 25 (4:20) A.Rodgers pass incomplete short right to T.Montgomery. PENALTY on GB-J.Evans, Offensive Holding, 10 yards, enforced at GB 25 - No Play. 1-20-GB 15 (4:11) (Shotgun) A.Rodgers pass short left to L.Kendricks to GB 24 for 9 yards (B.Wagner; E.Thomas). 2-11-GB 24 (3:36) (No Huddle, Shotgun) A.Rodgers pass incomplete short right to L.Kendricks [T.Garvin]. R15 3-11-GB 24 (3:31) (Shotgun) A.Rodgers scrambles left end ran ob at GB 37 for 13 yards (K.Chancellor).

1-10-GB 37 (2:55) (Shotgun) A.Rodgers pass short middle to M.Bennett to GB 42 for 5 yards (K.Chancellor). 2-5-GB 42 (2:20) T.Montgomery left tackle to GB 48 for 6 yards (S.Richardson, K.Chancellor). SEA-M.Bennett was injured during the play. R16

1-10-GB 48 (1:48) (Shotgun) A.Rodgers pass short middle to T.Montgomery to SEA 40 for 12 yards (K.Wright; T.Garvin). SEA-J.Reed was injured during P17 the play. SEA-F.Clark was injured during the play.

1-10-SEA 40 (1:22) A.Rodgers pass short right to R.Cobb to SEA 34 for 6 yards (E.Thomas).

9/10/2017

2-4-SEA 34 (:47) (Shotgun) A.Rodgers pass short left to T.Montgomery pushed ob at SEA 32 for 2 yards (S.Griffin).

3-2-SEA 32	(:22) (No Huddle) A.Rodgers pass deep middle to J.Nelson for 32 yards, TOUCHDOWN.
------------	---

Penalty on SEA-T.Garvin, Defensive 12 On-field, declined.

M.Crosby extra point is GOOD, Center-B.Goode, Holder-J.Vogel.

SEA 6 GB 14, 9 plays, 75 yards, 4:03 drive, 14:43 elapsed

M.Crosby kicks 52 yards from GB 35 to SEA 13. T.Lockett to SEA 22 for 9 yards (K.Fackrell).

PENALTY on GB-J.Jones, Offside on Free Kick, 5 yards, enforced at GB 35 - No Play.

M.Crosby kicks 67 yards from GB 30 to SEA 3. T.Lockett to SEA 26 for 23 yards (K.Fackrell).

Seattle Seahawks at 0:17, (1st play from scrimmage 0:05)

1-10-SEA 26 (:05) R.Wilson pass short middle to D.Baldwin to SEA 37 for 11 yards (H.Clinton-Dix).

END OF QUARTER		Time	F	irst D	owns		Efficiencies		
	Score	Poss	R	Р	Х	Т	3 Down	4 Down	
Seattle Seahawks	6	7:55	1	3	1	5	1/3	0/0	
Green Bay Packers	14	7:05	3	3	0	6	2/3	0/0	

P9

	Seattle Seahawks vs Green Bay Packers at Lambeau Field	
Play By Play	Fourth Quarter	9/10/2017
Seattle Seahawks co	-	5/16/2017
1-10-SEA 37	(15:00) R.Wilson pass short left to D.Baldwin pushed ob at SEA 44 for 7 yards (H.Clinton-Dix).	
2-3-SEA 44	(14:36) C.Carson left end to SEA 44 for no gain (Q.Rollins).	
3-3-SEA 44	(13:52) (Shotgun) R.Wilson pass incomplete deep left to J.Graham.	
4-3-SEA 44	(13:47) J.Ryan punts 31 yards to GB 25, Center-T.Ott, downed by SEA-A.Darboh.	
Green Bay Packers	at 13:38	
1-10-GB 25	(13:38) (Shotgun) A.Rodgers pass short left to R.Cobb to GB 30 for 5 yards (S.Griffin).	
2-5-GB 30	(12:54) (Shotgun) T.Montgomery up the middle to GB 36 for 6 yards (N.Jones, D.Bass).	R19
<u>1-10-GB 36</u>	(12:10) (Shotgun) A.Rodgers pass short left to T.Montgomery to SEA 44 for 20 yards (S.Griffin).	P20
<u>1-10-SEA 44</u>	(11:22) (Shotgun) A.Rodgers pass short middle to R.Cobb to SEA 36 for 8 yards (J.Coleman).	
2-2-SEA 36	(10:40) T.Montgomery right tackle to SEA 33 for 3 yards (M.Bennett).	R21
<u>1-10-SEA 33</u>	(9:56) (Shotgun) A.Rodgers pass incomplete short right to M.Bennett [C.Avril].	
2-10-SEA 33	(9:49) (Shotgun) J.Williams left tackle to SEA 27 for 6 yards (E.Thomas).	
3-4-SEA 27	(9:05) (Shotgun) A.Rodgers pass short middle to J.Nelson to SEA 22 for 5 yards (S.Griffin).	P22
<u>1-10-SEA 22</u>	(8:21) A.Rodgers pass incomplete short right to R.Cobb (J.Coleman).	
2-10-SEA 22	(8:16) (Shotgun) A.Rodgers pass incomplete deep left to J.Nelson (S.Griffin).	
	Timeout #1 by GB at 08:11.	
3-10-SEA 22	(8:11) (Shotgun) A.Rodgers pass incomplete short left to D.Adams [S.Richardson].	
4-10-SEA 22	(8:05) M.Crosby 40 yard field goal is GOOD, Center-B.Goode, Holder-J.Vogel.	
	SEA 6 GB 17, 12 plays, 53 yards, 5:37 drive, 6:59 elapsed	
M.Crosby kicks 65 y	ards from GB 35 to end zone, Touchback.	
Seattle Seahawks a	t 8:01	
1-10-SEA 25	(8:01) (Shotgun) R.Wilson pass short middle to D.Baldwin to SEA 36 for 11 yards (M.Burnett).	P10
1-10-SEA 36	(7:33) (No Huddle, Shotgun) R.Wilson pass deep left to P.Richardson to GB 36 for 28 yards (D.Randall).	P11
<u>1-10-GB 36</u>	(7:03) (No Huddle) R.Wilson pass short left to P.Richardson to GB 23 for 13 yards (D.Randall).	P12
<u>1-10-GB 23</u>	(6:37) (No Huddle, Shotgun) R.Wilson pass incomplete deep left to P.Richardson.	
2-10-GB 23	(6:33) (Shotgun) R.Wilson pass incomplete deep left to A.Darboh (H.Clinton-Dix).	
3-10-GB 23	(6:26) (Shotgun) R.Wilson pass incomplete short middle to J.Graham (M.Burnett).	
4-10-GB 23	(6:21) B.Walsh 41 yard field goal is GOOD, Center-T.Ott, Holder-J.Ryan.	
	SEA 9 GB 17, 7 plays, 52 yards, 1:44 drive, 8:43 elapsed	
B.Walsh kicks 65 ya	rds from SEA 35 to end zone, Touchback.	
Green Bay Packers	at 6:17	
1-10-GB 25	(6:17) T.Montgomery left end pushed ob at GB 27 for 2 yards (S.Richardson).	
	Timeout #2 by GB at 05:28.	
2-8-GB 27	(5:28) (Shotgun) A.Rodgers pass short left to T.Montgomery to GB 39 for 12 yards (R.Sherman) [S.Richardson].	
	Penalty on GB-M.Bennett, Offensive Pass Interference, offsetting, enforced at GB 27 - No Play.	
2-8-GB 27	Penalty on SEA-R.Sherman, Defensive Holding, offsetting. (4:59) (Shotgun) A.Rodgers pass short left to R.Cobb pushed ob at GB 37 for 10 yards (J.Coleman).	P23
<u>1-10-GB 37</u>	(4:53) T.Montgomery right tackle to GB 40 for 3 yards (K.Wright).	
2-7-GB 40	(4:07) A.Rodgers pass short left to J.Nelson to GB 49 for 9 yards (S.Griffin).	P24
<u>1-10-GB 49</u>	(3:24) A.Rodgers pass incomplete short left to R.Rodgers.	
	PENALTY on SEA-M.Bennett, Defensive Offside, 5 yards, enforced at GB 49 - No Play.	
1-5-SEA 46	(3:19) T.Montgomery left tackle to SEA 46 for no gain (S.Richardson).	
	Timeout #1 by SEA at 03:15.	
2-5-SEA 46	(3:15) (Shotgun) T.Montgomery left guard to SEA 45 for 1 yard (B.Wagner, E.Thomas).	
	Timeout #2 by SEA at 03:09.	
3-4-SEA 45	(3:09) (Shotgun) A.Rodgers scrambles up the middle to SEA 39 for 6 yards (K.Wright).	R25
	PENALTY on GB-M.Bennett, Unnecessary Roughness, 15 yards, enforced between downs.	
<u>1-10-GB 46</u>	(2:59) A.Rodgers pass deep left intended for J.Nelson INTERCEPTED by E.Thomas at SEA 0. Touchback.	
	DENALTY of CEA M Downey Definition Official Strength of formula of CD 46. No Disc	

PENALTY on SEA-M.Bennett, Defensive Offside, 5 yards, enforced at GB 46 - No Play. Penalty on SEA-S.Griffin, Defensive Holding, declined. (2:51) T.Montgomery right guard to 50 for -1 yards (J.Reed).

1-5-SEA 49

Timeout #3 by SEA at 02:45.

2-6-50 (2:45) A.Rodgers pass short right to M.Bennett to SEA 24 for 26 yards (B.Wagner, E.Thomas).

Two-Minute Warning

 1-10-SEA 24
 (2:00) A.Rodgers kneels to SEA 25 for -1 yards.

 2-11-SEA 25
 (1:18) A.Rodgers kneels to SEA 26 for -1 yards.

 3-12-SEA 26
 (:39) A.Rodgers kneels to SEA 27 for -1 yards.

END OF QUARTER		Time	F	irst D	owns		Efficiencies		
	Score	Poss	R	Р	Х	Т	3 Down	4 Down	
Seattle Seahawks	9	3:06	0	3	0	3	0/2	0/0	
Green Bay Packers	17	11:54	3	5	0	8	2/4	0/0	

Miscellaneous Statistics Report

Seattle Seahawks vs Green Bay Packers

9/10/2017 at Lambeau Field

Ten Longest Plays for Seattle Seahawks

Yards	Qtr	Play Start	Play Description
34	2	1-10-SEA 22	(:29) (Shotgun) R.Wilson pass deep right to D.Baldwin ran ob at GB 44 for 34 yards (H.Clinton-Dix).
30	3	1-10-SEA 40	(8:28) C.Carson up the middle to GB 30 for 30 yards (Q.Rollins, K.Brice).
29	2	1-10-GB 44	(:20) (No Huddle, Shotgun) R.Wilson scrambles up the middle ran ob at GB 15 for 29 yards (D.Randall).
28	4	1-10-SEA 36	(7:33) (No Huddle, Shotgun) R.Wilson pass deep left to P.Richardson to GB 36 for 28 yards (D.Randall).
13	4	1-10-GB 36	(7:03) (No Huddle) R.Wilson pass short left to P.Richardson to GB 23 for 13 yards (D.Randall).
12	3	1-10-GB 30	(7:39) (Shotgun) R.Wilson pass short left to P.Richardson pushed ob at GB 18 for 12 yards (D.Randall).
11	3	2-12-SEA 24	(9:26) (Shotgun) R.Wilson scrambles up the middle to SEA 35 for 11 yards (K.Brice).
11	3	1-10-SEA 26	(:05) R.Wilson pass short middle to D.Baldwin to SEA 37 for 11 yards (H.Clinton-Dix).
11	4	1-10-SEA 25	(8:01) (Shotgun) R.Wilson pass short middle to D.Baldwin to SEA 36 for 11 yards (M.Burnett).
10	2	3-1-SEA 29	(10:06) R.Wilson pass short right to C.Carson pushed ob at SEA 39 for 10 yards (D.House). Penalty on GB-D.House, Defensive Holding, declined.

Ten Longest Plays for Green Bay Packers

Yards	Qtr	Play Start	Play Description
32	3	3-2-SEA 32	(:22) (No Huddle) A.Rodgers pass deep middle to J.Nelson for 32 yards, TOUCHDOWN.
29	1	3-2-GB 39	(10:26) (Shotgun) A.Rodgers pass short middle to R.Cobb to SEA 32 for 29 yards (E.Thomas).
26	4	2-6-50	(2:45) A.Rodgers pass short right to M.Bennett to SEA 24 for 26 yards (B.Wagner, E.Thomas).
21	2	3-17-GB 33	(2:37) (Shotgun) A.Rodgers pass deep right to D.Adams to SEA 46 for 21 yards (K.Chancellor).
20	4	1-10-GB 36	(12:10) (Shotgun) A.Rodgers pass short left to T.Montgomery to SEA 44 for 20 yards (S.Griffin).
14	1	2-10-GB 32	(12:00) A.Rodgers pass short right to R.Cobb pushed ob at GB 46 for 14 yards (J.Lane).
13	1	2-15-GB 26	(11:02) A.Rodgers pass short left to J.Nelson pushed ob at GB 39 for 13 yards (S.Griffin).
13	2	2-10-GB 12	(14:40) A.Rodgers pass short left to D.Adams ran ob at GB 25 for 13 yards (S.Griffin).
13	2	1-10-GB 25	(14:09) (No Huddle, Shotgun) A.Rodgers pass short left to D.Adams pushed ob at GB 38 for 13 yards (S.Griffin).
13	3	3-11-GB 24	(3:31) (Shotgun) A.Rodgers scrambles left end ran ob at GB 37 for 13 yards (K.Chancellor).

Touchdown S	Scoring Information				Offense	Defe	nse	Special	Teams			
VISITOR	Seattle Seahawks				0		0		0			
HOME	Green Bay Packers				2		0		0			
Player Scorir	ng Information											
Club Player		TD	Rush	Rec KO TD		t TD	Fum		FG	ХР	2Pt	
	F	0	TD	TD	TD	0	TD	TD	2	0	Rush	
SEA B.Walsl	11	0	0	0 0	0	0	0	0	3	0	0	

SEA	B.Walsh	0	0	0	0	0	0	0	0	3	0	0	0	0	9
GB	T.Montgomery	0	1	0	0	0	0	0	0	0	0	0	0	0	6
GB	J.Nelson	0	0	1	0	0	0	0	0	0	0	0	0	0	6
GB	M.Crosby	0	0	0	0	0	0	0	0	1	2	0	0	0	5

2Pt Sfty Points

Rec

Possession Detail	First H	alf	Second I	Half	Game		
	Visitor	Home	Visitor	Home	Visitor	Home	
Largest Lead	3	0	0	11	3	11	
Drives Leading	0	0	1	4	1	4	
Time of Possession Leading	0:00	0:00	1:25	16:03	1:25	16:03	
Largest Deficit	0	-3	-11	0	-11	-3	
Drives Trailing	0	0	3	1	3	1	
Time of Possession Trailing	0:00	0:00	9:36	2:56	9:36	2:56	
Times Score Tied Up		0		0		0	
Lead Changes		1		1		2	

Playtime Percentage

Percent of playtime per player on offense, defense and special teams

	Se	Perc attle Seahav		offense, defense and	fense, defense and special teams Green Bay Packers						
		Offense	Defense	e Special	l Teams			Offense	Defense	Special	Teams
M Glowinski	G	49 100%		8	32%	J Evans	G	82 100%		3	12%
J Britt	С	49 100%		3	12%	D Bakhtiari	т	82 100%		3	12%
R Odhiambo	G	49 100%		3	12%	L Taylor	G	82 100%		3	12%
G Ifedi	G	49 100%		3	12%	K Murphy	т	82 100%		3	12%
L Joeckel	т	49 100%		3		C Linsley	С	82 100%			
R Wilson	QB	49 100%				A Rodgers	QB	82 100%			
D Baldwin	WR	43 88%		4	16%	J Nelson	۰ WR	76 93%			
P Richardson	WR	41 84%		1		T Montgomery	WR	74 90%			
J Graham	TE	40 82%				D Adams	WR	67 82%			
T Lockett	WR	26 53%		10	40%		TE	67 82%			
C Carson	RB	26 53%				R Cobb	WR	63 77%			
L Willson	TE	17 35%		14	56%	A Ripkowski	FB	22 27%		13	52%
C Prosise	RB	16 33%		4	16%	•	TE	21 26%		3	12%
T McEvoy	WR	9 18%		12	48%	Encinariens	WR	6 7%		6	24%
N Vannett	TE	8 16%		14	56%	J Williams	RB	6 7%		0	2170
E Lacy	RB	7 14%				R Rodgers	TE	5 6%		3	12%
T Madden	RB	5 10%		12	48%	J Janis	WR	3 4%		19	76%
A Darboh	WR	5 10%		4	16%		CB	5 470	49 100%		16%
M Tobin	т	2 4%								4	
K Chancellor	SS		82 100	% 7	28%	M Burnett	SS		49 100%	3	12%
R Sherman	CB		82 100	% 4	16%	H Clinton-Dix	FS		49 100%	3	12%
B Wagner	LB		82 100	% 4	16%	K Brice	FS		47 96%	15	60%
K Wright	LB		82 100	% 2	8%	Q Rollins	CB		46 94%	7	28%
E Thomas	FS		82 100	%		C Matthews	LB		43 88%	2	8%
S Griffin	DB		77 94	% 3	12%	B Martinez	LB		42 86%	8	32%
M Bennett	DE		66 80	%		N Perry	LB		42 86%	3	12%
C Avril	DE		58 71	% 1	4%	D Randall	CB		40 82%	8	32%
S Richardson	DT		54 66	% 4	16%	M Daniels	DT		38 78%	3	12%
J Reed	DT		48 59	% 3	12%	K Clark	DT		37 76%	3	12%
F Clark	DE		46 56	% 3	12%	D Lowry	DE		15 31%	6	24%
J Coleman	CB		41 50	% 8	32%	K Fackrell	LB		12 24%	21	84%
T Garvin	LB		31 389	% 9	36%	K King	DB		6 12%	6	24%
N Jones	DT		24 29	% 3	12%	R Jean Francois	DT		6 12%	1	4%
D Bass	LB		17 219	% 13	52%	A Brooks	LB		6 12%	1	4%
M Smith	DE		15 18	% 1	4%	J Ryan	LB		5 10%	19	76%
J Lane	CB		8 10	%		J Thomas	LB		5 10%	19	76%
D McDonald	LB		3 4	% 21	84%	L Gunter	CB		2 4%	14	56%
N Thorpe	CB		2 2	% 20	80%	J Jones	DB			21	84%
B McDougald	FS		1 1	% 21	84%	M Evans	SS			19	76%
D Alexander	LB		1 1	% 20	80%	M Crosby	К			8	32%
J Ryan	Р			9	36%	B Goode	LS			8	32%
T Ott	LS			9	36%	J Vogel	Р			8	32%
E Pocic	Т			8	32%	J McCray	G			5	20%
B Walsh	К			6	24%	J Spriggs	Т			1	4%
						C Odom	DE			1	4%

D Mays
