



### **TABLE OF CONTENTS**

INTRUDUCTION / MEDIA INFO	
Table of Contents / Quick Facts	1
Schedule Information / Historical Facts	2
Communications/TCU IMG Sports Network	3
Amon G. Carter Stadium	4-5
Post-Spring Depth Chart / Pronunciation Guide _	6
Alphabetical / Numerical Rosters	7-8
COACHES / STAFF	
Gary Patterson	9-12
Assistant Coaches	13-21
Support Staff	22-23
All-Time Assistant Coaches	24
Chancellor Boschini / University Administration	25
Chancelor Doschill / Chiversity Auministration _	26

PLAYERS	
All Players	27-58
2016 SEASON IN REVIEW	
2016 Results / Team Stats	59
Individual Statistics	59-62
Game-By-Game Team Statistics	63
Game-By-Game Individual Statistics	64-65
Opponent Game-By-Game Team Statistics	66
Specialty Statistics	67
Season Superlatives	68
Game-By-Game Recaps	69-74
RECORDS	

Game-By-Game Recaps	69-74
RECORDS	
Amon G. Carter Stadium Records (All-Time)	75
Team Offensive Records (All-Time)	76-77
Individual Records (All-Time)	78-88
Opponent Records (All-Time)	89-91
Longest Plays in TCU History (All-Time)	92
Miscellaneous Records (All-Time)	93
Bowl Records (All-Time)	94-95
Team Records (Patterson Era)	96-100
Individual Records (Patterson Era)	101-114

HISTORY	
TCU Football Through the Ages	115-117
Coaching History	116-117
National Championships	118
Year-By-Year Records	
TCU in the National Rankings	120
TCU in the Associated Press Poll	
All-Time Series Records	124
All-Time Series Results	
The Iron Skillet	128
Year-By-Year Results	
Bowl History	
All-Time TCU Legends	
TCU and the Heisman Trophy	
All-Americans/Retired Numbers	
All-Conference Honors	
All-Star Game Selections	
Frogs in the NFL	158-159
Rogers Trophy Winners	160
All-Time Letterwinners	160-166

#### **CREDITS**

This publication is a production of the TCU Athletics Communications Office. Design by TCU assistant director of athletics communications Matt Mays. Photography by Michael Clements, Patrick Green, Keith Robinson and the late Linda Kaye. Frogs in the NFL photos were provided by respective NFL media relations departments. Printing by Cockrell Enovation of Fort Worth.

### INTRODUCTION

#### **UNIVERSITY QUICK FACTS**

School:	Texas Christian University (TCU)
Location:	Fort Worth, Texas
Founded:	1873
Enrollment:	10,323
Colors:	Purple and White
Nickname:	Horned Frogs
Conference:	Big 12
	Amon G. Carter (45,000)
Surface:	Natural Grass
Chancellor:	Dr. Victor J. Boschini Jr.
Director of Intercollegiate At	thletics: Chris Del Conte
Faculty Athletics Rep.:	Rhonda Hatcher
Athletics Department Phone	: (817) 257-5658
Ticket Office Phone:	(817) 257-FROG (3764)
Twitter:	@TCUFootball
Website:	www.GoFrogs.com

#### **FOOTBALL QUICK FACTS**

I OU I DALL GOIGK I AG I S	
Head Coach:	_ Gary Pattersor
Alma Mater:	_ Kansas State '83
Record at TCU (years):	149-54 (16
Overall Record (years):	149-54 (16
Football Office:	(817) 257-7970
Co-Offensive Coordinator/Quarterbacks:	Sonny Cumbie
Co-Offensive Coordinator/Running Backs: _	
Inside Wide Receivers:	_Jarrett Andersor
Outside Wide Receivers:	Rusty Burns
Offensive Line:	Chris Thomsen
Defensive Coordinator/Safeties:	Chad Glasgow
Defensive Line:	
Defensive Line:	
Cornerbacks:	Paul Gonzales
Director of Player Personnel/Special Teams	s: Eric Russel
Graduate Assistants-Offense: Nick	Kelly, RJ Fleming
Graduate Assistants-Defense: _Jason Philli	ps, Jonathon Darby
Director of Football Operations: Director of Recruiting Operations:	Matt Lewis
Director of Recruiting Operations:	Rachel Phillips
Director of High School Relations:	Brett Lemoine
Analyst Consultant:	
Offensive Analyst:	David Gru
Defensive Analyst:	Jeremy Modkins
Social Media Coordinator	
Assistant AD/Strength & Conditioning:	Don Sommer
Assistant AD/Equipment:	
Video Coordinator:	Mike Maples
Associate AD/Sports Medicine:	
Administrative Assistants: Gisele Kat	es/Donna Biasatt
All-Time Record:	633-538-57
2016 Overall Record:	6-7
Conference Record/Finish:	4-5 (5th in Big 12)
Final Ranking (AP/Amway USA Today):	NR/NF
Basic Offense:	Spread
Basic Defense:	
	<u> </u>

#### STARTERS RETURNING/LOST

Total Starters Returning/Lost:	20/6
Offensive Starters Returning/Lost:	10/1
Defensive Starters Returning/Lost:	7/4
Specialist Starters Returning/Lost:	3/1

Offensive Starters Returning (10): WR Jaelan Austin, WR John Diarse, RB Kyle Hicks, QB Kenny Hill, TE Cole Hunt, OT Joseph Noteboom, OG Patrick Morris, OG Matt Pryor, C Austin Schlottmann, WR Taj Williams.

Offensive Starters Lost (1): OT Aviante Collins.

**Defensive Starters Returning (7):** DT Chris Bradley, CB Jeff Gladney, LB Travin Howard, S Nick Orr, S Niko Small, LB Ty Summers, CB Ranthony Texada.

**Defensive Starters Lost (4)**: DE Josh Carraway, DT Aaron Curry, S Denzel Johnson, DE James McFarland.

Specialist Starters Returning (3): KO Cole Bunce, PK Brandon Hatfield, P Adam Nunez.

Specialist Starters Lost (1): SN Matt Boggs.

#### LETTERMEN RETURNING/LOST

Total Lettermen Returning/Lost:	55/20
Offensive Lettermen Returning/Lost:	31/8
Defensive Lettermen Returning/Lost:	20/11
Specialist Lettermen Returning/Lost:	4/1

Offensive Lettermen Returning (31): OG Garrett Altman, RB Darius Anderson, WR Jaelan Austin, OT David Bolisomi, WR John Diarse, OG Trey Elliott, OG Chris Gaynor, WR Isaiah Graham, RB Kyle Hicks, WR TreVontae Hights, QB Kenny Hill, TE Cole Hunt, OG Cordel Iwuagwu, OG Casey McDermott Vai, C Jozie Milton, OG Patrick Morris, OT Lucas Niang, OT Joseph Noteboom, TE Cole Novak, RB Sewo Olonilua, WR Emanuel Porter, OG Matt Pryor, TE Charlie Reid, C Austin Schlottmann, WR Ty Slanina, WR Jarrison Stewart, WR Dylan Thomas, WR KaVontae Turpin, WR Daniel Walsh, WR Desmon White, WR Taj Williams.

Offensive Lettermen Lost: (8): OT Aviante Collins, WR Deanté Gray, RB Derrick Green, WR Travis Hanes, RB Trevorris Johnson, WR Preston Miller, WR Connor Osborne, QB Foster Sawyer.

Defensive Lettermen Returning (20): DE Mat Boesen, DT Chris Bradley, DT Joseph Broadnax Jr., DT L.J. Collier, LB Sammy Douglas, S Michael Downing, LB Alec Dunham, LB Arico Evans, S Innis Gaines, CB Jeff Gladney, LB Travin Howard, S Ridwan Issahaku, CB Tony James, CB Julius Lewis, S Nick Orr, S Vernon Scott, S Markell Simmons, S Niko Small, LB Ty Summers, CB Ranthony Texada.

Defensive Lettermen Lost (11): CB Cyd Calvin, DE Josh Carraway, LB George Cullen, DT Aaron Curry, DE Tipa Galeai, S Kenny Iloka, S Denzel Johnson, DE James McFarland, S Caylin Moore, CB Steve Wesley, LB Paul Whitmill.

Specialist Lettermen Returning (4): KO Cole Bunce, PK Ryan Graf, PK Brandon Hatfield, P Adam Nunez.

Specialist Lettermen Lost (1): SN Matt Boggs.



### **2017 TCU FOOTBALL SCHEDULE**

<u>Date</u>	Opponent	Location	Time (TV)
Sept. 2	Jackson State	Fort Worth, Texas	7 p.m. (FSN)
Sept. 9	at Arkansas	Fayetteville, Ark	2:30 p.m. (CBS)
Sept. 16 _	SMU	Fort Worth, Texas	2:30 p.m. (ESPNU)
Sept. 23 _	at Oklahoma State*	Stillwater, Okla	TBA
Oct. 7	West Virginia*	Fort Worth, Texas	TBA
Oct. 14	at Kansas State*	Manhattan, Kan	TBA
Oct. 21	Kansas*	Fort Worth, Texas	TBA
Oct. 28	at Iowa State*	Ames, Iowa	TBA
Nov. 4	Texas*	Fort Worth, Texas	TBA
Nov. 11	at Oklahoma*	Norman, Okla	TBA
Nov. 18	at Texas Tech*	Lubbock, Texas	TBA
Nov. 24	Baylor*	Fort Worth, Texas	11 a.m. (FS1)
Dec. 2	Big 12 Championship Game	Arlington, Texas	TBA

Home games in **bold** 

### **2016 SEASON RESULTS**

Date	Opponent	Result	Score	TV	Attendance
Sept. 3	South Dakota State	w	59-41	FSN	43,450
Sept. 10 _	Arkansas	L (2 OT)	38-41	ESPN	48,091
Sept. 17	lowa State*	W	41-20	FS1	45,119
Sept. 23	at SMU	W	33-3	ESPN	30,987
Oct. 1	Oklahoma*	L	46-52	FOX	47,851
Oct. 8	at Kansas*	W	24-23	ESPNU	23,946
Oct. 22	at No. 12 West Virginia*	L	10-34	_ ABC/ESPN2	61,780
Oct. 29	Texas Tech*	L (2 OT)	24-27	ESPN2	45,619
Nov. 5	at No. 13 Baylor*	W	62-22	FOX	48,129
Nov. 19	No. 13 Oklahoma State*	L	6-31	F\$1	43,303
Nov. 25	at Texas*	W	31-9	FS1	99,065
Dec. 3	Kansas State*	L	6-30	FS1	42,746
Dec. 30	vs. Georgia%	L	23-31	ESPN	51,087

Home games in **bold** 

### **TCU FOOTBALL: A HISTORY OF SUCCESS**

First Year of Football1896 (2017 is 121st season)	
All-Time Record633-538-57 (.539)	
Record since WWII (Since 1946) 386-387-22 (.499)	
All-Time Conference  Record 327-329-24 (.499)	
All-Time in Big 12 Conference 25-20 (.556)	
All-Time Bowl Record 15-16-1 (.484)	
Record at Amon G. Carter Stadium 255-174-16 (.591)	
Largest Crowd50,307 (Nov. 14, 2009 vs. Utah)	
Largest Post-Rebuild 48,694 (Oct. 3, 2015 vs. Texas)	
Stadium's First Game Oct. 11, 1930 vs. Arkansas	
First Post-RebuildSept. 8, 2012 vs. Grambling State	
Most Consecutive Home Wins 22 (2007-12)	
National Championships 2 (1935, 1938)	
Conference Titles	
2014, 2011, 2010, 2009, 2005, 2002, 2000,	
1999, 1994, 1959, 1958, 1955, 1951, 1944,	
1938, 1932, 1929, 1920	
Bowl Championships15	
2015, 2014, 2011, 2010, 2008, 2007, 2006, 2005,	
2002, 1999, 1998, 1956, 1938, 1936, 1935	
Bowl Appearances32	
2016, 2015, 2014, 2012, 2011, 2010, 2009, 2008,	
2007, 2006, 2005, 2003, 2002, 2001, 2000, 1999,	
1998, 1994, 1984, 1965, 1959, 1958, 1956, 1955,	
1951, 1947, 1944, 1941, 1938, 1936, 1935, 1921	
Undefeated Seasons 4	
2010, 1938, 1932, 1929	

Weeks in Top 5 AP Poll _	44
Weeks in Top 10 AP Poll	86
10+ Win Seasons	15
2015, 20	014, 2011, 2010, 2009, 2008, 2006, 2005
2	003, 2002, 2000, 1938, 1935, 1933, 1932
Longest Winning Streak	16 (2014-15)
TCU Football by Decade	
2010s	64-27-0 (.703)
2000s	95-28-0 (.772)
1990s	51-61-1 (.456
1980s	34-73-4 (.324
1970s	26-81-3 (.250)
1960s	40-56-5 (.421)
1950s	60-41-4 (.590
1940s	47-47-7 (.500)
1930s	85-23-8 (.767)
1920s	59-26-10 (.674
1910s	44-36-6 (.547)
1900s	23-34-6 (.413
1890s	5-5-3 (.500)
Heisman Trophy Winner	s 1 (Davey O'Brien, 1938)
First-Team All-American	s 50 (17 consensus)
	ns451

Years with TCU Player in Heisman Top	10 8
National Award Winners	7
National Awards Named After TCU Players	1 (Davey O'Brien)
Academic All-Americans	12
Former TCU Players on 2016 NFL Rosters (as of July 1)	22
NFL Draft Picks under Head Coach Gary Patterson	42
Former TCU Players in NFL Camps under Patterson	100
Former TCU Players on NFL Championship Teams	26
TCU on Television	233 Games (141-92-0)
First TV Game on WBAP-TV vs. Arkansas	_ Oct. 2, 1948 (L, 14-27)



<sup>\* -</sup> Big 12 Conference game

<sup>\* -</sup> Big 12 Conference game

<sup>% -</sup> AutoZone Liberty Bowl (Memphis, Tenn.)

### TCU ATHLETICS COMMUNICATIONS STAFF



Associate AD Communications Football Women's Golf



STEVEN SCHOON Associate Director Men's Basketball Men's Golf



**MATT MAYS Assistant Director** Women's Basketball Secondary Football Equestrian Website



BRANDIE DAVIDSON **Assistant Director** Soccer Baseball Rifle



**ABBY NORMAN Assistant Director** Volleyball Tennis



TANNER MORRIS Graduate Assistant Track & Field/XC Swimming & Diving



JAY HINTON Assistant Beach Volleyball



DEANNA DAMON Coordinator of Licensina & nmunications

#### **CONTACT INFO**

**Mailing Address:** TCU Box 297600 Fort Worth TX 76129 **Physical Address** 2900 Stadium Drive Ed & Rae Schollmaier Arena Fort Worth, TX 76109

Main Phone: (817) 257-7969

Press Box: (817) 257-7981, 7982 Athletics Dept.: (817) 257-5658

**Mark Cohen - Football Contact** Office: (817) 257-5394

Cell: (817) 343-2017 Email: m.cohen@tcu.edu Twitter: @TCUCohen

**Matt Mays - Secondary Contact** Office: (817) 257-5367 Cell: (817) 757-2411

Email: matt.mavs@tcu.edu

#### **TCU SPORTS NETWORK FROM IMG**

Selected as the best play-by-play broadcast in the state of Texas six of the last eight years, the TCU Sports Network from IMG will continue handling radio duties for TCU football in 2017.

On Nov. 12, 2012, TCU reached a 12-year agreement with IMG College, the national leader in collegiate sports marketing, that provides the company with primary multimedia rights to TCU Athletics. The agreement was an extension of the original partnership that began in 2006.

The agreement, effective through the 2023-24 academic year, includes IMG College's representation and management of game broadcasts and coaches' shows for radio and television, publications, internet sales, corporate partnerships, stadium and venue signage, game promotions and hospitality.

Each year on the TCU Sports Network, more than 200 hours of Horned Frogs sports programming is produced and distributed, including play-byplay and pregame and postgame shows for TCU football and basketball games.

TCU recently announced a new five-year radio partnership with WBAP 820-AM and 99.5HD2-FM that runs through the 2020-21 season. TCU receives an enhanced national presence through WBAP, which operates one of the most powerful stations in the country. The nighttime signal reaches 38 states in addition to parts of Canada and Mexico. WBAP consistently ranks as one of the top-rated radio stations in the Metroplex.

The TCU Sports Network broadcasts can also be heard in the Metroplex on KTCU 88.7-FM, as well as via stream on the TuneIn app and around the world via the internet on GoFrogs.com. Additionally, TCU features a Spanish language broadcast on Univision Radio KFLC 1270-AM.

#### **GARY PATTERSON RADIO SHOW**

The Gary Patterson Call-In Radio Show airs each Thursday throughout the season from 6-7 p.m. on 92.1 Hank FM. The show, hosted by Brian Estridge, features TCU players, coaches and fans and broadcasts live from Railhead Smokehouse in Fort Worth.



#### TCU SPORTS NETWORK FROM IMG CREW

#### **BRIAN ESTRIDGE**

Brian Estridge is in his 20th season at TCU providing insightful and entertaining play-by-play as the "Voice of the Horned Frogs" and serving as Director of Broadcasting. In addition to his TCU radio responsibilities, Estridge is the co-host of the WBAP Morning News and has also provided play-by-play for numerous ESPN, CBS/Westwood One and FOX Sports productions. His company, RedVoice Productions, produces numerous college football bowl game and college basketball tournament national radio broadcasts in conjunction with ESPN Events.



John Denton, a former Horned Frogs kicker, celebrates his 29th year as color analyst on the TCU Sports Network this season. Denton has drawn several producer assignments with Westwood One and CBS Radio Sports as well as working with ESPN and FOX Sports Southwest. Denton serves as analyst for Horned Frog men's basketball broadcasts and is TCU Athletics' Director of Major Gifts.

Landry Burdine enters his fifth season with TCU Sports Network as the crew's sideline reporter. A former Horned Frogs safety, Burdine concluded his career as a team captain for the 1998 squad that won the Sun Bowl, TCU's first bowl victory in four decades. Today, he is an active member of the TCU Lettermen's Association and served a prior stint as the organization's president.

#### **COREY GLOOR**

Corey Gloor enters for his fourth season as studio host on the TCU Sports Network from IMG. In addition to his hosting role, Gloor acts as a coordinating producer for IMG College, and has served as play-by-play broadcaster for East Carolina University baseball since 2016. The Rockford, Illinois native graduated from Northern Illinois University in 2010.

#### PRODUCTION STAFF

Josiah Miller — Producer/Engineer (12th year) Kyle Crews — Production Assistant (8th year) Wayne Gossard — Spotter (26th year) Bryan Lucas — Network Engineer (6th year) Brian Sperry — Statistician (20th year) Blake Jones — Assistant Engineer (2nd year) David Green — Consulting Engineer (18th year)

#### SPANISH BROADCAST CREW

#### MIGHEL CRUZ

Miguel Cruz, a veteran broadcaster in the Metroplex area, became the first-ever play-by-play announcer for TCU's Spanish language broadcast when it debuted on Univision Radio 1270-AM in 2010. Cruz has spent the last 10 years covering sports in Dallas-Fort Worth for Univision. In addition to hosting the daily radio show Ultima Jugada 1270 AM and the weekly television show Accion Deportiva Extra on Univision 23, Cruz also has been sideline reporter for Dallas Cowboys broadcasts and provided Spanish color analysis for the Dallas Mavericks' Univision radio broadcast.

#### **ELVIS GALLEGOS**

Elvis Gallegos, a four-year letterman as a Horned Frogs safety (2003-06), is in his eighth season as analyst for TCU's Spanish language broadcast. Gallegos played in 45 games as a Frog while helping the team post three 11-win seasons and a pair of bowl victories. He finished second on the team in tackles in 2004 with 56 stops while making a career-high seven starts at free safety in Gary Patterson's defensive



**BRIAN ESTRIDGE** 



JOHN DENTON



**LANDRY BURDINE** 



**COREY GLOOR** 



MIGUEL CRUZ



**ELVIS GALLEGOS** 

### AMON G. CARTER STADIUM

The 2012 season opener against Grambling State marked the opening of TCU's Amon G. Carter Stadium after a \$164 million rebuild to the site completely funded through donor support.

On Aug. 16, 2010, TCU announced an initial \$105 million renovation of the west side and north end zone of Amon G. Carter Stadium to better enhance the football fan experience, upgrade amenities and transform the historic Fort Worth icon into the "Camden Yards" of collegiate football stadiums. With the addition of the east side renovation one year later, the total cost of the project rose to \$164 million.

TCU has set a school record for season-ticket sales in five of the last seven years. Nine of the top-10 home crowds in TCU history are in the last four seasons. TCU has sold out football season tickets four times in the last five seasons.

"We must continually provide students the best possible university

experience," TCU Chancellor Victor J. Boschini Jr. said. "This includes building facilities to support a vibrant living experience and an outstanding learning environment. I am pleased that over the past five years we have successfully raised funds to improve academics, athletics and student living.

"This stadium renovation, which would not have been possible without the generous support of our donors, for which we are very grateful, will propel us to yet another level of excellence that will positively impact our university as well as the city of Fort Worth. We also are extremely grateful to the Amon G. Carter Foundation for their initial gift of \$15 million that made this entire project possible, one that will result in a significantly improved game day experience for all fans."

Construction began immediately following TCU's final 2010 home game versus San Diego State on Nov. 13, 2010. The historic south tower structure was first removed prior to the implosion of the iconic west side upper deck of the stadium during the morning of Dec. 5, 2010. Following construction, Amon G. Carter Stadium's seating capacity stood at 45,000.

"We are very grateful to our donors for making this possible," TCU director of intercollegiate athletics Chris Del Conte said. "Having a first-class stadium with all the modern amenities is key in enhancing the student-athlete experience and providing our community with a fabulous venue to enjoy football games.

TCU began examining the possibility of renovating its football stadium in 2006 when Luther King, chairman of TCU's Board of Trustees, appointed Clarence Scharbauer, vice chair of the board, to lead a stadium renovation committee. The committee's invaluable work, along with that of TCU administrators, led to a stadium renovation that lifted the historical icon to a level of national visibility on par with the University's championship-winning


football team.

"Having a new stadium will have a great impact on our recruiting," TCU football coach Gary Patterson said. "It helps us take the next step in what we're trying to accomplish as a program, and that's winning a national championship. We want to thank all of our friends for making this stadium possible."

This is the first major renovation to Amon G. Carter Stadium, built in 1930, since the upper deck was added in 1956.

Designed by HKS Sports & Entertainment Group, who most recently completed work on AT&T Stadium in Arlington, the renovation greatly enhances the fan experience by improving stadium accessibility, seating and views of the playing field.





#### **TOP-10 ALL-TIME STADIUM CROWDS**

- 1. TCU vs. Utah (Nov. 14, 2009) 50,307
- 2. TCU vs. Texas (Oct. 3, 2015) 48,694
- 3. TCU vs. Texas (Oct. 26, 2013) 48.212
- 4. TCU vs. SMU (Sept. 19, 2015) 48.127
- 5. TCU vs. Arkansas (Sept. 10, 2016) 48.091
- 6. TCU vs. Kansas State (Nov. 8, 2014)
- TCU vs. Texas Tech (Oct. 20, 2012) 47 894
- 8. TCU vs. Oklahoma (Oct. 1, 2016) 47.851
- 9. TCU vs. Baylor (Nov. 26, 2015) 47.675
- 10. TCU vs. Oklahoma (Dec. 3, 2012) 47.501







### **DAN JENKINS PRESS BOX**

The Dan Jenkins Press Box in Amon G. Carter Stadium was dedicated on May 30, 2017.

A 1953 graduate of TCU, Jenkins has brought fame to his alma mater and Fort Worth through his writings and love for the University.

"Dan Jenkins is a TCU treasure," TCU director of intercollegiate athletics Chris Del Conte said. "With press boxes being a second home to Dan throughout his incredible career, we're proud to pay tribute to him in this manner.

"Dan is revered in the media world and especially by his fellow sportswriters. When the media are covering a TCU home football game, we know they will be excited to be working in the Dan Jenkins Press Box."

Jenkins is a member of five Halls of Fame: World Golf Hall of Fame, Texas Sports Hall of Fame, National Sportscasters and Sportswriters Hall of Fame, the Texas Golf Hall of Fame and the TCU Lettermen's Association Hall of Fame.

Jenkins' highest honors in his profession include the Red Smith Award, the Ring Lardner Award, the PEN/ESPN Award, the lifetime achievement award in journalism from the PGA of America, and he is the first writer to receive the Old Tom Morris Award from the Golf Course Superintendents Association of America.

At his alma mater, Jenkins received the Distinguished Alumni Award in 1996 and the Frog O'Fame Award in 1971. In 1985, his family established the Dan Jenkins Sportswriting Scholarship. He also supported the John Justin Athletics Center, among other projects.

Jenkins covered many of the greatest games and personalities in college football history and served as the official historian for the National Football Foundation and College Football Hall of Fame and received their Amateur Football Award.

His sportswriting career spans 70 years during which he wrote for the Fort Worth Press, Dallas Times Herald, Sports Illustrated and Golf Digest. He has also written 23 books. Three of his best-selling novels -- "Semi-Tough", "Dead Solid Perfect" and "Baja Oklahoma" -- were made into movies.

Jenkins was a three-year TCU golf letterman and captain (1950-52). Throughout his writing career, Jenkins has covered a record 230 major championships including 67 Masters in a row, his first in 1951 for the Fort Worth Press when Ben Hogan won his first green jacket. Jenkins remains active as a senior writer for Golf Digest.





### **POST-SPRING DEPTH CHART**

### **OFFENSE**

		O: : E:1	O L		
Pos.	No.	Player	Ht.	Wt.	CI.
LT	68	Joseph Noteboom	6-5	322	Sr.
	56	Austin Myers	6-5	309	RFr.
LG	52	Trey Elliott	6-4	294	Jr.
	63	Garrett Altman	6-4	295	Sr.
С	58	Patrick Morris	6-3	300	Sr.
	51	Austin Schlottmann	6-6	300	Sr.
RG	64	Matt Pryor	6-7	358	Sr.
	57	Casey McDermott Vai	6-4	282	Jr.
RT	77	Lucas Niang	6-6	340	So.
	76	Sam Avvolope	6-6	292	So.
TE	81	Cole Hunt	6-7	250	Sr.
	82	Charlie Reid	6-4	235	Sr.
	88	Artayvious Lynn	6-6	248	RFr.
RB	21	Kyle Hicks	5-10	210	Sr.
	6	Darius Anderson OR	5-11	205	So.
	33	Sewo Olonilua	6-3	225	So.
QB	7	Kenny Hill	6-1	212	Sr.
	12	Shawn Robinson	6-2	225	Fr.
	17	Grayson Muehlstein	6-4	210	Jr.
WR (X)	2	Taj Williams	6-4	193	Sr.
	4	Isaiah Graham	6-1	185	So.
	83	Daniel Walsh	6-2	190	Sr.
WR (H)	10	Desmon White	5-7	160	Sr.
	25	Ka Vontae Turpin	5-9	153	Jr.
	14	Jarrison Stewart	6-0	197	Jr.
WR (Y)	3	Shaun Nixon	5-10	203	Jr.
	15	Jaelan Austin OR	6-2	202	Jr.
	13	Ty Slanina	6-0	207	Sr.
WR (Z)	9	John Diarse	6-1	214	Sr.
	1	Emanuel Porter	6-4	210	Sr.
	87	TreVontae Hights	6-3	192	So.
		SPECIAL	ISTS		
PK	27	Brandon Hatfield OR	6-3	230	Sr.
	36	Ryan Graf OR	6-0	180	So.
	46	Jonathan Song OR	5-10	170	So.
	22	Andrew David	5-9	179	So.
Н	29	Adam Nunez	6-0	184	So.
LSN	50	Donovan Cahill	6-1	200	RFr.
SSN	50	Donovan Cahill	6-1	200	RFr.
K0	37	Cole Bunce	5-10	165	So.
P	29	Adam Nunez	6-0	184	So.
KR	25	Ka Vontae Turpin	5-9	153	Jr.
	4	Isaiah Graham	6-1	185	So.
PR	25	KaVontae Turpin	5-9	153	Jr.
	10	Desmon White	5-7	160	Sr.

### **DEFENSE**

			_		
Pos.	No.	Player	Ht.	Wt.	CI.
LE	15	Ben Banogu	6-4	240	Jr.
	99	Isaiah Chambers	6-4	261	RFr.
DT	90	Ross Blacklock	6-4	326	RFr.
	54	Joseph Broadnax Jr.	6-0	308	Jr.
DT	91	L.J. Collier	6-4	279	Jr.
	56	Chris Bradley	6-2	275	Sr.
RE	9	Mat Boesen	6-4	235	Sr.
	41	Brandon Bowen	6-4	235	So.
	86	Gary Overshown	6-5	225	RFr.
MLB	42	Ty Summers	6-2	235	Jr.
	19	Montrel Wilson	6-3	225	Jr.
	7	Arico Evans	6-2	204	Jr.
SLB	32	Travin Howard	6-1	213	Sr.
	35	Sammy Douglas	6-3	215	Sr.
	23	Alec Dunham	6-1	227	Jr.
SS	31	Ridwan Issahaku	6-1	196	Jr.
	6	Innis Gaines	6-2	201	So.
FS	2	Niko Small	5-10	194	Jr.
	26	Vernon Scott	6-2	206	So.
WS	18	Nick Orr	5-10	187	Sr.
	3	Markell Simmons	6-1	200	Jr.
СВ	11	Ranthony Texada	5-10	170	Sr.
	28	Tony James	5-10	162	Jr.
СВ	12	Jeff Gladney	6-0	187	So.
	24	Julius Lewis	5-10	176	Jr.

No.	Player	Starts	No.	Player	Starts
1.	Ranthony Texada, CB	28	17.	Jaelan Austin, WR	{
2.	Joseph Noteboom, OT	26		John Diarse, WR	
3.	Nick Orr, S	25		Jeff Gladney, CB	
4.	Travin Howard, LB	24		Cole Hunt, TE	
5.	Ty Slanina, WR	21		Julius Lewis, CB	
6.	Chris Bradley, DT	18	22.	Ridwan Issahaku, S	
	Matt Pryor, OG	18		Shaun Nixon, WR	
8.	Ty Summers, LB	16		KaVontae Turpin, WR	
9.	Austin Schlottmann, C	15	25.	Desmon White, WR	1
10.	Kyle Hicks, RB	14	26.	Sammy Douglas, LB	!
11.	Kenny Hill, QB	12	27.	Jarrison Stewart, WR	
	Patrick Morris, OG/C	12	28.	Joseph Broadnax Jr., DT	;
	Niko Small, S	12	29.	Trey Elliott, OG	:
14.	Taj Williams, WR	10		Cordel Iwuagwu, OG	
15.	Emanuel Porter, WR	9	31.	Michael Downing, S	
	Montrel Wilson, LB	9		Tony James, CB	
				Sewo Olonilua, RB	
				Daniel Walsh, WR	

### **PRONUNCIATION GUIDE**

Sam Awolope, OT	AH-wah-low-pay
Ben Banogu, DE	BAN-uh-goo
Matt Boesen, DE	B0W-sin
David Bolisomi, OT	
John Diarse, WR	DEE-arse
Arico Evans, LB	uh-REE-ko
Lucas Gravelle, LS	GRUH-vell
Ridwan Issahaku, S	is-UH-ha-koo
Cordell Iwuagwu, OG	ih-W0G-woo
Ni'Jeel Meeking, LB/DE	Nigel
Sewo Olonilua, TB	SHAY-woh Oh-lon-IH-loo-uh
Michael Onyemaobi, DB	on-yay-MAY-oh-bee
Jalen Reagor, WR	RAY-ger
Austin Schlottmann, C	sch-LOTE-man
Ranthony Texada, CB	RAN-thuh-knee TUH-ha-duh
Ezra Tu'ua, DL	T00-uh
KaVontae Turpin, WR	kuh-VON-tay

### **NUMERICAL ROSTER**

Emanuel Potror	No	_ Name	Pos	Ht	Wt	ClExp	Hometown (High School)/Last
Tall Williams	1_	Emanuel Porter	WR	6-4	210	SR-3L	Dallas, Texas (Lincoln)
3.   Share Nixon   WR   5-10   230   J.B-I							
3. Markel Simmons   S   6-1   200   J.B-I.L   Phoneix, Ariz, Tlucson Magnet Plima C   4. Issain Grains   WR   6-1   18   S.D-I.L   Bichmond, Texas (George Ranch)   5. Datris Anderson   RB   5-11   205   S.D-I.L   Bichmond, Texas (George Ranch)   6. Innis Gaines   S   6-2   201   S.D-I.L   Beamment, Texas (West Brox)   7. Kenny Hill   OB   6-1   212   S.B-I.L   Southlak, Texas (Carroll)   7. Kenny Hill   OB   6-1   212   S.B-I.L   Southlak, Texas (Carroll)   8. Mat Deseen   DE   6-4   273   S.B-I.L   Torrance, Calif. (West)   9. John Diarse   WW   6-1   214   S.B-I.L   Morrore, La, (West)   9. Desmon White   WW   6-7   216   S.B-I.L   Morrore, La, (West)   9. Desmon White   WW   5-7   305   S.B-I.L   Morrore, La, (West)   9. Desmon White   WW   6-1   200   S.D-I.L   First, C., Texas (Destronnial)   1. Defan Thomas   WW   6-1   200   S.D-I.L   First, C., Texas (Destronnial)   1. Asaph Zamora   OB   6-0   190   FFR S   Morrova, Calif. (Monrova)   12. Jeff Diadrey   C.B   6-0   137   S.D-I.L   New Boston, Texas (Destronnial)   12. Jeff Diadrey   C.B   6-0   207   S.B-I.L   New Boston, Texas (Destronnial)   13. Ty Slanine   WW   6-1   207   S.B-I.L   New Boston, Texas (Destronnial)   14. Jack Adams   OB   6-3   220   FR-HS   DeSoto, Texas (DeSoto)   15. Ty Slanine   WW   6-1   207   S.B-I.L   New Boston, Texas (Best Bernard)   16. Jack Adams   OB   6-3   220   FR-HS   S. Petersburgh, El. (Providence)   17. Yalanine   WW   6-1   197   J.B-I.Z   Mesquite, Toxas (Fors)   18. Jack Adams   OB   6-3   220   J.B-I.Z   Grand Pratire, Texas (Subt Bernard)   19. Jack Adams   OB   6-3   220   J.B-I.Z   Grand Pratire, Texas (Subt Bernard)   19. Jack Adams   OB   6-3   220   J.B-I.Z   Grand Pratire, Texas (Subt Bernard)   19. Jack Adams   OB   6-3   220   J.B-I.Z   Grand Pratire, Texas (Subt Bernard)   19. Jack Adams   OB   6-3   220   J.B-I.Z   Grand Pratire, Texas (Subt Bernard)   19. Jack Adams   OB   6-3   220   J.B-I.Z   Grand Pratire, Texas (Subt Bernard)   19. Jack Adams   OB   6-3   220   J.B-I.Z   Grand Pratire, Texas	2 _	Taj Williams	WR	6-4	193	SR-1L	Tallahassee, Fla. (Lincoln)/Iowa Western CC
L Issain Graham	3 _	Shaun Nixon	WR	5-10	203	JR-1L	Austin, Texas (Lake Travis)
6. — Darvis Anderson         RB         5-11         255         SD-1L         Beaumont Traces (Wost Proce)           7. — Arico Evens         LB         6-2         204         JB-2L         Dallas, Texas (Hillerest)           7. — Kenny Hill         DB         6-1         212         SR-1L         Southlake, Texas (Carroll/Traces ABM           9. John Diarse         DE         6-4         225         SR-1L         Torrance, Leif. (Westlet) and Bear (Montroe, La, (Westlet) (Montroe, La, (Westlet)) (Westlet)           9. John Diarse         WW         6-1         214         SR-1L         Montroe, La, (Westlet) (Montroe, La, (Westlet)) (Westlet)           10. Desmon White         WR         6-7         219         SR-1L         Dastot, Foras (Deston)           11. Desmon White         WR         6-7         219         SR-1L         Foras (Deston)           11. Desmon White         WR         6-9         190         SR-2L         Friston, Texas (Friston)           11. Asaph Zamora         DB         6-9         187         SD-1L         New Boston, Texas (New Boston)           12. Jeff Glisdney         CB         6-9         187         SD-1L         New Boston, Texas (New Boston)           13. Ty Slininia         CW         6-9         187         SD-1L </td <td></td> <td></td> <td></td> <td></td> <td></td> <td></td> <td></td>							
6 _ Innis Galmes S						S0-1L	Bastrop, La. (Bastrop)
7.   Arion Evans   1.8   6-2   2.94    #3-2.    Dallas, Texas Hillicrest   7.   Kanny Hill    DB   6-1    212    SR-1.    Southake, Texas (Carolliff Saxa Abd.)    SR-1.    Southake, Texas (Carolliff Saxa Abd.)    SR-1.    Southake, Texas (Carolliff Saxa Abd.)    SR-1.    SR-1.    Monroe, La, (Neville)    SR-1.    DaSoto, Texas (DeSoto)    DaSoto, Texas (DeSoto)    SR-1.    DaSoto, Texas (DeSoto)    SR-1.    DaSoto, Texas (DeSoto)    SR-1.    First Work, Texas (Desoton)    SR-1.    First Work, Texas (Desoton)    SR-1.	6 _	Darius Anderson	RB	5-11	205	S0-1L	Richmond, Texas (George Ranch)
Mat Bossen							
9 _ Juhn Diarse         DE         6 - 4         255         SR-1L         Torrance, Dail (Mest)Long Beach CC           9 _ Juhn Diarse         WR         6 - 1         214         SR-1L         Monroe, La. (Newille)LSU           10 _ Desmon White         WR         5 - 7         180         SR-3L         DeStor, Fexas (DeStor)           11 _ Asaph Zamora         CB         5 - 10         170         SR-2L         Frisco, Texas (DeStor)           11 _ Asaph Zamora         CB         6 - 9         190         FR-RS         Monorovia, Calif, (Monrovia)           12 _ Jeff Gindery         CB         6 - 9         190         FR-RS         Monorovia, Calif, (Monrovia)           12 _ Jeff Gindery         CB         6 - 9         197         SN-1L         New Boston, Texas (DeSoto)           12 _ Jeff Gindery         CB         6 - 9         207         FR-RS         DeSoto, Texas (DeSoto)           13 _ Ty Stanina         WR         6 - 9         207         FR-RS         SS-15         DeSoto, Texas (DeSoto)           13 _ Ty Stanina         WR         6 - 9         207         FR-RS         SS-14         Mosquite, Texas (Perandre)           14 _ Jarrison Stewart         WR         6 - 9         207         JR-TR         Mosquite, Tex							
9_John Diarse	7 _	_ Kenny Hill	QB	6-1	212	SR-1L	Southlake, Texas (Carroll)/Texas A&M
Descriptor   Des	9 _	Mat Boesen	DE	6-4	235	SR-1L	Torrance, Calif. (West)/Long Beach CC
11	9 _	John Diarse	WR	6-1	214	SR-1L	Monroe, La. (Neville)/LSU
11	10 _	Desmon White	WR	5-7	160	SR-3L	DeSoto, Texas (DeSoto)
11	11 _	Ranthony Texada	CB	5-10	170	SR-2L	Frisco, Texas (Centennial)
11	11 _	Dylan Thomas	WR	6-1	200		
12							
12   Shawn Robinson							
13   Yolanina							
	13 _	Ty Slanina	WR	6-0	207	SR-3L	East Bernard, Texas (East Bernard)
14							
15							
15							
15							
16							
17   Grayson Muehlstein   QB		_					•
18		-					
18							
19							
21							
22         Andrew David         PK         5-9         179         SO-TR         Massillon, Ohio (Washington)/Michigan           23         Alec Dunham         LB         6-1         227         JR-2L         Coldspring, Texas (Coldspring, Deakburst)           24         Julius Lewis         CB         5-10         176         JR-2L         Mansfield, Texas (Mansfield)           25         Isaiah Alexander         CB         5-7         177         SR-SQ         Aurora, Colo. (Smoky Hill)           26         Verron Scott         S         6-2         206         SS-1L         Monroe, La, (Neville)           26         Verron Scott         S         6-2         206         SS-1L         Mansfield, Texas (Summit)           27         Brandon Hatfield         PK         6-3         230         SR-1L         Chino Hills, Calif, (Ontario Christian)           28         Tony James         CB         5-10         162         JR-2L         Arlington, Texas (Bowie)           28         Patrick Zeller         WR         6-0         200         JR-SQ         San Diego, Calif, (Del Norte)           29         Adam Nunez         P         6-0         184         SO-1L         Houston, Texas (Roade)           31							
Alec Dunham							
24         Julius Lewis         CB         5-10         176         JR-2L         Mansfield, Texas (Mansfield)           25         Isaiah Alexander         CB         5-7         177         SR-SQ         Aurora, Colo. (Smoky Hill)           25         KaVontae Turpin         WR         5-9         153         JR-2L         Monroe, La. (Neville)           26         Vernon Scott         S         6-2         206         SO-1L         Mansfield, Texas (Summit)           27         Brandon Hatfield         PK         6-3         230         SR-1L         Chino Hills, Calif. (Ontario Christian)           28         Patrick Zeller         WR         6-0         200         JR-SQ         San Diego, Calif. (Del Norte)           29         Adam Nunez         P         6-0         184         SO-1L         Houston, Texas (Scond Baptist School)           31         Delenis Garrett         RB         5-9         230         FR-RS         Tyler, Texas (Chapel Hill)/Texas Tech           31         Ridwan Issahaku         S         6-1         196         JR-2L         Norcross, Ga. (Norcross)           32         Travin Howard         LB         6-1         213         SR-3L         Longview, Texas (Chapel Hill)/Texas (Parken) <td></td> <td></td> <td></td> <td></td> <td></td> <td></td> <td></td>							
Seventro   Seventro							
25         KaVontae Turpin         WR         5-9         153         JR-2L         Monroe, La. (Neville)           26         Vernon Scott         S         6-2         206         SO-1L         Mansfield, Texas (Summit)           27         Brandon Hatfield         PK         6-3         230         SR-1L         Chino Hills, Calif. (Datario Christian)           28         Tony James         CB         5-10         162         JR-2L         Arlington, Texas (Bowie)           28         Patrick Zeller         WR         6-0         200         JR-SQ         San Diego, Calif. (Del Norte)           29         Adam Nunez         P         6-0         184         SO-1L         Houston, Texas (Second Baptist School)           31         Delenis Garrett         RB         5-9         230         FR-RS         Tyler, Texas (Chapel Hill)/Texas Tech           31         Ridwan Issahaku         S         6-1         196         JR-2L         Norcross, Ga. (Norcross)           32         Travin Howard         LB         6-1         213         SR-3L         Longview, Texas (Lingwee)           33         Sewo Olonilua         RB         6-3         215         SR-3L         Arington, Texas (Ringwood)           35 </td <td></td> <td></td> <td></td> <td></td> <td></td> <td></td> <td></td>							
26         Vermon Scott         S         6-2         206         SO-1L         Mansfield, Texas (Summit)           27         Brandon Haffield         PK         6-3         230         SR-1L         Chino Hills, Calif. (Ontario Christian)           28         Tony James         CB         5-10         162         JR-2L         Arlington, Texas (Bowie)           28         Patrick Zeller         WR         6-0         200         JR-SQ         San Diego, Calif. (Del Norte)           29         Adam Nunez         P         6-0         184         SO-1L         Houston, Texas (Second Baptist School)           31         Delenis Garrett         RB         5-9         230         FR-RS         Tyler, Texas (Chapel Hill)/Texas Tech           31         Delenis Garrett         RB         5-9         230         FR-RS         Tyler, Texas (Chapel Hill)/Texas Tech           31         Delenis Garrett         RB         5-9         230         FR-RS         Tyler, Texas (Chapel Hill)/Texas Tech           31         Delenis Garrett         RB         5-9         230         FR-RS         Tyler, Texas (Chapel Hill)/Texas Tech           31         Delenis Garrett         RB         5-9         230         JR-SQ         Longies							
27         Brandon Hatfield         PK         6-3         230         SR-1L         Chino Hills, Calif. (Ontario Christian)           28         Tony James         CB         5-10         162         JR-2L         Arlington, Texas (Bowie)           28         Patrick Zeller         WR         6-0         200         JR-SQ         San Diego, Calif. (Del Norte)           29         Adam Nunez         P         6-0         184         SO-1L         Houston, Texas (Second Baptist School)           31         Delenis Garrett         RB         5-9         230         FRR-RS         Tyler, Texas (Chapel Hill)/Texas Tech           31         Ridwan Issahaku         S         6-1         196         JR-2L         Norcross, Ga. (Norcross)           32         Travin Howard         LB         6-1         213         SR-3L         Longview, Texas (Longview)           33         Sewo Ollonilua         RB         6-3         225         SO-1L         Humble, Texas (Kingwood)           35         Sammy Douglas         LB         6-3         215         SR-3L         Humble, Texas (Kingwood)           35         Armanii Glaspie         WR         6-0         181         SO-SQ         Mansfield, Texas (Mansfield)							
28         Tony James         CB         5-10         162         JR-2L         Arlington, Texas (Bowie)           28         Patrick Zeller         WR         6-0         200         JR-SQ         San Diego, Calif. (Del Norte)           29         Adam Nunez         P         6-0         184         SO-1L         Houston, Texas (Scond Baptist School)           31         Ridwan Issahaku         S         6-1         196         JR-2L         Norcross, Ga. (Norcross)           32         Travin Howard         LB         6-1         213         SR-3L         Longview, Texas (Longview)           33         Sewo Olonilua         RB         6-3         225         S0-1L         Humble, Texas (Kingwood)           35         Sammy Douglas         LB         6-3         215         SR-3L         Arlington, Texas (Arlington)           35         Armanii Glaspie         WR         6-0         181         S0-SQ         Mansfield, Texas (Mansfield)           36         Ryan Graf         PK         6-0         180         S0-1L         Los Angeles, Calif. (Culver Military Academy)           37         Cole Bunce         P/PK         5-10         165         S0-1L         San Jose, Calif. (Bellarmine College Preparatory) <t< td=""><td></td><td></td><td></td><td></td><td></td><td></td><td></td></t<>							
28         Patrick Zeller         WR         6-0         200         JR-SQ         San Diego, Calif. (Del Norte)           29         Adam Nunez         P         6-0         184         SO-1L         Houston, Texas (Second Baptist School)           31         Delenis Garrett         RB         5-9         230         FR-RS         Tyler, Texas (Chapel Hill)/Texas Tech           31         Ridwan Issahaku         S         6-1         196         JR-2L         Norcross, Ga. (Norcross)           32         Travin Howard         LB         6-1         213         SR-3L         Longview, Texas (Kingwood)           33         Sewo Olonilua         RB         6-3         225         S0-1L         Humble, Texas (Kingwood)           35         Sammy Douglas         LB         6-3         215         SR-3L         Arlington, Texas (Arlington)           35         Armanii Glaspie         WR         6-0         181         S0-SQ         Mansfield, Texas (Mansfield)           36         Ryan Graf         PK         6-0         180         S0-1L         Los Angeles, Calif. (Bellarmine College Preparatory)           37         Kade Willis         WR         5-10         165         S0-1L         San Jose, Calif. (Bellarmine College Preparator							
29         Adam Nunez         P         6-0         184         SO-1L         Houston, Texas (Second Baptist School)           31         Delenis Garrett         RB         5-9         230         FR-RS         Tyler, Texas (Chapel Hill)/Texas Tech           31         Ridwan Issahaku         S         6-1         196         JR-2L         Norcross, Ga. (Norcross)           32         Travin Howard         LB         6-1         213         SR-3L         Longview, Texas (Longview)           33         Sewo Olonilua         RB         6-3         225         SO-1L         Humble, Texas (Kingwood)           35         Sammy Douglas         LB         6-3         225         SO-1L         Humble, Texas (Mingwood)           35         Armanii Glaspie         WR         6-0         181         SO-SQ         Mansfield, Texas (Mansfield)           36         Ryan Graf         PK         6-0         180         SO-1L         Los Angeles, Calif. (Bellarmine College Preparatory)           37         Kade Willis         WR         5-10         195         JR-SQ         Shallowater, Texas (Shallowater)/Eastern New Mexico           39         Stacy Boyd         RB         5-5         150         SR-SQ         Fort Worth, Texas (Resean)							
Delenis Garrett							
Signature   Sign							
32							
33         Sewo Olonilua         RB         6-3         225         SO-1L         Humble, Texas (Kingwood)           35         Sammy Douglas         LB         6-3         215         SR-3L         Arlington, Texas (Arlington)           35         Armanii Glaspie         WR         6-0         181         SO-SQ         Mansfield, Texas (Mansfield)           36         Ryan Graf         PK         6-0         180         SO-1L         Los Angeles, Calif. (Culver Military Academy)           37         Cole Bunce         P/PK         5-10         165         SO-1L         San Jose, Calif. (Bellarmine College Preparatory)           37         Kade Willis         WR         5-10         195         JR-SQ         Shallowater, Texas (Shallowater)/Eastern New Mexico           39         Stacy Boyd         RB         5-5         150         SR-SQ         Fort Worth, Texas (Western Hills)           41         Brandon Bowen         DE         6-4         235         SO-SQ         Trophy Club, Texas (Byron Nelson)           42         Pakamiaiaea Davis         FB         6-2         230         JR-SQ         Kailua-Kona, Hawaii (Kamehameha Schools)           42         Ty Summers         LB         6-2         235         JR-SQ         Beav							
35         Sammy Douglas         LB         6-3         215         SR-3L         Arlington, Texas (Arlington)           35         Armanii Glaspie         WR         6-0         181         SO-SQ         Mansfield, Texas (Mansfield)           36         Ryan Graf         PK         6-0         180         SO-1L         Los Angeles, Calif. (Culver Military Academy)           37         Cole Bunce         P/PK         5-10         165         SO-1L         San Jose, Calif. (Bellarmine College Preparatory)           37         Kade Willis         WR         5-10         195         JR-SQ         Shallowater, Texas (Shallowater)/Eastern New Mexico           39         Stacy Boyd         RB         5-5         150         SR-SQ         Fort Worth, Texas (Western Hills)           41         Brandon Bowen         DE         6-4         235         SO-SQ         Trophy Club, Texas (Byron Nelson)           42         Pakamiaiaea Davis         FB         6-2         230         JR-SQ         Kailua-Kona, Hawaii (Kamehameha Schools)           42         Ty Summers         LB         6-2         235         JR-SQ         Kailua-Kona, Hawaii (Kamehameha Schools)           43         Davis Devereaux         LB         6-1         170         JR-SQ <td></td> <td></td> <td></td> <td></td> <td></td> <td></td> <td></td>							
35         Armanii Glaspie         WR         6-0         181         SO-SQ         Mansfield, Texas (Mansfield)           36         Ryan Graf         PK         6-0         180         SO-1L         Los Angeles, Calif. (Culver Military Academy)           37         Cole Bunce         P/PK         5-10         165         SO-1L         San Jose, Calif. (Bellarmine College Preparatory)           37         Kade Willis         WR         5-10         195         JR-SQ         Shallowater, Texas (Shallowater)/Eastern New Mexico           39         Stacy Boyd         RB         5-5         150         SR-SQ         Fort Worth, Texas (Western Hills)           41         Brandon Bowen         DE         6-4         235         SO-SQ         Trophy Club, Texas (Byron Nelson)           42         Pakamiaiaea Davis         FB         6-2         230         JR-SQ         Kailua-Kona, Hawaii (Kamehameha Schools)           42         Ty Summers         LB         6-2         235         JR-SQ         Kailua-Kona, Hawaii (Kamehameha Schools)           42         Ty Summers         LB         6-2         235         JR-SQ         Kailua-Kona, Hawaii (Kamehameha Schools)           42         Ty Summers         LB         6-1         170         JR-SQ							
36         Ryan Graf         PK         6-0         180         SO-1L         Los Angeles, Calif. (Culver Military Academy)           37         Cole Bunce         P/PK         5-10         165         SO-1L         San Jose, Calif. (Bellarmine College Preparatory)           37         Kade Willis         WR         5-10         195         JR-SQ         Shallowater, Texas (Shallowater)/Eastern New Mexico           39         Stacy Boyd         RB         5-5         150         SR-SQ         Fort Worth, Texas (Western Hills)           41         Brandon Bowen         DE         6-4         235         SO-SQ         Trophy Club, Texas (Byron Nelson)           42         Pakamiaiaea Davis         FB         6-2         230         JR-SQ         Kailua-Kona, Hawaii (Kamehameha Schools)           42         Ty Summers         LB         6-2         235         JR-SQ         Beavercreek, Ohio (Beavercreek)           43         Davis Devereaux         LB         6-1         170         JR-SQ         Beavercreek, Ohio (Beavercreek)           43         Davis Devereaux         LB         6-1         220         JR-SQ         Dallas, Texas (Parish Episcopal School)           44         Gabe Merigian         FB         5-10         255         SR-							
37         Cole Bunce         P/PK         5-10         165         SO-1L         San Jose, Calif. (Bellarmine College Preparatory)           37         Kade Willis         WR         5-10         195         JR-SQ         Shallowater, Texas (Shallowater)/Eastern New Mexico           39         Stacy Boyd         RB         5-5         150         SR-SQ         Fort Worth, Texas (Western Hills)           41         Brandon Bowen         DE         6-4         235         SO-SQ         Trophy Club, Texas (Byron Nelson)           42         Pakamiaiaea Davis         FB         6-2         230         JR-SQ         Kailua-Kona, Hawaii (Kamehameha Schools)           42         Ty Summers         LB         6-2         235         JR-SQ         Beavercreek, Ohio (Beavercreek)           43         Michael Carroll         WR         6-1         170         JR-SQ         Beavercreek, Ohio (Beavercreek)           43         Davis Devereaux         LB         6-1         220         JR-SQ         Dallas, Texas (Parish Episcopal School)           44         Gabe Merigian         FB         5-10         255         SR-SQ         Detroit, Mich. (Huron)/Tennessee           46         Jonathan Song         PK         5-10         170         S0-SQ	35 _	Armanii Giaspie	VVK	6-0	181	50-54	
37         Kade Willis         WR         5-10         195         JR-SQ         Shallowater, Texas (Shallowater)/Eastern New Mexico           39         Stacy Boyd         RB         5-5         150         SR-SQ         Fort Worth, Texas (Western Hills)           41         Brandon Bowen         DE         6-4         235         SO-SQ         Trophy Club, Texas (Byron Nelson)           42         Pakamiaiaea Davis         FB         6-2         230         JR-SQ         Kailua-Kona, Hawaii (Kamehameha Schools)           42         Ty Summers         LB         6-2         235         JR-SQ         Beavercreek, Ohio (Beavercreek)           43         Michael Carroll         WR         6-1         170         JR-SQ         Beavercreek, Ohio (Beavercreek)           43         Davis Devereaux         LB         6-1         220         JR-SQ         Dallas, Texas (Parish Episcopal School)           44         Gabe Merigian         FB         5-10         255         SR-SQ         Detroit, Mich. (Huron)/Tennessee           46         Jonathan Song         PK         5-10         170         S0-SQ         Fort Worth, Texas (All Saints' Episcopal School)           47         Daythan Davis         TE         6-2         245         JR-TR							
39         Stacy Boyd         RB         5-5         150         SR-SQ         Fort Worth, Texas (Western Hills)           41         Brandon Bowen         DE         6-4         235         SO-SQ         Trophy Club, Texas (Byron Nelson)           42         Pakamiaiaea Davis         FB         6-2         230         JR-SQ         Kailua-Kona, Hawaii (Kamehameha Schools)           42         Ty Summers         LB         6-2         235         JR-SQ         Beavercreek, Ohio (Beavercreek)           43         Michael Carroll         WR         6-1         170         JR-SQ         Beavercreek, Ohio (Beavercreek)           43         Davis Devereaux         LB         6-1         220         JR-SQ         Dallas, Texas (Parish Episcopal School)           44         Gabe Merigian         FB         5-10         255         SR-SQ         Detroit, Mich. (Huron)/Tennessee           46         Jonathan Song         PK         5-10         170         S0-SQ         Fort Worth, Texas (All Saints' Episcopal School)           47         Daythan Davis         TE         6-2         245         JR-TR         Cresson, Texas (Aledol)/Southern Miss           48         Lucas Reynolds         LB         6-2         237         FR-RS         S							
41 _ Brandon Bowen         DE							
42         Pakamiaiaea Davis         FB         6-2         230         JR-SQ         Kailua-Kona, Hawaii (Kamehameha Schools)           42         Ty Summers         LB         6-2         235         JR-2L         San Antonio, Texas (Reagan)           43         Michael Carroll         WR         6-1         170         JR-SQ         Beavercreek, Ohio (Beavercreek)           43         Davis Devereaux         LB         6-1         220         JR-SQ         Dallas, Texas (Parish Episcopal School)           44         Gabe Merigian         FB         5-10         255         SR-SQ         Detroit, Mich. (Huron)/Tennessee           46         Jonathan Song         PK         5-10         170         S0-SQ         Fort Worth, Texas (All Saints' Episcopal School)           47         Daythan Davis         TE         6-2         245         JR-TR         Cresson, Texas (Aledo)/Southern Miss           48         Lucas Reynolds         LB         6-2         237         FR-RS         Frisco, Texas (Frisco)           50         Donovan Cahill         SN         6-1         200         FR-RS         Summit, N.J. (Summit)           51         Austin Schlottmann         C         6-6         300         SR-3L         Brenham, Texas (Brenh							
42 _ Ty Summers         LB         6-2         235         JR-2L         San Antonio, Texas (Reagan)           43 _ Michael Carroll         WR         6-1         170         JR-SQ         Beavercreek, Ohio (Beavercreek)           43 _ Davis Devereaux         LB         6-1         220         JR-SQ         Dallas, Texas (Parish Episcopal School)           44 _ Gabe Merigian         FB         5-10         255         SR-SQ         Detroit, Mich. (Huron)/Tennessee           46 _ Jonathan Song         PK         5-10         170         S0-SQ         Fort Worth, Texas (All Saints' Episcopal School)           47 _ Daythan Davis         TE         6-2         245         JR-TR         Cresson, Texas (Aledo)/Southern Miss           48 _ Lucas Reynolds         LB         6-2         237         FR-RS							
43 _ Michael Carroll							
43         Davis Devereaux         LB         6-1         220         JR-SQ         Dallas, Texas (Parish Episcopal School)           44         Gabe Merigian         FB         5-10         255         SR-SQ         Detroit, Mich. (Huron)/Tennessee           46         Jonathan Song         PK         5-10         170         SO-SQ         Fort Worth, Texas (All Saints' Episcopal School)           47         Daythan Davis         TE         6-2         245         JR-TR         Cresson, Texas (Aledo)/Southern Miss           48         Lucas Reynolds         LB         6-2         237         FR-RS         Frisco, Texas (Frisco)           50         Donovan Cahill         SN         6-1         200         FR-RS         Summit, N.J. (Summit)           51         Austin Schlottmann         C         6-6         300         SR-3L         Brenham, Texas (Brenham)           52         Trey Elliott         OG         6-4         294         JR-1L         Dallas, Texas (Jesuit College Prep School)           53         Hunter Harris         C         6-6         281         SO-TR         Aledo, Texas (Aledo)/Kansas           54         Joseph Broadnax Jr.         DT         6-0         308         JR-2L         Dallas, Texas (Bryan Adam							
44         Gabe Merigian         FB         5-10         255         SR-SQ         Detroit, Mich. (Huron)/Tennessee           46         Jonathan Song         PK         5-10         170         SO-SQ         Fort Worth, Texas (All Saints' Episcopal School)           47         Daythan Davis         TE         6-2         245         JR-TR         Cresson, Texas (Aledo)/Southern Miss           48         Lucas Reynolds         LB         6-2         237         FR-RS         Frisco, Texas (Frisco)           50         Donovan Cahill         SN         6-1         200         FR-RS         Summit, N.J. (Summit)           51         Austin Schlottmann         C         6-6         300         SR-3L         Brenham, Texas (Brenham)           52         Trey Elliott         OG         6-4         294         JR-1L         Dallas, Texas (Jesuit College Prep School)           53         Hunter Harris         C         6-6         281         SO-TR         Aledo, Texas (Aledo)/Kansas           54         Joseph Broadnax Jr.         DT         6-0         308         JR-2L         Dallas, Texas (Bryan Adams)							
46 _ Jonathan Song							
47 _ Daythan Davis TE							
48 _ Lucas Reynolds         LB         6-2         237         FR-RS         Frisco, Texas (Frisco)           50 _ Donovan Cahill         SN         6-1         200         FR-RS         Summit, N.J. (Summit)           51 _ Austin Schlottmann         C         6-6         300         SR-3L         Brenham, Texas (Brenham)           52 _ Trey Elliott         OG         6-4         294         JR-1L         Dallas, Texas (Jesuit College Prep School)           53 _ Hunter Harris         C         6-4         281         SO-TR         Aledo, Texas (Aledo)/Kansas           54 _ Joseph Broadnax Jr.         DT         6-0         308         JR-2L         Dallas, Texas (Bryan Adams)							
50         Donovan Cahill         SN         6-1         200         FR-RS         Summit, N.J. (Summit)           51         Austin Schlottmann         C         6-6         300         SR-3L         Brenham, Texas (Brenham)           52         Trey Elliott         OG         6-4         294         JR-1L         Dallas, Texas (Jesuit College Prep School)           53         Hunter Harris         C         6-4         281         SO-TR         Aledo, Texas (Aledo)/Kansas           54         Joseph Broadnax Jr.         DT         6-0         308         JR-2L         Dallas, Texas (Bryan Adams)							
51Austin Schlottmann         C6-6         300SR-3L							
52 _ Trey Elliott       OG6-4294JR-1L							
53 Hunter Harris C6-4281 SO-TR Aledo, Texas (Aledo)/Kansas         54 Joseph Broadnax Jr DT6-0308JR-2L Dallas, Texas (Bryan Adams)							
54 Joseph Broadnax Jr DT 6-0 308 JR-2L Dallas, Texas (Bryan Adams)	52 _	Trey Elliott	0G	6-4	294	JR-1L	Dallas, Texas (Jesuit College Prep School)
	54 _	_ Joseph Broadnax Jr	DT	6-0	308	JR-2L	Dallas, Texas (Bryan Adams)

# **ALPHABETICAL**

	Name	
	Jack Adams	
	Isaiah Alexander Garrett Altman	
	Darius Anderson	
	Jaelan Austin	
	Sam Awolope	
	Ben Banogu	
	Corey Bethley	
	Ross Blacklock	
	Mat Boesen	
62	David Bolisomi	01
41	Brandon Bowen	DE
	Stacy Boyd	
	Chris Bradley	
	Joseph Broadnax Jr	
	Cole Bunce	
	Alex Bush Donovan Cahill	
	Michael Carroll	
	Isaiah Chambers	
	L.J. Collier	
	Dennis Collins	
	Nick Cominos	
	Terrell Cooper	DI
_	Noah Daniels	DE
22	Andrew David	Pk
	Al'Dontre Davis	WF
	Daythan Davis	
	Pakamiaiaea Davis	
	Davis Devereaux	
	John Diarse	
	Sammy Douglas	
	Michael Downing Jr	
	Alec Dunham Trey Elliott	00
	George Ellis III	
	Michael Epley	
	Arico Evans	
	Robbie Fuelling	
	Innis Gaines	
31	Delenis Garrett	RE
74	Chris Gaynor	00
	Jeff Gladney	
	Armanii Glaspie	
	Ryan Graf	
	Isaiah Graham	
	Lucas Gravelle	
	Nate Guyton	
	Hunter Harris	
	Wes Harris Brandon Hatfield	
	Nathan Hernandez	
	Kyle Hicks	
	TreVontae Hights	
	Kenny Hill	
	Kellton Hollins	
	Wil Houston	
32	Travin Howard	
	Cole Hunt	
31	Ridwan Issahaku	
70	Cordel Iwuagwu	00
28	Tony James	CB
	Kerry Johnson	
	Jordan Kitna	
	Julius Lewis	CD

### **ALPHABETICAL** (cont.)

No	Name	Pos.
88	Artayvious Lynn	TE
	Omar Manning	WR
	Connor Mayes	OL
57	Casey McDermott Vai	OG
	Coy McMillon	OL
	Ni'Jeel Meeking	LB/DE
44	Gabe Merigian	FB
73	Jozie Milton	C
	Patrick Morris	
17 _	Grayson Muehlstein	QB
56	Austin Myers	OT
	Lucas Niang	
3	Shaun Nixon	WR
68	Joseph Noteboom	OT
	Cole Novak	
29	Adam Nunez	P
33	Sewo Olonilua	RB
	Michael Onyemaobi	
18	Nick Orr	S
86	Gary Overshown	DE
	Emanuel Porter	
	Matt Pryor	
	Jalen Reagor	WR
	Keenan Reed	
	Charlie Reid	
	Lucas Reynolds	
15	Karson Ringdahl	QB
12	Shawn Robinson	QB
	Austin Schlottmann	
	Vernon Scott	
3	Markell Simmons	S
13	Ty Slanina	WR
2	Niko Small	S
	Kenedy Snell	RB
46	Jonathan Song	PK
14	Jarrison Stewart	WR
42	Ty Summers	LB
97	James Terry	DT
11	Ranthony Texada	CB
11	Dylan Thomas	WR
	Ezra Tu'ua	DL
25	KaVontae Turpin	WR
	La'Kendrick Van Zandt	DB
	Garret Wallow	LB/S
83	Daniel Walsh	WR
10	Desmon White	WR
	Quazzel White	
	Christian Williams	
	Taj Williams	
	Kade Willis	
	Montrel Wilson	
11	Asaph Zamora	QB
	Patrick Zeller	

### **NUMERICAL** (cont.)

Section   Description   Desc	No.	Name	Pos.	Ht.	Wt.	CIExp.	Hometown (High School)/Last
Fig. Austin Myers	56 _					-	
Search   Cases   McDermort Vai   OG   6-4   282   JR-IL   Raytown, Mo. (Raytown South)							
Same							
Foundation   Color							
61							
Fig.   David Boilsomi							
63							
64   Matt Pryor							
68   Joseph Noteboom	_						
Top	_	- ,					
73         Jozie Milton         C         6-2         310         SO-SQ         Clinton, La. (Silliman Institute)           74         Chris Gaynor         06         6-5         304         SR-1L         Pompano Beach, Fla. (Stoneman Douglas) Dodge (by; CC           75         Nick Cominos         0.1         6-5         300         FR-RS         Marin County, Calif. (Salisbury HS (CT))           76         Sam Awolope         0.7         6-6         292         SO-SQ         Missouri City, Texas (Fort Bend Marshall)           77         Lucas Niang         0.7         6-6         292         SO-SQ         Missouri City, Texas (Fort Bend Marshall)           78         Wes Harris         0.1         6-4         310         FR-HS         Aledan, Calif. (Lan Canada)           81         Cole Hunt         TE         6-4         235         SR-SQ         La Canada, Calif. (Lan Canada)           81         Cole Hunt         TE         6-7         259         SR-1         El Campo, Texas (El Campo)/Fice           82         Charlic Reid         TE         6-7         259         SR-1         El Campo, Texas (El Campo)/Fice           84         Nata Walth         FR         5-8         150         SR-2L         San Diego, Calif. (Cathed							
74         Chris Gaynor         06         6-5         304         SR-IL         Pempano Beach, Fla. (Stoneman Douglas)/ Dodge City, CC           75         Nick Cominos         0.1         6-5         300         FR-RS         Márin County, Calif. (Salisbury HS (CT))           76         Sam Avolope         0.7         6-6         292         SO-SQ         Missouri City, Texas (Blad)           77         Lucas Niang         0.7         6-6         340         SO-IL         New Canaan, Conn. (New Canaan)           78         Wes Harris         0.1         6-8         340         SO-IL         New Canaan, Conn. (New Canaan)           78         Wes Harris         0.1         6-8         340         SO-IL         New Canaan, Conn. (New Canaan)           80         Robin Charle Reid         TE         6-7         250         SR-SL         La Canada, Calif. (I.a Canada)           81         Cole Hunt         TE         6-7         250         SR-IL         FOR Worth, Texas (El Campol/Rice           82         Charlie Reid         TE         6-7         250         SR-IL         FOR Worth, Texas (Elicins)           82         Charlie Reid         TE         6-8         2190         SR-SQ         Coppell, Stain Charle Texas (Lendanda)<							
75							
76         Sam Awolope         OT         6-6         292         SO-SQ         Missouri City, Texas (Fort Bend Marshall)           77         Lucas Niang         OT         6-6         340         SO-1L         New Canaan, Conn. (New Canaan)           88         Wes Harris         OL         6-4         310         SR-SQ         La Canada, Calif. (La Canada)           80         Robbie Fuelling         WR         5-9         160         SR-SQ         La Canada, Calif. (La Canada)           81         Cole Hunt         TE         6-7         250         SR-1L         El Campo, Texas (El Canapo), Fice           82         Charle Reid         TE         6-7         255         SR-1L         Fort Worth, Texas/All Saints' Ejascopal School)           83         Daniel Walsh         WR         6-8         160         SR-SQ         Coppell, Texas (Coppell)           84         Nathan Hernandez         WR         5-8         160         SR-SQ         Coppell, Texas (Cappell)           84         Cole Novak         TE         6-6         251         SR-1L         Georgetown, Texas (Boyal)           84         Gary Overshown         DE         6-5         225         FR-RS         Bossier City, La, (Parkway)/Milford Academy							
77         Lucas Niang         OT         6-6         340         SO-IL         New Canaan, Conn. (New Canaan)           78         Wes Harris         0.L         6-4         310         FR-HS         Aledo, Taxas (Aledo)           80         Robbie Fuelling         WR         5-9         160         SR-SO         La Canada, Calif. (La Canada)           81         Cole Hunt         TE         6-7         250         SR-IL         El Campo, Texas (Clanpo)/Rice           82         Charlie Reid         TE         6-4         235         SR-3L         Fort Worth, Texas (Alordo)           31         Daniel Walsh         WR         6-8         160         SR-SO         Coppell, Texas (Coppell)           44         Nathan Hernandez         WR         5-8         160         SR-SO         Coppell, Texas (Coppell)           45         Cole Novak         TE         6-6         251         SR-IL         Georgetown, Texas (Georgetown)/Texas State           46         Gary Overshown         DE         6-5         225         FR-RS         Mesquit, Texas (Coppell)           77         TevOrabe Hights         WR         6-3         192         SO-1L         Yoskaum, Texas (Voakum)           80         Assassi							
Nes							
80							
State							
82         Charlie Reid         TE         6-4         235         SR-3L         Fort Worth, Texas(All Saints' Episcopal School)           83         Daniel Walsh         WR         6-2         190         SR-2L         San Diego, Calif. (Cathedral Catholic)           84         Nathan Hernandez         WR         5-8         160         SR-SQ         Coppell, Texas (Coppell)           84         Cole Novak         TE         6-6         251         SR-1L         Georgetown, Texas (Georgetown)/Texas (Stetes)           86         Gary Overshown         DE         6-5         225         FR-RS         Mesquite, Texas (Horn)           87         TreVontae Hights         WR         6-3         192         SO-1L         Yoakum, Texas (Yoakum)           88         Artayvious Lynn         TE         6-6         248         FR-RS         Bossier City, La. (Parkway)/Milford Academy           90         Ross Blacklock         DT         6-4         279         JR-1L         Munday, Texas (Munday)           91         LJ. Collier         DT         6-4         279         JR-1L         Munday, Texas (Munday)           92         Jasiah Chambers         DE         6-4         261         FR-RS         Houston, Texas (Calina MacArthur)		- 0					
83         Daniel Walsh         WR         6-2         190         SR-2L         San Diego, Calif. (Cathedral Catholic)           84         Nathan Hernandez         WR         5-8         160         SR-SQ         Coppell, Texas (Coppell)           84         Cole Novak         TE         6-6         251         SR-1L         Georgetown, Texas (Georgetown) Texas State           86         Gary Overshown         DE         6-5         225         FR-RS         Mesquite, Texas (Horn)           87         TreVontae Hights         WR         6-3         192         SO-1L         Yoakum, Texas (Yoakum)           88         Artayvious Lynn         TE         6-6         248         FR-RS         Bossier City, La. (Parkway)/Milford Academy           90         Ross Blacklock         DT         6-4         236         FR-RS         Missouri City, Texas (Elkins)           91         L.J. Collier         DT         6-4         226         SO-SQ         Little Rock, Ark. (Central Arkansas Christian)           99         Isaiah Chambers         DE         6-4         261         FR-RS         Houston, Texas (Aldine MacArthur)           Corey Bethley         DL         6-2         2302         FR-HS         La Habra, Calif. (La Habra/)/Cerrictos Coll							
84         Nathan Hernandez         WR         5-8         160         SR-SQ         Coppell, Texas (Coppell)           84         Cole Novak         TE         6-6         251         SR-IL         Georgetown, Texas (Georgetown)/Texas State           86         Gary Overshown         DE         6-5         225         FR-RS         Mesquitz, Texas (Georgetown)/Texas (Georgetown)/Texas (Georgetown)/Texas (Finding)           87         TreVontae Hights         WR         6-3         192         SO-1L         Yoakum, Texas (Voakum)           88         Artayoious Lynn         TE         6-6         248         FR-RS         Bossier City, La. (Parkway)/Milford Academy           90         Ross Blacklock         DT         6-4         326         FR-RS         Missouri City, Texas (Elkins)           91         L.J. Collier         DT         6-4         279         JR-IL         Munday, Texas (Munday)           97         James Terry         DT         6-2         282         SO-SQ         Little Rock, Ark. (Central Arkansas Christian)           99         Isaiah Chambers         DE         6-4         261         FR-RS         Houston, Texas (Aldine MacArthur)           Corey Bethley         DL         6-2         302         JR-TR         L							
84         Cole Novak         TE         6-6         251         SR-IL         Georgetown, Texas (Georgetown)/Texas State           86         Gary Overshown         DE         6-5         225         FR-RS         Mesquite, Texas (Horn)           87         TreVontae Hights         WR         6-3         192         SO-IL         Yoakum, Texas (Horn)           88         Artayvious Lynn         TE         6-6         248         FR-RS         Bossier City, La. (Parkway)/Milford Academy           90         Ross Blacklock         DT         6-4         326         FR-RS         Missouri City, Texas (Elkins)           91         L.J. Collier         DT         6-4         279         JR-IL         Munday, Texas (Munday)           97         James Terry         DT         6-2         282         SO-SQ         Little Rock, Ark. (Central Arkansas Christian)           99         Isaiah Chambers         DE         6-4         261         FR-RS         Houston, Texas (Aldine MacArthur)           Corey Bethley         DL         6-2         230         JR-TR         La Habra, Calif. (La Habra)/Cerritos College           Dennis Collins         DL         6-2         230         JR-TR         La Habra, Calif. (La Habra)/Cerritos College      <							
86         Gary Overshown         DE         6-5         225         FR-RS         Mesquite, Texas (Horn)           87         TreVontae Hights         WR         6-3         192         SO-1L         Yoakum, Texas (Yoakum)           88         Artayvious Lynn         TE         6-6         248         FR-RS         Bossier City, La. (Parkway)/Milford Academy           90         Ross Blacklock         DT         6-4         326         FR-RS         Missouri City, Texas (Elkins)           91         L.J. Collier         DT         6-4         279         JR-1L         Munday, Texas (Munday)           97         James Terry         DT         6-2         282         SO-SQ         Little Rock, Ark. (Central Arkansas Christian)           99         Isaiah Chambers         DE         6-4         261         FR-RS         Houston, Texas (Aldine MacArthur)           Corey Bethley         DL         6-2         302         FR-HS         Leaduston, Texas (Elander Arkansas Christian)           99         Isaiah Chambers         DE         6-4         251         FR-HS         Houston, Texas (Munday)           97         James Terry         DT         6-2         302         FR-HS         West Monroe           Alex Bush </td <td></td> <td></td> <td></td> <td></td> <td></td> <td></td> <td></td>							
87         TreVontae Hights         WR         6-3         192         SO-1L         Yoakum, Texas (Yoakum)           88         Artayvious Lynn         TE         6-6         248         FR-RS         Bossier City, La. (Parkway)/Milford Academy           90         Ross Blacklock         DT         6-4         326         FR-RS         Missouri City, Texas (Elkins)           91         LJ. Collier         DT         6-4         279         JR-IL         Munday, Texas (Munday)           97         James Terry         DT         6-4         279         JR-IL         Munday, Texas (Cellanday)           99         Isaiah Chambers         DE         6-4         261         FR-RS         Houston, Texas (Aldine MacArthur)           Corey Bethley         DL         6-2         302         FR-HS         Katy, Texas (Clart)           Alex Bush         LB         6-2         230         JR-TR         La Habra, Calif. (La Habra)/Cerritos College           Dennis Collins         DL         6-2         248         FR-HS         West Monroe, La. (West Monroe)           Terrell Cooper         DL         6-2         260         FR-HS         League City, Texas (Clear Creek)           Al'Dontre Davis         WR         6-0 <t< td=""><td></td><td></td><td></td><td></td><td></td><td></td><td></td></t<>							
88         Artayvious Lynn         TE         6-6         248         FR-RS         Bossier City, La. (Parkway)/Milford Academy           90         Ross Blacklock         DT         6-4         326         FR-RS         Missouri City, Texas (Elkins)           91         L.J. Collier         DT         6-4         279         JR-1L         Munday, Texas (Munday)           97         James Terry         DT         6-2         282         SO-SQ         Little Rock, Ark. (Central Arkansas Christian)           99         Isaiah Chambers         DE         6-4         261         FR-RS         Houston, Texas (Aldine MacArthur)           Corey Bethley         DL         6-2         302         FR-HS         Loudston, Texas (Aldine MacArthur)           Corey Bethley         DL         6-2         302         FR-HS         Lathoston, Texas (MacArthur)           Alex Bush         LB         6-2         230         JR-TR         La Habra, Calif. (La Habra)/Cerritos College           Dennis Collins         DL         6-2         248         FR-HS         West Monroe, La. (West Monroe)           Terrell Cooper         DL         6-2         260         FR-HS         League City, Texas (Clear Creek)           Al'Dontre Davis         WR <td< td=""><td></td><td></td><td></td><td></td><td></td><td></td><td></td></td<>							
90         Ross Blacklock         DT         6-4         326         FR-RS         Missouri City, Texas (Elkins)           91         L.J. Collier         DT         6-4         279         JR-1L         Munday, Texas (Munday)           97         James Terry         DT         6-2         282         SO-SQ         Little Rock, Ark. (Central Arkansas Christian)           99         Isaiah Chambers         DE         6-4         261         FR-RS         Houston, Texas (Aldine MacArthur)           Corey Bethley         DL         6-2         230         JR-TR         La Habra, Calif. (La Habra)/Cerritos College           Alex Bush         LB         6-2         230         JR-TR         La Habra, Calif. (La Habra)/Cerritos College           Dennis Collins         DL         6-2         248         FR-HS         West Monroe, La. (West Monroe)           Terrell Cooper         DL         6-2         260         FR-HS         Lindale, Texas (Lindale)           Noah Daniels         DB         6-0         195         FR-HS         League City, Texas (Clear Creek)           Al'Dontre Davis         WR         6-0         190         FR-HS         League City, Texas (Lindale)           Michael Epley         DE         6-3         255		-					
91         L.J. Collier         DT         6-4         279         JR-1L         Munday, Texas (Munday)           97         James Terry         DT         6-2         282         SO-SQ         Little Rock, Ark. (Central Arkansas Christian)           99         Isaiah Chambers         DE         6-4         261         FR-RS         Houston, Texas (Aldine MacArthur)           Corey Bethley         DL         6-2         302         FR-HS         Katy, Texas (Katy)           Alex Bush         LB         6-2         230         JR-TR         La Habra, Calif. (La Habra)/Cerritos College           Dennis Collins         DL         6-2         248         FR-HS         West Monroe, La. (West Monroe)           Terrell Cooper         DL         6-2         248         FR-HS         West Monroe, La. (West Monroe)           Parrell Cooper         DL         6-2         260         FR-HS         Lindale, Texas (Clear Creek)           Al'Dontre Davis         DB         6-0         195         FR-HS         League City, Texas (Clear Creek)           Al'Dontre Davis         WR         6-0         190         FR-HS         Lutcher, La. (Lutcher)           George Ellis III         DL         6-2         290         FR-HS         Miramar							
97         James Terry         DT         6-2         282         SO-SQ         Little Rock, Ark. (Central Arkansas Christian)           99         Isaiah Chambers         DE         6-4         261         FR-RS         Houston, Texas (Aldine MacArthur)           Corey Bethley         DL         6-2         302         FR-HS         Katy, Texas (Aldine MacArthur)           Alex Bush         LB         6-2         230         JR-TR         La Habra, Calif. (La Habra)/Cerritos College           Dennis Collins         DL         6-2         248         FR-HS         West Monroe, La. (West Monroe)           Terrell Cooper         DL         6-2         248         FR-HS         West Monroe, La. (West Monroe)           Noah Daniels         DB         6-0         195         FR-HS         Lindale, Texas (Clear Creek)           Al'Dontre Davis         WR         6-0         190         FR-HS         League City, Texas (Clear Creek)           Al'Dontre Davis         WR         6-0         190         FR-HS         Leaduer, Texas (Learder)/Tyler JC           Lucas Gravelle         SN         6-0         299         FR-HS         Miramar, Fla. (American Heritage)           Michael Epley         DE         6-3         255         JR-TR							
Corey Bethley         DL         6-2         302         FR-HS         Katy, Texas (Katy)           Alex Bush         LB         6-2         230         JR-TR         La Habra, Calif. (La Habra)/Cerritos College           Dennis Collins         DL         6-2         248         FR-HS         West Monroe, La. (West Monroe)           Terrell Cooper         DL         6-2         260         FR-HS         Lindale, Texas (Lindale)           Noah Daniels         DB         6-0         195         FR-HS         League City, Texas (Clear Creek)           Al'Dontre Davis         WR         6-0         190         FR-HS         Lutcher, La. (Lutcher)           George Ellis III         DL         6-2         290         FR-HS         Miramar, Fla. (American Heritage)           Michael Epley         DE         6-3         255         JR-TR         Leander, Texas (Leander)/Tyler JC           Lucas Gravelle         SN         6-0         224         SR-TR         Niagara, N.Y. (Wheatfield)/Washington State           Kerry Johnson         DB         6-1         180         FR-HS         Leancaster, Texas (Lancaster)           Connor Mayes         OL         6-5         330         SR-TR         Van Alstyne, Texas (Van Alstyne)/Minnesota	97 _	_ James Terry					
Alex Bush         LB         6-2         230         JR-TR         La Habra, Calif. (La Habra)/Cerritos College           Dennis Collins         DL         6-2         248         FR-HS         West Monroe, La. (West Monroe)           Terrell Cooper         DL         6-2         260         FR-HS         Lindale, Texas (Lindale)           Noah Daniels         DB         6-0         195         FR-HS         League City, Texas (Clear Creek)           Al'Dontre Davis         WR         6-0         190         FR-HS         Lutcher, La. (Lutcher)           George Ellis III         DL         6-2         290         FR-HS         Miramar, Fla. (American Heritage)           Michael Epley         DE         6-3         255         JR-TR         Leander, Texas (Leander)/Tyler JC           Lucas Gravelle         SN         6-0         224         SR-TR         Niagara, N.Y. (Wheatfield)/Washington State           Kerry Johnson         DB         6-1         180         FR-HS         Houston, Texas (Westfield)           Omar Manning         WR         6-2         214         FR-HS         Lancaster, Texas (Lancaster)           Connor Mayes         OL         6-5         330         SR-TR         Van Alstyne, Texas (Van Alstyne)/Minnesota							
Dennis Collins         DL         6-2         248         FR-HS         West Monroe, La. (West Monroe)           Terrell Cooper         DL         6-2         260         FR-HS         Lindale, Texas (Lindale)           Noah Daniels         DB         6-0         195         FR-HS         League City, Texas (Clear Creek)           Al'Dontre Davis         WR         6-0         190         FR-HS         Lutcher, La. (Lutcher)           George Ellis III         DL         6-2         290         FR-HS         Miramar, Fla. (American Heritage)           Michael Epley         DE         6-3         255         JR-TR         Leander, Texas (Leander)/Tyler JC           Lucas Gravelle         SN         6-0         224         SR-TR         Niagara, N.Y. (Wheatfield)/Washington State           Kerry Johnson         DB         6-1         180         FR-HS         Houston, Texas (Westfield)           Omar Manning         WR         6-2         214         FR-HS         Lancaster, Texas (Lancaster)           Connor Mayes         OL         6-5         330         SR-TR         Van Alstyne, Texas (Van Alstyne)/Minnesota           Coy McMillon         OL         6-4         270         FR-HS         Abilene, Texas (Washine) <td< td=""><td>_</td><td>_ Corey Bethley</td><td> DL</td><td>6-2</td><td> 302</td><td> FR-HS</td><td>Katy, Texas (Katy)</td></td<>	_	_ Corey Bethley	DL	6-2	302	FR-HS	Katy, Texas (Katy)
Terrell Cooper         DL         6-2         260         FR-HS         Lindale, Texas (Lindale)           Noah Daniels         DB         6-0         195         FR-HS         League City, Texas (Clear Creek)           Al'Dontre Davis         WR         6-0         190         FR-HS         Lutcher, La. (Lutcher)           George Ellis III         DL         6-2         290         FR-HS         Miramar, Fla. (American Heritage)           Michael Epley         DE         6-3         255         JR-TR         Leander, Texas (Leander)/Tyler JC           Lucas Gravelle         SN         6-0         224         SR-TR         Niagara, N.Y. (Wheatfield)/Washington State           Kerry Johnson         DB         6-1         180         FR-HS         Houston, Texas (Westfield)           Omar Manning         WR         6-2         214         FR-HS         Lancaster, Texas (Lancaster)           Connor Mayes         OL         6-5         330         SR-TR         Van Alstyne, Texas (Van Alstyne)/Minnesota           Coy McMillon         OL         6-4         270         FR-HS         Farmerville, La. (Union Parrish)           Michael Onyemaobi         DB         6-1         187         FR-HS         Waxahachie, Texas (Waxahachie)							
Noah Daniels	_	_ Dennis Collins	DL	6-2	248	FR-HS	West Monroe, La. (West Monroe)
Al'Dontre Davis         WR         6-0         190         FR-HS         Lutcher, La. (Lutcher)           George Ellis III         DL         6-2         290         FR-HS         Miramar, Fla. (American Heritage)           Michael Epley         DE         6-3         255         JR-TR         Leander, Texas (Leander)/Tyler JC           Lucas Gravelle         SN         6-0         224         SR-TR         Niagara, N.Y. (Wheatfield)/Washington State           Kerry Johnson         DB         6-1         180         FR-HS         Houston, Texas (Westfield)           Omar Manning         WR         6-2         214         FR-HS         Lancaster, Texas (Lancaster)           Connor Mayes         OL         6-5         330         SR-TR         Van Alstyne, Texas (Van Alstyne)/Minnesota           Coy McMillon         OL         6-4         270         FR-HS         Abilene, Texas (Abilene)           Ni'Jeel Meeking         LB/DE         6-3         205         FR-HS         Farmerville, La. (Union Parrish)           Michael Onyemaobi         DB         6-1         187         FR-HS         Waxahachie, Texas (Waxahachie)           Jalen Reagor         WR         5-11         185         FR-HS         Waxahachie, Texas (Waxahachie) <t< td=""><td>_</td><td>_Terrell Cooper</td><td> DL</td><td>6-2</td><td> 260</td><td></td><td></td></t<>	_	_Terrell Cooper	DL	6-2	260		
George Ellis III         DL         6-2         290         FR-HS         Miramar, Fla. (American Heritage)           Michael Epley         DE         6-3         255         JR-TR         Leander, Texas (Leander)/Tyler JC           Lucas Gravelle         SN         6-0         224         SR-TR         Niagara, N.Y. (Wheatfield)/Washington State           Kerry Johnson         DB         6-1         180         FR-HS         Houston, Texas (Westfield)           Omar Manning         WR         6-2         214         FR-HS         Lancaster, Texas (Lancaster)           Connor Mayes         OL         6-5         330         SR-TR         Van Alstyne, Texas (Van Alstyne)/Minnesota           Coy McMillon         OL         6-4         270         FR-HS         Abilene, Texas (Abilene)           Ni'Jeel Meeking         LB/DE         6-3         205         FR-HS         Farmerville, La. (Union Parrish)           Michael Onyemaobi         DB         6-1         187         FR-HS         Temecula, Calif. (Chaparral)           Jalen Reagor         WR         5-11         185         FR-HS         Waxahachie, Texas (Waxahachie)           Keenan Reed         CB         5-11         180         S0-TR         Tulsa, Okla. (Booker T. Washington)/Northeastern							League City, Texas (Clear Creek)
Michael Epley         DE         6-3         255         JR-TR         Leander, Texas (Leander)/Tyler JC           Lucas Gravelle         SN         6-0         224         SR-TR         Niagara, N.Y. (Wheatfield)/Washington State           Kerry Johnson         DB         6-1         180         FR-HS         Houston, Texas (Westfield)           Omar Manning         WR         6-2         214         FR-HS         Lancaster, Texas (Lancaster)           Connor Mayes         OL         6-5         330         SR-TR         Van Alstyne, Texas (Van Alstyne)/Minnesota           Coy McMillon         OL         6-4         270         FR-HS         Abilene, Texas (Abilene)           Ni'Jeel Meeking         LB/DE         6-3         205         FR-HS         Farmerville, La. (Union Parrish)           Michael Onyemaobi         DB         6-1         187         FR-HS         Temecula, Calif. (Chaparral)           Jalen Reagor         WR         5-11         185         FR-HS         Waxahachie, Texas (Waxahachie)           Keenan Reed         CB         5-11         180         S0-TR         Tulsa, Okla. (Booker T. Washington)/Northeastern Oklahoma A&M           Kenedy Snell         RB         5-8         170         FR-HS         Waxahachie, Texas (Waxaha				6-0	190	FR-HS	Lutcher, La. (Lutcher)
Lucas Gravelle         SN         6-0         224         SR-TR         Niagara, N.Y. (Wheatfield)/Washington State           Kerry Johnson         DB         6-1         180         FR-HS         Houston, Texas (Westfield)           Omar Manning         WR         6-2         214         FR-HS         Lancaster, Texas (Lancaster)           Connor Mayes         OL         6-5         330         SR-TR         Van Alstyne, Texas (Van Alstyne)/Minnesota           Coy McMillon         OL         6-4         270         FR-HS         Abilene, Texas (Abilene)           Ni'Jeel Meeking         LB/DE         6-3         205         FR-HS         Farmerville, La. (Union Parrish)           Michael Onyemaobi         DB         6-1         187         FR-HS         Temecula, Calif. (Chaparral)           Jalen Reagor         WR         5-11         185         FR-HS         Waxahachie, Texas (Waxahachie)           Keenan Reed         CB         5-11         180         S0-TR         Tulsa, Okla. (Booker T. Washington)/Northeastern Oklahoma A&M           Kenedy Snell         RB         5-8         170         FR-HS         Waxahachie, Texas (Waxahachie)           Ezra Tu'ua         DL         6-2         315         JR-TR         Anchorage, Alaska (Dimond)/L-A.							
Kerry Johnson         DB         6-1         180         FR-HS         Houston, Texas (Westfield)           Omar Manning         WR         6-2         214         FR-HS         Lancaster, Texas (Lancaster)           Connor Mayes         OL         6-5         330         SR-TR         Van Alstyne, Texas (Van Alstyne)/Minnesota           Coy McMillon         OL         6-4         270         FR-HS         Abilene, Texas (Abilene)           Ni'Jeel Meeking         LB/DE         6-3         205         FR-HS         Farmerville, La. (Union Parrish)           Michael Onyemaobi         DB         6-1         187         FR-HS         Temecula, Calif. (Chaparral)           Jalen Reagor         WR         5-11         185         FR-HS         Waxahachie, Texas (Waxahachie)           Keenan Reed         CB         5-11         180         SO-TR         Tulsa, Okla. (Booker T. Washington)/Northeastern Oklahoma A&M           Kenedy Snell         RB         5-8         170         FR-HS         Waxahachie, Texas (Waxahachie)           Ezra Tu'ua         DL         6-2         315         JR-TR         Anchorage, Alaska (Dimond)/L.A. Harbor College           La'Kendrick Van Zandt         DB         6-1         200         FR-HS         New Orleans, La. (Joh	_	_ Michael Epley	DE	6-3	255	JR-TR	Leander, Texas (Leander)/Tyler JC
Omar Manning         WR         6-2         214         FR-HS         Lancaster, Texas (Lancaster)           Connor Mayes         OL         6-5         330         SR-TR         Van Alstyne, Texas (Van Alstyne)/Minnesota           Coy McMillon         OL         6-4         270         FR-HS         Abilene, Texas (Abilene)           Ni'Jeel Meeking         LB/DE         6-3         205         FR-HS         Farmerville, La. (Union Parrish)           Michael Onyemaobi         DB         6-1         187         FR-HS         Temecula, Calif. (Chaparral)           Jalen Reagor         WR         5-11         185         FR-HS         Waxahachie, Texas (Waxahachie)           Keenan Reed         CB         5-11         180         S0-TR         Tulsa, Okla. (Booker T. Washington)/Northeastern Oklahoma A&M           Kenedy Snell         RB         5-8         170         FR-HS         Waxahachie, Texas (Waxahachie)           Ezra Tu'ua         DL         6-2         315         JR-TR         Anchorage, Alaska (Dimond)/L.A. Harbor College           La'Kendrick Van Zandt         DB         6-1         200         FR-HS         New Orleans, La. (John Curtis)           Garret Wallow         LB/S         6-2         215         FR-HS         New Orleans, La	_	Lucas Gravelle	SN	6-0	224	SR-TR	Niagara, N.Y. (Wheatfield)/Washington State
Connor Mayes         OL         6-5         330         SR-TR         Van Alstyne, Texas (Van Alstyne)/Minnesota           Coy McMillon         OL         6-4         270         FR-HS         Abilene, Texas (Abilene)           Ni'Jeel Meeking         LB/DE         6-3         205         FR-HS         Farmerville, La. (Union Parrish)           Michael Onyemaobi         DB         6-1         187         FR-HS         Temecula, Calif. (Chaparral)           Jalen Reagor         WR         5-11         185         FR-HS         Waxahachie, Texas (Waxahachie)           Keenan Reed         CB         5-11         180         S0-TR         Tulsa, Okla. (Booker T. Washington)/Northeastern Oklahoma A&M           Kenedy Snell         RB         5-8         170         FR-HS         Waxahachie, Texas (Waxahachie)           Ezra Tu'ua         DL         6-2         315         JR-TR         Anchorage, Alaska (Dimond)/L.A. Harbor College           La'Kendrick Van Zandt         DB         6-1         200         FR-HS         Henderson, Texas (Henderson)           Garret Wallow         LB/S         6-2         215         FR-HS         New Orleans, La. (John Curtis)           Quazzel White         OL         6-3         305         FR-HS         Tacoma, Wash.	_	Kerry Johnson	DB	6-1	180	FR-HS	Houston, Texas (Westfield)
Coy McMillon         OL         6-4         270         FR-HS         Abilene, Texas (Abilene)           Ni' Jeel Meeking         LB/DE         6-3         205         FR-HS         Farmerville, La. (Union Parrish)           Michael Onyemaobi         DB         6-1         187         FR-HS         Temecula, Calif. (Chaparral)           Jalen Reagor         WR         5-11         185         FR-HS         Waxahachie, Texas (Waxahachie)           Keenan Reed         CB         5-11         180         S0-TR         Tulsa, Okla. (Booker T. Washington)/Northeastern Oklahoma A&M           Kenedy Snell         RB         5-8         170         FR-HS         Waxahachie, Texas (Waxahachie)           Ezra Tu'ua         DL         6-2         315         JR-TR         Anchorage, Alaska (Dimond)/L.A. Harbor College           La'Kendrick Van Zandt         DB         6-1         200         FR-HS         Henderson, Texas (Henderson)           Garret Wallow         LB/S         6-2         215         FR-HS         New Orleans, La. (John Curtis)           Quazzel White         OL         6-3         305         FR-HS         Tacoma, Wash. (Lincoln)	_	Omar Manning	WR	6-2	214	FR-HS	Lancaster, Texas (Lancaster)
Ni'Jeel Meeking         LB/DE         6-3         205         FR-HS         Farmerville, La. (Union Parrish)           Michael Onyemaobi         DB         6-1         187         FR-HS         Temecula, Calif. (Chaparral)           Jalen Reagor         WR         5-11         185         FR-HS         Waxahachie, Texas (Waxahachie)           Keenan Reed         CB         5-11         180         S0-TR         Tulsa, Okla. (Booker T. Washington)/Northeastern Oklahoma A&M           Kenedy Snell         RB         5-8         170         FR-HS         Waxahachie, Texas (Waxahachie)           Ezra Tu'ua         DL         6-2         315         JR-TR         Anchorage, Alaska (Dimond)/L.A. Harbor College           La'Kendrick Van Zandt         DB         6-1         200         FR-HS         Henderson, Texas (Henderson)           Garret Wallow         LB/S         6-2         215         FR-HS         New Orleans, La. (John Curtis)           Quazzel White         0L         6-3         305         FR-HS         Tacoma, Wash. (Lincoln)	_	_ Connor Mayes	OL	6-5	330	SR-TR	Van Alstyne, Texas (Van Alstyne)/Minnesota
_ Michael Onyemaobi	_	_ Coy McMillon	0L	6-4	270	FR-HS	Abilene, Texas (Abilene)
_ Michael Onyemaobi	_	Ni'Jeel Meeking	LB/DE	6-3	205	FR-HS	Farmerville, La. (Union Parrish)
_ Jalen Reagor         WR         5-11         185         FR-HS	_						
Keenan Reed       CB       5-11       180       SO-TR       Tulsa, Okla. (Booker T. Washington)/Northeastern Oklahoma A&M         Kenedy Snell       RB       5-8       170       FR-HS       Waxahachie, Texas (Waxahachie)         Ezra Tu'ua       DL       6-2       315       JR-TR       Anchorage, Alaska (Dimond)/L.A. Harbor College         La'Kendrick Van Zandt       DB       6-1       200       FR-HS       Henderson, Texas (Henderson)         Garret Wallow       LB/S       6-2       215       FR-HS       New Orleans, La. (John Curtis)         Quazzel White       0L       6-3       305       FR-HS       Tacoma, Wash. (Lincoln)							
_ Kenedy Snell       RB       5-8       170       FR-HS							
Ezra Tu'ua DL 6-2 315 JR-TR Anchorage, Alaska (Dimond)/L.A. Harbor College La'Kendrick Van Zandt DB 6-1 200 FR-HS Henderson, Texas (Henderson) Garret Wallow LB/S 6-2 215 FR-HS New Orleans, La. (John Curtis) Quazzel White OL 6-3 305 FR-HS Tacoma, Wash. (Lincoln)							
La'Kendrick Van Zandt       DB       6-1       200       FR-HS       Henderson, Texas (Henderson)         Garret Wallow       LB/S       6-2       215       FR-HS       New Orleans, La. (John Curtis)         Quazzel White       OL       6-3       305       FR-HS       Tacoma, Wash. (Lincoln)							
Garret Wallow LB/S6-2215 FR-HS New Orleans, La. (John Curtis) Quazzel White OL6-3305 FR-HS Tacoma, Wash. (Lincoln)							
Quazzel White OL6-3305 FR-HS Tacoma, Wash. (Lincoln)							
	_	Quazzel White	, OL	6-3	305	FR-HS	Tacoma, Wash, (Lincoln)
Christian WilliamsTE6-4230 JR-TROrange, Calif. (Villa Park)/Fullerton College	_						

#### **COACHING STAFF**

Gary Patterson (Kansas State, 1983), Head Coach, 17th season; Jarrett Anderson (New Mexico, 1993), Inside Receivers, 20th season; Rusty Burns (Springfield, 1978), Outside Receivers, 9th season; Sonny Cumbie (Texas Tech, 2004), Co-Offensive Coordinator/Quarterbacks, 4th season; Zarnell Fitch (TCU, 2006), Defensive Line, 4th season; Chad Glasgow (Oklahoma State, 1995), Defensive Coordinator/Safeties, 16th season; Paul Gonzales (UC-Davis, 2007), Cornerbacks, 6th season; Curtis Luper (Stephen F. Austin, 1996), Co-Offensive Coordinator/Running Backs, 5th season; Eric Russell (Idaho, 1991), Director of Player Personnel/Special Teams, 3rd season; Dan Sharp (TCU, 1985), Defensive Line, 26th season; Chris Thomsen (TCU, 1993), Offensive Line, 1st season; Don Sommer (UTEP, 1987), Head Strength and Conditioning Coach, 17th season; Matt Lewis (Marshall, 1996), Director of Operations, 15th season;

# **GARY PATTERSON**

HEAD COACH KANSAS STATE, 1983

17th Season as TCU Head Coach 20th Season Overall at TCU



Since taking over the helm of the Horned Frogs in December 2000, Gary Patterson has become synonymous with TCU football and Fort Worth.

Patterson, the Horned Frogs' all-time winningest coach with 149 victories, led TCU to a 2014 Big 12 championship in just its third season in the conference. TCU has won six conference championships, in three different leagues, under Patterson.

Patterson has won a total of 20 national coach of the year honors in his 16-year head coaching tenure at TCU. His .734 winning percentage (149-54) ranks fifth among active coaches nationally (minimum 10 years). He is also one of just three active coaches with at least 149 victories at their current school.

The Horned Frogs have won at least 10 games in 10 of the last 15 seasons. Included in that stretch are nine 11-win campaigns. Prior to Patterson's arrival on campus in 1998, TCU had just four 10-win seasons in its history.

During his 19 years on campus, including three seasons as defensive coordinator (1998-00), Patterson has seen TCU make 17 bowl appearances. From 2005-08, Patterson led the Horned Frogs to four straight bowl victories for the first time in school history. During that stretch, TCU was one of just seven schools nationally to have an active bowl-game winning streak of at least four in a row.

TCU is 11-6 in bowl games with Patterson on its coaching staff and 9-6 with him as head coach. Prior to Patterson's arrival on campus in 1998, the Horned Frogs had just four bowl wins in their history.

In 16 seasons as a head coach, Patterson has coached 215 all-conference selections, 17 first-team All-Americans, 19 Freshman All-Americans, three Academic All-Americans and a Rhodes Scholar in Caylin Moore. As TCU's head coach, Patterson has had 42 players drafted with a total of 100 in NFL camps.

Patterson's success on the gridiron is also mirrored in the classroom for his players. In eight of the last nine seasons, TCU has been recognized by the American Football Coaches Association (AFCA) as one of the nation's leaders in its graduation rate for student-athletes. TCU was one of just four programs to finish in the top 25 in the final 2010 polls and in the Academic Progress Rate (APR).

Patterson is widely regarded as one of the nation's top defensive minds. Since the NCAA began tracking statistics in 1937, TCU trails only Alabama for the most times leading the nation in total defense. The Crimson Tide have been No. 1 six times, while all five No. 1 rankings (2000, 2002, 2008, 2009, 2010) for the Horned Frogs are in the last 17 seasons under Patterson. From 2008-10, TCU became just the third program in NCAA history to lead the nation in total defense in three consecutive seasons.

TCU is 38-4 as a top-10 team under Patterson, including 27-2 when in the Associated Press or USA Today Top 5. Since 2000, TCU's 25-2 record (.926) as an AP Top 5 team is the best mark nationally.

Patterson received honorable-mention Big 12 Coach of the Year recognition in 2015. Despite having 20 starters sidelined at different points in the season and playing a total of 30 freshmen, which ranked second nationally, TCU posted an 11-2 record. The season culminated with a 47-41 triple-overtime victory over Oregon in the Valero Alamo Bowl. Trailing 31-0 at halftime, the Horned Frogs tied for the largest comeback win in bowl history and the second-largest ever in an FBS game.

Patterson received 10 national coach of the year honors in 2014. He was honored by the Walter Camp Football Foundation, AFCA, Associated Press, Home Depot, ESPN.com, CBSSports.com and Scout.com. He also received the Eddie Robinson Award, Paul "Bear" Bryant Award and Woody Hayes Award.

The third-longest tenured head coach in the nation, Patterson became TCU's career leader in wins with a 56-0 victory over Grambling State in the 2012 season opener, a game that also marked the debut of the new Amon G. Carter Stadium. The previous TCU mark of 109 wins was held by Dutch Meyer (1934-52). The success of the program under his leadership was key in TCU securing an invitation to the Big 12 Conference and the \$164 million rebuild of Amon G. Carter Stadium.

TCU's winning record in its first season in the Big 12 in 2012 came with the Horned Frogs fielding one of the youngest teams in the country. TCU tied for the national lead in most true freshmen played (16) as well as total freshmen (28) seeing the field. Nearly 70 percent of Horned Frogs who received playing time in 2012 were either freshmen or sophomores. TCU led the Big 12 in total defense with just one senior on its entire defensive depth chart.

In August 2011, Patterson was named the nation's top coach by Sports Illustrated and ESPN The Magazine. Sporting News tabbed him in January 2012 as the nation's third-best coach. In leading TCU to back-to-back BCS appearances in the 2009 and 2010 seasons, including a 2011 Rose Bowl championship, Patterson received 10 national coach of the year honors.

Despite losing 26 seniors to graduation off his Rose Bowl championship team, Patterson led a 2011 TCU squad to a third consecutive Mountain West championship. It was the first time the Horned Frogs won a conference title in three straight seasons. TCU was also the first team in MW history to win the league championship in three consecutive campaigns. The 2011 campaign saw TCU record its fourth straight 11-win season and become the only program nationally to reach 11 victories six times in a seven-year span (2005-11).

In 2010, Patterson guided the Horned Frogs to an undefeated season and Rose Bowl championship. TCU finished second in the final polls with a 13-0 record, its first perfect campaign since winning the national championship in 1938. Patterson was named American Football Monthly's 2010 Coach of the Year as he led TCU to its second straight BCS game. Other honors for Patterson included the Exchange Club of Fort Worth recognizing him as Fort Worth's Outstanding Citizen for 2010, while the National Football Foundation's Gridiron Club of Dallas selected him for its 2011 Distinguished Texan Award. Patterson also received the 2010 TCU Chancellor's Staff Award for Outstanding Service.

### **PATTERSON FILE**

Born:	Feb. 13, 1960
Birthplace:	Larned, Kan.
Hometown:	Rozel, Kan.
High School:	Pawnee Heights, Kan. (1978)
Alma Mater:	Kansas State (1983)
	Physical Education
Master's Degree:	Tennessee Tech (1984)
	Educational Administration
Playing Experience:	Dodge City CC (1978-79)
	Kansas State (1980-81)
Married:	Kelsey
Children:	Josh, Cade and Blake

#### **COACHING EXPERIENCE**

1982	Kansas State (Graduate Asst.)
1983-84	Tennessee Tech (Linebackers)
1986	UC Davis (Linebackers)
1987	Cal Lutheran (Defensive Coordinator)
1988	Pittsburg State (Kan.) (Linebackers)
1989-91 S	Sonoma (Calif.) State (Defensive Coordinator)
1992	Oregon Lightning Bolts
1992-94	Utah State (Secondary)
1995	Navy (Secondary)
1996-97N	ew Mexico (Defensive Coordinator/Safeties)
1998-00	TCU (Defensive Coordinator/Safeties)
2000-present	TCU (Head Coach)

1982	Independence Bowl (Kansas State)
1993	Las Vegas Bowl (Utah State)
1997	Insight.com Bowl (New Mexico)
1998	Norwest Sun Bowl (TCU)
1999	Mobile Alabama Bowl (TCU)
2000	GMAC Mobile Alabama Bowl (TCU)
2001	galleryfurniture.com Bowl (TCU)
2002	AXA Liberty Bowl (TCU)
2003	Plains Capital Fort Worth Bowl (TCU)
2005	EV1.net Houston Bowl (TCU)
2006	San Diego County Credit Union Poinsettia Bowl (TCU)
2007	Texas Bowl (TCU)
2008	_ San Diego County Credit Union Poinsettia Bowl (TCU)
2009	Tositos Fiesta Bowl (TCU)
2010	Rose Bow present by Vizio (TCU)
2011	San Diego County Credit Union Poinsettia Bowl (TCU)
2012	Buffalo Wild Wings Bowl (TCU)
2014	Chick-fil-A Peach Bowl (TCU)
2015_	Valero Alamo Bowl (TCU)
2016_	AutoZone Liberty Bowl (TCU)

### **HEAD COACH GARY PATTERSON**

Despite losing two starters in the first two rounds of the NFL Draft and a pair of four-year starters at cornerback, TCU topped the nation in total defense in 2010.

The 2009 campaign saw Patterson selected for nine national coaching honors after leading TCU to a 12-1 record, No. 6 ranking and Fiesta Bowl appearance. The No. 6 spot in the polls in 2009 was TCU's highest season-ending ranking since 1955, when it was also sixth. The Horned Frogs had their first undefeated regular season since their 1938 national championship campaign. Despite losing seven starters to graduation, including three to the NFL, off 2008's No. 1 defense, the Horned Frogs led the nation in 2009 by allowing just 239.7 yards per game. TCU and Florida were the only schools in 2009 to rank in the top 10 nationally in total offense and defense.

Patterson was named National Coach of the Year by the Walter Camp Football Foundation, Associated Press, American Football Coaches Association and Sporting News while also receiving the Bobby Dodd Award, Eddie Robinson Award, Liberty Mutual Coach of the Year Award, George Munger Award and Woody Haves Award.

Patterson guided TCU to an 11-2 record and a No. 7 ranking in the final 2008 AP and USA Today polls. It was the Horned Frogs' highest season-ending appearance in the polls since 1959. Included in the win total were victories over then-undefeated, top-10 teams BYU and Boise State. It was the first time since 1961 that TCU beat two top-10 opponents in the same season. TCU led the nation in total defense (217.8 yards per game) in 2008 for the third time in nine seasons.

An 11-2 record in 2006 included wins over Big 12 opponents Baylor and Texas Tech as well as a 37-7 victory over Northern Illinois in the Poinsettia Bowl. The Horned Frogs' defense ranked second nationally in run defense (60.8 yards per game) and total defense (234.9 yards per game) while placing third in scoring defense (12.3 points per game). TCU won its last eight games in 2006 by an average margin of 24.4 points. During that stretch, the TCU defense allowed per game marks of 10.8 points, 59.6 yards rushing and 185.1 in total offense.

In 2005, Patterson earned Mountain West Coach of the Year honors as he led the Horned Frogs to the conference championship in their first season of league play. It was also TCU's first outright conference championship since 1958. The Horned Frogs posted an 11-1 record for just the fourth 11-win season in school history and the second in three years. TCU also recorded its first undefeated league mark (8-0) dating back to 1938. The Horned Frogs opened and closed the 2005 season with victories over Big 12 teams. Following a 27-24 EV1.net Houston Bowl win over Iowa State, Patterson saw TCU climb to ninth in the USA Today poll and 11th in the Associated Press poll. It was TCU's highest season-ending ranking since 1959. TCU, picked to finish sixth in 2005 preseason MW polls, opened the campaign with a 17-10 victory at No. 5 Oklahoma. It was TCU's first win against an opponent ranked that high since a 6-0 victory over No. 1 Texas in 1961.

Patterson's success in 2005 was achieved while playing a total of 21 redshirt or true freshmen, tying for fourth nationally in that category. The 2005 Horned Frog defense led the nation in turnover margin (+21), interceptions (26) and takeaways (40). The offense set a single-season school record with 50 touchdowns while its 398 points scored ranked second all-time at TCU.

In his first full season as head coach with the

Horned Frogs in 2001, Patterson was 1 of only 8 coaches with no previous Division I head coaching experience to lead their teams to bowl appearances. He proceeded to take the Horned Frogs to a bowl in each of his first three years.

Patterson's 10-2 record and conference championship in the 2002 season earned him Conference USA Coach of the Year accolades. The Horned Frogs finished the season ranked 22nd in the USA Today/ESPN Coaches Poll and 23rd in the Associated Press poll. Eleven of Patterson's career wins came in the Horned Frogs' 2003 campaign, when TCU climbed as high as sixth in the BCS rankings - the highest ranking at that time for a school from a nonautomatic qualifying conference. Under Patterson's guidance, the Horned Frogs got off to a 10-0 start after opening the season ranked 25th in the Associated Press poll. They finished the season 11-2 and ranked in the top 25 for the second year in a row - the first time that had happened at TCU since the 1950s. His leadership of the 2003 squad made him a finalist for both the Eddie Robinson and Bobby Dodd Coach of the Year honors.

Patterson amassed 18 years as an assistant coach, including three with the Horned Frogs, before taking the torch from Dennis Franchione prior to the 2000 GMAC Mobile Alabama Bowl.

In 1998, Patterson's first season at TCU, the Horned Frogs scored a school-record six defensive touchdowns and allowed only 19.6 points per game the fewest points per game in over 30 years. It was accomplished by a team that was 1-10 the previous season.

Patterson's 1999 TCU defense ended the season ranked fifth in the country in total defense. The Horned Frogs posted two shutouts and led the Western Athletic Conference in every major defensive category. In 2000, the Horned Frogs allowed only 245.0 total yards and 9.6 points per game, ranking first in the nation in both categories. He was a finalist for the Frank Broyles National Assistant Coach of the Year award.

Prior to his arrival in Fort Worth, Patterson spent two seasons (1996-97) as the defensive coordinator and safeties coach at New Mexico.

Patterson's defensive acumen dates back to his own playing days at Kansas State, where he played strong safety and outside linebacker for the Wildcats in 1980 and 1981. He served as a graduate assistant in 1982 and received his bachelor's degree in physical education in 1983. He took the linebacker coaching position at Tennessee Tech while earning a master's degree in educational administration in 1984.

Patterson has been part of 20 bowl staffs, including one each with Kansas State, Utah State and New Mexico. The other 17 have come at TCU. Aside from being an accomplished head coach, Patterson is also a skilled guitar player. On several occasions, Patterson has entertained TCU fans with his guitar skills at pep rallies around the Fort Worth area.

A native of Rozel, Kansas, Patterson is married to the former Kelsey Hayes. He has three sons: Josh, Cade and Blake.

#### **FROGS UNDER PATTERSON**

Situation	Record
Score First	104-23
When Opp. Scores First	45-31
Lead at the Half	119-14
Trail at the Half	18-37
Tied at the Half	12-3
Lead After 3 Quarters	125-14
Trail After 3 Quarters	13-35
Tied After 3 Quarters	11-5
Games Decided in OT	7-8
300+ Yards of Offense	135-41
100+ Rushing Yards	143-37
200+ Rushing Yards	83-5
200+ Passing Yards	92-34
300+ Passing Yards	31-12
Win Time of Possession	108-26
Opp. At or Under 300 Total Yards	88-8
Allow 300+ Total Yards	61-46
Opp. Under 100 Rush Yds.	90-13

#### **TCU CAREER COACHING WINS**

No.	Coach	Number
1.	Gary Patterson	149
2.	Dutch Meyer	109
3.	Abe Martin	74
4.	Francis Schmidt	47
5.	Jim Wacker	40

#### **TCU CAREER GAMES COACHED**

<u>No.</u>	Coach	Games
1.	Gary Patterson	203
2.	Dutch Meyer	201
3.	Abe Martin	145
4.	Jim Wacker	100
5.	Pat Sullivan	67

#### **CAREER RECORD BREAKDOWN**

Overall	145-54
vs. Conference Opponents	93-38
vs. Nonconference Opponents	56-10
vs. Ranked Opponents	22-19
Home Games	76-19
Road Games	62-28
Neutral Site Games	11-7
August	2-:
September	49-12
October	46-18
November	39-14
December	11-7
January	2-

Year	School	Won	Lost	Pct.	Bowl
2000	TCU	0	1	.000	Mobile Alabama
2001	TCU	6	6	500	galleryfurniture.com
2002	TCU	10	2	833	Liberty
2003	TCU	11	2	846	Fort Worth
2004	TCU	5	6	455	
2005	TCU	11	1	917	Houston
2006	TCU	11	2	846	Poinsettia
2007	TCU	8	5	615	Texas
2008	TCU	11	2	833	Poinsettia
2009	TCU	12	1	923	Fiesta
2010	TCU	13	0	1.000	Rose
2011	TCU	11	2	846	Poinsettia
2012	TCU	7	6	583	Buffalo Wild Wings
2013	TCU	4	8	333	
2014	TCU	12	1	923	Peach
2015	TCU	11	2	846	Alamo
2016	TCU	6	7	462	Liberty
Totals		149	54	.734	(16 Years)

Totals	149	54	.734	(16 Years
VS. ALL OPPONENTS				
Air Force				
Arizona				
Arkansas				
Army				
Baylor				
Boise State				
BYU				
Cincinnati				
Clemson				
Colorado State				
East Carolina				
Georgia				
Grambling State Houston				
lowa State				
Kansas				
Kansas State				
Louisiana-Monroe				
Louisiana Tech				
LSU				
Louisville				
Memphis				
Michigan State				
Minnesota				
Navy				
Nebraska				
New Mexico				
North Texas				
Northern Illinois				1-
Northwestern				2-
Northwestern State				0-
Oklahoma				2-
Oklahoma State				1-
Ole Miss				1-
Oregon				1-
Oregon State				
Portland State				
Samford				
San Diego State				
				13-
South Dakota State				1-
Southeastern Lousiana				
Southern Miss				
Stanford				
Stephen F. Austin				
Tennessee Tech				
Texas				
Texas A&M				
Texas State				
Texas Tech				3-
Tulano				ქ-
Tulane				2-
UAB				1-
UC Davis				
UNLV				7-
USF				1-
Utah				
Vanderbilt				1-
Virginia				
West Virginia				3-
Wisconsin				
Wyoming				6-
Total				149-5

	1	U	R	N		F	U	5	5
ONE VICTORIES									

Win	Date	Opponent	Site	Score
1	9/1/01	North Texas	Denton, Texas	19-5
25	11/5/03	Louisville	Fort Worth	31-28
50	11/11/06	New Mexico	Albuquerque, N.M	27-21
100	9/17/11	Louisiana-Monroe	Fort Worth	38-17
109*	12/21/11	Louisiana Tech	San Diego, Calif	31-24
110*	9/8/12	Grambling State	Fort Worth	56-0

CAREER ACC	COLADES

Date	Honors
2000	Frank Broyles National Assistant Coach of the Year finalist
2002	Conference USA Coach of the Year
2003	Eddie Robinson Coach of the Year finalist
2003	Bobby Dodd Coach of the Year finalist
2004	Assistant Coach – Hula Bowl
2005	Mountain West Conference Coach of the Year
2009	Nine National Coach of the Year Awards/MWC Coach of the Year
2010	American Football Monthly National Coach of the Year
2014	10 National Coach of the Year Awards/Big 12 Coach of the Year

### VS BANKED OPPONENTS

Date	Opponent	W/L	Score
8/25/01	at Nebraska (4)	L	7-21
11/23/01	Louisville (17)	W	37-22
	Colorado State (23)		
12/23/03	vs Boise State (18)	L	31-34
11/10/04	at Louisville (12)	L	28-55
9/03/05	at Oklahoma (5)	W	17-10
9/16/06	Texas Tech (24)	W	12-3
	at Texas (7)		
9/27/08	at Oklahoma (2)	L	10-35
	BYU (8)		
11/6/08	at Utah (9)		
	vs. Boise State (9)		
10/24/09	at BYU (16)	W	38-7
11/14/09	Utah (16)	W	55-28
1/4/10	vs. Boise State (6)	L	10-17
9/4/10	vs. Oregon State (22)	W	30-21
	at Utah (5)		
1/11/11	vs. Wisconsin (5)	W	21-19
11/12/11	at Boise State (5)	W	35-34
10/20/12	Texas Tech (18)	L 30T	53-56
11/3/12	at West Virginia (23)	W 20T	39-38 (20T
11/10/12	Kansas State (3)	L	10-23
11/22/12	at Texas (18)		20-13
12/1/12	Oklahoma (12)		17-24
8/31/13	vs. LSU (12)		27-37
	Oklahoma (11)		
10/19/13	Oklahoma State (21)		10-24
11/30/13	Baylor (9)		38-41
10/4/14	Oklahoma (4)		37-33
10/11/14	at Baylor (5)		58-61
10/18/14	Oklahoma State (15)		42-9
11/1/14	at West Virginia (20)	W	31-30
11/8/14	Kansas State (7)		41-20
12/31/14	vs. Ole Miss (9)		42-3
	at Oklahoma State (14)		
	at Oklahoma (7)		
11/27/15	Baylor (7)	W 20T	28-21
1/2/16	vs. Oregon (15)	W 30T	Δ7-Δ1
10/22/16	at West Virginia (12)		10-3/
11/19/16	Oklahoma State (13)		
41 Games			22-19 (.537

Bowl	Opponent	W/I	Score
2000 Mobile Alabama			
2001 galleryfurniture.com			
2002 Liberty			
2003 Fort Worth		L	31-34
2005 EV1.net Houston		W	27-24
2006 Poinsettia	Northern Illinois	W	37-7
2007 Texas		W	20-13
2008 Poinsettia	Boise State	W	17-16
2009 Fiesta	Boise State	L	10-17
2010 Rose		W	21-19
2011 Poinsettia	Louisiana Tech	W	31-24
2012 Buffalo Wild Wings	Michigan State	L	16-17
2014 Chick-fil-A Peach Bowl	Ole MIss	W	42-3
2015 Valero Alamo Bowl	Oregon	W 30T	47-41
2016 AutoZone Liberty Bowl	Georgia	L	23-31
15 Bowls	-		9-6 (.600)

### INDIVIDUAL HONORS UNDER PATTERSON

TED HENDRICKS AWARD Jerry Hughes (2009)

LOTT TROPHY Jerry Hughes (2009)

RIMINGTON TROPHY Jake Kirkpatrick (2010)

**RUDY AWARD** 

Drew Combs (2008)

**EARL CAMPBELL AWARD** Trevone Boykin (2014)

RHODES SCHOLAR Caylin Moore (2016)

**FIRST TEAM** ALL-AMERICAN (17)

LaMarcus McDonald (2002) Nick Browne (2003) Cory Rodgers (2005) Jerry Hughes (2008) Jerry Hughes (2009) Jake Kirkpatrick (2009) Daryl Washington (2009) Tank Carder (2010) Wayne Daniels (2010) Teiav Johnson (2010) Jeremy Kerley (2010) Jake Kirkpatrick (2010) Greg McCoy (2011) Jason Verrett (2012) Jason Verrett (2013) Paul Dawson (2014) Josh Doctson (2015)

#### SECOND TEAM ALL-AMERICAN (4)

Jason Verrett (2012) Trevone Boykin (2014) Trevon Boykinh (2015) Jaden Oberkrom (2015)

#### **FRESHMAN** ALL-AMERICAN (19)

Lonta Hobbs (2002) Robert Merrill (2003) Cory Rodgers (2003) Herb Taylor (2003) Tommy Blake (2004) Aaron Brown (2005) Jason Phillips (2005) Nick Sanders (2006) Andy Dalton (2007) Kelly Griffin (2007) Tanner Brock (2009) Josh Boyce (2010) Stansly Maponga (2010) David Johnson (2011) Devonte Fields (2012) Fthan Perry (2012) Cameron Echols-Luper (2013) Ranthony Texada (2014) KaVontae Turpin (2015)

#### **ACADEMIC** ALL-AMERICAN (3)

Nick Browne (2002) Nick Browne (2003) Bart Johnson (2010)

#### CONFERENCE OFFENSIVE PLAYER OF THE YEAR (3)

Andy Dalton (2009) Andy Dalton (2010) Trevone Boykin (2014)

#### CONFERENCE **DEFENSIVE PLAYER** OF THE YEAR (9)

LaMarcus McDonald (2002) Tommy Blake (2005) Jerry Hughes (2008) Jerry Hughes (2009) Tank Carder (2010) Tank Carder (2011) Devonte Fields (2012)

Jascon Verrett (2013) Paul Dawson (2014)

#### CONFERENCE SPECIAL TEAMS PLAYER OF THE YEAR (4)

Nick Browne (2003) Jeremy Kerley (2009) Jeremy Kerley (2010) Greg McCoy (2011)

#### CONFERENCE FRESHMAN OF THE YEAR (3)

Lonta Hobbs (2002) Aaron Brown (2005) Devonte Fields (2012)

#### FIRST TFAM ALL-CONFERENCE (72)

Victor Payne (2001) Nick Browne (2002) Jason Goss (2002) LaMarcus McDonald (2002) Jamal Powell (2002) Bo Schobel (2002) Anthony Alabi (2003) Nick Browne (2003) Chad Pugh (2003) Bo Schobel (2003) Anthony Alabi (2004) Marvin Godbolt (2004) Cody McCarty (2004) Tommy Blake (2005) Quincy Butler (2005) Chase Ortiz (2005) Cory Rodgers (2005) Herb Taylor (2005) Michael Toudouze (2005) Tommy Blake (2006) Brian Bonner (2006) Chase Ortiz (2006) Jason Phillips (2006) Herb Taylor (2006) Marvin White (2006) Brian Bonner (2007) Chase Ortiz (2007) Robert Henson (2008) Stephen Hodge (2008) Jerry Hughes (2008) Jeremy Kerley (2008) Jason Phillips (2008) Blake Schlueter (2008) Marcus Cannon (2009) Andy Dalton (2009) Ross Evans (2009) Jerry Hughes (2009) Jeremy Kerley (2009) Marshall Newhouse (2009) Rafael Priest (2009) Nick Sanders (2009) Daryl Washington (2009) Tanner Brock (2010) Marcus Cannon (2010) Tank Carder (2010) Andy Dalton (2010) Wayne Daniels (2010) Tejay Johnson (2010) Jeremy Kerley (2010) Jake Kirkpatrick (2010) Ed Wesley (2010) Josh Boyce (2011) Tank Carder (2011) Kyle Dooley (2011) Blaize Foltz (2011) Stansly Maponga (2011) Greg McCoy (2011) Devonte Fields (2012) Stansly Maponga (2012) Jason Verrett (2012) Jason Verrett (2013) Trevone Boykin (2014) Paul Dawson (2014) Chris Hackett (2014) Jaden Oberkrom (2014) Josh Carraway (2015) Josh Doctson (2015) Joey Hunt (2015) Derrick Kindred (2015)

Davion Pierson (2015)

Josh Carraway (2016)

Travin Howard (2016)

#### SECOND TEAM ALL-CONFERENCE (67) LaMarcus McDonald (2001)

Jason Goss (2001)

Chad Pugh (2001) LaTarence Dunbar (2002) Kenneth Hilliard (2002) Chad Pugh (2002) John Turntine (2002) Reggie Harrell (2003) Chase Johnson (2003) Robert Merrill (2003) Mark Walker (2003) Martin Patterson (2004) Drew Coleman (2005) Stephen Culp (2005) Chris Manfredini (2005) Jeremy Modkins (2005) Jason Phillips (2005) Ranorris Ray (2005) Jeff Ballard (2006) Brian Bonner (2006) Aaron Brown (2006) Matty Lindner (2006) Stephen Hodge (2007) Jason Phillips (2007) David Roach (2007) Blake Schlueter (2007) Steven Coleman (2008) Cody Moore (2008) Marshall Newhouse (2008) Matt Panfil (2008) Rafael Priest (2008) Tank Carder (2009) Wayne Daniels (2009) Cory Grant (2009) Tejay Johnson (2009) Jake Kirkpatrick (2009) Joseph Turner (2009) Cory Grant (2010) Colin Jones (2010) Jeremy Kerley (2010) Stansly Maponga (2010) Jason Teague (2010) Kenny Cain (2011) Tekerrein Cuba (2011) Ross Evans (2011) Casey Pachall (2011) Kenny Cain (2012) Sam Carter (2012) Blaize Foltz (2012) Chucky Hunter (2012) Sam Carter (2013) Chucky Hunter (2013) Sam Carter (2014) Josh Doctson (2014) Aaron Green (2014) Joey Hunt (2014) Chucky Hunter (2014) Halapoulivaati Vaitai (2014) Kevin White (2014)

Trevone Boykin (2015)

Jaden Oberkrom (2015) Halapoulivaati Vaitai (2015) Aaron Curry (2016) Denzel Johnson (2016) Nick Orr (2016) Austin Schlottmann (2016) Ty Summers (2016)

### THIRD TEAM ALL-CONFERENCE (7)

Marvin Godbolt (2003) Robert Pollard (2003) Corv Rodgers (2003) Reggie Harrell (2004) Chase Johnson (2004) Cory Rodgers (2004) Mark Walker (2004)

### HONORABLE MENTION ALL-CONFERENCE (69)

Jeff Ballard (2005) Aaron Brown (2005) Robert Henson (2005) Robert Merrill (2005) Cory Rodgers (2005) Marvin White (2005) Robert Henson (2006) Lonta Hobbs (2006) Chris Manfredini (2006) Blake Schlueter (2006) Robert Henson (2007) Chris Manfredini (2007) Marshall Newhouse (2007) Rafael Priest (2007) Derek Wash (2007) Aaron Brown (2008) Marcus Cannon (2008) Andy Dalton (2008) Anson Kelton (2008) Nick Sanders (2008) James Vess (2008) Jimmy Young (2008) Evan Frosch (2009) Antoine Hicks (2009) Jeremy Kerley (2009) Ed Wesley (2009) Jimmy Young (2009) Evan Frosch (2010) D.J. Yendrey (2010) Jimmy Young (2010) Logan Brock (2011) Johnny Fobbs (2011) Antoine Hicks (2011) Waymon James (2011) Greg McCoy (2011) Matthew Tucker (2011) Jason Verrett (2011) Ed Wesley (2011) D.J. Yendrey (2011) Josh Boyce (2012) BJ Catalon (2012) Skye Dawson (2012) Tayo Fabulujue (2012) James Fry (2012) Jaden Oberkrom (2012) Elisha Olabaode (2012)

Ethan Perry (2012)

Eric Tausch (2012) Matthew Tucker (2012) B.J. Catalon (2013) Jaden Oberkrom (2013) Kevin White (2013) B.J. Catalon (2014) Cameron Echols-Luper (2014) Tayo Fabuluje (2014) Derrick Kindred (2014) Kolby Listenbee (2014) Davion Pierson (2014) Aaron Green (2015) Travin Howard (2015) Denzel Johnson (2015) Kolby Listenbee (2015) Ty Summers (2015) Mike Tuaua (2015) KaVontae Turpin (2015) Kyle Hicks (2016) Adam Nunez (2016) Ranthony Texada (2016) KaVontae Turpin (2016)

#### CONFERENCE ALL-FRESHMAN TEAM (7)

Marvin Godbolt (2001) Lonta Hobbs (2002) Ranorris Ray (2002) Robert Merrill (2003) Cory Rodgers (2003) Herbert Taylor (2003) Tommy Blake (2004)

NFL CAMPS (100) Anthony Alabi Jonathan Anderson Tommy Blake Brian Bonner Josh Boyce Trevone Boykin Zach Bray Logan Brock Braylon Broughton Aaron Brown Quincy Butler Marcus Cannon Tank Carder Sam Carter B.J. Catalon Josh Carraway Curtis Clay Drew Coleman Aviante Collins Andy Dalton Paul Dawson Skye Dawson Michael DePriest Josh Doctson James Dunbar La Tarence Dunbar Tayo Fabuluje Zarnell Fitch Blaize Foltz Evan Frosch Jason Goss Deanté Gray Aaron Green

David Hawthorne Robert Henson Antoine Hicks Kenneth Hilliard Stephen Hodge Reggie Holts Jerry Hughes Joey Hunt Chucky Hunter Kenny Illoka Waymon James Bart Johnson Chase Johnson Denzel Johnson Colin Jones Jeremy Kerley Derrick Kindred Terrell Lathan Matty Lindner Kolby Listenbee Adrian Madise Marcus Mallet Stansly Maponga Cody McCarty Greg McCoy La Marcus McDonald James McFarland Jeremy Modkins Jamelle Naff Marshall Newhouse Jaden Oberkrom Jeff Olson Chase Ortiz Martin Patterson Jason Phillips Robert Pollard David Porter Jamal Powell Rafael Priest Ranorris Rav Jared Retkofsky Nick Richmond David Roach Corv Rodgers Zach Roth Tyrone Sanders Blake Schlueter Bo Schobel Matt Schobel Ja'Juan Story Herb Taylor Jason Teague Michael Toudouze Matthew Tucker John Turntine Halapoulivaati Vaitai Jason Verrett Daryl Washington Ed Wesley Kevin White Marvin White Malcolm Williams Jimmy Young

Clint Gresham

Chris Hackett

Reggie Harrell

Tye Gunn





# **SONNY CUMBIE**

### CO-OFFENSIVE COORDINATOR/ QUARTERBACKS

4th Season at TCU Texas Tech. 2004

Sonny Cumbie joined the TCU football staff as cooffensive coordinator and quarterbacks coach in December

In each of his first two seasons, the Horned Frogs offensive attack ranked among the nation's best.

In 2015, for the second straight year, TCU set singleseason school records in several major statistical categories. Additionally, the Horned Frogs ranked third nationally in total offense (562.8 yards per game) and seventh in scoring (42.1 points per game).

Cumbie was instrumental in the development of Trevone Boykin into a two-time All-American and two-time finalist for the Davey O'Brien Award. Boykin, who earned 2014 Big 12 Offensive Player of the Year honors, was fourth in Heisman Trophy voting as a junior while tying for ninth as a senior in 2015. He signed with the Seattle Seahawks.

In the 2016 Valero Alamo Bowl, Cumbie was key in quarterback Bram Kohlhausen rallying the Horned Frogs from a 31-0 halftime deficit to a 47-41 triple-overtime victory over Oregon. Making his first collegiate start, Kohlhausen earned Valero Alamo Bowl Offensive Most Valuable Player honors while also being named to the Associated Press All-Bowl Team after completing 28-of-45 passes for 351 yards and two touchdowns to go with two rushing scores.

In his first season at TCU, Cumbie helped the Horned Frogs become the nation's most improved offense in total yards (+188.2 ypg) and scoring (+21.4 ppg). TCU's 21.4 points per game improvement broke the Big 12 record of 19.1 set by Oklahoma in 1999 (35.8; 16.7, 1998) and was the largest improvement by any team since Northwestern went up 24.0 points between 1999-00.

The 2014 Horned Frogs ranked second in the nation in scoring (46.5 ppg) and tied for fifth in total offense (533.0 ypg). TCU set 26 school records for offense in winning its first Big 12 championship as well as the Chick-fil-A Peach Bowl.

Cumbie came to the Horned Frogs after serving four seasons as an assistant coach at Texas Tech. He was cooffensive coordinator and outside receivers coach in 2013.

Cumbie stepped into a play-calling role as interim offensive coordinator when the Red Raiders totaled 429 yards in a 34-31 win over Minnesota in the 2012 Meineke Car

In 2012, Cumbie coached a pair of 1,000-yard receivers in Darrin Moore and Eric Ward. The 2011 Red Raiders

featured the seventh-best passing offense in the nation with 4,145 yards. A total of 13 different receivers had 10 or more catches over the course of the campaign. In Cumbie's first season in 2010, the Red Raiders totaled 4,146 receiving yards and 39 touchdowns.

During his years as a student-athlete at Texas Tech, Cumbie worked diligently and waited patiently for his chance to serve as a starting quarterback. That opportunity came in 2004, when he led the Red Raiders to an 8-4 record. Texas Tech twice reached the 70-point mark. Cumbie capped the season by passing for 520 yards and earning Holiday Bowl Most Valuable Player honors in a 45-31 victory over No. 4 California. The 520 yards remain a Holiday Bowl record. Cumbie finished the season with 4,472 yards passing, the fifth-best total in school history and seventh best all-time in the NCAA. Cumbie received All-Big 12 honors on the field and in the classroom. He has a bachelor's degree in history.

Following graduation, Cumbie went on to play for the Los Angeles Avengers of the Arena Football League. As a rookie in 2006, he started 12 games and set a franchise record for most passes attempted without an interception (252). He was named to the AFL All-Rookie Team and was a finalist for Rookie of the Year. Upon completion of the 2006 season, Cumbie was signed by the Baltimore Ravens. Cumbie was back in the AFL in 2007, passing for 83 touchdowns in leading the Avengers to their first playoff victory in franchise history.

From 2005-09, during the AFL's off seasons, Cumbie served on the Texas Tech Sports Network as an analyst.

After the AFL ceased operations before the start of the 2009 season, Cumbie became the head coach and director of player personnel for the San Angelo Stampede of the Indoor Football League, Four games into the season, Cumbie added starting quarterback to his list of responsibilities. As he did with the Avengers, Cumbie led the Stampede to the playoffs and their first postseason win.

Cumbie and his wife, Tamra, are both natives of Snyder, Texas. They have two sons: Grey and Hays.

### **CUMBIE FILE**

Born:	Aug. 8, 1981
Hometown:	Snyder, Texas
Married:	Tamra
Children:	Grey, Hays
Alma Mater:	Texas Tech (2004)

#### **PLAYING EXPERIENCE**

2001-04	Texas Tech
2006-08	Los Angeles Avengers
2009	San Angelo Stampede

#### **COACHING EXPERIENCE**

2009	San Angelo Stampede (Head Coach/
	Director of Player Personnel)
2010-12	Texas Tech (Inside Receivers)
2013	Texas Tech (Co-Offensive Coordinator/
	Outside Receivers)
2014-present	TCU (Co-Offensive Coordinator/

Quarterbacks)

2001*	Sylvania Alamo Bowl (Texas Tech)
2002*	Mazda Tangerine Bowl (Texas Tech)
2003*	EV1.net Houston Bowl (Texas Tech)
2004*	Pacific Holiday Bowl (Texas Tech)
2010	Valero Alamo Bowl (Texas Tech)
2011	TicketCity Bowl (Texas Tech)
2012	Meineke Car Care Bowl of Texas (Texas Tech)
2014	Chick-fil-A Peach Bowl (TCU)
2015	Valero Alamo Bowl (TCU)
2016	AutoZone Liberty Bowl (TCU)
*as player	



# **CURTIS LUPER**

### CO-OFFENSIVE COORDINATOR/ RUNNING BACKS

5th Season at TCU Stephen F. Austin, 1996

Curtis Luper joined the TCU football staff in January 2013 and was promoted to co-offensive coordinator in February 2017

After serving as TCU's wide receivers coach in 2013, Luper was named the Horned Frogs' running backs coach in 2014. Three TCU tailbacks (B.J. Catalon, Aaron Green and Trevorris Johnson) topped the 100-yard mark over the course of the season with Green a second-team All-Big 12 calesties.

In 2015, Green became the Horned Frogs' first 1,000-yard rusher since 2010 and earned All-Big 12 recognition in the process. He signed with the Los Angeles Rams. The 2016 campaign saw Kyle Hicks also top the 1,000-yard mark and receive All-Big 12 accolades. It marked the first time since 2002-03 that TCU had back-to-back seasons with a 1,000-yard rusher. Hicks became the first Horned Frog since Basil Mitchell in 1996 to lead the team in both rushing (1,042) and receiving (47 receptions).

Luper's time as running backs coach has seen the Horned Frogs' offense rank among the nation's best.

In 2015, for the second straight year, TCU set singleseason school records in several major statistical categories. Additionally, the Horned Frogs ranked third nationally in total offense (562.8 yards per game) and seventh in scoring (42.1 points per game).

Luper came to TCU after four years as running backs coach and recruiting coordinator at Auburn. He was on staff for the Tigers' 2010 national championship.

During his time at Auburn, Luper consistently produced some of the nation's highly ranked recruiting classes. He also helped the Tigers register back-to-back seasons of record-breaking offensive production and a pair of 1,000-yard rushers.

Auburn's rushing attack led the Southeastern Conference and ranked fifth in the nation with an average of 284.8 yards per game during the Tigers' 2010 national championship season. Auburn then set a school record with 3,987 rushing yards in 2011. The 2010 Tigers set team records for points (577) and total offense (6,989 yards) for the second consecutive year.

Luper tutored running back Michael Dyer to an Auburn freshman record 1,093 rushing yards in the 2010 season and Offensive Most Valuable Player honors in the 2011 BCS National Championship Game. Dyer was a Freshman All-SEC selection and second-team Freshman All-American. Dyer rushed for 1,242 yards and 10 touchdowns in the 2011 campaign.

In recruiting, Luper helped bring in classes that were consistently ranked in the top 10 nationally by ESPN, Rivals. com and Scout.com. Auburn signed a consensus top-five class in 2010. For his efforts, Luper was named by Rivals to its list of the top 25 recruiters in the nation and one of the top 10 recruiters in the SEC.

In 2009, the Auburn offense set numerous single-season school records, including points (433) and total offense (5,613 yards). Luper coached running back Ben Tate who rushed for 1,362 yards and was a semifinalist for the Doak Walker Award.

Prior to his arrival at Auburn, Luper served as Oklahoma State's running backs coach from 2005-08. He was also the assistant head coach for player development during his last two seasons with the Cowboys.

Under Luper, the OSU running attack led the Big 12 in rushing each of his last three seasons. As an assistant coach at New Mexico (2002-04), Luper coached the Mountain West's career rushing leader in DonTrell Moore. A native of Sherman, Texas, Luper started his coaching career at Stephen F. Austin (1995-96).

Luper began his playing days at Oklahoma State (1984-87). From 1988-92, he served as an air traffic controller for the United States Army.

During his tenure in the Army, Luper spent eight months combined at Fort McClellan in Anniston, Ala., and Fort Rucker near Enterprise, Ala.

Luper completed his eligibility at Stephen F. Austin as an All-Southland Conference running back in 1993 with a team high 1,054 rushing yards and nine touchdowns. He signed with the Houston Oilers following his senior season.

Luper earned his bachelor's degree in communications from Stephen F. Austin in 1996 and master's degree in communications from SFA in 1998. He is working on the dissertation for his doctoral degree in educational leadership from Texas A&M-Commerce.

Luper and his wife, Nikki, have three daughters, A'rielle, Charitie and Cheyenne, and two sons, Cameron and Chancellor.

### **LUPER FILE**

Born:	Jan. 12, 1966
Hometown:	Sherman, Texas
Married:	Nikki
Children:	A'rielle, Cameron, Chancellor,
	Charitie, Cheyenne
Alma Mater:	Stephen F. Austin (1996)
Master's Degree:	Stephen F. Austin (1998)

#### **PLAYING EXPERIENCE**

1984-87	Oklahoma State
1993	Stephen F. Austin

#### **COACHING EXPERIENCE**

1995-97	Stephen F. Austin (Graduate Assistant)
1999-01	_Texas A&M-Commerce (Defensive Backs)
2002-04	New Mexico (Running Backs)
2005-08	Oklahoma State (Running Backs)
2009-12	Auburn (Running Backs)
2013	TCU (Wide Receivers)
2014-16	TCU (Running Backs)
2017-present	TCU (Co-Offensive Coordinator/
	Running Backs)

2002	SEGA Sports Las Vegas Bowl (New Mexico)
2003	Las Vegas Bowl (New Mexico)
2004	Emerald Bowl (New Mexico)
2006	_ PetroSun Independence Bowl (Oklahoma State)
2007	Insight Bowl (Oklahoma State)
2008	Pacific Life Holiday Bowl (Oklahoma State)
2009	Outback Bowl (Auburn)
2010	Tositos BCS National Championship Game (Auburn)
2011	Chick-fil-A Bowl (Auburn)
2014	Chick-fil-A Peach Bowl (TCU)
2015	Valero Alamo Bowl (TCU)
2016	AutoZone Liberty Bowl (TCU)





# **CHAD GLASGOW**

### **DEFENSIVE COORDINATOR/ SAFETIES**

16th Season at TCU Oklahoma State, 1995

Chad Glasgow, a member of Gary Patterson's first staff at TCU, returned in 2012 as the Horned Frogs' safeties coach following a one-year stint as defensive coordinator at Texas

Glasgow became the Horned Frogs' defensive coordinator in 2016 after being promoted to co-defensive coordinator in February 2015.

Glasgow has coached 25 all-conference selections at safety at TCU, including 2010 consensus first-team All-American and Jim Thorpe Award finalist Tejay Johnson. Sam Carter was a 2014 semifinalist for the Jim Thorne Award.

Ten safeties in Glasgow's last 10 years at TCU signed NFL contracts. The latest was Denzel Johnson with the Tennessee Titans in 2017.

All three starting TCU safeties in 2016 received postseason honors. Johnson and Nick Orr were All-Big 12, while Niko Small was selected as the AutoZone Liberty Bowl Most Outstanding Defensive Player for TCU.

The 2015 season saw Derrick Kindred earn first-team All-Big 12 honors as well as being an SI.com honorable-mention All-American. He was a fourth-round draft pick of the Cleveland Browns. Johnson, in his first season as a starter, was also All-Big 12.

In 2014, all three TCU safeties (Carter, Chris Hackett and Kindred) earned All-Big 12 honors. Hackett, a freeagent signee of the Tampa Bay Buccaneers, had seven interceptions to lead the Big 12 and tie for fourth nationally.

Glasgow, a 2010 National Defensive Backs Coach of the Year by FootballScoop.com, was part of a TCU staff that helped the Horned Frogs lead the nation in total defense in each of the final three seasons (2008-10) of his first tenure with the program.

Glasgow made an immediate impact upon his return to the Horned Frogs in 2012. TCU led the Big 12 in defense with all three starting safeties receiving postseason honors. Carter was second-team All-Big 12, Elisha Olabode was an honorable-mention selection and Hackett earned Freshman All-America accolades

Carter and Hackett received All-Big 12 recognition in 2013

The 2011 Rose Bowl champion and second-ranked Horned Frogs, who topped the country in six defensive categories, became just the third team in NCAA history to lead the nation in total defense in three consecutive seasons (Toledo, 1969-71; Oklahoma, 1985-87).

Despite losing two starters in the first two rounds of the NFL draft and a pair of four-year starters at cornerback, TCU's total defensive numbers improved in 2010 from the previous season.

The Horned Frogs allowed just 228.5 yards per game, 26.2 yards less than runner-up Boise State (254.7).

In addition to total defense, TCU also led the nation in scoring defense (12.0 points), pass defense (128.8 yards), pass defense efficiency (94.9 rating), opponent third-down conversion percentage (24.1) and fewest first downs allowed per game (12.0). TCU's defense also topped the country in three-and-outs per game (6.0).

Colin Jones was a sixth-round pick of the San Francisco 49ers in 2011 and a key special teams performer as the 49ers reached the NFC Championship game

Stephen Hodge, who led the nation in sacks by a defensive back with eight in 2007, was a sixth-round draft pick by the Dallas Cowboys in 2009.

Hodge and David Roach earned All-Mountain West honors in 2007, Roach and Brian Bonner signed 2008 freeagent contracts with the New Orleans Saints and San Diego Chargers, respectively.

In 2006, Marvin White was first-team All-MW and later a fourth-round draft pick of the Cincinnati Bengals. Bonner was a second-team All-MW selection.

White and Jeremy Modkins, who signed with the Cleveland Browns as a free agent, were All-MW in 2005.

Since arriving at TCU, Glasgow also tutored allconference safeties Kenneth Hilliard, a free-agent signee with the Buffalo Bills, and Marvin Godbolt, who inked a professional contract in the Canadian Football League.

Glasgow coached safeties, including 2000 Southland Conference Player of the Year C.J. Carroll, at Southwest Texas State from 1998-00.

Prior to his stint at Southwest Texas State, Glasgow spent one year at Illinois State as the linebackers coach

Glasgow also had coaching stops as a graduate assistant at both Oklahoma State (1994-95) under Bob Simmons and New Mexico (1996) with Dennis Franchione. Patterson was the Lobos' defensive coordinator that season.

A three-year letterwinner, Glasgow played linebacker at Oklahoma State. He earned a bachelor's degree from OSU in husiness administration in 1995

Glasgow and his wife, Maida, were married in March 2010. The couple has four sons: Brance, Colt, Dayne and Breck. Brance and Colt are twins.

### **GLASGOW FILE**

Born:	Jan. 18, 1972
Hometown:	Woodward, Okla.
Married:	Maida
Children:	Brance, Colt, Dayne, Breck
Alma Mater:	Oklahoma State (1995)

#### **PLAYING EXPERIENCE**

1990-93 Oklahoma State

#### **COACHING EXPERIENCE**

1994-95	_ Oklahoma State (Graduate Assistant)
1996	New Mexico (Graduate Assistant)
1997	Illinois State (Linebackers)
1998-00	Southwest Texas (Safeties)
2001-11	TCU (Safeties)
2011	Texas Tech (Defensive Coordinator)
2012-14	TCU (Safeties)
2015	TCU (Co-Defensive Coordinator/
	Safeties)
2016-present	TCU (Defensive Coordinator/
	0-6-61

2001	galleryfurniture.com Bowl (TCU)
2002	AXA Liberty Bowl (TCU)
2003	Plains Capital Fort Worth Bowl (TCU)
2005	EV1.net Houston Bowl (TCU)
2006	San Diego County Credit Union Poinsettia Bowl (TCU)
2007	Texas Bowl (TCU)
2008	San Diego County Credit Union Poinsettia Bowl (TCU)
2009	Tostitos Fiesta Bowl (TCU)
2010	Rose Bowl presented by Vizio (TCU)
2012	Buffalo Wild Wings Bowl (TCU)
2014	Chick-fil-A Peach Bowl (TCU)
2015	Valero Alamo Bowl (TCU)
2016	AutoZone Liberty Bowl (TCU)



# **JARRETT ANDERSON**

### **INSIDE WIDE RECEIVERS**

20th Season at TCU New Mexico, 1993

After coming to TCU as a graduate assistant, Jarrett Anderson is in his 20th year overall with the Horned Frogs.

Anderson moved to inside receivers coach in 2017 after serving the previous three seasons as the offensive line coach.

In each of his three seasons with the offensive line, the Horned Frogs' attack ranked among the nation's best. The 2016 unit was led by second-team All-Big 12 selection Austin Schlottmann and Minnesota Vikings signee Aviante Collins.

In 2015, for the second straight year, TCU set singleseason school records in several major statistical categories. Additionally, the Horned Frogs ranked third nationally in total offense (562.8 yards per game) and seventh in scoring (42.1 points per game).

Center Joey Hunt and offensive tackle Halapoulivaati Vaitai received All-Big 12 recognition for the second consecutive season in 2015 and were NFL draft picks. Vaitai went in the fifth round to the Philadelphia Eagles, while Hunt was a sixth-round selection of the Seattle Seahawks.

In Anderson's first season with the offensive line, tackle Tayo Fabuluje earned All-Big 12 recognition and was a sixth-round draft pick of the Chicago Bears.

In February 2009, Anderson was promoted to co-offensive coordinator. He also became the running backs coach after serving as wide receivers coach the previous eight seasons (2001-08).

Anderson helped mentor true freshman B.J. Catalon in 2012 into becoming TCU's leading rusher with 582 yards. Catalon was also honorable mention for Big 12 Offensive Freshman of the Year.

In both of Anderson's first two seasons as a coordinator, TCU set single-season school records for touchdowns, points scored and first downs while also ranking among the nation's most productive units. The Horned Frogs won 25 of 26 games and made back-to-back BCS appearances, including winning the 2011 Rose Bowl.

With Anderson's guidance in 2011, Ed Wesley, Matthew Tucker and Waymon James earned honorable mention All-Mountain West honors as all three rushed for more than 700



yards.

In 2010, Anderson helped direct TCU to single-season school marks in touchdowns (73), points scored (541), total offense (6,199 yards) and first downs (327). The Horned Frogs ranked fourth nationally in scoring (41.6 points per game), sixth in passing efficiency (166.9), 10th in rushing (247.4 yards per game) and 12th in total offense (476.9 yards per game).

As a sophomore in 2010, Wesley ran for 1,078 yards to become TCU's first 1,000-yard rusher since 2003. He was a first-team All-Mountain West selection and one of 10 semifinalists for the Doak Walker Award as the nation's top running back.

Wesley, Tucker and James all recorded 100-yard games in the 2010 campaign.

In 2009, the Horned Frogs established previous singleseason school marks for points scored (498), total offense (5,937 yards), touchdowns (65) and first downs (311).

TCU ranked fifth nationally in rushing offense (239.5 yards per game) and scoring (38.3 points per game) while placing seventh in total offense (456.7 yards per game) and eighth in passing efficiency (154.1).

Anderson helped mentor Tucker and Wesley into being the Frogs' second- and third-leading rushers with 676 and 638 yards, respectively. Those totals represented the fifthand sixth-best rushing totals by a freshman in TCU history.

In 2008, Jimmy Young became the first TCU wide receiver to be named All-Mountain West Conference. Young had 988 yards receiving to narrowly miss just the second 1,000-yard season in TCU history. His 59 receptions tied for the fourth-best total on the Froos' single-season chart.

Under Anderson's tutelage, three TCU receivers in eight years were drafted by NFL teams.

Cory Rodgers was a fourth-round pick by Green Bay in 2006. Adrian Madise and LaTarence Dunbar were selected in the fifth and sixth rounds in 2003 by Denver and Atlanta, respectively. All three finished their careers in the top 10 of various TCU receiving categories.

Reggie Harrell, who signed as a free agent with Dallas, became TCU's first 1,000-yard receiver in 2003. During his three-year career, Rodgers tied Mike Renfro's career TCU mark of 17 receiving touchdowns. Both Harrell and Rodgers rank among the top 10 in school history in career receptions and yards while earning all-conference recognition.

In 2006, Quentily Harmon closed his career as TCU's ninth-leading receiver with 111 catches. In addition, Michael DePriest was signed as a free-agent in 2007 by Indianapolis.

Prior to assuming his current duties, Anderson served on the TCU coaching staff as a graduate assistant from 1998-00, working primarily with the Frogs' offensive line.

Anderson spent one season (1997) as an assistant coach at Tyler Junior College, where he worked with the running backs and receivers. He began his collegiate playing career at Tyler before transferring to New Mexico. He lettered for the Lohos in both 1992 and 1993

Anderson graduated from New Mexico in 1993 with a bachelor's degree in university studies and earned a master's degree in TCU's MLA program.

Anderson and his wife, Lisa, have two sons: Aidan and Eli.

### **ANDERSON FILE**

Born:	Dec. 7, 1970
Hometown:	Tyler, Texas
Married:	Lisa
Children:	Aidan, Eli
Alma Mater:	New Mexico (1993)
Maseter's Degree:	TCU (2000)

#### **PLAYING EXPERIENCE**

1990-91	Tyler Junior College
1992-93	New Mexico

#### **COACHING EXPERIENCE**

1994	New Mexico (Graduate Assistant)
1997	Tyler J.C. (Running Backs/
	Wide Receivers)
1998-00	TCU (Graduate Assistant)
2001-08	TCU (Wide Receivers)
2009 -13	
	Running Backs)
2014-16	TCU (Offensive Line)
2017-present	TCU (Inside Wide Receivers)

1998	Norwest Sun Bowl (TCU)
1999	Mobile Alabama Bowl (TCU)
2000	GMAC Mobile Alabama Bowl (TCU)
2001	galleryfurniture.com Bowl (TCU)
2002	AXA Liberty Bowl (TCU)
2003	Plains Capital Fort Worth Bowl (TCU)
2005	EV1.net Houston Bowl (TCU)
2006	$\_$ San Diego County Credit Union Poinsettia Bowl (TCU)
2007	Texas Bowl (TCU)
2008	$\_$ San Diego County Credit Union Poinsettia Bowl (TCU)
2009	Tostitos Fiesta Bowl (TCU)
2010	Rose Bowl presented by Vizio (TCU)
2011	$\_$ San Diego County Credit Union Poinsettia Bowl (TCU)
2012	Buffalo Wild Wings Bowl (TCU)
2014	Chick-fil-A Peach Bowl (TCU)
2015	Valero Alamo Bowl (TCU)
2016	AutoZone Liberty Bowl (TCU)



# **RUSTY BURNS**

### **OUTSIDE WIDE RECEIVERS**

9th Season at TCU Springfield, 1978

Rusty Burns joined the TCU football staff in February 2009. Burns was named outside receivers coach in 2014. In each of his three seasons with that position group, the Horned Frogs' attack has ranked among the nation's best.

In 2015, for the second straight year, TCU set singleseason school records in several major statistical categories. Additionally, the Horned Frogs ranked third nationally in total offense (562.8 yards per game) and seventh in scoring (42.1 points per game).

Under Burns' guidance, Josh Doctson became the most prolific wide receiver in TCU history. Doctson earned unanimous consensus first-team All-America honors in 2015 while being a Biletnikoff Award finalist. He also received All-Big 12 recognition for the second straight season.

Doctson was a 2015 first-round draft pick by the Washington Redskins, while Kolby Listenbee was a sixthround selection of the Buffalo Bills.

After serving his first three seasons as wide receivers coach, Burns was promoted to co-offensive coordinator and quarterbacks coach prior to the 2012 campaign.

In Burns' first two seasons with the Horned Frogs, TCU set school records for touchdowns, points scored, total offense and first downs.

As quarterbacks coach, Burns saw Casey Pachall become TCU's all-time leader in completion percentage (62.9) while ranking third on the Horned Frogs' career chart in completions (431), passing yards (5,415) and touchdown passes (42).

Burns helped tutor Josh Boyce, a 2013 fourth-round draft pick of the New England Patriots, into becoming one of the most prolific wide receivers in TCU history. In just three seasons, while earning his degree, Boyce became TCU's career leader in touchdown catches with 22. His 2,535 receiving yards rank second, while his 161 career catches

In 2010, Burns mentored Jeremy Kerley to a careerhigh 56 receptions. Kerley also tied Mike Renfro's 1977 TCU record with 10 touchdown catches.

Kerley, a fifth-round draft pick of the New York Jets, and Jimmy Young received All-Mountain West honors.

In his first season with the Horned Frogs, four of TCU's top-six receivers posted reception totals that surpassed their career totals entering the season. Three TCU receivers, Kerley, Antoine Hicks and Young, were named All-MW, while Ryan Christian continued his career professionally with the Toronto Argonauts of the Canadian Football League.

Prior to arriving at TCU, Burns spent four seasons (2004-07) as the offensive coordinator at SMU. The Mustangs set a school record with 29 touchdown passes in 2006, while their 325 points scored ranked third all-time in SMU history.

Burns has also been an offensive coordinator at Cincinnati (2002-03), Wyoming (1999-01), Memphis (1996-98), Connecticut (1980-88) and Springfield (1978-79).

At Cincinnati, Burns directed a record-setting offensive attack in 2002 that helped lead the Bearcats to the Conference USA championship. Cincinnati set school marks for passing yards (3,649 yards), total offense (5,565 yards) and points (409). The Bearcats led C-USA in passing (260.6) and total offense (397.5) per game.

It was Burns' second stint at Cincinnati. He was the Bearcats' quarterbacks coach from 1989-91. Burns also served three seasons (1992-94) as an assistant coach at Georgia Tech.

In his final year at Wyoming, Burns had the most improved offense in the Mountain West.

Burns is a 1978 graduate of Springfield College, where he played guarterback. He also has a master's degree from Springfield. His first coaching position came at his alma mater as he served two seasons as offensive coordinator upon his graduation.

Burns has two daughters: Kelly and Kirsten.



### **BURNS FILE**

Born:	Sept. 27, 1955
Hometown:	Bourne, Mass.
Children:	Kelly and Kirsten
Alma Mater:	Springfield (1978)
Master's Degree:	Springfield (1979)

#### **PLAYING EXPERIENCE:**

1974-77 Springfield

#### **COACHING EXPERIENCE:**

1978-79	Springfield (Offensive Coordinator)
1980-88	Connecticut (Offensive Coordinator/
	Quarterbacks)
1989-91	Cincinnati (Quarterbacks)
1992-93	Georgia Tech (Quarterbacks)
1994	Georgia Tech (Wide Receivers)
1996-98	Memphis (Offensive Coordinator/
	Quarterbacks)
1999-01	Wyoming (Offensive Coordinator/
	Quarterbacks)
2002-03	Cincinnati (Offensive Coordinator/
	Wide Receivers/Quarterbacks)
2004-07	SMU (Offensive Coordinator/
	Quarterbacks)
2009-11	TCU (Wide Receivers)
2012-13	TCU (Co-Offensive Coordinator/
	Quarterbacks)
2014-present	TCU (Outside Wide Receivers)

2002	Wyndham New Orleans Bowl (Cincinnati)
2009	Tostitos Fiesta Bowl (TCU)
2010	Rose Bowl presented by Vizio (TCU)
2011	San Diego County Credit Union Poinsettia Bowl (TCU)
2012	Buffalo Wild Wings Bowl (TCU)
2014	Chick-fil-A Peach Bowl (TCU)
2015	Valero Alamo Bowl (TCU)
2016	AutoZone Liberty Bowl (TCU)



# **ZARNELL FITCH**

**DEFENSIVE LINE** 

4th Season at TCU TCU, 2006

Zarnell Fitch joined the TCU football staff in June 2014 as director of high school relations and was promoted to defensive line coach in January 2016.

In his first season on the field, Fitch coached Aaron Curry into All-Big 12 recognition in 2016.

Fitch was a two-year letterman (2004-05) on the defensive line for TCU before playing two seasons in the NFL. He spent three years, including the 2013 campaign as head coach, on the football staff at Lincoln High School in Dallas, where he coached TCU wide receiver Emanuel Porter.

While at Lincoln, Fitch was also a special education teacher.

Fitch graduated from TCU in May 2006 with a communications degree and minor in social work. He then worked as a graduate assistant at TCU in both football and academic services.

After his NFL career, Fitch played an additional two seasons in arena football.

Fitch recorded two interceptions his senior year with the Horned Frogs. The second pick came in his final game, a diving grab in the EV1.net Houston Bowl win over lowa State.

Fitch started three games at nose tackle while playing in all 12 contests in the 2005 campaign.

Fitch and his wife, Mollie, have three sons, Zarnell III, Hunter and King, and two daughters, Haylee and Hope.

### **FITCH FILE**

Born:	July 6, 1983
Hometown:	Spencer, Okla.
Married:	Mollie
Children:	Zarnell III, Hunter, King. Haylee, Hope
Alma Mater:	TCU (2006)

#### **PLAYING EXPERIENCE**

2002-03	Navarro College
2004-05	TCU
2006	New York Jets
2007	Baltimore Ravens

#### **COACHING EXPERIENCE**

2011-12	Lincoln HS (TX) (Assistant)
2013	Lincoln HS (TX) (Head Coach)
2014-15	_TCU (Director of High School Relations)
2016 - present	TCU (Defensive Line)

2005*	EV1.net Houston Bowl (TCU
2014	Chick-fil-A Peach Bowl (TCU
2015	Valero Alamo Bowl (TCU
2016	AutoZone Liberty Bowl (TCL
*as player	



# **PAUL GONZALES**

### **CORNERBACKS**

6th Season at TCU UC-Davis, 2007

Paul Gonzales was named TCU's cornerbacks coach in February 2015.

In their first season under Gonzales in 2015, the TCU cornerbacks were instrumental in the Horned Frogs ranking first in the Big 12 in opponent completion percentage (49.8) and fewest touchdown passes allowed (17). TCU was second in the conference in pass efficiency defense (112.6).

The 2016 campaign saw Gonzales mentor Ranthony Texada into a second-team Associated Press All-Big 12 selection.

Gonzales spent the previous three seasons as a graduate assistant with the TCU defense. He worked with the safeties and linebackers.

Gonzales came to TCU in 2012 after two years as the defensive backs coach at Pacific University. He served as a defensive assistant at UC Davis (2008-09) and was an offensive assistant at Pioneer High School in Woodland,

A native of San Jose, Calif., Gonzales was a four-year letterman for the UC Davis baseball team. He earned his degree from UC Davis in communication and psychology.

Gonzales and his wife, Noel, were married in July 2016.

### **GONZALES FILE**

Born:	June 10, 1985
Hometown:	San Jose, Calif.
Married:	Noel
Alma Mater:	UC Davis (2007)

#### **COACHING EXPERIENCE**

2007	_ Pioneer HS (CA) (Offensive Assistant)
2008-09	UC Davis (Defensive Assistant)
2010-11	Pacific (OR) (Defensive Backs)
2012-14	TCU (Defensive Graduate Assistant)
2015-present	TCU (Cornerbacks)

!Buffalo Wild Wing:	s (TCU)
LChick-fil-A Peach Bow	I (TCU)
iValero Alamo Bow	I (TCU)
i AutoZone Liberty Bow	ı (TCU





# **DAN SHARP**

### **DEFENSIVE LINE**

26th Season at TCU TCU, 1985

One of the more popular players to ever don the TCU uniform, Dan Sharp is in his 17th year during his second stint as a member of the football staff at his alma mater.

A 2005 inductee into the TCU Lettermen's Hall of Fame, Sharp returned to the Horned Frogs' staff in 2001. He previously coached nine seasons (1989-97) at TCU before heading to Tulsa in 1998.

Sharp was named defensive line coach in 2015 after serving as director of player personnel for special teams in 2014.

In 2015, Sharp coached defensive end Josh Carraway and defensive tackle Davion Pierson to first-team All-Big 12 recognition. Carraway led the Horned Frogs with nine sacks.

Carraway repeated as a first-team All-Big 12 selection in 2016 and became a seventh-round draft pick of the Tennessee Titans.

As special teams coordinator, Sharp guided true freshmen Jaden Oberkrom and Ethan Perry to Freshman All-America honors in 2012.

Oberkrom was also a semifinalist for the Lou Groza Award, presented to the nation's top placekicker. Perry's 44.5-yard average ranked 14th nationally and second for a single season in TCU history.

Oberkrom was an honorable-mention All-Big 12 selection in 2013. In his first two seasons at TCU, he had two of the four longest field goals in school history while tying a Horned Frogs' mark with 79 consecutive extra-points made.

TCU returned two kickoffs for touchdowns in 2013, making it six out of seven seasons that the Horned Frogs had at least one return for a score.

In 2011, TCU was second in the nation in kickoff return average with a 28.2-yard mark. The Horned Frogs returned three kickoffs for touchdowns with Greg McCoy receiving first-team All-America accolades and being the Mountain West Special Teams Player of the Year.

TCU had the first-team All-MW return specialist all seven seasons it was in the league (McCoy, 2011; Jeremy Kerley, 2008-10; Brian Bonner, 2006-07; Cory Rodgers, 2005).

Under Sharp's tutelage in 2010, Kerley received All-America honors and was one of three finalists for the Paul Hornung Award. He was also a 2011 fifth-round draft pick of the New York Jets.

TCU topped the nation in 2009 in kickoff return average with a 29.2-yard mark. The Horned Frogs had three special teams touchdowns. Kerley returned two punts for scores and received All-America honors as a return specialist,

while McCoy returned a kickoff 81 yards for a touchdown en route to setting a single-season TCU record with a 35.9-yard average.

Sharp coached placekicker Ross Evans (2008-11) for four seasons and saw him set eight TCU records and three MW marks. Chris Manfredini was 47-of-54 on field goals in being an All-MW selection the previous three seasons (2005-07).

Placekicker Nick Browne and punter Joey Biasatti were semifinalists for the Lou Groza and Ray Guy Awards, respectively, during the 2002 campaign. Browne earned All-America honors and was the Conference USA Special Teams Player of the Year in 2003.

Three of Sharp's tight ends (Chad Andrus, Brent Hecht, Shae Reagan) were inducted into the National Football Foundation's Hampshire Honor Society for academic excellence.

Under Sharp's leadership, Matt Schobel was the second pick in the third round of the 2002 NFL draft and the 67th player selected overall. In 2004, Cody McCarty garnered first-team all-league honors.

Sharp previously coached at TCU (1991-97) under both Jim Wacker and Pat Sullivan. He mentored the tight ends for five years and handled the defensive ends for two seasons. Before joining the TCU staff on a full-time basis, Sharp served as a graduate assistant under Wacker.

Sharp was a tight end on TCU's 1984 team which went 8-3 and earned a trip to the Bluebonnet Bowl. He had a key touchdown reception in a 32-31 win at Arkansas, the Frogs' first victory in Fayetteville in 29 years.

In addition to providing outstanding blocking for TCU's vaunted running game, Sharp earned All-Southwest Conference honors in 1984 as he caught 42 passes for 59 yards and seven touchdowns. He spent two years in the NFL with the Atlanta Falcons before returning to TCU in 1988.

He received his bachelor's degree in secondary education from TCU in 1985 and his master's in liberal arts in 1992.

Sharp and his wife, Cindy, both natives of Boerne, Texas, are the parents of two daughters: Alexandra and Andrea.

### **SHARP FILE**

Born:	Feb. 5, 1962
Hometown:	
Married:	Cindy
Children:	Alexandra and Andrea
Alma Mater:	TCU (1985)
Master's Degree:	TCU (1992)

#### **PLAYING EXPERIENCE**

1981-84	TCU
1986-87	Atlanta Falcons

#### **COACHING EXPERIENCE**

1989-90	TCU (Graduate Assistant)
1991	TCU (Defensive Ends)
1992-96	TCU (Tight Ends)
1997	TCU (Defensive Ends)
1998-00	Tulsa (Tight Ends/
	Special Teams)
2001-13	TCU (Tight Ends/
	Special Teams)
2014	TCU (Director of Player Personnel/
	Special Teams)
2015-present	TCU (Defensive Line)

1984* _	Astro Bluebonnet Bowl (TCU)
1994	Poulan/Weed Eater Independence Bowl (TCU)
2001	galleryfurniture.com Bowl (TCU)
2002	AXA Liberty Bowl (TCU)
2003	Plains Capital Fort Worth Bowl (TCU)
2005	EV1.net Houston Bowl (TCU)
2006	_ San Diego County Credit Union Poinsettia Bowl (TCU)
2007	Texas Bowl (TCU)
2008	San Diego County Credit Union Poinsettia Bowl (TCU)
2009	Tostitos Fiesta Bowl (TCU)
2010	Rose Bowl present by Vizio (TCU)
2012	Buffalo Wild Wings Bowl (TCU)
2014	Chick-fil-A Peach Bowl (TCU)
2015	Valero Alamo Bowl (TCU)
2016	AutoZone Liberty Bowl (TCU)
*as play	er



# **CHRIS THOMSEN**

### OFFENSIVE LINE

1st Season at TCU TCU, 1993

Former Horned Frogs' football and baseball studentathlete Chris Thomsen joined the TCU staff in February 2017 as offensive line coach.

Thomsen was the assistant head coach and offensive line coach at Arizona State the previous four years. He coached five different Sun Devil linemen to All-Pac 12 recognition.

Prior to his time in Tempe, Thomsen spent the 2012 campaign as the offensive line coach at Texas Tech. He was the interim head coach as the Red Raiders posted a 34-31 win over Minnesota in the 2012 Meineke Car Care Bowl.

Thomsen was the head coach at Abilene Christian for seven seasons (2005-11), leading the Wildcats to a 51-21 record and six straight trips to the Division II playoffs.

Before becoming the head coach at ACU, Thomsen served two seasons at Central Arkansas as the offensive line coach and recruiting coordinator. He began his coaching career in 1994 as a graduate assistant at ACU, before spending two seasons as the offensive line coach and one as the defensive line coach. He was named the Wildcats' offensive coordinator in 1998. After spending one season away from football, he got back into coaching in 2001 as the offensive coordinator at Wichita Falls High School before joining Central Arkansas.

Thomsen played football three seasons (1988-90) and baseball one year (1991) at TCU. During his lone season on the diamond for the Horned Frogs, he earned All-Southwest Conference, All-America and TCU Male Athlete of the Year honors after nearly hitting for the triple crown. He led the SWC with 21 home runs and 70 RBIs, while his .373 batting average was second. Thomsen was selected in the 17th round of the Major League Baseball Draft by the Oakland Athletics. Thomsen went on to play two seasons in Oakland's minor league system.

After retiring from baseball, he returned to the college gridiron and played one season at ACU. He was a first-team All-Lone Star Conference tight end for the Wildcats, earning second-team All-America honors

Thomsen earned a Bachelor of Science in criminal justice from TCU in December 1993 and received his master's in secondary education from ACU in 2000.



### **THOMSEN FILE**

Born:	Nov. 7, 1968
Hometown:	Vernon, Texas
Married:	LeAnn
Alma Mater:	TCU (1993)
Master's Degree:	Abilene Christian (2000)

#### **PLAYING EXPERIENCE**

1988-90	TCU
1993	Abilene Christian
Baseball	
1991	TCU
1991-92	Oakland Athletics Organization

\_Abilene Christian (Graduate Assistant)

#### **COACHING EXPERIENCE**

1995-96	Abilene Christian (Offensive Line)
1997	Abilene Christian (Defensive Line)
1998-99	Abilene Christian (Offensive Coordinator)
2001-02	Wichita Falls HS (Offensive Coordinator)
2003-04	_Central Arkansas (Recruiting Coordinator/
	Offensive Line
2005-11	Abilene Christian (Head Coach)
2012	Texas Tech (Offensive Line)
2013-16	Arizona State (Assistant Head Coach/
	Offensive Line)
2017-present	TCU (Offensive Line)

#### **BOWL GAMES/NCAA PLAYOFFS**

2006	NCAA Division II - First Round (ACU
2007	NCAA Division II - Second Round (ACU
2008	NCAA Division II - Quarterfinals (ACU
2009	NCAA Division II - Second Round (ACU
2010	NCAA Division II - Second Round (ACU
2011	NCAA Division II - First Round (ACU
2012	Meineke Car Care Bowl of Texas (Texas Tech
2013	National university Holiday Bowl (Arizona State
2014	Hyndai Sun Bowl (Arizona State
2015	Motel 6 Cactus Bowl (Arizona State

### **SUPPORT STAFF**



DON SOMMER **ASSISTANT A.D. FOR STRENGTH & CONDITIONING** 

17th Season at TCU UTEP, 1987

Don Sommer is in his 17th year as TCU's head strength and conditioning coach after arriving on campus in January 2001. He was promoted to assistant athletics director in 2011.

In his capacity, Sommer is responsible for the overall direction, design and implementation of strength and conditioning programs for all 21 sports at TCU.

In the 2005-06 athletics season, TCU led the nation with five football players and a total of 10 student-athletes receiving All-America honors from the National Strength and Conditioning Association (NSCA). Sommer was named the 2008 National Strength and Conditioning Coach of the Year by footballscoop.com.

Sommer came to TCU after serving in a similar capacity at Missouri for two years. He had been part of the Tiger program since 1989, serving first as a graduate assistant for two years before assuming the assistant strength and conditioning coaching post in 1991.

Sommer was one of 10 individuals to receive the prestigious certification of "Master Strength & Conditioning Coach" at the 2003 Collegiate Strength & Conditioning Coaches Association (CSCCA) national conference. He joined the existing 26 Master Strength & Conditioning Coaches, bringing the total number of MSCCs in the world to 36 at the time of his certification.

Sommer is a graduate of UTEP with a bachelor's degree in education. He was a four-year letterman and starter for the Miners' football squad before playing professionally with the Buffalo Bills and Indianapolis Colts. Sommer returned to the classroom following his playing career and earned his master's degree in health education from Missouri.

Sommer and his wife, Cindy, have two children: Dayne and Katie.



DAVID GABLE **ASSISTANT A.D. FOR SPORTS MEDICINE** 

15th Season at TCU Nebraska, 1993

David Gable is in his 15th season as the head athletic trainer for football at TCU and was promoted to Assistant Athletics Director for Sports Medicine in June 2015. He is certified by the National Athletic Trainers Association and licensed in the state of Texas.

In addition to his primary responsibility of providing health care for the football team, Gable's additional duties include managing the new 6,000-square-foot Walsh Sports Medicine Center as well as inventory control and purchasing for the Sports Medicine department. He also oversees TCU's summer sports camps and serves as the director of the Gatorade summer camp and the TCU/SMU athletic training workshop for high school students. Gable also serves as a preceptor within the CAATE-approved Athletic Training Education Program through the Department of Kinesiology and manages the Sports Medicine work study program.

Prior to joining the Frogs, Gable spent several years working at HealthSouth Sports Medicine in Birmingham, Ala. He also earned professional experience with the Carolina Panthers (NFL), Kansas City Chiefs (NFL), Florida Bobcats (Arena 1), Birmingham SteelDogs (Arena 2), Birmingham Thunderbolts (XFL) and the Rhein Fire (NFL Europe), where he was the head athletic trainer and part of two world championship teams during his three years in Dusseldorf, Germany.

Gable, a native of Gering, Neb., received his bachelor's degree in education with an emphasis in athletic training from Nebraska in 1993 and his master's degree in physical education/health and sports sciences from Ohio in 1994. He is also a veteran of the United States Army. Gable has two daughters: Kylee and Kamryn.



### **BRIAN COUTRAS ASSISTANT A.D. FOR EQUIPMENT**

5th Season at TCU Middle Tennessee, 1996

Brian Coutras arrived to TCU in July 2013 as the assistant athletics director for equipment.

Coutras came to TCU after serving the previous six years as head athletics equipment manager at the UAB. His 2011-12 equipment staff at UAB was tabbed the Equipment Staff of the Year.

The Nashville, Tenn., native is a 1996 graduate of Middle Tennessee State. Coutras is a certified member of the Athletic Equipment Managers Association (AEMA) and a member of the American Football Coaches Association. Prior to his work with the Blazers and Horned Frogs, Coutras had a six-year tenure at Marshall. he was the head athletics equipment manager (1999-02) and director of football operations (2002-05). He also worked in equipment capacities at Cincinnati and

Coutras and his wife, Trisha, have three children: Claire, Andrew and Callie.



### **MATT LEWIS DIRECTOR OF OPERATIONS**

15th Season at TCU Marshall, 1996

Matt Lewis is in his fifth season as TCU's director of football operations and his 15th year overall with the Horned Frogs' program. He previously served as the head athletics equipment manager for a decade.

Lewis' broad range of responsibilities include office management and administration, gameday responsibilities, liaison with various athletic and university departments, team travel and recruiting visits.

TCU marked Lewis' fourth stop as an equipment manager. He arrived from Iowa State, where he served as head equipment manager for three years following one season as an assistant in charge of football at Wake Forest.

Lewis received his bachelor's degree in sports management and marketing from Marshall in 1996. He was the Thundering Herd's head equipment manager for football from 1995-99.

Lewis formerly served as the associate executive director of the American Equipment Managers of America. He was recognized with the AEMA's Glenn Sharp Award, which is the organization's top honor, in 2010.

A native of Scott Depot, W.Va., Lewis and his wife, Stefanie, have two daughters: Madison and Jordyn.

### **SUPPORT STAFF**



**TIM ALLMON** Assistant Video Coordinator



**BRADLEY AMUS** Graduate Assistant Video



**DONNA BIASATTI** Administrative Assistant to Coach Patterson



**BRENDAN BISHOP** Volunteer Assistant



**TREVOR COOK** Graduate Assistant Equipment



**JONATHON DARBY** Graduate Assistant Defense



**SONNY DYKES** Analyst Consultant



**R.J. FLEMING** Graduate Assistant Offense



**DAVID GRU** Offensive Analyst



**CATEN HYDE** Social Media Coordinator



**VICTOR IGNATIEV** Assistant Equipment Manager



**GISELE KATES** Administrative Assistant



**NICK KELLY Graduate Assistant** Offense



**BRETT LEMOINE** Director of High School Relations



**MIKE MAPLES** Video Coordinator



**JEREMY MODKINS** Defensive Analyst

**THOMAS RICE** 

Assistant Athletic Trainer



**ILAIU MOEAKIOLA** Graduate Assistant Video



**MATT PARKER** Associate Strength Coach



**JASON PHILLIPS Graduate Assistant** Defense



**RACHEL PHILLIPS** Director of Recruiting Operations



**ERIC RUSSELL** Director of Player Personnel Special Teams



**TONY SAVINO Graduate Assistant** Video



**DILLON SMITH** Assistant Athletic Trainer

### **ALL-TIME ASSISTANT COACHES**

Mike Adams	
Jarrett Anderson	2001-pres
Steve Armstrong	1983-89
David Bailiff	2001-03
Phil Bennett	1997
Jerry Boudreaux	1971-73
Andy Bourgeois	1971-72
Buster Brannon	1949-54
Steve Brickey	1993-97
Scott Brown	1983-91
Mike Brumbelow	1936-41
Dick Bumpas	2004-14
Rusty Burns	2009-pres
Bud Casey	1994-97
Steve Casteel	1978
Russell Coffee	1971-73
Pete Cordelli	1979
Kurt Crain	1992
DeMontie Cross	2013-2015
Sonny Cumbie	2014-pres
Milton Daniel	1915
Jim Dawson	1983-86
Bob DeBesse	1983-91
Dan Dodd	1998-99
Marc Dove	1988-91
Chuck Driesbach	2001
Kasey Dunn	2003
Stan Eggen	1998-00
Hunter Enis	1964-66
Bobby Etheredge	1992-93
Bob Fello	1994-97
Zarnell Fitch	2016-pres
Clyde Flowers	1946-49
Mal Fowler	1962-64
Charlie Frazier	1977-82
Dick Frey	1976
Justin Fuente	2007-11
Chip Garber	1991
Richard Garrison	1979-81
Willie Mack Garza	2001-03
Ken Gire	1974-75
Chad Glasgow	2001-10, 2012-pres
Paul Gonzales	2015-pres
Bob Griffin	1979-80
Ben Griffith	1989
Frank Grimm	1977-80
Howard Grubbs	1934-37
Vernon Hallbeck	1958-63
John Harville	1967
Mark Hatley	1977-82
Trey Haverty	2011-12
Jim Bob Helduser	1998-00
Gene Henderson	1970
Pat Henderson	
	1992-93
	1992-97

Jamie Hunter         1977-82           Don Jackson         1964-70           Clay Jennings         2008-13           Paul Jette         1992-93           Rick Johnson         1987-82           Bob Junko         1977-82           Dutch Kline         1936-83           Carl Knox         1952-53           Les Koenning         2000           Hank Kotzur         1983-87           Marvin Kristynik         1971-73           Marvin Lasater         1967-76           Don Lawrence         1974-75           Earl Leggett         1972-73           Rocky Long         1988-90           Bob Loose         1974-76           Dan Lounsbury         2001           Tommy Lucas         11971           Curtis Luper         2013-pres.           Abe Martin         1985-91           David McGinnis         1985-91           David McGinnis         1985-91           David McGinnis         1985-91           Curtis Modkins         1996-97           Tom Mueller         1983-92           Hugh Nall         1998-94           Charlie North         2000           Kyle Nystrom         2002-04 </th <th></th> <th></th>		
Clay Jennings         2008-13           Paul Jette         1992-93           Rick Johnson         1987           Bob Junko         1977-82           Dutch Kline         1936           Carl Knox         1952-53           Les Koenning         2000           Hank Kotzur         1983-87           Marvin Kristynik         1971-73           Marvin Lasater         1967-76           Don Lawrence         1974-75           Earl Leggett         1972-73           Rocky Long         1988-90           Bob Loose         1974-75           Card Is Luper         2001           Abe Martin         1943-52           Noel Mazzone         1985-91           David McGinnis         1982           Charles McMillian         2004-07           Hub McQuillan         1941-50           Doug Meacham         2014-16           Dutch Meyer         1929-33           Curtis Modkins         1996-97           Tom Mueller         1983-92           Hugh Nall         1989-94           Charlie North         2002-04           Kyle Nystrom         2002-04           Joe Pannunzio         1990-91	Jamie Hunter	1977-82
Paul Jette         1992-93           Rick Johnson         1987           Bob Junko         1977-82           Dutch Kline         1936           Carl Knox         1952-53           Les Koenning         2000           Hank Kotzur         1983-87           Marvin Kristynik         1971-73           Marvin Lasater         1967-76           Don Lawrence         1974-75           Earl Leggett         1972-73           Rocky Long         1988-90           Bob Loose         1974-76           Dan Lounsbury         2001           Tommy Lucas         1971           Curtis Luper         2013-pres.           Abe Martin         1943-52           Noel Mazzone         1985-91           David McGinnis         1982           Charles McMillian         2004-07           Hub McQuillan         1941-50           Doug Meacham         2014-16           Dutch Meyer         1929-33           Curtis Modkins         1996-97           Tom Mueller         1983-92           Hugh Nall         1989-94           Charlie North         2000           Kyle Nystrom         2002-0 </td <td>Don Jackson</td> <td>1964-70</td>	Don Jackson	1964-70
Rick Johnson         1987           Bob Junko         1977-82           Dutch Kline         1936           Carl Knox         1952-53           Les Koenning         2000           Hank Kotzur         1983-87           Marvin Kristynik         1971-73           Marvin Lasater         1967-76           Don Lawrence         1974-75           Earl Leggett         1972-73           Rocky Long         1988-90           Bob Loose         1974-76           Dan Lounsbury         2001           Tommy Lucas         1971           Curtis Luper         2013-pres.           Abe Martin         1943-52           Noel Mazzone         1985-91           David McGinnis         1985-91           Charles McMillian         2004-07           Hub McQuillan         1941-50           Doug Meacham         2014-16           Dutch Meyer         1929-33           Curtis Modkins         1996-97           Tom Mueller         1983-92           Hugh Nall         1989-94           Charlie North         2000           Kyle Nystrom         2002-04           Joe Pannunzio         1998-90	Clay Jennings	2008-13
Bob Junko         1977-82           Dutch Kline         1936           Carl Knox         1952-53           Les Koenning         2000           Hank Kotzur         1983-87           Marvin Kristynik         1971-73           Marvin Lasater         1967-76           Don Lawrence         1974-75           Earl Leggett         1972-73           Rocky Long         1988-90           Bob Loose         1974-76           Dan Lounsbury         2001           Tommy Lucas         1971           Curtis Luper         2013-pres.           Abe Martin         1943-52           Noel Mazzone         1985-91           David McGinnis         1982           Charles McMillian         2004-07           Hub McQuillan         1941-50           Doug Meacham         2014-16           Dutch Meyer         1929-33           Curtis Modkins         1996-97           Tom Mueller         1983-92           Hugh Nall         1983-92           Charlie North         2000           Kyle Nystrom         2002-04           Joe Pannunzio         1990-91           Mark Parks         1998-00	Paul Jette	1992-93
Dutch Kline         1936           Carl Knox         1952-53           Les Koenning         2000           Hank Kotzur         1983-87           Marvin Kristynik         1971-73           Marvin Lasater         1967-76           Don Lawrence         1974-75           Earl Leggett         1972-73           Rocky Long         1988-90           Bob Loose         1974-76           Dan Lounsbury         2001           Tommy Lucas         1971           Curtis Luper         2013-pres.           Abe Martin         1943-52           Noel Mazzone         1985-91           David McGinnis         1982           Charles McMillian         2004-07           Hub McQuillan         1941-50           Doug Meacham         2014-16           Dutch Meyer         1929-33           Curtis Modkins         1996-97           Tom Mueller         1983-92           Hugh Nall         1988-94           Charlie North         2000           Kyle Nystrom         2002-04           Joe Pannuzio         1990-91           Mark Parks         1990-91           Gary Patterson         1990-91 <td>Rick Johnson</td> <td>1987</td>	Rick Johnson	1987
Carl Knox         1952-53           Les Koenning         2000           Hank Kotzur         1983-87           Marvin Kristynik         1971-73           Marvin Lasater         1967-76           Don Lawrence         1974-75           Earl Leggett         1972-73           Rocky Long         1988-90           Bob Loose         1974-76           Dan Lounsbury         2001           Tommy Lucas         1971           Curtis Luper         2013-pres.           Abe Martin         1943-52           Noel Mazzone         1985-91           David McGinnis         1982           Charles McMillian         2004-07           Hub McQuillan         1941-50           Doug Meacham         2014-16           Dutch Meyer         1929-33           Curtis Modkins         1996-97           Tom Mueller         1983-92           Hugh Nall         1989-94           Charlie North         2000           Kyle Nystrom         2002-04           Joe Pannuzio         1990-91           Mark Parks         1998-90           Gary Patterson         1990-91           John Payne         1981-92<	Bob Junko	1977-82
Les Koenning         2000           Hank Kotzur         1983-87           Marvin Kristynik         1971-73           Marvin Lasater         1967-76           Don Lawrence         1974-75           Earl Leggett         1972-73           Rocky Long         1988-90           Bob Loose         1974-76           Dan Lounsbury         2001           Tommy Lucas         1971           Curtis Luper         2013-pres.           Abe Martin         1943-52           Noel Mazzone         1985-91           David McGinnis         1982           Charles McMillian         2004-07           Hub McQuillan         1941-50           Doug Meacham         2014-16           Dutch Meyer         1929-33           Curtis Modkins         1996-97           Tom Mueller         1983-92           Hugh Nall         1989-94           Charlie North         2000           Kyle Nystrom         2002-04           Joe Pannunzio         1990-91           Mark Parks         1998-00           Gary Patterson         1998-00           John Payne         1981-82           Ronnie Peoples         19	Dutch Kline	1936
Hank Kotzur         1983-87           Marvin Kristynik         1971-73           Marvin Lasater         1967-76           Don Lawrence         1974-75           Earl Leggett         1972-73           Rocky Long         1988-90           Bob Loose         1974-76           Dan Lounsbury         2001           Tommy Lucas         1971           Curtis Luper         2013-pres.           Abe Martin         1943-52           Noel Mazzone         1985-91           David McGinnis         1982           Charles McMillian         2004-07           Hub McQuillan         1941-50           Doug Meacham         2014-16           Dutch Meyer         1929-33           Curtis Modkins         1996-97           Tom Mueller         1983-92           Hugh Nall         1989-94           Charlie North         2000           Kyle Nystrom         2002-04           Joe Pannunzio         1998-90           Gary Patterson         1998-90           Gary Patterson         1998-90           John Payne         1998-90           Kenny Perry         2013-14           Tom Perry         1	Carl Knox	1952-53
Marvin Kristynik         1971-73           Marvin Lasater         1967-76           Don Lawrence         1974-75           Earl Leggett         1972-73           Rocky Long         1988-90           Bob Loose         1974-76           Dan Lounsbury         2001           Tommy Lucas         1971           Curtis Luper         2013-pres.           Abe Martin         1943-52           Noel Mazzone         1985-91           David McGinnis         1982           Charles McMillian         2004-07           Hub McQuillan         1941-50           Doug Meacham         2014-16           Dutch Meyer         1929-33           Curtis Modkins         1996-97           Tom Mueller         1983-92           Hugh Nall         1989-94           Charlie North         2002           Kyle Nystrom         2002-04           Joe Pannunzio         1990-91           Mark Parks         1998-90           Gary Patterson         1998-00           John Payne         1998-00           Ronnie Peoples         1997-8           Kenny Perry         2013-14           Tom Perry         198	Les Koenning	2000
Marvin Lasater         1967-76           Don Lawrence         1974-75           Earl Leggett         1972-73           Rocky Long         1988-90           Bob Loose         1974-76           Dan Lounsbury         2001           Tommy Lucas         1971           Curtis Luper         2013-pres.           Abe Martin         1943-52           Noel Mazzone         1985-91           David McGinnis         1982-91           Charles McMillian         2004-07           Hub McQuillan         1941-50           Doug Meacham         2014-16           Dutch Meyer         1929-33           Curtis Modkins         1996-97           Tom Mueller         1983-92           Hugh Nall         1998-94           Charlie North         2002           Kyle Nystrom         2002-04           Joe Pannunzio         1990-91           Mark Parks         1998-90           Gary Patterson         1998-00           John Payne         1998-00           Ronnie Peoples         1997-9           Kenny Perry         2013-14           Tom Perry         1983-86           Tookie Perry         1977	Hank Kotzur	1983-87
Marvin Lasater         1967-76           Don Lawrence         1974-75           Earl Leggett         1972-73           Rocky Long         1988-90           Bob Loose         1974-76           Dan Lounsbury         2001           Tommy Lucas         1971           Curtis Luper         2013-pres.           Abe Martin         1943-52           Noel Mazzone         1985-91           David McGinnis         1982-91           Charles McMillian         2004-07           Hub McQuillan         1941-50           Doug Meacham         2014-16           Dutch Meyer         1929-33           Curtis Modkins         1996-97           Tom Mueller         1983-92           Hugh Nall         1998-94           Charlie North         2002           Kyle Nystrom         2002-04           Joe Pannunzio         1990-91           Mark Parks         1998-90           Gary Patterson         1998-00           John Payne         1998-00           Ronnie Peoples         1997-9           Kenny Perry         2013-14           Tom Perry         1983-86           Tookie Perry         1977	Marvin Kristynik	1971-73
Earl Leggett         1972-73           Rocky Long         1988-90           Bob Loose         1974-76           Dan Lounsbury         2001           Tommy Lucas         1971           Curtis Luper         2013-pres.           Abe Martin         1943-52           Noel Mazzone         1985-91           David McGinnis         1982           Charles McMillian         2004-07           Hub McQuillan         1941-50           Doug Meacham         2014-16           Dutch Meyer         1929-33           Curtis Modkins         1996-97           Tom Mueller         1983-92           Hugh Nall         1989-94           Charlie North         2000           Kyle Nystrom         2002-04           Joe Pannunzio         1990-91           Mark Parks         1998-00           Gary Patterson         1998-00           Gary Patterson         1998-00           John Payne         1981-82           Ronnie Peoples         1977           Kenny Perry         2013-14           Tom Perry         1983-86           Tokie Perry         1977           Alec Pittman         1980-82	Marvin Lasater	1967-76
Rocky Long         1988-90           Bob Loose         1974-76           Dan Lounsbury         2001           Tommy Lucas         1971           Curtis Luper         2013-pres.           Abe Martin         1943-52           Noel Mazzone         1985-91           David McGinnis         1982           Charles McMillian         2004-07           Hub McQuillan         1941-50           Doug Meacham         2014-16           Dutch Meyer         1929-33           Curtis Modkins         1996-97           Tom Mueller         1983-92           Hugh Nall         1989-94           Charlie North         2000           Kyle Nystrom         2002-04           Joe Pannunzio         1998-94           Charlie North         2000           Kyle Nystrom         2002-04           Joe Pannunzio         1998-94           Charlie North         2000           Kyle Nystrom         2002-04           Joe Pannunzio         1998-00           Gary Patterson         1998-00           Gary Patterson         1998-00           Gery Patterson         1998-00           Gery Patterson <t< td=""><td></td><td></td></t<>		
Bob Loose         1974-76           Dan Lounsbury         2001           Tommy Lucas         1971           Curtis Luper         2013-pres.           Abe Martin         1943-52           Noel Mazzone         1985-91           David McGinnis         1982           Charles McMillian         2004-07           Hub McQuillan         1941-50           Doug Meacham         2014-16           Dutch Meyer         1929-33           Curtis Modkins         1996-97           Tom Mueller         1983-92           Hugh Nall         1989-94           Charlie North         2000           Kyle Nystrom         2002-04           Joe Pannunzio         1998-94           Charlie North         2000           Kyle Nystrom         2002-04           Joe Pannunzio         1998-94           Gary Patterson         1998-00           Gery Patterson	Earl Leggett	1972-73
Dan Lounsbury         2001           Tommy Lucas         1971           Curtis Luper         2013-pres.           Abe Martin         1943-52           Noel Mazzone         1985-91           David McGinnis         1982           Charles McMillian         2004-07           Hub McQuillan         1941-50           Doug Meacham         2014-16           Dutch Meyer         1929-33           Curtis Modkins         1996-97           Tom Mueller         1983-92           Hugh Nall         1989-94           Charlie North         2000           Kyle Nystrom         2002-04           Joe Pannunzio         1990-91           Mark Parks         1998-00           Gary Patterson         1998-00           Gary Patterson         1998-00           Gary Patterson         1998-00           Gary Perry         2013-14           Tom Perry         1983-86           Tookie Perry         1977           Kenny Perry         1977           Alec Pittman         1980-82           Ted Plumb         1968-70           Kenith Pope         1998-00           Tommy Raye         1993	Rocky Long	1988-90
Tommy Lucas         1971           Curtis Luper         2013-pres.           Abe Martin         1943-52           Noel Mazzone         1985-91           David McGinnis         1982           Charles McMillian         2004-07           Hub McQuillan         1941-50           Doug Meacham         2014-16           Dutch Meyer         1929-33           Curtis Modkins         1996-97           Tom Mueller         1983-92           Hugh Nall         1989-94           Charlie North         2000           Kyle Nystrom         2002-04           Joe Pannunzio         1990-91           Mark Parks         1998-00           Gary Patterson         1998-00           Gary Patterson         1998-00           Gary Patterson         1998-00           Gonnie Peoples         1979           Kenny Perry         2013-14           Tom Perry         1983-86           Tookie Perry         1977           Alec Pittman         1980-82           Ted Plumb         1968-70           Kenith Pope         1998-00           Tommy Raye         1993           Harvey Reeves         1967-70 </td <td>Bob Loose</td> <td> 1974-76</td>	Bob Loose	1974-76
Tommy Lucas         1971           Curtis Luper         2013-pres.           Abe Martin         1943-52           Noel Mazzone         1985-91           David McGinnis         1982           Charles McMillian         2004-07           Hub McQuillan         1941-50           Doug Meacham         2014-16           Dutch Meyer         1929-33           Curtis Modkins         1996-97           Tom Mueller         1983-92           Hugh Nall         1989-94           Charlie North         2000           Kyle Nystrom         2002-04           Joe Pannunzio         1990-91           Mark Parks         1998-00           Gary Patterson         1998-00           Gary Patterson         1998-00           Gary Patterson         1998-00           Gonnie Peoples         1979           Kenny Perry         2013-14           Tom Perry         1983-86           Tookie Perry         1977           Alec Pittman         1980-82           Ted Plumb         1968-70           Kenith Pope         1998-00           Tommy Raye         1993           Harvey Reeves         1967-70 </td <td></td> <td></td>		
Curtis Luper         2013-pres.           Abe Martin         1943-52           Noel Mazzone         1985-91           David McGinnis         1982           Charles McMillian         2004-07           Hub McQuillan         1941-50           Doug Meacham         2014-16           Dutch Meyer         1929-33           Curtis Modkins         1996-97           Tom Mueller         1983-92           Hugh Nall         1989-94           Charlie North         2000           Kyle Nystrom         2002-04           Joe Pannunzio         1990-91           Mark Parks         1998-00           Gary Patterson         1998-00           John Payne         1981-82           Ronnie Peoples         1979           Kenny Perry         2013-14           Tom Perry         1983-86           Tookie Perry         1977           Alec Pittman         1980-82           Ted Plumb         1968-70           Kenith Pope         1993-90           Tommy Raye         1993           Harvey Reeves         1967-70           Steve Reid         1976-70           Walter Roach         1938-66		
Abe Martin       1943-52         Noel Mazzone       1985-91         David McGinnis       1982         Charles McMillian       2004-07         Hub McQuillan       1941-50         Doug Meacham       2014-16         Dutch Meyer       1929-33         Curtis Modkins       1996-97         Tom Mueller       1983-92         Hugh Nall       1989-94         Charlie North       2000         Kyle Nystrom       2002-04         Joe Pannunzio       1998-90         Gary Patterson       1998-00         John Payne       1981-82         Ronnie Peoples       1979         Kenny Perry       2013-14         Tom Perry       1983-86         Tookie Perry       1983-86         Tookie Perry       1987-8         Kenith Pope       1998-00         Tommy Raye       1993         Harvey Reeves       1968-70         Steve Reid       1976         Dean Renfro       1974-76         Harold Richardson       1977-78         Charlie Rizzo       1992-97         Walter Roach       1938-66         Tommie Robinson       1994-97		
Noel Mazzone         1985-91           David McGinnis         1982           Charles McMillian         2004-07           Hub McQuillan         1941-50           Doug Meacham         2014-16           Dutch Meyer         1929-33           Curtis Modkins         1996-97           Tom Mueller         1983-92           Hugh Nall         1989-94           Charlie North         2000           Kyle Nystrom         2002-04           Joe Pannunzio         1990-91           Mark Parks         1998-00           Gary Patterson         1998-00           John Payne         1981-82           Ronnie Peoples         1979           Kenny Perry         2013-14           Tom Perry         1983-86           Tookie Perry         1997           Alec Pittman         1980-82           Ted Plumb         1968-70           Kenith Pope         1998-00           Tommy Raye         1993           Harvey Reeves         1967-70           Steve Reid         1976           Dean Renfro         1974-76           Harold Richardson         1977-78           Charlie Rizzo         1992-97	•	-
David McGinnis		
Charles McMillian         2004-07           Hub McQuillan         1941-50           Doug Meacham         2014-16           Dutch Meyer         1929-33           Curtis Modkins         1996-97           Tom Mueller         1983-92           Hugh Nall         1989-94           Charlie North         2000           Kyle Nystrom         2002-04           Joe Pannunzio         1990-91           Mark Parks         1998-00           Gary Patterson         1998-00           John Payne         1981-82           Ronnie Peoples         1979           Kenny Perry         2013-14           Tom Perry         1983-86           Tookie Perry         1977           Alec Pittman         1980-82           Ted Plumb         1968-70           Kenith Pope         1998-00           Tommy Raye         1993           Harvey Reeves         1967-70           Steve Reid         1976           Dean Renfro         1974-76           Harold Richardson         1977-78           Charlie Rizzo         1992-97           Walter Roach         1938-66           Tommie Robinson         1994-97<		
Hub McQuillan         1941-50           Doug Meacham         2014-16           Dutch Meyer         1929-33           Curtis Modkins         1996-97           Tom Mueller         1983-92           Hugh Nall         1989-94           Charlie North         2000           Kyle Nystrom         2002-04           Joe Pannunzio         1990-91           Mark Parks         1998-00           Gary Patterson         1998-00           John Payne         1981-82           Ronnie Peoples         1979           Kenny Perry         2013-14           Tom Perry         1983-86           Tookie Perry         1977           Alec Pittman         1980-82           Ted Plumb         1968-70           Kenith Pope         1993           Harvey Reeves         1993           Harvey Reeves         1967-70           Steve Reid         1976           Dean Renfro         1974-76           Harold Richardson         1977-78           Charlie Rizzo         1992-97           Walter Roach         1938-66           Tommie Robinson         1994-97           Don Ross         1954 <td></td> <td></td>		
Doug Meacham         2014-16           Dutch Meyer         1929-33           Curtis Modkins         1996-97           Tom Mueller         1983-92           Hugh Nall         1989-94           Charlie North         2000           Kyle Nystrom         2002-04           Joe Pannunzio         1990-91           Mark Parks         1998-00           Gary Patterson         1998-00           John Payne         1981-82           Ronnie Peoples         1979           Kenny Perry         2013-14           Tom Perry         1983-86           Tookie Perry         1987-8           Toed Plumb         1980-82           Ted Plumb         1968-70           Kenith Pope         1993           Harvey Reeves         1967-70           Steve Reid         1976           Dean Renfro         1974-76           Harold Richardson         1977-78           Charlie Rizzo         1992-97           Walter Roach         1938-66           Tommie Robinson         1994-97           Don Ross         1954           Tommy Runnels         1972-76           Eric Russell         2015-pres.		
Dutch Meyer         1929-33           Curtis Modkins         1996-97           Tom Mueller         1983-92           Hugh Nall         1989-94           Charlie North         2000           Kyle Nystrom         2002-04           Joe Pannunzio         1990-91           Mark Parks         1998-00           Gary Patterson         1998-00           John Payne         1981-82           Ronnie Peoples         1979           Kenny Perry         2013-14           Tom Perry         1983-86           Tookie Perry         1983-86           Tookie Perry         1987-8           Alec Pittman         1980-82           Ted Plumb         1968-70           Kenith Pope         1993-00           Tommy Raye         1993           Harvey Reeves         1967-70           Steve Reid         1976           Dean Renfro         1974-76           Harold Richardson         1977-78           Charlie Rizzo         1992-97           Walter Roach         1938-66           Tommie Robinson         1994-97           Don Ross         1954           Tommy Runnels         1972-76     <		
Curtis Modkins         1996-97           Tom Mueller         1983-92           Hugh Nall         1989-94           Charlie North         2000           Kyle Nystrom         2002-04           Joe Pannunzio         1990-91           Mark Parks         1998-00           Gary Patterson         1998-00           John Payne         1981-82           Ronnie Peoples         1979           Kenny Perry         2013-14           Tom Perry         1983-86           Tookie Perry         1977           Alec Pittman         1980-82           Ted Plumb         1968-70           Kenith Pope         1998-00           Tommy Raye         1993           Harvey Reeves         1967-70           Steve Reid         1976           Dean Renfro         1974-76           Harold Richardson         1977-78           Charlie Rizzo         1992-97           Walter Roach         1938-66           Tommie Robinson         1994-97           Don Ross         1954           Tommy Runnels         1972-76           Eric Russell         2015-pres.           Mike Schultz         1998-2008		
Tom Mueller         1983-92           Hugh Nall         1989-94           Charlie North         2000           Kyle Nystrom         2002-04           Joe Pannunzio         1990-91           Mark Parks         1998-00           Gary Patterson         1998-00           John Payne         1981-82           Ronnie Peoples         1979           Kenny Perry         2013-14           Tom Perry         1983-86           Tookie Perry         1977           Alec Pittman         1980-82           Ted Plumb         1968-70           Kenith Pope         1998-00           Tommy Raye         1993           Harvey Reeves         1967-70           Steve Reid         1976           Dean Renfro         1974-76           Harold Richardson         1977-78           Charlie Rizzo         1992-97           Walter Roach         1938-66           Tommie Robinson         1994-97           Don Ross         1954           Tommy Runnels         1972-76           Eric Russell         2015-pres.           Mike Schultz         1998-2008           Kenneth Scott         1967-70	,	
Hugh Nall         1989-94           Charlie North         2000           Kyle Nystrom         2002-04           Joe Pannunzio         1990-91           Mark Parks         1998-00           Gary Patterson         1998-00           John Payne         1981-82           Ronnie Peoples         1979           Kenny Perry         2013-14           Tom Perry         1983-86           Tookie Perry         1977           Alec Pittman         1980-82           Ted Plumb         1968-70           Kenith Pope         1998-00           Tommy Raye         1993           Harvey Reeves         1967-70           Steve Reid         1976           Dean Renfro         1974-76           Harold Richardson         1977-78           Charlie Rizzo         1992-97           Walter Roach         1938-66           Tommie Robinson         1994-97           Don Ross         1954           Tommy Runnels         1972-76           Eric Russell         2015-pres.           Mike Schultz         1998-2008           Kenneth Scott         1967-70           Ray Sewalt         1981-87		
Charlie North         2000           Kyle Nystrom         2002-04           Joe Pannunzio         1990-91           Mark Parks         1998-00           Gary Patterson         1998-00           John Payne         1981-82           Ronnie Peoples         1979           Kenny Perry         2013-14           Tom Perry         1983-86           Tookie Perry         1977           Alec Pittman         1980-82           Ted Plumb         1968-70           Kenith Pope         1993-00           Tommy Raye         1993           Harvey Reeves         1967-70           Steve Reid         1976           Dean Renfro         1974-76           Harold Richardson         1977-78           Charlie Rizzo         1992-97           Walter Roach         1938-66           Tommie Robinson         1994-97           Don Ross         1954           Tommy Runnels         1972-76           Eric Russell         2015-pres           Mike Schultz         1998-2008           Kenneth Scott         1967-70           Ray Sewalt         1981-87		
Kyle Nystrom       2002-04         Joe Pannunzio       1990-91         Mark Parks       1998-00         Gary Patterson       1998-00         John Payne       1981-82         Ronnie Peoples       1979         Kenny Perry       2013-14         Tom Perry       1983-86         Tookie Perry       1977         Alec Pittman       1980-82         Ted Plumb       1968-70         Kenith Pope       1993-00         Tommy Raye       1993         Harvey Reeves       1967-70         Steve Reid       1976         Dean Renfro       1974-76         Harold Richardson       1977-78         Charlie Rizzo       1992-97         Walter Roach       1938-66         Tommie Robinson       1994-97         Don Ross       1954         Tommy Runnels       1972-76         Eric Russell       2015-pres.         Mike Schultz       1998-2008         Kenneth Scott       1967-70         Ray Sewalt       1981-87	0	
Joe Pannunzio         1990-91           Mark Parks         1998-00           Gary Patterson         1998-00           John Payne         1981-82           Ronnie Peoples         1979           Kenny Perry         2013-14           Tom Perry         1983-86           Tookie Perry         1977           Alec Pittman         1980-82           Ted Plumb         1968-70           Kenith Pope         1993-00           Tommy Raye         1993           Harvey Reeves         1967-70           Steve Reid         1976           Dean Renfro         1974-76           Harold Richardson         1977-78           Charlie Rizzo         1992-97           Walter Roach         1938-66           Tommie Robinson         1994-97           Don Ross         1954           Tommy Runnels         1972-76           Eric Russell         2015-pres.           Mike Schultz         1998-2008           Kenneth Scott         1967-70           Ray Sewalt         1981-87		
Mark Parks         1998-00           Gary Patterson         1998-00           John Payne         1981-82           Ronnie Peoples         1979           Kenny Perry         2013-14           Tom Perry         1983-86           Tookie Perry         1977           Alec Pittman         1980-82           Ted Plumb         1968-70           Kenith Pope         1993-00           Tommy Raye         1993           Harvey Reeves         1967-70           Steve Reid         1976           Dean Renfro         1974-76           Harold Richardson         1977-78           Charlie Rizzo         1992-97           Walter Roach         1938-66           Tommie Robinson         1994-97           Don Ross         1954           Tommy Runnels         1972-76           Eric Russell         2015-pres.           Mike Schultz         1998-2008           Kenneth Scott         1967-70           Ray Sewalt         1981-87		
Gary Patterson         1998-00           John Payne         1981-82           Ronnie Peoples         1979           Kenny Perry         2013-14           Tom Perry         1983-86           Tookie Perry         1977           Alec Pittman         1980-82           Ted Plumb         1968-70           Kenith Pope         1998-00           Tommy Raye         1993           Harvey Reeves         1967-70           Steve Reid         1976           Dean Renfro         1974-76           Harold Richardson         1977-78           Charlie Rizzo         1992-97           Walter Roach         1938-66           Tommie Robinson         1994-97           Don Ross         1954           Tommy Runnels         1972-76           Eric Russell         2015-pres.           Mike Schultz         1998-2008           Kenneth Scott         1967-70           Ray Sewalt         1981-87		
John Payne         1981-82           Ronnie Peoples         1979           Kenny Perry         2013-14           Tom Perry         1983-86           Tookie Perry         1977           Alec Pittman         1980-82           Ted Plumb         1968-70           Kenith Pope         1998-00           Tommy Raye         1993           Harvey Reeves         1967-70           Steve Reid         1976-70           Dean Renfro         1974-76           Harold Richardson         1977-78           Charlie Rizzo         1992-97           Walter Roach         1938-66           Tommie Robinson         1994-97           Don Ross         1954           Tommy Runnels         1972-76           Eric Russell         2015-pres.           Mike Schultz         1998-2008           Kenneth Scott         1967-70           Ray Sewalt         1981-87		
Ronnie Peoples	,	
Kenny Perry         2013-14           Tom Perry         1983-86           Tookie Perry         1977           Alec Pittman         1980-82           Ted Plumb         1968-70           Kenith Pope         1998-00           Tommy Raye         1993           Harvey Reeves         1967-70           Steve Reid         1976           Dean Renfro         1974-76           Harold Richardson         1977-78           Charlie Rizzo         1992-97           Walter Roach         1938-66           Tommie Robinson         1994-97           Don Ross         1954           Tommy Runnels         1972-76           Eric Russell         2015-pres.           Mike Schultz         1998-2008           Kenneth Scott         1967-70           Ray Sewalt         1981-87		
Tom Perry         1983-86           Tookie Perry         1977           Alec Pittman         1980-82           Ted Plumb         1968-70           Kenith Pope         1998-00           Tommy Raye         1993           Harvey Reeves         1967-70           Steve Reid         1976           Dean Renfro         1974-76           Harold Richardson         1977-78           Charlie Rizzo         1992-97           Walter Roach         1938-66           Tommie Robinson         1994-97           Don Ross         1954           Tommy Runnels         1972-76           Eric Russell         2015-pres.           Mike Schultz         1998-2008           Kenneth Scott         1967-70           Ray Sewalt         1981-87		
Tookie Perry         1977           Alec Pittman         1980-82           Ted Plumb         1968-70           Kenith Pope         1998-00           Tommy Raye         1993           Harvey Reeves         1967-70           Steve Reid         1976           Dean Renfro         1974-76           Harold Richardson         1977-78           Charlie Rizzo         1992-97           Walter Roach         1938-66           Tommie Robinson         1994-97           Don Ross         1954           Tommy Runnels         1972-76           Eric Russell         2015-pres.           Mike Schultz         1998-2008           Kenneth Scott         1967-70           Ray Sewalt         1981-87	, ,	
Alec Pittman       1980-82         Ted Plumb       1968-70         Kenith Pope       1998-00         Tommy Raye       1993         Harvey Reeves       1967-70         Steve Reid       1976         Dean Renfro       1974-76         Harold Richardson       1977-78         Charlie Rizzo       1992-97         Walter Roach       1938-66         Tommie Robinson       1994-97         Don Ross       1954         Tommy Runnels       1972-76         Eric Russell       2015-pres.         Mike Schultz       1998-2008         Kenneth Scott       1967-70         Ray Sewalt       1981-87	,	
Ted Plumb         1968-70           Kenith Pope         1998-00           Tommy Raye         1993           Harvey Reeves         1967-70           Steve Reid         1976           Dean Renfro         1974-76           Harold Richardson         1977-78           Charlie Rizzo         1992-97           Walter Roach         1938-66           Tommie Robinson         1994-97           Don Ross         1954           Tommy Runnels         1972-76           Eric Russell         2015-pres.           Mike Schultz         1998-2008           Kenneth Scott         1967-70           Ray Sewalt         1981-87		
Kenith Pope         1998-00           Tommy Raye         1993           Harvey Reeves         1967-70           Steve Reid         1976           Dean Renfro         1974-76           Harold Richardson         1977-78           Charlie Rizzo         1992-97           Walter Roach         1938-66           Tommie Robinson         1994-97           Don Ross         1954           Tommy Runnels         1972-76           Eric Russell         2015-pres.           Mike Schultz         1998-2008           Kenneth Scott         1967-70           Ray Sewalt         1981-87		
Tommy Raye		
Harvey Reeves     1967-70       Steve Reid     1976       Dean Renfro     1974-76       Harold Richardson     1977-78       Charlie Rizzo     1992-97       Walter Roach     1938-66       Tommie Robinson     1994-97       Don Ross     1954       Tommy Runnels     1972-76       Eric Russell     2015-pres.       Mike Schultz     1998-2008       Kenneth Scott     1967-70       Ray Sewalt     1981-87		
Steve Reid		
Dean Renfro         1974-76           Harold Richardson         1977-78           Charlie Rizzo         1992-97           Walter Roach         1938-66           Tommie Robinson         1994-97           Don Ross         1954           Tommy Runnels         1972-76           Eric Russell         2015-pres.           Mike Schultz         1998-2008           Kenneth Scott         1967-70           Ray Sewalt         1981-87		
Harold Richardson       1977-78         Charlie Rizzo       1992-97         Walter Roach       1938-66         Tommie Robinson       1994-97         Don Ross       1954         Tommy Runnels       1972-76         Eric Russell       2015-pres.         Mike Schultz       1998-2008         Kenneth Scott       1967-70         Ray Sewalt       1981-87		
Charlie Rizzo         1992-97           Walter Roach         1938-66           Tommie Robinson         1994-97           Don Ross         1954           Tommy Runnels         1972-76           Eric Russell         2015-pres.           Mike Schultz         1998-2008           Kenneth Scott         1967-70           Ray Sewalt         1981-87		
Walter Roach       1938-66         Tommie Robinson       1994-97         Don Ross       1954         Tommy Runnels       1972-76         Eric Russell       2015-pres.         Mike Schultz       1998-2008         Kenneth Scott       1967-70         Ray Sewalt       1981-87		
Tommie Robinson         1994-97           Don Ross         1954           Tommy Runnels         1972-76           Eric Russell         2015-pres.           Mike Schultz         1998-2008           Kenneth Scott         1967-70           Ray Sewalt         1981-87		
Don Ross        1954           Tommy Runnels        1972-76           Eric Russell        2015-pres.           Mike Schultz        1998-2008           Kenneth Scott        1967-70           Ray Sewalt        1981-87		
Tommy Runnels         1972-76           Eric Russell         2015-pres.           Mike Schultz         1998-2008           Kenneth Scott         1967-70           Ray Sewalt         1981-87		
Eric Russell         2015-pres.           Mike Schultz         1998-2008           Kenneth Scott         1967-70           Ray Sewalt         1981-87		
Mike Schultz       1998-2008         Kenneth Scott       1967-70         Ray Sewalt       1981-87		
Kenneth Scott		-
Ray Sewalt 1981-87	Mike Schultz	1998-2008
	Kenneth Scott	1967-70
Randy Shannon2012	Ray Sewalt	1981-87
	Randy Shannon	2012

Dan Sharp	1990-97, 2001-pres.
Jim Shofner	•
Ralph Smith	
John Somsky	
Bob Stanley	
Tony Tademy	
Clifford Taft	
Fred Taylor	
Tim Teykl	1983-88
Jimmy Thomas	
Mel Thomas	
Guy Shaw Thompson	1966-67
Chris Thomsen	
Bill Thornton	1983-88
Chris Thurmond	1995, '98-00
Billy Tohill	1971
Mark Tommerdahl	1998-00
Pat Washington	1992-93
Mike Westhoff	1981
Allie White	1950-70
Charlie Williams	1988-91
Greg Williams	1977-78
Dick Winder	2002-06
Raymond Wolf	1929-35
Junior Wren	1974-76
Frank Young	1972-73



### DR. VICTOR J. BOSCHINI JR. **CHANCELLOR**

15th Year at Texas Christian University

Working to provide a world-class, values-centered University experience

Texas Christian University is all about the students. That's the message Chancellor Victor Boschini has emphasized since he arrived here in 2003. It's how the Chancellor and TCU First Lady Megan Boschini set their

It's why the Chancellor teaches a freshman class every fall and works to ensure that students in this state and across the nation can benefit from a university education, particularly through state and federal financial aid. It's why Mrs. Boschini is committed to enhancing the TCU experience for each student and facilitating the forward momentum of the University.

It's the reason the Boschinis entertain hundreds of students in the Chancellors' residence and attend scores of events annually. That is if they are not traveling across the state and country on behalf of the University, or attending a summer Frog Camp for incoming students.

For the Boschinis, TCU is a family affair, Chancellor and Mrs. Boschini (Honorary TCU Alumna 2010) are parents of four Horned Frogs: Margaret (Class of 2018), Edward (Class of 2016), Mary Catherine (Class of 2012) and Elizabeth (Class of 2009).

The couple has had the privilege of being at TCU during a period of unprecedented support from alumni, parents and friends that has enabled the University to create a world-class, values-centered university experience for its approximately 10,000 students.

Following the Vision in Action strategic process, the \$434 million Campaign for TCU underwrote an impressive agenda: doubling of scholarship support for talented and deserving undergraduates, construction of more than a dozen facilities, establishment of the John V. Roach Honors College, creation of 11 new endowed faculty positions and a total, donor-funded renovation of the Amon G. Carter Stadium

As part of the Vision In Action: The Academy of Tomorrow phase, TCU created an Intellectual Commons on the east side of campus by adding residence halls to meet student demand, enhancing the academic profile of the student body as well as balancing the mix between male and female students, and continuing to increase the curricular and co-curricular opportunities available both on and off campus for our students.

At TCU, we share the responsibility - and the honor - to shape and transform the leaders who, tomorrow, will shape and transform our world. This responsibility has driven extraordinary development on our campus in recent years. In fact, the TCU of today is significantly different from the TCU of 2003, when we began a transformational journey called Vision in Action that has propelled TCU toward greater distinction. We have achieved much together over the past few years. And there is more to come. But we must be purposeful - as we move into the third phase of the strategic process, Vision in Action: Lead On, we are now charged with sustaining the momentum we have created. Under the direction of our Board of Trustees, we will focus on strengthening our academic profile and reputation, our endowment, our experience and campus culture and our workforce: both employees and graduates. By doing so, we will bolster TCU and its ability to be a force for the greater good.

One of the most monumental initiatives recently announced is the academic collaboration between TCU and the University of North Texas Health Science Center (UNTHSC) to create a Medical School in Fort Worth. Adding to the outstanding TCU schools and colleges, this Medical School will augment the academic profile and expand post-graduate education offerings as set forth in the University strategic plan. The first class is expected to matriculate in 2019.

Chancellor Boschini came to TCU from Illinois State University, where he served as president, vice president for student affairs and associate professor in the Department of Educational Administration and Foundations. Prior to that, he held administrative and teaching positions at Butler and Indiana universities.

As a leader in higher education, the Chancellor has a high profile in organizations that benefit students nationally and in the State of Texas. He was recently appointed to the Board of Trustees of the University of Mount Union. He also serves on the board of the Council for International Exchange of Scholars, the organization that works with the Fulbright Scholars program, and the President's Council of The Washington Center, the largest independent, nonprofit academic internship program in the United States. Previously, he chaired the National Association of Independent Colleges & Universities (NAICU), which represents the interests of private colleges and universities across the country.

Chancellor Boschini serves as a representative of the Big 12 Conference on the NCAA Presidential Forum that involves presidential leadership of intercollegiate athletics and assists the NCAA Division I Board of Directors in accomplishing its strategic mission in the Division I governance structure. He is also vice chair of the Big 12 Conference.

In addition, Chancellor Boschini sits on the board of the State Farm Company Mutual Funds, as well as the hoards of the Fort Worth Symphony Orchestra, the Van Cliburn Foundation and the Moncrief Cancer Institute.

Megan Boschini is also involved in a variety of community activities and organizations in Fort Worth to improve the well-being of our campus and city. Currently she is serving on the Board of Directors for Gill Children's Services. Gill is a Fort Worth group committed to providing free medical and dental care to children in our community. In addition to civic engagement, Mrs. Boschini keeps a busy schedule as TCU's First Lady by entertaining each year a countless number of TCU students, faculty/staff, alumni, and supporters in their

Both Boschinis are committed to ensuring that they and TCU — remain good citizens of the University's hometown of Fort Worth.



### **TEXAS CHRISTIAN UNIVERSITY BOARD OF TRUSTEES**

### **OFFICERS OF THE BOARD**

CHAIRMAN	Mark L. Johnson
VICE CHAIRMAN	Kit T. Moncrief
SECRETARY	Jean M. Mrasek
TREASURER	Brian G. Gutierrez

#### **BOARD OF TRUSTEES**

Leanne Acuff (Aspen, Colo.) Sheryl L. Adkins-Green (Dallas) Allie Beth Allman (Dallas) Amy R. Bailey (Fort Worth) Michael K. Berry (Fort Worth) Joe D. Briggs (Washington, D.C.) Edward A. Clark (Fort Worth) Brenda A. Cline (Fort Worth) J. Kelly Cox (Midland) Lou Hill Davidson (Washington, D.C.) Marilyn E. Davies (Houston) Barry E. Davis (Dallas) John F. Davis III (Dallas) G. Hunter Enis (Fort Worth) Kathryn Thompson Farmer (Fort Worth) Charlotte S. French (Fort Worth) Marcia Fuller French (Fort Worth) Alan D. Friedman (Dallas) Rafael G. Garza (Fort Worth) Charlie L. Geren (Fort Worth) Nick A. Giachino (Wilmington, N.C.) Elliott J. Hill (Portland, Ore.) Kenneth J. Huffman (Westworth Village) Bruce W. Hunt (Dallas) Mark L. Johnson (Fort Worth) J. Bryan King (Fort Worth) J. Luther King, Jr. (Dallas/Fort Worth) G. Malcolm Louden (Fort Worth) Mary Ralph Lowe (Fort Worth) Kade L. Matthews (Clarendon) Kit Tennison Moncrief (Fort Worth) Ronald C. Parker (Dallas) John H. Pinkerton (Fort Worth) Roger A. Ramsey (Houston) Trevor D. Rees-Jones (Dallas) Nancy Tartaglino Richards (Dallas) Joan G. Rogers (Fort Worth) Matthew K. Rose (Westlake) Billy Rosenthal (Fort Worth) Clarence Scharbauer III (Midland) Patricia Penrose Schieffer (Washington, D.C.) Edgar H. Schollmaier (Fort Worth) Jan Tucker Scully (Fort Worth) Roy C. Snodgrass III (Austin) Richard L. "Ricky" Stuart II (Fort Worth) Duer Wagner III (Dallas/Fort Worth) Roger Williams (Weatherford/Washington D.C.) Rick L Wittenbraker (Houston) Michael G. Wright (Dallas) Kimbell Fortson Wynne (Fort Worth)

#### **EX-OFFICIO MEMBERS**

Carl A. "Carlo" Capua, Jr. Preseident, TCU National Alumni Board (Fort Worth) Mark A. Istook Alumni Association Representative (Encino, Calif.) Thomas G. Sumner

Alumni Association Representative (Houston)



# CHRIS DEL CONTE DIRECTOR OF INTERCOLLEGIATE ATHLETICS

Ninth Year at TCU

Leading TCU Horned Frogs Athletics toward a bright future

Chris Del Conte was appointed TCU's director of intercollegiate athletics in October 2009.

Since his arrival on campus, Del Conte has overseen a series of historic moments for TCU Athletics that include the Horned Frogs' July 1, 2012 entrance into the Big 12 Conference and over \$300 million in construction projects that were all donor funded.

A new \$164 million Amon G. Carter Stadium debuted in September 2012, while a \$72 million renovation of TCU's longtime basketball facility saw the opening of the Ed and Rae Schollmaier Arena in December 2015. Most recently, a \$5 million football office renovation project, which included the opening of the Huffman Football Center, was completed in Summer 2017. A \$7.5 million project at Charles and Marie Lupton Baseball Stadium at Williams-Reilly Field, completed in February 2016, saw the creation of a new locker room, classroom, team lounge, sports medicine center, equipment room, alumni locker room and coaches' offices as well as a new video board. A new locker room facility opened in Fall 2016 for the volleyball program, while the Lowdon Track and Field Complex saw a donor-funded \$1 million renovation and improvement project that featured a new running surface, seating area and press box.

Other facility projects under Del Conte include the Horned Frogs opening a new football locker room, sports medicine center and equipment room in 2012. Within the sports medicine center, TCU became the first school in the nation to have its own cryo sauna. There was also a Spring 2011 expansion of baseball's Lupton Stadium, the Fall 2011 debut of the Bob Lilly Physical Performance Center and the Fall 2014 opening of the Alice and Brad Cunningham Nutrition Stand. Almost \$6 million combined contributed to the August 2010 completion of the Jane Justin Fieldhouse at Garvey-Rosenthal Soccer Stadium and the Fall 2014 opening of the G. Malcolm Louden Player Development Center for Baseball.

The momentum around TCU is evident in its donor support. The 2017 fiscal year saw a new record-breaking Frog Club Annual Giving total of \$13,231,727 with \$31,876,783 in overall athletic giving. The three highest totals in overall athletic giving at TCU have come in the last four years.

The partnership between TCU, Fort Worth and the Metroplex has never been stronger. In 2016, a sellout of football season tickets occurred for the fourth time in five seasons. During that time, in addition to football, baseball, men's basketball, women's basketball, soccer, men's tennis, track and field and volleyball have set either season ticket or attendance records.

The Horned Frogs' success story extends to the classroom. In each of the last three semesters, dating back to Spring 2016, TCU student-athletes have posted the topthree cumulative grade-point averages in program history. In each case, it's been over a 3.0. In 2016-17, 120 studentathletes earned their degrees.

Under Del Conte, five TCU head coaches (Gary Patterson, football; Jim Schlossnagle, baseball; Karen Monez, rifle: David Roditi, men's tennis: Halev Schoolfield, equestrian) have been named National Coach of the Year in their respective sports. Jamie Dixon, hired in March 2016 as head men's basketball coach, received National Coach of the Year accolades at Pittsburgh.

During Del Conte's time on campus, two national team championships and five individual NCAA track and field titles have been won. In its opening five years of Big 12 play, TCU has captured conference team championships in football, baseball and men's tennis. Overall, 10 sports (baseball, women's basketball, football, women's golf, rifle, men's swimming and diving, men's tennis, women's tennis, women's indoor and outdoor track and field) have won conference titles under Del Conte, who has seen 17 of 21 sports represented in NCAA postseason play.

Other milestones on the playing fields under Del Conte include the football program winning the 2011 Rose Bowl, as part of back-to-back appearances in a BCS game, and the baseball program reaching the College World Series in four consecutive seasons (2014-17) and five times in eight years. Men's basketball won the 2017 NIT Championship in its first season under Dixon.

Del Conte was the recipient of a 2015 NACDA Under Armour AD of the Year Award and the 2010 Bobby Dodd Division I-A Athletic Director's Award. In February 2015, he was named to the NCAA Division I Baseball Championship

During his tenure at Rice, Del Conte had responsibility for 16 intercollegiate programs, 350 student-athletes, along with coaches and staff. Del Conte also designed, developed and managed the Rice Vision for the Second Century Campaign, which raised over \$90 million. The Second Century Campaign included athletic facilities such as the Tudor Fieldhouse and Youngkin Center for Student-Athlete Excellence as well as upgrades to the football stadium. Del Conte also secured a marketing sponsorship and broadcast rights contract for Rice and maintained a focus on student-athlete academic achievement, resulting in numerous public recognition awards from the NCAA for the academic progress rate of student-athletes.

Prior to Rice, Del Conte was the senior associate athletics director for external operations and sports programs at the University of Arizona (2000-06). In that role, Del Conte had responsibility for the planning, management and oversight of the day-to-day operation for the department of intercollegiate athletics. He also functioned as the chief financial officer; managed external operations; had oversight and management of all contracts, ticket sales, broadcast rights fees, corporate sponsorships, and trademarks and licensing; and oversight of all facility construction.

Del Conte also served as an assistant athletics director for external operations at both Washington State (1998-99) and Cal Poly (1994-98).

Del Conte served on the North Texas Super Bowl XLV Host Committee and currently assists with the Davey O'Brien Foundation Board, the National Sports Marketing Network Board and the Collegiate Sports Summit. His other professional committee involvement and associations include the Division I-A Athletics Directors Association and the National Association of Collegiate Directors of Athletics.

Del Conte received a bachelor's of arts degree in sociology from UC Santa Barbara, where he was a track and field student-athlete, and a master's of education, administration and supervision from Washington State.

Del Conte is married to Dr. Robin Ward and has two daughters.



T. ROSS BAILEY Senior Associate A.D. Facilities & Operations



Deputy A.D. External Affairs





KIM JOHNSON Senior Woman



MONICA RAY-GOTH Executive Assistant to Athletics Director



**IKE UKAEGBU** Compliance



**GRETCHEN BOUTON** Senior Associate A.D Student Services



**RHONDA HATCHER** NCAA Faculty Athletics Representative



**KENNETH JANAK** Senior Associate A.D. Athletics Financial



**DREW MARTIN** Associate A.D Marketing & Licensing



MIKE SINQUEFIELD Senior Associate A.D. Internal Affairs



**SHAWN WORTHEN** Associate A.D. Academic Services

# Jack **ADAMS**

QUARTERBACK // FR-RS // 6-3 // 220

St. Petersburg, Fla. (Providence School of Jacksonville)

#### 2016 | FRESHMAN

Redshirted his first season on campus.

#### HIGH SCHOOL

Four-year letterman ... spent three years at Jesuit High School of Tampa ... finished his senior year at Providence School of Jacksonville.



# Isaiah **ALEXANDER**


CORNERBACK // SR-SQ // 5-7 // 177 Aurora, Colo. (Smoky Hill HS)

2016 | JUNIOR Did not see game action.

#### 2015 | SOPHOMORE Did not see game action.

#### HIGH SCHOOL

Male Athlete of the Year with honors his senior year ... Football Outstanding Athlete 2013 ... Colorado Centennial League All-Conference Second Team his senior year ... Academic All-State Honorable Mention from Colorado High School Activities Association his junior and senior year ... varsity football and track & field letterman for three years ... had 850 rushing yards, 488 receiving yards, 81 carries, with his longest carry at 75 yards, 24 catches, nine kickoff returns for 295 yards, 64 tackles and three interceptions his senior year ... placed sixth in the 2014 State Championship 4x100 relay in track & field ... personal record was 10.74 seconds for the 100-meters and 22.10 seconds for the 200-meters.



# Garrett **ALTMAN**

OFFENSIVE GUARD // SR-1L // 6-4 // 295

Brenham, Texas (Brenham HS)

#### CAREER HONORS

• 2016 Second-Team Academic All-Big 12

Played in all 13 games ... second-team Academic All-Big 12.

#### 2015 | SOPHOMORE

Saw action in three games.

#### 2014 | REDSHIRT FRESHMAN

Made his collegiate debut in the Iowa State game.

#### 2013 | FRESHMAN

Redshirted his first season on campus.

#### **ALTMAN'S CAREER TOTALS**

Games Played/Started: 17/0 (1/0 in 2014; 3/0 in 2015; 13/0 in 2016)



# **Darius ANDERSON**

RUNNING BACK // SO-1L // 5-11 // 205

Richmond, Texas (George Ranch HS)

#### 2016 | FRESHMAN

Played in 11 games as a true freshman, rushing for 229 yards on 27 carries ... 229 rushing yards were third on team ... averaged 8.5 yards per carry ... had first career touchdown on a 70-yard rush at Texas ... finished that game with a season-high 103 rushing yards ... had a season-high seven carries at Baylor with 44 rushing yards ... also caught five passes for 20 yards on the season.

#### HIGH SCHOOL

Four-star recruit ... No. 3 running back in Texas and No. 11 nationally by 247 Sports.com ... No. 44 overall player in Texas ... rushed for 2,274 yards and 30 touchdowns on an 8.7 per carry average as a senior ... added 13 receptions, including two touchdowns ... Houston Touchdown Club Offensive Player of the Year ... led his team to a 16-0 record and a state championship as a senior ... rushed for 246 yards and was named Most Valuable Player in the championship game ... 2015 Houston Chronicle Offensive Player of the Year ... District 24-5A Offensive MVP as a junior ... chose TCU over Alabama, Texas and Texas A&M.

ANDE		CAR	EER S	TATS							
RUSHIN	G						RECEI	VING			
Year	GP/S	Att	Yds	Avg	TD	Long	Rec	Yds	Avg	TD	Long
2016	11/0	27	229	8.5	1	70	5	20	4.0	0	12
Totals	11/0	27	229	8.5	1	70	5	20	4.0	0	12

#### **SINGLE-GAME CAREER HIGHS**

Rush Attempts: 7, at Baylor (11/5/2016) Rushing TDs: 1, at Texas (11/25/2016) Receptions: 1, 5x, last vs. Georgia (12/30/2016) Long Reception: 12, at West Virginia (10/22/2016)

Rushing Yards: 103, at Texas (11/25/2016) Long Rush: 70, at Texas (11/25/2016) Receiving Yards: 12, at West Virginia (10/22/2016)





### Jaelan AUSTIN

WIDE RECEIVER // JR-2L // 6-2 // 202 Grand Prairie, Texas (South Grand Prairie HS)

#### 2016 | SOPHOMORE

Played in all 13 games with eight starts, making 23 catches for 332 yards with five touchdowns ... had stretch of four straight games with a touchdown catch, starting at SMU and finishing at West Virginia ... five touchdown catches were tied for the team lead with Taj Williams ... 332 receiving yards ranked fourth on the team ... averaged 14.4 yards per catch, ranking second on the team ... made career-high five receptions against Oklahoma.

#### 2015 | FRESHMAN

Played in 12 games as a true freshman, making 10 catches for 137 yards ... Had first career touchdown reception on a 16-yard catch against Stephen F. Austin on Sept. 12, on a pass from Bram Kohlhausen, which was also the first career touchdown thrown by the quarterback... Had best game of season in the finale at the Valero Alamo Bowl, catching four passes for 67 yards, including a third-quarter touchdown reception that jump started TCU's 31-point comeback to beat Oregon.

#### HIGH SCHOOL

Four-star recruit according to Scout.com ... No. 6 wide receiver in the state and Midlands region ... No. 52 for his position nationally ... first-team All-District 7-5A as a junior ... chose TCU over Arkansas, Baylor,

AU51	IN 5 CA	KEEK 3	SIAIS			
RECEIV	ING					
Year	GP/S	Rec	Yds	Avg	TD	Long
2015	12/0	10	137	13.7	2	29
2016	13/8	23	332	14.4	5	60
Totals	25/8	33	469	14.2	7	60

#### SINGLE-GAME CAREER HIGHS

Receptions: 5, vs. Oklahoma (10/1/2016) Receiving TDs: 1, 7x, last at West Virginia (10/22/2016)

Receiving Yards: 67, vs. Oregon (1/2/2016) Long Reception: 60, vs. South Dakota St. (9/3/2016)





# Sam **AWOLOPE**

OFFENSIVE TACKLE // SO-SQ // 6-6 // 292 Missouri City, Texas (Fort Bend Marshall HS)

### 2016 | REDSHIRT FRESHMAN

Did not see game action.

#### 2015 | FRESHMAN

Redshirted his first season on campus.

#### HIGH SCHOOL

Three-star prospect ... No. 12 offensive tackle in Texas and No. 71 in the country by Scout.com ... firstteam All-District 23-5A selection as a senior ... picked TCU over Arizona State, BYU, Oklahoma State



### Ben **BANOGU**

**DEFENSIVE END // SO-TR // 6-4 // 257** McKinney, Texas (Prosper HS) / ULM

#### 2016 | SOPHOMORE

Sat out the season due to NCAA transfer rules.

#### 2015 | REDSHIRT FRESHMAN (ULM)

Started all 13 games for ULM ... All-Sun Belt Newcomer Team ... recorded 45 tackles, 5.0 sacks and 14.5 tackles for a loss.

#### 2014 | FRESHMAN (ULM)

Redshirted his first season at ULM.

#### HIGH SCHOOL

Was a multi-sport athlete at Prosper High School ... earned three letters as a member of the football team under direction of head coach Kent Scott ... recorded 21 tackles for loss and 10.5 sacks as a senior ... earned Third Team All-District and Third Team All-State honors following senior season ... All-District and All-Area honors in track and field ... named one of Dallas Morning News' Top Five Players of the Week during high school career

DEFENSE	US CAKE	EK SI	AIS (*ir	ndicates	at ULM)					
Year	GP/S	UT	AT	TT	TFL	QBS	INT	PBU	FR	FF
2015*	13/13	25	20	45	14.5-57	5.0-34	0	2	1	2
Totals	13/13	25	20	45	14.5-57	5.0-34	0	2	1	2
SINGLE	-GAME CA	AREER	HIGHS							
Tackles: 9,	at Tulsa (10/1	0/2015)*			Solo Tackle	es: 4, 2x; last	vs New I	Mexico St. (	12/5/201	5)*
Tackles for	Loss: 4.0, at	Tulsa (10/	10/2015)*		Sacks: 2.0	, at Tulsa (10,	/10/2015)*			
Fumbles Re	ecovered:1 v	s New Mi	exico St	12/5/20	115)*					

# Corey **BETHLEY**

**DEFENSIVE LINE // FR-HS // 6-2 // 302** 

Fumbles Forced: 1, 2x; last vs New Mexico St. (12/5/2015)\*

Katy, Texas (Katy HS)

#### HIGH SCHOOL

Rated by 247 Sports.com as the No. 5 defensive tackle in Texas and No. 35 nationally ... ranked as the state's No. 64 overall recruit ... three-star recruit ... totaled 62 tackles and 16 sacks his junior year ... recorded 111/2 sacks as a sophomore ... played in two state championship games ... chose TCU over Oklahoma, USC, Baylor, Texas A&M and Oklahoma State.



# Ross **BLACKLOCK**

DEFENSIVE TACKLE // FR-RS // 6-4 // 326 Missouri City, Texas (Elkins HS)

#### 2016 | FRESHMAN

Redshirted his first season on campus.

Four-star defensive tackle by 247Sports.com ... played in the U.S. Army All-American Bowl ... No. 4 defensive tackle in Texas and No. 18 in the country ... No. 22 overall player in Texas by 247 Sports.com ... No. 139 overall in the 247 Sports Top 247 ... totaled 56 tackles, including 10 for loss, with three sacks as a senior ... added 11 quarterback hurries ... chose TCU over Alabama, LSU and Texas A&M.



### Mat **BOESEN**

DEFENSIVE END // SR-1L // 6-4 // 235

Torrance, Calif. (West HS) / Boise State / Long Beach CC

#### **2016 | JUNIOR**

Played in final 11 games of the season after missing first two due to injury ... was second on the team with 6.0 sacks and third with 8.0 tackles for loss ... totaled 29 tackles with 18 solo stops ... ranked fifth in the Big 12 with 0.55 sacks per game ... also forced two fumbles and had one pass breakup ... recorded season bests of 10 tackles and 2.0 sacks against Texas Tech.

#### 2015 | SOPHOMORE (LONG BEACH CC)

Ranked as the No. 7 junior college defensive end and No. 60 overall JUCO player by 247 Sports.com ... Co-Defensive Player of the Year and All-National Central League at Long Beach Community College in 2015 ... totaled 57 tackles, including 21 1/2 for loss, with eight sacks ... chose TCU over Baylor and Louisville.

#### 2014 | REDSHIRT FRESHMAN (BOISE STATE)

Saw action in eight games  $\dots$  totaled 12 tackles, including 11 solo stops, with three sacks  $\dots$  had a solo tackle against Ole Miss in his collegiate debut ... recorded two solo stops, including his first career sack, and broke up a pass against Colorado State ... posted two sacks for a combined loss of 13 yards in a win at Connecticut.

#### 2013 | FRESHMAN (BOISE STATE)

Redshirted his first season on campus at Boise State.

#### HIGH SCHOOL

Totals

Named CIF Northern Division Defensive Player of the Year, Daily Breeze All-Area and MaxPreps California Division II All-State for head coach Greg Holt ... recorded more than 100 tackles and broke West's singleseason sack record as a senior ... first-team All-Bay League and second-team Daily Breeze All-Area on defense his junior year ... registered 79 tackles from his defensive end position while adding 31 receptions for 419 yards and three touchdowns  $\dots$  had more than 50 receptions and 800 yards receiving as a tight end ... also a standout wrestler who captured four straight Bay League championships ... advanced to the CIF Southern Section Masters Meet as a sophomore and finished third at the CIF championships as a junior.

11.0-66

9.0-63

BOESEN DEFENSE	I'S CARE	ER STA	<b>TS</b> (*ind	dicates a	t Boise State	e)		
Year	GP/S	UT	AT	TT	TFL	QBS	INT	Pl
2014*	8/0	11	1	12	3.0-20	3.0-20	0	
2016	11/0	18	11	29	8 N-46	6.0-43	n	

12

### 19/0 SINGLE-GAME CAREER HIGHS

Tackles: 10, vs Texas Tech (10/29/2016) Tackles for Loss: 2.0, 2x; last vs Texas Tech (10/29/2016) Fumbles Forced: 1, 2x; last vs Texas Tech (10/29/2016

29

Solo Tackles: 5, vs Texas Tech (10/29/2016) Sacks: 2.0, 2x; last vs Texas Tech (10/29/2016) Pass Breakup: 1, 2x, last vs lowa St. (9/17/2016)



# David **BOLISOMI**

OFFENSIVE TACKLE // SO-1L // 6-6 // 325
Denton, Texas (Ryan HS)

#### 2016 | REDSHIRT FRESHMAN

Played in four games, making collegiate debut in win over South Dakota State.

#### 2015 | FRESHMAN

Redshirted his first season on campus.

#### HIGH SCHOOL

Ranked ninth in the state among offensive tackles by Scout.com ... three-star signee ... moved from Africa to the United States in sixth grade and lived in Abilene until arriving in Denton for his junior year of high school ... anchored an offensive line that enabled Ryan to average 243.8 rushing yards per game his senior year ... chose TCU over Arizona State, Houston and Texas Tech.

#### **BOLISOMI'S CAREER TOTALS**

Games Played/Started: 4/0 (4/0 in 2016)



### **Brandon BOWEN**

DEFENSIVE END // SO-SQ // 6-4 // 235

Trophy Club, Texas (Byron Nelson HS)

#### 2016 | FRESHMAN

Played in three games before missing the remainder of the year with an injury.

#### HIGH SCHOOL

Four-star recruit by Rivals, Scout and 247Sports ... ranked No. 63 overall recruit nationally on Rivals100 ... consensus national top 300 recruit ... No. 3 ranked weak-side defensive end nationally Rivals ... also ranked nationally at his position No. 12 by 247Sports, No. 18 by Scout and No. 55 by ESPN ... No. 7 overall recruit in Texas by Rivals  $\dots$  also No. 7 in state on Lone Star Top 100, No. 23 by 247 Sports, No. 29 by Scout and No. 39 on Austin American-Statesman Fabulous 55 ... 2015 first-team All-District 5-6A ... led Byron Nelson to bi-district finals ... two-sport star that was also a Class 6A state champion high jumper ... chose TCU over numerous schools, including Arkansas, Baylor, Michigan, Ole Miss, Oklahoma, Oregon, Texas and Texas Tech.

#### **NOTEWORTHY**

Father, Ryan Bowen, was an MLB pitcher for five seasons ... Uncle, Bruce Bowen, was a three-time NBA Champion with the San Antonio Spurs, 13-year NBA veteran and is currently an ESPN NBA analyst.

BOWEN DEFENSE	'S CARE	R STA	TS							
Year	GP/S	UT	AT	TT	TFL	QBS	INT	PBU	FR	FF
2016	3/0	1	1	2	1.0-4	0.0-0	0	0	0	0
Totals	3/0	1	1	2	1.0-4	0.0-0	0	0	0	0
Tackles: 1, 2	CAME CA ex, last at SM Loss: 1.0, at S	U (9/23/2	2016)		:	Solo Tackles	: 1, at SMl	J (9/23/201	6)	





Stacv

**RUNNING BACK // SR-SQ // 5-5 // 150** Fort Worth, Texas (Western Hills HS)

2016 | JUNIOR Did not see game action.

#### 2015 | SOPHOMORE


Saw action in two games with three carries and 2 rushing vards ... had two carries for 4 yards against Texas on Oct 3

#### 2014 | FRESHMAN

Did not see game action.

#### **BOYD'S CAREER TOTALS**

Games Played/Started: 2/0 (2/0 in 2015)



# Chris **BRADLEY**

Shreveport, La. (Evangel Christian Academy) **DEFENSIVE TACKLE // SR-3L // 6-2 // 275** 

Played in all 13 games with nine starts, including in final five games of the season ... posted career-highs of 31 total tackles, 5.5 tackles for loss and 3.5 sacks on the season ... recorded season-high five tackles in win Iowa State ... had first career forced fumble against Texas Tech.

#### 2015 | SOPHOMORE

Saw action in all 13 games with nine starts, posting 30 tackles, including 4.5 tackles for loss ... started first six games of the season along with games against Oklahoma State and Baylor ... had first career PBU in season opener at Minnesota ... had career best 2.0 tackles for loss, including his first sack of the season, in home opener against Stephen F. Austin while also recovering a fumble ... had most notable game of career on stat sheet with a six-tackle performance against SMU, registering three solo tackles .. had multiple tackles in four of the final six games of the season, including five assisted tackles against Baylor to close out the regular season... had one tackle in Valero Alamo Bowl.

#### 2014 | FRESHMAN

Appeared in all 13 games ... totaled 12 tackles, including two for loss with 1.5 sacks ... recorded a seasonbest five stops, including a sack, at SMU ... posted three tackles against Oklahoma State and two versus Ole Miss in the Chick-fil-A Peach Bowl ... recovered a fumble at West Virginia.

#### HIGH SCHOOL

Three-star recruit ... No. 4 defensive end in Louisiana and No. 105 nationally by Scout.com ... first-team 3A all-state selection by the Louisiana Sportswriters Association ... recorded 83 tackles with 15 sacks as a senior ... chose TCU over Arkansas.

BRADLE DEFENSE	Y'S CAR	EER S1	ATS							
Year	GP/S	UT	AT	TT	TFL	QBS	INT	PBU	FR	FF
2014	13/0	5	7	12	2.0-5	1.5-4	0	0	1	0
2015	13/9	11	19	30	4.5-17	2.0-15	0			0
2016	13/9	15	16	31	5.5-26	3.5-24	0	1	1	1
Totals	39/18	31	42	73	12.0-48	7.0-43	0	2	3	1

### **SINGLE-GAME CAREER HIGHS**

Tackles: 6, vs SMU (9/19/2015) Tackles for Loss: 2.0, vs Stephen F. Austin (9/12/2015) Fumbles Recovered: 1, 3x; last at Kansas (10/8/2016) Pass Breakups: 1, 2x; last vs Kansas State (12/3/2016)

Solo Tackles: 3, 2x; last vs SMU (9/19/2015) Sacks: 1.0, 4x, last vs. Georgia (12/30/2016) Fumbles Forced: 1, vs Texas Tech (10/29/2016)



# Joseph **BROADNAX JR.**

DEFENSIVE TACKLE // JR-2L // 6-0 // 308 Dallas, Texas (Bryan Adams HS)

#### 2016 | SOPHOMORE

Played in 12 games, missing just the AutoZone Liberty Bowl ... Made three starts against South Dakota State, Iowa State and West Virginia ... posted 23 total tackles, 2.5 tackles for loss and 1.5 sacks ... had season-best five tackles against lowa State and West Virginia ... made first career sack in win at SMU.

Saw action in the final five regular-season games of the year as a true freshman ... posted five tackles, including 1.5 tackles for loss resulting in 5 yards lost for opposing foes.

#### HIGH SCHOOL

Three-star recruit ranked seventh in the state and No. 41 in the nation among defensive tackles by Scout. com ... honorable-mention all-state as a senior ... District 12-4A Defensive Most Valuable Player as a junior ... selected TCU over UTSA.

DEFENSE	NAX'S CA	KEEK	SIAIS							
Year	GP/S	UT	AT	TT	TFL	QBS	INT	PBU	FR	FF
2015	5/0	1	4	5	1.5-5	0.0-0	0	0	0	0
2016	12/3	10	13	23	2.5-7	1.5-5	0	0	0	0
Totals	17/3	11	17	28	4.0-12	1.5-5	0	0	0	0
Tackles: 5, 2	GAME CA	est Virgini	a (10/22/	2016)		iolo Tackles:				



### Cole **BUNCE**

PUNTER/PLACEKICKER // SO-1L // 5-10 // 165 San Jose, Calif. (Bellarmine College Preparatory)

#### 2016 | FRESHMAN

Handled TCU's kickoff duties in all 13 games ... had 27 touchbacks on 74 kickoffs and did not allow a kick return touchdown ... averaged 61.9 yards per kickoff and kicked just one out of bounds.

BUNC! KICKOF		REERS	STATS			
Year	GP	No.	Yds	Avg	TB	0B
2016	13	74	4584	61.9	27	1
Totals	13	74	4584	61.9	27	1



# Alex **BUSH**

#### LINEBACKER // JR-TR // 6-2 // 230

La Habra, Calif. (La Habra HS) / Cerritos College

#### PRIOR TO TCU (CERRITOS COLLEGE)

Three-star recruit by 247Sports.com ... ranked as the No. 1 JUCO linebacker in California and No. 11 in the nation ... totaled 106 tackles, including 9.5 for loss, as a sophomore at Cerritos College in 2016 ... forced four fumbles and recovered two ... total 61 tackles, 3.5 for loss as a freshman at Cerritos in 2015.

Named All-CIF Southern Section for the Southwest Division his senior year at La Habra High School ... voted the Freeway League Defensive Player of the Year as a senior ... selected first-team all-area by the Whittier Daily News ... named all-area and all-league ... also garnered all-league recognition as a junior ... led a defense that held seven of 12 opponents to 14 points or less and helped La Habra win the league championship each season ... chose TCU over Bowling Green and Marshall.



### Donovan CAHILL

SNAPPER // FR-RS // 6-1 // 200

Summit, N.J. (Summit HS)

#### HIGH SCHOOL

Three-year letterman, two-year starter at center and long snapper ... rated a 4.5 star long snapper by Kohl's kicking ... also lettered in lacrosse.



# Michael CARROLL

WIDE RECEIVER // JR-SQ // 6-1 // 170 Beavercreek, Ohio (Beavercreek HS)

#### 2016 | SOPHOMORE

Saw action in three games, all within the season's first four games.

#### 2015 | FRESHMAN

Saw action in four games, playing against Stephen F. Austin, Texas Tech, Texas and West Virginia.

#### **CARROLL'S CAREER TOTALS**

Games Played/Started: 7/0 (4/0 in 2015; 3/0 in 2016)



### saiah CHAMBERS

**DEFENSIVE END // FR-RS // 6-4 // 261** Houston, Texas (Aldine MacArthur HS)

#### 2016 | FRESHMAN

Redshirted his first season on campus.

#### HIGH SCHOOL

Four-star recruit by 247Sports.com ... No. 2 strong-side defensive end in Texas and No. 7 nationally by 247Sports.com ... No. 22 overall recruit in Texas ... No. 129 overall recruit in nation in the 247Sports Top 247 ... Associated Press and Texas Sports Writers Association Class 6A second-team All-State selection as a junior ... 18-6A MVP in 2014 when he recorded 68 tackles, including 36 for loss, with 21 sacks ... 18-5A first-team All-District selection as a sophomore ... chose TCU over Texas, Texas A&M and Miami (Fla.).



# **COLLIER**

**DEFENSIVE TACKLE // JR-1L // 6-4 // 279** 

Munday, Texas (Munday HS)

#### 2016 | SOPHOMORE

Played in all 13 games ... recorded 21 total tackles, 4.5 tackles for loss and 4.5 sacks ... recorded seasonbests of four tackles and 1.5 sacks in win over lowa State ... had TCU's only blocked kick of the season, blocking Georgia's 53-yard field goal attempt on the final play of the second guarter at the AutoZone Liberty Bowl.

#### 2015 | REDSHIRT FRESHMAN

Saw action in four games with one tackle against SMU on Sept. 19.

#### 2014 | FRESHMAN

Redshirted his first season on campus.

#### HIGH SCHOOL

Three-star recruit ranked No. 11 in Texas and No. 71 nationally for defensive ends by Scout.com ... District 8-A Defensive Most Valuable Player as a senior ... was also a first-team selection at tight end ... caught 22 passes for 465 yards his junior year ... earned Defensive MVP honors in the state title game as a junior when he returned his only interception of the year for a 36-yard touchdown ... first-team all-district as a sophomore ... chose the Horned Frogs over Texas Tech.

DEFENSE	R'S CARE	EK SIA	112							
Year	GP/S	UT	AT	TT	TFL	QBS	INT	PBU	FR	FF
2015	4/0	1	0	1	0.0-0	0.0-0	0	0	0	<u>0</u>
2016	13/0	8	13	21	4.5-33	4.5-33	0		0	0
Totals	17/0	9	13	22	4.5-33	4.5-33	0	1	0	
	GAME CA	AREER I	HIGHS	22			Ĭ	•	Ĭ	
					Solo Tackles: 2, vs Georgia (12/30/2016)					
Tackles: 4, v	vs Iowa State						·			
Tackles: 4, v	vs Iowa State Loss: 1.5, vs ups: 1. at We:	lowa Stat	e (9/17/20		Sac	o Tackles: 2, cks: 1.5, vs lo cked Kick: 1.	wa State	(9/17/2016)		



# **Dennis COLLINS**

#### **DEFENSIVE LINE // FR-HS // 6-2 // 248**

West Monroe, La. (West Monroe HS)

#### HIGH SCHOOL

Four-star recruit by 247Sports.com ... ranked as Louisiana's No. 1 defensive end and No. 35 in the country ... Louisiana's No. 21 overall recruit ... chose TCU over Arkansas, Ole Miss and Tennessee ... comes from the same West Monroe High School that produced former TCU starting defensive linemen Chucky Hunter, Terrell Lathan and James McFarland.



# Nick **COMINOS**

Marin County, Calif. (Salisbury HS (CT)) OFFENSIVE LINE // JR-SQ // 6-5 // 300

#### HIGH SCHOOL

Three year letterman at Salisbury School in Salisbury, Conn. ... started final two seasons on the offensive and defensive line ... Houstanic Conference All-League as a senior

# Terrell **COOPER**

#### **DEFENSIVE LINE // FR-HS // 6-2 // 260**

Lindale, Texas (Lindale HS)

#### HIGH SCHOOL

Recorded 74 tackles, including 12 for loss, with five sacks and two forced fumbles as a junior ... chose TCU over Memphis and North Texas.

# Noah **DANIELS**

#### **DEFENSIVE BACK // FR-HS // 6-0 // 195**

League City, Texas (Clear Creek HS)

### HIGH SCHOOL

Three-star recruit by 247Sports.com ... rated by 247Sports.com as the No. 10 cornerback in Texas and No. 72 in the country ... the state's No. 101 overall player ... earned unanimous first-team all-district honors as a senior ... second-team all-district as a junior ... chose TCU over Baylor, Missouri, Notre Dame, Oklahoma, Oklahoma State and Texas Tech.

# **Andrew**

#### PLACEKICKER // SO-TR // 5-9 // 179

Massillon, Ohio (Washington HS) / Michigan

#### 2016 | REDSHIRT FRESHMAN

Sat out the season due to NCAA transfer rules.

#### 2015 | FRESHMAN (MICHIGAN)

Did not see game action in his lone season at Michigan.

#### HIGH SCHOOL

Three-star recruit by Scout.com and ESPN.com ... No. 10 kicker nationally and No. 45 player in Ohio according to ESPN ... served as kicker, punter and kickoff specialist at Washington HS ... kicked schoolrecord 58-yard field goal ... also posted 48-yard and 49-yard field goals as a senior.

### Al'Dontre **DAVIS**

#### WIDE RECEIVER // FR-HS // 6-0 // 190

Lutcher, La. (Lutcher HS)

#### HIGH SCHOOL

Three-star recruit by 247Sports.com ... ranked by ESPN as the No. 26 overall player in Louisiana ... cracked the ESPN 300 at No. 293 ... rated the state's No. 2 wide receiver by Scout.com ... helped lead Lutcher to a 13-2 record as a senior ... had 65 receptions for 924 yards and 15 touchdowns in 2015 ... totaled 37 catches for 845 yards and nine scores in 2014 ... chose TCU over Auburn, LSU, Ole Miss, Tennessee and Texas A&M.



# Daythan

TIGHT END // JR-TR // 6-2 // 245 Cresson, Texas (Aledo HS) / Southern Miss

### 2016 | JUNIOR

Sat out the season due to NCAA transfer rules and received redshirt.

#### 2015 | SOPHOMORE (SOUTHERN MISS)

Played in all 14 games with three starts as Southern Miss played in Conference USA Championship Game and Zaxby's Heart of Dallas Bowl ... caught 10 passes for 86 yards ... season-best two catches at Nebraska ... Conference USA Commissioner's Academic Honor Roll.

#### 2014 | FRESHMAN (SOUTHERN MISS)

Played in 11 games with five starts ... caught nine passes for 87 yards while serving mostly as a blocking fullback ... had season-best two catches against both Alabama and Middle Tennessee ... season-high 30 receiving yards at Alabama ... Conference USA Commissioner's Academic Honor Roll.

#### HIGH SCHOOL

Helped Aledo to three UIL state championships, including 16-0 finish and a No. 13 national ranking as a senior ... as a senior, rushed for 684 yards and 15 touchdowns on 88 carries; also caught eight passes for 73 yards and a touchdown ... Also saw time as an inside linebacker.

#### NOTEWORTHY

Father, David, played football at TCU (1981-83).

DAVIS	CARE	ER ST	'ATS (*	indicates	at South	ern Miss
RECEIVI	NG					
Year	GP/S	Rec	Yds	Avg	TD	Long
2014*	11/5	9	87	9.7	0	25
2015*	14/3	10	86	8.6	0	18
Totals	25/8	19	173	9.1	0	25

#### SINGLE-GAME CAREER HIGHS

Receptions: 2, 3x, last at Nebraska (9/26/2015)\* Long Reception: 25, at Alabama (9/13/2014)\*

Receiving Yards: 30, at Alabama (9/13/2014)\*



# Pakamiaiaea **DAVIS**

FULLBACK // JR-SQ // 6-2 // 230
Kailua-Kona, Hawaii (Kamehameha Schools)

2016 | SOPHOMORE Did not see game action.

#### 2015 | REDSHIRT FRESHMAN

Did not see game action ... earned TCU Football's Y. Q. McCammon Outstanding Squadman Award.

#### 2014 | FRESHMAN

Redshirted his first season on campus.

#### HIGH SCHOOL

Lettered for three years ... received all-conference honors ... was voted team MVP and the team captain by his teammates ... member of the National Football Foundation and College Hall of Fame, Hawaii Chapter ... lettered all four years in baseball ... also received all-conference honors in baseball.



# **Davis DEVEREAUX**

LINEBACKER // JR-SQ // 6-1 // 220 Dallas, Texas (Parish Episcopal School)

2016 | SOPHOMORE Did not see game action.

#### 2015 | REDSHIRT FRESHMAN

Did not see game action.

#### 2014 | FRESHMAN

Redshirted his first season at TCU.

#### HIGH SCHOOL

A four-year letterman in football and lacrosse ... TAPPS 4A State Champions his freshman year ... first team all-district, second team all-state as a linebacker, and second team all-district as a tight end as a senior ... named a Tom Hilary DFW All-Star his senior year and was Academic All-State ... named team captain and led the team with 118 tackles and also led in tackles for loss and sacks.



### John **DIARSE**

WIDE RECEIVER // SR-1L // 6-1 // 214

Monroe, La. (Neville HS)/LSU

#### 2016 | JUNIOR

Played in all 13 games with eight starts, making 33 catches for 442 yards and three touchdowns ... had career-best 139 receiving yards on six catches in win at SMU ... made season-long 75-yard touchdown catch on first play of second half at SMU ... had career-high seven receptions in win over lowa State ... made at least one catch in every game of the season ... caught two touchdowns in the AutoZone Liberty Bowl against Georgia ... 33 catches, 442 receiving yards and three touchdowns all ranked third on the team ... also attempted two passes, both incompletions, against Oklahoma and Georgia.

#### 2015 | SOPHOMORE (LSU)

Graduated from LSU in just three years, earning his undergraduate degree in sports administration in December 2015 ... played in all 12 games with five starts ... started final two games, both wins ... finished season with 13 catches for 137 yards ... had best game of season in bowl win over Texas Tech with four receptions for 45 yards ... had four receptions for 42 yards vs. Arkansas ... ranked fourth in team in receptions and yards.

#### 2014 | REDSHIRT FRESHMAN (LSU)

Played in all 13 games with starts in the final three of the season ... caught 15 passes for 275 yards with three touchdowns ... scored touchdowns in season opener against Wisconsin, at Texas A&M and against Notre Dame in the Franklin American Mortgage Music City Bowl ... touchdown against Notre Dame went for 75 yards, marking the longest reception of his LSU career.

#### 2013 | FRESHMAN (LSU)

Redshirted his first season on campus at LSU.

#### HIGH SCHOOL

Played quarterback as a senior at Neville High School ... graduated in December of 2012 and enrolled at LSU the following January ... played 2013 US Army All-American Bowl where he caught one pass ... led Neville to the 4A Finals as a senior and accounted for 148 yards rushing, 151 yards passing and two touchdowns in the team's 29-22 loss to Karr in the state title game ... named the 4A Offensive MVP by Louisiana Sports Writers Association ... named to the 2012 Class 4A All-State football team ... received the 2012 Louisiana Farm Bureau Insurance Mr. Football Award as voted on by the Louisiana Sports Writers Association ... a consensus four-star prospect by the recruiting websites ... ranked as the No. 10 prospect in Louisiana by Rivals.com ... named a PrepStar Top 300 All-American ... rated the No. 22 wide receiver nationally by 247Sports.com and No. 23 athlete by ESPN.com ... a member of The Advocate Super Dozen ... threw for 1,685 yards and 18 touchdowns while collecting 1,327 yards on the ground and 21 rushing touchdowns his senior season ... recorded three interceptions at defensive back as a junior.

RECEIV							RUSH				
Year	GP/S	Rec	Yds	Avg	TD	Long	Att.	Yds	Avg	TD	Lon
2014*	13/3	15	275	18.3	3	75		8	8.0	0	
2015*	12/5	13	137	10.5	0	30	0	0	0.0	0	
2016	13/8	33	442	13.4	3	75	0	0	0.0	0	
Totals	38/16	61	854	14.0	6	75	1	8	8.0	0	
	. <b>E-GAN</b> ins: 7, vs li						ving Yards:	100 08	MI /0/00/	00101	





# Sammy DOUGLAS

LINEBACKER // SR-3L // 6-3 // 215 Arlington, Texas (Arlington HS)

#### 2016 | REDSHIRT JUNIOR

Played in all 13 games with four starts, including starting the AutoZone Liberty Bowl ... recorded 60 total tackles with 34 solo stops and 5.0 tackles for loss ... posted career-highs of 17 total tackles, 10 solo tackles and 3.0 tackles for loss against Arkansas ... had seven total tackles in each of the final two games of the season ... was second on the team with nine special teams tackles ... had first career pass breakup vs Arkansas.

#### 2015 | JUNIOR

Started the season opener at Minnesota before missing the remainder of the season due to injury ... received medical redshirt.

#### 2014 | SOPHOMORE

Appeared in all 13 games ... tied for the team lead with eight special teams tackles ... totaled 17 stops overall on the season ... posted a career-high seven tackles, including a sack, at SMU ... had two tackles in back-to-back games versus Oklahoma State and Texas Tech.

#### 2013 | FRESHMAN

Played in 10 games as a true freshman ... saw most of his action on special teams ... totaled five tackles ... had two stops against SMU and Baylor ... also had a tackle in his TCU debut against Southeastern Louisiana.

#### HIGH SCHOOL


Ranked by FOX Sports Next/Scout.com as the No. 3 outside linebacker in Texas and No. 28 in the nation ... No. 80 overall in the Midlands 150 ... named the state's Best Linebacker in 2012 by Dave Campbell's Texas Football ... selected as the Star-Telegram Super Team Defensive Player of the Year and a member of the Tarrant County Terrific 25 ... also an Associated Press first-team all-state selection and first-team All-District 4-5A ... totaled 168 tackles, including a career-high 29 against Bowie, in leading Arlington to the regional semifinals ... first-team all-district as a junior when he recorded 148 stops, including six sacks, with four forced fumbles and five recoveries.

DOUGLAS' CAREER STATS DEFENSE										
Year	GP/S	UT	AT	TT	TFL	QBS	INT	PBU	FR	FF
2013	10/0	2	3	5	0.0-0	0.0-0	0	0	0	0
2014	13/0	11	6	17	1.0-2	1.0-2	0	0	0	0
2015	1/1	0	2	2	0.0-0	0.0-0	0	0	0	0
2016	13/4	34	26	60	5.0-20	0.0-0	0		0	0
Career	37/5	47	37	84	6.0-22	1.0-2	0	1	0	0

#### SINGLE-GAME CAREER HIGHS

Tackles: 17, vs Arkansas (9/10/2016) Tackles for Loss: 3.0, vs Arkansas (9/10/2016) Pass Breakups: 1, vs Arkansas (9/10/2016)

Solo Tackles: 11, vs Arkansas (9/10/2016) Sacks: 1.0 at SMU (9/27/2014)





# Michael DOWNING JR.

115

SAFETY // SR-2L // 5-11 // 188 Alpharetta, Ga. (Alpharetta HS)

#### CAREER HONORS

• 2015 Second-Team Academic All-Big 12

Played in all 13 games ... made 13 total tackles, including a team-high 12 tackles on special teams ... had nine solo stops.

#### 2015 | SOPHOMORE

Saw action in 13 games with one start ... second-team Academic All-Big 12 ... had 16 tackles and one interception ... recorded first career interception against Stephen F. Austin ... made first career start in the conference opener at Texas Tech... had key fumble recovery in the Valero Alamo Bowl win over Oregon.

#### 2014 | REDSHIRT FRESHMAN

Recipient of TCU's Y.Q. McCammon Outstanding Squadman Award ... made his collegiate debut in the Texas Tech game.

#### 2013 | FRESHMAN

Redshirted his first season on campus.

#### HIGH SCHOOL

Battled back from a broken leg suffered in spring practice to play in the Aug. 31 opener ... voted team captain and recipient of Alpharetta's 2012 Raider Character Award ... totaled 28 tackles with three interceptions and a fumble recovery for a touchdown.

Year	GP/S	UT	AT	TT	TFL	QBS	INT	PBU	FR	FF
2014	1/0	0	0	0	0.0-0	0.0-0	0	0	0	0
2015	13/1	11	5	16	0.0-0	0.0-0	1	0		0
2016	13/0	9	4	13	0.0-0	0.0-0	0	0	0	0
Career	27/1	20	9	29	0.0-0	0.0-0	1	0	1	<u>_</u>



# Alec **DUNHAM**

terception: 1, vs Stephen F. Austin (9/12/2015)

LINEBACKER // JR-2L // 6-1 // 227 Coldspring, Texas (Coldspring-Oakhurst HS)

Fumble Recoveries: 1, vs Oregon (1/2/2016

#### 2016 | SOPHOMORE

Played in 12 games ... made eight total tackles, including seven tackles on special teams to rank third on the team

#### 2015 | FRESHMAN

Saw action in 12 games, compiling 14 total tackles for the Frogs in his rookie campaign ... had six tackles on special teams during the regular season ... made debut against Stephen F. Austin... had one tackle in the Valero Alamo Bowl.

#### HIGH SCHOOL

Three-star recruit by Rivals.com ... District 8-4A Most Valuable Player as well as a first-team academic all-state selection as a senior ... first-team all-District 22-3A as a sophomore ... chose TCU over Houston and Missouri

DUNHAI DEFENSE		EER ST	ATS							
Year	GP/S	UT	AT	TT	TFL	QBS	INT	PBU	FR	FF
2015	12/0	9	5	14	0.0-0	0.0-0	0	0	0	0
2016	12/0	4	4	8	0.0-0	0.0-0	0	0	0	0
Career	24/0	13	9	22	0.0-0	0.0-0	0	0	0	0

#### SINGLE-GAME CAREER HIGHS

Total Tackles: 7, at Oklahoma (11/21/2015)

Solo Tackles: 5, at Oklahoma (11/21/2015)



# Trey

🕊 🚍 OFFENSIVE GUARD // JR-1L // 6-4 // 294 Dallas, Texas (Jesuit College Prep School)

#### 2016 | SOPHOMORE

Played in the season's final six games after missing seven with injury ... in his first two games back, started at left guard against Texas Tech and Baylor.

#### 2015 | REDSHIRT FRESHMAN

Saw action in three games.

#### 2014 | FRESHMAN

Redshirted his first year on campus.

#### HIGH SCHOOL

A first-team All-District 9-5A selection ... chose TCU over Texas Tech.

#### **ELLIOTT'S CAREER TOTALS**

Games Played/Started: 9/3 (3/0 in 2015; 6/3 in 2016)

# George **ELLIS III**

#### **DEFENSIVE LINE // FR-HS // 6-2 // 290**

Miramar, Fla. (American Heritage HS)

#### HIGH SCHOOL

Three-star recruit by 247 Sports.com ... ranked by Scout.com as the No. 6 defensive tackle in Florida and No. 67 in the nation ... chose TCU over Mississippi State, Rutgers and Southern Miss.

## Michael **EPLEY**

#### DEFENSIVE END // JR-TR // 6-3 // 225

Leander, Texas (Leander HS) / SMU / Tyler JC

#### 2016 | SOPHOMORE (TYLER JC)

Totaled 85 tackles (72 solo), including 23 for loss with 12.5 sacks ... the sack total placed second in Region XIV ... added an interception, forced fumble and two fumble recoveries.

#### 2015 | REDSHIRT FRESHMAN (SMU)

Saw action in four games.

#### 2014 | FRESHMAN (SMU)

Redshirted his first season at SMU.

#### HIGH SCHOOL

A three-star ESPN.com recruit ... honorable-mention all-state and first-team all-district as a senior .. also selected to the All-Centex and academic all-district teams ... named Leander's team Most Valuable Player ... totaled 80 tackles with 10 sacks his senior year.



## Arico **EVANS**

LINEBACKER // JR-2L // 6-2 // 204

Dallas, Texas (Hillcrest HS)

#### 2016 | SOPHOMORE

Played in eight games ... recorded three total tackles, including two on special teams.

Saw action in 12 games with seven total tackles on the season ... made season debut against Stephen F. Austin in the second game of the year... had a forced fumble and two tackles during the Valero Alamo Bowl win over Oregon.

#### HIGH SCHOOL

Three-star safety according to Scout.com ... District 11-5A Most Valuable Player as a senior from the quarterback position, where he played throughout high school ... passed for 1,358 yards and totaled 1,076 on the ground with 34 combined touchdowns ... fellow TCU teammate Joseph Broadnax was the Defensive MVP in the district their senior years ... was among four of the eight athletes in the Dallas Morning News SportsDay Top 100 to sign with the Horned Frogs ... chose TCU over Indiana, Kansas and Texas Tech

EVANS' DEFENSE	CAREER	STATS								
Year	GP/S	UT	AT	TT	TFL	QBS	INT	PBU	FR	FF
2015	12/0	4	3	7	0.0-0	0.0-0	0	0	0	1
2016	8/0	1	2	3	0.0-0	0.0-0	0	0	0	0
Career	20/0	5	5	10	0.0-0	0.0-0	0	0	0	1
Total Tackle	• GAME C s: 2, 3x; last rced: 1, vs O	vs Orego	n (1/2/20	_		Solo Tackl	es: 2, 3x;	last vs Ore	gon (1/2 <sub>/</sub>	(2016)

## Robbie FUELLING

WIDE RECEIVER // SR-SQ // 5-9 // 160 La Canada, Calif. (La Canada HS)

#### HIGH SCHOOL

Two-year starter at quarterback at La Canada High School ... Recorded 836 passing yards, six touchdowns and 375 rushing yards in career for a run-heavy offense ... 2011 and 2012 offensive MVP.



# Innis

SAFETY // SO-1L // 6-2 // 201

Beaumont, Texas (West Brook HS)

#### 2016 | FRESHMAN

Played in the season's final 10 games ... made two total tackles.

6

Four-star safety by 247Sports.com  $\dots$  No. 4 safety in Texas and No. 9 nationally  $\dots$  No. 34 overall prospect in Texas ... had a national ranking of 210 in the 247 Sports Top 247 ... recorded 124 tackles, including 12 for loss, with five interceptions, 11 pass breakups, three forced fumbles and two fumble recoveries his senior season ... also had five blocked kicks and three defensive touchdowns ... named the 2015 Super Gold Defensive Player of the Year ... chose TCU over Arkansas and Texas Tech.

EVANS' DEFENSE	o, <u></u>	00								
Year	GP/S	UT	AT	TT	TFL	QBS	INT	PBU	FR	FF
2016	10/0	1	1	2	0.0-0	0.0-0	0	0	0	0
Career	10/0	1	1	2	0.0-0	0.0-0	0	0	0	1

Solo Tackles: 1, vs Oklahoma St. (11/19/2016) Total Tackles: 1, 2x, last vs Georgia (12/30/2016)

# Delenis **GARRETT**

31

**RUNNING BACK // FR-RS // 5-9 // 230** 

Tyler, Texas (Chapel Hill HS) / Texas Tech

#### 2016 | FRESHMAN

Redshirted his first season on campus.

#### HIGH SCHOOL

All-district linebacker as a senior ... helped Chapel Hill to second round of UIL playoffs as a senior ... started at linebacker, recording 126 tackles and three pass break ups as a senior ... also used as red zone running back, rushing for 244 yards with seven touchdowns.



# Chris **GAYNOR**

74

OFFENSIVE GUARD // SR-1L // 6-5 // 304

Pompano Beach, Fla. (Stoneman Douglas HS)/Dodge City CC

2016 I JUNIOR
Played in four games

#### PRIOR TO TCU (DODGE CITY CC)

Ranked No. 10 by 247Sports.com among junior college offensive tackles ... the No. 106 overall JUCO player ... second-team NJCAA All-American ... chose TCU over Kansas State, Iowa State, Boise State and Houston.

#### HIGH SCHOOL

Received AP Second-Team All-State honors as a senior

#### **GAYNOR'S CAREER TOTALS**

Games Played/Started: 4/0 (4/0 in 2016)



# Jeff **GLADNEY**

12

CORNERBACK // SO-1L // 6-0 // 187

New Boston, Texas (New Boston HS)

#### 2016 | REDSHIRT FRESHMAN

Played in 12 games with eight starts ... only freshman to start season-opener against South Dakota State ... started five of first six games (did not play at SMU) and final three games of season ... recorded 46 total tackles and six pass breakups ... had season-best eight tackles against Arkansas ... posted 30 solo stops on the season with season-high seven at Texas ... had season-best two breakups against Kansas State ... six pass breakups tied for thirdmost on team.

#### 2015 | FRESHMAN

Redshirted his first season on campus.

#### HIGH SCHOO

Rated by Scout.com as the No. 11 cornerback in the state and No. 81 in the country ... three-star recruit ... District 7-3A Most Valuable Player as a senior ... had 570 receiving yards and nine touchdowns as a junior, when he was also first-team all-district as a defensive back ... helped lead New Boston that year to the state semifinals for the first time in school history ... comes from the same hometown as former TCU offensive tackle James Dunbar ... chose TCU over North Texas and Rice.

# GLADNEY'S CAREER STATS DEFENSE Year GP/S UT AT TT TFL QBS INT PBU FFL 2016 12/8 30 16 46 0.5-0 0.0-0 0 6 6 Career 12/8 30 16 46 0.5-0 0.0-0 0 6 6

#### **SINGLE-GAME CAREER HIGHS**

Total Tackles: 8, vs Arkansas (9/10/2016) Tackles for Loss: 0.5, vs Arkansas (9/10/2016) Solo Tackles: 7, at Texas (11/25/2016) Pass Breakups: 2, vs Kansas State (12/3/2016)



# Armanii **GLASPIE**

WIDE RECEIVER // SO-SQ // 6-0 // 181
Mansfield, Texas (Mansfield HS)

#### 2016 | REDSHIRT FRESHMAN

Did not see game action

#### 2015 | FRESHMAN

Redshirted his first season on campus.

#### HIGH SCHOOL

Played football and basketball at Mansfield High School.



## Ryan **GRAF**

PLACEKICKER // SO-1L // 6-0 // 180
Los Angeles, Calif. (Culver Military Academy)

#### 2016 | REDSHIRT FRESHMAN

Played in four games, the first four games of the season ... connected on 5-of-6 field goals with a long of 46 yards at SMU ... was perfect 20-of-20 on PAT attempts ... also kicked off three times.

#### 2015 | FRESHMAN

Redshirted his first season on campus.

Long Field Goal: 46, at SMU (9/23/2016)

PATs Attempts: 8, vs South Dakota St (9/3/2016)

#### HIGH SCHOOL

No. 26 kicker and No. 50 punter nationally in 2014 by Kornblue Fab ... four-star recruit by Chris Sailer for kicking ... Lettered three years in football and two years in baseball ... IFCA Region II All-Star Team 2014 ... chose TCU over Yale and Northwestern.

GRAF'S KICKING	CAREE	R STATS	:								
Kicking	GP	FG-A	Pct.	1-29	30-39	40-49	50+	Lng	Blk	PAT	Pts
2016	4	5-6	.833	1-2	3-3	1-1	0-0	46	1	20-20	35
Career	4	5-6	.833	1-2	3-3	1-1	0-0	46	1	20-20	35
SINGLE- Field Goals:				s	Field (	Goal Atten	npts: 2,	2x; last	at SMU	(9/23/201	(6)

PATs Made: 8, vs South Dakota St (9/3/2016)





## Isaiah **GRAHAM**

WIDE RECEIVER // SO-1L // 6-1 // 185 Bastrop, La. (Bastrop HS)

#### 2016 | FRESHMAN

Played in nine games, including the final five of the season ... made six catches for 68 yards ... had seasonbest three catches for 37 yards in AutoZone Liberty Bowl against Georgia ... returned three kicks for 60 yards, all against Oklahoma.

#### HIGH SCHOOL

Enrolled at TCU early and participated in 2016 spring practice ... four-star wide receiver by 247 Sports. com ... played in the Semper Fidelis All-American Bowl ... No. 3 wide receiver in Louisiana and No. 14 overall player in the state ... No. 44 overall wide receiver nationally in the 247 Sports Composite Rankings ... No. 227 in the 247Sports Top 247 ... totaled 48 receptions, 1,138 yards and 20 touchdowns as a junior ... chose TCU over Arkansas, Tennessee and South Carolina.

## **GRAHAM'S CAREER STATS**

RECEIV	ING					
Year	GP/S	Rec	Yds	Avg	TD	Long
2016	9/0	6	68	11.3	0	22
Totals	9/0	6	68	11.3	0	22

#### **SINGLE-GAME CAREER HIGHS**

Receptions: 3, vs. Georgia (12/30/2016) Long Reception: 22, vs. South Dakota State (9/3/2016) Receiving Yards: 37, vs. Georgia (12/30/2016)



## Lucas **GRAVELLE**

#### SNAPPER // SR-TR // 6-0 // 224

Niagra, N.Y. (Wheatfield)/Erie CC/Washington State

#### 2016 | JUNIOR (WASHINGTON STATE)

Played in all 13 games ... served as long snapper for field goals and punts ... recorded one tackle at No. 12 Colorado.

### 2015 | SOPHOMORE (WASHINGTON STATE)


Joined the Cougars in January 2015 and participated in spring practice ... earned the starting long snapper role and played in all 13 games.

### PRIOR TO WASHINGTON STATE (ERIE CC)

Attended Erie Community College in Fall 2013... long snapped for ECC as a freshman in 2013 ... redshirted the 2014 season

#### **GRAVELLE'S CAREER TOTALS**

Games Played/Started: 26/0 (13/0 in 2015; 13/0 in 2016)



## Nate **GUYTON**

OFFENSIVE GUARD // SO-SQ // 6-0 // 279

Atlanta, Ga. (Woodward Academy)

#### 2016 | FRESHMAN

Played in one game; against lowa State

#### HIGH SCHOOL

Varsity starter for three years on offensive line ... played both sides of the ball his senior year as an offensive lineman and a defensive tackle ...1st Team All Region 5AAAA his senior year ... awarded Most Outstanding Offensive Lineman by his teammates his senior year ... was a team captain his senior year ... won the Iron Man Award by his teammates his senior year for a player who plays and excels on both sides of the hall

#### **GUYTON'S CAREER TOTALS**

Games Played/Started: 1/0 (1/0 in 2016)



## Hunter **HARRIS**

CENTER // SO-TR // 6-4 // 281 Aledo, Texas (Aledo HS) / Kansas

### 2016 | FRESHMAN (KANSAS)

Did not see game action.

#### HIGH SCHOOL

Three-star recruit by 247Sports.com, ESPN and Scout.com ... class 8-5A All-District ... Texas High School Coaches Association Academic All-State Second Team ... helped lead Aledo to the 2014 UIL State title and a semifinal appearance in 2015 ... also had offers from Cal and Tulsa.

#### NOTEWORTHY

Brother, Wes, is also a TCU offensive lineman.



## Wes **HARRIS**

**OFFENSIVE LINE // FR-HS // 6-4 // 310** Aledo, Texas (Aledo HS)

Four-star recruit by 247Sports.com ... ranked as the No. 3 offensive guard in Texas and No. 11 in the country ... rated the No. 28 overall player in Texas and No. 167 nationally ... helped lead Aledo to a 16-0 record and a 5A championship in 2016 ... mostly competed on the defensive line in high school ... recorded 105 tackles, including 12 for loss, and 10 sacks as a senior ... named District 6-5A Defensive Most Valuable Player ... also earned Class 5A honorable-mention all-state honors ... won three state championships at Aledo ... chose TCU over Texas A&M and Texas Tech.

### NOTEWORTHY

Brother, Hunter, is also a TCU offensive lineman.



# Brandon **HATFIELD**

27 PLAC

PLACEKICKER // SR-1L // 6-3 // 230

Chino Hills, Calif. (Ontario Christian School)

#### **2016 | JUNIOR**

Played in 11 games, serving as TCU's primary placekicker for the final nine games of the season ... connected on 13-of-19 field goals and 27-of-29 PATs ... season-long field goal of 40 yards came twice, against Kansas State and in AutoZone Liberty Bowl against Georgia ... was perfect 5-of-5 on field goals under 30 yards.

#### 2015 | SOPHOMORE

Did not see any game action on the season.

#### HIGH SCHOOL

Was named All-league, All-CIF, as well as All-Inland Empire as a senior ... also earned the Scholar-Athlete of the Year award for his school ... won the Kohl's Western Spring Showcase, hitting two field goals from 55 and 58 yards ... broke five high school records including most field goals in a season (13), most field goals in a game (3), season punting average (42.7 yards), finishing 30-of-31 on extra points and kicking 78.8 percent of his kickoffs into the endzone ... also played golf and served as team captain, leading the team to their first ever CIF Championship.

HATFIEL KICKING	.D'S CA	REER S	TATS								
Kicking	GP	FG-A	Pct.	1-29	30-39	40-49	50+	Lng	Blk	PAT	Pts
2016	11	13-19	.684	5-5	6-10	2-4	0-0	40	1	27-29	66
Career	11	13-19	.684	5-5	6-10	2-4	0-0	40	1	27-29	66

#### SINGLE-GAME CAREER HIGHS

Field Goals: 2, 3x; last vs Kansas State (12/3/2016) Field Goal Attempts: 4, vs Texas Tech (10/29/2016) Long Field Goal: 40, 2x, last vs Georgia (12/30/2016) PATs Made: 8, at Baylor (11/5/2016) PATs Attempts: 8, at Baylor (11/5/2016)



# Nathan **HERNANDEZ**

84

WIDE RECEIVER // SR-SQ // 5-8 // 160 Coppell, Texas (Coppell HS)

2016 I JUNIOR
Did not see game action.

## **2015 I SOPHOMORE**Did not see game action.

Ü

### 2014 | FRESHMAN

Did not see game action.





## Kyle **HICKS**

21

RUNNING BACK // SR-3L // 5-10 // 210

Arlington, Texas (Martin HS)

#### CARFER HONORS

- 2016 Honorable-Mention All-Big 12
- 2016 Earl Campbell Tyler Rose Award Honorable Mention Player of the Week (vs. Baylor)

#### 2016 | JUNIOR

Played in all 13 games with 12 starts ... honorable mention All-Big 12 ... led TCU with 1,042 rushing yards on 203 carries and 12 rushing touchdowns ... also led the team with 47 receptions, becoming first Frog to lead team in rushing yards and receptions since 1996 ... added 417 receiving yards and two touchdown catches ... 12 rushing touchdowns ranked second in Big 12 while 14 total touchdowns ranked fourth ... had career-bests of 192 rushing yards and five rushing touchdowns in TCU's win at Baylor ... the five touchdowns tied for the second-most in a game in TCU history and the 192 yards were the most by a Horned Frog since 2010 ... rushed for over 100 yards four times ... had career-best eight receptions and 92 receiving yards against Arkansas.

#### 2015 | SOPHOMORE

Saw action in all 13 games for the Horned Frogs ... became strong threat in the TCU running game by posting 4.8 yards per carry with three touchdowns on the year ... finished the season with 262 yards on 55 carries ... also had 13 catches for 104 yards and a touchdown ... had one pass attempt, at Oklahoma State ... Hicks' 1-yard third-quarter scoring run against Stephen F. Austin was his first collegiate touchdown; finished that context with 10 carries for 36 yards ... had seven carries for 53 yards and a touchdown at lowa State ... made first career start at Oklahoma State, making two catches for 23 yards ... had at least nine carries in two of the final three games of the year - posting nine carries for 49 yards against Kansas and 11 carries for 53 yards against Baylor ... closed season out with a career-high four catches against Baylor ... had six carries for 12 yards in Alamo Bowl with two catches for two yards.

#### 2014 | REDSHIRT FRESHMAN

Appeared in all 13 games ... placed fifth on TCU with 160 yards rushing ... posted a season-high 38 yards on seven carries against Texas Tech ... contributed 33 yards in the season opener versus Samford ... ranked third among TCU tailbacks with his 12 receptions on the season for 118 yards ... recorded a season-best three catches for 32 yards versus lowa State ... had two receptions for a season-high 35 yards against Oklahoma State ... had two kickoff returns on the year.

#### 2013 | FRESHMAN

Redshirted his first season on campus.

Receiving TDs: 1, 3x, last vs Oklahoma (10/1/2016)

#### HIGH SCHOOL

A four-star recruit by FOX Sports Next/Scout.com and Rivals.com ... No. 3 running back in Texas and No. 21 in the nation ... the No. 141 overall player nationally by Scout.com ... No. 23 in the Midlands 150 ... Associated Press honorable-mention all-state selection as a senior ... Star-Telegram's Tarrant County Terrific 25 ... totaled 1,113 yards on the ground and 458 through the air as a senior ... totaled 28 touchdowns in nine games ... rushed for 1,667 yards and 26 touchdowns in earning first-team all-district honors as a junior ... was a Martin High School teammate of former Horned Frog Jaden Oberkrom ... chose TCU over Texas, Baylor, Notre Dame, Texas A&M, Arkansas and Michigan.

RECEIV Year	GP/S	Att	Yds	Δια	TD	Long	RUSH Rec	Yds	Δνα	TD	Long
2014	13/0	46	160	Avg 3.5	0	Long 17	12	118	Avg 9.8	0	Long 3
2014	13/0	55	262	3.5 4.8	3	23	13	104	9.0 8.0	1	1
2016 Totals	13/12 <b>39/14</b>	203 <b>304</b>	1042 <b>1464</b>	5.1 4.8	12 <b>15</b>	64 <b>64</b>	47 <b>72</b>	417 <b>639</b>	8.9 <b>8.9</b>	2 3	6
KICK RE	THOME										
Year	GP/S	Att.	Yds	۸۰۰۰	TD	Long					
				Avg		Long					
2014	13/0	2	40	20.0	0	22					
2015	13/2	1	16	16.0	0	16					
106	13/12		24	24.0	0	24					
Totals	39/14	4	80	20.0	0	24					
<del></del>	<del></del> /-	<u> </u>									



## **TreVontae HIGHTS**

WIDE RECEIVER // SO-1L // 6-3 // 192 Yoakum, Texas (Yoakum HS)

#### 2016 | REDSHIRT FRESHMAN

Played in five games ... made one catch for 42 yards at SMU.

#### 2015 | FRESHMAN

Redshirted his first season on campus.

#### HIGH SCHOOL

No. 24 wide receiver in the state and No. 26 in the Midlands region according to Scout.com ... three-star prospect ... ran for 2,032 yards and 31 touchdowns as a senior ... also threw for 10 scores, returned a kickoff for a touchdown and recorded a pair of interceptions ... earned Victoria Advocate Most Valuable Player honors ... District 26-3A Offensive MVP, first-team defense and honorable-mention all-state as a safety ... totaled 2,514 yards of offense and 27 touchdowns as a junior ... also picked off three passes and made 63 tackles ... as a senior, he led Yoakum to its first playoff win since 2009 and first quarterfinal appearance since 2002.

HIGHT RECEIV	T'S CAR ING	EER S	STATS		
Year	GP/S	Rec	Yds	Avg	TI
2016	5/0	1	42	42.0	ı

#### SINGLE-GAME CAREER HIGHS

Receptions: 1, at SMU (9/23/17)

Receiving Yards: 42, at SMU (9/23/17)





# Kenny

QUARTERBACK // SR-1L // 6-1 // 212 Southlake, Texas (Carroll HS)/Texas A&M

#### CAREER HONORS

- 2016 Big 12 Co-Offensive Player of the Week (vs. South Dakota State)
- 2016 Earl Campbell Tyler Rose Award Honorable Mention Player of the Week (vs. South Dakota State)
- 2016 TCU AutoZone Liberty Bowl Most Outstanding Offensive Player

#### 2016 | REDSHIRT JUNIOR

Played in all 13 games with 12 starts ... completed 269-of-440 passes for 3,208 passing yards and 17 touchdowns ... 269 completions were the second-most in a single-season in TCU history with 3,208 passing yards ranking as the third-most ... added 609 rushing yards, most among Big 12 quarterbacks, for 3,817 yards of total offense, also the third-most in a single-season in TCU history ... ran for 10 touchdowns ... threw for over 400 yards three times, including season-best 452 on 31-of-45 passing at SMU ... posted three of TCU's top nine passing-yard games with the 452 ranking sixth, 449 against Oklahoma ranking seventh and 439 against South Dakota State ranking ninth  $\dots$  threw for a career-best five touchdowns against Oklahoma ... rushed for career-best three touchdowns against South Dakota State  $\dots$  ran for over 70 yards five times  $\dots$  293.6 yards of total offense per game ranked fourth in the Big 12.

#### 2015 LJUNIOR

Sat out this season after transferring from Texas A&M.

#### 2014 | SOPHOMORE (TEXAS A&M)

Won the first-team job in fall camp and started the opening eight games of the season for Texas A&M ... passed for 2,649 yards and 23 touchdowns while completing 214-of-321 attempts (66.7 completion percentage) in eight games of action ... on A&M's single-season passing lists, he ranks second in completion percentage, fourth in touchdowns, fourth in completions and fifth in yards ... broke a school single-game passing yards record with 511 on 44-of-60 attempts in his starting debut at South Carolina ... became the first player in school history and sixth in the SEC to post a 500-yard passing game ... his 44 completions and .733 completion percentage (minimum of 40 attempts) set school records, while his 60 attempts were the fourth-most in school history ... passed for a career-high four touchdowns four times ... passed for 300-plus yards in five games ... passed for 400+ yards twice -- 511 vs. South Carolina and 401 vs. Ole Miss.

#### 2013 | FRESHMAN (TEXAS A&M)

Earned playing time in four contests as a true freshman at Texas A&M ... saw action against Sam Houston State, SMU, Vanderbilt and UTEP ... completed 16 passes on 22 attempts ... added seven rushes for 37 yards on the year ... threw a 14-yard touchdown pass, the first of his career, against SHSU.

#### HIGH SCHOOL

Was named the 2012 Texas Gatorade Player of the Year and Class 5A Offensive Player of the Year after completing 139-of-209 passes for 2,291 yards and 20 touchdowns ... also had 102 carries for 905 yards and 22 scores in 2012 ... Associated Press Class 5A first-team All-State honors and was named to the Star-Telegram first-team Super Team, Dallas Morning News All-Area first-team and District 4-5A MVP as a senior ... completed 243-of-286 passes for 3,014 yards and 25 touchdowns as a junior ... had 280 carries for 1,400 yards and 24 scores, leading Carroll to a state championship ... named the District 7-5A Offensive MVP, Dallas Morning News DFW All-Area Offensive Player of the Year and Texas Sportswriters Association 5A first-team All-State ... totaled 1,761 passing yards and 15 touchdowns with 435 yards rushing and seven scores as a sophomore ... named District 7-5A Offensive Newcomer of the Year and Dallas Morning News DFW All-Area Team Newcomer of the Year ... a four-star recruit by Rivals. com and Scout.com ... No. 21 dual-threat QB nationally by ESPN.com ... No. 137 overall and No. 4 QB by Rivals.com ... No. 16 QB by Scout.com.

#### NOTEWORTHY

Father, Ken Sr., won 117 games in 14 seasons as a MLB pitcher and finished second in the 1994 National League Cy Young race as a member of the Montreal Expos.

			ER STATS (*	indicat	es Texas	A&M	)					
1	PASSIN	IG						RUSH	ING			
	Year	GP/S	C-A-I	Pct.	Yds	TD	Long	Att.	Yds	Avg.	TD	Long
	2013*	4/0	16-22-0	72.7	183		38	7	37	5.3	0	17
	2014*	8/8	214-321-8	66.7	2649	23	86	52	156	3.0	0	58
	2016	13/12	269-440-13	61.1	3208	17	75	125	609	4.9	10	45
	Totals	25/20	499-783-21	63.7	6040	41	86	184	802	4.4	10	58

#### SINGLE-GAME CAREER HIGHS

Pass Attempts: 60 at South Carolina (8/28/2014)\* at TCU: 56, vs Arkansas (9/20/2016) Passing Yards: 511 vs. South Carolina (8/28/2014)\* at TCU: 452, at SMU (9/23/2016) Passing TDs: 5, vs Oklahoma (10/1/2016) Rush Attempts: 15, vs Arkansas (9/10/2016) Rushing TDs: 3, vs South Dakota St (9/3/2016)

Pass Completions: 44 at South Carolina (8/28/2014)\* at TCU: 36, vs Arkansas (9/20/2016) Long Completion: 86 vs. Arkansas (9/27/2014)\* at TCU: 75, at SMU (9/23/2016)

Rushing Yards: 93, vs Arkansas (9/20/2016) Longest Rush: 41 at Texas (11/25/16)



Kellton **HOLLINS** 

**55** OFFENSIVE LINE // FR-RS // 6-2 // 291 Zachary, La. (Zachary HS)

### 2016 I FRESHMAN

Redshirted his first season on campus.

#### HIGH SCHOOL

Ranked as the No. 1 center in Louisiana and No. 7 nationally by 247Sports.com ... No. 46 overall player in Louisiana ... Louisiana Sports Writers Association's Class 5A All-State Team ... chose TCU over Mississippi State.

## Wil **HOUSTON**

61

SNAPPER // FR-RS // 6-2 // 245

Fort Worth, Texas (Trinity Christian Academy)

#### HIGH SCHOOL

Three-year letterman in football and basketball ... also lettered for one year in track & field and tennis.





# Travin **HOWARD**

LINEBACKER // SR-3L // 6-1 // 213 Longview, Texas (Longview HS)

#### **CAREER HONORS**

- 2015 Honorable-Mention All-Big 12
- 2016 Valero Alamo Bowl Defensive MVP
- 2016 First-Team All-Big 12
- 2016 First-Team Associated Press All-Big 12

#### 2016 | JUNIOR

Started all 13 games, including first 12 games at linebacker then at strong safety for the AutoZone Liberty Bowl ... first-team All-Big 12 and first-team Associated Press All-Big 12 ... led the Big 12 and was ninth in FBS with 130 total tackles ... posted 72 solo stops and 58 assisted tackles ... became first Frog with consecutive 100-tackle seasons since 2003-04 ... 130 total tackles the third-best in a single-season in Gary Patterson's 16-year tenure at TCU ... posted double-digit tackles in eight games, including careerhigh 19 against Texas Tech, tied for fourth-most in a single-game in Patterson's tenure ... intercepted a pass at Kansas, his second career pick ... recorded 3.0 tackles for loss, 1.5 sacks, one fumble forced, two fumble recoveries and two pass breakups.

#### 2015 | SOPHOMORE

Played in all 13 games in 2015 with 11 starts ... honorable mention All-Big 12 ... despite entering the season without a career tackle, Howard led the Horned Frogs in total tackles during the 2015 season with 105 stops, including 63 solo tackles ... had 8.0 tackles for loss ... had one interception, two pass breakups and four quarterback hurries on the season ... had three forced fumbles ... had 13 tackles in Valero Alamo Bowl with six solo stops, finishing with 1.5 tackles for loss for 9 yards and a sack of 8 yards in the win ... Defensive MVP of Valero Alabama Bowl ... had nine tackles, the first tackles of his career, including seven solo takedowns against Stephen F. Austin while posting 3.0 tackles for loss ... made first career start against SMU, making six tackles ... had nine tackles against Texas Tech with his first career pass breakup ... had first career double-figure tackle game against Texas with 12 stops ... had six stops, all solo, against Kansas State ... had eight tackles at lowa State ... had first career interception in the fourth quarter of the West Virginia game, also recording five tackles and a pass breakup ... closed regular season with 19 tackles against Baylor, a career high and the fourth-most under Patterson ... also had a tackle for loss and a forced fumble against the Bears in the regular-season finale.

#### 2014 | FRESHMAN

Appeared in all 13 games ... saw playing time on defense and special teams.

#### HIGH SCHOOL

A three-star recruit ranked No. 12 in Texas and No. 84 nationally for safeties by Scout.com ... No. 98 player in the Scout.com Texas Top 100 ... District 12-5A Defensive Most Valuable Player as a senior ... Associated Press honorable-mention 5A All-State selection ... totaled eight interceptions and eight pass breakups as a senior ... had four defensive touchdowns and two on punt returns as well as a punt block ... recorded 10 tackles for loss among his 89 stops on the year ... also forced three fumbles ... selected TCU over UTSA.

#### **HOWARDS' CAREER STATS** DEFENSE 2014 13/0 0.0-0 0.0-0 13/11 63 42 105 8.0-22 1.0-8 2015 2016 Totals 13/13 72 130 3.0-10 1.5-7 39/24 11.0-32

#### **SINGLE-GAME CAREER HIGHS**

Tackles: 19, 2x; last vs Texas Tech (10/29/2016)
Tackles for Loss: 3.0, vs Stephen F. Austin (9/12/2015)
Interceptions: 1, 2x; last at Kansas (10/8/2016)
Fumbles Forcett 1, 4x; last vs Oklahoma St (11/19/2016)
Fumbles Recovered: 1, 2x; last vs Texas Tech (10/29/2016)

Solo Tackles: 12, vs Baylor (11/27/2015) Sacks: 1.0, 2x; last vs Texas Tech (10/29/2016) Pass Breakups: 1, 4x; last vs Oklahoma St (11/19/2016)



# Cole

TIGHT END // SR-1L // 6-7 // 250 El Campo, Texas (El Camp HS)/Rice

#### 2016 | JUNIOR

Played in all 13 games with eight starts ... caught five passes for 61 yards and a touchdown ... touchdown catch came against Oklahoma ... had season-best two catches at Texas and season-best 23 yards against Oklahoma State.

#### 2015 | SOPHOMORE (RICE)

Played in all 12 games making one start  $\dots$  caught nine passes for 71 yards on the year  $\dots$  scored a touchdown on a 4-yard reception in the season finale against Charlotte ... had two receptions for 34 yards, including a career-long 25-yard catch, against Texas.

#### 2014 | REDSHIRT FRESHMAN (RICE)

Saw action in all 13 games and made five starts at tight end ... made his debut at Notre Dame and picked up his first two receptions the following week at Texas A&M, including a season long of 18 yards ... made his first career start vs. North Texas and started five of the last seven, including the win over Hawai'i Bowl

#### 2013 | FRESHMAN (RICE)

Redshirted his first year at Rice.

#### HIGH SCHOOL

Named the AP's 3A Defensive Player of the Year for coach Bob Gillis while leading El Campo to the 3-A Division I State Championship game ... earned consensus All-State honors as well as earning a spot on Max Preps Medium School High School All-America Team ... joined teammate and fellow Rice signee Trey Martin on Dave Campbell's Texas Football's All Texas High School second team at the conclusion of the season ... had been named one of DCTF's Top 10 Tight Ends heading into his senior year ... also named All Greater Houston and Victoria-area MVP ... one of two Owls selected to play in the Texas High School Coaches All Star Game ... member of the National Honor Society and a four-time Academic All District selection ... Junior Ambassador of the Chamber of Commerce, FCA and Interact and was the Flks Student of the Month

#### NOTEWORTHY

Brother, Joey Hunt, was a center at TCU from 2012-15, a two-time All-Big 12 selection and sixth-round pick of the Seattle Seahawks in 2016 ... grandfather, Joe Rowe, played football at the University of Texas.

HUNT	'S CAR	EER S	TATS	(*indicate	es Rice)	
RECEIV	ING					
Year	GP/S	Rec	Yds	Avg	TD	Long
2014*	13/5	4	47	11.8	0	18
2015*	12/1	9	71	7.9	- 1	25
2016	13/8	5	61	12.2	1_	23
Totals	38/14	18	179	9.9	2	25

#### SINGLE-GAME CAREER HIGHS

Receptions: 3, at North Texas (9/19/2015)\* Receiving TDs: 1, 2x, last vs Oklahoma (10/1/2016) Receiving Yards: 34, at Texas (9/12/2015)\* Long Reception: 25, at Texas (9/12/2015)\*





## Ridwan **ISSAHAKU**

SAFETY // JR-2L // 6-1 // 196 Norcross, Ga. (Norcross HS)

#### 2016 | SOPHOMORE

Played in 12 games with two starts, against Texas Tech and Kansas State ... recorded 24 total tackles, including 13 solo stops ... had season-high nine tackles against Kansas State and seven against Texas

#### 2015 | REDSHIRT FRESHMAN

Saw action in all 13 games with five starts ... finished season with 40 tackles and four pass breakups ... made his first career start against Texas and finished with a career-high nine tackles ... made seasonhigh 10 tackles at Iowa State ... had three special teams tackles.

#### 2014 | FRESHMAN

Redshirted his first season on campus.

**ISSAHAKU'S CAREER STATS** 

#### HIGH SCHOOL

Earned first-team Region 7-6A honors as a senior in his first season as a cornerback ... led Norcross to the 2013 Georgia 6A state title as he picked off two passes and broke up four more ... sat out his junior year per high school transfer rules ... played quarterback as a freshman and sophomore ... chose TCU over Western Kentucky and Buffalo.

DEFENSE										
Year	GP/S	UT	AT	TT	TFL	QBS	INT	PBU	FR	FF
2015	13/5	24	16	40	2.0-7	0.0-0	0	4	0	0
2016	12/2	13	11	24	1.0-2	0.0-0	0	1_	0	0
Totals	25/7	37	27	64	3.0-9	0.0-0	0	5	0	0
	-GAME C at lowa State			s		Solo Tackles	: 8, at Kar	sas State (	10/10/201	15)
Tackles for	Loss: 1.0. 3x:	last vs K	ansas Sta	ate (12/3/	2016)	Pass Breaku	ins: 1. 5x: I	ast at Texa:	s (11/25/2	2016)





## Cordel **IWUAGWU**

OFFENSIVE GUARD // SO-1L // 6-3 // 318 Houston, Texas (Westfield HS)

Played in eight games with two starts ... started at left guard against Oklahoma and Kansas ... missed the final four games of the season.

#### 2015 | FRESHMAN

Redshirted his first season on campus.

#### HIGH SCHOOL

A three-star recruit by Scout.com ... No. 7 offensive guard in the state and No. 60 in the nation ... firstteam District 15-6A selection ... chose TCU over Arizona State, Illinois, Louisville and Syracuse.

### **IWUAGWU'S CAREER TOTALS**

Games Played/Started: 8/2 (8/2 in 2016)

PLAYERS

## HORNED FROGS



## Tony **JAMES**

CORNERBACK // JR-2L // 5-10 // 162
Arlington Toyas (2)

#### 2016 | SOPHOMORE

Played in seven games, making first career start at SMU ... recorded seven tackles, all solo ... four of those tackles, and his lone tackle for loss, came in the game at SMU.

#### 2015 | FRESHMAN

Saw action in seven games, grabbing three receptions on the season for 39 yards ... had a 7-yard grab for his first career reception against Texas... had career best 19-yard reception in the Valero Alamo Bowl, his only catch of the day ... also completed a pass for a 20-yard gain in the Valero Alamo Bowl.

Three-star prospect ... No. 19 wide receiver in Texas and No. 108 in the country at his position ... named to the District 4-6A first team as a senior ... threw for 621 yards, ran for 615 and had 519 receiving yards with a combined 13 touchdowns ... District 3-5A Offensive Most Valuable Player his junior year as both a guarterback and wide receiver ... had 11 touchdown passes and no interceptions that season ... as a sophomore, he led Bowie to a 38-36 upset over Dallas Skyline, then ranked No. 2 in the state, in his first game as a starting quarterback ... ran for 184 yards and threw for 103 in the contest ... coached in high school by former TCU assistant Kenny Perry.

JAMES'	' CAREER VE	STATS	;							
Year	GP/S	UT	AT	TT	TFL	QBS	INT	PBU	FR	FF
2015	7/0	1	0	1	0.0-0	0.0-0	0	0	0	0
2016	7/1	7	0	7	1.0-3	0.0-0	0	0	0	0
Totals	14/1	8	0	8	1.0-3	0.0-0	0	0	0	0

#### SINGLE-GAME CAREER HIGHS

Tackles: 4, at SMU (9/23/2016) Tackles for Loss: 1.0, at SMU (9/23/2016) Solo Tackles: 4, at SMU (9/23/2016)

## Kerry JOHNSON

**DEFENSIVE BACK // FR-HS // 6-1 // 180** 

Houston, Texas (Westfield HS)

Three-star recruit ... ranked by 247Sports.com as the No. 22 safety in Texas ... earned District 16-6A Most Valuable Player honors as a senior ... totaled 109 tackles with three interceptions, two forced fumbles and two fumble recoveries in his prep career ... named first-team all-district as a junior.



# Jordan

QUARTERBACK // FR-RS // 6-1 // 211 Waxahachie, Texas (Waxahachie HS)

#### 2016 | FRESHMAN

Redshirted his first season on campus.

## HIGH SCHOOL

Threw for 1,906 yards and 20 touchdowns in just seven games as a senior at Waxahachie High School ... first-team All-District 14-5A selection as a senior ... threw for 3,702 yards and 55 touchdowns as a junior at Lincoln High School in Tacoma, Wash. ... chose TCU over Michigan State.

#### NOTEWORTHY

Father, Jon Kitna, played 16 seasons in the NFL for four different teams, ending his career with the Dallas Cowboys in 2013.



# Julius

CORNERBACK // JR-2L // 5-10 // 176 Mansfield, Texas (Mansfield HS)

#### 2016 | SOPHOMORE

Played in six games with four starts ... missed season's first six games and game at Texas with injury  $\dots$  recorded 16 tackles with 14 solo stops  $\dots$  tied career-high with seven total tackles at Baylor  $\dots$  also had first career sack at Baylor ... posted two pass breakups on the season.

Saw action in 12 games for the Frogs with four starts ... made first career start against West Virginia ... finished season with 18 tackles, including 2.0 tackles for loss... had seven tackles in the Valero Alamo Bowl win over Oregon with a tackle for loss.

#### HIGH SCHOOL

Ranked by Scout.com as the sixth-best cornerback in Texas and No. 39 in the country ... ran for 1,400 yards and 13 touchdowns as a junior before making the switch to defensive back his senior season ... was a first-team All-District 7-5A selection ... also had a 95-yard kickoff return for a touchdown ... received Sophomore Offensive Most Valuable Player honors from TexasHSFootball.com.

Year	GP/S	UT	AT	TT	TFL	QBS	INT	PBU	FR	F
2015	12/4	11	7	18	2.0-4	0.0-0	0	4	0	ı
2016	6/4	14	2	16	1.0-9	1.0-9	0	2	0	
Totals	18/8	25	9	34	3.0-13	1.0-9	0	6	0	-



Sacks: 1.0, at Baylor (11/5/2016)





# **Artayvious**

TIGHT END // FR-RS // 6-6 // 248 Bossier City, La. (Parkview HS)/Milford Academy

## 2016 | FRESHMAN

Redshirted his first season on campus.

### PREP/HIGH SCHOOL

Enrolled at TCU early and participated in 2016 spring practice ... rated as the nation's No. 2 prep school tight end ... No. 5 overall player from a prep school ... totaled 14 receptions, 347 yards and six touchdowns in 2015 ... honorable-mention all-district as a junior ... helped Parkview reach the Class 5A state championship game in 2013 ... chose TCU over Florida.

## **O**mar **MANNING**

#### WIDE RECEIVER // FR-HS // 6-2 // 214

Lancaster, Texas (Lancaster HS)

#### HIGH SCHOOL

Four-star recruit by 247Sports.com ... ranked as the No. 24 wide receiver in the nation ... included in the ESPN 300 ... rated by 247 Sports.com as the No. 6 wide receiver in Texas and No. 26 in the country ... listed by Scout.com as the No. 12 overall player in Texas and No. 78 nationally ... played in the U.S. Army All-American Bowl ... totaled 45 receptions for 742 yards and eight touchdowns in 2016 ... as a junior, recorded 33 receptions for 671 yards and 12 touchdowns ... contributed to Lancaster having the No. 6-ranked passing offense in the nation with 362.5 yards per game through the air ... chose TCU over Oklahoma, Texas, Alabama, Ohio State, LSU, Michigan, Ole Miss and Texas A&M.

## Connor **MAYES**

#### OFFENSIVE LINE // SR-TR // 6-5 // 330

Van Alstyne, Texas (Van Alstyne HS) / Minnesota

#### 2016 | JUNIOR (MINNESOTA)

Made six starts and played in all 13 games ... key part of an offense that rushed for 2,387 yards and 34 touchdowns.

#### 2015 | SOPHOMORE (MINNESOTA)

Started the opening nine games at quard while seeing action in all 13 contests ... his first career start was the season opener versus TCU ... protected for an offense that passed for 2,793 yards (most since 2008) and 15 touchdowns (most since 2010).

#### 2014 | FRESHMAN (MINNESOTA)

Played in the final eight games on offense and special teams ... made his season and collegiate debut against Northwestern.

#### HIGH SCHOOL

Four-star recruit ... Scout named him the No. 2 prospect in Texas at his position, while 247 Sports listed him at No. 5 and Rivals placed him at No. 12 ... rated as high as the fifth-best center in the nation ... ranked as the 57th-best player in Texas according to Scout, while Rivals had him at No. 73 and ESPN at No. 103 ... competed in the 2014 U.S. Army All-American Bowl for the West Team and was named to the 2013 USA Today All-Texas Team ... also lettered in track (shot put and discus) and powerlifting.



## Casey McDERMOTT VAI

OFFENSIVE GUARD // JR-1L // 6-4 // 282 Raytown, Mo. (Raytown South HS)

2016 | SOPHOMORE Played in six games.

#### 2015 | REDSHIRT FRESHMAN

Saw action in one game.

#### 2014 | FRESHMAN

Redshirted his first season on campus.

Three-star recruit ... ranked by Scout.com as the No. 4 defensive end in Missouri and No. 106 in the nation ... No. 20 prospect in the Scout.com Missouri Top 20 ... first-team all-district and all-state as a senior ... totaled 76 tackles, including 15.5 for loss, with 15 sacks and five fumble recoveries ... one of four finalists for the Bobby Bell Award, presented to the best linebacker/linemen in Kansas' and Missouri's smallest four classes of high school football ... named to the All-Simone team on the defensive line ... was also a third-team all-state punter as a senior ... recorded 17 sacks his junior season.

#### McDERMOTT VAI'S CAREER TOTALS

Games Played/Started: 7/0 (1/0 in 2015; 6/0 in 2016)

## Coy **McMILLON**

#### OFFENSIVE LINE // FR-HS // 6-4 // 270

Abilene, Texas (Abilene HS)

#### HIGH SCHOOL

Three-star recruit by 247 Sports.com ... ranked as the No. 10 tight end in the state ... utilized on defensive and at tight end at Abilene ... recorded 68 tackles, including 10 for loss, three sacks, 15 quarterback hurries, a pass breakup, fumble recovery and punt block ... also played short-yardage tight end and caught four passes for 42 yards and three touchdowns ... chose TCU over Baylor, Oklahoma State and Texas ... his older brother, Jake, is an offensive lineman at Texas.

## **Ni'Jeel MEEKING**

#### LINEBACKER/DEFENSIVE END // FR-HS // 6-3 // 205

Farmerville, La. (Union Parrish HS)

#### HIGH SCHOOL

Ranked as the No. 83 prospect in Louisiana ... ranked by 247 Sports.com as the No. 9 athlete in Louisiana ... ran for 835 yards and nine touchdowns on an 8.7 yards per carry mark his senior year ... all four of his receptions went for touchdowns, averaging 21.8 yards in the process ... also passed for 397 yards and a touchdown ... totaled 51 receptions for 761 yards and 16 touchdowns in his career ... chose TCU over Mississippi State and Louisiana.

## Gabe **MERIGIAN**

FULLBACK // SR-SQ // 5-10 // 255

Detroit, Mich. (Huron HS) / Tennessee

#### PRIOR TO TCU

Served in the United States Marine Corps from 2011 to 2015 ... prior to time spent in the military, redshirted at Abilene Christian in 2009 ... ACU head coach at the time was Chris Thomsen, current TCU offensive line coach ... transferred to Western Michigan for one semester, then joined the football team at Tennessee in May 2010 ... after an injury at Tennessee, enrolled in the Marine Corps.

#### HIGH SCHOOL

Played multiple positions on the football field at Huron High School ... was also a four-year letterman in track ... school's all-time record holder in the shot put and second all-time in the discus.



CENTER // SO-SQ // 6-2 // 310 Clinton, La. (Stillman Institute)

#### 2016 | REDSHIRT FRESHMAN

Played in two games, against lowa State and at SMU.

#### 2015 | FRESHMAN


Redshirted his first season at TCU

#### HIGH SCHOOL

Three-star recruit ranked as the No. 3 defensive tackle in Louisiana and the No. 50 player at his position nationally by Scout.com ... totaled 91 tackles, including 27 for loss, with six sacks, five forced fumbles and three recoveries as a senior ... was also his team's center as well as being a starting defensive lineman ... played in the 2014 Blue-Grey All-American Bowl at AT&T Stadium ... recorded 101 tackles, 28 for loss, with eight sacks and six forced fumbles as a junior ... No. 2 on the Mississippi Association of Independent Schools' Fab 15 in 2013 ... picked TCU over Arizona State, Arkansas, Georgia, and Texas Tech among 45 offers.

#### **MILTON'S CAREER TOTALS**

Games Played/Started: 2/0 (2/0 in 2016)



## **Patrick MORRIS**

OFFENSIVE GUARD/CENTER // SR-3L // 6-3 // 300 Denton, Texas (Guyer HS)

#### **CAREER HONORS**

- 2015 First-Team Academic All-Big 12
- 2016 First-Team Academic All-Big 12
- 2016 Bruce Feldman's Top 20 "Freaks" in College Football

Started all 11 games he played in ... missed games against Texas Tech and Baylor ... first-team Academic All-Big 12 ... nine starts came at left guard with two (Oklahoma, at Kansas) coming at center).

#### 2015 | REDSHIRT SOPHOMORE

Saw action in 10 games, including the final four of the season.

#### 2014 | SOPHOMORE

Redshirted his second season on campus

Saw action in five games as a true freshman, including a start at left guard against SMU.

#### HIGH SCHOOL

The No. 2 center in Texas and No. 8 nationally at his position by FOX Sports Next/Scout.com ... No. 69 overall in the Midlands 150 ... an Associated Press Class 4A all-state selection ... was also firstteam District 5-4A and all-area as a senior ... did not allow a sack ... graded out at 87 percent with 27 knockdown blocks ... helped lead Guyer to the Class 4A state championship game ... Guyer rushed for 2,884 yards and 52 touchdowns ... all-district as a junior and named to the all-state sophomore team in 2010 ... a three-year letterman ... also lettered one year in tennis ... chose TCU over Texas Tech, Kansas, Northwestern and Washington State.

#### **MORRIS' CAREER STATS**

Games Played/Started: 26/12 (5/1 in 2013; 10/0 in 2015; 11/11 in 2016)



# Grayson **MUEHLSTEIN**

QUARTERBACK // JR-SQ // 6-4 // 210 Decatur, Texas (Decatur HS)

#### 2016 | SOPHOMORE

Played in one game; at Baylor ... did not attempt a pass ... rushed for 9 yards on three carries.

#### 2015 | REDSHIRT FRESHMAN

Had three carries for 12 yards on Sept. 12 against Stephen F. Austin, his only appearance of the season.

#### 2014 | FRESHMAN

Redshirted his first season on campus.

#### HIGH SCHOOL

Ranked as the No. 4 quarterback in Texas and No. 31 nationally by Scout.com ... a three-star recruit ... No. 61 prospect in the Scout.com Texas Top 100 ... District 9-3A Co-Offensive MVP honors as a senior ... threw for 2,200 yards and 23 scores in his junior season, which led to District 9-3A second-team honors ... picked TCU over Harvard and North Texas.

MUEH PASSIN		S CAREE	R STA1	S			RUSH	ING			
Year	GP/S	C-A-I	Pct.	Yds	TD	Long	Att.	Yds	Avg.	TD	Long
2015	1/0	0-0-0	0.0	0	0	0	3	12	4.0	0	6
2016	1/0	0-0-0	0.0	0	0	0	3	9	3.0	0	4
Totals	2/0	0-0-0	0.0	0	0	0	6	21	3.5	0	6

#### **SINGLE-GAME CAREER HIGHS**

Rush Attempts: 3, 2x, last at Baylor (11/5/2016) Longest Rush: 6, vs. Stephen F. Austin (9/12/2015) Rushing Yards: 12, vs. Stephen F. Austin (9/12/2015)



## Austin **MYERS**

OFFENSIVE TACKLE // FR-RS // 6-5 // 309 Manvel, Texas (Manvel HS)

#### 2016 | FRESHMAN

Redshirted his first season on campus.

#### HIGH SCHOOL

Four-star recruit ... ranked by 247Sports.com as the No. 4 offensive tackle in Texas and No. 19 nationally ... No. 31 overall player in Texas ... No. 194 in the 247 Sports Top 247 ... Under Armour All-American in 2015 ... second-team all-district and honorable-mention all-state honors as a junior ... chose TCU over Oklahoma, Clemson, Ole Miss, Texas and Texas Tech.





Lucas

OFFENSIVE TACKLE // SO-1L // 6-6 // 340

New Canaan, Conn. (New Canaan HS)


2016 | FRESHMAN

Played in 12 games, missing just the Arkansas game.

Ranked by 247 Sports.com as the No. 1 offensive tackle in Connecticut and the state's No. 3 overall player ... No. 49 offensive tackle nationally ... named to the 2015 Walter Camp All-Connecticut Team ... the Horned Frogs' first signee from Connecticut ... chose TCU over Auburn, Miami (Fla.) and Penn State.

#### **NIANG'S CAREER STATS**

Games Played/Started: 12/0 (12/0 in 2016)



# Shaun

WIDE RECEIVER // JR-1L // 5-10 // 203 Austin, Texas (Lake Travis HS)

#### 2016 | SOPHOMORE

Did not see game action due to injury.

#### 2015 | REDSHIRT FRESHMAN

Saw action in all 13 games with seven starts ... slated as a tailback in the preseason, Nixon's versatility shined as TCU's receiver corp dwindled due to injury ... finished season with 16 carries for 66 yards ... had 47 receptions for 501 yards, averaging 10.7 yards per catch with a touchdown ... had five receptions for 43 yards and two carries in collegiate debut against Minnesota on Sept. 3 ... made first career start against Stephen F. Austin ... had a career-high nine receptions for a career-best 146 yards receiving at Oklahoma State, bettering his previous career highs of five catches for 43 yards at Minnesota... led TCU in receiving at the Valero Alamo Bowl with nine catches for 71 yards ... completed a 29-yard pass for a touchdown in win over Texas.

#### 2014 | FRESHMAN

Received a medical redshirt in his first season on campus.

A four-star recruit by Scout.com and ESPN.com ... No. 2 running back in Texas and No. 21 nationally by Scout.com ... No. 34 prospect in the Scout.com Texas Top 100 ... No. 221 in the ESPN 300 and No. 228 in the Scout.com Top 300 ... District 15-5A Most Valuable Player as a senior ... ran for 334 yards and five touchdowns as a senior in a playoff game ... rushed for 1,272 yards with 366 receiving yards as a sophomore en route to being the District 25-4A Newcomer of the Year ... chose TCU over Baylor, Texas A&M and Clemson.

Long

RUSHING

NIXOI RECEIV	N'S CAF	EER S	STATS
Year	GP/S	Rec	Yds
2015	12/7	47	E01

2015	13/7	47	501	10.7	1	70	
Totals	13/7	47	501	10.7	1	70	
KICK RET	TURNS						

KICK RE	IUKNS					
Year	GP/S	Att.	Yds	Avg	TD	Long
2015	13/7		14	14.0	0	14
Total	13/7	1	14	140	0	14

#### **SINGLE-GAME CAREER HIGHS**

Rush Attempts: 4, 2x; last at Oklahoma (11/21/2015) Longest Rush: 17, vs SMU (9/19/2015) Receiving Yards: 146, at Oklahoma State (11/7/2015)

Rushing Yards: 34, vs SMU (9/19/2015) Receptions: 9, 2x; last vs Oregon (1/2/16) Longest Reception: 70, at Oklahoma State (11/7/2015)



## Joseph **NOTEBOOM**

**OFFENSIVE TACKLE // SR-3L // 6-5 // 322** Plano, Texas (Plano HS)

#### **CAREER HONORS**

- 2014 First-Team Academic All-Big 12
- 2015 Second-Team Academic All-Big 12
- 2016 Second-Team Academic All-Big 12

Started all 13 games at left tackle ... second-team Academic All-Big 12.

#### 2015 | SOPHOMORE

Started all 13 games for the Frogs on the offensive line ... second team All-Academic Big 12 ... part of offensive line that allowed TCU to produce a 1,000-yard rusher and 1,000-yard receiver in the same season for just the second time in program history.

#### 2014 | REDSHIRT FRESHMAN

First-team Academic All-Big 12 ... played in all 13 games.

#### 2013 | FRESHMAN

Redshirted his first season on campus.

Banked by FOX Sports Next/Scout com as the No. 12 offensive tackle in Texas and No. 99 nationally a first-team District 10-5A selection as a senior ... also made the Associated Press Class 5A honorablemention all-state team ... honorable-mention all-district as a junior ... chose TCU over Texas Tech, Iowa State Wake Forest and Purdue

#### **NOTEBOOM'S CAREER STATS**

Games Played/Started: 39/26 (13/0 in 2014; 13/13 in 2015; 13/13 in 2016)





Cole **NOVAK** 

TIGHT END // SR-1L // 6-6 // 251

Georgetown, Texas (Georgetown HS)/Texas State

2016 | JUNIOR Played in eight games.

### 2015 | SOPHOMORE

Saw action in one game.

#### 2014 | FRESHMAN

Did not see game action.

### **NOVAK'S CAREER STATS**

Games Played/Started: 9/0 (1/0 in 2015; 8/0 in 2016)



## Adam **NUNEZ**

PUNTER // SO-1L // 6-0 // 184

Houston, Texas (Second Baptist School)

#### **CAREER HONORS**

- 2016 Honorable-Mention All-Big 12
- 2016 First-Team Academic All-Big 12

#### 2016 | REDSHIRT FRESHMAN

Played in all 13 games ... honorable mention All-Big 12 ... first-team Academic All-Big 12 ... punted 72 times for 2,851 yards with an average of 39.6 yards per punt  $\dots$  had 26 punts downed inside the 20 with just two touchbacks all season ... only 22 of his 72 punts were returned, and just for an average of 4.0 yards per return  $\dots$  the longest punt return all season by a TCU opponent was 19 yards  $\dots$  had a season-long punt of 56 yards at Kansas ... had one carry for 18 yards and a first down on a fake punt against Texas Tech.

#### 2015 | FRESHMAN

Redshirted his first season on campus


#### HIGH SCHOOL

Ranked No. 13 nationally and No. 3 in the state of Texas by Kohl's among punters ... No. 2 nationally and No. 1 in the state of Texas by Kornblue Fab 50 among punters ... No. 24 nationally and No. 3 in the state of Texas by Chris Sailer among punters ... first team all-state and all-district selection as a punter and kicker by TAPPS ... Houston Touchdown Club Defensive Player of the Year finalist ... Special Teams Player of the Year in district ... Punt Champion at Kohl's Texas Showcase ... averaged 39 yards per punt, allowing just one to be returned all season as a senior ... team captain ... National Honor Society member and Eagle Scout.

NUNEZ'S PUNTING	S CAREER	STATS								
Year	GP	No.	Yds	Avg	Lng	Blk	TB	FC	50+	120
2016	13	72	2851	39.6	56	0	2	28	3	26
Totals	13	72	2851	39.6	56	0	2	28	3	26

#### SINGLE-GAME CAREER HIGHS

Punts: 10, vs Kansas State (12/3/2016) Long: 56, at Kansas (10/8/2016) Catches: 5, 3x, last vs Kansas State (12/3/2016) Yards: 373, vs Kansas State (12/3/2016) Punts Inside 20: 4, at Texas (11/25/2016)





## Sewo **OLONILUA**

**RUNNING BACK // SO-1L // 6-3 // 225** Humble, Texas (Kingwood HS)

#### 2016 | FRESHMAN

Played in all 13 games with one start coming in the AutoZone Liberty Bowl ... recorded 122 rushing yards on 15 carries with one touchdown ... had season-bests of seven carries and 48 yards against Texas Tech ... lone score was a 26-yard touchdown run at Baylor ... also caught two passes for 17 yards on the season ... recorded four total tackles on special teams.

#### HIGH SCHOOL

Enrolled at TCU early and participated in 2016 spring practice ... four-star recruit ... No. 1 ranked athlete in Texas and No. 13 overall player in the state by 247Sports.com ... No. 4 athlete nationally ... No. 85 in the 247 Sports Top 247 ... played in the U.S. Army All-American Bowl ... received the Glenn Davis Army Award ... ran for 1,073 yards and 14 touchdowns on an 11.4 yards per carry mark as a senior ... also utilized as an outside linebacker for two seasons ... chose TCU over LSU, Oklahoma and Texas A&M.

Yds Avg	TD Long	Rec	Yds	Α.	TD	
		nec	tus	Avg	TD	Long
122 8.1	1 26	2	17	8.5	0	14
122 8.1	1 26	2	17	8.5	0	14

Rush Attempts: 7, vs Texas Tech (10/29/2016) Rushing Touchdowns: 1, at Baylor (11/5/2016) Receptions: 1, 2x, last at West Virginia (10/22/2016)

Rushing Yards: 48, vs Texas Tech (10/29/2016) Long Rush: 26, at Baylor (11/5/2016) Receiving Yards: 14, at West Virginia (10/22/2016)



## Michael **ONYEMAOBI**

#### **DEFENSIVE BACK // FR-HS // 6-1 // 187**

Temecula, Calif. (Chaparral HS)

#### HIGH SCHOOL

Three-star recruit by 247Sports.com ... ranked as the No. 4 athlete in California and No. 38 nationally ... the No. 52 overall prospect in California ... totaled 31 receptions for 512 yards and five touchdowns in his Chaparral career ... added 28 tackles with an interception and seven pass breakups on defense ... had a 98-yard kickoff return for a touchdown his junior year ... chose TCU over Nebraska, Ole Miss and



# Nick

SAFETY // SR-3L // 5-10 // 187 DeSoto, Texas (DeSoto HS)

#### **CAREER HONORS**

• 2016 Second-Team All-Big 12

#### **2016 | JUNIOR**

Started all 13 games at safety ... second-team All-Big 12 ... led TCU with four interceptions ... recorded 86 total tackles, including 47 solo stops ... had two interceptions at Kansas ... also intercepted a pass at SMU and against Texas Tech  $\dots$  posted career-high 12 tackles twice; at Baylor and against Kansas State ... had three games with double-digit tackles ... tied for third on the team with six pass breakups ... also had 1.0 tackle for loss and a fumble recovery.

Started all 13 games for the Horned Frogs, earning starts at both cornerback and safety... started the first two games of the season at cornerback before making switch to safety ... finished the season ranked sixth on the team in tackles with 50, including three tackles for loss ... had nine pass breakups ... had two fumble recoveries and a forced fumble ... had seven tackles in the opener with a fumble recovery and pass breakup against Minnesota ... made first career start at the safety position in the win over SMU with three pass breakups ... recorded a career-high 10 tackles, including nine solo, at lowa State ... notched two pass break-ups and recorded three stops against Kansas ... tallied five tackles at Oklahoma ... against Baylor, had his first interception of the season and second of his career ... also had eight tackles against Baylor... had five tackles in the Valero Alamo Bowl win over Oregon.

#### 2014 | FRESHMAN

Appeared in 12 contests ... posted his first collegiate interception in the SMU game ... totaled three tackles on the season ... had two stops in the regular-season finale against lowa State.

### HIGH SCHOOL

Ranked No. 12 in Texas and No. 55 nationally for cornerbacks by Scout.com ... a three-star recruit ... No. 83 overall prospect in the Scout.com Texas Top 100 ... first-team all-district as a senior while also being an Associated Press honorable mention all-state selection ... was also honorable mention all-state as a junior when he totaled 87 tackles, two sacks, three interceptions, three fumble recoveries and three  $forced\ fumbles\ ...\ a\ four-year\ starter\ at\ DeSoto\ ...\ picked\ TCU\ over\ Baylor,\ Oklahoma\ State\ and\ Missouri.$ 

ORR'S (	CAREER S	TATS								
Year	GP/S	UT	AT	TT	TFL	QBS	INT	PBU	FR	FF
2014	12/0	3	0	3	0.0-0	0.0-0	1	0	0	0
2015	13/13	37	13	50	3.0-9	1.0-6		9	2	
2016	13/13	47	39	86	1.0-2	0.0-0	4	6	1	0
Totals	38/26	87	52	139	4.0-11	1.0-6	6	15	3	1

#### **SINGLE-GAME CAREER HIGHS**

Tackles: 12, 2x; last vs Kansas State (12/3/2016) Tackles for Loss: 1.0, 4x; last at West Virginia (10/22/2016) Pass Breakups: 3, vs SMU (9/19/2015) Fumbles Recovered: 1, 3x; last vs Kansas State (12/3/2016)

Solo Tackles: 9, at Iowa State (10/17/2015) Interceptions: 2, at Kansas (10/8/2016) Fumbles Forced: 1, at Iowa State (10/17/2015)



## Gary **OVÉRSHOWN**

**DEFENSIVE END // FR-RS // 6-5 // 225** Mesquite, Texas (Horn HS)

#### 2016 | FRESHMAN

Redshirted his first season on campus.

#### HIGH SCHOOL

Rated by 247 Sports.com as the No. 9 weakside defensive end in Texas and No. 72 nationally ... No. 128 overall player in Texas ... totaled 48 tackles with six sacks and two pass breakups as a senior ... firstteam all-district as a junior ... chose TCU over Oklahoma and Iowa.





# **Emanuel**

WIDE RECEIVER // SR-3L // 6-4 // 210

Dallas, Texas (Lincoln HS)

#### 2016 | JUNIOR

Played in 10 games with five starts ... missed Texas Tech game and final two games of the season ... caught 15 passes for 245 yards ... tied career-high with four catches against Oklahoma State and fell just shy of career-high with 50 yards.

#### 2015 | SOPHOMORE

Saw action in eight games with three starts ... caught 14 passes for 213 yards and three touchdowns ... caught career-long pass of 39 yards against Stephen F. Austin amongst his two catches ... had two catches for 23 yards with a touchdown against Oklahoma ... had three catches for 48 yards against Baylor in the season finale ... had four catches for 53 yards and a touchdown against Oregon in the Valero Alamo Bowl... caught touchdown pass on TCU's drive in the first of three overtimes against the Ducks in San Antonio

#### 2014 | FRESHMAN

Played in 12 games ... made his first collegiate start in the Kansas State contest and had a reception for six yards ... totaled 12 catches for 154 yards on the season ... had a 12-yard touchdown catch against Texas Tech for his first collegiate score ... closed the season with two receptions for 20 yards in the Chick-fil-A Peach Bowl against Ole Miss ... posted a season-high 38 yards on two catches at Kansas ... had a season long 38-yard grab versus lowa State ... had at least one reception in nine of his 12 games.

#### HIGH SCHOOL

A four-star recruit by Scout.com ... rated as the No. 9 wide receiver in Texas and No. 54 nationally by Scout.com ... No. 45 player in the Scout.com Texas Top 100 ... totaled 40 receptions for 651 yards and seven touchdowns as a senior ... named first-team All-District 12-4A ... did not play football until his junior year ... selected TCU over Texas and LSU.

### **PORTER'S CAREER STATS**

R				

Year	GP/S	Rec	Yds	Avg	TD	Long
2014	12/1	12	154	12.8		38
2015	8/3	14	213	15.2	3	39
2016	10/5	15	245	16.3	0	39
Totala	20/0	//1	612	1/1 0	4	20

#### SINGLE-GAME CAREER HIGHS

Receptions: 4, 2x; last vs Oklahoma St (11/19/2016) Touchdown Receptions: 1, 4x; last vs Oregon (1/2/2016)

Receiving Yards: 53, vs Oregon (1/2/2016) Long Reception: 39, 2x; last vs Iowa St (9/17/2016)



## Matt **PRYOR**

**OFFENSIVE GUARD // SR-3L // 6-7 // 358** 

Long Beach, Calif. (Lakewood HS)

#### 2016 | JUNIOR

Started all 13 games at right guard.

#### 2015 | SOPHOMORE

Saw action in 11 games with four starts ... made first career start at Oklahoma State and started the final four games of the year.

### 2014 | REDSHIRT FRESHMAN

Played in eight games.

### 2013 | FRESHMAN

Redshirted his first season on campus.

#### PRYOR'S CAREER STATS

Games Played/Started: 32/17 (8/0 in 2014; 11/4 in 2015; 13/13 in 2016)

## Jalen **REAGOR**

#### WIDE RECEIVER // FR-HS // 5-11 // 185

Waxahachie, Texas (Waxahachie HS)

#### HIGH SCHOOL

Four-star recruit by 247Sports.com ... rated by ESPN as the No. 6 overall wide receiver recruit in the nation and one of its 10 best players in the state of Texas ... ranked No. 43 in the ESPN 300 ... rated by 247Sports.com as the No. 2 wide receiver in the state and No. 13 in the nation ... also listed by 247Sports.com as the No. 13 overall player in Texas and No. 91 in the country ... totaled 50 receptions for 967 yards and 14 touchdowns as a senior ... also ran for three scores while passing for one ... chose TCU over Alabama, Oklahoma, Baylor, Notre Dame, Ole Miss, Oregon and Texas ... his father, Montae Reagor, played nine seasons in the NFL and was a member of the 2006 Indianapolis Colts who won Super Bowl XLI.

## Keenan **REED**

#### CORNERBACK // SO-TR // 5-11 // 180

Tulsa, Okla. (Booker T. Washington HS)/ Northeastern Oklahoma A&M

#### PRIOR TO TCU (NORTHEASTERN OKLAHOMA A&M)

Totaled 28 tackles with two interceptions and six pass breakups in 10 games as a freshman.

#### HIGH SCHOOL

Recorded 30 stops and two interceptions, including one returned for a touchdown, his senior year.





Charlie

TIGHT END // SR-3L // 6-4 // 235

Fort Worth, Texas (All Saints' Episcopal School)

2016 LUUNIOR Played in all 13 games.

#### 2015 | SOPHOMORE

Saw action in nine games for the Horned Frogs ... caught three passes for 24 yards with one touchdown ... had his second TD grab of his career with a 14-yard reception against lowa State ... also caught one pass against West Virginia

#### 2014 | REDSHIRT FRESHMAN

Saw action in six games ... had two receptions on the year with both coming at SMU ... had a 25-yard touchdown catch for TCU's final score on the day ... also had an 11-yard grab earlier in the game.

#### 2013 | FRESHMAN

Redshirted his first season on campus.

#### HIGH SCHOOL

Tabbed the No. 4 tight end in Texas and No. 35 in the nation by FOX Sports Next/Scout.com ... No. 115 overall in the Midlands 150 ... a member of the 2012 MaxPreps' Small Schools All-America Team ... named to the Star-Telegram's Tarrant County Terrific 25  $\dots$  also selected to the Star-Telegram Super Team  $\dots$ recorded 49 catches for 1,220 yards and 17 touchdowns as a senior ... All Saints' Episcopal entered the 2012 campaign as the No. 1 small private school in the state ... totaled 41 receptions for 637 yards and five touchdowns as a junior ... chose TCU over Iowa State, Ole Miss, Mississippi State, UCLA, Utah, Oregon State, Arizona and Colorado,

#### **REID'S CAREER STATS**

RECEIV	ING	
Year	GP/S	Rec
2014	6/0	2
2015	9/0	3

RECEIV	ING					
Year	GP/S	Rec	Yds	Avg	TD	Long
2014	6/0	2	36	18.0	1	25
2015	9/0	3	24	8.0		14
2016	13/0	0	0	0.0	0	0
= -						

#### SINGLE-GAME CAREER HIGHS

Receptions: 2 at SMU (9/27/2014)

TD Receptions: 1, 2x; last at lowa State (10/17/2015)

Receiving Yards: 36 at SMU (9/27/2014) Long Reception: 25 at SMU (9/27/2014)



## Lucas REYNOLDS

LINEBACKER // FR-RS // 6-2 // 237

Frisco, Texas (Frisco HS)

2016 | FRESHMAN

Redshirted his first season on campus.

#### HIGH SCHOOL

Named first-team 9-5A All-District at defensive end as a senior at Frisco High School ... a dual-threat weapon, also scored 14 touchdowns his senior year as a fullback ... missed junior season due to injury ... first-team 9-4A All-District at defensive end as a sophomore ... academic all-state honorable mention.

#### NOTEWORTHY

Grandfather, Billy Reynolds, was a NFL running back for five seasons and won an NFL Championship with the Cleveland Browns in 1954.

## Karson RINGDAHL

QUARTERBACK // FR-RS // 6-3 // 205

Columbia, Mo. (Rock Bridge HS)

#### HIGH SCHOOL

Three-sport athlete at Rock Bridge, including starting at a quarterback as a senior ... also played basketball and golf ... football team captain as a senior and backfield player of the year ... led Rock Bridge to MSHSAA Class 6 playoff appearance as a senior ... Rock Bridge also appeared in playoffs during his sophomore and junior seasons, including run to title game as a sophomore.





## Shawn ROBINSON

QUARTERBACK // FR-HS // 6-2 // 225

DeSoto, Texas (DeSoto HS)

### HIGH SCHOOL

Four-star recruit by 247Sports.com ... named the 2016-17 Gatorade Texas Player of the Year ... selected to play in the U.S. Army All-American Bowl ... ranked as the No. 2 dual-threat quarterback recruit in Texas and No. 7 in the nation ... listed by Scout.com as the No. 19 overall player in Texas and No. 116 nationally ... threw for 3,416 yards and 28 touchdowns and ran for 1,439 yards and 19 touchdowns in leading DeSoto to its first state championship in 2016 ... selected as the Offensive Most Valuable Player in the title game ... named the District 5-6A Co-Offensive MVP as a junior at Denton Guyer High School ... recorded 79 total touchdowns during his two years there ... named the District 5-6A Overall MVP in 2014 ... garnered AP and Texas Sportswriters Association (TSWA) Class 6A honorable-mention all-state honors as a sophomore ... chose TCU over Alabama, Ohio State, USC, LSU, Michigan, Baylor, Texas, Texas A&M. Oklahoma State and UCLA.

PLAYERS

## HORNED FROGS



## Austin **SCHLOTTMANN**

CENTER // SR-3L // 6-6 // 300 Brenham, Texas (Brenham HS)

#### **CAREER HONORS**

• 2016 Second-Team All-Big 12

Started 11 games at center, missing games against Oklahoma and Kansas due to injury ... second-team All-Big 12.

#### 2015 | SOPHOMORE

Saw action in 13 games with four starts ... made first career start in the win over Kansas, earning the start at right guard ... made second career start the following week against Oklahoma, starting at center in place of the injured Joey Hunt... effort alongside backup quarterback Bram Kohlhausen resulted in TCU overcoming a 31-point deficit to win the Valero Alamo Bowl.

#### 2014 | FRESHMAN

Saw action in all 13 games as a true freshman.

#### HIGH SCHOOL

Three-star recruit ranked No. 5 in Texas and No. 35 nationally for offensive tackles by Scout.com ... No. 65 prospect in the Texas Top 100 ... did not allow a sack his senior year ... anchored an offense that totaled nearly 6,000 yards ... was a 4A first-team all-state selection ... one of three players from his team to earn such honors ... also received first-team all-district accolades as a sophomore and junior ... picked TCU over Texas Tech, Iowa State and Arizona State.

#### SCHLOTTMANN'S CAREER STATS

Games Played/Started: 37/15 (13/0 in 2014: 13/4 in 2015: 11/11 in 2016)



# Vernon

SAFETY // SO-1L // 6-2 // 206 Mansfield, Texas (Summit HS)

2016 | FRESHMAN Played in 11 games.

#### HIGH SCHOOL

The No. 11 safety in Texas and No. 57 nationally by 247Sports.com ... No. 106 overall player in Texas ... recorded 40 tackles, five pass breakups and one interception as a junior ... chose TCU over Kansas and

#### **SCOTT'S CAREER STATS**

Games Played/Started: 11/0 (11/0 in 2016)





## Markell **SIMMONS**

SAFETY // JR-1L // 6-1 // 200 Phoenix, Ariz. (Tucson Magnet HS)/Pima CC

#### 2016 | SOPHOMORE

Played in 11 games ... recorded six total tackles, with four coming in the final three games of the season ... posted three tackles on special teams.

#### PRIOR TO TCU (PIMA CC)

Ranked as the No. 4 junior college cornerback and No. 40 overall JUCO player by 247Sports.com ... returned two of his four interceptions for touchdowns ... added five pass breakups, 71 tackles and a forced fumble.

#### HIGH SCHOOL

Also competed in track and field at Tucson Magnet ... chose TCU over Nebraska.

Year	GP/S	UT	ΑT	TT	TFL	QBS	INT	PBU	FR	FF
2016	11/0	2	4	6	0.0-0	0.0-0	0	0	0	С
Totals	11/0	2	4	6	0.0-0	0.0-0	0	0	0	0



# SLANINA

WIDE RECEIVER // SR-3L // 6-0 // 207 East Bernard, Texas (East Bernard HS)

#### 2016 | REDSHIRT JUNIOR

Played in 11 games with four starts while battling injury all season  $\dots$  caught 17 passes for 152 yards  $\dots$ caught career-high seven passes against Arkansas for season-high 75 yards.

#### 2015 | JUNIOR

Started the season's first four games posting 11 receptions for 134 yards ... missed remainder of season due to injury ... received redshirt ... averaged 12.2 yards per catch ... had season best five receptions for 58 yards against SMU on Sept. 19, along with one carry for six yards.

#### 2014 | SOPHOMORE

Made 12 starts while appearing in all 13 games ... placed fifth on TCU with 32 receptions and 383 receiving yards ... his career long 57-yard reception went for a touchdown in the Texas Tech game ... had two catches for 66 yards versus the Red Raiders ... equaled a career-high with six receptions against Samford and Kansas ... totaled a career-best 95 receiving yards versus the Jayhawks, including a 27yard touchdown for TCU's first score in the game ... had four receptions for 48 yards against Oklahoma State and three catches versus Minnesota and Ole Miss ... had at least one reception in 11 games.

Played in all 12 games with starts against Kansas and West Virginia ... placed sixth on the Horned Frogs with 19 receptions ... recorded at least one catch in eight of his 12 contests ... his lone touchdown was a 20-yard grab to provide the go-ahead score in the third guarter of a 48-17 win over SMU ... totaled three receptions for 63 yards against the Mustangs ... had a career-high and team-best six receptions for 38 yards at Oklahoma, including an 8-yard snag on a 4th-and-6 at the OU 18 to keep a TCU scoring drive alive ... recorded three catches for 40 yards against West Virginia while adding two receptions against both Oklahoma State and Texas ... had an 8-yard reception against LSU in his first collegiate game.

#### HIGH SCHOOL

The No. 16 wide receiver in the state and No. 58 in the nation by FOX Sports Next/Scout.com ... No. 74 overall in the Midlands 150 ... first-team selection on defense to the MaxPreps Small Schools All-America Team ... an honorable-mention Associated Press Class 2A all-state selection ... led East Bernard to the 2A Division II state title as a senior, throwing four touchdown passes and earning Offensive MVP honors in the championship game ... earned District 15-2A academic first team and Offensive MVP honors as a iunior ... ran for 1.015 vards, threw for 561 and intercepted seven passes as a sophomore ... the 2011 and 2012 Class 2A state long jump champion ... picked TCU over Baylor, Texas Tech, Stanford, Arizona, Utah and Mississippi State.

## SLANINA'S CAREER STATS

RECEIV	ING					
Year	GP/S	Rec	Yds	Avg	TD	Long
2013	12/2	19	184	9.7	1	23
2014	13/12	32	383	12.0	2	57
2015	4/4	11	134	12.2	0	27
2016	11/4	17	152	8.9	0	18
Takala	20/40	Ca	704	44.2		

#### SINGLE-GAME CAREER HIGHS

Receptions: 7, vs Arkansas (9/10/2016) Receiving TDs: 1, 3x; last at Kansas (11/15/2014) Receiving Yards: 95 at Kansas (11/15/2014) Long Reception: 57 vs Texas Tech (10/25/2014)





## Niko **SMALL**

SAFETY // JR-2L // 5-10 // 194 Arlington, Texas (Bowie HS)

#### 2016 | SOPHOMORE

Played in all 13 games with 12 starts at free safety ... recorded 83 total tackles with 56 solo stops and 1.5 tackles for loss  $\dots$  intercepted two passes with one each against SMU and Texas  $\dots$  led TCU with nine pass breakups, including three games with two breakups ... posted career-high 12 tackles in the AutoZone Liberty Bowl against Georgia ... had career-best eight solo stops against Kansas State and in the AutoZone Liberty Bowl against Georgia ... also forced a fumble against Kansas State.

#### 2015 | FRESHMAN

Saw action in the final 12 games of the season ... had four tackles on the year, all coming on special teams.

#### HIGH SCHOOL

Rated the No. 34 safety nationally and No. 9 for his position in the state by Scout.com ... a threestar recruit ... Texas 6A Defensive Player of the Year while sharing District 4-6A MVP honors as a senior ... had six interceptions, blocked three kicks and totaled 120 tackles ... scored touchdowns via an interception, fumble recovery and blocked PAT return ... in a game against Sam Houston his junior year, he returned two interceptions for touchdowns, recovered a fumble and made eight stops ... was the 2012 District 3-5A Newcomer of the Year his sophomore season ... comes from same school as fellow TCU teammate Tony James ... chose TCU over Stanford.

#### **SMALL'S CAREER STATS** DEFENSE 12/0 0.0-0 2016

#### **SINGLE-GAME CAREER HIGHS**

Tackles: 12, vs. Georgia (12/30/2016) Pass Breakups: 2, 3x; last at Texas (11/25/2016) Fumbles Forced: 1. vs Kansas State (12/3/2016)

Solo Tackles: 8, 2x, last vs Georgia (12/30/2016) Interceptions: 1, 2x; last at Texas (11/25/2016)



## Kenedy **SNELL**

#### **RUNNING BACK // FR-HS // 5-8 // 170**

Waxahachie, Texas (Waxahachie HS)

#### HIGH SCHOOL

A four-star athlete by ESPN ... 247Sports.com's No. 20 wide receiver in Texas and No. 89 overall player in the state ... recorded 1,580 yards rushing on a 10.7 per carry average while adding 59 receptions for 1,131 yards (19.2 average) in three seasons at Waxahachie High School ... totaled 16 touchdowns, 11 on the ground and five passing, his final two years ... also ran track and finished second in the Class 5A 100-meter dash with a time of 10.48 seconds ... chose TCU over Michigan, Wisconsin and Illinois.



## Jonathan SONG

PLACEKICKER // SO-RS // 5-10 // 170 Fort Worth, Texas (All Saints' Episcopal School)

#### 2016 | SOPHOMORE

Did not see any game action due to injury and redshirted.

#### 2015 | FRESHMAN

Played in one game, vs Stephen F. Austin ... made his lone PAT attempt in that game and also had two kickoffs for an average of 63.5 yards.

#### **SONG'S CAREER STATS**

Games Played/Started: 1/0 (1/0 in 2015)



## **Jarrison STEWART**

WIDE RECEIVER // JR-2L // 6-0 // 197

Mesquite, Texas (Horn HS)

#### 2016 | SOPHOMORE

Played in 10 games with one start; at Baylor ... caught 12 passes for 96 yards ... had season-bests of three receptions and 29 yards in AutoZone Liberty Bowl against Georgia.

#### 2015 | FRESHMAN

Saw action in 12 games with three starts ... caught season-high five passes for season-best 88 yards in win at Texas Tech ... caught 21 passes for 265 yards with one touchdown ... made first career start at Oklahoma State ... first career touchdown was a 25-yard catch from Trevone Boykin in the first quarter of the Baylor game ... had two catches for 39 yards in the Valero Alamo Bowl in San Antonio as part of TCU's 31-point comeback effort to beat the Ducks.

#### HIGH SCHOOL

Four-star recruit by Scout.com ... ranked eighth in the state and Midlands region among wide receivers ... No. 54 at his position nationally ... had 1,168 receiving yards and 20 touchdown catches ... earned District 10-6A Special Teams Player of the Year accolades as a senior ... had a 67-yard punt return among four touchdowns in a victory over Highland Park, who came into the game with a 37-game district winning

## STEWART'S CAREER STATS RECEIVING

Totals	22/4	33	361	10.9	1	33
2016	10/1	12	96	8.0	0	15
2015	12/3	21	265	12.6		33
Year	GP/S	Kec	Yds	Avg	עו	Long

#### **SINGLE-GAME CAREER HIGHS**

Receptions: 5, at Texas Tech (9/26/2015) Receiving TDs: 1, vs Baylor (11/27/2015)

Receiving Yards: 88, at Texas Tech (9/26/2015) Long Reception: 33, at Texas Tech (9/26/2015)





# SUMMERS

LINEBACKER // JR-2L // 6-2 // 235 San Antonio, Texas (Reagan HS)

#### CAREER HONORS

- 2015 Honorable Mention Big 12 Defensive Freshman of the Year
- 2015 Walter Camp National Defensive Player of the Week (vs Baylor)
- 2015 Big 12 Defensive Player of the Week (vs Baylor)
- 2015 Second-Team Academic All-Big 12
- 2016 Second-Team All-Big 12
- 2016 Big 12 Defensive Player of the Week (at Texas)
- 2016 Big 12 Defensive Player of the Week (vs. Iowa State)

Played in all 13 games with 10 starts  $\dots$  second-team All-Big 12  $\dots$  ranked second in the Big 12, behind only teammate Travin Howard, with 121 total tackles ... posted 59 solo stops and 62 assists tackles ... 121 total tackles the fifth-best in a single-season in Gary Patterson's 16-year tenure at TCU  $\dots$  posted double-digit tackles in eight games, including a season-high 16 against Iowa State ... named Big 12 Defensive Player of Week after 16 total tackles, including 1.5 for loss against lowa State ... was also Big 12 Defensive Player of the Week after 14 total tackles, 11 solo, 2.0 tackles for loss, 1.0 sack and a pass breakup at Texas ... had three pass breakups on the season, including career-high two against Arkansas.

#### 2015 | REDSHIRT FRESHMAN

Honorable mention Big 12 Defensive Freshman of the Year ... selected as the Walter Camp National Defensive Player of the Week and Big 12 Defensive Player of the Week for his 23-tackle performance in the 28-21 double-overtime victory over Baylor ... had the most tackles in a game during the 15-season tenure of head coach Gary Patterson while tying for the sixth-best in school history ... his final stop was on Baylor's 4th-and-1 rush in the second overtime to ended the game ... the 23 tackles, including 1.5 for loss, tied for the most in a game by a Big 12 player since statistical records were kept in 2000 ... took part in a tackle on 24.2 percent (23-of-95) of Baylor's offensive plays ... the 23 tackles were the most in a game since Scott Taft tied a single-game TCU record with 30 stops versus UTEP in 1997 ... saw action in 13 games with five starts ... finished third on the team in tackles with 86, including 43 solo stops ... had four tackles for loss with a sack ... had one interception and a pass breakup on the season ... made his first career start against Stephen F. Austin ... had the first double-figure tackle game of his career against West Virginia with 10 tackles, breaking his previous high of seven achieved in the season opener at Minnesota ... had his first career interception in the final three minutes of the game against Kansas to help seal the victory  $\dots$  one of two players with double-digit tackles in the Valero Alamo Bowl for TCU  $\dots$ posted 11 stops (eight solo), including two for loss, with a sack in the win over Oregon ... also received Academic All-Big 12 recognition.

#### 2014 | FRESHMAN

Played in the opener versus Samford before suffering a season-ending injury ... received a medical redshirt.

#### HIGH SCHOOL

Unanimous All-District 26-5A as a senior ... excelled as a dual-threat guarterback ... passed for 2,001 yards and 16 touchdowns while rushing for 1,773 yards and 31 scores ... also played safety in high school ... chose TCU over Rice

<b>DEFENSE</b> Year	: GP/S	UT	AT	TT	TFL	QBS	INT	PBU	FR	FF	
2014	1/0	0	0	0	0.0-0	0.0-0	0	0	0		
2015	13/5	43	43	86	4.0-27	1.0-11	1	1	0	0	
2016	13/10	59	62	121	5.0-12	1.5-7	0	3	0	0	
Totals	27/15	102	105	207	9.0-39	2.5-18	1	4	0	0	
SINGLE-GAME CAREER HIGHS Tackles: 23. vs Bavlor (11/27/2015) Solo Tackles: 8. 2x: lat at Kansas (10/8/2016)											
				S	,	Colo Tackles:	8 2v·lat s	it Kaneae /1	n/8/2016	١	
Tackles: 23	-GAME C , vs Baylor (1 Loss: 2.0, 2x	1/27/2015	)			Solo Tackles: Sacks: 1.0, 2x;				)	



## James TERRY JR.

**DEFENSIVE TACKLE // SO-SQ // 6-2 // 282** Little Rock, Ark. (Central Arkansas Christian School)

2016 | REDSHIRT FRESHMAN Did not see game action.

#### 2015 | FRESHMAN

Was a member of the TCU Horned Frog Marching Band in the Fall semester ... walked onto the TCU football team in the Spring semester and received a redshirt.

#### HIGH SCHOOL

Three-sport letterman in high school, competing in basketball and track & field in addition to football ... part of two undefeated conference championship basketball teams ... ranked second in the state in the discus.





## Ranthony EXADA

CORNERBACK // SR-2L // 5-10 // 170

Frisco, Texas (Centennial HS)

#### **CAREER HONORS**

- 2014 Scout.com Second-Team Freshman All-American
- 2016 Second-Team Associated Press All-Big 12
- 2016 Honorable-Mention All-Big 12

#### **2016 | JUNIOR**

Played in all 13 games with 12 starts ... second-team Associated Press All-Big 12 ... honorable mention All-Big 12 ... recorded 46 tackles, including 35 solo stops ... second on team with seven pass breakups ... had one interception, returning it for a 28-yard touchdown at Baylor, his first career touchdown ... tied career-high with two pass breakups at Texas ... tied career-high with 3.5 tackles for loss on the season and set career-best with 2.0 sacks ... had career-high seven total tackles in AutoZone Liberty Bowl against Georgia.

#### 2015 | SOPHOMORE

Saw action in the first three games of the season before missing the remainder of the year with an injury... posted seven tackles and one tackle for loss ... also had two pass deflections.

#### 2014 | REDSHIRT FRESHMAN

A second-team Freshman All-American by Scout.com ... started all 13 games ... placed second on TCU with seven pass breakups ... recorded his first collegiate interception in the lowa State game ... totaled 31 tackles, including 3.5 for loss ... posted a season-high five stops, all solo, versus Oklahoma and Kansas ... had a sack against the Sooners ... blocked a PAT at Kansas in addition to returning a kickoff 44 yards ... had a 65-yard kickoff return versus Ole Miss in the Chick-fil-A Peach Bowl, giving him a season average of 54.5 vards on his two returns.

#### 2013 | FRESHMAN

Redshirted his first season on campus.

#### HIGH SCHOOL

Ranked by FOX Sports Next/Scout.com as the No. 5 cornerback in Texas and No. 43 nationally ... also rated a top-50 defensive back in the country by 247 Sports (37th) and Rivals (45th) ... No. 84 overall in the Midlands 150 ... named the state's Best Defensive Back in 2012 by Dave Campbell's Texas Football ... first-team all-state by Rivals and the Texas Sports Writers Association ... a second-team Associated Press all-state selection ... first-team all-area by the Dallas Morning News ... No. 1 defensive back in the Dallas Metro rankings ... 9-4A first-team all-district selection as a junior and senior ... first-team All-VYPE Football and All-Collin County his junior and senior years ... Collin County Special Teams Player of the Year as a junior and senior ... first team Class 4A Region II and Channel 11 All-North Texas Team ... a part of Frisco Centennial teams that went 19-1 in the regular season over two years and 24-3 overall ... led Centennial to a 12-1 record as a senior ... team was a 2012 state quarterfinalist ... totaled 63 tackles, four interceptions and 22 pass breakups as a senior ... also averaged 38 yards per kickoff return and blocked five field goals ... named an Offense Defense All American ... intercepted two passes in being named Team Defensive MVP at the Offense-Defense All-American Bowl at Reliant Stadium in Houston ... scored three touchdowns on punt returns while also intercepting five passes, breaking up 11 and recording 45 tackles as a junior ... played for head coach Mark Howard at Centennial ... the North Texas region track champion in the 100 meters and state 100 meter finalist... selected TCU over Baylor, Iowa State, Illinois, Penn State and Indiana,

#### **TEXADA'S CAREER STATS DEFENSE** Year TFL QBS 2014 3.5-15 1.0-11 13/13 26 1.0-1 0.0-0 2015 3/3 13/12 2016 3.5-26 2.0-20 8.0-42 3.0-31 KICK RETURNS GP/S

Long

#### 2014 13/13 109 54.4 3/3 0 0.0 0 2015 13/12 16.0 2016 29/28 125 **Totals**

#### SINGLE-GAME CAREER HIGHS

Total Tackles: 7, vs Georgia (12/30/2016) Tackles for Loss: 1.5 vs Texas Tech (10/25/2014) Interceptions: 1, 2x; last at Baylor (11/5/2016)

Solo Tackles: 6, vs Arkansas (9/10/2016) Sacks: 1.0, 2x; last at West Virginia (10/22/2016) Pass Breakups: 2, 4x; last at Texas (11/25/2016) Defensive Touchdowns: 28-yard interception return at Baylor (11/5/2016)



## Dylan HOMAS

WIDE RECEIVER // SO-1L // 6-1 // 200 Fort Worth, Texas (Paschal HS)

#### 2016 | FRESHMAN

Played in six games ... caught three passes for 35 yards ... had two catches for 21 yards at SMU.

Rated as the No. 7 athlete in Texas and No. 31 nationally by 247 Sports.com ... No. 77 overall player in Texas ... totaled a team-best 14 touchdowns while playing in just 3 1/2 games as a senior due to a season-ending injury ... came back healthy to play basketball his senior year at Paschal ... chose TCU over Oklahoma

I HUIVI	AS CA	REEK	SIAIS	<b>o</b>		
<b>RECEIVI</b>	NG					
Year	GP/S	Rec	Yds	Avg	TD	Long
2016	6/0	3	35	11.7	0	14
Totals	6/0	3	35	11.7	0	14

#### SINGLE-GAME CAREER HIGHS

Receptions: 2, at SMU (9/23/2016) Longest Reception: 14, at Kansas (10/8/2016) Receiving Yards: 21, at SMU (9/23/2016)

## Ezra **TU'UA**

#### **DEFENSIVE LINE // JR-TR // 6-2 // 315**

Anchorage, Alaska (Diamond HS)/L.A. Harbor College

#### PRIOR TO TCU (L.A. HARBOR COLLEGE)

Three-star signee ... rated by 247Sports.com as the No. 4 JUCO defensive tackle in California and No. 27 in the nation ... recorded a total of 54 tackles, including five for loss, and 1.5 sacks in two years at Los Angeles Harbor College, the same school attended by former TCU quarterback and 2016 Valero Alamo Bowl Offensive Most Valuable Player Bram Kohlhausen ... chose TCU over Ole Miss, Colorado State and New Mexico





## KaVontae **TURPIN**

WIDE RECEIVER // JR-2L // 5-9 // 153 Monroe, La. (Neville HS)

#### **CAREER HONORS**

- 2015 FWAA Freshman All-American (Kickoff Returner)
- 2015 247 Sports.com True Freshman All-American (All-Purpose)
- 2015 Honorable Mention All-Big 12 (Return Specialist)
- 2015 Paul Hornung Award Honor Roll (vs Oklahoma State)
- 2015 Big 12 Co-Offensive Player of the Week (vs. Texas)
- 2015 Paul Hornung Award Honor Roll (vs. Texas)
- 2016 Honorable-Mention Big 12 Special Teams Player of the Year
- 2016 Honorable-Mention All-Big 12 Return Specialist
- 2016 Big 12 Special Teams Player of the Week (vs. Arkansas)
- 2016 Paul Hornung Award Honor Roll (vs. Arkansas)
- 2016 Big 12 Special Teams Player of the Week (vs. South Dakota State)

#### 2016 | SOPHOMORE

Played in eight games with two starts, battling injury throughout the season ... finished season with 986 all-purpose yards, second on the team despite missing five games with injury ... 123.2 all purpose yards per game led the team ... caught 30 passes for 295 yards and one touchdown ... also had nine carries for 84 yards, an average of 9.3 yards per rush ... honorable-mention Big 12 Special Teams Player of the Year and All-Big 12 return specialist ... had 17 kick returns for 482 yards, an average of 28.4 per return ... had 10 punt returns for 125 yards, and average of 12.5 per return ... had 81-yard punt return touchdown against South Dakota State, as well as seven catches for 62 yards and a rush for 33 yards, totaling 177 all-purpose yards  $\dots$  topped that number with 295 all-purpose yards against Arkansas with 126 receiving yards on seven catches, 136 kick return yards on four returns and 33 punt return yards on three returns ... career-long kick return of 64 yards against Arkansas set up potential game-winning field goal ... named Big 12 Special Teams Player of the Week after both South Dakota State and Arkansas game ... through those two games, led the FBS with 236.0 all-purpose yards per game, but was injured in the next game against Iowa State ... caught his lone receiving touchdown of the season against Oklahoma State ... had season-bests of four carries for 40 yards against Baylor ... returned four kicks for 126 yards with a long of 50 yards in the AutoZone Liberty Bowl against Georgia.

#### 2015 | FRESHMAN

Saw action in all 13 games with five starts ... named Freshman All-American by the FWAA as a kick returner and by 247Sports.com in an all-purpose role ... honorable mention All-Big 12 selection as a return specialist ... had 45 receptions for 649 yards, a total of 14.4 yards per catch with eight touchdown receptions...had 20 carries for 116 yards, a 5.8 yards per carry average... completed 1-of-2 passes for 18 yards... had 17 punt returns for 181 yards with a touchdown, a 10.6 yards per return average... had 27 kick returns for 729 yards, a 27.0 yards per return average... making his first career start, Turpin scored his first collegiate touchdown on a 6-yard second-quarter scoring grab from Trevone BoykinClick here to hear it against Stephen F. Austin ... totaled three receptions, a carry for 17 yards and three punt returns for 73 yards ... had four touchdown receptions against Texas on Oct. 3, the most by a freshman in Big 12 conference history ... four touchdowns against Texas were tied for the national lead in 2015 and most by a freshman ... finished the Texas game with six catches for 138 yards, amassing 22.0 yards per catch ... added two carries for 14 yards, a 4-yard punt return and a 26-yard kickoff return to finish with 182 all-purpose yards on the day. ... named Big 12 Co-Offensive Player of the Week and Paul Hornung Award Weekly Honor Roll selection following performance against Texas ... had second career 100-yard receiving game against Oklahoma State on Nov. 7 ... named to Paul Hornung Award Weekly Honor Roll following performance against Oklahoma State ... Turpin's career-long 49-yard punt return against Kansas was TCU's first for a touchdown since Cameron Echols-Luper went 69 yards at Kansas the previous season... had 81 all-purpose yards in Valero Alamo Bowl with five receptions for 65 yards.

#### HIGH SCHOOL

Three-star recruit and No. 12 overall prospect in Louisiana by Scout.com ... all state and first-team All-Northeast Louisiana as a senior ... also named the All-NELA Big School Offensive Player of the Year ... totaled 1,928 all-purpose yards, including 904 rushing and 724 receiving, and 29 touchdowns ... reached the end zone 16 times in his team's state title run his senior year ... as a sophomore, he scored three first-half touchdowns in a playoff game as his school looked to defend its 2011 state title ... chose TCU over Texas Tech.

RECEIVI							RUSHIN				
/ear	GP/S	Rec	Yds	Avg	TD	Long	Att.	Yds	Avg	TD	Long
2015	13/5	45	649	14.4	8	86	20	116	5.8	0	17
2016	8/2	30	295	9.8	1_	<u>57</u>	9	84	9.3	0	33
Totals -	21/7	75	944	12.6	9	86	29	200	6.9	0	33
(ICK RE	URNS						PUNT F	RETURNS	S		
Year	GP/S	Att.	Yds	Avg	TD	Long	Att.	Yds	Avg	TD	Long
2015	13/5	27	729	27.0	0	60	17	181	10.6		49
2016	8/2	17	482	28.4	0	64	10	125	12.5		81
Totals	21/7	44	1211	27.5	0	64	27	306	11.3	2	81
ALL-PUI	RPOSE										
Year	GP/S	Rus	h	Rec	PR	KR	Total	Avg/l	<u>G.</u>		
2015	13/5	11	16	649	181	729	1675	128	.8		
2016	8/2	8	34	295	125	482	986	123	<u>.3</u>		
Career	21/7	20	10	944	306	1211	2661	126	.7		

81-yard punt return vs South Dakota St (9/3/2016)



## La'Kendrick **VAN ZANDT**

**DEFENSIVE BACK // FR-HS // 6-1 // 200** 

Henderson, Texas (Henderson HS)

#### HIGH SCHOOL

Four-star recruit by Scout.com ... ranked by 247Sports.com as the No. 3 athlete in Texas and No. 40 nationally ... also the state's No. 76 overall player ... rushed for 1,582 yards and 22 touchdowns as a senior ... totaled 54 tackles his senior year and 51 stops as a sophomore ... recorded one interception and four pass breakups as a junior ... logged three interceptions, one fumble recovery, nine pass breakups, and one defensive touchdown his sophomore year ... chose TCU over Baylor and Oklahoma State.

## Garret **WALLOW**

#### LINEBACKER/SAFETY // FR-HS // 6-2 // 215

New Orleans, La. (John Curtis HS)

#### HIGH SCHOOL

Three-star recruit by 247Sports.com ... ranked as the No. 3 safety in Louisiana and No. 37 overall player in the state ... totaled 67 stops, including a sack, with an interception and forced fumble his senior year ... recorded 72 tackles, 61 solo, with six for loss, a sack and five passes defended as a junior ... chose TCU over Arkansas, Michigan, Duke, Nebraska, Northwestern and Vanderbilt.



## Daniel WALSH

WIDE RECEIVER // SR-2L // 6-2 // 190 San Diego, Calif. (Cathedral Catholic HS)

Played in all 13 games with one start; at West Virginia ... caught 14 passes for 157 yards ... had seasonbest four catches at West Virginia ... season-high 42 receiving yards at Texas.

#### 2015 | SOPHOMORE

Did not see game action this season due to surgery prior to season.

#### 2014 | REDSHIRT FRESHMAN

Appeared in six games, including the Chick-fil-A Peach Bowl win over Ole Miss ... his first collegiate reception went for 5 yards in the victory over Texas Tech.

#### 2013 | FRESHMAN

Voted the Offensive Scout Team Most Valuable Player by his teammates.

#### HIGH SCHOOL

Lettered in lacrosse and football for two years at Cathedral Catholic High School.

WALS RECEIVE		REER	STAT	S					
Year	GP/S	Rec	Yds	Avg	TD	Long			
2014	6/0	1	5	5.0	0	5			
2016	13/1	14	157	11.2	0	28			
Totals	19/1	15	162	10.8	0	28			
SINGLI Reception Long Rec	ıs: 4, at W	/est Viro	ginia (10/	22/2016)		Receivin	g Yards: 32, at We	st Virginia (10/	22/2016)



# Desmon

WIDE RECEIVER // SR-3L // 5-7 // 160

DeSoto, Texas (DeSoto HS)

#### CAREER HONORS

• Big 12 Co-Special Teams Player of the Week (at SMU)

Played in all 13 games with two starts; at Baylor and against Oklahoma State ... caught 30 passes for 275 yards and one touchdown ... caught career-high six passes for 49 yards at SMU ... also had three punt returns for 74 yards, including a long of 31 yards, in place on injured KaVontae TurpinClick here to hear it at SMU ... named Big 12 Co-Special Teams Player of the Week for his performance at SMU ... finished the season with 13 punt returns for 102 yards ... scored second career touchdown on a 25-yard catch in overtime against Texas Tech ... caught at least one pass in all but one game.

#### 2015 | SOPHOMORE

Saw action in 10 games with four starts ... sixth on team in receptions with 19 while compiling 258 yards, an average of 13.6 per reception ... had one punt return for 9 yards ... hauled in five passes for 61 yards in the season-opener against Minnesota ... caught four passes for 64 yards at Texas Tech ... had two receptions against Texas and three at Kansas State ... had a career-long 47-yard reception as part of four catches for 78 yards against lowa State.

#### 2014 | FRESHMAN

Appeared in 12 games ... had at least one reception in eight contests ... totaled 14 grabs for 119 yards on the season ... posted a season-best four receptions for 31 yards, including a 10-yard touchdown for his first collegiate score at SMU ... had a season long 32-yard catch at Texas ... recorded three receptions in his collegiate debut in the season opener versus Samford ... also had three rushes for 17 yards on the season ... had a season-best carry of 11 yards at Kansas.

#### HIGH SCHOOL

A three-star wide receiver recruit ... No. 32 in Texas and No. 193 nationally at the position by Scout.com ... the Associated Press Texas 5A Player of the Year and District 7-5A Most Valuable Player as a dualthreat guarterback... an honorable-mention Parade All-American ... passed for 2,886 yards while running for 1,175 as a senior ... scored a combined 43 touchdowns ... chose TCU over North Texas.

RECEIVI			- VI	_	TD		RUSHI		_	TD	
Year	GP/S	Rec	Yds	Avg	TD	Long	Att.	Yds	Avg	TD	Long
2014	12/0	14	119	8.5	1	32	3	17	5.7	0	1
2015	10/4	19	258	13.6	0	47	0	0	0.0	0	(
2016	13/2	30	276	9.2	1_	38	0	0	0.0	0	(
Totals	35/6	63	653	10.4	2	47	3	17	5.7	0	11
PUNT R	ETURNS										
/ear	GP/S	Att.	Yds	Avg	TD	Long					
2014	12/0	0	0	0.0	0	0					
2015	10/4		9	9.0	0	9					
2016	13/2	13	102	7.8	0	31					
Totals	35/6	14	111	7.9	0	31					
Reception	E- <b>GAM</b> l ns: 6, at Sl Touchdov	MU (9/2	23/2016)		ech (10/	(29/2016)	Receiving Long Rece				

## Quazzel WHITE

OFFENSIVE LINE // FR-HS // 6-3 // 305

Tacoma, Wash. (Lincoln HS)

### HIGH SCHOOL

Three-star recruit by 247 Sports.com ... ranked as the state of Washington's No. 1 offensive guard and No. 16 overall player ... chose TCU over Washington State and Colorado State.

## Christian **WILLIAMS**

#### TIGHT END // JR-TR // 6-4 // 230

Orange, Calif. (Villa Park HS)/Fullerton College

#### PRIOR TO TCU (FULLERTON COLLEGE)

The No. 1-ranked JUCO tight end in California and No. 5 nationally by 247Sports.com ... totaled 22 receptions for 392 yards and five touchdowns in 2016 ... chose TCU over Fresno State and Illinois.

#### HIGH SCHOOL

Recorded 25 catches for 343 yards and six touchdowns as a senior at Villa Park High School ... also utilized at defensive end ... posted 78 tackles, including eight sacks, with three forced fumbles his senior year ... had 22 tackles, two sacks, a forced fumble and 12 quarterback hurries as a junior.

# **ÍILLIAMS**

WIDE RECEIVER // SR-1L // 6-4 // 193

Tallahassee, Fla. (Lincoln HS)/Iowa Western CC

#### 2016 | JUNIOR

Played in all 13 games with 10 starts, the most starts among TCU receivers ... caught 39 passes for 702 yards and five touchdowns ... 702 yards, five touchdowns and 18.0 yards per catch led TCU ... 39 receptions ranked second on team ... caught five passes for 210 yards and two touchdowns against Oklahoma ... 210 receiving yards were the fourth-most in a single-game in TCU history ... had touchdown catches of 64 and 74 yards against the Sooners ... in first game as a Frog, caught 11 passes for 158 yards and a touchdown against South Dakota State ... caught at least one pass in every game of the regular season.

#### PRIOR TO TCU (IOWA WESTERN CC)

Four-star recruit ... ranked as the No. 1 junior college wide receiver in the nation and No. 6 overall player by 247Sports.com ... totaled 51 receptions for 648 yards and nine touchdowns in 2015 ... had 77 catches, 945 yards and 11 touchdowns as a freshman ... chose TCU over Alabama, Texas, Oklahoma, Florida State and Florida.

#### HIGH SCHOOL

Ranked the No. 32 receiver and No. 42 player in Florida by ESPN... No. 37 receiver in the nation according to 247Sports.com ... caught 56 passes for 786 yards and 11 touchdowns as a senior ... named 2012 All-Big Bend Co-Player of the Year ... finished as state runners-up his senior year ... also played basketball for three years.

# **WILLIAMS' CAREER STATS**

Year	GP/S	Rec	Yds	Avg	TD	Long
2016	13/10	39	702	18.0	5	74
Totals	13/10	39	702	18.0	5	74

### SINGLE-GAME CAREER HIGHS

Receptions: 11, vs South Dakota St (9/3/2016) Receiving Touchdowns: 2, vs Oklahoma (10/1/2016)

Receiving Yards: 210, vs Oklahoma (10/1/2016) Longest Reception: 74, vs Oklahoma (10/1/2016)

## Kade **WILLIS**

WIDE RECEIVER // JR-SQ // 5-10 // 195


Shallowater, Texas (Shallowater HS) / Eastern New Mexico

#### PRIOR TO TOU

Scholar-athlete at Division II Eastern New Mexico as a freshman ... Lone Star Conference Co-Champions.

#### HIGH SCHOOL

TSWA Class 3A All-State honorable mention on defense and as a kick returner as a senior ... All-South Plains Defensive Player of the Year ... First Team Lubbock All-City defensive back ... all-district first team running back and safety ... 1,590 total yards and 15 touchdowns as a junior and senior ... 256 tackles, 19 pass breakups, seven interceptions in final two seasons.





## Montrel **VILSON**

LINEBACKER // JR-1L // 6-3 // 225

Keller, Texas (Fossil Ridge HS)

#### 2016 | SOPHOMORE

Played in the season's first two games, including a start in opener against South Dakota State, before missing remainder of season with injury  $\dots$  recorded six tackles and a fumble recovery, all against South Dakota State.

#### 2015 | FRESHMAN

Played in 12 games for the Frogs in his rookie season with seven starts ... finished fifth on the team with 61 tackles ... had 30 solo tackles ... registered 4.0 tackles for loss and 2.5 sacks ... had one pass breakup and two quarterback hurries during the season ... made first career start against Stephen F. Austin, tying Travin Howard Click here to hear it for the team lead with nine tackles; his three tackles for loss in the contest were also a team high ... had a career-high 13 tackles, including 11 in the first half against Texas; he also had 1.5 tackles for loss, including a sack ... had his first career forced fumble on Kansas State's final possession in Manhattan ... had five tackles in three of the final six games of the season, posting five tackles in games against Iowa State, Kansas and Oklahoma.

#### HIGH SCHOOL

Rated the No. 17 safety in the state and No. 18 in the Midlands region by Scout.com ... three-star recruit ... a first-team All-District 5-6A selection his senior year ... recorded 115 tackles and three interceptions as a senior ... selected TCU over Arkansas, Baylor, Illinois and Navy.

WILSON DEFENSE	I'S CARE	ER STA	TS							
Year	GP/S	UT	AT	TT	TFL	QBS	INT	PBU	FR	FF
2015	12/7	30	31	61	4.0-24	2.5-23	0	1	0	1
2016	2/1	3	3	6	0.0-0	0.0-0	0	0	1_	0
Totals	14/8	33	34	67	4.0-24	2.5-23	0	1	1	1
Total Tackle Tackles for Pass Break	-GAME C, as: 13, vs Texa Loss: 1.5, vs ups: 1, at Texa rced: 1, at Kai	s (10/3/2 Texas (10/ as Tech (9	015) (3/2015) (/26/2015)		Sacks: 1.0	les: 6, at Texa I, 2x; last at k Recovered: 1,	Cansas Sta	ite (10/10/2		)

## **Asaph** ZAMORA

QUARTERBACK // FR-RS // 6-0 // 190

Monrovia, Calif. (Monrovia HS)

#### 2016 | FRESHMAN

Redshirted his first season.

#### HIGH SCHOOL

Three-year starter at Monrovia High School ... threw for 2,151 yards and 19 touchdowns as a senior ... named to Midvalley Sports' Top Ten Central Division Quarterbacks list ... named first-team All-Rio Hondo League and first-team All-San Gabriel Valley ... also earned both honors as a junior after throwing for 2,450 yards and 23 touchdowns ... led Monrovia to Rio Hondo League titles as a sophomore and junior ... finished high school career with 4,300 total yards and 50 touchdowns.





# **Patrick**

WIDE RECEIVER // JR-SQ // 6-0 // 200 San Diego, Calif. (Del Norte HS)

2016 | SOPHOMORE Played in three games.

### 2015 | REDSHIRT FRESHMAN

Saw action in two games.

#### 2014 | FRESHMAN

Redshirted his first season on campus.

#### HIGH SCHOOL

Del Norte High School's first and only four year varsity football starter ... two-time offensive MVP ... four time All League selection ... holds Del Norte's career marks for touchdowns at 28, receptions at 138, reception yards, and total yards at 3,108 ... Del Norte's first ever 1,000-yard rusher and he hit that mark his sophomore year ... named Del Norte's Male Scholar Athlete of the year his senior year ... Del Norte won Valley League his senior year.

### **ZELLER'S CAREER STATS**

Games Played/Started: 5/0 (2/0 in 2015; 3/0 in 2016)

## **2016 RESULTS** (6-7 OVERALL, 4-5 BIG 12)

DATE	TCU	OPP	OPPONENT	RESULT	SCORE	OVERALL	CONFERENCE	TV	ATTEN
Sept. 3	13		South Dakota State	W	59-41	1-0	0-0	FSN	43,450
Sept. 10	12		Arkansas	L 2ot	38-41	1-1	0-0	ESPN	48,091
Sept. 17			Iowa State*	W	41-20	2-1	1-0	FS1	45,119
Sept. 23	21		at SMU	W	33-3	3-1	1-0	ESPN	30,987
Oct. 1	19		Oklahoma*	L	46-52	3-2	1-1	FOX	47,851
Oct. 8			at Kansas*	W	24-23	4-2	2-1	ESPNU	23,946
Oct. 22		12	at West Virginia*	L	10-34	4-3	2-2	ABC/ESPN2	61,780
Oct. 29			Texas Tech*	L 2ot	24-27	4-4	2-3	ESPN2	45,619
Nov. 5		13	at Baylor*	W	62-22	5-4	3-3	FOX	48,129
Nov. 19		13	Oklahoma State*	L	6-31	5-5	3-4	FS1	43,303
Nov. 25			at Texas*	W	31-9	6-5	4-4	FS1	99,065
Dec. 3			Kansas State*	L	6-30	6-6	4-5	FS1	42,746
Dec. 30			vs. Georgia^	L	23-31	6-7	4-5	ESPN	51,087

<sup>\* -</sup> Big 12 game | ^ AutoZone Liberty Bowl (Memphis, Tenn.)

## **TEAM STATISTICS**

			TC	U		OPP	
SCORING			4(	03		364	
Points Per Game			31	1.0		28.0	
Points Off Turnovers			(	60		69	
FIRST DOWNS			29	96		274	
Rushing			13	25		130	
Passing			1	50		128	
Penalty				21			
RUSHING YARDAGE			253	35		2441	
Yards gained rushing			28	32		2826	
Yards lost rushing			2	97		385	
Rushing Attempts			4	88		578	
Average Per Rush			5	i.2		4.2	
Average Per Game			195	i.0		187.8	
TDs Rushing			;	30		23	
PASSING YARDAGE			348	86		3106	
Comp-Att-Int			295-503-	14		244-428-8	
Average Per Pass			6	i.9		7.3	
Average Per Catch			11	1.8		12.7	
Average Per Game			268	3.2		238.9	
TDs Passing				18		19	
TOTAL OFFENSE			603	21		5547	
Total Plays			9	91		1006	
Average Per Play			-	6.1		5.5	
Average Per Game			463			426.7	
KICK RETURNS: #-Yards			43-102			46-874	
PUNT RETURNS: #-Yards			23-2			22-87	
INT RETURNS: #-Yards			8-1			14-174	
KICK RETURN AVERAGE			23			19.0	
PUNT RETURN AVERAGE				.9		4.0	
INT RETURN AVERAGE			10			12.4	
FUMBLES-LOST			13			15-8	
PENALTIES-Yards			88-79			77-627	
Average Per Game				.3		48.2	
PUNTS-Yards			72-28			77-3331	
Average Per Punt			39			43.3	
Net punt average				7.8		39.3	
KICKOFFS-Yards			77-47			73-4440	
Average Per Kick				1.1		60.8	
Net kick average			40			37.2	
TIME OF POSSESSION/Game			28:0			31:54	
3RD-DOWN Conversions			80/1			98/225	
3rd-Down Pct			41			44%	
4TH-DOWN Conversions			10/			10/18	
4th-Down Pct			59				
						56%	
SACKS BY-Yards MISC YARDS			43-2			31-202	
				77		43	
TOUCHDOWNS SCORED				50			
FIELD GOALS-ATTEMPTS			18-2			21-30	
ON-SIDE KICKS			-	-0		0-0	
RED-ZONE SCORES			(48-60) 80			(49-54) 91%	
RED-ZONE TOUCHDOWNS			(33-60) 55			(30-54) 56%	
PAT-ATTEMPTS	(47-49) 96%			(39-40) 98%			
ATTENDANCE	316179			263907			
Games/Avg Per Game	7/45168			5/5278			
Neutral Site Games						1/51087	

					1/31007
1ST	2ND	3RD	4TH	OT	TOTAL
86	99	83	118	17	403
64	113	98	66	23	364
	86	86 99	86 99 83	86 99 83 118	86 99 83 118 17

## **INDIVIDUAL STATISTICS**

RUSHING	GP	ATT	GAIN	LOSS	NET	AVG	TD	LONG	YPG
Hicks, Kyle	13	203	1086	44	1042	5.1	12	64	80.2
Hill, Kenny	13	125	813	204	609	4.9	10	45	46.8
Anderson, Darius	11	27	232	3	229	8.5	1	70	20.8
Johnson, Trevorris	13	41	227	2	225	5.5	4	29	17.3
Green, Derrick	10	38	148	7	141	3.7	2	15	14.1
Olonilua, Sewo	13	15	122	0	122	8.1	1	26	9.4
Turpin, KaVontae	8	9	84	0	84	9.3	0	33	10.5
Gray, Deante	12	5	39	2	37	7.4	0	19	3.1
Sawyer, Foster	8	14	49	23	26	1.9	0	10	3.2
Nunez, Adam	13	1	18	0	18	18.0	0	18	1.4
Muehlstein, Grayson	1	3	9	0	9	3.0	0	4	9.0
Miller, Preston	2	3	5	3	2	0.7	0	3	1.0
Graham, Isaiah	9	1	0	0	0	0.0	0	0	0.0
Osborne, Connor	1	1	0	5	-5	-5.0	0	0	-5.0
TEAM	8	2	0	4	-4	-2.0	0	0	-0.5
Total	13	488	2832	297	2535	5.2	30	70	195.0
Opponents	13	578	2826	385	2441	4.2	23	87	187.8
PASSING	GP	EFFIC	CMP-A	TT-INT	PCT	YDS	TD	LNG	YPG
Hill, Kenny	13	129.22	269	9-440-13	61.1	3208	17	75	246.8
Sawyer, Foster	8	92.09		26-55-1	47.3	278	1	28	34.8
Diarse, John	13	0.00		0-2-0	0.0	0	0	0	0.0
Hicks, Kyle	13	0.00		0-1-0	0.0	0	0	0	0.0
TEAM	8	0.00		0-5-0	0.0	0	0	0	0.0
Total	13	123.11	295	-503-14	58.6	3486	18	75	268.2
Opponents	13	128.88	24	4-428-8	57.0	3106	19	83	238.9



## INDIVIDUAL STATISTICS (CONT.)

RECEIVING	GP	NO.	YDS	AVG	TD	LONG	YPG
Hicks, Kyle	13	47	417	8.9	2	61	32.1
Williams, Taj	13	39	702	18.0	5	74	54.0
Diarse, John	13	33	442	13.4	3	75	34.0
Turpin, KaVontae	8	30	295	9.8	1	57	36.9
White, Desmon	13	30	276	9.2	1	38	21.2
Austin, Jaelan	13	23	332	14.4	5	60	25.5
Slanina, Ty	11	17	152	8.9	0	18	13.8
Porter, Emanuel	10	15	245	16.3	0	39	24.5
Walsh, Daniel	13	14	157	11.2	0	28	12.1
Stewart, Jarrison	10	12	96	8.0	0	15	9.6
Gray, Deante	12	10	119	11.9	0	39	9.9
Graham, Isaiah	9	6	68	11.3	0	22	7.6
Hunt, Cole	13	5	61	12.2	1	23	4.7
Anderson, Darius	11	5	20	4.0	0	12	1.8
Thomas, Dylan	6	3	35	11.7	0	14	5.8
Olonilua, Sewo	13	2	17	8.5	0	14	1.3
Johnson, Trevorris	13	2	10	5.0	0	6	0.8
Hights, TreVontae	5	1	42	42.0	0	42	8.4
Zeller, Patrick	3	1	0	0.0	0	0	0.0
Total	13	295	3486	11.8	18	75	268.2
Opponents	13	244	3106	12.7	19	83	238.9

TOTAL OFFENSE	GP	PLAYS	RUSH	PASS	TOTAL	YPG
Hill, Kenny	13	565	609	3208	3817	293.6
Hicks, Kyle	13	204	1042	0	1042	80.2
Sawyer, Foster	8	69	26	278	304	38.0
Anderson, Darius	11	27	229	0	229	20.8
Johnson, Trevorris	13	41	225	0	225	17.3
Green, Derrick	10	38	141	0	141	14.1
Olonilua, Sewo	13	15	122	0	122	9.4
Turpin, KaVontae	8	9	84	0	84	10.5
Gray, Deante	12	5	37	0	37	3.1
Nunez, Adam	13	1	18	0	18	1.4
Muehlstein, G.	1	3	9	0	9	9.0
Miller, Preston	2	3	2	0	2	1.0
Osborne, Connor	1	1	-5	0	-5	-5.0
TEAM	8	7	-4	0	-4	-0.5
Total	13	991	2535	3486	6021	463.2
Opponents	13	1006	2441	3106	5547	426.7





vvnite, Desmon	13	102	7.8	U	31
Turpin, KaVontae	10	125	12.5	1	81
Total	23	227	9.9	1	81
Opponents	22	87	4.0	0	19
KICK RETURNS	NO.	YDS	AVG	TD	LONG
Gray, Deante	19	427	22.5	0	57
Turpin, KaVontae	17	482	28.4	0	64
Graham, Isaiah	3	60	20.0	0	22
Texada, Ranthony	1	16	16.0	0	16
Hicks, Kyle	1	24	24.0	0	24
Diarse, John	1	10	10.0	0	10
Hunt, Cole	1	6	6.0	0	6
Total	43	1025	23.8	0	64
Opponents	46	874	19.0	0	44
INTERCEPTIONS	NO.	YDS	AVG	TD	LONG
Orr, Nick	4	47	11.8	0	35
Small, Niko	2	0	0.0	0	0
Texada, Ranthony	1	28	28.0	1	28
Howard, Travin	11	5	5.0	0	5
Total	8	80	10.0	1	35
Opponents	14	174	12.4	1	47
FUMBLE RETURNS	NO.	YDS	AVG	TD	LG
Total	0	0	0.0	0	0
Opponents	1	6	6.0	0	6
opponontonni					

	IPATSI									
SCORING	TD	FGS	KICK	RUSH	RCV	PASS	DXP	SAF	PTS	
Hicks, Kyle	14	0-0	0-0	0-0	0	0-0	0	0	84	
Hatfield, Brandon	0	13-19	27-29	0-0	0	0-0	0	0	66	
Hill, Kenny	10	0-0	0-0	0-0	0	1-1	0	0	60	
Graf, Ryan	0	5-6	20-20	0-0	0	0-0	0	0	35	
Austin, Jaelan	5	0-0	0-0	0-0	0	0-0	0	0	30	
Williams, Taj	5	0-0	0-0	0-0	0	0-0	0	0	30	
Johnson, Trevorris	4	0-0	0-0	0-0	0	0-0	0	0	24	
Diarse, John	3	0-0	0-0	0-0	0	0-0	0	0	18	
Turpin, KaVontae	2	0-0	0-0	0-0	0	0-0	0	0	12	
Green, Derrick	2	0-0	0-0	0-0	0	0-0	0	0	12	
White, Desmon	1	0-0	0-0	0-0	0	0-0	0	0	6	
Texada, Ranthony	1	0-0	0-0	0-0	0	0-0	0	0	6	
Anderson, Darius	1	0-0	0-0	0-0	0	0-0	0	0	6	
Olonilua, Sewo	1	0-0	0-0	0-0	0	0-0	0	0	6	
Hunt, Cole	1	0-0	0-0	0-0	0	0-0	0	0	6	
Porter, Emanuel	0	0-0	0-0	0-0	1	0-0	0	0	2	
Total	50	18-25	47-49	0-0	1	1-1	0	0	403	
Opponents	43	21-30	39-40	0-0	2	2-2	0	0	364	

## INDIVIDUAL STATISTICS (CONT.)

<b>ALL-PURPOSE YARD</b>	S G	RUS	Н	REC	PR	K	OR	IR	TOT	YPG
Hicks, Kyle	13	104	12	417	0		24	0	1483	114.1
Turpin, KaVontae	8	8	34	295	125		482	0	986	123.2
Williams, Taj	13		0	702	0		0	0	702	54.0
Hill, Kenny	13	60	)9	0	0		0	0	609	46.8
Gray, Deante	12	3	37	119	0		427	0	583	48.6
Diarse, John	13		0	442	0		10	0	452	34.8
White, Desmon	13		0	276	102		0	0	378	29.1
Austin, Jaelan	13		0	332	0		0	0	332	25.5
Anderson, Darius	11	22	29	20	0		0	0	249	22.6
Porter, Emanuel	10		0	245	0		0	0	245	24.5
Johnson, Trevorris	13	22	25	10	0		0	0	235	18.1
Walsh, Daniel	13		0	157	0		0	0	157	12.1
Slanina, Ty	11		0	152	0		0	0	152	13.8
Green, Derrick	10	1	41	0	0		0	0	141	14.1
Olonilua, Sewo	13	12	22	17	0		0	0	139	10.7
Graham, Isaiah	9		0	68	0		60	0	128	14.2
Stewart, Jarrison	10		0	96	0		0	0	96	9.6
Hunt, Cole	13		0	61	0		6	0	67	5.2
Orr, Nick	13		0	0	0		0	47	47	3.6
Texada, Ranthony	13		0	0	0		16	28	44	3.4
Hights, TreVontae	5		0	42	0		0	0	42	8.4
Thomas, Dylan	6		0	35	0		0	0	35	5.8
Sawyer, Foster	8	2	26	0	0		0	0	26	3.2
Nunez, Adam	13		18	0	0		0	0	18	1.4
Muehlstein, G.	1		9	0	0		0	0	9	9.0
Howard, Travin	13		0	0	0		0	5	5	0.4
Miller, Preston	2		2	0	0		0	0	2	1.0
Osborne, Connor	1		-5	0	0		0	0	-5	-5.0
TEAM	8		-4	0	0		0	0	-4	-0.5
Total	13	253	35 3	3486	227		025	80	7353	565.6
Opponents	13	24	41	3106	87		874	174	6682	514.0
PUNTING	NO.	YDS	AVG	LO	NG	ТВ	FC	120	50+	BLK
Nunez, Adam	72	2851	39.6		56	2	28	26	3	0
Total	72	2851	39.6		56	2	28	26	3	0
0	77	0001	40.0		74		0.4	0.4	1.4	

KICKOFFS	NO.	YDS	AVG	TB	0B	RETN	NET	YDLN
Bunce, Cole	74	4584	61.9	27	1			
Graf, Ryan	3	117	39.0	0	0			
Total	77	4701	61.1	27	1	874	40.9	24
Opponents	73	4440	60.8	28	0	1025	37.2	27

FIELD GOALS	FGM-A	PCT	01-19	20-29	30-39	40-49	<b>50</b> +	LG	<b>BLK</b>
Graf, Ryan	5-6	83.3	0-0	1-2	3-3	1-1	0-0	46	1
Hatfield, Brandon	13-19	68.4	0-0	5-5	6-10	2-4	0-0	40	1

FG SEQUENCE	TCU	OPPONENT
South Dakota State	(32)	(25),(37)
Arkansas	28,(37)	(38),(27),22
Iowa State	(37),(37)	(25),(30)
SMU	(46),(20),(25),(30)	(23),46
Oklahoma	(23)	(35)
Kansas	37,(34)	(50),(29),(21),37,41,54
West Virginia	(30)	47,(38),(26)
Texas Tech	37,(23),32,39	(41),(37)
Baylor	(26),(39)	-
Oklahoma State	-	(27),43
Texas	(28)	(21),38,(24),(31)
Kansas State	(31),(40)	(27)
Georgia	(40),41,47	53,(30)

Numbers in (parentheses) indicate field goal was made.

## BIG PLAYS (25+ YARDS)

Opponents.....

Yards	Туре	Player(s)	Opponent
*81	PR	Turpin, KaVontae	South Dakota State
*75	Pass	Diarse, John from Hill, Kenny	SMU
*74	Pass	Williams, Taj from Hill, Kenny	Oklahoma
*70	Rush	Anderson, Darius	Texas
*64	Rush	Hicks, Kyle	Iowa State
64	KR	Turpin, KaVontae	Arkansas
*64	Pass	Williams, Taj from Hill, Kenny	Oklahoma
*61	Pass	Hicks, Kyle from Hill, Kenny	Oklahoma
*60	Pass	Austin, Jaelan from Hill, Kenny	South Dakota State
57	KR	Gray, Deante	Texas
57	Pass	Turpin, KaVontae from Hill, Kenny	Arkansas
*46	Pass	Williams, Taj from Hill, Kenny	South Dakota State
46	KR	Turpin, KaVontae	Baylor
43	Pass	Turpin, KaVontae from Hill, Kenny	Arkansas
42	Pass	Hights, TreVontae from Hill, Kenny	SMU
41	Pass	Williams, Taj from Hill, Kenny	Oklahoma
*41	Rush	Hill, Kenny	Texas
41	Rush	Hicks, Kyle	Baylor
40	Rush	Hill, Kenny	Oklahoma State
40	Rush	Hill, Kenny	Baylor
39	Pass	Gray, Deante from Hill, Kenny	Kansas State
39	Pass	Porter, Emanuel from Hill, Kenny	Iowa State
38	Pass	White, Desmon from Hill, Kenny	Baylor
37	Pass	Williams, Taj from Hill, Kenny	SMU
*37	Pass	Williams, Taj from Hill, Kenny	Baylor
37	Pass	Porter, Emanuel from Hill, Kenny	Oklahoma
35	INT	Orr, Nick	Kansas
35	Pass	Diarse, John from Hill, Kenny	Iowa State
34	Pass	Porter, Emanuel from Hill, Kenny	Kansas
34	PR	Turpin, KaVontae	Arkansas
34	Pass	TEAM+Hill, Kenny from Hill, Kenny	Kansas
33	Pass	Porter, Emanuel from Hill, Kenny	Baylor
33	KR	Turpin, KaVontae	Arkansas
33	Pass	Austin, Jaelan from Hill, Kenny	Baylor
33	Rush	Turpin, KaVontae	South Dakota State
32	KR	Gray, Deante	Texas

Yards	Туре	Player(s)	Opponent
31	PR	White, Desmon	SMU
31	KR	Turpin, KaVontae	Baylor
31	Pass	Hicks, Kyle from Hill, Kenny	Arkansas
31	KR	Gray, Deante	Kansas State
30	KR	Gray, Deante	Kansas
30	KR	Gray, Deante	West Virginia
30	KR	Gray, Deante	West Virginia
29	PR	White, Desmon	SMU
29	Rush	Johnson, Trevorris	Iowa State
*28	INT	Texada, Ranthony	Baylor
28	KR	Turpin, KaVontae	Texas Tech
28	Pass	Walsh, Daniel from Sawyer, Foster	Texas
28	KR	Turpin, KaVontae	Iowa State
27	Pass	Williams, Taj from Hill, Kenny	West Virginia
27	Rush	Anderson, Darius	Texas
27	Rush	Hicks, Kyle	Kansas State
27	KR	Turpin, KaVontae	Arkansas
27	Rush	Hicks, Kyle	Baylor
27	KR	Gray, Deante	Oklahoma
26	Pass	Hicks, Kyle from Hill, Kenny	Arkansas
26	KR	Gray, Deante	South Dakota State
26	Rush	Hill, Kenny	Arkansas
*26	Rush	Olonilua, Sewo	Baylor
25	Pass	White, Desmon from Hill, Kenny	Texas
25	Pass	Williams, Taj from Hill, Kenny	SMU
*25	Pass	Austin, Jaelan from Hill, Kenny	Kansas
*25	Pass	White, Desmon from Sawyer, Foster	Texas Tech
*25	Pass	Hicks, Kyle from Hill, Kenny	Iowa State
25	Pass	Diarse, John from Hill, Kenny	Kansas

<sup>\* -</sup> Denotes touchdown-scoring play

## **DEFENSIVE STATISTICS**

PLAYER	GP	Solo	Ast	Total	TFL - Yds	Sacks - Yds	Int - Yds	PBU	PD	QBH	FR - Yds	FF	BLK	Saf
Howard, Travin	13	72	58	130	3.0 - 10	1.5 - 7	1 - 5	2	3	1	2 - 0	1		
Summers, Ty	13	59	62	121	5.0 - 12	1.5 - 7		3	3	1				
Orr, Nick	13	47	39	86	1.0 - 2		4 - 47	6	10	1	1 - 0			
Johnson, Denzel	11	48	36	84	11.0 - 40	2.5 - 20		6	6	1		1		
Small, Niko	13	56	27	83	1.5 - 3		2 - 0	9	11			1		
Douglas, Sammy	13	34	26	60	5.0 - 20			1	1	2				
Curry, Aaron	13	28	22	50	9.0 - 39	5.5 - 31				1		1		
Carraway, Josh	13	25	24	49	11.0 - 63	8.0 - 53				5		1		
Gladney, Jeff	12	30	16	46	0.5 - 0			6	6					
Texada, Ranthony	13	35	11	46	3.5 - 26	2.0 - 20	1 - 28	7	8					
McFarland, James	13	16	19	35	3.5 - 19	2.0 - 16		4	4	6				
Bradley, Chris	13	15	16	31	5.5 - 26	3.5 - 24		1	1	1	1 - 0	1		
Boesen, Mat	11	18	11	29	8.0 - 46	6.0 - 43		1	1	1		2		
Galeai, Tipa	10	8	16	24	5.5 - 17	3.5 - 13		1	1		2 - 0	1		_
Issahaku, Ridwan	12	13	11	24	1.0 - 2			1	1					-
Broadnax, Joe	12	10	13	23	2.5 - 7	1.5 - 5	-			-	•	-		
Collier, L.J.	13	8	13	21	4.5 - 33	4.5 - 33	·	1	1	•	·	•	1	
Lewis, Julius	6	14	2	16	1.0 - 9	1.0 - 9	-	2	2		·	•	•	
Downing, Michael	13	9	4	13	1.0 0	1.0	•	-	-	•	•	•		
Gray, Deante	12	6	5	11	1.0 - 2	•	•	1	1	•	•	•	•	
Dunham, Alec	12	4	4	8	1.0 2	•	•					•		
James, Tony	7	7	7	7	1.0 - 3	•	•					•		
Simmons, Markell	11	2	4	6	1.0 - 3	•		•		•		•	•	
Wilson, Montrel	2	3	3	6		•		•		•	1 - 0	•	•	
Whitmill, Paul	12	3	2	5		•		•			1 - 0	•	•	
Diarse, John	13	1	3	4		•		•			1 - 0	•	•	
Calvin, Cyd	12	4		4	•	•	•	•			•	•		
Olonilua, Sewo	13	2	2	4	•	•	•	•			•	•		
Evans, Arico	8	1	2	3	•	•	•			•	•	•		
Gaines, Innis	10	1	1	2	•	•	•			•	•	•		
Austin, Jaelan	13	2	ı	2	•	•	•			•	•	•		
Bunce, Cole		1		2		•	•	•				•		
,	13	1	1 1	2		•	•	•				•		
Bowen, Brandon	2	-	I		1.0 - 4	•								
Porter, Emanuel	10	1		1	•	•	•			•		•		
Thomas, Dylan	6	1		1	•	•	•			•	•	•		
Hill, Kenny	13	1	•	1	•	•	•	•				•		
Slanina, Ty	11	1		1										
White, Desmon	13	1		1										
Anderson, Darius	11	:	1	1										
Morris, Patrick	11	1		1										
Iloka, Kenny	7	•	1	1			•							
Hicks, Kyle	13	1		1										
Total	13	590	456	1046	85 - 383	43 - 281	8 - 80	52	60	20	8 - 0	9	1	
Opponents	13	568	352	920	75 - 311	31 - 202	14 - 174	53	67	15	6 - 6	11	3	





## **GAME-BY-GAME TEAM STATISTICS**

		RUSHII	NG			RECEIV	/ING		F	ASSING-				KICK	RET			PUNT	RET		TOT
OFFENSE	NO.	YDS	TD	LG	NO.	YDS	TD	LG	C-A-I	YDS	TD	LG	NO.	YDS	TD	LG	NO.	YDS	TD	LG	0FF
SOUTH DAKOTA STATE	37	223	5	33	33	439	2	60	33-50-2	439	2	60	4	64	0	26	3	92	1	81	662
ARKANSAS	32	195	4	26	36	377	1	57	36-58-1	377	1	57	5	155	0	64	2	33	0	34	572
IOWA STATE	37	229	4	64	22	252	1	39	22-35-0	252	1	39	2	44	0	28	1	2	0	2	481
at SMU	31	137	1	18	32	452	2	75	32-47-1	452	2	75	1	0	0	0	3	74	0	31	589
OKLAHOMA	29	65	1	15	26	449	5	74	26-45-1	449	5	74	4	87	0	27	1	2	0	2	514
at Kansas	34	160	2	19	17	206	1	34	17-32-3	206	1	34	1	30	0	30	2	6	0	4	366
at West Virginia	29	152	0	18	18	148	1	27	18-31-1	148	1	27	5	111	0	30	2	2	0	1	300
TEXAS TECH	39	172	2	18	22	246	1	25	22-47-1	246	1	25	1	28	0	28	2	6	0	4	418
at Baylor	59	431	6	41	18	257	1	38	18-31-0	257	1	38	4	109	0	46	0	0	0	0	688
OKLAHOMA STATE	39	145	0	40	20	198	1	23	20-33-2	198	1	23	3	50	0	24	2	-8	0	0	343
at Texas	46	309	4	70	16	178	0	28	16-30-1	178	0	28	4	117	0	57	1	0	0	0	487
KANSAS STATE	37	142	0	27	17	138	0	39	17-36-1	138	0	39	4	81	0	31	4	18	0	13	280
vs Georgia	39	175	1	45	18	146	2	17	18-28-0	146	2	17	5	149	0	50	0	0	0	0	321
TCU	488	2535	30	70	295	3486	18	75	295-503-14	3486	18	75	43	1025	0	64	23	227	1	81	6021
Opponent	578	2441	23	87	244	3106	19	83	244-428-8	3106	19	83	46	874	0	44	22	87	0	19	5547

GAMES PLAYED: 13 KICK RET AVG: 23.8 AVG PER RUSH: 5.2 PUNT RET AVG: 9.9 AVG PER CATCH: 11.8 ALL PURPOSE AVG/GAME: 565.6 PASS EFFICIENCY: 123.11 TOTAL OFFENSE AVG/GM: 463.2

			-TACKLES			IFU	MBLESI						Kicks)	XPTS		
DEFENSE	SOLO	AST	TOTAL	TFL-YDS	SACKS-YDS	FF	FR-YDS	INT-YDS	QBH	PBU	BLK	ATT-MA	DE RUN	RCV	SAF	PTS
SOUTH DAKOTA STATE	37	34	71	6.0 - 51	4.0 - 40	1	1-0	0 - 0	2	2	0	8-8	0	0	0	59
ARKANSAS	38	42	80	5.0 - 16	1.0 - 6	0	0 - 0	0 - 0	4	7	0	5-5	0	0	0	38
IOWA STATE	34	76	110	8.0 - 32	5.0 - 26	0	0 - 0	0 - 0	1	7	0	5-5	0	0	0	41
at SMU	41	28	69	8.0 - 30	4.0 - 20	0	0 - 0	2 - 12	1	4	0	3-3	0	0	0	33
OKLAHOMA	40	44	84	6.0 - 22	2.0 - 15	2	2 - 0	0 - 0	0	3	0	5-5	0	1	0	46
at Kansas	57	30	87	12.0 - 54	6.0 - 35	1	1-0	3 - 40	1	4	0	3-3	0	0	0	24
at West Virginia	58	10	68	10.0 - 58	5.0 - 51	0	0 - 0	0 - 0	1	2	0	1-1	0	0	0	10
TEXAS TECH	44	52	96	5.0 - 35	4.0 - 24	2	1-0	1-0	1	2	0	3-3	0	0	0	24
at Baylor	58	24	82	6.0 - 21	3.0 - 16	0	0 - 0	1 - 28	3	5	0	8-8	0	0	0	62
OKLAHOMA STATE	39	38	77	5.0 - 10	2.0 - 7	1	1-0	0 - 0	2	5	0	0-1	0	0	0	6
at Texas	59	14	73	8.0 - 26	4.0 - 21	0	0 - 0	1-0	3	6	0	4-4	0	0	0	31
KANSAS STATE	44	32	76	2.0 - 7	0.0 - 0	1	1-0	0 - 0	1	4	0	0-0	0	0	0	6
vs Georgia	41	32	73	4.0 - 21	3.0 - 20	1	1-0	0 - 0	0	1	1	2-3	0	0	0	23
TCU	590	456	1046	85.0 - 383	43.0 - 281	9	8 - 0	8 - 80	20	52	1	47-49	0	1	0	403
Opponent	568	352	920	75.0 - 311	31.0 - 202	11	6 - 6	14 - 174	15	53	3	39-40	0	2	0	364

	J			PUNTIN	G					IFIEL	D GOALS	S		К	CKOFFS		
SPECIAL TEAMS	NO.	YDS	AVG	LONG	BLKD	TB	FC	50+	120	ATT-MADE	LG	BLKD	NO.	YDS	AVG	TB	OB
SOUTH DAKOTA STATE	3	126	42.0	44	0	0	1	0	1	1-1	32	0	10	603	60.3	3	0
ARKANSAS	5	199	39.8	49	0	1	1	0	1	1-2	37	1	5	303	60.6	1	0
IOWA STATE	6	270	45.0	52	0	0	0	2	3	2-2	37	0	8	458	57.2	2	0
at SMU	4	159	39.8	46	0	0	2	0	1	4-4	46	0	8	502	62.8	3	0
OKLAHOMA	6	241	40.2	48	0	0	4	0	0	1-1	23	0	7	453	64.7	5	0
at Kansas	6	258	43.0	56	0	0	5	1	2	1-2	34	0	5	323	64.6	2	0
at West Virginia	6	239	39.8	49	0	0	1	0	2	1-1	30	0	3	190	63.3	1	0
TEXAS TECH	4	146	36.5	42	0	0	1	0	2	1-4	23	1	4	227	56.8	3	0
at Baylor	4	142	35.5	40	0	1	0	0	2	2-2	39	0	11	695	63.2	4	0
OKLAHOMA STATE	6	232	38.7	48	0	0	3	0	3	0-0	0	0	2	113	56.5	0	0
at Texas	9	345	38.3	47	0	0	5	0	4	1-1	28	0	6	385	64.2	3	1
KANSAS STATE	10	373	37.3	46	0	0	5	0	3	2-2	40	0	3	177	59.0	0	0
vs Georgia	3	121	40.3	47	0	0	0	0	2	1-3	40	0	5	272	54.4	0	0
TCU	72	2851	39.6	56	0	2	28	3	26	18-25	46	2	77	4701	61.1	27	1
Opponent	77	3331	43.3	74	0	4	24	14	24	21-30	50	1	73	4440	60.8	28	0

### **GAME-BY-GAME STARTERS**

Pos.	SDSU	ARK	ISU	SMU	<u> </u>	KU	WVU	TTU	BU	OSU	UT	K-STATE	<u>UGA</u>
WR	Williams	Williams	Williams	Williams	Williams	Williams	Gray	Williams	Stewart	Diarse	Williams	Williams	Williams
WR	Turpin	Diarse	Diarse	Diarse	Diarse	Diarse	Diarse	Turpin	White	White	Slanina	Diarse	Olonilua (RB)
LT	Noteboom	Noteboom	Noteboom	Noteboom	Noteboom	Noteboom	Noteboom	Noteboom	Noteboom	Noteboom	Noteboom	Noteboom	Noteboom
LG	Morris	Morris	Morris	Morris	lwuagwu	lwuagwu	Morris	Elliott	Elliott	Morris	Morris	Morris	Morris
С	Schlottmann	Schlottmann	Schlottmann	Schlottmann	Morris	Morris	Schlottmann	Schlottmann	Schlottmann	Schlottmann	Schlottmann	Schlottmann	Schlottmann
RG	Pryor	Pryor	Pryor	Pryor	Pryor	Pryor	Pryor	Pryor	Pryor	Pryor	Pryor	Pryor	Pryor
RT	Collins	Collins	Collins	Collins	Collins	Collins	Collins	Collins	Collins	Collins	Collins	Collins	Collins
WR	Slanina	Slanina	Hunt (TE)	Hunt (TE)	Slanina	Hunt (TE)	Walsh	Hunt (TE)	Hunt (TE)	Hunt (TE)	Hunt (TE)	Gray	Hunt (TE)
WR	Porter	Porter	Porter	Porter	Austin	Austin	Porter	Austin	Austin	Austin	Austin	Austin	Austin
QB	Hill	Hill	Hill	Hill	Hill	Hill	Hill	Hill	Hill	Hill	Hill	Sawyer	Hill
TB	Hicks	Hicks	Hicks	Hicks	Gray (WR)	Hicks	Hicks	Hicks	Hicks	Hicks	Hicks	Hicks	Hicks
Pos	SDSH	ΔRK	ISII	SMII	OH	KII	WVII	TTII	RII	OSII	IIT	K-STATE	IIGA
Pos.	SDSU McFarland	ARK McFarland	ISU McFarland	SMU McFarland	OU McFarland	KU McFarland	WVU McFarland	TTU McFarland	BU McFarland	OSU McFarland	UT McFarland	K-STATE McFarland	UGA McFarland
LE	McFarland	McFarland	McFarland	McFarland	McFarland	McFarland	Mc Farland	McFarland	McFarland	McFarland	McFarland	McFarland	McFarland
LE DT	McFarland Curry	McFarland Curry	McFarland Curry	McFarland Curry	McFarland Curry	McFarland Curry	McFarland Curry	McFarland Curry	McFarland Curry	McFarland Curry	McFarland Curry	McFarland Curry	McFarland Curry
LE	McFarland Curry Broadnax	McFarland Curry Bradley	McFarland Curry Broadnax	McFarland Curry Bradley	McFarland Curry Bradley	McFarland Curry Bradley	McFarland Curry Broadnax	McFarland Curry Issahaku (S)	McFarland Curry Bradley	McFarland Curry Bradley	McFarland Curry Bradley	McFarland Curry Bradley	McFarland Curry Bradley
LE DT DT	McFarland Curry	McFarland Curry	McFarland Curry	McFarland Curry	McFarland Curry	McFarland Curry	McFarland Curry	McFarland Curry Issahaku (S) Carraway	McFarland Curry	McFarland Curry	McFarland Curry	McFarland Curry	McFarland Curry
LE DT DT RE	McFarland Curry Broadnax Carraway	McFarland Curry Bradley Carraway Summers	McFarland Curry Broadnax Carraway	McFarland Curry Bradley Carraway	McFarland Curry Bradley Carraway	McFarland Curry Bradley Carraway	McFarland Curry Broadnax Carraway	McFarland Curry Issahaku (S)	McFarland Curry Bradley Carraway	McFarland Curry Bradley Carraway	McFarland Curry Bradley Carraway	McFarland Curry Bradley Carraway	McFarland Curry Bradley Carraway Summers
LE DT DT RE MLB	McFarland Curry Broadnax Carraway Wilson	McFarland Curry Bradley Carraway	McFarland Curry Broadnax Carraway Summers	McFarland Curry Bradley Carraway Summers	McFarland Curry Bradley Carraway Summers	McFarland Curry Bradley Carraway Summers	McFarland Curry Broadnax Carraway Douglas	McFarland Curry Issahaku (S) Carraway Douglas	McFarland Curry Bradley Carraway Summers	McFarland Curry Bradley Carraway Summers	McFarland Curry Bradley Carraway Summers	McFarland Curry Bradley Carraway Summers	McFarland Curry Bradley Carraway
LE DT DT RE MLB SLB	McFarland Curry Broadnax Carraway Wilson Howard	McFarland Curry Bradley Carraway Summers Douglas	McFarland Curry Broadnax Carraway Summers Howard	McFarland Curry Bradley Carraway Summers Howard	McFarland Curry Bradley Carraway Summers Howard	McFarland Curry Bradley Carraway Summers Howard	McFarland Curry Broadnax Carraway Douglas Howard	McFarland Curry Issahaku (S) Carraway Douglas Howard	McFarland Curry Bradley Carraway Summers Howard	McFarland Curry Bradley Carraway Summers Howard	McFarland Curry Bradley Carraway Summers Howard	McFarland Curry Bradley Carraway Summers Howard	McFarland Curry Bradley Carraway Summers Douglas
LE DT DT RE MLB SLB CB	McFarland Curry Broadnax Carraway Wilson Howard Texada	McFarland Curry Bradley Carraway Summers Douglas Texada	McFarland Curry Broadnax Carraway Summers Howard Gray	McFarland Curry Bradley Carraway Summers Howard Texada	McFarland Curry Bradley Carraway Summers Howard Texada	McFarland Curry Bradley Carraway Summers Howard Texada	McFarland Curry Broadnax Carraway Douglas Howard Texada	McFarland Curry Issahaku (S) Carraway Douglas Howard Texada	McFarland Curry Bradley Carraway Summers Howard Texada	McFarland Curry Bradley Carraway Summers Howard Texada	McFarland Curry Bradley Carraway Summers Howard Texada	McFarland Curry Bradley Carraway Summers Howard Texada	McFarland Curry Bradley Carraway Summers Douglas Texada
DT DT RE MLB SLB CB WS	McFarland Curry Broadnax Carraway Wilson Howard Texada Orr	McFarland Curry Bradley Carraway Summers Douglas Texada Johnson	McFarland Curry Broadnax Carraway Summers Howard Gray Orr	McFarland Curry Bradley Carraway Summers Howard Texada Orr	McFarland Curry Bradley Carraway Summers Howard Texada Orr	McFarland Curry Bradley Carraway Summers Howard Texada Orr	McFarland Curry Broadnax Carraway Douglas Howard Texada Orr	McFarland Curry Issahaku (S) Carraway Douglas Howard Texada Orr	McFarland Curry Bradley Carraway Summers Howard Texada Orr	McFarland Curry Bradley Carraway Summers Howard Texada Orr	McFarland Curry Bradley Carraway Summers Howard Texada Orr	McFarland Curry Bradley Carraway Summers Howard Texada Orr	McFarland Curry Bradley Carraway Summers Douglas Texada Orr
LE DT DT RE MLB SLB CB WS FS	McFarland Curry Broadnax Carraway Wilson Howard Texada Orr Small	McFarland Curry Bradley Carraway Summers Douglas Texada Johnson Orr	McFarland Curry Broadnax Carraway Summers Howard Gray Orr Small	McFarland Curry Bradley Carraway Summers Howard Texada Orr Small	McFarland Curry Bradley Carraway Summers Howard Texada Orr Small	McFarland Curry Bradley Carraway Summers Howard Texada Orr Small	McFarland Curry Broadnax Carraway Douglas Howard Texada Orr Small	McFarland Curry Issahaku (S) Carraway Douglas Howard Texada Orr Small	McFarland Curry Bradley Carraway Summers Howard Texada Orr Small	McFarland Curry Bradley Carraway Summers Howard Texada Orr Small	McFarland Curry Bradley Carraway Summers Howard Texada Orr Small	McFarland Curry Bradley Carraway Summers Howard Texada Orr Small	McFarland Curry Bradley Carraway Summers Douglas Texada Orr Small

## **GAME-BY-GAME INDIVIDUAL STATISTICS**

RUSHING (ATT-YDS/	TD)												
	SDSU	ARK	ISU	SMU	OU	KU	WVU	TTU	BU	OSU	UT	K-STATE	UGA
Hicks, Kyle TB	15-59/2	11-49/2	12-117/1	14-89/0	15-61/1	18-104/1	15-103/0	4-15/0	26-192/5	25-47/0	16-58/0	17-60/0	15-88/0
Hill, Kenny QB	7-45/3	15-93/2	5-28/1	6-0/0	12-4/0	11-36/1	7-4/0	6-35/0	11-85/0	8-79/0	13-78/2	7-50/0	17-72/1
Anderson, Darius TB	4-26/0	DNP	0-0/0	2-13/0	0-0/0	DNP	0-0/0	1-0/0	7-44/0	2-9/0	3-103/1	4-22/0	4-12/0
Johnson, Trevorris TB	2-4/0	0-0/0	4-47/1	4-36/1	1-2/0	2-17/0	4-16/0	11-33/1	1-0/0	1-2/0	11-68/1	0-0/0	0-0/0
Green, Derrick RB	5-25/0	5-31/0	10-26/1	2-3/0	0-0/0	2-7/0	0-0/0	8-21/1	5-33/0	DNP	15/0	DNP	DNP
Olonilua, Sewo RB	2-23/0	0-0/0	1-3/0	0-0/0	0-0/0	0-0/0	2-20/0	7-48/0	2-28/1	0-0/0	0-0/0	0-0/0	1-0/0
Turpin, KaVontae WR	1-33/0	0-0/0	0-0/0	DNP	DNP	DNP	DNP	1-2/0	4-40/0	1-6/0	DNP	0-0/0	2-3/0
Gray, Deante WR	1-8/0	1-22/0	0-0/0	0-0/0	12/0	0-0/0	1-9/0	0-0/0	DNP	0-0/0	0-0/0	1-0/0	0-0/0
Sawyer, Foster QB	DNP	DNP	2-14/0	17/0	DNP	DNP	0-0/0	0-0/0	0-0/0	1-2/0	2-7/0	8-10/0	DNP
Nunez, Adam P	0-0/0	0-0/0	0-0/0	0-0/0	0-0/0	0-0/0	0-0/0	1-18/0	0-0/0	0-0/0	0-0/0	0-0/0	0-0/0
Muehlstein, GraysonQB	DNP	DNP	DNP	DNP	DNP	DNP	DNP	DNP	3-9/0	DNP	DNP	DNP	DNP
Miller, Preston WR	DNP	DNP	21/0	1-3/0	DNP	DNP	DNP	DNP	DNP	DNP	DNP	DNP	DNP
Graham, Isaiah WR	0-0/0	DNP	DNP	0-0/0	0-0/0	DNP	0-0/0	DNP	0-0/0	1-0/0	0-0/0	0-0/0	0-0/0
Osborne, Connor WR	DNP	DNP	15/0	DNP	DNP	DNP	DNP	DNP	DNP	DNP	DNP	DNP	DNP
TEAM	0-0/0	0-0/0	DNP	1-0/0	DNP	14/0	DNP	0-0/0	0-0/0	DNP	0-0/0	DNP	0-0/0

PASSING (CMP-	ATT-INT-YDS-T	D)											
	SDSU	ARK	ISU	SMU	0U	KU	WVU	TTU	BU	OSU	UT	K-STATE	UGA
Hill, Kenny	33-49-2-439-2	36-56-1-377-1	19-30-0-219-1	31-45-1-452-2	26-44-1-449-5	17-32-3-206-1	18-31-1-148-1	16-29-1-160-0	17-30-0-244-1	18-27-2-166-1	15-29-1-150-0	5-11-0-52-0	18-27-0-146-2
Sawyer, Foster	DNP	DNP	3-5-0-33-0	1-1-0-0-0	DNP	DNP	-	6-17-0-86-1	1-1-0-13-0	2-5-0-32-0	1-1-0-28-0	12-25-1-86-0	DNP
Hicks, Kyle	-	-	-	-	-	-	-	-	-	0-1-0-0-0	-	-	-
Diarse, John	-	-	-	-	0-1-0-0-0	-	-	-	-	-	-	-	0-1-0-0-0
TEAM	0-1-0-0-0	0-2-0-0-0	-	0-1-0-0-0	-	-	-	0-1-0-0-0	-	-	-	-	-
Totals	33-50-2-439-2	36-58-1-377-1	22-35-0-252-1	32-47-1-452-2	26-45-1-449-5	17-32-3-206-1	18-31-1-248-1	22-47-1-246-1	18-31-0-257-1	20-33-2-198-1	16-30-1-178-0	17-36-1-138-0	18-28-0-146-2

	SDSU	ARK	ISU	SMU	OU	KU	WVU	TTU	BU	OSU	UT	K-STATE	UGA
Williams, Taj WR	11-158/1	1-13/1	2-13/0	5-94/0	5-210/2	1-18/0	2-35/0	4-52/0	2-50/1	3-36/0	2-19/0	1-4/0	0-0/0
Diarse, John WR	2-36/0	1-18/0	7-97/0	6-139/1	1-10/0	4-45/0	2-3/0	1-12/0	1-20/0	2-13/0	2-17/0	2-13/0	2-19/2
Hicks, Kyle TB	4-37/0	8-92/0	3-39/1	5-53/0	6-81/1	1-6/0	3-17/0	1-15/0	2-3/0	2-20/0	5-31/0	2-2/0	5-21/0
Austin, Jaelan WR	2-64/1	0-0/0	1-6/0	2-24/1	5-64/1	3-48/1	2-19/1	0-0/0	3-57/0	3-25/0	2-25/0	0-0/0	0-0/0
Turpin, KaVontae WR	7-62/0	7-126/0	2-8/0	DNP	DNP	DNP	DNP	4-39/0	6-49/0	3-12/1	DNP	11/0	0-0/0
White, Desmon WR	2-24/0	5-16/0	0-0/0	6-49/0	2-7/0	1-9/0	2-7/0	3-49/1	2-41/0	1-12/0	1-25/0	3-16/0	2-21/0
Porter, Emanuel WR	2-24/0	2-10/0	3-48/0	0-0/0	1-37/0	2-43/0	0-0/0	DNP	1-33/0	4-50/0	0-0/0	DNP	DNP
Walsh, Daniel WR	0-0/0	1-7/0	2-16/0	1-18/0	0-0/0	0-0/0	4-32/0	3-29/0	0-0/0	0-0/0	2-42/0	1-13/0	0-0/0
Slanina, Ty WR	2-12/0	7-75/0	0-0/0	DNP	2-20/0	3-17/0	DNP	1-11/0	0-0/0	0-0/0	0-0/0	1-7/0	1-10/0
Gray, Deante WR	0-0/0	3-17/0	0-0/0	0-0/0	2-16/0	1-6/0	0-0/0	2-21/0	DNP	0-0/0	0-0/0	2-59/0	0-0/0
Stewart, Jarrison WR	DNP	0-0/0	1-9/0	1-5/0	DNP	DNP	1-9/0	2-15/0	1-4/0	1-7/0	0-0/0	2-18/0	3-29/0
Graham, Isaiah WR	1-22/0	DNP	DNP	1-6/0	0-0/0	DNP	0-0/0	DNP	0-0/0	0-0/0	0-0/0	1-3/0	3-37/0
Hunt, Cole TE	0-0/0	0-0/0	1-16/0	0-0/0	1-3/1	0-0/0	0-0/0	0-0/0	0-0/0	1-23/0	2-19/0	0-0/0	0-0/0
Hights, TreVontae WR	0-0/0	DNP	0-0/0	1-42/0	DNP	DNP	DNP	DNP	0-0/0	DNP	0-0/0	DNP	DNP
Thomas, Dylan WR	DNP	DNP	DNP	2-21/0	0-0/0	1-14/0	DNP	DNP	DNP	0-0/0	0-0/0	0-0/0	DNP
Anderson, Darius TB	0-0/0	DNP	0-0/0	1-1/0	1-1/0	DNP	1-12/0	1-3/0	0-0/0	0-0/0	0-0/0	0-0/0	1-3/0
Olonilua, Sewo RB	0-0/0	1-3/0	0-0/0	0-0/0	0-0/0	0-0/0	1-14/0	0-0/0	0-0/0	0-0/0	0-0/0	0-0/0	0-0/0
Johnson, Trevorris TB	0-0/0	0-0/0	0-0/0	0-0/0	0-0/0	0-0/0	0-0/0	0-0/0	0-0/0	0-0/0	0-0/0	1-4/0	1-6/0
Zeller, Patrick WR	0-0/0	DNP	0-0/0	1-0/0	DNP	DNP	DNP	DNP	DNP	DNP	DNP	DNP	DNP





## **GAME-BY-GAME INDIVIDUAL STATISTICS**

May	TOTAL TACKLES (UNAS	SSISTED-AS	SSISTED)													
Samers, 7, 946 2 27 - 97 511 67 52 54 54 54 10 11 64 21 17 3 53 25 50 50 50 50 50 50 50 50 50 50 50 50 50																
Control   Cont																
	. ,															
Smith, Nime   597   281   64   27   85   24   56   71   64   23   30   60   60   40   84   84   84   84   84   84   8	•															
Depis Servey   3-68   69   70   70   70   70   70   70   70   7																
Carry Amon	•						J-4 -	J-0 -								
Corresson, glosch							4-0	2-1								
Sileston, Affirm Sale 46 3-3 3-5 5-1																
Mehriefund, almos   \$-80   35   23   0.3   14   51   12   2   3.3   2.2   2.0   3.1   2.3   3.3   3.3   3.3   3.2   2.5   3.5   3.3		35-11	46	5-1	6-0	0-2	3-0	2-1	0-1	4-0	1-1	1-0	2-3	2-0	4-0	5-2
Standy, (Dris   S-96   31   22   54   4   24   24   24   24   24	Gladney, Jeff						DNP		6-1	-	-				2-2	
Seese Nint   18-11   29																
Gleich Tiple   588   281	,,															
Standard				DNP												
Summark Age				DNID.												
Calles C.L.    613   21   61   72   73   70   70   70   70   70   70   70																
Leaves, Jalians   14.2   18   DUP																
Downier, Michael 94 13 30 0 14 0-1 - 1-1 - 1-2 0-1 10 1-0 0-1 10 1-0 0-1 10 1-0 0-1 10 1-0 0-1 10 1-0 0-1 10 1-0 0-1 10 1-0 0-1 10 1-0 1-	•				DNP										-	
Exhams, Alse, 44 8 9 1 11 0-1 11 11 0-1 11 0-1 11 0-1 11 0-1 11 0-1 11 0-1 11 0-1 11 0-1 0-		9-4	13	3-0	0-1	0-1	-	-	1-1	-	-	2-0	1-0	1-0	1-0	0-1
James, Formy 7 0 7 7 7 8 9 9 9 10 40 40 10 0P 10P 10P 10P 10P 10P 10P 10P 10P	Gray, Deante	6-5	11	2-1	-	0-2	0-1	1-0	-	1-0	-	DNP		1-0	1-1	-
Wishen, Morbrier   33   6   83   -   DRP				-								-				-
Simone, Markell 24 6 6 - 1 10 047 049 - 049 - 049 - 040 - 040 - 040 040 040 040 040 040 0																
Wheming Faul											DNP					
Demiss Savo   22											-					
Calvin, Cyr    4-0   4			-						U-I	-	-	Z-U				-
Bilmas, Johns   1-3   4   0-1									-	- 1-N	- 1-N	-				- NNP
Evers, Arcro   12   3   10   0   01   01   02   01   01   02   01   02   03   03   03   04   05   03   04   04   04   04   04   04   04									-		-					
Glames, Imrise   11   2   DNP	•					0-1	-	-	DNP		-	DNP	DNP		DNP	0-1
Austin, Josebs 2-0 2					DNP	DNP	-	-	-		-	-		-	-	
Bowen, Bo	Bunce, Cole	1-1	2	-	-	1-1	-	-	-	-	-	-	-	-	-	-
Peter, Emanuel 1-0 1	Austin, Jaelan	2-0					-	-	-		-	-		-	-	-
Morris, Patrick				DNP	DNP	0-1	1-0	DNP		DNP		DNP	DNP	DNP		
Thomas, Dylam 1-0 1 1 DNP DNP DNP DNP 0-1 - 1 1-0 DNP	•		-			-	-	-				-		-		DNP
Anderson, Diruse 0-1 1 1 0 NPP 0-1 1 0 1 0 1 0 1 0 1 0 1 0 1 0 1 0 1 0	•					- DND										- DND
Hilds, Kyle   10			-												-	DINP
Hill Kamny 1-0 1 1 0-1 1 0 - 0 1 0 - 0 10 0 0 0			-			0-1	-			-	-				-	-
Moke, Nemy			-			-	1-0			-	-	-		-	-	-
Samina, ry   1-0	. ,		-			_			DNP	_	-	_		DNP	DNP	DNP
TACKLES FOR LOSS (TFL-YARDS)  UA-A TOTAL SDSU ARK IN- SDM ON BU WYU TTU BU OSU UT K-STATE LOGA  Carraway, Jash 19-2 11.0 - 10.6 - 10.2 15.4 4.0.27 10.16 - 10.5 0.53 10.3 - 1.0.3 10.00 10		1-0	1	1-0		-	DNP			DNP	-	-		-	-	-
Carmany, Losh	Milita Danner															
Carmany, Losh	vvnite, Desmon	1-0	1	-	-	-	-	-	-	-	-	-	-	-	-	1-0
Carraway, Josh   10-2			1	-	-	-	-	-	-	-	-	-	-	-	-	1-0
Johnson, Denzel  10-2  10-10		FL-YARDS)	·				- SMII			wwii						
Durry Agron   8-2   9,0   2,5-22   - 10-9   - 10-1   10-4   15-1   10-1   - 10-2   - 10-1   10-8   10-1   - 10-2   - 10-2   10-8   10-1   - 10-2   - 10-2   10-8   10-1   - 10-2   - 10-2   10-8   10-1   - 10-2   - 10-2   10-8   10-1   - 10-2   - 10-2   10-8   10-1   - 10-2   10-8   10-1   - 10-2   10-8   10-1   - 10-2   10-8   10-1   - 10-2   10-8   10-1   - 10-2   10-8   10-1   - 10-2   10-8   10-1   - 10-2   10-8   10-1   - 10-2   10-8   10-1   - 10-2   10-8   10-1   - 10-2   10-8   10-1   - 10-2   10-2   10-8   10-1   - 10-2   10-8   10-1   - 10-2   10-8   10-1   - 10-2   10-2	TACKLES FOR LOSS (TF	FL-YARDS) UA-A	TOTAL	SDSU	ARK	ISU		OU	KU			BU	OSU	UT	K-STATE	
Galea   Tipe   5-1   5-5   5-   -   10-1   15-6   10-2   -   -   10-2   10-2   10-2   10-5	TACKLES FOR LOSS (TE	FL-YARDS) UA-A 10-2	<b>TOTAL</b> 11.0	SDSU -	<b>ARK</b> 1.0-6	ISU -	1.0-2	<b>OU</b> 1.5-4	<b>KU</b> 4.0-27	1.0-16	-	<b>BU</b> 1.0-2	<b>OSU</b> 0.5-3	<b>UT</b> 1.0-3	K-STATE	UGA -
Badley, Oris   4-3   5.5   10-11   -   -   0.5-3   -   0.5-2   -   -   1.0-1   1.0-1   1.0-5   1.0-5   1.0-5   1.0-5   1.0-5   1.0-1   1.0-1   1.0-1   1.0-5   1.0-	TACKLES FOR LOSS (TR Carraway, Josh Johnson, Denzel	FL-YARDS) UA-A 10-2 10-2	<b>TOTAL</b> 11.0 11.0	<b>SDSU</b> - 1.5-10	<b>ARK</b> 1.0-6	ISU - -	1.0-2	<b>OU</b> 1.5-4 2.0-13	<b>KU</b> 4.0-27 3.5-9	1.0-16 1.0-1	-	BU 1.0-2 1.0-5	0SU 0.5-3 2.0-2	UT 1.0-3	K-STATE - DNP	UGA - DNP
Dauglas Sammy   42   5.0   .   30.8   .   .   .   .   .   .   .   .   .	TACKLES FOR LOSS (TR Carraway, Josh Johnson, Denzel Curry, Aaron	FL-YARDS) <u>UA-A</u> 10-2 10-2 8-2	<b>TOTAL</b> 11.0 11.0 9.0	SDSU - 1.5-10 2.5-22	ARK 1.0-6	ISU - - 1.0-9	1.0-2 - -	0U 1.5-4 2.0-13 1.0-1	<b>KU</b> 4.0-27 3.5-9 1.0-4	1.0-16 1.0-1 1.5-1	- - 1.0-1	BU 1.0-2 1.0-5	0SU 0.5-3 2.0-2	UT 1.0-3	K-STATE - DNP	UGA - DNP
Summers, Ty   4-2   5.0   -   1.5-3   1.5-4   -   -   -   -   -   -   -   -   -	TACKLES FOR LOSS (TR Carraway, Josh Johnson, Denzel Curry, Aaron Boesen, Mat	FL-YARDS) UA-A 10-2 10-2 8-2 7-2 5-1	TOTAL 11.0 11.0 9.0 8.0 5.5	SDSU - 1.5-10 2.5-22 DNP	ARK 1.0-6 - - DNP	ISU - - 1.0-9 1.5-6	1.0-2 - - -	0U 1.5-4 2.0-13 1.0-1	KU 4.0-27 3.5-9 1.0-4 1.5-9	1.0-16 1.0-1 1.5-1 1.0-12	- 1.0-1 2.0-16	BU 1.0-2 1.0-5 - 1.0-1	0SU 0.5-3 2.0-2	UT 1.0-3 - - 1.0-2	K-STATE - DNP	UGA - DNP 1.0-1 - 1.0-6
Califor L.J.   4-1   4.5   -   1.5-10   1.0-6   -   -   -   1.5-9   -   1.0-8   -   1.0-8   -   1.0-9   -   1.0-8   -   1.0-9   -   1.0-8   1.0-8   -   1.0-8	TACKLES FOR LOSS (TR Carraway, Josh Johnson, Denzel Curry, Aaron Boesen, Mat Galeai, Tipa Bradley, Chris	10-2 10-2 8-2 7-2 5-1 4-3	TOTAL 11.0 11.0 9.0 8.0 5.5 5.5	SDSU - 1.5-10 2.5-22 DNP - 1.0-11	ARK 1.0-6 DNP -	1SU - - 1.0-9 1.5-6 1.0-1	1.0-2 - - - 1.5-6 0.5-3	0U 1.5-4 2.0-13 1.0-1 - 1.0-2	KU 4.0-27 3.5-9 1.0-4 1.5-9	1.0-16 1.0-1 1.5-1 1.0-12 -	- 1.0-1 2.0-16 - -	BU 1.0-2 1.0-5 - 1.0-1 1.0-2	0SU 0.5-3 2.0-2 - - DNP	UT 1.0-3 - - 1.0-2 DNP	K-STATE - DNP DNP - DNP	UGA - DNP 1.0-1 - 1.0-6
MeFarind, James   3-1   3.5   1.0-8   .   .   .   .   .   .   .   .   .	TACKLES FOR LOSS (TR Carraway, Josh Johnson, Denzel Curry, Aaron Boesen, Mat Galeai, Tipa Bradley, Chris Douglas, Sammy	FL-YARDS) UA-A 10-2 10-2 8-2 7-2 5-1 4-3 4-2	TOTAL 11.0 11.0 9.0 8.0 5.5 5.5 5.0	SDSU - 1.5-10 2.5-22 DNP - 1.0-11	ARK 1.0-6 DNP 3.0-8	ISU 1.0-9 1.5-6 1.0-1	1.0-2 - - - 1.5-6 0.5-3	0U 1.5-4 2.0-13 1.0-1 - 1.0-2 -	KU 4.0-27 3.5-9 1.0-4 1.5-9 - 0.5-2	1.0-16 1.0-1 1.5-1 1.0-12 - - 1.0-1	- 1.0-1 2.0-16 - - 1.0-11	BU 1.0-2 1.0-5 - 1.0-1 1.0-2 -	0SU 0.5-3 2.0-2 - - DNP 1.5-4	1.0-3 - - 1.0-2 DNP 1.0-1	K-STATE - DNP DNP - DNP	UGA - DNP 1.0-1 - 1.0-6
Texada, Banthony   3-1   3.5   -   -   -   -   -   -   -   -   -	TACKLES FOR LOSS (TR Carraway, Josh Johnson, Denzel Curry, Aaron Boesen, Mat Galeai, Tipa Bradley, Chris Douglas, Sammy Summers, Ty	FL-YARDS) UA-A  10-2 10-2 8-2 7-2 5-1 4-3 4-2 4-2	11.0 11.0 9.0 8.0 5.5 5.5 5.0 5.0	SDSU - 1.5-10 2.5-22 DNP - 1.0-11 -	ARK 1.0-6 DNP 3.0-8	1SU 1.0-9 1.5-6 1.0-1 1.5-3	1.0-2 - - - 1.5-6 0.5-3 - 1.5-4	0U 1.5-4 2.0-13 1.0-1 - 1.0-2 -	KU 4.0-27 3.5-9 1.0-4 1.5-9 - 0.5-2	1.0-16 1.0-1 1.5-1 1.0-12 - - 1.0-1	- 1.0-1 2.0-16 - - 1.0-11	BU 1.0-2 1.0-5 - 1.0-1 1.0-2 -	0SU 0.5-3 2.0-2 - - DNP 1.5-4	1.0-3 - - 1.0-2 DNP 1.0-1 - 2.0-5	K-STATE  DNP  DNP  DNP  -  DNP  -  -  DNP  -  -  -  DNP  -  -  -  -  -  -  -  -  -  -  -  -  -	UGA - DNP 1.0-1 - 1.0-6 1.0-5
Howard, Travin   Color   Col	TACKLES FOR LOSS (TR Carraway, Josh Johnson, Denzel Curry, Aaron Boesen, Mat Galeai, Tipa Bradley, Chris Douglas, Sammy Summers, Ty Collier, L.J.	FL-YARDS) UA-A  10-2 10-2 8-2 7-2 5-1 4-3 4-2 4-2 4-1	TOTAL 11.0 11.0 9.0 8.0 5.5 5.5 5.0 4.5	1.5-10 2.5-22 DNP - 1.0-11	ARK  1.0-6	1.5-6 1.0-1 - 1.5-3 1.5-10	1.0-2 - - - 1.5-6 0.5-3 - 1.5-4 1.0-6	0U 1.5-4 2.0-13 1.0-1 - 1.0-2 -	KU 4.0-27 3.5-9 1.0-4 1.5-9 - 0.5-2	1.0-16 1.0-1 1.5-1 1.0-12 - - 1.0-1 -	- 1.0-1 2.0-16 - - 1.0-11	BU 1.0-2 1.0-5 - 1.0-1 1.0-2 - -	0SU 0.5-3 2.0-2 - - DNP 1.5-4	UT 1.0-3 - 1.0-2 DNP 1.0-1 - 2.0-5 1.0-8	K-STATE  DNP  DNP  DNP  -  DNP  -  -  DNP  -  -  -  DNP  -  -  -  -  -  -  -  -  -  -  -  -  -	UGA - DNP 1.0-1 - 1.0-6 1.0-5
Broadnax, Joe   1-3	TACKLES FOR LOSS (TR Carraway, Josh Johnson, Denzel Curry, Aaron Boesen, Mat Galeai, Tipa Bradley, Chris Douglas, Sammy Summers, Ty Collier, L.J. McFarland, James	FL-YARDS)  UA-A  10-2 10-2 8-2 7-2 5-1 4-3 4-2 4-2 4-1 3-1	TOTAL  11.0 11.0 9.0 8.0 5.5 5.5 5.0 4.5 3.5	SDSU - 1.5-10 2.5-22 DNP - 1.0-11 1.0-8	ARK 1.0-6 DNP 3.0-8	1.5-0 1.0-9 1.5-6 1.0-1 - 1.5-3 1.5-10	1.0-2 - - 1.5-6 0.5-3 - 1.5-4 1.0-6	0U 1.5-4 2.0-13 1.0-1 - 1.0-2 -	KU 4.0-27 3.5-9 1.0-4 1.5-9 - 0.5-2	1.0-16 1.0-1 1.5-1 1.0-12 - - 1.0-1 - 1.5-9	- 1.0-1 2.0-16 - - 1.0-11	BU 1.0-2 1.0-5 - 1.0-1 1.0-2 - - - 1.0-2	0SU 0.5-3 2.0-2 - - DNP 1.5-4 - -	UT 1.0-3 - 1.0-2 DNP 1.0-1 - 2.0-5 1.0-8	K-STATE  DNP  DNP  DNP  C  C  C  C  C  C  C  C  C  C  C  C  C	UGA - DNP 1.0-1 - 1.0-6 1.0-5
Small, Nikio   11   15   15   16   10   10   10   10   10   10   10	TACKLES FOR LOSS (TR Carraway, Josh Johnson, Denzel Curry, Aaron Boesen, Mat Galeai, Tipa Bradley, Chris Douglas, Sammy Summers, Ty Collier, L.J. McFarland, James Texada, Ranthony	FL-YARDS) UA-A 10-2 10-2 8-2 7-2 5-1 4-3 4-2 4-2 4-1 3-1 3-1	TOTAL 11.0 11.0 9.0 8.0 5.5 5.5 5.0 5.0 4.5 3.5	SDSU - 1.5-10 2.5-22 DNP - 1.0-11 1.0-8	ARK 1.0-6	1.5-0 1.0-9 1.5-6 1.0-1 - 1.5-3 1.5-10	1.0-2 - - 1.5-6 0.5-3 - 1.5-4 1.0-6	0U 1.5-4 2.0-13 1.0-1 - 1.0-2 -	KU 4.0-27 3.5-9 1.0-4 1.5-9 - 0.5-2	1.0-16 1.0-1 1.5-1 1.0-12 - - 1.0-1 - 1.5-9	1.0-1 2.0-16 - - 1.0-11 - -	BU 1.0-2 1.0-5 - 1.0-1 1.0-2 - - - 1.0-2	0SU 0.5-3 2.0-2 DNP 1.5-4	UT 1.0-3 - 1.0-2 DNP 1.0-1 - 2.0-5 1.0-8 - 1.0-6	K-STATE  DNP  DNP  DNP  C  C  C  C  C  C  C  C  C  C  C  C  C	UGA - DNP 1.0-1 - 1.0-6 1.0-5
Bowen, Brandon   1-0   1.0   DNP   DNP   -   1.0-4   DNP	TACKLES FOR LOSS (TR Carraway, Josh Johnson, Denzel Curry, Aaron Boesen, Mat Galeai, Tipa Bradley, Chris Douglas, Sammy Summers, Ty Collier, L.J. McFarland, James Texada, Ranthony Howard, Travin	FL-YARDS) UA-A  10-2 10-2 8-2 7-2 5-1 4-3 4-2 4-2 4-1 3-1 3-1 2-2	TOTAL 11.0 11.0 9.0 8.0 5.5 5.5 5.0 5.0 4.5 3.5 3.5 3.0	SDSU	ARK 1.0-6 DNP 3.0-8 0.5-2	1.0-9 1.5-6 1.0-1 - - 1.5-3 1.5-10	1.0-2 - - 1.5-6 0.5-3 - 1.5-4 1.0-6	0U 1.5-4 2.0-13 1.0-1 - 1.0-2 - - - -	4.0-27 3.5-9 1.0-4 1.5-9 - 0.5-2 - - 0.5-1	1.0-16 1.0-1 1.5-1 1.0-12 - - 1.0-1 - - 1.5-9 1.0-14	1.0-1 2.0-16 - - 1.0-11 - - - 1.0-7	BU 1.0-2 1.0-5 - 1.0-1 1.0-2 - - 1.0-2	0SU 0.5-3 2.0-2 DNP 1.5-4 0.5-0	1.0-3 - 1.0-2 DNP 1.0-1 - 2.0-5 1.0-8 - 1.0-6 1.0-1	K-STATE - DNP DNP 100-5	UGA
Orr, Nick         1-0         1.0         1.0         1.0         1.0         1.0         1.0         1.0         1.0         1.0         1.0         1.0         1.0         1.0         DNP         DNP         1.0-3         1.0-9         1.0         DNP	Carraway, Josh Johnson, Denzel Curry, Aaron Boesen, Mat Galeai, Tipa Bradley, Chris Douglas, Sammy Summers, Ty Collier, L.J. McFarland, James Texada, Ranthony Howard, Travin Broadnax, Joe	FL-YARDS)  UA-A  10-2 10-2 8-2 7-2 5-1 4-3 4-2 4-1 3-1 3-1 2-2 1-3	11.0 11.0 9.0 8.0 5.5 5.5 5.0 4.5 3.5 3.5 3.0 2.5	1.5-10 2.5-22 DNP - 1.0-11 - - 1.0-8 -	ARK 1.0-6 DNP - 3.0-8 0.5-2	1SU 1.0-9 1.5-6 1.0-1 1.5-3 1.5-10	1.0-2 - - 1.5-6 0.5-3 - 1.5-4 1.0-6 - - - 0.5-2	0U 1.5-4 2.0-13 1.0-1 - 1.0-2 - - - - - - - -	4.0-27 3.5-9 1.0-4 1.5-9 0.5-2 - - 0.5-1	1.0-16 1.0-1 1.5-1 1.0-12 - - 1.0-1 - - 1.5-9 1.0-14 - 1.0-2	1.0-1 2.0-16 - - 1.0-11 - - - 1.0-7	BU 1.0-2 1.0-5 - 1.0-1 1.0-2 1.0-2	0SU 0.5-3 2.0-2 - - DNP 1.5-4 - - - - 0.5-0 0.5-1	1.0-3 - 1.0-2 DNP 1.0-1 - 2.0-5 1.0-8 - 1.0-6 1.0-1	K-STATE - DNP DNP 100-5	UGA
James, Tony 1-0 1.0 1.0 - DNP	TACKLES FOR LOSS (TR  Carraway, Josh Johnson, Denzel Curry, Aaron Boesen, Mat Galeai, Tipa Bradley, Chris Douglas, Sammy Summers, Ty Collier, L. J. McFarland, James Texada, Ranthony Howard, Travin Broadnax, Joe Small, Niko	FL-YARDS) UA-A 10-2 10-2 8-2 7-2 5-1 4-3 4-2 4-2 4-1 3-1 3-1 2-2 1-3 1-1	11.0 9.0 8.0 5.5 5.5 5.0 5.0 4.5 3.5 3.5 3.5 3.5	SDSU - 1.5-10 2.5-22 DNP - 1.0-11 1.0-8 DNP	ARK 1.0-6 3.0-8	ISU	1.0-2 - - 1.5-6 0.5-3 - 1.5-4 1.0-6 - - - 0.5-2	0U 1.5-4 2.0-13 1.0-1 - 1.0-2 - - - - - - - - 0.5-2	KU 4.0-27 3.5-9 1.0-4 1.5-9	1.0-16 1.0-1 1.5-1 1.0-12 - - 1.0-1 - - 1.5-9 1.0-14 - - 1.0-2	- 1.0-1 2.0-16 - - 1.0-11 - - - 1.0-7	BU 1.0-2 1.0-5 - 1.0-1 1.0-2 1.0-2 1.0-2	0SU 0.5-3 2.0-2	UT 1.0-3 1.0-2 DNP 1.0-1 - 2.0-5 1.0-8 - 1.0-6 1.0-1 -	K-STATE	UGA - DNP 1.0-1 - 1.0-6 1.0-5 - 1.0-9 - DNP
Lewis, Julius 1-0 1.0 DNP	Carraway, Josh Johnson, Denzel Curry, Aaron Boesen, Mat Galeai, Tipa Bradley, Chris Douglas, Sammy Summers, Ty Collier, L. J. McFarland, James Texada, Ranthony Howard, Travin Broadnax, Joe Small, Niko Bowen, Brandon Issahaku, Ridwan	FL-YARDS)  UA-A  10-2 10-2 8-2 7-2 5-1 4-3 4-2 4-1 3-1 3-1 2-2 1-3 1-1 1-0 1-0	TOTAL 11.0 11.0 9.0 8.0 5.5 5.5 5.0 4.5 3.5 3.5 3.0 2.5 1.0 1.0	\$D\$U  1.5-10 2.5-22 DNP - 1.0-11 1.0-8 DNP DNP	ARK  1.0-6 3.0-8	ISU	1.0-2 - - 1.5-6 0.5-3 - 1.5-4 1.0-6 - - 0.5-2 - 1.0-4	0U 1.5-4 2.0-13 1.0-1 - 1.0-2 - - - - - - - 0.5-2 - DNP	KU  4.0-27 3.5-9 1.0-4 1.5-9 - 0.5-2 0.5-1 - 1.0-2 DNP -	1.0-16 1.0-1 1.5-1 1.0-12 - - 1.0-1 - - 1.5-9 1.0-14 - 1.0-2 - -	- 1.0-1 2.0-16 1.0-11 	BU 1.0-2 1.0-5 - 1.0-1 1.0-2 1.0-2 1.0-2	0SU 0.5-3 2.0-2	UT 1.0-3 1.0-2 DNP 1.0-1 - 2.0-5 1.0-8 - 1.0-6 1.0-1 -	K-STATE	UGA - DNP 1.0-1 - 1.0-6 1.0-5 - 1.0-9 - DNP
Gray, Deante Gladney, Jeff 0-2 1.0 1.0-2 1.0-2	TACKLES FOR LOSS (TR  Carraway, Josh Johnson, Denzel Curry, Aaron Boesen, Mat Galeai, Tipa Bradley, Chris Douglas, Sammy Summers, Ty Collier, L.J. McFarland, James Texada, Ranthony Howard, Travin Broadnax, Joe Small, Niko Bowen, Brandon Issahaku, Ridwan Orr, Nick	FL-YARDS)  UA-A  10-2 10-2 8-2 7-2 5-1 4-3 4-2 4-1 3-1 3-1 2-2 1-3 1-1 1-0 1-0	11.0 9.0 8.0 5.5 5.5 5.0 4.5 3.5 3.5 3.0 2.5 1.0 1.0	SDSU - 1.5-10 2.5-22 DNP - 1.0-11 1.0-8 DNP DNP	ARK  1.0-6 3.0-8	1SU 1.0-9 1.5-6 1.0-1 1.5-3 1.5-10 0.5-1	1.0-2 - - 1.5-6 0.5-3 - 1.5-4 1.0-6 - - 0.5-2 - 1.0-4	0U 1.5-4 2.0-13 1.0-1 - 1.0-2 0.5-2 - DNP	4.0-27 3.5-9 1.0-4 1.5-9 0.5-2 - - 0.5-1 - 1.0-2 DNP	1.0-16 1.0-1 1.5-1 1.0-12 - - 1.0-1 - - 1.5-9 1.0-14 - 1.0-2 - DNP -	- 1.0-1 2.0-16 1.0-11 	BU 1.0-2 1.0-5 - 1.0-1 1.0-2 1.0-2 DNP	0SU 0.5-3 2.0-2	UT  1.0-3  - 1.0-2  DNP 1.0-1  - 2.0-5  1.0-6  1.0-1  - DNP	K-STATE	UGA - DNP 1.0-1 - 1.0-6 1.0-5 - 1.0-9 - DNP
SACKS (SACKS-YARDS)         UA-A         TOTAL         SDSU         ARK         ISU         SMU         OU         KU         WVU         TTU         BU         OSU         UT         K-STATE         UGA           Carraway, Josh         7-2         8.0         -         1.0-6         -         -         0.5-3         3.0-20         1.0-16         -         1.0-2         0.5-3         1.0-3         -         -         -         -         1.0-8         -         1.0-9         -         1.0-16         -         -         1.0-18         -         1.0-2         0.5-3         1.0-3         -         -         -         -         0.5-3         3.0-20         1.0-16         -         1.0-2         0.5-3         1.0-3         -         -         -         0.5-3         3.0-20         1.0-16         -         1.0-2         0.5-3         1.0-3         -         -         -         -         1.0-18         -         1.0-18         -         -         -         -         1.0-18         -         -         -         -         -         -         -         -         -         -         -         -         -         -         -         -         - </td <td>TACKLES FOR LOSS (TR  Carraway, Josh Johnson, Denzel Curry, Aaron Boesen, Mat Galeai, Tipa Bradley, Chris Douglas, Sammy Summers, Ty Collier, L.J. McFarland, James Texada, Ranthony Howard, Travin Broadnax, Joe Small, Niko Bowen, Brandon Issahaku, Ridwan Orr, Nick James, Tony</td> <td>FL-YARDS) UA-A  10-2 10-2 8-2 7-2 5-1 4-3 4-2 4-1 3-1 3-1 2-2 1-3 1-1 1-0 1-0 1-0</td> <td>11.0 9.0 8.0 5.5 5.5 5.0 5.0 4.5 3.5 3.5 3.5 1.5 1.0 1.0</td> <td>SDSU  1.5-10 2.5-22 DNP - 1.0-11 1.0-8 DNP DNP</td> <td>ARK  1.0-6 3.0-8</td> <td>1SU</td> <td>1.0-2 - - 1.5-6 0.5-3 - 1.5-4 1.0-6 - - 0.5-2 - 1.0-4 - - 1.0-4</td> <td>0U 1.5-4 2.0-13 1.0-1 - 1.0-2 0.5-2 - DNP</td> <td>4.0-27 3.5-9 1.0-4 1.5-9 0.5-2 - - 0.5-1 - 1.0-2 DNP</td> <td>1.0-16 1.0-1 1.5-1 1.0-12 - - 1.0-1 - - 1.5-9 1.0-14 - - 1.0-2 - - 1.0-2</td> <td>- 1.0-1 2.0-16 1.0-11 1.0-7 DNP - DNP</td> <td>BU 1.0-2 1.0-5 - 1.0-1 1.0-2 1.0-2 DNP</td> <td>0SU 0.5-3 2.0-2</td> <td>1.0-3 - - 1.0-2 DNP 1.0-1 - 2.0-5 1.0-8 - 1.0-1 - - DNP</td> <td>K-STATE  DNP  DNP  1  1.0-5  DNP  DNP  1.0-7  DNP</td> <td>UGA - DNP 1.0-1 - 1.0-6 1.0-5 - 1.0-9 - DNP</td>	TACKLES FOR LOSS (TR  Carraway, Josh Johnson, Denzel Curry, Aaron Boesen, Mat Galeai, Tipa Bradley, Chris Douglas, Sammy Summers, Ty Collier, L.J. McFarland, James Texada, Ranthony Howard, Travin Broadnax, Joe Small, Niko Bowen, Brandon Issahaku, Ridwan Orr, Nick James, Tony	FL-YARDS) UA-A  10-2 10-2 8-2 7-2 5-1 4-3 4-2 4-1 3-1 3-1 2-2 1-3 1-1 1-0 1-0 1-0	11.0 9.0 8.0 5.5 5.5 5.0 5.0 4.5 3.5 3.5 3.5 1.5 1.0 1.0	SDSU  1.5-10 2.5-22 DNP - 1.0-11 1.0-8 DNP DNP	ARK  1.0-6 3.0-8	1SU	1.0-2 - - 1.5-6 0.5-3 - 1.5-4 1.0-6 - - 0.5-2 - 1.0-4 - - 1.0-4	0U 1.5-4 2.0-13 1.0-1 - 1.0-2 0.5-2 - DNP	4.0-27 3.5-9 1.0-4 1.5-9 0.5-2 - - 0.5-1 - 1.0-2 DNP	1.0-16 1.0-1 1.5-1 1.0-12 - - 1.0-1 - - 1.5-9 1.0-14 - - 1.0-2 - - 1.0-2	- 1.0-1 2.0-16 1.0-11 1.0-7 DNP - DNP	BU 1.0-2 1.0-5 - 1.0-1 1.0-2 1.0-2 DNP	0SU 0.5-3 2.0-2	1.0-3 - - 1.0-2 DNP 1.0-1 - 2.0-5 1.0-8 - 1.0-1 - - DNP	K-STATE  DNP  DNP  1  1.0-5  DNP  DNP  1.0-7  DNP	UGA - DNP 1.0-1 - 1.0-6 1.0-5 - 1.0-9 - DNP
SACKS (SACKS-YARDS)    UA-A   TOTAL   SDSU   ARK   ISU   SMU   OU   KU   WVU   TTU   BU   OSU   UT   K-STATE   UGA	TACKLES FOR LOSS (TR  Carraway, Josh Johnson, Denzel Curry, Aaron Boesen, Mat Galeai, Tipa Bradley, Chris Douglas, Sammy Summers, Ty Collier, L.J. McFarland, James Texade, Ranthony Howard, Travin Broadnax, Joe Small, Niko Bowen, Brandon Issahaku, Ridwan Orr, Nick James, Tony Lewis, Julius	FL-YARDS)  UA-A  10-2 10-2 8-2 7-2 5-1 4-3 4-2 4-2 4-1 3-1 2-2 1-3 1-1 1-0 1-0 1-0 1-0	TOTAL 11.0 9.0 8.0 5.5 5.5 5.0 5.0 4.5 3.5 3.5 3.0 2.5 1.5 1.0 1.0 1.0 1.0	SDSU	ARK  1.0-6	1SU 1.0-9 1.5-6 1.0-1	1.0-2 - - 1.5-6 0.5-3 - 1.5-4 1.0-6 - - 0.5-2 - 1.0-4 - - 1.0-4	0U 1.5-4 2.0-13 1.0-1 - 1.0-2 0.5-2 - DNP	4.0-27 3.5-9 1.0-4 1.5-9 - 0.5-2 - - 0.5-1 - 1.0-2 DNP - DNP	1.0-16 1.0-1 1.5-1 1.0-12 - - 1.0-1 - 1.5-9 1.0-14 - 1.0-2 - DNP - 1.0-2	- 1.0-1 2.0-16 - 1.0-11 	BU  1.0-2 1.0-5 - 1.0-1 1.0-2 1.0-2 DNP 1.0-9	0SU 0.5-3 2.0-2	1.0-3 - - 1.0-2 DNP 1.0-1 - 2.0-5 1.0-8 - 1.0-1 - - DNP	K-STATE  - DNP	UGA - DNP 1.0-1 - 1.0-6 1.0-5 - 1.0-9 - DNP
Mark   Total   SDSU   ARK   ISU   SMU   OU   KU   WVU   TTU   BU   OSU   UT   K-STATE   UGA	Carraway, Josh Johnson, Denzel Curry, Aaron Boesen, Mat Galeai, Tipa Bradley, Chris Douglas, Sammy Summers, Ty Collier, L.J. McFarland, James Texada, Ranthony Howard, Travin Broadnax, Joe Small, Niko Bowen, Brandon Issahaku, Ridwan Orr, Nick James, Tony Lewis, Julius Gray, Deante	FL-YARDS)  UA-A  10-2 10-2 8-2 7-2 5-1 4-3 4-2 4-1 3-1 3-1 2-2 1-3 1-1 1-0 1-0 1-0 0-2	11.0 9.0 8.0 5.5 5.5 5.0 4.5 3.5 3.5 3.0 2.5 1.0 1.0	SDSU - 1.5-10 2.5-22 DNP - 1.0-11 1.0-8 DNP DNP DNP DNP - DNP DNP	ARK  1.0-6 3.0-8 0.5-2 DNP DNP	1SU 1.0-9 1.5-6 1.0-1 1.5-3 1.5-10 0.5-1 DNP 1.0-2	1.0-2 1.5-6 0.5-3 - 1.5-4 1.0-6 0.5-2 - 1.0-4 1.0-3 DNP -	0U 1.5-4 2.0-13 1.0-1 - 1.0-2 0.5-2 - DNP - DNP	4.0-27 3.5-9 1.0-4 1.5-9 0.5-2 - - 0.5-1 - - 1.0-2 DNP - DNP DNP	1.0-16 1.0-1 1.5-1 1.0-12 - - 1.0-1 - - 1.5-9 1.0-14 - - 1.0-2 - DNP - 1.0-2	- 1.0-1 2.0-16 - 1.0-11 	BU 1.0-2 1.0-5 - 1.0-1 1.0-2 1.0-2 DNP - 1.0-9 DNP	0SU 0.5-3 2.0-2	1.0-3 	K-STATE  - DNP	UGA - DNP 1.0-1 - 1.0-6 1.0-5 - 1.0-9 - DNP
Carraway, Josh         7-2         8.0         -         1.0-6         -         -         0.5-3         3.0-20         1.0-16         -         1.0-2         0.5-3         1.0-3         -         -           Boesen, Mat         5-2         6.0         DNP         DNP         1.5-6         -         -         1.5-9         1.0-12         2.0-16         -<	Carraway, Josh Johnson, Denzel Curry, Aaron Boesen, Mat Galeai, Tipa Bradley, Chris Douglas, Sammy Summers, Ty Collier, L.J. McFarland, James Texada, Ranthony Howard, Travin Broadnax, Joe Small, Niko Bowen, Brandon Issahaku, Ridwan Orr, Nick James, Tony Lewis, Julius Gray, Deante	FL-YARDS)  UA-A  10-2 10-2 8-2 7-2 5-1 4-3 4-2 4-1 3-1 3-1 2-2 1-3 1-1 1-0 1-0 1-0 0-2	11.0 9.0 8.0 5.5 5.5 5.0 4.5 3.5 3.5 3.0 2.5 1.0 1.0	SDSU - 1.5-10 2.5-22 DNP - 1.0-11 1.0-8 DNP DNP DNP DNP - DNP DNP	ARK  1.0-6 3.0-8 0.5-2 DNP DNP	1SU 1.0-9 1.5-6 1.0-1 1.5-3 1.5-10 0.5-1 DNP 1.0-2	1.0-2 1.5-6 0.5-3 - 1.5-4 1.0-6 0.5-2 - 1.0-4 1.0-3 DNP -	0U 1.5-4 2.0-13 1.0-1 - 1.0-2 0.5-2 - DNP - DNP	4.0-27 3.5-9 1.0-4 1.5-9 0.5-2 - - 0.5-1 - - 1.0-2 DNP - DNP DNP	1.0-16 1.0-1 1.5-1 1.0-12 - - 1.0-1 - - 1.5-9 1.0-14 - - 1.0-2 - DNP - 1.0-2	- 1.0-1 2.0-16 - 1.0-11 	BU 1.0-2 1.0-5 - 1.0-1 1.0-2 1.0-2 DNP - 1.0-9 DNP	0SU 0.5-3 2.0-2	1.0-3 	K-STATE  - DNP	UGA
Bosen, Mat         5-2         6.0         DNP         DNP         1.5-6         -         -         1.5-9         1.0-12         2.0-16         -	TACKLES FOR LOSS (TR  Carraway, Josh Johnson, Denzel Curry, Aaron Boesen, Mat Galeai, Tipa Bradley, Chris Douglas, Sammy Summers, Ty Collier, L. J. McFarland, James Texada, Ranthony Howard, Travin Broadnax, Joe Small, Niko Bowen, Brandon Issahaku, Ridwan Orr, Nick James, Tony Lewis, Julius Gray, Deante Gladney, Jeff	FL-YARDS)  UA-A  10-2 10-2 8-2 7-2 5-1 4-3 4-2 4-2 4-1 3-1 3-1 2-2 1-3 1-1 1-0 1-0 1-0 1-0 0-2 0-1	TOTAL 11.0 9.0 8.0 5.5 5.5 5.0 5.0 4.5 3.5 3.5 3.0 2.5 1.0 1.0 1.0 1.0 1.0 0.5	SDSU	ARK  1.0-6	1SU 1.0-9 1.5-6 1.0-1 1.5-3 1.5-10 0.5-1 DNP 1.0-2	1.0-2 - - 1.5-6 0.5-3 1.5-4 1.0-6 - - 0.5-2 - 1.0-4 - 1.0-3 DNP	0U 1.5-4 2.0-13 1.0-1 - 1.0-2 0.5-2 - DNP DNP	4.0-27 3.5-9 1.0-4 1.5-9 - 0.5-2 - - 0.5-1 - 1.0-2 DNP - DNP DNP	1.0-16 1.0-1 1.5-1 1.0-12 1.0-1 - 1.5-9 1.0-14 - 1.0-2 - DNP - 1.0-2	1.0-1 2.0-16 - - 1.0-11 - - - 1.0-7 - - DNP - - DNP	BU  1.0-2 1.0-5 - 1.0-1 1.0-2 1.0-2 DNP - 1.0-9 DNP -	0.5-3 2.0-2	UT  1.0-3  - 1.0-2  DNP 1.0-1  - 2.0-5 1.0-6 1.0-1  - DNP - DNP - DNP	K-STATE  - DNP	UGA - DNP 1.0-1 - 1.0-6 1.0-5 - 1.0-9 - DNP
Curry, Aaron         5-1         5.5         1.5-16         -         1.0-9         -         -         1.0-4         1.0-1         1.0-1         -         1.0-9         -         -         -         -         -         -         1.0-9         -         -         -         -         1.0-9         -         -         -         -         1.0-9         -         -         -         1.0-9         -         -         -         -         1.0-9         -         -         -         -         1.0-9         -         -         -         -         1.0-9         -         -         -         -         -         -         -         -         -         -         - <t< td=""><td>Carraway, Josh Johnson, Denzel Curry, Aaron Boesen, Mat Galeai, Tipa Bradley, Chris Douglas, Sammy Summers, Ty Collier, L.J. McFarland, James Texada, Ranthony Howard, Travin Broadnax, Joe Small, Niko Bowen, Brandon Issahaku, Ridwan Orr, Nick James, Tony Lewis, Julius Gray, Deante Gladney, Jeff  SACKS (SACKS-YARDS</td><td>FL-YARDS)  UA-A  10-2 10-2 8-2 7-2 5-1 4-3 4-2 4-1 3-1 3-1 2-2 1-3 1-1 1-0 1-0 1-0 1-0 0-2 0-1</td><td>TOTAL  11.0  11.0  9.0  8.0  5.5  5.5  5.0  4.5  3.5  3.5  1.0  1.0  1.0  1.0  1.0  1.0  1.0  TOTAL</td><td>SDSU</td><td>ARK  1.0-6 3.0-8 0.5-2 DNP DNP DNP</td><td>ISU</td><td>1.0-2 - - 1.5-6 0.5-3 1.5-4 1.0-6 - - 0.5-2 - 1.0-4 - 1.0-3 DNP</td><td>0U 1.5-4 2.0-13 1.0-1 - 1.0-2 0.5-2 - DNP</td><td>4.0-27 3.5-9 1.0-4 1.5-9 0.5-2 - - - 0.5-1 - - 1.0-2 DNP - - DNP DNP</td><td>1.0-16 1.0-1 1.5-1 1.0-12 1.0-1 - 1.5-9 1.0-14 - 1.0-2 - DNP - 1.0-2</td><td>- 1.0-1 2.0-16  1.0-11 </td><td>BU 1.0-2 1.0-5 - 1.0-1 1.0-2 1.0-2 1.0-2 1.0-9 DNP - BU</td><td>0SU 0.5-3 2.0-2</td><td>UT  1.0-3 1.0-2 DNP 1.0-1 - 2.0-5 1.0-8 - 1.0-6 1.0-1 DNP - DNP DNP UT</td><td>K-STATE  - DNP</td><td>UGA</td></t<>	Carraway, Josh Johnson, Denzel Curry, Aaron Boesen, Mat Galeai, Tipa Bradley, Chris Douglas, Sammy Summers, Ty Collier, L.J. McFarland, James Texada, Ranthony Howard, Travin Broadnax, Joe Small, Niko Bowen, Brandon Issahaku, Ridwan Orr, Nick James, Tony Lewis, Julius Gray, Deante Gladney, Jeff  SACKS (SACKS-YARDS	FL-YARDS)  UA-A  10-2 10-2 8-2 7-2 5-1 4-3 4-2 4-1 3-1 3-1 2-2 1-3 1-1 1-0 1-0 1-0 1-0 0-2 0-1	TOTAL  11.0  11.0  9.0  8.0  5.5  5.5  5.0  4.5  3.5  3.5  1.0  1.0  1.0  1.0  1.0  1.0  1.0  TOTAL	SDSU	ARK  1.0-6 3.0-8 0.5-2 DNP DNP DNP	ISU	1.0-2 - - 1.5-6 0.5-3 1.5-4 1.0-6 - - 0.5-2 - 1.0-4 - 1.0-3 DNP	0U 1.5-4 2.0-13 1.0-1 - 1.0-2 0.5-2 - DNP	4.0-27 3.5-9 1.0-4 1.5-9 0.5-2 - - - 0.5-1 - - 1.0-2 DNP - - DNP DNP	1.0-16 1.0-1 1.5-1 1.0-12 1.0-1 - 1.5-9 1.0-14 - 1.0-2 - DNP - 1.0-2	- 1.0-1 2.0-16 1.0-11 	BU 1.0-2 1.0-5 - 1.0-1 1.0-2 1.0-2 1.0-2 1.0-9 DNP - BU	0SU 0.5-3 2.0-2	UT  1.0-3 1.0-2 DNP 1.0-1 - 2.0-5 1.0-8 - 1.0-6 1.0-1 DNP - DNP DNP UT	K-STATE  - DNP	UGA
Collier, L.J. 4-1 4.5 1.5-10 1.0-6 1.0-8 - 1.0-9 Bradley, Chris 2-3 3.5 1.0-11 0.5-3 - 0.5-2 0.5-2 0.5-3 - 0.5-3 - 1.0-5 1.0-5 Galeai, Tipa 3-1 3.5 1.0-10 1.0-6 0.5-2 0.5-3 0.5-3 1.0-5 1.0-6	TACKLES FOR LOSS (TR  Carraway, Josh Johnson, Denzel Curry, Aaron Boesen, Mat Galeai, Tipa Bradley, Chris Douglas, Sammy Summers, Ty Collier, L.J. McFarland, James Texada, Ranthony Howard, Travin Broadnax, Joe Small, Niko Bowen, Brandon Issahaku, Ridwan Orr, Nick James, Tony Lewis, Julius Gray, Deante Gladney, Jeff  SACKS (SACKS-YARDS  Carraway, Josh	FL-YARDS)  UA-A  10-2 10-2 8-2 7-2 5-1 4-3 4-2 4-2 4-1 3-1 3-1 2-2 1-3 1-1 1-0 1-0 1-0 1-0 0-2 0-1 5)  UA-A  7-2	TOTAL 11.0 9.0 8.0 8.0 5.5 5.5 5.0 4.5 3.5 3.5 3.0 2.5 1.0 1.0 1.0 1.0 0.5	SDSU  1.5-10 2.5-22 DNP - 1.0-11 1.0-8 DNP DNP DNP SDSU	ARK  1.0-6 3.0-8	ISU	1.0-2 1.5-6 0.5-3 - 1.5-4 1.0-6 0.5-2 - 1.0-4 1.0-3 DNP - DNP	0U 1.5-4 2.0-13 1.0-1 - 1.0-2 0.5-2 - DNP DNP DNP DNP DNP DNP DNP	4.0-27 3.5-9 1.0-4 1.5-9 0.5-2 - - 0.5-1 - 1.0-2 DNP - DNP DNP - - - - - - - - - - - - - - - - - - -	1.0-16 1.0-1 1.5-1 1.0-12 1.0-1 - 1.5-9 1.0-14 - 1.0-2 - DNP - 1.0-2	- 1.0-1 2.0-16 1.0-11 1.0-7 DNP DNP TTU	BU  1.0-2 1.0-5 - 1.0-1 1.0-2 1.0-2 DNP - 1.0-9 DNP -  BU	0SU 0.5-3 2.0-2	UT  1.0-3  - 1.0-2  DNP 1.0-1  - 2.0-5  1.0-6  1.0-1  - DNP	K-STATE  DNP  DNP  DNP  1  1  DNP  1  DNP  1  DNP  1  LO-2  DNP  LO-2  COND  C	UGA
Bradley, Chris 2-3 3.5 1.0-11 0.5-3 - 0.5-2 0.5-2 0.5-3 - 10-5 Galeai, Tipa 3-1 3.5 10-1 1.5-6	TACKLES FOR LOSS (TR  Carraway, Josh Johnson, Denzel Curry, Aaron Boesen, Mat Galeai, Tipa Bradley, Chris Douglas, Sammy Summers, Ty Collier, L.J. McFarland, James Texada, Ranthony Howard, Travin Broadnax, Joe Small, Niko Bowen, Brandon Issahaku, Ridwan Orr, Nick James, Tony Levis, Julius Gray, Deante Gladney, Jeff  SACKS (SACKS-YARDS  Carraway, Josh Boesen, Mat	FL-YARDS)  UA-A  10-2 10-2 10-2 8-2 7-2 5-1 4-3 4-2 4-1 3-1 3-1 3-1 2-2 1-3 1-1 1-0 1-0 1-0 1-0 0-2 0-1 5)  UA-A  7-2 5-2	TOTAL 11.0 9.0 8.0 5.5 5.5 5.0 5.0 4.5 3.5 3.5 1.0 1.0 1.0 1.0 1.0 1.0 1.0 1.0 0.5	SDSU  1.5-10 2.5-22 DNP  1.0-11  - 1.0-8 DNP  DNP - DNP	ARK  1.0-6 3.0-8 0.5-2 DNP DNP	ISU	1.0-2	0U 1.5-4 2.0-13 1.0-1 - 1.0-2 0.5-2 - DNP DNP DNP DNP DNP	4.0-27 3.5-9 1.0-4 1.5-9 - 0.5-2 - - 0.5-1 - - 1.0-2 DNP - DNP DNP - - - - - - - - - - - - - - - - - - -	1.0-16 1.0-1 1.5-1 1.0-12 1.0-1 - 1.0-1 - 1.0-14 - 1.0-2 - DNP - 1.0-2	1.0-1 2.0-16 - 1.0-11 1.0-7 - DNP - DNP DNP	BU 1.0-2 1.0-5 - 1.0-1 1.0-2 1.0-2 DNP - 1.0-9 DNP - 1.0-9	0SU 0.5-3 2.0-2	UT  1.0-3 1.0-2	K-STATE  DNP  DNP  DNP  1  1  DNP  1  DNP  1  DNP  1  LO-2  DNP  LO-2  COND  C	UGA
Galeai, Tipa 3-1 3.5 1.0-1 1.5-6	Carraway, Josh Johnson, Denzel Curry, Aaron Boesen, Mat Galeai, Tipa Bradley, Chris Douglas, Sammy Summers, Ty Collier, L.J. McFarland, James Texade, Ranthony Howard, Travin Broadnax, Joe Small, Niko Bowen, Brandon Issahaku, Ridwan Orr, Nick James, Tony Lewis, Julius Gray, Deante Gladney, Jeff  SACKS (SACKS-YARDS)  Carraway, Josh Boesen, Mat Curry, Aaron	FL-YARDS)  UA-A  10-2 10-2 8-2 7-2 5-1 4-3 4-2 4-2 4-1 3-1 3-1 2-2 1-3 1-1 1-0 1-0 1-0 1-0 0-2 0-1 5)  UA-A  7-2 5-2 5-1	TOTAL 11.0 9.0 8.0 5.5 5.5 5.0 5.0 4.5 3.5 3.5 3.0 2.5 1.5 1.0 1.0 1.0 0.5  TOTAL 8.0 6.0 5.5	SDSU  1.5-10 2.5-22 DNP - 1.0-11 1.0-8 DNP DNP DNP - DNP	ARK  1.0-6	ISU	1.0-2 1.5-6 0.5-3 - 1.5-4 1.0-6 0.5-2 - 1.0-4 1.0-3 DNP - DNP - SMU	0U 1.5-4 2.0-13 1.0-1 - 1.0-2 0.5-2 - DNP DNP OU 0.5-3	4.0-27 3.5-9 1.0-4 1.5-9 - 0.5-2 - - 0.5-1 - 1.0-2 DNP - DNP DNP - - - - - - - - - - - - - - - - - - -	1.0-16 1.0-1 1.5-1 1.0-12 1.0-1 - 1.5-9 1.0-14 - 1.0-2 - DNP - 1.0-2	- 1.0-1 2.0-16 - 1.0-11 1.0-7 1.0-7 DNP DNP 	BU  1.0-2 1.0-5 - 1.0-1 1.0-2 1.0-2 DNP - 1.0-9 DNP - 1.0-9 DNP	0SU 0.5-3 2.0-2 0.5-0 0.5-1	UT  1.0-3  1.0-2  DNP 1.0-1  - 2.0-5 1.0-6 1.0-1  - DNP - DNP - DNP UT  1.0-3	K-STATE  DNP  DNP  1  1.0-5  DNP  1.0-2  DNP  K-STATE	UGA
Johnson, Denzel         2-1         2.5         0.5-5         -         -         1.0-10         -         -         1.0-5         -         DNP         DNP         DNP           McFarland, James         2-0         2.0         1.0-8         -         -         1.0-8         -<	Carraway, Josh Johnson, Denzel Curry, Aaron Boesen, Mat Galeai, Tipa Bradley, Chris Douglas, Sammy Summers, Ty Collier, L.J. McFarland, James Texada, Ranthony Howard, Travin Broadnax, Joe Small, Niko Bowen, Brandon Issahaku, Ridwan Orr, Nick James, Tony Lewis, Julius Gray, Deante Gladney, Jeff  SACKS (SACKS-YARDS  Carraway, Josh Boesen, Mat Curry, Aaron Collier, L.J.	FL-YARDS)  UA-A  10-2 10-2 8-2 7-2 5-1 4-3 4-2 4-1 3-1 3-1 2-2 1-3 1-1 1-0 1-0 1-0 1-0 0-2 0-1  UA-A  7-2 5-2 5-1 4-1	TOTAL  11.0  9.0  8.0  5.5  5.5  5.0  4.5  3.5  3.5  1.0  1.0  1.0  1.0  1.0  0.5  TOTAL  8.0  6.0  5.5  4.5	SDSU - 1.5-10 2.5-22 DNP - 1.0-11 - 1.0-8 DNP DNP DNP DNP - DNP - DNP - DNP - DNP - DNP - DNP DNP - DNP - DNP DNP - DNP DNP - DNP DNP - DNP DNP DNP DNP DNP DNP	ARK  1.0-6 3.0-8 0.5-2 DNP DNP 0.5-0	ISU	1.0-2	0U 1.5-4 2.0-13 1.0-1 - 1.0-2 0.5-2 - DNP DNP	4.0-27 3.5-9 1.0-4 1.5-9 0.5-2 - - 0.5-1 - 1.0-2 DNP - - DNP DNP - - - - - - - - - - - - - - - - - - -	1.0-16 1.0-1 1.5-1 1.0-12 1.0-1 - 1.0-14 - 1.0-2 - DNP - 1.0-2 1.0-1	1.0-1 2.0-16 1.0-11 1.0-7 DNP DNP DNP	BU 1.0-2 1.0-5 - 1.0-1 1.0-2 1.0-2 1.0-2 1.0-9 DNP - 1.0-9 BU	0SU  0.5-3 2.0-2	UT  1.0-3 1.0-2 DNP 1.0-1 - 2.0-5 1.0-8 - 1.0-6 1.0-1 DNP DNP UT  1.0-3 - 1.0-8	K-STATE  DNP  DNP  DNP  1  1.0-5  DNP  1.0-2  DNP  K-STATE  K-STATE	UGA  DNP 1.0-1 - 1.0-6 1.0-5 - 1.0-9 - DNP - DNP UGA 1.0-9
McFarland, James 2-0 2.0 1.0-8 1.0-8 1.0-8	TACKLES FOR LOSS (TR  Carraway, Josh Johnson, Denzel Curry, Aaron Boesen, Mat Galeai, Tipa Bradley, Chris Douglas, Sammy Summers, Ty Collier, L.J. McFarland, James Texada, Ranthony Howard, Travin Broadnax, Joe Small, Niko Bowen, Brandon Issahaku, Ridwan Orr, Nick James, Tony Lewis, Julius Gray, Deante Gladney, Jeff  SACKS (SACKS-YARDS  Carraway, Josh Boesen, Mat Curry, Aaron Collier, L.J. Bradley, Chris	FL-YARDS)  UA-A  10-2 10-2 8-2 7-2 5-1 4-3 4-2 4-1 3-1 3-1 2-2 1-3 1-1 1-0 1-0 1-0 1-0 0-2 0-1 5)  UA-A  7-2 5-2 5-1 4-1 2-3	TOTAL  11.0 9.0 8.0 5.5 5.5 5.0 4.5 3.5 3.5 1.0 1.0 1.0 1.0 1.0 1.0 1.0 5.5  TOTAL  8.0 6.0 5.5 4.5 3.5	SDSU  1.5-10 2.5-22 DNP - 1.0-11 1.0-8 DNP	ARK  1.0-6	ISU	1.0-2 1.5-6 0.5-3 - 1.5-4 1.0-6 0.5-2 - 1.0-4 DNP - DNP	0U  1.5-4 2.0-13 1.0-1 1.0-2 0.5-2 - DNP DNP	4.0-27 3.5-9 1.0-4 1.5-9 0.5-2 - - 0.5-1 - 1.0-2 DNP - - DNP DNP - - - - - - - - - - - - - - - - - - -	1.0-16 1.0-1 1.5-1 1.0-12 1.0-1 - 1.0-14 - 1.0-2 - DNP - 1.0-2 1.0-1	1.0-1 2.0-16 1.0-11 1.0-7 DNP DNP DNP	BU 1.0-2 1.0-5 - 1.0-1 1.0-2 1.0-2 DNP - 1.0-9 DNP - 1.0-9 1.0-2	0SU  0.5-3 2.0-2	UT  1.0-3 1.0-2 DNP 1.0-1 - 2.0-5 1.0-6 1.0-1 DNP DNP - DNP UT  1.0-3 1.0-8	K-STATE  DNP  DNP  1  1.0-5  DNP  1.0-2  CHARTE  K-STATE  CHARTE  CHAR	UGA  DNP 1.0-1 - 1.0-6 1.0-5 1.0-9 - DNP
Texada, Ranthony     2-0     2.0     -     -     -     -     1.0-14     -     -     1.0-66     -     -       Howard, Travin     1-1     1.5     -     -     -     -     -     1.0-7     -     0.5-0     -     -     -     -     DNP       Summers, Ty     1-1     1.5     -     -     0.5-3     -     -     -     -     -     1.0-4     -     -	TACKLES FOR LOSS (TR  Carraway, Josh Johnson, Denzel Curry, Aaron Boesen, Mat Galeai, Tipa Bradley, Chris Douglas, Sammy Summers, Ty Collier, L.J. McFarland, James Texada, Ranthony Howard, Travin Broadnax, Joe Small, Niko Bowen, Brandon Issahaku, Ridwan Orr, Nick James, Tony Levis, Julius Gray, Deante Gladney, Jeff  SACKS (SACKS-YARDS  Carraway, Josh Boesen, Mat Curry, Aaron Collier, L.J. Bradley, Chris Galeai, Tipa	FL-YARDS)  UA-A  10-2 10-2 8-2 7-2 5-1 4-3 4-2 4-1 3-1 3-1 2-2 1-3 1-1 1-0 1-0 1-0 1-0 0-2 0-1  UA-A  7-2 5-2 5-1 4-1 2-3 3-1	TOTAL 11.0 9.0 8.0 5.5 5.5 5.0 5.0 4.5 3.5 3.5 1.0 1.0 1.0 1.0 1.0 1.0 5.5  TOTAL 8.0 6.0 5.5 4.5 3.5 3.5 3.5 3.5 3.5 3.5 3.5	SDSU  1.5-10 2.5-22 DNP - 1.0-11 1.0-8 DNP DNP DNP DNP	ARK  1.0-6	ISU	1.0-2	0U 1.5-4 2.0-13 1.0-1 - 1.0-2 0.5-2 - DNP - DNP	4.0-27 3.5-9 1.0-4 1.5-9 - 0.5-2 0.5-1 - 1.0-2 DNP - DNP DNP SWU 3.0-20 1.5-9 1.0-4 - 0.5-2 -	1.0-16 1.0-1 1.5-1 1.0-12 1.0-1 - 1.0-14 - 1.0-2 1.0-2	1.0-1 2.0-16 1.0-11 1.0-7 DNP DNP DNP	BU 1.0-2 1.0-5 - 1.0-1 1.0-2 1.0-2 1.0-2 1.0-9 DNP - 1.0-9 DNP	0SU 0.5-3 2.0-2	UT  1.0-3 1.0-2	K-STATE  DNP	UGA  DNP 1.0-1 - 1.0-6 1.0-5 DNP - DNP
Howard, Travin     1-1     1.5     -<	TACKLES FOR LOSS (TR  Carraway, Josh Johnson, Denzel Curry, Aaron Boesen, Mat Galeai, Tipa Bradley, Chris Douglas, Sammy Summers, Ty Collier, L. J. McFarland, James Texada, Ranthony Howard, Travin Broadnax, Joe Small, Niko Bowen, Brandon Issahaku, Ridwan Orr, Nick James, Tony Levvis, Julius Gray, Deante Gladney, Jeff  SACKS (SACKS-YARDS  Carraway, Josh Boesen, Mat Curry, Aaron Collier, L. J. Bradley, Chris Galeai, Tipa Johnson, Denzel	FL-YARDS)  UA-A  10-2 10-2 8-2 7-2 5-1 4-3 4-2 4-1 3-1 3-1 2-2 1-3 1-1 1-0 1-0 1-0 1-0 0-2 0-1 5)  UA-A  7-2 5-2 5-1 4-1 2-3 3-1 2-1	TOTAL  11.0  11.0  9.0  8.0  5.5  5.5  5.0  4.5  3.5  3.5  1.0  1.0  1.0  1.0  1.0  1.0  5.5  TOTAL  8.0  6.0  5.5  4.5  3.5  3.5  4.5  3.5  4.5  3.5  4.5  3.5  4.5  3.5  4.5  3.5  4.5  3.5  4.5  3.5  4.5  3.5  4.5  3.5  4.5  3.5	SDSU - 1.5-10 2.5-22 DNP - 1.0-11 1.0-8 DNP DNP DNP DNP DNP DNP	ARK  1.0-6	ISU	1.0-2	0U  1.5-4 2.0-13 1.0-1 - 1.0-2 0.5-2 - DNP DNP	4.0-27 3.5-9 1.0-4 1.5-9 - 0.5-2 0.5-1 - 1.0-2 DNP - DNP DNP	1.0-16 1.0-1 1.5-1 1.0-12 1.0-1 - 1.0-14 - 1.0-2 - DNP - 1.0-2	- 1.0-1 2.0-16 - 1.0-11 1.0-7 1.0-7 DNP 	BU  1.0-2 1.0-5 - 1.0-1 1.0-2 1.0-2 1.0-2 1.0-9 DNP - 1.0-9 DNP - 1.0-9 - 1.0-2 1.0-5	0SU 0.5-3 2.0-2	UT  1.0-3	K-STATE  DNP	UGA  DNP 1.0-1 - 1.0-6 1.0-5 DNP - DNP
Broadnax, Joe 0-3 1.5 0.5-2 0.5-2 0.5-1 DNP Summers, Ty 1-1 1.5 0.5-3 1.0-4	Carraway, Josh Johnson, Denzel Curry, Aaron Boesen, Mat Galeai, Tipa Bradley, Chris Douglas, Sammy Summers, Ty Collier, L.J. McFarland, James Texada, Ranthony Howard, Travin Broadnax, Joe Small, Niko Bowen, Brandon Issahaku, Riidwan Orr, Nick James, Tony Lewis, Julius Gray, Deante Gladney, Jeff  SACKS (SACKS-YARDS  Carraway, Josh Boesen, Mat Curry, Aaron Collier, L.J. Bradley, Chris Galeai, Tipa Johnson, Denzel McFarland, James	FL-YARDS)  UA-A  10-2 10-2 8-2 7-2 5-1 4-3 4-2 4-1 3-1 3-1 2-2 1-3 1-1 1-0 1-0 1-0 1-0 1-0 1-0 1-0 1-0 1-0	11.0 9.0 8.0 5.5 5.5 5.0 4.5 3.5 3.5 1.0 1.0 1.0 1.0 0.5 TOTAL 8.0 6.0 5.5 4.5 3.5 3.5 2.5 2.5 2.5 2.5 2.5 2.5 2.5 2.5 2.5 2	SDSU - 1.5-10 2.5-22 DNP - 1.0-11 - 1.0-8 DNP	ARK  1.0-6	ISU	1.0-2	0U  1.5-4 2.0-13 1.0-1 - 1.0-2 0.5-2 - DNP DNP 1.0-10 - 1.0-10	4.0-27 3.5-9 1.0-4 1.5-9 0.5-2 0.5-1 - 1.0-2 DNP DNP DNP UND SOP	1.0-16 1.0-1 1.5-1 1.0-12 1.0-1 1.5-9 1.0-14 1.0-2 - DNP 1.0-2	1.0-1 2.0-16 1.0-11 1.0-7 DNP DNP	BU  1.0-2 1.0-5 - 1.0-1 1.0-2 1.0-2 1.0-2 1.0-2	0SU  0.5-3 2.0-2	UT  1.0-3 1.0-2 DNP 1.0-1 2.0-5 1.0-6 1.0-1 DNP DNP DNP UT  1.0-3 - 1.0-8 - DNP	K-STATE  DNP	UGA
Summers, Ty 1-1 1.5 0.5-3 1.0-4	TACKLES FOR LOSS (TR  Carraway, Josh Johnson, Denzel Curry, Aaron Boesen, Mat Galeai, Tipa Bradley, Chris Douglas, Sammy Summers, Ty Collier, L.J. McFarland, James Texada, Ranthony Howard, Travin Broadnax, Joe Small, Niko Bowen, Brandon Issahaku, Ridwan Orr, Nick James, Tony Lewis, Julius Gray, Deante Gladney, Jeff  SACKS (SACKS-YARDS  Carraway, Josh Boesen, Mat Curry, Aaron Collier, L.J. Bradley, Chris Galeai, Tipa Johnson, Denzel McFarland, James Texada, Ranthony	FL-YARDS)  UA-A  10-2 10-2 10-2 8-2 7-2 5-1 4-3 4-2 4-1 3-1 3-1 2-2 1-3 1-1 1-0 1-0 1-0 1-0 1-0 0-2 0-1 5)  UA-A  7-2 5-2 5-1 4-1 2-3 3-1 2-1 2-0 2-0	TOTAL  11.0 9.0 8.0 5.5 5.5 5.0 4.5 3.5 3.5 1.0 1.0 1.0 1.0 1.0 1.0 1.0 5.5  TOTAL  8.0 6.0 5.5 4.5 3.5 3.5 2.0 2.0 2.0	SDSU  1.5-10 2.5-22 DNP - 1.0-11 1.0-8 DNP	ARK  1.0-6	ISU	1.0-2 1.5-6 0.5-3 - 1.5-4 1.0-6 1.0-4 1.0-3 DNP - DNP 1.0-6 0.5-3 1.5-6	0U  1.5-4 2.0-13 1.0-1 1.0-2 0.5-2 - DNP DNP	**NU***  4.0-27 3.5-9 1.0-4 1.5-9	1.0-16 1.0-1 1.5-1 1.0-12 1.0-1 - 1.5-9 1.0-14 - 1.0-2 - DNP - 1.0-2 1.0-2 1.0-1	- 1.0-1 2.0-16 - 1.0-11 1.0-7 1.0-7 DNP TTU - 2.0-16 1.0-1	BU  1.0-2 1.0-5 - 1.0-1 1.0-2 1.0-2 1.0-2 1.0-9 DNP - 1.0-9 DNP - 1.0-2 1.0-5	OSU  0.5-3 2.0-2	UT  1.0-3	K-STATE  DNP	UGA
	Carraway, Josh Johnson, Denzel Curry, Aaron Boesen, Mat Galeai, Tipa Bradley, Chris Douglas, Sammy Summers, Ty Collier, L.J. McFarland, James Texade, Ranthony Howard, Travin Broadnax, Joe Small, Niko Bowen, Brandon Issahaku, Ridwan Orr, Nick James, Tony Lewis, Julius Gray, Deante Gladney, Jeff  SACKS (SACKS-YARDS  Carraway, Josh Boesen, Mat Curry, Aaron Collier, L.J. Bradley, Chris Galeai, Tipa Johnson, Denzel McFarland, James Texada, Ranthony Howard, Travin	FL-YARDS)  UA-A  10-2 10-2 8-2 7-2 5-1 4-3 4-2 4-1 3-1 3-1 2-2 1-3 1-1 1-0 1-0 1-0 1-0 0-2 0-1  10 1-0 1-0 1-0 1-0 1-0 1-0 1-0 1-0	TOTAL  11.0  9.0  8.0  5.5  5.5  5.0  5.0  4.5  3.5  3.5  1.0  1.0  1.0  1.0  1.0  1.0  5.5  TOTAL  8.0  6.0  5.5  4.5  3.5  3.5  2.5  2.0  2.0  1.5	SDSU  1.5-10 2.5-22 DNP - 1.0-11 1.0-8 DNP DNP DNP DNP	ARK  1.0-6 3.0-8 0.5-2 DNP DNP DNP	ISU	1.0-2	0U  1.5-4 2.0-13 1.0-1 1.0-2 0.5-2 DNP DNP 1.0-10	**NU***  4.0-27 3.5-9 1.0-4 1.5-9	1.0-16 1.0-1 1.5-1 1.0-12 1.0-1 - 1.0-1 - 1.0-2 - DNP - 1.0-2 1.0-1 1.0-1	- 1.0-1 2.0-16 - 1.0-11 1.0-7 - 1.0-7 - DNP DNP	BU 1.0-2 1.0-5 - 1.0-1 1.0-2 1.0-2 1.0-2 1.0-9 DNP - 1.0-9 DNP - 1.0-5	0SU  0.5-3 2.0-2	UT  1.0-3 1.0-2	K-STATE  DNP	UGA
	Carraway, Josh Johnson, Denzel Curry, Aaron Boesen, Mat Galeai, Tipa Bradley, Chris Douglas, Sammy Summers, Ty Collier, L.J. McFarland, James Texada, Ranthony Howard, Travin Broadnax, Joe Small, Niko Bowen, Brandon Issahaku, Ridwan Orr, Nick James, Tony Lewis, Julius Gray, Deante Gladney, Jeff  SACKS (SACKS-YARDS  Carraway, Josh Boesen, Mat Curry, Aaron Collier, L.J. Bradley, Chris Galeai, Tipa Johnson, Denzel McFarland, James Texada, Ranthony Howard, Travin Broadnax, Joe	FL-YARDS)  UA-A  10-2 10-2 8-2 7-2 5-1 4-3 4-2 4-1 3-1 3-1 2-2 1-3 1-1 1-0 1-0 1-0 0-2 0-1 8)  UA-A  7-2 5-2 5-1 4-1 2-3 3-1 2-1 2-0 2-0 1-1 0-3	TOTAL  11.0  9.0  8.0  5.5  5.5  5.0  4.5  3.5  3.5  1.0  1.0  1.0  1.0  1.0  1.0  5.5  TOTAL  8.0  6.0  5.5  4.5  3.5  3.5  2.5  2.0  2.0  1.5  1.5	SDSU - 1.5-10 2.5-22 DNP - 1.0-11 1.0-8 DNP DNP DNP DNP DNP	ARK  1.0-6 3.0-8 0.5-2 DNP DNP DNP - 0.5-0  ARK  1.0-6 DNP	ISU	1.0-2	0U  1.5-4 2.0-13 1.0-1 1.0-2 0.5-2 - DNP DNP 1.0-10 0.5-2	**NU***  4.0-27 3.5-9 1.0-4 1.5-9	1.0-16 1.0-1 1.5-1 1.0-12 1.0-1 - 1.0-1 - 1.0-2 - DNP - 1.0-2 1.0-1 1.0-1	- 1.0-1 2.0-16 - 1.0-11 1.0-7 - 1.0-7 - DNP DNP	BU  1.0-2 1.0-5 - 1.0-1 1.0-2 1.0-2 1.0-2 1.0-9 DNP -  1.0-9 1.0-5	0SU  0.5-3 2.0-2	UT  1.0-3 1.0-2 DNP 1.0-1 2.0-5 1.0-8 1.0-6 1.0-8 1.0-8 1.0-8 1.0-8 1.0-8 1.0-6	K-STATE  DNP	UGA

## **OPPONENT GAME-BY-GAME TEAM STATISTICS**

	IRUSHINGI No. YDS TD LG				RECEI	VING			PASSING				KICK	RET			PUN1	RET		TOT	
OFFENSE	NO.	YDS	TD	LG	NO.	YDS	TD	LG	C-A-I	YDS	TD	LG	NO.	YDS	TD	LG	NO.	YDS	TD	LG	OFF
SOUTH DAKOTA STATE	34	128	2	87	19	333	3	52	19-31-0	333	3	52	6	106	0	27	2	7	0	8	461
ARKANSAS	43	180	1	37	17	223	3	25	17-29-0	223	3	25	4	77	0	22	2	35	0	19	403
IOWA STATE	47	138	2	14	19	217	0	41	19-36-0	217	0	41	5	118	0	44	4	-2	0	3	355
at SMU	34	76	0	15	19	244	0	37	19-35-2	244	0	37	5	80	0	23	1	6	0	0	320
OKLAHOMA	48	260	5	65	23	274	2	67	23-30-0	274	2	67	2	46	0	23	0	0	0	0	534
at Kansas	44	122	2	21	31	348	0	67	31-45-3	348	0	67	3	60	0	25	0	0	0	0	470
at West Virginia	48	158	0	26	16	231	4	36	16-23-0	231	4	36	2	53	0	31	2	9	0	9	389
TEXAS TECH	49	139	1	15	24	206	2	33	24-40-1	206	2	33	0	0	0	0	1	15	0	15	345
at Baylor	45	133	2	14	22	282	1	81	22-43-1	282	1	81	7	118	0	22	1	14	0	14	415
OKLAHOMA STATE	45	334	3	32	17	207	1	63	17-35-0	207	1	63	2	33	0	22	1	-5	0	0	541
at Texas	46	189	0	44	16	218	0	48	16-39-1	218	0	48	2	37	0	20	3	4	0	5	407
KANSAS STATE	51	336	3	35	9	159	1	83	9-21-0	159	1	83	3	70	0	30	3	3	0	8	495
vs Georgia	44	248	2	48	12	164	2	77	12-21-0	164	2	77	5	76	0	22	2	1	0	1	412
Opponent totals	578	2441	23	87	244	3106	19	83	244-428-8	3106	19	83	46	874	0	44	22	87	0	19	5547
TĊŪ	488	2535	30	70	295	3486	18	75	295-503-14	3486	18	75	43	1025	0	64	23	227	1	81	6021

GAMES PLAYED: 13 KICK RET AVG: 19.0 AVG PER RUSH: 4.2 PUNT RET AVG: 4.0 AVG PER CATCH: 12.7 ALL PURPOSE AVG/GAME: 514.0 PASS EFFICIENCY: 128.88 TOTAL OFFENSE AVG/GM: 426.7

			-TACKLES			IFU	MBLESI						KicksX	PTS		
DEFENSE	SOLO	AST	TOTAL	TFL-YDS	SACKS-YDS	FF	FR-YDS	INT-YDS	QBH	PBU	BLK	ATT-MA	DE RUN	RCV	SAF	PTS
SOUTH DAKOTA STATE	49	32	81	1.0 - 2	0.0 - 0	0	0 - 0	2 - 11	3	4	0	5-5	0	0	0	41
ARKANSAS	45	32	77	6.0 - 27	3.0 - 18	1	1-0	1 - 47	1	5	1	3-3	0	1	0	41
IOWA STATE	33	42	75	2.0 - 8	0.0 - 0	0	0 - 0	0 - 0	1	3	0	2-2	0	0	0	20
at SMU	48	22	70	4.0 - 30	2.0 - 22	1	0 - 0	14	2	4	0	0-0	0	0	0	3
OKLAHOMA	37	24	61	8.0 - 47	4.0 - 34	0	0 - 0	1 - 12	1	7	0	7-7	0	0	0	52
at Kansas	35	28	63	9.0 - 36	5.0 - 29	3	1-0	3 - 36	2	4	0	2-2	0	0	0	23
at West Virginia	42	10	52	5.0 - 21	3.0 - 17	2	2 - 0	1 - 37	0	5	0	4-4	0	0	0	34
TEXAS TECH	40	38	78	2.0 - 4	0.0 - 0	0	0 - 0	1-0	1	5	1	3-3	0	0	0	27
at Baylor	54	30	84	5.0 - 13	1.0 - 4	0	0 - 0	0 - 0	2	5	0	2-2	0	1	0	22
OKLAHOMA STATE	42	30	72	8.0 - 24	2.0 - 9	0	0 - 0	2 - 0	0	2	1	4-4	0	0	0	31
at Texas	53	12	65	7.0 - 32	3.0 - 20	1	0 - 0	1 - 24	1	3	0	0-0	0	0	0	9
KANSAS STATE	47	28	75	11.0 - 35	3.0 - 19	1	0 - 0	1 - 11	0	4	0	3-4	0	0	0	30
vs Georgia	43	24	67	7.0 - 32	5.0 - 30	2	2 - 6	0 - 0	1	2	0	4-4	0	0	0	31
Opponent totals	568	352	920	75.0 - 311	31.0 - 202	11	6 - 6	14 - 174	15	53	3	39-40	0	2	0	364
TCU	590	456	1046	85.0 - 383	43.0 - 281	9	8 - 0	8 - 80	20	52	1	47-49	0	1	0	403

				PUNTING	G					IFIEL	D GOALS	S		KIC	CKOFFS		
SPECIAL TEAMS	NO.	YDS	AVG	LONG	BLKD	TB	FC	50+	120	ATT-MADE	LG	BLKD	NO.	YDS	AVG	TB	0B
SOUTH DAKOTA STATE	6	271	45.2	53	0	1	0	1	1	2-2	37	0	8	405	50.6	2	0
ARKANSAS	6	304	50.7	59	0	0	2	5	1	2-3	38	0	6	365	60.8	1	0
IOWA STATE	8	351	43.9	51	0	0	1	1	1	2-2	30	0	5	318	63.6	3	0
at SMU	8	340	42.5	56	0	1	1	1	4	1-2	23	0	2	119	59.5	1	0
OKLAHOMA	5	220	44.0	50	0	0	3	1	2	1-1	35	0	9	583	64.8	5	0
at Kansas	4	173	43.2	54	0	0	2	1	2	3-6	50	0	6	384	64.0	5	0
at West Virginia	5	216	43.2	47	0	0	1	0	2	2-3	38	0	7	422	60.3	2	0
TEXAS TECH	4	172	43.0	49	0	1	0	0	0	2-2	41	0	4	258	64.5	3	0
at Baylor	9	355	39.4	48	0	0	6	0	1	0-0	0	0	4	254	63.5	0	0
OKLAHOMA STATE	3	115	38.3	52	0	0	0	1	3	1-2	27	0	6	371	61.8	3	0
at Texas	8	385	48.1	74	0	0	4	3	4	3-4	31	0	4	242	60.5	0	0
KANSAS STATE	6	255	42.5	49	0	1	0	0	2	1-1	27	0	6	358	59.7	2	0
vs Georgia	5	174	34.8	43	0	0	4	0	1	1-2	30	11	6	361	60.2	1	0
Opponent totals	77	3331	43.3	74	0	4	24	14	24	21-30	50	1	73	4440	60.8	28	0
TCU	72	2851	39.6	56	0	2	28	3	26	18-25	46	2	77	4701	61.1	27	1



## SPECIALTY STATS

TCU INSI	DE OPPONENT RED ZO	NE		Times	Times	Total		Rush	Pass	FGs		Failed	l to scor	e inside RZ -		
Date	Opponent		Score	In RZ	Scored	Pts	TDs	TDs	TDs	Made	FGA	Downs	Int	Fumb	Half	Game
Sep 03	South Dakota State	W	59-41	8	6	38	5	5	0	1	0	0	1	0	1	0
Sep 10	Arkansas	L	38-41	7	6	38	5	4	1	1	1	0	0	0	0	0
Sep 17	Iowa State	W	41-20	5	5	27	3	3	0	2	0	0	0	0	0	0
Sep 23	at SMU	W	33-3	6	5	23	2	1	1	3	0	0	1	0	0	0
Oct 01	Oklahoma	L	46-52	4	4	24	3	1	2	1	0	0	0	0	0	0
Oct 08	at Kansas	W	24-23	4	3	17	2	2	0	1	1	0	0	0	0	0
Oct 22	at West Virginia	L	10-34	2	2	10	1	0	1	1	0	0	0	0	0	0
Oct 29	Texas Tech	L	24-27	5	3	17	2	2	0	1	2	0	0	0	0	0
Nov 05	at Baylor	W	62-22	5	5	31	4	4	0	1	0	0	0	0	0	0
Nov 19	Oklahoma State	L	6-31	3	1	6	1	0	1	0	0	2	0	0	0	0
Nov 25	at Texas	W	31-9	3	3	17	2	2	0	1	0	0	0	0	0	0
Dec 03	Kansas State	L	6-30	2	1	3	0	0	0	1	0	0	1	0	0	0
Dec 30	vs Georgia	L	23-31	6	4	23	3	1	2	11	2	0	0	0	0	0
	TOTALS 48 of 60 (80.0%)			60	48	274	33	25	8	15	6	2	3	0	1	0

OPPONE	NTS INSIDE TCU RED Z	ONE		Times	Times	Total		Rush	Pass	FGs	Failed to score inside RZ					
Date	Opponent		Score	In RZ	Scored	Pts	TDs	TDs	TDs	Made	FGA	Downs	Int	Fumb	Half	Game
Sep 03	South Dakota State	W	59-41	4	4	20	2	1	1	2	0	0	0	0	0	0
Sep 10	Arkansas	L	38-41	7	6	34	4	1	3	2	1	0	0	0	0	0
Sep 17	Iowa State	W	41-20	4	4	20	2	2	0	2	0	0	0	0	0	0
Sep 23	at SMU	W	33-3	1	1	3	0	0	0	1	0	0	0	0	0	0
Oct 01	Oklahoma	L	46-52	7	6	38	5	5	0	1	0	0	0	0	1	0
Oct 08	at Kansas	W	24-23	4	3	13	1	1	0	2	1	0	0	0	0	0
Oct 22	at West Virginia	L	10-34	5	5	27	3	0	3	2	0	0	0	0	0	0
Oct 29	Texas Tech	L	24-27	3	3	17	2	1	1	1	0	0	0	0	0	0
Nov 05	at Baylor	W	62-22	2	2	15	2	2	0	0	0	0	0	0	0	0
Nov 19	Oklahoma State	L	6-31	5	5	31	4	3	1	1	0	0	0	0	0	0
Nov 25	at Texas	W	31-9	5	3	9	0	0	0	3	1	1	0	0	0	0
Dec 03	Kansas State	L	6-30	3	3	16	2	2	0	1	0	0	0	0	0	0
Dec 30	vs Georgia	L	23-31	4	4	24	3	2	1	1	0	0	0	0	0	0
	TOTALS 49 of 54 (90.7%)			54	49	267	30	20	10	19	3	1	0	0	1	0

#### TIME OF POSSESSION

Date	Opponent	Overall	1st Qtr	2nd Qtr	3rd Qtr	4th Otr
Sep 03	South Dakota State	28:21	4:51	6:16	6:17	10:57
Sep 10	Arkansas	26:53	4:29	8:01	7:13	7:10
Sep 17	Iowa State	27:08	5:17	8:11	6:41	6:59
Sep 23	at SMU	31:37	5:14	7:38	10:16	8:29
Oct 01	Oklahoma	25:18	5:56	8:43	5:39	5:00
Oct 08	at Kansas	24:53	5:41	6:27	7:32	5:13
Oct 22	at West Virginia	26:20	10:48	7:29	1:14	6:49
Oct 29	Texas Tech	27:56	7:33	7:55	7:06	5:22
Nov 05	at Baylor	35:39	9:46	7:16	9:16	9:21
Nov 19	Oklahoma State	29:29	6:45	7:45	10:48	4:11
Nov 25	at Texas	29:46	5:07	6:07	8:44	9:48
Dec 03	Kansas State	25:26	4:53	9:25	6:33	4:35
Dec 30	vs Georgia	26:36	8:19	4:56	6:17	7:04
	TCU	365:22	84:39	96:09	93:36	90:58
	Avg.	28:06	6:30	7:23	7:12	6:59
	Opponents	414:38	110:21	98:51	101:24	104:02
	Avg.	31:53	8:29	7:36	7:48	8:00

3RD-DOW	N CONVERS	IONS	4TH-DOWN CONVERSIONS			
Game	Overall	Pct.	Game	Overall	Rate	
SDSU	11-15	73.3	SDSU	0-0	0.0	
ARK	12-19	63.2	ARK	1-1	100.0	
ISU	5-15	33.3	ISU	2-2	100.0	
at SMU	5-15	33.3	at SMU	1-1	100.0	
OU	8-17	47.1	OU	0-2	0.0	
at KU	4-13	30.8	at KU	0-0	0.0	
at WVU	2-11	18.2	at WVU	0-1	0.0	
TTU	5-15	33.3	TTU	1-1	100.0	
at BU	8-16	50.0	at BU	2-2	100.0	
OSU	6-16	37.5	OSU	1-4	25.0	
at UT	1-11	9.1	at UT	0-0	0.0	
KSU	7-20	35.0	KSU	1-1	100.0	
vs UGA	6-14	42.9	vs UGA	1-2	50.0	
TCU	80-197	42.9	TCU	10-17	58.8	
Opponents	98-225	43.6	Opponents	10-18	55.6	



## **SEASON SUPERLATIVES**

TCU TEAM	HIGH	GAME
Rushes	59	at Baylor (Nov 05, 2016)
Yards Rushing	431	at Baylor (Nov 05, 2016)
Yards Per Rush	7.3	at Baylor (Nov 05, 2016)
TD Rushes	6	at Baylor (Nov 05, 2016)
Pass attempts	58	vs Arkansas (Sep 10, 2016)
Pass completions	36	vs Arkansas (Sep 10, 2016)
Yards Passing	452	at SMU (Sep 23, 2016)
Yards Per Pass	10.0	vs Oklahoma (Oct 01, 2016)
TD Passes	5	vs Oklahoma (Oct 01, 2016)
Total Plays	90	vs Arkansas (Sep 10, 2016)
		at Baylor (Nov 05, 2016)
Total Offense	688	at Baylor (Nov 05, 2016)
Yards Per Play	7.6	at Baylor (Nov 05, 2016)
Points	62	at Baylor (Nov 05, 2016)
Sacks By	6	at Kansas (Oct 08, 2016)
First Downs	35	vs South Dakota State (Sep 03, 2016)
Penalties	12	vs South Dakota State (Sep 03, 2016)
Penalty Yards	125	vs South Dakota State (Sep 03, 2016)
Turnovers	4	at Kansas (Oct 08, 2016)
Interceptions By	3	at Kansas (Oct 08, 2016)
Punts	10	vs Kansas State (Dec 03, 2016)
Punting Avg	45.0	vs Iowa State (Sep 17, 2016)
Long Punt	56	at Kansas (Oct 08, 2016)
Punts inside 20	4	at Texas (Nov 25, 2016)
Long Punt Return	81	vs South Dakota State (Sep 03, 2016)

TCU INDIVIDUAL	HIGH	PLAYER, GAME
Rushes	26	Hicks, Kyle at Baylor (Nov 05, 2016)
Yards Rushing	192	Hicks, Kyle at Baylor (Nov 05, 2016)
TD Rushes	5	Hicks, Kyle at Baylor (Nov 05, 2016)
Long Rush	70	Anderson, Darius at Texas (Nov 25, 2016)
Pass attempts	56	Hill, Kenny vs Arkansas (Sep 10, 2016)
Pass completions	36	Hill, Kenny vs Arkansas (Sep 10, 2016)
Yards Passing	452	Hill, Kenny at SMU (Sep 23, 2016)
TD Passes	5	Hill, Kenny vs Oklahoma (Oct 01, 2016)
Long Pass	75	Hill, Kenny at SMU (Sep 23, 2016)
Receptions	11	Williams, Taj vs South Dakota State (Sep 03, 2016)
Yards Receiving	210	Williams, Taj vs Oklahoma (Oct 01, 2016)
TD Receptions	2	Williams, Taj vs Oklahoma (Oct 01, 2016)
		Diarse, John vs Georgia (Dec 30, 2016)
Long Reception	75	Diarse, John at SMU (Sep 23, 2016)
Field Goals	2	Hatfield, Brandon at SMU (Sep 23, 2016)
		Graf, Ryan at SMU (Sep 23, 2016)
		Hatfield, Brandon at Baylor (Nov 05, 2016)
		Hatfield, Brandon vs Kansas State (Dec 03, 2016)
Long Field Goal	46	Graf, Ryan at SMU (Sep 23, 2016)
Punts	10	Nunez, Adam vs Kansas State (Dec 03, 2016)
Punting Avg	45.0	Nunez, Adam vs Iowa State (Sep 17, 2016)
Long Punt	56	Nunez, Adam at Kansas (Oct 08, 2016)
Punts inside 20	4	Nunez, Adam at Texas (Nov 25, 2016)
Long Punt Return	81	Turpin, KaVontae vs South Dakota State (Sep 03, 2016)
Long Kickoff Return Tackles	64	Turpin, KaVontae vs Arkansas (Sep 10, 2016)
	19 3.0	Howard, Travin vs Texas Tech (Oct 29, 2016)
Sacks Tackles For Loss		Carraway, Josh at Kansas (Oct 08, 2016)
	4.0	Carraway, Josh at Kansas (Oct 08, 2016)
Interceptions	2	Orr, Nick at Kansas (Oct 08, 2016)

OPPONENT TEAM	HIGH	GAME
Rushes	51	vs Kansas State (Dec 03, 2016)
Yards Rushing	336	vs Kansas State (Dec 03, 2016)
Yards Per Rush	7.4	vs Oklahoma State (Nov 19, 2016)
TD Rushes	5	vs Oklahoma (Oct 01, 2016)
Pass attempts	45	at Kansas (Oct 08, 2016)
Pass completions	31	at Kansas (Oct 08, 2016)
Yards Passing	348	at Kansas (Oct 08, 2016)
Yards Per Pass	10.7	vs South Dakota State (Sep 03, 2016)
TD Passes	4	at West Virginia (Oct 22, 2016)
Total Plays	89	at Kansas (Oct 08, 2016
•		vs Texas Tech (Oct 29, 2016)
Total Offense	541	vs Oklahoma State (Nov 19, 2016
Yards Per Play	7.1	vs South Dakota State (Sep 03, 2016)
Points	52	vs Oklahoma (Oct 01, 2016)
Sacks By	5	at Kansas (Oct 08, 2016)
		vs Georgia (Dec 30, 2016
First Downs	28	vs Oklahoma State (Nov 19, 2016
Penalties	11	at Baylor (Nov 05, 2016
Penalty Yards	121	at Baylor (Nov 05, 2016)
Turnovers	4	at Kansas (Oct 08, 2016)
Interceptions By	3	at Kansas (Oct 08, 2016)
Punts	9	at Baylor (Nov 05, 2016)
Punting Avg	50.7	vs Arkansas (Sep 10, 2016)
Long Punt	74	at Texas (Nov 25, 2016)
Punts inside 20	4	at SMU (Sep 23, 2016)
Turto mode 20	-	at Texas (Nov 25, 2016)
Long Punt Return	19	vs Arkansas (Sep 10, 2016)
OPPONENT INDIVIDUAL	HIGH	PLAYER, GAME
Rushes	31	Foreman, D'Onta, at Texas (Nov 25, 2016)
Yards Rushing	170	Ertz, Jesse, vs Kansas State (Dec 03, 2016)
TD Rushes	2	Lanning, Joel, vs Iowa State (Sep 17, 2016)
. D . Hackies	-	Perine, Samaje, vs Oklahoma (Oct 01, 2016)
		Mayfield, Baker, vs Oklahoma (Oct 01, 2016)
		Russell, Seth, at Baylor (Nov 05, 2016)
		Rudolph, Mason, vs Oklahoma State (Nov 19, 2016)
		Silmon, Justin, vs Kansas State (Dec 03, 2016)
Long Rush	87	Isaac Wallace, vs South Dakota State (Sep 03, 2016)
Pass attempts	45	Willis, Ryan, at Kansas (Oct 08, 2016)
	43	vviiiis, riyari, at Rarisas (Oct 00, 2010)
	21	Willie Ryan at Kaneae (Not 08, 2016)
Pass completions	31	
Pass completions Yards Passing	348	Willis, Ryan, at Kansas (Oct 08, 2016)
Pass completions Yards Passing TD Passes	348 4	Willis, Ryan, at Kansas (Oct 08, 2016 Howard, Skyler, at West Virginia (Oct 22, 2016
Pass completions Yards Passing TD Passes Long Pass	348 4 83	Willis, Ryan, at Kansas (Oct 08, 2016) Howard, Skyler, at West Virginia (Oct 22, 2016) Ertz, Jesse, vs Kansas State (Dec 03, 2016)
Pass completions Yards Passing TD Passes	348 4	Willis, Ryan, at Kansas (Oct 08, 2016) Howard, Skyler, at West Virginia (Oct 22, 2016) Ertz, Jesse, vs Kansas State (Dec 03, 2016) Sims, Steven, at Kansas (Oct 08, 2016)
Pass completions Yards Passing TD Passes Long Pass Receptions	348 4 83 9	Willis, Ryan, at Kansas (Oct 08, 2016) Howard, Skyler, at West Virginia (Oct 22, 2016) Ertz, Jesse, vs Kansas State (Dec 03, 2016) Sims, Steven, at Kansas (Oct 08, 2016) Barbel, Shakiem, at Kansas (Oct 08, 2016)
Pass completions Yards Passing TD Passes Long Pass Receptions Yards Receiving	348 4 83 9	Willis, Ryan, at Kansas (Oct 08, 2016) Howard, Skyler, at West Virginia (Oct 22, 2016) Ertz, Jesse, vs Kansas State (Dec 03, 2016) Sims, Steven, at Kansas (Oct 08, 2016) Barbel, Shakiem, at Kansas (Oct 08, 2016) Jake Wieneke, vs South Dakota State (Sep 03, 2016)
Pass completions Yards Passing TD Passes Long Pass Receptions	348 4 83 9	Willis, Ryan, at Kansas (Oct 08, 2016) Willis, Ryan, at Kansas (Oct 08, 2016) Howard, Skyler, at West Virginia (Oct 22, 2016) Ertz, Jesse, vs Kansas State (Dec 03, 2016) Sims, Steven, at Kansas (Oct 08, 2016) Barbel, Shakiem, at Kansas (Oct 08, 2016) Jake Wieneke, vs South Dakota State (Sep 03, 2016) Jake Wieneke, vs South Dakota State (Sep 03, 2016)
Pass completions Yards Passing TD Passes Long Pass Receptions Yards Receiving TD Receptions	348 4 83 9 196 2	Willis, Ryan, at Kansas (Oct 08, 2016) Howard, Skyler, at West Virginia (Oct 22, 2016) Ertz, Jesse, vs Kansas State (Dec 03, 2016) Sims, Steven, at Kansas (Oct 08, 2016) Barbel, Shakiem, at Kansas (Oct 08, 2016) Jake Wieneke, vs South Dakota State (Sep 03, 2016) Jake Wieneke, vs South Dakota State (Sep 03, 2016) Westbrook, Dede, vs Oklahoma (Oct 01, 2016)
Pass completions Yards Passing TD Passes Long Pass Receptions Yards Receiving TD Receptions Long Reception	348 4 83 9 196 2	Willis, Ryan, at Kansas (Oct 08, 2016) Howard, Skyler, at West Virginia (Oct 22, 2016) Ertz, Jesse, vs Kansas State (Dec 03, 2016) Sims, Steven, at Kansas (Oct 08, 2016) Barbel, Shakiem, at Kansas (Oct 08, 2016) Jake Wieneke, vs South Dakota State (Sep 03, 2016) Jake Wieneke, vs South Dakota State (Sep 03, 2016) Westbrook, Dede, vs Oklahoma (Oct 01, 2016) Pringle, Byron, vs Kansas State (Dec 03, 2016)
Pass completions Yards Passing TD Passes Long Pass Receptions Yards Receiving TD Receptions	348 4 83 9 196 2	Willis, Ryan, at Kansas (Oct 08, 2016 Howard, Skyler, at West Virginia (Oct 22, 2016 Ertz, Jesse, vs Kansas State (Dec 03, 2016 Sims, Steven, at Kansas (Oct 08, 2016 Barbel, Shakiem, at Kansas (Oct 08, 2016 Jake Wieneke, vs South Dakota State (Sep 03, 2016 Jake Wieneke, vs South Dakota State (Sep 03, 2016 Westbrook, Dede, vs Oklahoma (Oct 01, 2016

Wyman, Matthew, at Kansas (Oct 08, 2016)

Galitz, Drew, at Baylor (Nov 05, 2016)

Toby Baker, vs Arkansas (Sep 10, 2016) Dickson, Michae, at Texas (Nov 25, 2016) SACKVILLE, J., at SMU (Sep 23, 2016)

Dickson, Michae, at Texas (Nov 25, 2016)

Jared Cornelius, vs Arkansas (Sep 10, 2016)

Jenkins, Malik, vs Texas Tech (Oct 29, 2016) Rosser, Cameron, at Kansas (Oct 08, 2016)

T. Thompson, vs Georgia (Dec 30, 2016) Rosser, Cameron, at Kansas (Oct 08, 2016)

Stewart, B., at Kansas (Oct 08, 2016)

Nwangwu, Kene, vs Iowa State (Sep 17, 2016)

Long Field Goal

Punts inside 20

Long Punt Return

Tackles For Loss Interceptions

Long Kickoff Return

50.7

74

44

14

3.0

Punting Avg

Long Punt

Tackles

Sacks

Punts

### **GAME-BY-GAME RECAPS**

SEPT. 3, 2016 / ATTENDANCE: 43,450 AMON G. CARTER STADIUM / FORT WORTH, TEXAS



#### **SOUTH DAKOTA ST.** 41 NO. 13 TCU 59

FORT WORTH, Texas - Kenny Hill accounted for 484 yards of offense and five touchdowns and KaVontae Turpin sparked the 13th-ranked Horned Frogs with an 81-yard punt return in a 59-41 victory over South Dakota State. It was TCU's 15th straight home-opening win.

Hill was 33 of 49 for 439 yards with two touchdown passes, ran for three scores and converted a critical third down with a 13-yard scramble while the Horned Frogs were up four points in the fourth quarter. That drive ended on a 46-yard scoring pass to Taj Williams for a 52-41 lead. Williams, who had 11 catches for 158 yards, made the grab after the ball deflected several yards forward off the hands of TCU receiver Desmon White and South Dakota State linebacker Dallas Brown.

Turpin started the comeback from the surprising second-quarter deficit with his return, leading the Horned Frogs to their 14th straight home win, third in the nation behind Florida State (21) and Clemson (16). The 5-foot-9 speedster tied a career-high with seven receptions while adding a 33-yard run and finishing with 177 all-purpose yards.

TCU totaled 662 yards of offense and converted 11 of 15 third-down attempts

SCORE BY QUARTERS	1	2	3	4	F
SOUTH DAKOTA STATE	3	21	14	3	41
TCU	7	17	21	14	59

### **SCORING SUMMARY**

First Q	uarter	
TCU	Hicks 15-yard run (Graf kick), 8:25	7-0
SDSU	Vinatieri 25-yard field goal, 1:10	7-3
Second	1 Quarter	
SDSU	Wallace 87-yard run (Vinatieri kick), 11:34	7-10
SDSU	Christion 12-yard run (Vinatieri kick), 9:55	7-17
TCU	Turpin 81-yard punt return (Graf kick), 3:19	14-17
TCU	Hill 4-yard run (Graf kick), 1:37	21-17
SDSU	Wieneke 31-yard pass from Christion (Vinatieri kick), 0:49	21-24
TCU	Graf 32-yard field goal, 0:02	24-24
Third C	luarter	
TCU	Austin 60-yard pass from Hill (Graf kick), 13:20	31-24
SDSU	Goedert 16-yard pass from Christion (Vinatieri kick), 9:26	31-31
TCU	Hicks 3-yard run (Graf kick), 6:40	38-31
TCU	Hill 6-yard run (Graf kick), 2:54	45-31
SDSU	Wieneke 34-yard pass from Christion (Vinatieri kick), 0:04	45-38
Fourth	Quarter	
SDSU	Vinatieri 37-yard field goal, 11:57	45-41
TCU	Williams 46-yard pass from Hill (Graf kick), 8:36	52-41
TCU	Hill 8-yard run (Graf kick), 4:07	59-41

#### **TEAM STATISTICS**

I LAW GIATIOTICS						
CATEGORY	SDSU	TCU				
First Downs	23	35				
Rushes-Yards	34-128	37-223				
Passing Yards	333	439				
Passes Comp-Att-Int	19-31-0	33-50-2				
Total Offense Plays-Yards	65-461	87-662				
Punt Returns-Yards-TDs	2-7-0	3-92-1				
Kickoff Returns-Yards-TDs	6-106-0	4-64-0				
Punts (Number-Avg)	6-45.2	3-42.0				
Fumbles-Lost	2-1	0-0				
Penalties-Yards	5-31	12-125				
Possession Time	31:39	28:21				
Third-Down Conversions	6 of 14	11 of 15				
Fourth-Down Conversions	0 of 0	0 of 0				
Sacks By (Number-Yards)	0-0	4-40				

#### INDIVIDUAL STATISTICS

#### RUSHING

SDSU - Wallace 7-112; Mengarelli 10-47; TEAM 1-minus 1; Christion 16-minus

TCU - Hicks 15-59; Hill 7-45; Turpin 1-33; Anderson 4-26; Green 5-25; Olonilua 2-23; Gray 1-8; Johnson 2-4.

SDSU - Christion 19-30-0-333; Lujan 0-1-0-0. TCU - Hill 33-49-2-439; TEAM 0-1-0-0.

#### RECEIVING

SDSU - Wieneke 8-196; Goedert 5-96; Landberg 2-15; Mengarelli 2-7; Wallace 1-12: Anderson 1-7.

TCU - Williams 11-158; Turpin 7-62; Hicks 4-37; Austin 2-64; Diarse 2-36; White 2-24: Porter 2-24: Slanina 2-12: Graham 1-22.









SEPT. 10, 2016 / ATTENDANCE: 48,091 AMON G. CARTER STADIUM / FORT WORTH, TEXAS



**ARKANSAS** 

20T 38

FORT WORTH, Texas - Austin Allen ran 5 yards for the winning score in the second overtime, and Arkansas pulled out a wild 41-38 victory over

Allen led the Razorbacks (2-0) to the tying score in the final two minutes of regulation, throwing a touchdown pass to Keon Hatcher and then catching the tying two-point conversion from the receiver with 1:03 remaining.

The Horned Frogs (1-1) rallied from 13 down in the fourth quarter to take a 28-20 lead, but couldn't hang on as their 14-game home winning streak ended in the first meeting of these former Southwest Conference rivals since 1991.

TCU's Kenny Hill threw for 377 yards and an overtime TD to Taj Williams and also had 93 yards rushing and two scores. But he couldn't get the Horned Frogs in the end zone in the second OT, and they settled for Ryan Graf's 37-yard field goal.

KaVontae Turpin set up both of TCU's fourth-quarter touchdowns with long catches, including on the go-ahead drive from midfield after he added nearly 25 yards on a dazzling punt return when he spun out of several tackles while somehow keeping both knees off the ground.

After the Razorbacks got even, Turpin returned the kickoff 64 yards, but Arkansas' Dan Skipper blocked Graf's 28-yard field goal try with 10 seconds remaining.

SCORE BY QUARTERS	1	2	3	4	10T	20T	F
ARKANSAS	3	10	7	8	7	6	41
TCU	0	0	7	21	7	3	38

#### CCODING CHRARAADV

	Sconing Sciningant	
First (	Quarter Quarter	
ARK	Hedlund 38-yard field goal, 11:40	0-3
Secon	d Quarter	
ARK	Hedlund 27-yard field goal, 12:07	0-6
ARK	Ellis 47-yard interception return (Hedlund kick), 10:09	0-13
Third	Quarter	
TCU	Hicks 9-yard run (Graf kick), 11:58	7-13
ARK	Morgan 13-yard pass from Allen (Hedlund kick), 4:27	7-20
Fourtl	n Quarter	
TCU	Hill 1-yard run (Graf kick), 9:44	14-20
TCU	Hicks 7-yard run (Graf kick), 7:15	21-20
TCU	Hill 5-yard run (Graf kick), 2:05	28-20
ARK	Hatcher 16-yard pass from Allen (Hatcher pass), 1:03	28-28
First (	Overtime	
ARK	Sprinkle 19-yard pass from Allen (Hedlund kick)	28-35
TCU	Williams 13-yard pass from Hill (Graf kick)	35-35
Secon	d Overtime	
TCU	Graf 37-yard field goal	38-35
ARK	Allen 5-yard run	38-41

### **TEAM STATISTICS**

CATEGORY	ARK	TCU
First Downs	20	25
Rushes-Yards	43-180	32-195
Passing Yards	223	377
Passes Comp-Att-Int	17-29-0	36-58-1
Total Offense Plays-Yards	72-403	90-572
Punt Returns-Yards-TDs	2-35-0	2-33-0
Kickoff Returns-Yards-TDs	4-77-0	5-155-0
Punts (Number-Avg)	6-50.7	5-39.8
Fumbles-Lost	0-0	1-1
Penalties-Yards	5-45	9-95
Possession Time	33:07	26:53
Third-Down Conversions	7 of 16	12 of 19
Fourth-Down Conversions	0 of 0	1 of 1
Sacks By (Number-Yards)	3-18	1-6

#### INDIVIDUAL STATISTICS

#### RUSHING

ARK - Williams, 28-137; Walker 7-19; Reed 2-18; Whaley 2-5; Allen 3-2;

TEAM 1-minus 1.

TCU - Hill 15-93; Hicks 11-49; Green 5-31; Gray 1-22

### PASSING

ARK - Allen 17-29-0-223.

TCU - Hill 36-56-1-377; TEAM 0-2-0-0.

#### RECEIVING

ARK - Morgan 7-93; Sprinkle 3-58; Hatcher 2-22; Cornelius 2-17; Johnson 1-18: Reed 1-11: Cantrell 1-4.

TCU - Hicks 8-92; Turpin 7-126; Slanina 7-75; White 5-16; Gray 3-17; Porter 2-10: Diarse 1-18: Williams 1-13: Walsh 1-7: Olonilua 1-3.

### **GAME-BY-GAME RECAPS**

SEPT. 17, 2016 / ATTENDANCE: 45,119 AMON G. CARTER STADIUM / FORT WORTH, TEXAS



FORT WORTH, Texas - Kyle Hicks ran for 117 yards with a long touchdown and also scored on a 25-yard catch as TCU beat lowa State 41-20 in the Big 12 opener for both teams.

Hicks went 64 yards untouched to put TCU (2-1, 1-0 Big 12) up 10-0 in the first quarter, after his path was cleared by 315-pound tackle Joseph Noteboom's downfield block of a defensive back. Hicks scored two touchdowns for the third straight game.

On the opening drive of the second half, Kenny Hill hit Hicks wide open in the end zone behind the secondary for a 31-7 lead.

Ty Summers led a strong TCU defensive effort with 16 tackles. The Horned Frogs recorded five sacks and limited the Cyclones to an average of just 4.3 yards per snap.

The Horned Frogs did not commit a turnover in winning at home for the 15th time in their last 16 games.

SCORE BY QUARTERS	1	2	3	4	F	
IOWA STATE	0	7	3	10	20	
TCU	10	14	14	3	41	

#### **SCORING SUMMARY**

First (	luarter	
TCU	Graf 37-yard field goal, 11:48	3-0
TCU	Hicks 64-yard run (Graf kick), 5:32	10-0
Secon	d Quarter	
ISU	Lanning 8-yard run (Netten kick), 12:18	10-7
TCU	Hill 1-yard run (Graf kick), 7:22	17-7
TCU	Green 1-yard run (Graf kick), 0:48	24-7
Third	Quarter	
TCU	Hicks 25-yard pass from Hill (Graf kick), 11:55	31-7
ISU	Netten 25-yard field goal, 7:51	31-10
TCU	Johnson 2-yard run (Graf kick), 1:08	38-10
Fourth	o Quarter	
TCU	Hatfield 37-yard field goal, 10:37	41-10
ISU	Lanning 1-yard run (Netten kick), 6:41	41-17
ISU	Netten 30-yard field goal, 1:29	41-20

#### **TEAM STATISTICS**

I LAW STATISTICS					
CATEGORY	ISU	TCU			
First Downs	18	22			
Rushes-Yards	47-138	37-229			
Passing Yards	217	252			
Passes Comp-Att-Int	19-36-0	22-35-0			
Total Offense Plays-Yards	83-355	72-481			
Punt Returns-Yards-TDs	4-(-2)-0	1-2-0			
Kickoff Returns-Yards-TDs	5-118-0	2-44-0			
Punts (Number-Avg)	8-43.9	6-45.0			
Fumbles-Lost	0-0	0-0			
Penalties-Yards	7-44	5-50			
Possession Time	32:52	27:08			
Third-Down Conversions	8 of 22	5 of 15			
Fourth-Down Conversions	2 of 4	2 of 2			
Sacks By (Number-Yards)	0-0	5-26			

### INDIVIDUAL STATISTICS

#### RUSHING

ISU - Warren 23-95; Lanning 11-31; Nwangwu 3-5; Harger 2-5; Park 6-2; Montgomery 2-0.

**TCU** - Hicks 12-117; Johnson 4-47; Hill 5-28; Green 10-26; Sawyer 2-14; Olonilua 1-3: Miller 2-minus 1: Osborne 1-minus 5.

#### **PASSING**

ISU - Lanning 12-21-0-127; Park 7-15-0-90. TCU - Hill 19-30-0-219; Sawyer 3-5-0-33.

ISU - Ryen 6-58; Warren 3-24; Jones 2-44; Chandler 2-26; Daley 2-16; Harger 2-7; Lee-Campbell 1-34; Lazard 1-8.

TCU - Diarse 7-97; Porter 3-48; Hicks 3-39; Walsh 2-16; Williams 2-13; Turpin 2-8; Hunt 1-16; Stewart 1-9; Austin 1-6.

SEPT. 23, 2016 / ATTENDANCE: 30,987 **GERALD J. FORD STADIUM / DALLAS, TEXAS** 



DALLAS, Texas - Kenny Hill threw for 452 yards and two secondhalf touchdowns, including a 75-yarder to John Diarse on the first play after halftime, and TCU pulled away from SMU 33-3.

Diarse also had a 23-yard catch in the second quarter on the drive to a field goal that put TCU ahead for good in a fifth straight victory over the Mustangs and the 15th win in the past 17 meetings between the crosstown

The junior had a career high in yards receiving for the second straight week, finishing with 139 on six catches.

The Horned Frogs (3-1) scored touchdowns on their first two possessions after halftime, the second on Hill's perfect fade pass to Jaelan Austin from the 2 for a 20-3 lead. Hill was 31 of 45 with an interception.

TCU kicked four field goals, two each from Brandon Hatfield and Ryan Graf, who just cleared the crossbar on a career-long 46-yarder.

SCORE BY QUARTERS	1	2	3	4	F
TCU	3	3	14	13	33
SMU	3	0	0	0	3

#### **SCORING SUMMARY**

First (	Quarter Quarter	
SMU	Williams 23-yard field goal, 11:43	0-3
TCU	Graf 46-yard field goal, 4:33	3-3
Secon	d Quarter	
TCU	Graf 20-yard field goal, 2:29	6-3
Third (	luarter	
TCU	Diarse 75-yard pass from Hill (Graf kick), 14:50	13-3
TCU	Austin 2-yard pass from Hill (Graf kick), 7:17	20-3
Forth	Quarter	
TCU	Hatfield 25-yard field goal, 13:56	23-3
TCU	Hatfield 30-yard field goal, 6:54	26-3
TCU	Johnson 14-yard run (Hatfield kick), 4:47	33-3

### **TEAM STATISTICS**

CATEGORY	TCU	SMU
First Downs	25	15
Rushes-Yards	31-137	34-76
Passing Yards	452	244
Passes Comp-Att-Int	32-47-1	19-35-2
Total Offense Plays-Yards	78-589	69-320
Punt Returns-Yards-TDs	3-74-0	1-6-0
Kickoff Returns-Yards-TDs	1-0-0	5-80-0
Punts (Number-Avg)	4-39.8	8-42.5
Fumbles-Lost	2-0	1-0
Penalties-Yards	8-65	6-31
Possession Time	31:37	28:23
Third-Down Conversions	5 of 15	8 of 18
Fourth-Down Conversions	1 of 1	0 of 0
Sacks By (Number-Yards)	4-20	2-22

### INDIVIDUAL STATISTICS

#### RUSHING

TCU - Hicks 14-89; Johnson 4-36; Anderson 2-13; Green 2-3; Miller 1-3; TEAM 1-0; Hill 6-0; Sawyer 1 -minus 7.

SMU - West 14-43; Freeman 8-26; Carmouche 6-10; Hicks 6-minus 3.

TCU - Hill 31-45-1-452; TEAM 0-1-0-0; Sawyer 1-1-0-0. SMU - Hicks 19-35-2-244.

#### RECEIVING

TCU - Diarse 6-139; White 6-49; Williams 5-94; Hicks 5-53; Austin 2-24; Thomas 2-21; Hights 1-42; Walsh 1-18; Graham 1-6; Stewart 1-5; Anderson 1-1: 7eller 1-0

SMU - Suttin 5-113; Proche 5-66; Freeman 4-31; Castille 3-16; Thomas 1-15; Gailliard 1-3









### **GAME-BY-GAME RECAPS**

OCT. 1, 2016 / ATTENDANCE: 47,851 AMON G. CARTER STADIUM / FORT WORTH, TEXAS



#### **OKLAHOMA 52** NO. 19 **TCU** 46

FORT WORTH, Texas - Kenny Hill threw for 449 yards and five touchdowns for No. 19 TCU, including scoring strikes of 64 and 74 yards to Taj Williams in the fourth quarter, but it was not enough as the Horned Frogs fell to Oklahoma 52-46.

Williams' second scoring grab concluded a stretch of 22 consecutive points for TCU that got it within 49-46 with 5:36 left. Williams finished with five catches for 210 yards, the fourth-best single-game total in TCU history. Hill's five touchdown passes tied for the second-most in a game at TCU.

A sack by TCU safety Denzel Johnson on the game's opening series forced a fumble recovered by Travin Howard. Hill then connected with Jaelan Austin for an 18-yard scoring pass on the Horned Frogs' first snap, just 49 seconds into the game.

After giving up 21 points in the first quarter for the first time in 20 years, the Sooners went ahead to stay with 28 consecutive points in the second

SCORE BY QUARTERS	1	2	3	4	F
OKLAHOMA	7	28	14	3	52
TCII	21	3	Λ	22	46

#### SCORING SHIMMARY

	Sconing Scining	
First 0	uarter	
TCU	Austin 18-yard pass from Hill (Hatfield kick), 14:11	7-0
OU	Mayfield 4-yard run (Seibert kick), 7:39	7-7
TCU	Hunt 3-yard pass from Hill (Hatfield kick), 5:29	14-7
TCU	Hicks 61-yard pass from Hill (Hatfield kick), 2:42	21-7
Second	d Quarter	
OU	Mayfield 9-yard run (Seibert kick), 14:54	21-14
OU	Perine 8-yard run (Seibert kick), 11:23	21-21
OU	Westbrook 67-yard pass from Mayfield (Seibert kick), 7:21	21-28
OU	Westbrook 40-yard pass from Mayfield (Seibert kick), 3:30	21-35
TCU	Hatfield 23-yard field goal, 0:00	24-35
Third (	Quarter	
OU	Mixon 2-yard run (Seibert kick), 12:20	24-42
OU	Perine 1-yard run (Seibert kick), 4:11	24-49
Fourth	Quarter	
TCU	Williams 64-yard pass from Hill (Hatfied kick), 14:29	31-49
TCU	Hicks 2-yard run (Hatfield kick), 8:08	38-49
TCU	Williams 74-yard pass from Hill (Porter pass from Hill), 5:36	46-49
OU	Seibert 35-yard field goal, 1:55	46-52

#### TEAM STATISTICS

1 = 7 1111 0 17 11 10 1 10 0						
CATEGORY	OU	TCU				
First Downs	23	19				
Rushes-Yards	48-260	29-65				
Passing Yards	274	449				
Passes Comp-Att-Int	23-30-0	26-45-1				
Total Offense Plays-Yards	78-534	74-514				
Punt Returns-Yards-TDs	0-0-0	1-2-0				
Kickoff Returns-Yards-TDs	2-46-0	4-87-0				
Punts (Number-Avg)	5-44.0	6-40.2				
Fumbles-Lost	2-2	0-0				
Penalties-Yards	5-54	9-64				
Possession Time	34:42	25:18				
Third-Down Conversions	8 of 15	8 of 17				
Fourth-Down Conversions	0 of 0	0 of 2				
Sacks By (Number-Yards)	4-34	2-15				

#### INDIVIDUAL STATISTICS

#### RUSHING

OU - Mixon 16-105: Perine 17-98: Mayfield 12-55: Westbrook 1-4: TEAM 1-minus 2

TCU - Hicks 15-61; Hill 12-4; Johnson 1-2; Gray 1-minus 2.

#### **PASSING**

OU - Mayfield 23-30-0-274. TCU - Hill 26-44-1-449; Diarse 0-1-0-0.

#### RECEIVING

OU - Westbrook 7-158; Mixon 5-70; Basquine 4-25; Jones 2-8; Andrews 2-6; Perine 2-3; Smallwood 1-4.

TCU - Hicks 6-81; Williams 5-210; Austin 5-64; Slanina 2-20; Gray 2-16; White 2-7; Porter 1-37; Diarse 1-10; Hunt 1-3; Anderson 1-1.

OCT. 8, 2016 / ATTENDANCE: 23,946 MEMORIAL STADIUM / LAWRENCE, KAN.



LAWRENCE, Kan. - Similar to past meetings against Kansas, the TCU Horned Frogs found themselves in another tight game with the Jayhawks before outlasting them 24-23.

Kansas took a 23-14 lead late in the third quarter on Ryan Willis' 21yard run, but TCU answered early in the fourth. On third-and-12 in its own territory, Kenny Hill scrambled and was stripped of the ball but no whistle was blown. Hill picked up the ball and darted around the field for a gain of 34 yards. A facemask penalty added 15 extra yards to put TCU in scoring position.

Two plays later, Hill connected with Jaelan Austin for the touchdown to pull the Horned Frogs within 23-21.

With under four minutes remaining, TCU pieced together a 59-yard drive capped by a Brandon Hatfield 34-yard field goal to take a 24-23 lead with 1:21 to play.

 $\dot{\text{Kansas}}$  had 81 seconds to make something happen. Willis was sacked on back-to-back plays by Josh Carraway to put Kansas at third-and-23 on its 30-yard line. Willis avoided getting sacked for a third straight down and ran out of bounds. On fourth down, Willis threw the ball to Sims, who lateraled it to Bobby Hartzog for a first down in TCU territory.

Matthew Wyman then missed a 54-yard field goal as time expired.

SCORE BY QUARTERS	1	2	3	4	F
TCU	0	14	0	10	24
KANSAS	7	3	13	0	23

	SCORING SUMMARY	
First	Quarter	
KU	Martin 1-yard run (Wyman kick), 6:02	0-7
Seco	nd Quarter	
TCU	Hicks 3-yard run (Hatfield kick), 9:59	7-7
KU	Wyman 50-yard field goal, 3:48	7-10
TCU	Hill 18-yard run (Hatfield kick), 1:31	14-10
Third	Quarter	
KU	Wyman 29-yard field goal, 10:02	14-13
KU	Wyman 21-yard field goal, 5:01	14-16
KU	Willis 21-yard run (Wyman kick), 0:29	14-23
Fourt	h Quarter	
TCU	Austin 25-yard pass from Hill (Hatfield kick), 13:54	21-23
TCU	Hatfield 34-yard field goal, 1:21	24-23

### TEAM CTATISTICS

I EAM STATISTICS						
CATEGORY	TCU	KU				
First Downs	18	23				
Rushes-Yards	34-160	44-122				
Passing Yards	206	348				
Passes Comp-Att-Int	17-32-3	31-45-3				
Total Offense Plays-Yards	66-366	89-470				
Punt Returns-Yards-TDs	2-6-0	0-0-0				
Kickoff Returns-Yards-TDs	1-30-0	3-60-0				
Punts (Number-Avg)	6-43.0	4-43.2				
Fumbles-Lost	3-1	2-1				
Penalties-Yards	7-79	5-61				
Possession Time	24:53	35:07				
Third-Down Conversions	4 of 13	8 of 19				
Fourth-Down Conversions	0 of 0	1 of 1				
Sacks By (Number-Yards)	6-35	5-29				

#### INDIVIDUAL STATISTICS

TCU - Hicks 18-104; Hill 11-36; Johnson 2-17; Green 2-7; TEAM 1-minus 4. KU - Martin 18-62; Kinner 7-36; Willis 16-17; Evans 1-3; Herbert 1-3; Long 1-1.

#### **PASSING**

TCU - Hill 17-32-3-206. KU - Willis 31-45-3-348.

#### RECEIVING

TCU - Diarse 4-45; Austin 3-48; Slanina 3-17; Porter 2-43; Williams 1-18; Thomas 1-14; White 1-9; Gray 1-6; Hicks 1-6.

KU - Sims 9-101; Barbel 9-94; Gonzalez 8-131; Brewer 2-7; Martin 2-0; Hartzog 1-15.

OCT. 22, 2016 / ATTENDANCE: 61,780 MILAN PUSKAR STADIUM / MORGANTOWN, W.VA.



MORGANTOWN, W.Va. - Skyler Howard threw four touchdown passes and No. 12 West Virginia's improving defense held TCU scoreless in the second half of a 34-10 win.

In improving to 6-0, West Virginia is off to its best start since winning its first seven games in 2006.

Howard had first-half TD tosses of 10, 22 and 11 yards to three different receivers to stake West Virginia to a 21-10 halftime lead. Howard finished 16 of 23 passing for 231 yards.

West Virginia used scoring drives of 11 and 15 plays in the third quarter to eat up most of the clock.

The bright spot for the Horned Frogs was running back Kyle Hicks, who had 103 rushing yards on 15 carries. TCU had only five second-half possessions and was victimized by three turnovers.

SCORE BY QUARTERS	1	2	3	4	F
TCU	3	7	0	0	10
WEST VIRGINIA	14	7	10	3	34

#### **SCORING SUMMARY**

First Q	uarter	
WVU	Shorts 10-yard pass from Howard (Molina kick), 13:59	0-7
WVU	Gibson 22-yard pass from Howard (Molina kick), 9:37	0-14
TCU	Hatfield 30-yard field goal, 4:15	3-14
Second	I Quarter	
TCU	Austin 11-yard pass from Hill (Hatfield kick), 12:20	10-14
WVU	Jennings 11-yard pass from Howard (Molina kick), 10:27	10-21
Third C	luarter	
WVU	Molina 38-yard field goal, 7:24	10-24
WVU	White 16-yard pass from Howard (Molina kick), 1:02	10-31
Fourth	Quarter	
WVU	Molina 26-yard field goal, 2:23	10-34

#### **TEAM STATISTICS** CATEGORY TCU First Downs

Rushes-Yards	29-152	48-158
Passing Yards	148	231
Passes Comp-Att-Int	18-31-1	16-23-0
Total Offense Plays-Yards	60-300	71-389
Punt Returns-Yards-TDs	2-2-0	2-9-0
Kickoff Returns-Yards-TDs	5-111-0	2-53-0
Punts (Number-Avg)	6-39.8	5-43.2
Fumbles-Lost	2-2	0-0
Penalties-Yards	10-67	7-45
Possession Time	26:20	33:40
Third-Down Conversions	2 of 11	8 of 15
Fourth-Down Conversions	0 of 1	0 of 0
Sacks By (Number-Yards)	5-51	3-17

#### INDIVIDUAL STATISTICS

### RUSHING

TCU - Hicks 15-103; Olonilua 2-20; Johnson 4-16; Gray 1-9; Hill 7-4. WVU - Shell 24-117; McKoy 7-38; Howard 16-5; Crawford 1-minus 2.

#### PASSING

TCU - Hill 18-31-1-148 WVU - Howard 16-23-0-231.

#### RECEIVING

TCU - Walsh 4-32; Hicks 3-17; Williams 2-35; Austin 2-19; White 2-7; Diarse 2-3: Olonilua 1-14: Anderson 1-12: Stewart 1-9.

WVU - Shorts 4-74; White 4-42; Durante 3-40; Shell 2-35; Gibson 2-29; Jennings 1-11.

WVU

25

### **GAME-BY-GAME RECAPS**

OCT. 29, 2016 / ATTENDANCE: 45,619 AMON G. CARTER STADIUM / FORT WORTH, TEXAS



#### **TEXAS TECH** 27 20T 24

FORT WORTH, Texas - Clayton Hatfield kicked a 37-yard field goal in the second overtime and TCU fell to Texas Tech 27-24.

A week after matching an FBS record with 734 yards passing in a 66-59 loss to Oklahoma, Patrick Mahomes went 24 of 39 for 206 yards with two touchdowns and an interception as Texas Tech (4-4, 2-3) ended a three-game losing streak.

TCU forced the second overtime on Desmon White's incredible 25-yard TD catch from backup quarterback Foster Sawyer. White caught the pass despite having a defender on his hip, and secured the ball against his helmet to complete the score. The play stood after officials did a replay review of the catch.

The Horned Frogs had the ball to start the second overtime. But Brandon Hatfield, not related to the Texas Tech kicker, missed a 40-yard field goal

The previous two times the teams met in Fort Worth, they combined for 109 points both times. Tech won 56-53 in triple overtime in 2012, and TCU broke Big 12 and school records in an 82-27 win two years ago. The Frogs won 55-52 in Lubbock last year.

SCORE BY QUARTERS	1	2	3	4	10T	20T	F
TEXAS TECH	0	10	0	7	7	3	27
TCU	7	3	0	7	7	0	24

#### **SCORING SUMMARY**

First Q	uarter	
TCU	Green 2-yard run (Hatfield, Brandon kick), 4:40	7-0
Second	I Quarter	
TTU	Davis 33-yard pass from Mahomes (Hatfield, C. kick), 13:23	7-7
TCU	Hatfield, Brandon 23-yard field goal, 9:33	10-7
TTU	Hatfield, C. 41-yard field goal, 6:49	10-10
Fourth	Quarter	
TCU	Johnson 1-yard run (Hatfield, Brandon kick), 14:37	17-10
TTU	Cantrell 8-yard pass from Mahomes (Hatfield, C. kick), 1:28	17-17
First 0	vertime	
TTU	Mahomes 15-yard run (Hatfield, C. kick)	17-24
TCU	White 25-yard pass from Sawyer (Hatfield, Brandon kick)	24-24
Second	I Overtime	
TTU	Hatfield, C. 37-yard field goal	24-27
	· • •	

I EAM STATISTICS						
CATEGORY	TTU	TCU				
First Downs	23	25				
Rushes-Yards	49-139	39-172				
Passing Yards	206	246				
Passes Comp-Att-Int	24-40-1	22-47-1				
Total Offense Plays-Yards	89-345	86-418				
Punt Returns-Yards-TDs	1-15-0	2-6-0				
Kickoff Returns-Yards-TDs	0-0-0	1-28-0				
Punts (Number-Avg)	4-43.0	4-36.5				
Fumbles-Lost	3-1	0-0				
Penalties-Yards	1-5	4-25				
Possession Time	32:04	27:56				
Third-Down Conversions	10 of 20	5 of 15				
Fourth-Down Conversions	1 of 2	1 of 1				
Sacks By (Number-Yards)	0-0	4-24				

#### INDIVIDUAL STATISTICS

### RUSHING

TTU - Ward 23-98: Mahomes 20-39: Stockton 4-12: Felton 1-1: Barden 1-minus 11.

TCU - Olonilua 7-48: Hill 6-35: Johnson 11-33: Green 8-21: Nunez 1-18: Hicks 4-15; Turpin 1-2; Anderson 1-0.

#### PASSING

TTU - Mahomes 24-39-1-206; TEAM 0-1-0-0. TCU - Hill 16-29-1-160; Sawyer 6-17-0-86; TEAM 0-1-0-0.

TTU - Ward 8-49; Batson 4-26; Cantrell 3-40; Davis 2-40; Sadler 2-21; Brown 2-18; Giles 2-10; Coutee 1-2.

TCU - Williams 4-52; Turpin 4-39; White 3-49; Walsh 3-29; Gray 2-21; Stewart 2-15; Hicks 1-15; Diarse 1-12; Slanina 1-11; Anderson 1-3.

NOV. 5, 2016 / ATTENDANCE: 48,129 McLANE STADIUM / WACO, TEXAS



TCU	62
NO. 13 BAYLOR	22

WACO. Texas - Kyle Hicks ran for a career-high 192 yards and five touchdowns and TCU beat 13th-ranked Baylor 62-22.

The points scored for TCU and its margin of victory set school records in the 112-game series history with Baylor.

Hicks' five TDs were one short of La Dainian Tomlinson's TCU mark set in November 1999, when he ran for 406 yards against UTEP in what was then the single-game major college record.

Both teams scored touchdowns in the first minute of the game. After the Bears reached the end zone on the second play of the contest, Kenny Hill hit Taj Williams for a 37-yard score on TCU's second snap of the ensuing series.

That was the first of 31 consecutive points for the Horned Frogs, including two touchdowns in seven seconds, on their way to handing Baylor its most lopsided loss at home since a 62-0 defeat to Texas 11 years ago.

Ranthony Texada returned an interception 28 yards for a score to make it 31-7 early in the second guarter. That came right after Hicks spun away from two tacklers and broke free from another while weaving through defenders for a 22-yard TD run on a fourth-and-2 play.

SCORE BY QUARTERS	1	2	3	4	F
TCU	10	28	10	14	62
BAYLOR	7	7	0	8	22

#### SCORING SHMMARY

Scotting Solviniant			
uarter			
Zamora 81-yard pass from Russell (Callahan kick), 14:38	0-7		
Williams 37-yard pass from Hill (Hatfield kick), 14:04	7-7		
Hatfield 26-yard field goal, 5:36	10-7		
Quarter			
Hicks 6-yard run (Hatfield kick), 14:55	17-7		
Hicks 22-yard run (Hatfield kick), 10:44	24-7		
Texada 28-yard interception return (Hatfield kick), 10:37	31-7		
Russell 2-yard run (Callahan kick), 2:29	31-14		
Hicks 3-yard run (Hatfield kick), 0:07	38-14		
luarter			
Hicks 18-yard run (Hatfield kick), 13:13	45-14		
Hatfield 39-yard field goal, 0:44	48-14		
Quarter			
Russell 2-yard run (Stricklin pass from Russell), 13:41	48-22		
Hicks 3-yard run (Hatfield kick), 9:53	55-22		
Olonilua 26-yard run (Hatfield kick), 3:48	62-22		
	Zamora 81-yard pass from Russell (Callahan kick), 14:38 Williams 37-yard pass from Hill (Hatfield kick), 14:04 Hatfield 26-yard field goal, 5:36  Quarter Hicks 6-yard run (Hatfield kick), 14:55 Hicks 22-yard run (Hatfield kick), 10:44 Texada 28-yard interception return (Hatfield kick), 10:37 Russell 2-yard run (Callahan kick), 2:29 Hicks 3-yard run (Hatfield kick), 0:07 Luarter Hicks 18-yard run (Hatfield kick), 13:13 Hatfield 39-yard field goal, 0:44 Quarter Russell 2-yard run (Stricklin pass from Russell), 13:41 Hicks 3-yard run (Hatfield kick), 9:53		

#### **TEAM STATISTICS**

CATEGORY	TCU	BU			
First Downs	34	19			
Rushes-Yards	59-431	45-133			
Passing Yards	257	282			
Passes Comp-Att-Int	18-31-0	22-43-1			
Total Offense Plays-Yards	90-688	88-415			
Punt Returns-Yards-TDs	0-0-0	1-14-0			
Kickoff Returns-Yards-TDs	4-109-0	7-118-0			
Punts (Number-Avg)	4-35.5	9-39.4			
Fumbles-Lost	0-0	0-0			
Penalties-Yards	7-55	11-121			
Possession Time	35:39	24:21			
Third-Down Conversions	8 of 16	5 of 20			
Fourth-Down Conversions	2 of 2	5 of 6			
Sacks By (Number-Yards)	3-16	1-4			

### **INDIVIDUAL STATISTICS**

#### RUSHING

TCU - Hicks 26-192: Hill 11-85: Anderson 7-44: Turpin 4-40: Green 5-33: Olonilua 2-28; Muehlstein 3-9; Johnson 1-0.

BU - Williams 18-68; Hasty 12-42; Linwood 6-27; Russell 9-minus 4.

TCU - Hill 17-30-0-244; Sawyer 1-1-0-13. BU - Russell 22-42-1-282; Smith 0-1-0-0.

#### RECEIVING

TCU - Turpin 6-49; Austin 3-57; Williams 2-50; White 2-41; Hicks 2-3; Porter 1-33; Diarse 1-20; Stewart 1-4.

BU - Zamora 7-121; Lynch 6-48; Cannon 5-29; Platt 3-70; Sticklin 1-14.









### **GAME-BY-GAME RECAPS**

NOV. 19, 2016 / ATTENDANCE: 43,303 AMON G. CARTER STADIUM / FORT WORTH, TEXAS



FORT WORTH, Texas - No. 13 Oklahoma State won its seventh straight game with a 31-6 decision over TCU.

The game was scoreless until late in the first quater. After recovering a fumbled punt return at the Oklahoma State 6, TCU scored two plays later. A 4-yard Kenny Hill pass to KaVontae Turpin gave the Horned Frogs a 6-0 lead.

Trailing 10-6, TCU had a chance to take the lead in the final minute of the first half after a 40-yard run by quarterback Kenny Hill. However, a fourth down pass into the end zone with three seconds left fell incomplete.

Oklahoma State scored on its only two drives in the third quarter to go ahead 24-6. Chris Carson had a 19-yard TD run and Mason Rudolph scored on a 2-yard keeper after a 63-yard pass to Chris Lacy.

SCORE BY QUARTERS	1	2	3	4	F
OKLAHOMA STATE	7	3	14	7	31
TCU	6	0	0	0	6

#### **SCORING SUMMARY**

First 0	uarter	
TCU	Turpin 4-yard pass from Hill (Hatfield kick blocked), 3:34	6-0
OSU	Lacy 3-yard pass from Rudolph (Grogan kick), 0:42	6-7
Secon	d Quarter	
OSU	Grogan 27-yard field goal, 3:34	6-10
Third (	Quarter Quarter	
OSU	Carson 19-yard run (Grogan kick), 8:19	6-17
OSU	Rudolph 2-yard run (Grogan kick), 5:25	6-24
Fourth	Quarter	
OSU	Rudolph 12-yard run (Grogan kick), 11:14	6-31

#### TEAM STATISTICS

CATEGORY	OSU	TCU		
First Downs	28	18		
Rushes-Yards	45-334	39-145		
Passing Yards	207	198		
Passes Comp-Att-Int	17-35-0	20-33-2		
Total Offense Plays-Yards	80-541	72-343		
Punt Returns-Yards-TDs	1-(-5)-0	2-(-8)-0		
Kickoff Returns-Yards-TDs	2-33-0	3-50-0		
Punts (Number-Avg)	3-38.3	6-38.7		
Fumbles-Lost	2-1	1-0		
Penalties-Yards	6-42	4-49		
Possession Time	30:31	29:29		
Third-Down Conversions	9 of 16	6 of 16		
Fourth-Down Conversions	0 of 1	1 of 4		
Sacks By (Number-Yards)	2-9	2-7		

#### **INDIVIDUAL STATISTICS**

OSU - Hill 16-154, Carson 17-146, Rudolph 7-23, Childs 4-9, Washington 1-2. TCU - Hill 8-79, Hicks 25-47, Anderson 2-9, Turpin 1-6, Sawyer 1-2, Johnson 1-2. Graham 1-0.

OSU - Rudolph 17-34-0-207, Carson 0-1-0-0. TCU - Hill 18-27-2-166, Sawyer 2-5-0-32, Hicks 0-1-0-0.

#### RECEIVING

OSU - McClesky 5-26, Lacy 4-109, Washington 4-27, Jarwin 2-33, Carson 1-10 Hill 1-2

TCU - Porter 4-50, Williams 3-36, Austin 3-25, Turpin 3-12, Hicks 2-20, Diarse 2-13 Hunt 1-23 White 1-12 Stewart 1-7

NOV. 25, 2016 / ATTENDANCE: 99,065 DKR-TEXAS MEMORIAL STADIUM / AUSTIN, TEXAS



AUSTIN. Texas - Quarterback Kenny Hill ran for two touchdowns to key a TCU ground attack that totaled 309 yards, including 287 in the second half, as the Horned Frogs beat Texas, 31-9, for the third straight season.

Hill scored TCU's first touchdown with a 4-yard run that capped the Horned Frogs' opening possession. He was 6-of-6 in the air for 65 yards on the drive. Hill scored again in the third quarter on a 41-yard scamper that saw him break away from a pass rush and dart along the right sideline to the end zone for a 17-9 lead.

TCU took control in the fourth quarter when Trevorris Johnson capped a 97-yard touchdown drive with a 5-yard TD and Darius Anderson ran 70

The Horned Frogs' defense kept the Longhorns out of the end zone, including a second quarter goal-line stand. Texas was limited to just three field goals.

SCORE BY QUARTERS	1	2	3	4	F
TCU	7	0	10	14	31
TEXAS	3	3	3	0	9

#### CCODING CHIMMADV

	SCUNING SUMMANT	
First	Quarter	
TCU	Hill 4-yard run (Hatfield kick), 9:48	7-0
UT	Domingue 21-yard field goal, 5:28	7-3
Seco	nd Quarter	
UT	Becker 24-yard field goal, 2:25	7-6
Third	Quarter	
TCU	Hatfield 28-yard field goal, 11:44	10-6
UT	Becker 31-yard field goal, 9:30	10-9
TCU	Hill 41-yard run (Hatfield kick), 7:49	17-9
Fourt	h Quarter	
TCU	Johnson 5-yard run (Hatfield kick), 9:18	24-9
TCU	Anderson 70-yard run (Hatfield kick), 7:32	31-9

#### TEAM STATISTICS

I LAW STATISTICS				
CATEGORY	TCU	UT		
First Downs	25	19		
Rushes-Yards	46-309	46-189		
Passing Yards	178	218		
Passes Comp-Att-Int	16-30-1	16-39-1		
Total Offense Plays-Yards	76-487	85-407		
Punt Returns-Yards-TDs	1-0-0	3-4-0		
Kickoff Returns-Yards-TDs	4-117-0	2-37-0		
Punts (Number-Avg)	9-38.3	8-48.1		
Fumbles-Lost	1-0	0-0		
Penalties-Yards	7-68	6-42		
Possession Time	29:46	30:14		
Third-Down Conversions	1 of 11	4 of 19		
Fourth-Down Conversions	0 of 0	0 of 3		
Sacks By (Number-Yards)	4-21	3-20		

#### INDIVIDUAL STATISTICS

#### RUSHING

TCU - Anderson 3-103; Hill 13-78; Johnson 11-68; Hicks 16-58; Sawyer 2-7; Green 1-minus 5.

UT - Foreman 31-165; Swoopes 2-15; Porter 3-14; Buechele 10-minus 5.

#### PASSING

TCU - Hill 15-29-1-150; Sawyer 1-1-0-28.

UT - Buechele 16-39-1-218.

#### RECEIVING

TCU - Hicks 5-31; Walsh 2-42; Austin 2-25; Hunt 2-19; Williams 2-19; Diarse 2-17; White 1-25.

UT - Johnson 4-51; Duvernay 3-73; Warrick 3-26; Leonard 3-19; Oliver 2-29; Beck 1-20.

DEC. 3, 2016 / ATTENDANCE: 42,746 AMON G. CARTER / FORT WORTH, TEXAS



FORT WORTH, Texas - Jesse Ertz ran for a career-high 170 yards with a touchdown and threw an 83-yard scoring pass as Kansas State ended its regular season with a 30-6 win at TCU on a drizzly Saturday.

The Wildcats, who won for the fifth time in six games, went ahead for good when Ertz broke free for a 32-yard TD run in the second quarter to make it 10-3.

Right after halftime, Ertz threw a quick slant to Byron Pringle, who caught the ball near Kansas State's 30 and took off sprinting down the middle of the field on the 83-yard catch-and-run score. He escaped a defender diving at his ankles before going the final 20 yards.

Justin Silmon added 133 yards and had both of his TDs after halftime for the Wildcats, who had 336 yards rushing.

SCORE BY QUARTERS	1	2	3	4	F
KANSAS STATE	3	7	13	7	30
TCU	3	3	0	0	6

### SCUBING STIMMARY

	SCUNING SCININIANT	
First 0	luarter	
KSU	Patterson 27-yard field goal, 9:56	0-3
TCU	Hatfield 31-yard field goal, 2:12	3-3
Secon	d Quarter	
KSU	Ertz 32-yard run (Patterson kick), 9:17	3-10
TCU	Hatfield 40-yard field goal, 00:09	6-10
Third (	Quarter	
KSU	Pringle 83-yard pass from Ertz (Patterson kick), 13:01	6-17
KSU	Silmon 5-yard run (Patterson kick)	6-23
Fourth	Quarter	
KSU	Silmon 3-yard run (Patterson kick), 2:32	6-30

### **TEAM STATISTICS** CATEGORY KSU First Downs 21

TCU

15

37-142

าเนอกเธอ-เตเนอ	31-330	37-142
Passing Yards	159	138
Passes Comp-Att-Int	9-21-0	17-36-1
Total Offense Plays-Yards	72-495	73-280
Punt Returns-Yards-TDs	3-3-0	4-18-0
Kickoff Returns-Yards-TDs	3-70-0	4-81-0
Punts (Number-Avg)	6-42.5	10-37.3
Fumbles-Lost	0-0	0-0
Penalties-Yards	6-61	4-45
Possession Time	34:34	25:26
Third-Down Conversions	10 of 17	7 of 20
Fourth-Down Conversions	0 of 0	1 of 1
Sacks By (Number-Yards)	3-19	0-0

### INDIVIDUAL STATISTICS

KSU - Ertz 19-170; Silmon 22-133; Dimel 2-16; Jones 4-15; Warmack 3-3. TCU - Hicks 17-60; Hill 7-50; Anderson 4-22; Sawyer 8-10; Gray 1-0.

#### PASSING

KSU - Ertz 9-21-0-159.

TCU - Sawyer 12-125-1-86; Hill 5-11-0-52.

#### RECEIVING

KSU - Pringle 6-126; Harris 3-33.

TCU - White 3-16, Gray 2-59, Stewart 2-18, Diarse 2-13, Hicks 2-2. Walsh 1-13. Slanina 1-7. Johnson 1-4. Williams 1-4. Graham 1-3. Turpin 1-minus 1.

### **GAME-BY-GAME RECAPS**

AUTOZONE LIBERTY BOWL DEC. 30, 2016 • ATTENDANCE: 51,087 LIBERTY BOWL • MEMPHIS, TENN.



GEORGIA	3
TCU	2



MEMPHIS, Tenn. - No matter how difficult it was to find running room early on, Georgia kept trying to establish its ground attack.

That stubborn approach eventually paid off.

Nick Chubb and Sony Michel combined to rush for 229 yards and two touchdowns Friday as Georgia came from behind in the fourth quarter to beat TCU 31-23 in the AutoZone Liberty Bowl.

Chubb rushed for 142 yards and a touchdown on 17 carries, while Michel ran for 87 yards and a score on 16

Held in check for much of the game, Chubb closed the third quarter with a 48-yard burst that set up Rodrigo Blankenship's field goal to put Georgia ahead 24-23 with 13:27 left. Chubb then rushed for 57 yards in the final period, including a 13-yard touchdown with 2:48 remaining.

Missed opportunities proved costly for the Horned Frogs, who led 16-7 in the first half and carried a 23-21 advantage into the fourth quarter.

Kenny Hill threw a pair of touchdown passes to John Diarse and also ran for a third score.

SCORE BY QUARTERS	1	2	3	4	F
GEORGIA	7	7	7	10	31
TCU	9	7	7	0	23

#### **SCORING SUMMARY**

First C	luarter	
UGA	Michel 4-yard run (Blankenship kick), 9:32	0-7
TCU	Hatfield 40-yard field goal, 0:44	3-7
TCU	Hill 10-yard run (Hatfield kick failed), 0:02	9-7
Secon	d Quarter	
TCU	Diarse 10-yard pass from Hill (Hatfield kick), 9:15	16-7
UGA	Michel 33-yard pass from Eason (Blankenship kick), 1:13	16-14
Third	Quarter	
UGA	Wims 4-yard pass from Eason (Blankenship kick), 7:08	16-21
TCU	Diarse 9-yard pass from Hill (Hatfield kick), 2:07	23-21
Fourth	Quarter	
UGA	Blankenship 30-yard field goal, 13:27	23-24
UGA	Chubb 13-yard run (Blankenship kick), 2:48	23-31

	TEAM STA	TISTICS
CATEGORY	UGA	TCU
First Downs	17	17
Rushes-Yards	44-248	39-175
Passing Yards	164	146
Passes Comp-Att-Int	12-21-0	18-28-0
Total Offense Plays-Yards	65-412	67-321
Punt Returns-Yards-TDs	2-1-0	0-0-0
Kickoff Returns-Yards-TDs	5-76-0	5-149-0
Interception Returns-Yards-TDs	0-0-0	0-0-0
Punts (Number-Avg)	5-34.8	3-40.3
Fumbles-Lost	2-1	2-2
Penalties-Yards	7-45	2-10
Possession Time	33:24	26:36
Third-Down Conversions	7 of 14	6 of 14
Fourth-Down Conversions	1 of 1	1 of 2
Sacks By (Number-Yards)	5-30	3-20

#### INDIVIDUAL STATISTICS

UGA - Chubb 17-142; Michel 15-87; Ramsey 1-11; Eason 6-7; McKenzie 1-3; Herrien 2-1; TEAM 2-minus 3. TCU - Hicks 15-88; Hill 17-72; Anderson 4-12; Turpin 2-3; Olonilua 1-0.

**PASSING** 

UGA - Eason 12-21-0-164.

TCU - Hill 18-27-0-146; Diarse 0-1-0-0.

UGA - McKenzie 4-103; Wims 3-11; Michel 2-39; Nauta 2-8; Godwin 1-3.

TCU - Hicks 5-21; Graham 3-37; Stewart 3-29; White 2-21; Diarse 2-19; Slanina 1-10; Johnson 1-6; Anderson 1-3.









## AMON G. CARTER STADIUM RECORDS (ALL-TIME)

LIDOT	DOWNE	
-IK9I	DOWNS	TCLL vo. Toyon Took 1000
۱	35	TCU vs. Texas Tech, 1991 TCU vs. West Virginia, 2019 TCU vs. South Dakota State, 2010
۷	35	TCU vs. South Dakota State, 201
4	33	TCU vs. lowa State, 2014
	33	TCU vs. Samford, 201
	33	Texas A&M vs. TCU, 199
7.	32	TCU vs. Texas Tech, 2014
	32	TCU vs.Utah, 2009
	32	Northwestern vs. TCU, 2004
	32	TCU vs. Kansas State, 1984
	32	Baylor vs. TCU, 198
12.	31	TCU vs. Texas, 201
	31	TCU vs. New Mexico, 1993
	31	TCU vs. Tulane, 198
	31	SMU vs. TCU, 1989
	S RUSHING	
1	606	Texas A&M vs. TCU, 1977 (59 carries
2	504	TCU vs. BYU, 1987 (64 carries
3	475	TCU vs. UTEP, 1999 (61 carries
4	467	SMU vs. TCU, 1985 (72 carries TCU vs. Kansas State, 1984 (69 carries
5	463	ICU vs. Kansas State, 1984 (69 carries
6	444	Arkansas vs. TCU, 1989 (63 carries
/	436	TCU vs. UTA, 1970 (51 carries TCU vs. Rice, 1984 (59 carries
δ 9	425 401	TCU vs. Rice, 1984 (59 carries TCU vs. Austin College, 1932 (54 carries
	S PASSING	-
1 <b>AND</b> .	525	TCU vs. lowa State, 2014
2	524	Houston vs. TCU, 198
3	513	Northwestern vs. TCU, 2004
4	480	TCU vs. Texas Tech, 201
5	454	TCU vs. SMU, 201
6	449	TCU vs. OU 201
7	439	TCU vs. South Dakota State, 201
8	429	Houston vs. TCU 199
9.	419	Houston vs. TCU, 199 TCU vs. Texas Tech, 199
10.	415	TCU vs. Oklahoma State, 201
	415	North Carolina vs. TCU, 199
12.	408	TCU vs. Baylor, 198
13	403	TCU vs. Stephen F. Austin , 201
14	394	TCU vs. West Virginia, 201
15	389	TCU vs. West Virginia, 201
YARD	S TOTAL OF	FENSE
1	/85	TCU vs. Texas Tech, 201- (305 rush, 480 pass
2	722	(303 1031, 460 pass TCU vs. lowa State, 201
۷		(197 rush, 525 pass
3	720	TCU vs. SMU, 201
o	,20	(266 rush, 454 pass
4.	687	Texas A&M vs. TCU, 197
		(606 rush, 81 pass
5.	676	TCU vs. Oklahoma State, 2014
		(261 rush, 415 pass
6.	667	TCU vs. Rice, 198
		(425 rush, 242 pass
7.	662	TCU vs. South Dakota State, 201
		(223 rush, 439 pass
8	658	Arkansas vs. TCU, 1970
		(354 rush, 304 pass
9	637	Northwestern vs. TCU, 2004
	_	(124 rush, 513 pass
10	636	SMU vs. TCU, 198
		(467 rush, 169 pass
11	627	TCU vs. Stephen F. Austin
		(224 rush, 403 pass
	624	TCU vs. San Diego State, 2000
12	024	
12	024	(275 rush, 349 pass
		(275 rush, 349 pass

IN	DIVID	UAL
ΥA	RDS RUSH	HING
1.	406*	La Dainian Tomlinson,
		vs. UTEP, 1999 (43 carries)
2.	305	La Dainian Tomlinson,
		vs. UTEP, 2000 (33 carries)
3.	300	La Dainian Tomlinson,
4.	294	La Dainian Tomlinson,  vs. Hawai'i, 2000 (49 carries)
5.	287	Lonta Hobbs,
6.	247	vs. Memphis, 2002 (33 carries) Bobby Davis,
7.	243	vs. UT-Arlington, 1970 (18 carries) La Dainian Tomlinson,
8.	239	vs. Northwestern, 2000 (39 carries)Kenneth Davis,
9.	231	vs. Kansas State, 1984 (29 carries) La Dainian Tomlinson,
		vs. Fresno State, 2000 (42 carries)John Dottley,
10.	230	vs. Mississippi, 1949 (22 carries) * NCAA record at time
	RDS PASS	
1.	513	Brett Basanez, Northwestern, 2004
2.	488	Andre Ware, Houston, 1989
3.	460	Trevone Boykin vs. Iowa State, 2014
4.	454	Trevne Boykin vs. SMU, 2015
5.	449	Kenny Hill vs. Oklahoma, 2016
6.	439	Kenny Hill vs. South Dakota State, 2016
7.	433	Trevone Boykin vs. Texas Tech, 2014
8	429	David Klingler, Houston, 1991
9	419	Savid Halliger, Headed I, 1990
10	415	Chris Keldorf, North Carolina, 1997
11	410	Trevone Boykin vs. Oklahoma State, 2014
12	408	Steve Stamp vs. Baylor, 1980
12.	301	Casey Pachall vs. West Virginia, 2013
14	382	Jon Denton, UNLV, 1996
15.	362	Soft Benton, GNEV, 1330
VA		WANG.
	RDS RECE	
		Dennis Northcutt, Arizona, 1999 (10 receptions)
2.	226	Jimmy Young vs. Wyoming, 2008 (5 receptions)
3.	225	Josh Doctson vs. Oklahoma State, 2014 (7 receptions)
4.	210	Taj Williams vs. Oklahoma, 2016
5.	202	(5 receptions) Jonathan Fields, Northwestern, 2004
	202	(8 receptions) James Maness vs. Rice, 1984
7.	194	(5 receptions)Manny Hazard, Houston, 1989
8.	184	(19 receptions) Josh Doctson vs. West Virginia, 2015
9.	180	(12 receptions) Richard Woodley vs. Texas Tech, 1990
		(18 receptions) Phillip Epps vs. Baylor, 1980
		(8 receptions)  Josh Doctson vs. SMU,2015
		(5 receptions)
		Paschal Volz, New Mexico, 1997 (9 receptions)
		Deante' Gray vs. Texas Tech, 2014 (4 receptions)
		Raymond Bonner, Baylor, 1992 (10 receptions)
15.	161	Mike Renfro vs. Baylor, 1976 (8 receptions)

LON	GEST P	LAYS
	ROM SCRI	
1	95	Greg Hill, Texas A&M, 1993
2	93	King Hill, Rice, 1957
3	90	Donny Anderson, Texas Tech, 1964
		La Dainian Tomlinson vs. UTEP, 2000
	89	La Dainian Tomlinson vs. San Jose St., 1999
San6.Jose		23 carries) Tony Jeffery vs. Houston, 1987
	82	Kenneth Davis vs. North Texas, 1984
	82	Terry Orr, Texas, 1984
	82	Cy Leland vs. Abilene Christian, 1930
10	80	five times, last: Tomlinson vs. Tulsa, 1999
PASS	COMPLETION	ON
1	99	Scott Ankrom to James Maness, vs. Rice, 1984
2	95	Fred Mortensen to John Jefferson,
	00	Arizona State, 1975
		Trevone Boykin to Deante' Gray, vs. Texas Tech, 2014
4	89	Max Knake to Jimmy Oliver,
	89	vs. Texas Tech, 1994 Doug Samuels to Eric McPherson,
	00	Utah State, 1981 Rodney Allison to Brian Nelson,
		Texas Tech 1976
7	86	Leon Clay to Stephen Shipley, vs. Air Force, 1989
	86	Cody Carlson to Derrick McAdoo, vs. Baylor, 1986
DUNT	YARDAGE	,.,
		Carl Knox vs. Oklahoma State, 1947
j. —	J4 01	Doug Charar CMII 1057
2	01	Dave Sherer, SMU, 1957 Clinton Parson, Rice, 1990
J	80	UIInton Parson, Rice, 1990
4	18 77	Grassy Hinton vs. Abilene Christian, 1930 Chris Becker vs. Baylor, 1986
	RETURNS	Lawrence Elkins, Baylor, 1962
۱	92	LdWIEICE EIKIIS, DdyIUI, 1302
2	89	Jerry Levias, SMU, 1968
3	84	La Douphyous Mc Calla, Rice, 1997
		Arthur Whittington, SMU, 1974
5	83	Jim Lucas vs. Rice, 1943
	FF RETURN	
		Phillip Epps vs. Rice, 1978
2		Greg McCoy vs. UNLV, 2011
		Carl Swierc, Rice, 1973
	98	Kim Phillip, North Texas, 1986
		LaTarence Dunbar vs. Houston, 2002
6	94	Greg McCoy vs. ULM, 2011
7	85	Aaron Brown vs. Wyoming, 2008
	85	Red Oliver vs. Austin College, 1932
	85	B. Spearman vs. Abilene Christian, 1930
	CEPTION R	
1	100	Bill Hobbs, Texas A&M, 1967
2	99	Quincy Butler vs. Southern Miss, 2004
3	97	Kenny Bryant, Oregon, 1977
4	92	Bill Conaster, Texas A&M, 1969
5.	82	Anthony Hickman vs. New Mexico, 1991
		Billy Fondren vs. Texas, 1968
	GOALS	
1	57	Jaden Oberkrom vs. West Virginia, 2015
	57	Michael Reeder vs. UTEP, 1996
3	56	Steve Mormon vs. Oregon, 1977
	56	Mike Dean, Texas, 1974

## **TEAM OFFENSE RECORDS (ALL-TIME)**

OLLLIAZIAL	PLAYS-GAME	
	vs. San Diego State	2007 (69 R. 42 I
2 110	at Oklahoma State	2015 (52 R, 58 I
3103	at Texas Tech	2015 (47 R, 56 I
4100	vs. Houston vs. Texas Tech	1990 (21 R, 79 I
6 97	vs. lexas lectivs. East Carolina	1990 (33 R, 65 L)
OFFENSIVE	PLAYS-SEASON	
1 1,078		
2 1,038		_2014 (509 R, 529 I
3 1,017		2007 (574 K, 443 I
5. 1.008		2003 (659 R. 349 I
6991		_2016 (488 R, 503 I
7931		_ 2010 (600 R, 331 I
		2003 (333 11, 320 1
1. 785	NSE-GAME Texas Tech	Oct. 25, 201
2782	at Houston at Texas Tech	Oct. 25, 200
3 750	at Texas Tech	Sept. 26, 20
4 736	at Houston	Nov. 3, 199
5 720	lowa State SMU at San Diego State	Dec. 6, 20
7 694	at San Diego State	Sept. 19, 20 Nov. 24, 200
8. 688	at Baylor	Nov. 5, 20
9 677	at Utah State	Sept. 15, 198
10676	Oklahoma State	Oct. 18, 201
	TAL OFFENSE-GAME	Oat 10 10
1 10 2. 11	at Texas A&M at Arkansas	Oct. 7, 193
3. 18	vs. Mississippi State	Oct. 24, 193
4. 65	at Arkansas	Oct. 2, 198
571	vs. Texas	Nov. 17, 196
6 72	at Clemson	Oct. 23, 196
/ /8	at Alabama at Arkansas	UCT. 25, 197
46,021 5 5,937		201 200
7. 5.581		200
8 5,477		200
	TAL OFFENSE–SEASON	20
		194
FIRST DOW	NS-GAME	
1 39	vs. San Diego State at Texas Tech	Oct. 4, 200
3 36	at Oklahoma State	οερι. 20, 20 Nov. 7, 20
36	at Houston	Oct. 25, 200
36	vs. Texas Techvs. South Dakota State	Nov. 10, 199
6 35	vs. South Dakota State_	Sept. 3, 201
25	vvest virginia	Uct. 29, 20
o 34 q 22	at Baylor vs_lowa State	INUV. 3, 20 Dec 6 201
33 2 33	vs. Iowa Statevs. Samford	Aug 30 20
33	at Colorado State	Nov. 25, 200
	RST DOWNS-GAME	
		Oct. 24, 193
1 0	vs. Mississippi State	Oct 2 100
1 0 2 2	at Arkansas	Oct. 2, 198
1 0 2 2 2	vs. Mississippi State at Arkansas at Clemson vs. Texas A&M	Oct. 2, 198 Oct. 23, 196
1 0 2 2 2	at Arkansas at Clemson	Oct. 2, 198 Oct. 23, 196
1 0 2 2 2 2 <b>FIRST DOW</b> 1. 358	at Arkansas at Clemson vs. Texas A&M  NS-SEASON	Oct. 2, 198 Oct. 23, 196 Oct. 16, 194
1 0 2 2 2 2 2 <b>FIRST DOW</b> 1 358 2 331	at Arkansas at Clemson vs. Texas A&M  NS-SEASON	Oct. 2, 198 Oct. 23, 196 Oct. 16, 194  20' 20'
1 0 2 2 2 2 <b>FIRST DOW</b> 1 358 2 331 3. 327	at Arkansas at Clemson vs. Texas A&M  NS—SEASON	Oct. 2, 198 Oct. 23, 196 Oct. 16, 194  20' 20' 20'
1. 0 2. 2 2 2 <b>FIRST DOW</b> 1. 358 2. 331 3. 327 4. 311	at Arkansas at Clemson vs. Texas A&M  NS-SEASON	Oct. 2, 198 Oct. 23, 196 Oct. 16, 194  20' 20' 20'
1 0 2 2 2 2 2 FIRST DOW 1 358 2 331 3 327 4 311 FEWEST FIF	at Arkansas at Clemson vs. Texas A&M  NS—SEASON	Oct. 2, 198 Oct. 23, 196 Oct. 16, 194  20' 20' 20' 20' 20'

FIRST DOWNS BY PENALTY-SEASON 1 33	
FEWEST FIRST DOWNS BY PENALTY—S 1 3	
RUSHING	
<b>CARRIES-GAME</b> 1 78vs. SMU	
FEWEST CARRIES—GAME  1 16vs. Oklahoma	Sept. 4, 1993
CARRIES-SEASON 1. 659	
FEWEST CARRIES – SEASON 1 249	
RUSHING YARDS-GAME	
1 508at Tulane	Sept. 13, 1986
2504vs. BVU	Sept. 19, 1987
3 494	Sept. 15, 1984
3. 494 at Utah State 4. 475 vs. UTEP 5. 463 vs. Kansas State	INUV. ZU, 1995
6 436vs. UT-Arlington	Sent 12 1970
7431at Baylor	Nov. 5, 2016
8 429at Rice	Oct. 10, 1987
8429at Rice	Oct. 13, 1984
10 420at Baylor	Oct. 24, 1987
FEWEST RUSHING YARDS-GAME	0 . 40 4074
1	Uct. 19, 1974
246at Arkansas 343vs. Texas	Uct. 7, 1933 Nov 15, 1980
<ol> <li>4. −33 vs. Texas</li> </ol>	Nov. 18. 1978
526 vs. Texas A&M	Dec. 28, 200
5	Nov. 25, 1978
710at Georgia	Sept. 27, 1980
8 – 7 at Texas	Nov. 17, 1945
RUSHING YARDS-SEASON	400
13,241 2 3,216	1987
3 3,126	1984
43,114	2009
FEWEST RUSHING YARDS-SEASON 1 649	1943
YARDS PER CARRY-GAME	
1 10.5at Kansas State  FEWEST YARDS PER CARRY-GAME	
11.5vs. Texas	Nov. 15, 1980
YARDS PER CARRY—SEASON 1 6.5	1955
FEWEST YARDS PER CARRY-SEASON	10.43
12.6 RUSHING TOUCHDOWNS-GAME	1343
1. 9 vs. Tennessee Tech	Sept. 11, 2010
9 vs New Mexico	Nov 27 2010
37vs. New Mexico 7vs. Texas State	Oct. 22, 201
7vs. Iexas State 7vs. Stephen F. Austin	Sept. 19, 2009
7 vs. Stephen F. Austin	აৼμι. ច, ՀՍՍԾ Nov 20 1000
7vs. UTEP 7vs. Austin College	Oct. 22, 1932
RUSHING TOUCHDOWNS-SEASON	
1 39 39	2015 2008
3 38	201
FEWEST RUSHING TOUCHDOWNS-SEA	
RUSHING FIRST DOWNS—GAME  1 32vs. Kansas State	
1 02vs. Nalisas State	осрі. 22, 1304

FEWEST RUSHING FIRST DOWNS-GAME

\_ 7 times

DI	IGNING EI	RST DOWNS-SEASON	
			2010
2	164		2009
3	. 155		2008
4	149		2006
5			
	145		1984
FE	WEST RU	SHING FIRST DOWNS-SEASON	
1	31		1943
_		_	
P	ASSIN	G	
PA	SSING AT	TTEMPTS-GAME	
1	79	at HoustonNov.	3, 1990
2	72	vs. Texas TechNov.	10, 1990
3	ნხ	at Oklahoma StateOct.	2, 1993
4	50	vs. East Carolina Oct. ; vs. Arkansas Sept.	3U, ZUUI 10. 2016
J	50 58	at Oklahoma State Nov	7 2015
	58	at Oklahoma State         Nov           vs. West Virginia         Nov.           at Kansas         Sept.	2. 2013
8	. 57	at Kansas Sept.	14, 1995
9	56	at Texas TechSept. 2	26, 2015
10	54	at Texas Tech Sept. 2 vs. Washington State Sept	. 1, 1990
EE	WEST DV	SSING ATTEMPTS-GAME	
		vs. Baylor Nov.	3, 1956
	1	vs. RiceNov. 2	25, 1944
3	2	vs. KansasSept. 2	20, 1947
4	3	vs. Ohio StateSept. 2	28, 1957
	3	vs. Texas Nov.	18, 1944
6	4	at BaylorNov.	2, 1957
	4	vs. Kansas Sept.	19, 1953
		TTEMPTS-SEASON	2014
		SSING ATTEMPTS-SEASON	1955
CC	MPLETIO	NS-GAME	
1	44	at HoustonNov.	3, 1990
2	. 40	vs. West Virginia Nov.	2, 2013
3	37	at Oklahoma State Sept.	21, 1991
4	36	ArkansasSept.	10, 2016
0	35 35	at Oklahoma State Nov.	. 7, 2015 26, 2015
7	36	vs. Texas Tech Nov.	20, 2013 10, 1990
8	. 33	vs. West Virginia Oct. 2	29, 2015
	33	vs. Iowa State Dec.	6, 2014
	33	vs. Samford Aug. 3	30, 2014
		vs. SMUSept. 2	
	33	at Oklahoma State Oct.	2, 1993
		MPLETIONS-GAME	7 times
		ONS-SEASON	2015
1	320		2013
3	323 295		2014 2016
4	259		_ 2007
		MPLETIONS-SEASON	
ΛТ	TEMPTO	WITHOUT AN INCOMPLETION-GA	ME
AI 1	1EWIP 13 17*	vs. Grambling State Sept. * NCAA	NVIE 8 2012
	',	* NCAA	Record
PA	SSING YA	ARDS-GAME	
1	690	at HoustonNovNovDec.	3, 1990
2	525	vs. Iowa StateDec.	6, 2014
3	. 503	at Texas Tech Sept. 2	6. 2015
4	480	vs. Texas Tech Oct. 2 at Boise State Nov.	2014
5 D	4/3	at buse stateNov.	14, ZUII
7	434	vs. SMU         Sept. 1           vs. Oklahoma         Oct.           at Oklahoma State         Nov.	1 2016
7	445	at Oklahama Stata Nov	7. 2015
8		at Ukiai Ui ia State 1909.	
U	444	at lowa State Oct.	17, 2015
9	444 419	at lowa State Oct.  vs. Texas Tech Nov.  vs. Oklahoma State Oct. 1	17, 2015 10, 1990

### **TEAM OFFENSE RECORDS (ALL-TIME)**

1. \_\_\_\_ 240 \_

					D-SEASON	
	SING YARDS-GAME		1	604		20
ı	7 times, last at Ohio State	Sept. 28, 1957	2	54/		21
			J	341 521		21
PASSING YAR		2245				
ı 4,51/ 2. 4 240		2015 2014			S SCORED-SEA	
		2014				19
1 452	SING YARDS-SEASON	1957	TOUCI	HDOWNS	SCORED-GAME	in Sept. 12, 2
				10	ve Toyas Toch	Oct 25 20
	CHDOWNS_GAME	0 / 05 0014		10	vs. New Mexico	Oct. 22, 2
1 /	vs. Texas Tech _vs. Texas	Oct. 25, 2014		10	vs. Austin College	Oct. 22, 19
3. 5	vs. Oklahoma	Oct. 1, 2016	5	9	at New Mexico_	Oct. 23, 24 Oct. 22, 19 Oct. 22, 19 Nov. 27, 21 Sept. 11, 21
5	vs. SMUvs. Stephen F. Austin	Sept. 19, 2015		9	vs. lennessee lec	h Sept. 11, 20
5	vs. Stephen F. Austin	Sept. 19, 2015		9	vs. Stephen r. Aus	Sept. 15, 19
5	vs. Boise Statevs. San Diego State	Nov. 12, 2011		J	ut otali otato	обра. 13, 16
5	vs. San Diego State at Houston	Nov. 18, 2006	TOUCH	HDOWNS	SCORED-SEAS	ON
ນ 5	vs. UT-Arlington	Sent 19 1981	1	77		20
5	vs. Rice	Nov. 20, 1965	2	73		20
			3	/0		2
	CHDOWNS-SEASON		5	05 65		
1 39		2015				
2 3/		2014			HDOWNS SCORE	
3 29 4 26		2010 2012				19
5. 25		2011	FIFTE	COALO -	TTEMPTED-GA	BAE .
6. 24		2009	FIELD	GUALS A	ILLINIPTED-GA	Oct 20 2012 (mode
24		1990	2	o 5	vs. lexas lecii vs. Cincinnati	Oct. 20, 2012 (made Nov. 15, 2003 (made
821		2004		5	at Cincinnati	Nov. 15, 2003 (made Sept. 2, 2002 (made Nov. 13, 1965 (made
9 19		1938		5	at Texas	Nov. 13, 1965 (made
PASSES INTER	RCEPTED-GAME					
1. 9	at Baylor at Texas A&M	Oct. 29, 1949	FIELD	GOALS A	TTEMPTED-SE	ASON
2 7	at Texas A&M	Oct. 15, 1966	]	34		2003 (made 2012 (made 2002 (made
7	at Texas	Nov. 13, 1943	Z	30		2012 (IIIdue
7_	vs. Baylor4 times	Nov. 22, 1930		00		2002 (made :
FEWEST PASS	RCEPTED-SEASON SES INTERCEPTED-SEA	SON	1 2	6 5 5	_vs. Texas Tech vs. Cincinnati at Cincinnati	Oct. 20, 2 Nov. 15, 20 Sept. 2, 20 MUSept. 23, 2
2 6		2010	4	4	11 times, last at SN	ЛUSept. 23, 20
2 7						
3 /		2011	EIEI D	GOALS	IADE_SEASON	
		2011			IADE-SEASON	2003 (attempted :
CONSECUTIVE	PASSES WITHOUT INT	ERCEPTION	1 2	28 23		2003 (attempted 2002 (attempted
CONSECUTIVE		ERCEPTION	1 2 3.	28 23 23		1995 (attempted
CONSECUTIVE 1125	PASSES WITHOUT INT	ERCEPTION	1 2 3.	28 23 23 22		1995 (attempted 2014 (attempted
1125 PASSING FIRS 1 24	E PASSES WITHOUT INT  T DOWNS-GAME  at Texas Tech	2011 FERCEPTION	1 2 3.	28 23 23 22 22		2003 (attempted 2002 (attempted 1995 (attempted 2014 (attempted 2012 (attempted 2007 (attempte
1125 PASSING FIRS 1 24	E PASSES WITHOUT INT	2011 FERCEPTION	1 2 3 4	28 23 23 22 22 22		1995 (attempted 2014 (attempted 2012 (attempted 2007 (attempted
CONSECUTIVE 1125  PASSING FIRS 124 24  FEWEST PASS	T DOWNS-GAME at Texas Tech vs. UT-Arlington SING FIRST DOWNS-GA	2011 TERCEPTION	1 2 3 4	28 23 _ 23 _ 22 _ 22 ST FIELD	GOALS MADE-	1995 (attempted 2014 (attempted 2012 (attempted 2007 (attempted SEASON
CONSECUTIVE 1125  PASSING FIRS 124 24 24  FEWEST PASS 10	T DOWNS—GAMEat Texas Techvs. UT-Arlington16 times, last: vs. Rice	2011 TERCEPTION	1 2 3 4 FEWE	28	GOALS MADE-	1995 (attempted 2014 (attempted 2012 (attempted 2007 (attempted SEASON
CONSECUTIVE 1125  PASSING FIRS 124 24 FEWEST PASS 10  PASSING FIRS	E PASSES WITHOUT INT  T DOWNS—GAME _at Texas Tech _vs. UT-Arlington SING FIRST DOWNS—GA16 times, last: vs. Rice T DOWNS—SEASON	2011 TERCEPTION	1 2 3 4 FEWE 1	28	GOALS MADE—S  FED—GAME  vs. Stephen F. Aus	1995 (attempted 2014 (attempted 2012 (attempted 2007 (attempted SEASON 7 times, last: 19 times, last: 19 times Sept. 12, 2
CONSECUTIVE  1125  PASSING FIRS  124  24  FEWEST PASS  10  PASSING FIRS  1190	E PASSES WITHOUT INT  ET DOWNS—GAMEat Texas Techvs. UT-Arlington SING FIRST DOWNS—GA16 times, last: vs. Rice ET DOWNS—SEASON	2011 TERCEPTION	1 2 3 4 FEWE 1	28	GOALS MADE—:  FED—GAME  _vs. Stephen F. Aus vs. Texas Tech	1995 (attempted : 2014 (attempted : 2014 (attempted : 2007 (attempted : 2007 (attempted : 2007 (attempted : 3007 (attemp
CONSECUTIVE 1125  PASSING FIRS 124 24  FEWEST PASS 10  PASSING FIRS 1190 2173	E PASSES WITHOUT INT  ET DOWNS-GAMEat Texas Techvs. UT-Arlington  SING FIRST DOWNS-GA16 times, last: vs. Rice		1 2 3 4 FEWE 1	28	GOALS MADE—S  FED—GAME _vs. Stephen F. Aus _vs. Texas Tech _vs. New Mexico	1995 (attempted 2014 (attempted 2014 (attempted 2007 (attempted 5EASON 7 times, last: 19 19 19 19 19 19 19 19 19 19 19 19 19
CONSECUTIVE 1125  PASSING FIRS 124 24  FEWEST PASS 10  PASSING FIRS 1190 2173 3150	E PASSES WITHOUT INT  ET DOWNS—GAMEat Texas Techvs. UT-Arlington SING FIRST DOWNS—GA16 times, last: vs. Rice ET DOWNS—SEASON		1 2 3 4 FEWE 1	28	GOALS MADE—S  FED—GAME _vs. Stephen F. Aus _vs. Texas Tech _vs. New Mexico	1995 (attempted : 2014 (attempted : 2014 (attempted : 2007 (attemp
CONSECUTIVE 1125  PASSING FIRS 124 24  EEWEST PASS 10  PASSING FIRS 1190 2173 3150 4147	E PASSES WITHOUT INT  ET DOWNS-GAMEat Texas Techvs. UT-Arlington SING FIRST DOWNS-GA16 times, last: vs. Rice ET DOWNS-SEASON		1	28 23 23 23 22 22 22 22 27 10	GOALS MADE—;  FED—GAME  _vs. Stephen F. Aus  _vs. Texas Tech  _vs. New Mexico  _vs. Austin College  FED—SEASON	1995 (attempted : 2014 (attempted : 2012 (attempted : 2007 (attemp
CONSECUTIVE 1125  PASSING FIRS 124  FEWEST PASS 10  PASSING FIRS 1190 2173 3150 4147  FEWEST PASS	E PASSES WITHOUT INT  ET DOWNS-GAMEat Texas Techvs. UT-Arlington SING FIRST DOWNS-GA16 times, last: vs. Rice ET DOWNS-SEASON		1 2 3 4 PATS 1 PATS 1 PATS 1 PATS 1 PATS 1.	282322222200	GOALS MADE—S  FED—GAME  _vs. Stephen F. Aus  vs. Texas Tech  _vs. New Mexico  vs. Austin College  FED—SEASON	1995 (attempted : 2014 (attempted : 2014 (attempted : 2007 (attemp
CONSECUTIVE 1125  PASSING FIRS 124  FEWEST PASS 10  PASSING FIRS 1190 2173 3150 4147  FEWEST PASS	E PASSES WITHOUT INT  T DOWNS-GAMEat Texas Techvs. UT-Arlington  SING FIRST DOWNS-GA16 times, last: vs. Rice T DOWNS-SEASON		1	28 23 23 22 22 22 25	GOALS MADE—S  FED—GAME  _vs. Stephen F. Aus _vs. Texas Tech _vs. New Mexico _vs. Austin College  FED—SEASON	1995 (attempted 2014 (attempted 2014 (attempted 2007 (attempted 5EASON 7 times, last: 19 oct. 25, 2 oct. 22, 19 oct. 22, 20 oct. 22, 19 oct. 22, 19 oct. 22, 20 oct. 22, 19 oct. 22, 20 oct. 22, 19 oct. 22, 20 oc
CONSECUTIVE 1125  PASSING FIRS 124  FEWEST PASS 10  PASSING FIRS 1190 2173 3150 4147  FEWEST PASS 120	E PASSES WITHOUT INT  T DOWNS-GAMEat Texas Techvs. UT-Arlington  SING FIRST DOWNS-GA16 times, last: vs. Rice  T DOWNS-SEASON  SING FIRST DOWNS-SE		1	28 23 23 22 22 22 25	GOALS MADE—S  FED—GAME  _vs. Stephen F. Aus _vs. Texas Tech _vs. New Mexico _vs. Austin College  FED—SEASON	1995 (attempted 2014 (attempted 2014 (attempted 2007 (attempted SEASON 7 times, last: 19
CONSECUTIVE 1125  PASSING FIRS 1 24  FEWEST PASS 1 0  PASSING FIRS 1 190 2 173 3 150 4 147  FEWEST PASS 1 20  SCORING	E PASSES WITHOUT INT  ET DOWNS-GAMEat Texas Techvs. UT-Arlington  SING FIRST DOWNS-GA16 times, last: vs. Rice ET DOWNS-SEASON  SING FIRST DOWNS-SE		1	28	GOALS MADE—S  FED—GAME  vs. Stephen F. Aus  vs. Texas Tech  vs. New Mexico  vs. Austin College  FED—SEASON	1995 (attempted 2014 (attempted 2014 (attempted 2007 (attempted SEASON 7 times, last: 19
CONSECUTIVE 1125 PASSING FIRS 1 24 24 FEWEST PASS 1 0 PASSING FIRS 2 173 2 173 3 150 4 147 FEWEST PASS 1 20  SCORING POINTS SCORI	E PASSES WITHOUT INT  ET DOWNS-GAMEat Texas Techvs. UT-ArlingtonSING FIRST DOWNS-GA16 times, last: vs. Rice ET DOWNS-SEASON  SING FIRST DOWNS-SE  SING FIRST DOWNS-SE		1	28	GOALS MADE—S  IED—GAMEvs. Stephen F. Aus _vs. Texas Techvs. New Mexico _vs. Austin College  IED—SEASON	1995 (attempted 2014 (attempted 2014 (attempted 2007 (attempted SEASON 7 times, last: 15
CONSECUTIVE 1125 PASSING FIRS 124 FEWEST PASS 10 PASSING FIRS 1190 2173 3150 4147 FEWEST PASS 120  SCORING POINTS SCORING 182	E PASSES WITHOUT INT  ET DOWNS—GAMEat Texas Techvs. UT-ArlingtonSING FIRST DOWNS—GA16 times, last: vs. RiceST DOWNS—SEASON  ET DOWNS—SEASON  EING FIRST DOWNS—SE  ED—GAMEvs. Texas Tech		1	28	GOALS MADE—S  FED—GAME  vs. Stephen F. Aus  vs. Texas Tech  vs. New Mexico  vs. Austin College  FED—SEASON   AME  vs. Stephen F. Aus	1995 (attempted 2014 (attempted 2014 (attempted 2007 (attempted 2007 (attempted SEASON 7 times, last: 15 ctin Sept. 12, 2 Oct. 25, 2 Oct. 22, 15 ctin Sept. 12, 2 2 2 2 2 2 2 2 2 2 2 2 2 2 2 2 2 2
CONSECUTIVE 1125 PASSING FIRS 124 FEWEST PASS 10 PASSING FIRS 1190 2173 3150 4147 FEWEST PASS 120  SCORING POINTS SCORI 182 270	E PASSES WITHOUT INT  ET DOWNS—GAMEat Texas Techvs. UT-ArlingtonSING FIRST DOWNS—GA16 times, last: vs. Rice ET DOWNS—SEASON  SING FIRST DOWNS—SE  ED—GAMEvs. Texas Techvs. Stephen F. Austin		PATS / 1 2 3 4 PATS / 1 2 3 4 PATS / 1 2 3 4 PATS / 1 3 4 PATS / 3 4 9 3 4 9 3 4 9 3 4 9 3	28	GOALS MADE—S  FED—GAME  vs. Stephen F. Aus vs. Texas Tech  vs. New Mexico  vs. Austin College  FED—SEASON   AME  vs. Stephen F. Aus vs. Texas Tech vs. New Mexico	1995 (attempted 2014 (attempted 2014 (attempted 2017 (attempted 2007 (attempted 5EASON 7 times, last: 15
CONSECUTIVE 1125 PASSING FIRS 124 24 FEWEST PASS 10 PASSING FIRS 1190 2173 3150 4147 FEWEST PASS 120  SCORING POINTS SCORI 182 270 36969	E PASSES WITHOUT INT  T DOWNS—GAMEat Texas Techvs. UT-Arlington  SING FIRST DOWNS—GA16 times, last: vs. Rice TT DOWNS—SEASON  SING FIRST DOWNS—SE  ED—GAMEvs. Texas Techvs. Stephen F. Austinvs. New Mexico		1	28	GOALS MADE—S  IED—GAME  _vs. Stephen F. Aus  vs. Texas Tech  _vs. New Mexico  vs. Austin College  IED—SEASON  AME  _vs. Stephen F. Aus  vs. Texas Tech  _vs. New Mexico  at New Mexico	1995 (attempted 2014 (attempted 2014 (attempted 2017 (attempted 2007 2007 2007 2007 2007 2007 2007 200
CONSECUTIVE 1125 PASSING FIRS 124 24 FEWEST PASS 10 PASSING FIRS 1190 2173 3150 4147 FEWEST PASS 120  SCORING POINTS SCORI 182 270 36969	E PASSES WITHOUT INT  ET DOWNS—GAMEat Texas Techvs. UT-ArlingtonSING FIRST DOWNS—GA16 times, last: vs. Rice ET DOWNS—SEASON  SING FIRST DOWNS—SE  ED—GAMEvs. Texas Techvs. Stephen F. Austin		1	28	GOALS MADE—S  FED—GAME  vs. Stephen F. Aus vs. Texas Tech  vs. New Mexico  vs. Austin College  FED—SEASON  AME  vs. Stephen F. Aus vs. Texas Tech  vs. New Mexico  at New Mexico  tys. South Dakota	1995 (attempted 2014 (attempted 2014 (attempted 2007 (attempted 2007 (attempted 5EASON 7 times, last: 19
CONSECUTIVE 1. 125 PASSING FIRS 1. 24 STANDARD STANDARD FEWEST PASS 1. 0 PASSING FIRS 1. 190 STANDARD STANDARD 2. 173 3. 150 4. 147 STANDARD FEWEST PASS 1. 20 SCORING POINTS SCORING 1. 82 STANDARD 2. 70 STANDARD 3. 69 STANDARD 4. 68 POINTS SCORING POINTS SCORING POINTS SCORING	E PASSES WITHOUT INT  T DOWNS—GAME  at Texas Tech  vs. UT-Arlington  SING FIRST DOWNS—GA  16 times, last: vs. Rice  T DOWNS—SEASON  SING FIRST DOWNS—SE  T DOWNS—SEASON  SING FIRST DOWNS—SE  SING FIRST DOWNS—SE  ED—GAME  vs. Texas Tech  vs. Stephen F. Austin  vs. New Mexico  vs. Austin College  ED—HALF (SINCE WORL		1	28	GOALS MADE—S  FED—GAME  vs. Stephen F. Aus  vs. New Mexico  vs. Austin College  FED—SEASON  AME  vs. Stephen F. Aus  vs. Texas Tech  vs. New Mexico  at New Mexico  vs. South Dakota  vs. Grambling Staf	1995 (attempted 2014 (attempted 2014 (attempted 2017 (attempted 2007 (attempted 2007 (attempted 5EASON 7 times, last: 15
CONSECUTIVE 1125 PASSING FIRS 124 FEWEST PASS 10 PASSING FIRS 1190 2173 3150 4147 FEWEST PASS 120  SCORING POINTS SCORI 182 270 369 468 POINTS SCORI 185 POINTS SCORI 145	E PASSES WITHOUT INT  T DOWNS—GAMEat Texas Techvs. UT-Arlington  SING FIRST DOWNS—GA16 times, last: vs. Rice TT DOWNS—SEASON  SING FIRST DOWNS—SE  ED—GAMEvs. Texas Techvs. Stephen F. Austinvs. New Mexicovs. Austin College  ED—HALF (SINCE WORL _vs. Texas Techvs. Texas Techvs. Texas Tech		1	28	GOALS MADE—  VS. Stephen F. Aus VS. Texas Tech VS. New Mexico VS. Austin College  FED—SEASON  AME VS. Stephen F. Aus VS. Texas Tech VS. New Mexico AIN Mexico VS. Grambling Stat VS. Grams State	1995 (attempted 2014 (attempted 2014 (attempted 2017 (attempted 2007 (attempte
CONSECUTIVE 1125 PASSING FIRS 1 24 FEWEST PASS 1 0 PASSING FIRS 1 190 2 173 3 150 4 147 FEWEST PASS 1 20  SCORING POINTS SCORI 1 82 2 70 3 69 4 68 POINTS SCORI 1 45 2 42 2 42	E PASSES WITHOUT INT  T DOWNS-GAMEat Texas Techvs. UT-Arlington  SING FIRST DOWNS-GA16 times, last: vs. Rice ET DOWNS-SEASON  SING FIRST DOWNS-SE  SING FIRST DOWNS-SE  ED-GAMEvs. Texas Techvs. Stephen F. Austinvs. New Mexicovs. Austin College  ED-HALF (SINCE WORLvs. Texas Techvs. Grambling State		1	28	GOALS MADE—S  FED—GAME  vs. Stephen F. Aus vs. Texas Tech  vs. New Mexico  vs. Austin College  FED—SEASON   AME  vs. Stephen F. Aus vs. Texas Tech  vs. New Mexico  at New Mexico  vs. South Dakota  vs. Grambling Stat vs. Texas State  vs. Stexphen F. Aus	1995 (attempted : 2014 (attempted : 2014 (attempted : 2017 (attempted : 2007 (attemp
CONSECUTIVE 1. 125 PASSING FIRS 1. 24 STANDARD STANDARD FEWEST PASS 1. 0 PASSING FIRS 1. 190 STANDARD STANDARD 2. 173 STANDARD 3. 150 STANDARD 4. 147 STANDARD FEWEST PASS 1. 20 SCORING POINTS SCORING 1. 82 STANDARD 2. 70 STANDARD 3. 69 STANDARD 4. 68 POINTS SCORING 1. 45 STANDARD POINTS SCORING	E PASSES WITHOUT INT  T DOWNS—GAME  at Texas Tech  vs. UT-Arlington  SING FIRST DOWNS—GA  16 times, last: vs. Rice  T DOWNS—SEASON  SING FIRST DOWNS—SE  T DOWNS—SEASON  SING FIRST DOWNS—SE  T DOWNS—SEASON  SING FIRST DOWNS—SE  ED—GAME  vs. Texas Tech  vs. New Mexico  vs. Austin College  ED—HALF (SINCE WORL  vs. Texas Tech  vs. Grambling State  vs. Stephon F Austin		1	28	GOALS MADE—S  IED—GAMEvs. Stephen F. Aus _vs. Texas Tech _vs. New Mexico _vs. Austin College  IED—SEASON  AMEvs. Stephen F. Aus _vs. Texas Tech _vs. New Mexico _vs. Rew Mexico _vs. South Dakota _vs. Grambling Staf _vs. Texas State _vs. Stephen F. Aus at SMU	1995 (attempted : 2014 (attempted : 2014 (attempted : 2017 (attempted : 2007 (attemp
CONSECUTIVE 1. 125 PASSING FIRS 1. 24 PASSING FIRS 1. 0 PASSING FIRS 1. 190 PASSING FI	E PASSES WITHOUT INT  T DOWNS—GAME  at Texas Tech  vs. UT-Arlington  SING FIRST DOWNS—GA  16 times, last: vs. Rice  T DOWNS—SEASON  SING FIRST DOWNS—SE  T DOWNS—SEASON  SING FIRST DOWNS—SE  T DOWNS—SEASON  SING FIRST DOWNS—SE  ED—GAME  vs. Texas Tech  vs. New Mexico  vs. Austin College  ED—HALF (SINCE WORL  vs. Texas Tech  vs. Grambling State  vs. Stephon F Austin		1	28	GOALS MADE—S  FED—GAME  vs. Stephen F. Aus  vs. Texas Tech  vs. New Mexico  vs. Austin College  FED—SEASON  AME  vs. Texas Tech  vs. Stephen F. Aus  vs. Texas Tech  vs. New Mexico  at New Mexico  at New Mexico  at New Mexico  south Dakota  vs. Gramabling Stat  vs. Gramas State  vs. Stephen F. Aus  at SMU  vs. Tulsa  at Utah State	1995 (attempted : 2014 (attempted : 2014 (attempted : 2017 (attempted : 2007 (attemp
CONSECUTIVE 1. 125 PASSING FIRS 1. 24 STANDARD STANDARD FEWEST PASS 1. 0 PASSING FIRS 1. 190 STANDARD STANDARD 2. 173 STANDARD 3. 150 STANDARD 4. 147 STANDARD FEWEST PASS 1. 20 SCORING POINTS SCORING 1. 82 STANDARD 2. 70 STANDARD 3. 69 STANDARD 4. 68 POINTS SCORING 1. 45 STANDARD POINTS SCORING	E PASSES WITHOUT INT  T DOWNS-GAMEat Texas Techvs. UT-Arlington  SING FIRST DOWNS-GA16 times, last: vs. Rice ET DOWNS-SEASON  SING FIRST DOWNS-SE  SING FIRST DOWNS-SE  ED-GAMEvs. Texas Techvs. Stephen F. Austinvs. New Mexicovs. Austin College  ED-HALF (SINCE WORLvs. Texas Techvs. Grambling State		1	28	GOALS MADE—S  FED—GAME  vs. Stephen F. Aus  vs. Texas Tech  vs. New Mexico  vs. Austin College  FED—SEASON  AME  vs. Texas Tech  vs. Stephen F. Aus  vs. Texas Tech  vs. New Mexico  at New Mexico  at New Mexico  at New Mexico  south Dakota  vs. Gramabling Stat  vs. Gramas State  vs. Stephen F. Aus  at SMU  vs. Tulsa  at Utah State	1995 (attempted : 2014 (attempted : 2014 (attempted : 2017 (attempted : 2007 (attemp

UMBLES		
UMBLES-GAM	E _vs. Memphis	Nov 30 2002 (lost
2 9	vs. North Texas	Oct. 18, 1986 (lost
9	at SMU	Nov. 28, 1964 (lost
UMBLES-SEAS	ON	1953 19
EWEST FUMBLI		1000, 100
1 11		20
2 12 3 14		20 19
		13
UMBLES LOST— 1. 6	at SMU	Nov. 6. 1964 (9 tota
6	at SMU at Texas Tech at Rice	_ Oct. 12, 1963 (7 tota
6	at Rice	_ Nov. 25, 1950 (8 tota
UMBLES LOST-		101
	ES LOST–SEASON	
2 5		200
3 6		20
PUNTING		
UNTS-GAME		
1 26	_at Hardin-Simmons	Oct. 4, 193
2 24	vs. Mississippi State_	Oct. 24, 193
o 1/ 17	vs. Santa Clara at Centenary	Dec. 12, 193 Oct. 28, 193
EWEST PUNTS-		
1 0	vs. Air Force	Oct. 23, 20
0	_at Colorado State	Nov. 25, 200
UNTS-SEASON	I	191
EWEST PUNTS-		100
		195
PENVITIES		
LIVALILLA		
	ЛF	
ENALTIES-GAN		_ Oct. 8, 1977 (174 yd
ENALTIES-GAN		_ Oct. 8, 1977 (174 yd Sept. 2, 2002 (102 yd
1 22 2 16 16	at Riceat Cincinnatiat Southern Miss	_ Oct. 8, 1977 (174 yd Sept. 2, 2002 (102 yd _ Dec. 7, 2001 (118 yd _ Sept. 5, 1999 (98 yd
ENALTIES – GAN  1. 22 2. 16 16 16 16 EWEST PENALT	at Rice at Cincinnati at Southern Miss vs. Arizona	_ Sept. 5, 1999 (98 yd <b>\LIZED-GAME</b>
ENALTIES – GAN 1. 22 2. 16 16 16 16 16  EWEST PENALT 1. 0	at Riceat Cincinnati_at Southern Missvs. Arizonaseveral times, last vs.	_ Sept. 5, 1999 (98 yd <b>\LIZED-GAME</b>
ENALTIES – GAN 1.	at Rice at Cincinnati at Southern Miss vs. Arizona  IES/YARDS PENA several times, last vs.	_ Sept. 5, 1999 (98 yd \LIZED-GAME UNLV20
ENALTIES – GAN  1.	at Riceat Cincinnatiat Southern Missvs. Arizona  TIES/YARDS PENAseveral times, last vs.	Sept. 5,1999 (98 yd \LIZED – GAME UNLV 20 2008 (1,000 yd 2001 (942 yd
ENALTIES – GAN  1.	at Riceat Cincinnatiat Southern Missvs. Arizona  IES/YARDS PENAseveral times, last vs.	Sept. 5,1999 (98 yd \LIZED – GAME UNLV 20 2008 (1,000 yd 2001 (942 yd
ENALTIES – GAN 1. 22 2 2. 16 16 16 16 16 16 16 16 16 16 16 16 16	at Riceat Cincinnatiat Southern Missvs. Arizona  TIES/YARDS PENAseveral times, last vs SON	Sept. 5,1999 (98 yd  ALIZED – GAME  UNLV 20  2008 (1,000 yd  2001 (942 yd  1999 (957 yd
ENALTIES – GAN 1.	at Riceat Cincinnatiat Southern Missvs. Arizona  TIES/YARDS PENAseveral times, last vs SON	Sept. 5,1999 (98 yd  ALIZED – GAME  UNLV 20  2008 (1,000 yd  2001 (942 yd  1999 (957 yd
ENALTIES – GAN 1.	at Rice at Cincinnati at Southern Miss vs. Arizona  TIES/YARDS PENA several times, last vs.  SON  TIES—SEASON  ED—GAME	Sept. 5,1999 (98 yd <b>LLIZED – GAME</b> UNLV 20  2008 (1,000 yd  2001 (942 yd  1999 (957 yd  1937, 194
ENALTIES – GAN 1. 22 2 2. 16 16 16 16 16 16 16 16 16 16 16 16 16	at Riceat Cincinnati_at Southern Missvs. Arizona  TIES/YARDS PENA _several times, last vs  SON	Sept. 5, 1999 (98 yd  \LIZED - GAME UNLV 20  2008 (1,000 yd  2001 (942 yd  1999 (957 yd  1937, 194  1977 (22 tota  1951 (13 tota
ENALTIES – GAN 1. 22 2 2. 16 16 16 16 16 16 16 17 15 15 17 17 17 17 17 17 17 17 17 17 17 17 17	at Riceat Cincinnatiat Southern Missvs. Arizona  TIES/YARDS PENAseveral times, last vsson  TIES—SEASON	Sept. 5, 1999 (98 yd  \text{NLIZED - GAME} UNLV 20  2008 (1,000 yd 2001 (942 yd 1999 (957 yd 1937, 194 1977 (22 tota 1951 (13 tota 1975 (11 tota 1975 (11 tota 1975 (11 tota 1975 (11 tota)
ENALTIES – GAN 1. 22 2. 16 16 16 16 EWEST PENALT 1. 0 ENALTIES – SEA 1. 115 2. 112 3. 108 EWEST PENALT 1. 20 ARDS PENALIZI 1. 174 2. 157 3. 150 4. 142	at Rice at Cincinnati at Southern Miss vs. Arizona ries/vs. Arizona ries/vs. Arizona ries/vs. Arizona ries/vs. Arizona ries/vs. Ason	Sept. 5, 1999 (98 yd  \text{NLIZED - GAME} UNLV 20  2008 (1,000 yd 2001 (942 yd 1999 (957 yd 1937, 194 1977 (22 tota 1951 (13 tota 1975 (11 tota 1975 (11 tota 1975 (11 tota 1975 (11 tota)
ENALTIES – GAN 1. 22 2 2. 16 16 16 16 16 16 16 16 16 16 16 16 16	at Riceat Cincinnati_at Southern Missvs. Arizona  TIES/YARDS PENAseveral times, last vs  SON	Sept. 5, 1999 (98 yd NLIZED — GAME UNLV202008 (1,000 yd2001 (942 yd1999 (957 yd1937, 1941977 (22 tota1951 (13 tota1975 (11 tota2000 (13 tota
ENALTIES – GAN 1. 22 16 16 16 16 16 16 16 16 17 115 115 12 112 108 112 108 112 108 112 157 157 157 157 157 157 157 157 142 1,000 1,000 974 974 974 974 974 974	at Rice at Cincinnati at Southern Miss vs. Arizona ries/vs. Arizona ries/vs. Arizona ries/vs. Arizona ries/vs. Arizona ries/vs. Ason	Sept. 5, 1999 (98 yd  \text{NLIZED - GAME} UNLV 20  2008 (1,000 yd 2001 (942 yd 1999 (957 yd 1937, 194  1977 (22 tota 1951 (13 tota 2000 (13 tota 2008 (115 penaltie 1977 (101 penaltie 1977 (101 penaltie

### **INDIVIDUAL RUSHING RECORDS (ALL-TIME)**

	INIAN IUI	VILINSON (1997	/-00)	
Year	Att.	Yards	Avg.	TD
1997	126	538	4.3	
1998	144	717	5.0	
1999	268	1,850	6.9	1
2000	369	2,158	5.8	2
Total	907	5,263	5.8	5
2. TONY	JEFFERY	(1984-87)		
Year	Att.	Yards	Avg.	TD
1984	165	840	5.1	
1985	176	695	3.9	
1986	122	861	7.1	
1987	202	1,353	6.7	
Total	665	3,749	5.6	3
	RE DAVIS (			
Year	Att.		Avg.	TD
1992	1	1	1.0	
1993	189	867	4.6	
1994	260	1,494	5.7	
1995	186	820	4.4	
Total	638	3,182	5.0	2
4. LONT	А НОВВЅ	(2002-06)		
Year	Att.	Yards	Avg.	TD
2002	157	1,029	6.6	1
2003	169	659	3.9	
2004	125	647	5.2	1
2005	18	71	3.9	
2006	145	665	4.6	
Total	614	3,071	5.0	3
5 KENN	IFTH DAVI	S (1982-85)		
Year	Att.	Yards	Avg.	TD
1982	113	549	4.9	10
1983	145	682	4.7	
1984	211	1,611	7.6	
1985	24	152	6.3	
Total	493	2,994	6.1	2
6. 2	2.783	Basil I	Vitchell. 1994-98	(547 att
7.	2,771	Robert	Merrill, 2003-05	(567 att
		Curtis N		
		Jin		
		Matthew		
RUSHIN	G YARDS-	-GAME		
	*406	L. Tomlins	son vs UTEP, 199	9 (43 att
2	343	Tony Jeffer Andre Davis vs.	ry vs. Tulane, 198	36 (16 att
3	325	_ Andre Davis vs. I	New Mexico, 199	94 (31 att
4.	305	L. Tomlinso _L. Tomlinson vs. S	on vs. UTEP, 200	0 (33 att
5.	300	L. Tomlinson vs. S	San Jose St., 199	9 (23 att
6.	294	L. Tomlinson	vs. Hawai'i, 200	0 (49 att
7.	287	L. Tomlinson Lonta Hobbs v	s. Memphis. 200	2 (33 att
8.	269	_L. Tomlinson vs. A	Arkansas St 199	9 (40 att
9	247	Bobby Da	avis vs IITA 197	70 (18 att
10	243 L	. Tomlinson vs. No	rthwestern, 200	0 (39 att
			*-NCAA reco	rd at tin
	G YARDS-			
1 ^2	2,158	La Dainian	Tomlinson, 2000	(369 att
2 ^1	,850	La Dainian	Tomlinson, 1999	(268 att
3	1,611	Ke	nneth Davis, 198	4 (211 att
		A		

	TEMPTS-	-GAME
		Tomlinson vs. Hawai'i, 2000 (294 yds)
2	43	Tomlinson vs. LITEP 1999 (406 vds)
3.	42	Tomlinson vs. Fresno St., 2000 (231 yds)
4.	41	Tomlinson vs. Rice, 2000 (200 yds) Tomlinson vs. Arkansas St., 1999 (269 yds)
5.	40	Iomlinson vs. Arkansas St., 1999 (269 yds)
7	40 . 30	Mike Luttrell vs. Rice, 1973 (137 yds) Tomlinson vs. Northwestern, 2000 (243 yds)
8	37	Ray McKown vs. Arkansas, 1952 (83 yds)
9.	36	Ross Montgomery vs. Baylor, 1968 (177 yds)
		Ross Montgomery vs. Baylor, 1967 (213 yds)
		-SEASON
ا. د	369	La Dainian Tomlinson, 2000 (2,158 yds) La Dainian Tomlinson, 1999 (1,850 yds)
۷. ع	260	Labalillari Torrillisori, 1999 (1,630 yds) Andre Davis, 1994 (1,494 yds)
4.	244	Arion Green, 2015 (1,272 yds)
5	211	Kenneth Davis 1984 (1 611 vds)
6.	209	Curtis Modkins, 1990 (893 yds)
7.	208	Mike Luttrell, 1973 (865 yds)
8.	203	Kyle Hicks, 2016 (1,042 yds)
9. 10	202	Tony Jeffery, 1987 (1,353 yds)
10.	201	Robert Merrill, 2003 (1,107 yds)
AT	TEMPTS-	-CAREER
		La Dainian Tomlinson, 1997-00 (5,263 yds)
2.	672	Curtis Modkins, 1989-92 (2,763 yds)
3.	665	Tony Jeffery, 1984-87 (3,749 yds)
4.	636	Andre Davis, 1992-95 (3,182 yds)
5.	614	Lonta Hobbs, 2002-06 (3,071 yds) Robert Merrill, 2003-05 (2,771 yds)
b. 7	567	
/. 8	50Z	Lindy Berry, 1946-49 (1,745 yds) Mike Luttrell, 1972-74 (2,312 yds)
9.	518	Basil Mitchell, 1994, 1996-98 (2,783 yds)
10.	527	Trevone Boykin, 2012-15 (2,049 yds)
		DUCHDOWNS-GAME
ا. د	b	La Dainian Tomlinson vs. UTEP, 1999 Kyle Hicks at Baylor, 2016
۷.	ɔ .	Tony Jeffery vs. Tulane, 1986
4.	4	Joseph Turner vs. San Diego State, 2007
	4	Jeff Ballard vs. New Mexico, 2005
	4.	Jeff Ballard vs. New Mexico, 2005 La Dainian Tomlinson vs. Hawai'i, 2000
	4.	Jeff Ballard vs. New Mexico, 2005 La Dainian Tomlinson vs. Hawai'i, 2000 La Dainian Tomlinson vs. Tulsa, 1999
	4 . 4 . 4	Jeff Ballard vs. New Mexico, 2005 La Dainian Tomlinson vs. Hawai'i, 2000 La Dainian Tomlinson vs. Tulsa, 1999 Andre Davis vs. New Mexico, 1993
	4. 4. 4.	Jeff Ballard vs. New Mexico, 2005 La Dainian Tomlinson vs. Hawai'i, 2000 La Dainian Tomlinson vs. Tulsa, 1999 Andre Davis vs. New Mexico, 1993 Ross Montgomery vs. Baylor, 1967
	4 4 4 4	Jeff Ballard vs. New Mexico, 2005 LaDainian Tomlinson vs. Hawai'i, 2000 LaDainian Tomlinson vs. Tulsa, 1999 Andre Davis vs. New Mexico, 1993 Ross Montgomery vs. Baylor, 1967 Jim Swink vs. Texas, 1955
	4 4 4 4 4	Jeff Ballard vs. New Mexico, 2005 La Dainian Tomlinson vs. Hawai'i, 2000 La Dainian Tomlinson vs. Tulsa, 1999 Andre Davis vs. New Mexico, 1993 Ross Montgomery vs. Baylor, 1967
	4. 4. 4. 4. 4.	Jeff Ballard vs. New Mexico, 2005 LaDainian Tomlinson vs. Hawai'i, 2000 LaDainian Tomlinson vs. Tulsa, 1999 Andre Davis vs. New Mexico, 1993 Ross Montgomery vs. Baylor, 1967
	4 4 4 4 4 4 5	Jeff Ballard vs. New Mexico, 2005 LaDainian Tomlinson vs. Hawai'i, 2000 LaDainian Tomlinson vs. Tulsa, 1999 Andre Davis vs. New Mexico, 1993 Ross Montgomery vs. Baylor, 1967 Jim Swink vs. Texas, 1955 Bobby Jack Floyd vs. Rice, 1950 Harold McClure vs. Texas, 1936
1.	4 4 4 4 4 4 4 4 4 4 4 4 4 4 4 4 4 4 4	Jeff Ballard vs. New Mexico, 2005 La Dainian Tomlinson vs. Hawai'i, 2000 La Dainian Tomlinson vs. Tulsa, 1999 Andre Davis vs. New Mexico, 1993 Ross Montgomery vs. Baylor, 1967 Jim Swink vs. Texas, 1955 Bobby Jack Floyd vs. Rice, 1950 Harold McClure vs. Texas, 1936  DUCHDOWNS—SEASON La Dainian Tomlinson, 2000
1.	4 4 4 4 4 5 <b>SHING TC</b> 22 18	Jeff Ballard vs. New Mexico, 2005 La Dainian Tomlinson vs. Hawai'i, 2000 La Dainian Tomlinson vs. Tulsa, 1999 Andre Davis vs. New Mexico, 1993 Ross Montgomery vs. Baylor, 1967 Jim Swink vs. Texas, 1955 Bobby Jack Floyd vs. Rice, 1950 Harold McClure vs. Texas, 1936  DUCHDOWNS—SEASON La Dainian Tomlinson, 2000 La Dainian Tomlinson, 1999
1. 2.	4 4 4 4 4 5 <b>SHING TC</b> 22 18	Jeff Ballard vs. New Mexico, 2005 LaDainian Tomlinson vs. Hawai'i, 2000 LaDainian Tomlinson vs. Tulsa, 1999 Andre Davis vs. New Mexico, 1993 Ross Montgomery vs. Baylor, 1967 Jim Swink vs. Texas, 1955 Bobby Jack Floyd vs. Rice, 1950 Harold McClure vs. Texas, 1936  DUCHDOWNS—SEASON LaDainian Tomlinson, 2000 LaDainian Tomlinson, 1999 Jim Swink, 1955 Kenneth Davis, 1984
1. 2. 4.	4 4 4 4 4 4 4 5 5 5 6 6 6 6 6 6 6 6 6 6	Jeff Ballard vs. New Mexico, 2005 La Dainian Tomlinson vs. Hawai'i, 2000 La Dainian Tomlinson vs. Tulsa, 1999 Andre Davis vs. New Mexico, 1993 Ross Montgomery vs. Baylor, 1967 Jim Swink vs. Texas, 1955 Bobby Jack Floyd vs. Rice, 1950 Harold McClure vs. Texas, 1936  DUCHDOWNS—SEASON La Dainian Tomlinson, 2000 La Dainian Tomlinson, 1999
1. 2. 4. 5.	4 4 4 4 4 4 4 4 4 4 4 4 5 18 18 18 18 18 18 18 18 18 18 18 18 18	Jeff Ballard vs. New Mexico, 2005 La Dainian Tomlinson vs. Hawai'i, 2000 La Dainian Tomlinson vs. Ilaswai'i, 2000 La Dainian Tomlinson vs. Tulsa, 1999 Andre Davis vs. New Mexico, 1993 Ross Montgomery vs. Baylor, 1967 Jim Swink vs. Texas, 1955 Bobby Jack Floyd vs. Rice, 1950 Harold McClure vs. Texas, 1936  DUCHDOWNS—SEASON La Dainian Tomlinson, 2000 La Dainian Tomlinson, 1999 Jim Swink, 1955 Kenneth Davis, 1984 Cy Leland, 1929 Kyle Hicks, 2016
1. 2. 4. 5.	4 4 4 4 4 4 4 4 4 4 4 4 4 4 4 1 8 1 1 1 1	Jeff Ballard vs. New Mexico, 2005 La Dainian Tomlinson vs. Hawai'i, 2000 La Dainian Tomlinson vs. Tulsa, 1999 Andre Davis vs. New Mexico, 1993 Ross Montgomery vs. Baylor, 1967 Jim Swink vs. Texas, 1955 Bobby Jack Floyd vs. Rice, 1950 Harold McClure vs. Texas, 1936  DUCHDOWNS—SEASON La Dainian Tomlinson, 2000 La Dainian Tomlinson, 1999 Jim Swink, 1955 Kenneth Davis, 1984 Cy Leland, 1929 Kyle Hicks, 2016 Matthew Tucker, 2011
1. 2. 4. 5.	\$\\\\\\\\\\\\\\\\\\\\\\\\\\\\\\\\\\\\\	Jeff Ballard vs. New Mexico, 2005 La Dainian Tomlinson vs. Hawai'i, 2000 La Dainian Tomlinson vs. Tulsa, 1999 Andre Davis vs. New Mexico, 1993 Ross Montgomery vs. Baylor, 1967 Jim Swink vs. Texas, 1955 Bobby Jack Floyd vs. Rice, 1950 Harold McClure vs. Texas, 1936  DUCHDOWNS—SEASON La Dainian Tomlinson, 2000 La Dainian Tomlinson, 1999 Jim Swink, 1955 Kenneth Davis, 1984 Cy Leland, 1929 Kyle Hicks, 2016 Matthew Tucker, 2011 Lonta Hobbs, 2002
1. 2. 4. 5.	\$\\\\\\\\\\\\\\\\\\\\\\\\\\\\\\\\\\\\\	Jeff Ballard vs. New Mexico, 2005
1. 2. 4. 5.	\$\\\\\\\\\\\\\\\\\\\\\\\\\\\\\\\\\\\\\	Jeff Ballard vs. New Mexico, 2005 La Dainian Tomlinson vs. Hawai'i, 2000 La Dainian Tomlinson vs. Tulsa, 1999 Andre Davis vs. New Mexico, 1993 Ross Montgomery vs. Baylor, 1967 Jim Swink vs. Texas, 1955 Bobby Jack Floyd vs. Rice, 1950 Harold McClure vs. Texas, 1936  DUCHDOWNS—SEASON La Dainian Tomlinson, 2000 La Dainian Tomlinson, 1999 Jim Swink, 1955 Kenneth Davis, 1984 Cy Leland, 1929 Kyle Hicks, 2016 Matthew Tucker, 2011 Lonta Hobbs, 2002
1. 2. 4. 5. 6.	# 4 4 4 4 4 4 4 4 4 4 4 4 4 4 4 4 4 4 4	Jeff Ballard vs. New Mexico, 2005 La Dainian Tomlinson vs. Hawai'i, 2000 La Dainian Tomlinson vs. Tulsa, 1999 Andre Davis vs. New Mexico, 1993 Ross Montgomery vs. Baylor, 1967 Jim Swink vs. Texas, 1955 Bobby Jack Floyd vs. Rice, 1950 Harold McClure vs. Texas, 1936  DUCHDOWNS—SEASON La Dainian Tomlinson, 2000 La Dainian Tomlinson, 1999 Jim Swink, 1955 Kenneth Davis, 1984 Cy Leland, 1929 Kyle Hicks, 2016 Matthew Tucker, 2011 Lonta Hobbs, 2002 Richard Oliver, 1932 ^-Led Nation  DUCHDOWNS—CAREER
1. 2. 4. 5. 6. <b>RU</b> 1.	# 4 4 4 4 4 4 4 4 4 4 4 4 4 4 4 4 4 4 4	Jeff Ballard vs. New Mexico, 2005 La Dainian Tomlinson vs. Hawai'i, 2000 La Dainian Tomlinson vs. Tulsa, 1999 Andre Davis vs. New Mexico, 1993 Ross Montgomery vs. Baylor, 1967 Jim Swink vs. Texas, 1955 Bobby Jack Floyd vs. Rice, 1950 Harold McClure vs. Texas, 1936  DUCHDOWNS—SEASON La Dainian Tomlinson, 2000 La Dainian Tomlinson, 1999 Jim Swink, 1955 Kenneth Davis, 1984 Cy Leland, 1929 Kyle Hicks, 2016 Matthew Tucker, 2011 Lonta Hobbs, 2002 Richard Oliver, 1932 A-Led Nation  DUCHDOWNS—CAREER La Dainian Tomlinson, 1997-00
1. 2. 4. 5. 6. <b>RU</b> 1. 2.	\$\\ \begin{array}{cccccccccccccccccccccccccccccccccccc	Jeff Ballard vs. New Mexico, 2005 La Dainian Tomlinson vs. Hawai'i, 2000 La Dainian Tomlinson vs. Tulsa, 1999 Andre Davis vs. New Mexico, 1993 Ross Montgomery vs. Baylor, 1967 Jim Swink vs. Texas, 1955 Bobby Jack Floyd vs. Rice, 1950 Harold McClure vs. Texas, 1936  DUCHDOWNS—SEASON La Dainian Tomlinson, 2000 La Dainian Tomlinson, 1999 Jim Swink, 1955 Kenneth Davis, 1984 Cy Leland, 1929 Kyle Hicks, 2016 Matthew Tucker, 2011 Lonta Hobbs, 2002 Richard Oliver, 1932 ^-Led Nation  DUCHDOWNS—CAREER La Dainian Tomlinson, 1997-00 Lonta Hobbs, 2002-06
1. 2. 4. 5. 6. <b>RUU</b> 1. 2. 3.	SHING TC  SHING TC  SHING TC  SHING TC  SHING TC  12  12  12  12  12  33  33  33  33	Jeff Ballard vs. New Mexico, 2005
1. 2. 4. 5. 6. <b>RUU</b> 1. 2. 3. 4.	SHING TC  SHING TC  22  18  18  18  19  SHING TC  19  19  10  10  SHING TC  54  38  31  31	Jeff Ballard vs. New Mexico, 2005 La Dainian Tomlinson vs. Hawai'i, 2000 La Dainian Tomlinson vs. Ilasa, 1999 Andre Davis vs. New Mexico, 1993 Ross Montgomery vs. Baylor, 1967 Jim Swink vs. Texas, 1955 Bobby Jack Floyd vs. Rice, 1950 Harold McClure vs. Texas, 1936  DUCHDOWNS—SEASON La Dainian Tomlinson, 2000 La Dainian Tomlinson, 1999 Jim Swink, 1955 Kenneth Davis, 1984 Cy Leland, 1929 Kyle Hicks, 2016 Matthew Tucker, 2011 Lonta Hobbs, 2002 Richard Oliver, 1932 ^-Led Nation  DUCHDOWNS—CAREER La Dainian Tomlinson, 1997-00 Lonta Hobbs, 2002-06 Matthew Tucker, 2009-12 Tony Jeffery, 1984-87
1. 2. 4. 5. 6. <b>RU</b> 1. 2. 3. 4. 5.	## 4	Jeff Ballard vs. New Mexico, 2005

Trevone Boykin, 2012-15 Kenneth Davis, 1982-85

Andy Dalton, 2007-10

Andre Davis, 1992-95

Ed Welsey, 2009-11

۱-00	/ARD G	AMES-SEASON
		La Dainian Tomlinson, 2000
		Kenneth Davis, 1984
3	8	Jim Swink, 1955
4		La Dainian Tomlinson, 1999
	7	Andre Davis, 1994 Basil Mitchell, 1998
	,	Dasii Wittelell, 1990
		AMES-CAREER
1	21	La Dainian Tomlinson, 1997-00
2	16	Andre Davis, 1992-95
3	13	Tony Jeffery, 1984-87
4. <u> </u>	13	Kenneth Davis, 1982-85 Basil Mitchell, 1994, 1996-98
յ Բ	12	Lonta Hobbs, 2002-06
o		Sinta Fransis, 2502 55
8.		Aaron Green, 2013-15
·	10	Robert Merrill, 2003-05
10		Mike Luttrell, 1972-74
nn 1	ANDU G	AMES-SEASON
		La Dainian Tomlinson, 2000
		La Dainian Tomlinson, 1999
	3	Kenneth Davis, 1984
ΆRΓ	S PFR	CARRY-GAME (min. 10 atts.)
		Tony Jeffery vs. Tulane, 1986 (16-343)
'	15.7	.lim Swink vs. Texas 1955 (15-235)
2 3	15.0	Jim Swink vs. Texas, 1955 (15-235) Waymon James vs. Wyoming, 2011 (12-181)
4. 4.	14.0	Tony Jeffery vs. Utah State, 1984 (13-182)
5. 	13.7	Bobby Davis vs. UTA, 1970 (18-247)
6	13.0	Tomlinson vs. San Jose St., 1999 (23-300)
A D F	O DED	CADDY SEASON (min E0 atta)
		<b>CARRY–SEASON (min. 50 atts.)</b> Jim Swink, 1955 (157-1,283)
'	^76	Kenneth Davis, 1984 (211-1,611)
 3	^72	Cy Leland, 1929 (95-680)
	7.2	Waymon James, 2011 (121-875)
5	7.1	Waymon James, 2011 (121-875) Aaron Green, 2014 (129-922)
	7.1	Tony Jeffery, 1986 (122-861)
		^-Led Nation
ΔRΓ	S PFR	CARRY-CAREER (min. 200 atts.)
		Waymon James, 2010-13 (280-1,798)
		Ed Wesley, 2009-2011 (387-2,457)
3	6.34	Jim Swink, 1954-56 (413-2,618)
4	6.1	Kenneth Davis, 1982-85 (493-2,994)
		La Dainian Tomlinson, 1997-00 (907-5,263)
6	5.7	Cy Leland, 1928-30 (238-1,352)
ARE	S PER	GAME-SEASON
1	^196.2	La Dainian Tomlinson, 2000 (11-2,158)
1 2	^196.2 ^168.2	La Dainian Tomlinson, 2000 (11-2,158) La Dainian Tomlinson, 1999 (11-1,850)
1 2 3	^196.2 _ ^168.2 _ 146.5	La Dainian Tomlinson, 2000 (11-2,158) La Dainian Tomlinson, 1999 (11-1,850) Kenneth Davis, 1984 (11-1,611)
1 2 3	^196.2 _ ^168.2 _ 146.5	La Dainian Tomlinson, 2000 (11-2,158) La Dainian Tomlinson, 1999 (11-1,850) Kenneth Davis, 1984 (11-1,611)
1 2 3 4 5	^196.2 _ ^168.2 _ 146.5 _ 135.8 _ 135.3	La Dainian Tomlinson, 2000 (11-2,158) La Dainian Tomlinson, 1999 (11-1,850) Kenneth Davis, 1984 (11-1,611) Andre Davis, 1994 (11-1,494) Tony Jeffery, 1987 (10-1,353)
1 2 3 4 5 6	^196.2 ^168.2 _ 146.5 _ 135.8 _ 135.3 _ 128.6	La Dainian Tomlinson, 2000 (11-2,158) La Dainian Tomlinson, 1999 (11-1,850) Kenneth Davis, 1984 (11-1,611) Andre Davis, 1994 (11-1,494) Tony Jeffery, 1987 (10-1,353) Lonta Hobbs, 2002 (8-1,029)
1 2 3 4 5 6	^196.2 ^168.2 _ 146.5 _ 135.8 _ 135.3 _ 128.6	LaDainian Tomlinson, 2000 (11-2,158) LaDainian Tomlinson, 1999 (11-1,850) Kenneth Davis, 1984 (11-1,611) Andre Davis, 1994 (11-1,494) Tony Jeffery, 1987 (10-1,353) Lonta Hobbs, 2002 (8-1,029) Jim Swink, 1955 (10-1,283)
1 2 3 4 5 6 7	^196.2 ^168.2 _ 146.5 _ 135.8 _ 135.3 _ 128.6 _ 128.3	LaDainian Tomlinson, 2000 (11-2,158) LaDainian Tomlinson, 1999 (11-1,850) Kenneth Davis, 1984 (11-1,611) Andre Davis, 1994 (11-1,494) Tony Jeffery, 1987 (10-1,353) Lonta Hobbs, 2002 (8-1,029) Jim Swink, 1955 (10-1,283) ^-Led Nation
1 2 3 4 5 6 7	^196.2 ^168.2 _ 146.5 _ 135.8 _ 135.3 _ 128.6 _ 128.3	LaDainian Tomlinson, 2000 (11-2,158) LaDainian Tomlinson, 1999 (11-1,850) Kenneth Davis, 1984 (11-1,611) Andre Davis, 1994 (11-1,494) Tony Jeffery, 1987 (10-1,353) Lonta Hobbs, 2002 (8-1,029) Jim Swink, 1955 (10-1,283)  ^-Led Nation  GAME-CAREER (min. 15 gms)
1 2 3 4 5 6 7	_ ^196.2 _ ^168.2 _ 146.5 _ 135.8 _ 135.3 _ 128.6 _ 128.3	LaDainian Tomlinson, 2000 (11-2,158) LaDainian Tomlinson, 1999 (11-1,850) Kenneth Davis, 1994 (11-1,611) Andre Davis, 1994 (11-1,611) Andre Davis, 1994 (11-1,494) Tony Jeffery, 1987 (10-1,353) Lonta Hobbs, 2002 (8-1,029) Jim Swink, 1955 (10-1,283) ^-Led Nation  GAME-CAREER (min. 15 gms) LaDainian Tomlinson, 1997-00 (44-5-263)
1 2 3 4 5 6 7	_ ^196.2 _ ^168.2 _ 146.5 _ 135.8 _ 135.3 _ 128.6 _ 128.3	LaDainian Tomlinson, 2000 (11-2,158) LaDainian Tomlinson, 1999 (11-1,850) Kenneth Davis, 1994 (11-1,611) Andre Davis, 1994 (11-1,611) Andre Davis, 1994 (11-1,494) Tony Jeffery, 1987 (10-1,353) Lonta Hobbs, 2002 (8-1,029) Jim Swink, 1955 (10-1,283) ^-Led Nation  GAME-CAREER (min. 15 gms) LaDainian Tomlinson, 1997-00 (44-5-263)
1 2 3 4 5 6 7 <b>YARE</b> 1 2 3	_ ^196.2 _ ^168.2 _ 146.5 _ 135.8 _ 135.3 _ 128.6 _ 128.3 DS PER _ 119.6 _ 93.7 _ 88.1	LaDainian Tomlinson, 2000 (11-2,158) LaDainian Tomlinson, 1999 (11-1,850) Kenneth Davis, 1984 (11-1,611) Andre Davis, 1994 (11-1,494) Tony Jeffery, 1987 (10-1,353) Lonta Hobbs, 2002 (8-1,029) Jim Swink, 1955 (10-1,283)  ^-Led Nation  GAME-CAREER (min. 15 gms)

Tony Jeffery, 1987 (202 att.)

Aaron Green, 2015 (244 att.)

Basil Mitchell, 1998 (166 att.)

Robert Merrill, 2003 (201 att.)

Lonta Hobbs, 2002 (157 att.)

\*all1,000-yard rushers listed

\_Kyle Hicks, 2016 (203 att.)

^-Led Nation

Jim Swink, 1955 (157 att.)

27

23

22

\_21

1,353

1,283

1,272

1,111

1,107

1,042

1,029

10.

# INDIVIDUAL RUSHING RECORDS (ALL-TIME)

400-Y	*406	La Dainian Tomlinson vs. UTEP, 199
١٠	400	(43 att., 9.4 avg., 6 T
		*-NCAA record at tin
	ARD CLU	
1	343	Tony Jeffery vs. Tulane, 19 (16 att., 21.4 avg., 5 T
2.	325	Andre Davis vs. New Mexico, 19
		(31 att., 10.4 avg., 2 T
3	305	La Dainian Tomlinson vs. UTEP, 20
4	200	(33 att., 9.2 avg., 3 T La Dainian Tomlinson vs. San Jose St., 19
4	300	(23 att., 13.0 avg., 2 T
		(_0 ===, , === == ==, , === == == == == ==
	'ARD CLU	
1	294	La Dainian Tomlinson vs. Hawai'i, 20
2	287	49 att., 6.0 av Lonta Hobbs vs. Memphis, 20
۷	207	(33 att., 8.7 avg
3	269	La Dainian Tomlinson vs. Arkansas State, 19
		(40 att., 6.7 av
4	247	Bobby Davis vs. Texas-Arlington, 19 (18 att., 13.7 avg
5.	243	La Dainian Tomlinson vs. Northwestern, 20
		(39 att., 6.2 av
6	239	Kenneth Davis vs. Kansas State, 19
7	225	(29 att., 8.2 av
<i>I</i>	233	Jim Swink vs. Texas, 19 (15 att., 15.7 av.
8	231	La Dainian Tomlinson vs. Fresno State, 20
		(42 att., 5.5 av
9	226	Joseph Turner vs. San Diego State, 20
10	221	(33 att., 6.8 av Andre Davis vs. Rice, 19
10	221	(30 att., 7.3 av
11	220	Basil Mitchell vs UNLV, 19
40		(26 att., 8.5 avg
12	219	Kenneth Davis vs. North Texas, 19 (16 att., 13.7 av
13.	215	Basil Mitchell vs. Tulsa, 19
		(23 att., 9.3 av
14	213	Ross Montgomery vs. Baylor, 19
15	200	(36 att., 5.9 av Ed Wesley vs. Air Force, 20
15	203	(28 att., 7.5 av
16	207	Tony Jeffery vs. BYU, 19
		(19 att., 10.9 av
1/	204	Robert Merrill vs. Houston, 20 (22 att., 9.3 av
18.	203	Kenneth Davis vs. Texas Tech, 19
		(29 att., 7.0 av
19	200	La Dainian Tomlinson vs. Rice, 20
		(41 att., 4.9 av
100-V	ARD CITI	B (ATTEMPTS)
1	199	Corey Connally vs. Houston, 2001 (3
2.	197	Tony Jeffery vs. Rice, 1987 (3
3	195	C. Modkins vs. Oklahoma St., 1990 (3
4 5	194 192	Tony Jeffery vs. Houston, 1987 (2 Kyle Hicks at Baylor, 2016 (2
6	186	Basil Mitchell vs. lowa St., 1998 (2
7	185	Basil Mitchell vs. USC, 1998 (1
8	182	Tony Jeffery vs. Utah State, 1984 (1
9	181 181	Waymon James vs. Wyoming, 2011 (1 Tony Darthard vs. Rice, 1987 (1
11.	180	LaDainian Tomlinson vs. Tulsa, 1997 (2
	180	Mike Luttrell vs. Texas Tech, 1972 (3
13	179	Andre Davis vs. SMU, 1994 (2
14	178	La Dainian Tomlinson vs. Tulsa, 1999 (1
16	178 177	Kevin Haney vs. Tulsa, 1979 (2 Aaron Green vs. Kansas, 2015 (3
	, 177	Tommy Palmer vs. Air Force, 1989 (2
	177	Ross Montgomery vs. Baylor, 1968 (3
19	176	La Dainian Tomlinson vs. Nevada, 2000 (2
20	1/4 17/	La Dainian Tomlinson vs. SMU, 2000 (2 Andre Davis vs. Iowa State, 1995 (2
		Andre Davis vs. lowa State, 1995 (2 Tony Jeffery vs. Baylor, 1987 (1
		,,,,,,
	174	Gilbert Bartosh vs. Rice, 1950 (2 Kenneth Davis vs. Baylor, 1984 (2

	Aaron Green vs. Kansas State, 2014 (18) Robert Merrill vs. San Diego St., 2005 (29) La Dainian Tomlinson vs. Arizona, 1999 (28) James Hodges vs. Texas A&M, 1970 (34) Andre Davis vs. New Mexico, 1993 (31) Bobby Davis vs. Oklahoma St., 1971 (19) Aaron Brown vs. Colorado State, 2006 (14) Andre Davis vs. Houston, 1995 (28) Tony Jeffery vs. Texas, 1987 (28) Jim Fauver vs. Clemson, 1974 (17) Steve Landon vs. Texas Tech, 1965 (15) Ed Wesley vs. Baylor, 2010 (19)
170	La Dainian Tomlinson vs. Arizona, 1999 (28) James Hodges vs. Texas A&M, 1970 (34) Andre Davis vs. New Mexico, 1993 (31) Bobby Davis vs. Oklahoma St., 1971 (19) Aaron Brown vs. Colorado State, 2006 (14) Andre Davis vs. Houston, 1995 (28) Tony Jeffery vs. Texas, 1987 (28) Jim Fauver vs. Clemson, 1974 (17) Steve Landon vs. Texas Tech, 1965 (15)
170 167 166 166 166 166 165 165	
167 166 166 166 166 165 165	Andre Davis vs. New Mexico, 1993 (31) Bobby Davis vs. Oklahoma St., 1971 (19) Aaron Brown vs. Colorado State, 2006 (14) Andre Davis vs. Houston, 1995 (28) Tony Jeffery vs. Texas, 1987 (28) Jim Fauwer vs. Clemson, 1974 (17) Steve Landon vs. Texas Tech, 1965 (15)
167 _166 166 166 166 165	Bobby Davis vs. Oklahoma St., 1971 (19) Aaron Brown vs. Colorado State, 2006 (14) Andre Davis vs. Houston, 1995 (28) Tony Jeffery vs. Texas, 1987 (28) Jim Fauver vs. Clemson, 1974 (17) Steve Landon vs. Texas Tech, 1965 (15)
167 _166 166 166 166 165	Bobby Davis vs. Oklahoma St., 1971 (19) Aaron Brown vs. Colorado State, 2006 (14) Andre Davis vs. Houston, 1995 (28) Tony Jeffery vs. Texas, 1987 (28) Jim Fauver vs. Clemson, 1974 (17) Steve Landon vs. Texas Tech, 1965 (15)
166 166 166 166 165 165	Aaron Brown vs. Colorado State, 2006 (14) Andre Davis vs. Houston, 1995 (28) Tony Jeffery vs. Texas, 1987 (28) Jim Fauver vs. Clemson, 1974 (17) Steve Landon vs. Texas Tech, 1965 (15)
166 166 166 165 165	Andre Davis vs. Houston, 1995 (28) Tony Jeffery vs. Texas, 1987 (28) Jim Fauver vs. Clemson, 1974 (17) Steve Landon vs. Texas Tech, 1965 (15)
166 166 166 165	Tony Jeffery vs. Texas, 1987 (28) Jim Fauver vs. Clemson, 1974 (17) Steve Landon vs. Texas Tech, 1965 (15)
166 166 _165 165	Jim Fauver vs. Clemson, 1974 (17) Steve Landon vs. Texas Tech, 1965 (15)
166 165 165	Steve Landon vs. Texas Tech, 1965 (15)
166 165 165	Steve Landon vs. Texas Tech, 1965 (15)
165 165	
165	
164	La Dainian Tomlinson vs. Tulsa, 1998 (27)
	Aaron Green vs. SMU, 2015 (21)
164	Norm Bulaich vs. Texas Tech, 1966 (27)
163	Aaron Brown vs. Utah, 2005 (17)
163	Steve Judy vs. Baylor, 1969 (16
	Aaron Green at Texas Tech (28)
	Marcus Gilbert vs. Texas Tech, 1982 (28)
160	Andre Davis vs. Tulane, 1993 (27)
158	Lonta Hobbs vs. East Carolina, 2002 (22)
100	Jim Swink vs. Baylor, 1955 (14)
	Ricky Madison vs. Louisville, 2001 (31)
	L. Tomlinson vs. San Jose St., 2000 (32)
	Raymond Rhodes vs. Texas Tech, 1970 (22)
155	Rohby Jack Floyd vs. Rica 1050 /161
1JJ	Bobby Jack Floyd vs. Rice, 1950 (16) Tony Darthard vs. Texas A&M, 1987 (26)
104	IUIIY Dai (nard vs. iexas A&IVI, 1987 (26)
154	Kenneth Davis vs. Texas A&M, 1983 (18)
154	Norm Bulaich vs. lowa, 1968 (20)
152	Kenneth Davis vs. Tulane, 1985 (24)
	Ronald Clinkscale vs. SMU, 1952 (25
	Corey Connally vs. Army, 2001 (31)
151	Basil Mitchell vs. UNLV, 1996 (21)
150	Andre Davis vs. Houston, 1994 (26)
1/10	Robert Merrill vs. Southern Miss, 2004 (24)
	Blanard Spearman vs. Arkansas, 1932 (12)
148	Robert Merrill vs. Arizona, 2003 (31)
147	Anthony Gulley vs. North Texas, 1985 (22)
	Jim Swink vs. Texas, 1954 (11)
1/16	Stephan Howland vs. Rice, 1985 (17
	Ed Wesley vs. San Diego State, 2011 (24)
145	Kenneth Davis vs. Utah State, 1984 (13)
144	Andre Davis vs. Rice, 1995 (34)
144	Jim Swink vs. Texas A&M, 1954 (13)
	Robert Merrill vs. Tulane, 2004 (34)
_140	North Light and North western 2004 (22)
	Lonta Hobbs vs. Northwestern, 2004 (23)
142	Tony Jeffery vs. North Texas, 1987 (22)
142	Tony Jeffery vs. North Texas, 1986 (24)
141	Andre Davis vs. Texas, 1995 (35)
1/11	Kenneth Davis vs. Texas A&M, 1984 (21)
	L. Tomlinson vs. Arkansas St., 2000 (23)
	Mike Luttrell vs. Indiana, 1972 (19)
	Jim Swink vs. Alabama, 1955 (18)
	John Morton vs. Rice, 1949 (26)
	Andre Davis vs. Texas A&M, 1993 (22)
_13/	Ed Wesley vs. Utah, 2009 (12)
137	Robert Merrill vs. Houston, 2004 (30)
	Ricky Madison vs. Louisville, 2002 (23)
	Mike Luttrell vs. Rice, 1973 (40)
	Mike Luttrell vs. Texas A&M, 1972 (19)
137	Jim Swink vs. Kansas, 1955 (8)
136	Waymon James vs. Portland State (10)
	Curtis Modkins vs. New Mexico, 1992 (16)
	Steve Judy vs. Texas A&M, 1970 (21)
_135	Andre Davis vs. Baylor, 1994 (24)
135	David Rascoe vs. Kansas St., 1986 (20)
135	Ray McKown vs. Texas A&M, 1952 (14)
	Ed Wesley vs. Oregon State, 2010 (17)
134	La **00107 *3. 010g011 0tato, 2010 (17)
134	Matthew Tueker ve Micomine 2000 (11)
134	Matthew Tucker vs. Wyoming, 2009 (11)
134 134	Marty Whelan vs. Texas A&M, 1969 (17)
134 134	Marty Whelan vs. Texas A&M, 1969 (17)
134 134 134	Marty Whelan vs. Texas A&M, 1969 (17) Jim Swink vs. Texas Tech, 1955 (19)
134 134 134 _133	Marty Whelan vs. Texas A&M, 1969 (17) Jim Swink vs. Texas Tech, 1955 (19) LaDainian Tomlinson vs. Rice, 1999 (19)
134 134 134 133	Marty Whelan vs. Texas A&M, 1969 (17)Jim Swink vs. Texas Tech, 1955 (19)LaDainian Tomlinson vs. Rice, 1999 (19)Mike Luttrell vs. Baylor, 1973 (25)
134 134 134 133 133 132	Marty Whelan vs. Texas A&M, 1969 (17) Jim Swink vs. Texas Tech, 1955 (19) La Dainian Tomlinson vs. Rice, 1999 (19) Mike Luttrell vs. Baylor, 1973 (25) Robert Merrill vs. Southern Miss, 2003 (16)
134 134 134 133 133 132	Marty Whelan vs. Texas A&M, 1969 (17) Jim Swink vs. Texas Tech, 1955 (19) LaDainian Tomlinson vs. Rice, 1999 (19) Mike Luttrell vs. Baylor, 1973 (25) Robert Merrill vs. Southern Miss, 2003 (16) Marty Whelan vs. Rice, 1969 (20)
134 134 134 133 133 132	Marty Whelan vs. Texas A&M, 1969 (17) Jim Swink vs. Texas Tech, 1955 (19) LaDainian Tomlinson vs. Rice, 1999 (19) Mike Luttrell vs. Baylor, 1973 (25) Robert Merrill vs. Southern Miss, 2003 (16) Marty Whelan vs. Rice, 1969 (20)
134 134 134 133 133 132 131	Marty Whelan vs. Texas A&M, 1969 (17) Jim Swink vs. Texas Tech, 1955 (19) LaDainian Tomlinson vs. Rice, 1999 (19) Mike Luttrell vs. Baylor, 1973 (25) Robert Merrill vs. Southern Miss, 2003 (16) Marty Whelan vs. Rice, 1969 (20) Matthew Tucker vs. San Diego St., 2010 (22)
134 134 133 133 132 131 131	Marty Whelan vs. Texas A&M, 1969 (17) Jim Swink vs. Texas Tech, 1955 (19) LaDainian Tomlinson vs. Rice, 1999 (19) Mike Luttrell vs. Baylor, 1973 (25) Robert Merrill vs. Southern Miss, 2003 (16) Marty Whelan vs. Rice, 1969 (20) Matthew Tucker vs. San Diego St., 2010 (22) Tony Darthard vs. Boston Coll., 1988 (22)
134 134 133 133 132 131 131 131	Marty Whelan vs. Texas A&M, 1969 (17)  Jim Swink vs. Texas Tech, 1955 (19)  La Dainian Tomlinson vs. Rice, 1999 (19)  Mike Luttrell vs. Baylor, 1973 (25)  Robert Merrill vs. Southern Miss, 2003 (16)  Marty Whelan vs. Rice, 1969 (20)  Matthew Tucker vs. San Diego St., 2010 (22)  Tony Darthard vs. Boston Coll., 1988 (22)  Marcus Jackson vs. San Diego State, 2008 (27)
134 134 133 133 132 131 131 131	Robert Merrill vs. Southern Miss, 2003 (16) Marty Whelan vs. Rice, 1969 (20) Matthew Tucker vs. San Diego St., 2010 (22)
	162

	131	Jim Swink vs. SMU, 1955 (1 Gil Bartosh vs. Oklahoma St., 1950 (2
	131	Gil Bartosh vs. Oklahoma St., 1950 (2
108		Jack Spikes vs. Kansas, 1959 (2
		Kenneth Davis vs. Baylor, 1982 (1
	130	Norm Bulaich vs. Rice, 1969 (2
111	129	Joseph Turner vs. Texas State, 2009 (1
	129	Aaron Brown vs. New Mexico, 2005 (1
113	128	Aaron Green at Kansas, 2014 (1
114.	127	Basil Mitchell vs Wyoming, 1998 (1
115	126	Aaron Green at Oklahoma, 2015 (2
	126	Bobby Davis vs. Houston, 1985 (1
	126	Jimmy Allen vs. Rice, 1977 (1 La Dainian Tomlinson vs. SMU, 1999 (3
118	125	La Dainian Tomlinson vs. SMU, 1999 (3
	125	Basil Mitchell vs Vanderbilt, 1998 (2
	125	Kenneth Davis vs. Rice, 1984 (1
	125	Bobby Davis vs. UTA, 1971 (2 Tommy Crutcher vs. SMU, 1962 (1 Trevone Boykin vs. Kansas, 2015 (
	125	Tommy Crutcher vs. SMU, 1962 (1
123.	124	Trevone Boykin vs. Kansas, 2015 (
	124	Aaron Brown vs. Colorado State, 2007 (2
	124	Lonta Hobbs vs. Tulane, 2002 (2
	124	L. Tomlinson vs. East Carolina, 1999 (3
		Andre Davis vs. Houston, 1993 (2
	124	Ken Wineburg vs. Alabama, 1956 (1
	124	lim Swink vs. Miami 1955 /
130	127	Jim Swink vs. Miami, 1955 (* Trevone Boykin vs. Kansas State, 2014 (*
100	122	Lanta Habba va Tayaa Tash 2004 (
	123	Lonta Hobbs vs. Texas Tech, 2004 ( Lonta Hobbs vs. Southern Miss, 2002 (
122		
ເວວ		Scott Ankrom vs. Tulane, 1985 (2
	122	Mike Luttrell vs. Tulsa, 1972 (1
	122	Jim Swink vs. Texas, 1956 (1
107	122	Ken Wineburg vs. Texas Tech, 1956 (2
137	121	Aaron Green at Kansas State, 2015 (
	121	La Dainian Tomlinson vs. Navy, 2000 (3
	121	Curtis Modkins vs. Arkansas, 1990 (2
		Tommy Crutcher vs. Texas Tech, 1963 (2
	121	Cy Leland vs. Hardin-Simmons, 1929 (2
142	120	Ed Wesley vs. Wyoming, 2011 ( Tommy Palmer vs. Southern Miss, 1989 (
	120	Tommy Palmer vs. Southern Miss, 1989 (2
	120	Marcus Gilbert vs. Texas A&M, 1982 (1
145	119	Robert Merrill vs. Vanderbilt, 2003 (2
	119	LaDainian Tomlinson vs. Tulsa, 2000 (2
	119	Andre Davis vs. Texas A&M, 1994 (3
148	118	L. Tomlinson vs. Southern Miss, 2000 (2
	118	Emery Nix vs. UCLA, 1942 ( Kyle Hicks vs. Iowa State, 2016 (
150	117	Kyle Hicks vs. Iowa State, 2016 (
	117	Lonta Hobbs vs. Boise State, 2003 (2
	117	Connie Sparks vs. Arkansas, 1938 (2
153	116	Ricky Madison vs. Army, 2002 (
	116	Curtis Modkins vs. SMU, 1989 (1
	116	Marcus Gilbert vs. Auburn, 1981 (
	116	Raymond Rhodes vs. Texas, 1970 (1
157.	115	Ed Wesley vs. Wyoming, 2010 (1
	115	Marcus Jackson at SMU, 2008
	115	Joseph Turner vs. New Mexico (1
	115	Ricky Madison vs. Tulana 2002 (1
	115	Ricky Madison vs. Tulane, 2003 (2 Tony Darthard vs. Houston, 1988 (2
	115	Kent Marchall ve. Indiana 1072 /
	115	Kent Marshall vs. Indiana, 1972 (2 Bobby Jack Floyd vs. Kentucky, 1952 (1
	11U	DUDDY JACK FIUYU VS. REHLUCKY, 1952 (
105		James Lucas vs. Rice, 1943 (1
		B.J. Catalon at SMU, 2014 (
166	113	La Dainian Tomlinson vs. Fresno St., 1998 (2
100	113	Larry Harris vs. Baylor, 1971 (
168	112	Basil Mitchell vs. Rice, 1997 (2
	112	Scott Ankrom vs. Baylor, 1988 (1
		Tony Jeffery vs. Kansas State, 1984 (
	112	Jim Swink vs. Texas Tech, 1956 (
172		Ricky Madison vs. Colorado St., 2002 (
	111	John Williams vs. UNLV, 1996 (
	111	Jimmy Allen vs. Rice, 1979 (2
	111	Cy Leland vs. Texas Tech, 1929 (1
176	110	Brandon Hassell vs. Boise State, 2003 (1
	110	Curtis Modkins vs. Houston, 1992 (2
		Tony Jeffery vs. SMU, 1986 (1
		Bobby Davis vs. Kansas State, 1986
		Marcus Gilbert vs. Rice, 1982 (2
		Craig Richardson vs. Arkansas, 1979 (2
	110	Larry Bulaich vs. Baylor, 1964 (2 Jack Spikes vs. Arkansas, 1958 (2
		Jack Shikes vs. Arkansas 1958 (2
	110	ouok opinoo vo. / intariouo, 1000 (2
184	109	Lonta Hobbs vs. Northern Illinois, 2006 (1
184	109 109	Lonta Hobbs vs. Northern Illinois, 2006 (1 Robert Merrill vs. lowa State, 2005 (1 Jim Shofner vs. Alabama, 1957 (1

# **INDIVIDUAL RUSHING RECORDS (ALL-TIME)**

	109	Davey O'Brien vs. Rice, 1938 (11)
	109	Hal McClure vs. SMU. 1936 (17)
	109	Cy Leland vs. Texas A&M, 1929 (22)
190		Waymon James vs. Colorado State, 2011 (15)
		Tommy Palmer vs. Texas, 1989 (19)
		Jack Spikes vs. Air Force, 1959 (17)
10/	108	Henry Crowsey vs. Rice, 1954 (12) Andre Davis vs. Texas Tech, 1994 (23)
194	107	Cedric Jackson vs. Missouri, 1989 (20)
	107	Scott Ankrom vs. Boston College, 1987 (15)
	107	Tony Jeffery vs. Texas A&M, 1985 (21)
	107	Ronnie Littleton vs. Rice, 1973 (21)
	107	Larry Harris vs. UTA, 1970 (15)
	107	Buddy Dike vs. Rice, 1956 (20) Jim Swink vs. Mississippi, 1956 (19)
	107	Jim Swink vs. Mississippi, 1956 (19)
000		James Lucas vs. Arkansas, 1943 (18)
203	IUb	Aaron Brown at Utah, 2008 (15) Lonta Hobbs vs. Army, 2004 (18)
	106	Lonta Hobbs vs. Army, 2004 (10)
	106	Lonta Hobbs vs. Louisville, 2002 (22) Curtis Modkins vs. W. Michigan, 1992 (22) Scott Ankrom vs. Bowling Green, 1988 (15)
	106	Scott Ankrom vs. Bowling Green, 1988 (15)
	106	Kenneth Davis vs. Kansas, 1983 (23)
	106	Marcus Gilbert vs. Baylor, 1982 (17)
	106	Jim Shofner vs. Kansas, 1957 (17)
211	105	B.J. Catalon at West Virginia, 2014 (20) Trevorris Johnson vs. Texas Tech, 2014 (10)
	105	Irevorris Johnson vs. lexas lech, 2014 (10)
	105	Aaron Green vs. Texas Tech, 2014 (6) Aaron Brown vs. UNLV, 2005 (18)
	105	John Williams vs. Kansas, 1996 (15)
	105	
	105	David Rascoe vs. BYU. 1987 (23)
	105	Buddy Dike vs. Alahama 1956 (24)
	105	James Lucas vs. Okla. State, 1943 (20)
	105	Buster Brannon vs. Austin Coll., 1932 (22)
221	104	Kyle Hicks at Kansas, 2016 (18) Aaron Green vs. Iowa State, 2014 (13)
	104	Basil Mitchell vs. UNLV, 1997 (20)
	104	Mike Luttrell vs. Rice, 1972 (24)
225.	103	Kyle Hicks vs. West Virginia, 2016 (15)
	103	Darius Anderson vs. Texas, 2016 (3)
	103	Andre Davis vs. Baylor, 1993 (24)
	103	Pete Stout vs. Miami, 1947 (27)
000	103	Howard Grubbs vs. SMU, 1929 (13)
230	102	B.J. Catalon vs. Oklahoma State, 2014 (10)
	102	Waymon James vs. SDSU, 2010 (23) Aaron Brown vs. Boise State, 2008 (14)
	102	Lonta Hobbs vs. Houston, 2003 (22)
	102	Basil Mitchell vs. Colorado St., 1998 (14)
		Scott Bednarski vs. Boston Coll., 1988 (13)
	102	Roscoe Tatum vs. Houston, 1986 (16)
	102	Kenneth Davis vs. Texas, 1984 (16) Marvin Lasater vs. Pittsburgh, 1959 (23)
000	102	Marvin Lasater vs. Pittsburgh, 1959 (23)
239		Aaron Green vs. Oregon, 2015 (25)
	101	Trevone Boykin at Texas Tech, 2013 (20) Tony Darthard vs. Baylor, 1987 (14)
		Marty Whelan vs. Texas Tech, 1969 (18)
	101	Beecher Montgomery vs. Kansas, 1942 (17)
	101	Howard Grubbs vs. Texas A&M, 1929 (26)
245	100	Robert Merrill vs. Army, 2003 (15)
	100	Basil Mitchell vs. Rice, 1998 (18)
	100	Basil Mitchell vs. SMU, 1996 (26)
	100	Curtis Modkins vs. Texas Tech, 1989 (23)
	100	Tony Jeffery vs. Houston, 1985 (23)
		Billy Sadler vs. Texas Tech, 1972 (19) Red Oliver vs. Texas, 1932 (23)
252.	100	Red Oliver vs. Texas, 1932 (23) Howard Grubbs vs. Texas Tech, 1929 (21)

	YE	ARL	Y RI	USH	IN
Year	Player	Yards	Att	Avg	TD
2016	Kyle Hicks	1,042	203	5.1	12
2015	Aaron Green	1,272	244	5.2	11
2014	Aaron Green	922	129	7.1	9
2013	B.J. Catalon	569	107	5.3	6
2012	B.J. Catalon	582	123	4.7	0
2011	Waymon James	875	121	7.2	6
2010	Ed Wesley	1,078	166	6.5	11
2009	Joseph Turner	754	147	5.1	11
2008	Joseph Turner	577	146	4.0	11
2007	Joseph Turner	597	115	5.2	6
2006	Aaron Brown	801	154	5.2	9
2005	Robert Merrill	911	187	4.9	10
2004	Robert Merrill	753	179	4.2	6
2003	Robert Merrill	1,107	201	5.5	4
2002	Lonta Hobbs	1,029	157	6.6	12
2001	Ricky Madison	611	174	3.5	3
2000	LaDainian Tomlinson	^2,158	369	5.8	22
1999	LaDainian Tomlinson	^1,850	268	6.9	18
1998	Basil Mitchell	1,111	166	6.7	6
1997	Basil Mitchell	719	159	4.5	3
	Basil Mitchell				
1996		953	221	5.0	
1995	Andre Davis	820	186	4.4	6
1994	Andre Davis	1,492	260	5.7	7
1993	Andre Davis	867	189	4.6	8
1992	Curtis Modkins	689	162	4.3	3
1991	Curtis Modkins	659	181	3.6	6
1990	Curtis Modkins	893	209	4.3	3
1989	Tommy Palmer	642	118	5.4	3
1988	Tony Darthard	854	192	4.4	5
1987	Tony Jeffery	1,353	202	6.7	10
1986	Tony Jeffery	861	122	7.1	8
1985	Tony Jeffery	695	176	3.9	4
1984	Kenneth Davis	1,611	211	7.6	16
1983	Kenneth Davis	682	145	4.7	3
1982	Marcus Gilbert	849	166	5.4	5
1981	Marcus Gilbert	498	117	4.3	4
1980	Marcus Gilbert	350	90	3.9	0
1979	Jimmy Allen	498	147	3.4	1
1978	Jimmy Allen	502	151	3.3	2
1977	Jimmy Allen	445	125	3.5	2
1976	Tony Accomando	283	88	3.2	4
1975	Ronnie Littleton	232	88	2.6	1
1974	Mike Luttrell	541	161	3.4	2
1973	Mike Luttrell	865	208	4.2	5
1972	Mike Luttrell	906	178	5.1	9
1971	Bobby Davis	701	130	5.4	1
1970	Raymond Rhodes	786	176	4.5	2
1969	Marty Whelan	657	153	4.3	2
1968	Ross Montgomery	645	170	3.8	7
1967	Ross Montgomery	700	198	3.5	3
1966	Ross Montgomery	467	109	4.5	1
1965	Kenny Post	555	150	3.7	3
1964	Jim Fauver	789	154	5.1	6

IG	IG LEADERS (YARDS)							
•	Year	Player	Yards	Att	Avg	TD		
2	1963	Tommy Crutcher	473	108	4.4	4		
1	1962	Tommy Crutcher	533	106	5.0	2		
9	1961	Tommy Crutcher	577	148	3.9	4		
6	1960	R. E. Dodson	276	70	3.9	1		
)	1959	Jack Spikes	660	140	4.7	4		
5	1958	Jack Spikes	580	124	4.7	2		
۱	1957	Jim Shofner	682	131	5.2	6		
	1956	Jim Swink	665	157	4.2	5		
	1955	Jim Swink	1,283	157	8.2	18		
6	1954	Jim Swink	670	99	6.8	6		
6 - 9	1953	Sam Morrow	220	55	4.0	3		
)	1952	Mal Fowler	376	116	3.2	1		
6	1951	Bobby Jack Floyd	444	134	3.3	8		
1	1950	Gilbert Bartosh	710	171	4.1	3		
2	1949	John Morton	607	158	3.8	6		
<u>2</u> - 3	1948	Lindy Berry	783	190	4.1	4		
2	1947	Pete Stout	452	135	3.4	7		
3	1946	Lindy Berry	379	112	3.4	4		
6	1945	Jesse Mason	302	70	4.3	3		
3	1944	Jesse Mason	279	64	4.4	4		
5	1943	Jim Lucas	398	118	3.4	1		
6	1942	Emery Nix	407	129	3.2	4		
,	1941	Frank Medanich	245	78	3.1	- 1		
3	1940	Frank Kring	253	65	3.9	2		
3	1939	Kyle Gillespie	233	53	4.4	3		
5	1938	Davey O'Brien	462	127	3.6	4		
3	1937	Davey O'Brien	442	166	3.2	6		
3	1936	Glenn Roberts	288	83	3.5	3		
5	1935	Jimmy Lawrence	432	75	4.0	7		
) - 3	1934	Taldon Manton	343	105	3.3	2		
3	1933	Jimmy Lawrence	431	107	4.0	2		
1	1932	Blanard Spearman	442	68	6.4	4		
6	1931	Blanard Spearman	377	93	4.1	4		
3	1930	Cy Leland	583	119	4.9	9		
5 - 1	1929	Cy Leland	680	95	7.2	11		
ļ	1928	Howard Grubbs	376	70	5.4	4		
)								

^Led nation

## **INDIVIDUAL PASSING RECORDS (ALL-TIME)**

PASSIN  1. TREVONE				••	
1. TKE VUNE Year	Att.	N (2012-15 Comp.	Pct.	Yds.	TDs
2012	292	167	57.2	2,054	15
2013	176	105	59.7	1,198	7
2014	492	301	61.2	3,901	33
2015	396	257	64.9	3,575	3
Total	1,356	830	61.2	10,728	86
2. ANDY DA	LTON (2	2007-10)			
<u>Year</u>	Att.	Comp.	Pct.	Yds.	TDs
2007	371	222	59.8	2,459	10
2008	307	182	59.3	2,242	1
2009	323	199	61.6	2,756	23
2010 <b>Total</b>	316 <b>1,317</b>	209 <b>812</b>	66.1 <b>61.6</b>	2,857 <b>10,314</b>	2: 7'
3. MAX KNA	AKE (199	92-95)			
<u>Year</u>	Att.	Comp.	Pct.	Yds.	TDs
1992	73	32	43.8	379	3
1993	357	207	58.0	2,130	12
1994	316	184	58.2	2,624	24
<u>1995</u> Total	369 <b>1,115</b>	199 <b>622</b>	53.9 <b>55.8</b>	2,237 <b>7,370</b>	1(
4. CASEY PA	•				
Year	Att.	Comp.	Pct.	Yds.	TDs
2010	9	6	66.7	78	
2011	343	228	66.5	2,921	25
2012	97	64	66.0	948	10
2013	236	133	56.4	1,468	(
Total	685	431	62.9	5,415	42
5. STEVE ST			D-+	\/da	TD
<u>Year</u> 1978	Att. 55	Comp. 29	Pct. 52.7	<u>Yds.</u> 503	TD:
1979	137	64	46.7	777	2
		07	70.7	111	
1980	247	127	51.4	1.830	14
1981	235	130	51.4 53.5	1,830 2,013	14
1981 Total	235 <b>674</b>	130 <b>350</b>	53.5 <b>52.0</b>		14
1981 Total 6. CASEY PI	235 674 RINTER	130 <b>350</b> S (1999-20	53.5 <b>52.0</b> <b>001)</b>	2,013 <b>5,123</b>	34
1981 Total 6. CASEY PI Year	235 674 RINTER: Att.	130 <b>350</b> <b>S (1999-20</b> Comp.	53.5 <b>52.0</b> <b>101)</b> Pct.	2,013 <b>5,123</b> Yds.	14 34 TDs
1981 Total 6. CASEY PI Year 1999	235 674 RINTER	130 <b>350</b> S (1999-20	53.5 <b>52.0</b> <b>001)</b>	2,013 <b>5,123</b>	14 34 TD:
1981 Total 6. CASEY PI Year 1999 2000	235 674 RINTER: Att. 150	130 350 S (1999-20 Comp. 86	53.5 <b>52.0</b> <b>001)</b> Pct. 57.3	2,013 <b>5,123</b> Yds. 1,213	14 34 TD:
1981 Total 6. CASEY PI Year 1999 2000 2001	235 674 RINTER: Att. 150 176	130 350 S (1999-20 Comp. 86 102	53.5 <b>52.0</b> <b>D01)</b> Pct. 57.3 58.0	2,013 <b>5,123</b> Yds. 1,213 1,584	TD:
1981 Total 6. CASEY PI Year 1999 2000 2001	235 674 RINTER Att. 150 176 252 578	130 350 S (1999-20 Comp. 86 102 136 324	53.5 52.0 001) Pct. 57.3 58.0 54.0 56.1	2,013 <b>5,123</b> Yds. 1,213 1,584 1,824	TD:
1981 Total 6. CASEY PI Year 1999 2000 2001 Total	235 674 RINTER Att. 150 176 252 578	130 350 S (1999-20 Comp. 86 102 136 324	53.5 52.0 001) Pct. 57.3 58.0 54.0 56.1 Jeff Ballard,	2,013 5,123 Yds. 1,213 1,584 1,824 4,621	TD:
1981 Total  6. CASEY PI Year 1999 2000 2001  Total  7 4,204 8 3,963 9 3,886	235 674 RINTER: Att. 150 176 252 578	130 350 S (1999-20 Comp. 86 102 136 324	53.5 52.0 001) Pct. 57.3 58.0 54.0 56.1 Jeff Ballard, Leon Clay, Steve Jud	2,013 5,123 Yds. 1,213 1,584 1,824 4,621 2003-06 (33 ,1989-92 (32 y, 1969-71 (3'	TD:
1981 Total  6. CASEY PI Year 1999 2000 2001  Total  7 4,204 8 3,963 9 3,886 10 3,763	235 674 RINTER: Att. 150 176 252 578	130 350 S (1999-20 Comp. 86 102 136 324	53.5 52.0  001) Pct. 57.3 58.0 54.0 56.1  Jeff Ballard, Leon Clay, Steve Jud don Hassell,	2,013 5,123 Yds. 1,213 1,584 1,824 4,621 2003-06 (33 ,1989-92 (32 y, 1969-71 (3' 2003-04 (25	TD:  10 13 31 31 30-540 16-656 17-679 19-457
1981 Total  6. CASEY PI Year 1999 2000 2001  Total  7 4,204 8 3,963 9 3,886 10 3,763 11 3,696	235 674 RINTER: Att. 150 176 252 578	130 350 S (1999-20 Comp. 86 102 136 324	53.5 52.0 001) Pct. 57.3 58.0 54.0 56.1 Jeff Ballard, Leon Clay, Steve Jud don Hassell, avid Rascoe,	2,013 5,123 Yds. 1,213 1,584 1,824 4,621 2003-06 (33 1,1989-92 (32 y, 1969-71 (3' 2003-04 (25 1,1985-88 (30')	TD: 10-540 16-656 17-679 19-457
1981 Total  6. CASEY PI Year 1999 2000 2001  Total  7.	235 674 RINTER: Att. 150 176 252 578	130 350 S (1999-20 Comp. 86 102 136 324	53.5 52.0  001) Pct. 57.3 58.0 54.0 56.1  Jeff Ballard, Leon Clay, Steve Jud don Hassell, avid Rascoe, Sam Baugh,	2,013 5,123 Yds. 1,213 1,584 1,824 4,621 2003-06 (33 1,1989-92 (32 y, 1969-71 (3) 2003-04 (25 1,1985-88 (30) 1,1985-88 (30)	14 34 TD: 10 13 32 60-540 66-656 17-679 19-457 16-655 70-587
1981 Total  6. CASEY PI Year 1999 2000 2001  Total  7 4,204 8 3,963 9 3,886 10 3,763 11 3,696	235 674 RINTER: Att. 150 176 252 578	130 350 S (1999-20 Comp. 86 102 136 324	53.5 52.0  D01) Pct. 57.3 58.0 54.0 56.1  Jeff Ballard, Leon Clay Steve Jud Jon Hassell, avid Rascoe, Sam Baugh, Steve Bayuk	2,013 5,123 Yds. 1,213 1,584 1,824 4,621 2003-06 (33 1,989-92 (32 y, 1969-71 (3 2003-04 (25 1,985-88 (30 1,934-36 (27 1,934-36 (2	12 34 TD: 11 11: 33: 30:0-540 6-656 6-655 70-587 4-593
1981 Total  6. CASEY PI Year 1999 2000 2001  Total  7.	235 674 RINTER: Att. 150 176 252 578	130 350 S (1999-20 Comp. 86 102 136 324 Brand Da	53.5 52.0  D01) Pct. 57.3 58.0 54.0 56.1  Jeff Ballard, Leon Clay Steve Jud Jon Hassell, avid Rascoe, Sam Baugh, Steve Bayuk	2,013 5,123 Yds. 1,213 1,584 1,824 4,621 2003-06 (33 1,989-92 (32 y, 1969-71 (3 2003-04 (25 1,985-88 (30 1,934-36 (27 1,934-36 (2	12 34 TD: 11 11: 33: 30:0-540 6-656 6-655 70-587 4-593
1981 Total  6. CASEY PI Year 1999 2000 2001 Total  7 4,204 8 3,963 9 3,886 10 3,696 12 3,384 13 3,256 14 3,208  PASSING YA 1 690	235 674 RINTER: Att. 150 252 578	130 350 S (1999-20 Comp. 86 102 136 324  Branc Da S K GAME Matt V	53.5 52.0  D01) Pct. 57.3 58.0 54.0 56.1  Jeff Ballard, Leon Clay, Steve Jud don Hassell, avid Rascoe, Sam Baugh, Steve Bayuk enny Hill, 2	2,013 5,123 Yds. 1,213 1,584 1,824 4,621 2003-06 (33 1,1989-92 (32 y, 1969-71 (3) 2003-04 (25 1,1985-88 (30 1,1934-36 (27 1,1975-78 (28 2016-17 (26)	TD: {
1981 Total  6. CASEY PI Year 1999 2000 2001 Total  7.	235 674 RINTER: Att. 150 176 252 578	130 350 S (1999-20 0 86 102 136 324 Brand Da K GAME Matt V Trevone Boy	53.5 52.0  D01) Pct. 57.3 58.0 54.0 56.1  Jeff Ballard, Leon Clay, Steve Juddon Hassell, avid Rascoe, Sam Baugh, Steve Bayuk enny Hill, 2	2,013 5,123 Yds. 1,213 1,584 1,824 4,621 2003-06 (33,1989-92 (32),1969-71 (32) 2003-04 (25,1985-88 (30),1984-36 (27),1975-78 (28) 1985-88 (30),1985-88 (30) 1985-88 (30) 1985	TD: 10-540 (17-679 9-457 4-593 - 440 (44-79 34-54
1981 Total  6. CASEY PI Year 1999 2000 2001 Total  7.	235 674 RINTER: Att. 150 176 252 578	130 350 S (1999-20 Comp. 86 102 136 324 Brand Da SAME Matt V Trevone Boy Casey Pach	53.5 52.0  D01) Pct. 57.3 58.0 54.0 56.1  Jeff Ballard, Leon Clay, Steve Jud don Hassell, avid Rascoe, Sam Baugh, Steve Bayuk enny Hill, 2	2,013 5,123 Yds. 1,213 1,584 1,824 4,621 2003-06 (33 1989-92 (32 y, 1969-71 (3 2003-04 (25 1985-88 (30 1985-88	10-540 16-656 17-679 9-457 4-593 4-593 34-54 24-37
1981 Total  6. CASEY PI Year 1999 2000 2001 Total  7.	235 674 RINTER: Att. 150 176 252 578	130 350 S (1999-20 Comp. 86 102 136 324  Brann Da S K GAME Matt V Trevone Boy Casey Pach, Frevone Boyk	53.5 52.0  D01) Pct. 57.3 58.0 54.0 56.1  Jeff Ballard, Leon Clay, Steve Jud don Hassell, avid Rascoe, Sam Baugh, Steve Bayuk enny Hill, 2	2,013 5,123 Yds. 1,213 1,584 1,824 4,621 2003-06 (33 1,989-92 (32 y, 1969-71 (3 2003-04 (25 1,985-88 (30 1,985-88 (30 1,934-36 (27 1,915-78 (26 2016-17 (26 3 3 3 4 5 5 5 1 1 1 1 1 1 1 1 1 1 1 1 1	14 34 TDs { 16 13 37 37 37 37 37 4-593 39-440 (44-79 34-54 24-37 (30-41
1981 Total  6. CASEY PI Year 1999 2000 2001 Total  7.	235 674 RINTER: Att. 150 176 252 578	130 350 S (1999-20 Comp. 86 102 136 324  Branc  Branc  CAME  Matt V Trevone Boy Casey Pach Trevone Boyh Trevone Boyh Trevone Boyh	53.5 52.0  D01) Pct. 57.3 58.0 54.0 56.1  Jeff Ballard, Leon Clay, Steve Jud don Hassell, avid Rascoe, Sam Baugh, Steve Bayuk enny Hill, 2  ogler vs. Ho kin at Texas all vs. Boise in vs. Iowa e Boykin vs. Iowa	2,013 5,123  Yds. 1,213 1,584 1,824 4,621  2003-06 (33 1,889-92 (32 ), 1969-71 (3 2003-04 (25 1,985-88 (30 1,934-78 (28 2016-17 (26)  uston, 1990 Tech, 2015 (State, 2014 SMU, 2015	14 34 TD3 { 16 16 15 37 00-540 06-6-656 17-679 9-457 66-655 70-587 4-593 34-54 4-79 34-54 (44-79 34-54 (21-30)
1981 Total  6. CASEY PI Year 1999 2000 2001 Total  7.	235 674 RINTER: Att. 150 176 252 578	130 350 S (1999-20 Comp. 86 102 136 324  Branc  Branc  CAME  Matt V Trevone Boy Casey Pach Trevone Boyh Trevone Boyh Trevone Boyh	53.5 52.0  D01) Pct. 57.3 58.0 54.0 56.1  Jeff Ballard, Leon Clay, Steve Jud don Hassell, avid Rascoe, Sam Baugh, Steve Bayuk enny Hill, 2  ogler vs. Ho kin at Texas all vs. Boise in vs. Iowa e Boykin vs. Iowa	2,013 5,123  Yds. 1,213 1,584 1,824 4,621  2003-06 (33 1,889-92 (32 ), 1969-71 (3 2003-04 (25 1,985-88 (30 1,934-78 (28 2016-17 (26)  uston, 1990 Tech, 2015 (State, 2014 SMU, 2015	14 34 TD3 { 16 16 15 37 00-540 06-6-656 17-679 9-457 66-655 70-587 4-593 34-54 4-79 34-54 (44-79 34-54 (21-30)
1981 Total  6. CASEY PI Year 1999 2000 2001 Total  7.	235 674 RINTER: Att. 150 176 252 578	130 350 S (1999-20 Comp. 86 102 136 324  Branc  Branc  CAME  Matt V Trevone Boy Casey Pach Trevone Boyh Trevone Boyh Trevone Boyh	53.5 52.0  D01) Pct. 57.3 58.0 54.0 56.1  Jeff Ballard, Leon Clay, Steve Jud don Hassell, avid Rascoe, Sam Baugh, Steve Bayuk enny Hill, 2  ogler vs. Ho kin at Texas all vs. Boise in vs. Iowa e Boykin vs. Iowa	2,013 5,123  Yds. 1,213 1,584 1,824 4,621  2003-06 (33 1,889-92 (32 ), 1969-71 (3 2003-04 (25 1,985-88 (30 1,934-78 (28 2016-17 (26)  uston, 1990 Tech, 2015 (State, 2014 SMU, 2015	14 34 TD3 { 16 16 15 37 00-540 06-6-656 17-679 9-457 66-655 70-587 4-593 34-54 4-79 34-54 (44-79 34-54 (21-30)
1981 Total  6. CASEY PI Year 1999 2000 2001 Total  7.	235 674 RINTER: Att. 150 176 252 578	130 350 S (1999-20 Comp. 86 102 136 324  Brance Brance CS K GAME Matt V Trevone Boyk Casey Pach Trevone Boyk Wenny One Boykin a	53.5 52.0  D01) Pct. 57.3 58.0 54.0 56.1  Jeff Ballard, Leon Clay, Steve Jud don Hassell, avid Rascoe, Sam Baugh, Steve Bayuk enny Hill, 2  ogler vs. Ho kin at Texas all vs. Boise in vs. Iowa e Boykin vs. kenny Hill at	2,013 5,123 Yds. 1,213 1,584 1,824 4,621 2003-06 (33 1989-92 (32 y, 1969-71 (3 2003-04 (25 1985-88 (30 1984-36 (27) 1985-88 (30 1984-36 (27) 1985-88 (30 1985-88 (30 1985-	12 34 34 10 10 10 10 10 10 10 10 10 10
1981 Total  6. CASEY PI Year 1999 2000 2001 Total  7.	235 674 RINTER: Att. 150 176 252 578 ARDS—(	Brand K	53.5 52.0  D01) Pct. 57.3 58.0 54.0 56.1  Jeff Ballard, Leon Clay, Steve Jud don Hassell, avid Rascoe, Sam Baugh, Steve Bayuk enny Hill, 2  oggler vs. Ho kin at Texas e Boykin vs. kenny Hill at Hill vs. Okla t Oklahoma t Oklahoma kin at Iowa	2,013 5,123  Yds. 1,213 1,584 1,824 4,621  2003-06 (33 1989-92 (32 y, 1969-71 (3 2003-04 (25 1985-88 (30 1934-36 (27 1934-36 (	14 34 16 16 13 37 30 0-540 6-655 17-679 9-457 6-655 10-587 34-54 24-37 30-41 (21-30 (31-45 26-44 35-57 33-49 (27-32 (27-
1981 Total  6. CASEY PI Year 1999 2000 2001 Total  7.	235 674 RINTER: Att. 150 176 252 578 ARDS—(	130 350 S (1999-20 Comp. 86 102 136 324  Branc Branc  GAME Matt V Trevone Boyk Casey Pach Frevone Boykin a ny Hill vs. So Trevone Boyk Frevone Boykin a	53.5  52.0  D01) Pct. 57.3 58.0 54.0 56.1  Jeff Ballard, Leon Clay, Steve Juddon Hassell, avid Rascoe, Sam Baugh, Steve Bayuk enny Hill, 2  ogler vs. Ho kin at Texas all vs. Boise in vs. Iowa e Boykin vs. kenny Hill at Hill vs. Okla t Oklahoma uth Dakota kin at Iowa in vs. Texas	2,013 5,123  Yds. 1,213 1,584 1,824 4,621  2003-06 (33,1989-92 (32,y,1969-71 (3,2003-04 (25,1985-88) (3,2003-04 (25,1975-78 (28,2016-17 (26,2016-17 (2	14 34 34 37 37 37 37 39 34 54 4 59 39 34 54 4 59 39 34 54 54 54 57 37 37 37 37 37 37 37 37 37 37 37 37 37
1981 Total  6. CASEY PI Year 1999 2000 2001 Total  7.	235 674 RINTER: Att. 150 176 252 578 ARDS—(	130 350 S (1999-20 Comp. 86 102 136 324  Branc Branc  GAME Matt V Trevone Boyk Casey Pach Frevone Boykin a ny Hill vs. So Trevone Boyk Frevone Boykin a	53.5  52.0  D01) Pct. 57.3 58.0 54.0 56.1  Jeff Ballard, Leon Clay, Steve Juddon Hassell, avid Rascoe, Sam Baugh, Steve Bayuk enny Hill, 2  ogler vs. Ho kin at Texas all vs. Boise in vs. Iowa e Boykin vs. kenny Hill at Hill vs. Okla t Oklahoma uth Dakota kin at Iowa in vs. Texas	2,013 5,123  Yds. 1,213 1,584 1,824 4,621  2003-06 (33,1989-92 (32,y,1969-71 (3,2003-04 (25,1985-88) (3,2003-04 (25,1975-78 (28,2016-17 (26,2016-17 (2	14 34 34 37 37 37 37 39 34 54 4 59 39 34 54 4 59 39 34 54 54 54 57 37 37 37 37 37 37 37 37 37 37 37 37 37
1981 Total  6. CASEY PI Year 1999 2000 2001 Total  7.	235 674  RINTER: Att. 150 176 252 578  ARDS-C	Branco Boykin any Hill vs. So Trevone Boykin any Hill vs. So Trevone Boykone Boykone Boykone Boykin any Hill vs. So Trevone Boykone	53.5 52.0  D01) Pct. 57.3 58.0 54.0 56.1  Jeff Ballard, Leon Clay, Steve Jud don Hassell, avid Rascoe, Sam Baugh, Steve Bayuk enny Hill, 2  ogler vs. Hoc kin at Texas all vs. Boise in vs. Iowa e Boykin vs. Kenny Hill at Hill vs. Oklahoma uth Dakota kin at Iowa in vs. Texas ler vs. Texas vs. Oklahoms vs. Oklahoms	2,013 5,123  Yds. 1,213 1,584 1,824 4,621  2003-06 (33,1989-92 (32,9,1969-71 (3,2003-04 (25,1975-78 (28,2016-17 (26,2016-17 (2	14 34 34 16 15 37 10-540 16-655 10-587 4-593 3-440 144-79 34-54 24-37 30-41 (21-30 (31-45 22-39 (27-32 (22-39 (26-39
1981 Total  6. CASEY PI Year 1999 2000 2001 Total  7.	235 674  RINTER: Att. 150 176 252 578  ARDS-C	130 350 S (1999-20 Comp. 86 102 136 324  Branch Da SAME Matt V Trevone Boyk Trevone Boykin any Hill vs. So Trevone Boykin any Hill vs. So Trevone Boykin Steeless of the Source Boykin Ste	53.5 52.0  D01) Pct. 57.3 58.0 54.0 56.1  Jeff Ballard, Leon Clay, Steve Jud don Hassell, avid Rascoe, Sam Baugh, Steve Bayuk enny Hill, 2  ogler vs. Ho kin at Texas all vs. Boise in vs. Iowa e Boykin vs. Kenny Hill at Hill vs. Oklahoma uth Dakota kin at Iowa in vs. Texas le vs. Roya vs. Oklahoma uth Dakota kin at Iowa vs. Oklahoma uth Dakota kin at Iowa vs. Oklahoma vs. Sam Sugh, vs. Oklahoma vs. Stamp vs	2,013 5,123  Yds. 1,213 1,584 1,824 4,621  2003-06 (33,1989-92 (32,9,1969-71 (3,2003-04 (25,1989-71 (3,2003-04 (25,1975-78 (28,2016-17 (26	14-79 34-54 44-79 34-54 24-37 33-49 (21-30 (31-45 22-39 (33-49 (24-43 (24-43 (24-43 (24-43 (24-44) (24-44) (24-44) (24-44) (24-44)
1981 Total  6. CASEY PI Year 1999 2000 2001 Total  7.	235 674  RINTER: Att. 150 176 252 578  ARDS-(	130 350 S (1999-20 Comp. 86 102 136 324  Branc Da S K GAME Matt V Trevone Boyk Trevone Boykin any Hill vs. So Stevone Boykin Sevone Boykin Matt Vog	53.5 52.0  D01) Pct. 57.3 58.0 54.0 56.1  Jeff Ballard, Leon Clay, Steve Jud don Hassell, avid Rascoe, Sam Baugh, Steve Bayuk enny Hill, 2  ogler vs. Ho kin at Texas all vs. Boise in vs. Iowa e Boykin vs. Kenny Hill at Hill vs. Oklahoma uth Dakota kin at Iowa in vs. Texas le vs. Roya vs. Oklahoma uth Dakota kin at Iowa vs. Oklahoma uth Dakota kin at Iowa vs. Oklahoma vs. Sam Sugh, vs. Oklahoma vs. Stamp vs	2,013 5,123  Yds. 1,213 1,584 1,824 4,621  2003-06 (33,1989-92 (32,9,1969-71 (3,2003-04 (25,1975-78 (28,2016-17 (26,2016-17 (2	14-79 34-54 44-79 34-54 24-37 33-49 (21-30 (31-45 22-39 (33-49 (24-43 (24-43 (24-43 (24-43 (24-44) (24-44) (24-44) (24-44) (24-44)
1981 Total  6. CASEY PI Year 1999 2000 2001 Total  7.	235 674  RINTER: Att. 150 176 252 578  ARDS-C Keni Trevo	130 350 S (1999-20 Comp. 86 102 136 324  Branc Branc Comp. 86 102 136 324  Branc Comp. 86 K GAME Matt V Trevone Boy Casey Pach Frevone Boykin any Hill vs. So Trevone Boykin any Hill vs. So Trevone Boykin Ste Matt Vogevone Boykin Ste SEASON	53.5 52.0  Pct. 57.3 58.0 54.0 56.1  Jeff Ballard, Leon Clay, Steve Jud don Hassell, avid Rascoe, Sam Baugh, Steve Bayuk enny Hill, 2  ogler vs. Ho kin at Texas e Boykin vs. kenny Hill at Hill vs. Okla t Hill vs. Okla t Holkohoma uth Dakota kin at Iowa in vs. Texas ler vs. Texas vs. Oklahomr ve Stamp vs all 400-yard	2,013 5,123  Yds. 1,213 1,584 1,824 4,621  2003-06 (33 1989-92 (32 y, 1969-71 (3 2003-04 (25 1985-88 (30 1934-36 (27 1934-36 (	14 34 16 16 13 37 30 0-540 6-655 17-679 9-457 6-655 10-587 34-54 24-37 30-41 (21-30 (31-45 22-39 (36-72 (26-39) (24-43) 35-74 (21-30) (31-35 (31-45)
1981 Total  6. CASEY PI Year 1999 2000 2001 Total  7.	235 674  RINTER: Att. 150 176 252 578  ARDS-C  Trevo Keni	Brance  Brance	53.5  52.0  D01) Pct. 57.3 58.0 54.0 56.1  Jeff Ballard, Leon Clay, Steve Juddon Hassell, avid Rascoe, Sam Baugh, Steve Bayuk enny Hill, 2  ogler vs. Ho kin at Texas all vs. Boise in vs. Iowa e Boykin vs. Koenny Hill at Hill vs. Okla t Oklahoma uth Dakota kin at Iowa in vs. Texas ler vs. Texas vs. Oklahoma ve Stamp vs all 400-yard	2,013 5,123  Yds. 1,213 1,584 1,824 4,621  2003-06 (33,1989-92 (32,9,1969-71 (32,003-04 (25,1985-8) (30,1984-36 (27,1975-78 (28,0046-17 (26,0046-17 (2	14 34 34 34 35 -57 33 -49 (24 -43 s   s   steet
1981 Total  6. CASEY PI Year 1999 2000 2001 Total  7.	235 674  RINTER: Att. 150 176 252 578  ARDS-C  Trevo Keni	Brance  Brance	53.5  52.0  D01) Pct. 57.3 58.0 54.0  56.1  Jeff Ballard, Leon Clay, Steve Juddon Hassell, avid Rascoe, Sam Baugh, Steve Bayuk enny Hill, 2  ogler vs. Hox kin at Texas all vs. Boise in vs. Iowa ae Boykin vs. Kenny Hill at Hill vs. Okla t Oklahoma uth Dakota kin at Iowa in vs. Texas ser vs. Texas vs. Oklahoma ve Stamp vs all 400-yard i	2,013 5,123  Yds. 1,213 1,584 1,824 4,621  2003-06 (33,1989-92 (32, 1969-71 (3, 1980-71 (3, 1980-71 (3, 1980-71 (3, 1980-8) (3, 1980-8) (3, 1981-8) (3	14 34 34 34 35 -57 33 -49 (24 -43 35   16 -22 -39 (24 -43 35   16 -54 (24 -37 35 -44 (24 -37 35 -44 (24 -37 35 -44 (24 -37 35 -44 (24 -37 35 -44 (24 -37 35 -44 (24 -37 35 -44 (24 -37 35 -44 (24 -37 35 -44 (24 -37 35 -44 (24 -37 35 -44 (24 -37 35 -44 (24 -37 35 -44 (24 -37 35 -44 (24 -37 35 -44 (24 -37 35 -44 (24 -37 35 -44 (24 -37 35 -44 (24 -37 35 -44 (24 -34 44 )4 (24 -34 )4
1981 Total  6. CASEY PI Year 1999 2000 2001 Total  7.	235 674  RINTER: Att. 150 176 252 578  ARDS-C Trevc KenrTrev	130 350 S (1999-20 Comp. 86 102 136 324  Brann Da S K GAME Matt V Trevone Boykin any Hill vs. So	53.5  52.0  D01) Pct. 57.3 58.0 54.0  56.1  Jeff Ballard, Leon Clay, Steve Jud don Hassell, avid Rascoe, Sam Baugh, Steve Bayuk enny Hill, 2  Ogler vs. Ho kin at Texas all vs. Boise in vs. Iowa a Boykin vs. kenny Hill at Hill vs. Okla t Oklahoma uth Dakota kin at lowa in vs. Texas vs. Oklahoma uth Dakota kin at lowa in vs. Texas vs. Oklahoma ve Stamp vs all 400-yard p	2,013 5,123  Yds. 1,213 1,584 1,824 4,621  2003-06 (33 1,1989-92 (32 y, 1969-71 (3 2003-04 (25 1,1985-88 (32 1,198	14 34 16 16 13 31 00-540 66-656 17-679 99-457 66-655 47-693 34-54 44-79 34-54 34-54 34-54 33-49 (21-30 (31-45)
8. 3,963 9. 3,886 10. 3,763 11. 3,696 12. 3,384 13. 3,256 14. 3,208  PASSING YA 1. 690 2. 485 3. 473 4. 460 5. 452 7. 449 8. 445 9. 439 10. 436 11. 433 11. 433 12. 419 13. 410 14. 408  PASSING YA 1. 408	235 674  RINTER: Att. 150 176 252 578  ARDS-(	130 350 S (1999-20 Comp. 86 102 136 324  Brann Da S K GAME Matt V Trevone Boyk Trevone Boykin any Hill vs. So	53.5  52.0  D01) Pct. 57.3 58.0 54.0  56.1  Jeff Ballard, Leon Clay, Steve Jud Jon Hassell, avid Rascoe, Sam Baugh, Steve Bayuk enny Hill, 2  Ogler vs. Ho kin at Texas all vs. Boise in vs. Iowa e Boykin vs. kenny Hill at Hill vs. Okla t Oklahoma uth Dakota kin at lowa in vs. Texas ler vs. Texas ves Oklahoma ve Stamp vs. Oklahoma	2,013 5,123  Yds. 1,213 1,584 1,824 4,621  2003-06 (33 1989-92 (32 y, 1969-71 (3 2003-04 (25 1985-88 (30 1,1934-36 (27 1,1975-78 (28) 2016-17 (26)  suston, 1990 (5 State, 2014 (5 State, 2015 (5 State, 2016 (5 State, 2015 (5 State, 2016 (5 State, 2015 (5 State, 2016 (5 State,	14 34 16 13 31 0-540 6-656 17-679 9-457 6-655 4-593 3-440 (21-30 (31-45 22-39 (36-72 (22-39 (24-43) s lister

		INDIVIDUA	L PAS
7.	2,624	Max Knake, 1994 (184-316)	COMP
8.	2,459	Andy Dalton, 2007 (222-371)	1
		Jeff Ballard, 2006 (190-307)	2
IU.	2,242	Andy Dalton, 2008 (182-307)	3 4
ΑT	TEMPTS-	-GAME (COMPLETIONS/YARDS)	5
1.	79	Matt Vogler vs. Houston, 1990 (44/690)	
2.	72	Matt Vogler vs. lexas lech, 1990 (36/419)	7
3.	59	Max Knake vs. Okla. St., 1993 (29/296)	
4.	58	Casey Pachall vs. West Virginia (40/394) Trevone Boykin at Oklahoma State, 2015 (35/445)	9 10
J.	57	Max Knake vs. Kansas 1995 (32/391)	10
7.	56	Max Knake vs. Kansas, 1995 (32/391) Kenny Hill vs. Arkansas, 2016 (36/377)	
8.	54	Trevone Boykin at Texas Tech, 2015 (34/485)	COMP
		Steve Stamp vs. Baylor, 1980 (28/408)	1
10.	51	Matt Vogler vs. Texas, 1990 (20/208)	2
ΔΤ	TEMPTS.	-SEASON (COMPLETIONS/YARDS)	3 4
		Trevone Boykin, 2014 (301/3,901)	5
2.	440	Kenny Hill, 2016 (269/3,208)	6
3.	396	Trevone Boykin, 2015 (257/3,575)	7
4.	371	Andy Dalton, 2007 (222/2,459)	8
5. 6	357	Max Knake, 1995 (199/2,237)  Max Knake, 1993 (207/2,130)	9 10
7.	343		10
8.	323	Andy Dalton, 2009 (199/2,756)	
9.	316	Max Knake, 1994 (184/2,624) Andy Dalton, 2010 (209/2,857)	COMP
	316	Andy Dalton, 2010 (209/2,857)	1
۸Т	TEMPTE	-CAREER (COMPLETIONS/YARDS)	2 3
		Trevone Boykin, 2012-15 (830/10,728)	4
2.	1,317	Andy Dalton, 2007-10 (812/10,314)	5
3.	1.115	Max Knake, 1992-95 (423/7,370)	6
4.	685	Casey Pachall, 2010-13 (685/5,415)	7
5.	674	Steve Stamp, 1978-81 (350/5,123)	8
7	655	Steve Judy, 1969-71 (317/3,886) David Rascoe, 1985-88 (306/3,696)	9 10
8.	626	Leon Clay, 1989-92 (326/3,963)	11
9.	593	Steve Bayuk, 1975-78 (284/3,256)	
10.	587	Sam Baugh, 1934-36 (270/3,384)	LOWES
co	MPI FTIO	NS-GAME (ATTEMPTS/YARDS)	1 2
1.	44	Matt Vogler vs. Houston, 1990 (79/690)	
2.	40	Casey Pachall vs. West Virginia, 2013 (40/394)	4
3.	36	Kenny Hill vs. Arkansas, 2016 (56/377)	5
5		Matt Vogler vs. Texas Tech, 1990 (72/419) Trevone Boykin at Oklahoma State, 2015 (57/445)	7
6.	34	Trevone Boykin at Texas Tech. 2015 (45/485)	8
7.	33	Kenny Hill vs. South Dakota State, 2016 (49/439)	9
	33	Trevone Boykin vs West Virginia, 2015 (48/389)	
10	33	Max Knake vs. SMU, 1993 (49/288) Max Knake vs. Kansas, 1995 (57/391)	LOWES
10.	32		1 2
CO	MPLETIO	NS-SEASON (ATTEMPTS/YARDS)	3
1.	301	Trevone Boykin, 2014 (492/3,901)	4
2.	269	Kenny Hill, 2016 (440/3,208)	5
3.	257	Trevone Boykin, 2015 (396/3,575)	6
4. 5	228	Casey Pachall, 2011 (228/2,921) Andy Dalton, 2007 (371/2,459)	7 8
6.	209	Andy Dalton, 2010 (316/2,857)	
7.	207	Max Knake, 1993 (357/2,130)	TOUCH
8.	199	Andy Dalton, 2009 (323/2,756)	1
		Max Knake, 1995 (369/2,237)	2
ıU.	130	Jeff Ballard, 2006 (307/2,394)	
CO	MPLETI0	NS-CAREER (ATTEMPTS/YARDS)	
1.	830	Trevone Boykin, 2012-15 (1,356/10,728)	
		Andy Dalton, 2007-10 (1,317/10,314)	
		Max Knake, 1992-95 (1,115/7,370) Casey Pachall, 2010-13 (685/5,415)	
		Steve Stamp, 1978-81 (674/5,123)	TOUCH
6.	330	Jeff Ballard, 2003-06 (540/4,204)	1
7.	326	Leon Clay, 1989-92 (626/3,963)	2
8.	324	Casey Printers, 1999-01 (578/4,621) Steve Judy, 1969-71 (669/3,886)	3
10	306	Steve Judy, 1969-71 (669/3,886) David Rascoe, 1985-88 (655/3,696)	4 5
-			6.

COMPLETION	
	ON PCT.—GAME (MIN. 15 ATT.)
1 91.3	Andy Dalton vs. Baylor, 2010 (21-23)
2 87.0	Jeff Ballard vs. SDSU, 2006 (20-23)
3 86.7	Max Knake vs. Rice, 1984 (13-15)
4 84.4	Trevone Boykin at Iowa State, 2015 (27-32)
5 82.4	Andy Dalton vs. Wyoming, 2010 (14-17)
82.4	Casey Printers vs. Navy, 2000 (14-17) Andy Dalton vs. Utah 2010 (21-26)
7 80.8	Andy Dalton Vs. Utan 2010 (21-26)
80.8	Jeff Ballard vs. Air Force, 2006 (21-26)
9 80.0	Casey Pachall vs. Kansas, 2012 (24-30)
10 80.0	Casey Pachall vs. Air Force, 2011 (20-25) Tye Gunn vs. Army, 2002 (12-15)
00.0	Tye dulii vs. Affily, 2002 (12-13)
COMDI ETIO	ON PERCENTAGE-SEASON
	Casey Pachall, 2011 (228-343)
	Andy Dalton, 2010 (209-316)
3 64 9	Andy Barton, 2010 (203-310)
4 61.9	Jeff Ballard, 2006 (190-307)
5 61.6	Andy Dalton, 2009 (199-323)
6 61.2	
	Kenny hill, 2016 (269-440)
8. 60.1	Tim Schade, 1991 (101-168)
9. 59.9	Jeff Ballard, 2005 (139-232)
10. 59.8	Andy Dalton, 2007 (222-371)
59.8	Tye Gunn, 2003 (61-102)
COMPLETION	ON PERCENTAGE-CAREER
1 62.9	Casey Pachall, 2010-13 (431-685)
2 61.6	Andy Dalton, 2007-2010 (812-1,317)
3 61.2	Trevone Boykin, 2012-15 (830-1,356)
461.1	Kenny Hill, 2016 (269-440)
561.1	Jeff Ballard, 2003-06 (330-540)
6 57.9	Sean Stilley, 1999-02 (168-290)
7 56.7	Brandon Hassell, 2003-04 (259-457)
856.1	Casey Printers, 1999-01 (324-578)
9 55.8	Max Knake, 1992-95 (622-1,115)
	Tye Gunn, 2002-05 (253-460)
11 52.6	Jeff Dover, 1996-99 (253-481)
LOWESTIN	TERCEPTION DEPOENTACE CEACON
	TERCEPTION PERCENTAGE – SEASON  Brandon Hassell, 2004 (3-217)
1 1.4	Brandon Hassell, 2004 (3-217)
1.0	
Δ 19	Andy Dalton, 2010 (6-316)
5 2.0	Trevone Boykin, 2014 (10-492)
2.0	Casey Pachall 2011 (7-343)
7. 2.2	Casey Pachall, 2011 (7-343) Max Knake, 1994 (7-316)
8. 2.3	Tye Gunn, 2004 (3-131)
	Davey O'Brien, 1938 (4-166)
	TERCEPTION PERCENTAGE—CAREER
LOWEST IN	
12.2 22.3	Jeff Ballard, 2003-06 (12-540) Andy Dalton, 2007-2010 (30-1,317)
12.2 22.3 32.4	Jeff Ballard, 2003-06 (12-540) Andy Dalton, 2007-2010 (30-1,317) Brandon Hassell, 2003-04 (11-457)
12.2 22.3 32.4	Jeff Ballard, 2003-06 (12-540) Andy Dalton, 2007-2010 (30-1,317) Brandon Hassell, 2003-04 (11-457)
12.2 22.3 32.4 42.6 5.	
12.2 22.3 32.4 42.6 52.62 62.7	
122 223 324 426 5262 627 730	Jeff Ballard, 2003-06 (12-540)Andy Dalton, 2007-2010 (30-1,317)Brandon Hassell, 2003-04 (11-457)Tye Gunn, 2002-05 (12-460)Casey Pachall, 2010-13 (18-685)Trevone Boykin, 2012-15 (37-1,356)Kenny Hill, 2016 (13-440)
122 223 324 426 5262 627 730	
12.2 22.3 32.4 42.6 52.62 62.7 73.0 83.2	Jeff Ballard, 2003-06 (12-540) Andy Dalton, 2007-2010 (30-1,317) Brandon Hassell, 2003-04 (11-457) Tye Gunn, 2002-05 (12-460) Casey Pachall, 2010-13 (18-685) Trevone Boykin, 2012-15 (37-1,356) Kenny Hill, 2016 (13-440) Max Knake, 1992-95 (24-746)
12.2 22.3 32.4 42.6 52.6 62.7 73.0 83.2	Jeff Ballard, 2003-06 (12-540)Andy Dalton, 2007-2010 (30-1,317)Brandon Hassell, 2003-04 (11-457)Tye Gunn, 2002-05 (12-460)Casey Pachall, 2010-13 (18-685)Trevone Boykin, 2012-15 (37-1,356)
1. 2.2 2. 2.3 3. 2.4 4. 2.6 5. 2.62 6. 2.7 7. 3.0 8. 3.2	Jeff Ballard, 2003-06 (12-540)Andy Dalton, 2007-2010 (30-1,317)Brandon Hassell, 2003-04 (11-457)Tye Gunn, 2002-05 (12-460)Casey Pachall, 2010-13 (18-685)Trevone Boykin, 2012-15 (37-1,356)
1. 2.2 2. 2.3 3. 2.4 4. 2.6 5. 2.62 6. 2.7 7. 3.0 8. 3.2 TOUCHDOW	Jeff Ballard, 2003-06 (12-540) Andy Dalton, 2007-2010 (30-1,317) Brandon Hassell, 2003-04 (11-457) Tye Gunn, 2002-05 (12-460) Casey Pachall, 2010-13 (18-685) Trevone Boykin, 2012-15 (37-1,356) Kenny Hill, 2016 (13-440) Max Knake, 1992-95 (24-746)  // PASSES-GAME Trevone Boykin vs. Texas Tech, 2014 Kenny Hill vs. Oklahoma, 2016
1. 2.2 2. 2.3 3. 2.4 4. 2.6 5. 2.62 6. 2.7 7. 3.0 8. 3.2 TOUCHDOW 1. 7 2. 5	
1. 2.2 2. 2.3 3. 2.4 4. 2.6 5. 2.62 6. 2.7 7. 3.0 8. 3.2 TOUCHDOW 1. 7 2. 5 5	Jeff Ballard, 2003-06 (12-540) Andy Dalton, 2007-2010 (30-1,317) Brandon Hassell, 2003-04 (11-457) Tye Gunn, 2002-05 (12-460) Casey Pachall, 2010-13 (18-685) Trevone Boykin, 2012-15 (37-1,356) Kenny Hill, 2016 (13-440) Max Knake, 1992-95 (24-746)  // PASSES—GAME Trevone Boykin vs. Texas Tech, 2014 Kenny Hill vs. Oklahoma, 2016 Trevone Boykin vs. Texas, 2015 Trevone Boykin vs. SMU, 2015
1. 2.2 2. 2.3 3. 2.4 4. 2.6 5. 2.62 6. 2.7 7. 3.0 8. 3.2 TOUCHDOW 1. 7 2. 5 5	Jeff Ballard, 2003-06 (12-540) Andy Dalton, 2007-2010 (30-1,317) Brandon Hassell, 2003-04 (11-457) Tye Gunn, 2002-05 (12-460) Casey Pachall, 2010-13 (18-685) Trevone Boykin, 2012-15 (37-1,356) Kenny Hill, 2016 (13-440) Max Knake, 1992-95 (24-746)  /N PASSES—GAME Trevone Boykin vs. Texas Tech, 2014 Kenny Hill vs. Oklahoma, 2016 Trevone Boykin vs. Texas, 2015 Trevone Boykin vs. SMU, 2015 Casey Pachall vs. Boise State, 2011
1. 2.2 2. 2.3 3. 2.4 4. 2.6 5. 2.62 6. 2.7 7. 3.0 8. 3.2 TOUCHDOW 1. 7 2. 5 5 5	Jeff Ballard, 2003-06 (12-540) Andy Dalton, 2007-2010 (30-1,317) Brandon Hassell, 2003-04 (11-457) Tye Gunn, 2002-05 (12-460) Casey Pachall, 2010-13 (18-685) Trevone Boykin, 2012-15 (37-1,356) Kenny Hill, 2016 (13-440) Max Knake, 1992-95 (24-746)  /N PASSES—GAME Trevone Boykin vs. Texas Tech, 2014 Kenny Hill vs. Oklahoma, 2016 Trevone Boykin vs. Texas, 2015 Trevone Boykin vs. SMU, 2015 Casey Pachall vs. Boise State, 2011 Jeff Ballard vs. San Diego State, 2006
12.2 22.3 32.4 42.6 52.62 62.7 73.0 83.2 TOUCHDOW 17 25 5 5	Jeff Ballard, 2003-06 (12-540) Andy Dalton, 2007-2010 (30-1,317) Brandon Hassell, 2003-04 (11-457) Tye Gunn, 2002-05 (12-460) Casey Pachall, 2010-13 (18-685) Trevone Boykin, 2012-15 (37-1,356) Kenny Hill, 2016 (13-440) Max Knake, 1992-95 (24-746)  /N PASSES-GAME Trevone Boykin vs. Texas Tech, 2014 Kenny Hill vs. Oklahoma, 2016 Trevone Boykin vs. Texas, 2015 Trevone Boykin vs. SMU, 2015 Casey Pachall vs. Boise State, 2011 Jeff Ballard vs. San Diego State, 2006 Matt Vogler vs. Houston, 1990
12.2 22.3 32.4 42.6 52.62 62.7 73.0 83.2 TOUCHDOW 17 25 5 5	Jeff Ballard, 2003-06 (12-540) Andy Dalton, 2007-2010 (30-1,317) Brandon Hassell, 2003-04 (11-457) Tye Gunn, 2002-05 (12-460) Casey Pachall, 2010-13 (18-685) Trevone Boykin, 2012-15 (37-1,356) Kenny Hill, 2016 (13-440) Max Knake, 1992-95 (24-746)  /N PASSES—GAME Trevone Boykin vs. Texas Tech, 2014 Kenny Hill vs. Oklahoma, 2016 Trevone Boykin vs. Texas, 2015 Trevone Boykin vs. SMU, 2015 Casey Pachall vs. Boise State, 2011 Jeff Ballard vs. San Diego State, 2006
12.2 22.3 32.4 42.6 52.62 62.7 73.0 83.2  TOUCHDOW 15 5 5 5 5 5 5 5 5 5 5 5 5 5 5 5	Jeff Ballard, 2003-06 (12-540) Andy Dalton, 2007-2010 (30-1,317) Brandon Hassell, 2003-04 (11-457)
12.2 22.3 32.4 42.6 52.62 62.7 73.0 83.2 TOUCHDOW 1 7 25 5 5 5	Jeff Ballard, 2003-06 (12-540) Andy Dalton, 2007-2010 (30-1,317) Brandon Hassell, 2003-04 (11-457) Tye Gunn, 2002-05 (12-460) Casey Pachall, 2010-13 (18-685) Trevone Boykin, 2012-15 (37-1,356) Kenny Hill, 2016 (13-440) Max Knake, 1992-95 (24-746)  /N PASSES-GAME Trevone Boykin vs. Texas Tech, 2014 Kenny Hill vs. Oklahoma, 2016 Trevone Boykin vs. Texas, 2015 Trevone Boykin vs. SMU, 2015 Casey Pachall vs. Boise State, 2011 Jeff Ballard vs. San Diego State, 2006 Matt Vogler vs. Houston, 1990 Steve Stamp vs. UTA, 1981
1. 2.2 2. 2.3 3. 2.4 4. 2.6 5. 2.62 6. 2.7 7. 3.0 8. 3.2 TOUCHDOW 1. 7 5 5 5 5 5 5 5	Jeff Ballard, 2003-06 (12-540) Andy Dalton, 2007-2010 (30-1,317) Brandon Hassell, 2003-04 (11-457) Tye Gunn, 2002-05 (12-460) Casey Pachall, 2010-13 (18-685) Trevone Boykin, 2012-15 (37-1,356) Kenny Hill, 2016 (13-440) Max Knake, 1992-95 (24-746)  /N PASSES—GAME Trevone Boykin vs. Texas Tech, 2014 Kenny Hill vs. Oklahoma, 2016 Trevone Boykin vs. Texas, 2015 Trevone Boykin vs. SMU, 2015 Casey Pachall vs. Boise State, 2011 Jeff Ballard vs. San Diego State, 2006 Matt Vogler vs. Houston, 1990 Steve Stamp vs. UTA, 1981
12.2 22.3 32.4 42.6 52.62 62.7 73.0 83.2 TOUCHDOW 17 25 5 5 5 5 5 5 5 5 5 5 5	Jeff Ballard, 2003-06 (12-540) Andy Dalton, 2007-2010 (30-1,317) Brandon Hassell, 2003-04 (11-457)
12.2 22.3 32.4 42.6 52.62 62.7 73.0 83.2 TOUCHDOW 17 25 5 5 5 5 5 5 5 5 5 5 5	Jeff Ballard, 2003-06 (12-540) Andy Dalton, 2007-2010 (30-1,317) Brandon Hassell, 2003-04 (11-457) Tye Gunn, 2002-05 (12-460) Casey Pachall, 2010-13 (18-685) Trevone Boykin, 2012-15 (37-1,356) Kenny Hill, 2016 (13-440) Max Knake, 1992-95 (24-746)  /N PASSES—GAME Trevone Boykin vs. Texas Tech, 2014 Kenny Hill vs. Oklahoma, 2016 Trevone Boykin vs. Texas, 2015 Trevone Boykin vs. SMU, 2015 Casey Pachall vs. Boise State, 2011 Jeff Ballard vs. San Diego State, 2006 Matt Vogler vs. Houston, 1990 Steve Stamp vs. UTA, 1981

24

23

19

18

17 16

6.

7.

8.

9.

Max Knake, 1994

Andy Dalton, 2009

Davey O'Brien, 1938 Sam Baugh, 1935 Kenny Hill, 2016

\_Casey Printers, 2000

Leon Clay, 1990

## **INDIVIDUAL PASSING RECORDS (ALL-TIME)**

1	86	Trevone Boykin, 2012-15
2.	71	Andy Dalton, 2007-10
3	49	Max Knake, 1992-95
4	42	Casey Pachall, 2010-13
5	40	Sam Baugh, 1934-36
6	37	Casey Printers, 1999-01
7	34	Steve Stamp, 1978-81
8	33	Leon Clay, 1989-92
PASSE	S INTERC	EPTED-GAME
1	7	Ricky Bridges vs. Texas A&M, 1966
2	6	Steve Judy vs. Rice, 1970
	6	Lindy Berry vs. Baylor, 1949
	6	Sam Baugh vs. Texas A&M, 1936
PASSE	S INTERC	EPTED-SEASON
		Lindy Berry, 1949
2	20	Sam Baugh, 1936
3	19	Jimmy Dan Elzner, 1976
	19	Steve Bayuk, 1978
PASSE	S INTERC	EPTED-CAREER
1	54	Sam Baugh, 1934-36
2	45	Steve Stamp, 1978-81
		OMPLETIONS-SINGLE GAME
1	14	Jeff Ballard vs. SDSU, 2006
2.	11	Casey Pachall vs. Air Force, 2011
	11	Andy Dalton vs. Baylor, 2010 Tim Scahde vs. Okla. St., 1991 Casey Pachall vs. Grambling State, 2012
4	10	Tim Scahde vs. Okla. St., 1991
5	9	Casey Pachall vs. Grambling State, 2012
CONS	ECUTIVE C	OMPLETIONS
1	16	Casey Pachall, 2012
		Jeff Ballard, 2006
3	13	Max Knake, 1993
CONS	ECUTIVE P	ASSES WITHOUT INTERCEPTION
		Jeff Ballard, 2006

1. \_\_\_\_\_ 57 \_\_\_\_ Max Knake vs. Kansas, 1995

		YEA	RL\	/ P	ASS	ING	LEA	DERS (Y	ARDS)
Year	Player	Yards	Att.	Com.	Pct.	TD	Year	Player	Yards
2016	Kenny Hill	3,208	440	269	61.1	 17	1963	Gray Mills	526
2015	Trevone Boykin	3,575	257	396	64.9	31	1962	Sonny Gibbs	1,013
2014	Trevone Boykin	3,901	301	492	61.2	33	1961	Sonny Gibbs	999
2013	Casey Pachall	1,468	236	133	56.4	6	1960	Sonny Gibbs	473
2012	Trevone Boykin	2,054	167	292	57.2	15	1959	Donald George	315
2011	Casey Pachall	2,921	343	228	66.5	25	1958	Hunter Enis	585
2010	Andy Dalton	2,857	316	209	66.1	27	1957	Dick Finney	230
2009	Andy Dalton	2,756	323	199	61.6	23	1956	Chuck Curtis	867
2008	Andy Dalton	2,242	307	182	59.3	11	1954	Ron Clinkscale	341
2007	Andy Dalton	2,459	371	222	59.8	10	1953	Ray McKown	564
2006	Jeff Ballard	2,394	307	190	61.9	13	1952	Ray McKown	895
2005	Jeff Ballard	1,801	232	139	59.9	13	1951	Ray McKown	860
2004	Brandon Hassell	1,724	217	123	56.7	10	1950	Gil Bartosh	1,023
2003	Brandon Hassell	2,039	240	136	56.7	10	1949	Lindy Berry	1,445
2002	Sean Stilley	1,371	204	114	55.9	6	1948	Lindy Berry	706
2001	Casey Printers	1,824	252	136	54.0	13	1947	Lindy Berry	429
2000	Casey Printers	1,584	176	102	58.0	16	1946	Leon Joslin	149
1999	Casey Printers	1,213	150	86	57.3	8	1945	Leon Joslin	954
1998	Patrick Batteaux	519	114	55	48.2	1	1944	Joe Kucera	316
1997	Jeff Dover	1,063	199	97	48.7	5	1943	Jim Lucas	608
1996	Jeff Dover	1,456	221	129	58.4	9	1942	Emery Nix	674
1995	Max Knake	2,237	369	199	53.9	10	1941	Emery Nix	620
1994	Max Knake	2,624	316	184	58.2	24	1940	Kyle Gillespie	319
1993	Max Knake	2,130	357	207	58.0	12	1939	Glenn Cowart	683
1992	Leon Clay	1,526	287	143	49.8	8	1938	Davey O'Brien	1,457
1991	Tim Schade	1,253	168	101	60.1	5	1937	Davey O'Brien	947
1990	Matt Vogler	1,646	261	136	48.4	7	1936	Sam Baugh	^1,196
1989	Ron Jiles	1,763	286	145	50.9	9	1935	Sam Baugh	^1,241
1988	David Rascoe	660	137	58	42.3	3	1934	Sam Baugh	883
1987	David Rascoe	1,110	173	88	50.9	9	1933	John Kitchen	304
1986	David Rascoe	985	180	89	49.4	6	1932	Hubert Dennis	432
1985	David Rascoe	941	165	71	43.0	5	1931	Grassy Hinton	206
1984	Anthony Gulley	1,022	131	71	54.2	6	1930	Vance Woolwin	308
1983	Anthony Sciaraffa	1,423	183	95	51.9	3	1929	Howard Grubbs	836
1982	Rueben Jones	1,036	136	65	47.8	2	1928	Howard Grubbs	509
1981	Steve Stamp	2,013	235	130	55.3	14			
1980	Steve Stamp	1,830	247	127	51.4	14			
1979	Steve Stamp	777	137	64	46.7	2			
1978	Steve Bayuk	1,118	241	114	47.3	4			
1977	Steve Bayuk	1,474	250	114	45.6	14			
1976	Jimmy Elzner	1,354	233	100	42.9	5			
1975	Lee Cook	1,307	226	105	46.5	5			
1974	Lee Cook	1,191	237	106	44.7	5			
1973	Kent Marshall	575	110	47	42.7	2			
1972	Terry Drennan	310	47	26	55.3	3			
1971	Steve Judy	882	139	60	43.2	6			
1970	Steve Judy	1,327	247	113	45.7	10			
1969	Steve Judy	1,677	283	144	50.9	12			
1968	Ted Fay	978	144	70	48.6	3			
1967	P.D. Shabay	689	99	50	50.5	4			
1966	Rick Bridges	520	86	42	48.9	1			
1965	Kent Nix	634	106	50	47.2	3			
1964	Kent Nix	624	117	51	43.6	5			

	- '					
Year	Player	Yards	Att.	Com.	Pct.	TD
1963	Gray Mills	526	93	45	48.4	4
1962	Sonny Gibbs	1,013	169	89	52.7	7
1961	Sonny Gibbs	999	137	71	51.8	8
1960	Sonny Gibbs	473	111	47	42.3	3
1959	Donald George	315	62	24	38.7	1
1958	Hunter Enis	585	103	51	49.5	3
1957	Dick Finney	230	37	14	37.8	0
1956	Chuck Curtis	867	119	53	44.5	4
1954	Ron Clinkscale	341	57	21	36.8	2
1953	Ray McKown	564	91	36	39.6	2
1952	Ray McKown	895	146	74	50.7	5
1951	Ray McKown	860	120	61	50.8	6
1950	Gil Bartosh	1,023	150	77	51.3	8
1949	Lindy Berry	1,445	220	106	48.2	7
1948	Lindy Berry	706	134	61	45.5	2
1947	Lindy Berry	429	67	31	46.3	
1946	Leon Joslin	149	23	8	34.8	0
1945	Leon Joslin	954	143	69	48.3	3
1944	Joe Kucera	316	47	29	61.7	
1943	Jim Lucas	608	133	45	33.8	2
1942	Emery Nix	674	154	66	42.9	4
1941	Emery Nix	620	84	31	36.9	3
1940	Kyle Gillespie	319	77	29	37.7	
1939	Glenn Cowart	683	106	52	49.1	2
1938	Davey O'Brien	1,457	166	93	56.0	19
1937	Davey O'Brien	947	237	96	40.5	5
1936	Sam Baugh	^1,196	206	104	50.5	12
1935	Sam Baugh	^1,241	210	97	46.2	18
1934	Sam Baugh	883	171	69	40.4	10
1933	John Kitchen	304	40	17	42.5	_1
1932	Hubert Dennis	432	39	20	51.3	2
1931	Grassy Hinton	206	17	13	76.5	3
1930	Vance Woolwin	308	71	22	31.0	2
1929	Howard Grubbs	836	107	51	47.7	5

^-Led Nation

# **INDIVIDUAL RECEIVING RECORDS (ALL-TIME)**

	Y BLACK		V .		
<u>Year</u>		ec.	Yards	Avg.	TD
1988		20	172	8.6	
1989		33	389	11.8	
1990		64	832	13.0	
<u>1991</u> <b>Total</b>		64 <b>81</b>	762	11.9	
IOLAI	'	01	2,155	11.9	1
2. JOSI <u>Year</u>	H DOCTS	ON (2 ec.		Avg.	TD
2013		36	440	12.2	יוו
2013		65	1,018	15.7	
2015		79	1,327	16.8	1
Total		80	2,785	15.5	2
3. MIKI	E RENFRO	) (197 <sub>4</sub>	4-77)		
Year	Re	ec.	Yards	Avg.	TD
1974		21	362	17.2	
1975		49	810	16.5	
1976		42	773	18.4	
1977		50	794	15.9	
Total	1	62	2,739	16.9	1
<b>4. JOSI</b> Year	H BOYCE	<b>(2010</b> ec.	<b>-12)</b> Yards	Avg.	TD
<u>rear</u> 2010		34	646	Avg. 19.0	IL
2010		61	998	16.4	
2012		66	891	13.5	
Total		61	2,535	15.7	2
5. STEF	PHEN SH	IPLEY	(1989-92)		
Year	Re	ec.	Yards	Avg.	TD
1989		23	491	21.4	
1990		59	796	13.5	
1991		34	464	13.7	
1992 T-4-1		36	500	13.9	
Total	1	52	2,251	14.8	1
	150		Cory Rod	gers, 2003-05	2,111 yd:
7			Jimmy Y		
			_ John Washin		
			Richard Woo Stanley Washing		
DECED.	TIONS (		(YARDS)		
neger 1.	18		Josh Doctson	at Texas Tech. 2	2015 (26
			chard Woodley v		
3			Richard Woodle		
4.			Jason Tuck		
5	12	Jo	sh Doctson vs.	West Virginia.	2015 (18
	12		Kelly Blackwel	l vs. Missouri, 1	1990 (13
	12	Mor	ris Bailey vs. Ok	lahoma A&M,	1949 (15
	12		Andre John Washin	Davis vs. SMU,	1983 (6
	12		_ John Washin	gton vs. SMU,	1995 (15
			N (YARDS)		
			Jo		
۷	6E 00			_ JUST BOYCE, 7	2012 (89 114 /1 01
J	64 03		Jo	ally Blackwall	114 (1,01) 1001 /76
4	04		k	city DidUKWell,	1991 (10)
6	β1		N	Josh Roves	200 (03. 2011/00:
o	51 61		(	_ ooon boyce, arv Badaere ?	UUT (83)
8.	59			Jimmy Youna 2	008 (98
	59		St	ephen Shinlev 1	990 (79
10			Re		
			PTIONS)		
1	_ 267		_ Josh Doctsor	at Texas Tech,	2015 (1
2.	226		Jimmy Youn	g vs. Wyoming	, 2008 (
3	225	Jo	sh Doctson vs.	Oklahoma State	e, 2014 (i
4	210		Taj William	ıs vs. Oklahoma	a, 2016 (
5	_ 206		Jimmy Olive Vernon Wells	r vs. Texas Tech	1, 1994 (
6	_ 204		_ Vernon Wells	vs. Tennessee	, 1976 (1
7	_ 202		James N	/Ianess vs. Rice	e, 1984 (!
	100		I D	-41- 0:	004F /c
8	190		Josh Doctson	at Iowa State,	, 2015 (10

184

\_Josh Doctson vs. West Virginia, 2015 (12) Patrick Batteaux vs. UTEP, 1997 (8)

	ASON (RECEPTIONS)
1 1,32 <i>1</i>	Josh Doctson, 2015 (79) Josh Doctson, 2014 (65)
3 1,010	Sosti Boctsoff, 2014 (03)
4. 998	Josh Boyce, 2011 (61)
5 988	Jimmy Young, 2008 (59)
6 891	Josh Boyce, 2012 (66)
7 871	James Maness, 1984 (40)
8 854	Stanley Washington, 1981 (49)
	Cory Rodgers, 2004 (61) Kelly Blackwell, 1990 (64)
10 002	relly blackwell, 1990 (04)
	REER (RECEPTIONS)
	Josh Doctson, 2013-15 (180) Mike Renfro, 1974-77 (162)
3. 2.535	Josh Boyce, 2010-12 (161)
4 2 316	Jimmy Young 2007-10 (147)
52,251	Stephen Shipley, 1989-92 (152)
6 2,209	Stanley Washington, 1979-82 (125)
72,171	James Maness, 1981-84 (97)
	Kelly Blackwell, 1988-91 (181) Cory Rodgers, 2003-05 (150)
	Reggie Harrell, 2002-04 (103)
	/N RECEPTIONS-SEASON
	Josh Doctson, 2015 Josh Doctson, 2014
3 10	Jeremy Kerley, 2010
	Mike Renfro, 1977
5 9	Josh Boyce, 2011 KaVontae Tupin, 2015
6 8	KaVontae Tupin, 2015
8	Mike Scarborough, 1999
	Stanley Washington, 1980
	Josh Boyce, 2012 Cory Rodgers, 2004
7	Colly hodgers, 2004 Brian Collins, 1994
7	Dan Sharp, 1984
7	Linzy Cole, 1969
TOUCHDON	/N RECEPTIONS-CAREER
	Josh Doctson, 2013-15
2 22	Josh Boyce, 2010-12
3 17	Cory Rodgers, 2003-05
17	Mike Renfro, 1974-77
	Stanley Washington, 1979-82 Stephen Shipley, 1989-92
7 13	
13	La Tarence Dunbar, 1999-02
13	Kelly Blackwell, 1988-91
10 12	Jeremy Kerley, 2007-10
12	Phillip Epps, 1978-81
	RECEPTION-GAME
1 86.0	Ka Vontae Turpin at Oklahoma, 2015 (1-86)
2 /5.0	Cedric James vs. UTEP, 2000 (1-75) S. Washington vs. Texas Tech, 1981 (2-115)
4. 55.0	S. Washington vs. Texas Text, 1301(2-113) Michael DePriest vs. BYU, 2005 (1-55)
5. 54.0	Brent Hecht vs. Colorado State, 2006 (1-54)
6 52 5	Morris Bailey vs. SMU 1947 (2-105)
7 52.0	Bart Johnson at Utah, 2008 (1-52) Terran Williams vs. SMU, 2000 (1-52)
52.0 9 51.0	Terran Williams vs. SMU, 2000 (1-52) Shae Reagan vs. Army, 2006 (1-51)
3 31.0	Shae neagan vs. Anny, 2000 (1-31)
	RECEPTION-SEASON
1 29.2	James Maness, 1982 (19-554) Michael DePriest, 2005 (9-223)
2 24.8	Wichael DePriest, 2005 (9-223)
J 24.5 4 22.4	Greg Arterberry, 1981 (11-269) Keith Burnett, 1984 (8-190)
5. 21.8	James Maness, 1984 (40-871)
6 21.4	Shae Reagan, 2006 (14-300)
7 21.3	Stephen Shipley, 1989 (23-491)
YARDS PFR	RECEPTION-CAREER
1 22.5	Greg Arterberry, 1980-83 (31-698)
2 22.4	James Maness, 1981-84 (97-2,171)
3 19.4	Kolby Listenbee, 2012-15 (74-1,432)
4 19.0	Kolby Listenbee, 2012-14 (44-835)
6 18.6	Keith Burnett, 1984-86 (26-490) Phillip Epps, 1978-81 (66-1,228)

YE Year	ARLY RECEI	VING I	L <b>EADI</b> Yards	ERS Avg.
2017	Kyle Hicks	nec	417	8.9
2015	Josh Doctson	79	1,327	16.8
2014	Josh Doctson	65	1,018	15.7
2013	Josh Doctson	36	440	12.2
2010	La Darius Brown	36	393	10.9
2012	Josh Boyce	66	891	13.5
2011	Josh Boyce	61	998	16.4
2010	Jeremy Kerley	56	575	10.3
2009	Jeremy Kerley Jimmy Young	44	532	12.1
2008	Jimmy Young	59	988 514	16.7
2007 2006	Ervin Dickerson Quentily Harmon	40 52	791	12.9 15.2
2005	Cory Rodgers	52 52	685	13.2
2004	Cory Rodgers	61	836	13.7
2003	Reggie Harrell	58	1,012	17.4
2002	Adrian Madise	32	524	16.4
2001	Adrian Madise	50	819	16.4
2000	Tim Maiden	19	348	18.3
1999	Mike Scarborough	35	524	15.0
1998 1997	Mike Scarborough Patrick Batteaux	19 27	223 396	11.7 14.7
1996	Basil Mitchell	40	344	8.6
1995	John Washington	52	699	13.4
1994	Andre Davis	47	522	11.1
1993	John Oglesby	47	404	8.6
1992	Stephen Shipley	36	500	13.9
1991	Kelly Blackwell	64	762	11.9
1990	Kelly Blackwell	64	832	13.0
1989	Michael Jackson	42	411	9.8
1988 1987	Jarrod Delaney Jarrod Delaney	30 23	440 284	14.7 12.3
1987		23 26	284 382	14.7
1985	Jarrod Delaney Ricky Stone	26 22	382 281	14.7
1984	James Maness	40	871	21.8
1983	James Maness	37	690	18.6
1982		32	617	19.3
1981	Stanley Washington Stanley Washington	49	854	17.4
1980	Bobby Stewart	46	688	15.0
1979	Bobby Stewart	20	274	13.7
1978	Craig Richardson	46	360	7.8
1977 1976	Mike Renfro Mike Renfro	50 42	794 773	15.9 18.4
1975	Mike Renfro	42 49	810	16.5
1974	Mike Luttrell	35	252	7.2
1973	Steve Patterson	19	248	13.1
1972	Steve Patterson	22	255	11.6
1971	Ronnie Peoples	15	185	12.3
1970	Frankie Grimmett	27	286	10.6
1969	Jerry Miller	41	569	13.9
1968	Linzy Cole	21	368	17.5
1967 1966	Bill Ferguson Sonny Campbell	27 33	419 442	15.5 13.4
1965	Sonny Campbell	32	437	13.7
1964	Sonny Campbell	35	502	14.3
1963	Jim Fauver	11	167	15.2
1962	Tom Magoffin	32	430	13.4
1961	Buddy Iles	31	479	15.5
1960	Buddy Iles	24	237	9.9
1959	Bubba Meyer	8	88	11.0
1958	Marshall Harris	19	265	13.9
1957 1956	Marvin Lasater Jim Swink	6 19	124 390	20.7 20.5
1955	Ray Taylor	13	189	14.5
1954	Ray Taylor	10	219	21.9
1953	Ray Taylor Ron Fraley	15	209	13.9
1952	Bob Blair	20	367	18.4
1951	Bob Blair	14	320	22.9
1950	Wilson George	23	350	15.2
1949	Morris Bailey	37	501	13.5
1948	Morris Bailey	29 16	344	11.9
1947	Morris Bailey Fred Taylor	16 11	310	19.4
1946 1945	Jesse Mason	17	130 171	11.8 10.1
1945	Merle Gibson	17 19	171 378	19.9
1943	Bill Marshall	12	168	14.0
1942	Van Hall	27	235	8.7
1941	Bruce Alford	18	186	10.3
1940	Phil Roach	20	181	9.1
1939	Don Looney	^30	415	13.8
1938	Earl Clark	20	395	19.8
1937	John Hall	21	203	9.7
1936	Walter Roach	26 23	289 246	11.1
1935	Dutch Meyer Jimmy Lawrence	23 23	246 218	10.7 9.5
1934	Walter Roach	23	297	12.9
1933	Charlie Casper	17	293	17.2
1932	Wallace Myers	8	107	13.4
1931	Blanard Spearman	10	145	14.5
1930	Ad Dietzel	11	119	10.8
1929	Clyde Roberson	12	288	24.0
1928	Ralph Walker	6	88 ^-L	14.7 ed Nation
			~-L€	o Nation

### **INDIVIDUAL OFFENSE RECORDS (ALL-TIME)**

<b>TOTAL</b>	<b>OFFENSE</b>	YARDS-	<b>CAREER</b>
--------------	----------------	--------	---------------

al Avg.
71 205.9
11 125.9
8 354.5
7 380.6
7 266.2
al Avg.
1

2. AND	DALIUN	(2007-10)		
Year	Gms	Rush	Pass	
0007	10	000	0.450	

<u>Year</u>	Gms	Rush	Pass	Total	Avg.
2007	13	232	2,459	2,691	207.0
2008	11	432	2,242	2,674	243.1
2009	13	512	2,756	3,268	251.4
2010	13	435	2,857	3,292	253.2
Total	50	1,611	10,314	11,925	238.5

### 3. MAX KNAKE (1992-95)

Year	Gms	Rush	Pass	Total	Avg.
1992	7	-44	379	335	47.9
1993	11	6	2,130	2,136	194.2
1994	11	-84	2,624	2,540	230.9
1995	11	-98	2,237	2,139	194.5
Total	40	-220	7,370	7,150	178.8

#### 4. CASEY PACHALL (2010-2013)

Year	Gms	Rush	Pass	Total	Avg.
2010	8	94	78	172	21.5
2011	13	51	2,921	2,972	228.6
2012	4	23	948	971	242.8
2013	7	24	1,468	1,492	213.1
Total	32	192	5,415	5,607	175.2

#### 5. LADAINIAN TOMLINSON (1997-2000)

Year	Gms	Rush	Pass	Total	Avg.
1997	11	538	0	538	48.9
1998	11	717	0	717	65.2
1999	11	1,850	0	1,850	168.2
2000	11	2,158	0	2,158	196.2
Total	44	5,263	0	5,263	119.6

6	4,940 _	J. Ballard, 2003-06 (736 R, 4204 P)
7	4,904 _	C. Printers, 1999-01 (283 R, 4,621 P)
8	4,797 _	S. Stamp, 1978-81 (-326 R, 5,123 P)
9	4,656 _	S. Judy, 1969-71 (770 R, 3,886 P)
10.	4.664	D. Rascoe, 1985-88 (768 R. 3,696 P)

### **TOTAL OFFENSE YARDS-SEASON**

1 4,	608	_ T. Boykin, 2014 (707 R, 3,901 P)
2 4,	,187	_ T. Boykin, 2015 (612 R, 3,575 P)
3 3,	,817	K. Hill, 3026 (609 R, 3,208 P)
4 3,	292	_ A. Dalton, 2010 (435 R, 2857 P)
5 3,	268	_ A. Dalton, 2009 (512 R, 2756 P)
6 2,	972	C. Pachall, 2011 (51 R, 2921 P)
7 2,	,817	J. Ballard, 2006 (423 R, 2,394 P)
8 2	,691	A. Dalton, 2007 (232 R, 2,459 P)
9 2,	,674	A. Dalton, 2008 (432 R, 2,242 P)
10 2,	540	_M. Knake, 1994 (-84 R, 2,624 P)

### **TOTAL OFFENSE YARDS-GAME**

1.	696	M. Vogler vs. Houston, 1990 (6 R, 690 P)
2.	527	T. Boykin at Texas Tech, 2015 (42 R, 485 P)
3.	518	_ T. Boykin at Oklahoma State, 2015 (73 R, 445 P)
4.	510	T. Boykin at Iowa State, 2015 (74 R, 436 P)
5.	504	T. Boykin vs SMU, 2015 (50 R, 454 P)
	504	T. Boykin vs. Iowa State, 2014 (44 R, 460 P)
7.	473	T. Boykin vs West Virginia, 2015 (84 R, 389 P)
8.	461	T. Boykin vs. Texas Tech, 2014 (28 R, 433 P)
9.	457	C. Pachall vs. Boise State, 2011 (-16 R, 473 P)
10	451	T Roykin vs. Oklahoma State, 2014 (41 R. 410 P)

### ALL-PURPOSE YARDS-GAME

1	412	L. Tomlinson vs. UTEP, 1999
		(406 R, 6 REC)
2	_ 347	C. Rodgers vs. Louisville, 2004
		(4 R, 114 REC, 191 KR, 38 PR)
	347	T. Jeffery vs. Tulane, 1986
		(343 R, 4 REC)
	347	A. Davis vs. New Mexico, 1994
		(325 R, 22 REC)

### ALL-PURPOSE YARDS-SEASON

1 2,198	L. Iomlinson, 2000
	(2,158 R, 40 REC)
2 2,016	A. Davis, 1944
	(1,494 R, 522 REC)
3 1,974	L. Tomlinson, 1999
	(1.805 R. 55 REC. 69 KR)

#### **ALL-PURPOSE YARDS-CAREER**

7 L. Tomlinson, 1997-00	1 6,337 _
(5,263 R, 236 REC, 838 KR	
4 A. Davis, 1992-95	2 4,864
(3,182 R, 1,084 REC, 598 KR	
8 C. Rodgers, 2003-05	3 4,798 _
(2,111 REC, 1,747 KR, 825 PR, 115 R	
8A. Brown, 2005-08	4 4,508 _
(2,596 R, 877 REC, 1,015 KR, 20 PR	
7 T. Jeffery, 1984-87	5 4,467
(3,749 R, 637 REC, 81 KR	
3 L. Berry, 1946-49	6 4,063
(1,745 R, 1,372 PR, 729 KR, 185 IR, 32 REC	

#### POINTS SCORED-GAME

1	36	L. Tomlinson vs. UTEP, 1999 (6 TD)
2	30	K. Hill at Baylor, 2016 (5 TD)
	30	T. Jeffery vs. Tulane, 1986 (5 TD)
4	26	A. Davis vs. UNM, 1993 (4 TD, PAT run)
	26	J. Swink vs. Texas, 1955 (4 TD, 2 PAT)
6	24	9 times,
		last: K. Turpin vs. Texas (4 TD)

#### POINTS SCORED-SEASON

1	132	L. Tomlinson, 2000 (22 TD)
2	^125 _	J. Swink, 1955 (20 TD, 5 PAT)
3	122	J. Oberkrom, 2015 (21 FG, 59 PAT)
	122	N. Browne, 2003 (28 FG, 38 PAT)
5	108	J. Oberkrom, 2012 (22 FG, 42 PAT)
	108	L. Tomlinson, 1999 (18 TD)
		A Lad Nation

#### POINTS SCORED-CAREER

1	451	J. Oberkrom, 2012-15 (79 FG, 214 PAT)
2	407	R. Evans, 2008-11 (56 FG, 239 PAT)
3	324	L. Tomlinson, 1997-00 (54 TD)
4	299	N. Browne, 2001-03 (65 FG, 104 PAT)
5	259	M. Reeder, 1994-97 (57 FG, 88 PAT)
6	254	C. Manfredini, 2005-07 (47 FG, 113 PAT)
7	246	L. Hobbs, 2002-06 (41 TD)
8	237	C. Kaylakie, 1998-00 (41 FG, 114 PAT)

### POINTS RESPONSIBLE FOR-GAME

	OO. C	ATTORDED TO BE GOTTON
1	42	T. Boykin vs. Texas Tech, 2014 (7 P)
2	36	T. Boykin vs. SMU, 2015 (1 R, 5 P)
	36	T. Boykin at SMU, 2014 (2 R, 4 P)
	36	J. Ballard vs. SDSU, 2006 (1 R, 5 P)
	36	J. Ballard vs. New Mexico, 2005 (4 R, 2 P)
	36	L. Tomlinson vs. UTEP, 1999 (6 R)
7		C. Pachall vs. Boise State, 2011 (5 P, 2 2PAT)
	34	C. Pachall vs. Baylor, 2011 (1 R, 4 P, 2 2PAT)
9	30	K. Hill at Baylor, 2016 (5 TD)
	30	T. Boykin at Iowa State, 2015 (1R, 4 P)
	30	T. Boykin vs. Texas, 2015 (5 P)
	30	T. Boykin vs. Iowa State, 2014 (1 REC, 4 P)
	30	T. Boykin vs. Baylor, 2012 (1R, 4P)
	30	A. Dalton vs. New Mexico, 2009 (1 R, 4 P)
	30	A. Dalton vs. Wyoming, 2008 (1 R, 4 P)
	30	C. Printers vs. SMU, 2000 (1 R, 4 P)
	30	L. Clay vs. SMU, 1990 (2 R, 3 P)
	30	L. Clay vs. Arkansas, 1990 (1 R, 4 P)

30	M. Vogler vs. Houston, 1990 (5 P)
30	D. Rascoe vs. Texas Tech, 1987 (1 R, 4 P)
30	T. Jeffery vs. Tulane, 1986 (5 R)
30	S. Stamp vs. UT-Arlington, 1981 (5 P)
30	K. Nix vs. Rice, 1965 (1 R, 4 P)

#### POINTS RESPONSIBLE FOR-SEASON

1	_ 252 _	T. Boykin , 2014
		(8 TD R, 33 TD P, 1 TD REC)
2	244	T. Boykin , 2015
		(9 TD R, 31 TD P, 1 PAT Rush, 1 PAT Pass)
3	192	A. Dalton, 2010
		(6 TD R, 27 TD P)
4	170 _	C. Pachall, 2011
		(2 TD R, 25 TD P, 2 PAT Rush, 2 PAT Pass)
5	160 _	D. O'Brien, 1938
		(3 TD R. 19 TD P. 28 PAT)

#### POINTS RESPONSIBLE FOR-CAREER

1	688	T. Boykin, 2012-13 (18 TD R, 55 TD P, 1 TD REC)
2	558	A. Dalton, 2007-10 (22 TD R, 71 TD P)
3	324	L. Tomlinson, 1997-2000 (54 TD)
4	299	N. Browne, 2001-03 (65 FG, 104 PAT)
5	282	C. Pachall, 2010-13 (5 TD R, 42 TD P)
6	264	S. Baugh, 1934-36 (5 TD R, 39 TD P)

#### TOUCHDOWNS SCORED-SEASON

1	22	L. Tomlinson, 2000 (22 R)
2	20	J. Swink, 1955 (18 R, 1 REC, 1 IR)
3	18	L. Tomlinson, 1999 (18 R)
4	17	K. Davis, 1984 (15 R, 2 REC)
5.	14	J. Doctson, 2015 (14 REC)

#### TOUCHDOWNS SCORED-CAREER

1	54	L. Tomlinson, 1997-00 (54 R
2	41_	L. Hobbs, 2002-06 (38 R, 3 REC
3	34	M. Tucker, 2009-12 (33 R, 1 REC
	34 _	T. Jeffery, 1984-87 (31 R, 3 REC
5	32	J. Swink, 1954-56 (28 R, 3 REC, 1 IRET

#### TOUCHDOWNS RESPONSIBLE FOR-GAME

1 7		T. Boykin vs. Texas Tec	h, 2014 (7 P
2 6		T. Boykin vs. SMU, 2	015 (1 R, 5 P
6		T. Boykin at SMU, 20	)14 (2 R, 4 P
6		J. Ballard vs. SDSU, 20	006 (1 R, 5 P
6	J.	Ballard vs. New Mexico, 20	05 (4 R, 2 P
6		I Tomlinson vs UTF	P 1999 (6 R

### TOUCHDOWNS RESPONSIBLE FOR-SEASON

1	42	T. Boykin , 2014 (1 REC, 8 R, 33 P
2	40	T. Boykin , 2015 (9 R, 31 P
3	33	A. Dalton, 2010 (6 R, 27 P
4	27	K. Hill, 2016 (10 R, 17 P
	27	C. Pachall, 2011 (2 R, 25 P
6	26	A. Dalton, 2009 (3 R, 23 P
7	25	M. Knake, 1994 (1 R, 24 P
8	22	L. Tomlinson, 2000 (22 R
	22	D. O'Brien, 1938 (3 R, 19 P
10	21	J. Ballard, 2006 (8 R, 13 P
	21	J. Ballard, 2005 (8 R, 13 P
	21	L. Clay, 1990 (5 R, 16 P
	21	S. Baugh, 1935 (3 R. 18 P

#### TOUCHDOWNS RESPONSIBLE FOR-CAREER

1	114 _	T. Boykin, 2012-15 (1 REC, 27 R, 86 P
2	93 _	A. Dalton, 2007-10 (22 R, 71 P
3	54 _	L. Tomlinson, 1997-00 (54 R
4	51_	M. Knake, 1992-95 (2 R, 49 P
5	47 _	C. Pachall, 2010-13 (5 R, 42 P
6	44 _	S. Baugh, 1934-36 (5 R, 39 P
7	43 _	J. Ballard, 2003-06 (16 R, 27 P
8	39 _	L. Clay, 1989-92 (6 R, 33 P
	39	S. Stamp, 1978-81 (5 R, 34 P

# **INDIVIDUAL PLACE KICKING RECORDS (ALL-TIME)**

		CKING-GAME		NT ATTEMPTS-CAREER
1	23	Jaden Oberkrom vs. Texas Tech, 2012	1 6Jaden Oberkrom, 2012 vs. Texas Tech (made 6)	5Ross Evans, 2008-11 (made 239) 6 Jaden Oberkrom, 2012-15 (made 214)
2	22	(6 FG, 5 PAT) Jaden Oberkrom vs. Texas Tech, 2014	6Jeff Wilkinson, 1991 vs. SMU (made 3) 2210	2 Saden Oberkrom, 2012-15 (made 214) 2 Chris Manfredini, 2005-07 (made 113)
۷	22	(4 FG, 10 PAT)		7 Chris Kaylakie, 1998-00 (made 114)
3.	19	Nick Browne vs. Cincinnati, 2003		7 Nick Browne, 2001-03 (made 104)
		(5 FG, 4 PAT)	2 30 Jaden Oberkrom 2012 (made 22) 6. 10	Ken Ozee, 1982-85 (made 100)
4	18	Jeff Wilkinson vs. Arkansas, 1990	30 Nick Browne, 2002 (made 23) 7 89	Michael Reeder, 1994-97 (made 88)
		(4 FG, 6 PAT)	4 27 Jaden Oberkrom, 2014 (made 22)	3 Jeff Wilkinson, 1989-92 (made 86)
5	17	Nick Browne vs. Cincinnati, 2002	27Chris Manfredini, 2007 (made 22)	
e	16	(5 FG, 2 PAT)Jaden Oberkrom vs. West Virginia, 2015		NTAGE-SEASON #
0	10	Jaden oberkrom vs. vvest virginia, 2015 (4 FG, 4 PAT)	25 Michael Reeder, 1995 (made 23)	D Jaden Oberkrom, 2013 (37 of 37) D Jaden Oberkrom, 2012 (42 of 42)
	16	Jaden Oberkrom at Baylor, 2014		D Saden Oberkrolli, 2012 (42 of 42)  Nick Browne, 2003 (38 of 38)
		(3 FG, 7 PAT)	20Nick Browne, 2001 (made 14) #	Top three of 10 TCU kickers who were perfect in a season.
8	15	Chris Manfredini vs. UNLV, 2005	20 Chris Kaylakie, 1998 (made 15)	,
		(3 FG, 6 PAT)		NTAGE-CAREER
				1Jaden Oberkrom, 2012-15 (214 of 216)
		CKING-SEASON		9Michael Reeder, 1994-97 (88 of 89)
		Jaden Oberkrom, 2014 (22 FG, 76 PAT)		7 Jeff Wilkinson, 1989-92 (86 of 88)
2		Jaden Oberkrom, 2015 (21 FG, 59 PAT)		4 Chris Kaylakie, 1998-00 (114 of 117)
1	108	Nick Browne, 2003 (28 FG, 38 PAT) Jaden Oberkrom, 2012 (22 FG, 42 PAT)		2 Nick Browne, 2001-03 (104 of 107)
5	106	Ross Evans 2009 (15 FG 61 PAT)	4 68Ross Evans, 2008-11 (made 56) 5 56Jeff Wilkinson, 1990-92 (made 32) CONSECUT	TIVE PAT-SEASON
6.	105	Nick Browne, 2002 (23 FG, 36 PAT)	56 Greg Porter, 1978-81 (made 38) 1 5	5 Jaden Oberkrom, 2014
7	103	Chris Manfredini, 2007 (22 FG, 37 PAT)		Jaden Oberkrom, 2015
		Ross Evans, 2011 (14 FG, 61 PAT)	8 52Ken Ozee, 1982-85 (made 35) 3 4.	2 Jaden Oberkrom, 2012
		Ross Evans, 2010 (11 FG, 68 PAT)	4 40	0 Chris Kaylakie, 2000
10	98	Chris Kaylakie, 2000 (16 FG, 50 PAT)	EXTRA POINTS MADE-GAME 5 3	Ross Evans, 2009
DOIN!	. DV 1/1	OVING GAREE	1 10Jaden Oberkrom vs. Texas Tech, 2014 (att. 10)	Nick Browne, 2003   Nick Browne, 2003   Jaden Oberkrom, 2013
		CKING-CAREER	2 9 Jaden Oberkrom vs. Stephen . F. Austin (att. 9) 7 3	7 Jaden Oberkrom, 2013
		Jaden Oberkrom, 2012-15 (79 FG, 214 PAT) Ross Evans, 2008-11 (56 FG, 239 PAT)		7 Chris Manfredini, 2007 5 Jeff Wilkinson, 1990
		Nick Browne, 2001-03 (65 FG, 104 PAT)		2 Michael Reeder, 1994
3	255 259	Michael Reeder, 1994-97 (57 FG, 88 PAT)	5 812 times last: Brandon Hatfield at Baylor, 2016 (att. 8)	Z WIICHdel Needel, 1354
		Chris Manfredini, 2005-06 (37 FG, 113 PAT)		IVE PAT-CAREER
		Chris Kaylakie, 1998-00 (41 FG, 114 PAT)		2 Jaden Oberkrom, 2014-15
		Ken Ozee, 1982-85 (35 FG, 100 PAT)	1 76 Jaden Oberkrom, 2014 (att. 77) 2100	Jaden Oberkrom, 2012-14
8	182	Jeff Wilkinson, 1990-92 (32 FG, 86 PAT)		9 Michael Reeder, 1994-97
			361Ross Evans, 2009 (att. 63) 4 55	2 Chris Kaylakie, 1998-00
		MADE-GAME		7Ross Evans, 2009-10
		Jaden Oberkrom vs. Texas Tech, 2012 (att. 6)		1 Jeff Wilkinson, 1989-91
Z		Nick Browne vs. Cincinnati, 2003 (att. 5) Nick Browne vs. Cincinnati, 2002 (att. 5)		DNick Browne, 2001-03 DChris Manfredini, 2006-07
4	4			5 Chiris Walffredill, 2000-07
	· · · · · ·	last: Jaden Oberkrom vs. Oregon, 2015 (att. 4)		
			9. 42 Jaden Oberkrom, 2012 (att. 42) 10. 40 Chris Manfredini, 2005 (att. 44) <b>TWO-POIN</b>	T CONVERSION ATT.—GAME
		MADE-SEASON		B Reuben Jones vs. Texas Tech, 1981 (made 0)
1	28	Nick Browne, 2003 (att. 33)	;	BHunter Enis vs. Texas Tech, 1958 (made 0)
2		Nick Browne, 2002 (att. 30)	EXTRA POINTS MADE-CAREER	
		Michael Reeder, 1995 (att. 25)		T CONVERSION ATT.—SEASON
4	22	Jaden Oberkrom, 2014 (att. 27) Jaden Oberkrom, 2012 (att. 30)	2214 Jaden Oberkrom, 2012-15 (att. 216) 1 1	7 Hunter Enis, 1958 (made 2)
	22	Chris Manfredini, 2007 (att. 27)	3114 Chris Kaylakie, 1998-00 (att. 117) 4113 Chris Manfredini, 2005-07 (att. 122)	T CONVERGION ATT CAREER
7.		Jaden Oberkrom, 2015 (att. 25)		T CONVERSION ATT.—CAREER
8.	16	Ross Evans, 2008 (att. 20)	6100 Ken Ozee, 1982-85 (att. 105)	7 Hunter Enis, 1956-58 (made 2)
	16	Ross Evans, 2008 (att. 20) Chris Kaylakie, 2000 (att. 18)	T 00 141 1D 1 4004 0T ( 00)	T CONVERSIONS MADE-SEASON
		Lee Newman, 1986 (att. 19)	0 06 loff Wilkinson 1000 02 (att 00)	
			ı,	3 Andre Davis, 1994 (att. 3)
		MADE-CAREER	EXTRA POINT ATTEMPTS-GAME	
		Jaden Oberkrom, 2012-15 (att. 100)	110 Jaden Oberkrom vs. Texas Tech, 2014 (made 10)	
2	65	Nick Browne, 2001-03 (att. 83)	10 Ross Evans vs. New Mexico, 2011 (made 9)	
3	5/	Michael Reeder, 1994-97 (att. 76) Ross Evans, 2008-11 (att. 68)	3 9 _ Jaden Oberkrom vs. Stephen F. Austin, 2015 (made 9)	
4	30 47	Noss Evans, 2006-11 (att. 06)	9 Ross Evans vs. New Mexico, 2010 (made 9) 9 Ross Evans vs. Tennessee Tech, 2010 (made 8)	
		Chris Kaylakie, 1998-00 (att. 56)	9 Ken Ozee vs. Utah State, 1984 (made 8)	
7.	38	Greg Porter, 1978-81 (att. 56)	7 810 times	
8	35	Lee Newman, 1986-88 (att. 47)	last: Brandon Hatfield at Baylor, 2016 (att. 8)	
	35	Ken Ozee, 1982-85 (att. 52)		
00000			EXTRA POINT ATTEMPTS-SEASON	
		FIELD GOALS MADE	1 77Jaden Oberkrom, 2014 (made 76)	
1	19	Chris Manfredini, 2005-06	2 73 Ross Evans, 2010 (made 68)	
2	13	Jaden Oberkrom, 2014 Michael Reeder, 1995	3 64 Ross Evans, 2011 (made 61)	
4	13	Ross Fuens 2009	4 63 Ross Evans, 2009 (made 61) 5 60 Jaden Oberkrom, 2015 (made 59)	
٦	12	Ross Evans, 2008 Chris Manfredini, 2007	6 55 Ross Evans, 2008 (made 49)	
	12	Nick Browne, 2003	751 Chris Kaylakie, 2000 (made 50)	
7	11	Nick Browne, 2002	8. 47 Ken Ozee, 1984 (made 45)	
8.	10	Jaden Oberkrom, 2012	9 44Chris Manfredini, 2005 (made 40)	
			10 42Jaden Oberkrom, 2012 (made 42)	

# **INDIVIDUAL PUNTING RECORDS (ALL-TIME)**

	-GAME	Davey O'Brien vs. Miss. State, 1930
		(782 yards, 32.6 avg.
2	19	Grassy Hinton vs. Hardin-Simmons, 1930
3.	12	(684 yards, 36.0 avg. by four different TCU punter.
	-SEASO	
		Sam Baugh, 193
2	0.4	(3,453 yards, 38.8 avg. Cameron Young, 197
۷	04	(3,234 yards, 38.5 avg.
3	83	Cameron Young, 197
	83	(3,272 yards, 40.9 avg Carl Knox, 194
	00	(3,295 yards, 39.7 avg
PUNTS	-CAREE	R
1	_ 320	Cameron Young, 1976-7
2	273	(12,947 yards, 40.5 avg Ethan Perry, 2012-1
		(11,107 yards, 40.7 avg
3	_ 265	
		(11,407 yards, 43.0 avg
		<b>DS-GAME</b> Davey O'Brien vs. Miss. St., 193
		(24 punts
2	_ 684	Grassy Hinton vs. Hardin-Simmons, 193 (19 punts
DUNTU	NC VADO	•
		<b>DS-SEASON</b> Sammy Baugh, 193
	0,.00	(89 punts, 38.8 avg
2	3,387	Stan Talley, 198
3	3 368	(81 punts, 41.8 avg Royce Huffman, 199
	-,	(80 punts, 41.6 avg
PUNTII	NG YARD	OS-CAREER
1 1	2,947	Cameron Young, 1976-7 (320 punts, 40.5 avg
		Chris Becker, 1985-8
2 1	1,407	
		(265 punts, 43.0 avg
		(265 punts, 43.0 avg Ethan Perry, 2012-1
3 1	1, 107	(265 punts, 43.0 avg Ethan Perry, 2012-1 (273 punts, 40.7 avg
3 1	1, 107	(265 punts, 43.0 avg Ethan Perry, 2012-1 (273 punts, 40.7 avg AGE-GAME James Gargus vs. Utah St., 198
3 1  PUNTII  1	1, 107 NG AVER _ 54.8	(265 punts, 43.0 avg Ethan Perry, 2012-1 (273 punts, 40.7 avg  **AGE-GAME  James Gargus vs. Utah St., 198 (4 punts, 219 yards
3 1  PUNTII  1	1, 107 NG AVER _ 54.8	(265 punts, 43.0 avg Ethan Perry, 2012-1 (273 punts, 40.7 avg BAGE-GAME James Gargus vs. Utah St., 198 (4 punts, 219 yards Royce Huffman vs. BYU, 199
3 1  PUNTII  1  2	1, 107 <b>NG AVER</b> _ 54.8 54.7	(265 punts, 43.0 avg Ethan Perry, 2012-1 (273 punts, 40.7 avg  **IAGE-GAME  James Gargus vs. Utah St., 198 (4 punts, 219 yards Royce Huffman vs. BYU, 199 (3 punts, 164 yards Joey Biasatti vs. Tulane, 200
3 1  PUNTII 1 2 3	1, 107 NG AVER _ 54.8 _ 54.7 _ 52.8	(265 punts, 43.0 avg Ethan Perry, 2012-1 (273 punts, 40.7 avg BAGE-GAME  James Gargus vs. Utah St., 198 (4 punts, 219 yards Royce Huffman vs. BYU, 199 (3 punts, 164 yards Joey Biasatti vs. Tulane, 200 (5 punts, 264 yards
3 1  PUNTII  1  2  3  PUNTII	1, 107 NG AVER 54.8 54.7 52.8 NG AVER	(265 punts, 43.0 avg Ethan Perry, 2012-1 (273 punts, 40.7 avg  RAGE-GAME  James Gargus vs. Utah St., 198 (4 punts, 219 yards ————————————————————————————————————
3 1  PUNTII  1  2  3  PUNTII	1, 107 NG AVER 54.8 54.7 52.8 NG AVER	(265 punts, 43.0 avg Ethan Perry, 2012-1 (273 punts, 40.7 avg  EAGE-GAME James Gargus vs. Utah St., 198 (4 punts, 219 yards Royce Huffman vs. BYU, 199 (3 punts, 164 yards Joey Biasatti vs. Tulane, 200 (5 punts, 264 yards
3 1  PUNTII  1  2  3  PUNTII  1	1, 107 NG AVER 54.8 54.7 52.8 NG AVER 46.1	(265 punts, 43.0 avg Ethan Perry, 2012-1 (273 punts, 40.7 avg  RAGE-GAME  James Gargus vs. Utah St., 198 (4 punts, 219 yards Royce Huffman vs. BYU, 199 (3 punts, 164 yards Joey Biasatti vs. Tulane, 200 (5 punts, 264 yards  Chris Becker, 198 (59 punts, 2,717 yards Ethan Perry, 201
3 1  PUNTII  1  2  3  PUNTII  1  2  2	1, 107 NG AVER 54.8 54.7 52.8 NG AVER 46.1 44.5	(265 punts, 43.0 avg Ethan Perry, 2012-1 (273 punts, 40.7 avg RAGE—GAME  James Gargus vs. Utah St., 198 (4 punts, 219 yards
3 1  PUNTII  1  2  3  PUNTII  1  2  2	1, 107 NG AVER 54.8 54.7 52.8 NG AVER 46.1 44.5	(265 punts, 43.0 avg Ethan Perry, 2012-1 (273 punts, 40.7 avg  RAGE-GAME  James Gargus vs. Utah St., 198 (4 punts, 219 yards (8 punts, 164 yards (9 punts, 164 yards (5 punts, 264 yards (5 punts, 2717 yards (59 punts, 2,717 yards (59 punts, 2,804 yards James Gargus, 198 James Gargus, 198
3 1  PUNTII  1  2  3  PUNTII  1  2  3  3  3  3  3	1, 107 NG AVER 54.8 52.8 NG AVER 46.1 44.5 44.2	(265 punts, 43.0 avg Ethan Perry, 2012-1 (273 punts, 40.7 avg  EAGE-GAME  James Gargus vs. Utah St., 198 (4 punts, 219 yards Royce Huffman vs. BYU, 199 (3 punts, 164 yards Joey Biasatti vs. Tulane, 200 (5 punts, 264 yards  EAGE-SEASON  Chris Becker, 198 (59 punts, 2,717 yards Ethan Perry, 201 (63 punts, 2,804 yards James Gargus, 198 (59 punts, 2,608 yards Chris Becker, 198
3 1  PUNTII  1  2  3  PUNTII  1  2  4  4	1, 107	(265 punts, 43.0 avg Ethan Perry, 2012-1 (273 punts, 40.7 avg  EAGE-GAME  James Gargus vs. Utah St., 198 (4 punts, 219 yards Royce Huffman vs. BYU, 199 (3 punts, 164 yards Joey Biasatti vs. Tulane, 200 (5 punts, 264 yards  EAGE-SEASON  Chris Becker, 198 (59 punts, 2,717 yards Ethan Perry, 201 (63 punts, 2,804 yards James Gargus, 198 (59 punts, 2,608 yards Chris Becker, 198 (59 punts, 2,598 yards Chris Becker, 198 (59 punts, 2,594 yards
3 1  PUNTII  1  2  3  PUNTII  1  2  4  4	1, 107	(265 punts, 43.0 avg Ethan Perry, 2012-1 (273 punts, 40.7 avg RAGE—GAME  James Gargus vs. Utah St., 198 (4 punts, 219 yards
3 1  PUNTII  1  2  3  PUNTII  1  2  4  4	1, 107	(265 punts, 43.0 avg Ethan Perry, 2012-1 (273 punts, 40.7 avg RAGE—GAME  James Gargus vs. Utah St., 198 (4 punts, 219 yards
3 1  PUNTII  1  3  PUNTII  1  2  3  PUNTII  PUNTII	NG AVER  54.8  54.7  52.8  NG AVER  44.5  44.2  44.0  ^43.0  NG AVER	(265 punts, 43.0 avg
3 1  PUNTII  1  3  PUNTII  1  2  3  PUNTII  PUNTII	NG AVER  54.8  54.7  52.8  NG AVER  44.5  44.2  44.0  ^43.0  NG AVER	(265 punts, 43.0 avg Ethan Perry, 2012-1 (273 punts, 40.7 avg RAGE—GAME
3 1  PUNTII  1  2  3  PUNTII  1  5  PUNTIII  1  PUNTIII  1  PUNTIII  1  PUNTIII	1, 107	(265 punts, 43.0 avg Ethan Perry, 2012-1 (273 punts, 40.7 avg Ethan Perry, 2012-1 (273 punts, 40.7 avg Ethan Perry, 2012-1 (273 punts, 40.7 avg Ethan Perry, 2019 (3 punts, 164 yards 164 yards 165 punts, 264 yards 165 punts, 264 yards 165 punts, 2717 yards 166 punts, 2,804 yards 167 punts, 2,804 yards 168 punts, 2,804 yards 169 punts, 2,807 yards 174 yard
3 1  PUNTII  1  3  PUNTII  1  2  5  PUNTII  1  2  2  PUNTII  2  2  PUNTII  2  PUNTII  2  PUNTII  2  PUNTII  2  PUNTII  2  PUNTII  1  2	1, 107	(265 punts, 43.0 avg Ethan Perry, 2012-1 (273 punts, 40.7 avg Ethan Perry, 2012-1 (273 punts, 40.7 avg Ethan Perry, 2012-1 (273 punts, 40.7 avg Ethan Perry, 2012-1 (273 punts, 219 yards (4 punts, 219 yards (4 punts, 219 yards (5 punts, 164 yards (5 punts, 264 yards (5 punts, 2,717 yards (6 punts, 2,717 yards (6 punts, 2,804 yards (5 punts, 2,837 yards (6 punts, 2,837 yards (6 punts, 2,837 yards (6 punts, 2,837 yards (2 punts, 11,407 yards (2 punts, 11,407 yards (2 punts, 11,407 yards (2 punts, 10,858 yards (2
3 1  PUNTII  1  3  PUNTII  1  2  5  PUNTII  1  2  2  PUNTII  2  2  PUNTII  2  PUNTII  2  PUNTII  2  PUNTII  2  PUNTII  2  PUNTII  1  2	1, 107	(265 punts, 43.0 avg Ethan Perry, 2012-1 (273 punts, 40.7 avg Ethan Perry, 2012-1 (273 punts, 40.7 avg Ethan Perry, 2012-1 (273 punts, 40.7 avg Ethan Perry, 2012-1 (273 punts, 219 yards (4 punts, 219 yards (4 punts, 219 yards (3 punts, 164 yards (5 punts, 164 yards (5 punts, 264 yards (5 punts, 264 yards (5 punts, 2,717 yards (6 punts, 2,804 yards James Gargus, 198 (5 punts, 2,608 yards Chris Becker, 198 (5 punts, 2,594 yards Sammy Baugh, 193 (6 punts, 2,837 yards Sammy Baugh, 193 (6 punts, 2,837 yards Chris Becker, 1985-8 (265 punts, 11,407 yards James Gargus, 1981-8 (255 punts, 10,858 yards Ethan Perry, 2012-pres
3 1  PUNTII  1  2  3  PUNTII  1  4  5  PUNTII  1  2  3  3  3  4  5  3  3  3  4  5  3  3  3  4  5  3  3  3  2  3  3  3  3  3  3  3  4  5  PUNTII  1  2  3  3  3  3  3  4  5  PUNTIII  1  2  3  3  3  3  3  4  4  5  PUNTIII  1  2  3  3  3  3  3  4  4  5  PUNTIII  1  2  3  4  4  4  5  5  6  7  8.	NG AVER  54.8  54.7  52.8  NG AVER  44.5  44.2  44.0  ^43.0  NG AVER  43.0  42.6  42.1	(265 punts, 43.0 avg Ethan Perry, 2012-1 (273 punts, 40.7 avg)  RAGE—GAME
3 1  PUNTII  1  2  3  PUNTII  1  4  5  PUNTII  1  2  3  3  3  4  5  3  3  3  4  5  3  3  3  4  5  3  3  3  2  3  3  3  3  3  3  3  4  5  PUNTII  1  2  3  3  3  3  3  4  5  PUNTIII  1  2  3  3  3  3  3  4  4  5  PUNTIII  1  2  3  3  3  3  3  4  4  5  PUNTIII  1  2  3  4  4  4  5  5  6  7  8.	1, 107	(265 punts, 43.0 avg_Ethan Perry, 2012-1 (273 punts, 40.7 avg)  RAGE—GAME

	Υ	EARLY	PUN	TING
Year	Player	Atts	Yds	Avg
2016	Adam Nunez	72	2,851	39.6
2015	Ethan Perry	66	2,571	39.0
2014	Ethan Perry	64	2,507	39.2
2013	Ethan Perry	80	3,225	40.3
2012	Ethan Perry	63	2,804	44.5
2011	Anson Kelton	47	1,890	40.2
2010	Anson Kelton	43	1,769	41.1
2009	Anson Kelton	59	2,213	37.5
2008	Anson Kelton	54	2,230	41.3
2007	Derek Wash	64	2,723	42.5
2006	Bryan Cortney	39	1,506	38.6
2005	Bryan Cortney	62	2,394	38.6
2004	John Braziel	62	2,458	39.6
2003	John Braziel	66	2,568	38.9
2002	Joey Biasatti	77	3,060	39.7
2001	Joey Biasatti	65	2,757	42.4
2000	Joey Biasatti	26	1,081	41.6
1999	Royce Huffman	61	2,575	41.3
1998	Royce Huffman	63	2,569	40.8
1997	Royce Huffman	81	3,368	41.6
1996	Royce Huffman	57	2,431	42.6
1995	Beau Stephens	46	1,832	39.8
1994	Beau Stephens	46	1,832	39.8
1993	Kevin Cordesman	61	2,262	37.1
1992	Kevin Cordesman	81	2,911	35.9
1991	Trey Becan	36	1,304	36.2
1990	Kevin Cordesman	60	2,026	33.8
1989	Rex Roberts	46	1,689	37.0
1988	Chris Becker	72	2,913	40.5
1987	Chris Becker	59	2,594	43.9
1986	Chris Becker	59	2,717	46.1
1985	Chris Becker	75	3,183	42.4
1984	James Gargus	61	2,477	40.6
1983	James Gargus	66	2,828	42.8
1982	James Gargus	69	2,945	42.7
1981	James Gargus	59	2,608	44.2
1980	Stan Talley	81	3,387	41.8
1979	Cameron Young	83	3,272	40.9
1978	Cameron Young	79	3,246	41.1
1977	Cameron Young	77	3,199	41.5
1976	Cameron Young	84	3,230	38.5
1975	Lee Cook	60	2,379	39.7
1974	Greg Anderson	75	2,805	37.4
1973	Greg Anderson	72	2,745	38.1
1972	Greg Anderson	75	2,903	38.7
1971	John Hetherly	33	1,200	36.4
1970	Royce Huffman	22	801	36.4
1969	Marty Whelan	37	1,401	37.1
1968	Mike Hall	51	2,119	41.6
1967	Donnie Gibbs	74	2,896	39.1
1966	Donnie Gibbs	61	2,613	42.5
1965	Donnie Gibbs	62	2,342	37.8
1964	Jim Fauver	51	1,836	36.0
1001	Omi raavoi	- 31	1,000	- 00.0

.EA	DERS (YARI	DS)		
Year	Player	Atts	Yds	Avg
1963	Garry Thomas	49	1,804	40.9
1962	Garry Thomas	41	1,592	38.8
1961	Garry Thomas	40	1,545	38.6
1960	Donald George	33	1,236	37.5
1959	Jimmy Gilmore	26	921	35.4
1958	Jimmy Gilmore	34	1,224	36.0
1957	Jimmy Gilmore	30	1,120	35.0
1956	Ken Wineburg	18	592	32.9
1955	Ray Taylor	25	883	35.3
1954	Ray Taylor	44	1,845	41.9
1953	Ray McKown	33	1,286	38.9
1952	Ray McKown	72	2,637	36.6
1951	Ray McKown	43	1,613	37.5
1950	Jimmy Hickey	38	1,361	35.8
1949	Jimmy Hickey	28	1,106	39.5
1948	Leon Joslin	65	2,237	34.4
1947	Carl Knox	83	3,302	41.0
1946	Carl Knox	36	1,287	35.8
1945	Leon Joslin	28	994	34.4
1944	Ransom Jackson	58	1,721	29.7
1943	Jim Lucas	61	2,269	37.2
1942	Trotter Adams	60	2,080	34.7
1941	Kyle Gillespie	37	1,317	35.6
1940	Connie Sparks	31	1,270	41.0
1939	Kyle Gillespie	37	1,358	38.8
1938	Jack Odle	19	789	41.5
1937	Davey O'Brien	64	2,124	33.1
1936	Sam Baugh	89	3,450	38.7
1935	Sam Baugh	66	^2,837	43.0
1934	Sam Baugh	43	1,821	42.3
1933	Dan Harston	40	1,501	37.5
1932	Buster Brannon	43	1,651	38.4
1931	Grassy Hinton	30	1,176	39.2
1930	Grassy Hinton	54	1,943	36.0
1929	Vance Woolwine	13	496	38.2

^-Led Nation

# INDIVIDUAL RE

	RNS-GAN	
1	14	Cy Leland vs. Hardin-Simmons, 1930 (118 yards)
2	10	Sammy Baugh vs. SMU, 1936 (98 yards)
	RNS-SEA	
1	^58	Davey O'Brien, 1937 (549 yards, 9.4 avg.)
2	48	Cy Leland, 1930 (473 yards, 9.9 avg.) Brian Bonner, 2007 (535 yards, 13.0 avg.)
3	41 ^40	Brian Borner, 2007 (535 yards, 13.0 avg.) Lindy Berry, 1947 (494 yards, 12.4 avg.)
5	39	Jeremy Kerley, 2009 (563 yds, 14.4 avg.) ^-Led Nation
	RNS-CAR	
1	116	_ Davey O'Brien, 1936-38 (1,186 yards, 10.2 avg.) Lindy Berry, 1946-49 (1,372 yards, 13.2 avg.)
۷	104	Linuy Berry, 1940-49 (1,372 yarus, 13.2 avg.)
/ARD	S RETURN	IED-GAME
1	160	Deante' Gray vs. Grambling State, 2012 (5 atts.)
2	146	Lindy Berry vs. Miami, 1947 (7 atts.)
3	143	LaVar Veale vs. Nevada, 2000 (8 atts.)
4	123	Jeremy Kerley vs. SMU, 2009 (4 atts.)
ა ჩ	12U 119	LaVar Veale vs. SMU, 2000 (9 atts.) Jim Lucas vs. Rice, 1943 (6 atts.)
7	118	_ Cy Leland vs. Hardin-Simmons, 1930 (14 atts.)
/ARD	S RETURN	IED-SEASON
		Davey O'Brien, 1937 (58 atts.)
2	535	Brian Bonner, 2007 (41 atts.)
3	494	Lindy Berry, 1947 (40 atts.)
4	487	Jeremy Kerley, 2009 (39 atts.)
5	473	Cy Leland, 1930 (48 atts.)
		IED-CAREER
1	_ 1,372	Lindy Berry, 1946-49 (104 atts.)
2	_ 1,299	
3 4.	991	Davey O'Brien, 1936-38 (116 atts.) Sammy Baugh, 1934-36 (88 atts.)
		AGE-GAME
1	52.0	Cy Leland vs. Baylor, 1929 (2 atts., 104 yards)
2.	40.1	Phillip Epps vs. Texas Tech, 1981
		(2 atts., 81 yards)
3	34.5	Skye Dawson at SMU, 2012
		(2 atts., 69 yards)
4	34.3	Jeremy Kerley vs. Colorado State, 2009 (3 atts., 103 yards)
5	33.7	Linzy Cole vs. Texas Tech, 1969
J	00.7	(3 atts., 101 yards)
RFTII	RN AVFR	AGE—SEASON (min. 10 atts)
	20.4	Linzy Cole, 1969 (15 atts., 306 yards)
I.	17.7	Lindy Berry, 1949 (19 atts., 337 yards)
2	DN 41/ED/	AGE—CAREER (min. 20 atts)
2 Retu		Blanard Spearman, 1930-32 (45 atts., 721 yards)
2 RETU 1.	16.0	Dianaru Spearman, 1950-52 (45 atts., 721 yarus)
2 <b>RETU</b> 1 2	16.0 14.8	Linzy Cole, 1968-69 (22 atts., 325 yards)
2 <b>RETU</b> 1 2	16.0 14.8	Linzy Cole, 1968-69 (22 atts., 325 yards)  Jeremy Kerley, 2007-10 (94 atts., 1,299 yards)
2 RETU 1 2 3	16.0 14.8 13.8 HDOWNS	Linzy Cole, 1968-69 (22 atts., 325 yards) Jeremy Kerley, 2007-10 (94 atts., 1,299 yards) RETURNED—SEASON
2 RETU 1 2 3	16.0 14.8 13.8 HDOWNS	Linzy Cole, 1968-69 (22 atts., 325 yards) Jeremy Kerley, 2007-10 (94 atts., 1,299 yards)
2 RETU 1 2 3 FOUC 1	16.0 14.8 13.8 HDOWNS 3	Linzy Cole, 1968-69 (22 atts., 325 yards)
2 RETU 1 2 3 FOUC 1	16.0 14.8 13.8 HDOWNS 3	Linzy Cole, 1968-69 (22 atts., 325 yards) Jeremy Kerley, 2007-10 (94 atts., 1,299 yards)  RETURNED—SEASON Linzy Cole, 1969

KI	ICKOF	F RETURNS
RE	TURNS-	GAME
1.	8	Cory Rodgers vs. Louisville, 2004 (191 yards)
2	7	Greg McCoy vs. SMU, 2011 (129 yards)
		Greg McCoy vs. Baylor, 2011 (229 yards)
0.		Toby Morey vs. Texas A&M, 1990 (128 yards)
		Clinton Brown vs. SMU, 1984 (163 yards)
	b	Allen Hooker vs. Nebraska, 1975 (83 yards)
DE	TURNS-	CEACON
		Greg McCoy, 2011
		Cory Rodgers, 2004
პ.	28	B.J. Catalon, 2013
		Allen Hooker, 1975
5.	26	Toby Morey, 1990
		LaTarence Dunbar, 2001
7.		Cory Rodgers, 2003
	23	Toby Morey, 1991
	23	Charles Britton, 1989
	TURNS-	
1.	71	Cory Rodgers, 2003-05
2.	59	Toby Morey, 1989-91
3.	52	Greg McCoy, 2008-11
4.	47	Allen Hooker, 1973-75
5.	44	Marcus Gilbert, 1979-82
ΥA	RDS RET	URNED-GAME
1	229	Greg McCoy vs. Baylor, 2011 (6 atts.)
2	191	Cory Rodgers vs. Louisville, 2004 (8 atts.)
		Jeremy Kerley vs. SMU, 2010 (5 atts.)
1	162	Skye Dawson vs. Iowa State, 2012 (5 atts.)
4.		Skye bawson vs. lowa state, 2012 (5 atts.)
	103	Frank Horak vs. Texas Tech, 1956 (4 atts.)
٧A	DDC DET	LIDNED CEACON
		URNED-SEASON
		Greg McCoy, 2011 (32 atts.)
2.	/43	B.J. Catalon, 2013 (28 atts.)
3.	729	Ka Vontae Turpin, 2015 (27 atts.)
		Cory Rodgers, 2004 (31 atts.)
5.	615	Toby Morey, 1990 (26 atts.)
6.	557	Allen Hooker, 1975 (28 atts.)
7.	526	Jeremy Kerley, 2010 (37 atts.)
	526	Aaron Brown, 2008 (18 atts.)
9.	515	Cory Rodgers, 2005 (17 atts.)
		Cory Rodgers, 2003 (23 atts.)
YΑ	RDS RET	URNED-CAREER
1.	1.747	Cory Rodgers, 2003-05 (71 atts.)
		La Tarence Dunbar, 1999-02 (61 atts.)
		Greg McCoy, 2008-11 (52 atts.)
1	1,303	Toby Morey, 1989-91 (59 atts.)
T.	1,270	loby lyloley, 1303-31 (33 atts.)
Ű.	1,010	Aaron Brown, 2005-08 (37 atts.)
0.	1,000	Jeremy Kerley, 2007-10 (37 atts.)
1.	997	B.J. Catalon, 2012-14 (36 atts.) Allen Hooker, 1973-75 (47 atts.)
ŏ.	947	Allen Hooker, 1973-75 (47 atts.)
9.	801	Marcus Gilbert, 1979-82 (44 atts.)
D-	TUDE: 414	IFDACE CARAC
		ERAGE-GAME
1.	105.0	Charlie Casper, vs. Texas 1933
_	400 -	(1 att., 105 yards)
2.	100.0	LaTarence Dunbar vs. SMU, 2000
_		(1 att., 100 yards)
3.	99.0	Greg McCoy vs. UNLV, 2011
		(1 att., 99 yards)
4.	95.0	LaTarence Dunbar vs. Nevada, 2000
		(1 att., 95 yards)
5.	94.0	B.J. Catalon at Baylor, 2014
		(1 att., 94 yards)
6.	69.0	Donald Massey vs. Baylor, 2006
		(1 att., 69 yards)
		'ERAGE–SEASON (min. 5 atts)
1.	35.9	Greg McCoy, 2009 (10 atts., 359 yards)
		Reggie Hunt, 1999 (13 atts., 443 yards)
		LaTarence Dunbar, 2000 (15 atts., 506 yards)
		B.J. Catalon, 2014 (8 atts., 254 yards)
5	30.6	Greg McCoy, 2011 (32 atts., 979 yards)
		^-Led Nation

^-Led Nation

IIL I UIIII	RECORDS (ALL-TIME)
	E-CAREER (MIN. 20)
1 28.9	Greg McCoy, 2008-1
277	(52 atts., 1,505 yards) B.J. Catalon (2012-14
<i></i>	(36 atts., 997 yards)
3 27.5	KaVontae Turpin, 2015
	(27 atts., 729 yards)
4 27.4	Aaron Brown, 2005-08
	(37 atts., 1,015 yards)
5 27.2	Jeremy Kerley, 2007-10
3 25 0	(37 atts., 1,006 yards) Jim Fauver, 1962-64
5 25.5	(26 atts., 672 yards)
7 24.8	LaTarence Dunbar, 1999-02
	(61 atts., 1,513 yards
3 24.6	Cory Rodgers, 2003-05
23.8	(71 atts., 1,747 yards Skye Dawson, 2009-12
5 20.0	(27 atts., 644 yards
) 23.5	Freddie Pouncy, 197
	(21 atts., 494 yards
1 3 2 2	TURNED – CAREER L. Dunbar, 1999-02; G. McCoy 2008-1 four: B.J. Catalon, 2012-14
	Cory Rodgers, 2003-05; Freddie Pouncy, 1971
	Red Oliver,1930-32
	Davey O'Brien, 1937 (58 PR, 8 KR; 787 yards
ETURNS-CAREE	<b>K</b> Cory Rodgers, 2003-05
	(71 KR, 69 PR; 2,572 yards
2137	
	(104 PR, 33 KR; 2,101 yards
ADDO DETUDACO	0.4845
ARDS RETURNED	<b>) – GAME</b> ory Rodgers vs. Louisville, 2004 (8 KR, 3 PR
229 CC	ory hougers vs. Louisville, 2004 (8 Kh, 3 Ph Greg McCoy vs. Baylor, 2011 (6 KR
223	Greg Miccoy vs. Daylor, 2011 to Kit
ARDS RETURNED	
1 1,042	Jeremy Kerley, 2009 (18 KR-479 yards; 39 PR-563 yards
	(18 KR-479 yards; 39 PR-563 yards
z979	Greg McCoy, 201 (37 KR-979 yards
915	(3/ KK-9/9 yards Jaramy Karlay 2010
010	Jeremy Kerley, 2010 (19 KR-527 yards; 30 PR-388 yards
1910	KaVontae Turpir (27 KR-729 yards; 17 PR-181 yards
	(27 KR-729 yards; 17 PR-181 yards
5 906	
	(31 KR-723 yards; 18 PR-183 yards)
ARDS RETURNED	)_CAREER
1 2,572	Cory Rodgers, 2003-05
	(69 PR-825 yards; 71 KR-1,747 yards)
2 2,305	Jeremy Kerley, 2007-10
2 101	(94 PR-1,299 yards; 37 KR-1,066 yards
o2, IUI	Lindy Berry, 1946-49 (104 PR-1,372 yards; 33 KR-729 yards
	(10 1 1 1 1,012 yards, 55 KH-125 yards
DUCHDOWNS-SI	
1 3	Linzy Cole, 1969 (3 punts
OUCHDOWNS-C	ADEED
	AREER Greg McCoy, 2008-11 (3 kickoffs
~	= = = = = = = = = = = = = = = =
3	La Tarence Dunbar, 1999-02 (3 kickoffs

Linzy Cole, 1968-69 (3 punts)
Blanard Spearman, 1930-32 (3 punts)

### INDIVIDUAL DEFENSIVE RECORDS (ALL TIME)

AUKLES		ASSISTED TACKLES		INTERCEP1	TIONS
MONELO		1 258	Darrell Patterson, 1979-82	IIII LIIOLI I	
ACKLES-GAME		2 241	Jim Bayuk, 1977-80	INTERCEPTIONS	-GAME
30	Scott Taft vs. UTEP, 1997	3 229	Kelvin Newton, 1977-80		Joseph Phipps vs. Oklahoma, 19
30	Kyle Clifton vs. Houston 1983	421/	Kevin Dean, 1983-86	3	Allen Hooker vs. Rice 19
29	Kyle Clifton vs. Houston, 1983 Scott Harris vs. Kansas State, 1985	519/	Kent Tramel, 1983-87	3	Allen Hooker vs. Rice, 19 Ronald Fraley vs. Baylor, 19
27	Charlia Abol ve Raylor 1977	6183	Brad Smith, 1989-92 Reggie Anderson, 1990-91, 93-94	2	Homor Tompking vs. Kaneae 10
2/	Charlie Abel vs. Baylor, 1977 Jim Bayuk vs. Texas A&M, 1978	7 181	Reggie Anderson, 1990-91, 93-94	3	Homer Tompkins vs. Kansas, 19 Hubert Dennis vs. Rice, 19
20	JIIII Dayuk vs. Iexas Adıvı, 1976	8178	Michael Moulton, 1991-94	3	nubert Dennis vs. nice, is
23	Ty Summers vs. Baylor, 2015				
23	Kyle Clifton vs. Texas, 1983			INTERCEPTIONS	
	Kyle Clifton vs. SMU, 1983	TACKLES FOR	1000	1 8	Jason Goss, 20 Sean Thomas, 19 Ronald Fralev. 19
	Kevin Dean vs. North Texas, 1985	IACKLES FUR	LOSS	8	Sean Thomas, 19
22	Joe Hines vs. SMU, 1982				
		TACKLE FOR LOSS Y	ARDS-SEASON	4 7	four players, last: Chris Hackett, 2
CKLES-SEASON			Jerry Hughes, 2008		
189	Kyle Clifton, 1983 (82 UT, 107 AT)	2 120	Po Cababal 2002	INTERCEPTIONS	_CARFFR
179	Darrell Patterson, 1980 (47 UT, 132 AT)	120	Bo Schobel, 2003 LaMarcus McDonald, 2002	1 18	Ronald Fraley, 1951
167	Kelvin Newton, 1980 (38 UT, 129 AT)	120	La Marcus McDonald, 2002 Aaron Schobel, 1998 La Marcus McDonald, 2001	1 10	Davey O'Brien 1936
		4113	Aaron Schobel, 1998	2 10	Davey O Brieff 1930
150	Jim Bayuk, 1978 (68 UT, 93 AT) Joseph Phipps 1998 (95 UT, 58 AT)	5108	La Marcus McDonald, 2001	lb	Jimmy Lawrence, 1933 Falanda Newton, 1985
153	Joseph Phipps 1998 (95 UT, 58 AT)	6 98	Chase Ortiz, 2007	415	Falanda Newton, 1985
144	Reggie Anderson, 1993 (63 UT, 81 AT)	7 94	Vincent Pryor, 1994	5 14	Jason Goss, 1999
139	Joe Hines, 1981 (91 UT, 48 AT) Kevin Dean, 1985 (56 UT, 83 AT)	891	Chase Ortiz, 2007 Vincent Pryor, 1994 Devonte Fields, 2012	14	Greg Evans, 1990 Sam Carter, 201: Darrell Lester, 1933
139	Kevin Dean, 1985 (56 UT, 83 AT)	9 83	Tommy Blake, 2006	7 13	Sam Carter, 201:
138	Scott Harris, 1985 (60 UT, 78 AT)	83	Royal West, 1994	13	Darrell Lester, 1933
136	Paul Dawson, 2014 (81 UT, 55 AT)	00	110yai vvest, 1994	"	
	Floyd Terrell, 1987 (85 UT, 51 AT)	TAOM	1000 040FFD	INITEDOSESTICS	OFFURNI VARRO CARA
100	i loyu letteli, 1307 (03 U1, 31 Al )	TACKLE FOR LOSS Y			RETURN YARDS-GAME
		1315	Aaron Schobel, 1997-00 LaMarcus McDonald, 2000-02	1104	Lyle Blackwood vs. Washington,
CKLES-CAREER		2. 236	La Marcus McDonald, 2000-02	2 99	Quincy Butler vs. Southern Miss, 2
544	Darrell Patterson, 1979-82 Reggie Anderson, 1990-91, 93-94	3 230	Jerry Hughes, 2006-09	3. 93	Sam Carter vs. SMU. 2
392	Reggie Anderson, 1990-91, 93-94	4 215	Chase Ortiz, 2004-07	4 85	Sam Carter vs. SMU, 2 Falanda Newton vs. Houston, 1
391	Kent Tramel 1983-87	42I3	Glase Of tiz, 2004-07	F 00	Billy Fondren vs. Texas, 1
201	Langu Janea 1002 05	JZII	Tommy Blake, 2004-07	J 0U	billy fullulell vs. lexas, i
302	Kent Tramel, 1983-87 Lenoy Jones, 1992-95 Falanda Newton, 1985-88	6 209	Royal West, 1991-94		
3/4	Falanda Newton, 1985-88	7 205	Bo Schobel, 2000-03 Vincent Pryor, 1991-94 Roosevelt Collins, 1988-91		RETURN YARDS-SEASON
371	Brad Smith, 1989-92	8190	Vincent Pryor, 1991-94	1155	Lyle Blackwood, 1971 (5 I
366	Kelvin Newton, 1977-80	9. 179	Roosevelt Collins, 1988-91	2. 131	Chris Hackett, 2014 (7 I
365	Kevin Dean, 1983-86	10 152	Marvin Godbolt, 2001-04	3 128	John Richards, 1965 (5 I
361	Jim Bayuk, 1977-80			0120	00/// 110//0/00/ (0 /
358	Greg Evans, 1990-93			INTERACEDIAN	
	a.a.g,	QUARTERBAC	CK SACKS		RETURN YARDS-CAREER
ASSISTED TACKL	EC CAME			1274	Falanda Newton, 1985-88 (15 l
		04000 04445		2 242	Greg Evans, 1990-93 (14 li Sam Carter, 2012-14 (13 li
					Sam Cartor 2012 14 /12 h
21	Scott Taft vs. UTEP, 1997	SACKS-GAME		3195	Jaili Gai (81, 2012-14 (13 ii
16	Joe Hines vs. Texas, 1981	1 4.5	Vincent Pryor vs. Texas Tech, 1994	3195	Sain Gai tei, 2012-14 (13 ii
16	Joe Hines vs. Texas, 1981 three players, last:	1 4.5	Vincent Pryor vs. Texas Tech, 1994 David Spradlin vs. Baylor, 1987		
16	Joe Hines vs. Texas, 1981	1 4.5	Vincent Pryor vs. Texas Tech, 1994 David Spradlin vs. Baylor, 1987 Jerry Hughes vs. BYU, 2008	RETURN AVERAG	GE-GAME (MIN. 2 INT.)
16 15	Joe Hines vs. Texas, 1981 three players, last: Kyle Clifton vs. Houston, 1983	1 4.5	Vincent Pryor vs. Texas Tech, 1994 David Spradlin vs. Baylor, 1987 Jerry Hughes vs. BYU, 2008	RETURN AVERAG	GE-GAME (MIN. 2 INT.)
16 15 NASSISTED TACKL	Joe Hines vs. Texas, 1981 three players, last: Kyle Clifton vs. Houston, 1983	14.5 4.5 34.0 SACKS—SEASON	David Spradlin vs. Baylor, 1987 Jerry Hughes vs. BYU, 2008	RETURN AVERA( 1 52.0	GE-GAME (MIN. 2 INT.) Lyle Blackwood vs. Washington, 1
16 16 15 IASSISTED TACKL	Joe Hines vs. Texas, 1981 three players, last: Kyle Clifton vs. Houston, 1983 ES-SEASON Joseph Phipps, 1998	14.5 4.5 34.0 SACKS—SEASON	David Spradlin vs. Baylor, 1987 Jerry Hughes vs. BYU, 2008	RETURN AVERAGE 1 52.0	GE-GAME (MIN. 2 INT.) Lyle Blackwood vs. Washington, GE-SEASON (MIN. 5 INT.)
16 15 ASSISTED TACKL	Joe Hines vs. Texas, 1981 three players, last: Kyle Clifton vs. Houston, 1983 ES-SEASON Joseph Phipps, 1998	14.5 4.5 34.0 SACKS-SEASON 1. 17.0	David Spradlin vs. Baylor, 1987	RETURN AVERAGE 1 52.0	GE-GAME (MIN. 2 INT.) Lyle Blackwood vs. Washington, 1 GE-SEASON (MIN. 5 INT.)
1615	Joe Hines vs. Texas, 1981 three players, last: Kyle Clifton vs. Houston, 1983  ES-SEASON Joseph Phipps, 1998 Darrell Patterson, 1981	1 4.5 4.5 3 4.0 SACKS-SEASON 1 17.0 2 15.0	David Spradlin vs. Baylor, 1987	RETURN AVERA( 152.0  RETURN AVERA( 131.0	GE-GAME (MIN. 2 INT.) Lyle Blackwood vs. Washington, in the control of the contro
16	Joe Hines vs. Texas, 1981 three players, last: Kyle Clifton vs. Houston, 1983  ES-SEASON Joseph Phipps, 1998 Darrell Patterson, 1981 Joe Hines, 1981	1 4.5 4.5 3 4.0 SACKS-SEASON 1 17.0 2 15.0 3 11.5	David Spradlin vs. Baylor, 1987 	RETURN AVERA( 152.0  RETURN AVERA( 131.0	GE-GAME (MIN. 2 INT.) Lyle Blackwood vs. Washington, 1 GE-SEASON (MIN. 5 INT.)
16 15		14.5	David Spradlin vs. Baylor, 1987	RETURN AVERA( 1 52.0  RETURN AVERA( 1 31.0  RETURN AVERA(	GE-GAME (MIN. 2 INT.)  Lyle Blackwood vs. Washington, 1  GE-SEASON (MIN. 5 INT.)  Lyle Blackwood, 1971 (5-1)  GE-CAREER (MIN. 8 INT.)
16	Joe Hines vs. Texas, 1981 three players, last: Kyle Clifton vs. Houston, 1983  ES-SEASON Joseph Phipps, 1998 Darrell Patterson, 1981 Joe Hines, 1981 Reggie Hunt, 1998 Floyd Terrell, 1987	14.5 4.534.0	David Spradlin vs. Baylor, 1987 Jerry Hughes vs. BYU, 2008 Bo Schobel, 2003 (101 yards) Jerry Hughes, 2008 (113 yards) Jerry Hughes, 2009 (72 yards) Devonte Fields, 2012 (74 yards) Aaron Schobel, 1999 (63 yards)	RETURN AVERA( 1 52.0  RETURN AVERA( 1 31.0  RETURN AVERA( 1 23.1	GE-GAME (MIN. 2 INT.)  Lyle Blackwood vs. Washington, 1  GE-SEASON (MIN. 5 INT.)  Lyle Blackwood, 1971 (5-1  GE-CAREER (MIN. 8 INT.)  Lindy Berry, 1946-49 (8-1
16		14.5	David Spradlin vs. Baylor, 1987  Jerry Hughes vs. BYU, 2008  Bo Schobel, 2003 (101 yards)  Jerry Hughes, 2008 (113 yards)  Jerry Hughes, 2009 (72 yards)  Devonte Fields, 2012 (74 yards)  Aaron Schobel, 1999 (63 yards)  Chris Piland, 1995 (50 yards)	RETURN AVERA( 1 52.0  RETURN AVERA( 1 31.0  RETURN AVERA( 1 23.1	GE-GAME (MIN. 2 INT.)  Lyle Blackwood vs. Washington,  GE-SEASON (MIN. 5 INT.)  Lyle Blackwood, 1971 (5-  GE-CAREER (MIN. 8 INT.)  Lindy Berry, 1946-49 (8-1)
16	Joe Hines vs. Texas, 1981 three players, last: Kyle Clifton vs. Houston, 1983  ES-SEASON Joseph Phipps, 1998 Darrell Patterson, 1981 Joe Hines, 1981 Reggie Hunt, 1998 Floyd Terrell, 1987	14.5	David Spradlin vs. Baylor, 1987  Jerry Hughes vs. BYU, 2008  Bo Schobel, 2003 (101 yards)  Jerry Hughes, 2008 (113 yards)  Jerry Hughes, 2009 (72 yards)  Devonte Fields, 2012 (74 yards)  Aaron Schobel, 1999 (63 yards)  Chris Piland, 1995 (50 yards)	RETURN AVERA( 1 52.0  RETURN AVERA( 1 31.0  RETURN AVERA( 1 23.1 2 18.9	GE-GAME (MIN. 2 INT.)  Lyle Blackwood vs. Washington,  GE-SEASON (MIN. 5 INT.)  Lyle Blackwood, 1971 (5-  GE-CAREER (MIN. 8 INT.)  Lindy Berry, 1946-49 (8-  John Richards, 1964-66 (9-
16	Joe Hines vs. Texas, 1981 three players, last: Kyle Clifton vs. Houston, 1983  ES—SEASON Joseph Phipps, 1998 Darrell Patterson, 1981 Joe Hines, 1981 Reggie Hunt, 1998 Floyd Terrell, 1987 Kyle Clifton, 1983	14.5	David Spradlin vs. Baylor, 1987	RETURN AVERA( 152.0  RETURN AVERA( 131.0  RETURN AVERA( 123.1 218.9  TOUCHDOWNS R	GE-GAME (MIN. 2 INT.) Lyle Blackwood vs. Washington, GE-SEASON (MIN. 5 INT.) Lyle Blackwood, 1971 (5- GE-CAREER (MIN. 8 INT.) Lindy Berry, 1946-49 (8- John Richards, 1964-66 (9- RETURNED-SEASON
16 15   ASSISTED TACKL   95   93   91   85   85   82   ASSISTED TACKL	Joe Hines vs. Texas, 1981 three players, last: Kyle Clifton vs. Houston, 1983  ES—SEASON Joseph Phipps, 1998 Darrell Patterson, 1981 Joe Hines, 1981 Reggie Hunt, 1998 Floyd Terrell, 1987 Kyle Clifton, 1983  ES—CAREER	14.5	David Spradlin vs. Baylor, 1987 Jerry Hughes vs. BYU, 2008 Bo Schobel, 2003 (101 yards) 	RETURN AVERA( 1 52.0  RETURN AVERA( 1 31.0  RETURN AVERA( 1 23.1 2 18.9  TOUCHDOWNS R 1 2	GE-GAME (MIN. 2 INT.)  Lyle Blackwood vs. Washington,  GE-SEASON (MIN. 5 INT.)  Lyle Blackwood, 1971 (5-  GE-CAREER (MIN. 8 INT.)  Lindy Berry, 1946-49 (8-  John Richards, 1964-66 (9-  BETURNED-SEASON  Elisha Olabode, 2
ASSISTED TACKL  95 93 91 85 85 82  ASSISTED TACKL 286	Joe Hines vs. Texas, 1981 three players, last: Kyle Clifton vs. Houston, 1983  ES—SEASON Joseph Phipps, 1998 Darrell Patterson, 1981 Joe Hines, 1981 Reggie Hunt, 1998 Floyd Terrell, 1987 Kyle Clifton, 1983  ES—CAREER Darrell Patterson, 1979-82	14.5	David Spradlin vs. Baylor, 1987 Jerry Hughes vs. BYU, 2008 Bo Schobel, 2003 (101 yards) 	RETURN AVERA( 1 52.0  RETURN AVERA( 1 31.0  RETURN AVERA( 1 23.1 2 18.9  TOUCHDOWNS R 1 2	GE-GAME (MIN. 2 INT.)  Lyle Blackwood vs. Washington,  GE-SEASON (MIN. 5 INT.)  Lyle Blackwood, 1971 (5-  GE-CAREER (MIN. 8 INT.)  Lindy Berry, 1946-49 (8-  John Richards, 1964-66 (9-  RETURNED-SEASON  Elisha Olabode, 2  Tank Carder,
ASSISTED TACKL  95 93 91 85 85 82  ASSISTED TACKL  286 246	Joe Hines vs. Texas, 1981 three players, last: Kyle Clifton vs. Houston, 1983  ES-SEASON  Joseph Phipps, 1998 Darrell Patterson, 1981 Joe Hines, 1981 Reggie Hunt, 1998 Floyd Terrell, 1987 Kyle Clifton, 1983  ES-CAREER Darrell Patterson, 1979-82 Falanda Newton, 1985-88	14.5	David Spradlin vs. Baylor, 1987	RETURN AVERA( 152.0  RETURN AVERA( 131.0  RETURN AVERA( 123.1 218.9  TOUCHDOWNS R 12 2	GE-GAME (MIN. 2 INT.)  Lyle Blackwood vs. Washington,  GE-SEASON (MIN. 5 INT.)  Lyle Blackwood, 1971 (5-  GE-CAREER (MIN. 8 INT.)  Lindy Berry, 1946-49 (8-  John Richards, 1964-66 (9-  RETURNED-SEASON  Elisha Olabode, 2  Tank Carder,
16	Joe Hines vs. Texas, 1981 three players, last: Kyle Clifton vs. Houston, 1983  ES—SEASON Joseph Phipps, 1998 Darrell Patterson, 1981 Joe Hines, 1981 Reggie Hunt, 1998 Floyd Terrell, 1987 Kyle Clifton, 1983  ES—CAREER Darrell Patterson, 1979-82 Falanda Newton, 1985-88 Lenov Jones. 1992-95	14.5	David Spradlin vs. Baylor, 1987 Jerry Hughes vs. BYU, 2008 Bo Schobel, 2003 (101 yards) 	RETURN AVERA( 152.0  RETURN AVERA( 131.0  RETURN AVERA( 123.1 218.9  TOUCHDOWNS R 12 2	GE-GAME (MIN. 2 INT.)  Lyle Blackwood vs. Washington,  GE-SEASON (MIN. 5 INT.)  Lyle Blackwood, 1971 (5-  GE-CAREER (MIN. 8 INT.)  Lindy Berry, 1946-49 (8-  John Richards, 1964-66 (9-  RETURNED-SEASON  Elisha Olabode, 2  Tank Carder,
16	Joe Hines vs. Texas, 1981 three players, last: Kyle Clifton vs. Houston, 1983  ES—SEASON Joseph Phipps, 1998 Darrell Patterson, 1981 Joe Hines, 1981 Reggie Hunt, 1998 Floyd Terrell, 1987 Kyle Clifton, 1983  ES—CAREER Darrell Patterson, 1979-82 Lenoy Jones, 1992-95 Reggie Anderson, 1990-91, 93-94	14.5	David Spradlin vs. Baylor, 1987	RETURN AVERA( 1 52.0  RETURN AVERA( 1 31.0  RETURN AVERA( 1 23.1 2 18.9  TOUCHDOWNS F 1 2 2 2 2	GE-GAME (MIN. 2 INT.)  Lyle Blackwood vs. Washington,  GE-SEASON (MIN. 5 INT.)  Lyle Blackwood, 1971 (5-  GE-CAREER (MIN. 8 INT.)  Lindy Berry, 1946-49 (8-  John Richards, 1964-66 (9-  BETURNED-SEASON  Elisha Olabode, 2  Tank Carder, Billy Fondren, 1
ASSISTED TACKL  95 93 91 85 85 82  ASSISTED TACKL 286 246 217 211 210	Joe Hines vs. Texas, 1981 three players, last: Kyle Clifton vs. Houston, 1983  ES—SEASON Joseph Phipps, 1998 Darrell Patterson, 1981 Joe Hines, 1981 Reggie Hunt, 1998 Floyd Terrell, 1987 Kyle Clifton, 1983  ES—CAREER Darrell Patterson, 1979-82 Falanda Newton, 1985-88 Lenoy Jones, 1992-95 Reggie Anderson, 1990-91, 93-94 Greg Evans, 1990-93	14.5	David Spradlin vs. Baylor, 1987	RETURN AVERA( 1 52.0  RETURN AVERA( 1 31.0  RETURN AVERA( 1 23.1 2 18.9  TOUCHDOWNS F 1 2 2 2 TOUCHDOWNS F	GE-GAME (MIN. 2 INT.)  Lyle Blackwood vs. Washington,  GE-SEASON (MIN. 5 INT.)  Lyle Blackwood, 1971 (5-  GE-CAREER (MIN. 8 INT.)  Lindy Berry, 1946-49 (8-  John Richards, 1964-66 (9-  RETURNED-SEASON  Elisha Olabode, 2  Tank Carder, Billy Fondren, 1
ASSISTED TACKL  95 93 91 85 85 82  ASSISTED TACKL 286 246 217 211 210	Joe Hines vs. Texas, 1981 three players, last: Kyle Clifton vs. Houston, 1983  ES—SEASON Joseph Phipps, 1998 Darrell Patterson, 1981 Joe Hines, 1981 Reggie Hunt, 1998 Floyd Terrell, 1987 Kyle Clifton, 1983  ES—CAREER Darrell Patterson, 1979-82 Falanda Newton, 1985-88 Lenoy Jones, 1992-95 Reggie Anderson, 1990-91, 93-94 Greg Evans, 1990-93	14.5	David Spradlin vs. Baylor, 1987	RETURN AVERA( 1 52.0  RETURN AVERA( 1 31.0  RETURN AVERA( 1 23.1 2 18.9  TOUCHDOWNS R 1 2 2 2 TOUCHDOWNS R 1 2 1 2 1 3	GE-GAME (MIN. 2 INT.)Lyle Blackwood vs. Washington, GE-SEASON (MIN. 5 INT.)Lyle Blackwood, 1971 (5- GE-CAREER (MIN. 8 INT.)Lindy Berry, 1946-49 (8
	Joe Hines vs. Texas, 1981 three players, last: Kyle Clifton vs. Houston, 1983  ES—SEASON Joseph Phipps, 1998 Darrell Patterson, 1981 Joe Hines, 1981 Reggie Hunt, 1998 Floyd Terrell, 1987 Kyle Clifton, 1983  ES—CAREER Darrell Patterson, 1979-82 Falanda Newton, 1985-88 Lenoy Jones, 1992-95 Reggie Anderson, 1990-91, 93-94 Greg Evans, 1990-93 Reggie Hunt, 1996-99	14.5	David Spradlin vs. Baylor, 1987	RETURN AVERA( 1 52.0  RETURN AVERA( 1 31.0  RETURN AVERA( 1 23.1 2 18.9  TOUCHDOWNS R 1 2 2 2 TOUCHDOWNS R 1 2 1 2 1 3	GE-GAME (MIN. 2 INT.)  Lyle Blackwood vs. Washington,  GE-SEASON (MIN. 5 INT.)  Lyle Blackwood, 1971 (5-  GE-CAREER (MIN. 8 INT.)  Lindy Berry, 1946-49 (8-  John Richards, 1964-66 (9-  RETURNED-SEASON  Elisha Olabode, 2  Tank Carder, 2  Billy Fondren, 1  RETURNED-CAREER  Tank Carder, 2008-
ASSISTED TACKL  95 93 91 85 85 82  ASSISTED TACKL 286 246 217 211 210 195	Joe Hines vs. Texas, 1981 three players, last: Kyle Clifton vs. Houston, 1983  ES—SEASON  Joseph Phipps, 1998 Darrell Patterson, 1981 Joe Hines, 1981 Reggie Hunt, 1998 Floyd Terrell, 1987 Kyle Clifton, 1983  ES—CAREER  Darrell Patterson, 1979-82 Falanda Newton, 1985-88 Lenoy Jones, 1992-95 Reggie Anderson, 1990-91, 93-94 Greg Evans, 1990-93 Reggie Hunt, 1996-99 Jason Phillips, 2005-08	14.5	David Spradlin vs. Baylor, 1987	RETURN AVERA( 152.0  RETURN AVERA( 131.0  RETURN AVERA( 123.1 218.9  TOUCHDOWNS R 122 2  TOUCHDOWNS R 13 _23	GE-GAME (MIN. 2 INT.)  Lyle Blackwood vs. Washington,  GE-SEASON (MIN. 5 INT.)  Lyle Blackwood, 1971 (5-  GE-CAREER (MIN. 8 INT.)  Lindy Berry, 1946-49 (8-  John Richards, 1964-66 (9-  BETURNED-SEASON  Elisha Olabode, 2  Tank Carder, 3  Billy Fondren, 1  BETURNED-CAREER  Tank Carder, 2008-  Derrick Kindred, 201:
ASSISTED TACKL  95  93  91  85  85  82  ASSISTED TACKL  286  246  217  211  210  195  194	Joe Hines vs. Texas, 1981 three players, last: Kyle Clifton vs. Houston, 1983  ES—SEASON  Joseph Phipps, 1998 Darrell Patterson, 1981 Joe Hines, 1981 Reggie Hunt, 1998 Floyd Terrell, 1987 Kyle Clifton, 1983  ES—CAREER Darrell Patterson, 1979-82 Falanda Newton, 1985-88 Lenoy Jones, 1992-95 Reggie Anderson, 1990-91, 93-94 Greg Evans, 1990-93 Jason Phillips, 2005-08 Kent Tramel, 1983-87	14.5	David Spradlin vs. Baylor, 1987	RETURN AVERA( 152.0  RETURN AVERA( 131.0  RETURN AVERA( 123.1 218.9  TOUCHDOWNS R 12 2 2 TOUCHDOWNS R 13 23 22 2	GE-GAME (MIN. 2 INT.)  Lyle Blackwood vs. Washington,  GE-SEASON (MIN. 5 INT.)  Lyle Blackwood, 1971 (5-  GE-CAREER (MIN. 8 INT.)  Lindy Berry, 1946-49 (8-  John Richards, 1964-66 (9-  RETURNED-SEASON  Elisha Olabode, 2  Tank Carder,  Billy Fondren, 1  RETURNED-CAREER  Tank Carder, 2008-  Derrick Kindred, 2013  Elisha Olabode, 2014
	Joe Hines vs. Texas, 1981 three players, last: Kyle Clifton vs. Houston, 1983  ES—SEASON  Joseph Phipps, 1998 Darrell Patterson, 1981 Joe Hines, 1981 Reggie Hunt, 1998 Floyd Terrell, 1987 Kyle Clifton, 1983  ES—CAREER  Darrell Patterson, 1979-82 Falanda Newton, 1985-88 Lenoy Jones, 1992-95 Reggie Anderson, 1990-91, 93-94 Greg Evans, 1990-93 Reggie Hunt, 1996-99 Jason Phillips, 2005-08	14.5	David Spradlin vs. Baylor, 1987	RETURN AVERA( 152.0  RETURN AVERA( 131.0  RETURN AVERA( 123.1 218.9  TOUCHDOWNS F 12 2 2 TOUCHDOWNS F 13 22 22 22 22 22 22 22 22 22 22 22 22 22 22	GE-GAME (MIN. 2 INT.)  Lyle Blackwood vs. Washington,  GE-SEASON (MIN. 5 INT.)  Lyle Blackwood, 1971 (5-  GE-CAREER (MIN. 8 INT.)  Lindy Berry, 1946-49 (8-  John Richards, 1964-66 (9-  RETURNED-SEASON  Elisha Olabode, 2  Tank Carder,  Billy Fondren, 1  RETURNED-CAREER  Tank Carder, 2008-  Derrick Kindred, 2011  Elisha Olabode, 2011  Tony Rand, 1989
	Joe Hines vs. Texas, 1981 three players, last: Kyle Clifton vs. Houston, 1983  ES—SEASON  Joseph Phipps, 1998 Darrell Patterson, 1981 Joe Hines, 1981 Reggie Hunt, 1998 Floyd Terrell, 1987 Kyle Clifton, 1983  ES—CAREER Darrell Patterson, 1979-82 Falanda Newton, 1985-88 Lenoy Jones, 1992-95 Reggie Anderson, 1990-91, 93-94 Greg Evans, 1990-93 Jason Phillips, 2005-08 Kent Tramel, 1983-87	14.5	David Spradlin vs. Baylor, 1987	RETURN AVERA( 152.0  RETURN AVERA( 131.0  RETURN AVERA( 123.1 218.9  TOUCHDOWNS F 12 2 2 TOUCHDOWNS F 13 22 22 22 22 22 22 22 22 22 22	GE-GAME (MIN. 2 INT.)  Lyle Blackwood vs. Washington, in the second seco
16	Joe Hines vs. Texas, 1981	14.5	David Spradlin vs. Baylor, 1987	RETURN AVERA( 152.0  RETURN AVERA( 131.0  RETURN AVERA( 123.1 218.9  TOUCHDOWNS F 12 2 2 TOUCHDOWNS F 13 22 22 22 22 22 22 22 22 22 22	GE-GAME (MIN. 2 INT.)  Lyle Blackwood vs. Washington,  GE-SEASON (MIN. 5 INT.)  Lyle Blackwood, 1971 (5-  GE-CAREER (MIN. 8 INT.)  Lindy Berry, 1946-49 (8-1  John Richards, 1964-66 (9-1  BETURNED-SEASON  Elisha Olabode, 2  Tank Carder, 2  Billy Fondren, 1  BETURNED-CAREER  Tank Carder, 2008-  Derrick Kindred, 2011  Tony Rand, 1988  Billy Fondren, 1967
16	Joe Hines vs. Texas, 1981	14.5	David Spradlin vs. Baylor, 1987	RETURN AVERA( 152.0  RETURN AVERA( 131.0  RETURN AVERA( 123.1 218.9  TOUCHDOWNS F 12 2 2 TOUCHDOWNS F 13 22 22 22 22 22 22 22 22 22 22	GE-GAME (MIN. 2 INT.)  Lyle Blackwood vs. Washington,  GE-SEASON (MIN. 5 INT.)  Lyle Blackwood, 1971 (5-  GE-CAREER (MIN. 8 INT.)  Lindy Berry, 1946-49 (8-  John Richards, 1964-66 (9-  BETURNED-SEASON  Elisha Olabode, 2  Tank Carder,  Billy Fondren, 1  GETURNED-CAREER  Tank Carder, 2008-  Derrick Kindred, 2011  Tony Rand, 1985  Billy Fondren, 1963
	Joe Hines vs. Texas, 1981	14.5		RETURN AVERA( 1 52.0  RETURN AVERA( 1 31.0  RETURN AVERA( 1 23.1 2 18.9  TOUCHDOWNS R 1 2 2 2  TOUCHDOWNS R 1 3 2 2 2 2 2 2 2 2 2 2 2 2 2 2 2 2 2 2	GE-GAME (MIN. 2 INT.)  Lyle Blackwood vs. Washington,  GE-SEASON (MIN. 5 INT.)  Lyle Blackwood, 1971 (5-  GE-CAREER (MIN. 8 INT.)  Lindy Berry, 1946-49 (8-  John Richards, 1964-66 (9-  BETURNED-SEASON  Elisha Olabode, 2  Tank Carder,  Billy Fondren, 1  GETURNED-CAREER  Tank Carder, 2008-  Derrick Kindred, 2011  Tony Rand, 1985  Billy Fondren, 1963
16	Joe Hines vs. Texas, 1981	14.5	David Spradlin vs. Baylor, 1987	RETURN AVERA( 152.0  RETURN AVERA( 131.0  RETURN AVERA( 123.1 218.9  TOUCHDOWNS R 122  TOUCHDOWNS R 13 22 22 22 22 22 22 22 22 22 22 22 22 22 22 22 22 22 22 2	GE-GAME (MIN. 2 INT.)  Lyle Blackwood vs. Washington,  GE-SEASON (MIN. 5 INT.)  Lyle Blackwood, 1971 (5-  GE-CAREER (MIN. 8 INT.)  Lindy Berry, 1946-49 (8-  John Richards, 1964-66 (9-  RETURNED-SEASON  Elisha Olabode, 2  Tank Carder, 2018- Billy Fondren, 1  RETURNED-CAREER  Tank Carder, 2008- Derrick Kindred, 2011  Elisha Olabode, 2010  Tony Rand, 1988  Billy Fondren, 1967  Charlie Casper, 1932
16	Joe Hines vs. Texas, 1981	14.5		RETURN AVERA( 152.0  RETURN AVERA( 131.0  RETURN AVERA( 123.1 218.9  TOUCHDOWNS R 12 2 2  TOUCHDOWNS R 13 22 2 2 2 2 2 2 LONGEST INTER( 199	GE-GAME (MIN. 2 INT.)  Lyle Blackwood vs. Washington, in the second of t
	Joe Hines vs. Texas, 1981	14.5	David Spradlin vs. Baylor, 1987     Jerry Hughes vs. BYU, 2008  Bo Schobel, 2003 (101 yards)     Jerry Hughes, 2008 (113 yards)     Jerry Hughes, 2009 (72 yards)     Devonte Fields, 2012 (74 yards)     Aron Schobel, 1999 (63 yards)     Chris Piland, 1995 (50 yards)     Josh Carraway, 2015 (41 yards)     Stansly Maponga, 2011 (54 yards)     Chase Ortiz, 2007 (70 yards)     Chase Ortiz, 2005 (64 yards)     Aron Schobel, 1997-00 (220 yards)     Jerry Hughes, 2006-09 (207 yards)	RETURN AVERA( 152.0  RETURN AVERA( 131.0  RETURN AVERA( 123.1 218.9  TOUCHDOWNS R 12 2	GE-GAME (MIN. 2 INT.)  Lyle Blackwood vs. Washington, in the property of the p
16	Joe Hines vs. Texas, 1981	14.5		RETURN AVERA( 152.0  RETURN AVERA( 131.0  RETURN AVERA( 123.1 218.9  TOUCHDOWNS R 12 2 2  TOUCHDOWNS R 13 22 2 2 2 2 2 2 2 2 2 2 2 2 2 2 2 2 3 2 2 3 4 3 8 5 3. 83	GE-GAME (MIN. 2 INT.)  Lyle Blackwood vs. Washington, 1  GE-SEASON (MIN. 5 INT.)  Lyle Blackwood, 1971 (5-1  GE-CAREER (MIN. 8 INT.)  Lindy Berry, 1946-49 (8-1  John Richards, 1964-66 (9-1  BETURNED-SEASON  Elisha Olabode, 2  Tank Carder, 2  Billy Fondren, 19  BETURNED-CAREER  Tank Carder, 2008-2  Elisha Olabode, 2012  Elisha Olabode, 2012  Elisha Olabode, 2012  Clisha Olabode, 2012  Clisha Olabode, 2012  Charlie Casper, 1932  CEPTION RETURNS  Quincy Butler vs. Southern Miss, 21  Lyle Blackwood vs. Washinaton, 19
ASSISTED TACKL  95 93 93 91 85 85 82  ASSISTED TACKL  286 217 211 210 195 194 194 192  SISTED TACKLES- 20 17 17 16 16	Joe Hines vs. Texas, 1981	14.5	David Spradlin vs. Baylor, 1987     Jerry Hughes vs. BYU, 2008  Bo Schobel, 2003 (101 yards)     Jerry Hughes, 2008 (113 yards)     Jerry Hughes, 2009 (72 yards)     Devonte Fields, 2012 (74 yards)     Aron Schobel, 1999 (63 yards)     Chris Piland, 1995 (50 yards)     Josh Carraway, 2015 (41 yards)     Stansly Maponga, 2011 (54 yards)     Chase Ortiz, 2007 (70 yards)     Chase Ortiz, 2005 (64 yards)     Aron Schobel, 1997-00 (220 yards)     Jerry Hughes, 2006-09 (207 yards)	RETURN AVERA( 152.0  RETURN AVERA( 131.0  RETURN AVERA( 123.1 218.9  TOUCHDOWNS R 12 2 2 2  TOUCHDOWNS R 13 22 2 2 2 2 2 2 2 2 2 2 2 2 2 2 3 4 4 85 383 483	GE-GAME (MIN. 2 INT.)  Lyle Blackwood vs. Washington, 1  GE-SEASON (MIN. 5 INT.)  Lyle Blackwood, 1971 (5-1  GE-CAREER (MIN. 8 INT.)  Lindy Berry, 1946-49 (8-1  John Richards, 1964-66 (9-1  RETURNED – SEASON  Elisha Olabode, 2  Tank Carder, 2  Billy Fondren, 1  BETURNED – CAREER  Tank Carder, 2003-  Elisha Olabode, 2012  Elisha Olabode, 2012  Elisha Olabode, 2012  Charlie Casper, 1932  CEPTION RETURNS  Quincy Butler vs. Southern Miss, 2  Falanda Newton vs. Houston, 1  Lyle Blackwood vs. Washington, 1  Anthony Hickman vs. New Mexico, 1
ASSISTED TACKL  95 93 93 91 85 85 82  ASSISTED TACKL  286 217 211 210 195 194 194 192  SISTED TACKLES- 20 17 17 16 16	Joe Hines vs. Texas, 1981	14.5	David Spradlin vs. Baylor, 1987	RETURN AVERA( 152.0  RETURN AVERA( 131.0  RETURN AVERA( 123.1 218.9  TOUCHDOWNS R 12 2 2 2  TOUCHDOWNS R 13 22 2 2 2 2 2 2 2 2 2 2 2 2 2 2 3 4 4 85 383 483	GE-GAME (MIN. 2 INT.)  Lyle Blackwood vs. Washington,  GE-SEASON (MIN. 5 INT.)  Lyle Blackwood, 1971 (5-  GE-CAREER (MIN. 8 INT.)  Lindy Berry, 1946-49 (8-  John Richards, 1964-66 (9-  RETURNED – SEASON  Elisha Olabode, 2  Tank Carder, 2  Billy Fondren, 1  BETURNED – CAREER  Tank Carder, 2008-  Derrick Kindred, 201: Elisha Olabode, 201: Elisha Olabode, 201: Elisha Olabode, 201: Charlie Casper, 1932  CEPTION RETURNS  Quincy Butler vs. Southern Miss, 2  Falanda Newton vs. Houston, 1  Lyle Blackwood vs. Washington, Anthony Hickman vs. New Mexico,
16	Joe Hines vs. Texas, 1981	14.5	David Spradlin vs. Baylor, 1987	RETURN AVERA( 152.0  RETURN AVERA( 131.0  RETURN AVERA( 123.1 218.9  TOUCHDOWNS R 12 2 2 2  TOUCHDOWNS R 13 22 2 2 2 2 2 2 2 2 2 2 2 2 2 2 3 4 4 85 383 483	GE-GAME (MIN. 2 INT.)  Lyle Blackwood vs. Washington,  GE-SEASON (MIN. 5 INT.)  Lyle Blackwood, 1971 (5-  GE-CAREER (MIN. 8 INT.)  Lindy Berry, 1946-49 (8-  John Richards, 1964-66 (9-  RETURNED – SEASON  Elisha Olabode, 2  Tank Carder, 2  Billy Fondren, 1  BETURNED – CAREER  Tank Carder, 2008-  Derrick Kindred, 201: Elisha Olabode, 201: Elisha Olabode, 201: Elisha Olabode, 201: Charlie Casper, 1932  CEPTION RETURNS  Quincy Butler vs. Southern Miss, 2  Falanda Newton vs. Houston, 1  Lyle Blackwood vs. Washington, Anthony Hickman vs. New Mexico,
16		14.5		RETURN AVERA( 152.0  RETURN AVERA( 131.0  RETURN AVERA( 123.1 218.9  TOUCHDOWNS R 1222  TOUCHDOWNS R 13 22 2	GE-GAME (MIN. 2 INT.)  Lyle Blackwood vs. Washington,  GE-SEASON (MIN. 5 INT.)  Lyle Blackwood, 1971 (5-  GE-CAREER (MIN. 8 INT.)  Lindy Berry, 1946-49 (8-  John Richards, 1964-66 (9-  RETURNED-SEASON  Elisha Olabode, 2  Tank Carder, 2018- Billy Fondren, 1  BETURNED-CAREER  Tank Carder, 2018- Derrick Kindred, 2011  Elisha Olabode, 2019  Derrick Kindred, 2019  Billy Fondren, 1967  Charlie Casper, 1932  CEPTION RETURNS  Quincy Butler vs. Southern Miss, 2  Falanda Newton vs. Houston, 1  Lyle Blackwood vs. Washington, 2  Anthony Hickman vs. New Mexico, 1  Billy Fondren vs. Texas, 1
16	Joe Hines vs. Texas, 1981	14.5	David Spradlin vs. Baylor, 1987	RETURN AVERA( 152.0  RETURN AVERA( 131.0  RETURN AVERA( 123.1 218.9  TOUCHDOWNS R 1222  TOUCHDOWNS R 13 22 2	GE-GAME (MIN. 2 INT.)  Lyle Blackwood vs. Washington, 1  GE-SEASON (MIN. 5 INT.)  Lyle Blackwood, 1971 (5-1  GE-CAREER (MIN. 8 INT.)  Lindy Berry, 1946-49 (8-1  John Richards, 1964-66 (9-1  RETURNED-SEASON  Elisha Olabode, 2  Tank Carder, 2  Billy Fondren, 1  RETURNED-CAREER  Tank Carder, 2012  Elisha Olabode, 2012  Elisha Olabode, 2012  Elisha Olabode, 2014  Tony Rand, 1967  Charlie Casper, 1932  CEPTION RETURNS  Quincy Butler vs. Southern Miss, 2  Falanda Newton vs. Houston, 1  Lyle Blackwood vs. Washington, 1  Anthony Hickman vs. New Mexico, 1  Billy Fondren vs. Texas, 1
16	Joe Hines vs. Texas, 1981	1. 4.5 4.5 4.5 3. 4.0 SACKS-SEASON 1. 17.0 2. 15.0 3. 11.5 4. 10.0 10.0 6. 9.5 7. 9.0 9.0 9.0 9.0 9.0 9.0 5. 28.5 28.5 28.5 4. 23.0 5. 22.0 6. 20.5 7. 19.0 8. 18.0 SACK YARDS-GAMI 1. 34 SACK YARDS-SEAS 1. 113 2. 101 3. 74	David Spradlin vs. Baylor, 1987	RETURN AVERA( 152.0  RETURN AVERA( 131.0  RETURN AVERA( 123.1 218.9  TOUCHDOWNS R 1222  TOUCHDOWNS R 13 22 2	GE-GAME (MIN. 2 INT.)  Lyle Blackwood vs. Washington, 1  GE-SEASON (MIN. 5 INT.)  Lyle Blackwood, 1971 (5-1  GE-CAREER (MIN. 8 INT.)  Lindy Berry, 1946-49 (8-1  John Richards, 1964-66 (9-1  RETURNED-SEASON  Elisha Olabode, 2  Tank Carder, 2  Billy Fondren, 1  RETURNED-CAREER  Tank Carder, 2012  Elisha Olabode, 2012  Elisha Olabode, 2012  Elisha Olabode, 2014  Tony Rand, 1967  Charlie Casper, 1932  CEPTION RETURNS  Quincy Butler vs. Southern Miss, 2  Falanda Newton vs. Houston, 1  Lyle Blackwood vs. Washington, 1  Anthony Hickman vs. New Mexico, 1  Billy Fondren vs. Texas, 1
16	Joe Hines vs. Texas, 1981	1. 4.5 4.5 4.5 3. 4.0 SACKS-SEASON 1. 17.0 2. 15.0 3. 11.5 4. 10.0 10.0 6. 9.5 7. 9.0 9.0 9.0 9.0 9.0 9.0 5. 28.5 28.5 28.5 4. 23.0 5. 22.0 6. 20.5 7. 19.0 8. 18.0 SACK YARDS-GAMI 1. 34 SACK YARDS-SEAS 1. 113 2. 101 3. 74	David Spradlin vs. Baylor, 1987	RETURN AVERA( 152.0  RETURN AVERA( 131.0  RETURN AVERA( 123.1 218.9  TOUCHDOWNS R 12 2 2  TOUCHDOWNS R 13 22 2 2 2 2 2 2 2 585 383 482 580  FUMBLE RE	GE-GAME (MIN. 2 INT.)  Lyle Blackwood vs. Washington, 1  GE-SEASON (MIN. 5 INT.)  Lyle Blackwood, 1971 (5-1  GE-CAREER (MIN. 8 INT.)  Lindy Berry, 1946-49 (8-1  John Richards, 1964-66 (9-1  RETURNED – SEASON  Elisha Olabode, 2  Tank Carder, 2  Billy Fondren, 1  BETURNED – CAREER  Tank Carder, 2008-  Derrick Kindred, 2012  Elisha Olabode, 2012  Elisha Olabode, 2012  Gerick Kindred, 2013  Elisha Olabode, 2014  Tony Rand, 1918  Charlie Casper, 1932  CEPTION RETURNS  Quincy Butler vs. Southern Miss, 2  Falanda Newton vs. Houston, 1  Lyle Blackwood vs. Washington, 1  Anthony Hickman vs. New Mexico, 1  Billy Fondren vs. Texas, 1
16	Joe Hines vs. Texas, 1981	14.5	David Spradlin vs. Baylor, 1987	RETURN AVERA( 152.0  RETURN AVERA( 131.0  RETURN AVERA( 123.1 218.9  TOUCHDOWNS R 12 2 2  TOUCHDOWNS R 13 22 2 2 2 2 2 2 2 2 2 5 LONGEST INTER( 199 285 383 482 580  FUMBLE RE	GE-GAME (MIN. 2 INT.)  Lyle Blackwood vs. Washington, 1  GE-SEASON (MIN. 5 INT.)  Lyle Blackwood, 1971 (5-1  GE-CAREER (MIN. 8 INT.)  Lindy Berry, 1946-49 (8-1  John Richards, 1964-66 (9-1  BETURNED – SEASON  Elisha Olabode, 2  Tank Carder, 2  Billy Fondren, 19  BETURNED – CAREER  Tank Carder, 2012  Elisha Olabode, 2016  Tony Rand, 1989  Billy Fondren, 1932  CEPTION RETURNS  Quincy Butler vs. Southern Miss, 20  Falanda Newton vs. Houston, 19  Lyle Blackwood vs. Washington, 19  Anthony Hickman vs. New Mexico, 19  Billy Fondren vs. Texas, 19  ETURNS  LERETURNS
16	Joe Hines vs. Texas, 1981	14.5	David Spradlin vs. Baylor, 1987	RETURN AVERA( 152.0  RETURN AVERA( 131.0  RETURN AVERA( 123.1 218.9  TOUCHDOWNS R 12 2 2  TOUCHDOWNS R 13 22 2 2 2 2 2 2 2 2 2 5 LONGEST INTER( 199 285 383 482 580  FUMBLE RE	GE-GAME (MIN. 2 INT.)  Lyle Blackwood vs. Washington, 1  GE-SEASON (MIN. 5 INT.)  Lyle Blackwood, 1971 (5-1  GE-CAREER (MIN. 8 INT.)  Lindy Berry, 1946-49 (8-1  John Richards, 1964-66 (9-1  BETURNED – SEASON  Elisha Olabode, 2  Tank Carder, 2  Billy Fondren, 1  BETURNED – CAREER  Tank Carder, 2013  Elisha Olabode, 2014  Tony Rand, 1989  Billy Fondren, 1967  Charlie Casper, 1932  CEPTION RETURNS  Quincy Butler vs. Southern Miss, 2  Falanda Newton vs. Houston, 1  Lyle Blackwood vs. Washington, Anthony Hickman vs. New Mexico, 1  Billy Fondren vs. Texas, 1
16	Joe Hines vs. Texas, 1981	1. 4.5 4.5 4.5 3. 4.0 SACKS-SEASON 1. 17.0 2. 15.0 3. 11.5 4. 10.0 10.0 6. 9.5 7. 9.0 9.0 9.0 9.0 9.0 SACKS-CAREER 1. 31.0 2. 28.5 28.5 28.5 28.5 4. 23.0 5. 22.0 6. 20.5 7. 19.0 8. 18.0 SACK YARDS-GAMI 1. 34 SACK YARDS-SEAS 1. 113 2. 101 3. 74 74 74 5. 72 6. 70	David Spradlin vs. Baylor, 1987	RETURN AVERA( 152.0  RETURN AVERA( 131.0  RETURN AVERA( 123.1 218.9  TOUCHDOWNS R 12 22 2  TOUCHDOWNS R 13 22 2 2 2 2 2 2 2 LONGEST INTER( 199 285 383 482 580  FUMBLE RE  LONGEST FUMBLE 195 289	GE-GAME (MIN. 2 INT.)  Lyle Blackwood vs. Washington, 1  GE-SEASON (MIN. 5 INT.)  Lyle Blackwood, 1971 (5-1  GE-CAREER (MIN. 8 INT.)  Lindy Berry, 1946-49 (8-1  John Richards, 1964-66 (9-1  RETURNED-SEASON  Elisha Olabode, 2  Tank Carder, 2  Billy Fondren, 1  RETURNED-CAREER  Tank Carder, 2008-  Derrick Kindred, 2012  Elisha Olabode, 2010  Tony Rand, 1989  Billy Fondren, 1967  Charlie Casper, 1932  CEPTION RETURNS  Quincy Butler vs. Southern Miss, 2  Falanda Newton vs. Houston, 1  Lyle Blackwood vs. Washington, 1  Anthony Hickman vs. New Mexico, 1  Billy Fondren vs. Texas, 1  ETURNS  LERETURNS  Lerry Terrell vs. Rice, 1  Charlie Owens vs. Texas A&M, 2
NASSISTED TACKL - 95 - 93 - 93 - 91 - 85 - 85 - 82 - NASSISTED TACKL - 286 - 246 - 246 - 217 - 211 - 210 - 195 - 194 - 192 - 192 - SSISTED TACKLES 20 - 17 - 16 - 16 - 16 - 16 - 15 - 32 - 132 - 132 - 129	Joe Hines vs. Texas, 1981	1. 4.5 4.5 4.5 3. 4.0 SACKS-SEASON 1. 17.0 2. 15.0 3. 11.5 4. 10.0 10.0 6. 9.5 7. 9.0 9.0 9.0 9.0 9.0 9.0 9.0 5ACKS-CAREER 1. 31.0 2. 28.5 28.5 22.0 6. 20.5 7. 19.0 8. 18.0 SACK YARDS-GAMI 1. 34 SACK YARDS-SEAS 1. 113 2. 101 3. 74 74 74 74 74 75 72 6. 70 7. 65	David Spradlin vs. Baylor, 1987	RETURN AVERA( 152.0  RETURN AVERA( 131.0  RETURN AVERA( 123.1 218.9  TOUCHDOWNS R 12 2 2  TOUCHDOWNS R 13 22 2 2 2 2 2 2 2 2 2 5 LONGEST INTER( 199 285 383 482 580  FUMBLE RE	GE-GAME (MIN. 2 INT.)  Lyle Blackwood vs. Washington, 1  GE-SEASON (MIN. 5 INT.)  Lyle Blackwood, 1971 (5-1  GE-CAREER (MIN. 8 INT.)  Lindy Berry, 1946-49 (8-1  John Richards, 1964-66 (9-1  RETURNED-SEASON  Elisha Olabode, 2  Tank Carder, 2  Billy Fondren, 19  RETURNED-CAREER  Tank Carder, 2012  Elisha Olabode, 2010  Tony Rand, 1989  Billy Fondren, 1967  Charlie Casper, 1932:  CEPTION RETURNS  Quincy Butler vs. Southern Miss, 20  Falanda Newton vs. Houston, 19  Lyle Blackwood vs. Washington, 1  Anthony Hickman vs. New Mexico, 1  Billy Fondren vs. Texas, 19  ETURNS  Lerry Terrell vs. Rice, 19  Charlie Owens vs. Texas A&M, 2  Charlie Owens vs. Texas A&M, 2

# **OPPONENT TEAM OFFENSIVE RECORDS (ALL-TIME)**

CARRIES	c^n	ΛF	
		at Arkansas	Oct. 4, 198
		RIES-GAME	0 . 10 000
l	15 15	Texas Tech Arkansas	Sept. 16, 200 Oct 1 193
			0011 1/ 100
CARRIES			
1	714		198
EEWEGT	CADD	RIES-SEASON	
			193
		DS-GAME	N 40 40
1	606	Texas A&M at Texas A&M	Nov. 19, 197
3.	517	at Texas	Nov. 15, 196
4	507	at Houston	Nov. 1, 198
		IING YARDS-GAME	
l ·	-53	Tulane Louisville	Nov. 9, 200
3.	-4/ -34	Louisville SMU	1909. 23, 201 Nov. 30, 195
4	-32 <u> </u>	SMUat Hardin-Simmons	Nov. 4, 193
5	-26	at Louisville	Oct. 19, 200
	-26	UT Arlington	Sept. 18, 19
/	-23 -20	USC Northern Illinois	Dec. 31, 199
9.	-20 -16	Northern IllinoisSMU_	Oct. 3, 200
	-16	East Carolina	Dec. 22, 199
		DS-SEASON	
l. 3.			
FEWEST	RUSH 476	IING YARDS-SEASON	193
FEWEST  1	RUSH 476	IING YARDS-SEASON	193
FEWEST  1  HIGHEST  1	RUSH 476 F AVEF	IING YARDS-SEASON	193 : Nov. 20, 197
FEWEST  1  HIGHEST  1  LOWEST  1	RUSH 476 Γ AVEF 8.4 AVER -2.3	RAGE PER CARRY-GAME Tulane	
FEWEST  1  HIGHEST  1  LOWEST  1	RUSH 476 Γ AVEF 8.4 AVER -2.3	RAGE PER CARRY-GAME Texas A&M Texas A&M	
FEWEST 1 HIGHEST 1 LOWEST 1 2	RUSH 476 Γ AVEF 8.4 AVER -2.3 -1.5	RAGE PER CARRY—GAME Tulane SMU	
FEWEST  1 HIGHEST  1 LOWEST  2 LOWEST  1	RUSH 476 F AVER -2.3 -1.5 AVER 2.0	RAGE PER CARRY-GAME at Texas A&M  RAGE PER CARRY-GAME Tulane SMU  RAGE PER CARRY-SEASO	193 :
FEWEST 1 HIGHEST 1 LOWEST 2 LOWEST 1 2 2 2 2 2 2 2 2 2 2 2	RUSH 476 7 AVER -2.3 -1.5 AVER 2.0 2.2	RAGE PER CARRY—GAME Tulane SMU	193
FEWEST  1 HIGHEST  1 LOWEST  2 LOWEST  1	RUSH 476 7 AVER -2.3 -1.5 AVER 2.0 2.2	RAGE PER CARRY-GAME at Texas A&M  RAGE PER CARRY-GAME Tulane SMU  RAGE PER CARRY-SEASO	
FEWEST 1 HIGHEST 1 LOWEST 2 LOWEST 1 2 2 2 2 2 2 2 2 2 2 2	RUSH 476 7 AVER -2.3 -1.5 AVER 2.0 2.2	RAGE PER CARRY-GAME at Texas A&M  RAGE PER CARRY-GAME Tulane SMU  RAGE PER CARRY-SEASO	
### HIGHEST 1 LOWEST 1 2 LOWEST 1 / 2 3 / TOUCHD	RUSH 476	RAGE PER CARRY—GAMEat Texas A&M  BAGE PER CARRY—GAMETulaneSMU  BAGE PER CARRY—SEASO	
### HIGHEST 1 LOWEST 1 2 LOWEST 1 / 2 3 / TOUCHD	RUSH 476	RAGE PER CARRY—GAMEat Texas A&M  RAGE PER CARRY—GAMETulaneSMU  RAGE PER CARRY—SEASO	
### FEWEST 1	RUSH 476	RAGE PER CARRY—GAMEat Texas A&M BAGE PER CARRY—GAMETulaneSMU BAGE PER CARRY—SEASO	Nov. 20, 197 Nov. 9, 200Nov. 30, 195  DN2002002004-Led Natio
FEWEST 1 HIGHEST 1 LOWEST 1 2 3 TOUCHD 1 TOUCHD	RUSH 476 — 7 AVEF 8.4 — 7 AVER -1.5 — 1 AVER -2.3 — 2.2 — 2.2 — 2.3 — 0 WNS 8 — 0 OWNS	RAGE PER CARRY-GAMEat Texas A&M RAGE PER CARRY-GAMETulane SMU RAGE PER CARRY-SEASO  S RUSHING-GAME _Texas S RUSHING-SEASON	
FEWEST 1 HIGHEST 1 LOWEST 1 2 3 TOUCHD 1 TOUCHD	RUSH 476 — 7 AVEF 8.4 — 7 AVER -1.5 — 1 AVER -2.3 — 2.2 — 2.2 — 2.3 — 0 WNS 8 — 0 OWNS	RAGE PER CARRY—GAMEat Texas A&M BAGE PER CARRY—GAMETulaneSMU BAGE PER CARRY—SEASO	
FEWEST 1  HIGHEST 1  LOWEST 1 2 3  TOUCHD 1  TOUCHD 1	F RUSH 4/6	RAGE PER CARRY-GAMEat Texas A&M RAGE PER CARRY-GAMETulane SMU RAGE PER CARRY-SEASO  S RUSHING-GAME _Texas S RUSHING-SEASON	
FEWEST  1  HIGHEST  1  LOWEST  1  2  TOUCHD  1  TOUCHD  1  TOUCHD  1  FEWEST	F RUSH 476	RAGE PER CARRY—GAMEat Texas A&M  RAGE PER CARRY—GAMETulaneSMU  RAGE PER CARRY—SEASO  RAGE PER CARRY—SEASO  S RUSHING—GAME _Texas  S RUSHING—SEASON  CHOOWNS RUSHING—SE	
FEWEST  1  HIGHEST  1  LOWEST  1  2  3  TOUCHD  1  TOUCHD  1  FEWEST  1	F RUSH 4/6	RAGE PER CARRY—GAMEat Texas A&M  RAGE PER CARRY—GAMETulane SMU  RAGE PER CARRY—SEASO  RAGE PER CARRY—SEASO  RAGE PER CARRY—SEASO  RES RUSHING—GAMETexas  S RUSHING—SEASON  CHOOWNS RUSHING—SE	
### FEWEST 1	F RUSH 476 — F AVER 8.4 — F AVER 2.3 — 1.5 — F AVER 2.2 — 2.2 — 2.3 — F AVER 0WNS 38 — F OWNS 38 — F OWNS 30 — 0 — D OWNS	RAGE PER CARRY—GAMEat Texas A&M BAGE PER CARRY—GAMETulaneSMU BAGE PER CARRY—SEASO  BAGE PER CARRY—GAME  BAGE PER CARRY—SEASO	
### FEWEST 1	F RUSH 476 — F AVER 8.4 — F AVER 2.3 — 1.5 — F AVER 2.2 — 2.2 — 2.3 — F AVER 0WNS 38 — F OWNS 38 — F OWNS 30 — 0 — D OWNS	RAGE PER CARRY—GAMEat Texas A&M  RAGE PER CARRY—GAMETulane SMU  RAGE PER CARRY—SEASO  RAGE PER CARRY—SEASO  RAGE PER CARRY—SEASO  RES RUSHING—GAMETexas  S RUSHING—SEASON  CHOOWNS RUSHING—SE	
### FEWEST 1	F RUSH 476  F AVER 2.3 -1.5  AVER 2.0 2.2 2.3  OWNS 38  F TOUC 0  DWNS 27  DWNS 27	RAGE PER CARRY—GAMEat Texas A&M BAGE PER CARRY—GAMETulaneSMU BAGE PER CARRY—SEASO  BAGE PER CARRY—GAME  BAGE PER CARRY—SEASO	
### FEWEST 1 **  **LOWEST 1 **  **LOUCHD 1 **  **TOUCHD 1 **  **TOUCHD 1 **  **FEWEST DO 1	FIRST 0 USH	RAGE PER CARRY-GAME _at Texas A&M  RAGE PER CARRY-GAME _TulaneSMU  RAGE PER CARRY-SEASO  RAGE PER CARRY-SEASO  RAGE PER CARRY-SEASO  RUSHING-GAME _Texas  RUSHING-SEASON  RUSHING-GAME _at Houston  RUSHING-GAME	
### FEWEST 1 **  **LOWEST 1 **  **LOUCHD 1 **  **TOUCHD 1 **  **TOUCHD 1 **  **FEWEST DO 1	FRUSH 476  FAVER 8.4  FAVER 2.3  -1.5  AVER 2.0  2.2  2.3  OWNS  38  TOUC  0  DWNS 27  FIRST  0  0  0  0  0  0  0  0  0  0  0  0  0	RAGE PER CARRY—GAME _at Texas A&M _sage PER CARRY—GAME _TulaneSMU  RAGE PER CARRY—SEASO  RAGE PER CARRY—SEASO  RAGE PER CARRY—SEASO  RAGE PER CARRY—SEASO  RESERVATIONS RUSHING—GAME _at Houston  BOWNS RUSHING—GAM _SMU Northern Illinois	
### FEWEST 1 **  **LOWEST 1 **  **LOUCHD 1 **  **TOUCHD 1 **  **TOUCHD 1 **  **FEWEST DO 1	FRUSH 476  FAVER 8.4  AVER 2.3  -1.5  AVER 2.0  2.2  2.3  OWNS 38  TOUC  O  FIRST O  O  O  O	RAGE PER CARRY—GAMEat Texas A&M  RAGE PER CARRY—GAMETulaneSMU  RAGE PER CARRY—SEASO  RAGE PER CARRY—SEASO  RAGE PER CARRY—SEASO  RAGE PER CARRY—SEASO  RESTRUCTOR OF THE PERSON  RESTRUCTOR	
### FEWEST 1 **  **LOWEST 1 **  **LOUCHD 1 **  **TOUCHD 1 **  **TOUCHD 1 **  **FEWEST DO 1	FRUSH 476  T AVER 8.4  AVER 2.3  -1.5  AVER 2.0  2.2  2.3  OWNS 38  T TOUC  O  DWNS 27  FIRST O  O  O  O  O  O	RAGE PER CARRY—GAMEat Texas A&M  RAGE PER CARRY—GAMETulaneSMU  RAGE PER CARRY—SEASO  RAGE PER CARRY—SEASO  RAGE PER CARRY—SEASO  RAGE PER CARRY—SEASO  RESERVATION OF THE SEASON  RESERVATION OF THE SEA	Nov. 20, 197  Nov. 9, 200  Nov. 30, 195  Nov. 30, 195  Nov. 16, 197  ASON  Nov. 16, 197  ASON  193  Nov. 1, 198  E  Oct. 3, 200  Dec. 19, 200  Cot. 10, 199  Cot. 10, 199
### FEWEST 1 **  **LOWEST 1 **  **LOUCHD 1 **  **TOUCHD 1 **  **TOUCHD 1 **  **FEWEST DO 1	FRUSH 476  T AVEF 8.4  AVER 2.3  -1.5  AVER 2.0  2.2  2.3  OWNS 38  T TOUC  O  O  O  O  O  O  O  O  O  O  O  O  O	RAGE PER CARRY—GAMEat Texas A&M  RAGE PER CARRY—GAMETulaneSMU  RAGE PER CARRY—SEASO  RAGE PER CARRY—SEASO  RAGE PER CARRY—SEASO  RAGE PER CARRY—SEASO  RESTRUCTOR OF THE PERSON  RESTRUCTOR	
FEWEST 1  HIGHEST 1  LOWEST 1 2 3  TOUCHD 1  TOUCHD 1  FEWEST 1  FIRST DO 1  FEWEST 1	FIRST 0 0 0 0 0 0 0 0 0 0 0 0 0 0 0 0 0 0 0	RAGE PER CARRY—GAMEat Texas A&M  RAGE PER CARRY—GAMETulaneSMU  RAGE PER CARRY—SEASO  RAGE PER CARRY—SEASO  RAGE PER CARRY—SEASO  RUSHING—GAMETexas  RUSHING—SEASON  RUSHING—GAMEat Houston  DOWNS RUSHING—GAMSMU Northern Illinois at ArizonaFresno State at Hardin-Simmons at Texas A&M  at Texas A&M  RAGE PER CARRY—GAME  Tulane  Tulane  Tulane  Tulane  Tulane  Tulane  Towns  RAGE PER CARRY—GAME  Towns	
FEWEST 1	F RUSH 476  F AVER 8.4  F AVER 2.3  -1.5  AVER 2.0  2.2  2.3  OWNS  8  OWNS  27  FIRST  0  0  0  0  0  0  0  DWNS  DWNS	RAGE PER CARRY—GAMEat Texas A&M  RAGE PER CARRY—GAMETulane SMU  RAGE PER CARRY—SEASO  RESIDENT OF THE SEASON  RESIDENT OF	Nov. 20, 197  Nov. 9, 200  Nov. 30, 195  Nov. 30, 195  Nov. 16, 197  ASON  193  Nov. 16, 197  ASON  193  Let Oct. 3, 200  Dec. 19, 200  Sept. 27, 200  Oct. 10, 199  Oct. 4, 193  Oct. 18, 193

PASS	ING		
ATTEM			N. 4.4000
l	_ //	Houston at Houston	INOV. 4, 1989
2	_ 63	Houston	0ct. 31, 1992
4.	_ 62	Northwestern	Sept. 2, 2004
	62	at New Mexico	Sept. 10, 1994
	62	Houston	Nov. 23, 1991
7	_ 60	BYU	Sept. 19, 1987
8	_ 56	at Houston	Nov. 3, 1990
	56	Baylor	Oct. 27, 1984
10	_ 55 _	at Baylor	Oct. 11, 2014
	55	at West Virginia at Hawai'i	Nov. 3, 2012 Oct. 30, 1999
FEWES	T ATT	EMPTS-GAME	
1.	0	Kansas	Sept. 20, 1947
2	1 _	at Texas A&M	Oct. 20, 1956
		SEASON	
1	465		2007
2	445		2014
3	442		2013
4	434		2012
		EMPTS-SEASON	1954
		S-GAME	
		at Houston	Oct 31 1992
	42	Houston	Nov 4 1989
3.	39	Northwestern	Sept. 2, 2004
4.	_ 37 _	Houston	Oct. 7, 1995
	37	at New Mexico	Sept. 10, 1994
	37	at Houston	Nov. 3, 1990
	37	at Houston	Oct. 29, 1988
8	33	at Texas A&M	Nov. 20, 1982
9	_ 32	at West Virginia	Nov. 3, 2012
	32	BYU	Sept. 19, 1987
		IPLETIONS-GAME	1000
l	U	many times, last: Rice	1962
		S-SEASON	2007
2	244		2016
3	234		2010
4.	231		2012
		IPLETIONS-SEASON	1056
			1330
YARDS- 1.	563	at Houston	Nov. 3. 1990
2	_517	at BYU	Sept. 24, 2005
3	_513	Northwestern	Sept. 2, 2004
4	_510	at Baylor	Oct. 11, 2014
5	490	at BYU	Oct. 15, 1988
6	_ 471	at Texas Tech	Sept. 18, 2004
7	449	at Texas Tech at Houston	Nov. 9, 1985
8	443	at Houston	Oct. 30, 1976
9 10	434 429	at Houston Houston	Oct. 25, 2003 Nov. 23, 1991
		DS-GAME 	many times
YARDS-			
1 3	3,344		2004
3 3	3,106		2016
4 3	3,029		2014
		DS-SEASON	1956

	_		
ı	9	Howard Payne	_ Sept. 21, 1935
2	8	at Centenary	_ Oct. 26, 1935
3		Baylor	
_		Rice	
5	6		many times
PASSE	S INTER	RCEPTED-SEASON	
1	45		1935
FFWF	ет расс	ES INTERCEPTED-SEASO	N
TOUCH	IDOWN	PASSES-GAME	
		Texas Tech	Oct 20 2012
ı		at Houston	Nov 3 1990
		ut riodotori	
TOUCH	IDOWN	PASSES-SEASON	
1	29		2004
FEWES	ST TOUC	HDOWN PASSES-SEASON	V
		CHDOWN PASSES-SEASON	
1	3		
1	3	PASSING-GAME	1932
1	3 DOWNS 20	PASSING-GAME	1932 Sept. 24, 2005
1 FIRST   1	DOWNS 20 20	PASSING-GAMEat BYUat Tulane	1932 Sept. 24, 2005 _ Sept. 13, 1986
1 FIRST   1	DOWNS  20 20 20	F PASSING – GAMEat BYUat Tulane F DOWNS PASSING – GAME	1932 Sept. 24, 2005 Sept. 13, 1986
FEWES	DOWNS  20 20 20	PASSING-GAMEat BYUat Tulane	1932 Sept. 24, 2005 Sept. 13, 1986
1 FIRST   1 FEWES 1	3 3 20 20 20 ST FIRS1 0 0	F PASSING – GAMEat BYUat Tulane F DOWNS PASSING – GAME	1932 Sept. 24, 2005 Sept. 13, 1986
1 FIRST   1 FEWES   1 FIRST	3 3 DOWNS 20 20 ST FIRS 1 0 DOWNS	F PASSING – GAME at BYUat Tulane T DOWNS PASSING – GAMEmany times, last: New Mexico	Sept. 24, 2005 Sept. 13, 1986
1 FIRST   1 FEWES 1 FIRST   1	DOWNS  20 20 20  ST FIRS  0  DOWNS  141	F PASSING-GAMEat BYUat Tulane  F DOWNS PASSING-GAMEmany times, last: New Mexico	Sept. 24, 2005 Sept. 13, 1986 : 2011
FEWES  FIRST  FEWES  FIRST  FIRST  FEWES	3 3 20 20 20 20 5T FIRS1 0 141 141 15T FIRS1 15T FIRS1	F PASSING-GAME at BYU at Tulane  T DOWNS PASSING-GAME many times, last: New Mexico	Sept. 24, 2005 Sept. 13, 1986 : 2011

## **OPPONENT TEAM OFFENSIVE RECORDS (ALL-TIME)**

OLLFIA	SIVE PL	.AYS-GAME	
		Baylor	
2	105	New Mexico	(54 R, 55 F 199
۷	105	New Iviexico	199 (43 R, 62 F
3.	103	Texas A&M	198
			(68 R, 35 F
		S-GAME	
1	28	Kansas	194 (28 R, 0 F
			(20 11, 0 1
		AYS-SEASON	201E /EC2 D 442 F
			2010 (302 n, 442 r
		S-SEASON	1027 /220 D 167 E
l	_ 496		_ 1937 (329 K, 167 F
		-GAME	
1	39	at Baylor	Oct. 11, 201
۷	პŏ ვჳ	at Texas A&M	INOV. 22, 198
ა 4	3/	at Arkansas _at Houston	UCL. 4, 198 Nov 3 100
5.	34	at BYU	Sent 24 200
6	32	at Texas Tech	Sent 26 201
·	32	Northwestern	Sept. 2, 200
	32	at New Mexico	Sept. 10, 199
	32	Baylor	Oct. 27, 198
	32	at Baylor	Oct. 24, 198
	32	at Penn State	Oct. 23, 19
	32	at Texas	Nov. 15, 196
		T DOWNS-GAME	
1.	0	at Hardin-Simmons	Oct. 4, 193
	0	at Texas A&M	Oct. 18, 193
3	1	Austin College	Oct. 22, 193
	1	at Hardin-Simmons 8 times, last: Kansas,	Nov. 4, 193
5	2	8 times, last: Kansas,	Sept. 20, 194
FIRST	DOWNS	8 times, last: Kansas, :-SEASON	
<b>FIRST</b> 1	DOWNS _ 273	-SEASON	
FIRST  1	DOWNS _ <sup>273</sup> ST FIRS1	-SEASON	201
FIRST  1  FEWES  1  FIRST	DOWNS  - 273  ST FIRST  - 60  DOWNS	-SEASON  T DOWNS-SEASON  BY PENALTY-GAME	20'
FIRST  1  FEWES  1  FIRST	DOWNS  273  ST FIRST  60  DOWNS	T DOWNS-SEASON  BY PENALTY-GAME at Texas Tech	20° 193 193 Sept. 26, 20°
FIRST  1  FEWES  1  FIRST	DOWNS  273  ST FIRST  60  DOWNS  6 6 6	F DOWNS-SEASON  BY PENALTY-GAME at Texas Tech at Kansas State	20' 193 Sept. 26, 20' Oct. 10, 20'
FIRST  1  FEWES  1  FIRST	DOWNS  273  ST FIRST  60  DOWNS  6 6 6	T DOWNS-SEASON  BY PENALTY-GAME at Texas Tech	
FIRST   1 FEWES   1 FIRST   1	273 273 60 60 6 6 6 6 6 _	F DOWNS-SEASON  BY PENALTY-GAME at Texas Tech at Kansas State	20 193 Sept. 26, 20 Oct. 10, 20 Sept. 19, 19
FIRST 1  FEWES 1  FIRST 1  FIRST	DOWNS  273  ST FIRST  60  DOWNS  6 6 6 DOWNS	F DOWNS—SEASON  BY PENALTY—GAME at Texas Tech at Kansas State UT-Arlington  BY PENALTY—SEASO	
FIRST 1 FIRST 1  FIRST 1  FIRST 1  FIRST 1  FIRST 1	DOWNS _ 273 ST FIRST _ 60 DOWNS _ 6 6 C DOWNS _ 35 ST FIRST	F DOWNS – SEASON  BY PENALTY – GAME  at Texas Tech  at Kansas State  UT-Arlington  BY PENALTY – SEASO  T DOWNS BY PENALTY	
FIRST 1 FIRST 1 FIRST 1 FIRST 1 FIRST 1 FIRST 1	DOWNS  273  ST FIRS1  60  DOWNS  6  6  C  DOWNS  35  ST FIRS1	F DOWNS—SEASON  BY PENALTY—GAME at Texas Tech at Kansas State UT-Arlington  BY PENALTY—SEASO  T DOWNS BY PENALTY	
FIRST 1 FIRST 1  FIRST 1  FIRST 1  TOTAL	DOWNS  273  ST FIRS1  60  DOWNS  6  6  DOWNS  35  DOWNS  35  TFIRS1  2  OFFENS	F DOWNS—SEASON  BY PENALTY—GAME at Texas Tech at Kansas State UT-Arlington BY PENALTY—SEASO  T DOWNS BY PENALTY  SE YARDS—GAME	
FIRST 1 FIRST 1 FIRST 1 FIRST 1 TOTAL 1	DOWNS  273  60  00WNS  6  6  6  00WNS  35  DOWNS  35  OFFENS  827	F DOWNS – SEASON  BY PENALTY – GAME     at Texas Tech     at Kansas State     UT-Arlington  BY PENALTY – SEASO  T DOWNS BY PENALTY  SE YARDS – GAME     at Houston	
FIRST   1  FIRST   1  FIRST   1  FIRST   1  FOTAL   1  2.	DOWNS  273  60  DOWNS  6  6  6  C  DOWNS  35  DOWNS  35  DOWNS  35  DOFFENS  827  782	F DOWNS—SEASON  BY PENALTY—GAME at Texas Tech at Kansas State UT-Arlington  BY PENALTY—SEASO  F DOWNS BY PENALTY  SE YARDS—GAME at Houston at Baylor	
FIRST 1  FEWES 1  FIRST 1  FEWES 1  TOTAL 1  2  3	DOWNS  273  60  DOWNS  6  6  6  DOWNS  35  ST FIRST  2  OFFENS  827  782  705	F DOWNS—SEASON  BY PENALTY—GAME  at Texas Tech  at Kansas State  UT-Arlington  BY PENALTY—SEASO  F DOWNS BY PENALTY  SE YARDS—GAME  at Houston  at Baylor  at Baylor  at Texas A&M	
FIRST 1  FIRST 1  FIRST 1  FORTAL 1  TOTAL 1  2  3  4	DOWNS  273  ST FIRST  60  DOWNS  6 6 6 7  ST FIRST  2  OFFENS  827  782  705  699	F DOWNS—SEASON  BY PENALTY—GAME at Texas Tech at Kansas State UT-Arlington  BY PENALTY—SEASO  F DOWNS BY PENALTY  SE YARDS—GAME at Houston at Baylor at Texas A&M at Texas A&M at Texas Tech	
FIRST 1 FIRST 1  FIRST 1  FOR TOTAL 1  2  3  4  5. 5.	DOWNS  273  ST FIRS1  60  DOWNS  6  6   DOWNS  35  DOWNS  35  OFFENS  827  782  782  782  785  699  687	F DOWNS—SEASON  BY PENALTY—GAME at Texas Tech at Kansas State UT-Arlington  BY PENALTY—SEASO  F DOWNS BY PENALTY  SE YARDS—GAME at Houston at Baylor at Texas A&M at Texas Tech Texas A&M	
FIRST 1  FEWES 1  FIRST 1  FIRST 1  1  TOTAL 1  2  3  4  5  6  7.	DOWNS  273  60  60  DOWNS  6  6  6  DOWNS  35  DOWNS  35  DOFFENS  3782  7782  705  699  687  684  658	F DOWNS—SEASON  BY PENALTY—GAME at Texas Tech at Kansas State UT-Arlington  BY PENALTY—SEASO  F DOWNS BY PENALTY  SE YARDS—GAME at Houston at Baylor at Texas A&M at Texas Tech Texas A&M at Houston Arkansas	
FIRST 1  FEWES 1  FIRST 1  FIRST 1  1  TOTAL 1  2  3  4  5  6  7.	DOWNS  273  60  60  DOWNS  6  6  6  DOWNS  35  DOWNS  35  DOFFENS  3782  7782  705  699  687  684  658	F DOWNS—SEASON  BY PENALTY—GAME at Texas Tech at Kansas State UT-Arlington  BY PENALTY—SEASO  F DOWNS BY PENALTY  SE YARDS—GAME at Houston at Baylor at Texas A&M at Texas Tech Texas A&M at Houston Arkansas	
FIRST 1 FIRST 1 FIRST 1 FOTAL 1 1 TOTAL 2 3 4 5 6 7 8.	DOWNS  273  60  DOWNS  6  6  6  DOWNS  35  DOFFENS  827  782  782  782  782  684  687  687  688  658	F DOWNS—SEASON  BY PENALTY—GAME at Texas Tech at Kansas State UT-Arlington  BY PENALTY—SEASO  BY PENALTY—SEASO  F DOWNS BY PENALTY  SE YARDS—GAME at Houston at Baylor at Texas A&M at Houston Arkansas at Texas at Texas	
FIRST 1 FIRST 1 FIRST 1 FIRST 1 TOTAL 1 2 3 4 5 6 7 8	DOWNS  273  60  DOWNS  6  6  6  DOWNS  35  DOFFENS  827  782  782  782  782  684  687  687  688  658	F DOWNS—SEASON  BY PENALTY—GAME at Texas Tech at Kansas State UT-Arlington  BY PENALTY—SEASO  F DOWNS BY PENALTY  SE YARDS—GAME at Houston at Baylor at Texas A&M at Texas Tech Texas A&M at Houston Arkansas	
FIRST 1 FIRST 1 FFRST 1 FFUST 1 FOTAL 1 2 3 4 4 5 6 7 8 9 10	DOWNS  273  ST FIRS1  60  DOWNS  6 6 6  COMMS  35  OFFENS  827  782  782  782  699  687  684  658  651  636	F DOWNS—SEASON  BY PENALTY—GAME at Texas Tech at Kansas State UT-Arlington  BY PENALTY—SEASO  F DOWNS BY PENALTY  SE YARDS—GAME at Houston at Baylor at Texas A&M at Texas Tech Texas A&M at Houston Arkansas at Texas Northwestern SMU	Sept. 26, 20'  Sept. 19, 19  Oct. 10, 20' Sept. 19, 19  Y-SEASON  Nov. 3, 195 Oct. 11, 20' Nov. 2, 195 Nov. 9, 195 Nov. 9, 195 Nov. 19, 197 Oct. 25, 200 Oct. 3, 191 Nov. 15, 196 Sept. 28, 196
FIRST 1 FIRST 1  FIRST 1  FIRST 1  TOTAL  2  3  4  9  10  FEWES	DOWNS  273  60  60  DOWNS  6  6  6  DOWNS  35  DOWNS  35  DOFFENS  827  782  705  699  687  684  658  651  637  636  637  636  637  636  637	F DOWNS—SEASON  BY PENALTY—GAME     at Texas Tech     at Kansas State     UT-Arlington  BY PENALTY—SEASO  DOWNS BY PENALTY  SE YARDS—GAME     at Houston     at Baylor     at Texas A&M     at Texas A&M     at Houston     Arkansas     at Texas     Northwestern     SMU  L OFFENSE YARDS—GAMS  SEASON  L OFFENSE YARDS—GAMS  ARRIVATION	Sept. 26, 20' Oct. 10, 20' Sept. 19, 19  Y-SEASON  Nov. 3, 198 Oct. 11, 20' Nov. 22, 198 Nov. 19, 197 Oct. 25, 200 Oct. 31, 197 Nov. 15, 196 Sept. 2, 200 Sept. 28, 198
FIRST 1 FIRST 1  FIRST 1  FIRST 1  FORTAL 1  1  TOTAL 2  3  4  5  6  7  8  9  10  FEWES 1	DOWNS  273  60  60  DOWNS  6  6  6  DOWNS  35  DOWNS  35  DOFFENS  827  782  705  699  687  684  651  637  636  651  637  636  637  636  637  636  637  636  637  636  637  637	F DOWNS—SEASON  BY PENALTY—GAME  at Texas Tech  at Kansas State  UT-Arlington  BY PENALTY—SEASO  DOWNS BY PENALTY  BY PENALTY—SEASO  DOWNS BY PENALTY  SE YARDS—GAME  at Houston  at Texas A&M  at Texas Tech  Texas A&M  at Houston  Arkansas  at Texas  Northwestern  SMU  L OFFENSE YARDS—G  at Hardin-Simmons	
FIRST 1 FIRST 1 FFRST 1 FFUST 1 FOTAL 1 2 3 4 4 5 6 7 8 9 10 11 22 33 33 43 44 45 55 66 7 88 9 10 10 7 88 9 10 13 24 25 36 37 38 9 10 10 11 22 33 33	DOWNS  273  ST FIRS1  60  DOWNS  6 6 6 7  COUNTS  ST FIRS1  2  OFFENS  827  782  782  699  687  684  658  651  637  636  637  636  ST TOTA  -32  58	F DOWNS—SEASON  BY PENALTY—GAME at Texas Tech at Kansas State UT-Arlington  BY PENALTY—SEASO  F DOWNS BY PENALTY  SE YARDS—GAME at Houston at Baylor at Texas A&M at Texas Tech Texas A&M at Houston Arkansas at Texas Northwestern SMU  L OFFENSE YARDS—GA at Hardin-Simmons at Texas Tech	Sept. 26, 201  Sept. 26, 201  Oct. 10, 201  Sept. 19, 191  IN  201  Y-SEASON  Nov. 3, 193  Oct. 11, 201  Nov. 22, 198  Nov. 9, 198  Nov. 19, 197  Oct. 25, 200  Oct. 3, 193  Nov. 15, 196  Sept. 24, 200  Sept. 28, 198  AME  Nov. 4, 193  Sept. 24, 195  Oct. 25, 193
FIRST 1 FIRST 1 FFRST 1 FFUST 1 FOTAL 1 2 3 4 4 5 6 7 8 9 10 11 22 33 33 43 44 45 55 66 7 88 9 10 10 7 88 9 10 13 24 25 36 37 38 9 10 10 11 22 33 33	DOWNS  273  ST FIRS1  60  DOWNS  6 6 6 7  COUNTS  ST FIRS1  2  OFFENS  827  782  782  699  687  684  658  651  637  636  637  636  ST TOTA  -32  58	F DOWNS—SEASON  BY PENALTY—GAME at Texas Tech at Kansas State UT-Arlington  BY PENALTY—SEASO  F DOWNS BY PENALTY  SE YARDS—GAME at Houston at Baylor at Texas A&M at Texas Tech Texas A&M at Houston Arkansas at Texas Northwestern SMU  L OFFENSE YARDS—GA at Hardin-Simmons at Texas Tech	Sept. 26, 201  Sept. 26, 201  Oct. 10, 201  Sept. 19, 191  IN  201  Y-SEASON  Nov. 3, 193  Oct. 11, 201  Nov. 22, 198  Nov. 9, 198  Nov. 19, 197  Oct. 25, 200  Oct. 3, 193  Nov. 15, 196  Sept. 24, 200  Sept. 28, 198  AME  Nov. 4, 193  Sept. 24, 195  Oct. 25, 193
FIRST 1 FIRST 1 FIRST 1 FFUST 1 FOTAL 1 2 3 4 4 4 5 6 7 8 9 10 FEWES 3 2 3 3 4 4 4 5 6 7 8 9 10 10 3 3 3 4 4 4 5 5 6 7 8 9 10 10 2 3 3 3 3 4 4 5 5 6 7 8 9 10 10 2 3	DOWNS  273  ST FIRS1  60  DOWNS  6 6 6 7  COUNTS  ST FIRS1  2  OFFENS  827  782  782  699  687  684  658  651  637  636  637  636  ST TOTA  -32  58	F DOWNS—SEASON  BY PENALTY—GAME at Texas Tech at Kansas State UT-Arlington  BY PENALTY—SEASO  BY PENALTY—SEASO  F DOWNS BY PENALTY  SE YARDS—GAME at Houston at Baylor at Texas A&M at Texas Tech Texas A&M at Houston Arkansas at Texas Northwestern SMU  L OFFENSE YARDS—Ga at Hardin-Simmons at Texas Tech Texas Tech	Sept. 26, 20'  Sept. 19, 19  Oct. 10, 20' Sept. 19, 19  IN  20'  Y-SEASON  Nov. 3, 195 Oct. 11, 20' Nov. 2, 195 Nov. 9, 195 Nov. 19, 197 Oct. 25, 200 Oct. 3, 191 Nov. 15, 196 Sept. 28, 196  AME  Nov. 4, 193 Sept. 24, 195 Oct. 25, 193

TOTAL OFFENSE YARDS OFFENSE-SEASON 1 5,547 5,179	
FEWEST TOTAL OFFENSE YARDS—SEASON 1 1,093	1932
SCORING	
POINTS SCORED—GAME           181TexasNov. 16	
POINTS SCORED-SEASON 1 434	1977
FEWEST POINTS SCORED-SEASON 1 55	1966
<b>TOUCHDOWNS SCORED – GAME</b> 111TexasNov. 16	, 1974
TOUCHDOWNS SCORED-SEASON 1 55	1977
FEWEST TOUCHDOWNS SCORED-SEASON 13	1932
FIELD GOALS ATTEMPTED – GAME           1 6 Northwestern Sept. 2,           6 Tulsa Oct. 18	2004 , 1980
FIELD GOALS ATTEMPTED-SEASON 1 30	_1981
FEWEST FIELD GOALS ATTEMPTED-SEASON 10	1953
FIELD GOALS MADE—GAME           1 5 at Oklahoma State Oct. 27, 5 at Arkansas Oct. 1	
FIELD GOALS MADE-SEASON 1 24	2013
FEWEST FIELD GOALS MADE—SEASON  1 07 times, last:	1957
PATS ATTEMPTED – GAME  1 11 Texas Nov. 16	, 1974
<b>PATS ATTEMPTED – SEASON</b> 1 561976 (mac	le 53)
FEWEST PATS ATTEMPTED-SEASON 1 3	1932
PATS MADE-GAME           1 10 at Texas Tech Sept. 18, 10 Texas Nov. 16	2004 , 1974
PATS MADE-SEASON 1 53	1976
FEWEST PATS MADE-SEASON 1 0	1932

PUNTING_		
PUNTS-GAME		
1 20	_Mississippi State	Oct. 24, 1936
2 18	Tulsa	Oct. 24, 1936 Nov. 11, 1939
FEWEST PUNTS	-GAME	
		Nov. 1, 1980
PUNTS-SEASO 1138	-	1936
<b>FEWEST PUNTS</b> 1 36		1961
TURNOVE	RS	
TURNOVERS-G		
1 10	_Kansas (6 int., 4 fum.	) Sept. 18, 1949
2 9	_at Houston (5 int., 4 f	um.)Oct. 31, 1992
FUMBLES		
FUMBLES-GAN		
1 11	_at Centenary	Nov. 6, 1937 (lost 7)
2 10	_at Houston	Oct. 30, 1976 (lost 5)
FUMBLES-SEAS		
1 53		1974
<b>FEWEST FUMBL</b> 1 9		1995
FUMBLES LOST-		
1 7	_at Texas A&M	Oct. 21, 1944 (9 total)
2 6	_at Ventenary	Nov. 6, 1937 (11 total) Sept. 7, 2002 (6 total)
		Sept. 7, 2002 (6 total)
FUMBLES LOST-		·
	-SEASUN	1978

AVG. GAIN PER RECEPTION-GAME (MIN. 3 REC.)

### **OPPONENT INDIVIDUAL OFFENSIVE RECORDS (ALL-TIME)**

#### **INDIVIDUAL PASSING** ATTEMPTS-GAME Jimmy Klingler, Houston, 1992 65 63 Andre Ware, Houston, 1989 62 Brett Basanez, Northwestern, 2004 Stoney Case, New Mexico, 1994 David Klingler, Houston, 1991 62 Bryce Petty, Baylor, 2014 55 Dan Robinson, Hawai'i, 1999 55 55 Tom Muecke, Baylor, 1984 Geno Smith, West Virginia, 2012 53 David Klingler, Houston, 1990 COMPLETIONS-GAME Andre Ware, Houston, 1989 42 Jimmy Klingler, Houston, 1992 42 Brett Basanez, Northwestern, 2004 39 37 Stoney Case, New Mexico, 1994 36 David Klingler, Houston, 1990 Chuck Clements, Houston, 1995 35 Geno Smith, West Virginia, 2012 32 Gary Kubiak, Texas A&M, 1982 32 Ryan Willis, Kansas, 2016 21 Dan Freiburger, SMU, 1992 31 31 Shawn Bell, Baylor, 2006 YARDS-GAME David Klingler, Houston, 1990 John Beck, BYU, 2005 Brett Basanez, Northwestern, 2004 513 Bryce Petty, Baylor, 2014 510 490 Sean Covey, BYU, 1988 477 Andre Ware, Houston, 1989 Sonny Cumbie, Texas Tech, 2004 Kevin Kolb, Houston, 2003 434 429 David Klingler, Houston, 1991 422 Billy Tolliver, Texas Tech, 1985 TOUCHDOWNS PASSING-GAME Seth Doege, Texas Tech, 2012 David Klingler, Houston, 1990 Bryce Petty, Baylor, 2014 Andre Ware, Houston, 1989 **COMPLETION PERCENTAGE-GAME (MIN. 15 ATT.)** \_\_\_\_\_ Matt Kiefer, Missouri, 1990 (28-of-35) Bubba McGallion, Houston, 1976 (12-of-15) Roch Hontas, Tulane, 1979

77.7 Robert Griffin III, Baylor, 2011

\_ Jimmy Klingler, Houston, 1992 \_\_\_Tommy Kramer, Rice, 1975 \_\_\_ Chuck Hixson, SMU, 1970 \_\_ Jim Barnes, Centenary, 1940

PASSES INTERCEPTED-GAME

CARRIES-GAME	
	Anthony Hutchison, Texas Tech, 1982
2 37	Johnny Hector, Texas A&M, 1980
3 36	Keylon Kincade, SMU, 2002
36	Eric Metcalf, Texas, 1987
50	Trevor Cobb, Rice, 1992
o so	Irevor Cobb, Nice, 1992
YARDS-GAME	
1 233	Bam Morris, Texas Tech, 1993
2 230	Curtis Dickey, Texas A&M, 1978
3 226	Sloan Hood, Houston, 1985
4219	Earnest Jackson, Texas A&M, 1981
TOUCHDOWNS R	IISHING_GAME
	Billy Taylor, Texas Tech, 1977
ı J	biily layloi, lexas leeli, lovi
VADDO DED CADI	OV CABAT (:- 40 -44)
	RY-GAME (min. 10 att)
1 12.3	June Henley, Kansas, 1995 Darren Lewis, Texas A&M, 1987
212.1	Darren Lewis, Texas A&M, 1987
3 11.6	Jerry Eckwood, Arkansas, 1975
4 11.5	Earnest Jackson, Texas A&M, 1981
5 11.2	Eric Metcalf, Texas, 1985
	L RECEIVING
RECEPTIONS-GA	
1 19	Manny Hazard, Houston, 1989 Brent Leonard, Louisiana-Monroe, 2011
2 13	Brent Leonard, Louisiana-Monroe, 2011
13	Manny Hazard, Houston, 1990
13	Tom Waddle, Boston College, 1988
5. 12	Darius Johnson, SMU, 2011
12	Kendall Wright, Baylor, 2011
12	Mark Philmore, Northwestern, 2004
12	Isean Philling Houston 1997
0 11	Jason Phillips, Houston, 1987 Tyler Lockett, Kansas State, 2014
J II	Iylei Luckett, Kalisas State, 2014
11	Jeremy Johnson, SMU, 2013 Tavon Austin, West Virginia, 2012
11	Iavon Austin, west virginia, 2012
II	Jovon Bouknight, Wyoming, 2005
!!	Will Ursin, Tulane, 1993
11	Sam Smith, Houston, 1992
11	James Grant, Houston, 1991
11	James Dixon, Houston, 1988
11	Jason Phillips, Houston, 1988
11	Earl Cooper, Rice, 1979
RECEIVING YARD	
1 257	Dennis Northcutt, Arizona, 1999
2 232	Brandon Middleton, Houston, 2003
3215	Sterling Shepard, Oklahoma, 2014
4 211	Jarrett Hicks, Texas Tech, 2004
5 206	Manuel Johnson, Oklahoma, 2008
6 202	Jonathan Fields, Northwestern, 2004
202	Matt Bellini, BYU, 1988
8 201	Stanley Morgan, Tennessee, 1973
9 106	Starlley Worgan, Territessee, 1979 Jake Wieneke, South Dakota State, 2016
9196 10. 194	
	ECEPTIONS—GAME
1 4	Don Bass, Houston, 1976 James Washington, Oklahoma State, 2015
۷ ئ	James vvasimytun, Uklahoma State, 2015
3	Eric Ward, Texas Tech, 2012
	Josh Lenz, Iowa State, 2012
	Manuel Johnson, Oklahoma, 2008
3	Todd Watkins, BYU, 2005
3	Jonathan Fields, Northwestern, 2004
3	Dennis Northcutt, Arizona, 1999
	Raymond Bonner, Baylor, 1992
	Michael Grant, Houston, 1990
	Manny Hazard, Houston, 1989
<u> </u>	IVIGITITY FIGZGIU, FIOUSTOII, 1303

\_\_ Ansel Cole, Texas Tech, 1985 \_Alton Baldwin, Arkansas, 1945

INDIVIDUAL RUSHING \_\_\_\_\_

1.	41.7	Vincent Brown, San Diego State, 2010
2.	41.2	(4-for-167 yards) Manuel Johnson, Oklahoma, 2008
3.	38.7	(5-for-206 yards) Brandon Middleton, Houston, 2003
4.	38.6	(6-for-232 yards) Tom Scott, Washington, 1971
	38.6	(3-for-116 yards) Mark Zeno, Tulane, 1986
		(3-for-116 yards)
IN	DIVID	UAL TOTAL OFFENSE
	AYS-GAI	
1.	/8	David Klingler, Houston, 1991 Stoney Case, New Mexico, 1994
		Jimmy Klingler, Houston, 1992
4.	69	Brett Basanez, Northwestern, 2004
5.	67	Andre Ware, Houston, 1989
6.	65	Bryce Petty, Baylor, 2014
/. 0	64	Geno Smith, West Virginia, 2012 David Klingler, Houston, 1990
0.	63	Tom Muecke, Baylor, 1984
		NSE YARDS-GAME
1.	625	David Klingler, Houston, 1990
2.	5/8	Kevin Kolb, Houston, 2003 Brett Basanez, Northwestern, 2004
٥. 4	533	Brett basanez, Northwestern, 2004 Bryce Petty, Baylor, 2014
5.	509	John Beck, BYU, 2005
6.	507	Andre Ware, Houston, 1989 Terrence Jones, Tulane, 1986
7.	484	Terrence Jones, Tulane, 1986
8.	479	Sean Covey, BYU, 1988
9.	464	Stoney Case, New Mexico, 1994
10.	435	Sonny Cumbie, Texas Tech, 2004
		NS RESPONSIBLE FOR—GAME Seth Doege, Texas Tech, 2012
		David Klingler, Houston, 1990
3.		Bryce Petty, Baylor, 2014
	6	Andre Ware, Houston, 1989
5.	5	Robert Griffin III, Baylor, 2011
	5.	John Beck, BYU, 2005
		Richard Irvin, Tulane, 2004
	5 5	Darrrell Hackney, UAB, 2004
	5	Kevin Kolb, Houston, 2003 Billy Joe Tolliver, Texas Tech, 1985
	5	Billy Taylor, Texas Tech, 1977
		NS SCORED-GAME
	5	Billy Taylor, Texas Tech, 1977 many times
IN	DIVID	UAL KICKING
FIF	I D GOAI	S ATTEMPTED-GAME
		Brian Huffman, Northwestern, 2004
	6	Stu Crum, Tulsa, 1980
3.	5	five different players
		S MADE-GAME
1.	5	Quinn Sharp, Oklahoma State, 2012
2	5.	Kendall Trainor, Arkansas, 1988
ა.	4	four different players, last: Jack Cantele, Kansas State, 2013
PAT	IS ATTE	MPTED-GAME
	10	Alex Trlica, Texas Tech, 2004
	10	Billy Schott, Texas, 1974
3.	9	many times
PA	TS MADE	-GAME
1.	10	Alex Trlica, Texas Tech, 2004 Billy Schott, Texas, 1974 three different players, last:
3	IU . a	DIIIY SCROTT, IEXAS, 19/4
J.	5	Scott Slater Tayas A & M 1986

### **LONGEST PLAYS (ALL-TIME)**

### TCU'S LONGEST PLAYS

TCU	3 LUI	IGEST PLAYS
RUSHII	NG	
1	89	LaDainian Tomlinson vs. UTEP, 2000 LaDainian Tomlinson vs. San Jose St., 1999
	89	La Dainian Tomlinson vs. San Jose St., 1999
3	87	Andre Davis vs. New Mexico, 1994
4	86	Aaron Green vs. Kansas State, 2015
5	82	Cy Leland vs. Abilene Christian, 1930
		Kenneth Davis vs. North Texas, 1984
0		Tony Jeffery vs. Houston, 1987
8	81	Tony Jeffery vs. Tulane, 1986 Corey Connally vs. Houston, 200
9	80	Corey Connany vs. Houston, 200 La Dainian Tomlinson vs. Tulsa, 1999
		Curtis Modkins vs. New Mexico, 1992
		Tony Jeffery vs. Baylor, 1987
	80	Marcus Gilbert vs. Auburn, 198
	80	Ken Wineburg vs. Kansas, 1950
	80	Jim Swink vs. Kansas, 1959
PASSIN		Scott Ankrom to James Maness
		vs. Rice, 1984  Brandon Hassell to Reggie Harrell
		vs. Arizona, 2003
J	34	vs. West Virginia, 2012
4	93	Andy Dalton to Josh Boyce
		vs. Utah, 2010
		Trevone Boykin to Deante' Gray vs. Texas Tech, 2014
6	89	Max Knake to Jimmy Oliver vs. Texas Tech, 1994
7	88	Leon Clay to Kyle McPherson vs. Arkansas, 1990
	88	Matt Vogler to Kyle McPherson vs. Houston, 1990
9	86	Bram Kohlhausen to KaVontae Turpii vs. Oklahoma, 201
	86	Vs. Oklahoma, 2019 Leon Clay to Stephen Shipley vs. Air Force, 1989
11	84	Trevone Boykin to Josh Doctson
	84	vs. Oklahoma State, 2014 Marcus Jackson to Aaron Brown
	84	vs. Baylor, 200 Jeff Ballard to Michael DePriest
14	82	vs. Iowa State, 2009 Tye Gunn to Michael DePriest
	82	vs. Northwestern, 200 Steve Stamp to Stanley Washingtor
		vs. Texas Tech, 198
	RETURNS	
		Jim Shofner vs. Ohio State, 195
	~~	Danny Colbert vs. Oklahoma St., 197
3.	89	
3	89	La Var Veale vs. Nevada 200
3 4	89 85	La Var Veale vs. Nevada, 200
3 4 5	89 85 83	La Var Veale vs. Nevada, 200 Jim Lucas vs. Rice, 194
3 4 5	89 85 83 81	LaVar Veale vs. Nevada, 200 Jim Lucas vs. Rice, 194 _ KaVontae Turpin vs. South Dakota State, 201
3 4 5 6 8.	89 85 83 81 71	La Var Veale vs. Nevada, 200 Jim Lucas vs. Rice, 194 Ka Vontae Turpin vs. South Dakota State, 201 Linzy Cole vs. Texas Tech, 196 Jeremy Kerley vs. SMU. 200
3 4 5 6	89 85 83 81 71 70	LaVar Veale vs. Nevada, 200 Jim Lucas vs. Rice, 194 KaVontae Turpin vs. South Dakota State, 201 Linzy Cole vs. Texas Tech, 196 Jeremy Kerley vs. SMU, 200 Deante' Gray vs. Grambling State, 201
3 4 5 6 8 9	89 85 83 81 71 70 70	LaVar Veale vs. Nevada, 200 Jim Lucas vs. Rice, 194 KaVontae Turpin vs. South Dakota State, 201 Linzy Cole vs. Texas Tech, 196 Jeremy Kerley vs. SMU, 200 Deante' Gray vs. Grambling State, 201 Phillip Epps vs. Texas Tech, 198
3 4 5 6 9	89	LaVar Veale vs. Nevada, 200  Jim Lucas vs. Rice, 194:  KaVontae Turpin vs. South Dakota State, 201:  Linzy Cole vs. Texas Tech, 196:  Jeremy Kerley vs. SMU, 200:  Deante' Gray vs. Grambling State, 201:  Phillip Epps vs. Texas Tech, 198  RNS  Charles Casper vs. Texas, 193:
3 4 5 6 9	89	LaVar Veale vs. Nevada, 200 Jim Lucas vs. Rice, 194: KaVontae Turpin vs. South Dakota State, 201 Linzy Cole vs. Texas Tech, 196 Jeremy Kerley vs. SMU, 200: Deante' Gray vs. Grambling State, 201: Phillip Epps vs. Texas Tech, 198  Charles Casper vs. Texas, 193: B.J. Catalon vs. LSU, 201:
3 4 5 6 9	89 85 83 81 81 71 71 70 70 70 70 105 100 100 100 1	LaVar Veale vs. Nevada, 200 Jim Lucas vs. Rice, 194 KaVontae Turpin vs. South Dakota State, 201 Linzy Cole vs. Texas Tech, 196 Jeremy Kerley vs. SMU, 200 Deante' Gray vs. Grambling State, 201 Phillip Epps vs. Texas Tech, 198 RNS Charles Casper vs. Texas, 193 B.J. Catalon vs. LSU, 201 Cory Rodgers vs. BYU, 200
3 4 5 6 9		LaVar Veale vs. Nevada, 200
3 4 5 6 9		LaVar Veale vs. Nevada, 200
3 4 5 6 9		LaVar Veale vs. Nevada, 200 Jim Lucas vs. Rice, 194: KaVontae Turpin vs. South Dakota State, 201 Linzy Cole vs. Texas Tech, 196 Jeremy Kerley vs. SMU, 200: Deante' Gray vs. Grambling State, 201: Phillip Epps vs. Texas Tech, 198  Charles Casper vs. Texas, 193: B.J. Catalon vs. LSU, 201: Cory Rodgers vs. BYU, 200: La Tarence Dunbar vs. SMU, 200: Frank Horak vs. Texas Tech, 196: Phillip Epps vs. Rice, 197:
3 4 5 6 8 9 KICKOF 1 2		LaVar Veale vs. Nevada, 200 Jim Lucas vs. Rice, 194: KaVontae Turpin vs. South Dakota State, 201 Linzy Cole vs. Texas Tech, 196 Jeremy Kerley vs. SMU, 200: Deante' Gray vs. Grambling State, 201: Phillip Epps vs. Texas Tech, 198  Charles Casper vs. Texas, 193: B.J. Catalon vs. LSU, 201: Cory Rodgers vs. BYU, 200: La Tarence Dunbar vs. SMU, 200: Frank Horak vs. Texas Tech, 196: Phillip Epps vs. Rice, 197: Carl Knox vs. Oklahoma A&M, 194
3 4 5 6 9 <b>KICKOF</b> 1 2		LaVar Veale vs. Nevada, 200

IN	TERCEPTION	I RETURNS
1.	99	Quincy Butler vs. Southern Miss, 2004
2	85	Falanda Newton vs. Houston 1986
3.	83	Lyle Blackwood vs. Washington, 1971
4.	82	Lyle Blackwood vs. Washington, 1971Anthony Hickman vs. New Mexico, 1991
5.	80	Billy Fondren vs. Texas, 1968
6.	78	Billy Fondren vs. Texas, 1968 LaVar Veale vs. Tulsa, 1998
7.	77	Paul Llewellyn vs. Bowling Green, 1988
8.	75	Rico Wesley vs. Baylor, 1992
	75	Paul Llewellyn vs. Bowling Green, 1988 Rico Wesley vs. Baylor, 1992 Dennis McGehee vs. Nebraska, 1975
10.	70	Darryl Lowe vs. Nebraska, 1975
FUI	MBLE RETU	RNS
1.	95	Larry Terrell vs. Rice, 1959 Charlie Owens vs. Texas A&M, 2001
2.	89	Charlie Owens vs. Texas A&M, 2001
3.	80	Robert Lyles vs. Texas, 1983 Curtis Fuller vs. Colorado St., 1998
4.	65	Curtis Fuller vs. Colorado St., 1998
5.	60	Blair Cherry vs. Rice, 1923
6.	58	Marvin Lasater vs. Rice, 1958
7.	56	Marvin Lasater vs. Rice, 1958 Josh Carraway vs. Baylor, 2015
8.	55	Reginald Cottingham vs. Texas, 1980
	LD GOALS	
1.	57	Jaden Oberkrom vs. West Virginia, 2015
	57	Michael Reeder vs. UTEP, 1996Jaden Oberkrom vs. Kansas State, 2013
3.	56	Jaden Oberkrom vs. Kansas State, 2013
	56	Steve Mormon vs. Oregon, 1977
5.	53	Steve Mormon vs. Oregon, 1977 Jaden Oberkrom vs. Minnesota, 2015
	53	Jaden Oberkrom vs. Michigan State, 2012
7.	52	Peter LoCoco vs. Wyoming, 2005
	52	Michael Reeder vs. Kansas, 1996
	52	Michael Reeder vs. UTEP 1997
	52	Ken Ozee vs. Texas, 1982
	52	Greg Porter vs. Utah State, 1981
12.	51	Greg Porter vs. Utah State, 1981 Chris Manfredini, vs. Wyoming, 2007
		Michael Reeder vs. UTEP, 1996
	51	Jeff Wilkinson vs. Houston, 1992
	51	Ken Ozee vs. Baylor, 1982
16	50	Jaden Oberkrom vs. Kansas State, 2015
		Jaden Oberkrom vs. Iowa State, 2012
	50	Ross Evans vs. New Mexico, 2008
	50	Nick Browne vs. Vanderbilt, 2003
	50	Nick Browne vs Cincinnati, 2002
	50	Nick Browne vs. Louisville, 2001
	50	Chris Kaylakie vs. Vanderhilt 1998
	50	Ken Ozee vs. SMII 1982
	50	Ken Ozee vs. SMU, 1982 Steve Mormon vs. Baylor, 1977
	50	Berl Simmons vs. Texas Tech, 1971
DII	NTING	
		Carl Knov ve Oklahoma A S.M 1047
		Carl Knox vs. Oklahoma A&M, 1947
۷.	83	Sammy Baugh vs. SMU, 1934
3.	82	Jim Fauver vs. Kansas, 1964
4.		Joey Biasatti vs. Nevada, 2000
_	/9	Cameron Young vs. Texas, 1977
6.	/8	Grassy Hinton vs. Abilene Christian, 1930 Carl Knox vs. Texas, 1946 Chris Becker vs. Baylor, 1986
I.		Carl Knox vs. lexas, 1946
_	77	Chris Becker vs. Baylor, 1986
9.	74	Royce Huffman vs. North Carolina, 1997
		James Gargus vs. Houston, 1983

OPF	PONENT	Γ'S LONGEST PLAYS
RUSH	IING	
		Chris Gilbert, Texas, 1967
2	95	Greg Hill, Texas A&M, 1993
3	93	King Hill, Rice, 1957 Darrell Smith, Texas A&M, 1976
4	90	Darrell Smith, Texas A&M, 1976
	90	Donnie Anderson, Texas Tech, 1964
6	87	Isaac Wallace, South Dakota State, 2016
7	82	Terry Orr, Texas, 1984
PASS		
1	97	Kevin O'Connell to Chaz Shilens,
		San Diego State, 2007
2	95	Fred Mortenson to John Jefferson,
		Arizona State, 1975Doug Samuels to Eric McPherson,
3	89	
	00	Utah State, 1981
	89	Joe Jack Pearce to Raymond Reeves,
-	00	Baylor, 1931Rodney Allison to Brian Nelson,
o	00	Rouney Allison to Brian Nelson, Texas Tech, 1976
e	07	Jimmy Williams to Derek Russell,
0	0/	Arkansas, 1988
		Arkansus, 1900
	RETURNS	
		Josh Stewart, Oklahoma State, 2013
2		Lawrence Elkins, Baylor, 1962
	92	Fred Jacobs, Rice, 1942
4	89	Jerry Levias, SMU, 1968
5	87	Sam Simmons, Northwestern, 1999
6	84	La Douphyous Mc Calla, Rice, 1997
	84	Leonard Harris, Texas Tech, 1983
	84	Arthur Whittington, SMU, 1974
	OFF RETUR	
1	100	Fred Smith, Tulane, 2003
	100	Jason Wright, Northwestern, 2002
3	99	Carl Swierc, Rice, 1973
	99	Macon Hughes, Rice, 1970
5	98	Carl Swierc, Rice, 1973 Macon Hughes, Rice, 1970 DeVondrick Nealy, Iowa State, 2013
	98	Kim Phillips, North Texas, 1986
INTE	RCEPTION	RETURNS
1	100	Bill Hobbs, Texas A&M, 1967
2	99	Joe Joiner, Baylor, 1945
3	97	Kenny Bryant, Oregon, 1977
4.	95	David Verner, Oklahoma State, 1993

#### **FIELD GOALS** \_ 57 \_

56

PUN	TING	
1	81	Dave Sherer, SMU, 1957
2	80	Clinton Parsons, Rice, 1990

\_ Howard Fields, Baylor, 1979

Ryan Harrison, Air Force, 2007

\_ Mike Dean, Texas, 1974 Ken Vinyard, Texas Tech, 1966 \_ Aaron Elling, Wyoming, 1998

### **MISCELLANEOUS RECORDS (ALL-TIME)**

### SINGLE-GAME SCORING \_\_\_\_\_

POI	INTS SCO	RED
1.	82 _	vs. Texas Tech, 2014 (82-27)
2.	70 _	vs. Stephen F. Austin, 2015 (70-7)
3.	69 _	vs. New Mexico, 2011 (69-0)
4.	68 _	vs. Austin College, 1932 (68-0)
5.	67 _	vs. Stephen F. Austin, 2008 (67-7)
6.	66 _	vs. New Mexico, 2010 (66-17)
7.	62 _	at Baylor, 2016 (62-22)
	62 _	vs. Tennessee Tech, 2010 (62-7)
	62 _	vs. Houston, 2003 (62-55)
	62 _	vs. SMU, 2000 (62-7)
	62 _	vs. Utah State, 1984 (62-18)
	62 _	vs. Abilene Christian, 1930 (62-0)

PUINI	SALLUWED	
1	81	vs. Texas, 1974 (16-81)
2	74	vs. Texas A&M, 1986 (10-74)
3	72	vs. Texas, 1915 (0-72)
4	70	vs. Texas Tech, 2004 (35-70)
5	69	vs. Texas, 1969 (7-69)
6	66	vs. Penn State, 1971 (14-66)
7	64	vs. Nebraska, 1976 (10-64)
8	63	vs. Texas Tech, 1985 (7-63)
	63	vs. Houston, 1978 (6-63)
	63	vs. Centre College, 1920 (7-63)

POIN	TS-COMBINED	
1	119	at Baylor, 2014 (58-61)
2	117	vs. Houston, 2003 (62-55)
3	109	vs. Texas Tech, 2014 (82-27)
	109	vs. Texas Tech, 2012 (53-56, 3ot)
5	107	at Texas Tech, 2015 (55-52)
6	105	vs. Texas Tech, 2004 (35-70)
7	101	vs. BYU (OT), 2005 (51-50)
8	100	vs. South Dakota, 2016 (59-41)
9	98	vs. Oklahoma, 2016 (46-52)
	98	vs. Baylor, 2011 (48-50)
11	97	at Kansas State, 2015 (52-45)
	97	vs. Texas, 1974 (16-81)
13	95	vs. Houston, 1992 (46-49)
14	94	vs. Houston, 1991 (49-45)

LANGEST MANGIN VICTORY			
1	69	vs. New Mexico, 2011 (69-0)	
2	68	vs. Austin College, 1932 (68-0)	
3	63	vs. Stephen F. Austin, 2015 (70-7)	
4	62	vs. Abilene Christian, 1930 (62-0)	
5	61	vs. Daniel Baker, 1929 (61-0)	
6	60	vs. Stephen F. Austin, 2008 (67-7)	
7	59	vs. Austin College, 1917 (59-0)	
	59	vs. Deaf & Dumb Inst., 1908 (59-0)	
9	56	at SMU, 2014 (56-0)	
	56	vs. Grambling State, 2012 (56-0)	
11	55	vs. Texas Tech, 2014 (82-27)	
	55	vs. Tennesee Tech, 2010 (62-7)	
	55	vs SMII 2000 (62-7)	

\_\_ vs. Daniel Baker, 1932 (55-0)

### **LARGEST MARGIN DEFEAT**

I ADDECT MADDIN VICTORY

1	_ 72 _	vs. Texas, 1915 (0-72)
2	_ 65_	vs. Texas, 1974 (16-81)
3	_ 64_	vs. Texas A&M, 1986 (10-74)
4	_ 62	vs. Texas, 1969 (7-69)
	62	vs. Ohio State, 1969 (0-62)
6	_ 58_	vs. Penn State, 1978 (0-58)
	58_	vs. Texas, 1970 (0-58)
8	_ 57 _	vs. Houston, 1978 (6-63)
9	_ 56	vs. Texas A&M, 1993 (3-59)
	56	vs. Texas Tech, 1985 (7-63)

WINS/LOSSES	
UNDEFEATED AND UNTIED TEAM	
12010	
21938	11-0-0
UNDEFEATED BUT TIED TEAMS	
11932	10-0-
21929	
31899	0-0-
LONGEST UNDEFEATED STREAK	
1 20	1928-30
VICTORIES-SEASON	
1 13 2 12	2010
2 12 3 11 1938, 2003, 2005, 2	1935, 2009, 2014
4 10 1938, 2003, 2005, 2	
4 10 1.	332, 1333, 2000, 2002
LOSSES-SEASON	
1 11 2 10	1976
2 10	1975, 1980, 1997
LONGEST WINNING STREAM	
LONGEST WINNING STREAK	2014 1
1 16	2014-13
LONGEST LOSING STREAK	
1 20	1974-75
LONGEST HOME WINNING STREAK	
1 22	2007-1
2 13	2001-03
13	2014-presen
LONGEST ROAD NON-LOSING STREA	7K
1 14	1928-3
LONGEST HOME NON-WINNING STR	
1 16	1977-80
LONGEST ROAD NON-WINNING STR	EAV
	1973-77
1 22	1375-77
SHUTOUTS-SEASON	
1 9	1930
1 9 2 7	1931, 1932, 1936
SHUTOUTS SUFFERED-SEASON	
1 5	
2 4	1030, 1919, 1924, 1947
CONSECUTIVE SHUTOUTS	
1 6	1930
CONSECUTIVE SHUTOUTS SUFFERE	D
1 10	4000 00

\_1898-03

### ATTENDANCE \_\_\_\_\_

HOME ATTENDANCE-SEASON TO	TAL
1316,179	2016
2313,036	
3 280,604	
4 276,281	2012
5261,587	2013
6 254,797	2010
7 252,209	2011*

HOIVIE AT TEINDAINGE-SEASON AVENAGE	
1 46,767	_ 2015
2 46,047	_ 2012
3 45,168	_ 2016
4 44,719	_ 2014
5 43,598	_ 2013
6 42,466	_ 2010
7 38,187	2009

\*Limited capacity of 32,000 due to Amon G. Carter Stadium renovation; BYU-TCU at Cowboys Stadium in Arlington included in home figures (50,094).

## **TEAM BOWL RECORDS (ALL-TIME)**

1	SCORED	0 0010 Al D
2	4/	vs. Oregon, 2016 Alamo Bov vs. Ole Miss, 2014 Peach Bov
3.	37	vs. Northern Illinois, 2006 Poinsettia Bov
4.	31	vs. Louisiana Tech, 2011 Poinsettia Boy
	31	vs. Boise State, 2003 Fort Worth Box
	ALLOWED	0 . 0
1	63 	vs. Centre College, 1921 Fort Worth Dixie Class vs. Oregon, 2016 Alamo Bo
		vs. Georgia, 1942 Orange Boy
4.	34	vs. Boise State, 2003 Fort Worth Bo
	34	vs. Oklahoma A&M, 1945 Cotton Bo
	OWNS SCORED	01.45
1	6	vs. Ole Miss, 2014 Peach Bo vs. Oregon, 2016 Alamo Bo
۷	ე 5	vs. Northern Illinois, 2006 Poinsettia Bo
4.		vs. Louisiana Tech, 2011 Poinsettia Bo
	4	vs. Boise State, 2003 Fort Worth Bo
	4	vs. USC, 1998 Sun Bo
	4	vs. Syracuse, 1957 Sun Bo
	4	vs. Georgia, 1942 Orange Bo
OFFEN	ISE	
OFFENSI	VE PLAYS	
		vs. Oregon, 2016 Alamo Bo
		vs. Boise State, 2008 Poinsettia Bo
3	86	vs. Boise State, 2003 Fort Worth Bo
4	80	vs. Louisiana Tech, 2011 Poinsettia Bo vs. Colorado State, 2002 Liberty Bo
	00	vs. Colorado State, 2002 Liberty Bo
	FFENSE YARDS 545	vs. Oregon, 2016 Alamo Bo
2	494	vs. Boise State, 2003 Fort Worth Bo
3	456	vs. Northern Illinois, 2006 Poinsettia Bo
4	423	vs. Ole Miss, 2014 Peach Bovs. Iowa State, 2005 Houston Bovs.
J	410	vs. Iowa State, 2005 Houston Bo
IRST DO		
1	28	vs. Boise State, 2008 Poinsettia Bo
2	2/	vs. Oregon, 2016 Alamo Bo
J	26 24	vs. Boise State, 2003 Fort Worth Bovs. Ole Miss. 2014 Peach Bovs.
		vs. Northern Illinois, 2006 Poinsettia Bo
PASSI	NC	
AJJI		
		vs. Oregon, 2016 Alamo Bo
		vs. oregon, zoro Alamo Bo
1	275	vs. Iowa State, 2005 Houston Bo
1 2	275 272	vs. Iowa State, 2005 Houston Bovs. Boise State, 2009 Fiesta Bo
1 2 3.	272	vs. Boise State, 2009 Fiesta Bo
1 2 3 4	272 258	vs. Boise State, 2009 Fiesta Bo vs. Northern Illinois, 2006 Poinsettia Bo
1 2 3 4 5	272 258 249 TEMPTS	vs. Boise State, 2009 Fiesta Bo vs. Northern Illinois, 2006 Poinsettia Bo vs. Houston, 2007 Texas Bo
1 2 3 4 5 PASS AT	272 258 249 TEMPTS 47	vs. Boise State, 2009 Fiesta Bo vs. Northern Illinois, 2006 Poinsettia Bo vs. Houston, 2007 Texas Bo vs. Oregon, 2016 Alamo Bo
1 2 3 4 5 PASS AT	272 258 249 TEMPTS 47 44	vs. Northern Illinois, 2006 Poinsettia Boi vs. Houston, 2007 Texas Boi vs. Oregon, 2016 Alamo Boi vs. Boise State, 2009 Fiesta Boi
1 2 3 4 5 PASS AT 1 2 3	272 258 249 TEMPTS 47 44 37	vs. Boise State, 2009 Fiesta Bo vs. Northern Illinois, 2006 Poinsettia Bo vs. Houston, 2007 Texas Bo vs. Oregon, 2016 Alamo Bo vs. Boise State, 2009 Fiesta Bo vs. Ole Miss, 2014 Peach Bo
1 2 3 4 5 PASS AT 1 2 3 4	272 258 249 TEMPTS 47 44 37 36	vs. Boise State, 2009 Fiesta Bo vs. Northern Illinois, 2006 Poinsettia Bo vs. Houston, 2007 Texas Bo vs. Oregon, 2016 Alamo Bo vs. Boise State, 2009 Fiesta Bo vs. Ole Miss, 2014 Peach Bo vs. Boise State, 2008 Poinsettia Bo
1		vs. Boise State, 2009 Fiesta Boi vs. Northern Illinois, 2006 Poinsettia Boi vs. Houston, 2007 Texas Boi vs. Oregon, 2016 Alamo Boi
2		vs. Boise State, 2009 Fiesta Bo vs. Northern Illinois, 2006 Poinsettia Bo vs. Houston, 2007 Texas Bo vs. Oregon, 2016 Alamo Bo vs. Boise State, 2009 Fiesta Bo vs. Ole Miss, 2014 Peach Bo vs. Boise State, 2008 Poinsettia Bo vs. Iowa State, 2005 Houston Bo vs. Oregon, 2016 Alamo Bo
1		vs. Boise State, 2009 Fiesta Bo vs. Northern Illinois, 2006 Poinsettia Bo vs. Houston, 2007 Texas Bo vs. Oregon, 2016 Alamo Bo vs. Boise State, 2009 Fiesta Bo vs. Ole Miss, 2014 Peach Bo vs. Boise State, 2008 Poinsettia Bo vs. Iowa State, 2005 Houston Bo vs. Oregon, 2016 Alamo Bo vs. Oregon, 2016 Alamo Bo vs. Ole Miss, 2014 Peach Bo
1		vs. Boise State, 2009 Fiesta Bo vs. Northern Illinois, 2006 Poinsettia Bo vs. Houston, 2007 Texas Bo vs. Oregon, 2016 Alamo Bo vs. Boise State, 2009 Fiesta Bo vs. Ole Miss, 2014 Peach Bo vs. Boise State, 2008 Poinsettia Bo vs. Iowa State, 2005 Houston Bo vs. Oregon, 2016 Alamo Bo vs. Oregon, 2016 Alamo Bo vs. Ole Miss, 2014 Peach Bo vs. Boise State, 2009 Fiesta Bo
1		vs. Boise State, 2009 Fiesta Bo vs. Northern Illinois, 2006 Poinsettia Bo vs. Houston, 2007 Texas Bo vs. Oregon, 2016 Alamo Bo vs. Boise State, 2009 Fiesta Bo vs. Ole Miss, 2014 Peach Bo vs. Boise State, 2008 Poinsettia Bo vs. Iowa State, 2005 Houston Bo vs. Oregon, 2016 Alamo Bo vs. Oregon, 2016 Alamo Bo vs. Ole Miss, 2014 Peach Bo vs. Boise State, 2009 Fiesta Bo vs. Houston, 2007 Texas Bo
1		vs. Boise State, 2009 Fiesta Bo vs. Northern Illinois, 2006 Poinsettia Bo vs. Houston, 2007 Texas Bo vs. Oregon, 2016 Alamo Bo vs. Boise State, 2009 Fiesta Bo vs. Ole Miss, 2014 Peach Bo vs. Boise State, 2008 Poinsettia Bo vs. Iowa State, 2005 Houston Bo vs. Oregon, 2016 Alamo Bo vs. Oregon, 2016 Alamo Bo vs. Ole Miss, 2014 Peach Bo vs. Boise State, 2009 Fiesta Bo

RUSHING		
1	314	vs. USC, 1998 Sun Bov vs. Boise State, 2003 Fort Worth Bov
2	280	vs. Boise State, 2003 Fort Worth Boy
		vs. Boise State, 2008 Poinsettia Bov
4	233	vs. Mississippi, 1956 Cotton Bov
ARRIES	61	vs. USC, 1998 Sun Bov
2	01 57	vs. Boise State, 2003 Fort Worth Box
		vs. Mississippi, 1956 Cotton Boy
		vs. Colorado State, 2002 Liberty Bo
PUNTI	ING	
UNTS		
	14	vs. LSU, 1936 Sugar Bo
HINITING	AVERAGE	
		vs. Texas A&M, 2001 galleryfurniture.com Bo
PENAI	LTIES	
ENALTIE		
		vs. Iowa State, 2005 Houston Bo
2.	11	vs. Houston, 2007 Texas Bo
	11	vs. Texas A&M, 2001 galleryfurniture.com Bo
4		vs. Colorado State, 2002 Liberty Bo
ENALTY	YARDS	
1	134	vs. Iowa State, 2005 Houston Bo
		vs. Texas A&M, 2001 galleryfurniture.com Bo
3	85	vs. Houston, 2007 Texas Bo
4	83	vs. Oregon, 2016 Alamo Bo
5	80	vs. Mississippi, 1956 Cotton Bo
	80	vs. East Carolina, 1999 Mobile Alabama Bo
	80	vs. Northern Illinois, 2006 Poinsettia Bo
EFEN	ISE	
	YARDS RUSHING BY A	
1	23	vs. USC, 1998 Sun Bo
		vs. Northern Illinois, 2006 Poinsettia Bo
3	16	vs. East Carolina, 1999 Mobile Alabama Bo
	YARDS PASSING BY A	
l	8	vs. Kentucky, 1952 Cotton Bo
		vs. Colorado State, 2002 Liberty Bo vs. Carnegie Tech, 1939 Sugar Bo
J		vs. Carnegie lech, 1939 Sugar Bo vs. LSU, 1936 Sugar Bo
5		
6.		vs. Northern Illinois, 2006 Poinsettia Bo
	TOTAL OFFENSE YARD	
1	60	vs. Northern Illinois, 2006 Poinsettia Bo
2	101	vs. LSU, 1936 Sugar Bo
2		vs. Ole Miss, 2014 Peach Bo
	139	vs. Colorado State, 2002 Liberty Bo
4	100	vs. Carnegie Tech, 1936 Sugar Bo

### **INDIVIDUAL BOWL RECORDS (ALL-TIME)**

OFFENSE	
TOTAL OFFENSE YARDS	COMPLETIONS
1 396 Bram Kohlhausen vs. Oregon, 2016 Alamo Bowl	1 28 Bram Kohlhausen vs. Oregon, 2016 Alamo Bowl
1 396 Bram Kohlhausen vs. Oregon, 2016 Alamo Bowl 2 281 Andy Dalton vs. Boise State, 2008 Poinsettia Bowl	2 25Andy Dalton vs. Boise State, 2009 Fiesta Bowl
3 277 Jeff Ballard vs. Northern Illinois, 2006 Poinsettia Bowl	3 22 Trevone Boykin vs. Ole Mlss, 2014 Peach Bowl
4 275 Jeff Ballard vs. Iowa State, 2005 Houston Bowl	22Andy Dalton vs. Boise State, 2008 Poinsettia Bowl
5 270 Brandon Hassell vs. Boise State, 2003 Fort Worth Bowl	5 21Andy Dalton vs. Houston, 2007 Texas Bowl
6 266Andy Dalton vs. Houston, 2007 Texas Bowl	21
7 247 Andy Dalton vs. Wisconsin, 2011 Rose Bowl	
8 238 Tevone Boykin vs. Michigan State, 2012 Buffalo Wild Wings Bowl	RECEIVING
9 237Casey Pachall vs. Louisiana Tech, 2011 Poinsettia Bowl	
10 233 Davey O'Brien vs. Carnegie Tech, 1939 Sugar Bowl	RECEPTIONS
	1 9 Shaun Nixon vs. Oregon, 2016 Alamo Bowl
OFFENSIVE PLAYS	2 7 Earl Clark vs. Carnegie Tech,1939 Sugar Bowl
1 56 Bram Kohlhausen vs. Oregon, 2016 Alamo Bowl	7 Adrian Madise vs. Texas A&M, 2001 galleryfurniture.com Bowl
2 51Andy Dalton vs. Boise State, 2008 Poinsettia Bowl	4 6 Josh Doctson vs. Ole Miss, 2014 Peach Bowl
3 49 Jeff Ballard vs. Iowa State, 2005 Houston Bowl	6 Jeremy Kerley vs. Wisconsin, 2011 Rose Bowl
4 45 Brandon Hassell vs. Boise State, 2003 Fort Worth Bowl	6Walter Bryant vs. Boise State, 2008 Poinsettia Bowl
5 44 Kyle Hicks vs. Georgia, 2016 Liberty Bowl	6Reggie Harrell vs. Boise State, 2003 Fort Worth Bowl
6 42 Trevone Boykin vs. Michigan State, 2012 Buffalo Wild Wings Bowl	6 Quentily Harmon vs. Northern Illinois, 2006 Poinsettia Bowl
	dantily harmon vs. Northern limited, 2000 for listeria bove
CCODING	RECEIVING YARDS
SCORING	1 107 Reggie Harrell vs. Boise State, 2003 Fort Worth Bowl
	2 97 Michael De Priest vs. Iowa State, 2005 Houston Bowl
POINTS SCORED	3. 94 Quentily Harmon vs. Northern Illinois, 2006 Poinsettia Bowl
1 18Jeff Ballard vs. Northern Illinois, 2006 Poinsettia Bowl	4 91Josh Boyce vs. Michigan State, 2012 Buffalo Wild Wings Bowl
2 16 L.D. Meyer vs. Marquette, 1937 Cotton Bowl	5 90 James Maness vs. West Virginia, 1984 Bluebonnet Bowl
16 Bruce Alford vs. Georgia, 1942 Orange Bowl	
16 Jim Swink vs. Mississippi, 1956 Cotton Bowl	
	PUNTING
TOUCHDOWNS SCORED	1 01111110
1 3 Jeff Ballard vs. Northern Illinois, 2006 Poinsettia Bowl	PUNTS
2 2 John Diarse vs. Georgia, 2016 Liberty Bowl	1 14Sammy Baugh vs. LSU, 1936 Sugar Bowl
2 Bram Kohlhausen vs. Oregon, 2016 Alamo Bowl	1 14Sanimy Badgii vs. E50, 1350 Sugai Bovvi
2 Josh Doctson vs. Ole Miss, 2014 Peach Bowl	PUNTING AVERAGE
2 Cory Rodgers vs. Boise St., 2003 Fort Worth Bowl	
2 La Dainian Tomlinson vs. Southern Miss, 2000 Mobile Bowl	1 49.8 Joey Biasatti vs. Texas A&M, 2001 galleryfurniture.com Bowl
2 La Dainian Tomlinson vs. East Carolina, 1999 Mobile Bowl	
2 Patrick Batteaux vs. USC, 1998 Sun Bowl	
2 Basil Mitchell vs. USC, 1998 Sun Bowl	RETURNS
2 L.D. Meyer vs. Marquette, 1937 Cotton Bowl	
2 Bruce Alford vs. Georgia, 1942 Orange Bowl	PUNT RETURNS
2 Jim Swink vs. Mississippi, 1956 Cotton Bowl	1 6 Brian Bonner vs. Northern Illinois, 2006 Poinsettia Bowl
RUSHING	PUNT RETURN YARDS  1 89 Brian Bonner vs. Northern Illinois, 2006 Poinsettia Bowl
nooning	i 03 blian boilie vs. Not tien limitos, 2000 i onisetta bovvi
RUSHING YARDS	KICKOFF RETURNS
1 185 Basil Mitchell vs. USC, 1998 Sun Bowl	1 5 La Dainian Tomlinson vs. USC, 1998 Sun Bowl
2 124 La Dainian Tomlinson vs. East Carolina, 1999 Mobile Alabama Bowl	
3 118 La Dainian Tomlinson vs. Southern Miss, 2000 Mobile Alabama Bowl	KICKOFF RETURN YARDS
4 117Lonta Hobbs vs. Boise St., 2003 Fort Worth Bowl	1 91 La Dainian Tomlinson vs. USC, 1998 Sun Bowl 2 89La Tarence Dunbar vs. Texas A&M, 2001 galleryfurniture.com Bowl
5 115 Bobby Jack Floyd vs. Kentucky, 1952 Cotton Bowl	2 89La Tarence Dunbar vs. Texas A&M, 2001 galleryfurniture.com Bowl
CAPPIEC	INTERCEPTION RETURN VARRO
CARRIES	INTERCEPTION RETURN YARDS
136 LaDainian Tomlinson vs. East Carolina,1999 Mobile Alabama Bowl	1 50 Marvin Godbolt vs. Colorado State, 2002 Liberty Bowl
228LaDainian Tomlinson vs. Southern Miss,2000 Mobile Alabama Bowl	
28 Patrick Batteaux vs. USC, 1998 Sun Bowl	LONGEST INTERCEPTION RETURN
4 25Aaron Green vs. Oregon, 2016 Alamo Bowl	1 50 Marvin Godbolt vs. Colo. State, 2002 Liberty Bowl
5 23Lonta Hobbs vs. Boise St., 2003 Fort Worth Bowl	
PASSING	
PASSING YARDS	
1 351 Bram Kohlhausen vs. Oregon, 2016 Alamo Bowl	
2 275 Jeff Ballard vs. lowa State, 2005 Houston Bowl	
3 272Andy Dalton vs. Boise State, 2009 Fiesta Bowl	
4. 258 Jeff Ballard vs. Northern Illinois, 2006 Poinsettia Bowl	
5 249 Seri ballard vs. Northern illinois, 2006 Politsettia Bowl	
PASS ATTEMPTS	
1 45 Bram Kohlhausen vs. Oregon, 2016 Alamo Bowl	
244Andy Dalton vs. Boise State, 2009 Fiesta Bowl	
3 35 Andy Dalton vs. Boise State, 2008 Poinsettia Bowl	
4. 33 Jeff Ballard vs. Iowa State, 2005 Houston Bowl	
5 31 Trevone Boykin vs. Ole Miss, 2014 Chick-fil-A Peach Bowl	

### **TEAM SEASON RECORDS (PATTERSON ERA - 1998-PRES.)**

RUSI	HING YARDS	
	3,216	201
	3,114	
		200
	2,863	200
		201
	2,712	
	2,700	
	2,689	
	2,640	
	2,630	
ATTE	MPTS	
1.	659	2003
		200
		201
4.	595	200
		200
	588	
	574	
	561	
9		200
10		199
RIISI	HING TOUCHDOWN	s
	41	
	39	
		201
	35	200
	33	
6	32	200
0	32	
Q	30	200
	28	
		200
VΔRΓ	OS/RUSH	
1	5.36	
		201
	5.23	200
	5.20	201
	5.16	200
6	5.10	100
7	5.09	201
7 8	4.99	20°
7 8 9	4.99 4.85	20°
7 8 9	4.99	20 <sup>-</sup> 201 199
7 8 9 10	4.99 4.85	20 <sup>-</sup> 201 199
7 8 9 10 <b>YARI</b>	4.99 4.85 4.54 <b>DS/GAME</b> 275.6	201 201 199 200
7 8 9 10 <b>YARI</b>	4.99 4.85 4.54 DS/GAME	201 201 200
7 8 9 10 <b>YARI</b> 1 2	4.99 4.85 4.54 <b>DS/GAME</b> 275.6	20' 201 199 200 200 200 200 201
7 8 9 10 <b>YARI</b> 1 2 3	4.99 4.85 4.54 <b>DS/GAME</b> 275.6 247.4	200 201 199 200 200 201 199
7 8 9 10 <b>YARI</b> 1 2 3 4	4.99 4.85 4.54 <b>DS/GAME</b> 275.6 247.4 240.0	200 201 199 200 200 201 199 200
7 8 9 10 <b>YARI</b> 1 2 3 4 5	4.99 4.85 4.54 <b>DS/GAME</b> 275.6 247.4 240.0 239.5	200 201 199 200 200 201 199 200 199
7 8 9 10 <b>YARI</b> 1 2 3 4 5 6	4.99 4.85 4.54 <b>DS/GAME</b> 275.6  247.4  240.0  239.5  239.1	200 201 199 200 200 201 199 200 199 200
7 8 9 10 <b>YARI</b> 1 2 3 4 5 6 7	4.99 4.85 4.54 275.6 247.4 240.0 239.5 239.1 220.2 215.4	200 201 199 200 200 201 199 200 199 200 201
7 8 9 10 <b>YARI</b> 1 2 3 4 5 6 7 8	4.99 4.85 4.54 <b>DS/GAME</b> 275.6  247.4  240.0  239.5  239.1  220.2  215.4	200 201 199 200 200 201 199 200 201 201 201

o (r PAS	SING	
ATTE	MPTS	
1	529	
2	517	2015
		2016
	443	
	419	2013 2012
7. —	402 378	2012
/	370 271	2003
o	371 365	2000
10	352	2004
	PLETIONS 326	2015
۱	325	2013
2	295	2014
	259	
	240	
		2012
7.	231	2012
8.	218	2010
9.		2008
	216	2006
	ING YARDS	0045
j	4,517	2015
	4,240	
	3,486	
	3,075	
7	2,983 2,910	2010
,	2,881	2004
0	2,881	2007
10	2,823	2009
	ING TOUCHDOWNS	
1	39	
2	37	2014
	29	
	26	
	25	
6	24	2009
7	21	
		2016
9	16 16	2001
NTEI	RCEPTIONS	
	17	
2	13	
	15	2015
	14	2016
5	12	2012
	12	2007
	12	2001
_		1998
9		2014
	11 11	2005 2003
СОМЕ	PLETION PCT.	
	66.0	2011
2	65.9	2010
3	63.1	2015
	62.0	2009
	61.4	2014
	61.4	2006
	59.0	2012
	58.6	2016

58.6

58.5

58.5

2016

2008 2007

PASS EFFICIENCY 1 166.8	2010
2 157.8	
3 155.5	
4 154.1	2009
5 150.7	2000
5 150.7 6 147.7	2014
7 138.6	2012
8 138.4	2006
9 137.5	2004
10 131.4	
YARDS/ATTEMPT 1 9.0	2010
28.7	2015
8.7	2009
8.7	2000
5. 8.6	201
6 8.3	2003
7 8.0	2014
8.0	2004
97.9	
107.6	2012
/ARDS/COMPLETION 1 15.1	2000
214.5	2003
314.3	
414.0	
513.9	2015
613.7	2010
713.0	2014
13.0	2012
13.0	2011
l012.9	2006
12.9	2001
COMPLETIONS/GAME	2015
125.08	
225.00	
322.69 420.00	2010
5 19.92	2013
618.55	2007
7 18.23	
8 17.77	
9 17.42	2005
10 16.77	
/ARDS/GAME	
1347.5 2326.2	2015 2014
3. 268.2	2016
4264.5	
5236.5	2012
6 231.6	
7229.5	2010
	2013
8226.2 9221.6	

#### TOTAL OFFENSE **TOTAL OFFENSE YARDS** 2015 \_\_ 7,317 \_6,929 2014 6,199 2010 6,021 2016 2009 5,937 5,723 2011 5,581 2003 5,477 2008 5,310 2006 5,052 2012 **TOTAL OFFENSE YARDS/GAME** 2015 562 8 533 0 2014 476.8 2010 \_463.2 2016 456.7 2009 440.2 2011 430.7 2004 429.3 2003 \_\_ 421.3 2008 10. \_\_\_\_ 421.1 **TOTAL OFFENSE YARDS/PLAY** 1. \_\_\_\_\_6.79 2015 6.68 2014 6.66 2010 6.50 2011 6.45 2009 6.00 2000 5.84 2006 5.68 1999 2004 5.63 \_5.54 2003 **ALL-PURPOSE YARDS** 2015 \_8,499 8,387 2014 7,699 2010 7,661 2009 7,619 2011 7.353 2016 \_6,879 2007 6,873 2008 6,774 2003 \_ 6,510 2006 **ALL-PURPOSE YARDS/GAME** 2015 653.8 645.2 2014 592.2 2010 589.3 2009 2011 558.1 2004 565.6 2016 529.2 2007 \_528.7 2008 10. \_\_\_\_ 527.7

## **TEAM SEASON RECORDS** (PATTERSON ERA - 1998-PRES.)

TOTAL POINTS	
1 604	201
2 547	201
3 541	
4 531	201
5 498 6 437	200
	200
8 403	201
9 398	200
10 380 380	200
TOUCHDOWNS	
177	
	201
370	
	201 200
6 56	200
7 52	200
8 50	
50	200
1048	200
FIELD GOALS MADE 1 28	200:
223	200
322	201
22	
22	
6 21	
21	
8 18 9 17	201
	200
	200
FIELD GOAL ATTEMPTS	
1 34	
230	201
	200
	201
626	200 200
7 25	201
	201
	200
10 20	200
20 20	200
FIELD GOAL PCT.	
188.9	
	201 201
483.3	
582.4	
6 82.3	
781.5	
81.5	200
980.8	200
1080.0	200
PAT KICKS MADE  1 76	201
	201
	201
61	
	201
o bU	
	200
650 749	
650 749 847	
650 749	2009 2019 2009

		TEAN
	ICKS ATTEMPT	
1	77	2014
2.		2010
3	64	2011
4	62	2009
<del>4</del> . —	03	2003
5	01	2015
		2008
7	51	2000
8	49	2016
9.	47	2005
	46	2006
10		2004
		2004
	ICK PCT.	2012
1		2013
		2012
	100.0	2007
	100.0	2003
5.		2014
		2015
		2000
		1999
9	96.8	2009
	96.8	2001
PUN	ITING	
	ING YARDS	
		2013
		2002
3	2,907	2012
4.	2,851	2016
5	2 829	2007
		2001
7	2,701	2001
		2015
8	2,591	2005
9	2,587	1998
10	2,575	1999
	MPTS	
1	81	2013
2	80	2002
3	72	2016
4	69	2005
	68	2015
б	67	2007
	67	2001
8.		2012
10		2003
10		2014
	64	1999
		1998
	S/PUNT 44.05	2012
		2012
	41.14	2010
	41.06	2001
5	40.42	1998
6	40.23	1999
7.	39.83	2000
		2013
		2010
		2011 2016
	S BLOCKED	
1	3	2006
2		2005
		2001
4		2015
		2013
	-	
	1	2008
		2004
		2002
	1	1998

PUNT RETURN YARDS	
1 629	
2 619	
3 533	
4 443 5 417	200
417	
7 407	
8 381	20
9 373	
10 345	
PUNT RETURNS	004
147	
47 346	
440	
5 38	
6 37	
37	
836	
36	
10 35	20
PUNT RETURN AVG.	
1 14.81	
2 13.67	200
3 13.17	200
412.42 512.38	200
6 11.58 7 11.50	20
8 10.71	20
9 10.43	
10 10.30	200
PUNT RETURN TOUCHDO	
	200
2	
4 1	20
1	20
1	20
1	20
	20
1	20
	20
1	20
1 1	200
KICKOFF RETURN YARDS 1 1,355	
2 1,025	
1,025	20
4 1,010	20
5 965	200
6911	
7 857	20
8 823	20
9 807	20
10 803	20
KICKOFF RETURN ATTEN	
148 48	20
4 43 5 39	20 20
636	20
7 35 8 34	
u 04	
9 33	.)(1)
933	

<b>KICK</b>	OFF RETURN AVG.	
1	29.24	2009
	28.81	
3	28.22	2011
4	27.48	1999
	26.28	
6	25.90	2010
7	25.72	2008
8	25.14	2015
9	25.08	2005
10	23.80	2016
	OFF RETURN TOUC	
	2	
		2000
4	1	2014
	1	2013
	1	2009
	1 1	2009 2008
	1 1 1	

## **TEAM SEASON RECORD**

	L TACKLES	
		201
	1,022 1,008	199
4		200 199
6		201
		20
		200
	891	
	849	
	TACKLES	
		199
	642 621	200
		200 200
		201
	571	201
		201
		20
10	543	200
ASSI	STED TACKLES	
		201
		201
	366	200
4	356	20
ხ		199
b	350	200
/· —		199
		200 200
		201
TACK	LES FOR LOSS	
		200
		199
		200
	118.0	200
5	112.0	201
6	102.0	200
7		200
		200
9	99.0	200
10	98.0	201
	LE FOR LOSS YARD	
	526 497	200 200
	464	
		200
5.		199
	450	
		200
		201
	426	200
	421	200
SACK		
	46.0	
		200
3		201
_	43.0	200
	42.5	200
6.	41.0	
	41.0	200
	41.0	200
8	40.0	201
8	40.0 37.0	201 201 200 199

S	(PATT	ERSON ERA - 1998
SA	CK YARDS	3
		2002
2.	317	2008
3.	298	2003
		2007
5.	283	2005
6.		2016
1.	276	2006 1999
۵		2000
		2014
	TERCEPTI	ONS2014
2	26	2005
	22	
4.	21	2012
5.	19	2013
6.	18	2003
7.		2007
	16	
9.	15	2008
	15	2000
	TERCEPTI 378	ON RETURN YARDS
		2007
3.	297	2005
		2012
5.	256	1998
6.	237	2002
		2013
8.	202	2011
9.	190 187	2004 2000
1.	4	ON RETURN TDs2014
۷.	3	2011 2010
	3	2009
5	2	2015
٥.	2	2012
	2	2008
	2	2007
	2	2006
	2	2002
	2	1998
	MBLES FO 18	DRCED1999
	17	2003
	17	2002
4.	16	2014
	16	2011
6.	15	2010
	15	2000
	15	1998
9.	14	2008
	14 14	
		ECOVERED
	20	2002
2.	15	2005
	15	2001
E	15 14	1999
	14 13	2014
U.	13	2011
Я	12	2000
٥.	12	2000
10.	11	
	11	2009

	5.)	
FIIMRI	LE RETURN YARD	e
		1999
		1998
		2015
	54	2005
	47	2014
		2002
7		2002
/	35	2003
0	26	2003
10		2012 2007
FIIMRI	LE RETURN TOUC	HUUMNIS
		2001
		1999
	3	1998
4.	2	2003
		2015
		2014
		2007
	1	2006
	1	2005
	1	2002
PASS I	BREAKUPS	
1.		2002
	70	2002 2003
2	70 69	2002 2003 2012
2 3	70 69 65	2003 2012
2 3 4	70 69 65 57	2003 2012 2008
2 3 4 5	70	2003 2012 2008 2015
2 3 4 5 6	70	2003 2012 2008 2015 2007
2 3 4 5 6	70	2003 2012 2008 2015
2 3 4 5 6	70 69 65 57 56 55 55 54	2003 2012 2008 2015 2007 2000
2 3 4 5 6	70	2003 2012 2008 2015 2007 2000 2013
2 3 4 5 6 8 9	70	2003 2012 2008 2015 2007 2000 2013 2001
2	70	2003 2012 2008 2015 2007 2000 2013 2001
2 3 4 5 6 9 BLOCK	70	2003 2012 2008 2015 2007 2000 2013 2001 1999
2 3 4 5 6 8 9 BLOCK 1 2	70	2003 2012 2008 2015 2007 2000 2013 2001 1999
2 3 4 5 6 8 9 BLOCK 1 2	70	2003 2012 2008 2015 2007 2000 2013 2001 1999 1998 2011 2007 2009
2 3 4 5 6 8 9 BLOCK 1 2	70	2003 2012 2008 2015 2007 2000 2013 2001 1999 1998 2011 2007 2009
2 3 4 5 6 8 9 BLOCK 1 2	70	2003 2012 2008 2015 2007 2000 2013 2001 1999 1998 2011 2007 2009 2006
2 3 4 5 6 8 9 BLOCK 1 2	70	2003 2012 2008 2015 2007 2000 2013 2001 1999 1998 2011 2007 2009
2	70	2003 2012 2008 2015 2007 2000 2013 2001 1999  1998 2011 2007 2009 2006 2005 2005
2	70	2003 2012 2008 2015 2007 2000 2013 2001 1999  1998 2011 2007 2009 2006 2005 2002 2003
2	70	2003 2012 2008 2015 2007 2000 2013 2001 1999  1998 2011 2007 2009 2006 2005 2002 2003 2016
2	70	2003 2012 2008 2015 2007 2000 2013 2001 1999 1998 2011 2007 2009 2006 2005 2002 2003 2016 2015
2	70	2003 2012 2008 2015 2007 2000 2013 2001 1999  1998 2011 2007 2009 2006 2005 2002 2003 2016

## **TEAM GAME RECORDS (PATTERSON ERA - 1998-PRES.)**

RUS	HING					PCT. (MIN. 10 ATTEMF Grambling State	PTS)	T01
					100.0 91.3			_
	MPTS			3.	84.6	San Diego State	Nov 18 2006	PLAY
1		San Diego State				Wyoming		1
_	71	Hawaii	Oct. 7, 2000		83.3	at Navy	Sept. 30, 2000	2
3	69			6.	82.4	at Iowa State	Oct. 17, 2015	3
_	69		Sept. 16, 2000			at Utah		4
ხ	68	Vanderbilt	Uct. 3, 1998	8.	80.0	at Kansas	Sept. 15, 2012	5
6	65	at Houston	Oct. 25, 2003			at Air Force		6
/	64	at UNLV	Nov. 21, 1998			at Army		7
8	62	at Louisville	UCT. 19, 2002					8 9.
0		Fresno State		PASS	SING YAR	DS		9
U	01 	at Tulane UTEP	Sept. 1, 2003			lowa State	Dec. 6, 2014	
	01	UIEF	1404. 20, 1999		503		Sept. 26, 2015	TOTA
пеш	ING YAR	ne		3	480	Texas Tech	Oct. 25, 2014	l .
		UTEP	Nov. 20, 1000	4	473	at Boise State	Nov. 12, 2011	1 2
ı	475	San Jose State	100v. 20, 1999	5	454	SMU	Sept. 19, 2015	3
Ž. —	410	at Houston	Oct. 3, 1333			at Oklahoma State		4
J 4	393	at Houston Hawaii	001. 23, 2003 Oct 7 2000	7	444	at Iowa State	Oct. 17, 2015	5
 5	390 	at Wyoming	Nov 5 2011	8	415	Oklahoma State	Oct. 18, 2014	6
··	390	UNLV	Oct 31 2000	9	403	Stephen F. Austin	Sept. 12, 2015	7
7	388	onlyat UNLV	Nov 21 1992	10	397	SMU	Sept. 11, 2004	8
,	300	Northwestern	Sent 16 2000					9
	383	San Diego State	Oct 4 2008			MPT (MIN. 10 ATTEMP		10
	303	Air Force	Oct. 7, 2000	1	16.2	Grambling State	Sept. 8, 2012	10
,	0,,		001. 20, 2010	2	15.6	Wyoming	Oct. 9, 2010	YARI
V B D o	C/Bilen	(MIN. 20 CARRIES)		3	15.3	at Hawaii	Oct. 29, 1999	
		at Kansas State	Oct 10 201E	4	15.2	Wyoming	Oct. 25, 2008	1 2
,· —	_ N3	at Karisas State Wyoming	Nov 5 2011	5	15.1	SMU	Sept. 19, 2015	3
—	0.3 R1	UNLV	140V. 3, 2011	6	14.1	at Utah	Nov. 6, 2010	3 4
··	0.1 81	ONLV Tulsa	Oct. 31, 2008	7	13.6	Wyoming	Oct. 28, 2006	5
i	8.N	New Mexico	Oct. 10, 1333	8	13.4	San Diego State	Nov. 18, 2006	6
—	0.0 78	New Mexico	Nov 20 1999		13.4	at Houston	Oct. 25, 2003	J
 7	7.3	San Jose State	Oct 9 1999	10	13.1	at Iowa State	Oct. 17, 2015	
 }	/./ 74	Texas Tech	Oct 25 201/					9.
<i>.</i> . —	7. <del>-</del>	Air Force	Oct 23, 2014			LETION (MIN. 5 COMP		10
)	71	at Colorado State	Oct 2 2010	1	22.2	Wyoming	Oct. 28, 2006	10
J 1	70	vs. Kansas State	Nov 8 201/	2	22.1	at Houston	Oct. 25, 2003	
	7.0 70	at Colorado State	Nov 25 2006	3	21.6	SMU	Sept. 19, 2015	
					21.6	UTEP	Nov. 18, 2000	
ЦЗН	ING TOU	CHDOWNS		5	21.5	at West Virginia	Nov. 3, 2012	ALL-
		New Mexico	Oct. 22 2011	6	21.0	at Hawaii	Oct. 29, 1999	1
-		Tennessee Tech		7	20.9	Wyoming	Oct. 25, 2008	2
	7	Texas State	Sept. 19, 2009			at Arizona		3
	7	Stephen F. Austin	Sept. 6, 2008	9. —	20.4	at BYU	Uct. 24, 2009	
	7	UTEP	Nov. 20, 1999	10		at Boise State		5
õ.	6	UNLV	Dec. 3. 2011		19.7	Louisville	Nov. 23, 2001	6
	6	at San Diego State	Nov. 24, 2007			DAGGEG		7
B	5	8x (last at New Mexico)	Nov. 27, 2010		CHDOWN		·	8
				1	7	Texas Tech	Oct. 25, 2014	9
					6			10.
ΛC	SING			3	5		Sept. 19, 2015	
НЭ	DING				5		Sept. 12, 2015	POIN
					5		Dec. 6, 2014	1
rtei	мрте				5		Sept. 27, 2014	2
	MPTS	East Carolina	Oct 20 2001		5			3
	60				5	San Diego State	INOV. 18, 2006	4
<u>-</u>	58				DOED=:-	NO		5
1	58 56				RCEPTIO			6
				1	4			-
). <u></u>	50				4			
	50		Sept. 28, 2006	.	4		Nov. 23, 2002	9
0	50	at BYU	Sept. 24, 2005	4	3	9x (last at Oklahoma)	Nov. 21, 2015	_
». —	49		Oct. 29, 2015	_				
n	49					NCY (MIN. 11 ATTEMP		
J	48	at baylor	UCT. 11, 2014		314.0			
0845	II ETION	•			269.5	Wyoming	Oct. 9, 2010	
	PLETIONS		N 0 004-		260.8		Nov. 18, 2006	
	40				260.3	Wyoming	Oct. 25, 2008	TOU
2	35	at Oklahoma State	Nov. 7, 2015		248.9	at Utah	Nov. 6, 2010	1
_	35	at Texas Tech			245.5	SMU	Sept. 19, 2015	l
ł	33			7	230.9	at Iowa State	Oct. 17, 2015	
	33	lowa State		8.	226.4	at SMU	Nov. 24, 2000	4
	33	Samford		9	224.7	at Hawaii	Oct. 29, 1999	4. —
	31				221.0		Nov. 12, 1999	
ł	30	vs. Oregon	Jan. 2, 2016					7
	30	SMU						'
0.	29	at Air Force						

\_\_\_\_ 29 \_\_\_\_at Air Force \_

TOTAL OF	FENSE	
PLAYS		
1 111	at San Diego State	Nov. 24, 2007
2 110	at Oklahoma State	Nov. 7, 2015
3 97	East Carolina	Oct. 30, 2001
4 96	Samford	Aug. 30, 2014
5 95	UNLV	Nov. 12, 2005
0 94 7	vs. Oregon	Jan. 2, 2016
7 93 92	at Houston Kansas	UCL. 23, 2003
9 90	San Diego State	Nov. 14, 2010
90	San Diego State	Oct. 4, 2008
TOTAL OFFENS		
	Texas Tech	
2782	at Houston	Oct. 25, 2003
3 /50	at Texas Tech	Sept. 26, 2015
4 722 5 720	lowa State	Dec. 6, 2014
5720 6 604	SMU at San Diego State	Sept. 13, 2013
7 676	at Sair Diego State	1NOV. 24, 2007
8 663	Oklahoma Stateat Oklahoma State	Nov 7 2015
9. 627	Stephen F. Austin	Sept. 12, 2015
10. 624	San Diego State	Nov. 18, 2006
YARDS/PLAY		
1 10.2	at Kansas State	
210.1	SMU	Sept. 19, 2015
3 9.3	Grambling State Wyoming	Sept. 8, 2012
4 9.2	Wyoming	Oct. 9, 2010
5 9.1	Texas Tech	Uct. 25, 2014
b 8./	lowa State	Dec. 6, 2014
0./ 9.7	at Wyoming Portland State	INOV. 3, 2011 Copt. 24, 2011
0.7	at Houston	Sept. 24, 2011
9 0.4 10	at lowa State	UCL. 23, 2003
83	Tulsa	Oct. 17, 2013
8.3	San Diego State	Nov 18 2006
8.3	UNLV	Oct. 31, 2009
ALL-PURPOSE		
1 899	Texas Tech	Oct. 25, 2014
	at Houston	
3 858	at Texas Tech	Sept. 26, 2015
858	at San Diego State	Nov. 24, 2007
		Sept. 19, 2015
081b 7	at Oklahoma State at Wyoming	INOV. 7, 2015
7 000 0 702	at SMU	Nov. 3, 2011
9 764	at Baylor	Oct 11 2014
10 757	at Baylor Stephen F. Austin	Sept. 12, 2015
POINTS		
1 82	Texas Tech	Oct. 25, 2014
2 70	Stephen F. Austin	Sept. 12, 2015
3 69	New Mexico	Oct. 22, 2011
4 67	Stephen F. Austin	Sept. 6, 2008
	at New Mexico	
6 62	Tennessee Tech	Sept. 11, 2010
	at Houston	
	at SMU	
9 50	SMU at SMU	Sept. 19, 2019
	at Sivio Grambling State	
50 56	UNLV	Jept. 0, 2012 Dec. 3, 2011
	Texas State	
	Tulsa	
TOUCHDOWNS		
1 10	Stephen F. Austin	Sept. 12, 2015
10	Texas Tech	Oct. 25, 2014
10	New Mexico	Oct. 22, 2011
4 9	at New Mexico	Nov. 27, 2010
9	Tennessee Tech	Sept. 11, 2010
9	Stephen F. Austin	Sept. 6, 2008
7 8	8x (last vs SMU)	Sept. 19, 2015

### **TEAM GAME RECORDS (PATTERSON ERA - 1998-PRES.)**

DIINIT	RETURN	ıe		1. 2.
		at SMU	Nov. 24, 2000	3.
2	— g—	at Sivio Utah	100V. 24, 2000 Oct 18 2007	4.
	8	at Nevada	Sept. 9. 2000	
4	7	at Nevada at New Mexico	Nov. 27, 2010	6.
5	6	10x (last vs. Samford)	Aug. 30, 2014	7.
				8. 9.
		I YARDS		10.
1	160	Grambling State	Sept. 8, 2012	10.
2	143	at Nevada	Sept. 9, 2000	INT
3	140	at New Mexico	Nov. 27, 2010	1.
4	12b	Utah SMU	Uct. 18, 2007	2.
5	120	at SMU	Nov. 24, 2009	3.
7.	120	Colorado State	Oct. 17, 2009	4.
8	96	Colorado StateSMU	Sept. 22, 2007	5.
9	92	at Kansas	Nov. 15, 2014	6.
	92	San Diego State	Nov. 13, 2010	8.
		I AVG. (MIN. 2 ATTEMP1		10.
1	_ 34.5	at SMU	Sept. 29, 2012	
2	_ Ა८.U ᲕᲘ Ջ	Grambling State SMU	Sept. 8, 2012	DE
J	_ 30.0 29 5	sivi0 at Texas	Nov 27 201/	וע
5.	28.5	at New Mexico	Aug. 30, 2008	<b>T</b>
6	_ 27.5	Colorado State	Oct. 17, 2009	TA
7	26.3	Colorado State Cincinnati	Nov. 15, 2003	1.
	26.3	at Cincinnati	Sept. 2, 2002	2. 3.
9	_ 25.3	vs. Iowa State	Dec. 31, 2005	4.
10	_ 24.3	Stephen F. Austin	Sept. 12, 2015	
/ICI/OI	FF RETU	DNC		6.
		at Louisville	Nov 10, 2004	7.
1	10	at Baylor	Oct 11 2014	8.
۷	8	at Baylor	Sept. 2. 2011	9.
	8	at UAB	Oct. 15, 2004	10.
5	7	at Kansas State	Oct. 10, 2015	
	7	at Tulane	Oct. 13, 2001	SA
	7	Arizona	Sept. 5, 1999	1.
/101/01	CE DETII	DN VADDO		2.
		RN YARDS at Baylor	Sont 2 2011	
2.	237	at Louisville	Nov. 10, 2004	4.
3	106	at Baylor	Oct. 11, 2014	
4.	130	,	Comt F 1000	7.
	189	Arizona	Sept. 5, 1999	
5	189 181	Arizona at Oklahoma	Sept. 27, 2008	
5 6	189 181 175	Arizona at Oklahoma at Wyoming	Sept. 27, 2008 Nov. 5, 2011	
5 6	189 181 175 172	Arizonaat Oklahomaat Wyomingat SMUat SMU	Sept. 27, 2008 Nov. 5, 2011 Sept. 24, 2010	
5 6 7	189 181 175 172 172	Arizonaat Oklahomaat Wyomingat SMUat UAB	Sept. 27, 2008  Nov. 5, 2011  Sept. 24, 2010  Oct. 15, 2004	
5 6 7	189 181 175 172 172	Arizonaat Oklahomaat Wyomingat SMUat UAB	Sept. 27, 2008  Nov. 5, 2011  Sept. 24, 2010  Oct. 15, 2004	
5 6 7	189 181 175 172 172	Arizonaat Oklahomaat Wyomingat SMUat SMU	Sept. 27, 2008  Nov. 5, 2011  Sept. 24, 2010  Oct. 15, 2004	8.
5 6 7 9 10	189 181 175 172 169 163	Arizonaat Oklahomaat Wyomingat SMUat UAB	Sept. 27, 2008  Nov. 5, 2011  Sept. 24, 2010  Oct. 15, 2004  Aug. 31, 2013  Oct. 6, 2012	8.
5 6 7 9 10 KICKOI	189 181 175 172 169 163 58.5	Arizonaat Oklahomaat Wyomingat SMUat UABvs. LSUlowa State	Sept. 27, 2008 Nov. 5, 2011 Sept. 24, 2010 Oct. 15, 2004 Aug. 31, 2013 Oct. 6, 2012  IPTS) Sept. 10, 2005	8. <b>TA</b> (
5 6 7 9 10 <b>KICKOI</b> 1 2	189 181 175 172 169 163 FF RETU 58.5 57.5	Arizona at Oklahoma at Wyoming at SMU at UAB vs. LSU lowa State  IRN AVG. (MIN. 2 ATTEN at SMU North Texas	Sept. 27, 2008 Nov. 5, 2011 Sept. 24, 2010 Oct. 15, 2004 Aug. 31, 2013 Oct. 6, 2012  IPTS) Sept. 10, 2005 Nov. 12, 1999	8. <b>TA</b> (
5 6 7 9 10 <b>KICKOI</b> 1 2 3.	189	Arizona at Oklahoma at Wyoming at SMU at UAB vs. LSU lowa State  IRN AVG. (MIN. 2 ATTEN at SMU North Texas at Fresno State	Sept. 27, 2008  Nov. 5, 2011  Sept. 24, 2010  Oct. 15, 2004  Aug. 31, 2013  Oct. 6, 2012  IPTS)  Sept. 10, 2005  Nov. 12, 1999  Oct. 2, 1999	8. <b>TA</b> (
5 6 7 9 10 <b>KICKOI</b> 1 2 3.	189	Arizona at Oklahoma at Wyoming at SMU at UAB vs. LSU lowa State  IRN AVG. (MIN. 2 ATTEN at SMU North Texas at Fresno State	Sept. 27, 2008  Nov. 5, 2011  Sept. 24, 2010  Oct. 15, 2004  Aug. 31, 2013  Oct. 6, 2012  IPTS)  Sept. 10, 2005  Nov. 12, 1999  Oct. 2, 1999	8. <b>TA</b> ( 1. 2.
5 6 7 9 10 <b>KICKOI</b> 1 2 3.	189	Arizona at Oklahoma at Wyoming at SMU at UAB vs. LSU lowa State  IRN AVG. (MIN. 2 ATTEN at SMU North Texas at Fresno State	Sept. 27, 2008  Nov. 5, 2011  Sept. 24, 2010  Oct. 15, 2004  Aug. 31, 2013  Oct. 6, 2012  IPTS)  Sept. 10, 2005  Nov. 12, 1999  Oct. 2, 1999	8. <b>TA</b> ( 1. 2.
5 6 7 9 10 <b>KICKOI</b> 1 2 3 4 5 6		Arizona at Oklahoma at Wyoming at SMU at UAB vs. LSU lowa State  IRN AVG. (MIN. 2 ATTEN at SMU North Texas at Fresno State Wyoming at SMU Houston	Sept. 27, 2008 Nov. 5, 2011 Sept. 24, 2010 Oct. 15, 2004 Aug. 31, 2013 Oct. 6, 2012  IPTS) Sept. 10, 2005 Nov. 12, 1999 Oct. 2, 1999 Oct. 25, 2008 Sept. 29, 2012 Oct. 5, 2002	8. <b>TA</b> ( 1. 2.
5 6 7 9 10 <b>KICKOI</b> 1 2 3 4 5 6		Arizona at Oklahoma at Wyoming at SMU at UAB vs. LSU lowa State  IRN AVG. (MIN. 2 ATTEN at SMU North Texas at Fresno State Wyoming at SMU Houston	Sept. 27, 2008 Nov. 5, 2011 Sept. 24, 2010 Oct. 15, 2004 Aug. 31, 2013 Oct. 6, 2012  IPTS) Sept. 10, 2005 Nov. 12, 1999 Oct. 2, 1999 Oct. 25, 2008 Sept. 29, 2012 Oct. 5, 2002	8. <b>TA</b> ( 1. 2.
5	189 181 175 172 169 163 163 FF RETU 58.5 57.5 52.0 50.0 47.0 46.3 46.0 43.5 42.5	Arizona at Oklahoma at Wyoming at SMU at UAB vs. LSU lowa State  IRN AVG. (MIN. 2 ATTEN at SMU North Texas at Fresno State Wyoming at SMU Houston UNLV at Baylor Southeastern La.	Sept. 27, 2008 Nov. 5, 2011 Sept. 24, 2010 Oct. 15, 2004 Aug. 31, 2013 Oct. 6, 2012  IPTS) Sept. 10, 2005 Nov. 12, 1999 Oct. 2, 1999 Oct. 2, 1999 Oct. 25, 2008 Sept. 29, 2012 Oct. 5, 2002 Dec. 3, 2011 Sept. 3, 2006 Sept. 7, 2013	8. <b>TAO</b> 1. 2.
5	189 181 175 172 169 163 163 FF RETU 58.5 57.5 52.0 50.0 47.0 46.3 46.0 43.5 42.5	Arizona at Oklahoma at Wyoming at SMU at UAB vs. LSU lowa State  IRN AVG. (MIN. 2 ATTEN at SMU North Texas at Fresno State Wyoming at SMU Houston UNLV at Baylor Southeastern La.	Sept. 27, 2008 Nov. 5, 2011 Sept. 24, 2010 Oct. 15, 2004 Aug. 31, 2013 Oct. 6, 2012  IPTS) Sept. 10, 2005 Nov. 12, 1999 Oct. 2, 1999 Oct. 2, 1999 Oct. 25, 2008 Sept. 29, 2012 Oct. 5, 2002 Dec. 3, 2011 Sept. 3, 2006 Sept. 7, 2013	8. <b>TAO</b> 1. 2.
5	189 181 175 172 169 163 163 FF RETU 58.5 57.5 52.0 50.0 47.0 46.3 46.0 43.5 42.5	Arizona at Oklahoma at Wyoming at SMU at UAB vs. LSU lowa State  IRN AVG. (MIN. 2 ATTEN at SMU North Texas at Fresno State Wyoming at SMU Houston UNILV at Baylor	Sept. 27, 2008 Nov. 5, 2011 Sept. 24, 2010 Oct. 15, 2004 Aug. 31, 2013 Oct. 6, 2012  IPTS) Sept. 10, 2005 Nov. 12, 1999 Oct. 2, 1999 Oct. 2, 1999 Oct. 25, 2008 Sept. 29, 2012 Oct. 5, 2002 Dec. 3, 2011 Sept. 3, 2006 Sept. 7, 2013	8. <b>TA(</b> 0 1. 2. 6.
5	189	Arizona at Oklahoma at Wyoming at SMU at UAB vs. LSU lowa State  RN AVG. (MIN. 2 ATTEN at SMU North Texas at Fresno State Wyoming at SMU Houston UNLV at Baylor Southeastern La. at Wyoming SMU	Sept. 27, 2008 Nov. 5, 2011 Sept. 24, 2010 Oct. 15, 2004 Aug. 31, 2013 Oct. 6, 2012  IPTS) Sept. 10, 2005 Nov. 12, 1999 Oct. 2, 1999 Oct. 2, 1999 Oct. 25, 2008 Sept. 29, 2012 Oct. 5, 2002 Dec. 3, 2011 Sept. 3, 2006 Sept. 7, 2013	8. TAO 1. 2. 6. 10.
5		Arizona at Oklahoma at Wyoming at SMU at UAB vs. LSU lowa State  IRN AVG. (MIN. 2 ATTEN at SMU North Texas at Fresno State Wyoming at SMU Houston UNLV at Baylor Southeastern La. at Wyoming SMU  RN YARDS	Sept. 27, 2008  Nov. 5, 2011  Sept. 24, 2010  Oct. 15, 2004  Aug. 31, 2013  Oct. 6, 2012  IPTS)  Sept. 10, 2005  Nov. 12, 1999  Oct. 2, 1999  Oct. 25, 2008  Sept. 29, 2012  Oct. 5, 2002  Dec. 3, 2011  Sept. 3, 2006  Sept. 7, 2013  Nov. 21, 2009  Oct. 3, 2009	8. TAC 1. 2. 6. 10. INT 1.
5	189	Arizona at Oklahoma at Wyoming at SMU at UAB vs. LSU lowa State  IRN AVG. (MIN. 2 ATTEN at SMU North Texas at Fresno State Wyoming at SMU Houston UNLV at Baylor Southeastern La. at Wyoming SMU  IRN YARDS at Colorado State	Sept. 27, 2008  Nov. 5, 2011  Sept. 24, 2010  Oct. 15, 2004  Aug. 31, 2013  Oct. 6, 2012  IPTS)  Sept. 10, 2005  Nov. 12, 1999  Oct. 25, 2008  Sept. 29, 2012  Oct. 5, 2002  Dec. 3, 2011  Sept. 3, 2006  Sept. 7, 2013  Nov. 21, 2009  Oct. 3, 2009  Oct. 24, 1998	8. TAO 1. 2. 6. INT 1. 2.
5		Arizona at Oklahoma at Wyoming at SMU at UAB vs. LSU lowa State  IRN AVG. (MIN. 2 ATTEN at SMU North Texas at Fresno State Wyoming at SMU Houston UNLV at Baylor Southeastern La. at Wyoming SMU  IRN YARDS at Colorado State Baylor	Sept. 27, 2008  Nov. 5, 2011  Sept. 24, 2010  Oct. 15, 2004  Aug. 31, 2013  Oct. 6, 2012  IPTS)  Sept. 10, 2005  Nov. 12, 1999  Oct. 25, 2008  Sept. 29, 2012  Oct. 5, 2002  Dec. 3, 2011  Sept. 3, 2006  Sept. 7, 2013  Nov. 21, 2009  Oct. 3, 2009  Oct. 24, 1998  Nov. 27, 2015	8. TAO 1. 2. 6. INT 1. 2.
5		Arizona at Oklahoma at Wyoming at SMU at UAB vs. LSU lowa State  IRN AVG. (MIN. 2 ATTEN at SMU North Texas at Fresno State Wyoming at SMU Houston UNLV at Baylor Southeastern La. at Wyoming SMU  IRN YARDS at Colorado State Baylor Arizona	Sept. 27, 2008 Nov. 5, 2011 Sept. 24, 2010 Oct. 15, 2004 Aug. 31, 2013 Oct. 6, 2012  IPTS) Sept. 10, 2005 Nov. 12, 1999 Oct. 25, 2008 Sept. 29, 2012 Oct. 5, 2002 Dec. 3, 2011 Sept. 3, 2006 Sept. 7, 2013 Nov. 21, 2009 Oct. 3, 2009  Oct. 24, 1998 Nov. 27, 2015 Sept. 5, 1999	8. TA(C 1. 2. 6. 10. INT 1. 2. FUI 1.
5		Arizona at Oklahoma at Wyoming at SMU at UAB vs. LSU lowa State  IRN AVG. (MIN. 2 ATTEN at SMU North Texas at Fresno State Wyoming at SMU Houston UNLV at Baylor Southeastern La. at Wyoming SMU  IRN YARDS at Colorado State Baylor Arizona at Texas	Sept. 27, 2008 Nov. 5, 2011 Sept. 24, 2010 Oct. 15, 2004 Aug. 31, 2013 Oct. 6, 2012  IPTS) Sept. 10, 2005 Nov. 12, 1999 Oct. 25, 2008 Sept. 29, 2012 Oct. 5, 2002 Dec. 3, 2011 Sept. 3, 2006 Sept. 7, 2013 Nov. 21, 2009 Oct. 3, 2009  Oct. 24, 1998 Nov. 27, 2015 Sept. 5, 1999 Nov. 27, 2014	8. TA(C 1. 2. 6. 10. INT 1. 2. FUI 1.
5	189	Arizona at Oklahoma at Wyoming at SMU at UAB vs. LSU lowa State  IRN AVG. (MIN. 2 ATTEN at SMU North Texas at Fresno State Wyoming at SMU Houston UNLV at Baylor Southeastern La. at Wyoming SMU  IRN YARDS at Colorado State Baylor Arizona at Texas at Texas	Sept. 27, 2008  Nov. 5, 2011  Sept. 24, 2010  Oct. 15, 2004  Aug. 31, 2013  Oct. 6, 2012  IPTS)  Sept. 10, 2005  Nov. 12, 1999  Oct. 2, 1999  Oct. 25, 2008  Sept. 29, 2012  Oct. 5, 2002  Dec. 3, 2011  Sept. 3, 2006  Sept. 7, 2013  Nov. 21, 2009  Oct. 3, 2009  Oct. 24, 1998  Nov. 27, 2015  Sept. 5, 1999  Nov. 27, 2014  Sept. 8, 2001	8. TA(C 1. 2. 6. 10. INT 1. 2. FUI 1.
5		Arizona at Oklahoma at Wyoming at SMU at UAB vs. LSU lowa State  IRN AVG. (MIN. 2 ATTEN at SMU North Texas at Fresno State Wyoming at SMU Houston UNLV at Baylor Southeastern La. at Wyoming SMU  IRN YARDS at Colorado State Baylor Arizona at Texas at SMU San Jose State	Sept. 27, 2008  Nov. 5, 2011  Sept. 24, 2010  Oct. 15, 2004  Aug. 31, 2013  Oct. 6, 2012  IPTS)  Sept. 10, 2005  Nov. 12, 1999  Oct. 2, 1999  Oct. 25, 2008  Sept. 29, 2012  Oct. 5, 2002  Dec. 3, 2011  Sept. 3, 2006  Sept. 7, 2013  Nov. 21, 2009  Oct. 3, 2009  Oct. 24, 1998  Nov. 27, 2015  Sept. 5, 1999  Nov. 27, 2015  Sept. 5, 1999  Nov. 27, 2014  Sept. 8, 2001  Oct. 9, 1999	8. TA(C 1. 2. 6. 10. INT 1. 2. FUI 1.
5	189	Arizona at Oklahoma at Wyoming at SMU at UAB vs. LSU lowa State  IRN AVG. (MIN. 2 ATTEN at SMU North Texas at Fresno State Wyoming at SMU Houston UNLV at Baylor Southeastern La. at Wyoming SMU  IRN YARDS at Colorado State Baylor Arizona at Texas at SMU San Jose State Army at Wyoming	Sept. 27, 2008 Nov. 5, 2011 Sept. 24, 2010 Oct. 15, 2004 Aug. 31, 2013 Oct. 6, 2012  IPTS) Sept. 10, 2005 Nov. 12, 1999 Oct. 2, 1999 Oct. 25, 2008 Sept. 29, 2012 Oct. 5, 2002 Dec. 3, 2011 Sept. 3, 2006 Sept. 7, 2013 Nov. 21, 2009 Oct. 3, 2009  Oct. 24, 1998 Nov. 27, 2015 Sept. 5, 1999 Nov. 27, 2014 Sept. 8, 2001 Oct. 4, 2003 Oct. 4, 2003 Oct. 4, 2005	8. TA(C 1. 2. 6. 10. INT 1. 2. FUI 1.
5		Arizona at Oklahoma at Wyoming at SMU at UAB vs. LSU lowa State  IRN AVG. (MIN. 2 ATTEN at SMU North Texas at Fresno State Wyoming at SMU Houston UNLV at Baylor Southeastern La. at Wyoming SMU  IRN YARDS at Colorado State Baylor Arizona at Texas at SMU San Jose State	Sept. 27, 2008 Nov. 5, 2011 Sept. 24, 2010 Oct. 15, 2004 Aug. 31, 2013 Oct. 6, 2012  IPTS) Sept. 10, 2005 Nov. 12, 1999 Oct. 25, 2008 Sept. 29, 2012 Oct. 5, 2002 Dec. 3, 2011 Sept. 3, 2006 Sept. 7, 2013 Nov. 21, 2009 Oct. 3, 2009  Oct. 24, 1998 Nov. 27, 2015 Sept. 5, 1999 Nov. 27, 2014 Sept. 8, 2001 Oct. 9, 1999 Oct. 4, 2003 Oct. 8, 2005 Sept. 7, 2002	TAC 1. 2. 6. 10. INT 1. 2. FUI 1. 2.

ON EKA	- 1998-PRES.)	
INTERCEPTI	ON RETURN YARDS	
1 99 .	Southern Miss	Nov. 20, 2004
2 94	at Tulsa	Uct. 21, 2000
391 <sub>.</sub>	SMU	Sept. 2, 2013
4 87	Baylorat UNLV	Nov 21 1998
6. 78	at Tulsa	Nov. 14, 1998
7. 71	New Mexico	Oct. 1, 2005
8. 70	at Texas	Sept. 8, 2007
9. 69	Colorado State	Nov. 19, 201
10 68	Army	Oct. 15, 2005
	ON RETURN AVG. (MIN	
1 49.5 _	Southern Miss	Nov. 20, 2004
2 43.5	at UNLV	Nov. 21, 1998
3 35.0	at Texas	Sept. 8, 2007
4 33.0 _	Oklahoma Stephen F. Austin Virginia	Oct. 4, 2014
5 28.5	Stephen F. Austin	Sept. 12, 2015
6 28.0	Virginia	Sept. 22, 2012
28.0	Houston	Uct. 5, 2002
8 27.5	at Baylor	UCT. 11, 2014
10 27.0	at Utah Fresno State	Nov. 6, 2010 Nov. 11, 2000
	E	
	<b>-</b>	
TACKLES	T.	<b>A</b>
I122	Tulsa UTEP	Uct. 16, 1999
2 III	UIEP	Nov. 18, 2000
3109 _	at Rice	UCT. 23, 1995
4107	Arkansas State at SMU	Sept. 23, 2000 Oct. 17, 1009
6 106	at Fragna Stata	Oct. 17, 1990
7 105	at Fresno State Rice Vanderbilt	Oct. 2, 1993
8 104	Vanderhilt	Oct 3 1998
9 100	Baylor	Nov 27 2015
10. 99	Baylor Rice	Nov. 7, 1998
99	Fresno State	Oct. 10, 1998
SACKS		
1 *15.0 _	at Nevada	Sept. 9, 2000
2 10.0	at South Florida	Oct. 10, 2003
10.0	Tulane	Nov. 9, 2002
49.0	at SMU	Sept. 27, 2014
9.0	Southern Miss Louisville	Uct. 30, 2002
9.0	LOUISVIIIE	INOV. 23, 200
/ 8.U <sub>2</sub>	at Virginia	Sept. 12, 2003
7.0	SMU at SMU	Sept. 2, 2013
7.0	at SiviU	INOV. 29, 2003
7.0	Fresno State	Oct. 4, 200
7.0	ArmyFresno State	* - NCAA Record
TACKLES FO	R LOSS	
	at Nevada	
2 16.0	Tulane	Nov 9 2003
16.0	Arkansas State North Texas Tulsa	Sept. 23, 2000
16.0	North Texas	Nov. 12, 1999
16.0	Tulsa	Oct. 16, 1999
6 15.0	Louisville	Nov. 23, 200
15.0	at Nebraska	Aug. 25, 200
15.0	Fresno State	Nov. 11, 2000
15.0	at Tulsa	Oct. 21, 2000
	6x (last at Texas)	INOV. 27, 2014
INTERCEPTI 1 5	ONSat SMU	Sept. 29, 2012
2 4	at SMU 13x (last at Texas)	Nov. 27, 2014
FUMBLES FO		0
1 6	Tennessee Tech	Sept. 11, 2010
۷ 4 .	at West Virginia	Nov. 1, 2014
4.	at Oklahoma State	Uct. 27, 2012
4.	New Mexico	Uct. 22, 201
4.	at Houston	Sept. 29, 200
4.	HawaiiSMUFresno State	UCT. /, 2000
4.	Ergeno Stato	INUV. 20, 1995
4 .	IIESIIU SIAIE	001. 10, 1998

\_19x (last vs. Minnesota) \_

Sept. 3, 2015

#### **FUMBLES RECOVERED** \_at Northwestern \_ Sept. 7, 2002 Nov. 27, 2015 Baylor Sept. 11, 2010 Tennessee Tech \_at Oklahoma\_\_ Sept. 3, 2005 \_at Houston\_ Sept. 29, 2001 12x (last at West Virginia) \_ Nov. 1, 2014 **PASS BREAKUPS** Nov. 9, 2002 \_15 at Hawaii Oct. 29, 1999 Sept. 29, 2001 \_at Houston\_ 12 \_UTEP Nov. 18, 2000 12 \_\_at West Virginia \_ Nov. 3, 2012 \_ 11\_ 10 \_\_\_\_at Colorado State \_ Oct. 11, 2008 10 \_ Vanderbilt Sept. 20, 2003 \_ 9 \_ \_8x (last vs. LSU) Aug. 31, 2013 **BLOCKED KICKS** at SMU Sept. 10, 2005 Cincinnati \_ Nov. 15, 2003 \_San Diego State\_ Nov. 18, 2006

\_at Colorado State \_

\_25x (last vs. Oregon)

Oct. 24, 1998

\_\_ Jan. 2, 2016

## **INDIVIDUAL CAREER RECOR**

RUS	HING YAR	RDS	
		La Dainian Tomlinson	1998-0
2	3,071	Lonta Hobbs	2002-0
3	2,771	Robert Merrill	2002-0
4	2,602	Matthew Tucker	2009-1
5	_ 2,596	Aaron Brown	2005-0
6	_ 2,426	Aaron Green	2013-1
7	_ 2,457	Ed Wesley	2009-
8	_ 2,094	Joseph Turner	2005-0
9	_ 2,049	Trevone Boykin Waymon James	2012-1
10	1,/98	Waymon James	2010-1
	EMPTS		
1	781	La Dainian Tomlinson	1998-0
2	614	Lonta Hobbs	2002-0
3	567	Robert Merrill	2002-0
4	507	Trevone Boykin	2012-1
5	494	Matthew Tucker	2009-1
6	487	Aaron Brown	2005-0
7	445	Aaron Green	2013-1
8	432	Joseph Turner	2005-0
9	413	Andy Dalton	2006-1
10	38/	Ed Wesley	2009-
	CHDOWN		
1	48	La Dainian Tomlinson	1998-0
2	38	Lonta Hobbs	2002-0
3	33	Matthew Tucker	2009-1
4	29	Joseph Turner	2005-0
5	27	Trevone Boykin	2012-1
6	22	Andy Dalton	2006-1
/	21	Ed Wesley	2009-
8	20	Aaron Green	2013-1
	20 20	Aaron Brown Robert Merrill	2005-0 2002-0
VAD			
1.	<b>03/ КОЗН</b> 6.69	(MIN. 100 ATTEMPTS)  Basil Mitchell	199
2	6.42	Waymon James	2010-1
3	6.34	Ed Wesley	2009-1
4	6.05	La Dainian Tomlinson	1998-0
5	5.45	Aaron Green	2013-1
6	5.33	Aaron Brown	2005-0
7	5.27	Matthew Tucker	2009-1
8	5.01	Aundre Dean	2009-1
		B.J. Catalon	
10	5.00	Lonta Hobbs	2002-0
YAR	DS/GAME	(MIN. 11 GAMES)	
1	143.2	La Dainian Tomlinson	1998-0
2	101.0	Basil Mitchell	199
		Robert Merrill	
		Lonta Hobbs	
5	68.2	Ed Wesley	2009-1
6	63.8	Aaron Green	2013-1
		Aaron Brown	
		B.J. Catalon	
8	J1.4		
	51.4	Waymon James Matthew Tucker	2010-1

Trevone Boykin	2012-15
Andy Dalton	2006-10
Casey Pachall	2010-13
Casey Printers	1999-01
Jeff Ballard	2003-06
Tye Gunn	2001-05
Brandon Hassell	2001-04
Sean Stilley	1999-02
Marcus Jackson	2005-09
Patrick Batteaux	1998-99
S	
Trevone Boykin	2012-15
Andy Dalton	2006-10
Casey Pachall	2010-13
Jeff Ballard	2003-06
Casey Printers	1999-01
Kenny Hill	_ 2016-Pres.
Brandon Hassell	2001-04
Tye Gunn	2001-05
Sean Stilley	1999-02
Marcus Jackson	2005-09
DS	
Trevone Boykin	2012-15
Casey Pachall	2010-13
Casey Printers	1999-01
Jeff Ballard	2003-06
Brandon Hassell	2001-04
Kenny Hill	2016-Pres.
Tve Gunn	2001-05
Soan Stillov	1999-02
Marcus Jackson	2005-09
S	
Trevone Boykin	2012-15
Andy Dalton	2006-10
Casey Pachall	2010-13
Casev Printers	1999-01
Jeff Ballard	2003-06
Brandon Hassell	2001 04
Tye Gunn	2001-04
Brandon Hassell Tye Gunn	2001-04 2001-05
Kenny Hill	_ 2016-Pres.
Tye Gunn  Kenny Hill  Marcus Jackson  Sean Stilley	_ <b>2016-Pres</b> . 2005-09
Marcus Jackson Sean Stilley	_ <b>2016-Pres</b> . 2005-09
Marcus Jackson Sean Stilley	_ <b>2016-Pres</b> . 2005-09 1999-02
Marcus Jackson Sean Stilley  NS THROWN Trevone Boykin	_ <b>2016-Pres.</b> 2005-09 1999-02 2012-15
Kenny Hill  Marcus Jackson Sean Stilley  NS THROWN Trevone Boykin Andy Dalton	
Kenny Hill  Marcus Jackson Sean Stilley  NS THROWN Trevone Boykin Andy Dalton Casey Printers	
Kenny Hill  Marcus Jackson Sean Stilley  NS THROWN Trevone Boykin Andy Dalton Casey Printers Casey Pachall	
Kenny Hill Marcus Jackson Sean Stilley  NS THROWN Trevone Boykin Andy Dalton Casey Printers Casey Pachall Sean Stilley	
Kenny Hill  Marcus Jackson Sean Stilley  NS THROWN Trevone Boykin Andy Dalton Casey Printers Casey Pachall Sean Stilley Kenny Hill	
Kenny Hill  Marcus Jackson Sean Stilley  NS THROWN Trevone Boykin Andy Dalton Casey Printers Casey Pachall Sean Stilley Kenny Hill Jeff Ballard	
Kenny Hill  Marcus Jackson Sean Stilley  NS THROWN Trevone Boykin Andy Dalton Casey Printers Casey Pachall Sean Stilley Kenny Hill Jeff Ballard Tve Gunn	
Kenny Hill  Marcus Jackson Sean Stilley  NS THROWN Trevone Boykin Andy Dalton Casey Printers Casey Pachall Sean Stilley Kenny Hill Jeff Ballard Tye Gunn Brandon Hassell	
Kenny Hill  Marcus Jackson Sean Stilley  NS THROWN Trevone Boykin Andy Dalton Casey Printers Casey Pachall Sean Stilley Kenny Hill Jeff Ballard Tve Gunn	
Kenny Hill  Marcus Jackson Sean Stilley  NS THROWN Trevone Boykin Andy Dalton Casey Printers Casey Pachall Sean Stilley Kenny Hill Jeff Ballard Tye Gunn Brandon Hassell Patrick Batteaux  PCT. (MIN. 100 ATTEMPTS)	2016-Pres. 2005-09 1999-02  2012-15 2006-10 1999-01 2010-13 1999-02 2016-Pres. 2003-06 2001-05 2001-04 1998-99
Kenny Hill Marcus Jackson Sean Stilley  NS THROWN Trevone Boykin Andy Dalton Casey Printers Casey Pachall Sean Stilley Kenny Hill Jeff Ballard Tye Gunn Brandon Hassell Patrick Batteaux  PCT. (MIN. 100 ATTEMPTS) Casey Pachall	
Menny Hill  Marcus Jackson Sean Stilley  NS THROWN Trevone Boykin Andy Dalton Casey Printers Casey Pachall Sean Stilley Kenny Hill Jeff Ballard Tye Gunn Brandon Hassell Patrick Batteaux  PCT. (MIN. 100 ATTEMPTS) Casey Pachall Andy Dalton	
Kenny Hill  Marcus Jackson Sean Stilley  NS THROWN Trevone Boykin Andy Dalton Casey Printers Casey Pachall Sean Stilley Kenny Hill Jeff Ballard Tye Gunn Brandon Hassell Patrick Batteaux  PCT. (MIN. 100 ATTEMPTS) Casey Pachall Andy Dalton Trevone Boykin	2016-Pres. 2005-09 1999-02  2012-15 2006-10 1999-01 2010-13 1999-02 2016-Pres. 2001-05 2001-04 1998-99  2010-13 2006-10 2012-15
Kenny Hill  Marcus Jackson Sean Stilley  NS THROWN Trevone Boykin Andy Dalton Casey Printers Casey Pachall Sean Stilley Kenny Hill Jeff Ballard Tye Gunn Brandon Hassell Patrick Batteaux  PCT. (MIN. 100 ATTEMPTS) Casey Pachall Andy Dalton Trevone Boykin Kenny Hill	2016-Pres. 2005-09 1999-02  2012-15 2006-10 1999-01 2010-13 1999-02 2016-Pres. 2001-05 2001-04 1998-99  2010-13 2006-10 2012-15 2016-Pres.
Kenny Hill  Marcus Jackson Sean Stilley  NS THROWN Trevone Boykin Andy Dalton Casey Printers Casey Pachall Sean Stilley Kenny Hill Jeff Ballard Tye Gunn Brandon Hassell Patrick Batteaux  PCT. (MIN. 100 ATTEMPTS) Casey Pachall Andy Dalton Trevone Boykin Kenny Hill Jeff Ballard	2016-Pres. 2005-09 1999-02  2012-15 2006-10 1999-01 2010-13 1999-02 2016-Pres. 2003-06 2001-05 2001-04 1998-99  2010-13 2006-10 2012-15 2016-Pres. 2003-06
Kenny Hill  Marcus Jackson Sean Stilley  NS THROWN Trevone Boykin Andy Dalton Casey Printers Casey Pachall Sean Stilley Kenny Hill Jeff Ballard Tye Gunn Brandon Hassell Patrick Batteaux  PCT. (MIN. 100 ATTEMPTS) Casey Pachall Andy Dalton Trevone Boykin Kenny Hill Jeff Ballard Sean Stilley	
Kenny Hill  Marcus Jackson Sean Stilley  NS THROWN Trevone Boykin Andy Dalton Casey Printers Casey Pachall Sean Stilley Kenny Hill Jeff Ballard Tye Gunn Brandon Hassell Patrick Batteaux  PCT. (MIN. 100 ATTEMPTS) Casey Pachall Andy Dalton Trevone Boykin Kenny Hill Jeff Ballard Sean Stilley	
Kenny Hill  Marcus Jackson Sean Stilley  NS THROWN Trevone Boykin Andy Dalton Casey Printers Casey Pachall Sean Stilley Kenny Hill Jeff Ballard Tye Gunn Brandon Hassell Patrick Batteaux  PCT. (MIN. 100 ATTEMPTS) Casey Pachall Andy Dalton Trevone Boykin Kenny Hill Jeff Ballard Sean Stilley Brandon Hassell Casey Printers	2016-Pres. 2005-09 1999-02  2012-15 2006-10 1999-01 2010-13 1999-02 2016-Pres. 2001-04 1998-99  2010-13 2006-10 2012-15 2016-Pres. 2003-06 1999-02 2001-04
Kenny Hill  Marcus Jackson Sean Stilley  NS THROWN Trevone Boykin Andy Dalton Casey Printers Casey Pachall Sean Stilley Kenny Hill Jeff Ballard Tye Gunn Brandon Hassell Patrick Batteaux  PCT. (MIN. 100 ATTEMPTS) Casey Pachall Andy Dalton Trevone Boykin Kenny Hill Jeff Ballard Sean Stilley Brandon Hassell Casey Printers	2016-Pres. 2005-09 1999-02  2012-15 2006-10 1999-01 1999-01 2010-13 1999-02 2016-Pres. 2001-04 1998-99  2010-13 2006-10 2012-15 2016-Pres. 2003-06 1998-09
Kenny Hill Marcus Jackson Sean Stilley  NS THROWN Trevone Boykin Andy Dalton Casey Printers Casey Pachall Sean Stilley Kenny Hill Jeff Ballard Tye Gunn Brandon Hassell Patrick Batteaux  PCT. (MIN. 100 ATTEMPTS) Casey Pachall Andy Dalton Trevone Boykin Kenny Hill Jeff Ballard Sean Stilley Brandon Hassell Casey Printers Marcus Jackson	2016-Pres. 2005-09 1999-02  2012-15 2006-10 1999-01 2010-13 1999-02 2016-Pres. 2001-04 1998-99  2010-13 2006-10 2012-15 2016-Pres. 2003-06 1999-02 2010-13 2005-09
Kenny Hill  Marcus Jackson Sean Stilley  NS THROWN Trevone Boykin Andy Dalton Casey Printers Casey Pachall Sean Stilley Kenny Hill Jeff Ballard Tye Gunn Brandon Hassell Patrick Batteaux  PCT. (MIN. 100 ATTEMPTS) Casey Pachall Andy Dalton Trevone Boykin Kenny Hill Jeff Ballard Sean Stilley Brandon Hassell Casey Printers	
	Trevone Boykin Andy Dalton Casey Pachall Casey Printers Jeff Ballard Tye Gunn Brandon Hassell Sean Stilley Marcus Jackson Patrick Batteaux  S Trevone Boykin Andy Dalton Casey Pachall Jeff Ballard Tye Gunn Sean Stilley Marcus Jackson Patrick Batteaux  S Trevone Boykin Andy Dalton Casey Printers Kenny Hill Brandon Hassell Tye Gunn Sean Stilley Marcus Jackson  DS Trevone Boykin Andy Dalton Casey Printers Jeff Ballard Kenny Hill Tye Gunn Sean Stilley Marcus Jackson  S Trevone Boykin Andy Dalton Casey Printers Jeff Ballard Brandon Hassell Kenny Hill Tye Gunn Sean Stilley Marcus Jackson  S Trevone Boykin Andy Dalton Casey Pachall Casey Printers Jeff Ballard Casey Printers Jeff Ballard Casey Printers Jeff Ballard

PΛC	S EEFICIE	NCY (MIN. 100 ATTEMPTS	١
		Casey Pachall	
2	1431	Trevone Boykin	2012-1
3	140.7	Andy Dalton	2006-1
4	138 6	Jeff Ballard	2003-0
5	1371	Casev Printers	1999-0
6.	135.5	Casey Printers Brandon Hassell	2001-0
7.	129.2	Kenny Hill	2016-Pres
8.	122.2	Marcus Jackson	2005-0
9.	120.6	Tye Gunn	2001-0
10.	112.5	Sean Stilley	1999-0
11	89.5	Patrick Batteaux	1998-9
YAR	DS/PASS	(MIN. 100 ATTEMPTS)	
1	8.2	Brandon Hassell	2001-0
2.	8.0	Casey Printers	1999-0
3	7.9	Trevone Boykin	2012-1
	7.9	Trevone Boykin Casey Pachall	2010-1
5	7.8	Andy Dalton	2006-1
	78	Jeff Ballard	2003-0
7	7.3	Kenny Hill	2016-Pres
8	6.8	Tye Gunn	2001-0
9	6.7	Sean Stilley	1999-0
10	6.5	Marcus Jackson	2005-0
11	4.6	Patrick Batteaux	1998-9
YAR	DS/COMP	PLETION (MIN. 100 ATTEMI	PTS)
1	14.5	Brandon Hassell	2001-0
2	14.3	Casey Printers	1999-0
2			
ა	12.9	Trevone Boykin	2012-1
3 4	12.7	Trevone Boykin  Jeff Ballard	2012-1 2003-0
4	12.7 12.7	Jeff Ballard Andy Dalton	2012-1 2003-0 2006-1
4 6	12.7 12.7 12.6	Jeff Ballard Andy Dalton Casey Pachall	2012-1 2003-0 2006-1 2010-1
4 6	12.7 12.7 12.6	Jeff Ballard Andy Dalton Casey Pachall	2012-1 2003-0 2006-1 2010-1
4 6 7 8	12.7 12.7 12.6 12.4 <b>11.9</b>	Jeff Ballard Andy Dalton Casey Pachall Tye Gunn Kenny Hill	2012-1 2003-0 2006-1 2010-1 2001-0 <b>2016-Pres</b>
4 6 7 8 9	12.7 12.7 12.6 12.4 <b>11.9</b> 11.7	Jeff Ballard Andy Dalton Casey Pachall Tye Gunn Kenny Hill Marcus Jackson	2012-1 2003-0 2006-1 2010-1 2001-0 <b>2016-Pres</b> 2005-0
4 6 7 8 9	12.7 12.7 12.6 12.4 <b>11.9</b> 11.7	Jeff Ballard Andy Dalton Casey Pachall Tye Gunn Kenny Hill	2012-1 2003-0 2006-1 2010-1 2001-0 <b>2016-Pres</b> 2005-0
4 6 7 8 9 10	12.7 12.7 12.6 12.4 11.9 11.7 11.5	Jeff Ballard Andy Dalton Casey Pachall Tye Gunn Kenny Hill Marcus Jackson Sean Stilley  E (MIN. 20 GAMES)	2012-1 2003-0 2006-1 2010-1 2001-0 2016-Pres 2005-0 1999-0
4 6 7 8 9 10 YAR	12.7 12.7 12.6 12.4 11.9 11.7 11.5 DS/GAME 223.5	Jeff Ballard Andy Dalton Casey Pachall Tye Gunn Kenny Hill Marcus Jackson Sean Stilley  E (MIN. 20 GAMES) Trevone Boykin	2012-1 2003-0 2006-1 2010-1 2011-0 2016-Pres 2005-0 1999-0
4 6 7 8 9 10 YAR 1 2	12.7 12.7 12.6 12.4 11.9 11.7 11.5 DS/GAME 223.5 206.3	Jeff Ballard Andy Dalton Casey Pachall Tye Gunn Kenny Hill Marcus Jackson Sean Stilley  E (MIN. 20 GAMES) Trevone Boykin Andy Dalton	2012-1 2003-0 2006-1 2010-1 2010-1 2016-Pres 2005-0 1999-0 2012-1 2006-1
4 6 7 8 9 10 YARI 1 2 3	12.7 12.7 12.6 12.4 11.9 11.7 11.5 DS/GAME 223.5 206.3 175.2	Jeff Ballard Andy Dalton Casey Pachall Tye Gunn Kenny Hill Marcus Jackson Sean Stilley  E (MIN. 20 GAMES) Trevone Boykin Andy Dalton Jeff Ballard	2012-1 2003-0 2006-1 2010-1 2011-0 2016-Pres 2005-0 1999-0 2012-1 2006-1 2003-0
4 6 7 8 9 10 YARI 1 2 3 4	12.7 12.7 12.6 12.4 11.9 11.5 DS/GAME 223.5 206.3 175.2 169.2	Jeff Ballard Andy Dalton Casey Pachall Tye Gunn Kenny Hill Marcus Jackson Sean Stilley  E (MIN. 20 GAMES) Trevone Boykin Andy Dalton Jeff Ballard Casey Pachall	2012-1 2003-0 2006-1 2010-1 2016-Pres 2005-0 1999-0 2012-1 2006-1 2003-0 2010-1
4 6 7 8 9 10 YARI 1 2 3 4 5.	12.7 12.6 12.4 11.9 11.5 DS/GAME 223.5 206.3 175.2 169.2 156.8	Jeff Ballard Andy Dalton Casey Pachall Tye Gunn Kenny Hill Marcus Jackson Sean Stilley  E (MIN. 20 GAMES) Trevone Boykin Andy Dalton Jeff Ballard Casey Pachall Brandon Hassell	2012-1 2003-0 2006-1 2010-1 2010-0 2016-Pres 2005-0 1999-0 2012-1 2006-1 2003-0 2010-1
4 6 7 8 9 10 YARI 1 2 3 4 6	12.7 12.7 12.6 12.4 11.9 11.7 11.5 DS/GAME 223.5 206.3 175.2 169.2 156.8 149.1	Jeff Ballard Andy Dalton Casey Pachall Tye Gunn Kenny Hill Marcus Jackson Sean Stilley  E (MIN. 20 GAMES) Trevone Boykin Andy Dalton Jeff Ballard Casey Pachall Brandon Hassell Casey Printers	2012-1 2003-0 2006-1 2016-Pres 2005-0 1999-0 2012-1 2006-1 2003-0 2010-1 2001-0
4 6 7 8 9 10 12 3 4 5 7.	12.7 12.7 12.6 12.4 11.9 11.7 11.5 DS/GAME 223.5 206.3 175.2 169.2 156.8 149.1	Jeff Ballard Andy Dalton Casey Pachall Tye Gunn Kenny Hill Marcus Jackson Sean Stilley  E (MIN. 20 GAMES) Trevone Boykin Andy Dalton Jeff Ballard Casey Pachall Brandon Hassell Casey Printers Tye Gunn	2012-1 2003-0 2006-1 2010-1 2016-Pres 2005-0 1999-0 2012-1 2006-1 2003-0 2010-1 2001-0 1999-0 2001-0
4 6 7 9 10 14 2 3 4 5 6 7 8.	12.7 12.7 12.6 12.4 11.9 11.7 11.5 DS/GAME 223.5 206.3 175.2 169.2 156.8 149.1 142.3 87.9	Jeff Ballard Andy Dalton Casey Pachall Tye Gunn Kenny Hill Marcus Jackson Sean Stilley  E (MIN. 20 GAMES) Trevone Boykin Andy Dalton Jeff Ballard Casey Pachall Brandon Hassell Casey Printers Tye Gunn Sean Stilley	2012-1 2003-0 2006-1 2010-1 2016-Pres 2005-0 1999-0 2012-1 2006-1 2003-0 2010-1 2001-0 1999-0
4 6 7 8 9 10  YARI 1 2 3 4 5 6 7 8 9	12.7 12.7 12.6 12.4 11.9 11.7 11.5 DS/GAME 223.5 206.3 175.2 169.2 156.8 149.1 142.3 87.9 38.1	Jeff Ballard Andy Dalton Casey Pachall Tye Gunn Kenny Hill Marcus Jackson Sean Stilley  E (MIN. 20 GAMES) Trevone Boykin Andy Dalton Jeff Ballard Casey Pachall Brandon Hassell Casey Printers Tye Gunn	2012-1 2003-0 2006-1 2010-1 2016-Pres 2005-0 1999-0  2012-1 2006-1 2001-0 1999-0 1999-0 1999-0

### INDIVIDUAL CAREER RECORDS (PATTERSON ERA - 1998-PRES.)

RECEIVING		TOTAL OF	FENSE		SCORING				
RECEIVING YA	ADDC		TOTAL OFFENSE YARDS			POINTS			
1. 2,785	Josh Doctson	2013-15			0040 45	1.		Jaden Oberkrom	2012-15
2 2,765	Josh Boyce		1 12,777 2 11,925	Trevone Boykin		2.	407	Ross Evans	
32,316	Jimmy Young		35,607	Andy Dalton		3.		Nick Browne	2001-03
4. 2,111	Cory Rodgers			Casey Pachall		4.	288	La Dainian Tomlinson	1998-00
5 1,812		2002-03	4 4,940 5. 4,904	Jeff Ballard Casey Printers	2003-06	5	254	Chris Manfredini	2005-07
6. 1,544	La Tarence Dunbar		6. 4,725	Casey Frinters La Dainian Tomlinson	1999-01 1998-00	6	246	Lonta Hobbs	2002-06
7. 1,432	Kolby Listenbee		74,238	Brandon Hassell		7	237	Chris Kaylakie	1998-00
8. 1,343		2001-02	74,236 8.	Kenny Hill		8		Matthew Tucker	2009-12
9 1,312	Brandon Carter		93,389			9	176	Josh Doctson	2013-1
101,299		2007-10	93,369 10 3,071	Tye Gunn Lonta Hobbs		10	174 174	Joseph Turner _ Cory Rodgers	
RECEPTIONS			] TOUCHDOWN:	S RESPONSIBLE FOR		TOU	CHDOWNS		2002 00
1. 180	Josh Doctson	2013-15	1. 114	Trevone Boykin	2012-15	1.		La Dainian Tomlinson	1998-00
2. 161	Josh Boyce		2. 93	Andy Dalton	2006-10	2.		Lonta Hobbs	2002-0
3 150	Cory Rodgers		3. 48	La Dainian Tomlinson		3		Matthew Tucker	
4. 147	Jimmy Young		4. 47		2010-13	3 4		Josh Doctson	
5. 120	Jeremy Kerley		5. 45	Casey Printers		4	25 29	Joseph Turner	
6. 109	La Tarence Dunbar		6. 43	Jeff Ballard			29	Cory Rodgers	
7. 103		2000-04	7. 41		2002-06	7	28	Trevone Boykin	
8. 91		2009-12	8. 34	Lonta Hoods Matthew Tucker		/. <u> </u>	26		
9. 90	Brandon Carter					0			
10. 85	Bart Johnson	2006-10	929 29			9	24 24		
00	Dui t ooiiiiooii	2000-10					Z4	Lu vvesiey	2009-1
TOLICUID OVA/A	ie.		29	Cory Rodgers	2002-05	KIC	KING		
LOUCHDOWN		2010.15	29	Brandon Hassell	2001-04	KIC	IXIIIVG_		
129	Josh Doctson					DAT	KICKS MA	ne .	
222				SE/GAME (MIN. 11 GAMES				Ross Evans	2000 1
3 17			1 293.6	Kenny Hill	2016-Pres.		239		2008-1
4 13		2006-10	2266.2	Trevone Boykin		2		Jaden Oberkrom	
	LaTarence Dunbar		3238.5	Andy Dalton	2006-10		114	Chris Kaylakie	
		2007-10	4205.8	Jeff Ballard			113	Chris Manfredini	2005-0
79		2012-15	5 176.6	Brandon Hassell			104	Nick Browne	
9	Brandon Carter	2011-13	6175.2	Casey Pachall	2010-13	6		Peter Lococo	2004-0
9	Antoine Hicks	2008-11	7. 158.2	Casey Printers		1	27	Brandon Hatfield	
9	Bart Johnson	2006-10	8. 154.0	Tye Gunn	2001-05	8	13	Mike Wynn	2001-04
			9. 143.2	La Dainian Tomlinson	1998-00	DAT	VIOVO ATI	FEMALTED	
YARDS/CATC	H (MIN. 20 RECEPTIONS	)	10 101.0	Basil Mitchell	1998	PAI	KICKS AT1		0000 4
1. 19.35	Kolby Listenbee	2012-15	11 94.9	Sean Stilley	1999-02	I	255	Ross Evans	
2 18.00	Taj Williams	2016-Pres.				2		Jaden Oberkrom	2012-1
3. 17.59		2000-04	TOTAL OFFENS	SE/PLAY (MIN. 150 PLAYS)			122	Chris Manfredini	
4. 16.98	Shae Reagan	2004-08	1. 6.89	Andy Dalton	2006-10		117	Chris Kaylakie	
5 16.79		2008-11	2 6.86	Trevone Boykin		_	107	Nick Browne	
6. 16.39	Michael Depriest		3 6.83	Casey Pachall		6		Peter Lococo	
7. 16.38	Adrian Madise		4 6.77	Vasey i acriali Waymon James		7		Brandon Hatfield	
8. 16.31	Cody McCarty			vvaymon dames	2010-13 2016-Pres.	8	13	Mike Wynn	2001-04
9. 15.87	Deante' Gray		5 6.76			D4.T	WOW DOT	(BAIN 40 ATTEMPTO)	
10 15.76	Jimmy Young		6 6.69	Basil Mitchell				(MIN. 40 ATTEMPTS)	
11 15.75			7 6.64	Jeff Ballard		1		Jaden Oberkrom	
11 15./5	Josh Boyce	2010-12	8 6.62	Brandon Hassell	2001-04	2	97.4	Chris Kaylakie	1998-0
	(OAREP (BAIN)		9 6.43	Casey Printers	1999-01	3	97.2	Nick Browne	2001-03
	GAME (MIN. 5 GAMES)		106.31	Ed Wesley	2009-11		95.0	Peter Lococo	
1 5.00	Josh Doctson	2013-15	11 6.05	La Dainian Tomlinson	1998-00	5		Ross Evans	2008-1
2 4.17	Cory Rodgers	2002-05				6	92.6	Chris Manfedini	2005-0
3 4.13	Josh Boyce	2010-12	ALL-PURPOSE	YARDS					
43.73	Adrian Madise	2001-02	15,306	La Dainian Tomlinson	1998-00	FIEL	D GOALS I		
5 3.62	Shaun Nixon	2015-Pres.	2. 4,798	Cory Rodgers	2002-05	1	79	Jaden Oberkrom	2012-1
6 3.57	KaVontae Turpin	2015-Pres.	34,488	Aaron Brown	2005-08	2	65	Nick Browne	2001-0
7 3.33	Quentily Harmon	2005-06	43,910	Jeremy Kerley	2007-10	3	56	Ross Evans	2008-1
8. 3.12	Reggie Harrell	2000-04	53,526	Lonta Hobbs	2002-06	4	47	Chris Manfredini	2005-0
9 2.77	Jimmy Young	2006-10	6. 3.302	La Tarence Dunbar		5	41	Chris Kaylakie	1998-0
10. 2.57	Brandon Carter	2011-13	7. 3,161	Robert Merrill	2002-06	6	22	Peter Lococo	2004-0
2.07	514114011 011 101	2011 10	8. 3,034	B.J. Catalon	2002-00				
				Ed Weslev	2012-14	FIEL	D GOALS A	ATTEMPTS	
			92,876			1.	100	Jaden Oberkrom	2012-1
			10 2,864	Matthew Tucker	2009-12	2	83	Nick Browne	2001-03
			ALL D.:	VADDO (0.445= /5-111		3	68	Ross Evans	2008-1
				YARDS/GAME (MIN. 11 GA	•	4.	56	Chris Kaylakie	
			1160.8	La Dainian Tomlinson		5.		Chis Manfredini	
			2133.3	Cory Rodgers	2002-05	6.	36	Peter Lococo	2004-0
			3 126.7	KaVontae Turpin	2015-Pres.	7	34	Mike Wynn	2001-04
			4 107.4	Basil Mitchell	1998				
			5 106.9	Aaron Brown		FIFI	D GOAL PO	CT. (MIN. 10 ATTEMPTS)	
			6 94.8	B.J. Catalon	2012-14	1	870	Chris Manfrodini	2005.0
			6 94.8 7. 90.4			1 2		Chris Manfredini Ross Evans	
				Lonta HobbsRobert Merrill	2002-06 2002-06		82.4	Chris Manfredini Ross Evans Jaden Oberkrom	2005-07 2008-1 2012-19

90.3\_

78.2

\_\_\_\_ 79.8\_

8.

10.

Robert Merrill\_

Jeremy Kerley

Ed Wesley

2002-06

2009-11

2007-10

3.

79.0

\_\_\_\_ 78.3\_

5. \_\_\_\_ 73.2\_

6. \_\_\_\_ 68.4\_

Jaden Oberkrom

Nick Browne

Chris Kaylakie\_\_\_ Brandon Hatfield\_ 2012-15

\_ 2001-03 \_ 1998-00

2016-Pres.

## **INDIVIDUAL CAREER RECORDS** (PATTERSON ERA - 1998-PRES.)

**FUMBLE RETURN YARDS** 

PUNT YARDS		
	Ethan Perry	2012-1
2. 8.081	Anson Kelton	2008-1
36,898	Joey Biasatti	1999-0
45,664	John Braziel	2000-04
55,036	Royce Huffman	1998-9
63,900	Brian Cortney	2005-0
73,330 8	Derek Wash Adam Nunez	2005-0
9. 193	Andy Dalton	2006-1
10 153	Chris Kaylakie	1998-0
PUNT ATTEM		
1 273	Ethan Perry	2012-1
2 202	Anson Kelton	2008-1
3 106 4 145	Joey Biasatti John Braziel	2000-0
5. 124	Royce Huffman	1998-9
6 101	Brian Cortney	2005-0
7 81	Derek Wash	2005-0
872	Adam Nunez	2016-Pres
96 104	Andy Dalton Chris Kaylakie	2006-1 1998-0
	(MIN. 10 ATTEMPTS)	
	Derek Wash	2005-0
2. 41.06	Joey Biasatti	1999-0
340.68	Ethan Perry	2012-1
4 40.61	Royce Huffman	1998-9
5 40.00	Anson Kelton	2008-1
6 39.60	Adam Nunez	2016-Pres
739.06	John Braziel Brian Cortney	2000-0
	_	2003-00
RETURNS	S	2003-0
RETURNS	S	
RETURNS  PUNT RETURN  11,299 2840	N YARDS  Jeremy Kerley Brian Bonner	2007-1i 2003-0
RETURNS PUNT RETUR  11,299 2840 3825	N YARDS Jeremy Kerley Brian Bonner Cory Rodgers	2007-1 2003-0 2002-0:
RETURNS  PUNT RETUR  11,299 2840 3825 4536	N YARDS  Jeremy Kerley  Brian Bonner  Cory Rodgers  Cameron Echols-Luper	2007-11 2003-0 2002-0: 2013-1:
PUNT RETURN:  11,299 2840 3825 4536 5535	N YARDS Jeremy Kerley Brian Bonner Cory Rodgers Cameron Echols-Luper LaVar Veale	2007-1 2003-0 2013-1 1998-0
PUNT RETURN:  11,299 2840 3825 4536 5535 6399	N YARDS  Jeremy Kerley Brian Bonner Cory Rodgers Cameron Echols-Luper LaVar Veale Jason Goss	2007-1 2003-0 2002-0 2013-1 1998-0 1998-0
PUNT RETURN:  11,299 2840 3825 4536 5535 6399 7345	N YARDS  Jeremy Kerley Brian Bonner Cory Rodgers Cameron Echols-Luper La Var Veale Jason Goss Terran Williams	2007-11 2003-0 2002-0: 2013-1: 1998-0: 1999-0:
PUNT RETURN:  11,299 2840 3825 4536 5535 6399 7345 8306	N YARDS  Jeremy Kerley Brian Bonner Cory Rodgers Cameron Echols-Luper La Var Veale Jason Goss Terran Williams KaVontae Turpin	2007-1 2003-0 2002-0 2013-1 1998-0 1998-0 1999-0
PUNT RETURN: 1.	N YARDS  Jeremy Kerley Brian Bonner Cory Rodgers Cameron Echols-Luper La Var Veale Jason Goss Terran Williams	2007-11 2003-01 2003-01 1998-01 1999-01 2015-Pres 1998-91
PUNT RETURN:  11,299 2840 3825 4536 5535 6399 7345 8306 9297 10244  PUNT RETUR	N YARDSJeremy Kerley	
RETURNS PUNT RETURN 11,299 2840 3825 4536 5535 6399 7345 8306 9297 10244  PUNT RETUR 194	N YARDS	2007-1 2003-0 
PUNT RETURN:  1.	N YARDS  Jeremy Kerley Brian Bonner Cory Rodgers Cameron Echols-Luper LaVar Veale Jason Goss Terran Williams KaVontae Turpin Royce Huffman Skye Dawson  NS Jeremy Kerley Cory Rodgers	
PUNT RETURN:  1. 1,299 2. 840 3. 825 4. 536 5. 535 6. 399 7. 345 8. 306 9. 297 10. 244  PUNT RETUR 1. 94 2. 69 3. 65	N YARDS  Jeremy Kerley  Brian Bonner  Cory Rodgers  Cameron Echols-Luper  La Var Veale  Jason Goss  Terran Williams  KaVontae Turpin  Royce Huffman  Skye Dawson  NS  Jeremy Kerley  Cory Rodgers  Brian Bonner	
PUNT RETURN:  1.	N YARDS Jeremy KerleyBrian BonnerCory RodgersCameron Echols-LuperLaVar VealeJason GossTerran WilliamsKaVontae TurpinRoyce HuffmanSkye Dawson	
RETURNS PUNT RETURN 1.	N YARDS	
RETURNS  PUNT RETUR  1.	N YARDS  Jeremy Kerley Brian Bonner Cory Rodgers Cameron Echols-Luper LaVar Veale Jason Goss Terran Williams KaVontae Turpin Royce Huffman Skye Dawson  NS Jeremy Kerley Cory Rodgers Brian Bonner LaVar Veale Cameron Echols-Luper Terran Williams Jason Goss	
PUNT RETURN:  1. 1,299 2. 840 3. 825 4. 536 5. 535 6. 399 7. 345 8. 306 9. 297 10. 244  PUNT RETUR 1. 94 2. 69 3. 65 4. 55 5. 47 6. 39 8. 39 8. 36	N YARDS  Jeremy Kerley  Brian Bonner  Cory Rodgers  Cameron Echols-Luper  La Var Veale  Jason Goss  Terran Williams  KaVontae Turpin  Royce Huffman  Skye Dawson  NS  Jeremy Kerley  Cory Rodgers  Brian Bonner  La Var Veale  Cameron Echols-Luper  Terran Williams  Jason Goss  Royce Huffman	2007-1 2003-0 2013-1 1998-0 1998-0 1999-0 2015-Pres 1998-9 2009-1 2007-1 2002-0 2003-0 1998-0 1998-0 1998-0
PUNT RETURN:  1. 1,299 2. 840 3. 825 4. 536 5. 535 6. 399 7. 345 8. 306 9. 297 10. 244  PUNT RETUR 1. 94 2. 69 3. 65 4. 55 5. 47 6. 39 8. 39 8. 36 9. 39	N YARDS  Jeremy Kerley Brian Bonner Cory Rodgers Cameron Echols-Luper LaVar Veale Jason Goss Terran Williams KaVontae Turpin Royce Huffman Skye Dawson  NS Jeremy Kerley Cory Rodgers Brian Bonner LaVar Veale Cameron Echols-Luper Terran Williams Jason Goss	
RETURNS PUNT RETURN 1.	N YARDS  Jeremy Kerley  Brian Bonner  Cory Rodgers  Cameron Echols-Luper  La Var Veale  Jason Goss  Terran Williams  KaVontae Turpin  Royce Huffman  Skye Dawson  NS  Jeremy Kerley  Cory Rodgers  Brian Bonner  La Var Veale  Cameron Echols-Luper  Terran Williams  Jason Goss  Royce Huffman  Skye Dawson  KaVontae Turpin	
RETURNS  PUNT RETUR  1.	N YARDS  Jeremy Kerley Brian Bonner Cory Rodgers Cameron Echols-Luper LaVar Veale Jason Goss Terran Williams KaVontae Turpin Royce Huffman Skye Dawson  NS Jeremy Kerley Cory Rodgers Brian Bonner LaVar Veale Cameron Echols-Luper Terran Williams Jason Goss Royce Huffman Skye Dawson  KaVontae Turpin	
RETURNS  PUNT RETUR  1.	N YARDS  Jeremy Kerley Brian Bonner Cory Rodgers Cameron Echols-Luper LaVar Veale Jason Goss Terran Williams KaVontae Turpin Royce Huffman Skye Dawson  NS  Jeremy Kerley Cory Rodgers Brian Bonner LaVar Veale Cameron Echols-Luper Terran Williams Jason Goss Royce Huffman Skye Dawson  KaVontae Turpin	
RETURNS PUNT RETURN 1.	N YARDS  Jeremy Kerley  Brian Bonner  Cory Rodgers  Cameron Echols-Luper  La Var Veale  Jason Goss  Terran Williams  KaVontae Turpin  Royce Huffman  Skye Dawson  NS  Jeremy Kerley  Cory Rodgers  Brian Bonner  La Var Veale  Cameron Echols-Luper  Terran Williams  Jason Goss  Royce Huffman  Skye Dawson  KaVontae Turpin  FRETURN (MIN. 15 ATTEN  Jeremy Kerley  Brian Bonner  Cory Rodgers	
PUNT RETURN:  1.	N YARDS  Jeremy Kerley  Brian Bonner  Cory Rodgers  Cameron Echols-Luper  La Var Veale  Jason Goss  Terran Williams  KaVontae Turpin  Royce Huffman  Skye Dawson  NS  Jeremy Kerley  Cory Rodgers  Brian Bonner  La Var Veale  Cameron Echols-Luper  Terran Williams  Jason Goss  Royce Huffman  Skye Dawson  KaVontae Turpin  FRETURN (MIN. 15 ATTEN  Jeremy Kerley  Brian Bonner  Cory Rodgers  Cory Rodgers  Cory Rodgers	
PUNT RETURN:  1.	N YARDS  Jeremy Kerley  Brian Bonner  Cory Rodgers  Cameron Echols-Luper  La Var Veale  Jason Goss  Terran Williams  KaVontae Turpin  Royce Huffman  Skye Dawson  NS  Jeremy Kerley  Cory Rodgers  Brian Bonner  La Var Veale  Cameron Echols-Luper  Terran Williams  Jason Goss  Royce Huffman  Skye Dawson  KaVontae Turpin  FRETURN (MIN. 15 ATTEN  Jeremy Kerley  Brian Bonner  Cory Rodgers  Cory Rodgers  Cory Rodgers  Cory Rodgers  Cameron Echols-Luper  Terran Williams  Lavar Veale  Cameron Echols-Luper  Terran Williams  Lavar Veale  Cameron Echols-Luper  Cory Rodgers  Cameron Echols-Luper	
PUNT RETURN:  1. 1,299 2. 840 3. 825 4. 536 5. 535 6. 399 7. 345 8. 306 9. 297 10. 244  PUNT RETURI 1. 94 2. 69 3. 65 4. 55 5. 47 6. 39 8. 36 9. 30 10. 27  YARDS/PUNT 1. 13.82 2. 12.92 3. 11.96 4. 11.40 5. 11.33 6. 10.23	N YARDS  Jeremy Kerley  Brian Bonner  Cory Rodgers  Cameron Echols-Luper  La Var Veale  Jason Goss  Terran Williams  KaVontae Turpin  Royce Huffman  Skye Dawson  NS  Jeremy Kerley  Cory Rodgers  Brian Bonner  La Var Veale  Cameron Echols-Luper  Terran Williams  Jason Goss  Royce Huffman  Skye Dawson  KaVontae Turpin  FRETURN (MIN. 15 ATTEN  Jeremy Kerley  Brian Bonner  Cory Rodgers  Cory Rodgers  Cory Rodgers	

\_ 8.85\_

\_\_\_\_ 8.25\_

10.

\_ 8.71\_

Terran Williams\_

Marcus Brock\_

Royce Huffman\_

1999, 01-02

\_2003-07

1998-99

1	2	_ KaVontae Turpin	_ 2015-Pres
	2	Jeremy Kerley	2007-1
3	_ 1	11 players	
(ICKOFF	RETU	RN YARDS	
1 1,74	17	_ Cory Rodgers	2002-0
2 1,5	13	_ LaTarence Dunbar	1998-0
31,50	)5	_ Greg McCoy	2008-1
41,2	11	KaVontae Turpin	_ 2015-Pres
5 1,0	15	_ Aaron Brown	2005-0
61,00	)6	Jeremy Kerley	2007-1
/ 95	3/	B.J. Catalon	2012-1
862	14	_ Skye Dawson	2009-1
9 62	<u>//</u> 10	_ Donald Massey _ Reggie Hunt	2004-0
10 34	+0	_ neggie nuit	1330-3
CICKOFF			
1	71	Cory Rodgers	2002-0
2	61	_ LaTarence Dunbar	1998-0
3	<del>1</del> 7	_ Greg McCoy	2008-1
44	4	_ KaVontae Turpin	_ 2015-Pres
53	37	Jeremy Kerley	2007-1
3	37	_ Aaron Brown	2005-0
73	36	_ B.J. Catalon	2012-1
82	29	Donald Massey	2004-0
92	27	_ Deante Gray	2013-1
4	<u> </u>	_ Skye Dawson	2009-1
		ICKOFF RETURN (MIN. 15 A	
1 32.0	JZ	Greg McCoy	2008-
220.0	94 20	Reggie Hunt B.J. Catalon	2012 1
J 27.0	າວ	_ KaVontae Turpin	2015 Dros
5 27.4	13	_ Aaron Brown	2015-1163
6 27	10 10	Jeremy Kerley	2003-0
7 24.9	13	La Tarance Dunbar	1998-0
8 24	61 61	Cory Rodgers	2002-0
9 23.9	95	_ Marcus Brock	2002 0
10. 23.8	35 35	Skye Dawson	2009-1
		RN TOUCHDOWNS	2000 1
l	.ນ າ	_ Greg McCoy _ LaTarence Dunbar	1000 0
3	2	B.J. Catalon	2012-1
J	2	Cory Rodgers	2012-1
5	1	_ Waymon James	2010-1
0	1	Aaron Brown	2005-0
	1	Reggie Hunt	1998-9
	DTION	I RETURN YARDS	
NTERCE			
1 19	95	_ Sam Carter	2011-1
1 19 2 18	95 34	_ Sam Carter _ Quincy Butler	2004-0
1 19 2 18 3 18	95 84 82	_ Quincy Butler _ Russell Gary	2004-0 1998-0
1 19 2 18 3 18 4 19	95 34 32 57	_ Quincy Butler _ Russell Gary _ Marvin Godbolt	2004-0 1998-0 2001-0
1 19 2 18 3 18 4 19 5 19	95 34 32 57 54	Quincy Butler Russell Gary Marvin Godbolt Chris Hackett	2004-0 1998-0 2001-0 2012-1
1 18 2 18 3 18 4 19 5 18 6 14	95 34 32 57 54	Quincy Butler Russell Gary Marvin Godbolt Chris Hackett Derrick Kindred	2004-0 1998-0 2001-0 2012-1 2012-1
1 19 2 18 3 18 4 19 5 19 6 14 7 13	95 34 32 57 54 40 36	Quincy Butler Russell Gary Marvin Godbolt Chris Hackett Derrick Kindred Steven Coleman	2004-0 1998-0 2001-0 2012-1 2012-1 2004-0
119 218 318 419 519 614 713 812	95 34 32 57 54 40 36 22	Quincy Butler Russell Gary Marvin Godbolt Chris Hackett Derrick Kindred Steven Coleman Rafael Priest	2004-0 1998-0 2001-0 2012-1 2012-1 2004-0 2005-0
119 218 318 419 519 617 713 812 91	95 84 82 57 54 10 86 22 10	Quincy Butler Russell Gary  Marvin Godbolt Chris Hackett Derrick Kindred Steven Coleman Rafael Priest Tank Carder	2004-0 1998-0 2001-0 2012-1 2012-1 2004-0 2005-0 2008-
119 218 318 419 519 617 713 812 91	95 84 82 57 54 10 86 22 10	Quincy Butler Russell Gary Marvin Godbolt Chris Hackett Derrick Kindred Steven Coleman Rafael Priest	2004-0 1998-0 2001-0 2012-1 2012-1 2004-0 2005-0 2008-1
1. 19 2. 18 3. 18 4. 19 5. 19 6. 14 7. 13 8. 12 9. 11 10. 10	95 84 82 67 64 10 10 10 PTION	Quincy Butler Russell Gary Marvin Godbolt Chris Hackett Derrick Kindred Steven Coleman Rafael Priest Tank Carder Brian Bonner	2004-0 1998-0 2001-0 2012-1 2012-1 2004-0 2005-0 2008- 2003-0
1. 15 2. 18 2. 18 3. 18 4. 19 5. 19 6. 14 7. 13 8. 12 9. 11 10. 10   NTERCEI 1.	95 34 32 57 54 10 22 110 99 PTION	Quincy Butler Russell Gary Marvin Godbolt Chris Hackett Derrick Kindred Steven Coleman Rafael Priest Tank Carder Brian Bonner  I RETURNS TOUCHDOWNS Tank Carder	2004-0 1998-0 2001-0 2012-1 2012-1 2004-0 2005-0 2008-1 2003-0
1. 15 2. 18 2. 18 3. 18 4. 19 5. 19 6. 14 7. 13 8. 12 9. 11 10. 10   NTERCEI 1.	95	Quincy Butler Russell Gary Marvin Godbolt Chris Hackett Derrick Kindred Steven Coleman Rafael Priest Tank Carder Brian Bonner  IRETURNS TOUCHDOWNS Tank Carder Derrick Kindred	2004-0 1998-0 2001-0 2012-1 2012-1 2004-0 2005-0 2008-1 2003-0
1. 15 2. 18 2. 18 3. 18 4. 19 5. 19 6. 14 7. 13 8. 12 9. 11 10. 10   NTERCEI 1.	95 34 32 57 54 10 99 PTION 3 2 2	Quincy Butler Russell Gary Marvin Godbolt Chris Hackett Derrick Kindred Steven Coleman Rafael Priest Tank Carder Brian Bonner  I RETURNS TOUCHDOWNS Tank Carder Derrick Kindred Elisha Olabode	2004-0 1998-0 2001-0 2012-1 2012-1 2004-0 2005-0 2008-1 2003-0
119 218 318 419 519 11 1010  NTERCE	95	Quincy Butler Russell Gary Marvin Godbolt Chris Hackett Derrick Kindred Steven Coleman Rafael Priest Tank Carder Brian Bonner  IRETURNS TOUCHDOWNS Tank Carder Derrick Kindred	2004-0 1998-0 2001-0 2012-1 2004-0 2005-0 2008-1 2003-0 2008-1 2012-1 2010-1

1	80	Kendrick Patterson	1998-99
2	_65	Curtis Fuller	1998-00
3	_ 59	Josh Carraway	2012-16
4	_40	Terrell Lathan	2012-15
5	_36	Jason Goss	1998-02
	36	Charlie Owens	1998-01
7	_35	Tyrone Sanders	1999-03
8	_22	Robert Henson	2004-08

0			
	22	LaMarcus McDonald	2000-02
10	21	John Turntine	1999-02
FUMI	BLE RETU	JRNS FOR TOUCHDOWNS	
<b>FUMI</b>	BLE RETU	JRNS FOR TOUCHDOWNS  Kendrick Patterson	1998-99

## **INDIVIDUAL CAREER RECORDS (PATTERSON ERA - 1998-PRES.)**

	ENSE			1	207	Jerry Hughes	2006
					181		
OTA	L TACKLES				167		
	315	_ Jason Phillips	2004-08		154		
2	289	Martin Patterson		٠	154	Tommy Blake	2003
3	272	Robert Henson	2004-08	6	125	La Marcus McDonald	2000
4	262	_ Chad Bayer	1998-01		111	Josh Carraway	
5	256	_ Curtis Fuller	1998-00		101	Terrell Lathan	2010
ò	241	Paul Dawson		0			
	235	Travin Howard		10	101 99	Marvin Godbolt	2001
	235	Derrick Kindred		10	99	Stansly Maponga	2010
a	231	_ La Marcus McDonald	2000-02				
	228	_ Tank Carder			RCEPTIO		
,	220	_ lank carder	2000-11	1	14	Jason Goss	1998
				2	13	Sam Carter	201
	TACKLES			3.	12	Chris Hackett	201
l	194	_ Curtis Fuller			9		
	194	_ Jason Phillips			9		
3	171	Derrick Kindred	2012-15	6	8	Derrick Kindred	201
ŀ	161	_ Chad Bayer	1998-01	o	8		2001
i	159	Robert Henson	2004-08		8	Mark Walker	200
	159	Martin Patterson		0			
7	157	Jeremy Modkins		9	<u>′</u>	Greg McCoy	200
	157		1998-99			Tejay Johnson	
	148	_ Daryl Washington	300e 00		7		
	146 147				7		
·	14/	_ Latvidicus ivicidofidiu	2000-02		7	Quincy Butler	2004
eer	STED TACK	VI EQ					
	130		2001.04	FUME	BLES FOR		
		_ Martin Patterson		1	8		
	121	_ Jason Phillips			8	Jerry Hughes	2006
	113	_ Robert Henson		3	7	Aaron Schobel	1998
ŀ	105	_ Ty Summers			7	Marvin Godbolt	2001
	105	_ Paul Dawson		5.	6	Chase Ortiz	2003
·	101			6.		Chris Hackett	
!	91	_ Tank Carder	2008-11	٠	5		201
	84	_ LaMarcus McDonald	2000-02		5	Tejay Johnson	
).	82	Chris Hackett	2012-14				
0	81	_ Kenny Cain			5 5	Charlie Owens	1998
ACK	LES FOR L	OSS _ La Marcus McDonald	2009-12	FUME	5 5	Charlie Owens	1998
ACK	LES FOR L 50.0 44.5	OSS _ LaMarcus McDonald _ Tommy Blake	2009-12 2000-02 2003-07	1.	5 5 BLES REC	Charlie Owens Shannon Brazzell  COVERED Wayne Daniels	1998 1998 200
ACK	50.0 44.5 44.5	OSS _ La Marcus McDonald Tommy Blake Bo Schobel	2009-12 2000-02 2003-07 2000-03	1.	5 5 BLES REC	Charlie Owens Shannon Brazzell  COVERED Wayne Daniels	1998 1998 200
ACK	50.0 44.5 42.0	OSS _ LaMarcus McDonald Tommy Blake Bo Schobel Aaron Schobel	2009-12 2000-02 2003-07 2000-03 1998-00	1 2	5 5 BLES REC 6 5 5	Charlie Owens Shannon Brazzell  OVERED Wayne Daniels LaMarcus McDonald	1998 1998 2000 2000
ACK	50.0 44.5 42.0 40.5	La Marcus McDonald	2009-12 2000-02 2003-07 2000-03 1998-00 2006-09	1 2	5 5 BLES REC 6 5 5	Charlie Owens Shannon Brazzell  OVERED Wayne Daniels LaMarcus McDonald Russell Gary	1998 2000 2000 1998
CK	50.0 44.5 44.5 42.0 40.5 40.5	OSS _ LaMarcus McDonald Tommy Blake Bo Schobel Aaron Schobel	2009-12 2000-02 2003-07 2000-03 1998-00 2006-09	1.	55 5	Charlie Owens Shannon Brazzell  OVERED Wayne Daniels LaMarcus McDonald Russell Gary Josh Carraway	1998 200 2000 1998 201
CK	50.0 44.5 44.5 42.0 40.5 40.5	La Marcus McDonald	2009-12 2000-02 2003-07 2000-03 1998-00 2006-09 2003-07	1 2	55 56 65 44444_	Charlie Owens Shannon Brazzell  OVERED Wayne Daniels LaMarcus McDonald Russell Gary Josh Carraway Derrick Kindred	
ACK	44.5 44.5 42.0 40.5 38.0	La Marcus McDonald Tommy Blake Bo Schobel Aaron Schobel Jerry Hughes Chase Ortiz Jason Phillips	2009-12 2000-02 2003-07 2000-03 1998-00 2006-09 2003-07 2004-08	1 2	55 56 5 4 4 4	Charlie Owens Shannon Brazzell  OVERED Wayne Daniels LaMarcus McDonald Russell Gary Josh Carraway Derrick Kindred Mike Tuaua	1998 200 2000 1998 201 201
ACK	LES FOR Lo 50.0 44.5 44.5 42.0 40.5 40.5 38.0 35.5	LaMarcus McDonald Tommy Blake Bo Schobel Aaron Schobel Jerry Hughes Chase Ortiz Jason Phillips Chad Bayer	2009-12 2000-02 2003-07 2000-03 1998-00 2006-09 2003-07 2004-08 1998-01	1 2	55 55 5 4 4 4 4	Charlie Owens Shannon Brazzell  OVERED Wayne Daniels LaMarcus McDonald Russell Gary Josh Carraway Derrick Kindred Mike Tuaua Chris Hackett	1998 2000 2000 1998 201: 201: 201: 201:
	(LES FOR Lot 50.0 44.5 44.5 42.0 40.5 40.5 38.0 35.5 34.5	LaMarcus McDonald Tommy Blake Bo Schobel Aaron Schobel Jerry Hughes Chase Ortiz Jason Phillips Chad Bayer Robert Pollard	2009-12 2000-02 2003-07 2000-03 1998-00 2006-09 2003-07 2004-08 1998-01 1999-03	1 2	55 56 5 4 4 4 4	Charlie Owens Shannon Brazzell  OVERED Wayne Daniels LaMarcus McDonald Russell Gary Josh Carraway Derrick Kindred Mike Tuaua Chris Hackett Stansly Maponga	2001 2000 2000 1998 2011 2011 2011 2011 2011
	LES FOR Lo 50.0 44.5 44.5 42.0 40.5 40.5 38.0 35.5	La Marcus McDonald Tommy Blake Bo Schobel Aaron Schobel Jerry Hughes Chase Ortiz Jason Phillips Chad Bayer Robert Pollard	2009-12 2000-02 2003-07 2000-03 1998-00 2006-09 2003-07 2004-08 1998-01 1999-03	1 2	55 56 54 44 44	Charlie Owens Shannon Brazzell  OVERED Wayne Daniels LaMarcus McDonald Russell Gary Josh Carraway Derrick Kindred Mike Tuaua Chris Hackett Stansly Maponga Jerry Hughes	2000 2000 2000 1998 2011 2011 2011 2011 2010 2010
	LES FOR L 50.0 44.5 44.5 42.0 40.5 40.5 38.0 35.5 34.5 32.5	LaMarcus McDonald Tommy Blake Bo Schobel Aaron Schobel Jerry Hughes Chase Ortiz Jason Phillips Chad Bayer Robert Pollard Martin Patterson	2009-12 2000-02 2003-07 2000-03 1998-00 2006-09 2003-07 2004-08 1998-01 1999-03	1 2	55 56 654 44 444	Charlie Owens Shannon Brazzell  OVERED Wayne Daniels LaMarcus McDonald Russell Gary Josh Carraway Derrick Kindred Mike Tuaua Chris Hackett Stansly Maponga Jerry Hughes Bo Schobel	2000 2000 2000 1998 2011 2011 2011 2011 2010 2000 2000
ACK	1. Section	LaMarcus McDonald Tommy Blake Bo Schobel Aaron Schobel Jerry Hughes Chase Ortiz Jason Phillips Chad Bayer Robert Pollard Martin Patterson  SS YARDS	2009-12 2000-02 2003-07 2000-03 1998-00 2006-09 2003-07 2004-08 1998-01 1999-03 2001-04	1 2	55	Charlie Owens Shannon Brazzell  OVERED Wayne Daniels LaMarcus McDonald Russell Gary Josh Carraway Derrick Kindred Mike Tuaua Chris Hackett Stansly Maponga Jerry Hughes Bo Schobel Robert Pollard	2000 2000 2000 1998 2011 2011 2011 2010 2010 2010 2010 201
ACK	LES FOR L  50.0  44.5  42.0  40.5  40.5  38.0  35.5  34.5  32.5  (LE FOR LO  236	LaMarcus McDonald Tommy Blake Bo Schobel Aaron Schobel Jerry Hughes Chase Ortiz Jason Phillips Chad Bayer Robert Pollard Martin Patterson  SS YARDS LaMarcus McDonald	2009-12 2000-02 2003-07 2000-03 1998-00 2006-09 2003-07 2004-08 1998-01 1999-03 2001-04	1 2	55	Charlie Owens Shannon Brazzell  OVERED Wayne Daniels LaMarcus McDonald Russell Gary Josh Carraway Derrick Kindred Mike Tuaua Chris Hackett Stansly Maponga Jerry Hughes Bo Schobel Robert Pollard Chad Bayer	2000 2000 1998 2011 2011 2011 2011 2000 2000 1999 1999
ACK	LES FOR L  50.0  44.5  44.5  42.0  40.5  40.5  38.0  35.5  34.5  32.5  LE FOR LO  236  230	LaMarcus McDonald Tommy Blake Bo Schobel Aaron Schobel Jerry Hughes Chase Ortiz Jason Phillips Chad Bayer Robert Pollard Martin Patterson  SS YARDS LaMarcus McDonald Jerry Hughes	2009-12 2000-02 2003-07 2000-03 1998-00 2006-09 2004-08 1998-01 1999-03 2001-04	1 2	55	Charlie Owens Shannon Brazzell  OVERED Wayne Daniels LaMarcus McDonald Russell Gary Josh Carraway Derrick Kindred Mike Tuaua Chris Hackett Stansly Maponga Jerry Hughes Bo Schobel Robert Pollard Chad Bayer	2000 2000 1998 2011 2011 2011 2011 2000 2000 1999 1999
ACK	LES FOR L  50.0  44.5  44.5  42.0  40.5  38.0  35.5  34.5  32.5  LE FOR LO  236  230  211	LaMarcus McDonald Tommy Blake Bo Schobel Aaron Schobel Jerry Hughes Chase Ortiz Jason Phillips Cchad Bayer Robert Pollard Martin Patterson  SS YARDS La Marcus McDonald Jerry Hughes Tommy Blake	2009-12 2000-02 2003-07 2000-03 1998-00 2006-09 2004-08 1998-01 1999-03 2001-04 2000-02 2006-09 2003-07	1 2	55	Charlie Owens Shannon Brazzell  OVERED Wayne Daniels LaMarcus McDonald Russell Gary Josh Carraway Derrick Kindred Mike Tuaua Chris Hackett Stansly Maponga Jerry Hughes Bo Schobel Robert Pollard Chad Bayer	2000 2000 1998 2011 2011 2011 2011 2000 2000 1999 1999
ACK	LES FOR LU 50.0 44.5 44.5 42.0 40.5 40.5 38.0 35.5 34.5 32.5  LE FOR LO 236 230 211 207	La Marcus McDonald Tommy Blake Bo Schobel Aaron Schobel Jerry Hughes Chase Ortiz Jason Phillips Chad Bayer Robert Pollard Martin Patterson  SS YARDS La Marcus McDonald Jerry Hughes Tommy Blake Chase Ortiz	2009-12  2000-02 2003-07 2000-03 1998-00 2006-09 2003-07 2004-08 1998-01 1999-03 2001-04  2000-02 2006-09 2003-07 2003-07	1 2 4	55	Charlie Owens Shannon Brazzell  OVERED Wayne Daniels LaMarcus McDonald Russell Gary Josh Carraway Derrick Kindred Mike Tuaua Chris Hackett Stansly Maponga Jerry Hughes Bo Schobel Robert Pollard Chad Bayer Curtis Fuller	2000 2000 1998 2011 2011 2011 2011 2000 2000 1999 1999
ACK	LES FOR L  50.0  44.5  44.5  42.0  40.5  38.0  35.5  34.5  32.5  LE FOR LO  236  230  211	LaMarcus McDonald Tommy Blake Bo Schobel Aaron Schobel Jerry Hughes Chase Ortiz Jason Phillips Cchad Bayer Robert Pollard Martin Patterson  SS YARDS La Marcus McDonald Jerry Hughes Tommy Blake	2009-12  2000-02 2003-07 2000-03 1998-00 2006-09 2003-07 2004-08 1998-01 1999-03 2001-04  2000-02 2006-09 2003-07 2003-07	1 2 4	5	Charlie Owens Shannon Brazzell  OVERED Wayne Daniels LaMarcus McDonald Russell Gary Josh Carraway Derrick Kindred Mike Tuaua Chris Hackett Stansly Maponga Jerry Hughes Bo Schobel Robert Pollard Chad Bayer Curtis Fuller	200 200 1998 201 201 201 201 201 201 200 200 1998 1998
ACK	LES FOR LU 50.0 44.5 44.5 42.0 40.5 40.5 38.0 35.5 34.5 32.5  LE FOR LO 236 230 211 207	La Marcus McDonald Tommy Blake Bo Schobel Aaron Schobel Jerry Hughes Chase Ortiz Jason Phillips Chad Bayer Robert Pollard Martin Patterson  SS YARDS La Marcus McDonald Jerry Hughes Tommy Blake Chase Ortiz	2009-12  2000-02 2003-07 2000-03 1998-00 2006-09 2003-07 2001-04  2001-04  2000-02 2006-09 2003-07 2000-03	1 2 4 PASS 1	55	Charlie Owens Shannon Brazzell  OVERED Wayne Daniels LaMarcus McDonald Russell Gary Josh Carraway Derrick Kindred Mike Tuaua Chris Hackett Stansly Maponga Jerry Hughes Bo Schobel Robert Pollard Chad Bayer Curtis Fuller	2000 2000 1998 2011 2011 2011 2011 2010 2000 2000 1999 1999
ACK	LES FOR LU 50.0 44.5 44.5 42.0 40.5 38.0 35.5 34.5 32.5  LE FOR LO 236 230 211 207 205 187	LaMarcus McDonald Tommy Blake Bo Schobel Aaron Schobel Jerry Hughes Chase Ortiz Jason Phillips Chad Bayer Robert Pollard Martin Patterson  SS YARDS LaMarcus McDonald Jerry Hughes Tommy Blake Chase Ortiz Bo Schobel Aaron Schobel	2009-12  2000-02 2003-07 2000-03 1998-00 2006-09 2003-07 2001-04  2001-04  2000-02 2006-09 2003-07 2003-07 2000-03 1998-00	1 2 4 PASS 1 2	5	Charlie Owens Shannon Brazzell  OVERED Wayne Daniels LaMarcus McDonald Russell Gary Josh Carraway Derrick Kindred Mike Tuaua Chris Hackett Stansly Maponga Jerry Hughes Bo Schobel Robert Pollard Chad Bayer Curtis Fuller  IPS Jason Goss Rafael Priest	2000 2000 2000 1998 2011 2011 2011 2010 2000 2000 1999 1999
ACK	LES FOR L  50.0  44.5  42.0  40.5  38.0  35.5  34.5  32.5  (LE FOR LO  236  230  211  207  205  187  152	LaMarcus McDonald Tommy Blake Bo Schobel Aaron Schobel Jerry Hughes Chase Ortiz Jason Phillips Chad Bayer Robert Pollard Martin Patterson  SS YARDS LaMarcus McDonald Jerry Hughes Tommy Blake Chase Ortiz Bo Schobel Aaron Schobel Marvin Godbolt	2009-12  2000-02 2003-07 2000-03 1998-00 2006-09 2003-07 2001-04  2000-02 2006-09 2003-07 2003-07 2000-03 1998-00 2001-04	PASS 1 2 4 3 3	5 5 5 5 5 5 4 4 4 4 4 4 4 4 4 4 4 4 4 4	Charlie Owens Shannon Brazzell  OVERED Wayne Daniels LaMarcus McDonald Russell Gary Josh Carraway Derrick Kindred Mike Tuaua Chris Hackett Stansly Maponga Jerry Hughes Bo Schobel Robert Pollard Chad Bayer Curtis Fuller  IPS Jason Goss Rafael Priest Jason Verrett	2000 2000 2000 1998 2011 2011 2011 2010 2000 2000 1998 1998
ACK	LES FOR L  50.0  44.5  44.5  42.0  40.5  38.0  35.5  34.5  32.5  (LE FOR LO  236  230  211  207  205  187  152  142	LaMarcus McDonald Tommy Blake Bo Schobel Aaron Schobel Jerry Hughes Chase Ortiz Jason Phillips Chad Bayer Robert Pollard Martin Patterson  SS YARDS LaMarcus McDonald Jerry Hughes Tommy Blake Chase Ortiz Bo Schobel Aaron Schobel Marvin Godbolt Robert Pollard	2009-12  2000-02 2003-07 2000-03 1998-00 2006-09 2003-07 2001-04  2000-02 2006-09 2003-07 2000-03 1998-00 2001-04 1999-03	PASS 1 2 4 4 4 4 2 3 4	5 5 5 5 5 4 4 4 4 4 4 4 4 4 4 4 4 4 4 4	Charlie Owens Shannon Brazzell  OVERED Wayne Daniels La Marcus McDonald Russell Gary Josh Carraway Derrick Kindred Mike Tuaua Chris Hackett Stansly Maponga Jerry Hughes Bo Schobel Robert Pollard Chad Bayer Curtis Fuller  IPS Jason Goss Rafael Priest Jason Verrett Greg Walls	2000 2000 1998 2011 2011 2011 2010 2000 2000 2000 1998 1998 1998
ACK	LES FOR LU 50.0 44.5 44.5 42.0 40.5 40.5 38.0 35.5 32.5  LE FOR LO 236 230 211 207 205 187 152 142 133	LaMarcus McDonald Tommy Blake Bo Schobel Aaron Schobel Jerry Hughes Chase Ortiz Jason Phillips Chad Bayer Robert Pollard Martin Patterson  SS YARDS LaMarcus McDonald Jerry Hughes Tommy Blake Chase Ortiz Bo Schobel Aaron Schobel Marvin Godbolt Robert Pollard Josh Carraway	2009-12  2000-02 2003-07 2000-03 1998-00 2006-09 2004-08 1998-01 1999-03 2001-04  2000-02 2006-09 2003-07 2004-08 1998-00 2001-04 1999-03 2013-16	PASS 1 2 4 5 5	5 5 5 5 5 4 4 4 4 4 4 4 4 4 4 4 4 4 4 4	Charlie Owens Shannon Brazzell  OVERED Wayne Daniels LaMarcus McDonald Russell Gary Josh Carraway Derrick Kindred Mike Tuaua Chris Hackett Stansly Maponga Jerry Hughes Bo Schobel Robert Pollard Chad Bayer Curtis Fuller  IPS Jason Goss Rafael Priest Jason Verrett Greg Walls Kevin White	2000 2000 1998 2011 2011 2011 2011 2010 2000 2000 1998 1998 2000 2000 1998
ACK	LES FOR L  50.0  44.5  44.5  42.0  40.5  38.0  35.5  34.5  32.5  (LE FOR LO  236  230  211  207  205  187  152  142	LaMarcus McDonald Tommy Blake Bo Schobel Aaron Schobel Jerry Hughes Chase Ortiz Jason Phillips Chad Bayer Robert Pollard Martin Patterson  SS YARDS LaMarcus McDonald Jerry Hughes Tommy Blake Chase Ortiz Bo Schobel Aaron Schobel Marvin Godbolt Robert Pollard	2009-12  2000-02 2003-07 2000-03 1998-00 2006-09 2004-08 1998-01 1999-03 2001-04  2000-02 2006-09 2003-07 2000-03 1998-00 1999-03 2001-04	PASS 1 2 4 5 6	5 5 5 5 5 4 4 4 4 4 4 4 4 4 4 4 4 4 4 4	Charlie Owens Shannon Brazzell  OVERED Wayne Daniels LaMarcus McDonald Russell Gary Josh Carraway Derrick Kindred Mike Tuaua Chris Hackett Stansly Maponga Jerry Hughes Bo Schobel Robert Pollard Chad Bayer Curtis Fuller  IPS Jason Goss Rafael Priest Jason Verrett Greg Walls Kevin White Nick Sanders	2000 2000 1998 2011 2011 2011 2011 2010 2000 1999 1998 2005 2001 1998 2005 2011 2011 2012 2012 2013 2014 2015 2015 2016 2017 2017 2017 2017 2017 2017 2017 2017
ACK	LES FOR LU 50.0 44.5 44.5 42.0 40.5 40.5 38.0 35.5 34.5 32.5  LE FOR LO 236 230 211 207 205 187 152 142 133 131	LaMarcus McDonald Tommy Blake Bo Schobel Aaron Schobel Jerry Hughes Chase Ortiz Jason Phillips Chad Bayer Robert Pollard Martin Patterson  SS YARDS LaMarcus McDonald Jerry Hughes Tommy Blake Chase Ortiz Bo Schobel Aaron Schobel Marvin Godbolt Robert Pollard Josh Carraway	2009-12  2000-02 2003-07 2000-03 1998-00 2006-09 2004-08 1998-01 1999-03 2001-04  2000-02 2006-09 2003-07 2004-08 1998-00 2001-04 1999-03 2013-16	PASS 1 2 4 5 6 7	5 5 5 5 5 5 4 4 4 4 4 4 4 4 4 4 4 4 4 4	Charlie Owens Shannon Brazzell  OVERED Wayne Daniels LaMarcus McDonald Russell Gary Josh Carraway Derrick Kindred Mike Tuaua Chris Hackett Stansly Maponga Jerry Hughes Bo Schobel Robert Pollard Chad Bayer Curtis Fuller  ORDER STANDER STAN	
ACK	LES FOR LU 50.0 44.5 44.5 42.0 40.5 40.5 38.0 35.5 34.5 32.5  LE FOR LO 236 230 211 207 205 187 152 142 133 131	LaMarcus McDonald Tommy Blake Bo Schobel Aaron Schobel Jerry Hughes Chase Ortiz Jason Phillips Chad Bayer Robert Pollard Martin Patterson  SS YARDS LaMarcus McDonald Jerry Hughes Tommy Blake Chase Ortiz Bo Schobel Aaron Schobel Marvin Godbolt Robert Pollard Josh Carraway Jason Phillips	2009-12  2000-02 2003-07 2000-03 1998-00 2006-09 2003-07 2004-08 1998-01 1999-03 2001-04  2000-02 2006-09 2003-07 2000-03 1998-00 2001-04 1999-03 2011-04	PASS 1 2 4 5 6 7 8	5 5 5 5 5 4 4 4 4 4 4 4 4 4 4 4 4 4 4 4	Charlie Owens Shannon Brazzell  OVERED Wayne Daniels LaMarcus McDonald Russell Gary Josh Carraway Derrick Kindred Mike Tuaua Chris Hackett Stansly Maponga Jerry Hughes Bo Schobel Robert Pollard Chad Bayer Curtis Fuller  Orall Jason Goss Rafael Priest Jason Verrett Greg Walls Kevin White Nick Sanders Curtis Fuller  Mark Walker	1998 2001 2002 1998 2011 2011 2011 2016 2006 2000 1998 1998 1998 2005 201 1998 2015 2016 2006 2000 2000 2000 2000 2000 2000
ACK	LES FOR LU 50.0 44.5 44.5 42.0 40.5 38.0 35.5 34.5 32.5  LE FOR LO 236 230 211 207 205 187 152 142 133 131  (SS 28.5	LaMarcus McDonald Tommy Blake Bo Schobel Aaron Schobel Jerry Hughes Chase Ortiz Jason Phillips Chad Bayer Robert Pollard Martin Patterson  SS YARDS LaMarcus McDonald Jerry Hughes Tommy Blake Chase Ortiz Bo Schobel Aaron Schobel Marvin Godbolt Robert Pollard Josh Carraway Jason Phillips	2009-12  2000-02 2003-07 2000-03 1998-00 2006-09 2003-07 2004-08 1998-01 1999-03 2001-04  2000-02 2006-09 2003-07 2003-07 2000-03 1998-00 2001-04 1999-03 2013-16 2004-08	PASS 1 2 4 5 6 7 8	5 5 5 5 5 5 4 4 4 4 4 4 4 4 4 4 4 4 4 4	Charlie Owens Shannon Brazzell  OVERED Wayne Daniels LaMarcus McDonald Russell Gary Josh Carraway Derrick Kindred Mike Tuaua Chris Hackett Stansly Maponga Jerry Hughes Bo Schobel Robert Pollard Chad Bayer Curtis Fuller  Orall Jason Goss Rafael Priest Jason Verrett Greg Walls Kevin White Nick Sanders Curtis Fuller  Mark Walker	1998 2001 2002 1998 2011 2011 2011 2016 2006 2000 1998 1998 1998 2005 201 1998 2015 2016 2006 2000 2000 2000 2000 2000 2000
ACK	LES FOR L  50.0  44.5  44.5  42.0  40.5  38.0  35.5  34.5  32.5  (LE FOR LO  236  230  211  207  152  142  133  131  (S  28.5  28.5  28.5	LaMarcus McDonald Tommy Blake Bo Schobel Aaron Schobel Jerry Hughes Chase Ortiz Jason Phillips Chad Bayer Robert Pollard Martin Patterson  SS YARDS La Marcus McDonald Jerry Hughes Tommy Blake Chase Ortiz Bo Schobel Aaron Schobel Marvin Godbolt Robert Pollard Josh Carraway Jason Phillips  Jerry Hughes Bo Schobel	2009-12  2000-02 2003-07 2000-03 1998-00 2006-09 2003-07 2004-08 1998-01 1999-03 2001-04  2000-02 2006-09 2003-07 2000-03 1998-00 2001-04 1999-03 2013-16 2004-08	PASS 1 2 4 5 6 7 8 9	5 5 5 5 5 4 4 4 4 4 4 4 4 4 4 4 4 4 4 4	Charlie Owens Shannon Brazzell  OVERED Wayne Daniels LaMarcus McDonald Russell Gary Josh Carraway Derrick Kindred Mike Tuaua Chris Hackett Stansly Maponga Jerry Hughes Bo Schobel Robert Pollard Chad Bayer Curtis Fuller  Orall Jason Goss Rafael Priest Jason Verrett Greg Walls Kevin White Nick Sanders Curtis Fuller  Mark Walker Marvin Godbolt	1998 2001 2002 1998 2011 2011 2011 2016 2006 2000 1998 1998 1998 2005 201 1998 2015 2016 2006 2000 2000 2000 2000 2000 2000
ACK 1 2 1 3 7 3 1 3 3 1 3 4 9 9 9 1	LES FOR L  50.0  44.5  44.5  42.0  40.5  38.0  35.5  34.5  32.5  (LE FOR LO  236  230  211  207  152  142  133  131  (S  28.5  28.5  28.5	LaMarcus McDonald Tommy Blake Bo Schobel Aaron Schobel Jerry Hughes Chase Ortiz Jason Phillips Chad Bayer Robert Pollard Martin Patterson  SS YARDS LaMarcus McDonald Jerry Hughes Tommy Blake Chase Ortiz Bo Schobel Aaron Schobel Marvin Godbolt Robert Pollard Josh Carraway Jason Phillips	2009-12  2000-02 2003-07 2000-03 1998-00 2006-09 2003-07 2004-08 1998-01 1999-03 2001-04  2000-02 2006-09 2003-07 2000-03 1998-00 2001-04 1999-03 2013-16 2004-08	PASS 1 2 4 5 6 7 8 9	5 5 5 5 5 5 4 4 4 4 4 4 4 4 4 4 4 4 4 4	Charlie Owens Shannon Brazzell  OVERED Wayne Daniels LaMarcus McDonald Russell Gary Josh Carraway Derrick Kindred Mike Tuaua Chris Hackett Stansly Maponga Jerry Hughes Bo Schobel Robert Pollard Chad Bayer Curtis Fuller  Orall Jason Goss Rafael Priest Jason Verrett Greg Walls Kevin White Nick Sanders Curtis Fuller  Mark Walker Marvin Godbolt	1998 2001 2002 1998 2011 2011 2011 2016 2006 2000 1998 1998 1998 2005 201 1998 2015 2016 2006 2000 2000 2000 2000 2000 2000
ACK 1 2 1 7 7 7 8 1 1 8 9	LES FOR LU 50.0 44.5 44.5 42.0 40.5 40.5 38.0 35.5 34.5 32.5  LE FOR LO 236 230 211 207 205 187 152 142 133 131  SS 28.5 28.5 24.0	LaMarcus McDonald Tommy Blake Bo Schobel Aaron Schobel Jerry Hughes Chase Ortiz Jason Phillips Chad Bayer Robert Pollard Martin Patterson  SS YARDS La Marcus McDonald Jerry Hughes Tommy Blake Chase Ortiz Bo Schobel Aaron Schobel Marvin Godbolt Robert Pollard Josh Carraway Jason Phillips  Jerry Hughes Bo Schobel	2009-12  2000-02 2003-07 2000-03 1998-00 2006-09 2001-04  2001-04  2000-02 2006-09 2003-07 2004-08 1998-00 2001-04 1999-03 2013-16 2004-08  2006-09 2001-04 1999-03 2013-16 2004-08	PASS 1 2 4 4 5 6 7 8 9 10	5 5 5 5 5 5 5 5 5 5 5 5 5 5 5 5 5 5 5	Charlie Owens Shannon Brazzell  OVERED Wayne Daniels LaMarcus McDonald Russell Gary Josh Carraway Derrick Kindred Mike Tuaua Chris Hackett Stansly Maponga Jerry Hughes Bo Schobel Robert Pollard Chad Bayer Curtis Fuller  IPS Jason Goss Rafael Priest Jason Verrett Greg Walls Kevin White Nick Sanders Curtis Fuller Mark Walker Marvin Godbolt Tyrone Sanders	1998 2000 2000 1998 2011 2011 2011 2010 2000 1998 1998 1998 2000 2000 2000 2000 2000 2000 2000 2
ACK 1 1 1 1 2 1 2 2 2 3 2 2 3 3 3 4 3 3 3 4 3 3 3 4 3 3 3 4 3 3 4 3 3 4 3 3 4 3 3 4	LES FOR LU 50.0 44.5 44.5 42.0 40.5 40.5 38.0 35.5 34.5 32.5  LE FOR LO 236 230 211 207 205 187 152 142 133 131  SS 28.5 28.5 24.0	LaMarcus McDonald Tommy Blake Bo Schobel Aaron Schobel Jerry Hughes Chase Ortiz Jason Phillips Chad Bayer Robert Pollard Martin Patterson  SS YARDS LaMarcus McDonald Jerry Hughes Tommy Blake Chase Ortiz Bo Schobel Aaron Schobel Marvin Godbolt Josh Carraway Jason Phillips Jerry Hughes Jerry Hughes Josh Carraway Jason Phillips  Jerry Hughes Bo Schobel Aaron Schobel Aaron Schobel Aaron Schobel Josh Carraway Jason Phillips	2009-12  2000-02 2003-07 2000-03 1998-00 2006-09 2004-08 1998-01 1999-03 2001-04  2000-02 2006-09 2003-07 2000-03 1998-00 2001-04 1999-03 2013-16 2004-08	PASS 1 2 4  PASS 1 2 3 4 5 6 7 8 9 10  BLOC	5 5 5 5 5 5 5 5 5 5 5 5 5 5 5 5 5 5 5	Charlie Owens Shannon Brazzell  OVERED Wayne Daniels LaMarcus McDonald Russell Gary Josh Carraway Derrick Kindred Mike Tuaua Chris Hackett Stansly Maponga Jerry Hughes Bo Schobel Robert Pollard Chad Bayer Curtis Fuller  IPS Jason Goss Rafael Priest Jason Verrett Greg Walls Kevin White Nick Sanders Curtis Fuller Mark Walker Marvin Godbolt Tyrone Sanders  (S	1998 2001 2002 1998 2013 2013 2014 2016 2006 2006 2006 2007 1998 1998 2005 201 1998 2005 1998 2001 1998 2005 1998
ACK 1 1 1 1 2 1 2 3 3 3 3 3 4 4 3 3 4 5 5 5 5 5 5 6	LES FOR LU 50.0 44.5 44.5 42.0 40.5 40.5 38.0 35.5 34.5 32.5  LE FOR LO 236 230 211 207 205 187 152 142 133 131  (S 28.5 28.5 28.5 24.0 23.0 20.5	LaMarcus McDonald Tommy Blake Bo Schobel Aaron Schobel Jerry Hughes Chase Ortiz Jason Phillips Chad Bayer Robert Pollard Martin Patterson  SS YARDS LaMarcus McDonald Jerry Hughes Tommy Blake Chase Ortiz Bo Schobel Aaron Schobel Marvin Godbolt Robert Pollard Josh Carraway Jason Phillips  Jerry Hughes Bo Schobel Aaron Schobel Tommy Blake Chase Ortiz	2009-12  2000-02 2003-07 2000-03 1998-00 2006-09 2003-07 2001-04  2001-04  2000-02 2006-09 2003-07 2000-03 1998-00 2001-04  2001-04  2000-03 1998-00 2001-04  2006-09 2003-07 2003-07 2003-07 2003-07 2003-07 2003-07 2003-07	PASS 1 2 4 4 5 6 7 8 9 10 BLOC 1	5 5 5 5 5 5 4 4 4 4 4 4 4 4 4 4 4 4 4 4	Charlie Owens Shannon Brazzell  OVERED Wayne Daniels LaMarcus McDonald Russell Gary Josh Carraway Derrick Kindred Mike Tuaua Chris Hackett Stansly Maponga Jerry Hughes Bo Schobel Robert Pollard Chad Bayer Curtis Fuller  IPS Jason Goss Rafael Priest Jason Verrett Greg Walls Kevin White Nick Sanders Curtis Fuller Mark Walker Marvin Godbolt Tyrone Sanders  (S Daryl Washington	1998 2000 2000 1998 2011 2011 2011 2010 2000 1998 1998 1998 2005 201 2000 2000 2000 1999 1998 2001 2001 2000 2000 2000 2000 2001
ACK          .	LES FOR LU 50.0 44.5 44.5 42.0 40.5 38.0 35.5 34.5 32.5  LE FOR LO 236 230 211 207 205 187 152 142 133 131 28 28.5 28.5 28.5 24.0 23.0 22.5 19.0	LaMarcus McDonald Tommy Blake Bo Schobel Aaron Schobel Jerry Hughes Chase Ortiz Jason Phillips Chad Bayer Robert Pollard Martin Patterson  SS YARDS LaMarcus McDonald Jerry Hughes Tommy Blake Chase Ortiz Bo Schobel Aaron Schobel Marvin Godbolt Robert Pollard Josh Carraway Jason Phillips  Jerry Hughes  Jerry Hughes Aron Schobel Marvin Godbolt Robert Pollard Josh Carraway Jason Phillips  Jerry Hughes Bo Schobel Aaron Schobel Tommy Blake Chase Ortiz Jesn Schobel Aaron Schobel Tommy Blake Chase Ortiz Josh Carraway	2009-12  2000-02 2003-07 2000-03 1998-00 2006-09 2003-07 2001-04  2000-02 2006-09 2003-07 2000-03 1998-00 2001-04 1999-03 2013-16 2004-08	PASS 1 2 4 4 5 6 7 8 9 10 BLOC 1	5 5 5 5 5 5 5 5 5 5 5 5 5 5 5 5 5 5 5	Charlie Owens Shannon Brazzell  OVERED Wayne Daniels LaMarcus McDonald Russell Gary Josh Carraway Derrick Kindred Mike Tuaua Chris Hackett Stansly Maponga Jerry Hughes Bo Schobel Robert Pollard Chad Bayer Curtis Fuller  Our House Jason Goss Rafael Priest Jason Verrett Greg Walls Kevin White Nick Sanders Curtis Fuller Mark Walker Marvin Godbolt Tyrone Sanders  Stanson Versets Sanders Curtis Fuller Mark Walker Marvin Godbolt Tyrone Sanders Greg Burks Daryl Washington Greg Burks	1998 2000 2000 1998 2011 2011 2011 2016 2000 1998 1998 1998 2005 201 1998 2001 2006 2000 2000 2000 2000 2000 2000
ACK 1	LES FOR LU 50.0 44.5 44.5 42.0 40.5 38.0 35.5 34.5 32.5  LE FOR LO 236 230 211 207 205 187 152 142 133 131  SS 28.5 28.5 24.0 23.0 20.5 19.0 15.5	LaMarcus McDonald Tommy Blake Bo Schobel Aaron Schobel Jerry Hughes Chase Ortiz Jason Phillips Chad Bayer Robert Pollard Martin Patterson  SS YARDS La Marcus McDonald Jerry Hughes Tommy Blake Chase Ortiz Bo Schobel Aaron Schobel Marvin Godbolt Robert Pollard Josh Carraway Jason Phillips  Jerry Hughes Bo Schobel Aaron Schobel Chase Ortiz	2009-12  2000-02 2003-07 2000-03 1998-00 2006-09 2001-04  2001-04  2000-02 2006-09 2003-07 2000-03 1998-00 2001-04 1999-03 2013-16 2004-08  2006-09 2003-07 2003-07 2003-07 2003-07 2003-07 2003-07 2003-07 2003-07 2003-07 2003-07 2003-07 2003-07 2003-07 2013-16 2010-12	PASS 1 2 4 4 5 6 7 8 9 10 BLOC 1	5 5 5 5 5 4 4 4 4 4 4 4 4 4 4 4 4 4 4 4	Charlie Owens Shannon Brazzell  OVERED Wayne Daniels LaMarcus McDonald Russell Gary Josh Carraway Derrick Kindred Mike Tiaua Chris Hackett Stansly Maponga Jerry Hughes Bo Schobel Robert Pollard Chad Bayer Curtis Fuller  IPS Jason Goss Rafael Priest Jason Verrett Greg Walls Kevin White Nick Sanders Curtis Fuller Mark Walker Marvin Godbolt Tyrone Sanders  Greg Burks Joseph Phipps	1998 2001 2002 1998 2011 2011 2011 2016 2000 1998 1998 1998 2005 201 1998 2005 201 1998 2005 201 1998 2005 201 1998 2005 201 1998 2006 2000 1999
ACK 1 2 1 3 3 3 1 2 3 4 5 5 5 5 6 6 6 6 6 6 7 6	LES FOR LU 50.0 44.5 44.5 42.0 40.5 40.5 38.0 35.5 34.5 32.5  LE FOR LO 236 230 211 207 205 187 152 142 133 131  SS 28.5 28.5 24.0 23.0 20.5 19.0 15.5	LaMarcus McDonald Tommy Blake Bo Schobel Aaron Schobel Jerry Hughes Chase Ortiz Jason Phillips Chad Bayer Robert Pollard Martin Patterson  SS YARDS LaMarcus McDonald Jerry Hughes Tommy Blake Chase Ortiz Bo Schobel Aaron Schobel Marvin Godbolt Robert Pollard Josh Carraway Jason Phillips  Jerry Hughes Bo Schobel Aaron Schobel Tommy Blake Chase Ortiz Jerry Hughes Jerry Hughes Jerry Hughes Jerry Hughes Jerry Hughes Jerry Hughes Bo Schobel Aaron Schobel Josh Carraway Jason Phillips  Jerry Hughes Bo Schobel Aaron Schobel Tommy Blake Chase Ortiz Josh Carraway Stansly Maponga LaMarcus McDonald	2009-12  2000-02 2003-07 2000-03 1998-00 2006-09 2001-04  2000-02 2006-09 2003-07 2001-04 1998-00 2001-04 1999-03 2013-16 2004-08	PASS 1 2 4 4 5 6 7 8 9 10 BLOC 1	5 5 5 5 5 5 5 5 5 5 5 5 5 5 5 5 5 5 5	Charlie Owens Shannon Brazzell  OVERED Wayne Daniels LaMarcus McDonald Russell Gary Josh Carraway Derrick Kindred Mike Tuaua Chris Hackett Stansly Maponga Jerry Hughes Bo Schobel Robert Pollard Chad Bayer Curtis Fuller  IPS Jason Goss Rafael Priest Jason Verrett Greg Walls Kevin White Nick Sanders Curtis Fuller Mark Walker Marvin Godbolt Tyrone Sanders Geg Burks Joseph Phipps Deryck Gildon	1998 2006 2000 1998 2012 2013 2013 2016 2006 2000 1998 1998 1998 2005 201 1998 2001 1999 2006 2000 1999
ACK 1 2 1 3 3 3 3 4 7 3 7 3 6 7 6 7 9	LES FOR LU 50.0 44.5 44.5 42.0 40.5 38.0 35.5 34.5 32.5  LE FOR LO 236 230 211 207 205 187 152 142 133 131  SS 28.5 28.5 24.0 23.0 20.5 19.0 15.5	LaMarcus McDonald Tommy Blake Bo Schobel Aaron Schobel Jerry Hughes Chase Ortiz Jason Phillips Chad Bayer Robert Pollard Martin Patterson  SS YARDS LaMarcus McDonald Jerry Hughes Tommy Blake Chase Ortiz Bo Schobel Aaron Schobel Marvin Godbolt Marvin Godbolt Jerry Hughes Josh Carraway Jason Phillips  Jerry Hughes Josh Carraway Jason Phillips  Jerry Hughes Bo Schobel Aaron Schobel Marvin Godbolt Josh Carraway Jason Phillips  Jerry Hughes Bo Schobel Aaron Schobel Aaron Schobel Aaron Schobel Josh Carraway Jason Phillips  Jerry Hughes Bo Schobel Aaron Schobel Tommy Blake Chase Ortiz Josh Carraway Stansly Maponga LaMarcus McDonald Marvin Godbolt	2009-12  2000-02 2003-07 2000-03 1998-00 2006-09 2004-08 1998-01 1999-03 2001-04  2000-02 2006-09 2003-07 2000-03 1998-00 2001-04 1999-03 2013-16 2004-08  2006-09 2000-03 1998-00 2001-04 2001-04 2001-04 2001-04 2001-04 2001-04 2001-04 2001-04 2001-04 2001-04 2001-04 2001-04 2001-04 2001-04 2001-04 2001-04 2001-04 2001-04 2001-04	PASS 1 2 4 4 5 6 7 8 9 10 BLOC 1	5 5 5 5 5 4 4 4 4 4 4 4 4 4 4 4 4 4 4 4	Charlie Owens Shannon Brazzell  OVERED Wayne Daniels LaMarcus McDonald Russell Gary Josh Carraway Derrick Kindred Mike Tuaua Chris Hackett Stansly Maponga Jerry Hughes Bo Schobel Robert Pollard Chad Bayer Curtis Fuller  IPS Jason Goss Rafael Priest Jason Verrett Greg Walls Kevin White Nick Sanders Curtis Fuller Mark Walker Marvin Godbolt Tyrone Sanders Geg Burks Joseph Phipps Deryck Gildon Steven Coleman	1998 2006 2000 1998 2012 2013 2013 2016 2006 2000 1998 1998 2005 1998 2001 1998 2001 2001 2001 2001 2001 2001 2001 200

# INDIVIDUAL SEASON RECORDS (I

	IINO VADDO		
1	IING YARDS	La Dainian Tomlinson	200
2.	1.850	La Dainian Tomlinson	199
3	1,272	Aaron Green	201
		Basil Mitchell	
5	1,107	Robert Merrill	200
6	1,078	Ed Wesley	201
		Kyle Hicks	
8	_ 1,029	Lonta Hobbs	200
9 10.	922 911	Aaron Green Robert Merrill	201 200
	MPTS		
		La Dainian Tomlinson	200
2	363	La Dainian Tomlinson	199
		Aaron Green	
4.	203	Kyle Hicks	201
5.	201	Robert Merrill	200
6.	187	Robert Merrill	200
7	179	Robert Merrill	200
8	174	Ricky Madison	200
9	169	Ricky Madison Lonta Hobbs	200
10	166	Ed Wesley	201
	166	Basil Mitchell	199
	CHDOWNS		
1	22	La Dainian Tomlinson	200
2	18	La Dainian Tomlinson	199
3	IZ	Kyle Hicks Matthew Tucker	ZUI
	12	Lonta Hobbs	200
6	12	Aaron Green	200 201
0		Ed Wesley	
	11	Joseph Turner	200
	11	Joseph Tuner	200
10.	10	Kenny Hill	201
	10	B.J. Catalon	201
	10	Robert Merrill	200
	10	Lonta Hobbs	200
	OS/RUSH (M	IN. 50 ATTEMPTS)	
YARD		14/	
1	7.23	Waymon James	20
1 2	7.15	Aaron Green	201
1 2 3	7.15 6.90	Aaron Green La Dainian Tomlinson	201 199
1 2 3 4	7.15 6.90 6.69	Aaron Green La Dainian Tomlinson Basil Mitchell	201 199 199
1 2 3 4 5	7.15 6.90 6.69 6.55	Aaron Green La Dainian Tomlinson Basil Mitchell Lonta Hobbs	201 199 199 200
1 2 3 4 5 6	7.15 6.90 6.69 6.55 6.49	Aaron GreenLaDainian Tomlinson Basil MitchellLonta HobbsEd Wesley	201 199 199 200 201
1 2 3 4 5 6 7.	7.15 6.90 6.69 6.55 6.49	Aaron GreenLaDainian TomlinsonBasil MitchellLonta HobbsEd Wesley Matthew Tucker	201 199 199 200 201 200
1 2 3 4 5 6 7 8.	7.15 6.90 6.69 6.55 6.49 6.44	Aaron GreenLa Dainian TomlinsonBasil MitchellLonta HobbsEd WesleyMatthew TuckerEd Wesley	201 199 199 200 201 200 200
1 2 3 4 5 6 7 8.	7.15 6.90 6.69 6.55 6.49 6.44	Aaron GreenLaDainian TomlinsonBasil MitchellLonta HobbsEd Wesley Matthew Tucker	201 199 199 200 201 200 200
1 2 3 4 5 6 7 8 9 10	7.15 6.90 6.69 6.55 6.49 6.44 6.32 6.05 5.92	Aaron GreenLa Dainian TomlinsonBasil MitchellLonta HobbsEd WesleyMatthew TuckerEd Wesley	201 199 199 200 201 200 200
1 2 3 4 5 6 7 8 9 10	7.15 6.90 6.69 6.55 6.49 6.44 6.32 6.05 5.92  DS/GAME (N	Aaron Green LaDainian Tomlinson Basil Mitchell Lonta Hobbs Ed Wesley Matthew Tucker Ed Wesley Ed Wesley Aaron Brown Matthew Tucker LaDainian Tomlinson	201 199 199 200 201 200 200 200 200 200 200 200 200
1 2 3 4 5 6 7 8 9 10 <b>YARE</b> 1 2	7.15 6.90 6.69 6.55 6.49 6.44 6.32 6.05 5.92  DS/GAME (M 196.2	Aaron Green La Dainian Tomlinson Basil Mitchell Lonta Hobbs Ed Wesley Matthew Tucker Ed Wesley Ed Wesley Aaron Brown  IIN. 5 GAMES) La Dainian Tomlinson La Dainian Tomlinson	201 199 199 200 201 200 200 200 200 200 200
1 2 3 4 5 6 7 8 9 10  YARE 1 2 3	7.15 6.90 6.69 6.55 6.49 6.44 6.32 6.05 5.92  DS/GAME (N 196.2 188.2	Aaron Green LaDainian Tomlinson Basil Mitchell Lonta Hobbs Ed Wesley Matthew Tucker Ed Wesley Ed Wesley Aaron Brown  IIN. 5 GAMES) LaDainian Tomlinson LaDainian Tomlinson Lonta Hobbs	201 198 200 200 201 200 200 200 200 200 200 200
1 2 3 4 5 6 7 8 9 10  YARE 1 2 3 4	7.15 6.90 6.69 6.55 6.49 6.44 6.32 6.05 5.92  DS/GAME (N 196.2 168.2 128.6 101.0	Aaron Green LaDainian Tomlinson Basil Mitchell Lonta Hobbs Ed Wesley Matthew Tucker Ed Wesley Ed Wesley Aaron Brown  IIIN. 5 GAMES) LaDainian Tomlinson LaDainian Tomlinson Lonta Hobbs Basil Mitchell	201 199 199 200 201 200 200 200 200 200 200 200 200
1 2 3 4 5 6 7 8 9 10 1 2 3 4 5	7.15 6.90 6.69 6.55 6.49 6.44 6.32 6.05 5.92  DS/GAME (N 196.2 128.6 101.0 97.8	Aaron Green  LaDainian Tomlinson  Basil Mitchell  Lonta Hobbs  Ed Wesley  Matthew Tucker  Ed Wesley  Ed Wesley  Aaron Brown  IIIN. 5 GAMES)  LaDainian Tomlinson  LaDainian Tomlinson  Lonta Hobbs  Basil Mitchell  Aaron Green	201 199 200 200 200 200 200 200 200 200 200 2
1	7.15 6.90 6.69 6.65 6.49 6.44 6.32 6.05 5.92  DS/GAME (N 196.2 128.6 101.0 97.8 92.2	Aaron Green  LaDainian Tomlinson  Basil Mitchell  Lonta Hobbs  Ed Wesley  Matthew Tucker  Ed Wesley  Aaron Brown  LaDainian Tomlinson  LaDainian Tomlinson  Lonta Hobbs  Basil Mitchell  Aaron Green  Robert Merrill	201
1	7.15 6.90 6.69 6.55 6.49 6.44 6.32 6.05 5.92  DS/GAME (N 196.2 128.6 101.0 97.8 92.2 82.9	Aaron Green LaDainian Tomlinson Basil Mitchell Lonta Hobbs Ed Wesley Matthew Tucker Ed Wesley Aaron Brown  IIIN. 5 GAMES) LaDainian Tomlinson LaDainian Tomlinson Lonta Hobbs Basil Mitchell Aaron Green Robert Merrill Ed Wesley	201 199 199 200 201 200 201 200 201 200 201 200 200
1	7.15 6.90 6.69 6.55 6.49 6.44 6.32 6.05 5.92  DS/GAME (N 196.2 128.6 101.0 97.8 92.2 82.9 80.9	Aaron Green  LaDainian Tomlinson  Basil Mitchell  Lonta Hobbs  Ed Wesley  Matthew Tucker  Ed Wesley  Aaron Brown  LaDainian Tomlinson  LaDainian Tomlinson  Lonta Hobbs  Basil Mitchell  Aaron Green  Robert Merrill	201 199 199 200 201 200 200 201 200 200 201 200 200

i Aooi	ING	
ATTEMP	те	
	92Trevone Boykin	2014
24	40Kenny Hill	2016
33	96Trevone Boykin	2015
4 3	Andy Dalton	2007
6 3	23Andy Dalton	2009
73	316Andy Dalton	2010
83	307Andy Dalton	2008
30	907Jeff Ballard	2006
	92Trevone Boykin	2012
COMPLE	ETIONS 301Trevone Boykin	2014
	169 Kenny Hill	
32	257Trevone Boykin	2015
4. 2	228 Casey Pachall	2011
52	Andy Dalton	2007
620	.09Andy Dalton 199Andy Dalton	2010
7 1. 8 1!	90Jeff Ballard	2005
91	82Andy Dalton	2008
101	67Trevone Boykin	2012
PASSING		
13,9	901Trevone Boykin	2014
2 3,5	775 Trevone Boykin 108 Kenny Hill	2015
4. 2.9	921Casey Pachall	2011
5 2,8	57Andy Dalton	2010
6 2,7	'56Andy Dalton	2009
7 2,4!	Andy Dalton	2007
8 2,3	94Jeff Ballard 42Andy Dalton	2006
10 2,0	154Trevone Boykin	2012
TOUCHD		
l ;	33Trevone Boykin	2014
2	Trevone Boykin	2015
2 3 :	Trevone Boykin 27Andy Dalton	2015 2010
2 ; 3 ; 4 ; 5 ;	.31 Trevone Boykin 27 Andy Dalton 25 Casey Pachall 23 Andy Dalton	2015 2010 2011 2009
2 3 3 3 3. 5 3. 6.	.31	2015 2010 2011 2009 2016
2 3 2. 4 3. 5 3. 6 7 7 9. 6 7 9. 6. 6 7 9. 6. 6 9. 6. 6 7 9. 6. 6 9. 6. 6 9. 6. 6 9. 6. 6 9. 6. 6 9. 6. 6 9. 6. 9. 6. 6 9. 6. 9. 6. 9. 6. 9. 6. 9. 6. 9. 6. 9. 6. 9. 6. 9. 6. 9. 9. 9. 9. 9. 9. 9. 9. 9. 9. 9. 9. 9.	31         Trevone Boykin           27         Andy Dalton           25         Casey Pachall           23         Andy Dalton           17         Kenny Hill           16         Casey Printers	2015 2010 2011 2009 2016 2000
2 3 2. 4 5 26 7 8 9.	31         Trevone Boykin           27         Andy Dalton           25         Casey Pachall           23         Andy Dalton           17         Kenny Hill           16         Casey Printers           15         Trevone Boykin	2015 2010 2011 2009 2016 2000 2012
2 3 5 5 5 5 5 7 8 9 9 9 6.	31         Trevone Boykin           27         Andy Dalton           25         Casey Pachall           23         Andy Dalton           17         Kenny Hill           16         Casey Printers           15         Trevone Boykin           13         Jeff Ballard	2015 2010 2011 2009 2016 2000 2012 2006
2	31         Trevone Boykin           27         Andy Dalton           25         Casey Pachall           23         Andy Dalton           17         Kenny Hill           16         Casey Printers           15         Trevone Boykin	2015 2010 2011 2009 2016 2000 2012 2006 2005
2	Trevone Boykin	2015 2010 2011 2009 2016 2000 2012 2006 2005 2001
2	Trevone Boykin	2015 2010 2011 2009 2016 2000 2012 2006 2005 2001
2	Trevone Boykin	2015 2010 2011 2009 2016 2000 2012 2006 2005 2001 2016 2007
2	31	20152010201120092016200020122006200520012016201620072016
2	31	2015 2010 2011 2009 2016 2000 2012 2006 2005 2001 2016 2007 2002 2015 2014
2	31	2015 2010 2011 2009 2016 2000 2012 2006 2005 2001 2016 2007 2002 2015 2014
2	31	20152010201120092012200620052001201620072002201520142012
2	31	2015201020112009201620062005200120162007200220152014201320122009
2	31	2015 2010 2011 2009 2016 2000 2012 2005 2005 2001 2016 2007 2002 2018 2014 2013 2012 2009 2003
2	31	20152010201120092016200620052001201620172012201420132012200920032001
2	31	201520102011200920162006200520012016201720122014201320122019200320012011
2	31	20152010201120092016200020122005200120162017201920142013201920092009200920012001
2	31	2015 2010 2011 2009 2016 2000 2012 2006 2005 2001 2017 2017 2018 2018 2019 2019 2019 2019 2019 2019 2019 2019
2	31	2015 2010 2011 2009 2016 2006 2005 2005 2001 2016 2007 2012 2016 2017 2010 2010 2010 2011 2010 2011 2010 2015 2011
2	31	20152010201120092006200520012016200720022014201320122009200320012011201020112010
2	31	20152010201120092016200020122001200120162017201920182019201920192019201920192019201920192019201920192019201920192019
2	31	2015 2010 2011 2009 2016 2005 2005 2001 2017 2006 2007 2018 2018 2019 2019 2019 2019 2019 2019 2019 2019
2	31	2015 2010 2011 2009 2016 2005 2005 2001 2016 2007 2012 2016 2016 2007 2012 2018 2018 2019 2019 2019 2019 2010 2010 2010 2010

PASS FEFICIEN	CY (MIN. 100 ATTEMPTS)	
1. 166.5	Andy Dalton	2
2. 161.5	Trevone Boykin	2
3. 158.0	Casey Pachall	
4. 156.7	Casey Printers	20
5. 151.8	Andy Dalton	20
6. 145.9	Trevone Boykin	2
7 140.6	Tye Gunn	20
8 138.1	Jeff Ballard	20
9. 137.6	Jeff Ballard	20
10 135.9	Brandon Hassell	20
YARDS/PASS (I	MIN. 100 ATTEMPTS)	
1 9.0	Trevone Boykin	2
9.0	Andy Dalton	2
9.0	Casey Printers	20
4 8.5	Casey Pachall	2
8.5	Andy Dalton	20
	Brandon Hassell	
78.1	Tye Gunn	20
8.1	Casey Printers	19
9 7.9	Trevone Boykin Brandon Hassell	2
YARDS/COMPL 1 15.5	ETION (MIN. 100 ATTEMPCasey Printers	TS) 20
YARDS/COMPL 1 15.5 2 15.0	ETION (MIN. 100 ATTEMPCasey Printers Tye Gunn	TS) 20
YARDS/COMPL 1 15.5 2 15.0 15.0	ETION (MIN. 100 ATTEMPCasey Printers Tye Gunn Brandon Hassell	20 20 20
YARDS/COMPL 1 15.5 2 15.0 15.0 4 14.1	ETION (MIN. 100 ATTEMP Casey Printers	20 20 21
YARDS/COMPL  1 15.5  2 15.0  15.0  4 14.1  5 14.0	ETION (MIN. 100 ATTEMP  Casey Printers  Tye Gunn  Brandon Hassell  Casey Printers  Brandon Hassell	20 20 20 19
YARDS/COMPL  1 15.5  2 15.0  15.0  4 14.1  5 14.0  6 13.9	ETION (MIN. 100 ATTEMP  Casey Printers  Tye Gunn  Brandon Hassell  Casey Printers  Brandon Hassell  Trevone Boykin	20 20 20 19 20 20
YARDS/COMPL 1 15.5 2 15.0 15.0 4 14.1 5 14.0 6 13.9 7 13.8	ETION (MIN. 100 ATTEMP  Casey Printers  Tye Gunn  Brandon Hassell  Casey Printers  Brandon Hassell  Trevone Boykin  Andy Dalton	TS) 20 20 20 15 20 20 20 20 20 20 20 20 20 20 20 20 20
YARDS/COMPL  1 15.5 2 15.0 15.0 4 14.1 5 14.0 6 13.9 7 13.8 8 13.7	Casey Printers Tye Gunn Brandon Hassell Casey Printers Brandon Hassell Trevone Boykin Andy Dalton Andy Dalton	20 20 20 15 20 21 20 21 20 21
YARDS/COMPL 1. 15.5 2. 15.0 15.0 4. 14.1 5. 14.0 6. 13.9 7. 13.8 8. 13.7 9. 13.4	Casey Printers Tye Gunn Brandon Hassell Casey Printers Brandon Hassell Trevone Boykin Andy Dalton Casey Printers	20 20 20 19 20 21 20 21 20 21 21
YARDS/COMPL 1. 15.5 2. 15.0 15.0 4. 14.1 5. 14.0 6. 13.9 7. 13.8 8. 13.7 9. 13.4 10. 13.0	Casey Printers Tye Gunn Brandon Hassell Casey Printers Brandon Hassell Trevone Boykin Andy Dalton Casey Printers Andy Dalton Casey Printers Trevone Boykin	20 20 21 15 20 21 20 21 21 22 21 22
YARDS/COMPL 1.	ETION (MIN. 100 ATTEMP Casey Printers Tye Gunn Brandon Hassell Casey Printers Brandon Hassell Trevone Boykin Andy Dalton Andy Dalton Casey Printers Trevone Boykin Jeff Ballard	20 20 21 15 20 21 20 21 21 22 21 22
YARDS/COMPL 1. 15.5 2. 15.0 15.0 4. 14.1 5. 14.0 6. 13.9 7. 13.8 8. 13.7 9. 13.4 10. 13.0  YARDS/GAME (	ETION (MIN. 100 ATTEMP Casey Printers Tye Gunn Brandon Hassell Casey Printers Brandon Hassell Trevone Boykin Andy Dalton Andy Dalton Casey Printers Trevone Boykin Jeff Ballard MIN. 5 GAMES)	20 20 20 20 20 20 20 20 20 20 20 20 20 2
YARDS/COMPL 1. 15.5 2. 15.0 15.0 4. 14.1 5. 14.0 6. 13.9 7. 13.8 8. 13.7 9. 13.4 10. 13.0 13.0  YARDS/GAME ( 1. 325.0	ETION (MIN. 100 ATTEMP Casey Printers Tye Gunn Brandon Hassell Casey Printers Brandon Hassell Trevone Boykin Andy Dalton Andy Dalton Casey Printers Trevone Boykin Jeff Ballard  MIN. 5 GAMES) Trevone Boykin	21 20 21 22 22 22 22 21 20 20 20 20 20 20 20 20 20 20 20 20 20
YARDS/COMPL 1.	Casey Printers Tye Gunn Brandon Hassell Casey Printers Brandon Hassell Trevone Boykin Andy Dalton Casey Printers Frevone Boykin Andy Dalton Casey Printers Trevone Boykin Jeff Ballard  MIN. 5 GAMES) Trevone Boykin Trevone Boykin	TS) 20 21 22 22 22 22 20 22 22 22 22 22 22 22 22
YARDS/COMPL 1. 15.5 2. 15.0 15.0 4. 14.1 5. 14.0 6. 13.9 7. 13.8 8. 13.7 9. 13.4 10. 13.0  YARDS/GAME ( 1. 325.0 2. 300.1 3. 246.8	Casey Printers Tye Gunn Brandon Hassell Casey Printers Brandon Hassell Trevone Boykin Andy Dalton Andy Dalton Casey Printers Trevone Boykin Jeff Ballard  MIN. 5 GAMES) Trevone Boykin Trevone Boykin	20 20 20 20 20 20 20 20 20 20 20 20 20 2
YARDS/COMPL 1. 15.5 2. 15.0 15.0 4. 14.1 5. 14.0 6. 13.9 7. 13.8 8. 13.7 9. 13.4 10. 13.0  YARDS/GAME ( 1. 325.0 2. 300.1 3. 246.8 4. 224.7	Casey Printers Tye Gunn Brandon Hassell Casey Printers Brandon Hassell Trevone Boykin Andy Dalton Andy Dalton Casey Printers Trevone Boykin Jeff Ballard  MIN. 5 GAMES) Trevone Boykin	TS)  20 21 20 11 20 21 20 21 20 21 21 21 21 21 21 21 21 21 21 21 21 21
YARDS/COMPL 1.	Casey Printers Tye Gunn Brandon Hassell Casey Printers Brandon Hassell Trevone Boykin Andy Dalton Andy Dalton Casey Printers Trevone Boykin Andy Dalton Casey Printers Trevone Boykin Jeff Ballard  MIN. 5 GAMES) Trevone Boykin Trevone Boykin Kenny Hill Casey Pachall Andy Dalton	20 20 20 20 20 20 20 20 20 20 20 20 20 2
YARDS/COMPL 1.	ETION (MIN. 100 ATTEMP Casey Printers Tye Gunn Brandon Hassell Casey Printers Brandon Hassell Trevone Boykin Andy Dalton Andy Dalton Casey Printers Trevone Boykin Jeff Ballard  MIN. 5 GAMES) Trevone Boykin Trevone Boykin Andy Dalton Andy Dalton Andy Dalton Andy Dalton	20 20 20 20 20 20 20 20 20 20 20 20 20 2
YARDS/COMPL 1. 15.5 2. 15.0 4. 14.1 5. 14.0 6. 13.9 7. 13.8 8. 13.7 9. 13.4 10. 13.0  YARDS/GAME ( 1. 325.0 2. 300.1 3. 246.8 4. 224.7 5. 219.8 6. 212.0 7. 209.7	Casey Printers Tye Gunn Brandon Hassell Casey Printers Brandon Hassell Trevone Boykin Andy Dalton Casey Printers Trevone Boykin Andy Dalton Casey Printers Trevone Boykin Jeff Ballard  MIN. 5 GAMES) Trevone Boykin Trevone Boykin Andy Dalton Casey Pachall Andy Dalton Andy Dalton Casey Pachall Andy Dalton Casey Pachall	TS) 20 20 21 20 21 20 21 21 21 21 21 21 21 21 21 21 21 21 21
YARDS/COMPL 1.	ETION (MIN. 100 ATTEMP Casey Printers Tye Gunn Brandon Hassell Casey Printers Brandon Hassell Trevone Boykin Andy Dalton Andy Dalton Casey Printers Trevone Boykin Jeff Ballard  MIN. 5 GAMES) Trevone Boykin Trevone Boykin Andy Dalton Andy Dalton Andy Dalton Andy Dalton	TS) 20 20 20 20 20 20 20 20 20 20 20 20 20

## INDIVIDUAL SEASON RECORDS (PATTERSON ERA - 1998-PRES.)

RECEIVIN	G		TOTAL OFF	ENSE		SCORING		
RECEPTIONS			TOTAL OFFENSE			POINTS		
179	Josh Doctson	2015	1 4,608			1 142	Jaden Oberkrom	2014
2 66	Josh Boyce	2012	2 4,187	Trevone Boykin		2132	La Dainian Tomlinson	
3 65	Josh Doctson		3 3,817	Kenny Hill		3122	Jaden Oberkrom	201
	Josh Boyce		4 3,292	Andy Dalton		122	Nick Browne	200
61	Cory Rodgers		5 3,268	Andy Dalton		5108	Jaden Oberkrom	
6 59	Jimmy Young		6 2,972	Casey Pachall		108		
7 58		2003	7 2,817	Jeff Ballard		7106	Ross Evans	
8 56	Jeremy Kerley		82,691	Andy Dalton		8105		200
9 52			9 2,674	Andy Dalton		9103		201
52	Cory Rodgers	2005	102,471	Trevone Boykin	2012	103	Chris Manfredini	200
ECEIVING YA	RDS			RESPONSIBLE FOR		TOUCHDOWNS		
1 1,327	Josh Doctson	2015	1 42	Trevone Boykin		1 22	La Dainian Tomlinson	
21,018	Josh Doctson	2014	2 40	Trevone Boykin		218		
3 1,012	Reggie Harrell	2003	3 33	Andy Dalton		314		
4998	Josh Boyce		4 27	Kenny Hill	2016	14		
5988	Jimmy Young	2008	27	Casey Pachall		513		
6 891	Josh Boyce	2012	6 26	Andy Dalton		612	Aaron Green	
7836	Cory Rodgers		7 22	La Dainian Tomlinson		12	B.J. Catalon	201
3 819	Adrian Madise	2001	821			12	Matthew Tucker	201
9 791	Quentily Harmon		21	Jeff Ballard		12		
)702	Taj Williams		10 20	Casey Printers	2000	12		
NIOUD OVER	n		YARDS/GAME (	MIN 5 GAMES)		12	Lonta Hobbs	200
DUCHDOWN: 1. 14		2015	1 380.6	Trevone Boykin	2015			
11			2 354.5	Trevone Boykin	2014	KICKING		
310			3 293.6	Kenny Hill		KICKIIVU_		
	Josh Boyce		4 253.2	Andy Dalton				
5 8	,		5251.4	Andy Dalton		PATS MADE		
	Mike Scarborough		6243.1	Andy Dalton	2008	176	Jaden Oberkrom	
7 7			7 240.8	Brandon Hassell	2003	2 68	Ross Evans	
	Cory Rodgers		8 228.6	Casey Pachall	2011	361	Ross Evans	
	Brandon Carter		9216.7	Jeff Ballard		61	Ross Evans	200
, 6			10 213.1	Casey Pachall		5 59	Jaden Oberkrom	201
6						6 50	Chris Kaylakie	
0	AIILUINE HICKS	2009	YARDS/PLAY (N	MIN 120 PLAVS)		7 49	Ross Evans	
ADDC/CATCL	I /MIN 10 DECEDITIONS)		18.19	•	2010	8 42	Jaden Oberkrom	
	I (MIN. 10 RECEPTIONS)	2006	2 8.07	Trevone Boykin	2015	9 40	Chris Manfredini	
	Shae Reagan		3 7.44	Andy Dalton		40	Chris Kaylakie	1999
2 20.78			4 7.23	Waymon James				
3 19.90 4 19.00	Kolby Listenbee		7.23	Casey Pachall		PATS ATTEMP	ΓED	
	Josh Boyce		67.16	Trevone Boykin		1 77	Jaden Oberkrom	201
5 18.88 6. 18.59	Cody McCart		7 7.11	Casey Printers	2000	273	Ross Evans	201
	Reggie Harrell		8 7.01	Tye Gunn		3 64	Ross Evans	201
7 18.37	Kolby Listenbee		9. 6.90	La Dainian Tomlinson		4 63	Ross Evans	2009
3 18.32	Tim Maiden		10 6.76			5 60	Jaden Oberkrom	
9 18.0	Taj Williams			oo Dallara	2000	6 55	Ross Evans	2008
) 17.70	Royce Huffman	1998	ALL-PURPOSE Y	ARDS		7 51	Chris Kaylakie	
					2000	8 44	Chris Manfredini	200
	GAME (MIN. 5 GAMES)		1 2,198	La Dainian Tomlinson	2000	9 42	Jaden Oberkrom	
17.18	Josh Doctson	2015	21,974	La Dainian Tomlinson		10 41	Chris Manfredini	
2 5.55	Cory Rodgers	2004	3 1,777	Cory Rodgers	2004	41	Chris Kaylakie	199
3 5.08	Josh Boyce	2012	4 1,675	KaVontae Turpin	2015			
1 5.00	Josh Doctson		5 1,624	Jeremy Kerley	2009	PAT KICK PCT (	MIN. 10 ATTEMPTS)	
i 4.69	Josh Boyce	2011	6 1,587	Jeremy Kerley		1 100.0	Jaden Oberkrom	201
i 4.55	Adrian Madise		71,531	Cory Rodgers		100.0	Jaden Oberkrom	
7 4.54	Jimmy Young	2008	8 1,490	Cory Rodgers		100.0	Chris Manfredini	200
8 4.46	Reggie Harrell	2003	9 1,483	Kyle Hicks	2016	100.0	Mike Wynn	200
9 4.33	Cory Rodgers	2005	101,401	Aaron Brown	2006	100.0	Nick Browne	200
) 4.31	Jeremy Kerley	2010	AVO ALL BUE	OCT VADDO (OARES (SEES) -	CARTC	6 98.7	Jaden Oberkrom	
				OSE YARDS/GAME (MIN. 5		7 98.3	Jaden Oberkrom	
			1 199.8	La Dainian Tomlinson	2000	8. 98.0	Chris Kaylakie	
			2 179.5	La Dainian Tomlinson		9 97.6	Chris Kaylakie	
			3161.5	Cory Rodgers		10 96.8	Ross Evans	200
			4 133.9 5 128.8	Lonta Hobbs KaVontae Turpin	2002 2015	96.8	Nick Browne	
			6127.6	Ka vontae Turpin Cory Rodgers				
			7 126.4	B.J. Catalon		FIELD GOALS N		25-
			8 124.9	Jeremy Kerley	2009	1 28	Nick Browne	200
			9 123.2	KaVontae Turpin		2 23	Nick Browne	
			10 122.1	Jeremy Kerley	2010	3 22	Jaden Oberkrom	
				_ , ,		22	Jaden Oberkrom	
						22	Chris Manfredini	
						621	Jaden Oberkrom	
						716	Ross Evans	2008
			1			16	Chris Kaylakie	2000

Ross Evans \_

Chris Kaylakie

2009

1998

### INDIVIDUAL SEASON RECORDS (PATTERSON ERA - 1998-PRES.)

2009

FIELD	GOALS	ATTEMPTED	
1	33	Nick Browne	2003
2	30	Jaden Oberkrom	2012
	30	Nick Browne	2002
4	27	Jaden Oberkrom	2014
	27	Chris Manfredini	2007
6	25	Jaden Oberkrom	2015
7	20	Ross Evans	2008
	20	Nick Browne	2001
	20	Chris Kaylakie	1998
10	19	Brandon Hatfield	2016
FIELD	GOALS	PCT. (MIN. 10 ATTEMPTS)	
1	100.0	Chris Manfredini	2005
2	_ 88.9	Chris Kaylakie	2000
3	_ 85.7	Chris Manfredini	2006
4	_ 84.8	Nick Browne	2003
5	_ 84.6	Ross Evans	2010
6	_ 84.0	Jaden Oberkrom	2015
7	_ 83.3	Ross Evans	2009
8	_ 82.3	Ross Evans	2011

Jaden Oberkrom

Chris Manfredini

2014

2007

2007

\_2001

2010

2000

2008

1998

1999

2011

81.5

81.5

\_\_ 42.55

\_\_ 42.42

\_ 41.58

\_\_ 41.30

\_\_ 40.78

40.21

8. \_\_ 40.44

9. \_\_\_\_40.31

4. \_\_ 41.62

YARDS		
1. 3,225	Ethan Perry	2013
	Joey Biasatti	
	Adam Nunez	
	Ethan Perry	
	Joey Biasatti	
6. 2,723	Derek Wash	200
72,571	Ethan Perry	201
	Royce Huffman	
9 2,568	John Braziel	200
	Ethan Perry	
ATTEMPTS	Ethan Perry	201
1 00		
2 77	Joey Biasatti	
2 77	Joey Biasatti Adam Nunez	
2 77 372		201
2 77 3 72 4 66	Adam Nunez	2010 2011
2 77 3 72 4 66	Adam Nunez Ethan Perry	2010 2011 2003
2 77 3 72 4 66 66 6 65	Adam Nunez Ethan Perry John Braziel	2010 2011 2003 2000
2 77 3 72 4 66 66 6 65 7 64	Adam Nunez Ethan Perry John Braziel Joey Biasatti	2010 2011 2000 2000 2010 2010
2 77	Adam Nunez Ethan Perry John Braziel Joey Biasatti Ethan Perry	201: 201: 200: 200: 201: 200:

Derek Wash

Joey Biasatti

Anson Kelton\_

Joey Biasatti

Anson Kelton

Royce Huffman

Royce Huffman

Ethan Perry\_

Anson Kelton

## **RETURNS PUNT RETURN YARDS**

1	563	Jeremy Kerley	2009
2	535	Brian Bonner	2007
3	388	Jeremy Kerley	2010
4	352	Cory Rodgers	2003
5	351	LaVar Veale	2000
6	349	Cameron Echols-Luper	2014
7	348	Jeremy Kerley	2008
8	312	Terran Williams	2002
9	305	Brian Bonner	2006
10	290	Cory Rodgers	2005

#### **PUNT RETURNS** \_41 Brian Bonner 2007 39 Jeremy Kerley \_ 2009 34 Terran Williams 2002 34 LaVar Veale 2000 Cameron Echols-Luper 2014 33 2003 32 Cory Rodgers 30 Jeremy Kerley 2010 25 Jeremy Kerley 2008 25 Jason Goss 2001 Brian Bonner 2006 24

## **PUNT RETURN TOUCHDOWNS** Jeremy Kerley

1	Kavontae Iurpin	2016
1	KaVontae Turpin	2015
1	Cameron Echols-Luper	2014
1	Deantè Gray	2012
1	Antonio Graves	201
1	Stephen Hodge	2007
1	Bart Johnson	
1	Kenny Boyd	
1	Cody McCarty	
1	Terran Williams	2002
1	Jason Goss	200
1	LaVar Veale	2000
1	La Tarence Dunbar	1999

#### YARDS/PUNT RETURN (MIN. 10 ATTEMPTS)

1 15.26	Cory Rodgers	2005
2 14.44	Jeremy Kerley	2009
3 13.92	Jeremy Kerley	2008
413.70	Brandon Carter	2011
5 13.35	Cameron Echols-Luper	2013
6 13.05	Brian Bonner	2007
7 12.93	Jeremy Kerley	2010
8 12.71	Brian Bonner	2006
9 12.5	KaVontae Turpin	2016
10 11.13	Royce Huffman	1999

#### **KICKOFF RETURN YARDS**

·· —			
2	743	B.J. Catalon	2013
3	729	KaVontae Turpin	2015
4	723	Cory Rodgers	2004
5	527	Jeremy Kerley	2010
6	526	Aaron Brown	2008
7	515	Cory Rodgers	2005
8	509	Cory Rodgers	2003
9	506	LaTarence Dunbar	2000
10	501	LaTarence Dunbar	2002

#### KICKOFF RETUNS

1	32	Greg McCoy	2011
2	31	Cory Rodgers	2004
3	28	B.J. Catalon	2013
4	27	KaVontae Turpin	2015
5	25	LaMarcus Dunbar	2001
6	23	Cory Rodgers	2003
7	20	Skye Dawson	2012
8	19	Jeremy Kerley	2010
9	19	Deante Gray	2016
10	18	Jeremy Kerley	2009
	18	Aaron Brown	2008
	18	LaMarcus Dunbar	2002

#### KICKOFF RETURN TOUCHDOWNS

1	2	Greg McCoy	2011
	2	Cory Rodger	2005
	2	LaTarence Dunbar	2000
4	1	B.J. Catalon	2014
	1	B.J. Catalon	2013
	1	Waymon James	2011
	1	Greg McCoy	2009
	1	Aaron Brown	2008
	1	LaTarence Dunbar	2002
	1	Reggie Hunt	1999

#### YARDS/KICKOFF RETURN (MIN. 5 ATTEMPTS)

1 33.30	dreg ivictoy	2009
2 34.08	Reggie Hunt	1999
3 33.73	LaTarence Dunbar	2000
4 33.40	Greg McCoy	2010
531.75	B.J. Catalon	2014
6 30.59	Greg McCoy	2011
7 30.29	Cory Rodgers	2005
8 29.22	Aaron Brown	2008
9 29.00	Aaron Brown	2006
10 28.20	Cedric James	1999

#### INTERCEPTION RETURN YARDS

1	131	Chris Hackett	2014
2	112	Sam Carter	2013
	112	Russell Gary	2000
4	108	Quincy Butler	2004
5	107	Elisha Olabode	2012
6	101	Robert Henson	2007
7	95	Tank Carder	2011
8	90	Drew Coleman	2005
9	83	Marvin Godbolt	2002
10	78	LaVar Veale	1998

#### INTERCEPTION RETURN TOUCHDOWNS

1	2	Elisha Olabode	2012
	2	Tank Carder	2011
2	1	27v times	

#### **FUMBLE RETURN YARDS**

1	65	Curtis Fuller (1-65)	1998
2	59	Josh Carraway (2-59)	201
3	51	Kendrick Patterson (1-51)	1999
4	40	Terrell Lathan (1-40)	2014
5	36	Charlie Owens (1-36)	200
	36	Jason Goss (1-36)	1999
7	35	Tyrone Sanders (1-35)	2003
8	29	Kendrick Patterson (1-29)	1998
9	22	Robert Henson (1-22)	200
10	21	LaMarcus McDonald (2-21)	2002
	21	John Turitine (1-21)	2002

#### **FUMBLE RETURN TOUCHDOWNS**

1	Josh Carraway	2015
1	Terrell Lathan	2014
1	Dominic Merka	2012
1	Rafael Priest	2007
1	Tommy Blake	2006
	Robert Henson	
1	Martin Patterson	2003
1	Tyrone Sanders	2003
1	John Turntine	2002
1	Joe Hill	200
1	La Marcus McDonald	200
1	Charlie Owens	200
1	Kendrick Patterson	1999
1	J.W. Wilson	1999
1	Bird Jones	1999
	Curtis Fuller	
	Kendrick Patterson	
1	Greg Walls	1998

## INDIVIDUAL SEASON RECORDS (PATTERSON ERA - 1998-PRES.)

	FENSE_				<b>YARDS</b> 113	Jerry Hughes	2008
TOT!				2.	101	Bo Schobel	
	AL TACKLES				74		
	153				74		2002
	136	Paul Dawson		5	72	Jerry Hughes	
	131				70		2007
4	130	Travin Howard	2016		65		1998
		Ty Summers	2016	8	64	Chase Ortiz	
	118	LaMarcus McDonald				Aaron Schobel	
	111	Reggie Hunt			54		
	109				54		
	107						
10	106	Tanner Brock	2010	FUME	<b>SLES FORC</b>	ED	
001	TAOK! 50			1.	6	Jerry Hughes	2008
	TACKLES		4000		5		
1	95					Marvin Godbolt	
2	85	Reggie Hunt			4	Shannon Brazzell	1999
	81		2014		4	Reggie Hunt	
4	78	La Marcus McDonald	2002	6.	3	17 times	
		Martin Patterson		•			
6	72			FIIME	SLES RECO	VEREN	
	72	Jeremy Modkins			3		2015
	71		2000	"	3	Mike Tuaua	2013
9	69	Reggie Hunt	1999			Nire iuaua Paul Dawson	
10		Daryl Washington				Kevin White	
	68	Curtis Fuller	1999				
						Matt Panfil	
ASSI	ISTED TACK	(LES			3		
1	62	Ty Summers	2016		3		
2	58	Travin Howard			3		
3	58	Joseph Phipps	1998		3		
4.	55	Paul Dawson	2014		3		
	55	Martin Patterson		11	2	28 times	
6.	48	Tanner Brock				_	
7.	46	Josh Goolsby	2003	INTER	RCEPTION		
	45		2003		8		2002
	44		2013	2	7	Chris Hackett	
		Ty Summers			6		
	43			4	5		
					5		
TACE	(LES FOR LO	nee			5	Mark Walker	2003
	25.0		2003		5		2002
		La Marcus McDonald		8	4	Nick Orr	2016
۷	23.5	La Marcus McDonald	2002		4		
1	20.0				4	Derrick Kindred	
		Jerry Hughes				Paul Dawson	
		Aaron Schobel			4	Sam Carter	2012
	18.5				4	Elisha Olabode	2012
		Devonte Fields Jerry Hughes	2012		4	Marvin White	2006
0	10.3	Tommy Blake	2009		4	Brian Bonner	2005
10	10.5	IOMMY Blake			4	Drew Coleman	2005
10	15.5	Chase Ortiz Brandon Williams	2007		4	Marvin Goldbolt	2003
	15.5	Brandon vviillams	2003		4	Joseph Phipps	1998
TACL	/I E EOD I O	CC VADDC					
	(LE FOR LO		2008	PASS	<b>BREAKUP</b>	S	
	125	, 0		1	24	Jason Goss	2002
۷	120			2			2001
,	120				16		
		La Marcus McDonald			14		
b	yI	Devonte Fields	2012	"		Mark Walker	
	90			6	12		
1	85	Brandon Williams	2003	"-	12		
		Tommy Blake		8	11	Kevin White	
	81			J	11		
10	79	Marvin Godbolt	2001		11		
	<b>'</b> '0				"	0109 **ullo	1330
SACI				PLOC	KED NIGNG	•	
1	17.0	Bo Schobel			KED KICKS		4000
2	15.0	Jerry Hughes		l 1. —	3	Joseph Phipps	
3	11.5	Jerry Hughes	2009		3	,	
	10.0	Devonte Fields		3	2		
	10.0	Aaron Schobel	1999		2		2009
6.		Josh Carraway			2		
_		Stansly Maponga		6	1	24 times	
	9.0						
	9.0	Chase Ortiz La Marcus McDonald	2005				

\_\_ Nov. 2, 2013 \_\_ Nov. 7, 2015 \_ Sept. 10, 2016 \_ Sept. 26, 2015 \_ Oct. 30, 2011 \_ Sept. 3, 2016 \_ Sept. 28, 2006 \_ Oct. 29, 2015 \_ Oct. 11, 2014 \_ Sept. 13, 2014

\_\_ Nov. 2, 2013 \_ Sept. 10, 2016 \_ Nov. 7, 2015 \_ Sept. 26, 2015 \_ Sept. 3, 2016 \_ Oct. 29, 2015 \_ Sept. 23, 2016 \_ Dec. 6, 2014 \_ Oct. 1, 2011 \_ Aug. 30, 2014 \_ Sept. 13, 2007

Sept. 18, 2010
Nov. 18, 2006
Sept. 6, 2008
Sept. 3, 2006
Oct. 17, 2015
Oct. 9, 2010
Sept. 30, 2000
Nov. 6, 2010
Dec. 2, 2006
Sept. 10, 2011
Sept. 10, 2011

\_Sept. 26, 2015 \_\_Nov. 12, 2011 \_\_Dec. 6, 2014 \_Sept. 19, 2015 \_Nov. 7, 2015 \_Sept. 3, 2016 \_\_Oct. 17, 2015 \_\_Oct. 25, 2014 \_\_Oct. 18, 2014 \_\_Nov. 2, 2013

\_\_\_ Oct. 9, 2010 \_ Oct. 25, 2008 \_ Sept. 19, 2016 \_ Sept. 23, 2016 \_ Sept. 7, 2002 \_ Oct. 25, 2003 \_ Nov. 6, 2010 \_ Oct. 17, 2015 \_ Sept. 23, 2000 \_ Oct. 28, 2006

Nov. 21, 2015
Sept. 7, 2002
Sept. 8, 2012
Oct. 28, 2006
Oct. 25, 2003
Sept. 19, 2015
Nov. 18, 2000
Nov. 3, 2012
Oct. 25, 2008
Sept. 27, 2003

## HORNED FROGS

## INDIVIDUAL GAME RECORDS (PATTERSON ERA - 1998-PRES.)

TEMPTS						
				ATTEMPTS		
49	La Dainian Tomlinson	Hawaii	Oct. 7, 2000	1 58		West Virginia
43	La Dainian Tomlinson	UTEP	Nov. 20, 1999	2 57	Trevone Boykin	at Oklahoma State_
42	La Dainian Tomlinson	Fresno State	Nov. 11, 2000	3 56	Kenny Hill	Arkansas
41	La Dainian Tomlinson	Rice	Oct. 28, 2000	4 54	Trevone Boykin	at Texas Tech
		at Arkansas State	Sept. 25, 1999			East Carolina
		Northwestern		6 49	Kenny Hill	South Dakota State
34	Robert Merril	Tulane	Nov. 27,2004	49	Leff Rallard	RVII
33	Locoph Turnor	at San Diego State	Nov. 21,2004	848	Trovono Bovkin	BYU West Virginia
აა	Joseph lumer	at sail blego state	NUV. 24, 2007		ITEVOTIE BOYKIII	vvest virginia
		Memphis			Trevone Boykin	
		UTEP		10 46	Trevone Boykin	Minnesota
33	La Dainian Tomlinson	at Navy	Sept. 30, 2000			
HING YAF	one			COMPLETION		Most Virginia
		LITED	N 00 1000	1 40		West Virginia
		UTEP		2 36	Kenny Hill	Arkansas
		UTEP		35	Irevone Boykin	at Oklahoma State_
300	La Dainian Tomlinson	San Jose State	Oct. 9, 1999	4 34	Trevone Boykin	at Texas Tech
294	La Dainian Tomlinson	Hawaii	Oct. 7, 2000	5. 33	Kenny Hill	South Dakota State
	Lonta Hobbs	Memphis	Nov. 30, 2002	6. 33	Trevone Boykin	West Virginia
	LaDainian Tomlineon	at Arkansas State	Sent 25 1000	7 21	Kenny Hill	SMII
209 243	La Dainian Temlinean	Morthwosters	Cont 16 2000	8 30	Troyono Roylin	SMU lowa State
	La Dainian TullilliSUN	Northwestern	Sept. 10, 2000	0 30		iovva State
		Fresno State			Casey Pachall	
226		at San Diego State				Samford
220	Basil Mitchell	at UNLV	Nov. 21, 1998	29	Andy Dalton	at Air Force
DC/DUCU	(BAIN 40 ATTERATION			COMPLETION	DOT /BAIRL 40 ATTES	IDTC)
	(MIN. 10 ATTEMTPS)	. 144	N = 000		PCT. (MIN. 10 ATTEM	
		at Wyoming			Andy Dalton	
		Portland State			Jeff Ballard	
13.0	La Dainian Tomlinson	San Jose State	Oct. 9, 1999	384.6	Andy Dalton	Stephen F. Austin _
		at Wyoming				at Baylor
11 9	Aaron Brown	at Colorado State	Nov 25, 2006	5 84.4	Trevone Boykin	at Iowa State
				6 02 4	Andy Dolton	Wyoming
	Eu vvesiey	Utah	NOV. 14, 2005		Alluy Daltoli	vvyoriling
		at Kansas State		82.4		at Navy
	La Dainian Tomlinson		Oct. 16, 1999			at Utah
11 ()	Aaron Green	at Kansas State	Oct. 10, 2015	80.8	Jeff Ballard	Air Force
11.0						
	B.J. Catalon	Oklahoma State	Oct. 18, 2014	10. 80.0	Casev Pachall	at Kansas
	B.J. Catalon	Oklahoma State	Oct. 18, 2014	1080.0	Casey Pachall	at Kansas
10.2		Oklahoma State	Oct. 18, 2014	80.0	Casey Pachall	at Air Force
10.2	S			80.0	Casey Pachall Casey Pachall Tye Gunn	at Air Force
10.2 JCHDOWN 6	<b>S</b> LaDainian Tomlinson	UTEP	Nov. 20, 1999	80.0 80.0	Casey Pachall _ Tye Gunn	at Air Force
10.2 JCHDOWN 6 5	S _ La Dainian Tomlinson Kyle Hicks	UTEP at Baylor	Nov. 20, 1999 Nov. 5, 2016	80.0 80.0 PASSING YAR	Casey Pachall Tye Gunn  DS	at Air Force at Army
JCHDOWN  6 5 4	S La Dainian Tomlinson Kyle Hicks Joseph Turner	UTEP at Baylor at San Diego State	Nov. 20, 1999 Nov. 5, 2016 Nov. 24, 2007	80.0 80.0 PASSING YAR 1 485	Casey Pachall Tye Gunn  DS Trevone Boykin	at Air Force at Army at Texas Tech
10.2 JCHDOWN 6 5 4 4	LaDainian Tomlinson Kyle Hicks Joseph Turner Jeff Ballard	UTEP at Baylor at San Diego State New Mexico	Nov. 20, 1999 Nov. 5, 2016 Nov. 24, 2007 Oct. 1, 2005	80.0 80.0 PASSING YAR  1 485 2 473	Casey Pachall Tye Gunn  Trevone Boykin Casey Pachall	at Air Forceat Armyat Texas Techat Boise State
10.2	LaDainian Tomlinson Kyle Hicks Joseph Turner Jeff Ballard LaDainian Tomlinson	UTEP at Baylor at San Diego State New Mexico Hawaii	Nov. 20, 1999 Nov. 5, 2016 Nov. 24, 2007 Oct. 1, 2005 Oct. 7, 2000	80.0 80.0 PASSING YAR 1 485 2 473 3 460	Casey Pachall Tye Gunn  DS Trevone Boykin Casey Pachall Trevone Boykin	at Air Forceat Armyat Armyat Texas Techat Boise Statelowa State
10.2	S LaDainian Tomlinson Kyle Hicks Joseph Turner LaDainian Tomlinson LaDainian Tomlinson LaDainian Tomlinson	UTEPat Baylor at San Diego State New Mexico Hawwaii Tulsa	Nov. 20, 1999 Nov. 5, 2016 Nov. 24, 2007 Oct. 1, 2005 Oct. 7, 2000 Oct. 16, 1999	80.0 80.0 PASSING YAR 1 485 2 473 3 460 4 454	Casey Pachall Tye Gunn  DS Trevone Boykin Casey Pachall Trevone Boykin Trevone Boykin	at Air Forceat Armyat Armyat Texas Techat Boise Statelowa State
10.2	S LaDainian Tomlinson Kyle Hicks Joseph Turner LaDainian Tomlinson LaDainian Tomlinson LaDainian Tomlinson	UTEPat Baylor at San Diego State New Mexico Hawwaii Tulsa	Nov. 20, 1999 Nov. 5, 2016 Nov. 24, 2007 Oct. 1, 2005 Oct. 7, 2000 Oct. 16, 1999	80.0 80.0 PASSING YAR 1 485 2 473 3 460 4 454	Casey Pachall Tye Gunn  DS Trevone Boykin Casey Pachall Trevone Boykin Trevone Boykin	at Air Forceat Armyat Armyat Texas Techat Boise Statelowa StateSMU
10.2	S LaDainian Tomlinson Kyle Hicks Joseph Turner LaDainian Tomlinson LaDainian Tomlinson Kenny Hill	UTEPat Baylorat San Diego StateNew MexicoHawaiiTulsaSouth Dakota State	Nov. 20, 1999 Nov. 5, 2016 Nov. 24, 2007 Oct. 1, 2005 Oct. 7, 2000 Oct. 16, 1999 Sept. 3, 2016	80.0 80.0 PASSING YAR 1 485 2 473 3 460 4 454 5 445	Casey Pachall Tye Gunn  Trevone Boykin Casey Pachall Trevone Boykin Trevone Boykin Trevone Boykin	at Air Force_ at Army  at Texas Tech at Boise State lowa State SMU at Oklahoma State_
10.2	LaDainian Tomlinson Kyle Hicks Joseph Turner Jeff Ballard LaDainian Tomlinson LaDainian Tomlinson Kenny Hill Trevone Boykin	UTEPat Baylorat San Diego StateNew MexicoHawaiiTulsaSouth Dakota StateKansas State	Nov. 20, 1999 Nov. 5, 2016 Nov. 24, 2007 Oct. 1, 2005 Oct. 7, 2000 Oct. 16, 1999 Sept. 3, 2016 Nov. 8, 2014	80.0	Casey Pachall Tye Gunn  Trevone Boykin Casey Pachall Trevone Boykin Trevone Boykin Trevone Boykin Trevone Boykin Kenny Hill	at Air Force_ at Army  at Texas Tech at Boise State lowa State SMU at Oklahoma State South Dakota State
10.2	LaDainian Tomlinson  Kyle Hicks Joseph Turner  Jeff Ballard  LaDainian Tomlinson  LaDainian Tomlinson  Kenny Hill  Trevone Boykin  Trevone Boykin	UTEPat Baylorat San Diego StateNew MexicoHawaiiTulsaSouth Dakota State Kansas Stateat lowa Stateat lowa Stateat lowa State	Nov. 20, 1999 Nov. 5, 2016 Nov. 24, 2007 Oct. 1, 2005 Oct. 7, 2000 Oct. 16, 1999 Sept. 3, 2014 Nov. 8, 2014 Nov. 9, 2013	80.0	Casey Pachall Tye Gunn  DS Trevone Boykin Casey Pachall Trevone Boykin Trevone Boykin Trevone Boykin Kenny Hill Trevone Boykin	at Air Force at Army  at Texas Tech at Boise State lowa State SMU at Oklahoma State South Dakota State at lowa State
10.2	LaDainian Tomlinson  Kyle Hicks Joseph Turner  Jeff Ballard  LaDainian Tomlinson  LaDainian Tomlinson  Kenny Hill  Trevone Boykin  Joseph Turner	UTEP	Nov. 20, 1999 Nov. 5, 2016 Nov. 24, 2007 Oct. 1, 2005 Oct. 7, 2000 Oct. 16, 1999 Sept. 3, 2016 Nov. 8, 2014 Nov. 9, 2013 Sept. 19, 2009	80.0	Casey Pachall Tye Gunn  DS Trevone Boykin Casey Pachall Trevone Boykin	at Air Force at Army  at Texas Tech at Boise State lowa State SMU at Oklahoma State South Dakota State at lowa State Texas Tech
10.2	LaDainian Tomlinson  Kyle Hicks Joseph Turner  Jeff Ballard  LaDainian Tomlinson  LaDainian Tomlinson  Kenny Hill  Trevone Boykin  Joseph Turner	UTEP  at Baylor  at San Diego State  New Mexico  Hawaii  Tulsa  South Dakota State  Kansas State  at lowa State  Texas State  Stephen F. Austin	Nov. 20, 1999 Nov. 5, 2016 Nov. 24, 2007 Oct. 1, 2005 Oct. 7, 2000 Oct. 16, 1999 Sept. 3, 2016 Nov. 8, 2014 Nov. 9, 2013 Sept. 19, 2009 Sent. 6, 2008	80.0	Casey Pachall Tye Gunn  Trevone Boykin Casey Pachall Trevone Boykin Trevone Boykin Trevone Boykin Kenny Hill Trevone Boykin Trevone Boykin Trevone Boykin Trevone Boykin	at Air Force at Army  at Texas Tech at Boise State lowa State SMU at Oklahoma State South Dakota State at lowa State Texas Tech Oklahoma State
10.2	LaDainian Tomlinson  Kyle Hicks Joseph Turner  Jeff Ballard  LaDainian Tomlinson  LaDainian Tomlinson  Kenny Hill  Trevone Boykin  Joseph Turner  Joseph Turner	UTEP  at Baylor  at San Diego State  New Mexico  Hawaii  Tulsa  South Dakota State  Kansas State  at lowa State  Texas State  Stephen F. Austin	Nov. 20, 1999 Nov. 5, 2016 Nov. 24, 2007 Oct. 1, 2005 Oct. 7, 2000 Oct. 16, 1999 Sept. 3, 2016 Nov. 8, 2014 Nov. 9, 2013 Sept. 19, 2009 Sent. 6, 2008	80.0	Casey Pachall Tye Gunn  Trevone Boykin Casey Pachall Trevone Boykin Trevone Boykin Trevone Boykin Kenny Hill Trevone Boykin Trevone Boykin Trevone Boykin Trevone Boykin	at Air Force at Army  at Texas Tech at Boise State lowa State SMU at Oklahoma State South Dakota State at lowa State Texas Tech Oklahoma State
10.2	La Dainian Tomlinson Kyle Hicks Joseph Turner Jeff Ballard La Dainian Tomlinson La Dainian Tomlinson Kenny Hill Trevone Boykin Trevone Boykin Joseph Turner Joseph Turner Jeff Ballard	UTEP  at Baylor  at San Diego State  New Mexico  Hawaii  Tulsa  South Dakota State  Kansas State  at lowa State  Texas State  Stephen F. Austin  vs. Northern Illinois	Nov. 20, 1999 Nov. 5, 2016 Nov. 24, 2007 Oct. 1, 2005 Oct. 7, 2000 Oct. 16, 1999 Sept. 3, 2016 Nov. 8, 2014 Nov. 9, 2013 Sept. 19, 2009 Sept. 6, 2008 Dec. 19, 2006	80.0	Casey Pachall Tye Gunn  Trevone Boykin Casey Pachall Trevone Boykin Trevone Boykin Trevone Boykin Trevone Boykin Kenny Hill Trevone Boykin Trevone Boykin Trevone Boykin	at Air Force at Army  at Texas Tech at Boise State lowa State SMU at Oklahoma State South Dakota State at lowa State Texas Tech Oklahoma State
10.2	LaDainian Tomlinson Kyle Hicks Joseph Turner Jeff Ballard LaDainian Tomlinson LaDainian Tomlinson Kenny Hill Trevone Boykin Trevone Boykin Joseph Turner Joseph Turner Jeff Ballard Aaron Brown	UTEP at Baylor at San Diego State New Mexico Hawaii Tulsa South Dakota State Kansas State at lowa State Texas State Stephen F. Austin vs. Northern Illinois at Colorado State	Nov. 20, 1999 Nov. 5, 2016 Nov. 24, 2007 Oct. 1, 2005 Oct. 7, 2000 Oct. 16, 1999 Sept. 3, 2016 Nov. 8, 2014 Nov. 9, 2013 Sept. 19, 2009 Sept. 6, 2008 Dec. 19, 2006 Nov. 25, 2006	80.0	Casey Pachall Tye Gunn  Trevone Boykin Casey Pachall Trevone Boykin Trevone Boykin Trevone Boykin Kenny Hill Trevone Boykin Trevone Boykin Casey Pachall  Casey Pachall	at Air Force at Army  at Texas Tech at Boise State lowa State SMU at Oklahoma State South Dakota State at lowa State Texas Tech Oklahoma State West Virginia
10.2	La Dainian Tomlinson  Kyle Hicks Joseph Turner  Jeff Ballard  La Dainian Tomlinson  La Dainian Tomlinson  Kenny Hill  Trevone Boykin  Joseph Turner  Joseph Turner  Jeff Ballard  Aaron Brown  Aaron Brown	UTEP at Baylor at San Diego State New Mexico Hawaii Tulsa South Dakota State Kansas State at Iowa State Texas State Stephen F. Austin vs. Northern Illinois at Colorado State UNLV	Nov. 20, 1999 Nov. 5, 2016 Nov. 24, 2007 Oct. 1, 2005 Oct. 7, 2000 Oct. 16, 1999 Sept. 3, 2016 Nov. 8, 2014 Nov. 9, 2013 Sept. 19, 2009 Sept. 6, 2008 Dec. 19, 2006 Nov. 25, 2006 Nov. 12, 2005	80.0	Casey Pachall Tye Gunn  Trevone Boykin Casey Pachall Trevone Boykin Trevone Boykin Trevone Boykin Kenny Hill Trevone Boykin Trevone Boykin Casey Pachall  Trevone Boykin Trevone Boykin Trevone Boykin Trevone Boykin Trevone Boykin	at Air Force at Army  at Texas Tech at Boise State lowa State SMU at Oklahoma State South Dakota State at lowa State Texas Tech Oklahoma State West Virginia
10.2	LaDainian Tomlinson Kyle Hicks Joseph Turner Jeff Ballard LaDainian Tomlinson LaDainian Tomlinson Kenny Hill Trevone Boykin Trevone Boykin Joseph Turner Joseph Turner Jeff Ballard Aaron Brown Robert Merrill	UTEP	Nov. 20, 1999 Nov. 5, 2016 Nov. 24, 2007 Oct. 1, 2005 Oct. 7, 2000 Oct. 16, 1999 Sept. 3, 2016 Nov. 8, 2014 Nov. 9, 2013 Sept. 19, 2009 Sept. 6, 2008 Dec. 19, 2006 Nov. 25, 2006 Nov. 12, 2005 Nov. 12, 2005	80.0	Casey Pachall Tye Gunn  DS Trevone Boykin Casey Pachall Trevone Boykin Trevone Boykin Trevone Boykin Kenny Hill Trevone Boykin Trevone Boykin Casey Pachall  Trevone Boykin Trevone Boykin Trevone Boykin Trevone Boykin Trevone Boykin Arby Dalton	at Air Force at Army  at Texas Tech at Boise State lowa State SMU at Oklahoma State South Dakota State at lowa State Texas Tech Oklahoma State West Virginia
10.2	LaDainian Tomlinson Kyle Hicks Joseph Turner Jeff Ballard LaDainian Tomlinson LaDainian Tomlinson Kenny Hill Trevone Boykin Joseph Turner Joseph Turner Jeff Ballard Aaron Brown Robert Merrill Brandon Hassell	UTEP  at Baylor  at San Diego State  New Mexico  Hawaii  Tulsa  South Dakota State  Kansas State  at Iowa State  Texas State  Stephen F. Austin  vs. Northern Illinois  at Colorado State  UNLV  Tulane  Southern Miss	Nov. 20, 1999 Nov. 5, 2016 Nov. 24, 2007 Oct. 1, 2005 Oct. 7, 2000 Oct. 16, 1999 Sept. 3, 2016 Nov. 8, 2013 Sept. 19, 2009 Sept. 6, 2008 Dec. 19, 2006 Nov. 25, 2006 Nov. 27, 2004 Nov. 20, 2004	80.0 80.0 80.0 80.0 80.0 80.0 80.0 80.0	Casey Pachall Tye Gunn  DS Trevone Boykin Casey Pachall Trevone Boykin Trevone Boykin Trevone Boykin Trevone Boykin Trevone Boykin Trevone Boykin Casey Pachall  WPT (MIN. 10 ATTEMI Andy Dalton Andy Dalton	at Air Force at Army  at Texas Tech at Boise State lowa State SMU at Oklahoma State South Dakota State at lowa State Texas Tech Oklahoma State West Virginia  PTS)  Wyoming Wyoming
10.2	LaDainian Tomlinson Kyle Hicks Joseph Turner Jeff Ballard LaDainian Tomlinson LaDainian Tomlinson Kenny Hill Trevone Boykin Joseph Turner Joseph Turner Jeff Ballard Aaron Brown Robert Merrill Brandon Hassell	UTEP	Nov. 20, 1999 Nov. 5, 2016 Nov. 24, 2007 Oct. 1, 2005 Oct. 7, 2000 Oct. 16, 1999 Sept. 3, 2016 Nov. 8, 2013 Sept. 19, 2009 Sept. 6, 2008 Dec. 19, 2006 Nov. 25, 2006 Nov. 27, 2004 Nov. 20, 2004	80.0 80.0 80.0 80.0 80.0 80.0 80.0 80.0	Casey Pachall Tye Gunn  DS Trevone Boykin Casey Pachall Trevone Boykin Trevone Boykin Trevone Boykin Trevone Boykin Trevone Boykin Trevone Boykin Casey Pachall  WPT (MIN. 10 ATTEMI Andy Dalton Andy Dalton	at Air Force at Army  at Texas Tech at Boise State lowa State SMU at Oklahoma State South Dakota State at lowa State Texas Tech Oklahoma State West Virginia  PTS)  Wyoming Wyoming
10.2	La Dainian Tomlinson Kyle Hicks Joseph Turner Jeff Ballard La Dainian Tomlinson La Dainian Tomlinson Kenny Hill Trevone Boykin Trevone Boykin Joseph Turner Joseph Turner Jeff Ballard Aaron Brown Aaron Brown Robert Merrill Brandon Hassell Lonta Hobbs	UTEP  at Baylor  at San Diego State  New Mexico  Hawaii  Tulsa  South Dakota State  Kansas State  at lowa State  Texas State  Stephen F. Austin  vs. Northern Illinois  at Colorado State  UNLV  Tulane  Southern Miss  at Tulane	Nov. 20, 1999  Nov. 5, 2016  Nov. 24, 2007  Oct. 1, 2005  Oct. 7, 2000  Oct. 16, 1999  Sept. 3, 2016  Nov. 8, 2014  Nov. 9, 2013  Sept. 19, 2009  Sept. 6, 2008  Dec. 19, 2006  Nov. 25, 2006  Nov. 12, 2005  Nov. 27, 2004  Nov. 20, 2004  Sept. 1, 2003	80.0	Casey Pachall Tye Gunn  DS Trevone Boykin Casey Pachall Trevone Boykin Trevone Boykin Trevone Boykin Kenny Hill Trevone Boykin Trevone Boykin Trevone Boykin Trevone Boykin When Boykin Trevone Boykin	at Air Force at Army  at Texas Tech at Boise State lowa State SMU at Oklahoma State South Dakota State at lowa State Texas Tech Oklahoma State West Virginia  PTS)  Wyoming Wyoming SMU
10.2	LaDainian Tomlinson Kyle Hicks Joseph Turner Jeff Ballard LaDainian Tomlinson LaDainian Tomlinson Kenny Hill Trevone Boykin Trevone Boykin Joseph Turner Joseph Turner Jeff Ballard Aaron Brown Aaron Brown Robert Merrill Brandon Hassell Lonta Hobbs Lonta Hobbs	UTEP  at Baylor  at San Diego State  New Mexico  Hawaii  Tulsa  South Dakota State  Kansas State  at lowa State  Stephen F. Austin  vs. Northern Illinois  at Colorado State  UNLV  Tulane  Southern Miss  at Tulane  Memphis	Nov. 20, 1999	80.0	Casey Pachall Tye Gunn  Trevone Boykin Casey Pachall Trevone Boykin Andy Dalton Andy Dalton Trevone Boykin Kenny Hill	at Air Force at Army  at Texas Tech at Boise State lowa State SMU at Oklahoma State South Dakota State at lowa State Texas Tech Oklahoma State West Virginia  PTS)  Wyoming SMU at SMU at SMU
10.2	LaDainian Tomlinson Kyle Hicks Joseph Turner Jeff Ballard LaDainian Tomlinson LaDainian Tomlinson Kenny Hill Trevone Boykin Trevone Boykin Joseph Turner Joseph Turner Jeff Ballard Aaron Brown Aaron Brown Robert Merrill Brandon Hassell Lonta Hobbs Lonta Hobbs Lonta Hobbs	UTEP  at Baylor  at San Diego State  New Mexico  Hawaii  Tulsa  South Dakota State  Kansas State  at lowa State  Texas State  Stephen F. Austin  vs. Northern Illinois  at Colorado State  UNLV  Tulane  Southern Miss  at Tulane  Memphis  Southern Miss	Nov. 20, 1999	80.0 80.0 80.0 80.0 80.0 80.0 80.0 80.0	Casey Pachall Tye Gunn  DS Trevone Boykin Casey Pachall Trevone Boykin Trevone Boykin Trevone Boykin Kenny Hill Trevone Boykin Casey Pachall  MPT (MIN. 10 ATTEMI Andy Dalton Andy Dalton Trevone Boykin Kenny Hill Sean Stilley	at Air Force at Army  at Texas Tech at Boise State lowa State SMU at Oklahoma State South Dakota State at lowa State Texas Tech Oklahoma State West Virginia  PTS)  Wyoming Wyoming SMU at SMU at SMU at Northwestern
10.2	LaDainian Tomlinson Kyle Hicks Joseph Turner Jeff Ballard LaDainian Tomlinson LaDainian Tomlinson Kenny Hill Trevone Boykin Joseph Turner Joseph Turner Joseph Turner Joseph Turner Jeff Ballard Aaron Brown Aaron Brown Robert Merrill Brandon Hassell Lonta Hobbs Lonta Hobbs LaDainian Tomlinson	UTEP at Baylor at San Diego State New Mexico Hawaii Tulsa South Dakota State Kansas State at Iowa State Texas State Stephen F. Austin vs. Northern Illinois at Colorado State UNLV Tulane Southern Miss at Tulane Memphis Southern Miss UTEP	Nov. 20, 1999 Nov. 5, 2016 Nov. 24, 2007 Oct. 1, 2005 Oct. 7, 2000 Oct. 16, 1999 Sept. 3, 2014 Nov. 8, 2014 Nov. 9, 2013 Sept. 19, 2009 Sept. 6, 2008 Dec. 19, 2006 Nov. 25, 2006 Nov. 12, 2005 Nov. 27, 2004 Nov. 20, 2004 Sept. 1, 2003 Nov. 30, 2002 Oct. 30, 2002 Nov. 18, 2000	80.0 80.0 80.0 80.0 80.0 80.0 80.0 80.0	Casey Pachall Tye Gunn  DS Trevone Boykin Casey Pachall Trevone Boykin Trevone Boykin Kenny Hill Trevone Boykin Trevone Boykin Kenny Hill Trevone Boykin Casey Pachall  MPT (MIN. 10 ATTEMI Andy Dalton Andy Dalton Trevone Boykin Kenny Hill Sean Stilley Brandon Hassell	at Air Force at Army  at Texas Tech at Boise State lowa State SMU at Oklahoma State South Dakota State at lowa State Texas Tech Oklahoma State West Virginia  PTS)  Wyoming Wyoming SMU at SMU at Northwestern at Houston
10.2	LaDainian Tomlinson Kyle Hicks Joseph Turner Jeff Ballard LaDainian Tomlinson LaDainian Tomlinson LaDainian Tomlinson Kenny Hill Trevone Boykin Joseph Turner Joseph Turner Joseph Turner Jeff Ballard Aaron Brown Aaron Brown Robert Merrill Brandon Hassell Lonta Hobbs Lonta Hobbs LaDainian Tomlinson LaDainian Tomlinson	UTEP  at Baylor  at San Diego State  New Mexico  Hawaii  Tulsa  South Dakota State  Kansas State  at lowa State  Texas State  Stephen F. Austin  vs. Northern Illinois  at Colorado State  UNLV  Tulane  Southern Miss  at Tulane  Memphis  Southern Miss  UTEP  at Nevada	Nov. 20, 1999 Nov. 5, 2016 Nov. 24, 2007 Oct. 1, 2005 Oct. 7, 2000 Oct. 16, 1999 Sept. 3, 2016 Nov. 8, 2014 Nov. 9, 2013 Sept. 19, 2009 Sept. 6, 2008 Dec. 19, 2006 Nov. 25, 2006 Nov. 25, 2006 Nov. 27, 2004 Nov. 20, 2004 Sept. 1, 2003 Nov. 30, 2002 Oct. 30, 2002 Nov. 18, 2000 Sept. 9, 2000	80.0	Casey Pachall Tye Gunn  DS Trevone Boykin Casey Pachall Trevone Boykin Casey Pachall  MPT (MIN. 10 ATTEMI Andy Dalton Andy Dalton Trevone Boykin Sean Stilley Brandon Hassell Andy Dalton	at Air Force at Army  at Texas Tech at Boise State lowa State SMU at Oklahoma State at lowa State at lowa State Texas Tech Oklahoma State West Virginia  PTS)  Wyoming Wyoming SMU at SMU at Northwestern at Houston at Utah
10.2	LaDainian Tomlinson Kyle Hicks Joseph Turner Jeff Ballard LaDainian Tomlinson LaDainian Tomlinson LaDainian Tomlinson Kenny Hill Trevone Boykin Joseph Turner Joseph Turner Joseph Turner Jeff Ballard Aaron Brown Aaron Brown Robert Merrill Brandon Hassell Lonta Hobbs Lonta Hobbs LaDainian Tomlinson LaDainian Tomlinson	UTEP at Baylor at San Diego State New Mexico Hawaii Tulsa South Dakota State Kansas State at Iowa State Texas State Stephen F. Austin vs. Northern Illinois at Colorado State UNLV Tulane Southern Miss at Tulane Memphis Southern Miss UTEP	Nov. 20, 1999 Nov. 5, 2016 Nov. 24, 2007 Oct. 1, 2005 Oct. 7, 2000 Oct. 16, 1999 Sept. 3, 2016 Nov. 8, 2014 Nov. 9, 2013 Sept. 19, 2009 Sept. 6, 2008 Dec. 19, 2006 Nov. 25, 2006 Nov. 25, 2006 Nov. 27, 2004 Nov. 20, 2004 Sept. 1, 2003 Nov. 30, 2002 Oct. 30, 2002 Nov. 18, 2000 Sept. 9, 2000	80.0	Casey Pachall Tye Gunn  DS Trevone Boykin Casey Pachall Trevone Boykin Casey Pachall  MPT (MIN. 10 ATTEMI Andy Dalton Andy Dalton Trevone Boykin Kenny Hill Sean Stilley Brandon Hassell Andy Dalton Trevone Boykin	at Air Force at Army  at Texas Tech at Boise State lowa State SMU at Oklahoma State at lowa State Texas Tech Oklahoma State West Virginia  PTS)  Wyoming Wyoming SMU at SMU at Northwestern at Houston at Utah at lowa State
10.2	LaDainian Tomlinson Kyle Hicks Joseph Turner Jeff Ballard LaDainian Tomlinson LaDainian Tomlinson LaDainian Tomlinson Kenny Hill Trevone Boykin Joseph Turner Joseph Turner Joseph Turner Jeff Ballard Aaron Brown Aaron Brown Robert Merrill Brandon Hassell Lonta Hobbs Lonta Hobbs LaDainian Tomlinson LaDainian Tomlinson	UTEP  at Baylor  at San Diego State  New Mexico  Hawaii  Tulsa  South Dakota State  Kansas State  at lowa State  Texas State  Stephen F. Austin  vs. Northern Illinois  at Colorado State  UNLV  Tulane  Southern Miss  at Tulane  Memphis  Southern Miss  UTEP  at Nevada	Nov. 20, 1999 Nov. 5, 2016 Nov. 24, 2007 Oct. 1, 2005 Oct. 7, 2000 Oct. 16, 1999 Sept. 3, 2016 Nov. 8, 2014 Nov. 9, 2013 Sept. 19, 2009 Sept. 6, 2008 Dec. 19, 2006 Nov. 25, 2006 Nov. 25, 2006 Nov. 27, 2004 Nov. 20, 2004 Sept. 1, 2003 Nov. 30, 2002 Oct. 30, 2002 Nov. 18, 2000 Sept. 9, 2000	80.0	Casey Pachall Tye Gunn  DS Trevone Boykin Casey Pachall Trevone Boykin Casey Pachall  MPT (MIN. 10 ATTEMI Andy Dalton Andy Dalton Trevone Boykin Kenny Hill Sean Stilley Brandon Hassell Andy Dalton Trevone Boykin Casey Printers	at Air Force at Army  at Texas Tech at Boise State lowa State SMU at Oklahoma State Texas Tech Oklahoma State Uwest Virginia  PTS)  Wyoming Wyoming SMU at SMU at Northwestern at Houston at Utah at lowa State
10.2	La Dainian Tomlinson Kyle Hicks Joseph Turner Jeff Ballard La Dainian Tomlinson La Dainian Tomlinson Kenny Hill Trevone Boykin Joseph Turner Joseph Turner Joseph Turner Jeff Ballard Aaron Brown Robert Merrill Brandon Hassell Lonta Hobbs Lonta Hobbs La Dainian Tomlinson La Dainian Tomlinson Basil Mitchell	at Baylor at San Diego State New Mexico Hawaii Tulsa South Dakota State Kansas State at lowa State Texas State Stephen F. Austin vs. Northern Illinois at Colorado State UNLV Tulane Southern Miss at Tulane Memphis Southern Miss UTEP at Nevada at lowa State	Nov. 20, 1999	80.0	Casey Pachall Tye Gunn  DS Trevone Boykin Casey Pachall Trevone Boykin Casey Pachall  WPT (MIN. 10 ATTEMI Andy Dalton Andy Dalton Trevone Boykin Kenny Hill Sean Stilley Brandon Hassell Andy Dalton Trevone Boykin Casey Printers	at Air Force at Army  at Texas Tech at Boise State lowa State SMU at Oklahoma State Texas Tech Oklahoma State Uwest Virginia  PTS)  Wyoming Wyoming SMU at SMU at Northwestern at Houston at Utah at lowa State
10.2	La Dainian Tomlinson Kyle Hicks Joseph Turner Jeff Ballard La Dainian Tomlinson La Dainian Tomlinson Kenny Hill Trevone Boykin Trevone Boykin Joseph Turner Joseph Turner Jeff Ballard Aaron Brown Aaron Brown Robert Merrill Brandon Hassell Lonta Hobbs Lonta Hobbs Lonta Hobbs La Dainian Tomlinson Basil Mitchell	UTEP  at Baylor  at San Diego State  New Mexico  Hawaii  Tulsa  South Dakota State  Kansas State  at Iowa State  Stephen F. Austin  vs. Northern Illinois  at Colorado State  UNLV  Tulane  Southern Miss  at Tulane  Memphis  Southern Miss  UTEP  at Nevada  at Iowa State	Nov. 20, 1999	80.0 80.0 80.0 80.0 80.0 80.0 80.0 80.0	Casey Pachall Tye Gunn  DS  Trevone Boykin Casey Pachall Trevone Boykin Trevone Boykin Trevone Boykin Kenny Hill Trevone Boykin Casey Pachall  MPT (MIN. 10 ATTEMI Andy Dalton Andy Dalton Trevone Boykin Kenny Hill Sean Stilley Brandon Hassell Andy Dalton Trevone Boykin Casey Printers Jeff Ballard	at Air Force at Army  at Texas Tech at Boise State lowa State SMU at Oklahoma State South Dakota State at lowa State Texas Tech Oklahoma State West Virginia  PTS)  Wyoming Wyoming SMU at SMU at SMU at Northwestern at Houston at Utah at lowa State Wyoming
10.2	La Dainian Tomlinson Kyle Hicks Joseph Turner Jeff Ballard La Dainian Tomlinson La Dainian Tomlinson Kenny Hill Trevone Boykin Trevone Boykin Joseph Turner Joseph Turner Jeff Ballard Aaron Brown Aaron Brown Robert Merrill Brandon Hassell Lonta Hobbs Lonta Hobbs Lonta Hobbs La Dainian Tomlinson Basil Mitchell	at Baylor at San Diego State New Mexico Hawaii Tulsa South Dakota State Kansas State at lowa State Texas State Stephen F. Austin vs. Northern Illinois at Colorado State UNLV Tulane Southern Miss at Tulane Memphis Southern Miss UTEP at Nevada at lowa State	Nov. 20, 1999	80.0 80.0 80.0 80.0 80.0 80.0 80.0 80.0	Casey Pachall Tye Gunn  DS Trevone Boykin Casey Pachall Trevone Boykin Casey Pachall  MPT (MIN. 10 ATTEMI Andy Dalton Andy Dalton Trevone Boykin Kenny Hill Sean Stilley Brandon Hassell Andy Dalton Trevone Boykin Casey Printers	at Air Force at Army  at Texas Tech at Boise State lowa State SMU at Oklahoma State South Dakota State at lowa State Texas Tech Oklahoma State West Virginia  PTS)  Wyoming Wyoming SMU at SMU at SMU at Northwestern at Houston at Utah at lowa State Wyoming
10.2	LaDainian Tomlinson Kyle Hicks Joseph Turner Jeff Ballard LaDainian Tomlinson LaDainian Tomlinson Kenny Hill Trevone Boykin Joseph Turner Joseph Turner Joseph Turner Joseph Turner Joseph Turner Jeff Ballard Aaron Brown Aaron Brown Robert Merrill Brandon Hassell Lonta Hobbs Lonta Hobbs Lonta Hobbs LaDainian Tomlinson Basil Mitchell	UTEP at Baylor at San Diego State New Mexico Hawaii Tulsa South Dakota State Kansas State at Iowa State Stephen F. Austin vs. Northern Illinois at Colorado State UNLV Tulane Southern Miss at Tulane Memphis Southern Miss UTEP at Nevada at Iowa State	Nov. 20, 1999 Nov. 5, 2016 Nov. 24, 2007 Oct. 1, 2005 Oct. 7, 2000 Oct. 16, 1999 Sept. 3, 2016 Nov. 8, 2014 Nov. 9, 2013 Sept. 19, 2009 Sept. 6, 2008 Dec. 19, 2006 Nov. 25, 2006 Nov. 12, 2005 Nov. 27, 2004 Nov. 20, 2004 Sept. 1, 2003 Nov. 30, 2002 Oct. 30, 2002 Nov. 18, 2000 Sept. 5, 1998  Nov. 18, 2000 Oct. 9, 1999	80.0 80.0 80.0 80.0 80.0 80.0 80.0 80.0	Casey Pachall Tye Gunn  DS Trevone Boykin Casey Pachall Trevone Boykin Casey Pachall  MPT (MIN. 10 ATTEMI Andy Dalton Andy Dalton Trevone Boykin Kenny Hill Sean Stilley Brandon Hassell Andy Dalton Trevone Boykin Casey Printers Jeff Ballard	at Air Force at Army  at Texas Tech at Boise State lowa State SMU at Oklahoma State South Dakota State at lowa State Texas Tech Oklahoma State West Virginia  PTS)  Wyoming Wyoming SMU at SMU at SMU at Northwestern at Houston at Utah at lowa State Wyoming SMU SMU At Northwestern At Houston At Utah At lowa State Wyoming SMU At Wyoming SMU At Wyoming SMU At Wyoming At Houston At Utah At lowa State Arkansas State Wyoming
10.2	LaDainian Tomlinson Kyle Hicks Joseph Turner Jeff Ballard LaDainian Tomlinson LaDainian Tomlinson LaDainian Tomlinson Kenny Hill Trevone Boykin Trevone Boykin Joseph Turner Joseph Turner Joseph Turner Jeff Ballard Aaron Brown Aaron Brown Robert Merrill Brandon Hassell Lonta Hobbs Lonta Hobbs LaDainian Tomlinson LaDainian Tomlinson Basil Mitchell  LaDainian Tomlinson	UTEP at Baylor at San Diego State New Mexico Hawaii Tulsa South Dakota State Kansas State at lowa State Texas State Stephen F. Austin vs. Northern Illinois at Colorado State UNLV Tulane Southern Miss at Tulane Memphis Southern Miss UTEP at Nevada at lowa State  UTEP San Jose State at Kansas State  UTEP San Jose State at Kansas State	Nov. 20, 1999	80.0 80.0 80.0 80.0 80.0 80.0 80.0 80.0	Casey Pachall Tye Gunn  DS Trevone Boykin Casey Pachall Trevone Boykin Casey Pachall  MPT (MIN. 10 ATTEMI Andy Dalton Trevone Boykin Kenny Hill Sean Stilley Brandon Hassell Andy Dalton Trevone Boykin Casey Printers Jeff Ballard  PLETION (MIN. 5 COM Bram Kohlhausen	at Air Force at Army  at Texas Tech at Boise State lowa State SMU at Oklahoma State Texas Tech Oklahoma State West Virginia  PTS)  Wyoming Wyoming SMU at SMU at Northwestern at Houston at Utah at lowa State Arkansas State Wyoming SHU at SMU at Northwestern at Houston at Utah at lowa State Arkansas State Wyoming  PLETIONS) at Oklahoma
10.2	LaDainian Tomlinson Kyle Hicks Joseph Turner Jeff Ballard LaDainian Tomlinson LaDainian Tomlinson Kenny Hill Trevone Boykin Joseph Turner Joseph Turner Joseph Turner Joseph Turner Joseph Turner Jeff Ballard Aaron Brown Aaron Brown Robert Merrill Brandon Hassell Lonta Hobbs Lonta Hobbs LaDainian Tomlinson LaDainian Tomlinson Basil Mitchell  LaDainian Tomlinson Aaron Green Corey Connally	UTEP  at Baylor  at San Diego State  New Mexico  Hawaii  Tulsa  South Dakota State  Kansas State  at lowa State  Stephen F. Austin  vs. Northern Illinois  at Colorado State  UNLV  Tulane  Southern Miss  at Tulane  Memphis  Southern Miss  UTEP  at Nevada  at lowa State  UTEP  San Jose State  at Kansas State  at Kansas State  at Houston	Nov. 20, 1999	80.0 80.0 80.0 80.0 80.0 80.0 80.0 80.0	Casey Pachall Tye Gunn  DS Trevone Boykin Casey Pachall Trevone Boykin Casey Pachall  MPT (MIN. 10 ATTEMI Andy Dalton Trevone Boykin Kenny Hill Sean Stilley Brandon Hassell Andy Dalton Trevone Boykin Casey Printers Jeff Ballard  PLETION (MIN. 5 COMI Bram Kohlhausen Sean Stilley Sean Stilley	at Air Force at Army  at Texas Tech at Boise State lowa State SMU at Oklahoma State at lowa State towa State Texas Tech Oklahoma State West Virginia  PTS)  Wyoming Wyoming SMU at SMU at Northwestern at Houston at Utah at lowa State West Virginia
	LaDainian Tomlinson Kyle Hicks Joseph Turner Jeff Ballard LaDainian Tomlinson LaDainian Tomlinson Kenny Hill Trevone Boykin Joseph Turner Joseph Turner Joseph Turner Joseph Turner Jeff Ballard Aaron Brown Aaron Brown Robert Merrill Brandon Hassell Lonta Hobbs Lonta Hobbs LaDainian Tomlinson LaDainian Tomlinson Basil Mitchell  LaDainian Tomlinson	utep at Baylor at San Diego State New Mexico Hawaii Tulsa South Dakota State Kansas State at Iowa State Texas State Stephen F. Austin vs. Northern Illinois at Colorado State UNLV Tulane Southern Miss at Tulane Memphis Southern Miss utfep at Nevada at Iowa State	Nov. 20, 1999	80.0	Casey Pachall Tye Gunn  DS Trevone Boykin Casey Pachall Trevone Boykin Casey Pachall  WPT (MIN. 10 ATTEMI Andy Dalton Andy Dalton Trevone Boykin Kenny Hill Sean Stilley Brandon Hassell Andy Dalton Trevone Boykin Casey Printers Jeff Ballard  PLETION (MIN. 5 COM Bram Kohlhausen Sean Stilley Casey Pachall	at Air Force at Army  at Texas Tech at Boise State lowa State SMU at Oklahoma State at lowa State Texas Tech Oklahoma State West Virginia  PTS)  Wyoming Wyoming SMU at SMU at Northwestern at House State Arkansas State Wyoming  PLETIONS) at Oklahoma at Northwestern Grambling State
10.2	LaDainian Tomlinson Kyle Hicks Joseph Turner Jeff Ballard LaDainian Tomlinson LaDainian Tomlinson Kenny Hill Trevone Boykin Trevone Boykin Joseph Turner Joseph Turner Joseph Turner Jeff Ballard Aaron Brown Robert Merrill Brandon Hassell Lonta Hobbs Lonta Hobbs LaDainian Tomlinson LaDainian Tomlinson Basil Mitchell  LaDainian Tomlinson LaDainian Tomlinson LaDainian Tomlinson Corey Connally LaDainian Tomlinson Marcus Jackson	utep at Baylor at San Diego State New Mexico Hawaii Tulsa South Dakota State Kansas State at lowa State Stephen F. Austin vs. Northern Illinois at Colorado State UNLV Tulane Southern Miss at Tulane Memphis Southern Miss utep at Nevada at lowa State  UTEP San Jose State at Houston Tulsa at SMU	Nov. 20, 1999	80.0 80.0 80.0 80.0 80.0 80.0 80.0 80.0	Casey Pachall Tye Gunn  DS  Trevone Boykin Casey Pachall Trevone Boykin Trevone Boykin Kenny Hill Trevone Boykin Trevone Boykin Kenny Hill Trevone Boykin Casey Pachall  MPT (MIN. 10 ATTEMI Andy Dalton Andy Dalton Trevone Boykin Kenny Hill Sean Stilley Brandon Hassell Andy Dalton Trevone Boykin Casey Printers Jeff Ballard  PLETION (MIN. 5 COM Bram Kohlhausen Sean Stilley Casey Pachall Jeff Ballard	at Air Force at Army  at Texas Tech at Boise State lowa State SMU at Oklahoma State South Dakota State at lowa State Texas Tech Oklahoma State West Virginia  PTS)  Wyoming Wyoming SMU at SMU at SMU at Northwestern at Houston at Utah at lowa State Wyoming SMU at SMU at Northwestern at Houston at Utah at lowa State Wyoming PLETIONS) at Oklahoma at Northwestern Grambling State Wyoming
10.2	LaDainian Tomlinson Kyle Hicks Joseph Turner Jeff Ballard LaDainian Tomlinson LaDainian Tomlinson Kenny Hill Trevone Boykin Trevone Boykin Joseph Turner Joseph Turner Joseph Turner Jeff Ballard Aaron Brown Robert Merrill Brandon Hassell Lonta Hobbs Lonta Hobbs LaDainian Tomlinson LaDainian Tomlinson Basil Mitchell  LaDainian Tomlinson LaDainian Tomlinson LaDainian Tomlinson Corey Connally LaDainian Tomlinson Marcus Jackson	utep at Baylor at San Diego State New Mexico Hawaii Tulsa South Dakota State Kansas State at Iowa State Texas State Stephen F. Austin vs. Northern Illinois at Colorado State UNLV Tulane Southern Miss at Tulane Memphis Southern Miss utfep at Nevada at Iowa State	Nov. 20, 1999	80.0	Casey Pachall Tye Gunn  DS  Trevone Boykin Casey Pachall Trevone Boykin Trevone Boykin Kenny Hill Trevone Boykin Trevone Boykin Kenny Hill Trevone Boykin Casey Pachall  MPT (MIN. 10 ATTEMI Andy Dalton Andy Dalton Trevone Boykin Kenny Hill Sean Stilley Brandon Hassell Andy Dalton Trevone Boykin Casey Printers Jeff Ballard  PLETION (MIN. 5 COM Bram Kohlhausen Sean Stilley Casey Pachall Jeff Ballard	at Air Force at Army  at Texas Tech at Boise State lowa State SMU at Oklahoma State South Dakota State at lowa State Texas Tech Oklahoma State West Virginia  PTS)  Wyoming Wyoming SMU at SMU at SMU at Northwestern at Houston at Utah at lowa State Wyoming SMU at SMU at Northwestern at Houston at Utah at lowa State Wyoming PLETIONS) at Oklahoma at Northwestern Grambling State Wyoming
	LaDainian Tomlinson Kyle Hicks Joseph Turner Jeff Ballard LaDainian Tomlinson LaDainian Tomlinson Kenny Hill Trevone Boykin Joseph Turner Jeff Ballard Aaron Brown Robert Merrill Brandon Hassell Lonta Hobbs Lonta Hobbs LaDainian Tomlinson LaDainian Tomlinson Basil Mitchell  LaDainian Tomlinson LaDainian Tomlinson Aaron Green Corey Connally LaDainian Tomlinson Marcus Jackson LaDainian Tomlinson Marcus Jackson LaDainian Tomlinson	UTEP at Baylor at San Diego State New Mexico Hawaii Tulsa South Dakota State t Iowa State at Iowa State Stephen F. Austin vs. Northern Illinois at Colorado State UNLV Tulane Southern Miss at Tulane Memphis Southern Miss uTEP at Nevada at Iowa State  UTEP San Jose State at Houston Tulsa at SMU at Arkansas State	Nov. 20, 1999	80.0 80.0 80.0 80.0 80.0 80.0 80.0 80.0	Casey Pachall Tye Gunn  DS  Trevone Boykin Casey Pachall Trevone Boykin Trevone Boykin Kenny Hill Trevone Boykin Trevone Boykin Kenny Hill Trevone Boykin Casey Pachall  MPT (MIN. 10 ATTEMI Andy Dalton Andy Dalton Trevone Boykin Kenny Hill Sean Stilley Brandon Hassell Andy Dalton Trevone Boykin Casey Printers Jeff Ballard  PLETION (MIN. 5 COM Bram Kohlhausen Sean Stilley Casey Pachall Jeff Ballard Brandon Hassell	at Air Force at Army  at Texas Tech at Boise State lowa State SMU at Oklahoma State South Dakota State at lowa State Texas Tech Oklahoma State West Virginia  PTS)  Wyoming Wyoming SMU at SMU at SMU at Northwestern at Houston at Utah at lowa State Wyoming SMU at SMU at Northwestern at Houston at Utah at lowa State Wyoming SMU at Northwestern at Houston at Utah at lowa State Arkansas State Wyoming  PLETIONS) at Oklahoma at Northwestern Grambling State Wyoming at Houston
	LaDainian Tomlinson Kyle Hicks Joseph Turner Jeff Ballard LaDainian Tomlinson LaDainian Tomlinson LaDainian Tomlinson Kenny Hill Trevone Boykin Trevone Boykin Joseph Turner Joseph Turner Joseph Turner Joseph Turner Joseph Turner Jeff Ballard Aaron Brown Aaron Brown Robert Merrill Brandon Hassell Lonta Hobbs Lonta Hobbs Lonta Hobbs LaDainian Tomlinson LaDainian Tomlinson Basil Mitchell  LaDainian Tomlinson LaDainian Tomlinson Aaron Green Corey Connally LaDainian Tomlinson Marcus Jackson LaDainian Tomlinson Marcus Jackson LaDainian Tomlinson Marcus Jackson LaDainian Tomlinson Marcus Jackson LaDainian Tomlinson	UTEP  at Baylor  at San Diego State  New Mexico  Hawaii  Tulsa  South Dakota State  Kansas State  at lowa State  Stephen F. Austin  vs. Northern Illinois  at Colorado State  UNLV  Tulane  Southern Miss  at Tulane  Memphis  Southern Miss  UTEP  at Nevada  at lowa State  UTEP  San Jose State  at Kansas State  at Houston  Tulsa  at SMU  at Arkansas State  at Wyoming	Nov. 20, 1999	80.0 80.0 80.0 80.0 80.0 80.0 80.0 80.0	Casey Pachall Tye Gunn  DS Trevone Boykin Casey Pachall Trevone Boykin Casey Pachall  MPT (MIN. 10 ATTEMI Andy Dalton Andy Dalton Trevone Boykin Kenny Hill Sean Stilley Brandon Hassell Andy Dalton Trevone Boykin Casey Printers Jeff Ballard  PLETION (MIN. 5 COM Bram Kohlhausen Sean Stilley Casey Pachall Jeff Ballard Brandon Hassell Trevone Boykin	at Air Force at Army  at Texas Tech at Boise State lowa State SMU at Oklahoma State Texas Tech Oklahoma State West Virginia  PTS)  Wyoming Wyoming SMU at SMU at Northwestern at Houston at Utah at lowa State Arkansas State Wyoming  PLETIONS) at Oklahoma at Northwestern Grambling State Wyoming  SMU At STATE ARMANSAS STATE ARMANSAS STATE Wyoming  SMU AT Oklahoma AT
10.2	LaDainian Tomlinson Kyle Hicks Joseph Turner Jeff Ballard LaDainian Tomlinson LaDainian Tomlinson LaDainian Tomlinson Kenny Hill Trevone Boykin Trevone Boykin Joseph Turner Joseph Turner Joseph Turner Joseph Turner Jeff Ballard Aaron Brown Aaron Brown Robert Merrill Brandon Hassell Lonta Hobbs Lonta Hobbs LaDainian Tomlinson LaDainian Tomlinson Basil Mitchell  LaDainian Tomlinson LaDainian Tomlinson Aaron Green Corey Connally LaDainian Tomlinson Marcus Jackson LaDainian Tomlinson Marcus Jackson LaDainian Tomlinson Waymon James LaDainian Tomlinson	UTEP  at Baylor  at San Diego State  New Mexico  Hawaii  Tulsa  South Dakota State  Kansas State  at lowa State  Stephen F. Austin  vs. Northern Illinois  at Colorado State  UNLV  Tulane  Southern Miss  at Tulane  Memphis  Southern Miss  UTEP  at Nevada  at lowa State  UTEP  San Jose State  at Houston  Tulsa  at SMU  at Arkansas State  at Wyorning  at SMU	Nov. 20, 1999	80.0 80.0 80.0 80.0 80.0 80.0 80.0 80.0	Casey Pachall Tye Gunn  DS Trevone Boykin Casey Pachall Trevone Boykin Casey Pachall  MPT (MIN. 10 ATTEMI Andy Dalton Trevone Boykin Kenny Hill Sean Stilley Brandon Hassell Andy Dalton Trevone Boykin Casey Printers Jeff Ballard PLETION (MIN. 5 COM Bram Kohlhausen Sean Stilley Casey Pachall Jeff Ballard Brandon Hassell Trevone Boykin Casey Pachall Jeff Ballard Brandon Hassell Trevone Boykin Casey Pachall Jeff Ballard Brandon Hassell Trevone Boykin Casey Printers	at Air Force at Army  at Texas Tech at Boise State lowa State SMU at Oklahoma State at lowa State texas Tech Oklahoma State West Virginia  PTS)  Wyoming Wyoming SMU at SMU at Northwestern at Houston at Utah at lowa State Texas Tech Oklahoma State West Virginia  PTS)  PTS)  Wyoming SMU at SMU at Northwestern at Houston at Utah at lowa State Arkansas State Wyoming  PLETIONS) at Oklahoma at Northwestern Grambling State Wyoming at Houston SMU UTEP
10.2	LaDainian Tomlinson Kyle Hicks Joseph Turner Jeff Ballard LaDainian Tomlinson LaDainian Tomlinson LaDainian Tomlinson Kenny Hill Trevone Boykin Trevone Boykin Joseph Turner Joseph Turner Joseph Turner Joseph Turner Jeff Ballard Aaron Brown Aaron Brown Robert Merrill Brandon Hassell Lonta Hobbs Lonta Hobbs LaDainian Tomlinson LaDainian Tomlinson Basil Mitchell  LaDainian Tomlinson LaDainian Tomlinson Aaron Green Corey Connally LaDainian Tomlinson Marcus Jackson LaDainian Tomlinson Marcus Jackson LaDainian Tomlinson Waymon James LaDainian Tomlinson	UTEP  at Baylor  at San Diego State  New Mexico  Hawaii  Tulsa  South Dakota State  Kansas State  at lowa State  Stephen F. Austin  vs. Northern Illinois  at Colorado State  UNLV  Tulane  Southern Miss  at Tulane  Memphis  Southern Miss  UTEP  at Nevada  at lowa State  UTEP  San Jose State  at Kansas State  at Houston  Tulsa  at SMU  at Arkansas State  at Wyoming	Nov. 20, 1999	80.0 80.0 80.0 80.0 80.0 80.0 80.0 80.0	Casey Pachall Tye Gunn  DS Trevone Boykin Casey Pachall Trevone Boykin Casey Pachall  MPT (MIN. 10 ATTEMI Andy Dalton Andy Dalton Trevone Boykin Kenny Hill Sean Stilley Brandon Hassell Andy Dalton Trevone Boykin Casey Printers Jeff Ballard PLETION (MIN. 5 COMI Bram Kohlhausen Sean Stilley Casey Pachall Jeff Ballard Brandon Hassell Trevone Boykin Casey Printers Trevone Boykin Casey Pachall Jeff Ballard Brandon Hassell Trevone Boykin Casey Printers	at Air Force at Army  at Texas Tech at Boise State lowa State SMU at Oklahoma State at lowa State texas Tech Oklahoma State West Virginia  PTS)  Wyoming Wyoming SMU at SMU at Northwestern at Houston at Utah at lowa State Texas Tech Oklahoma State West Virginia  PTS)  PTS)  Wyoming SMU at SMU at Northwestern at Houston at Utah at lowa State Arkansas State Wyoming  PLETIONS) at Oklahoma at Northwestern Grambling State Wyoming at Houston SMU UTEP

## **INDIVIDUAL GAME RECORDS** (PATTERSON ERA - 1998-PRES.)

RECEIVING\_

		Texas Tech	
25	Kenny Hill	Oklahoma	Oct. 1, 201
5	Trevone Boykin	Texas	Oct. 3, 201
5 _	Trevone Boykin	SMU	Sept. 19, 201
5	Casey Pachall	at Boise State	Nov. 12, 201
5 _	Jeff Ballard	San Diego State	Nov. 18, 200
74	15 times		
INTERCEPT			
14	Trevone Boykin	at Oklahoma State	Nov. 7, 201
4 _	Andy Dalton	Utah	Oct. 18, 200
4 _	Sean Stilley	at East Carolina	Nov. 23, 200
43	Kenny Hill	at Kansas	Oct. 8, 201
3 _	Trevone Boykin	vs. Ole Miss	Dec. 31, 201
3 _	Casey Pachall	Baylor	Nov. 30, 201
3 _	Trevone Boykin	@ Oklahoma State	Oct. 19, 2013
		lowa State	
		vs. Boise State	
3 _	Tye Gunn	at SMU	Sept. 10, 200
		at TULSA	
3 _	Sean Stilley	at Tulane	Oct. 13, 200
	CIENCY (MIN. 10 ATTEMP		
1 274.0 _	Andy Dalton	Wyoming	Oct. 9, 2010
າ າຄາດ	loff Pollard	San Diego State	Nov. 18. 2006
2203.3 _	Jeff Ballard	dan biogo otato	,
3260.3 _	Andy Dalton	Wyoming	Oct. 25, 200
3. <u>260.3</u> _ 4. <u>248.9</u> _	Andy Dalton Casey Printers	Wyoming at SMU	Oct. 25, 200 Nov. 24, 200
3260.3 _ 4248.9 _ 5245.5 _	Andy Dalton Casey Printers Trevone Boykin	Wyoming at SMU SMU	Oct. 25, 200 Nov. 24, 200 Sept. 19, 201
3260.3 _ 4248.9 _ 5245.5 _ 6240.2 _	Andy Dalton Casey Printers Trevone Boykin Casey Printers	Wyoming at SMU SMU Arkansas State	Oct. 25, 200 Nov. 24, 200 Sept. 19, 201 Sept. 23, 200
3260.3 _ 4248.9 _ 5245.5 _ 6240.2 _ 7240.1 _	Andy Dalton Casey Printers Trevone Boykin Casey Printers Trevone Boykin	Wyoming at SMU SMU Arkansas State at lowa State	Oct. 25, 200 Nov. 24, 200 Sept. 19, 201 Sept. 23, 200 Oct. 17, 201
3260.3 _ 4248.9 _ 5245.5 _ 6240.2 _ 7240.1 _ 8233.5 _	Andy Dalton Casey Printers Trevone Boykin Casey Printers Trevone Boykin Andy Dalton	Wyoming at SMU SMU Arkansas State at lowa State at Utah	Oct. 25, 200 Nov. 24, 200 Sept. 19, 201 Sept. 23, 200 Oct. 17, 201 Nov. 6, 201
3260.3	Andy Dalton Casey Printers Trevone Boykin Casey Printers Trevone Boykin Andy Dalton Marcus Jackson	Wyoming at SMU SMU Arkansas State at lowa State at Utah at Baylor	Oct. 25, 200 Nov. 24, 200 Sept. 19, 201 Sept. 23, 200 Oct. 17, 201 Nov. 6, 201 Sept. 3, 200
3260.3	Andy Dalton Casey Printers Trevone Boykin Casey Printers Trevone Boykin Andy Dalton Marcus Jackson	Wyoming at SMU SMU Arkansas State at lowa State at Utah	Oct. 25, 200 Nov. 24, 200 Sept. 19, 201 Sept. 23, 200 Oct. 17, 201 Nov. 6, 201 Sept. 3, 200
3260.3 _ 4248.9 _ 5245.5 _ 6240.2 _ 7240.1 _ 8233.5 _ 9231.0 _ 10228.6	Andy Dalton Casey Printers Trevone Boykin Casey Printers Trevone Boykin Andy Dalton Andy Dalton Andy Dalton PLETION	Wyoming at SMU SMU Arkansas State at lowa State at Utah at Baylor at New Mexico	Oct. 25, 200 Nov. 24, 200 Sept. 19, 201 Sept. 23, 200 Oct. 17, 201 Nov. 6, 201 Sept. 3, 200 Nov. 27, 201
3260.3 _ 4248.9 _ 5245.5 _ 6240.2 _ 7240.1 _ 8233.5 _ 9231.0 _ 10228.6	Andy Dalton Casey Printers Trevone Boykin Casey Printers Trevone Boykin Andy Dalton Marcus Jackson Andy Dalton PLETION Brandon Hassell	Wyoming at SMU SMU Arkansas State at lowa State at Utah at Baylor at New Mexico at Arizona	Oct. 25, 200 Nov. 24, 200 Sept. 19, 201 Sept. 23, 200 Oct. 17, 201 Nov. 6, 201 Sept. 3, 200 Nov. 27, 201
3260.3 _ 4248.9 _ 5245.5 _ 6240.2 _ 7240.1 _ 8233.5 _ 9231.0228.6 _ 10228.6 _ 198 _ 294 _ 294 _ 294 _ 94	Andy Dalton Casey Printers Trevone Boykin Casey Printers Trevone Boykin Andy Dalton Marcus Jackson Andy Dalton PLETION Brandon Hassell Trevone Boykin	Wyoming at SMU SMU Arkansas State at lowa State at Utah at Baylor at New Mexico  at Arizona at West Virginia	Oct. 25, 200 Nov. 24, 200 Sept. 19, 201 Sept. 23, 200 Oct. 17, 201 Nov. 6, 201 Sept. 3, 200 Nov. 27, 201  Sept. 27, 200 Nov. 3, 201
3260.3	Andy Dalton Casey Printers Trevone Boykin Casey Printers Trevone Boykin Andy Dalton Marcus Jackson Andy Dalton PLETION Brandon Hassell Trevone Boykin Andy Dalton	Wyoming at SMU SMU Arkansas State at lowa State at Utah at Baylor at New Mexico  at Arizona at West Virginia at Utah	Oct. 25, 200 Nov. 24, 200 Sept. 19, 201 Sept. 23, 200 Oct. 17, 201 Nov. 6, 201 Sept. 3, 200 Nov. 27, 201  Sept. 27, 200 Nov. 3, 201 Nov. 6, 201 Nov. 6, 201
3260.3	Andy Dalton Casey Printers Trevone Boykin Casey Printers Trevone Boykin Andy Dalton Marcus Jackson Andy Dalton  PLETION Brandon Hassell Trevone Boykin Andy Dalton Trevone Boykin	Wyoming at SMU SMU Arkansas State at lowa State at Utah at Baylor at New Mexico  at Arizona at West Virginia at Utah Texas Tech	Oct. 25, 200 Nov. 24, 200 Sept. 19, 201 Sept. 23, 200 Oct. 17, 201 Nov. 6, 201 Sept. 3, 200 Nov. 27, 201  Sept. 27, 200 Nov. 3, 201 Nov. 6, 201 Oct. 25, 201
3260.3	Andy Dalton Casey Printers Trevone Boykin Casey Printers Trevone Boykin Andy Dalton Marcus Jackson Andy Dalton  PLETION Brandon Hassell Trevone Boykin Andy Dalton  Trevone Boykin Andy Dalton	Wyoming at SMU SMU Arkansas State at lowa State at Utah at Baylor at New Mexico  at Arizona at West Virginia at Utah Texas Tech at Oklahoma	Oct. 25, 200 Nov. 24, 200 Sept. 19, 201 Sept. 23, 200 Oct. 17, 201 Nov. 6, 201 Sept. 3, 200 Nov. 27, 201  Sept. 27, 200 Nov. 3, 201 Nov. 6, 201 Oct. 25, 201 Nov. 21, 201
3260.3	Andy Dalton Casey Printers Trevone Boykin Casey Printers Trevone Boykin Andy Dalton Marcus Jackson Andy Dalton  PLETION Brandon Hassell Trevone Boykin Andy Dalton Trevone Boykin Bram Kohlhausen Trevone Boykin	Wyoming at SMU SMU Arkansas State at lowa State at Utah at Baylor at New Mexico  at Arizona at West Virginia at Utah Texas Tech at Oklahoma Oklahoma	Oct. 25, 200 Nov. 24, 200 Sept. 19, 201 Sept. 23, 200 Oct. 17, 201 Nov. 6, 201 Sept. 3, 200 Nov. 27, 201  Sept. 27, 200 Nov. 3, 201 Nov. 6, 201 Oct. 25, 201 Oct. 18, 201
3260.3 4248.9 5245.5245.5240.1 8233.59231.0 10228.6240.2 498  294  393  492  586  84  84  84  84  84  84  84  84	Andy Dalton Casey Printers Trevone Boykin Casey Printers Trevone Boykin Andy Dalton Marcus Jackson Andy Dalton  PLETION Brandon Hassell Trevone Boykin Andy Dalton Trevone Boykin Bram Kohlhausen Trevone Boykin Marcus Jackson	Wyoming at SMU SMU Arkansas State at lowa State at Utah at Baylor at New Mexico  at Arizona at West Virginia at Utah Texas Tech at Oklahoma Oklahoma State at Baylor	Oct. 25, 200 Nov. 24, 200 Sept. 19, 201 Sept. 23, 200 Oct. 17, 201 Nov. 6, 201 Sept. 3, 200 Nov. 27, 201 Sept. 27, 200 Nov. 3, 201 Nov. 6, 201 Oct. 25, 201 Nov. 21, 201 Sept. 3, 200 Sept. 3, 200 Sept. 27, 200 Sept. 27, 200 Sept. 27, 200 Sept. 3, 200 Sept. 3, 200 Sept. 3, 200
3260.3 4248.9 5245.5245.5240.1 8233.5 9231.0 10228.6	Andy Dalton Casey Printers Trevone Boykin Casey Printers Trevone Boykin Andy Dalton Marcus Jackson Andy Dalton  PLETION Brandon Hassell Trevone Boykin Andy Dalton Trevone Boykin Bram Kohlhausen Trevone Boykin Marcus Jackson Jeff Ballard	Wyoming at SMU SMU Arkansas State at lowa State at Utah at Baylor at New Mexico  at Arizona at West Virginia at Utah Texas Tech at Oklahoma Oklahoma State at Baylor vs. lowa State	Oct. 25, 200 Nov. 24, 200 Sept. 19, 201 Sept. 23, 200 Oct. 17, 201 Nov. 6, 201 Sept. 3, 200 Nov. 27, 201  Sept. 27, 200 Nov. 3, 201 Nov. 6, 201 Oct. 25, 201 Nov. 21, 201 Oct. 18, 201 Sept. 3, 200 Dec. 31, 200
3260.3	Andy Dalton Casey Printers Trevone Boykin Andy Dalton Marcus Jackson Andy Dalton Marcus Jackson Andy Dalton  PLETION Brandon Hassell Trevone Boykin Andy Dalton Trevone Boykin Andy Dalton Trevone Boykin Bram Kohlhausen Trevone Boykin Marcus Jackson Jeff Ballard Tye Gunn	Wyoming at SMU SMU Arkansas State at lowa State at lowa State at Utah at Baylor at New Mexico  at Arizona at West Virginia at Utah Texas Tech at Oklahoma Oklahoma State at Baylor vs. lowa State Northwestern	Oct. 25, 200 Nov. 24, 200 Sept. 19, 201 Sept. 23, 200 Oct. 17, 201 Nov. 6, 201 Sept. 3, 200 Nov. 27, 201  Sept. 27, 200 Nov. 3, 201 Nov. 6, 201 Oct. 25, 201 Nov. 21, 201 Oct. 18, 201 Sept. 3, 200 Dec. 31, 200 Sept. 2,200
3260.3	Andy Dalton Casey Printers Trevone Boykin Casey Printers Trevone Boykin Andy Dalton Marcus Jackson Andy Dalton  PLETION Brandon Hassell Trevone Boykin Andy Dalton Trevone Boykin Andy Dalton Trevone Boykin Bram Kohlhausen Trevone Boykin Marcus Jackson Jeff Ballard Tye Gunn Trevone Boykin	Wyoming at SMU SMU Arkansas State at lowa State at Utah at Baylor at New Mexico  at Arizona at West Virginia at Utah Texas Tech at Oklahoma Oklahoma State at Baylor vs. Iowa State Northwestern Oklahoma	Oct. 25, 2006 Nov. 24, 2001 Sept. 19, 2019 Sept. 23, 2000 Oct. 17, 2011 Nov. 6, 2010 Sept. 3, 2000 Nov. 27, 2010 Sept. 27, 2003 Nov. 3, 2012 Nov. 6, 2011 Oct. 25, 2014 Nov. 21, 2019 Oct. 18, 2010 Sept. 3, 2000 Sept. 2, 2000 Dec. 31, 2000 Dec. 1, 2012
3260.3	Andy Dalton Casey Printers Trevone Boykin Casey Printers Trevone Boykin Andy Dalton Marcus Jackson Andy Dalton  Brandon Hassell Trevone Boykin Andy Dalton Trevone Boykin Andy Dalton Trevone Boykin Andy Dalton Trevone Boykin Bram Kohlhausen Trevone Boykin Marcus Jackson Jeff Ballard Tye Gunn Trevone Boykin Trevone Boykin	Wyoming at SMU SMU Arkansas State at lowa State at lowa State at Utah at Baylor at New Mexico  at Arizona at West Virginia at Utah Texas Tech at Oklahoma Oklahoma State at Baylor vs. lowa State Northwestern	Oct. 25, 2006 Nov. 24, 2001 Sept. 19, 2019 Sept. 23, 2000 Oct. 17, 2019 Nov. 6, 2010 Sept. 3, 2000 Nov. 27, 2010 Sept. 27, 2003 Nov. 3, 2012 Nov. 6, 2010 Oct. 25, 2014 Nov. 21, 2011 Oct. 18, 2014 Sept. 3, 2000 Dec. 31, 2001 Sept. 2, 2004 Dec. 1, 2011 Sept. 1, 2011 Sept. 1, 2011

	EPTIONS	•		
			at Texas Tech	Sont 26 2015
2	10	Josh Doctson	West Virginia	Oct 20, 2015
3	12	Tai Williams	South Dakota State	Sent 3 2016
o	''	Trevone Boykin	West Virginia	Nov 2 2013
5	10		at Iowa State	Oct 17 2015
0			Texas Tech	
	10	Cory Bodgers	at Oklahoma	Sent 3 2005
	10	Cory Rodgers	Tulane	Nov 27 2004
			SMU	
	10	La Tarence Dunhar	East Carolina	Oct 30 2001
			East Carolina	
REC	EIVING Y	ARDS		
1	267	Josh Doctson	at Texas Tech	Sept. 26, 2015
2	226	Jimmy Young	Wyoming	Oct. 25, 2008
			Oklahoma State	
4	210	Taj Williams	Oklahoma	Oct. 1, 2016
	190	Josh Doctson	at Iowa State	Oct. 17, 2015
6	180	Josh Boyce	at West Virginia	Nov. 3, 2012
7	177	Adrian Madise	at Southern Miss	Dec. 7, 2001
8	175	Reggie Harrell	at UAB	Oct. 15, 2004
9	172	Reggie Harrell	SMU	Sept. 15, 2004
10	171	Josh Doctson	SMU	Sept. 19, 2015
	171	Cory Rodgers	at Houston	Oct. 25, 2003
YAR	DS/RECE	EPTION (MIN. 3 RECEPT	IONS)	
1	45.2	Jimmy Young	Wyoming	Oct. 25, 2008
2	_ 42.0	Taj Williams	Oklahoma	Oct. 1, 2016
	42.0	Josh Boyce	at Utah	Nov. 6, 2010
4	41.7	Michael Depriest	Northwestern	Sept. 2, 2004
5	41.3	Deantè Gray	Texas Tech	Oct. 25, 2014
6	36.7	Jimmy Young	at Stanford	Oct. 13, 2007
7	36.5	Kolby Listenbee	at Baylor	Oct. 11, 2014
8	35.3	Ryan Christian	at San Diego State	Nov. 7, 2009
9	35.0	Quentily Harmon	Wyoming	Oct. 28, 2006
10	34.2	Josh Doctson	SMU	Sept. 19, 2015
	CHDOWN			
	CHDOWN			
1	4	KaVontae Turpin	Texas	Oct. 3, 2015
1	4 3	KaVontae Turpin Josh Doctson	at Texas Tech	Sept. 26, 2015
1	4 3 3	KaVontae Turpin Josh Doctson Josh Boyce	at Texas Tech at Boise State	Sept. 26, 2015 Nov. 12, 2011
1	4 3 3 3	KaVontae Turpin Josh Doctson Josh Boyce Jeremy Kerley	at Texas Tech at Boise State San Diego State	Sept. 26, 2015 Nov. 12, 2011 Nov. 13, 2010
1	4 3 3 3	KaVontae Turpin Josh Doctson Josh Boyce Jeremy Kerley	at Texas Tech at Boise State San Diego State	Sept. 26, 2015 Nov. 12, 2011 Nov. 13, 2010
1 2	33 3 3 3	KaVontae Turpin  Josh Doctson  Josh Boyce  Jeremy Kerley  Jimmy Young  Donald Massey	at Texas Tech at Boise State San Diego State Wyoming San Diego State	Sept. 26, 2015 Nov. 12, 2011 Nov. 13, 2010 Oct. 25, 2008 Nov. 18, 2006
1 2	33 3 3 3	KaVontae Turpin  Josh Doctson  Josh Boyce  Jeremy Kerley  Jimmy Young  Donald Massey	at Texas Tech at Boise State	Sept. 26, 2015 Nov. 12, 2011 Nov. 13, 2010 Oct. 25, 2008 Nov. 18, 2006
1 2 7 <b>LON</b>	433332	KaVontae Turpin  Josh Doctson  Josh Boyce  Jeremy Kerley  Jimmy Young  Donald Massey  34x (John Diarse vs. Geor	at Texas Tech at Boise State San Diego State Wyoming San Diego State gia; Dec. 30, 2016)	Sept. 26, 2015 Nov. 12, 2011 Nov. 13, 2010 Oct. 25, 2008 Nov. 18, 2006
1 2 7 <b>LON</b> 1	4 — 4 — 3 — 3 — 3 — 3 — 2 — <b>G RECEP</b> — 98 —	KaVontae Turpin  Josh Doctson  Josh Boyce  Jeremy Kerley  Jimmy Young  Donald Massey  34x (John Diarse vs. Geor	at Texas Tech at Boise State San Diego State Wyoming San Diego State gia; Dec. 30, 2016) at Arizona	Sept. 26, 2015 Nov. 12, 2011 Nov. 13, 2010 Oct. 25, 2008 Nov. 18, 2006  Sept. 27, 2003
1 2 7 <b>LON</b> 1 2	433332	KaVontae Turpin  Josh Doctson  Josh Boyce  Jeremy Kerley  Jimmy Young  Donald Massey  34x (John Diarse vs. Geor  TION  Reggie Harrell  Josh Boyce	at Texas Tech at Boise State San Diego State Wyoming San Diego State gia; Dec. 30, 2016) at Arizona at West Virginia	Sept. 26, 2015 Nov. 12, 2011 Nov. 13, 2010 Oct. 25, 2008 Nov. 18, 2006  Sept. 27, 2003 Nov. 3, 2012
1 2 7 <b>LON</b> 1 2	4333	KaVontae Turpin  Josh Doctson  Josh Boyce  Jeremy Kerley  Jimmy Young  Donald Massey  34x (John Diarse vs. Geor  TION  Reggie Harrell  Josh Boyce  Josh Boyce	at Texas Tech at Boise State San Diego State Wyoming San Diego State rgia; Dec. 30, 2016)  at Arizona at West Virginia at Utah	Sept. 26, 2015 Nov. 12, 2011 Nov. 13, 2010 Oct. 25, 2008 Nov. 18, 2006  Sept. 27, 2003 Nov. 3, 2012 Nov. 6, 2010
7 <b>LON</b> 1 2 3 4	43332	KaVontae Turpin  Josh Doctson  Josh Boyce  Jeremy Kerley  Jimmy Young  Donald Massey  34x (John Diarse vs. Geor  TION  Reggie Harrell  Josh Boyce  Josh Boyce  Deantè Gray	at Texas Tech at Boise State San Diego State Wyoming San Diego State rgia; Dec. 30, 2016)  at Arizona at West Virginia at Utah Texas Tech	Sept. 26, 2015 Nov. 12, 2011 Nov. 13, 2010 Oct. 25, 2008 Nov. 18, 2006  Sept. 27, 2003 Nov. 3, 2012 Nov. 6, 2010 Oct. 25, 2014
7 <b>LON</b> 1 2 3 4	433332	KaVontae Turpin  Josh Boyce  Jeremy Kerley  Jimmy Young  Donald Massey  34x (John Diarse vs. Geor  TION  Reggie Harrell  Josh Boyce  Josh Boyce  Deantè Gray  KaVontae Turpin	at Texas Tech at Boise State San Diego State Wyoming San Diego State rgia; Dec. 30, 2016)  at Arizona at West Virginia at Utah Texas Tech at Oklahoma	Sept. 26, 2015 Nov. 12, 2011 Nov. 13, 2010 Oct. 25, 2008 Nov. 18, 2006  Sept. 27, 2003 Nov. 3, 2012 Nov. 6, 2010 Oct. 25, 2014 Nov. 21, 2015
1 2	43	KaVontae Turpin  Josh Doctson  Josh Boyce  Jeremy Kerley  Jimmy Young  Donald Massey  34x (John Diarse vs. Geor  TION  Reggie Harrell  Josh Boyce  Josh Boyce  Deantè Gray  KaVontae Turpin  Josh Doctson	at Texas Tech at Boise State San Diego State Wyoming San Diego State rgia; Dec. 30, 2016)  at Arizona at West Virginia at Utah Texas Tech at Oklahoma Oklahoma State	Sept. 26, 2015 Nov. 12, 2011 Nov. 13, 2010 Oct. 25, 2008 Nov. 18, 2006  Sept. 27, 2003 Nov. 3, 2012 Nov. 6, 2010 Oct. 25, 2014 Nov. 21, 2015 Oct. 18, 2014
1 2	4	KaVontae Turpin  Josh Doctson  Josh Boyce  Jeremy Kerley  Jimmy Young  Donald Massey  34x (John Diarse vs. Geor  TION  Reggie Harrell  Josh Boyce  Josh Boyce  Deantè Gray  KaVontae Turpin  Josh Doctson  Aaron Brown	at Texas Tech at Boise State San Diego State Wyoming San Diego State rgia; Dec. 30, 2016)  at Arizona at West Virginia at Utah Texas Tech at Oklahoma Oklahoma State at Baylor	Sept. 26, 2015 Nov. 12, 2011 Nov. 13, 2010 Oct. 25, 2008 Nov. 18, 2006  Sept. 27, 2003 Nov. 3, 2012 Nov. 6, 2010 Oct. 25, 2014 Nov. 21, 2015 Oct. 18, 2014 Sept. 3, 2006
1 2	4 — 3 — 3 — 3 — 3 — 3 — 2 — — 98 — 99 — 99 — 92 — 86 — 84 — 84 — 84 — 84 — 84 — 6 — 6 — 6 — 6 — 6 — 6 — 6 — 6 — 6 —	KaVontae Turpin Josh Doctson Josh Boyce Jeremy Kerley Jimmy Young Donald Massey 34x (John Diarse vs. Geor  TION Reggie Harrell Josh Boyce Josh Boyce Deantè Gray KaVontae Turpin Josh Doctson Aaron Brown Michael Depriest	at Texas Tech at Boise State San Diego State Wyoming San Diego State rgia; Dec. 30, 2016)  at Arizona at West Virginia at Utah Texas Tech at Oklahoma Oklahoma State at Baylor vs. lowa State	Sept. 26, 2015 Nov. 12, 2011 Nov. 13, 2010 Oct. 25, 2008 Nov. 18, 2006  Sept. 27, 2003 Nov. 3, 2012 Nov. 6, 2010 Oct. 25, 2014 Nov. 21, 2015 Oct. 18, 2014 Sept. 3, 2006 Dec. 31, 2005
7 2 7 LON 1 2 3 4 5 6	4 — 4 — 3 — 3 — 3 — 3 — 3 — 3 — 2 — 98 — 94 — 93 — 92 — 86 — 84 — 84 — 84 — 82 — 92 — 93 — 92 — 93 — 92 — 93 — 92 — 94 — 95 — 95 — 95 — 95 — 95 — 95 — 95	KaVontae Turpin  Josh Doctson  Josh Boyce  Jeremy Kerley  Jimmy Young  Donald Massey  34x (John Diarse vs. Geor  TION  Reggie Harrell  Josh Boyce  Josh Boyce  Deantè Gray  KaVontae Turpin  Josh Doctson  Aaron Brown  Michael Depriest  Michael Depriest	at Texas Tech at Boise State San Diego State Wyoming San Diego State rgia; Dec. 30, 2016)  at Arizona at West Virginia at Utah Texas Tech at Oklahoma Oklahoma State at Baylor vs. lowa State Northwestern	Sept. 26, 2015 Nov. 12, 2011 Nov. 13, 2010 Oct. 25, 2008 Nov. 18, 2006  Sept. 27, 2003 Nov. 3, 2012 Nov. 6, 2010 Oct. 25, 2014 Nov. 21, 2015 Oct. 18, 2014 Sept. 3, 2006 Dec. 31, 2005 Sept. 2, 2004
7 2 7 LON 1 2 3 4 5 6	4 — 4 — 3 — 3 — 3 — 3 — 3 — 3 — 3 — 3 —	KaVontae Turpin  Josh Doctson  Josh Boyce  Jeremy Kerley  Jimmy Young  Donald Massey  34x (John Diarse vs. Geor  TION  Reggie Harrell  Josh Boyce  Josh Boyce  Deantè Gray  KaVontae Turpin  Josh Doctson  Aaron Brown  Michael Depriest  Michael Depriest  Brandon Carter	at Texas Tech at Boise State San Diego State Wyoming San Diego State rgia; Dec. 30, 2016)  at Arizona at West Virginia at Utah Texas Tech at Oklahoma Oklahoma State Northwestern Oklahoma	Sept. 26, 2015 Nov. 12, 2011 Nov. 13, 2010 Oct. 25, 2008 Nov. 18, 2006  Sept. 27, 2003 Nov. 3, 2012 Nov. 6, 2010 Oct. 25, 2014 Nov. 21, 2015 Oct. 18, 2014 Sept. 3, 2006 Dec. 31, 2005 Sept. 2, 2004 Dec. 1, 2012
7 2 7 LON 1 2 3 4 5 6	4 — 4 — 3 — 3 — 3 — 3 — 3 — 3 — 3 — 3 —	KaVontae Turpin  Josh Doctson  Josh Boyce  Jeremy Kerley  Jimmy Young  Donald Massey  34x (John Diarse vs. Geor  TION  Reggie Harrell  Josh Boyce  Josh Boyce  Deantè Gray  KaVontae Turpin  Josh Doctson  Aaron Brown  Michael Depriest  Michael Depriest  Brandon Carter	at Texas Tech at Boise State San Diego State Wyoming San Diego State rgia; Dec. 30, 2016)  at Arizona at West Virginia at Utah Texas Tech at Oklahoma Oklahoma State at Baylor vs. lowa State Northwestern	Sept. 26, 2015 Nov. 12, 2011 Nov. 13, 2010 Oct. 25, 2008 Nov. 18, 2006  Sept. 27, 2003 Nov. 3, 2012 Nov. 6, 2010 Oct. 25, 2014 Nov. 21, 2015 Oct. 18, 2014 Sept. 3, 2006 Dec. 31, 2005 Sept. 2, 2004 Dec. 1, 2012

## **INDIVIDUAL GAME RECORDS** (PATTERSON ERA - 1998-PRES.)

PLAYS			
	Trevone Bovkin	at Oklahoma State	Nov. 7, 201
2 68 _	Trevone Boykin	at Texas Tech	Sept. 26, 201
3 65 _	Trevone Boykin	at Baylor	Oct. 11, 201
4 62 _	Casey Pachall	West Virginia	Nov. 2, 201
5 61 _	Jeff Ballard	BYU	Sept. 28, 200
6 60 _	Trevone Boykin	at Minnesota	Sept. 3, 201
60 _	Trevone Boykin	Oklahoma State	Oct. 18, 201
8 59 _	Trevone Boykin	West Virginia	Oct. 29, 201
		Texas Tech Minnesota	
TOTAL OFFE	ENSE YARDS		
		at Texas Tech	Sept. 26, 201
		at Oklahoma State	
3 510 _	Trevone Boykin	at Iowa State	Oct. 17, 201
4 504 _	Trevone Boykin	SMU	Sept. 19, 201
504	Trevone Boykin	Iowa State	Dec. 6, 2014
6 484 _	Kenny Hill	South Dakota State West Virginia	Sept. 3, 2010
7 473 _	Trevone Boykin	West Virginia	Oct. 29, 201
8 461 _	Trevone Boykin	Texas Tech	Oct. 25, 2014
9 457 _	Casey Pachall	at Boise State	Nov. 12, 201
10 453 _	Kenny Hill	Oklahoma	Oct. 1, 2010
	AY (MIN. 20 PLAY)		0 . 0 001
1 14.9 _	Andy Daiton	Wyoming	UCT. 9, 2010
2 13.1 _	La Dainian Tamlinean	at SMU San Jose State	INOV. 24, 2000
3 13.U _	LaDalliali lollillisoli	San Jose State	Uct. 3, 133
4 I2./ _	Troyona Povicin	SMU	Cont 10 201
6 12.3	Koppy Hill	SMU	Cont 22 201
7 12.2	Konny Hill	South Dakota State	Sont 3 201
8 11.9	Kenny Hill	Oklahoma	оерт. 3, 2010 Ост 1 2011
11.9	Brandon Hassell	at Houston	Oct 25 200
11.9	Andy Dalton	at Utah	Nov. 6, 201
ALL-PURPO			
1 426 _	La Dainian Tomlinson	UTEP	Nov. 20, 1999
2 347 _	Cory Rodgers	at Louisville	Nov. 10, 2004
3311 _	LaDainian Tomlinson	UTEP	Nov. 18, 200
4 300 _	LaDainian Tomlinson	Hawaii	Oct. 7, 200
300 _	La Dainian Tomlinson	San Jose State	Oct. 9, 1999
6 295 _	KaVontae Turpin	Arkansas	Sept. 10, 2016
7 289 _	Lonta Hobbs	Memphis	Nov. 30, 200
8 285 _	Aaron Brown	at Colorado State	Nov. 25, 200
9 283 _ 10 282 _	KaVontae Turpin	at Arkansas State at Oklahoma State	Sept. 25, 1999 Nov. 7, 2019
ALL-PURPO	SE ATTEMPTS		
1 50 _	La Dainian Tomlinson	Hawaii	Oct. 7, 2000
2 46	La Dainian Tomlinson	UTEP	Nov. 20, 199
3 42 _	La Dainian Tomlinson	Fresno State	
	La Dainian Tomlinson		Oct. 28, 200
		Northwestern	
		at Arkansas State	
		Tulane	
		Memphis	
		at San Diego State	
		Army	
		UTEP	
		at Navy	
3/1	La Dainian Tomlinson	SMU	Nov 26 1990

POINTS			
	La Dainian Tomlinson	UTEP	Nov 20 1999
2 30 _	Kyle Hicks	at Baylor	Nov. 5, 2016
3 24 _	KaVontae Turpin	Texas	Oct. 3, 2015
24 _	Joseph Turner	at San Diego State	Nov. 24, 2007
24 _	Jeff Ballard	New Mexico	Oct. 1, 2005
24 _	Lory Hodgers	at BYU USF	Sept. 24, 2005
24 _	Lonta riobus	Hawaii	Oct 7 2000
24	La Dainian Tomlinson	Tulsa	Oct. 16, 1999
10 23 _	Jaden Oberkrom	TulsaTexas Tech	Oct. 20, 2012
	'NS SCORED		
16 _	La Dainian Tomlinson	UTEP	Nov. 20, 1999
25 _	Kyle Hicks	at Baylor	Nov. 5, 2016
34 _	KaVontae Turpin	Texas	Oct, 3, 2015
4 _	Joseph lurner	at San Diego State	Nov. 24, 2007
4 _	Cory Rodgore	New Mexico at BYU	UCL. 1, 2003
4 _	Lonta Hobbs	USF	Sent 25 2004
4	La Dainian Tomlinson	Hawaii	Oct. 7, 2000
4 _	La Dainian Tomlinson	Tulsa	Oct. 16, 1999
(ICKING	<u> </u>		
XTRA POIN	ITS MADE		
1 10 _	Jaden Oberkrom	Texas Tech	Oct. 25, 2014
29 _	Jaden Überkrom	Stephen F. Austin	Sept. 12, 2015
9 _	Hoss Evans	New Mexico	Uct. 22, 201
9 _ 9	Ross Evans	at New Mexico Tennessee Tech	100V. 21, 2010 Sont 11 2010
6. 8	Jaden Oberkrom	SMU	Sept .19, 2015
8 _	Jaden Oberkrom	at SMU	Sept. 27, 2014
8 _	Jaden Oberkrom	Grambling State	Sept. 8, 2012
8 _	Ross Evans	UNLV	Dec. 3, 201
		Texas State	
8 _	Hoss Evans	Stephen F. Austin at Houston	Sept. 6, 2008
8 _	Chris Kavlakio	at SMU	Nov 24 2000
8 _	Chris Kaylakie	Tulsa	Oct. 16, 1999
	IT ATTEMPTS		
1 10 _	Jaden Oberkrom	Texas Tech	Oct. 25, 2014
10 _	Ross Evans	New Mexico	0ct. 22, 201
ა ყ _	Jaden Uberkrom	Stephen F. Austin at New Mexico	Sept. 12, 2015
0	NOSS EVAITS		
9_	Ross Evans	Tennessee Tech	Sent 11 2010
9 – 9 – 6. 8	Ross Evans Jaden Oberkrom	Tennessee Tech	Sept. 11, 2010 Sept. 19, 2015
68 _ 8 _	Ross Evans Jaden Oberkrom Jaden Oberkrom	Tennessee Tech SMU at SMU	Sept. 11, 2010 Sept. 19, 2015 Sept. 27, 2014
68 _ 8 _ 8 _	Ross Evans Jaden Oberkrom Jaden Oberkrom Ross Evans	Tennessee Tech SMU at SMU UNLV	Sept. 11, 2010 Sept. 19, 2015 Sept. 27, 2014 Dec. 3, 201
68 _ 8 _ 8 _ 8 _ 8 _	Ross Evans Jaden Oberkrom Jaden Oberkrom Ross Evans	Tennessee Tech SMU at SMU UNLV Texas State	Sept. 11, 2010 Sept .19, 2015 Sept .27, 2014 Dec. 3, 201 Sept. 19, 2009
68 _ 8 _ 8 _ 8 _ 8 _ 8 _	Ross Evans Jaden Oberkrom Jaden Oberkrom Ross Evans Ross Evans Ross Evans	Tennessee Tech SMU at SMU UNLV Texas State Stephen F. Austin	Sept. 11, 2010 Sept. 19, 2015 Sept. 27, 2014 Dec. 3, 201 Sept. 19, 2009 Sept. 6, 2008
68 _ 8 _ 8 _ 8 _ 8 _ 8 _ 8 _	Ross Evans Jaden Oberkrom Jaden Oberkrom Ross Evans Ross Evans Ross Evans Nick Browne	Tennessee Tech SMU at SMU UNLV Texas State Stephen F. Austin at Houston	Sept. 11, 2010 Sept. 19, 2015 Sept. 27, 2014 Dec. 3, 201 Sept. 19, 2009 Sept. 6, 2008 Oct. 25, 2003
68 8 _ 8 _ 8 _ 8 _ 8 _ 8 _ 8 _	Ross Evans Jaden Oberkrom Jaden Oberkrom Ross Evans Ross Evans Ross Evans Ross Evans Chris Kaylakie	Tennessee Tech SMU at SMU UNLV Texas State Stephen F. Austin at Houston at SMU	Sept. 11, 2010 Sept. 19, 2015 Sept. 27, 2014 Dec. 3, 2011 Sept. 19, 2009 Sept. 6, 2008 Oct. 25, 2003 Nov. 24, 2000
68 _ 8 _ 8 _ 8 _ 8 _ 8 _ 8 _ POINTS SCO	Ross Evans Jaden Oberkrom Jaden Oberkrom Ross Evans Ross Evans Ross Evans Nick Browne Chris Kaylakie Chris Kaylakie	Tennessee Tech SMU at SMU UNLV Texas State Stephen F. Austin at Houston at SMU Tulsa	Sept. 11, 2010 Sept. 19, 2015 Sept. 27, 2014 Dec. 3, 2011 Sept. 19, 2009 Sept. 6, 2008 Oct. 25, 2003 Nov. 24, 2000 Oct. 16, 1999
68 _ 8 _ 8 _ 8 _ 8 _ 8 _ 8 _ 8 _ 8	Ross Evans Jaden Oberkrom Jaden Oberkrom Ross Evans Ross Evans Ross Evans Nick Browne Chris Kaylakie Chris Kaylakie	Tennessee Tech SMU at SMU UNLV Texas State Stephen F. Austin at Houston at SMU Tulsa	Sept. 11, 2010 Sept. 19, 2015 Sept. 19, 2015 Sept. 27, 2014 Dec. 3, 201 Sept. 19, 2009 Sept. 6, 2008 Oct. 25, 2003 Nov. 24, 2000 Oct. 16, 1999
68 _ 8 _ 8 _ 8 _ 8 _ 8 _ 8 _ 8 _ 8	Ross Evans Jaden Oberkrom Jaden Oberkrom Ross Evans Ross Evans Ross Evans Nick Browne Chris Kaylakie Chris Kaylakie DRED BY KICKING Jaden Oberkrom Jaden Oberkrom	Tennessee Tech SMU at SMU UNLV Texas State Stephen F. Austin at Houston at SMU Tulsa  Texas Tech Texas Tech	Sept. 11, 2010 Sept. 19, 2015 Sept. 19, 2015 Sept. 27, 2014 Dec. 3, 201 Sept. 19, 2009 Sept. 6, 2008 Oct. 25, 2003 Nov. 24, 2000 Oct. 16, 1999 Oct. 20, 2012 Oct. 25, 2014
68 _ 8 _ 8 _ 8 _ 8 _ 8 _ 8 _ 8 _ 8	Ross Evans Jaden Oberkrom Jaden Oberkrom Ross Evans Ross Evans Nick Browne Chris Kaylakie Chris Kaylakie DRED BY KICKING Jaden Oberkrom Jaden Oberkrom Nick Browne	Tennessee Tech SMU at SMU UNLV Texas State Stephen F. Austin at Houston at SMU Tulsa  Texas Tech Texas Tech Cincinnati	Sept. 11, 2010 Sept. 19, 2015 Sept. 27, 2014 Dec. 3, 201 Sept. 19, 2009 Sept. 6, 2008 Oct. 25, 2003 Nov. 24, 2000 Oct. 16, 1999  Oct. 20, 2012 Oct. 25, 2014 Nov. 15, 2003
68 _ 8 _ 8 _ 8 _ 8 _ 8 _ 8 _ 8 _ 8	Ross Evans Jaden Oberkrom Jaden Oberkrom Ross Evans Ross Evans Ross Evans Nick Browne Chris Kaylakie Chris Kaylakie DRED BY KICKING Jaden Oberkrom Jiden Oberkrom Nick Browne Nick Browne	Tennessee Tech SMU at SMU UNLV Texas State Stephen F. Austin at Houston at SMU Tulsa  Texas Tech Texas Tech Cincinnati at Cincinnati	Sept. 11, 2010 Sept. 19, 2015 Sept. 27, 2014 Dec. 3, 201 Sept. 19, 2008 Sept. 6, 2008 Oct. 25, 2003 Nov. 24, 2000 Oct. 16, 1999  Oct. 20, 2012 Oct. 25, 2014 Nov. 15, 2003 Sept. 2, 2002
68 _ 8 _ 8 _ 8 _ 8 _ 8 _ 8 _ 8 _ 8	Ross Evans Jaden Oberkrom Jaden Oberkrom Ross Evans Ross Evans Nick Browne Chris Kaylakie Chris Kaylakie DRED BY KICKING Jaden Oberkrom Jick Browne Nick Browne Jaden Oberkrom Jaden Oberkrom Jaden Oberkrom Jaden Oberkrom	Tennessee Tech SMU at SMU UNILY Texas State Stephen F. Austin at Houston at SMU Tulsa  Texas Tech Texas Tech Cincinnati at Cincinnati West Virginia	Sept. 11, 2010 Sept. 19, 2015 Sept. 27, 2014 Dec. 3, 2011 Sept. 19, 2009 Sept. 6, 2008 Oct. 25, 2003 Nov. 24, 2000 Oct. 16, 1999 Oct. 20, 2012 Oct. 25, 2014 Nov. 15, 2003 Sept. 2, 2002 Oct. 29, 2015
68 _ 8 _ 8 _ 8 _ 8 _ 8 _ 8 _ 8 _ 8	Ross Evans Jaden Oberkrom Jaden Oberkrom Ross Evans Ross Evans Ross Evans Nick Browne Chris Kaylakie Chris Kaylakie DRED BY KICKING Jaden Oberkrom Nick Browne Nick Browne Jaden Oberkrom	Tennessee Tech SMU at SMU UNLV Texas State Stephen F. Austin at Houston at SMU Tulsa  Texas Tech Texas Tech Cincinnati at Cincinnati West Virginia at Baylor	Sept. 11, 2010 Sept. 19, 2015 Sept. 27, 2014 Dec. 3, 201' Sept. 19, 2009 Sept. 6, 2008 Oct. 25, 2003 Nov. 24, 2000 Oct. 16, 1999  Oct. 20, 2012 Oct. 25, 2014 Nov. 15, 2003 Sept. 2, 2002 Oct. 29, 2015 Oct. 11, 2014
68 _ 8 _ 8 _ 8 _ 8 _ 8 _ 8 _ 8 _ 8	Ross Evans Jaden Oberkrom Jaden Oberkrom Ross Evans Ross Evans Ross Evans Nick Browne Chris Kaylakie Chris Kaylakie DRED BY KICKING Jaden Oberkrom Jaden Oberkrom Nick Browne Nick Browne Jaden Oberkrom	Tennessee Tech SMU at SMU UNLV Texas State Stephen F. Austin at Houston at SMU Tulsa  Texas Tech Texas Tech Cincinnati at Cincinnati West Virginia at Baylor UNLV	Sept. 11, 2010 Sept. 19, 2015 Sept. 27, 2014 Dec. 3, 201 Sept. 19, 2009 Sept. 6, 2008 Oct. 25, 2003 Nov. 24, 2000 Oct. 16, 1999  Oct. 20, 2012 Oct. 25, 2014 Nov. 15, 2003 Sept. 2, 2002 Oct. 29, 2015 Oct. 11, 2014 Nov. 12, 2005
68 _ 8 _ 8 _ 8 _ 8 _ 8 _ 8 _ 8 _ 8	Ross Evans Jaden Oberkrom Jaden Oberkrom Ross Evans Ross Evans Ross Evans Nick Browne Chris Kaylakie Chris Kaylakie DRED BY KICKING Jaden Oberkrom	Tennessee Tech SMU at SMU UNLV Texas State Stephen F. Austin at Houston at SMU Tulsa  Texas Tech Texas Tech Cincinnati at Cincinnati West Virginia at Baylor	Sept. 11, 2010 Sept. 19, 2015 Sept. 27, 2014 Dec. 3, 201 Sept. 19, 2008 Sept. 19, 2008 Oct. 25, 2003 Nov. 24, 2000 Oct. 16, 1999  Oct. 20, 2012 Oct. 25, 2014 Nov. 15, 2003 Sept. 2, 2002 Oct. 29, 2015 Oct. 21, 2014 Nov. 12, 2005 Oct. 25, 2003 Oct. 12, 2005 Oct. 12, 2005 Oct. 12, 2005

## **INDIVIDUAL GAME RECORDS** (PATTERSON ERA - 1998-PRES.)

•		Jaueii Oberkioiii	Texas Tech	Uct. 20, 2012
	5	Nick Browne	Cincinnati	Nov. 15, 2003
	5	Nick Browne	Tulane	Nov. 9, 2002
	5	Nick Browne	at Cincinnati	Sept. 2, 2002
	5	Nick Browne	Louisville	Nov. 23, 200
	4	Brandon Hatfield	Texas Tech	Oct. 29, 2016
			at SMU	
			vs. Oregon	
	4	Jaden Oberkrom	West Virginia	UCT. 29, 2015
	4	Jaden Oberkroni	Texas Tech at Baylor	UCL. 20, 2014
			San Diego State	
			at UNLV	
			Texas Tech	
	4	Peter Lococo	at SMU	Sept. 10, 2009
	4	Nick Browne	at SMU	Nov. 29, 2003
			UAB	
			at Arizona	
	4	Nick Browne	at North Texas	Sep. 1, 200
	4	Chris Kaylakie	SMU	Nov. 26, 1999
	4	Chris Kaylakie	Vanderbilt	Oct. 3, 1998
ELD (	GOALS	MADE		
	6	Jaden Oberkrom	Texas Tech	Oct. 20, 2012
·	<u>5</u>	Nick Browne	Cincinnati	Nov. 15, 2003
	5	Nick Browne	at Cincinnati	Sept. 2, 2003
. —	4	Brandon Hattield	at SMU	Sept. 23, 201
			vs. Oregon	
	4	Jaden Oberkrom	West Virginia Texas Tech	Oct. 29, 201
	4	Jauen Oberktoni	at UNLV	Nov. 4, 2004
	4	Peter Lucucu	Texas Tech	NOV. 4, 2000 Sont 16, 2000
	4	Nick Browne	UAB	Oct 18 200
			at North Texas	
NG I	FIELD (	GOAL		
			West Virginia	
	_ 56	Jaden Oberkrom	at Kansas State	Nov. 16, 2013
			at Minnesota	
		Jaden Uberkrom	vs. Michigan State	
		Data di Lacara	at vvvoming	UCT. 8, 200
	_ 52	Peter Lococo		O+ C 200
·	_ 52 _ 51	Chris Manfredini	at Wyoming	
·	52 51 50	Chris Manfredini Jaden Oberkrom	at Wyoming at Kansas State	Oct. 10, 201
·	52 51 50 50	Chris Manfredini Jaden Oberkrom Jaden Oberkrom	at Wyomingat Kansas Statelowa State	Oct. 10, 2019 Oct. 6, 2012
·	52 51 50 50 50	Chris Manfredini Jaden Oberkrom Jaden Oberkrom Ross Evans	at Wyoming at Kansas State lowa State at New Mexico	Oct. 10, 2019 Cct. 6, 2012 Aug. 30, 2008
·	52 51 _50 50 50	Chris Manfredini Jaden Oberkrom Jaden Oberkrom Ross Evans Nick Browne	at Wyoming at Kansas State lowa State at New Mexico at Cincinnati	Oct. 10, 2019 Oct. 6, 2019 Aug. 30, 2009 Sept. 2, 2009
·	52 51 _50 50 50 50	Chris Manfredini Jaden Oberkrom Jaden Oberkrom Ross Evans Nick Browne Nick Browne	at Wyoming at Kansas State lowa State at New Mexico at Cincinnati Vanderbilt	Oct. 10, 2019 Oct. 6, 2019 Aug. 30, 2009 Sept. 2, 2009 Sept. 20, 2009
·	52 51 _50 50 50 50 50	Chris Manfredini Jaden Oberkrom Jaden Oberkrom Ross Evans Nick Browne Nick Browne Nick Browne	at Wyoming at Kansas State lowa State at New Mexico at Cincinnati	Oct. 10, 201 Oct. 6, 201 Aug. 30, 200 Sept. 2, 200 Sept. 20, 200 Nov. 23, 200
· : : :	52 51 50 50 50 50 50 50	Chris Manfredini Jaden Oberkrom Jaden Oberkrom Ross Evans Nick Browne Nick Browne Nick Browne Chris Kaylakie	at Wyoming at Kansas State lowa State at New Mexico at Cincinnati Vanderbilt Louisville	Oct. 10, 201 Oct. 6, 201 Aug. 30, 200 Sept. 2, 200 Sept. 20, 200 Nov. 23, 200
UN	5251505050505050	Chris Manfredini Jaden Oberkrom Jaden Oberkrom Ross Evans Nick Browne Nick Browne Nick Browne Chris Kaylakie	at Wyoming at Kansas State lowa State at New Mexico at Cincinnati Vanderbilt Louisville Vanderbilt	Oct. 10, 2019 Oct. 6, 2012 Aug. 30, 2008 Sept. 2, 2002 Sept. 20, 2003 Nov. 23, 200 Oct. 3, 1998
UN	52515050505050505050	Chris Manfredini Jaden Oberkrom Jaden Oberkrom Ross Evans Nick Browne Nick Browne Chris Kaylakie	at Wyoming at Kansas State lowa State at New Mexico at Cincinnati Vanderbilt Louisville Vanderbilt	Oct. 10, 2019 Oct. 6, 2012 Aug. 30, 2004 Sept. 20, 2003 Nov. 23, 200 Oct. 3, 1998
UN	525150505050505050501TIN( #PTS1211111111111111	Chris Manfredini Jaden Oberkrom Jaden Oberkrom Ross Evans Nick Browne Nick Browne Chris Kaylakie	at Wyoming at Kansas State lowa State at New Mexico at Cincinnati Vanderbilt Louisville Vanderbilt Baylor at lowa State	Oct. 10, 2019 Oct. 6, 2012 Aug. 30, 2001 Sept. 20, 2003 Nov. 23, 200 Oct. 3, 1998
UN	52 51 50 50 50 50 50 50 50 1TIN(  ITIN(  MPTS 12 11	Chris Manfredini Jaden Oberkrom Jaden Oberkrom Sos Evans Nick Browne Nick Browne Chris Kaylakie  Ethan perry Ethan Perry Joey Biasatti	at Wyoming at Kansas State lowa State at New Mexico at Cincinnati Vanderbilt Louisville Vanderbilt  Baylor at lowa State at Nebraska	Oct. 10, 2019 Oct. 6, 2012 Aug. 30, 2001 Sept. 2, 2002 Sept. 20, 2003 Nov. 23, 200 Oct. 3, 1996  Nov. 27, 2019 Nov. 9, 2013 Aug. 25, 200
UN	52	Chris Manfredini Jaden Oberkrom Jaden Oberkrom Soss Evans Nick Browne Nick Browne Chris Kaylakie  Ethan perry Joey Biasatti Adam Nunez	at Wyoming at Kansas State lowa State at New Mexico at Cincinnati Vanderbilt Louisville Vanderbilt  Baylor at lowa State at Nebraska Kansas State	Oct. 10, 2019 Oct. 6, 2012 Aug. 30, 2000 Sept. 2, 2000 Nov. 23, 200 Oct. 3, 1998  Nov. 27, 2019 Nov. 9, 2013 Aug. 25, 200 Dec. 3, 2016
UN	52	Chris Manfredini Jaden Oberkrom Jaden Oberkrom Ross Evans Nick Browne Nick Browne Chris Kaylakie  Ethan perry Ethan Perry Joey Biasatti Adam Nunez Ethan Perry Ethan Perry	at Wyoming at Kansas State lowa State at New Mexico at Cincinnati Vanderbilt Louisville Vanderbilt  Baylor at lowa State at Nebraska Kansas State Texas	Oct. 10, 2019 Oct. 6, 2012 Aug. 30, 2000 Sept. 2, 2000 Sept. 20, 2000 Nov. 23, 200 Oct. 3, 1996  Nov. 27, 2019 Nov. 9, 2010 Aug. 25, 200 Dec. 3, 2010 Oct. 26, 2010
UN	52	Chris Manfredini Jaden Oberkrom Jaden Oberkrom Ross Evans Nick Browne Nick Browne Chris Kaylakie  Ethan perry Ethan Perry Joey Biasatti Adam Nunez Ethan Perry John Braziel	at Wyoming at Kansas State lowa State at New Mexico at Cincinnati Vanderbilt Louisville Vanderbilt  Baylor at lowa State at Newassasas Kansas State Texas at Louisville	Oct. 10, 2019 Oct. 6, 2012 Aug. 30, 2008 Sept. 2, 2002 Sept. 20, 2003 Nov. 23, 200 Oct. 3, 1998  Nov. 27, 2019 Nov. 9, 2012 Aug. 25, 200 Dec. 3, 2016 Oct. 26, 2013 Nov. 10, 2004
UN		Chris Manfredini Jaden Oberkrom Jaden Oberkrom Ross Evans Nick Browne Nick Browne Chris Kaylakie  Ethan perry Ethan Perry Joey Biasatti Adam Nunez Ethan Perry John Braziel John Braziel	at Wyoming at Kansas State lowa State at New Mexico at Cincinnati Vanderbilt Louisville Vanderbilt  Baylor at lowa State at Nebraska Kansas State Texas at Louisville at Texas Tech	Oct. 10, 2019 Oct. 6, 2012 Aug. 30, 2004 Sept. 20, 2003 Nov. 23, 200 Oct. 3, 1998  Nov. 27, 2019 Nov. 9, 2013 Aug. 25, 200 Dec. 3, 2016 Oct. 26, 2013 Nov. 10, 2006 Sept. 18, 2004
UN		Chris Manfredini Jaden Oberkrom Jaden Oberkrom Jaden Oberkrom Ross Evans Nick Browne Nick Browne Chris Kaylakie  Ethan perry Ethan Perry Joey Biasatti Adam Nunez Ethan Perry John Braziel John Braziel John Braziel	at Wyoming at Kansas State lowa State at New Mexico at Cincinnati Vanderbilt Louisville Vanderbilt  Baylor at lowa State at Nebraska Kansas State Texas at Louisville at Texas Tech at South Florida	Oct. 10, 2019 Oct. 6, 2012 Aug. 30, 2004 Sept. 20, 2003 Nov. 23, 200 Oct. 3, 1998  Nov. 27, 2019 Nov. 9, 2013 Aug. 25, 200 Dec. 3, 2016 Oct. 26, 2013 Nov. 10, 2004 Sept. 18, 2004 Oct. 10, 2003
UN	52	Chris Manfredini Jaden Oberkrom Jaden Oberkrom Jaden Oberkrom Ross Evans Nick Browne Nick Browne Chris Kaylakie  Ethan perry Ethan Perry Joey Biasatti Adam Nunez Ethan Perry John Braziel John Braziel John Braziel	at Wyoming at Kansas State lowa State at New Mexico at Cincinnati Vanderbilt Louisville Vanderbilt  Baylor at lowa State at Nebraska Kansas State Texas at Louisville at Texas Tech	Oct. 10, 2019 Oct. 6, 2012 Aug. 30, 2004 Sept. 20, 2003 Nov. 23, 200 Oct. 3, 1998  Nov. 27, 2019 Nov. 9, 2013 Aug. 25, 200 Dec. 3, 2016 Oct. 26, 2013 Nov. 10, 2004 Sept. 18, 2004 Oct. 10, 2003
UN	52	Chris Manfredini Jaden Oberkrom Jaden Oberkrom Ross Evans Nick Browne Nick Browne Chris Kaylakie  Ethan perry Ethan Perry Joey Biasatti Adam Nunez Ethan Perry John Braziel John Braziel Royce Huffman	at Wyoming at Kansas State lowa State at New Mexico at Cincinnati Vanderbilt Louisville Vanderbilt  Baylor at lowa State at Nebraska Kansas State Texas at Louisville at Texas Tech at South Florida at Northwestern	Oct. 10, 2019 Oct. 6, 2012 Aug. 30, 2008 Sept. 20, 2003 Nov. 23, 200 Oct. 3, 1998  Nov. 27, 2019 Nov. 9, 2011 Aug. 25, 200 Dec. 3, 2010 Oct. 26, 2011 Nov. 10, 2004 Sept. 18, 2004 Oct. 10, 2003 Sept. 11, 1998
UN	52	Chris Manfredini Jaden Oberkrom Jaden Oberkrom Ross Evans Nick Browne Nick Browne Chris Kaylakie  Ethan perry Ethan Perry Joey Biasatti Adam Nunez Ethan Perry John Braziel John Braziel Royce Huffman  Joey Biasatti	at Wyoming at Kansas State lowa State at New Mexico at Cincinnati Vanderbilt Louisville Vanderbilt  Baylor at lowa State at Nebraska Kansas State Texas at Louisville at Texas Tech at South Florida at Northwestern	Oct. 10, 2019 Oct. 6, 2012 Aug. 30, 2008 Sept. 2, 2002 Sept. 20, 2003 Nov. 23, 200 Oct. 3, 1998  Nov. 27, 2019 Nov. 9, 2013 Aug. 25, 200 Oct. 10, 2003 Sept. 11, 1998  Aug. 25, 200
UN	52	Chris Manfredini Jaden Oberkrom Jaden Oberkrom Jaden Oberkrom Ross Evans Nick Browne Nick Browne Chris Kaylakie  Ethan perry Ethan Perry Joey Biasatti Adam Nunez Ethan Perry John Braziel John Braziel John Braziel Royce Huffman  Joey Biasatti Ethan Perry	at Wyoming at Kansas State lowa State at New Mexico at Cincinnati Vanderbilt Louisville Vanderbilt  Baylor at lowa State at Nebraska Kansas State Texas at Louisville at Texas Tech at South Florida at Northwestern  at Nebraska Baylor	Oct. 10, 2019 Oct. 6, 2012 Aug. 30, 2008 Sept. 2, 2000 Sept. 20, 2000 Nov. 23, 200 Oct. 3, 1998  Nov. 27, 2019 Nov. 9, 2010 Aug. 25, 200 Oct. 10, 2000 Sept. 11, 1998  Aug. 25, 200 Nov. 27, 2019
UN	52	Chris Manfredini Jaden Oberkrom Jaden Oberkrom Jaden Oberkrom Ross Evans Nick Browne Nick Browne Chris Kaylakie  Ethan perry Ethan Perry Joey Biasatti Adam Nunez Ethan Perry John Braziel John Braziel Royce Huffman  Joey Biasatti Ethan Perry Royce Huffman	at Wyoming at Kansas State lowa State at New Mexico at Cincinnati Vanderbilt Louisville Vanderbilt  Baylor at lowa State at Nebraska Kansas State Texas at Louisville at Texas Tech at South Florida at Northwestern  at Nebraska Baylor at Colorado State	Oct. 10, 201 Oct. 6, 201 Aug. 30, 200 Sept. 2, 200 Sept. 20, 200 Nov. 23, 200 Oct. 3, 199  Nov. 27, 201 Nov. 9, 201 Aug. 25, 200 Dec. 3, 201 Oct. 26, 201 Nov. 10, 200 Sept. 18, 200 Oct. 10, 200 Sept. 11, 199  Aug. 25, 200 Nov. 27, 201 Oct. 24, 199
UN	52	Chris Manfredini Jaden Oberkrom Jaden Oberkrom Ross Evans Nick Browne Nick Browne Chris Kaylakie  Ethan perry Ethan Perry Joey Biasatti Adam Nunez Ethan Perry John Braziel John Braziel John Braziel Froye Huffman Joey Biasatti Ethan Perry Joey Biasatti	at Wyoming at Kansas State lowa State at New Mexico at Cincinnati Vanderbilt Louisville Vanderbilt  Baylor at lowa State at Nebraska Kansas State Texas at Louisville at Texas Tech at South Florida at Northwestern  at Nebraska Baylor at Colorado State at Texas Tech	Oct. 10, 2019 Oct. 6, 2012 Aug. 30, 2000 Sept. 2, 2000 Sept. 20, 2000 Nov. 23, 200 Oct. 3, 1996  Nov. 27, 2019 Aug. 25, 200 Dec. 3, 2010 Oct. 26, 2013 Nov. 10, 2000 Sept. 18, 2004 Aug. 25, 200 Nov. 27, 2019 Oct. 10, 2003 Sept. 11, 1999  Aug. 25, 200 Nov. 27, 2019 Oct. 24, 1999 Sept. 18, 2006
UN	52	Chris Manfredini Jaden Oberkrom Jaden Oberkrom Noss Evans Nick Browne Nick Browne Chris Kaylakie  Ethan perry Joey Biasatti Adam Nunez Ethan Perry John Braziel John Braziel John Braziel Foyce Huffman John Braziel John Braziel John Braziel Foyce Huffman John Braziel Royce Huffman John Braziel Royce Huffman	at Wyoming at Kansas State lowa State at New Mexico at Cincinnati Vanderbilt Louisville Vanderbilt  Baylor at lowa State at Nebraska Kansas State Texas at Louisville at Texas Tech at South Florida at Northwestern  at Nebraska Baylor at Colorado State at Texas Tech at Texas Tech at Colorado State at Texas Tech at Northwestern	Oct. 10, 2019 Oct. 6, 2012 Aug. 30, 2000 Sept. 2, 2000 Sept. 20, 2000 Nov. 23, 200 Oct. 3, 1996  Nov. 27, 2019 Nov. 9, 2013 Aug. 25, 200 Dec. 3, 2010 Oct. 26, 2013 Nov. 10, 2000 Sept. 11, 1999  Aug. 25, 200 Nov. 27, 2019 Oct. 24, 1999 Sept. 18, 2000 Sept. 11, 1999 Sept. 11, 1999
UN	52	Chris Manfredini Jaden Oberkrom Jaden Oberkrom Ross Evans Nick Browne Nick Browne Chris Kaylakie  Ethan perry Ethan Perry Joey Biasatti Adam Nunez Ethan Perry John Braziel John Braziel Royce Huffman John Braziel Royce Huffman John Braziel Royce Huffman John Braziel Royce Huffman Love Huffman Ethan Perry Ethan Perry Royce Huffman Ethan Perry Ethan Perry Royce Huffman Ethan Perry	at Wyoming at Kansas State lowa State at New Mexico at Cincinnati Vanderbilt Louisville Vanderbilt  Baylor at lowa State at Nebraska Kansas State Texas at Louisville at Texas Tech at South Florida at Northwestern  at Nebraska Baylor at Colorado State at Texas Tech at Texas Tech at Northwestern at Northwestern at Northwestern at Northwestern	Oct. 10, 2019 Oct. 6, 2012 Aug. 30, 2008 Sept. 2, 2002 Sept. 20, 2003 Nov. 23, 200 Oct. 3, 1998  Nov. 27, 2019 Nov. 9, 2011 Aug. 25, 200 Dec. 3, 2010 Oct. 26, 2011 Nov. 10, 2004 Sept. 11, 1998  Aug. 25, 200 Nov. 27, 2019 Oct. 24, 1999 Sept. 11, 1999 Nov. 9, 2011
UN	52	Chris Manfredini Jaden Oberkrom Jaden Oberkrom Jaden Oberkrom Ross Evans Nick Browne Nick Browne Chris Kaylakie  Ethan perry Ethan Perry Joey Biasatti Adam Nunez Ethan Perry John Braziel John Braziel John Braziel Foyce Huffman John Braziel Royce Huffman	at Wyoming at Kansas State lowa State at New Mexico at Cincinnati Vanderbilt Louisville Vanderbilt  Wanderbilt  Vanderbilt  Baylor at lowa State at Nebraska Kansas State Texas at Louisville at Texas Tech at South Florida at Northwestern  at Nebraska Baylor at Colorado State at Texas Tech at Northwestern at Iowa State	Oct. 10, 2019 Oct. 6, 2012 Aug. 30, 2008 Sept. 2, 2000 Sept. 20, 2000 Nov. 23, 200 Oct. 3, 1998  Nov. 27, 2019 Nov. 9, 2011 Aug. 25, 200 Oct. 10, 2000 Sept. 11, 1998  Aug. 25, 200 Nov. 27, 2019 Oct. 24, 1998 Sept. 11, 1999 Nov. 9, 2011 Sept. 21, 2000 Sept. 21, 2000
UN	52	Chris Manfredini Jaden Oberkrom Jaden Oberkrom Jaden Oberkrom Ross Evans Nick Browne Nick Browne Chris Kaylakie  Ethan perry Ethan Perry Joey Biasatti Adam Nunez Ethan Perry John Braziel John Braziel Royce Huffman John Braziel Royce Huffman John Braziel Royce Huffman Ethan Perry Joey Biasatti Ethan Perry Royce Huffman Ethan Perry Joey Biasatti	at Wyoming at Kansas State lowa State at New Mexico at Cincinnati Vanderbilt Louisville Vanderbilt  Baylor at lowa State at Nebraska Kansas State Texas at Louisville at Texas Tech at South Florida at Northwestern  at Nebraska Baylor at Colorado State at Texas Tech at Texas Tech at Northwestern at Northwestern at Northwestern at Northwestern	Oct. 10, 2019 Oct. 6, 2012 Aug. 30, 2008 Sept. 2, 2002 Sept. 20, 2003 Nov. 23, 200 Oct. 3, 1998  Nov. 27, 2019 Nov. 9, 2013 Aug. 25, 200 Dec. 3, 2016 Oct. 26, 2013 Nov. 10, 2004 Sept. 11, 1999  Aug. 25, 200 Nov. 27, 2019 Oct. 24, 1998 Sept. 18, 2004 Sept. 11, 1999 Sept. 11, 1999 Sept. 11, 1999 Nov. 9, 2013 Sept. 11, 1999 Nov. 9, 2013 Sept. 21, 2002 Dec. 1, 2012 Dec. 1, 2012

1	52.8	Joey Biasatti	at Tulane	Oct. 13, 2001
2	_ 52.5	Royce Huffman	at Colorado State	Oct. 24, 1998
3	_ 52.0	Ethan Perry	lowa State	Oct. 6, 2012
4	50.2	Anson Kelton	at Air Force	Sept. 13, 2007
5	50.0	Derek Wash	at Air Force	Sept. 13, 2007
6	49.8	Ethan Perry	Virginia	Sept. 22, 2012
7	49.5	Joey Biasatti	at Nevada	Sept. 9, 2000
8	49.3	John Braziel	Houston	Oct. 23, 2004
9	49.0	Ethan Perry	Oklahoma	Dec. 1, 2012
l0	48.4	Anson Kelton	vs. Boise State	Jan. 4, 2010
		NED INSIDE 20-YARD		
1			Kansas	
	5	Anson Kelton	at Oklahoma	Sept. 27, 2008
3	4	Adam Nunez	at Texas	Nov. 25, 2016
	4	Ethan Perry	Baylor	Nov. 27, 2015
			at Oklahoma	
	4	Ethan Perry	at West Virginia	Nov. 1, 2014
	4	Ethan Perry	at Baylor	Oct. 11, 2014
	4	Ethan Perry	Texas	Oct. 26, 2013
	4	Ethan Perry	at Oklahoma	Oct. 5, 2013
	4	Ethan Perry	at SMU	Sept. 29, 2012
	4	Anson Kelton	at San Diego State	Nov. 7, 2009
	4	Anson Kelton	at Colorado State	Oct. 11, 2008
	4	Anson Kelton	Stanford	Sept. 13, 2008
	4	Derek Wash	at Texas	Sept. 8, 2007
	4	Brian Cortney	New Mexico	Oct. 1, 2005
	4	John Braziel	at Army	Oct. 2, 2004
	4	John Braziel	Army	Oct. 4, 2003
	4	Joey Biasatti	at Northwestern	Sept. 7, 2002
			North Texas	
	4	Royce Huffman	Arizona	Sept. 5, 1999
	4	Royce Huffman	at Northwestern	Sept. 11, 1999
	G PUNT			
1	79	Joey Biasatti	at Nevada	Sept. 9, 2000
2	72	Anson Kelton	at Air Force	Oct. 10, 2009
			at Tulane	
			Rice	
			Minnesota	
			Louisiana Tech	
	65	Anson Kelton	vs. Boise State	Jan. 4, 2010
	65	Royce Huffman	at SMU	Oct. 17. 1998
9.	64	Ethan Perry	Oklahoma	Dec. 1, 2012
		Ethon Porry	. 01411	Cont 20 2012

at SMU \_

\_\_\_\_Sept. 29, 2012

64 \_\_\_\_ Ethan Perry \_

#### INDIVIDUAL GAME RECORDS (PATTERSON ERA - 1998-PRES.)

#### **RETURNS PUNT RETURNS** at SMU Nov 24 2000 LaVar Veale La Var Veale at Nevada Sept. 9, 2000 8 Oct. 18, 2007 Brian Bonner Utah Jeremy Kerley San Diego State Oct. 4, 2008 vs. Northern Illinois Dec. 19, 2006 Brian Bonner Terran Williams Oct. 5, 2002 Houston San Jose State Oct. 9, 1999 LaVar Veale Cameron Echols-Luper Samford Aug. 30, 2014 Cameron Echols-Luper West Virginia Nov. 2, 2013 Deantè Gray\_ Grambling State Sept. 8, 2012 Jeremy Kerley San Diego State Nov. 13, 2010 Jeremy Kerley vs. Boise State Jan 4 2010 Nov. 14, 2009 Jeremy Kerley Utah Jeremy Kerley at Colorado State Oct. 11, 2008 Brian Bonner at Air Force\_ Sept. 13, 2007 Cory Rodgers Navy Sept. 6, 2003 Terran Williams North Texas Sept. 21, 2002 Sent 14 2002 Terran Williams SMU Royce Huffman North Texas Nov. 12, 1999 La Var Veale at Northwestern Sept. 11, 1999 **PUNT RETURN YARDS** 160 Deantè Gray Grambling State Sept. 8, 2012 La Var Veale Sept. 9, 2000 at Nevada 123 Jeremy Kerley SMU Oct. 3, 2009 at SMU Nov. 24, 2000 120 La Var Veale Colorado State 103 Jeremy Kerley Oct. 17, 2009 89 Brian Bonner vs. Northern Illinois Dec. 19, 2006 Curtis Clay at New Mexico\_ Nov. 27, 2010 86 Cameron Echols-Luper Nov. 15, 2014 at Kansas Sept. 18, 2010 84 Jeremy Kerley Baylor San Diego State 83 Jeremy Kerley Oct. 4, 2008 10. YARDS/PUNT RETURN (MIN. 2 ATTEMPTS) Sept. 3, 2016 42 N KaVontae Turpin South Dakota State 345 Sky Dawson at SMU Sept. 29, 2012 34.3 Jeremy Kerley Colorado State Oct. 17, 2009 32.0 Deantè Gray\_ Grambling State Sept. 8, 2012 30.8 Jeremy Kerley SMU \_ Oct. 3, 2009 Nov. 27, 2014 29 5 Cameron Echols-Luper at Texas Nov. 15, 2003 Cory Rodgers 29 0 Cincinnati 287 Cameron Echols-Luper at Kansas Nov. 15, 2014 28.5 Jeremy Kerley at New Mexico Aug. 30, 2008 \_26.3 Terran Williams at Cincinnati Sept. 2, 2002 **LONG PUNT RETURN** 85 La Var Veale at Nevada Sept. 9, 2000 81 KaVontae Turpin South Dakota State Sept. 3, 2016 Oct. 3, 2009 Jeremy Kerley SMU 71 Sept. 8, 2012 70 Deantè Gray\_ Grambling State 70 Terran Williams at Cincinnati Sept. 2, 2002 Cameron Echols-Luper Nov. 15, 2014 at Kansas 69 Jeremy Kerley Colorado State Oct. 17, 2009 Skye Dawson at SMU Sept. 29, 2012 64 Brian Bonner Sept. 1, 2007 64 Baylor 57 Cory Rodgers at Tulane Sept. 1, 2003 La Var Veale at SMU Nov. 24, 2000

KICKUFF K	ETURNS		
18	Cory Rodgers	at Louisville	Nov. 10, 2004
27	Greg McCoy	SMU	Oct. 1, 2011
7	La larence Dunbar	at Tulane	Oct. 13, 2001
4b	Greg IVICLOY	at Baylor at UAB	Sept. 2, 2011 Nov. 10, 2001
6 5	KaVontae Turnin	at OKIahoma State	Nov. 10, 2001 Nov. 7, 2015
5	KaVontae Turpin	at Kansas State	Oct. 10, 2015
5	Skye Dawson	lowa State	Oct. 6, 2012
5	Jeremy Kerley	at SMU	Sept. 24, 2010
5	Jeremy Kerley	vs. Oregon State	Sept. 4, 2010
5 5	Cory Rodgers LaTarence Dunbar	at UAB East Carolina	Oct. 15, 2004 Oct. 30, 2001
	KOFF RETURN YARDS		
		at Baylor	
2191	Cory Rodgers	at Louisville	Nov. 10, 2004
3 1/2 4 162	Jeremy Keriey	at SMU lowa State	Sept. 24, 2010
5 162	Grea McCov	Louisiana-Monroe	Sent 17 2011
6. 159	B.J. Catalon	vs. LSU	Aug. 31, 2013
7151	La Tarence Dunbar	at Tulane	Oct. 13, 2001
8 150	Aaron Brown	Wyoming	Oct. 25, 2008
9 139	LaTarence Dunbar	Houston	Oct. 5, 2002
10 137	La Tarence Dunbar	at San Jose State	Nov. 4, 2000
	CKOFF RETURN (MIN. 2 A		
158.5	Cory Rodgers	at SMU	Sept. 10, 2005
258.0	Cory Rodgers	at BYU North Texas	Sept. 24, 2005
		at Fresno State	
		at Wyoming	
6. 50.0	Aaron Brown	Wyoming	Oct. 25, 2008
7 47.0	Brandon Carter	at SMU	Sept. 29, 2012
8 46.3	LaTarence Dunbar	Houston	Oct. 5, 2002
945.5 10. 41.5	Aaron Brown Grea McCov	at Oklahoma at New Mexico	Sept. 27, 2008 Nov. 27, 2010
	(OFF RETURN	vs. LSU	Aug 21 2012
		at BYU	
100	La Tarence Dunbar	at SMU	Nov. 24, 2000
		UNLV	
5 96	La Tarence Dunbar	Houston	Oct. 5, 2002
6 95	LaTarence Dunbar	at Nevada	Sept. 9, 2000
95	Reggie Hunt	at Fresno State	Oct. 2, 1999
8 94	B.J. Catalon	at Baylor	Oct. 11, 2014
9 87	Aaron Brown	at SMU Wyoming	Sept. 10, 2005 Oct. 25, 2008
MOST INT	ERCEPTION RETURN YAR	one	
		Southern Miss	Nov. 20, 2004
2. 91	Sam Carter	SMU	Sept. 2, 2013
3 78	La Var Veale	at Tulsa	Nov. 14, 1998
4. 69	Tank Carder	Colorado State	Nov. 19, 2011
69	Greg Walls	at UNLVat Kansas State	Nov. 21, 1998
6 60	Derrick Kindred	at Kansas State	Oct. 10, 2015
7 58	Hobert Henson	SMU at Tulsa	Sept. 22, 2007
		at Utah	
10 56	Kenny Cain	Virginia	Nov. 0, 2010 Sept. 22, 2012
	TERCEPTION RETURN (M		
145.5	Sam Carter	SMU	Sept. 2, 2013
		Virginia	
318.0	Chad Bayer	UTEP	Nov. 20, 1999
4 1/.5	Nick Urr	at SMU	Sept. 23, 2016
5 14.5 6 14 E	Rrian Ropper	BYU Colorado State	UCT. 10, 2008
7 13 5	Rafael Priest	Colorado State	Sent 29 2007
8 90	Nick Sanders	at Army	Oct. 21, 2006

\_7.5

6.0

Quincy Butler

Kenneth Hillard

Army

at Southern Miss

Oct. 15, 2005

Dec. 7, 2001

## INDIVIDUAL GAME RECORDS (PATTERSON ERA - 1998-PRES.)

LaVar Veale Tank Carder	Southern Miss at Tulsa		13 _		Oklahoma at Kansas	
Tank Carder						
	Colorado State				at Texas	
Gron Walle	at UNLV				vs. SMU	
	vs. SMU			Jason Verrett	at SMU	Sont 20
Dorrick Kindred	at Kansas State	Sept. 20, 2013	_		Virginia	
	SMU				BYU	
Kussell Gary	at Iulsa	Oct. 21, 2000				
Tanner Brock	at Utah	Nov. 6, 2010	2 _	Nick Sanders	at Army	Oct. 21,
Russell Gary	Fresno State	Nov. 11, 2000	2 _	Brian Bonner	Colorado State	Nov. 5,
			2 _	Quincy Butler	Army	Oct. 15,
F RFTURN			2	Ken Hillard	at Southern Miss	Dec. 7.
	at Colorado State	Oct 24 1998				
			۷	Criau Dayer	01Lr	1404. 20
Jason Goss	San Jose State	Oct. 9, 1999	1 3 _	Alex Ibiloye	Tennessee Tech	Sept. 11
Kendrick Patterson	Fresno State	Oct 10 1998				
			۷ _	JUITINITY FUNDS	INEW IVIEXICU	UUL. 22
John Turntine	at Northwestern	Sept. 7, 2002				
			2 _	Jerry Hughes	BYU	Oct. 16
			2 _	Chase Ortiz	UNLV	Nov. 17
-						
			2 -	Po Cobobol		
F¢						
	D d	N 07 001E				
Iy Summers	Baylor	INOV. 27, 2015				
Martin Patterson			2 _	Shannon Brazzell	SMU	Nov. 26
Ken Hillard	Northwestern State	Sept. 22, 2001	2	Shannon Brazzell	at Hawaii	Oct. 29
Travin Howard	Texas Tech	Oct. 29, 2016				
				1109910 116111	1100110 01010	
			FURADI FO D	FOOVERED		
	Autonooo	Cont. 10, 2014				
Saminy Douglas	Arkansas	Sept. 10, 2016				
Paul Dawson	Kansas	Uct. 12, 2013	2 _	David Hawthorne	Oklahoma	Sept. 3,
Jonathan Anderson	BYU	Oct. 28, 2011	2	Bo Schobel	at Houston	Oct. 25
LaMarcus McDonald	Southern Miss	Oct. 30, 2002				
Joseph Phipps	Air Force	Sept. 26, 1998		com ramano	ut 1401 ti14400to111	oopt. 7,
			PASS RREA	KIIDS		
CK SACKS					Tulana	Nov 9
Jerry Hughes	BYU	Oct 16 2008				
			35 _	Curtis Fuller	at Hawai i	Oct. 29
			5 _	Jason Goss	Northwestern State	Sept. 22
			5. 4	Kevin White	LSU	Aug. 31
Jerry Hughes	Texas State	Sept. 19, 2009	4	Jason Verrett	at Kansas	Sent 15
Marvin Godbolt	Southern Miss	Nov. 11,2004				
			_			
			10 3 _	30x (last Corry O'Meally	at Kansas State, Oct. 10, 2014)	
Cody Sinkard	North Texas	Nov. 12, 1999	BLOCKED K	ICKS		
					at Colorado Stata	Oct 2/
LOSS						001. 24
	Louisville	Nov 23 2001	۷ ۱ _	SZX (IdSt L.J. Colliel VS. t	deorgia, Dec. 30, 2010)	
Chucky Hunter	at Texas	Nov. 27, 2014				
Josh Carraway	at Kansas					
		Oct. 16, 2008				
		Sept. 20, 2008				
Clidse Uf UZ		Dec. 2, 2006				
Martin Patterson	at Boise State	Dec. 23, 2003				
	Tanner Brock Russell Gary  E RETURN Curtis Fuller Josh Carraway Kendrick Patterson Terrell Lathan Charlie Owens Jason Goss Tyrone Sanders Kendrick Patterson Robert Henson John Turntine  ES Ty Summers Martin Patterson Ken Hillard Travin Howard Travin Howard Travin Howard Paul Dawson Jonathan Anderson La Marcus McDonald Joseph Phipps  CK SACKS Jerry Hughes LaMarcus McDonald Jory Hughes Marvin Godbolt Bo Schobel Cody Sinkard  S LaMarcus McDonal Marvin Godbolt Bo Schobel Cody Sinkard  S LOSS La Marcus McDonal Marvin Godbolt Marvin Godbolt Marvin Godbolt Bo Schobel Chucky Hunter Josh Carraway Paul Dawson Marcus Mallet Devonte Fields Tank Carraway Paul Dawson	Tanner Brock Russell Gary Fresno State  ERETURN  Curtis Fuller Josh Carraway Baylor Kendrick Patterson Tirvine Sanders Robert Henson John Turntine  ES  Ty Summers Martin Patterson Fravin Howard Travin Howard Travin Howard Travin Howard Travin Howard Sammy Douglas Arkansas Jonathan Anderson Joseph Phipps Air Force  CK SACKS Jerry Hughes Josh Charles Bo Schobel Army Army Kendrick Patterson BYU La Marcus McDonald Josh Carraway Janes McDonald Army Army CK Sacks Bo Schobel Army Army CK Sacks Bo Schobel Army Army Army Army Army Army Army Army	Curtis Fuller	Tanner Brock   at Utah   Nov. 6, 2010   2   2	Terrier Brock   at Utah   Nov. 6, 2010   2   Nick Sarders	Tarmer Brock

#### TCU FOOTBALL THROUGH THE AGES

TCU is ready to embark upon its 120th year of Horned Frog football. Through all the years, with the exception of 1900, Frog ballclubs have competed on an organized basis. Even during the war years, as well as through the Great Depression, each fall TCU football squads have done battle on the gridiron.

#### BEGINNINGS

The newfangled game of football, created in the East, made a quiet and unofficial appearance on the TCU campus (AddRan College as it was then known and located in Waco, Texas, or nearby Thorp Spring) in the fall of 1896. It was then that several of the college's more robust students, along with the enthusiastic support of a couple of young "profs," Addison Clark Jr., and A.C. Easley, banded together to form a team. Three games were actually played that season ... all after Thanksgiving. The first contest was an 8-6 victory over Toby's Business College of Waco and the other two games were with the Houston Heavyweights, a town team.

By 1897 the new sport had progressed and AddRan enlisted its first coach, Joe J. Field, to direct the team. Field's ballclub won three games that autumn, including a first victory over Texas A&M. The only loss was to the University of Texas, 18-10. Those games with the Aggies and Longhorns launched football feuds that carried forth for 99 years. In 1899, the first game with Baylor was played to launch still another traditional rivalry. By 1902, the name of the school had been changed to Texas Christian University. The nickname, "Horned Frogs," had been added a few years earlier because "of the abundance of those creatures around campus."

#### TIAA ERA

In 1909, the university became a member of the old TIAA (Texas Intercollegiate Athletic Association). Several TCU teams recorded outstanding records, including the 1912 Horned Frog unit, which had an 8-1 mark with the lone loss coming against Texas, a team that the Frogs did not beat until 1929.

In 1920, a post-World War I team produced TCU's best record to date, winning nine straight games in the regular season. However, a post season bowl (the Dixie Bowl) contest was booked in Fort Worth with the famed "Prayin' Colonels" of Centre College. That proved to be a mistake as Centre trounced the Frogs, 63-7. L.R. (Dutch) Meyer was an end on that TCU grid eleven.

#### **SWC EARLY YEARS**

In 1923, TCU was admitted to the still-infant Southwest Athletic Conference, a league which was destined to become the major collegiate league of the Southwest. In their initial season in the SWC, the Horned Frogs played three games and posted a record of two wins and one loss.


Though a young member of the SWC, over the next few years the Horned Frogs still offered some excellent results. In 1924, they won one and lost five games to finish in the cellar for the only time until 1953. In 1929, under Francis Schmidt, TCU claimed its first SWC title. Led by a brilliant young quarterback, Howard Grubbs, who later became the executive secretary of the Southwest Conference and the Horned Frogs' first in a line of great passers, TCU won four straight league games.


The Frogs clinched their first title with a 7-7 tie against SMU in the final contest of '29. During Schmidt's regime, which lasted through the 1933 campaign, the Frogs were double tough. They finished third in 1930, second in '31 and won the SWC title again in 1932 with a perfect 6-0 record. It was the first time that one Southwest Conference team had defeated all the others, since a round robin had not been played in any of the previous seasons.

#### **DUTCH MEYER ERA**

In 1934, with Schmidt being lured to Ohio State, Leo R. (Dutch) Meyer became the Horned Frogs grid coach. For the next 19 years, Meyer turned out top teams and produced a bevy of individual standouts, including Sammy Baugh, Davey O'Brien, Ki Aldrich, Darrell Lester and many others.

During Baugh's college days, the Frogs won 12, lost one in 1935; and won nine, lost two and tied a pair in 1936. As a junior, Baugh led TCU to a 3-2 victory in the Sugar Bowl and a national title, but was never able to help the Frogs claim a SWC title.





Dutch Meyer (left) and Abe Martin helped deliver seven of TCU's 18 conference titles and 12 of the program's 32 all-time bowl appearances.

His successor, Davey O'Brien, took over leadership of the Frogs for the 1937 and 1938 seasons and, during his senior year, paced the Purples to their best record in history. That magnificent '38 ballclub was considered one of the Southwest Conference's finest some 50 years later. That fall, Meyer's Horned Frogs rolled to 11 straight wins, including a 15-7 triumph over Carnegie Tech in the Sugar Bowl. The club outscored its opponents - 269 to 60 - and never found itself behind, except briefly in the Sugar Bowl encounter. After the Sugar Bowl, the Frogs were crowned national champions.

In 1941, TCU finished a solid second place in the SWC and won another championship in '44. The Dutchman's final league crown came in 1951, two years before he became fulltime athletics director (Meyer would later retire as TCU's A.D.

#### ABE MARTIN ERA

When Meyer retired from coaching in 1953, his backfield assistant, Othol (Abe) Martin, took over the coaching reins. Abe installed the popular T-formation, and in just three short years had found the championship formula. His 1955 TCU ballclub, led by All-American Jim Swink, waltzed to nine victories in 10 games, the only loss being to Texas A&M. In 1958, Martin found the victory formula again with good quarterbacking and defense. In 1959, the Frogs disproved the critics to tie Texas and Arkansas for the crown, posting a 5-1 league record.


During his 14-year regime, Martin compiled a 76-64-7 mark in Frogland, directed the Purples to five post-season bowl games, and produced seven All-Americans.

#### THE 1970s

The decade of the 1970s was, for the most part, one of disappointment for the fans of TCU football. Fred Taylor, the successor to Abe Martin in 1966, guided Horned Frog teams through four seasons, with the best record being a modest 4-6. Jim Pittman was hired from a successful bowl campaign at Tulane, but tragedy struck midway through the 1971 season when Pittman was felled by a fatal heart attack during the Baylor game. His chief aide, Billy Tohill, took over and piloted TCU through the 1973 season. Then another former Frog great, Jim Shofner, returned from the NFL and led the Horned Frogs until 1977. The coaching door then swung open for F. A. Dry, who brought some impressive credentials from Tulsa. Dry's TCU teams became known for hard-ball defense and impressive aerial displays, but a 3-8 mark in 1982 proved to be Dry's best in six seasons and yet another change of direction was

#### JIM WACKER ERA

From 1983 through 1991, Horned Frog grid fortunes were in the hands of former NCAA Division II coaching legend Jim Wacker, who left opulent marks as well as two pairs of national championship trophies at both Southwest Texas State and Texas Lutheran. Wacker's first campaign at TCU produced a result of 1-8-2, but he steered the Horned Frogs to a dramatic 8-4 turnaround in 1984 en route to a Bluebonnet Bowl date, Several national, as well as Southwest Conference Coach of the Year honors, ultimately were awarded to the bubbly Wacker. However, an NCAA probation for discovered



Slingin' Sammy Baugh (No. 45) led TCU to its first of two national championships in the 1930s under Head Coach Dutch Meyer.

#### TCU FOOTBALL THROUGH THE AGES

infractions in 1985 affected the Frogs' rise over the next several seasons.

#### **PAT SULLIVAN ERA**

On Jan. 2, 1992, Pat Sullivan was introduced as the 27th head coach in TCU football history. Sullivan probably is best remembered as a college quarterbacking great at Auburn, where he won the Heisman Trophy in 1971. Sullivan instilled confidence along with an appreciation for self-discipline into the TCU grid makeup during his initial campaign with the Horned Frogs.

Though the Sullivan influence on TCU's program was obvious from the outset, tangible proof of his impact in Frogland became pronounced during 1994. For the Horned Frog faithful it was a campaign of sweet memories and bona fide successes beginning in early fall with the official dedication of TCU's Walsh Complex, an ultra-impressive athletic training and weight-conditioning center. Powered by the most prolific offense in the Southwest Conference, an attack spearheaded by quarterback Max Knake and tailback Andre Davis, the Frogs fashioned a 7-4 regular-season mark. En route, they captured a share of the school's ninth SWC football championship, along with an invitation to the Independence Bowl in Shreveport, La.

TCU saw a major increase in attendance thanks to its success on the field in 1994. The increase of 11,062 folks per game (a 42.5 percent increase) was one of the nation's best that season. Sullivan resigned in November 1997 after six seasons at the Horned Frog grid helm.

#### **WESTERN ATHLETIC CONFERENCE**

TCU Football in 1996 was almost a double-dose of euphoria. Not only did it mark the 100th-year celebration for the sport, but the university officially became a new member of the expanded Western Athletic Conference as well. The Horned Frogs program joined teams from Rice, SMU and Tulsa to form Quadrant 1 of the Mountain Division. Quadrant 2 members were Air Force, UNLV, Colorado State and Wyoming. Pacific Division members of the WAC were New Mexico, UTEP, BYU, along with Fresno State, San Jose State, Hawai'i and San Diego State.

#### **DENNIS FRANCHIONE ERA**

In three seasons under Dennis Franchione, the TCU football program took a giant leap forward. In his first season, Fran led the Frogs to a 7-5 record, which included an upset win over USC in the Sun Bowl.

The Frogs, which were 1-10 in 1997 under Pat Sullivan, tied Louisville for the biggest turnaround in the country with the six-win improvement in 1998. Although many believed the Frogs stood no chance, Franchione guided the Frogs to a 28-19 win over the vaunted Trojans. The victory was the first bowl

win since 1957, when TCU defeated Syracuse in the Cotton

Then in 1999, TCU claimed a share of the WAC title, earning a trip to the inaugural Mobile Alabama Bowl, where TCU knocked off East Carolina, 28-14. Tailback LaDainian Tomlinson led the country in rushing in 1999, averaging more than 168 yards per game for a season total of 1,850 yards.

The Frogs came back with one of the best seasons in school history as the new millennium got underway. Moving as high in the polls as No. 9 and carrying the nation's longest winning streak for a stretch, the Frogs put together a 10-2 campaign. Tomlinson again led the nation in rushing, this time with over 2,000 yards, en route to the Doak Walker Award. Following the season he was the fifth player selected in the NFL Draft.

#### **CONFERENCE USA**

The Frogs took on a new look in 2001 as they made the move into Conference USA. The 11-member football league included Army, Cincinnati, East Carolina, Houston, Louisville, Memphis, Southern Miss, South Florida, Tulane and UAB. Despite the change in leagues, TCU continued its strong run with a school record six consecutive bowl game appearances and back-to-back top 25 finishes for the first time since the 1950s. Highlighting TCU's four-year stint in Conference USA was the 2002 CUSA Co-Championship, which the Frogs shared with Cincinnati.

#### **MOUNTAIN WEST CONFERENCE**

TCU began Mountain West Conference play in 2005 and immediately posted a record-breaking campaign. The Frogs, picked to finish sixth, went 8-0 in their debut season to claim their first outright conference title since 1958. TCU became just the third team in MWC history to go undefeated and the first to be 8-0. The Frogs went 41-7 in their six seasons of MWC play and left the league with 24-consecutive victories in conference play.

#### **GARY PATTERSON ERA**

Gary Patterson has posted ten 10-win seasons in the last 14 years, including nine 11-win campaigns since 2003. No other head coach in TCU history has reached 10 victories more than twice.

In just 16 years, Patterson owns a 149-54 career record. He passed legendary coach Dutch Meyer for the top position on TCU's career victories list with a win against Grambling State in the 2012 season opener. His .734 winning percentage is second all-time among TCU coaches with more than 20 games under their belt. Patterson has had TCU ranked in the final Top 25 nine times, including six top-15 finishes in the last eight seasons.

In his tenure, Patterson has coached 215 All-Conference

Years*	Coach	Record	Pct.
1897	Joe Field	3-1-0	.750
1898	James Morrison	1-3-1	.300
1902	H. E. Hildebrand	0-5-1	.083
1904	C. E. Cronk	1-4-1	.250
1905–1907	E. J. Hyde	10-11-2	.478
1908–1909	J. R. Langley	11-5-1	.676
1910	Kemp Lewis	2-6-1	.278
1911	Henry W. Lever	4-5-0	.444
1912	W. T. Stewart	8-1-0	.889
1913	Fred Cahoon	3-1-2	.667
1914	S. A. Boles	4-4-2	.500
1915	E. Y. Freeland	4-5-0	.444
1916–1917	Milton Daniel	14-4-1	.763
1918	E. M. Tipton	4-3-0	.571
1919	T. D. Hackney	1-7-0	.125
1920–1921	W. L. Driver	15-4-1	.775
1922	John McKnight	2-5-3	.350
1923–1928	Madison A. Bell	33-17-5	.645
1929–1933	Francis A. Schmidt	47-5-5	.868
1934–1952	Dutch Meyer	109-79-13	.575
1953–1966	Abe Martin	74-64-7	.534
1967–1970	Fred Taylor	15-25-1	.378
1971	Jim Pittman	3-3-1	.500
1971–1973	Billy Tohill	11-15-0	.423
1974–1976	Jim Shofner	2-31-0	.061
1977–1982	F. A. Dry	12-51-3	.205
1983–1991	Jim Wacker	40-58-2	.410
1992–1997	Pat Sullivan	24-42-1	.366
1998–2000	Dennis Franchione	25-10-0	.714
2000–pres.	Gary Patterson	149-54-0	.734
Overall Reco		633-538-57	.515

**COACHING HISTORY** 










Driver

Pittman

Tohill


Shofner





Ki Aldrich (left), a member of the College Football Hall of Fame, helped TCU post the nation's top win total of any program during the decade of the 1930s. Max Knake (right) shattered the Frog record books while helping lead the program to a Southwest Conference title and its first bowl game in a decade during the 1994 season.

#### TCU FOOTBALL THROUGH THE AGES





Dennis Franchione (top left), with the help of 1,000-yard rusher Basil Mitchell (top right), guided the Frogs to a Sun Bowl victory over USC in his first season at TCU in 1998. Gary Patterson (bottom left) has led the Frogs to seven double-digit win seasons in 12 years while helping to hone the talents of such defensive standouts as Ted Hendricks Award and Lott Trophy winner Jerry Huahes (bottom right).





	CAREER VICTORIES	
1.	Gary Patterson	149
2.	Dutch Meyer	109
3.	Abe Martin	74
4.	Francis Schmidt	47
5.	Jim Wacker	40
6.	Madison A. Bell	33
7.	Dennis Franchione	25
8.	Pat Sullivan	24
9.	W. L. Driver	15
	Fred Taylor	15
11.	Milton Daniel	14
12.	F. A. Dry	12
13.	Billy Tohill	11
	J. R. Langley	11
15.	E. J. Hyde	10

	GAMES COACHED	
1.	Gary Patterson	203
2.	Dutch Meyer	201
3.	Abe Martin	145
4.	Jim Wacker	100
5.	Pat Sullivan	67
6.	F. A. Dry	66
7.	Francis Schmidt	57
8.	Madison A. Bell	55
9.	Fred Taylor	41
10.	Dennis Franchione	35
11.	Jim Shofner	33
12.	Billy Tohill	26
13.	E. J. Hyde	23
14.	W. L. Driver	20



Abe Martin, Gary Patterson, Francis Schmidt, Jim Wacker, Madison Bell, Dennis Franchione, Pat Sullivan, Fred Taylor and F.A. Dry.

selections, 17 first-team All-Americans, 19 Freshman All-Americans and three Academic All-Americans. He has had 42 players drafted with 100 in NFL camps. Patterson has been named conference coach of the year four times and was named National Coach of the Year by 10 outlets following TCU's memorable 2014 season that saw the Horned Frogs go 12-1 and finish the season ranked No. 3 nationally.

TCU has garnered the country's attention in nearly every season under Patterson, including campaigns that sent the Frogs to the 2010 Fiesta Bowl and 2011 Rose Bowl.

The 2009 Frogs experienced the program's most successful season since the 1930s by earning an at-large bid to the Fiesta Bowl--the school's first BCS berth since the system was adopted by major college football. TCU, which went 8-0 on its way to the MWC title, captured the national spotlight with a perfect 12-0 regular season capped by a No. 4 ranking by both the Associated Press and USA Today Coaches' polls. The team finished the year No. 6 in both polls. Three Frogs were named All-Americans, including defensive end Jerry Hughes, who became only the second consensus first-team pick in school history. Hughes also reeled in a pair of major national honors in the Ted Hendricks Award and Lott Trophy

In 2010, TCU (13-0) defeated Wisconsin, 21-19, in the Rose Bowl to cap its first undefeated season since capturing the 1938 national championship with an 11-0 ledger. It's the first 13-win season at TCU and just the second undefeated and untied campaign in program history. The Frogs finished second in the Associated Press and USA Today polls, marking its highest season-ending ranking since 1938. The Frogs posted their third straight top-10 final ranking, marking the first time TCU has finished in the ton-10 in three consecutive seasons. TCU is the only school in the nation to finish in both the AP and USA Today top 10 the last three years.

TCU led the nation in total defense for a third straight year in 2010 and has now finished first in that category more times (five) than any other program since the NCAA began tracking statistics in 1937. Individually, senior Jake Kirkpatrick claimed the Rimington Trophy, given to the nation's best center. Safety Tejay Johnson became the third consensus first-team All-American in TCU history.

The 2010 campaign proved to be the culmination of several successful Frog seasons in the decade of the 2000's under Patterson. The 2003 Frogs won their opening 10 games, while the 2005 squad opened the campaign with a 17-10 victory at No. 5 Oklahoma on its way to an 11-win season, TCU recorded victories in the 2002 Liberty Bowl, 2005 Houston Bowl, 2006 Poinsettia Bowl, 2007 Texas Bowl and 2008 Poinsettia Bowl leading up to their first BCS appearance in the 2010 Fiesta Bowl. The 95-29 record compiled by the Frogs in the 2000's ranked No. 7 nationally.

Despite losing 26 seniors to graduation off his Rose Bowl championship team, Patterson led a 2011 TCU squad to a third consecutive Mountain West championship. It marked the first time the Horned Frogs won a conference title in three straight seasons. TCU was also the first team in MWC history to win the league championship in three consecutive campaigns.

#### **BIG 12 CONFERENCE**

TCU began its inaugural season in the Big 12 in 2012 and won its first conference game Sept. 15 at Kansas. The Frogs added league victories over Baylor, West Virginia and Texas before finishing the season with a 7-6 overall record. Patterson led the team to the postseason for the eighth straight year, a matchup against Michigan State in the Buffalo Wild Wings Bowl.

The Frogs continued their tradition of strong defensive play in 2012, leading the Big 12 in total defense and ranking second in scoring defense. Defensive end Devonte Fields and cornerback Jason Verrett were selected as first-team All-Americans by several outlets, while Fields was the Associated Press Big 12 Defensive Player of the Year.

In just their third season in the league in 2014, the Horned Frogs went 8-1 to capture the Big 12 title, the sixth conference crown under head coach Gary Patterson.

The 2015 season saw the Horned Frogs end the campaign with more bowl success. No. 11 TCU defeated No. 15 Oregon, 47-41 in triple-overtime in the 2016 Valero Alamo Bowl after trailing 31-0 at halftime. TCU's remarkable second-half effort tied for largest comeback in a bowl game and the secondlargest comeback in any FBS game.

### **NATIONAL CHAMPIONSHIP TEAMS**

# 1935



TCU was tabbed No. 1 in the nation by the Williamson System, the only rating organization to publish a list after the New Year's Day Bowl contest, and ranked among the top five teams in the country by all rating services at the conclusion of the regular season. Featuring stars Sammy Baugh and Darrell Lester, the Frogs won 10 straight games before falling to SWC Champion SMU in the next-to-last game of the regular season. The Horned Frogs later defeated LSU, 3-2, in the 1936

Sugar Bowl. TCU ended the year with a record of 12-1.

# 1938



This remarkable Frog combine was ranked No. 1 by all the rating systems. TCU's first undefeated and untied team won the SWC Championship, then followed that feat with a Sugar Bowl victory over Carnegie Tech, 15-7. The 1938 lineup included three All-Americans – Davey O'Brien, who was the first footballer to win the Walter Camp, Heisman and Maxwell trophies the same year, plus Ki Aldrich and I.B. Hale. The Frogs ended the season with a record of 11-0.

### **YEAR-BY-YEAR RECORDS**

	0	VERALL						FEREN		
Year_				Pts						
				8						
						Joe J. Field				
						James Morrison				
						None				
	1			Played_		None				
						H. E. Hildebrand				
903				u 11						
						C. E. Cronk				
						E. J. Hyde				
						E. J. Hyde				
	2 4					E. J. Hyde				
				155		J. R. Langley				
						J. R. Langley			0	
910						Kemp Lewis				
911	4	5	0	114	106	Henry W. Lever	0	_ 3	_ 0 _	
	8					W. T. Stewart				
913	3	1	2 _			Fred Cahoon				
914	4	4	2 _	117	118 _	S. A. Boles	2	2_	_ 0 _	
915		5	0 _	130	182 _	E. Y. Freeland	2	_ 0	_ 0 _	
916						Milton Daniel				
917	8	2	0 _	201	59 _	Milton Daniel	2	_ 0	_ 0_	
						E. M. Tipton				
	1_					T. D. Hackney				
920	9	1	0 _	170	109 _	W. L. Driver	3	_ 0	_ 0 _	1st
						W. L. Driver				
922		5				John McKnight				
						Madison A. Bell				3rc
						Madison A. Bell				8th
						Madison A. Bell				T-2nd
						Madison A. Bell				5th
	4					Madison A. Bell				
928				142				_ 2_		T-3rd
929				249						1st
						Francis A. Schmidt Francis A. Schmidt				
931						Francis A. Schmidt				
				<b>283</b>						
934 934		' 4				Francis A. Schmidt Dutch Meyer				T-2nd 4th
	° 12					Dutch Meyer				
				203 164		Dutch Meyer				
937						Dutch Meyer				
938		 0	2 - 0 _	73 269		Dutch Meyer				
939 939						Dutch Meyer				
940 940						Dutch Meyer				5th
						Dutch Meyer				
						Dutch Meyer				
943						Dutch Meyer				T-5th
						Dutch Meyer		_ 1_		
						Dutch Meyer				
946						Dutch Meyer				 T-5th
947						Dutch Meyer				4th
						Dutch Meyer				
949						Dutch Meyer				T-3rd
						Dutch Meyer				T-3rd
						Dutch Meyer				1s
						Dutch Meyer				
953	3	7	0	116	150	Abe Martin	1	_ 5_	_ 0 _	6th
954	4	6	0	164	155	Abe Martin	1	_ 5	_ 0_	6tl
	9				105					1s
956	8	3	0	231	110	Abe Martin	5	_ 1	_ 0_	2nd
957	5	4	1			Abe Martin				5th
		2	1_			Abe Martin				1s
		3				Abe Martin				T-1s
	Λ	4	2	85	94	Abe Martin	3	3	1	5th
960						Abe Martin				

		VERALL						IFEREN		
Year_	W	L	T	Pts	_ Opp					_
1963	4	5	_1	131	165	Abe Martin	2	_ 4	_ 1_	5t
1964	4	6	0	94	169	Abe Martin	3	_ 4	0	6t
1965	6	5	_0	170	156	Abe Martin	5	_ 2_	0	2n
1966	2	8	0	55	149	Abe Martin	2	5	0	61
1967	4	6	_0	115	185	Fred Taylor	4	_ 3	0	31
1968	3	7	_0	176	215	Fred Taylor	2	5	0	61
1969	4	6	0	177	293	Fred Taylor	4	3	0	31
1970	4	6	1	189	265	Fred Taylor	3	4	0	41
1971			1	214	275					3
1972					245		2_			7
	3			189	290	Billy Tohill				8·
		0 10		100 79	345	Jim Shofner				8
		_ 10		103		Jim Shofner				7
1975 <u> </u>		_ 10				Jim Shofner				/ 9
				126 184		F. A. Dry				9 8
1977										
1978				109		F. A. Dry				
	2			127		F. A. Dry			_ 1_	
		_ 10		143		F. A. Dry				9
1981		7			299	F. A. Dry				8
		8				F. A. Dry				8
	1			183		Jim Wacker				8
1984	8				280	Jim Wacker				3
985	3	8	_0	150	383	Jim Wacker	0	8	0	9
986	3	8	0	259	376	Jim Wacker	1	_ 7_	0	8
	5			261	226	Jim Wacker	3	_ 4_	0	_ T-5
988	4	7	_0	206	286	Jim Wacker	2	_ 5_	0	_ T-4
989	4	7	0	174	252	Jim Wacker	2	6	0	_ T-6
990	5	6	_0	292	353	Jim Wacker	3	_ 5_	0	_ T-4
991	7	4	0	279	267	Jim Wacker	4	_ 4	0	_ T-5
1992	2	8	_1_	195	319	Pat Sullivan	1	6	0	8
1993	4	7	0	201	313	Pat Sullivan	2	5	0	6
1994	7	5	0	302	303	Pat Sullivan	4	3	0	T-1
1995			0	217	246	Pat Sullivan				 5
1996					302	Pat Sullivan		·		5 T-5
		10			325		1			 _ T-7
1998		5			216					_ · /
1999					199	Dennis Franchione		_ 2_		
2000					135 106	Dennis Franchione				
2000 2001		<b>2</b>				Gary Patterson				
		<sup>0</sup>			25/ <b>222</b>			3 <b>2</b>		_
2002					<b>222</b> 276	Gary Patterson				1-1 12
2003						Gary Patterson				
	5				373	Gary Patterson				
2005		1	_0	398	223	Gary Patterson			0	
2006		2	0	380	160	Gary Patterson			0	
2007	8	5	0	339	243	Gary Patterson	4	_ 4_	0	5
.008	11	2	_0	437	137	Gary Patterson	7	_ 1_	0	2ı
2009	12	1	_0	498	166	Gary Patterson	8	0	0	1
2010	13	0	_0	541	156	Gary Patterson	8	_ 0	0	1
2011	11	2	_0	531	279	Gary Patterson	7	_ 0	0	1
012	7	6	_0	368	294	Gary Patterson	4	5	0	_ T-5
2013		8	0	301	303	Gary Patterson		_ 7	0	_ _ T-7
2014		1	0	604	247	Gary Patterson				
	11		0	547	354	Gary Patterson				
	·· 6		0 0	403	364	Gary Patterson				5 5

### TCU IN THE FINAL NATIONAL RANKINGS

#### 1929 (NO. 7)

TCU's first Southwest Conference championship team, led by halfback Cy Leland, quarterback Howard Grubbs and All-America guard Mike Brumbelow, finished the season undefeated (9-0-1) and was placed No. 7 in the nation in an unofficial AP ranking. The familiar AP poll of today was not originated until 1936.

#### 1932 (NO. 4)

The undefeated Horned Frogs (10-0-1) rose to true national prominence in '32 as they romped through the Southwest Conference race with ease and wound up No. 4 in the country in the final rankings of Illustrated Football magazine, the game's leading authority of the era. Six members of the starting line, anchored by All-America guard Johnny Vaught, were named all-conference, as were both halfbacks, Blanard Spearman and Red Oliver. When Pittsburgh was invited to the Rose Bowl over TCU, the Frogs tried to arrange a post-season game against Tulane, another highly regarded team, but nothing came of it.

#### 1933 (NO 9)

Coach Francis Schmidt produced three teams in the nation's Top 10 during his five seasons at TCU. The 1933 squad was the third. Paced by halfback Charlie Casper, the Frogs rolled to a 9-2-1 record but closed fast with stunning victories over Texas (30-0), Rice (26-3) and SMU (26-6). This finish impressed the syndicated sportswriter Grantland Rice so much he put TCU No. 9 in the final national rankings of his popular annual ratings service known as Grantland Rice's Cities Service Football Guide.

#### 1935 (NO. 1 • NATIONAL CHAMPIONS)

As a TCU lineup produced two All-Americans for the first time quarterback Sammy Baugh and center Darrell Lester - the Frogs reached the zenith of a national championship in the thrilling season of '35. The Frogs were tabbed No. 1 after the bowl games by the Williamson Rating System, the most authoritative poll in the land at the time, TCU wound up No. 1 after its 3-2 victory over powerful LSU in the Sugar Bowl. The Frogs' only loss had been a narrow one (20-14) to SMU in "The Game of the Century." But when the Mustangs were upset by Stanford 7-0 in the Rose Bowl on New Year's Day, the same afternoon that TCU whipped LSU in New Orleans, Williamson crowned TCU No. 1.

#### 1936 (NO. 5)

Injuries, freaky upsets and a couple of foul-weather scoreless ties couldn't keep Sammy Baugh from repeating as an All-American and leading the Frogs to No. 5 in the nation in the final Williamson Rating System. Along the way. Baugh knocked off conference champion Arkansas, rudely upset the nation's last remaining perfect-record team, Santa Clara, and then won a duel with Marguette in the inaugural Cotton Bowl Classic. All of that left the Frogs with a 9-2-2 record.

#### 1938 (NO. 1 • NATIONAL CHAMPIONS)

A dream season. This incredible Frogs team handily went 11-0, including the 15-7 victory over No. 5 Carnegie Tech in the Sugar Bowl. TCU captured every meaningful No. 1 ranking - AP, Williamson, Helms - turned out eight all-conference players on various selections, and three All-Americans, quarterback Davey O'Brien, center Ki Aldrich, and tackle I.B. Hale. O'Brien received the Heisman, Maxwell and Camp trophies. As the true national champions, the Frogs outpolled three other undefeated elevens in '38 -Tennessee, Oklahoma and Duke.

#### 1941 (NO. 10)

Quarterback cohorts Kyle Gillespie and Emery Nix led the Frogs to a 7-2-1 record with the aid of All-America tackle Derrell Palmer and allconference end Bruce Alford. Their only losses were to top-10 teams, No. 6 Fordham and No. 9 Texas A&M. But later, Nix sparked TCU to a memorable 14-7 upset of No. 1-ranked Texas. Ultimately, at the end of the regular season, the Williamson Rating System thought highly enough of the Frogs to rank them No. 10 in the nation. They became the first Southwest Conference team to play in the Orange Bowl, where they lost a wild one to Georgia, 40-26.

Sophomore Ray McKown, running and passing out of the old Dutch Mever spread formation, carried the Frogs to their most surprising conference title with only a 6-4 record. Still, these Frogs were ranked No. 10 in the nation in the UPI poll at the season's end. In so doing, McKown earned All-America honors, as did Keith Flowers and tackle Doug Conaway. In the Cotton Bowl game, TCU outgained Bear Bryant's Kentucky team by a huge margin, but saw no fewer than five drives stall inside Kentucky's 10-yard line, and were outscored, 20-7.

#### 1955 (NO. 5)

Jim Swink set rushing and scoring records galore as the Frogs loitered the whole season among the nation's elite and won the Southwest Conference championship. In the end, with a 9-1 regular season record, they were ranked No. 3 by the Litkenhouse System, No. 5 by UPI, and No. 6 by AP. Swink was a unanimous All-America halfback and runner-up for the Heisman Trophy and center Hugh Pitts also made All-America.

#### 1958 (NO. 9)

The Frogs breezed to an 8-2 record and the conference crown behind the passing of Hunter Enis, the running of Jack Spikes and Marvin Lasater, and the line play of All-America tackle Don Floyd. TCU was ranked No. 9 in the final UPI poll and No. 10 by the AP. In the Cotton Bowl game they fought undefeated and No. 6-ranked Air Force to a 0-0 tie.

#### 1959 (NO. 7)

These Frogs basically put three All-Americas on the field with fullback Jack Spikes and tackles Don Floyd, a repeat selection, and Bob Lilly, who would be a unanimous choice in '60. They bruised their way to another 8-2 record, tying Texas and Arkansas for the conference title. When all the votes were in from the final polls, TCU was ranked No. 7 by AP and

#### 2000 (NO. 18 ESPN/USA TODAY; NO. 21 AP)

LaDainian Tomlinson became one of college football's greatest ball carriers - only the second player in history to rush for more than 2,000 yards in a season and more than 5,000 in a career. Behind "LT," the Frogs sped to a 10-2 season record and the WAC championship. This performance enticed the Dunkel Index, one of the eight selectors for the Bowl Championship Series, to rate the Frogs No. 7 in the nation, their highest ranking in 40 seasons.

#### 2002 (NO. 22 ESPN/USA TODAY; NO. 23 AP)

After a season-opening overtime loss at Cincinnati, the Frogs reeled off 10 wins in their next 11 games. The Frogs gained a share of the Conference USA title and posted an AXA Liberty Bowl win over Colorado State. Linebacker LaMarcus McDonald, the league's Defensive Player of the Year, led a squad that ranked first in the nation in both total defense and in stopping the run.

#### 2003 (NO. 24 ESPN/USA TODAY; NO. 25 AP)

The Frogs reeled off 10 straight wins to open the season, climbing as high as No. 10 in the national rankings. Their success, which included five three-point wins, caught the attention of the nation, as they moved to sixth in the BCS standings, the highest ranking ever for a school from a non-BCS conference. A late season loss at Southern Miss kept the Frogs from winning their second-straight conference title. The Horned Frogs hosted nationally-ranked Boise State in the inaugural PlainsCapital Fort Worth Bowl and dropped an exciting 34-31 contest. Nick Browne was the Conference USA Special Teams Player of the Year and earned All-America accolades. Defensive end Bo Schobel set a school record for sacks while earning second-team All-America honors from the AP. Head coach Gary Patterson was one of three finalists for the Eddie Robinson Coach of the Year honors.

#### 2005 (NO. 9 USA TODAY; NO. 11 AP)

TCU (11-1, 8-0) closed the season ranked ninth by USA Today for its highest appearance in a final poll since finishing seventh in the 1959 campaign. TCU opened and closed 2005 with victories over Big 12 bowl teams, winning at Oklahoma and then defeating lowa State. In its first season of Mountain West Conference play, TCU became just the third team in league history to post an undefeated record (8-0). In the process, TCU captured its first outright league championship since sweeping through the Southwest Conference en route to the 1938 national title. TCU paced the Mountain West Conference with 18 all-conference selections with Cory Rodgers a consensus All-American at kick returner. Gary Patterson was the MWC Coach of the Year with tailback Aaron Brown named Freshman of the Year. Linebacker Jason Phillips and defensive end Tommy Blake were Freshman and Sophomore All-Americans,

#### 2006 (NO. 21 USA TODAY; NO. 22 AP)

TCU (11-2, 6-2) posted its fourth 10-win season in the last five years. The Frogs became one of just five teams in the nation to reach 11 victories three times in the last four campaigns. The Frogs finished the campaign ranked 21st by the AP and 22nd in the USA Today poll. It represented the fifth time in the past seven years that TCU closed the season in the top 25. The Frogs ranked second nationally in total defense (234.9 yards per game) and run defense (60.8 yards per game) while placing third in scoring defense (12.3 points per game). TCU was one of three teams nationally to not allow a 100-yard rushing game by an opposing running back

#### 2008 (NO. 7 USA TODAY; NO. 7 AP)

TCU finished with its highest national ranking in half a century when it appeared at No. 7 in the final release of the AP and USA Today polls. The Frogs reached 10 wins for the fifth time in seven years with an 11-2 record. The only losses came at the hands of then-No. 2 Oklahoma, which played in the BCS Championship Game, and Utah, the nation's only undefeated team at 13-0. A Poinsettia Bowl win over previously-unbeaten Boise State capped off the season. The Horned Frogs featured the nation's topranked defensive unit in 2008, leading the nation in total defense for the third time in nine seasons by surrendering just 217.8 yards per game, in addition to topping the country in run defense (47.1 ypg). Junior defensive end Jerry Hughes was a consensus first-team All-America selection after leading the nation with 15 sacks and six forced fumbles.

#### 2009 (NO. 6 USA TODAY; NO. 6 AP)

The 2009 Frogs experienced the program's most successful season since the 1930's by earning an at-large bid to the Fiesta Bowl--the school's first BCS berth since the system was adopted by major college football. The team finished the year No. 6 in both polls for its best end-of-season ranking since the 1938 national title season following a 17-10 loss to Boise State in the Fiesta Bowl. Three Frogs were named All-Americans, including defensive end Jerry Hughes, who became only the second consensus first-team pick in school history, while Patterson was honored with nine different National Coach of the Year awards. Hughes also reeled in a pair of major national honors in the Ted Hendricks Award and Lott Trophy, while guarterback Andy Dalton was named MWC Offensive Player of the Year. The Hughes-led defense led the nation in total defense (239.7 ypg) for the fourth time in the decade, while the Frog offense broke school records for points scored (38.3 ppg) and total offense (456.7 ypg).

#### 2010 (NO. 2 USA TODAY; NO. 2 AP)

TCU (13-0) defeated Wisconsin, 21-19, in the Rose Bowl to cap its first undefeated season since capturing the 1938 national championship with an 11-0 ledger. It's the first 13-win season at TCU and just the second undefeated and untied campaign in program history. The Frogs finished second in the AP and USA Today polls, marking its highest seasonending ranking since 1938. The Frogs posted their third straight top-10 final ranking, marking the first time TCU has finished in the top-10 in three consecutive seasons. TCU is the only school in the nation to finish in both the AP and USA Today top 10 the last three years. TCU led the nation in total defense for a third straight year in 2010 and has now finished first in that category more times (five) than any other program since the NCAA began tracking statistics in 1937. Jake Kirkpatrick claimed the Rimington Trophy, given to the nation's best center, while Tejay Johnson became the third consensus first-team All-American in TCU history.

#### 2011 (NO. 13 USA TODAY; NO. 14 AP)

Bolstered by a win at No. 5 Boise State, TCU posted its fourth-straight top-15 finish in both polls in 2011. The Frogs are one of just four schools to finish in the top-15 of both major polls over the last four seasons. The Horned Frogs opened the year No. 14 in the Associated Press poll and No. 15 in the USA Today. TCU fell out of the polls after a loss to SMU, but closed the year with eight-straight wins, including a 31-24 triumph over Louisiana Tech in the Poinsettia Bowl. Its biggest win of the season came Nov. 12, when TCU went on the road and defeated No. 5 Boise State. In snapping Boise State's 35-game home winning streak, TCU paved the way for its third-straight Mountain West title.

#### 2014 (NO. 3 USA TODAY; NO. 3 AP)

Behind a high-powered offense and stingy defense, the Horned Frogs closed the season No. 3 nationally, marking its seventh all-time top-five finish. The Horned Frogs went 12-1 and capped their season with a 42-3 rout of No. 9 Ole Miss in the Chick-fil-A Peach Bowl, marking their fifth win over a ranked opponent.

#### 2015 (No. 7 USA TODAY; No. 7 AP)

By appearing at No. 7 in both major polls, the Horned Frogs posted their second straight top-10 final ranking. TCU's 11-2 record marked its eighth 11-win campaign in the last 11 seasons. The Horned Frogs closed the year by rallying from a 31-0 halftime deficit for a 47-41, triple-overtime victory over Oregon in the Valero Alamo Bowl. The comeback tied for the largest ever in a bowl game and the second-largest in any FBS game in history. TCU's successful 2015 season came despite suffering a rash of injuries that saw 20 starters sidelined at various points in the year.

### **TCU IN THE ASSOCIATED PRESS POLL**

1936		
Date	Record	Rank
Nov. 9	5-2-1	18
Nov. 23	7-2-1	18
Nov. 30	7-2-2	16
140V. 3U	1-2-2	

#### 1936 FINAL POLL

Rank	Team	Record
1	Minnesota	7-1-0
2		9-1-0
3	Pittsburgh	8-1-1
4	Alabama	8-0-1
5		7-2-1
6		8-1-0
7		7-1-0
8	Notre Dame	6-2-1
9	Nebraska	7-2-0
10		7-1-0
11		
12		
13	Dartmouth	7-1-0
14	Duquesne	8-2-0
15		5-1-2
16	TCU	9-2-2
17	Tennessee	6-2-2
18	Arkansas	7-3-0
19	Navy	6-3-0
20	Marquette	7-2-0

#### 1937

Date	Record	Rank
Nov. 22	3-4-2	14
Nov. 29	4-4-2	16

#### 1937 FINAL POLL

1937 FIN	AL PULL	
Rank	Team	Record
1		
2	California	10-0-1
3	Fordham	7-0-1
4	Alabama	9-1-0
5	Minnesota	6-2-0
6	Villanova	8-0-1
7	Dartmouth	7-0-2
8		9-2-0
9	Notre Dame	6-2-1
10	Santa Clara	9-0-0
11	Nebraska	6-1-2
12	Yale	6-1-1
13	Ohio State	
14	Arkansas	6-2-2
15		8-0-2
16	TCU	4-4-2
17	Colorado	
18	Rice	6-3-2
19	North Carolina	7-1-1
20		

#### 1938

Date	Record	Rank
Oct. 17	4-0-0	7
Oct. 24	5-0-0	4
Oct. 31	6-0-0	2
Nov. 7		1
Nov. 14	8-0-0	2
Nov. 21	9-0-0	2
Nov. 28	10-0-0	2
Dec. 5	10-0-0	1

#### 1938 FINAL POLL

Rank	Team	Record
1	TCU	11-0-0
	Tennessee	11-0-0
	Duke	
4	Oklahoma	10-1-0
5	Notre Dame	8-1-0
6	Carnegie Mellon	7-2-0
7	USC	9-2-0
	Pittsburgh	
9	Holy Cross	8-1-0
10	Minnesota	6-2-0
11	Texas Tech	10-1-0
	Cornell	
	Alabama	
14	California	10-1-0
15	Fordham	6-1-2
16	Michigan	6-1-1
17	Northwestern	4-2-2
18	Villanova	8-0-1
19	Tulane	7-2-1
	Dartmouth	

#### 1941

Date	Record	Rank
Nov. 17	6-2-0	19

#### 1942

Date	Record	Rank
Oct. 12_	3-0-0	17
Oct. 19_	4-0-0	12
Oct. 26	5-0-0	9
Nov 16	6-2-0	18

#### 1951

Date	Record	Rank
Nov. 5	5-2-0	13
Nov. 12 _	5-2-0	13
Nov. 26 _	5-4-0	11
Dec. 3	6-4-0	11

#### 1951 FINAL POLL

Rank	Team	Record
1	Tennessee	
2		
3		10-0-0
	Illinois	9-0-1
5		
6		
7		9-2-0
88		
9		
10		8-2-0
	TCU	
	California	
13	Virginia	8-1-0
14		
15		8-4-0
16	Boston	
17	UCLA	5-3-1
18		7-3-0
	Holy Cross	8-2-0
20	Clemson	7-3-0

#### 1952

Date	Record	Rank
Preseason	0-0-0	9

#### 1954

Date	Record	Rank
Sept. 20	1-0-0	20
Oct. 18	3-2-0	20
Oct. 25	4-2-0	17

## 1955

Date	Record	Kanl
Sept. 26	2-0-0	10
Oct. 3	3-0-0	8
Oct. 10	4-0-0	
Oct. 17	4-1-0	18
Oct. 24	5-1-0	14
Oct. 31	6-1-0	10
Nov. 7	6-1-0	8
Nov. 14	7-1-0	
Nov. 21	8-1-0	
Nov. 28	9-1-0	(

#### 1955 FINAL POLL

Rank	Team	Record
	Oklahoma	11-0-0
2	Michigan State	9-1-0
3	Maryland	10-1-0
4	UCLA	9-2-0
5		
6	TCU	9-2-0
7	Georgia Tech	
88	Auburn	8-2-
9	Notre Dame	8-2-0
10	Ole Miss	10-1-0
11	Pittsburgh	7-4-0
12		
13	USC	6-4-0
14	Miami (Fla.)	6-3-0
15	Miami (Ohio)	9-0-0
16	Stanford	6-3-
17	Texas A&M	7-2-
18	Navy	6-2-
	West Virginia	
20	Army	6-3-0

#### 1956

Date	Record	Rank
Preseason _	0-0-0	7
Sept. 24	1-0-0	
Oct. 1	1-0-0	8
Oct. 8	2-0-0	
Oct. 15	3-0-0	
Oct. 22	3-1-0	10
Nov. 5	4-2-0	17
Nov. 19	5-3-0	18
Nov. 26	6-3-0	14
Dec. 3	7-3-0	14

#### 1956 FINAL POLL

Rank	Team	Record
1	Oklahoma	10-0-0
2	Tennessee	10-1-0
3	lowa	9-1-0
4		10-1-0
5		
6		8-1-1
7	Michigan	7-2-0
8	Syracuse	7-2-0
9	Michigan State	7-2-0
10	Oregon State	7-3-1
11	Baylor	9-2-0
12	Minnesota	6-1-2
13	Pittsburgh	7-3-1
14		
15		
16	Navy	6-1-2
17	George Washington	8-1-1
18	USC	8-2-0
19	Clemson	7-2-2
20	Colorado	8-2-1

#### 1957

Date	Record	Rank
Sept. 30	1-0-1	18
Nov. 11	4-2-1	17

#### 1958

<u>Date</u>	Record	Rank
Preseason _	0-0-0	8
Sept. 22	1-0-0	6
Oct. 13	3-1-0	20
Oct. 20	4-1-0	16
Oct. 27	4-1-0	18
Nov. 3	5-1-0	11
Nov. 10	6-1-0	9
Nov. 17	7-1-0	7
Nov. 24	8-1-0	7
Dec. 1	8-2-0	10

#### 1958 FINAL POLL

Rank	Team	Record
1	LSU	11-0-0
2		
	Army	8-0-1
	Auburn	
5	Oklahoma	10-1-0
6		9-0-2
7		7-1-1
88	Ohio State	6-1-2
	Syracuse	8-2-0
10	TCU	
11	Ole Miss	
12	Clemson	
13	Purdue	6-1-2
14	Florida	6-4-1
15		
16	California	7-4-0
17	Notre Dame	6-4-0
18	SMU	6-4-0
19	Oklahoma State	
20	Rutgers	8-1-0

#### 1959

<u>Date</u>	Record	Rank
	0-0-0	13
Sept. 21	1-0-0	9
Oct. 19	3-2-0	16
Oct. 26	4-2-0	15
Nov. 2	5-2-0	17
Nov. 9	5-2-0	18
Nov. 16	6-2-0	10
Nov. 23	7-2-0	8
Nov. 30	8-2-0	7
Dec 7	8-2-0	7

#### 1959 FINAL POLL

Rank	Team	Record
1	Syracuse	11-0-0
2		10-1-0
3	LSU	9-2-0
4	Texas	9-2-0
5		
6		7-3-0
7	TCU	8-3-0
88		10-1-0
9		
10	Alabama	7-2-2
11		
12		
	Illinois	5-3-1
14	USC	8-2-0
15	Oklahoma	7-3-0
16	Wyoming	9-1-0
17		
18		
19	Florida	5-4-1

Pittsburgh\_

1990

Oct. 23

Date

## IN THE ASSOCIATED PRESS POLL

Rank \_\_\_ 24

1960		
Date	Record	Rank
Preseason _	0-0-0	1
<b>1984</b> Date	Record	Rank
Oct. 31	6-1-0	
Nov. 7	7-1-0	
Nov. 14	8-1-0	
140v. 14		

Record

\_5-1-0\_

2000		
Date	Record	Rank
Preseason	0-0	20
	0-0	
	0-0	
Sept. 10	1-0	20
Sept. 17	2-0	18
	3-0	
Oct. 1	4-0	14
	5-0	
Oct. 15	5-0	11
Oct. 22	6-0	11
Oct. 29	7-0	9
Nov. 5	7-1	18
Nov. 12	8-1	15
Nov. 19	9-1	13
Nov. 26	10-1	13
Dec. 3	10-1	13
Postseason	10-2	21

Rank	Team	Record
1	Oklahoma	13-0
	Miami (Fla.)	11-1
3	Washington	11-1
4	Oregon State	11-1
	Florida State	11-2
6	Virginia Tech	11-1
7	Oregon	10-2
88	Nebraska	10-2
9	Kansas State	11-3
10	Florida	10-3
11	Michigan	9-3
12	Texas	9-3
	Purdue	
14	Colorado State	10-2
15	Notre Dame	9-3
16	Clemson	9-3
17	Georgia Tech	9-3
18	Auburn	9-4
19	South Carolina	8-4
20	Georgia	8-4
	TCU	
22	LSU	8-4
23		9-4
24		
25		

2002		
Date	Record	Rank
Nov. 10	7-1	25
Nov. 17	8-1	22

2002 FIN	AL POLL	
Rank	Team	Record
1	Ohio State	
	Miami (Fla.)	
	Georgia	
4	USC	11-2
5	Oklahoma	12-2
6	Texas	11-2
7	Kansas State	11-2
8	lowa	11-2
9	Michigan	10-3
10	Washington St	10-3
11	Alabama	10-3
	N.Carolina State	11-3
13	Maryland	11-3
14	Auburn	9-4
15	Boise State	12-1
16	Penn State	9-4
17		10-3
	Virginia Tech	
19	Pittsburgh	9-4
20	Colorado	9-5
21		
22		
23		
24		
25	West Virginia	9-4

2003		
Date	Record	Rank
Preseason _	0-0	25
Sept. 1	0-0	25
Sept. 7	2-0	22
Sept. 14	2-0	20
Sept. 21	3-0	19
Sept. 28	4-0	20
Oct. 5	5-0	T18
Oct. 12	6-0	16
Oct. 19	7-0	15
Oct. 26	8-0	15
Nov. 2	8-0	13
Nov. 9	9-0	10
Nov. 16	10-0	10
Nov. 23	10-1	19
Nov. 30	11-1	
Dec. 7	11-1	T18

2003 FIN	AL POLL	
Rank	Team	Record
1	USC	12-1
	LSU	
3	Oklahoma	12-2
4	Ohio State	11-2
5	Miami	11-2
6	Michigan	10-3
7	Georgia	11-3
8	lowa	10-3
	Washington State	
10	Miami (Ohio)	13-
11	Florida State	10-3
12	Texas	10-3
13	Ole Miss	10-3
14	Kansas State	11-4
15	Tennessee	10-3
16	Boise State	13-1
17	Maryland	10-3
18	Purdue	9-4
19	Nebraska	10-3
20	Minnesota	10-3
21	Utah	10-2
22	Clemson	9-4
23	Bowling Green	11-3
24	Florida	8-5
	TCU	

#### 2005 Date Sept. 5 Oct. 10\_ Rank \_\_\_ 22 \_\_\_ 25 Record \_1-0 \_5-1 Oct. 17\_ 6-1 21 Oct. 24 20 Oct. 31\_ \_8-1 20 Nov. 7 \_ Nov. 14 18 9-1 10-1

10-1

10-1

10-1\_

Nov. 21

Nov. 28

Dec. 5\_

Postseason \_\_\_ 11-1

2005 FIN		
Rank		Record
1	Texas	13-0
2	USC	12-1
3	Penn State	11-1
4	Ohio State	10-2
5	West Virginia	11-1
6	LSU	11-2
	Virginia Tech	11-2
8	Alabama	10-2
9	Notre Dame	9-3
10	Georgia	10-3
11	TCU	11-1
12	Florida	9-3
12	Oregon	10-2
	Auburn	
15	Wisconsin	10-3
16	UCLA	10-2
17	Miami (Fla.)	9-3
18	Boston College	9-3
19	Louisville	9-3
20	Texas Tech	9-3
21	Clemson	8-4
	Oklahoma	
23	Florida State	8-5
24	Nebraska	8-4

2006		
Date	Record	Rank
Preseason _	0-0	21
Sept. 4	1-0	22
Sept. 11	2-0	20
Sept. 18	3-0	16
Sept. 25	3-0	17
Dec. 4	10-2	25

California

2006 FIN	IAL POLL	
Rank	Team	Record
1	Florida	13-1
2	Ohio State	12-1
3	LSU	11-2
4		
5		13-0
6	Louisville	12-1
7	Wisconsin	12-1
8	Michigan	11-2
	Auburn	11-2
10	West Virginia	11-2
11	Oklahoma	11-3
12	Rutgers	11-2
13	Texas	10-3
14	California	10-3
	Arkansas	10-4
16	BYU	11-2
17	Notre Dame	10-3
18	Wake Forest	11-3
19	Virginia Tech	10-3
20	Boston College	10-3
21		
22	TCU	11-2
23	Georgia	9-4
24		
25		

200	7
/1111	1/

Date	Record	Rnk
Preseason _	0-0	22
Sept. 2	1-0	19

#### 2008

15

15 14

11

Date	Record	Rank
Sept. 21	4-0	24
Oct. 19	7-1	15
Oct. 26	8-1	12
Nov. 2	9-1	11
Nov. 9	9-2	15
Nov. 16	9-2	15
Nov. 23	10-2	14
Nov. 30	10-2	11
Dec. 7	10-2	11
Postseason _	11-2	7

#### 2008 FINAL POLL

ZUUO FIIN	AL PULL	
Rank	Team	Record
1	Florida (60)	13-1
2		12-1
3	Texas	
4	Utah (1)	13-0
5	Oklahoma	12-2
6	Alabama	12-2
7	TCU	11-2
	Penn State	
9	Oregon	10-3
10		
11	Ohio State	10-3
12	Texas Tech	
13		
	Virginia Tech	10-4
15	Ole Miss	9-4
16	Missouri	10-4
17		
18		9-4
19		9-4
20	lowa	9-4
21		
22	Georgia Tech	9-4
23		
24		9-4
25		

## 2009

8-4

Record	Rank
0-0	17
0-0	16
1-0	15
2-0	15
3-0	11
4-0	10
5-0	12
6-0	10
7-0	8
8-0	6
9-0	4
10-0	4
11-0	4
12-0	4
12-0	4
12-1	6
	0-0 0-0 1-0 2-0 3-0 4-0 5-0 6-0 7-0 8-0 9-0 10-0 11-0 12-0

## **TCU IN THE ASSOCIATED PRESS POLL**

2009 FIN	AL POLL	
Rank	Team	Record
1	Alabama (60)	14-0
2	Texas	13-1
3	Florida	13-1
4	Boise State	14-0
5	Ohio State	11-2
6	TCU	12-1
	lowa	
8	Cincinnati	12-1
9	Penn State	11-2
10	Virginia Tech	10-3
11	Oregon	10-3
12	Brigham Young	11-2
13	Georgia Tech	11-3
14	Nebraska	10-4
15	Pittsburg	10-3
16	Wisconsin	10-3
17	LSU	9-4
18	Utah	10-3
19	Miami (FL)	9-4
20	Ole Miss	9-4
21	Texas Tech	9-4
22	USC	9-4
23	Central Michigan	12-2
24	Clemson	9-5

### 2010

Date	Record	Rank
Preseason _	0-0	6
Sept. 5	1-0	4
Sept. 12	2-0	4
Sept. 19	3-0	4
Sept. 26	4-0	5
Oct. 3	5-0	5
Oct. 10	6-0	4
Oct. 17	7-0	5
Oct. 24	8-0	4
Oct. 31	9-0	3
Nov. 7	10-0	3
Nov. 14	11-0	3
Nov. 21	11-0	3
Nov. 28	12-0	3
Dec. 5	12-0	3
Postseason .	13-0	2

\_West Virginia\_

#### 2010 FINAL POLL

Rank	Team	Record
1	Auburn (56)	14-0
	TCU (1)	
	Oregon	
4	Stanford	12-
	Ohio State	
6	Oklahoma	12-2
7	Boise State	12-
8	LSU	11-2
9	Wisconsin	11-2
10	Oklahoma State	11-2
11	Alabama	10-3
12	Arkansas	10-3
13	Nevada	13-
14	Michian State	11-2
15	Virginia Tech	11-3
16	Florida State	10-4
17	Mississippi State	9-4
18	Missouri	10-3
	Nebraska	
20	Central Florida	11-3
21	Texas A&M	9-4
22	South Carolina	9-!
23	Utah	10-3
24	Maryland	9-4
25	North Carolina State _	9-4

#### 2011

Date	Record	Ranl
Preseason	0-0	14
	0-1	
Sept. 11	1-1	23
	2-1	
Sept. 25	3-1	20
Nov. 13	8-2	19
Nov. 20	9-2	19
Nov. 27	_9-2	18
Dec. 4	10-2	16
Postseason _	11-2	14

#### 2011 FINAL POLL

Rank	Team	Record
1	Alabama	
2	LSU (1)	13-1
3	Oklahoma State (4)	12-1
4	Oregon	12-2
5	Arkansas	11-2
6	USC	10-2
7	Stanford	11-2
8	Boise State	12-1
9	South Carolina	11-2
10	Wisconsin	11-3
11	Michigan State	11-3
12	Michigan	11-2
13	Baylor	10-3
14	TCU	11-2
15	Kansas State	10-3
16	Oklahoma	10-3
17	West Virginia	10-3
18	Houston	13-1
19	Georgia	10-4
20	Southern Miss	12-2
21	Virginia Tech	11-3
22	Clemson	10-4
23	Florida State	9-4
24	Nebraska	9-4
25	Cincinnati	10-3

### 2012

Date	Record	Rank
Preseason _	0-0	20
Sept. 2	0-0	20
Sept. 9	1-0	16
Sept. 16	2-0	17
Sept. 23	3-0	15
Sept. 30	4-0	15

#### 2013

Date	Record	Rank
Preseason _	0-0	20
Sept. 1	0-1	24
Sept. 8	1-1	24

#### 2014

Date	Record	Rank
Sept. 28	3-0	25
Oct. 5	4-0	9
Oct. 12	4-1	12
Oct. 19	5-1	10
Oct. 26	6-1	10
Nov. 2	7-1	6
Nov. 9	8-1	5
Nov. 16	9-1	5
Nov. 23	9-1	6
Nov. 30	10-1	4
Dec. 7	11-1	6
Postseason	12-1	3

#### 2014 FINAL POLL

Rank	Team	Record
1	Ohio State (59)	14-1
2	Oregon	13-2
3	TCU	12-1
4	Alabama	12-2
5	Michigan State	13-1
5	Florida State	13-1
7	Baylor	11-2
8	Georgia Tech	11-3
9	Georgia	10-3
10	UCLA	10-3
11	Mississippi State	10-3
12	Arizona State	10-3
13	Wisconsin	11-3
14	Missouri	11-3
15	Clemson	10-3
16	Boise State	12-2
17	Ole Miss	9-4
18	Kansas State	9-4
19	Arizona	10-4
20	USC	9-4
21	Utah	9-4
22	Auburn	8-5
23	Marshall	13-1
24	Louisville	9-4
25	Memphis	10-3

#### 2015

Date	Record	Rank
Preseason	0-0	2
Sept. 8	1-0	3
Sept. 13	2-0	3
Sept. 20	3-0	3
Sept. 27	4-0	4
Oct. 4	5-0	2
Oct. 11	6-0	3
Oct. 18	7-0	4
Oct. 25	7-0	5
Nov. 1	8-0	5
Nov. 8	8-1	13
Nov. 15	9-1	11
Nov. 22	9-2	15
Nov. 29	10-2	11
Dec. 6	10-2	11
Postseason _	11-2	7

## 2015 FINAL POLL Rank Team

rank	ieam	Recora
1	Alabama (61)	14-1
2	Clemson	14-1
3	Stanford	12-2
4	Ohio State	12-1
5	Oklahoma	11-2
5	Michigan State	12-2
7		11-2
8	Houston	13-1
9		12-2
10	Ole Miss	
11	Notre Dame	10-3
12	Michigan	10-3
	Baylor	
14	Florida State	10-3
15	North Carolina	11-3
16	LSU	9-3
17	Utah	10-3
	Navy	
19	Oregon	9-4
20	Oklahoma State	10-3
21	Wisconsin	10-3
22	Tennessee	9-4
	Northwestern	
24	Western Kentucky	12-2
25.	Florida	10-4

#### 2016

Date	Record	Rank
Preseason _	0-0	13
Sept. 5	1-0	15
Oct. 3	3-1	21

Date	necoru	Halik
Preseason _	0-0	13
Sept. 5	1-0	15
Oct. 3	3-1	21

## **ALL-TIME SERIES RECORDS**

Opponent Opponent	Games	W	L	<u>T</u>	First	Las
Abilene Christian					1923	
Air Force						201
Alabama Arizona			2		1955 1999	
Arizona State					1974	
Arkansas			2 43			137
Arkansas State					1999	
Army						200
Auburn						198
Austin College	23	18	5	0		193
Ball State						199
Baylor			52	7		
Boise State			2		2003	
Boston College	2	1	1	0	1987	198
Bowling Green	11	1	0		1988	198
Britten Training School	1	1	0	0	1912	191
Burleson College	1	1	0	0	1913	191
BYU	11	6	5	0	1987	201
Carnegie Tech			0		1938	193
Carruthers Field	1	0	1	0	1918	191
Centenary	13	8	4		1923	194
Centre College	1	0	1	0	1920	192
Chatham AFB	1	1	0			194
Cincinnati	3	1	2			200
Clemson	44	2	2		1959	
Colorado State	9	8	1	0	1998	201
Dallas University	3	1_	1	1	1913	
Daniel Baker	15	11 _	4		1903	193
Deaf & Dumb Institute	2	2	0	0	1906	190
Decatur Baptist	1	0	1	0	1919	191
Detroit	1	0	1	0	1940	194
East Carolina		1		0	1999	200
East Dallas			0	0	1897	189
East Texas State	4	4	0	0	1924	193
Epworth	1	0	1	0	1910	191
First Texas Artillery	1	1	0	0	1917	191
Florida State	3	2	1	0	1963	196
Fordham	2	0	2	0	1937	194
Fort Worth Central H.S				0	1911	191
Fort Worth University	6	2	2	2	1897	190
Fresno State			1		1998	200
Georgia	4	0	4	0	1941	201
Georgia Tech	2	0	2	0	1967	196
Grambling State	1	1	0	0	2012	201
Hardin-Simmons	12	9	1	2	1920	193
Haskell					1921	192
Hawai'i	2	2	0	0	1999	200
Houston	25	12 _	13	0	1976	200
Houston Heavyweight's	2	0	1	1	1896	189
Howard Payne	8	6	2	0	1912	193
ldaho	1	1	0	0	1973	197
Indiana	4	4	0	0	1941	197
lowa	3	1	2	0	1958	196
lowa State						
Jackson State	FIRS	T MEET	ING			
Kansas	33	21 _	8	4	1942	201
Kansas State						
Kentucky	1	0	1	0	1951	195
ouisiana-Monroe						
ouisiana Tech						
					2001	
Loyola-New Orleans	2	2	0	0	1934	193
_SU						
Marquette						
Memphis						
Meridian						
Иіаті (Fla.)	9	3	6	0	1946	199
Michigan State						
Minnesota						
Ole Miss						
Mississippi State						
Missouri					1989	
Missouri Osteopaths						
Navy						
Nebraska						

Opponent Nov. Marian	Games	W	L		First	Las
New Mexico North Carolina			3 3		1991 1940	201
North Dakota					1933	
North Texas					1913	
Northern Illinois						
	4				1999	
Northwestern State (La.)					2001	
Notre Dame						
Ohio State Oklahoma					1937 <b>1944</b>	
Okla. School of Mines					1914	
Oklahoma State (A&M)					1915	
	3				1977	
Oregon State	1	1	0	0		
Penn State					1942	
Pensacola NAS						
Phillips University	2	1_	0		1920	
Pittsburgh Polytechnic	2	_ ' _	0		1959 1909	
Portland State	ე 1	— ა — 1	1 n		2011	
Purdue					1969	
Rice					1914	
Samford	1	1				
San Diego State	7	7	0	0	2005	201
San Jose State					1999	
	3				1934	
Second Texas 132nd					1917	
<b>SMU</b> South Dakota State	96				1915	
South Plains AAF			0 0		2016 1944	
Southeast Oklahoma					1944	
Southeastern Louisiana						
Southern Miss	66	4	2	0	1989	
Southwest Oklahoma					1911	
Southwestern State	1	0	1		1916	
Southwestern U					1908	192
Stanford						
Stephen F. Austin			0		2008	
Syracuse					1956	
Taylor Temple	ı_	¦	U		1901 1938	
Tennessee	2	'	1		1973	
Tennessee Tech					2010	
Гехаѕ					1897	
Texas A&M			56		1897	
Texas Military						193
Texas State						
Texas Tech						
Toby's Business College						
Trinity						
Tulane Tulsa						
JAB						
UC Davis						
JCLA						
JNLV						
JSC						
JSF						
Jtah						
Jtah State						
JT Arlington						
JTEP (Texas-El Paso)						
/anderbilt /irginia						
Nake Forest						
Nashington						
Nashington State						
Western Michigan						
West Texas State						
West Virginia						
Wisconsin						
Wyoming						
111 Ambulance	1	_1_	U	U	191/	191

## **ALL-TIME SERIES RESULTS**

	HRISTIAN (2-0-0)			13-27			17-0	W		24-14
1925	21-9	W	1973	@ 5-13		1907	6-6	T	1989	@ 9-27
1930	62-0	W	1974	0-49	L	1907	@ 11-10			21-27
			1975	@ 8-19	L	1907			1991	
R FORCE	•	_	1976 1977	@ 14-46 6-42	L		15-0 10-6	W	1992	
1958	0-0*	Ţ	1977	0-42 @ 3-42	L	1908			1993 1994	@ 36-13 18-44
198/	@ 10-21	L W	1979	13-16		1900	8-23 @ 9-0		1995	
	27-9	vv W	1980	13-10 @ 7-44		1909	@ 3-0 @ 11-0		2006	
1998	35-34 @ 48-10		1981	28-24		1909	@ 3-6	'`L	2007	27-0
2003 2006		vv W	1982	@ 0-35		1910	@ 0-52		2010	
2000 2007		vv	1983	21-38		1910	3-10		2011	
2007 2008	44-10	V	1984	@ 32-31		1911	@ 0-12	L	2012	
2000 2009	@ 20-17	w	1985	0-41		1912			2013	38-41
2010	38-7	w	1986	@ 17-34	L	1914	@ 14-28	L	2014	<b>@58-61</b>
2011		w	1987	10-20	L	1915	@ 0-51	L	2015	28-21 (20T)
*Cotton Bow			1988	@ 10-53	L	1916	14-32		2016	@ 62-22 <u></u>
			1989	19-41		1917	34-0			
LABAMA	(3-2-0)		1990	54-26*	W	1918			BOISE STA	NTE (2-2-0)
1955	@ 21-0	W	1991		L	1919	0-7	L	2003	31-34*
1956	<u>@</u> 23-6	W	2016	38-41 (20T)	L	1920		W	2008	17-16**
1957	28-0	W	*Little Rock			1925	7-7 (Dallas)	T		10-17***
	@ 3-41		VDIVVNICVO	STATE (2-0-0)			7-7 (Dallas)	T	2011	
1975	@ 0-45	L	1999		W	1927			*Fort Worth	Bowl **Poinsettia Bowl ***Fies
			2000			1928 1929	6-7		DOOTON	OLLEGE (4.4.0)
RIZONA (1			2000	32-3	v v		@ 34-7 14-35	W L		OLLEGE (1-1-0)
		L	ARMY (6-0-	U)		1930 1931	14-35 @ 19-6	L W	1987	
.003	@ 13-10 (OT)	W	2001	•	W	1931	@ 19-6 27-0	vv W	1988	31-17
			2001	30-20 @ 46-27	vv W	1932	27-0 @ 0-7	vv L	DOM!!!	CDEEN /4 O O
	STATE (0-2-0)		2002			1933				GREEN (1-0-0)
974	@ 7-37	L	2004						1988	49-12
975	10-33	L	2004	38-17		1936			DD:===	DAINING COURSE (* =
			2006	@31-17	·	1937	@ 0-6			RAINING SCHOOL (1-0-
	S (24-43-2)					1938	39-7	W	1912	@ 16-0
920		W	AUBURN (0	-3-0)		1939	@ 0-27	L		
	19-14		1966		1	1940	14-12	W		I COLLEGE (1-0-0)
924	0-20		1980			1941	@ 23-12	W	1913	@ 25-0
925	3-0	W	1981			1942	7-10	L	D	
	@ 10-7		1001	0 10 21		1945	@ 7-6	W	BYU (6-5-0	
927	3-10	L	AUSTIN CO	LLEGE (18-5-0)		1946	19-16	W	1987	
	40-0	W	1905		\/\	1947	<u> </u>	W	1988	
1931	@ 7-0		1907		W	1948	3-6			21-45
1932	34-12	W	1909	@ 18-3	w	1949	@ 14-40 <u></u>	L		10-31
	0-13 (forfeit)		1911		:`_	1950	14-20	L	2005	
1934	10-24 @ 13-7	L W	1911			1951	@ 20-7	W		17-31
	@ 13-7 18-14		1912		W		20-20	T	2007	@ 22-27
1930	18-14 @ 7-7	vv T	1914			1953		L	2008	
1038	@ 7-7 21-14	'w	1915	@ 28-0	W		7-12	L	2009 2010	@ 36-7 31-3
1939	@ 13-14		1916		W	1955	@ 28-6		2010	31-3 38-28*
	20-0		1917		W		7-6		*at Cowboy	
1941	@ 9-0	w	1918	25-0	W	1957	@ 19-6	W	at ooviboy	5 Otaliam
	13-6		1919	@ 0-6	L	1958	22-0	W	CARNEGIE	TECH (1-0-0)
1943	13-0	W	1920	9-7	W	1959	@ 14-0		1938	15-7*
	6-6	 T	1922	@ 7-20	L	1960	14-6	W	*Sugar Bov	
945			1923	0-26	L	1961	@ 14-28		g 30V	
	14-34		1925	21-0		1962	28-26	W	CARRUTHI	ERS FIELD (0-1-0)
		L	1926	7-0	W	1963 1964	@ 13-32 17-14		1918	, ,
	14-27	L	1927	20-13	W	1964	17-14 @ 10-7			
949		L	1928	21-0		1965	@ 10-7 6-0		CENTENAI	RV (8-4-1)
950	13-6	W	1930	33-7		1966			1923	0-23
951	17-7*	W	1931			1967	@ 29-7 47-14		1923	
952	13-7	W	1932		W	1969	47-14 @ 31-14	vv W	1920	
	@ 6-13		1933	@ 33-0	W	1970		w	1929	@ 3-7 @ 28-0
	13-20	L	DA!! 07	F /4 0 0\		1971			1933	
	@ 26-0		BALL STAT		147	1972	9-42	'`L	1934	
956			1991	22-16	W	1973	@ 34-28		1935	
	7-20*	L	DAVIOR /=	. E2 7\		1974	7-21	L	1936	
	12-7	W	BAYLOR (53		_	1975	@ 6-24	L	1937	<u> </u>
959		Ļ	1899	@ 0-0	!	1976		L	1938	13-0
	0-7		1901		<u> </u>	1977		L	1939	@ 21-0
961		Ļ	1901		L	1978	21-28		1940	
		Ļ	1902	0-0	!	1979	<b></b> @ 3-16 <b></b>		1941	35-7
963			1902	0-6	<u>-</u>	1980	6-21	L		
	6-29	L	1902	0-20	<u> </u>	1981				
964			1903	0-14 0-5	<u>L</u>	1982				
964 965	0-28*			U=:1	L	1000	@ 21-56	L		
964 965 966	0-21		1903		-	1983				
1964 1965 1966 1967	0-21 @ 0-26	L	1904	0-0	T	1983	38-28			
1964 1965 1966 1967 1968	0-21 @ 0-26 7-17	L	1904 1904	0-0 0-17	T	1984 1985	38-28 @ 0-45	W L		
964	0-21 @ 0-26 7-17	L L	1904	0-0		1984	38-28 @ 0-45 17-28	W L L		

#### ALL-TIME SERIES RESULTS

ENTRE COL	LEGE (0-1-0)	FIR	ST TEXAS ARTILLERY (1-0-0)		1992	@ 46-49	L	2015	23-17
1920	.LEGE (U-1-U) 7-63*	L 19	17 14-7	W		38-10			<u></u> @ 24-23
*Fort Worth Cl	assic				1994	@ 31-10	W		
		FLO	RIDA STATE (2-1-0)			31-21		KVNCVCC	TATE (5-5-0)
HATHAM A	AF (1-0-0)		63 @ 13-0	\/\/	2001	@ 34-17	W		@ 0-45
1944	@ 19-7		64 0-10			34-17		1002	@ 0-45 @ 3-20
		10	65 7-3			<u> </u>		1903	@ 3-20
NCINNATI	(1-2-0)	13	05 7-5	vv		34-27		1984	42-10
	@ 29-36 (OT)	1				20-13*		1985	@ 24-22
	43-10	101	RDHAM (0-2-0)		*Texas Bon			1986	35-22
2003	43-10 @ 10-21	, 15	37 @ 6-7	L	70/100 2011				10-23
2004	@ 10-21	L 19	41 @ 14-28	L	HOHOTON	LIE ANDVIAVELOUITO /O	4.41	2013	@ 31-33
						HEAVYWEIGHTS (0-		2014	41-20
EMSON (2	:-2-0)	FT <sup>1</sup>	WORTH CENTRAL HS (1-0-0)			@ 0-22			@ 52-45
1959	7-23*	l l		147	1896	0-0	T	2016	6-30
	14-10		11 24-0	VV					
965	@ 0-3	L			HOWARD I	PAYNE (6-2-0)		KENTUCKY	′ (0-1-0)
2009	@ 14-10	W FOF	RT WORTH UNIV. (2-2-2)		1912	53-0	W	1951	7-20*
Bluebonnet E			97 @ 32-0	W		@ 6-0		*Cotton Bov	v/
			98 0-0			@ 14-0			
I ORADO 9	STATE (8-1-0)		04 @ 0-4			@ 42-0	141		MONDOF /4 O
	@ 21-42		060-6			14-26			A-MONROE (1-0-
	@ 21-42 17-3*		06 9-6			14-26 @ 7-20		2011	38-17
			07 0-0						
	33-6		U-U	'	1000	41-0	VV	LOUISIANA	A TECH (1-0-0)
2006			CNO CTATE (O. 4. O)		1936	@ 6-0	VV		31-24*
	24-12		SNO STATE (2-1-0)	_		1		*Poinsettia	
	@ 13-7		98 21-10		IDAHO (1-0			ı unisettia i	DOWN
	44-6		99 @ 19-28		1973	30-14	W		= (a a = :
	@ 27-0		00 24-7	W				LOUISVILL	
	34-10	W			INDIANA (	4-0-0)			37-22
'AXA Liberty E	Bowl	GEO	DRGIA (0-4-0)			@ 20-14	W	2002	@ 45-31
			41 26-40*	1		@ 20-14 @ 7-6			31-28
LLAS UNI	V. (1-1-1)		80 @ 3-34			@ 7-0 @ 13-6			<u>@ 28-55</u>
	0-0	T 10	88 @ 10-38	<u>-</u>					
913	@ 0-6	i	16 23-31^	<u>-</u> _	1972	@ 31-28	VV	LOVOLANI	ENALODI FANIC /2
022	@ 0-0 @ 21-6	L ZU	IIO	L					EW ORLEANS (2
322	@ 21-0		National Liberty Bowl		IOWA (1-2-				@ 7-0
	· · · · · · · · · · · · · · · · · · ·	.,	RutoZone Liberty Down		1958	@ 0-17	L	1935	@ 14-0
	ER (11-4-0)		DOLA TEOU (0.0.0)		1967	@ 9-24	L		
	@ 5-10	L GEO	ORGIA TECH (0-2-0)			28-17	W	LSU (2-6-1)	
906	@ 0-4	L 19	67 @ 9-24	L		_		1931	3-0
914	@ 0-33	L 19	68 @ 7-17	L	IOWA STA	TF (7-1-0)		1932	
	@ 23-0					27-10	14/	1935	3-2*
	13-21		AMBLING STATE (1-0-0)		1000	41-1U	vv	1943	
	47-6		12 56-0	W	1998	@ 31-21	vv	1943	
	13-12		55 5		2005	27-24*	vv		& n t
925	12-0	W LIAI	RDIN-SIMMONS (9-1-2)		2012	23-37	L	1962	
926				W	2013	@ 21-17	W	1963	@ 14-28
	27-0		20 31-2		2014	55-3	W	1968	
	21-0		21 @ 7-10	<u>-</u>		@ 45-21			27-37*
			22 @ 7-7	!	2016		W	*Cowboys C	lassic (Arlington)
	61-0		23 16-0	W	*EV1.net Ho	uston Bowl			
932			24 @ 7-0	W				MARQUET	TE (4-0-0)
933			25 28-16	W	KANSAS (2	21-8-4)		1936	16-6*
934	@ 33-7	W 19	28 @ 19-3	W	1942	41-6	W	1938	
		19	29 @ 20-0	W		7-0 (KC)	W	1957	@ 26-7
AF & DUN	1B INST. (2-0-0)		30 @ 0-0			18-0 (KC)		1958	36-8
	17-6		31 @ 6-0		1945			*Cotton Bov	
	59-0		32 @ 27-0			0-0 (KC)		3*	
			33 20-0					MEMPHIS	(1-0-0)
CATIID D	APTIST (0-1-0)	10	20 0	v v	1948				
		, 1144	CVELL (0.1.0\			@ 28-0		2002	21-20
มเม	@ 0-20	L HA	SKELL (0-1-0)		1950		W	MEDIDICI	(0,0,0)
	•	19	21 0-14	L		13-27		MERIDIAN	
TROIT (0-1	I-O)					@ 0-13			@ 7-0
940	@ 0-3	L HA\	NAI'I (2-0-0)			13-0		1917	20-0
			99 @ 34-14	W		@ 27-6			
ST CAROL	.INA (1-2-0)	20	00 41-21		1955	47-14	W	MIAMI (FL	A.) (3-6-0)
999				-	1956		W		@ 12-20
001		HUI	JSTON (12-13-0)			13-13	T	1947	
001	30-37 @ 28-31	L 10	76 @ 21-49	1		@ 42-0		1955	@ 13-0 @ 21-19
Mobile Alaba						14-7		1956	0-14
11111111111111111111111111111111	20		77 14-42			@ 7-21		1062	⊍⁻। <del>+</del>
CT DALLA	C /1 0 0\		78 @ 6-63					1962	@ 20-21
ST DALLA			79 10-21					1969	@ 9-14
897	@ 6-0		80 @ 5-37		1962			1976	@ 0-49
			81 16-20			10-6		1977	21-17
ST TEXAS	STATE (4-0-0)	19	82 @ 27-31	L	1964			1992	@ 10-45
	43-0		83 21-28		1982				
	31-0		84 @ 21-14			16-16		MICHIGAN	STATE (0-2-0)
	21-0		85 21-26		1994	31-21	W	1953	
	40-0		86 @ 30-14			@ 20-38			@ 13-20 16-17*
JJU	40-0					17-52			10-17" Id Wings Bowl
	. 4.0\		87 35-7	٧٧		@ 10-17		⊅unal∪ VVII	a vings buvil
WORTH (0	J-1-O)		88 @ 12-40			@ 10-17 @ 20-6			
910	0-30		89 10-55						
		10	90 @ 35-56	- 1	2013	27-17	vv		

2014\_

@ 34-30

W

W

W

L

W

W W

L

W

W

L

W

W

W

W W

W

W

W

Т

W

L

W

W

W

W

\_ W

W

W

W

W

L

L

W

L

1991

49-45

## **ALL-TIME SERIES RESULTS**

1974	@ 7-9 30-7	
	30-7 @ 23-17	
		_
OLE MISS (2-	5-0)	
1947	9-13* 33-27	
1949		_
	13-14#	
	0 9-27	
	7-20	
	7-20 42-3^	
	#Cotton Bowl   ^Peach Bow	
	<b>STATE (0-0-1)</b> 0-0 (Dallas)	
MISSOURI (1	. ,	
1989	@ 10-14 @ 20-19	
	<b>STEOPATHS (2-0-0)</b> 19-3	
	7-0	
NAVV (2 0 0\		
NAVY (2-0-0) 2000	@ 24-0	
	17-3	
	_ · · ·	_
NEBRASKA (		
1951	@ 28-7	_
	<u>@</u> 14-34	
	@ 10-14	
	0-29	
	<u>@ 14-56</u>	
	@ 10-64	
	@ 7-21	
NEVADA (1-0	_n\	
	@ 41-10	_
NEW MEXICO	) (10_3_0)	
	60-7	
1992	@ 7-24	_
1993	35-34	
1994	@ 44-29	
	@ 7-27	
2005		
2006	@ 27-21	_
2007	37-0	_
2008	@ 26-3	_
	51-10	
		_
2010	@ 66-17	_
2010	@ 66-17 69-0	
2010 2011 NORTH CARC	69-0 DLINA (0-3-0)	
2010 2011 NORTH CARC 1940	69-0	
2010	69-0 <b>DLINA (0-3-0)</b> @ 14-21	
2010 2011 NORTH CARC 1940 1994 1997 NORTH DAKO	69-0 DLINA (0-3-0) @ 14-21 @ 17-27 10-31	
2010 2011 NORTH CARC 1940 1994 1997 NORTH DAKC 1933	69-0 @ 14-21 @ 17-27 10-31 19-7	
2010 2011 NORTH CARC 1940 1994 1997 NORTH DAKC 1933	69-0  DLINA (0-3-0) @ 14-21 @ 17-27 10-31  DTA (1-0-0) 19-7  S/STATE (16-2-0)	_
2010 2011 NORTH CARC 1940 1994 1997 NORTH DAKC 1933	69-0  DLINA (0-3-0) @ 14-21 @ 17-27 10-31  DTA (1-0-0) 19-7  S/STATE (16-2-0)	_
2010 2011 NORTH CARC 1940 1994 1997 NORTH DAKC 1933 NORTH TEXA 1913 1914	69-0 @ 14-21 @ 17-27 10-31	_
2010 2011 NORTH CARC 1940 1997 NORTH DAKC 1933 NORTH TEXA 1913 1914 1914		
2010 2011 NORTH CARC 1940 1997 NORTH DAKC 1933 NORTH TEXA 1913 1914 1918 1919		
2010 2011 NORTH CARC 1940 1994 1997 NORTH DAKC 1933 NORTH TEXA 1913 1914 1918 1919 1929		
2010 2011 NORTH CARC 1940 1994 1997 NORTH DAKC 1933 NORTH TEXA 1913 1914 1918 1919 1929 1930	69-0  DLINA (0-3-0)  @ 14-21  @ 17-27  _ 10-31  DTA (1-0-0)  _ 19-7  S/STATE (16-2-0)  @ 13-0  _ 40-0  _ 39-0  _ 6-14  _ 25-0  @ 47-0	
2010 2011 2011 2011 2011 2011 2011 2011	69-0  DLINA (0-3-0)  @ 14-21  @ 17-27  10-31  DTA (1-0-0)  19-7  S/STATE (16-2-0)  @ 13-0  40-0  39-0  6-14  25-0  @ 47-0  33-6	
2010 2011 2011 2011 2011 2011 2011 2011	69-0  DLINA (0-3-0)  @ 14-21  @ 17-27  10-31  DTA (1-0-0)  19-7  S/STATE (16-2-0)  @ 13-0  40-0  39-0  6-14  25-0  @ 47-0  33-6  14-2	
2010 2011 NORTH CARC 1940 1997 NORTH DAKC 1933 NORTH TEXA 1913 1914 1918 1919 1929 1930 1931 1931	69-0  DLINA (0-3-0)  @ 14-21  @ 17-27  10-31  DTA (1-0-0)  19-7  S/STATE (16-2-0)  @ 13-0  40-0  39-0  6-14  25-0  @ 47-0  33-6  14-2  @ 13-0	
2010 2011 NORTH CARC 1940 1994 1997 NORTH DAKC 1933 NORTH TEXA 1913 1914 1919 1929 1930 1931 1932 1933 1933	69-0  DLINA (0-3-0)  @ 14-21  @ 17-27  10-31  DTA (1-0-0)  _ 19-7  S/STATE (16-2-0)  @ 13-0  _ 40-0  33-0  _ 6-14  _ 25-0  @ 47-0  _ 33-6  _ 14-2  @ 13-0  _ 27-0	
2010 2011 NORTH CARC 1940 1994 1997 NORTH DAKC 1933 NORTH TEXA 1913 1914 1919 1929 1930 1931 1932 1933 1933 1933 1934 1935	69-0  DLINA (0-3-0)  @ 14-21 @ 17-27	
2010 2011 NORTH CARC 1940 1994 1997 NORTH DAKC 1933 NORTH TEXA 1913 1914 1918 1919 1929 1930 1931 1932 1933 1934 1934	69-0  DLINA (0-3-0)  @ 14-21  @ 17-27  _ 10-31  DTA (1-0-0)  _ 19-7  S/STATE (16-2-0)  @ 13-0  _ 40-0  _ 39-0  _ 6-14  _ 25-0  @ 47-0  _ 33-6  _ 14-2  @ 13-0  _ 27-0  _ 28-11  _ 34-3	
2010 2011   NORTH CARC 1940	69-0  DLINA (0-3-0)  @ 14-21  @ 17-27  10-31  DTA (1-0-0)  19-7  S/STATE (16-2-0)  @ 13-0  40-0  39-0  6-14  25-0  @ 47-0  33-6  14-2  @ 13-0  27-0  28-11  34-3  14-10	
2010 2011 NORTH CARC 1940 1994 1997 NORTH DAKC 1933 NORTH TEXA 1913 1914 1918 1919 1929 1930 1931 1932 1933 1934 1935 1934 1935 1985	69-0  DLINA (0-3-0)  @ 14-21  @ 17-27  _ 10-31  DTA (1-0-0)  _ 19-7  S/STATE (16-2-0)  @ 13-0  _ 40-0  _ 39-0  _ 6-14  _ 25-0  @ 47-0  _ 33-6  _ 14-2  @ 13-0  _ 27-0  _ 28-11  _ 34-3	

1999	27-3	W
2001	@19-5	W
2002	16-10	_ W
NORTHERN ILL	INOIS (1-0-0)	
2006	_ 37-7*	W
*Poinsettia Bowl		
NORTHWESTE	RN (3-1-0)	
1999	@ 7-17	L
2000	41-14	_ W
2002	_ @ 48-24 48-45 (20T)	_ vv _ W
NORTHWESTE 2001	<b>RN ST. (0-1-0)</b> _ 24-27 (OT)	_ L
NOTRE DAME	(0-1-0)	
1972	@ 0-21	L
OHIO STATE (1	4.1\	
	<b>-4-1)</b> _ @ 0-14	1
1957	@ 18-14	W
1961	@ 7-7	T
1966 1969	@ 7-14 @ 0-62	_ <u> </u>
1973	@ 3-37	_ [
OKLAHOMA (5	-11-0)	
1944 1945	19-34 (OKC) 13-7	L
1946		_ vv _ L
1947	@ 20-7	W
1948	18-21	_ L
	@ 16-21 3-35	
	_ 3-33 _ @ 20-7	
1998	9-10	L
2005	@ 17-10	_ W
	@ 10-35 17-24	
	@ 17-20	
2014	37-33	W
2015	@ 29-30 46-52	_ ¦
2010	_ 40-32	
OKLA. SCHOOL	. <b>OF MINES (1-0-0)</b> _ 20-0	W
	ATE/A&M (10-15-2)	
1915 1919	0-13 7-14	- <u>L</u>
1921	_ @ 21-28	L
1922	22-14	_ W
1923	_ @ 7-6 _ 17-10	_ w
1925	@ 7-22	L
1926	3-0	W
1943	25-0 (OKC) 0-34*	_ ٧٧
1945	12-25	L
1946	6-7 (OKC)	L
1947	7-14 @ 21-14	L
1949	_ 33-33	_ vv _ T
1950	@ 7-18	L
1970	@ 20-34	_ <del>L</del>
1971 1990	14-14 31-21	T W
1991	@ 24-21	_ W
1992	_ 13-11 _ @ 22-27	_ W
1993	_ @ 22-27  @ 14-36	_ L
2012		_ L
2014	42-9	_ W
2015	@ 29-49	L
2016 *Cotton Bowl	6-31	_ L
OREGON (2-1-0		,
19//	24-29	L

		ALI
1978	@ 14-10	W
2015	47-41* (30T)	W
*Valero Alamo	17 11 (001) Bowl	
valero Filamo I	50111	
OREGON STA	TF /1_0_0\	
2010	30-21*	۱۸/
*at Cowboys St		vv
at Cowboys St	auiuiii	
PENN STATE	/1 2 0\	
1903	@ 21-27	L
1954	20-7	vv
	@ 14-66 @ 0-58	
13/0	@ 0-58	
DENICACOLA	NAC (4 0 0)	
PENSACOLA		
1942	@ 21-0	VV
	VERSITY (1-0-1)	
	3-0	
1921	@ 0-0	Т
PITTSBURGH		
1959	@ 13-3	W
1960	7-7	Т
POLYTECHNI	C (3-1-1)	
1909	@ 42-0	W
1910	6-6	T
1911	3-16	L
1912	33-3	W
1912	21-7	W
PORTLAND S	TATE (1-0-0)	
2011	55-13	W
PURDUE (0-2-	0)	
1969	35-42	L
	@ 0-15	
RICE (41-35-3)	1	
	@ 0-0	Т
	@ 3-33	
1916		
1917	@ 0-26	Ĺ
	@ 6-0	
	3-7	
	@ 7-0	
	24-0	
1930	20-0	W
1931	7-6	W
1932	@ 16-6	W
1933	26-3	W
1934	@ 7-2	W
1935	27-6	W
1936	27-6	W
1937	7-2	W
1938	@ 29-7	W
	21-0	
	@ 6-14	
1941	0-0	
1942	@ 0-26	
	6-13	
	@ 9-6	
1945	14-13	W
1946	@ 0-13	L
1947	0-7	L
1948	@ 7-21	L
1949	14-20	L
1950	@ 26-14	W
1951	22-6	W
1952	@ 6-12	L
1953	6-19	L
1954	@ 0-6	
1955	35-0	W
1956	@ 20-17	W
1957	0-20	L
1958	@ 21-10	W
1959	35-6	W
1960	@ 0-23	
1961	16-35	
1962	@ 30-7	

	SEUIES DESO	LI 9
1963 _	7-33	L
1964 _	@ 0-31	L
1965	42-14	W
	<u> </u>	
1967	14-10	W
1968	@ 24-14	
	21-17	
	@ 15-17	
	20-19	
	@ 21-25	
	9-14	
19/4 _	@ 14-26	L
1975 _	28-21	vv
1976 _	23-26	L
1977 _	@ 35-15	W
	14-21	
1979 _	@ 17-7	W
1980 _	24-28	L
	@ 28-41	
	24-16	
1983	@ 34-3	w
	45-24	
1985	@ 27-34	— 'i
	31-37	
	@ 30-16	
1988	21-10	vv
1000 _	21-10	vv
1989 _	@ 30-16	vv
1990 _	38-28	vv
	@ 38-28	
	12-29	
1993 _	@ 19-34	L
1994 _	27-25	W
1995 _	@ 33-28	W
1996 _	17-30	L
1997 _	@ 19-38	L
1998 _	12-14	L
	@ 21-42 <u></u>	
	37-0	
	RD (1-0-0)	
2014 _	48-14	W
SAN DII	EGO STATE (7-0-0)	
2005 _	@ 23-20 <u> </u>	W
2006 _	52-0	W
2007 _	@ 45-33	W
2008 _	41-7	W
2009 _	@ 55-12	W
2010	40-35	W
	@ 27-14	
SAN JO	SE STATE (1-1-0)	
1999	42-0	W
2000 _	42-0 @ 24-27	L
	CLARA (3-0-0)	
1934 _	@ 9-7	W
1935	@ 10-6	W
1936 _	@ 9-0	W
	O TEXAS 132ND (0-1-0)	
1917 _	/-17	

### **ALL-TIME SERIES RESULTS**

SMU (49-40-7)			1955	20-13	W
1915	_ 43-0	W	1956	@ 21-6	W
	48-3		1957	21-0	W
	21-0			@ 13-20	L
	0-1 (forfeit)		1959	19-0	W
1921	@ 13-6	W	1960	@ 13-0	W
	0-0		1961	28-28	Т
1923	@ 0-40	L	1962	<u> </u>	W
1924	0-6	L	1963	22-15	W
1926	_ @ 13-14	L	1964	17-6	W
1927	6-28	L	1965	10-7	W
	@ 15-6			0-21	
	_ 7-7		1967	@ 14-28	L
	@ 13-0		1968	14-21	L
	_ 0-0		1969	@ 17-19	L
	_ @ 8-0		1970	26-17≠	W
	_ 26-6		1971	@ 18-16	W
1934	_ @ 0-19	L	1972	22-35	L
1935	_ 14-20	L	1973	@ 19-21	L
1936	@ 0-0	Т	1974	13-33	L
	_ 3-0		1975	@ 13-28	L
	_ @ 20-7		1976	@ 14-34	L
	_ 7-14		1977	21-45	L
	_ @ 0-16		1978	@ 14-45	L
	_ 15-13			7-27	
	_ @ 14-6			@ 14-17	
	_ 0-20			9-20	
	_ @ 6-9			@ 13-16	
	_ 0-34		1983	17-21	L
	_ @ 13-30			@ 17-26	
1947	_ 19-19	T	1985	21-56	L
1948	_ @ 7-7	T	1986	@ 21-31	L
	_ 21-13		1989	28-10	W
	_ @ 27-13		1990	@ 42-21	W
1951	_ 13-2	W	1991	18-10	W
	_ @ 14-7			@ 9-21	
1953	_ 13-0	W		15-21	
1954	_ @ 6-21	L	1994	@ 35-14	W

### THE IRON SKILLET: TCU-SMU SERIES



During the post-World War II college football boom, the TCU and SMU student bodies created a traveling trophy called the Iron Skillet that was presented to the winner of the annual football game between the rivals. The tradition eventually died, and the skillet was lost. In 1993, the tradition was revived as SMU defeated TCU, 21-15. The skillet is presented to the winning team after each game.

#### **SERIES RECORDS**

All-Time Series: TCU leads 49-40-7 In Fort Worth: TCU leads 27-18-5 In Dallas: SMU leads 22-22-2 Largest TCU victory margin: 56 in 2014 Largest SMU victory margin: 40 in 1923

#### **TCU TEAM RECORDS**

First Downs: 31 in 2014 Total Offense: 720 in 2015 Yards Rushing: 307 in 2000 Yards Passing: 454 in 2015

#### **TCU INDIVIDUAL RECORDS**

Total Offense: 504, Trevone Boykin, 2015 Yards Rushing: 179, Andre Davis, 1994 Yards Passing: 454, Trevone Boykin, 2015 Pass Receptions: 12, Andre Davis, 1993

#### **MOST POINTS SCORED**

Most Points Scored – TCU: 62 in 2000 Most Points Scored – SMU: 56 in 1985 Most Points Scored – Combined: 93 in 2015 Consecutive TCU wins: 6 (1999-2004) Consecutive SMU wins: 14 (1973-1986)

#### **SMU TEAM RECORDS**

First Downs: 31 in 1985 Total Offense: 636 in 1985 Yards Rushing: 467 in 1985 Yards Passing: 372 in 1972

#### **SMU INDIVIDUAL RECORDS**

Total Yards: 330, Mike Livingston, 1967 Yards Rushing: 195, Paul Page, 1945 Yards Passing: 372, Dan Freiburger,1992 Pass Receptions: 11, Jeremy Johnson, 2013

1995	19-16	_ W
1996	@ 24-27	L
	21-18	
	_ @ 6-10	
1999	21-0	_ W
	_ @ 62-7 _ @ 38-10	
	_ @ 36-10 _ 17-6	
	@ 20-13	
2004	44-0	
2005	_ @ 10-21	L
	21-7	
	_ @ 48-7	
	39-14	
2010	_ @ 41-24 _ 33-40 (OT)	_ ٧٧
2012	_ 33-40 (01) _ @ 24-16	L
	_ <del>48-17</del>	
	@ 56-0	
2015	56-37	W
2016	@ 33-3	W
	A STATE (1-0-0)	
2016	59-41	_ W
0011711 DI 4111	3.8.5.(4.0.0)	
SOUTH PLAINS		14/
1944	_ 34-0	_ vv
SOUTHFAST O	KLAHOMA (1-0-0)	
	_ 20-0	W
		_
SOUTHEASTER	RN LOUISIANA (1-0-0	1)
2013	38-17	W
SOUTHERN MI	SS (4-2-0)	
1989	19-17	_ W
2000	_ 21-28*	L
2001	@ 14-12	_ W
2002	37-7	_ W
2003	_ @ 28-40 _ 42-17	L W
*Mobile Alabama	Bowl	_ ••
SOUTHWEST		
	)KLAHOMA (2-0-1)	
1911	@ 25-0	_ W
1911 1911	@ 25-0 @ 24-0	_ W
1911 1911	@ 25-0	_ W
1911 1911 1913	_ @ 25-0 _ @ 24-0 _ @ 0-0	_ W
1911 1911 1913 SOUTHWESTE	@ 25-0	_ W T
1911 1911 1913 SOUTHWESTE	_ @ 25-0 _ @ 24-0 _ @ 0-0	_ W T
1911 1911 1913 SOUTHWESTE 1916	@ 25-0	_ W T
1911	@ 25-0	_ W T
1911	@ 25-0 @ 24-0 @ 0-0 RN STATE (0-1-0) @ 13-41 RN (7-4-0) @ 14-5 @ 12-0	_ W T L
1911	@ 25-0 @ 24-0 @ 0-0 RN STATE (0-1-0) @ 13-41 RN (7-4-0) @ 14-5 @ 12-0 @ 3-25	_ W T L _ W _ W _ L
1911	@ 25-0	_ W T L _ W _ U _ L
1911	@ 25-0	_ W T L W L L W
1911	@ 25-0	_ W T L W L L W L
1911	@ 25-0 @ 24-0 @ 0-0 RN STATE (0-1-0) @ 13-41 RN (7-4-0) @ 14-5 @ 12-0 @ 3-25 @ 0-21 @ 20-0 @ 9-10	_ W T L _ W L _ L _ W L
1911	@ 25-0	_ W _ T _ L _ W _ L _ L _ W _ L _ W _ L _ W _ L _ W _ L _ W _ L _ W _ W
1911	@ 25-0 @ 24-0 @ 0-0  RN STATE (0-1-0) @ 13-41  RN (7-4-0) @ 14-5 @ 12-0 @ 3-25 @ 0-21 @ 20-0 @ 9-10 _ 21-0 _ 20-6 @ 14-6	_ W _ T _ L _ W _ L _ L _ W _ L _ W _ L _ W _ L _ W _ L _ W _ V _ W _ W _ W
1911	@ 25-0	_ W _ T _ L _ W _ L _ L _ W _ L _ W _ L _ W _ L _ W _ L _ W _ L _ W _ L _ W _ L _ W _ L _ W _ L _ W _ L _ W _ L _ W _ L _ W _ L
1911	@ 25-0	_ W _ T _ L _ W _ L _ L _ W _ L _ W _ L _ W _ L _ W _ L _ W _ L _ W _ L _ W _ L _ W _ L _ W _ L _ W _ L _ W _ L _ W _ L _ W _ L
1911	@ 25-0 @ 24-0 @ 0-0  RN STATE (0-1-0) @ 13-41  RN (7-4-0) @ 14-5 @ 12-0 @ 3-25 @ 0-21 @ 20-0 @ 9-10 _ 21-0 _ 20-6 @ 14-6 _ 0-10 _ 21-16 _ 21-16	_ W _ T _ L _ W _ W _ L _ L _ W _ L _ L _ W _ L _ L
1911	@ 25-0 @ 24-0 @ 0-0  RN STATE (0-1-0) @ 13-41  RN (7-4-0) @ 14-5 @ 12-0 @ 3-25 @ 0-21 @ 02-0 @ 9-10 _ 21-0 _ 20-6 @ 14-6 _ 0-10 _ 21-16 _ 0-0) _ @ 38-36	_ W _ T _ L _ W _ W _ L _ L _ W _ L _ L _ W _ L _ L
1911	@ 25-0 @ 24-0 @ 0-0  RN STATE (0-1-0) @ 13-41  RN (7-4-0) @ 14-5 @ 12-0 @ 3-25 @ 0-21 @ 20-0 @ 9-10 _ 21-0 _ 20-6 @ 14-6 _ 0-10 _ 21-16 _ 21-16	_ W _ T _ L _ W _ W _ L _ L _ W _ L _ L _ W _ L _ L
1911	@ 25-0 @ 24-0 @ 24-0 @ 0-0  RN STATE (0-1-0) @ 13-41  RN (7-4-0) @ 14-5 @ 12-0 @ 3-25 @ 0-21 @ 20-0 @ 9-10 21-0 20-6 @ 14-6 0-10 21-16  D-0) @ 38-36 _ 31-14	_ W _ T _ L _ W _ W _ L _ L _ W _ L _ L _ W _ L _ L
1911	@ 25-0	_ W _ T _ L _ W _ L _ L _ W _ L _ L _ W _ L _ L
1911	@ 25-0 @ 24-0 @ 24-0 @ 0-0  RN STATE (0-1-0) @ 13-41	_ W _ T _ L _ W _ V _ L _ L _ W _ W _ V _ W _ V _ W _ V _ W _ V _ W _ W
1911	@ 25-0	_ W _ T _ L _ W _ V _ L _ L _ W _ W _ V _ W _ V _ W _ V _ W _ V _ W _ W
1911	@ 25-0	_ W _ T _ L _ W _ V _ L _ V _ W _ V _ W _ W _ W _ W _ W _ W _ W
1911	@ 25-0	_ W _ T _ L _ W _ V _ L _ V _ W _ V _ W _ W _ W _ W _ W _ W _ W
1911	@ 25-0 @ 24-0 @ 24-0 @ 0-0  RN STATE (0-1-0) @ 13-41  RN (7-4-0) @ 14-5 @ 12-0 @ 3-25 @ 0-21 @ 20-0 @ 9-10 _ 21-0 _ 20-6 @ 14-6 _ 0-10 _ 21-16  D-0) @ 38-36 _ 31-14  JSTIN (2-0-0) _ 67-7 _ 70-7	_ W _ T _ L _ W _ V _ L _ V _ W _ V _ W _ W _ W _ W _ W _ W _ W
1911	@ 25-0	_ W _ T _ L _ W _ V _ L _ V _ W _ V _ W _ W _ W _ W _ W _ W _ W
1911	@ 25-0 @ 24-0 @ 24-0 @ 0-0  RN STATE (0-1-0) @ 13-41	_ W _ T _ L _ W _ W _ L _ L _ W _ W _ W _ W _ W
1911	@ 25-0	_ W _ T _ L _ W _ W _ L _ L _ W _ W _ W _ W _ W

TEMPLE (1-1		
1938	@ 28-6	W
1939	@ 11-13	L
TENNESSEE	(0-2-0)	
	@ 7-39	L
1976	@ 0-31	L
TENNESSEE	TECH (1-0-0)	10/
2010	62-7	VV
TEXAS (24-6	(2-1)	
1897	@ 10-18	L
1898	0-15	L
1898	@ 0-29	<u> </u>
1904	@ 0-40 @ 0-11	
1906	@ 0-22	
1908	@ 6-11	L
1909	@ 0-24	L
1912	@ 10-30	
1913	@ 0-72 @ 0-19	L
1924	0-13	L
1927	@ 0-0	Т
1928	0-6 @ 15-12	L
1929	@ 15-12 0-7	VV
1931	@ 0-10	L
1932	14-0	W
1933	@ 30-0	VV
1934	19-20	L
1935	@ 28-0 27-6	VV
1937	@ 14-0	w
1938	28-6	W
1939	@ 19-25	<u> </u>
1940	14-21 @ 14-7	L
1942	13-7	W
1943	@ 7-46 7-6	L
1944	7-6	W
1945	@ 0-20 14-0	L
1947	@ 0-20	vv
1948	7-14 @ 14-13	
1949	@ 14-13	W
1950	7-21 @ 21-32	
1952	7-14	
1953	@ 3-13	L
1954	34-35	L
1955	@ 47-20 46-0	W
1958		W
1959	@ 14-9	VV
1960	2-3 @ 6-0	L
1961	@ 6-0 0-14	vv
1963	@ 0-17	
1964	13-28	L
1965	@ 25-10	W
1966 1967	3-13 @ 24-17	L
1968	21-47	v
1969	@ 7-69	L
1970	0-58	L
1971	@ 0-31	
1972	0-27 @ 7-52	ˈ
	16-81	ī
1975	@ 11-27	L
1976	7-34	L
1977 1978	@ 14-44 0-41	
1979	@ 10-35	
1980	26-51	L
1981	@ 15-31	L
1982	21-38 @ 14-20	¦
1984	@ 14-20 23-44	
-	_	

TEMPI F (1-1-0)

W

W L

W

W

W

W

W

W

L

## HORNED FROGS

### **ALL-TIME SERIES RESULTS**

1985	T.) @ 0-20	
	16-45	
1987	@ 21-24	i
1988	21-30	i
1989	@ 17-31	i
1990	10-38	
1991	@ 0-32	i
1992	23-14	
1993	@ 3-24	i
1994	18-34	i
1995	<u> </u>	i
2007	<u> </u>	
2012	@ 20-13	
2013	7-30	i
2014	7-30 @ 48-10	V
2015	50-7	W
2016	<u> </u>	W
EXAS A&I	/I (29-56-7)	
1897	@ 30-6	W
1898	0-16	l
1902	0-22	I
1903	@ 6-14	l
1903	@ 0-16	ا
1903	0-11	I
1904	@ 0-29	l
1905	@ 0-20	l
1905	11-24	l
1906	@ 0-42	l
1906	0-22	<u> </u>
1907	@ 5-32	!
1908	10-13	l
1909	@ 0-0	
1910	@ 0-35	!
1910	6-23	l
1914	@ 0-40	l
1915	10-13	١
1919	0-48	l
1924	@ 0-28	1
1925	3-0	W
1926	@ 13-13 0-0	1
1927	0-0	1
1928	@ 6-0	W
1929	13-7	W
1930	@ 3-0	W
1931	6-0 @ 17-0	W
1932	@ 17-0	W
1933	13-7	W
1934	@ 13-0	W
1935	19-14	W
1936	@ 7-18 7-7 @ 34-6	l
1937	7-7	1
1938	@ 34-6	W
1939	6-20	[
1940	@ 7-21	l
1941	0-14	l
1942	@ 7-2	W
1943	0-13	l
1944	@ 13-7	W
1945	13-12	V
1946	@ 0-14 26-0	I
1947	26-0	W
1948	@ 27-14	W
1949	28-6	V
1950	@ 23-42 20-14	l
1951	20-14	V
1952	@ 7-7	7
1953	7-20	I
1954	@ 21-7	W
1955	16-19	I
1956	6-7	l
1957	0-7	l
1958	@ 24-8	W
1959	39-6	W
1960	@ 14-14	
1961	15-14	W
1962	@ 20-14	W
1963	14-14	1
1964	@ 14-9	
10CE	17-9	١٨.
1303		

	0-20	
	@ 7-27	
	16-6	
1970	@ 31-15	\
1971	14-3	
1972	@ 13-10	\
1973	16-35	
1974	@ 0-17	
1975	6-14	
	@ 10-59	
1977	23-52	
1978	@ 7-15	
1979	7-30	
1980	@ 10-13	
1981	7-37	
1982	<u> </u>	
1983	10-20	
1984	<u></u> @ 21-35	
1985	6-53	
1986	<u> </u>	
	24-42≠	
1988	<b></b> @ 0-18 <b></b>	
1989	7-44	
1990	@ 10-56 <u></u>	
1991	7-44	
1992	<b></b> @ 10-37 <b></b>	
1993	3-59	
1994	@ 17-34	
	6-38	
	9-28*	
*galleryfurn	ture.com Bowl	
XAS MIL	ITARY (1-0-0)	
1931	@ 40-0	1

1931	@ 40-0	 VV
TEXAS	STATE (1-0-0)	
2009	56-21	 W

2009	56-21	W
TEXAS TEC	:H (25-31-3)	
	28-16	W
1927	16-6	W
1928	16-6 28-6	w
1929	@ 22-0	W
1930	26-0	W
1936	@ 0-7	L
	<u>@</u> 6-13	
1943	20-40	L
1944	20-40 14-0	W
1945	@ 0-12	L
	19-6	
1951	@ 19-33	L
1955	@ 32-0	W
1956	@ 7-21 26-0	L
1958	26-0	W
1959	@ 14-8	W
1960	21-7	W
1961	@ 0-10	L
1962	35-13	W
1963	35-3	W
1964	10-25	L
1965	@ 24-28	L
1966	6-3	W
1967	16-0	W
1968	@ 14-31	L
1969	35-26	W
	@ 14-22	
1971	17-6	W
1972	@ 31-7	W
	10-24	
	@ 0-28	
	0-34	
	10-14	
1977	@ 17-49	<u> </u>
1978	17-27 @ 3-3	<u></u> _
1979	@ 3-3	!
	24-17	
	@ 39-39	
	14-16	
1983	@ 10-10	
1984	27-16	W
1985	@ 7-63	L

\_ 14-36 \_\_

1986 \_\_\_

1987	@ 35-36	L
1988	10-23	
1989	@ 7-37	L
1990	28-40	L
1991	@ 30-16	W
1992	28-31	L
	@ 21-49	L
1994		
1995	<u>@</u> 6-27	
2004	@ 35-70	
2006	12-3	W
2012	53-56 (30T)	L
2013	@ 10-20	L
2014	82-27	W
2015	@ 55-52	W
	24-27 (20T)	

TOBY'S BUSINESS COLLEGE (2-0-0)

1896 \_\_\_\_\_ 8-6 \_\_\_\_

1898	@ 41-0	W
TRINITY (1	6-4-3)	
1901	0-0	T
1902	0-28	L
	0-17	
	@ 0-30	
1905	6-0	W
1907	@ 27-0	W
1907	@ 6-5	W
1908	@ 11-10	W
1908	22-0	W
1910	18-6	W
1910	@ 9-0	W
1911	30-0	W
1912	<b></b> @ 48-13 <b></b>	W
1914	7-7	T
1915	@ 25-0	W
1916	35-0	W
1917	@ 20-6	W
	@ 7-0 <u></u>	
	<u> </u>	
	10.2	

TULANE (8-4-	U)	
1978	@ 13-7	W
1979	19-33	L
1985	30-13	W
1986	@ 48-31	W
1993	14-7	W
1994	@ 30-28	W
1995	16-11	W
1996	@ 7-35	l
2001	@ 22-48	l
2002	17-10	W
2003	@ 38-35	W
2004	31-35	١

@ 7-7

10-16

@ 47-0

1922

1923 1952

TULSA (14-5-0)	)	
1921	_ 16-0	W
1922	_ @ 0-21	L
1931	_ @ 0-13	L
	@ 14-12	
1935	_ @ 13-0	W
1936	@ 10-7	W
1937	20-13	W
1938	_ @ 21-0	W
1939	_ 16-0	W
1940	_ @ 0-7	L
1941	_ 6-0	W
1972	_ @ 35-9	W
1979	@ 24-17	W
1980	17-23	L
1996	_ @ 31-24	W
1997	_ 22-33	L
1998	@ 17-7	W
1999	_ 56-17	W

@ 17-3 \_

2000

UAB (1-2-0)	
2001	@ 17-38
2003	27-24
2004	@ 25-41
UC DAVIS (1-0-	n)
2006	46-13
UCLA (1-3-0) 1939 1942 1952 1961	@ 7-6 @ 0-14
UNLV (9-1-0) 1996	
1997	
	@ 41-18
1330	₩ +1-10

51-3

@ 25-10

34-10

@ 44-14

•	, ,	-	2000	_ @ 44-14	vv
	0-0		2009	_ 41-0	W
	0-28	L		@ 48-6	
	0-17	L		56-9	
	@ 0-30	L	2011	_ 00 0	
	6-0	_ W	HCC (2.2.0)		
	@ 27-0	W	USC (3-2-0)		
			1951	_ @ 26-28	L
	@ 6-5		1954	@ 20-7	W
	@ 11-10	W		_ @ 7-6	
	22-0	W			
	18-6	W		_ @ 0-51	
	@ 9-0		1998 *Sun Bowl	_ 28-19*	W
	30-0	W	Sull DUWI		
	<u> </u>	W	HCE (4.4.0)		
	7-7	T	USF (1-1-0)		
		W		_ @ 13-10	
	35-0	W	2004	_ 44-45 (20T)	L
	@ 20-6	W			
	<u> </u>	W	UTAH (3-5-0)		

1996 1997

2005

2005

2006

2007 2008

	20 20 (01/	
2006	@ 7-20	L
2007	20-27	L
2008	@ 10-13	L
2009	55-28	W
	@ 47-7	
UTAH STA	TE (2-0-1)	
1981	13-13	T
1982	24-9	W
1984	@ 62-18	W
UT ARLING	STON (6-2-0)	
1970	31-7	W
1971	42-0	W
1072	38_1/	۱۸/

@ 7-21

23-20 (OT)

18-32

1970	 31-7 _	 W
1971	 42-0 _	 W
1972	 38-14	 W
1973	 49-13	 W
1974	 12-3 _	 W
1975	 7-24 _	 L
1979	 14-21	 L
1981	 38-16	 W

1965	12-13*	L
1996	18-0	W
1997	@ 17-24	L
1999	52-24	W
2000	47-14	W
*Sun Bowl		

VAND	ERBILT (3-1-0)	
1995	@ 16-3	W
1997	@ 16-40	L
1998	19-16 (20T)_	W
2003	30-14	W

## **ALL-TIME SERIES RESULTS**

100/	<b>2-1-0)</b> 10-20*	ı
2000	30-14	ı
	30-14 27-7	
*Independe		v
WAKE FOR	EST (1-0-0)	
1952	27-9	W
WASHING	ΓΟΝ (0-1-0)	
1971	@ 26-44	l
	ΓΟΝ STATE (1-1-0)	
1953	@ 21-7	V
1990	3-21	I
WESTERN	MICHIGAN (0-0-1)	
1992	17-17	1
WEST TEXA	AS STATE (1-0-0)	
1921	30-0	W
MEST VIDO	GINIA (3-3-0)	
		1
2012	@ 39-38 (20T)	V
	27-30 (OT)	
2014	@ 31-30	V
2015	40-10	V
2016	@10-34	I
*Bluebonne	t Bowl	
wisconsi		
1970	@ 14-14	1
2010	21-19*	W
*Rose Bowl		
WYOMING		
	27-34	
2005	@ 28-14	W
2006	26-3	V
2007	@ 21-24	
2008	54-7	V
	@ 45-10	
2010	45-0	
	31-20	W
2011	31-20	
111 AMBUI	LANCE (1-0-0) @ 6-0	

## YEAR-BY-YEAR RESULTS

1000 (1.1.1)			4000 (0.5)		4040 (0.4.0.4.0.718.8)		4000 /0.4.0.0 TIAA OUAAADION	۵۱
<b>1896</b> — (1-1-1) Coach: none			<b>1906 — (2-5)</b> Coach: E. J. Hyde		<b>1913</b> — <b>(3-1-2, 1-0 TIAA)</b> Coach: Fred Cahoon		1920 — (9-1, 3-0 TIAA CHAMPION) Coach: W. L. Driver	S)
Toby's Business College	W	8-6	10/06 Fort Worth University L	0-6	at SW Oklahoma T	0-0	10/02 Southeast Oklahoma W	20-0
at Houston Heavyweights Houston Heavyweights	L T	0-22 0-0	10/13 at Texas L 10/20 at Daniel Baker L	0-22 0-4	Dallas T at Howard Payne* W	0-0 6-0	10/09 Austin College* W 10/16 at Arkansas W	9-7 19-2
Trouston rieavyweights	'	0-0	10/27 at Texas A&M L	0-42	at Burleson College W	25-0	10/23 at Trinity W	20-7
			11/10 Texas A&M L	0-22	at North Texas State W	13-0	10/30 Phillips W	3-0
1897 – (3-1)			11/17 Deaf & Dumb Institute W 11/29 Fort Worth University W	17-6 9-6	at Dallas L	0-6	11/06 Missouri Osteopaths W 11/13 at Baylor W	19-3 21-9
Coach: Joe J. Field at East Dallas	W	6-0	11/25 Tote World Office Step	0.0	* - Texas Intercollegiate Athletic Association game		11/20 Southwestern* W	21-16
at Texas	L	10-18			1914 – (4-4-2, 2-2 TIAA)		11/27 Hardin-Simmons* W	31-2
at Texas A&M at Ft. Worth University	W	30-6 32-0	<b>1907</b> — <b>(4-2-2)</b> Coach: E. J. Hyde		Coach: S. A. Boles		Fort Worth Dixie Classic (Fort Worth, 1 01/01 vs. Centre College L	7-63
at Ft. Worth Onliversity	VV	32-0	09/28 at Fort Worth University T	0-0	09/26 North Texas State W 10/03 at Southwestern* L	40-0 9-10	* - Texas Intercollegiate Athletic Association game	
			10/05 at Baylor T	6-6	10/10 Okla. School of Mines W	20-0	1921 – (6-3-1, 0-1 TIAA)	
1898 – (1-3-1)			10/12 at Austin College W 10/19 at Trinity W	27-0 27-0	10/17 at Texas A&M L	0-40	Coach: W. L. Driver	
Coach: James Morrison Texas	L	0-15	10/26 at Baylor W	11-10	10/24 at Rice T 11/07 at Baylor L	0-0 14-28	09/24 West Texas State W 10/01 at Hardin-Simmons* L	30-0 7-10
at Toby's Business Coll.	W	41-0	11/05 at Texas A&M L	5-32	11/14 Austin College* W	13-0	10/08 at Oklahoma A&M L	21-28
Ft. Worth University	Ţ	0-0	11/16 at Trinity W 11/23 at Baylor L	6-5 8-16	11/21 at Daniel Baker* L 11/26 at Howard Pavne* W	0-33	10/15 Trinity W	19-3
at Texas Texas A&M	L	0-29 0-16	11/20 01/20/10	0.10	11/26 at Howard Payne* W 12/05 Trinity T	14-0 7-7	10/21 Tulsa W 10/29 at Phillips University T	16-0 0-0
70/40 / 104/11	-	0.0	(2.2)		* - Texas Intercollegiate Athletic Association game		11/05 Missouri Osteopaths W	7-0
(2.2.4)			<b>1908 — (6-3)</b> Coach: J.R. Langley				11/12 at SMU W	13-6
<b>1899</b> — ( <b>0-0-1</b> ) Coach: none			09/26 Deaf & Dumb Institute W	59-0	1915 – (4-5, 2-0 TIAA)		11/19 Haskell L 11/24 Arkansas W	0-14 19-14
at Baylor	T	0-0	10/03 Baylor W	15-0	Coach: E. Y. Freeland 10/02 at Texas L	0-72	* - Texas Intercollegiate Athletic Association game	
,			10/10 at Texas L 10/17 at Trinity W	6-11 11-10	10/08 SMU W	43-0	1922 – (2-5-3, 0-3-1 TIAA)	
4000 NO CARACO DI AVED			10/17 at Finity W 10/24 Baylor W	10-6	10/16 Texas A&M L 10/23 at Austin College* W	10-13 28-0	Coach: John McKnight	
1900 – NO GAMES PLAYED	,		10/31 Texas A&M L	10-13	10/23 at Austin College* W 10/30 at Rice L	3-33	09/23 at Dallas W	21-6
			11/07 Trinity W 11/14 at Southwestern W	22-0 14-5	11/06 at Trinity W	25-0	10/07 Daniel Baker* L 10/14 at Austin College* L	13-21 7-20
1901 – (1-2-1)			11/26 Baylor L	8-23	11/13 Southwestern* W 11/16 Oklahoma A&M L	21-0 0-13	10/21 Howard Payne* L	14-26
Coach: none		0.00			11/25 at Baylor L	0-13	10/28 at Tulsa L 10/30 at Hardin-Simmons* T	0-21 7-7
Baylor Trinity	L T	0-36 0-0	1909 – (5-2-1, 2-0 TIAA)		* - Texas Intercollegiate Athletic Association game		11/11 Oklahoma A&M W	22-14
Baylor	L	0-42	Coach: J.R. Langley		(		11/18 at Trinity T	7-7
Taylor	W	5-0	10/09 at Polytechnic W	42-0	<b>1916</b> — <b>(6-2-1, 3-0 TIAA)</b> Coach: Milton Daniel		11/30 at Kansas State L 12/02 SMU T	0-45 0-0
			10/16 at Texas A&M T 10/23 at Baylor W	0-0 9-0	09/30 at Meridian W	7-0	* - Texas Intercollegiate Athletic Association game	0 0
1902 — (0-5-1)			10/30 at Texas L	0-24	10/07 Austin College* W	28-2	1923 – (4-5; 2-1 SWC)	
Coach: H. E. Hildebrand		0.00	11/06 at Austin College* W	18-3	10/14 at SMU W 10/27 Rice T	48-3 7-7	Coach: Madison A. Bell	
Trinity University at Baylor	L T	0-28 0-0	11/13 at Baylor W 11/20 at Southwestern* W	11-0 12-0	11/04 Trinity W	35-0	10/06 at Oklahoma A&M* W	7-6
Texas A&M	Ĺ	0-22	11/25 at Baylor L	3-6	11/11 at Southwestern State L	13-41	10/13 Hardin-Simmons W 10/20 Daniel Baker W	16-0 47-6
Baylor	L	0-6	* - Texas Intercollegiate Athletic Association game		11/18 at Daniel Baker* W 11/25 at Howard Payne* W	23-0 42-0	10/27 Centenary L	0-23
at Trinity Baylor	L	0-17 0-20	4040 (0.04.0.4.715.5)		11/30 Baylor L	14-32	11/04 at SMU* L 11/10 Austin College L	0-40 0-26
			1910 — (2-6-1, 0-1 TIAA) Coach: Kemp Lewis		* - Texas Intercollegiate Athletic Association game		11/10 Austin College L 11/17 at Howard Payne L	7-20
4000 (0.7)			10/01 Polytechnic T	6-6	4047 (0.0.0.0.714.4)		11/24 Trinity L	10-16
<b>1903</b> — <b>(0-7)</b> Coach: none			10/08 at Texas A&M L	0-35	<b>1917</b> — <b>(8-2, 2-0 TIAA)</b> Coach: Milton Daniel		11/29 at Rice* W	6-0
10/03 Baylor	L	0-14	10/15 at Southwestern* L 10/22 at Baylor L	3-25 0-52	09/29 Meridian W	20-0	* - Southwest Conference game	
10/10 Texas A&M	L	0-11	10/29 Trinity W	18-6	10/06 First Texas Artillery W	14-7	<b>1924</b> — <b>(4-5; 1-5 SWC)</b> Coach: Madison A. Bell	
10/17 at Daniel Baker 10/24 at Trinity	L	5-10 0-30	11/05 Texas A&M L 11/12 at Trinity W	6-23 9-0	10/13 at Rice L 10/20 SMU W	0-26 21-0	09/27 East Texas State W	43-0
10/31 Baylor	Ĺ	0-5	11/12 at 11111ty W 11/19 Baylor L	3-10	10/27 at Trinity W	20-6	10/04 Daniel Baker W	13-12
11/14 at Texas A&M 11/28 at Texas A&M	L	0-16 6-14	12/03 Epworth L	0-30	11/03 Southwestern* W 11/10 at Austin College* W	20-6 59-0	10/11 Oklahoma A&M* W 10/18 at Hardin-Simmons W	17-10 7-0
11/28 at Texas A&M		0-14	* - Texas Intercollegiate Athletic Association game		11/10 at Austin College* W 11/17 2nd TX 132nd Infantry L	7-14	10/25 Rice* L	3-7
			1911 – (4-5, 0-3 TIAA)		11/24 at 111 Ambulance W	6-0	11/01 SMU* L 11/07 at Texas A&M* L	0-6 0-28
1904 – (1-4-1)			Coach: Henry W. Lever		11/29 Baylor W	34-0	11/15 Texas* L	0-26
Coach: C.E. Cronk 10/01 Baylor	Т	0-0	Trinity W	30-0	* - Texas Intercollegiate Athletic Association game		11/27 Arkansas* L	0-20
10/08 at Texas	L	0-40	at Southwestern* L at Austin College* L	0-21 0-39	1918 – (4-3, 2-0 TIAA)		* - Southwest Conference game	
10/15 at Fort Worth University 10/22 at Texas A&M	L	0-4 0-29	at Baylor L	0-12	Coach: E. M. Tipton	2.40	1925 – (7-1-1; 2-1-1 SWC)	
10/29 Baylor	Ĺ	0-23	Austin College* L	8-18	09/28 at Texas L 10/05 Carruthers Field L	0-19 6-7	Coach: Madison A. Bell East Texas State W	31-0
11/24 at Baylor	W	5-0	Polytechnic L FW Central High W	3-16 24-0	at SMU (forfeit) L	0-1	Daniel Baker W	12-0
			at SW Oklahoma W	25-0	10/19 at Southwestern* W 11/02 North Texas State W	14-6 39-0	10/13 Baylor*1 T Hardin Simmons W	7-7 28-16
1905 — (4-4)			at SW Oklahoma W	24-0	11/02 North Texas State W 11/09 Austin College* W	25-0	10/24 at Oklahoma A&M* L	7-22
Coach: E. J. Hyde			* - Texas Intercollegiate Athletic Association game		11/28 at Baylor W	12-7	10/31 Abilene Christian W	21-9
09/23 Baylor	W	16-0	1912 – (8-1, 3-0 TIAA)		* - Texas Intercollegiate Athletic Association game		11/07 Texas A&M* W 11/14 Arkansas* W	3-0 3-0
09/30 at Texas A&M 10/07 at Texas	L	0-20 0-11	Coach: W. T. Stewart				Austin College W	21-0
10/14 at Austin College	W	21-0	at Britten Training School W	16-0 10-30	1919 – (1-7, 0-2 TIAA)		* - Southwest Conference game	
10/21 Trinity 10/28 Baylor	W L	6-0 6-10	at Texas L at Southwestern* W	10-30 20-0	Coach: T. D. Hackney		1 - Dallas	
11/04 Texas A&M	L	11-24	Baylor W	22-0	10/04 North Texas State L 10/11 at Decatur Baptist L	6-14 0-20	1926 – (6-1-2; 1-1-2 SWC)	
11/11 Baylor	W	17-0	at Austin College* W Polytechnic W	7-0 33-3	10/11 at Decatur Baptist L 10/18 Oklahoma A&M L	0-20 7-14	Coach: Madison A. Bell Daniel Baker W	5-3
			Howard Payne* W	53-3 53-0	10/25 Southwestern* L	0-10	Centenary W	24-14
			at Trinity W	48-13	11/01 at Trinity W 11/08 Texas A&M L	7-0 0-48	10/12 Baylor*1 T	7-7
			Polytechnic W	21-7	11/15 at Austin College* L	0-48 0-6	Austin College W Oklahoma A&M W	7-0 3-0
			* - Texas Intercollegiate Athletic Association game		11/27 Baylor L	0-7	Texas Tech W	28-16
					* - Texas Intercollegiate Athletic Association game		11/05 at Texas A&M* T 11/13 at Arkansas* W	13-13 10-7
							11/25 at SMU* L	13-14
							* - Southwest Conference game	
							1 - Dallas	

## YEAR-BY-YEAR RESULTS

1927 – (4-3-2; 1-2-2 SWC)	1933 – (10-1-1; 5-1 SWC)		1938 – (11-0; 6-0 SWC CHAMPIONS/	1944 – (7-3-1; 3-1-1 SWC CHAMPIONS)
Coach: Madison A. Bell	Coach: Francis A. Schmidt		NATIONAL CHAMPS)	Coach: Dutch Meyer
09/24 Daniel Baker W 27		W 33-0	Coach: Dutch Meyer	09/23 vs. Kansas¹ W 7-0
10/01 at Texas* T 0 10/08 Texas Tech W 16		W 28-6 W 13-0	09/24 Centenary W 13-	10/07 A-lineare T C.C.
10/15 Austin College W 20-1		W 0-13	10/01 Arkansas* W 21-1	10/01 -+ T A 9 M
10/22 Texas A&M* T 0		W 20-0	10/08 at Temple W 28- 10/15 at Texas A&M* W 34-	10/20 Oklahama? I 10.24
10/29 at Baylor* W 14		W 13-7	10/15 at Texas A&M* W 34- 10/22 (7) at Marquette W 21-	11/04 -+ Ch-+h AAF W 10.7
11/05 Arkansas* L 3-1		T 0-0	10/29 (4) Baylor* W 39-	7 11/11 Texas Tech W 14-0
11/11 at Centenary L 3		L 0-7	11/05 (2) at Tulsa W 21-	11/18 Texas W 7-6
11/24 SMU* L 6-2		W 19-7 W 30-0	11/12 (1) Texas* W 28-	
* - Southwest Conference game		W 26-3	11/19 (2) at Rice* W 29-	Cotton Dovid (Dellas)
		W 26-6	11/26 (2) at SMU* W 20- Sugar Bowl (New Orleans)	01/01 vs. Oklahoma A&M L 0-34
1928 – (8-2; 3-2 SWC)	* - Southwest Conference game		01/02 (1) vs. Carnegie Tech W 15-	* Courth-west Conference
Coach: Madison A. Bell			.,,	1 - Kansas City, Mo.
09/22         East Texas State         W         21           09/29         Daniel Baker         W         21			* - Southwest Conference game	2 - Oklahoma City, Okla.
10/06 at Hardin-Simmons W 19			1939 – (3-7: 1-5 SWC)	4045 (5.5.0.00140)
10/13 Austin College W 21		W 33-7	Coach: Dutch Meyer	1945 – (5-5; 3-3 SWC)
10/20 at Texas A&M* W 6		W 27-0	09/29 at #7 UCLA L 2-	Coach: Dutch Meyer 6 09/22 vs. Kansas¹ W 18-0
10/27 Texas Tech W 28		L 10-24	10/07 at Arkansas* L 13-1	
11/03 Baylor* L 6		W 14-12	10/14 at Temple L 11-1	
11/10 at Rice* W 7- 11/17 Texas* L 0		W 13-0 L 0-13	10/21 #1Texas A&M* L 6-2	
11/29 at SMU* W 15		W 34-12	10/28 at Centenary W 21-	_ 10/27 Oktanoma AGM
* - Southwest Conference game		W 7-0	11/04 at Baylor* L 0-2 11/11 Tulsa W 16-	11,00 at oldariona
- Southwest conference game		L 19-20	11/18 at Texas* L 19-2	
1929 – (9-0-1: 4-0-1 SWC CHAMPIONS)	· · · · · · · · · · · · · · · · · · ·	W 7-2	11/25 Rice* W 21-	
Coach: Francis A. Schmidt		L 0-19	12/02 SMU* L 7-1	
09/28 Daniel Baker W 61	)	W 9-7	* - Southwest Conference game	* - Southwest Conference game
10/05 at Hardin-Simmons W 20	* - Southwest Conference game		<u>,                                    </u>	1- Kansas City, Mo.
10/12 at Centenary W 28			1940 – (3-7; 2-4 SWC)	
10/19 Texas A&M* W 13 10/26 at Texas Tech W 22	· · ·		Coach: Dutch Meyer	1946 – (2-7-1; 2-4 SWC)
10/26 at Texas Tech W 22 11/02 North Texas State W 25	INATIONAL CHANNITONS		09/28 Centenary W 41-	
11/09 Rice* W 24	Coacii. Dutcii ivieyei	14/ 41.0	10/06 Arkansas* W 20-	
11/16 at Texas* W 15-	03/21 Howard ayrie	W 41-0 W 28-11	10/12 at North Carolina L 14-2 10/19 at #6 Texas A&M* L 7-2	117.11
11/23 at Baylor* W 34		W 13-7	10/26 at Tulsa L 0-	
11/30 SMU* T 7		W 13-0	11/02 Baylor* W 14-1	
* - Southwest Conference game		W 19-14	11/09 at Detroit L 0-	3 10/26 vs. Oklahoma A&M <sup>2</sup> L 6-7
_		W 27-7	11/16 Texas* L 14-2	
1930 – (9-2-1; 4-2 SWC)		W 28-0	11/23 at Rice* L 6-1	
Coach: Francis A. Schmidt	11/10 -+ T*	W 14-0 W 28-0	11/30 at #16 SMU* L 0-1	6 11/23 at Rice* L 0-13 11/30 at SMU* L 13-30
09/19 at North Texas State W 47	11/22 Pinn*	W 28-0 W 27-6	* - Southwest Conference game	* - Southwest Conference game
09/20 East Texas State W 40	11/20 CMII*	L 14-20		1 - Kansas City, Mo.
09/27 Austin College W 33 10/04 at Hardin-Simmons T 0	12/07 Conto Clorol	W 10-6	1941 – (7-3-1; 4-1-1 SWC)	2 - Oklahoma City, Okla.
10/11 Arkansas* W 40			Coach: Dutch Meyer	
10/18 at Texas A&M* W 3		W 3-2	09/27 Tulsa W 6- 10/04 at Arkansas* W 9-	1347 - (4-3-2, 2-3-1 0440)
10/25 Texas Tech W 26	* - Southwest Conference game		10/04 at Arkansas W 5- 10/11 at Indiana W 20-1	Loacii. Dutcii ivieyei
11/01 Abilene Christian W 62			10/18 #9 Texas A&M* L 0-1	
11/08 Rice* W 20			10/25 Fordham <sup>1</sup> L 14-2	
11/15 Texas* L 0 11/22 Baylor* L 14-3	1330 - (3-2-2, 4-1-1 3446)		11/01 at Baylor* W 23-1	2 10/11 at Miami (Fla.) W 19-6
11/29 at SMU* W 13	Coacii. Dutcii ivieyei	144 0.0	11/08 Centenary W 35-	
* - Southwest Conference game	03/10 at Howard Layle	W 6-0 L 0-7	11/15 at #1 Texas* W 14 11/22 (19) Rice* T 0-	n 10/20 at Okiailoilia VV 20-7
- Southwest conference game		W 18-14	11/29 SMU* W 15-1	11/UI at Dayiui VV 14-7
1931 – (9-2-1; 4-1-1 SWC)		W 10-7	Orange Bowl (Miami)	<sup>3</sup> 11/15 at #7 Texas* L 0-20 11/22 Rice* L 0-7
Coach: Francis A. Schmidt	10/17 at Texas A&M*	L 7-18	01/01 vs. Georgia L 26-4	0 11/29 #3 SMU* T 19-19
09/18 at Texas Military W 40		T 0-0	* - Southwest Conference game	Delta Bowl (Memphis, Tenn.)
09/19 North Texas State W 33	10/31 Baylor*	W 28-0	1 - New York	01/01 vs. #13 Ole Miss L 9-13
09/26 LSU W 3	11/14 /10\ Cantanani	W 27-6 W 26-0		* - Southwest Conference game
10/03 at Tulsa L 0-1	11/01 /10\ -+ D:*	W 13-0	1942 – (7-3; 4-2 SWC)	1 - Kansas City, Mo.
10/10 Austin College W 38 10/17 Texas A&M* W 6	11/28 at SMU*	T 0-0	Coach: Dutch Meyer	1049 /4 E 1: 1 4 4 CMC)
10/17 Texas Adviv W 6	12/12 (16) Santa Clara <sup>2</sup>	W 9-0	09/25 at #13 UCLA (13) W 7- 10/03 Arkansas* W 13-	
10/31 at Arkansas* W 7-	Cotton Bowl (Dallas)	W 40.0	10/03 Arkansas* W 13- 10/10 Kansas W 41-	
11/07 Rice* W 7	) '''	W 16-6	10/17 (17) at #9 Texas A&M* W 7-	
11/14 at Texas* L 0-1			10/24 (12) at Pensacola NAS W 21-	0 10/02 Arkansas* L 14-27
11/21 at Baylor* W 19			10/31 (9) Baylor* L 7-1	
11/28 SMU* T 0	2 - San Francisco		11/07 at Texas Tech L 6-1	
* - Southwest Conference game	1937 – (4-4-2; 3-1-2 SWC)		11/14 #8 Texas* W 13-	
	Coach: Dutch Meyer		11/21 (18) at Rice* L 0-2 11/28 at SMU* W 14	
1932 – (10-0-1; 6-0 SWC CHAMPIONS)		L 0-14		11/20 at Rice* L 7-14
Coach: Francis A. Schmidt	10/02 at Arkansas*	T 7-7	* - Southwest Conference game	11/27 at #10 SMU* T 7-7
09/17 North Texas State W 14	10/00 10/00	W 20-13	10/13 _ /2_6· 1_ / S\MC\	* - Southwest Conference game
09/24 at LSU T 3 10/01 Daniel Baker W 55	10/10 TOXES FIGURE	T 7-7	1943 — (2-6; 1-4 SWC) Coach: Dutch Meyer	
10/01 Daillei Bakei W 35 10/08 Arkansas* W 34-	10/23 attorunani	L 6-7	10/02 Arkansas*1 W 13-	1949 – (6-3-1; 3-3 SWC)
10/15 at Texas A&M* W 17	10/30 at #3 Daylol	L 0-6 L 9-10	10/16 Texas A&M* L 0-1	Coach: Dutch Meyer
10/22 Austin College W 68	11/13 at Texas*	W 14-0	10/23 vs. Oklahoma A&M <sup>2</sup> W 25	0 09/17 at Kansas W 28-0
10/29 Baylor* W 27	11/20 Rice*	W 7-2	10/30 at LSU L 0-1	10/01 o+ Arkonoco* I 7.27
11/04 at Hardin-Simmons W 27-		W 3-0	11/06 Texas Tech L 20-4 11/13 at #16 Texas* L 7-4	10/00 ot Indiana W 12.6
11/11 Texas* W 14 11/19 at Rice* W 16			11/13 at #16 Texas* L 7-4 11/20 Rice* L 6-1	10/15 Texas A&M* W 28-6
11/19 at Nice" W 16 11/26 at SMU* W 8	· -		11/20 Rice" L 0-1 11/27 SMU* L 0-2	n 10/22 UIE IVIISS VV 33-2/
			* - Southwest Conference game	10/29 at #10 Baylor* L 14-40
* - Southwest Conference game			* - Southwest Conference game  1 - Little Rock, Ark.	11/12 at #13 Texas* W 14-13 11/19 Rice* L 14-20
			2 - Oklahoma City, Okla.	11/15 NICE L 14-20 11/26 SMU* W 21-13

\* - Southwest Conference game

## YEAR-BY-YEAR RESULTS

<b>1950</b> — <b>(5-5; 3-3 SWC)</b> Coach: Dutch Meyer		1956 — (8-3; 5-1 SWC) Coach: Abe Martin	1962 — (6-4; 5-2 SWC) Coach: Abe Martin	1968 — (3-7; 2-5 SWC) Coach: Fred Taylor
09/23 at Kansas 09/30 at Oklahoma A&M 10/07 Arkansas* 10/14 Texas Tech 10/21 at Texas A&M* 10/28 at 0le Miss 11/04 Baylor* 11/18 #6 Texas*	W 14-7 L 7-18 W 13-6 W 19-6 L 23-42 L 7-19 L 14-20 L 7-21	09/23	09/22         at Kansas         W         6-3         35,000           09/29         at Miami (Fla.)         L         20-21         51,251           10/06         #15 Arkansas*         L         14-42         42,536           10/13         Texas Tech*         W         35-13         22,000           10/20         at Texas A&M*         W         20-14         23,000           11/03         Baylor*         W         28-26         20,000           11/17         #5 Texas*         L         0-14         43,392	09/21   at Georgia Tech   L   7-17   43,273   09/28   lowa   W   28-17   25,000   10/05   #20 Arkansas*   L   7-17   10/12   SMU*   L   14-21   31,542   10/19   at Texas A&M*   L   7-27   10/26   at #18 LSU   L   7-10   66,000   11/02   Baylor*   W   47-14   23,078   11/09   at Texas Tech*   L   14-31   40,140
11/25 at Rice* 12/02 at SMU*  * - Southwest Conference game	W 26-14 W 27-13	11/24 (18) at Rice* W 20-17 12/01 (14) at SMU* W 21-6 32,500 Cotton Bowl (Dallas) 01/01 (14) vs. #8 Syracuse W 28-27 68,000	11/24 at Rice* W 30-7 12/01 at SMU* W 14-9 15,400  * - Southwest Conference game	11/16 #8 Texas* L 21-47 40,000 11/23 at Rice* W 24-14 18,000 *- Southwest Conference game
1951 – (6-5; 5-1 SWC CHAN	(IPIONS)	* - Southwest Conference game	1963 – (4-5-1; 2-4-1 SWC)	1969 – (4-6; 4-3 SWC)
Coach: Dutch Meyer  09/22 Kansas  10/02 Arkansas**  10/03 Arkansas**  10/13 at Texas Tech  10/20 Texas A&M*  10/27 at USC  11/03 at #8 Baylor*  11/17 at #15 Texas*  11/24 Rice*	L 13-27 W 28-7 W 17-7 L 19-33 W 20-14 L 26-28 W 20-7 L 21-32 W 22-6	1957 — (5-4-1; 2-4 SWC) Coach: Abe Martin 09/21 Kansas T 13-13 20,000 09/28 at Ohio State W 18-14 81,784 10/05 (18) Arkansas*1 L 7-20 37,000 10/12 Alabama W 28-0 20,000 10/19 #1Texas A&M* L 0-7 47,000 10/26 at Marquette W 26-7 10,925 11/02 at Baylor* W 19-6 30,000	Coach: Abe Martin           09/21         Kansas         W         10-3         28,000           09/28         at Florida State         W         13-0         16,000           10/05         at #12 Arkansas*         L         3-18         32,000           10/12         at Texas Tech*         W         35-3         31,500           10/19         Texas A&M*         T         14-14         37,372           11/02         at Baylor*         L         13-32         36,000           11/09         at LSU         L         14-28         67,000           11/16         at #1Texas*         L         0-17         58,000           11/30         SMU*         W         22-15         19,294	Coach: Fred Taylor         09/20 #18 Purdue         L         35-42 25,000         25,000           09/27 at 0hio State         L         0-62 86,412         10/04 86,412         10/04 16,000         10/10
12/01 SMU*  Cotton Bowl (Dallas)	W 13-2	11/16 (17) at Texas* L 2-14 30,000 11/23 Rice* L 0-20 20,000	12/07 Rice* L 7-33 13,000	11/22 Rice* W 21-17
01/01 vs. Kentucky  * - Southwest Conference game	L 7-20	11/30 SMU* W 21-0 25,000  * - Southwest Conference game	* - Southwest Conference game	* - Southwest Conference game
1 - Little Rock, Ark.  1952 — (4-4-2; 2-2-2 SWC) Coach: Dutch Meyer 09/20 (9) at #17 Kansa 09/27 at #6 UCLA 10/04 Arkansas* 10/11 at Trinity 10/18 at Texas A&M* 11/01 Baylor* 11/08 Wake Forest 11/15 #9 Texas* 11/22 at Rice* 11/29 at SMU*	L 0-13 L 0-14 W 13-7 W 47-0 T 7-7 T 20-20 W 27-9 L 7-14 L 6-12 W 14-7	1- Little Rock, Ark.  1958 — (8-2-1; 5-1 SWC CHAMPIONS) Coach: Abe Martin 09/20 (8) at Kansas W 42-0 20,000 09/27 (6) at lowa L 0-17 54,500 10/04 Arkansas* W 12-7 25,000 10/11 Texas Tech W 26-0 22,000 10/18 (20) at Texas A&M* W 24-8 26,500 11/101 (18) Baylor* W 22-0 11/08 (11) Marquette W 36-8 11/15 (9) #16 Texas* W 21-10 55,000 11/22 (7) at Rice* W 21-10 55,000 11/29 (7) at #18 SMU* L 13-20 49,000	1964 — (4-6; 3-4 SWC) Coach: Abe Martin 09/19 at Kansas L 3-7 38,000 09/26 Florida State L 0-10 20,000 10/03 #11Arkansas* L 6-29 20,000 10/10 Texas Tech* L 10-25 23,902 10/17 at Texas A&M* W 14-9 21,500 10/24 Clemson W 14-10 14,154 10/31 Baylor* W 17-14 22,119 11/14 #5 Texas* L 13-28 36,000 11/21 at Rice* L 0-31 25,000 11/28 at SMU* W 17-6 12,000 *- Southwest Conference game	1970 — (4-6-1; 3-4 SWC)  Coach: Fred Taylor  09/12 UTA W 31-7 25,427  09/19 at Purdue L 0-15 65,808  09/26 at Wisconsin T 14-14 61,359  10/03 #11 Arkansas* L 14-49 39,136  10/10 at Oklahoma State L 20-34 24,500  10/17 at Texas A&M* W 31-15 29,250  10/31 Baylor* W 24-17 21,817  11/07 at #19 Texas Tech* L 14-22 40,100  11/14 #2 Texas* L 0-58 40,179  11/21 at Rice* L 15-17 18,000  11/28 SMU* W 26-17 17,118  * - Southwest Conference game
*- Southwest Conference game  1953 — (3-7; 1-5 SWC) Coach: Abe Martin 09/19 Kansas 10/03 at Arkansas* 10/10 at Michigan State	W 13-0 L 6-13 L 19-26	Cotton Bowl (Dallas) 01/01 (10) vs. Air Force T 0-0 75,504 * - Southwest Conference game  1959 — (8-3; 5-1 SWC CO-CHAMPIONS) Coach: Abe Martin 09/19 (13) Kansas W 14-7 25,000	1965 - (6-5; 5-2 SWC)  Coach: Abe Martin  99/18	1971 — (6-4-1; 5-2 SWC) Coaches: Jim Pittman/Billy Tohill 09/18 UTA W 42-0 20,868 09/25 at Washington L 26-44 59,900 10/02 at #18 Arkansas* L 15-49 10/09 Oklahoma State T 14-14 21,232 10/16 Texas A&M* W 14-3 31,190
10/17 Texas A&M* 10/24 at Penn State 10/31 at #3 Baylor* 11/07 at Washington State 11/13 at #10 Texas* 11/21 Rice* 11/28 SMU* * - Southwest Conference game	L 7-20 L 21-27 L 7-25 W 21-7 L 3-13 L 6-19 W 13-0	09/26 (9) at LSU L 0-10 67,000 10/03 at Arkansas* L 0-3 21,000 10/10 at Texas Tech W 14-8 23,000 10/17 Texas A&M* W 39-6 10/24 (16) at Pittsburgh W 13-3 27,397 10/31 (15) at Baylor* W 14-0 26,000 11/14 (18) at #2 Texas* W 35-6 43,000 11/21 (10) Rice* W 35-6	10/30 at Baylor* W 10-7 32,000 11/13 at Texas* W 25-10 51,500 11/20 Rice* W 42-14 16,606 11/27 SMU* W 10-7 19,000 Sun Bowl (El Paso, Texas) 12/19 vs. Texas Western L 12-13 27,450 *- Southwest Conference game 1 Little Book Mr.	10/23     at #7 Penn State     L     14-66     51,896       10/30     at Baylor*     W     34-27     30,000       11/06     Texas Tech*     W     17-6     22,138       11/13     at #13 Texas*     L     0-31     63,500       11/20     Rice*     W     20-19     19,412       11/27     at SMU*     W     18-16     18,128       * - Southwest Conference game
1954 — (4-6; 1-5 SWC) Coach: Abe Martin 09/18 at Kansas 09/25 (20) at Oklahoma 10/02 Arkansas* 10/08 at USC 10/16 at Texas A&M* 10/23 (17) Penn State 10/30 Baylor* 11/13 Texas* 11/20 at Rice* 11/27 at SMU*	W 27-6 L 16-21 L 13-20 W 20-7 W 21-7 W 20-7 L 7-12 L 34-35 L 0-6 L 6-21	11/28 (8) SMU* W 19-0 40,000 Bluebonnet Bowl (Houston) 12/19 (7) vs. Clemson L 7-23 55,000  * - Southwest Conference game  1960 — (4-4-2; 3-3-1 SWC) Coach: Abe Martin 09/17 (11) at Kansas L 7-21 32,000 09/24 at USC W 7-6 31,475 10/01 #14 Arkansa* L 0-7 38,000 10/08 Texas Tech* W 21-7 25,000 10/15 at Texas A&M* T 14-14 16,000 10/22 Pittsburgh T 7-7 25,000 10/29 #7 Baylor* W 14-6 35,000	1- Little Rock, Ark.  1966 — (2-8; 2-5 SWC)  Caach: Abe Martin  09/17 at #3 Nebraska L 10-14 60,974  09/24 at Ohio State L 7-14 75,374  10/01 #7 Arkansas* L 0-21 44,415  10/05 at #21 Texas A&M* L 7-35 28,500  10/22 at Auburn L 6-7 40,000  10/29 #12 Baylor* W 6-0 24,378  11/12 Texas* L 3-13 31,457  11/19 at Rice* L 10-21  11/26 #18 SMU* L 0-21 30,757	1972 — (5-6; 2-5 SWC)  Coach: Billy Tohill  09/23 at Indiana W 31-28 34,004  10/30 UTA W 38-14 22,300  10/07 Arkansas* L 13-27 42,558  10/14 at Tulsa W 35-9 18,500  10/21 at Texas A&M* W 13-10 28,770  10/28 at Notre Dame L 0-21 59,075  11/04 Baylor* L 9-42 22,925  11/11 at #20 Texas Tech* W 31-7 40,120  11/18 #7 Texas* L 0-27 33,536  11/25 at Rice* L 21-25 15,000  12/02 SMU* L 22-35 18,152
* - Southwest Conference game	IDIONE)	11/12 #11Texas* L 2-3 11/19 at #10 Rice* L 0-23	* - Southwest Conference game	* - Southwest Conference game
1955 - (9-2; 5-1 SWC CHAM Coach: Abe Martin 09/18	47-14 25,000 32-0 26-0 21-0 16-19 21-19 44,045 28-6 32,222 47-20 55,000 35-0 20-13 33,000 13-14 75,504	11/26 at SMU* W 13-0 20,000  * - Southwest Conference game  1961 — (3-5-2; 2-4-1 SWC) Coach: Abe Martin 09/23 #8 Kansas W 17-16 27,000 09/30 at Ohio State T 7-7 82,878 10/07 Arkansas*1 L 3-28 41,000 10/14 at Texas Tech* L 0-10 25,500 10/21 Texas A&M* W 15-14 43,000 11/04 at #9 Baylor* L 14-28 23,000 11/11 at #16 UCLA L 7-28 29,230 11/18 at #1Texas* W 6-0 50,000 11/25 Rice* L 16-35 22,000 12/02 SMU* T 28-28 20,000 * - Southwest Conference game 1 - Little Rock, Ark.	1967 — (4-6; 4-3 SWC) Coach: Fred Taylor 09/23 at Iowa 09/30 at Georgia Tech 10/21 Texas A&M* L 0-26 40,000 10/21 Texas A&M* L 0-29 16,656 11/04 at Baylor* W 29-7 25,000 11/11 Texas Tech* W 16-0 23,428 11/125 Rice* W 14-10 16,660 12/02 at SMU* L 14-28 17,000 *- Southwest Conference game	1973 — (3-8; 1-6 SWC)  Coach: Billy Tohill 09/22 UTA W 49-13 18,930  09/29 at Ohio State L 3-37 87,439 10/06 at Arkansas* L 5-13 49,456 10/13 Idaho W 30-14 15,110 10/20 Texas A&M* L 16-35 32,010 10/27 at Tennessee L 7-39 66,356 11/03 at Baylor* W 34-28 30,257 11/10 #12 Texas Tech* L 10-24 25,029 11/17 at #11 Texas* L 7-52 11/17 at #11 Texas* L 9-14 12,827 12/01 at SMU* L 19-21 18,572  * - Southwest Conference game

## **YEAR-BY-YEAR RESULTS**

1974 – (1-10; 0-7 SWC)	1980 – (1-10; 1-7 SWC)	1986 – (3-8; 1-7 SWC)	1992 – (2-8-1; 1-6 SWC)
Coach: Jim Shofner 09/14 UTA W 12-3 17,210 09/21 at Arizona State L 7-37 50,811 09/28 at Minnesota L 7-9 32,622 10/05 #20 Arkansas* L 0-49 30,210 10/12 SMU* L 13-33 16,492 10/19 at #8 Texas A&M* L 0-17 36,701 10/26 at Alabama L 3-41 63,191 11/02 Baylor* L 7-21 18,792 11/09 at Texas Tech* L 0-28 40,189 11/16 #7 Texas* L 16-81 24,983 11/23 at Rice* L 14-26 12,000 * - Southwest Conference game	Coach: F. A. Dry 199/13 Auburn L 7-10 22,812 199/20 at SMU* L 14-17 29,622 199/27 at Georgia L 3-34 59,200 10/04 at #14 Arkansas* L 7-44 42,314 10/11 Rice* L 24-28 15,226 10/18 Tulsa L 17-23 12,367 10/25 #11 Baylor* L 6-21 22,385 11/01 at Houston* L 5-37 25,502 11/01 Texas Tech* W 24-17 18,752 11/15 Texas* L 26-51 20,569 11/22 at Texas A&M* L 10-13 48,250 * - Southwest Conference game	Coach: Jim Wacker         W         48-31         34,187           09/20         Kansas State         W         35-22         26,139           09/27         at SMU*         L         21-31         35,481           10/04         at #8 Arkansas*         L         17-34         41,808           10/11         Rice*         L         31-37         21,092           10/18         North Texas State         L         20-24         16,021           10/25         Baylor*         L         17-28         24,101           11/01         at Houston*         W         30-14         10,125           11/08         Texas Tech*         L         14-36         25,729           11/15         Texas*         L         16-45         27,517           11/22         at #11Texas A&M*         L         10-74         59,126           * - Southwest Conference game	Coach: Pat Sullivan 09/05 at New Mexico L 7-24 24,742 09/12 Western Michigan T 17-17 26,272 09/26 at SMU* L 9-21 18,100 10/03 Oklahoma State W 13-11 27,222 10/10 Baylor* L 20-41 25,911 10/17 at #1 Miami L 10-45 42,915 10/24 Rice* L 12-29 21,716 10/31 at Houston* L 46-49 15,126 11/07 #20 Texas* W 23-14 27,238 11/14 Texas Tech* L 28-31 26,386 11/21 at #4 Texas A&M* L 10-37 55,086 * - Southwest Conference game
1975 — (1-10; 1-6 SWC)  Coach: Jim Shofner 09/12 UTA L 7-24 17,442 09/20 Arizona State L 10-33 13,122 09/27 at #4 Nebraska L 14-56 75,931 10/04 at Arkansas* L 8-19 51,250 10/10 at SMU** L 13-28 15,883 10/18 #6 Texas A&M** L 6-14 34,210 10/25 at Alabama L 0-45 52,000 11/01 at Baylor** L 6-24 41,500 11/01 at Baylor** L 6-24 41,500 11/15 at #7 Texas** L 11-27 34,500 11/12 Rice** W 28-21 12,875 * - Southwest Conference game	1981 — (2-7-2; 1-6-1 SWC)  Coach: F. A. Dry 09/05 at Auburn L 16-24 48,000 09/19 UTA W 38-16 18,071 09/26 SMU* L 9-20 25,862 10/03 #18 Arkansas* W 28-24 30,313 10/10 at Rice* L 28-41 15,000 10/17 Utah State T 13-13 15,357 10/24 at Baylor* L 21-34 40,000 10/31 Houston* L 16-20 13,257 11/07 at Texas Tech* T 39-39 37,714 11/14 at #10 Texas* L 15-31 60,038 11/21 Texas A&M* L 7-37 29,483 * - Southwest Conference game	1987 - (5-6; 3-4 SWC)   Coach: Jim Wacker     09/5	1993 — (4-7; 2-5 SWC) Coach: Pat Sullivan 09/04
1976 – (0-11; 0-8 SWC)	1982 – (3-8; 2-6 SWC)	1988 – (4-7; 2-5 SWC)	1994 – (7-5; 4-3 SWC CO-CHAMPIONS)
Coach: Jim Shofner 09/11 at SMU* L 14-34 24,328 09/18 at Tennessee L 0-31 79,564 09/25 at #6 Nebraska L 10-64 74,981 10/02 at Arkansas* L 14-46 37,186 10/09 Rice* L 23-26 14,210 10/23 at Miami (Fla.) L 0-49 10,539 10/30 at #14 Houston* L 21-49 18,263 11/06 #10 Texas Tech* L 10-14 20,986 11/13 Texas* L 7-34 16,523 11/20 at #16 Texas A&M* L 10-59 44,055 11/27 Baylor* L 19-24 11,480 * - Southwest Conference game	Coach: F. A. Dry 09/11 Utah State W 24-9 17,423 09/18 at Kansas L 19-30 09/25 at SMU* L 13-16 34,321 10/02 at #10 Arkansas* L 0-35 54,868 10/09 Rice* W 24-16 20,278 10/16 at Ole Miss L 9-27 37,218 10/23 Baylor* W 38-14 23,811 10/30 at Houston* L 27-31 21,103 11/06 Texas Tech* L 14-16 22,104 11/13 #20 Texas* L 21-38 22,468 11/20 at Texas A&M* L 14-34 51,892 * - Southwest Conference game	Coach: Jim Wacker  09/10 at Georgia L 10-38 72,680  09/17 Bowling Green W 49-12 18,706  09/24 Boston College W 31-17 25,335  10/01 at Arkansas* L 10-53 41,240  10/08 Rice* W 21-10 25,102  10/15 at BYU L 18-31 64,103  10/22 Baylor* W 24-14 25,221  10/29 at Houston* L 12-40 15,582  11/05 Texas Tech* L 10-23 29,083  11/12 Texas* L 21-30 29,083  11/19 at #13 Texas A&M* L 0-18 52,969  * - Southwest Conference game	Coach: Pat Sullivan 09/03 at North Carolina L 17-27 44,000 09/10 at New Mexico W 44-29 27,957 09/17 #23 Kansas W 31-21 37,313 09/27 #15 Texas* L 18-34 44,821 10/01 Baylor* L 18-44 32,405 10/15 at Tulane W 30-28 23,561 10/22 at Houston* W 31-10 14,933 10/29 Rice* W 27-25 27,911 11/12 at SMU* W 35-14 20,463 11/19 at #6 Texas A&M* L 17-34 58,113 11/25 Texas Tech* W 24-17 32,219 Independence Bowl (Shreveport, La.) 12/28 vs. Virginia L 10-20 27,242
1977 – (2-9; 1-7 SWC)	<b>1983 – (1-8-2; 1-6-1 SWC)</b> Coach: Jim Wacker	1989 — (4-7; 2-6 SWC) Coach: Jim Wacker	* - Southwest Conference game
Coach: F. A. Dry 09/10 SMU* L 21-45 19,576 09/17 Oregon L 24-29 15,031 09/24 at #2 USC L 0-51 54,620 10/01 #12 Arkansas* L 6-42 22,713 10/08 at Rice* W 35-15 12,000 10/22 Miami (Fla.) W 21-17 12,224 10/29 Houston* L 14-42 17,853 11/05 at Texas Tech* L 17-49 42,124 11/12 at #1Texas A6M* L 23-52 28,563 11/26 at Baylor* L 9-48 15,000 * - Southwest Conference game	09/10 Kansas T 16-16 27,244 09/17 at Kansas State L 3-20 25,400 09/24 SMU* L 17-21 34,405 10/01 Arkansas* L 21-38 28,310 10/08 at Rice* W 34-3 10,000 10/15 Ole Miss L 7-20 21,176 10/22 at Baylor* L 21-56 35,876 10/29 Houston* L 21-28 16,810 11/05 at Texas Tech* T 10-10 37,507 11/12 at #2 Texas* L 14-20 61,156 11/19 Texas A&M* L 10-20 28,640 * - Southwest Conference game	09/09 at Missouri L 10-14 39,449 09/16 Texas A&M* L 7-44 42,960 09/23 Southern Miss W 19-17 15,839 09/30 SMU* W 28-10 26,023 10/07 #7 Arkansas* L 19-41 25,734 10/14 at Rice* W 30-16 12,100 10/21 Air Force W 27-9 23,593 10/28 at Baylor* L 9-27 35,713 11/04 Houston* L 10-55 19,112 11/11 at Texas Tech* L 7-37 39,255 11/18 at Texas* L 17-31 50,882 * - Southwest Conference game	1995 — (6-5; 3-4 SWC)  Coach: Pat Sullivan 09/09   lowa State   W   27-10   35,185 09/14   at Kansas   L   20-38   34,000 09/23   at Vanderbilt   W   16-3   30,562 10/07   Houston*   W   31-21   34,628 01/14   at Rice*   W   33-28   22,300 10/21   Tulane   W   16-11   25,421 10/28   at Baylor*   L   24-27   38,126 11/04   SMU*   W   19-16   28,312 11/11   at Texas Tech*   L   6-27   37,529 11/18   at #10 Texas*   L   19-27   63,342 11/125   #18 Texas A&M*   L   6-38   44,282
1978 – (2-9; 0-8 SWC)	1984 — (8-4; 5-3 SWC) Coach: Jim Wacker	<b>1990 – (5-6; 3-5 SWC)</b> Coach: Jim Wacker	* - Southwest Conference game
Coach: F. A. Dry 09/09 at SMU* L 14-45 41,112 09/23 at 0regon W 14-10 30,500 09/30 at Penn State L 0-58 76,832 10/07 at #A Arkansas* L 3-42 54,430 10/21 at Tulane W 13-7 22,748 10/28 Baylor* L 21-28 16,722 11/04 at #11 Houston* L 6-63 30,011 11/11 Texas Tech* L 17-27 17,228 11/18 #9 Texas* L 0-41 20,014 11/25 at Texas A&M* L 7-15 41,484 * - Southwest Conference game	109/15   at Utah State   W   62-18   12,009	09/01 Washington State L 3-21 25,198 09/08 at Missouri W 20-19 35,284 09/22 Oklahoma State W 31-21 25,082 09/29 at SMU* W 42-21 20,100 10/06 vs. #21 Arkansas*1 W 54-26 51,512 10/13 Rice* W 38-28 23,704 10/27 (24) Baylor* L 21-27 28,035 11/03 at Houston* L 35-56 25,727 11/10 Texas Tech* L 28-40 28,730 11/17 #7 Texas* L 10-38 39,007 11/24 at #19 Texas A&M* L 10-56 40,378 *- Southwest Conference game 1- Little Rock, Ark.	1996 — (4-7; 3-5 WAC)  Coach: Pat Sullivan 09/07 at Oklahoma W 20-7 65,569 09/14 #24 Kansas L 17-52 37,512 09/28 at New Mexico* L 7-27 29,103 10/05 at Tulane L 7-35 14,341 10/12 UTEP* W 18-0 25,384 10/19 at #24 Utah* L 7-21 28,786 10/26 BYU* L 21-45 28,961 11/02 UNLV* W 42-34 27,047 11/09 at Tulsa* W 31-24 17,203 11/16 Rice* L 17-30 20,469 11/21 at SNU* L 24-27 21,141 *- Western Athletic Conference game
Coach: F. A. Dry 09/15 SMU* L 7-27 28,732	1985 – (3-8; 0-8 SWC)	<b>1991 — (7-4; 4-4 SWC)</b> Coach: Jim Wacker	1997 – (1-10; 1-7 WAC)
09/22 Tulane L 19-33 15,208 09/29 UTA L 14-21 20,212 10/06 #13 Arkansas* L 13-16 25,317 10/13 at Rice* W 17-7 12,000 10/20 at Tulsa W 24-17 20,000 10/27 at Baylor* L 3-16 36,250 11/03 Houston* L 10-21 25,412 11/10 at Texas Tech* T 3-3 40,091 11/17 at #6 Texas* L 10-35 61,597 11/24 Texas A&M* L 7-30 27,229 * - Southwest Conference game	Coach: Jim Wacker 09/14 Tulane W 30-13 31,512 09/21 at Kansas State W 24-22 15,500 09/28 SMU* L 21-56 42,414 10/05 #10 Arkansas* L 0-41 40,112 10/12 at Rice* L 27-34 10,000 10/19 North Texas State W 14-10 19,914 10/26 at #13 Baylor* L 0-45 42,500 11/02 Houston* L 21-26 19,854 11/09 at Texas Tech* L 7-63 33,536 11/16 at Texas* L 0-20 66,397 11/23 Texas A&M* L 6-53 38,782 * - Southwest Conference game	09/07         New Mexico         W         60-7         22,005           09/14         Ball State         W         22-16         25,383           09/21         at Oklahoma State         W         24-21         37,206           09/28         at Texas Tech*         W         30-16         40,276           10/05         Arkansas*         L         21-22         34,246           10/19         at Rice*         W         38-28         22,400           10/26         at \$22 Baylor*         L         9-26         39,102           11/02         SMU*         W         18-10         23,941           11/07         Texas A&M*         L         7-44         27,010           11/16         at Texas*         L         0-32         57,656           11/23         Houston*         W         49-45         20,091   *- Southwest Conference game	Coach: Pat Sullivan 09/06 at Kansas L 10-17 35,000 09/13 Utah* L 18-32 25,382 09/20 at Vanderbilt L 16-40 34,824 10/04 North Carolina L 10-31 29,412 10/11 at UNLV* L 19-21 18,777 10/18 Tulsa* L 22-33 23,813 10/25 at BYU* L 10-31 63,004 11/01 New Mexico* L 10-40 20,017 11/08 at Rice* L 19-38 28,763 11/15 at UTEP* L 17-24 16,247 11/20 SMU* W 21-18 19,094 * - Western Athletic Conference game

### **YEAR-BY-YEAR RESULTS**

	- (7-5; 4-4 WAC	)		
Coach:	Dennis Franchione			
09/05	at Iowa State	W	31-21	33,008
09/12	Oklahoma	L	9-10	38,256
09/26	#23 Air Force*	W	35-34	26,418
10/03	Vanderbilt	W 2ot	19-16	26,210
10/10	Fresno State*	W	21-10	28,013
10/17	at SMU*	L	6-10	26,360
10/24	at Colorado State*	L	21-42	31,640
10/31	Wyoming*	L	27-34	23,080
11/07	Rice*	L	12-14	21,111
11/14	at Tulsa*	W	17-7	12,628
11/21	at UNLV*	W	41-18	15,441
	Sun Bowl (El Paso, 1	Texas)		
12/31	vs. USC	W	28-19	46,612

<sup>\* -</sup> Western Athletic Conference game

#### 1999 - (8-4; 5-2 WAC CO-CHAMPIONS)

	Coach: D	ennis Franchione				
	09/05	#15 Arizona	L	31-35	34,612	
	09/11	at Northwestern	L	7-17	26,494	
	09/25	at Arkansas State	W	24-21	14,781	
	10/02	at Fresno State*	L ot	19-26	37,112	
	10/09	San Jose State*	W	42-0	21,093	
	10/16	Tulsa*	W	56-17	27,957	
	10/23	at Rice*	L	21-42	28,535	
	10/30	at Hawai'i*	W	34-14	36,026	
	11/13	North Texas	W	27-3	27,133	
	11/20	UTEP*	W	52-24	21,218	
	11/26	SMU*	W	21-0	25,725	
Mobile Alabama Bowl (Mobile, Ala.)						
	12/22	vs. #20 East Carolina	W	28-14	34,200	
	* - Western Athletic Conference game					

	– (10-2; 7-1 WAC ( Dennis Franchione	O-CH	IAMPIO	NS)
09/09	at Nevada*	W	41-10	19,797
09/16	Northwestern	W	41-14	30,796
09/23	Arkansas State	W	52-3	32,167
09/30	at Navy	W	24-0	28,477
10/07	Hawai'i*	W	41-21	31,896
10/21	at Tulsa*	W	17-3	20,034
10/28	Rice*	W	37-0	30,762
11/04	at San Jose State*	L	24-27	15,681
11/11	Fresno State*	W	24-7	29,116
11/18	UTEP*	W	47-14	41,068
11/24	at SMU*	W	62-7	26,551
	GMAC Mobile Alabai	na Bow	ıl (Mobile,	Ala.)
12/20	vs. Southern Miss	L	21-28	40,300

<sup>\* -</sup> Western Athletic Conference game

#### 2001 - (6-6: 4-3 CONFERENCE USA)

2001 (0 0, 4 0 00111 EIIE110E 00/4)								
Coach: G	Coach: Gary Patterson							
08/25	at #4 Nebraska	L	7-21	77,473				
09/01	at North Texas	W	19-5	22,837				
09/08	at SMU	W	38-10	24,122				
09/22	Northwestern State	L ot	24-27	30,409				
09/29	at Houston*	W	34-17	19,708				
10/13	at Tulane*	L	22-48	18,778				
10/20	Army*	W	38-20	38,168				
10/30	East Carolina*	L	30-37	25,134				
11/10	at UAB*	L	17-38	16,972				
11/23	#17 Louisville*	W	37-22	22,176				
12/07	at Southern Miss*	W	14-12	23,114				
galleryfurniture.com Bowl (Houston)								
12/28	vs. Texas A&M	L	9-28	53,480				
* - Conference USA game								

2002 — (10-2; 0-2 G-USA GU-GHAIVIPIUNS)							
Coach: G	ary Patterson						
09/02	at Cincinnati*	L ot	29-36	25,518			
09/07	at Northwestern	W	48-24	21,422			
09/14	SMU	W	17-6	30,621			
09/21	North Texas	W	16-10	33,281			
10/05	Houston*	W	34-17	24,088			
10/12	at Army*	W	46-27	32,454			
10/19	at Louisville*	W	45-31	34,127			
10/30	Southern Miss*	W	37-7	26,612			
11/09	Tulane*	W	17-10	27,694			
11/23	at East Carolina*	L	28-31	23,189			
11/30	Memphis*	W	27-20	24,583			
AXA Liberty Bowl (Memphis, Tenn.)							
12/31	vs. #23 Colorado State	Ŵ	17-3	55,207			

<sup>\* -</sup> Conference USA game

#### 2003 - (11-2: 7-1 CONFERENCE USA)

	1/			,
Coach: G	ary Patterson			
09/01	(25) at Tulane*	W	38-35	28,966
09/06	(25) Navy	W	17-3	35,688
09/20	(20) Vanderbilt	W	30-14	37,192
09/27	(19) at Arizona	W ot	13-10	39,282
10/04	(20) Army*	W	27-0	39,282
10/10	(18) at USF*	W	13-10	33,368
10/18	(16) UAB*	W	27-24	28,927
10/25	(15) at Houston*	W	62-55	21,136
11/05	(13) Louisville*	W	31-28	33,681
11/15	(10) Cincinnati*	W	43-10	42,161
11/20	(10) at Southern Miss*	L	28-40	30,141
11/29	(19) at SMU	W	20-13	20,112
	PlainsCapital Fort Wo	rth Bo	wl (Fort V	Vorth)
12/23	(19) vs. #18 Boise State	e L	31-34	30,028

<sup>\* -</sup> Conference USA game

#### 2004 - (5-6: 3-5 CONFERENCE USΔ)

2004 -	· (3-0, 3-3 GUINI	LULIA	CE US	٦,		
Coach: G	ary Patterson					
09/02	Northwestern	W 2ot	48-45	26,843		
09/11	SMU	W	44-0	33,458		
09/18	at Texas Tech	L	35-70	51,271		
09/25	USF*	L 2ot	44-45	27,546		
10/02	at Army*	W	21-17	32,707		
10/15	at UAB*	L	25-41	33,280		
10/23	Houston*	W	34-27	36,276		
10/30	at Cincinnati*	L	10-21	20,453		
11/10	at #12 Louisville*	L	28-55	40,107		
11/20	Southern Miss*	W	42-17	27,992		
11/27	Tulane*	L	31-35	24,362		
* - Conference USA game						

#### 2005 - (11-1; 8-0 MWC CHAMPIONS)

2000	\11 1, 0 0 IVIVE	, 0117	******	,,,,,
Coach: G	ary Patterson			
09/03	at #5 Oklahoma	W	17-10	84,332
09/10	(22) at SMU	L	10-21	22,416
09/15	Utah*	W ot	23-20	25,220
09/24	at BYU*	W ot	51-50	58,320
10/01	New Mexico*	W	49-28	32,251
10/08	at Wyoming*	W	28-14	27,723
10/15	(25) Army	W	38-17	34,478
10/22	(21) at Air Force*	W	48-10	33,210
10/29	(20) at San Diego State	· W	23-20	21,698
11/05	(20) Colorado State*	W	33-6	36,284
11/12	(18) UNLV*	W	51-3	28,035
	<b>EV1.net Houston Bowl</b>	(Hous	ton)	
12/31	(14) vs. Iowa State	W	27-24	37,286

<sup>\* -</sup> Mountain West Conference game

#### 2006 - (11-2; 6-2 MWC)

	,,	,		
Coach: G	ary Patterson			
09/03	(22) at Baylor	W	17-7	42,733
09/09	(23) UC Davis	W	46-13	25,272
09/16	(20) #24 Texas Tech	W	12-3	45,647
09/28	(17) BYU*	L	17-31	32,190
10/05	at Utah*	L	7-20	43,790
10/21	at Army	W	31-17	33,614
10/28	Wyoming*	W	26-3	31,394
11/04	at UNLV*	W	25-10	13,916
11/11	at New Mexico*	W	27-21	32,754
11/18	San Diego State*	W	52-0	26,287
11/25	at Colorado State*	W	45-14	16,146
12/02	Air Force*	W	38-14	30,767
	Poinsettia Bowl (San I	Diego)		
12/19	(25) vs. Northern Illinois	W	37-7	29,709

<sup>\* -</sup> Mountain West Conference game

#### 2007 - (8-5; 4-4 MWC)

Coach: G	ary Patterson			
09/01	(22) Baylor	W	27-0	35,606
09/08	(19) at #7 Texas	L	13-34	84,621
09/13	at Air Force*	L ot	17-20	31,556
09/22	SMU	W	21-7	31,511
09/29	Colorado State*	W	24-12	32,870
10/06	at Wyoming*	L	21-24	23,077
10/13	at Stanford	W	38-36	37,777
10/18	Utah*	L	20-27	25,391
11/03	New Mexico*	W	37-0	28,369
11/08	at BYU*	L	22-27	64,241
11/17	UNLV*	W	34-10	26,425
11/24	at San Diego State*	W	45-33	18,350
	Texas Bowl (Houston	)		
12/28	vs. Houston	W	20-13	62,097

<sup>\* -</sup> Mountain West Conference game

#### 2008 - (11-2: 7-1 MWC)

Coach: G	ary Patterson			
08/30	at New Mexico*	W	26-3	31,583
09/06	Stephen F. Austin	W	67-7	27,074
09/13	Stanford	W	31-14	25,531
09/20	at SMU	W	48-7	30,923
09/27	(23) at #2 Oklahoma	L	10-35	85,158
10/04	San Diego State*	W	41-7	30,620
10/11	at Colorado State*	W	13-7	27,130
10/16	#8 BYU*	W	32-7	36,180
10/25	(15) Wyoming*	W	54-7	30,103
11/01	(12) at UNLV*	W	44-14	16,121
11/06	(11) at #9 Utah*	L	10-13	45,666
11/22	(15) Air Force*	W	44-10	32,823
	Poinsettia Bowl (San I	Diego	)	
12/23	(11) vs. #9 Boise State	W	17-16	34,628
* - Mount	ain West Conference gam	е		

2009 -	(12-1; 8-0 MWC	CHA	MPION	NS)			
Coach: G	ary Patterson						
09/12	(16) at Virginia	W	30-14	48,336			
09/19	(15) Texas State	W	56-21	35,249			
09/26	(14) at Clemson	W	14-10	70,000			
10/03	(10) SMU	W	39-14	37,130			
10/10	(9) at Air Force*	W	20-17	30,104			
10/17	(8) Colorado State*	W	44-6	31,156			
10/24	(7) at #16 BYU*	W	38-7	64,641			
10/31	(6) UNLV*	W	41-0	33,541			
11/07	(4) at San Diego State*	W	55-12	21,708			
11/14	(4) #16 Utah*	W	55-28	50,307			
11/21	(4) at Wyoming*	W	45-10	15,031			
11/28	(4) New Mexico*	W	51-10	41,738			
Fiesta Bowl (Glendale, Ariz.)							
01/04	(3) vs. #6 Boise State	L	10-17	73,227			

<sup>\* -</sup> Mountain West Conference game

#### 2010 - (13-0: 8-0 MWC CHAMPIONS)

Coach: G	ary Patterson			
09/04	(6) vs. #22 Oregon State <sup>1</sup>	W	30-21	46,138
09/11	(4) Tennessee Tech	W	62-7	37,117
09/18	(4) Baylor	W	45-10	47,393
09/24	(4) at SMU	W	41-24	35,481
10/02	(5) at Colorado State*	W	27-0	22,553
10/09	(5) Wyoming*	W	45-0	38,081
10/16	(4) BYU*	W	31-3	40,416
10/23	(4) Air Force*	W	38-7	46,096
10/30	(4) at UNLV*	W	48-6	16,745
11/06	(3) at #5 Utah*	W	47-7	46,522
11/13	(3) San Diego State*	W	40-35	45,694
11/27	(4) at New Mexico*	W	66-17	18,640
	Rose Bowl (Pasadena	, Calif.)		
01/01	(3) vs. #5 Wisconsin	W	21-19	94.118

<sup>\* -</sup> Mountain West Conference game

#### 2011 - (11-2: 7-0 MWC CHAMPIONS)

2011	111 2, 7 0 10100	0117		.0,
Coach: G	ary Patterson			
09/02	(14) at Baylor	L	48-50	43,753
09/10	(25) at Air Force*	W	35-19	42,107
09/17	(23) Louisiana-Monroe	W	38-17	32,719
09/24	(20) Portland State	W	55-13	33,825
10/01	(20) SMU	L ot	33-40	35,632
10/08	at San Diego State*	W	27-14	44,248
10/22	New Mexico*	W	69-0	33,833
10/28	vs. BYU1	W	38-28	50,094
11/5	at Wyoming*	W	31-20	17,673
11/12	at #5 Boise State*	W	36-35	34,146
11/19	(19) Colorado State*	W	34-10	34,094
12/3	(18) UNLV*	W	56-9	32,012
	Poinsettia Bowl (San D	liego)		
12/21	(16) vs. Louisiana Tech	W	31-24	24,607

<sup>\* -</sup> Mountain West Conference game 1 - Arlington, Texas

#### 2012 - (7-6: 4-5 BIG 12)

	(, 0, . 0 D	-,		
Coach: G	ary Patterson			
09/08	(20) Grambling State	W	56-0	45,112
09/15	(16) at Kansas*	W	20-6	43,867
09/22	(17) Virginia	W	27-7	46,330
09/29	(15) at SMU	W	24-16	28,436
10/06	(15) Iowa State*	L	23-37	42,152
10/13	at Baylor*	W	49-21	42,524
10/20	#20 Texas Tech*	L 3ot	53-56	47,984
10/27	at Oklahoma State*	L	14-36	57,183
11/03	at #23 West Virginia*	W 2ot	39-38	52,322
11/10	#3 Kansas State*	L	10-23	47,292
11/22	at #18 Texas*	W	20-13	99,950
12/01	#11 Oklahoma*	L	17-24	47,501
	<b>Buffalo Wild Wings I</b>	Bowl (Te	empe, Ar	iz.)
12/29	vs. Michigan State	L	16-17	44,617

<sup>\* -</sup> Big 12 Conference game

#### 2013 - (4-8; 2-7 BIG 12)

Coach: G	ary Patterson			
08/31	(20) vs. #12 LSU1	L	27-37	80,230
09/07	(24) SE Louisiana	W	38-17	41,170
09/12	(24) at Texas Tech*	L	10-20	58,702
09/28	SMU	W	48-17	45,111
10/05	at #11 Oklahoma*	L	17-20	84,992
10/12	Kansas*	W	27-17	41,894
10/19	at #21 Oklahoma State*	L	10-24	59,638
10/26	Texas*	L	7-30	48,212
11/02	West Virginia*	L ot	27-30	41,632
11/09	at Iowa State*	W	21-17	54,922
11/16	at Kansas State*	L	31-33	52,697
11/30	#9 Baylor*	L	38-41	43,568
* - Rig 12	Conformed game			

#### 2014 - (12-1; 8-1 BIG 12 CHAMPIONS)

Coach: G	ary Patterson			
08/30	Samford	W	48-14	40,094
09/13	Minnesota	W	30-7	43,958
09/27	at SMU	W	56-0	23,093
10/04	(25) #3 Oklahoma*	W	37-33	47,394
10/11	(9) at #5 Baylor*	L	58-61	46,803
10/18	(12) #15 Oklahoma State*	W	42-9	43,214
10/25	(10) Texas Tech*	W	82-27	45,122
11/01	(10) at # 20 West Virginia*	W	31-30	61,190
11/08	(6) #7 Kansas State*	W	41-20	48,012
11/15	(5) at Kansas*	W	34-30	30,889
11/27	(6) at Texas*	W	48-10	96,496
12/06	(4) Iowa State*	W	55-3	45,242
	Chick-fil-A Peach Bow	l (At	lanta)	
12/31	(6) vs. #9 Ole Miss	W	42-3	65,706

<sup>\* -</sup> Big 12 Conference game

#### 2015 - (11-2: 7-2 BIG 12)

_0.0	(11 = 7 / = 510			
Coach: 6	Gary Patterson			
09/03	(2) at Minnesota	W	23-17	54,147
09/12	(3) Stephen F. Austin	W	70-7	45,786
09/19	(3) SMU	W	56-37	48,127
09/26	(3) at Texas Tech*	W	55-52	61,283
10/03	(4) Texas*	W	50-7	48,694
10/10	(2) at Kansas State*	W	52-45	53,67
10/17	(3) at Iowa State*	W	45-21	52,480
10/29	(5) West Virginia*	W	40-10	45,947
11/07	(5) at #12 Oklahoma Sta	ate* L	29-49	59,06
11/14	(13) Kansas*	W	23-17	44,375
11/21	(11) at #7 Oklahoma	L	29-30	85,82
11/27	(15) #7 Baylor*	W 2ot	28-21	47,675
	Valero Alamo Bowl	(San Ant	onio)	
12/31	(11) vs. #15 Oregon	W 3nt	47-41	64.569

<sup>\* -</sup> Big 12 Conference game

### 2016 - (6-7: 4-5 BIG 12)

2010	(U-7, 4-3 DIG 1	<u>-,</u>		
Coach: G	ary Patterson			
09/03	(13) South Dakota State	W	59-41	43,450
09/10	(15) Arkansas	L 2ot	38-41	48,091
09/17	Iowa State*	W	41-20	45,119
09/23	at SMU	W	33-3	30,987
10/01	(21) Oklahoma*	L	46-52	47,851
10/08	at Kansas*	W	24-23	23,946
10/22	at #12 West Virginia*	L	10-34	61,780
10/29	Texas Tech*	L 2ot	24-27	45,619
11/05	at #13 Baylor*	W	62-22	48,129
11/19	#13 Oklahoma State*	L	6-31	43,303
11/25	at Texas*	W	31-9	99,065
12/03	Kansas State*	L	6-30	42,746
	AutoZone Liberty Bov	vl (Mer	nphis)	
12/30	vs. Georgia	L	23-31	51,087

<sup>\* -</sup> Big 12 Conference game

<sup>1 -</sup> Cowboy Classic (Arlington, Texas)

<sup>1 -</sup> Cowboys Classic (Arlington, Texas)

#### **BOWL HISTORY**

#### 1936 SUGAR BOWL TCU 3, LSU 2 · Jan. 1, 1936

#### NEW ORLEANS, La. —

Bernie Moore, coach of the LSU football team, was skeptical that TCU's 3 to 2 victory in the Sugar Bowl game was a conclusive test of the squads. "My conclusion of the game was that the slippery field eliminated at least 30 percent of the offensive power of both teams," he said. Dutch Meyer, coach of TCU, said he thought the contest before a capacity crowd of 35.000 was the



"finest I've ever seen played in the rain."

Yesterday's "baseball score" game was a thriller which kept the spectators in their seats despite a slow rain which fell throughout the second half ... LSU scored in the second quarter after passes and runs brought the ball to the TCU two-inch line where it changed hands on downs. When (Sammy) Baugh attempted to pass from behind the goal line he stepped over the end zone, automatically giving LSU a safety for a two-point lead. The Texans came back in the same period to recover a Louisiana fumble on the Louisiana 40 and pushed down to the LSU 16. Taldon Manton then kicked a field goal from the Tiger 26. From that point on the game was a battle of mighty defensives..

TCU played most of the game minus the services of three of her brightest stars — Left Halfback George Kline, All-American Center Darrell Lester and Halfback Rex Clark .. Clark played only one down and that was by the courtesy of Coach Meyer who wanted the injured senior star to be able to say he played in the 1936 Sugar Bowl game ... Baugh made the longest run of the day — a 44-yard gallop.

TCU 3. LSU 2

- Fort Worth Star-Telegram

### 1937 COTTON BOWL TCU 16, Marquette 6 · Jan. 1, 1937

DALLAS — With a sling-back attack that whipped over a field goal and two touchdowns in the first 25 minutes of play and with a sturdy defense that piled up the Marquette Golden Avalanche, TCU captured a spectacular football game here this New Year's Day. The score in the Cotton Bowl classic was 16-6.

So sudden, sharp and dazzling was the sweep of action of the battle that



15,000 spectators, who braved threatening weather, forgot the gray gloom of the afternoon. Led by Sammy Baugh, who out-passed and outplayed "Buzz" Buivid to cinch his claim to the title of the greatest passer of the season, the Texans uncorked an offense that flared into long gains both on the ground and in the air. Although it was Baugh who paced the attack and won the attention of the crowd, it was L.D. Meyer who did the real damage..

He scored all of TCU's 16 points. He kicked a 33-yard field goal for the first three points in the opening minutes. Before the first quarter had ended, Meyer collaborated with Sambo on a 55-yard pass-and-run gain for the first Frog TD, and in the second quarter he took an 18-yard heave from Vic Montgomery for the last score. Meyer even converted after the first touchdown

A 60-yard punt return by Art Guepe in the first quarter accounted for all of Marquette's points.

- Fort Worth Star-Telegram

# 1939 SUGAR BOWL TCU 15, Carnegie Tech 7 · Jan. 2, 1939

#### NEW ORLEANS, La. —

It was with power, passes and kicking that the Christians made the two touchdowns and one field goal that enabled them to win, 15-7. Carnegie's most consistent method of attack was a bristling, quickstarting and hard-hitting offense, but it was with a brilliant 38-yard pass in the last seconds of the first half that the Skibos scored ... The second half started



with the Pittsburghers

leading, 7-6. The first time they got possession of the hoghide, the Frogs proved irresistible. Moving with giant strides, they went 80 yards and a touchdown on five plays.

TCU punted one time. That fact alone indicates accurately how fearfully effective was the ground-gaining maneuvers of the big white-shirted representatives ... The one punt figured in making TCU's first touchdown ... When the Skibos punted out, the TCU regulars took over and went 48 yards on 11 plays to take a 6-0 lead ...

Carnegie took the next kickoff and went to town with big, fast and tough George Muha doing most of the dirty work ... Earl Clark intercepted a pass and ran 25 yards to the Carnegie 35 yard-line, but Durward Horner, a TCU end, had been offsides so the play was called back ... It was on fourth down of this series of plays that Petey Moroz cut loose with his long fine pass for the Carnegie touchdown ...

The third quarter (Davey) O'Brien passed to Horner down the middle ... The end caught the ball between two Skibos, but evaded both of them and ran 24 yards across the goal line

- Fort Worth Star-Telegram

ICU	0	3	0	0	_	3
LSU	0	2	0	0	_	2
			Atte	ndanc	e — 35	,000
TEAM STATISTICS						
		7	СИ			LSU
First downs			6			9
Rushes-yards		49-	121		45-	120
Passing yards			54			59
Return yards			31			42
Passes		8-	3-1		21	-3-3
Punts		14-4	6.0		13-	44.7
Fumbles-Lost			2-1			3-2
Penalties-yards		4	-20		3	3-33

#### INDIVIDUAL STATISTICS

Rushing

Lawrence 6-54, Baugh 22-45, Manton 14-15, Kline 1-6, Harrell 3-1, Roberts 1-1, McCall 1-0, Montgomery 1-(-1).

LSU - Crass 15-34, Reed 6-29, Fatheree 6-117, Mickal 8-16, Seago 3-13, Bowman 6-10, Kohm 1-1.

TCU — Baugh 2-7-1-29; Lawrence 1-1-0-25.

LSU - Mickal 2-14-3-36; Crass 1-7-0-23.

TCU — Walls 1-25, Meyer 1-18, Lawrence 1-11.

LSU - Barrett 3-59.

	TCU 16,	MAI	RQU	ETT	E 6		
TCU		10	6	0	0	_	16
Marquette		6	0	0	0	_	6
				Atte	ndanc	e — 15	5,000

TEAM STATISTICS		
	TCU	MU
First Downs	16	10
Rushes-yards	34-169	32-55
Passing yards	149	134
Return yards	81	109
Passes	20-9-3	21-11-3
Punts	4-32.5	6-39.5
Fumbles-lost	1-0	1-0
Penalties-yards	5-35	3-25

#### INDIVIDUAL STATISTICS

Rushing

TCU - McClure 5-48, Roberts 11-46, Baugh 2-28, Montgomery 4-26, McCall 5-17, Clifford 1-4, Hall 1-3, Wilkinson 2-2, Blackmon 2-(-1), O'Brien 1-(-4).

Guepe (Art) 12-31, Cuff 7-30, Guepe (AI) 1-2, Buivid 12-(-8).

#### Passing

- Baugh 5-13-2-100; O'Brien 3-6-1-33; Montgomery 1-1-0-16.

MU — Buivid 9-18-3-111; Guepe (Art) 2-3-0-23.

#### Receiving

TCU — Meyer 3-79, McCall 2-32, Roach 2-26, McClure 1-7, Montgomery 1-5.

Cuff 3-30, Anderson 3-14, Buivid 2-23, MU Guepe (Art) 1-41, Guepe (Al) 1-19, Cooper 1-7.

TCU 15,	CARN	IEGI	E TE	CH 7	'	
TCU	0	6	6	3	_	15
Carnegie Tech	0	7	0	0	_	7
			Atte	ndanc	e — 50	0,000
TEAM STATISTICS						
		7	СИ			СТ
First Downs			17			8
Rushes-yards		39-	141		41	-109
Passing yards		:	224			59
Return yards			36			0
Passes		28-1	7-0		88-	33-2
Punts		1-4	0.0		6-	42.0
Fumbles-lost			2-2			2-1

#### INDIVIDUAL STATISTICS

Rushing

TCU — Hall 6-47, Sparks 14-37, Wilkinson 5-22, Ware 3-19, O'Brien 5-8, Odle 1-7, Clifford 2-5, McClanahan 1-1, Clark 2-(-3).

CT — Muha 16-69, Condit 10-31, Ingalls 11-7, Laposki 5-7, Zawaacki 22-4, Jordano 4-4, Lee 1-2, Betz 1-(-5).

TCU - 0'Brien 17-27-0-224; Odle 0-1-0-0.

CT — Moroz 1-2-0-38; Condit 2-5-1-21; Jordano 0-1-1-0.

- Clark 7-81, Hall 5-75, Looney 2-21, Horner 1-44, Ware 1-3, Wilkinson 1-0.

CT — Muha 1-38, Fisher 1-2

### **BOWL HISTORY**

#### **1942 ORANGE BOWL** Georgia 40, TCU 26 · Jan. 1, 1942

MIAMI, Fla. — In the wildest, weirdest football battle ever waged in this corner of the country, the Georgia Bulldogs outscored the courageous TCU Horned Frogs 40-26 ... Coach Wally Butts' fast team, well-equipped on ground and in the air, almost chased the Frogs off the field for 35 minutes... The score mounted to 40-7 with only a few minutes played in the second half.




But the Frogs are not quitters ... Everything was against them. They couldn't hold the enemy, they couldn't move themselves and they were battered and weary from their empty-handed efforts. But there was too much tradition behind those purple shirts. Suddenly, almost as if a fresh wind had blown into the stadium, the tide turned. They knocked over three touchdowns in rapid order. They turned back every Georgia thrust. The great comeback in the last 25 minutes saved the Frogs from humiliation.

Bruce Alford was the Frog star ... He blocked a punt, he made two great catches for touchdowns... After the rest period, Texas supporters hoped for a rally. But Georgia stepped out and banged 80 yards for still another touchdown that promised to make it a rout ... From that moment to the final gun it was the Bulldogs who held on and the Frogs who ripped.

- Fort Worth Star-Telegram

# 1945 COTTON BOWL Oklahoma A&M 34, TCU 0 · Jan. 1, 1945

DALLAS — With speed, spirit and spiraling passes, the Cowboys of Oklahoma A&M completely outclassed the TCU Horned Frogs in the ninth annual Cotton Bowl football game here this crystal clear New Year's afternoon to win, 34-0. Except for the second quarter when they staved off repeated threats, the Frogs were never able to cope with the doublepronged attack ... The first



touchdown, scored in the fifth minute, climaxed a 59-yard advance. The second whirled 61 yards, the third 62 yards, the fourth 40 yards and the fifth 66 yards

The Frogs moved on the ground several times when in their own territory, but after crossing the 50-yard line they were always thwarted by the bulling tactics of the burly Cowboy line ... Only once did the Frogs get inside the A&M 35-yard line and that was on a pass interception.


Bob Ruff was the only TCU back who was able to gain with any consistency, although Jesse Mason did some good work for a short time.

Coach Dutch Meyer tried all kinds of defenses against the Aggies, including a seven-man line which moved fullback Cox into the line. None of them worked for more than a few minutes at a time. The Aggies were too good in too many different ways.

- Fort Worth Star-Telegram

#### **1948 DELTA BOWL** Ole Miss 13, TCU 9 · Jan. 2, 1948

MEMPHIS, Tenn. — Trailing a hard-trying TCU team by nine points, the great Charley Conerly suddenly soared to the dramatic heights of football throwing expected of him. In just five minutes his rifle arm accounted for two touchdowns as the Confederates bested the Christians, 13-9, in the first Delta Bowl game.



In the closing minutes of the third period, Conerly launched a passing flurry

that carried exactly 80 yards in eight plays ... The Frogs, still going strong, marched right back to the Rebel 37 where an intercepted pass sat Conerly up in business again. This time he threw only two passes...and they ate up just 63 yards to win the ball game.

In more ways than one, it was a tough game for the Frogs to lose... But they fumbled badly, losing the ball twice at crucial moments.

There were nine minutes yet to play and the Frogs gave the enemy fans a heart attack by holding the leather. Just six of them from their one-yard line, where Otis Kelvey was dropped on the kickoff, the Christians powered right up field for 59 yards... But the last threat died when Knox's pass was batted up and intercepted by the Ole Miss linebacker on the Reb 38.

- Fort Worth Star-Telegram

GEORGIA 40, TCU 26							
Georgia	19	14	7	0	_	40	
TCU	7	0	7	12	_	26	
Attendance — 39,000							
			TCU		l	JGA	
First Downs			7			12	
Rushes-yards			31-56		47	-188	
Passing yards			143			282	
Return yards			23-9-6		23-	12-4	
Passes			7-36.6		4-	21.0	
Punts			3-0			3-2	
Fumbles-lost			3-0			3-2	
Penalties			1-15		;	8-59	

#### INDIVIDUAL STATISTICS

Rushing

TCU — Gillespie 10-35, Sparks 3-18, Conway 3-10, Bierman 2-7, Nix 1-6, Ramsey 1-1, Kring 1-1, Medanich 6-(-5), Brumbaugh 1-(-7), Bagley 3-(-10).

UGA — Sinkwich 22-112, Todd 6-38, Keuper 8-18, Davis 3-10, Bray 2-5.

Passing

- Gillespie 5-11-2-93; Ramsey 1-1-0-17; Nix 2-8-3-25; Kring 1-1-0-8; Bagley 0-1-1-0, Montgomery 0-1-0-0. UGA - Sinkwich 9-11-2-234; Todd 3-12-2-48.

Receivina

- Alford 4-57, Kring 1-53, Bierman 1-12, Hall 1-8, Gillespie 1-8, Taylor 1-5.

- Davis 4-70, Kimsey 3-74, Conger 2-98, Keuper 2-26.

OKLA	HOMA A	A&M 34	, TCU O

Uklanonia Adivi	14	U	1	13	_	34
TCU	0	0	0	0	_	0
			Atte	ndanc	e — 3	7,500

TEAM STATISTICS		
	TCU	A&M
First Downs	5	20
Rushes-yards	27-74	60-295
Passing yards	31	199
Return yards	26	82
Passes	10-3-3	17-9-1
Punts	8-34.0	6-31.0
Fumbles-lost	2-1	1-1
Penalties-yards	5-25	7-75

#### INDIVIDUAL STATISTICS

Rushing

TCU - Ruff 7-35, Mason 8-26, Busby 1-12, Cox 1-4, Jackson 3-4, Hadaway 7-(-7).

 Spavital 18-120, Fenimore 16-63, Hankins 9-57, Thomas 7-25, Creager 5-16, Stafford 2-7, Conner 1-6, Moore 1-3, Karraker 1-(-2).

TCU — Hadaway 3-6-1, 31 yards, Cox 0-3-1, Busby 0-1-1. A&M Fenimore 6-13-1-136; Thomas 2-2-0-54; Creager 1-2-0-9.

Receivina

TCU — Jackson 1-34, Ruff 1-minus 1, Gaxxen 1-(-2). - Hankins 4-13, Creager 2-54, Moore 1-17,

Armstrong 1-16, Thomas 1-9.

OLE MISS 13, TCU 9									
0	0	0	13	_	13				
9	0	0	0	_	ç				

5-45

Attendance — 28,600

7-35

#### **TEAM STATISTICS** TCU MISS First Downs 15 15 Rushes-yards 46-141 35-111 Passing yards 186 55 Return yards 73 23 Passes 11-6-2 30-12-4 Punts 5-42.8 3-40.6 Fumbles-lost 2-2 1-1

#### INDIVIDUAL STATISTICS

Rushing

Penalties-yards

Ole Miss TCU

TCU — Stout 15-73, McKelvey 7-26, Barry 19-20, Knox 2-17, Browning 1-7, Joslin 1-1, Bloxom 1-(-3).

MISS - Salmon 6-48, Harrell 6-18, Jenkins 5-17, Bowen 6-16, Stalling 1-9, Conerly 10-(-1).

TCU — Berry 3-5-1-32; Stout 2-4-0-17; Knox 1-2-1-6 MISS — Conerly 12-28-3-186; Wilson 0-2-1-0.


Receivina

TCU — Bailey 3-23, Stout 1-13, Kilman 1-13, Boal 1-6. MISS — Johnson 3-79, Howell 2-25, Salmon 2-23, Bowen 2-20, Poole 1-22, Harper 1-9, Odom 1-8.

#### **BOWL HISTORY**

### 1952 COTTON BOWL Kentucky 20, TCU 7 · Jan. 1, 1952

DALLAS - TCU, distressingly flat except for one magnificent minuteand-half surge late in the third quarter, succeeded only in making it a masterniece of frustration And so the four-times-beaten Wildcats from the Bluegrass State thoroughly trounced the Southwest Conference champions before a capacity throng of 75,349 ... 20-7. Kentucky scored on two surges of 52 and 57 yards in the first



and second quarters to post its 13-0 halftime lead.

Frogs, who had bogged down once on the four, wasted another 59-yard push to the 24 early in the second quarter. Here, Clark intercepted a Mal Fowler pass returned to the Kentucky 43 and the Wildcats tromped on from here for 57 yards and another touchdown in 11 plays ... TCU made its 48-yard move to the five after this and came back later in the quarter with its 51-yard march to the one all for nothing

... (Gilbert) Bartosh drew his first chance of the game ... Here Bartosh called a direct snap — back Bobby Jack Floyd went 43 yards for touchdown on the longest run of the day

Against the wind in the fourth Bartosh guided the Frogs 40 yards ... The TCU command sent in McKown to punt and he obliged with his neat kick-out on the 8. But here, where holding 'em was imperative for TCU, Tom Fillion broke loose for 17 yards on a third-down-seven-to-go-play ... Kentucky held the ball, put TCU in the hole with the kick and Bartosh was spilled for losses.

- Fort Worth Star-Telegram

# **1956 COTTON BOWL** Ole Miss 14, TCU 13 · Jan. 2, 1956

DALLAS - The University of Mississippi Rebels, champions of the Southeastern Conference, spotted the TCU Horned Frogs, champions of the Southwest Conference 13 points in the 20th annual Cotton Bowl football game before 75,000 spectators here this warm and sunny Monday afternoon and then swung back to win by the margin of a single point, 14-13 ... (TCU) actually lost the game for being in motion on a conversion effort.




They made the 14th point on the first try, but because a player was in motion, they had to try again from five yards farther back, and missed. They probably lost the game on the opening kickoff when quarterback Chuck Curtis made the mistake of receiving and running with the ball. He was so badly injured when tackled that he never returned to action ... In spite of the handicap, the Horned Frogs scored a touchdown in the first quarter and counted in the second to lead 13-0 before the Rebels got their first touchdown to make it 13-7 at the half ... Mississippi won the game in the 11th minute of the fourth quarter ... Billy Lott scored on a five-yard gallop around his right wing. The Rebs' winning move traveled exactly the same distance as their first touchdown parade: 66 yards ... The Frogs went 44 and 75

- Fort Worth Star-Telegram

vards for their touchdowns.

# **1957 COTTON BOWL** TCU 28, Syracuse 27 · Jan. 1, 1957

DALLAS — Harold Pollard's four-for-four conversions and the blocking of Syracuse's third point-after-touchdown attempt by (Chico) Mendoza produced a 28-27 Cotton Bowl victory for TCU after 18 years of waiting. The Frogs had dropped five successive howl appearances and had not recorded a post-season triumph since 1939. It was a moving offensive show all the



way with the TCU passing providing a balance Syracuse couldn't stop and the Saltine Warriors riding powerfully on a running game spearheaded by the All-America halfback, Jim Brown. He gained 132 yards and was voted the game's outstanding back. The Frogs' All-American tackle, Norman Hamilton, was the one defender who came nearest to stopping Brown consistently and he was chosen as the game's outstanding lineman.

Syracuse scored in the last two minutes to give the game its touch of such hair-breadth closeness. For much of the afternoon it was TCU's game and a couple of times seemed on the verge of turning decisive.

There was a unique twist to the first-half scoring in that each team intercepted passes and then drove 70 yards to score and each recovered fumbles and pushed out short yardage for the second touchdowns.

- Fort Worth Star-Telegram

KENT	UCKY	<b>/ 20,</b>	TCU	7		
Kentucky	7	6	0	7	_	20
TCU	0	0	7	0	_	7
			Atte	ndand	e — 75	5,349
TEAM STATISTICS						
			TCU			UK
First Downs			15			13
Rushes-yards		4	18-201		54-	213
Passing yards			99			8
Return yards			10			70
Passes			17-5-1		20-	8-1
Punts			5-40.8		6-3	34.6
Fumbles-lost			2-1			0-0
Penalties-yards			7-32		6	-40

## INDIVIDUAL STATISTICS Rushina

TCU — Floyd 14-115, McKown 16-42, Ray 4-19, Doty 3-14, Bartosh 6-7, Medanich 3-5, Fowler 1-2, Harville 1-(-3).

UK — Fillion 10-73, Jones 11-42, Gruner 11-39, Parilli 8-22, Hamilton 3-14, Jones 3-9, Felch 4-6, Clark 3-6.

#### Passing

TCU — McKown 1-8-0-51; Bartosh 2-5-0-26; Fowler 2-4-1-22.

UK — Parilli 8-20-1-85.

#### Receiving

TCU — Medanich 3-43, Vaught 1-51, Floyd 1-5. UK — Meilinger 3-61, Ck 2-17, Fillion 2-11.

### OLE MISS 14, TCU 13

Ule Miss	U	- /	U	/	_	14
TCU	7	6	0	0	_	13
			Att	tendan	ce — 7	75,000

#### **TEAM STATISTICS** MISS TCU First Downs 11 12 Rushes-vards 54-233 36-92 Passing yards 20 137 Return yards 55 35 5-2-2 21-10-2 **Passes** Punts 5-29.0 6-42.7 Fumbles-lost 2-1 1-1 Penalties-yards 8-80 6-80

#### INDIVIDUAL STATISTICS

#### Rushing

TCU — Swink 19-17, Taylor 10-76, Hallbeck 12-33, Shofner 2-7, Finney 9-5, Wineburg 1-4, Pollard 1-1. MISS — Cothren 12-79, Lott 2-7, Kinard 3-5, Day 13-3,

Blair 6-(-2).

#### Passing

#### Receiving

TCU — Williams 1-13, Nickel 1-7.

MISS — Kinard 6-83, Cothren 2-19, Blair 1-28, Baker 1-7.

TCU 28, SYRACUSE 27							
TCU	7	7	7	7	_	28	
Syracuse	0	14	0	13	_	27	
			Att	endan	ce – 68	3,000	
TEAM STATISTICS							
			TCU			SU	
First Downs			15			16	
Rushes-yards		5	6-133		53-	235	
Passing yards			204			62	
Return yards			3			5	
Passes		16	6-13-0		7-	-3-1	
Punts			4-37.5		2-4	46.5	
Fumbles-lost			3-2			3-3	
Penalties-yards			4-40			1-5	

#### INDIVIDUAL STATISTICS

#### Rushing

TCU — Dike 11-54, Swink 12-41, Wineburg 6-17, Hallbeck 13-13, Curtis 3-11, Miller 1-6, Shofner 4-5, Vacek 1-4, Finney 4-(-18).

SU — Brown 26-132, Cann 8-28, Ridlon 5-22, Zimmerman 4-21, Kuczala 3-14, Coffin 3-8, Jackson 2-4, Ackley 2-2.

#### Passing

TCU — Curtis 12-15-0-176; Miller 1-1-0-28.

SU — Zimmerman 1-3-0-27; Brown 1-2-1-20; Ridlon 1-2-0,-15.

#### Receiving

TCU — Swink 4-60, Nikkel 3-57, Williams 2-37, Vacek 1-28, Shofner 2-16, Wineburg 1-6.

SU — Ridlon 2-47, Massey 1-15.

#### **BOWL HISTORY**

#### 1959 COTTON BOWL Air Force 0, TCU 0 · Jan. 1, 1959

DALLAS - The gentlemen operating the scoreboard had the easiest occupation in all land as the Southwest Conference champions (TCU) and the future generals (Air Force Academy) from Colorado Springs played the second 0-0 deadlock in the 23-year history of the New Year's Day classic ... It was the fourth tie game ever unreeled before a Cotton



Bowl assemblage ... It was a disappointing final for both clubs. The Horned Frogs took the field bearing an 8-2 record. The Falcons were unbeaten in 10 games and had their season immaculate but for a tie with lowa. The Frogs fumbled the ball on eight occasions and on three of these wasted possession. One of these came early in the final period and surely tried the composure of Coach Abe Martin as he saw the Falcons reclaim a bobble just eight steps from the Air Force Academy's end zone.

The field, covered by tarpaulin during the snow fall earlier in the week, was damp and contributed to the uneasy handling of the ball. The visiting Falcons also had difficulty retaining the sphere and lost control on three of their five fumbles. Jack Spikes attempted both of TCU's field goals, the first early in the opening period  $\dots$  The Airmen offered their severest threat midway of the second quarter ... It was here that the Frog line gave its best performance, restraining the Silver and Blue on the six, the spot from where George Pupich missed a field goal.

- Fort Worth Star-Telegram

# **1959 BLUEBONNET BOWL** Clemson 23, TCU 7 · Dec. 19, 1959

**HOUSTON** — The Frogs were drowned. 23-7, by a deadly sprinkle of Clemson passes in a seven-minute period of the final quarter ... The sudden Clemson scoring flood washed away a 7-3 lead TCU carried into the fatal final period. A narrow margin, but one that, at the time, appeared enough to send the luckless Tigers down to their fourth straight bowl defeat ...



Neither team had threatened seriously after Clemson's second quarter 22-yard field goal by Lon Armstrong, and TCU's lone touchdown, a 19-yard pass from Jack Redding to Harry Moreland with 5:45 left in the first half. Clemson had completed only one gaining pass all afternoon, that a 5-yard throw from Tiger quarterback Harvey White.

White must have spotted the silver lining in the gathering darkness for Tiger hopes. He took plenty of time behind the mammoth line and arched a long, high shot toward right end Gary Barnes, racing past TCU's Larry Dawson at the Frog 35. Armstrong added the extra point ... Two plays after the kickoff, Armstrong lassoed a pass from TCU quarterback Donald George ... From there, Lowndes Shingler, overwhelmingly voted outstanding back, came back to guide the Tigers for the final slap on the cheek to a proud TCU team which had gained wide respect as the class of the Southwest Conference, winning seven games to finish in a 3-way tie for the title.

- The Dallas Morning News

#### **1965 SUN BOWL** Texas Western 13, TCU 12 · Dec. 19, 1965

EL PASO, Texas. —

The Miners sulked off the field with a 10-point deficit at the intermission, but then pumped up Billy Stevens' arm and Joe Cook's foot and eventually deflated the Frogs, 13-12. Stevens, who gained second rank among the nation's passers this season, proved his stardom to TCU by racking up 208 vards on 21 pass completions, the most



ever against an Abe Martin team. The skinny sophomore had only seven strikes in the first half as the ball-controlling Frogs rammed into a 10-0 lead. Stevens made the 31st annual post season game a vastly different story in the second half

Stevens shot a 34-yard touchdown pass to 165-pound flanker Chuck Hughes and a startling comeback was begun ... The Miners drove 70 yards for a tying 21-yard field goal by Cook... Texas Western, a raging defensive team by this time, hopped on a TCU fumble at the Frog 29.

Cook kicked an 18-yard three-pointer FG four plays deep in the final period to boot the Miners into a 13-10 cushion. TCU's final two points were a gift. With 43 seconds left in the game ... The Miner quarterback raced back in his end zone for a safety ... The Frogs got their last chance. They could get only eight yards before the clock ran out.

Although Stevens won the great air race in the end, TCU's senior quarterback, Kent Nix got a head start.

David Smith hauling in Nix's 11-yard pass for the score ... The Frogs had another scoring opportunity in the first period ... (Bruce) Alford missed a kick from the 28.

- Fort Worth Star-Telegram

TCU	0	0	0	0	_	0
Air Force	0	0	0	0	_	0
			Atte	endan	ce – 75	,504
TEA BA OTATIOTIOO						
TEAM STATISTICS						
			TCU		A	4 <i>FA</i>
First Downs			9			13
Rushes-yards			48-190		45-	140
Passing yards			37			91
Return yards			59			35
Passes			11-3-0		23-1	2-2
Punts			9-38.8		7-3	38.1
Fumbles-lost			8-3			5-3

TCU 0, AIR FORCE 0

#### INDIVIDUAL STATISTICS

Rushing

Penalties-yards

TCU - Spikes 17-18, Moreland 3-35, Harris 7-24, Terrell 3-15, Lasater 4-15, Priddy 3-6, Dawson 5-4, Vacek 1-3, Gault 1-3, Enis 4-minus 23.

8-61

AFA — Galios 13-52, Quinlan 7-33, Lane 5-16, Pupich 7-12, Mayo 4-3.

Passing

TCU — Lasater 1-1-0-37; Enis 2-8-0-0; Dawson 0-2-0-0.

AFA - 9-19-2-70; Rosane 1-2-0-14; Kuenzel 2-2-0-7.

Receivina

TCU — Meyer 1-37, Gilmore 1-5, Harris 1-(-5).

AFA — Lane 4-27, Rodgers 2-17, Jozwiak 2-11, Rickey 1-19, Quinlan 1-10.

CLEM	SON	23, 1	CU	7
	0	2	n	20

Attendance - 55,000

Clemson TCU

TEAM STATISTICS

TCU	CU
12	16
39-89	54-203
70	103
10	61
17-7-4	13-6-1
5-32.0	3-37.0
1-0	3-1
5-35	3-23
	12 39-89 70 10 17-7-4 5-32.0 1-0

#### INDIVIDUAL STATISTICS

Rushing

3-15

TCU — Spikes 11-33, Harris 8-29, Priddy 3-17, Moreland 7-17, Sledge 1-11, Lasater 3-5, Reding 1-3, Terrell 1-1, Dawson 2-(-5).

Shingler 3-65, Daigeneault 12-50, Cline 9-33, Mathis 6-21, Scrudato 8-21, Usry 9-14, Pavilack 2-1.

Passing

TCU — George 3-7-2-37, Reding 1-2-0-19, Sledge 1-3-1-10, Dawson 2-4-1-4, Lasater 0-1-0-0.

White 4-9-1, 69 yards, Shingler 2-4-0, 24 yards.

Receiving

 Moreland 2-37, Harris 2-17, Meger 1-14, Reding 1-5, Dodson 1-(-3).

CU — Usry 2-5, Barnes 1-17.

#### **TEXAS WESTERN 13, TCU 12**

Texas Western	0	0	10	3	_	13
TCU	0	10	0	2	_	12

Attendance - 27,450

#### TEAM STATISTICS

	TCU	TWU
First Downs	18	14
Rushes-yards	49-100	24-12
Passing yards	157	202
Return yards	42	72
Passes	28-15-3	34-21-3
Punts	4-48.5	5-39.0
Fumbles-lost	4-3	2-0
Penalties-yards	5-35	3-45

#### INDIVIDUAL STATISTICS

Rushing

TCU -- Post 22-76, Landon 15-28, Smith 5-0, Nix 7-(-4).

TWU -Davis 14-44, Harrell 1-9, Yarborough 1-1, Stevens 8-(-42).

Passina

TCU - Nix 15-27-3-157: Landon 0-1-0-0.

TWU — Stevens 21-34-3-202.

Receiving

TCU — Campbell 6-74, Smith 5-39, Ball 3-35, Post 1-9. Hughes 6-115, Wallace 6-26, Anderson 4-45,

Yarborough 2-13, Harrell 1-13.

#### **BOWL HISTORY**

#### **1984 BLUEBONNET BOWL** West Virginia 31, TCU 14 · Dec. 31, 1984

**HOUSTON** — What had promise of being the exciting finish to an "unbelievable" season turned closer to a nightmare ... at least until TCU's dramatic fourth-quarter comeback restored some degree of respect to the outcome in the 25th edition of the Bluebonnet Bowl. The final score was West Virginia 31, TCU 14, But for the Horned Frogs there



were lots of dips and swerves along the way. For starters, a 21-point West Virginia blitz during a 14-minute span of the first half had somewhat of a sobering effect on the Purples. So did the loss of All-American running back Kenneth Davis, to a knee injury, in the early moments of the postseason

After being shoved up and down the field by the Mountaineers' offense (355 yards), while countering with little punch themselves (148 yards) during the first 30 minutes, the Horned Frogs did make a contest of it after the intermission, scoring the only touchdown of the second half while mounting a couple of other drives which nearly resulted in points. Much of TCU's second half turnaround was due to the passing arm of senior Anthony Gulley who finished with 150 yards passing including TD tosses to Dan Sharp and Keith Burnett. Senior receiver James Maness caught five passes for 90 yards but was no match statistically for the six-catch, 152-yard performance of WVU lightning bug.

-Associated Press

# 1994 INDEPENDENCE BOWL Virginia 20, TCU 10 · Dec. 28, 1994

SHREVEPORT, La. — A decade slipped by before TCU's Horned Frogs resurfaced from oblivion into the post-season... The Frogs mostly slipped however, as they trudged and muddied themselves on the rain-drenched field of Independence Stadium... Some 27,242 fans - a majority of them TCU supporters withstood the temptation to stay home ... The



view became painstakingly clear no matter the vantage point ... Virginia proved too good for these upstart Frogs and captured its first bowl triumph in five attempts since 1987 with the 20-10 victory ... "We can't use the field as an excuse in any way," TCU coach Pat Sullivan said. "I couldn't be more proud of our football team, but we weren't quite good enough in a couple of ways."

The 15th-ranked Cavaliers (9-3) dominated at the point of attack, where so many games will be won or lost ... The Frogs and their Southwest Conference-leading offense, which averaged 411.6 yards per game during the regular season, sustained nothing on this chilly, wet night. Virginia, which entered the contest with the nation's No. 1-ranked defensive unit against the run, surrendered only 191 yards and 11 first downs to the Frogs.

The running of junior tailback Andre Davis, who rushed for 97 yards on 24 carries, failed to provide enough offense on a night when (quarterback Max) Knake struggled. "The truth of it is I played terrible," said Knake. "If I could have played better, there may have been a different outcome."


Associated Press

#### **1998 SUN BOWL** TCU 28, USC 19 · Dec. 31, 1998

#### EL PASO, Texas

 With only six wins, many thought TCU was not worthy of a bowl appearance. But, the Horned Frogs proved their critics wrong in a big way.

Basil Mitchell rushed for 185 yards and two touchdowns on only 19 carries as TCU earned its first bowl victory in 41 vears with a 28-19 win over USC in the 65th Sun Bowl.



Quarterback Patrick Batteaux added 94 yards and two scores for TCU, which recorded its first post-season win since defeating Syracuse in the 1957 Cotton Bowl.

TCU (7-5) dominated the line of scrimmage, rushing for 314 yards while holding USC to a Sun Bowl record minus-23, breaking by two yards the mark set by Florida State in 1951. The Trojans (8-5) also posted the lowest rushing total in school history, eclipsing the previous record of minus-11 yards against lowa in 1976.

Mitchell fell just short of Charles Alexander's Sun Bowl rushing record of 197 yards. He opened the scoring with a three-yard run 7:07 into the first quarter.

True freshman Carson Palmer completed 17-of-28 passes for a season-best 280 yards to rally USC.

The Horned Frogs put away the game by chewing more than six minutes off the clock before pinning USC inside its 15 with less than two minutes remaining.

-aofroas.com

#### **WEST VIRGINIA 31, TCU 14**

West Virginia	14	17	0	0	_	31
TCU	0	7	0	7	_	14

Attendance — 46 000

#### TEAM STATISTICS

	TCU	WVU
First Downs	15	23
Rushing Yards	44-92	49-200
Passing yards	187	302
Return yards	26	42
Passes	12-22-1	17-31-1
Punts	6-47.5	4-37.0
Fumbles-lost	2-2	2-2
Penalties-yards	2-15	5-45

#### INDIVIDUAL STATISTICS

Rushina

TCU - Jeffery 10-37, Gulley 13-34, Sciaraffa 6-22, Davis 6-19, Littles 1-6, Riddick 7-(-6), Tatum 1-(-20).

WVU - Holifield 13-84, Wolfley 7-53, Gay 9-47, Randolph 6-25, Mullen 1-11, Peccon 7-8, Hill 2-6, White 4-(-34).

#### Passing

TCU — Gulley 9-14-0-150, Sciaraffa 3-8-1-37. WVU — White 16-30-1-280; Mullen 1-1-0-22.

#### Receivina

TCU — Maness 5-90, Burnett 3-65, Sharp 3-29, Davis 1-3. WVU - Drewery 6-152, Wolfley 3-36, Bennett 2-16, Fisher 2-17, Mullen 1-62.

#### VIRGINIA 20, TCU 10

Virginia	0	10	10	0	_	20
TCU	0	3	0	7	_	10

Attendance — 27 242

#### **TEAM STATISTICS**

	TCU	UVA
First Downs	11	20
Rushing Yards	32-126	52-237
Passing Yards	65	199
Passes	25-8-2	23-14-1
Punts	8-37.3	4-38.5
Fumbles-lost	2-1	1-0
Penalties-yards	6-39	9-66

#### INDIVIDUAL STATISTICS

TCU — Davis 24-97, Knake 4-17.

UVA — Brooks 17-114, Way 24-90, Barber 3-18.

Passing

TCU — Knake 24-8-1-65.

UVA - Groh 23-14-2-199.

Receivina

TCU - Brasfield 2-11, Collins 2-14, A. Davis 2-9,

Oliver 1-22, Washington 1-11.

UVA — Jeffers 3-60, Neely 3-55, Barber 3-2, Allen 2-32.

	TCU 28,	USC	19			
USC	0	3	13	3	_	19
TCU	14	7	7	0	_	28
			Atte	endar	nce – 41	6.612

TEAM STATISTICS		
	USC	TCU
First Downs	12	18
Rushes-yards	21-(-23)	61-314
Passing yards	280	51
Return yards	74	110
Passes	28-17-0	6-4-0
Punts	6-45.8	5-37.8
Fumbles-lost	1-0	0-0
Penalties-vards	7-49	6-55

#### INDIVIDUAL STATISTICS

Rushing

- Morton 11-18, Papadakis 3-5, Soward 1-1, USC -Palmer 6-(-47).

TCU -Mitchell 19-185, Batteaux 28-94, Tomlinson 12-30, Williams 2-5.

Passing

USC — Palmer 17-28-0-280.

TCU — Batteaux 4-5-51-0; Tomlinson, 0-1-0-0.

Receivina

USC -Soward 6-64, Parker 4-14, Miller 3-67, Bastianelli 2-36, Morton 1-5, Harris 1-4.

- Tomlinson 1-25, Maiden 1-22, Williams 1-4, Mitchell 1-0.

### **BOWL HISTORY**

#### **1999 MOBILE ALABAMA BOWL** TCU 28, East Carolina 14 · Dec. 22, 1999

MOBILE, Ala. — LaDainian Tomlinson ran for 124 yards and two touchdowns to lead TCU to a 28-14 victory over No. 20 East Carolina in the inaugural Mobile Alabama Bowl

It was the second consecutive bowl upset for TCU (8-4). East Carolina (9-3) entered the game as six-point favorites.

That didn't bother the Horned Frogs, who completely shut down the

Pirates' running game, holding them to minus-16 yards.

East Carolina went into the game focusing on stopping Tomlinson, whose 1,850 yards edged Heisman Trophy winner Ron Dayne for the NCAA Division I rushing title.

TCU, which alternated between quarterbacks Casey Printers and Patrick Batteaux, made it impossible for the Pirates to adjust.

Early in the first quarter, Printers gained seven yards on an option run to move TCU to the 2. Batteaux came in on the next play and pitched the ball to Tomlinson, who ran in for the touchdown. That tied the game at 7 and TCU slowly pulled away from there.

East Carolina, which couldn't run the ball at all against TCU, had to go to the air in the second half. It initially worked, but early in the fourth quarter, Russell Gary intercepted Garrard's pass and returned it 32 yards for a touchdown. That gave TCU a 28-14 lead with 14:04 to play.

- Associated Press

## **2000 MOBILE ALABAMA BOWL**

Southern Miss 28, TCU 21 · Dec. 20, 2000

MOBILE, Ala. — Jeff Kelly's 28-yard touchdown pass to freshman Kenny Johnson with eight seconds left lifted Southern Miss to a 28-21 victory over No. 13 TCU in the Mohile Alahama Bowl

In the first major bowl game of the season, TCU tailback LaDainian Tomlinson ran for 118 vards, his lowest total of the season. The Heisman Trophy finalist carried 28 times and scored two TDs in the third quarter.



Southern Miss (8-4) got a second chance after a fourth missed field goal, and trusted their senior quarterback instead of the shaky kicking game.

With 33 seconds left, they took over at the TCU 43yard line after Mobile native Etric Pruitt got a hand on John Braziel's punt. Kelly threw two incompletions, then scrambled 14 yards for a first down. On the next play, he lofted a perfect strike over the middle just above safety LaVar Veale's outstretched arm, victimizing the nation's top

The Horned Frogs (10-2) endured a December coaching change and uncertainty over who would lead them into the game. In the end, former defensive coordinator Gary Patterson replaced Dennis Franchione on the sidelines. Franchione left for Alabama Dec. 1 and was initially expected to coach the bowl game. TCU officials decided late last week to allow the Patterson era to begin a season

-gofrogs.com

### 2001 GALLERYFURNITURE.COM **BOWL**

Texas A&M 28, TCU 9 · Dec. 28, 2001

**HOUSTON** — Byron Jones intercented three passes in his first start and Joe Weber scored two touchdowns, helping Texas A&M end a four-game bowl losing streak with a 28-9 victory over TCU (6-6) in the galleryfurniture .com

The Aggies (8-4) beat their former Southwest Conference rivals for the 24th straight time.

Weber, voted offensive player of the game, broke a 7-7 second-quarter tie with a 2-yard touchdown run and added a 14-yard run that put the Aggies in control with 1:14 left in the third quarter.

TCU's Casey Printers was intercepted four times. Jones earned MVP honors and also was the defensive player of the game with three tackles. Starting in place of injured Sean Weston, Jones had only two broken-up passes on his defensive chart in 11 games before he returned his first interception 62 yards in the first quarter to the Frog 35.

The Aggies couldn't score on that chance but Jones had a 15-yard interception to the TCU 1-yard line in the second quarter, setting up Mark Farris' quarterback keeper for the score.

Charlie Owens scooped up a fumble by A&M running back Derek Farmer and returned it 89 yards for a TCU touchdown with four minutes left in the half for a 7-7 tie. It was the second longest fumble return in school history.

-gofrogs.com

#### **TCU 28, EAST CAROLINA 14**

TCU	7	14	0	7	_	28
East Carolina	7	0	7	0	_	14

Attendance - 34 200

#### **TEAM STATISTICS**

TCU	ECU
16	12
50-186	26-(-16)
174	239
69	140
19-13-1	37-20-1
6-31.7	7-38.1
1-1	0-0
8-80	3-15
	16 50-186 174 69 19-13-1 6-31.7 1-1

#### INDIVIDUAL STATISTICS

### Rushing

TCU — Tomlinson 36-124, Batteaux 6-37, Printers 7-27, Layne 1-(-2).

Henry 4-22, Wilson 9-16, Alston 1-(-7), Stokes 2-(-14), Garrard 10-(-33).

#### Passing

TCU - Printers 13-19-1-174.

ECU — Garrard 19-35-1-191; Alston, 1-2-0-48.

#### Receiving

TCU — Tomlinson 4-29, Scarborough 2-49, Maiden 2-41, Dunbar 2-16, Batteaux 1-17, James 1-13, Brown 1-9

ECU — Wilson 8-23, Chappell 5-116, Powell 2-67, Stokes 2-9, Floyd 1-11, Henry 1-9, Burns 1-4.

#### **SOUTHERN MISS 28, TCU 21**

TCU	7	0	14	0	_	21
Southern Miss	7	0	7	14	_	28

Attendance — 40 300

#### **TEAM STATISTICS**

First Downs         16         15           Rushing yards         43-150         36-158           Passing yards         115         159           Return yards         132         100           Passes         10-22-2         11-23-0           Punts         6-33.3         4-40.5           Fumbles-lost         2-0         0-0           Penalties-yards         8-68         5-35		100	USIVI
Passing yards     115     159       Return yards     132     100       Passes     10-22-2     11-23-0       Punts     6-33.3     4-40.5       Fumbles-lost     2-0     0-0	First Downs	16	15
Return yards     132     100       Passes     10-22-2     11-23-0       Punts     6-33.3     4-40.5       Fumbles-lost     2-0     0-0	Rushing yards	43-150	36-158
Passes         10-22-2         11-23-0           Punts         6-33.3         4-40.5           Fumbles-lost         2-0         0-0	Passing yards	115	159
Punts         6-33.3         4-40.5           Fumbles-lost         2-0         0-0	Return yards	132	100
Fumbles-lost 2-0 0-0	Passes	10-22-2	11-23-0
	Punts	6-33.3	4-40.5
Penalties-yards 8-68 5-35	Fumbles-lost	2-0	0-0
	Penalties-yards	8-68	5-35

#### INDIVIDUAL STATISTICS

### Rushing

TCU — Tomlinson, 28-118, 2 TD, Layne 7-31, Printers 8-1, — Nance 16-14, Kelly 11-43, Woods 8-12, Team 1-(-1).

#### Passing

TCU — Printers, 10-22-2-115. USM - Kelly, 11-23-0-159.

#### Receivina

- Brown 3-37, Layne 3-14, Dunbar 2-42, Maiden 2-22.

- Handy 5-84, Garner 3-42, Johnson 1-29, Mills 1-7, Woods 1-(-3).

#### TEXAS A&M 28, TCU 9

TCU	0	7	0	2	_	9
Texas A&M	0	14	7	7	_	28

Attendance — 53 480

#### **TEAM STATISTICS**

	100	A&IV
First Downs	11	17
Rushing Yards	24-(-26)	49-104
Passing yards	144	191
Return yards	107	143
Passes	15-30-4	9-20-0
Punts	6-49.8	7-41.7
Fumbles-lost	2-1	1-1
Penalties-yards	11-87	4-25

#### INDIVIDUAL STATISTICS

#### Rushing

TCU - Madison 11-29; Holts 3-9; Team 1-0; Dunbar 1-0; Printers 8- (-64).

TAM — Weber 9-59 2 TD; Farmer 17-33; Flemming 5-16; Joseph 8-13; Goynes 2-2; Mangum 1-0; Team 1-(-1); Long 1-(-4); Farris 5-(-14).

#### Passing

TCU - Printers, 15-30-4-144.

TAM — Farris, 9-19-0-191; Flemming 0-1-0-0; Long 0-0-0-0.

#### Receivina

TCU - Madise 7-65; Dunbar 4-36; Schobel 2-22; Williams 2-21.

 Carriger 2-57; Farmer 2-18; Weber 2-25; Jones 1-82 1 TD; Taylor 1-15; Porter 1-4.


#### **BOWL HISTORY**

### 2002 AXA LIBERTY BOWL TCU 17, Colorado State 3 · Dec. 31, 2002

#### MEMPHIS, Tenn.

- TCU figured out how to stop Colorado State standout Cecil Sapp after just two runs in the Liberty Bowl.

Sapp reeled off big gains of 59 and 25 yards on the Rams' first two possessions, but had 22 yards the rest of the game, and TCU tailback Ricky Madison stole the show with 111 vards rushing and a touchdown



as the Horned Frogs beat No. 23 Colorado State 17-3

It was the Horned Frogs' 500th victory in school history. Madison ran for 107 of his yards in the rainy second half as TCU's offense came alive after a sloppy opening by both

In the first half, the teams combined for three lost fumbles, two interceptions, a missed field goal and an unsuccessful faked field goal. Their sloppy play made for the lowest scoring first half of a Liberty Bowl since Penn State led Tulane 6-0 in 1979.

TCU (10-2) finally put together a seven-play, 62-yard scoring drive led by Lonta Hobbs in the closing minutes of the second quarter. The freshman ran for 39 yards in the drive, capped when Sean Stilley threw a 15-yard touchdown pass to LaTarence Dunbar with 1:21 remaining to put TCU up 7-0 at the break.

The Rams were held to 89 yards rushing - compared with 197 for TCU - for their lowest total of the season. TCU also outgained Colorado State 338-149.

- Associated Press

Colorado State TCU

#### **2003 PLAINSCAPITAL FORT WORTH BOWL** Boise State 34, TCU 31 · Dec. 22, 2003

#### FORT WORTH -

Rvan Dinwiddie, who ended his career as the most efficient passer in college football, threw for 325 yards and three touchdowns to lead the No. 18 Broncos (13-1) to a 34-31 win Tuesday night over No. 19 TCU in the inaugural Fort Worth Bowl.

Their bowl win on TCU's campus wasn't secured until sophomore

Mike Wynn was well short on a 51-yard field goal attempt, the first kick in his college career, with 7 seconds left.

TCU (11-2) had its school-record 13-game home winning streak snapped. The Frogs had been in contention for a Bowl Championship Series spot until their only regularseason loss Nov. 20 and then turned down an invitation to last week's GMAC Bowl because it conflicted with exams.

Dinwiddie hit 19 of 35 passes with two interceptions, but his last touchdown was an 18-yarder to Derek Schouman for the winning score with 12:43 left.

"I thought we beat them on both sides of the football. Three big plays beat us," TCU coach Gary Patterson said. "There's a reason they've won a lot of games."

- Associated Press

LoCoco hit a 44-yard field goal with 5:25 left in the game to put TCU on top 27-24 and the defense held Iowa State in check on the ensuing drive for the victory at Reliant Stadium. forced four Iowa State turnovers and Robert Merrill reached the century mark in rushing

yards for the 10th time in his career as he ran for 109 yards on 11 carries with a touchdown to help lead the Frogs to the win.

2005 EV1.NET

**HOUSTON BOWL** 

#14 TCU 27. Iowa State 24 · Dec. 31, 2005

**HOUSTON** — Peter

The TCU defense

TCU scored on its opening two possessions for a 14-0 lead just 6:36 into the contest. The two touchdowns came in a 1:55 span. The Horned Frogs took the opening kickoff and drove 80 yards in 12 plays, capped by a 20-yard Merrill

On the second play of Iowa State's ensuing possession, Jeremy Modkins forced a fumble that was recovered by Drew Coleman, giving the Frogs possession at the Cyclone 21. Three plays later, an Aaron Brown 7-yard scoring run extended TCU's lead to 14-0.

Iowa State scored 17 points in a 4:30 stretch of the second guarter to take a 17-14 lead with 10:30 left in the first half.

The Cyclones' third turnover of the first half, a fumble recovery by David Roach, led to the Frogs going back on top. The first snap of TCU's ensuing series saw Jeff Ballard connect on an 84-yard touchdown pass to Michael DePriest to give the Frogs a 21-17 lead with 4:05 left.

-gofrogs.com

#### TCU 17, COLORADO STATE 3

	Attendar	nce — 55,207
TEAM STATISTICS		
	CSU	TCU
First Downs	8	19
Rushing yards	31-89	52-197
Passing yards	50	141
Return yards	111	71
Passes	6-28-3	16-28-1
Punts	8-36.9	8-36.6
Fumbles-lost	5-3	2-1

7-49

#### INDIVIDUAL STATISTICS

Rushing

Penalties-yards

CSU — Sapp 19-106; Childs 1-0; Sanders 1-(-4); Van Pelt 9-(-6); Holland 1-(-7).

Madison 19-111; Hobbs 20-77; Holts 3-13; Stilley 7-10; Dunbar 1-0; Team 2-(-14).

#### Passing

Van Pelt 4-19-1-24; Holland 2-8-2-26;

Cuppari 0-1-0-0.

Stillev 16-28-1-141.

#### Receivina

CSU — Pittman 4-33; Dreessen 1-11; Cuppari 1-6.

TCU — Dunbar 6-71; Hobbs 3-10; Madise 2-18; Williams 2-12; Madison 1-12; McCarty 1-9; Harrell 1-9.

#### **BOISE STATE 34, TCU 31**

TCU	14	10	7	0	_	31
Boise State	7	17	3	7	_	34

Attendance — 38.028

#### **TEAM STATISTICS**

17

9-70

	TCU	BSU
First Downs	26	19
Rushing yards	57-280	29-117
Passing yards	214	325
Return yards	99	161
Passes	15-29-1	19-35-2
Punts	4-40.8	5-36.8
Fumbles-lost	2-2	0-0
Penalties-vards	6-57	6-70

#### INDIVIDUAL STATISTICS

Rushing

TCU — Hobbs 23-117; Hassell 19-110; Merrill 8-26; Rodgers 3-14; DePriest 1-14; Hayter 1-2; Kummer 2-(-3).

Mikell 16-101; Heck 6-11; Marks 3-7; Dinwiddie 2-0; BSU Team 1-(-1); Bady 1-(-1).

#### Passing

– Hassell 26-13-1-160; Kummer 2-2-0-54; TCU -

McCarty 1-0-0-0.

Dinwiddie 35-19-2-325.

#### Receiving

TCU — Harrell 6-107; Rodgers 4-51; McCarty 2-2; Hobbs 1-45; Andrus 1-6; Harmon 1-3.

Acree 8-150; Smith 3-21; Schouman 2-24; Carpenter 1-54; Gilligan 1-28; Bady 1-26; Mikell 1-10; Weldon 1-9; Heck 1-3.

#### TCU 27, IOWA STATE 24

TCU	14	10	0	3	_	27
Iowa State	0	17	7	0	_	24

Attendance - 37,286

#### **TEAM STATISTICS**

	TCU	ISU
First Downs	21	12
Rushes-yards	46-135	25-34
Passing yards	275	254
Return yards	87	15
Passes	21-33-1	20-33-2
Punts	7-37.4	8-42.1
Fumbles-lost	2-2	2-2
Penalties	14-134	6-51

### INDIVIDUAL STATISTICS

Rushing

TCU — Merrill 11-19 Brown 12-48 Massey 1-4 Rodgers 1-4, DePriest 1-2, Ballard 16-(-13), Team 4-(-19).

ISU Meyer 12-27, Coleman 3-9, Team 1-(-1), Hicks 9-(-1).

#### Passing

TCU — Ballard 21-33-275.

ISU - Meyer 20-33-2-254.

#### Receivina

TCU - Rodgers 4-46, Bryant 4-35, DePriest 3-97, Massey 3-11, Moore 2-34, Grimmett 2-18, Pearson 1-14, Hecht 1-12, Merrill 1-8.

Blythe 5-15, Flynn 3-32, Barkema 3-24, Davis 3-15, Sumrall 2-41, Hicks 2-23, Nickel 2-14.

## **BOWL HISTORY**

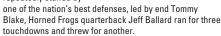
## 2006 SAN DIEGO COUNTY CREDIT UNION **POINSETTIA BOWL** #25 TCU 37, No. Illinois 7 · Dec. 19, 2006

DOINSETTIA BOW

SAN DIEGO — Penned in by a bunch of tough Horned Frogs, Garrett Wolfe had nowhere to

The national rushing leader was held to 28 yards, a whopping 130 below his average, and No. 25 TCU won a Poinsettia Bowl mismatch against Northern Illinois 37-7.

While Wolfe was repeatedly stuffed by



Ballard looked like more of a running back as he scored on runs of 10, 1 and 6 yards. He threw a 6-yard TD pass to tight end Brent Hecht and finished with 258 passing yards.

TCU's Lonta Hobbs rushed for 114 yards and one TD. Wolfe came in leading the nation with an average of

158.3 yards rushing and 178.9 all-purpose yards. The Horned Frogs, though, were fourth nationally in run defense after allowing only 67.6 yards per game. TCU kept

alive its string of not allowing a 100-yard rusher, one of only four teams to do so this year. Wolfe, who carried 20 times, came dangerously close

to his career-low of 24 yards set in his first game, the 2004 season opener. The Huskies had only five first downs and 60 yards of total offense, compared to 23 first downs and 456 yards for TCU.

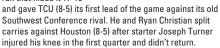
- Associated Press

# **2007 TEXAS BOWL** TCU 20, Houston 13 · Dec. 28, 2007

**HOUSTON** — Justin Watts had scored exactly one touchdown in his career at TCU before the Texas Bowl.

TD No. 2 marked the go-ahead touchdown early in the fourth quarter to help TCU to a 20-13 win over Houston.

The junior wove through the defense and danced into the end zone for an 8-yard touchdown run that made it 17-10



Quarterback Andy Dalton also ran for a touchdown for TCU. Dalton was 21-of-30 for 249 yards with one interception. Watts and Christian combined for 88 yards rushing on 12 carries.

A 15-yard leaping reception by Jimmy Young on third down kept the drive that ended in Watts' touchdown going. Young outjumped Carson Blackmon to grab the ball and managed to keep his left leg in bounds as he landed. It was initially ruled an incomplete pass, but the call was overturned after a review by officials.

The Cougars had a chance to tie it with less than 30 seconds to play but Case Keenum's pass sailed just beyond the fingertips of Jeron Harvey in the end zone. He had two more shots at the end zone, but the ball fell short on the first one and Chase Ortiz hit him as he threw the second one to end the game.

-Associated Press

## 2008 SAN DIEGO COUNTY CREDIT UNION POINSETTIA BOWL #11 TCU 17, #9 Boise State 16 · Dec. 23, 2008

SAN DIEGO — Joseph Turner dove into the end zone for the winning score, and LaDainian Tomlinson went nuts on the sideline.

Turner's 17-yard run midway through the fourth quarter gave the No. 11 Horned Frogs their first lead of the night, during a 17-16 victory over No. 9 and previously undefeated Boise State in the Poinsettia Bowl.



BSU was trying to finish 13-0 for the second time in three seasons. The Broncos took a 10-0 lead on Ian Johnson's 20-yard touchdown run midway through the first quarter, but their high-scoring offense bogged down against TCU's fast, aggressive defense.

TCU piled up yards if not points until finally wearing down the Broncos' defense in the fourth quarter. The Horned Frogs moved 80 yards in 10 plays on the winning drive, with Turner finishing it off by shedding a tackle inside the 5-yard line and diving into the end zone for a 17-13 lead.

After Turner's TD, Boise State got to the TCU 14 before having to settle for Kyle Brotzman's 33-yard field goal to

The Broncos got the ball back with 6 seconds left on their 33 and tried to lateral the ball after a catch, but Jeremy Childs' desperation flip was grabbed by TCU's Matt Panfil.

TCU outgained Boise State 472 yards to 250.

Associated Press

## TCU 37, NORTHERN ILLINOIS 7

Northern Illinois	0	0	0	7	_	7
TCU	6	10	14	7	_	37

Attendance - 29, 709

TE A M	SULLITATE

	NIU	TCU
First Downs	5	23
Rushes-yards	29-(-20)	46-198
Passing yards	80	258
Return yards	122	127
Passes	6-19-1	19-29-0
Punts	9-40.6	6-27.3
Fumbles-lost	1-0	2-0
Penalties	0-0	7-80

## INDIVIDUAL STATISTICS

Rushing

NIU — Wolfe 20-28, Anderson 3-4, Britt 1-(-4), Nicholson 5-(-48).

Hobbs 18-19, Brown 14-52, Ballard 11-19, Massey 3-18.

Passing

NIU - Nicholson 6-18-1-80. Morris 0-1-0-0.

TCU - Ballard 19-29-0-258

Receiving

NIU — Carter 2-14. Wolfe 2-2. Simon 1-62. Davis 1-2.

TCU — Harmon 6-94, Hobbs 3-61, Moore 2-26, Reagan 2-23, Bryant 2-20, Andrus 1-12, Brown 1-8, Massey 1-8, Hecht 1-6.

# TCU 20, HOUSTON 13

Houston	7	3	0	3	_	13
TCU	0	7	3	10	_	20

Attendance — 62.097

## **TEAM STATISTICS**

	UH	TCU
First Downs	20	19
Rushing yards	30-32	39-116
Passing yards	335	249
Return yards	83	120
Passes	23-38-0	21-30-1
Punts	6-50.2	7-37.6
Fumbles-lost	0-0	0-0
Penalties-vards	6-73	11-85

## INDIVIDUAL STATISTICS

Rushing

UH — Alridge 15-29, Kohn 1-5, Ganaway 1-0, Keenum 13-(-2).

Watts 12-46, 1 TD, Christian 12-42, Dalton 11-17, 1 TD, Turner 3-10, Dickerson 1-1.

Passing

UH - Keenum, 23-38-0-335.

TCU — Dalton, 21-31-1-249.

## Receivina

UH — Avery 10-120, McDaniel 5-55, Harvey 4-64, Kohn 1-67, 1 TD, Gilbert 1-16, Castile 1-9, Alridge 1-4.

Dickerson 3-57, Bryant 3-56, Reagan 3-35, Christian 3-30, Kerley 3-15, B. Johnson 2-17, Young 1-15, Turner 1-12, Frosch 1-9, Watts 1-3.

## **TCU 17, BOISE STATE 16**

Boise State	10	3	0	3	_	16
TCU	0	7	3	7	_	17

Attendance - 34,628

## TEAM STATISTICS

ILAW STATISTICS		
	BSU	TCU
First Downs	15	28
Rushes-yards	20-28	51-275
Passing yards	222	197
Return yards	153	105
Passes	22-35-1	22-36-2
Punts	4-48.0	4-32.0
Fumbles-lost	2-1	1-0
Penalties	4-25	6-63

## INDIVIDUAL STATISTICS

Rushing

BSU — Johnson 7-28, 1 TD, Harper 3-6, Perretta 5-4, Avery 2-1, Moore 2-(-10)

Brown 14-12, 1 TD, Turner 16-84, 1 TD, Dalton 16-84, Kerley 4-10, Christian 1-6

Passing

BSU - Moore 22-35-1-222.

TCU — Dalton 22-35-1-197, Kerley 0-1-1-0.

## Receiving

BSU — Childs 7-61, Pettis 4-64, Johnson 3-(-5), Perretta 2-78, Hawkins 2-10, Avery 1-6, Bissell 1-3, Brockel 1-3, Martin 1-1.

TCU - Bryant 6-67, Christian 6-53, Young 5-62, Brown 2-(-3), Reagan 1-11, Clay 1-7, Turner 1-0.


## **BOWL HISTORY**

## 2010 FIESTA BOWL #6 Boise State 17, #3 TCU 10 · Jan. 4, 2010

PHOENIX, Ariz. — Boise State reached into its bag of tricks again and stunned TCU in a Fiesta Bowl duel of unbeaten BCS busters. It was the first time two schools from leagues without automatic BCS bids have met in one of college football's

After the Broncos pulled off a gutsy fake punt at their own 33-yard line, Doug Martin scored the decisive touchdown

biggest bowls.



to give No. 6 Boise State a 17-10 victory over third-ranked TCU.

A 10-10 stalemate came alive when punter Kyle Brotzman hit wide-open Kyle Efaw with a 30-yard strike with about 9 minutes to play. Four plays later, Martin dove over a tackler from 2 yards out as the Broncos became the second school ever to go 14-0, joining Ohio State in 2002.

The Broncos caught the Horned Frogs napping on the fake punt by Brotzman. Kellen Moore then completed three straight passes to advance to the 2, and Martin scored to put Boise State up 17-10 with 7:21 to go.

TCU took over at its own 1 with 1:06 remaining and marched to the Boise State 30 before cornerback Brandyn Thompson disrupted a pass by Andy Dalton, and Winston Venable picked it off to end the threat. Thompson set up the winning drive with his second interception of the game. He returned his first pick 51 yards for the game's first score.

TCU's touchdown came on a 30-yard pass from Dalton to Curtis Clay that pulled the Frogs to within 10-7 at halftime.

- Associated Press

**Boise State** 

# **2011 ROSE BOWL**

#3 TCU 21, #5 Wisconsin 19 - Jan. 1, 2011

PASSION

TRADITION

PASADENA, Calif.

Andy Dalton threw a touchdown pass and ran for a score, linebacker Tank Carder swatted down a 2-point conversion pass attempt with 2 minutes to play, and No. 3 TCU completed a perfect season with its first Rose Bowl victory, 21-19 over fourth-ranked Wisconsin on Saturday

Bart Johnson caught an early TD pass and recovered a late onside kick for the Mountain



Dalton passed for 219 yards for TCU, which won't win the national title - that will go to either Auburn or Oregon. They meet in the BCS championship game in nine days.

Luke Shivers' 1-yard TD run put TCU ahead 21-13 early in the third quarter, but neither team scored again until Wisconsin mounted a 77-drive in the waning minutes. Montee Ball rushed for a 4-yard score with 2 minutes to play, but Carder made a perfectly timed leap at the line to bat down Scott Tolzien's throw to the end zone. The intended receiver was open in the end zone.

Dalton went 15 for 23 and rushed for a first-quarter score, winning the game's offensive MVP award. But the defense deserved the credit for hanging on when TCU couldn't score in the game's final 26 minutes.

Carder was the leader all game and the man at the end.


- Associated Press

## 2011 SAN DIEGO COUNTY CREDIT UNION POINSETTIA BOWL #16 TCU 31, La. Tech 24 · Dec. 21, 2011

SAN DIEGO - Casey Pachall and the TCU Horned Frogs are headed to the Big 12 Conference on an eight-game winning

Pachall highlighted a record-setting game with a 42-yard touchdown pass to Skye Dawson with 4:26 left to lift No. 16 TCU to a 31-24 victory against Louisiana Tech in the Poinsettia Bowl on Wednesday night.

It was the eighth straight victory for Mountain West Conference champion TCU



(11-2), which moves to the Big 12 next year. It was the third time this season TCU overcame a fourth-quarter deficit to win, including a 36-35 victory at Boise State on Nov. 12, the Broncos' only loss.

Pachall was 15 of 29 for 206 yards. He set school singleseason records with 228 completions, 2,921 yards and a completion percentage of 66.5, breaking marks previously held by Andy Dalton.

On the winning play, the sophomore took the snap in the shotgun and Dawson ran past safety Chad Boyd to pull in

The Horned Frogs, who beat Wisconsin in the Rose Bowl last season, had hoped to make it to a BCS bowl for the third straight season.

Associated Press

## **BOISE STATE 17, TCU 10**

TCU	0	7	3	0	_	10
			Atte	ndanc	e — 7	3,227
TEAM STATISTICS						
			BSU			TCU
First Downs			16			17
Decelelation and a			22 77		2	0.00

BSU	TCU
16	17
32-77	36-20
240	272
161	153
24-40-0	25-44-3
8-44.4	8-48.4
1-1	2-0
7-70	7-53
	16 32-77 240 161 24-40-0 8-44.4 1-1

## INDIVIDUAL STATISTICS

Rushing

BSU — Martin 16-42, 1 TD, Avery 12-20, Young 3-16, Moore 1-(-1)

Turner 7-22, Tucker 1-9, Wesley 2-8, Jackson 1-7, Dalton 9-(-10)

Passing

BSU - Ke. Moore 23-39-0-211; Brotzman 1-1-0-29.

TCU — Dalton 25-44-3-272

Receiving

BSU - Young 8-72, Efaw 4-75, Ki, Moore 4-28, Potter 2-21, Burroughs 2-9, Gallarda 1-16, Avery 1-13, Pettis 1-5, Martin 1-1

Kerley 6-65, Christian 5-40, Young 4-68, Hicks 4-45, B. Johnson 3-12, Clay 2-39, 1 TD, Tucker 1-3

## TCU 21, WISCONSIN 19

Wisconsin	10	3	0	6	_	19
TCU	14	0	7	0	_	21
			Atte	endano	ce — 9	4,118

WIS

TCU

## **TEAM STATISTICS**

First Downs	20	18
Rushing yards	46-226	26-82
Passing yards	159	219
Return yards	171	248
Passes	12-21-0	15-23-0
Punts	3-42.0	4-36.5
Fumbles-lost	1-0	0-0
Penalties-yards	6-41	4-20

## INDIVIDUAL STATISTICS

Rushing

WIS - Ball 22-132; Clay 11-76; White 8-23; Nortman 1-11; Tolzien 4-(-16).

Dalton 9-28, 1 TD; James 4-24; Tucker 4-15; Wesley 4-13; Kerley 2-5; Shivers 1-1, 1 TD.

Passing

WIS - Tolzien 12-21-0-159.

TCU — Dalton 15-23-1-219.

Receivina

WIS — Kendricks 4-36; Toon 3-46; Gilreath 2-23; Ewing 1-28; Abbrederis 1-16; Anderson 1-10.

Kerley 6-58; Young 5-57; Boyce 1-44; Wesley 1-33; B. Johnson 1-23, 1 TD; Hicks 1-4.

## **TCU 31, LOUISIANA TECH 24**

TCU	0	10	7	14	_	31
Lousiana Tech	3	7	14	0	_	24

Attendance — 24,607

TEAM STATISTICS		
	TCU	LAT
First Downs	22	19
Rushing yards	51-190	27-96
Passing yards	206	264
Return yards	140	134
Passes	15-29-1	21-43-1
Punts	5-43.8	5-43.2
Fumbles-lost	1-1	2-1
Penalties-yards	7-66	6-31

## INDIVIDUAL STATISTICS

Rushing

TCU — Wesley 16-77, 1 TD; James 14-51; Pachall 8-31; Tucker 7-18 1 TD; Carter 1-15; Shivers 2-2; Dawson1-(-1), Team 2-(-3).

LAT — Lee 20-64, 1 TD; Cameron 6-23; Patton 1-9.

Passing

TCU - Pachall 15-29-1-206.

LAT — Cameron 21-43-1-264.

Receiving

TCU — Boyce 5-66: Dawson 4-85. 1 TD: Porter 2-22: L. Brock 1-11; Shivers 1-10; Tucker 1-7; Jones 1-5.

White 7-110, 1 TD; Patton 5-67, 1 TD; Ikharo 4-41; Casey 2-24; Isham 2-13; Gru 1-9.

## **BOWL HISTORY**

## 2012 BUFFALO WILD WINGS BOWL Michigan State 17, TCU 16 · Dec. 29, 2012

TEMPE, Ariz. — Dan Conroy kicked a 47-yard field goal with 1:01 left, Le'Veon Bell ran for 145 yards, and Michigan State rallied to beat TCU 17-16 in the Buffalo Wild Wings Bowl.

Michigan State labored through the first half before going on a 90-yard march capped by Connor Cook's 15-vard touchdown pass to Aaron Burbridge in the



third quarter. The Spartans recovered a muffed TCU punt at the 4-yard line midway through the fourth quarter, and Bell scored two plays later by racing around left end for a 14-13 lead

TCU rallied to set up Jaden Oberkrom for a 53-yard field goal but left Conroy too much time for his second straight postseason game-winner.

Bell, who entered the game as the nation's third-leading rusher, had nowhere to go early on. Filling holes inside and stringing plays out toward the sidelines, TCU stuffed the back on nearly every touch, holding him to 38 yards on 11 carries in the first half. MSU produced only three first downs and 76 total yards in the opening stanza.

The Frogs started gashing the Spartans for decent-sized chunks with their option midway through the first quarter, setting up Matthew Tucker's 4-yard touchdown on an end-around.

Oberkrom followed with a 47-yard field goal and added another from 31 yards after Trevone Boykin hit Josh Boyce on a 61-yard pass to put TCU up 13-0 at halftime. Boykin threw for 201 vards for TCU.

- Associated Press

## **MICHIGAN STATE 17, TCU 16**

TCU	7	6	0	3	_	16
Michigan State	0	0	7	10	_	17

Attendance - 44.617

## **TEAM STATISTICS**

	TCU	MSU
First Downs	13	13
Rushes-yards	30-87	42-123
Passing yards	201	104
Return yards	89	104
Passes	13-29-1	11-27-0
Punts	7-39.3	11-43.7
Fumbles-lost	1-1	1-0
Penalties	5-39	7-72

## INDIVIDUAL STATISTICS

Rushing

TCU — Boykin 13-37; Tucker 8-28, 1 TD; Catalon 7-20; S. Dawson 1-2; Team 1-0.

-Bell 32-145, Cook 3-11, Hill 1-(-1), Team 1-(-2), Maxwell 5-(-19).

Passing

TCU - Boykin 13-29-1-201.

- Maxwell 6-15-0-28; Cook 4-11-0-47; Bell 1-1-0-29.

Receivina

 Boyce 5-91; L. Brown 2-34; B. Carter 2-11; Tucker 2-0; Listenbee 1-59; C. White 1-6.

-Sims 3-24; Burbridge 3-22, 1 TD; Bell 2-13; Hammock 1-29; Lippett 1-12; Mumphery 1-4.


## 2014 CHICK-FIL-A **PEACH BOWL**

#6 TCU 42, #9 Ole Miss 3 · Dec. 31, 2014

ATLANTA - No. 6 TCU rode three touchdown passes from Trevone Boykin and a dominant defense to a 42-3 rout of No. 9 Ole Miss in the Chick-fil-A Peach Bowl.

Josh Doctson had two touchdown catches and Aaron Green ran for a score and added a touchdown recention for the Horned Frogs (12-1).

Bo Wallace threw three interceptions, including one caught in the Rebels end zone by defensive end James McFarland for a touchdown.



The action was as lopsided as the score. TCU finished with 423 yards and allowed only 129 to Ole Miss. The Rebels were held to 9 yards rushing in the biggest margin of victory in Peach Bowl history.

TCU led 28-0 at halftime

Ole Miss ranked first in the nation with its average of only 13.8 points allowed. Turnovers and TCU's quick-strike offense were too much to overcome.

Wallace completed only 10 of 23 passes for 109 yards.

The Horned Frogs turned two Ole Miss turnovers into 14 points. On the Rebels' third snap of the game, a pass from Wallace was picked off by safety Chris Hackett. Two plays later, Kolby Listenbee threw a 31-yard touchdown pass to Aaron Green.

Late in the half, Wallace tried to avoid a safety when pressured in his end zone by tossing the ball away, but McFarland snatched the ball up before it hit the turf for an instant touchdown and a 28-0

Wallace was sacked five times - all in the first half. The rout continued in the third quarter as Bovkin threw touchdown passes of 35 vards to Listenbee and 27 vards to Doctson. The scoring catch moved Doctson past Reggie Harrell's team-record

– Associated Press

total of 1,012 yards receiving in 2003.

## TCU 42, OLE MISS 3

Ole Miss	0	0	0	3	_	3
TCU	14	14	14	0	_	42

Attendance - 65,706

## **TEAM STATISTICS**

	IVIISS	160
First Downs	10	24
Rushes-yards	37-9	42-177
Passing yards	120	246
Return yards	166	72
Passes	11-27-3	27-37-3
Punts	8-43.1	4-42.2
Fumbles-lost	2-1	2-1
Penalties	6-44	5-55

## INDIVIDUAL STATISTICS

Rushing

TCU — Green 18-68; Boykin 10-65; Johnson 8-31; Hicks 4-6; Murphy 1-4; Echols-Luper 1-3.

-Mathers 7-26; Kincade 3-5; Wilkins 4-3; Walton 8-3; Team 1-(-14); Wallace 14 - (-14).

Passing

TCU — Boykin 22-31-3-187; Kohlhausen 4-5-0-28;

Listenbee 1-1-0-31.

-Wallace 10-23-3-109: Kincade 1-3-0-11: Team 0-1-0-0.

## Receivina


TCU — Doctson 6-59; Listenbee 3-44; Slanina 3-16; D. Porter 3-15; Green 2-46; E. Porter 2-20; Gray 2-18; Moore 2-12; Gilbert 1-8; White 1-8; Story 1-2; Boykin 1-(-2).

-Pack 4-55; Core 3-28; Mathers 1-11; Engram 1-11; Adeboyejo 1-10; Walton 1-5.

## **2016 VALERO ALAMO BOWL** #11 TCU 47, #15 Oregon 41 · Jan. 2, 2016

## SAN ANTONIO -

Bram Kohlhausen's 8-yard touchdown run in the third overtime carried No. 11 TCU to a wild 47-41 victory over No. 15 Oregon in the Alamo Bowl as the Horned Frogs stormed back from a 31-0 halftime deficit behind a backup quarterback. The 31-point comeback to win tied the record for a bowl game. matching Texas Tech in the 2006 Insight Bowl against Minnesota.



Oregon stormed to the

big lead early behind quarterback Vernon Adams Jr., but he was knocked out of the game late in the second quarter after taking a hard hit to the head. Oregon gained only 18 yards in regulation in the second half

Kohlhausen started in place of TCU's Trevone Boykin and passed for 351 yards and two touchdowns and ran for two more scores.

After trailing 31-0 at halftime, TCU scored on all of its possessions in the second half and overtime. The Horned Frogs started their march back with 17 points in the third quarter, twice scoring touchdowns on fourth down. Kohlhausen threw a touchdown pass to Jaelen Austin, then ran 2 yards for his first score.

Jaden Oberkrom's 22-yard field goal with 19 seconds left tied it, and TCU scored first in the first overtime when Kohlhausen hit Emanauel Porter for a 7-yard touchdown. Oregon answered with Royce Freeman's third touchdown run.

After the teams exchanged field goals in the second overtime, Kohlhausen sneaked around the right end on an option, and seemingly disappeared behind his blockers until he was in the end zone. TCU's 2-point conversion pass attempt failed, but Oregon's final chance to tie and keep the game going ended with an incomplete pass on fourth down near the goal line.

- Associated Press

## TCU 47, OREGON 41

Oregon	21	10	0	0	7	3	0	_	41
TCU									

Attendance - 64.569

## **TEAM STATISTICS**

	ORE	TCU
First Downs	21	27
Rushes-yards	48-186	47-174
Passing yards	233	371
Return yards	124	11
Passes	20-35-0	30-47-1
Punts	7-32.4	5-36.0
Fumbles-lost	4-1	1-0
Penalties	5-24	8-83

## INDIVIDUAL STATISTICS

Rushing

TCU — Green 25-101: Kohlhausen 11-45: Turnin 5-16: Hicks 6-12

ORE Freeman 26-130; Brooks-James 3-50; Griffin 4-41; Buckner 1-10; Nelson 2-6; Benoit 2-5; Adams, Jr. 4--8, Lockie 3--17.

## Passing

TCU - Kohlhausen 28-45-1-351; James 1-1-0-0;

Sawyer 1-1-0-0.

Adams, Jr. 13-19-0-197; Lockie 7-15-0-36; Wheeler 0-1-0-0

## Receiving

TCU - Nixon 9-71; Turpin 5-65; Austin 4-67; Porter 4-53; Green 2-56; Stewart 2-39; Hicks 2-2; James 1-19;

Carrington 7-107; Addison 5-29; Stanford 3-32; Freeman 2-23; Nelson 2-12; Baylis 1-30.

## **BOWL HISTORY**


# 2016 AUTOZONE LIBERTY BOWL

Georgia 31, TCU 23 · Dec. 30, 2016

MEMPHIS, Tenn. - No matter how difficult it was to find running room early on, Georgia kept trying to establish its ground attack.

establish its ground attack.
That stubborn approach
eventually paid off.

Nick Chubb and Sony Michel combined to rush for 229 yards and two touchdowns Friday as Georgia came from behind in the fourth quarter to beat TCU 31-23 in the AutoZone Liberty Bowl.



Chubb rushed for 142 yards and a touchdown on 17 carries, while Michel ran for 87 yards and a score on 16 attempts.

Held in check for much of the game, Chubb closed the third quarter with a 48-yard burst that set up Rodrigo Blankenship's field goal to put Georgia ahead 24-23 with 13:27 left. Chubb then rushed for 57 yards in the final period, including a 13-yard touchdown with 2:48 remaining.

Missed opportunities proved costly for the Horned Frogs, who led 16-7 in the first half and carried a 23-21 advantage into the fourth quarter.

Kenny Hill threw a pair of touchdown passes to John Diarse and also ran for a third score.

- Associated Press

## **GEORGIA 31, TCU 23**

Georgia	7	7	7	10	_	31
TCU	9	7	7	0	_	23

Attendance - 51,087

## **TEAM STATISTICS**

	UGA	TCU
First Downs	17	17
Rushes-yards	44-248	39-175
Passing yards	164	146
Return yards	83	149
Passes	12-21-0	18-28-0
Punts	5-34.8	3-40.3
Fumbles-lost	2-1	2-2
Penalties	7-45	2-10

## INDIVIDUAL STATISTICS

Rushing

TCU — Hicks 15-88; Hill 17-72; Anderson 4-12; Turpin; 2-3;

Olonilua 1-0

UGA — Chubb 17-142; Michel 15-87; Ramsey 1-11; Eason 6-7;

McKenzie 1-3; Herrien 2-1

Passing

TCU — Hill 18-27-0-146; Diarse 0-1-0-0;

UGA — Eason 12-21-0-164

Receiving

TCU — Hicks 5-21; Graham 3-37; Stewart 3-29; White 2-21;

Diarse 2-19; Sianina 1-10; Johnson 1-6; Anderson 1-3

GA — McKenzie 4-103; Wims 3-11; Michel 2-39

Nauta 2-8; Godwin 1-3

## **ALL-TIME LEGENDS**

## **RAGS MATTHEWS (1925-27)**

Raymond (Rags) Matthews became the first player in TCU football history to earn All-America honors in 1927, during his second straight All-Southwest Conference season as an end. Matthews was somewhat of a rags to riches story. A product of Polytechnic High School of Fort Worth, he was regarded as a big and awkward but unusually aggressive recruit. As a sophomore, he was used at guard. Prior to his junior year, Rags was shifted to end. He became the third person in TCU annals to earn varsity letters in four sports. Before picking up his diploma, Matthews had numerals for football, basketball, baseball and track. "The Raggedy Man," as he was called by some scribes, made a reputation for himself and his school with his taunting, verbal challenges to opposing players.




## JIMMY LAWRENCE (1933-35)

Jimmy Lawrence may be the most underrated player in the history of Frogs football, playing his most brilliant football in the shadow of the great Sam Baugh. Lawrence had three great seasons for TCU, leading the team in rushing in 1933 and 1935 and in scoring in 1934 and 1935, while also tying as leading receiver in 1935. The native of Harlingen, Texas, was described as "the heart of the Frogs' power attack and one of Sam Baugh's best targets in the forward pass." Primarily a halfback, Lawrence also served as the team's punter and played safety on defense. He was named All-Southwest Conference as a sophomore and as a senior. Legend has it that he would have made it as a junior if he hadn't punched out the umpire in a game that season. Lawrence played professionally for the Chicago Bears from 1936-38 and for the Green Bay Packers from 1939-41.



## **CY LELAND (1928-30)**

Cy Leland stands out as one of the most successful multi-sport athletes in TCU history, as he ranks as one of the school's best both on the football field and on the track. An All-Southwest Conference halfback on the Frogs' 1929 unbeaten conference championship team, Leland rushed for 100 yards four times in his career and three times in 1929. His 13 rushing touchdowns that season stood as a school record for 26 years, while his 17 career scores sat at the top of the TCU career charts until 1956. He led the nation in 1929 with a 7.2 yards per attempt rushing average, and his 93-yard punt return for a touchdown against Baylor that season remains the school record. Despite his football exploits, Leland's crowning athletic achievment came on the track, as he tied the world record in the 100-yard dash with a mark of 9.4 seconds at the 1930 Kansas Relays.



## **DARRELL LESTER (1933-35)**

One of TCU's all-time two-way line performers, Darrell "Iron Man" Lester carved his niche into SWC football lore during the early 1930s. Called "Iron Man" because of his burning desire to play every second, Lester anchored the Horned Frogs football team from 1933 to 1935, winning a total of 30 ball games, including captaining the 1935 12-1 squad. A native of Jacksboro, Texas, the 220-pound Lester not only was a consensus-choice All-American selection in 1934 – the university's first ever– but he repeated those honors after the 1935 season, becoming the Southwest Conference's first two-time All-America player (1934 and 1935). Lester helped TCU to a stirring 3-2 Sugar Bowl victory over LSU. Lester performed for a pair of seasons with the Green Bay Packers (1937 and 1938) before a shoulder injury forced his early retirement from the sport. A founder of the Bluebonnet Bowl, he was inducted into the College Football Hall of Fame in 1988.



## **ALL-TIME LEGENDS**

## **DUTCH MEYER (HEAD COACH 1934-52)**

L.R. (Dutch) Meyer ranks as one of college football's true coaching legends, leading the Horned Frogs as head coach from 1934 to 1953 and then as the director of athletics from 1950-63. Under his guidance, the Frogs won two national championships (1935 and 1938) and a trio of Southwest Conference titles. During that 20-year period "The Saturday Fox" - a master of the major upset - helped TCU to a 138-82-15 record as well as posting an 85-71 varsity baseball mark. An innovator, inspirational orator and football tactician of immense talents, Meyer introduced to college football the spread offense, thus enhancing the passing game with the help of two of the greatest passers in the game: Davey O'Brien and Sammy Baugh. Meyer spent his entire career at TCU, gaining the nickname in the Fort Worth area of "Mr. Football." He began his Horned Frog career as the freshman coach in 1923 before gaining the head coaching position in 1934. He led TCU to seven bowl games.



THE	E DUT	CH MEY	ER Y	EARS
Year	Wins	Losses	Ties	Pct.
1934	8	4	0	.667
1935*	12	1	0	.923
1936	9	2	2	.923
1937	4	4	2	.500
1938#*	11	0	0	1.000
1939	3	7	0	.300
1940	3	7	0	.300
1941	7	3	1	.682
1942	7	3	0	.700
1943	2	6	0	.250
1944#	7	3	1	.682
1945	5	5	0	.500
1946	2	7	1	.250
1947	4	5	2	.455
1948	4	5	1	.450
1949	6	3	1	.650
1950	5	5	0	.500
1951#	6	5	0	.556
1952	4	4	2	.500
Totals	109	79	13	.575
Notes: *	*-Nationa	al Champs; #	#-SWC C	hamps

## **SAM BAUGH (1934-36)**

Perhaps no other player made a more powerful impact on football in the Southwest than did Slingin' Sammy Baugh of TCU during the 1930s. A flawless passer, a dandy punter and a gifted defensive back, the angular Baugh was called by Dutch Meyer "the greatest athlete I ever saw." Generally considered the first of the great passers in college football, all Baugh did was rewrite the SWC and TCU passing and punting record books and sprinkle in a few interception (not thrown but caught) marks for good measure. Some of his school records stood for over 50 years. In three years (1934-35-36), Baugh, whose jersey was formally retired by TCU in 1993, deftly helped the Horned Frogs to 29 victories, a Sugar Bowl crown and a Cotton Bowl title. The Sweetwater, Texas native was a unanimous two-time All-SWC selection and a consensus All-American in 1936. He later became a nine-time All-Pro during his 16 illustrious seasons with the Washington Redskins. Baugh is a member of every collegiate and professional football hall of fame.




## **JOHNNY VAUGHT (1934-36)**

Rare individuals come along who leave their Hall of Fame marks on the gridiron as both a player and coach; former TCU great Johnny Vaught managed to pull it off, captaining the Horned Frogs' 1932 conference championship and heading the Ole Miss football program for a quarter century. From 1930-32, he earned All-Southwest Conference honors twice and consensus All-America honors as a guard. Vaught, the first genuine All-American footballer developed and displayed on the Fort Worth playing fields, served as a standout lineman for the Horned Frogs teams during the 1930-31-32 campaigns. He helped the team to a 28-4-2 record and its second-ever SWC championship under the leadership of Coach Francis Schmidt. Vaught began his coaching career at North Carolina from 1936-41. In 1946, he assisted at Ole Miss for a year before moving up to head coach in 1947. In his 25-season tenure with the Rebels, 18 of his teams went to bowl games, 10 rated in the nation's Top 10, and four ranked among the top five. He led the school to six Southeastern Conference titles and compiled 190 victories before retiring in 1970. An election to the National Football Foundation Hall of Fame followed soon after in 1979.



## **DAVEY O'BRIEN (1936-38)**

Davey O'Brien became the first person to win the Heisman, Walter Camp and Maxwell trophies as the nation's outstanding football player. After directing the Horned Frogs to the national championship in 1938, he was the first winner of the coveted Heisman to come from the Southwest Conference. He did it all – running, passing, place-kicking, returning kicks, punting and intercepting passes. O'Brien held national records for number of punts returned in a season (58 in 1937); total punt and kickoff returns in a season (72 in 1937); and total punt returns in a career (116). He held many other passing and total offense records that slowly have been broken through the years. He led the nation in passing both in 1937 and 1938, and was the tops in total offense across the nation in 1938. The Horned Frogs' amazing quarterback threw a touchdown pass in every game in 1938. He played all but 14 minutes of the entire 1937 season.



## **ALL-TIME LEGENDS**

## **KI ALDRICH (1936-38)**

"Aldrich is probably the greatest defensive center in history." That's the way LIFE magazine described TCU's center-linebacking demon, Charles "Ki" Aldrich, following the 1938 season when the Horned Frogs won the national championship. Aldrich, the 5-11, 198-pounder from Temple, Texas, had been a consensus All-American (after earning some first team A-A honors the previous season) that year, plus he was named all-Southwest Conference for the third time. He was considered so important to TCU that his teammates named him MVP of the team, a surprising feat when one considers that it was Davey O'Brien who became the Southwest Conference's first Heisman Trophy winner that same season. Many years later, former Horned Frog teammate and one-time childhood neighbor, Sam Baugh, said of the phenomenal Aldrich: "Ki was absolutely the toughest player I was ever around." After being drafted in the first-round of the 1939 draft, Aldrich played professionally with the Chicago Cardinals and the Washington Redskins. He was elected to the National Football Hall of Fame in 1960.



## **LINDY BERRY (1946-49)**

It was only natural for a guy named after that famed aerialist Charles Lindbergh to become one of the best passers in the nation. So, it was no surprise to some when Lindy Berry became just that in the late 1940s. After gaining second-team all-Southwest Conference honors as a sophomore, Berry saved the best for last, making the first all-league teams as a junior, and as a senior, when he capped his career with prominent All-America mention in 1949. Berry led Southwest Conference football in both rushing and total offense as a junior during the 1948 season and found himself as the busiest back in the nation with his 324 total offensive plays. He ranked No. 4 in the NCAA in total offense. Captain as a senior, Berry again paced the SWC in total offense, ranking third in the nation. Although known mostly for his offensive fireworks and feats, Berry was quite a defensive star, too. His interception of a Texas pass in the fourth quarter of the 1949 game near the TCU goal enabled the Horned Frogs to hang on for a 14-13 upset.



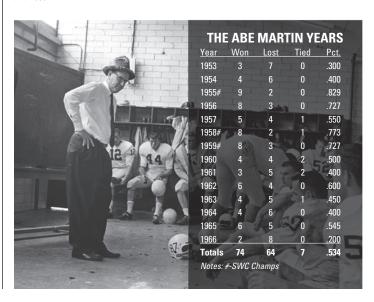
## I.B. HALE (1936-38)

The physically impressive I.B. Hale was hailed as the "greatest lineman in America" by famed sportswriter Francis Wallace in 1938. As well as serving as team captain, the 6-2, 245-pound Hale anchored the offensive and defensive lines from his tackle spot for the Frogs' 1938 national championship team. He gained All-America honors in both 1937 and 1938, as well as all-SWC recognition both his junior and senior seasons at TCU. Hale, whose brilliant college career spanned both the first-ever Cotton Bowl (TCU vs. Marquette in 1937) and the 1939 Sugar Bowl, had been a teammate of Davey O'Brien at Dallas' Woodrow Wilson High School. After his career at Frogland, Hale was a first-round pick in the NFL. Later a high school coach, a member of the Federal Bureau of Investigation and a top-rated Southwest Conference football official prior to his death in 1971, Hale was inducted posthumously into the Texas Sports Hall of Fame in 1985.



## ABE MARTIN (HEAD COACH 1953-66)

Othol "Abe" Martin led the Frogs to a 74-64-7 record over 14 season prior to serving as TCU athletics director for a decade from 1966 through 1975. A founding member of TCU's Southwest Conference dominance, having played on the first TCU team to win the SWC championship in 1929, Martin began his TCU coaching career as the head coach of the freshman football team in 1945 before his promotion in 1953 following the Dutch Meyer era. Truly a player's coach, Martin's TCU ballclubs won three SWC crowns and played in five post-season bowl games, including victories in three Cotton Bowls. Also, some of the university's greatest football players — Jim Swink, Don Floyd, Bob Lilly, Hugh Pitts, Norman Hamilton, Jack Spikes, and Tommy Joe Crutcher just to name a few — were produced during the Abe Martin era. Seven of them claimed All-American honors, and more than a dozen all-Southwest Conference recognition. Martin was named SWC Coach of the Year in 1955 and 1958



## **ALL-TIME LEGENDS**


## **JIM SWINK (1954-56)**

Few players in the history of college football have enjoyed as much success against one team as Jim Swink did against the rival Texas Longhorns during his three-year stint of 1954-55-56. During that three-game series, Swink did practically everything to the Longhorns except barbecue Bevo, rushing for an average of 168 yards per game while scoring 19 points per contest. He averaged 13.3 yards every time he carried the pigskin from scrimmage against the Horns. The "Rusk Rambler" is still regarded as one of the greatest running backs ever to play for TCU and in the SWC; his great games were numerous, with his gliding, side-stepping running style. As a junior in 1955, he was the nation's leading scorer and second-leading ground gainer, totaling 125 points and rushing for 1,283 net yards. A two-time All-American, Swink finished runner-up for the Heisman Trophy for his performance that season and was later named to the Cotton Bowl Hall of Fame in 2000. Half a century later, Jim Swink's legend still surrounds TCU.




## **DON FLOYD (1957-59)**

The fabulously-gifted Don Floyd was the stalwart of TCU's stellar forward walls of the 1958 and 1959 campaigns. By clearing massive paths for such standouts as All-American Jack Spikes and all-SWC Marvin Lasater on offense, and while supplying some punishing stops on the other side, Floyd helped the Horned Frog gridders to a pair of conference crowns and two consecutive bowl showings. Floyd, a product of Midlothian, Texas, captured all-Southwest Conference and All-America honors at tackle in both his junior and senior campaigns, including consensus All-America credentials in 1959. Floyd's impressive two-way performance versus Texas in 1958, clearing a major hurdle in TCU's drive to the Cotton Bowl, earned him Associated Press National Lineman-of-the-Week honors. Floyd helped captain the '59 team. Although not overly large for his position (he played college ball at 6-3 and 220 pounds), Floyd played for eight NFL seasons (1960-67) with the Houston Oilers.



## **BOB LILLY (1958-60)**

It is somewhat debatable whether Bob Lilly's collegiate football career or his professional one was more impressive since both were absolutely superb tenures of Hall of Fame proportions. A member of the all-time SWC Dream Team, this great from Throckmorton was the main thrust behind the 1958-59-60 Horned Frog teams which captured two Southwest Conference titles, plus appeared in the 1959 Cotton Bowl, as well as the Bluebonnet Bowl the following season. Lilly was a consensus All-America choice in 1960. And in the spring of 1961 he became the Dallas Cowboys' first-ever draft choice. He would later go on to earn the nickname "Mr. Cowboy." For 14 seasons, nine times as an All-Pro, Lilly terrorized the National Football League as a dominating defensive tackle. He became Dallas' first member of the "Cowboy Ring of Honor" and was inducted into the Professional Football Hall of Fame in 1980. Lilly was named to the NFL's 75th Anniversary All-Time Team in 1994.



## **MICHAEL REEDER (1994-97)**

The top place kicker in TCU history, Michael Reeder set a new standard for Frogs in the department from 1994 through 1997. The 1995 Lou Groza Award winner as the nation's top kicker, Reeder led the NCAA in field goals as a sophomore, drilling 23 field goals on 25 attempts to claim consensus first-team All-America honors. He concluded his TCU career owning school records for points by a kicker (259), field goal attempts in a season (25) and a career (76), field goals made in a season (23) and a career (57) and consecutive PATs made (79). Reeder drilled a school-record 57-yard field goal in 1996 against UTEP that still ranks as the longest in TCU history and overall owns three of the seven longest kicks ever made by a Horned Frog. He was named to the TCU Letterman's Association Hall of Fame in 2009.



## ALL-TIME LEGENDS

## **LADAINIAN TOMLINSON (1997-2000)**

LaDainian Tomlinson was an unheralded player coming out of Waco's University High when he arrived on the Fort Worth campus in 1997. Early in his junior season, he rushed for 269 yards against Arkansas State, then followed that up two weeks later with a 300-yard performance against San Jose State. L.T. later galloped into the national spotlight with an NCAA record 406 yards on 43 carries with a school-record six touchdowns vs. UTEP. He grabbed the 1999 national rushing title with 1,850 yards, just ahead of Heisman Trophy winner Ron Dayne of Wisconsin. L.T. not only repeated as the NCAA rushing champion in 2000, but also became the first back in school history to gain 2,000 yards on the ground. His 2,158 yards as a senior was the fourth-highest single-season total in NCAA history at the time, while his 5,263 career rushing yards ranked sixth. Tomlinson was a finalist for the 2000 Heisman Trophy, finishing fourth, and was the winner of the Doak Walker Award given to the nation's top running back. Tomlinson carried that success with him to the NFL with the San Diego Chargers, as he was selected fifth overall in the 2001 NFL Draft.



## **JERRY HUGHES (2006-09)**

Jerry Hughes put the cap on one of the most dominating careers ever for a TCU defensive player in 2009, when he became only the second two-time consensus first-team All-American in school history. Hughes helped put a face on a Frog defense that dominated the decade of the 2000s. TCU led the nation in total defense an NCAA-best four times in 10 seasons. Hughes emerged as a major force for TCU as a junior and finished his career with 26.5 sacks and 34.5 tackles for loss over the last 26 games of his career. A breakthrough 2008 campaign, featuring a nation-best 15.0 sacks, put him in the national spotlight, and he followed with 11.5 more sacks as a senior to help lead TCU to a perfect 12-0 regular season and a berth in the 2010 Fiesta Bowl. Hughes, who won the Lott Trophy and the Ted Hendricks Award as a senior, was selected with the 30th overall pick in the 2010 NFL Draft by the Indianapolis Colts. He currently owns the Nos. 2 and 3 single-season sack totals in school history. He is tied for second in career sacks with 28.5.



## ANDY DALTON (2007-10)

The holder of every major TCU passing record, Andy Dalton had a 42-7 record as a starting quarterback. He is the Horned Frogs' all-time leader in wins, breaking the previous mark of 29 held by Slingin' Sammy Baugh (1934-36). Dalton was the Horned Frogs' career leader in completions (812), attempts (1,317), completion percentage (61.7), passing yards (10,314) and touchdown passes (71). His career interception percentage (2.3) ranked as the third-lowest mark among active quarterbacks in 2010. The Katy, Texas, native rushed for 1,611 yards and 22 touchdowns in his career. The 22 rushing scores are the most by a quarterback in TCU history while placing seventh overall on the Horned Frogs' all-time list. A 2010 finalist for the Manning Award, Johnny Unitas Award and Bobby Bowden Award, Dalton was also a semifinalist for the Maxwell Award and Davey O'Brien Award. He finished ninth in Heisman Trophy voting. Dalton was a two-time Mountain West Conference Offensive Player of the Year. He set TCU single-season records with a 66.1 completion percentage and 27 touchdown passes in his final season. Dalton concluded his TCU career as the Rose Bowl Offensive Most Valuable Player in the Horned Frogs' 21-19 win over Wisconsin. It was his third bowl game MVP award. Dalton was the 35th overall selection in the 2011 NFL Draft by the Cincinnati Bengals.



## **JAKE KIRKPATRICK (2007-10)**

Jake Kirkpatrick was the anchor of TCU's offensive line that enabled the Frogs to set single-season school records for touchdowns (73), points scored (541), first downs (327) and total offense (6,199 yards) and win the Rose Bowl in 2010. He was the recipient of the 2010 Rimington Trophy, given to the nation's top center, and was also the lone offensive player to be one of four finalists for the Rotary Lombardi Award. Under Kirkpatrick's leadership, TCU ranked fourth nationally in scoring (41.6 points), 10th in rushing (247.4 yards) and 12th in total offense (476.9 yards). The Frogs tied for fifth in fewest sacks allowed, surrendering just nine in 13 contests (0.7 per game). In his senior season, Kirkpatrick was named a first-team All-American by Walter Camp and Sporting News. Kirkpatrick, who set the blocking scheme on each play for the Horned Frogs, did not commit a penalty or allow a sack in his senior year. He started every game for TCU in 2009 and 2010, including the program's first two BCS bowl annearances



## **ALL-TIME LEGENDS**

## **JASON VERRETT (2011-13)**

A first-team All-American by the Walter Camp Football Foundation in 2013, cornerback Jason Verrett was selected in the first round of the 2014 National Football League Draft, the 25th player overall, by the San Diego Chargers.

Verrett, a two-time first-team All-American, was tabbed the 2013 Big 12 Co-Defensive Player of the Year by the conference's head coaches. He was a Jim Thorpe Award semifinalist and Lott IMPACT Trophy quarterfinalist. Verrett was also the State's Defensive Player of the Year by Dave Campbell's Texas Football.

Despite not many balls being thrown his way in his final campaign, Verrett led the Big 12 and tied for sixth nationally with 1.5 passes defended per game (two interceptions, 14 pass breakups). Over his final two seasons in a Horned Frog uniform, he topped the nation with 38 passes defended (eight interceptions, 30 pass breakups).



## **TREVONE BOYKIN (2012-15)**

Trevone Boykin is one of just seven Horned Frogs to be a two-time recipient of TCU's Dan Rogers Most Valuable Player Award. The record-setting quarterback earned the honor in each of his final two seasons as a Horned Frog.

Boykin was a two-time second-team All-American and finalist for the Davey O'Brien Award, presented to the nation's top quarterback. He was the 2014 recipient of the Earl Campbell Tyler Rose Award. Boykin finished fourth in Heisman Trophy voting as a junior while tying for ninth as a senior.

Boykin broke Andy Dalton's TCU career records for touchdown passes (86), passing yards (10,728), completions (830), total offense (12,777) and touchdowns responsible for (114).

From 2009 to 2015, only four times has a quarterback averaged over 300 yards per game passing and 50 rushing. Boykin did it twice (2014, 2015). The others to accomplish the feat were Heisman Trophy winners Robert Griffin III and Johnny Manziel.



## **JOSH DOCTSON (2013-15)**

Doctson was a 2015 unanimous consensus first-team All-American and finalist for the Biletnikoff Award. He led the nation with 132.7 receiving yards per game and was the only player in the country to rank in the top six in receiving yards per game, receptions per game (7.9) and touchdown catches (14). His 79 receptions, 1,327 yards receiving and 14 touchdowns were TCU single-season records.

Despite missing three games and parts of two others due to injury, Doctson still topped all Big 12 receivers with 61 catches and 1,001 yards receiving in conference play. Doctson joined two-time Biletnikoff Award winner Michael Crabtree from Texas Tech as the only players in the last 20 years to have six straight games with at least 100 yards receiving and multiple touchdown catches. Doctson is one of just eight players in Big 12 history to have multiple seasons of at least 1,000 yards receiving and 10 touchdown catches.

A Mansfield, Texas, native, Doctson holds TCU career records for receptions (180), receiving yards (2,785) and touchdown catches (29).



## **TCU AND THE HEISMAN TROPHY**

## HORNED FROGS IN THE HEISMAN TROPHY VOTING

In the 72-year history of the Heisman Trophy, six TCU players have finished in the topfive in voting for the prestigious trophy.

Sammy Baugh finished fourth in 1936, the second year the trophy was presented. In 1938, Davey O'Brien became the first football player from both TCU and the Southwest Conference to win the award.

Jim Swink finished second in 1955, while Kenneth Davis was the next Frog to receive serious consideration for the honor in 1984 when he finished fifth.

In 1999, LaDainian Tomlinson placed 14th as a junior. He was fourth after his senior season in 2000.

Quarterback Andy Dalton was ninth overall in the Heisman voting after the 2010 season.

Junior quarterback Trevone Boykin was fourth overall in the Heisman voting following the 2014 season and tied for ninth following the 2015 season.




Davey O'Brien accepts the Heisman Trophy at New York's Downtown Athletic Club in 1938, the same same year he led TCU to its second national championship.



TCU celebrates Davey O'Brien's historic Heisman Trophy in the Jane and John Justin Hall of Fame, which is located inside the Ed and Rae Schollmaier Arena.



**SAM BAUGH** 1936 - 4th



**DAVEY O'BRIEN** 1938 — Winner



JIM SWINK



**KENNETH DAVIS** 1984 — 5th



**LADAINIAN TOMLINSON** 2000 — 4th



**ANDY DALTON** 2010 — 9th



TREVONE BOYKIN 2014 — 4th



**TREVONE BOYKIN** 2015-9th

## **INDIVIDUAL HONORS**

## **ALL-AMERICA SELECTIONS**

First-Team Selections (consensus choices in bold)

1927

E #31 Rags Matthews, Fort Worth

1929

G #44 Mike Brumbelow, Jacksboro

1930

HB #5 Cy Leland, Lubbock

1932

G #44 Johnny Vaught, Fort Worth

1934

C #22 Darrell Lester, Jacksboro

1935

**C #22 Darrell Lester**, Jacksboro QB #45 Sammy Baugh, Sweetwater

1936

QB #45 Sammy Baugh, Sweetwater

1937

QB #8 Davey O'Brien, Dallas T #22 I.B. Hale, Dallas C #48 Ki Aldrich, Temple

1938

**QB #8 Davey O'Brien**, Dallas **C #48 Ki Aldrich**, Temple T #22 I. B. Hale, Dallas

1942

T #71 Derrell Palmer, Albany

1944

T #32 Clyde Flowers, Perryton

1949

QB #43 Lindy Berry, Wichita Falls

1951

C #34 Keith Flowers, Perryton QB #49 Ray McKown, Dumas T #77 Doug Conaway, Hillsboro

1955

HB #23 Jim Swink, Rusk C #54 Hugh Pitts, Woodville

1956

T #75 Norman Hamilton, Vanderbilt HB #23 Jim Swink, Rusk

1958

T #75 Don Floyd, Midlothian

1959

**T #75 Don Floyd**, Midlothian FB #20 Jack Spikes, Snyder

1960

T #72 Bob Lilly, Throckmorton

1963

FB #38 Tommy Crutcher, McKinney

1981

SE #7 Stanley Washington, Dallas

1984

RB #36 Kenneth Davis, Temple

1991

TE #86 Kelly Blackwell, Richland Hills

1995

PK #17 Michael Reeder, Sulphur, La.

2000

TB #5 LaDainian Tomlinson, Waco

2002

LB #44 LaMarcus McDonald, Waco

2003

PK #9 Nick Browne, Garland

2005

KR #17 Cory Rodgers, Houston

2008

DE #98 Jerry Hughes, Sugar Land

2009

**DE #98 Jerry Hughes**, Sugar Land C #76 Jake Kirkpatrick, Tyler LB #41 Daryl Washington, Irving

2010

S #3 Tejay Johnson, Garland LB #43 Tank Carder, Sweeny DE #96 Wayne Daniels, Kilgore RS #85 Jeremy Kerley, Hutto C #76 Jake Kirkpatrick, Tyler

2011

KR #7 Greg McCoy, Dallas

2012

CB #2 Jason Verrett, Fairfield, Calif.

2013

CB #2 Jason Verrett, Fairfield, Calif.

2014

LB #47 Paul Dawson, Dallas, Texas

201!

WR #9 Josh Doctson, Mansfield, Texas

## **ACADEMIC ALL-AMERICANS**

Academic All-America teams have been selected by CoSIDA since 1952.

1952

T Marshall Harris, Deland, Fla.

1955

C Hugh Pitts, Woodville HB Jim Swink, Rusk

1956

HB Jim Swink, Rusk

1957

E John Nikkel, Dalhart

1961

WR Buddy Iles, New London

1968

G Jim Ray, Aspermont

1972

C Scott Walker, Abilene

1974

S Terry Drennan, Decatur

1980

T John McLean, Abilene

2002

PK Nick Browne, Garland

2003


PK Nick Browne, Garland


2010


WR Bart Johnson, Brownwood

## **TCU'S RETIRED NUMBERS**

5
LADAINIAN TOMLINSON







## **ALL-CONFERENCE SELECTIONS**

## SOUTHWEST CONFERENCE

## 1925

Johnny Washmon, C, Fort Worth Harold Brewster, T, Mineral Wells Herman Clark, QB, Fort Worth

Johnny Washmon, C, Fort Worth Horace Brewster, T, Mineral Wells Luther Scarborough, T, Fort Worth Raymond Wolf, G, Houston Rags Matthews, E, Fort Worth Bernard Williams, FB, Fort Worth Herman Clark, QB, Fort Worth

Rags Matthews, E, Fort Worth

Mike Brumbelow, G, Jacksboro Merl Toler, HB Jake Williams, T Howard Grubbs, QB, Kemp

## 1929

Mike Brumbelow, G, Jacksboro Howard Grubbs, QB, Kemp Noble Atkins, C, Borger Cy Leland, HB, Lubbock Harlos Green, FB, Fort Worth

## 1930

Noble Atkins, C, Borger Ben Boswell, T, Fort Worth Cy Leland, HB, Lubbock

Johnny Vaught, G, Fort Worth Madison Pruitt, E, Fort Worth Blanard Spearman, HB, Jermyn

Johnny Vaught, G, Fort Worth Madison Pruitt, E, Fort Worth Blanard Spearman, HB, Jermyn J.W. Townsend, C, Lufkin Lon Evans, G, Fort Worth Ben Boswell, T, Fort Worth Foster Howell, T, Commerce Red Oliver, HB

## 1933

Bud Taylor, G, Austin Charley Casper, HB, San Antonio Johnny Kitchen, HB, Okmulgee, Okla. Darrell Lester, C, Jacksboro Cy Perkins, T, Newcastle Jimmy Lawrence, HB, Harlingen

Jimmy Lawrence, HB, Harlingen Darrell Lester, C, Jacksboro Walter Roach, C, Fort Worth

Darrell Lester, C, Jacksboro Walter Roach, E. Fort Worth Sammy Baugh, QB, Sweetwater Tracy Kellow, G, Lufkin Jimmy Lawrence, HB, Harlingen L.D. Meyer, E, Fort Worth Cotton Harrison, G, Temple

Walter Roach, E, Fort Worth Sammy Baugh, QB, Sweetwater Ki Aldrich, C, Temple Cotton Harrison, G, Temple

## 1937

Ki Aldrich, C, Temple I.B. Hale, T, Dallas Davey O'Brien, QB, Dallas

## 1938

Ki Aldrich, C, Temple I.B. Hale, T, Dallas Davey O'Brien, QB, Dallas Forrest Kline, G, Gregory Don Looney, E, Sulphur Springs Connie Sparks, FB, Panhandle Allie White, T, Fort Worth

Durward Horner, E, Fort Worth Don Looney, E, Sulphur Springs

Bobby Sherrod, G. Fort Worth

Bill Crawford, G, Fort Worth Derrell Palmer, T, Albany Bruce Alford, E, Waco

## 1942

Derrell Palmer, T, Albany Bruce Alford, E, Waco

Bill Hale, C. Amarillo Clyde Flowers, T, Perryton Jim Lucas, QB, Pecos

## 1944

Clyde Flowers, T, Perryton Jim Cooper, C, Colorado City Norman Cox, FB, Grand Falls

## 1946

Weldon Edwards, T, Comanche

## 1947

Pete Stout, FB, Throckmorton

Morris Bailey, E, Vernon Lindy Berry, QB, Wichita Falls

Lindy Berry, QB, Wichita Falls Morris Bailey, E, Vernon Harold Kilmon, T, Shamrock

Gilbert Bartosh, QB, Granger Billy Moorman, E, Odessa

Herbert Zimmerman, G. Mount Vernon Keith Flowers, LB, Perryton Ray McKown, QB, Dumas Alton Taylor, G, Austin

Morgan Williams, G, Fort Worth Ronald Fraley, DB, Sweetwater Wayne Martin, DB, Shamrock Bob Blair, WR, Texarkana Marshall Robinson, S, Fort Worth

## 1953

Morgan Williams, G, Fort Worth

Hugh Pitts, C, Woodville

## 1955

Hugh Pitts, C, Woodville Jim Swink, HB, Rusk Norman Hamilton, T, Vanderbilt Chuck Curtis, QB, Gainesville Bryan Engram, E, Dumas

## 1956

Jim Swink, HB, Rusk Norman Hamilton, T, Vanderbilt O'Day Williams, E, Graham

## 1957

Jim Shofner, HB, Fort Worth Buddy Dike, FB

## 1958

Don Floyd, T, Midlothian Sherrill Headrick, G, Fort Worth Dale Walker, C, Lampasas Marvin Lasater, HB, San Angelo Jack Spikes, FB, Snyder

Don Floyd, T, Midlothian Bob Lilly, T, Throckmorton Jack Spikes, FB, Snyder

## 1960

Bob Lilly, T, Throckmorton Buddy Iles, E, New London

Don Jackson, T. Walters, Okla. Bobby Plummer, T, Seymour Ray Pinion, G, Celina Buddy Iles, E, New London

## 1962

Robert Mangum, G, Edinburg Ben Nix, E, Port Lavaca Sonny Gibbs, QB, Graham

## 1963

Tommy Crutcher, FB, McKinney Steve Garmon, G. Groom

## 1964

Jim Fauver, HB, Houston Steve Garmon, G, Groom Ken Henson, C, San Angelo Norman Evans, T, Donna

## 1965

Frank Horak, S, Caldwell Larry Perry, DE, Dallas

## 1966

Frank Horak, HB, Caldwell Doyle Johnson, E, Galena Park John Richards, DB, Fort Worth

Ross Montgomery, HB, Midland Cubby Hudler, DB, Victoria E. A. Gresham, C, Graham Danny Cross, DT, Donna

## 1968

Larry Adams, DT, Wolfe City

## 1969

James Rav. OG. Aspermont Linzy Cole, FL, Dallas Jerry Miller, WR, Fort Worth

John Ruthstrom, C, Houston Hodges Mitchell, S, Dallas

Ronnie Peoples, TE, Odessa Lyle Blackwood, DB, San Antonio

Charlie Davis, DT, Woodham Lyle Blackwood, DB, San Antonio Guy Morriss, OG, Arlington Mike Luttrell, HB, Fort Worth Dede Terveen, LB, Donna Greg Anderson, P, Waco

Mike Luttrell, HB, Fort Worth Dede Terveen, LB, Donna Gene Hernandez, DB, West Columbia Charlie Davis, DT, Woodham Allen Hooker, DB, Sherman

Gene Hernandez, D.B. West Columbia

Mike Renfro, WR, Fort Worth Allen Hooker, DB, Sherman

Mike Renfro, WR, Fort Worth Alan Teichelman, DT, Taylor

## 1977

Mike Renfro, WR, Fort Worth

Bobby Stewart, WR, Amarillo Stanley Washington, WR, Dallas

Stanley Washington, WR, Dallas

James Maness, WR, Decatur Allanda Smith, S, Houston

## 1984

Kenneth Davis, RB, Temple James Maness, WR, Decatur Dan Sharp, TE, Boerne Sean Thomas, CB, Sacramento, Calif. Byron Linwood, S. Pittsburg

## 1985

WC Nix III, C, Sachse

## 1986

WC Nix III, G/C, Sachse

## 1987

Chris Becker, P, Taylor Brian Brazil, OT, Pasadena Tony Jeffery, HB, Gladewater Falanda Newton, S, Fort Worth David Spradlin, DE, Seminole Ricky Stone, TE, Gilmer

## 1988

Mitchell Benson, DT, Fort Worth

Roosevelt Collins, DE, Shreveport, La. Mike Sullivan, OG, New Braunfels

Kelly Blackwell, TE, Richland Hills Mike Sullivan, OG, New Braunfels Stephen Shipley, WR, Lindale

Kelly Blackwell, TE, Richland Hills Roosevelt Collins, DE, Shreveport, La. John Marsh, OG, Santa Fe

Tony Rand, CB, Aldine Greg Evans, SS, Daingerfield

Royal West, DT, Winona

## 1994

Brian Collins, TE, Texarkana Andre Davis, TB, Longview Max Knake, QB, McKinney Barret Robbins, C, Houston Royal West, DT, Winona

## **ALL-CONFERENCE SELECTIONS**

## **WESTERN ATHLETIC** CONFERENCE

## 1995

Chris Piland, DE, Grapevine Michael Reeder, PK, Sulphur, La. Rvan Tucker, C. Midland John Washington, WR, Longview

Ryan Tucker, C, Midland

## 1997

Chance McCarty, DE, Fort Worth Scott Taft, LB, Grapevine Royce Huffman, KR/P, Sugar Land

Reggie Hunt, S, Denison Chris Kaylakie, PK, Austin Mike Keathley, OT, Glen Rose Basil Mitchell, TB, Mt. Pleasant Joe Phipps, LB, Diboll Russ Sanders, G, Heidelberg, Miss. Aaron Schobel, DE, Columbus La Dainian Tomlinson, TB, Waco

David Bobo, OT, Odessa Shannon Brazzell, LB, Lewisville Curtis Fuller, S, Fort Worth Royce Huffman, PR, Sugar Land Reggie Hunt, KR, Denison Mike Keathley, OT, Glen Rose Aaron Schobel, DE, Columbus La Dainian Tomlinson, TB, Waco (MVP) London Dunlap, DE, Houston (2nd) Reggie Hunt, S. Denison (2nd) Jeff Millican, OT, Panhandle (2nd) Shawn Worthen, DT, San Antonio (2nd)

## 2000

David Bobo, OT, Odessa Shannon Brazzell, LB, Lewisville Curtis Fuller, S, Fort Worth Chris Kaylakie, PK, Austin Mike Keathley, OT, Glen Rose Jeff Millican, OG, Panhandle Aaron Schobel, DE, Columbus La Dainian Tomlinson, TB, Waco (MVP) Greg Walls, CB, Picayune, Miss. Shawn Worthen, DT, San Antonio LaTarence Dunbar, KR/PR, Dallas (2nd) Russell Gary, S, LaMarque (2nd) Chad Bayer, LB, Smithville (HM) Casey Printers, QB, DeSoto (HM)

## **CONFERENCE USA**

## 2001

Victor Payne, OG, Jasper Jason Goss, CB, Fort Worth (2nd) LaMarcus McDonald, LB, Waco (2nd) Chad Pugh, DT, Saginaw (2nd)

## 2002

Nick Browne, PK, Garland Jason Goss, CB, Fort Worth LaMarcus McDonald, LB, Waco Jamal Powell, OT, Channelview Bo Schobel, DE, Columbus LaTarence Dunbar, WR/KR, Dallas (2nd) Kenneth Hilliard, S, Dallas (2nd) Chad Pugh, DT, Saginaw (2nd) John Turntine, DT, Everman (2nd)

Anthony Alabi, OT, San Antonio Nick Browne, PK, Garland Chad Pugh, DT, Saginaw Bo Schobel, DE, Columbus Reggie Harrell, WR, Arlington (2nd) Chase Johnson, C, Shawnee Mission, Kan. (2nd) Robert Merrill, TB, San Antonio (2nd)

Mark Walker, CB, Duncanville (2nd) Marvin Godbolt, S, San Antonio (3rd) Robert Pollard, DE, Beaumont (3rd) Cory Rodgers, PR, Houston (3rd)

Anthony Alabi, OT, San Antonio Marvin Godbolt, S, San Antonio Cody McCarty, TE, Bishop Martin Patterson, LB DeSoto (2nd) Reggie Harrell, WR, Arlington (3rd) Chase Johnson, C. Shawnee Mission, Kan. (3rd) Corv Rodgers, WR/KR, Houston (3rd) Mark Walker, CB, Duncanville (3rd)

## **MOUNTAIN WEST CONFERENCE**

## 2005

Tommy Blake, DE, Aransas Pass Quincy Butler, CB, San Antonio Chase Ortiz, DE, League City Cory Rodgers, PR/KR, Houston Herb Taylor, OT, Houston Michael Toudouze, OT, San Antonio Drew Coleman, CB, Henderson (2nd) Stephen Culp, C, Tyler (2nd) Chris Manfredini, PK, Colleyville (2nd) Jeremy Modkins, S, Marlin (2nd) Jason Phillips, LB, Waller (2nd) Ranorris Ray, DT, San Antonio (2nd) Jeff Ballard, QB, Friendswood (HM) Aaron Brown, TB, Katy (HM) Robert Henson, LB, Longview (HM) Robert Merrill, TB, San Antonio (HM) Cory Rodgers, WR, Houston (HM) Marvin White, S, Port Barre, La. (HM)

## 2006

Tommy Blake, DE, Aransas Pass Brian Bonner, RS, Beeville Chase Ortiz, DE, League City Jason Phillips, LB, Waller Herb Taylor, OT, Houston Marvin White, S, Port Barre, La. Jeff Ballard, QB, Friendswood (2nd) Brian Bonner, S, Beeville (2nd) Aaron Brown, TB, Katy (2nd) Matty Lindner, OG, Comfort (2nd) Robert Henson, LB, Longview (HM) Lonta Hobbs, TB, Clarksville (HM) Chris Manfredini, PK, Colleyville (HM) Blake Schlueter, C. Ganado (HM)

Brian Bonner, RS, Beeville Chase Ortiz, DE, League City Stephen Hodge, S, Tatum (2nd) Jason Phillips, LB, Waller (2nd) David Roach, S, Abilene (2nd) Blake Schlueter, C, Ganado (2nd) Robert Henson, LB, Longview (HM) Chris Manfredini, PK, Colleyville (HM) Marshall Newhouse, OT, Dallas (HM) Rafael Priest, CB, Dallas (HM) Derek Wash, P, Arlington (HM)

Robert Henson, LB, Longview Stephen Hodge, S, Tatum Jerry Hughes, DE, Sugar Land Jeremy Kerley, RS, Hutto Jason Phillips, LB, Waller Blake Schlueter, C, Ganado Steven Coleman, S, Dallas (2nd) Cody Moore, NT, Comfort (2nd) Marshall Newhouse, OT, Dallas (2nd) Matt Panfil, DE, Fort Worth (2nd) Rafael Priest, CB, Dallas (2nd) Aaron Brown, RS, Katy (HM) Marcus Cannon, OT, Odessa (HM) Andy Dalton, QB, Katy (HM) Anson Kelton, P, Fort Worth (HM) Nick Sanders, CB, Kilgore (HM)

James Vess, DT, Fort Worth (HM) Jimmy Young, WR, Monroe, La. (HM)

Marcus Cannon, OT, Odessa Andy Dalton, QB, Katy Ross Evans, PK, Burnet Jerry Hughes, DE, Sugar Land Jeremey Kerley, PR, Hutto Marshall Newhouse, OT, Dallas Rafael Priest, CB, Dallas Nick Sanders, CB, Kilgore Daryl Washington, LB, Irving Tank Carder, LB, Sweeny (2nd) Wayne Daniels, DE, Kilgore (2nd) Cory Grant, DT, Houston (2nd) Tejay Johnson, S, Garland (2nd) Jake Kirkpatrick, C, Tyler (2nd) Joseph Turner, TB, Austin (2nd) Evan Frosch, TE, Midland (HM) Antoine Hicks, WR, Arlington (HM) Jeremey Kerley, WR, Hutto (HM) Ed Wesley, TB, Irving (HM) Jimmy Young, WR, Monroe, La. (HM)

Tanner Brock, LB, Copperas Cove Marcus Cannon, OL, Odessa Tank Carder, LB, Sweeny Andy Dalton, QB, Katy Wayne Daniels, DL, Kilgore Tejay Johnson, DB, Garland Jeremy Kerley, PR/KR, Hutto Jake Kirkpatrick, OL, Tyler Ed Wesley, RB, Irving Cory Grant, DL, Houston (2nd) Colin Jones, DB, Bridgeport (2nd) Jeremy Kerley, WR, Hutto (2nd) Stansly Maponga, DL, Carrollton (2nd) Jason Teague, DB, Carthage (2nd) Evan Frosch, TE, Midland (HM) D.J. Yendrey, DL, Edna (HM) Jimmy Young, WR, Monroe, La. (HM)

## 2011

Josh Boyce, WR, Copperas Cove Tank Carder, LB, Sweeny Kyle Dooley, OG, Papillion, Neb. Blaize Foltz, OG, Rose Hill, Kan. Stansly Maponga, DE, Carrollton Greg McCoy, KR, Dallas Kenny Cain, LB, Metairie, La. (2nd) Tekerrein Cuba, S, Tyler (2nd) Ross Evans, K, Burnet (2nd) Casey Pachall, QB, Brownwood (2nd) Logan Brock, TE, Copperas Cove (HM) Johnny Fobbs, S, Fort Worth (HM) Antoine Hicks, WR, Arlington (HM) Waymon James, TB, Sherman (HM) Greg McCoy, CB, Dallas (HM) Matthew Tucker, TB, Tyler (HM) Jason Verrett, CB, Fairfield, Calif. (HM) Ed Wesley, RB, Irving (HM) D.J. Yendrey, DT, Edna (HM)

## **BIG 12 CONFERENCE**

## 2012

Devonte Fields, DE, Fort Worth Stansly Maponga, DE, Carrollton Jason Verrett, CB, Fairfield, Calif. Kenny Cain, LB, Metairie, La. (2nd) Sam Carter, S, New Orleans, La. (2nd) Blaize Foltz, OG, Rose Hill, Kan. (2nd) Chucky Hunter, DD, West Monroe, La. (2nd) Josh Boyce, WR, Copperas Cove (HM) B.J. Catalon, TB, Houston (HM) Skye Dawson, PR/KR, Dallas (HM) Tayo Fabuluje, OT, Euless (HM) James Fry, C, Spring Branch (HM) Joel Hasley, LB, Aledo (HM) Jaden Oberkrom, PK, Arlington (HM) Elisha Olabode, S, Cedar Hill (HM) Ethan Perry, P, Spring Branch (HM)

Eric Tausch, OG, Plano (HM) Matthew Tucker, TB, Tyler (HM)

## 2013

Jason Verrett, CB, Fairfield, Calif. Sam Carter, S, New Orleans, La. (2nd) Chucky Hunter, DD, West Monroe, La. (2nd) B.J. Catalon, KR, Houston (HM) Jaden Oberkrom, PK, Arlington (HM) Kevin White, CB, Round Rock (HM)

## 2014

Trevone Boykin, QB, Dallas Paul Dawson, LB, Dallas Chris Hackett, S, Tyler Jaden Oberkrom, K, Arlington Sam Carter, S, New Orleans (2nd) Josh Doctson, WR, Mansfield (2nd) Aaron Green, TB, San Antonio (2nd) Joey Hunt, C, El Campo (2nd) Chucky Hunter, DT, West Monroe, La. (2nd) Halapoulivaati Vaitai, OT, Haltom (2nd) Kevin White, CB, Round Rock (2nd) B.J. Catalon, KR, Houston (HM) Cameron Echols-Luper, PR, Auburn, Ala. (HM) Tayo Fabuluje, OT, Euless (HM) Derrick Kindred, S, San Antonio (HM) Kolby Listenbee, WR, Arlington (HM) Davion Pierson, DT, Oklahoma City, Okla. (HM)

Josh Carraway, DE, Flower Mound Josh Doctson, WR, Mansfield Joey Hunt, C, El Campo Derrick Kindred, S, San Antonio Davion Pierson, DT, Oklahoma City, Okla. Trevone Boykin, QB, Dallas (2nd) Jaden Oberkrom, K, Arlington (2nd) Halapoulivaati Vaitai, OT, Haltom (2nd) Aaron Green, TB, San Antonio (HM) Travin Howard, LB, Longview (HM) Denzel Johnson, S, Gainesville (HM) Kolby Listenbee, WR, Arlington (HM) Ty Summers, LB, San Antonio (HM) Mike Tuaua, DE, Rohnert Park, Calif. (HM) KaVontae Turpin, RS, Monroe, La. (HM)

## 2016

Josh Carraway, DE, Flower Mound Travin Howard, LB, Longview Aaron Curry, DT, Keller (2nd) Denzel Johnson, S, Gainesville (2nd) Nick Orr. S. DeSoto (2nd) Austin Schlottmann, C, Brenham (2nd) Ty Summers, LB, San Antonio (2nd) Kyle Hicks, RB, Arlington (HM) Adam Nunez, P, Houston (HM) Ranthony Texada, CB, Frisco (HM) KaVontae Turpin, RS, Monroe, La. (HM)

## **ALL-STAR GAME SELECTIONS**

## **BLUE-GREY GAME**

DLU	PE-UNET UAIVIE
1940	Bobby Sherrod, G
1942	Bruce Alford, E
1942	Derrell Palmer, T
1946	Fred Taylor, E
1948	George Brown, G
1949	Jack Archer, B
	Roger McAulley, T
1950	Max Eubanks, C
	Harry Moreland, HB
1961	Don Jackson, T
1963	Marvin Chipman, HB
1964	Larry Bulaich, HB
	Jim Fauver, HB
1966	Doyle Johnson, E
	John Richards, HB
	Porter Williams, G
1969	Linzy Cole, E
1971	Bobby Davis, FB
1971	Steve Judy, QB
	Billy Sadler, HB
	Guy Morriss, G
1977	James Wright, TE
1980	Stan Talley, P/TE
	Stanley Washington, WR
1982	Joe Hines, LB
	Allanda Smith, S
	W.C. Nix III, G/C
	David Spradlin, DE
	Clint Hailey, C
	Robert McWright, DB
	Fred Washington, DT
	Larry Brown, DB (MVP)
	Cedric Jackson, RB
1991	Roosevelt Collins, DE
1992	Tunji Bolden, LB
	John Oglesby, FB
	Chance McCarty, DE
1997	Mike Brown, TE

## **CASINO DEL SOL GAME**

2011	Alex Ibiloye, S
2011	Jason Teague, CB
2011	Jimmy Young, WR
2012	Anson Kelton, P
2013	Kenny Cain, LB

## **COACHES ALL-AMERICA BOWL**

) Merlin Priddy, Hl	1960 _
)Marvin Lasater, HI	1960 _
Bob Lilly,	1961 _
2 Ray Pinion, (	1962
Tommy Joe Crutcher, Fl	1964
L Robert Mangum, (	1964
B Guy Morriss,	1973 _
Berl Simmons,	1974 _

1974	Charlie Davis, DT
1976	Ronald Parker, TE

## **COLLEGE ALL-STAR**

OOLLLGE	/ LEE O I / LII
1933	Ben Boswell, T
1936	Jimmy Lawrence, HB
1936	Darrell Lester, C
1936	Tillie Manton, RB
1937	Sammy Baugh, QB
1938	Davey O'Brien, QB
1938	I.B. Hale, T
1938	Ki Aldrich, C
1942	Bill Crawford, G
1945	Clyde Flowers, T
1945	Merle Gibson, E
1946	Derrell Palmer, T
1946	Bobby Sherrod, G
1948	
1954	Morgan Williams, T
1956	Hugh Pitts, C
1958	Jim Shofner, HB
1961	Bob Lilly, T
1963	Sonny Gibbs, QB
1964	Tommy Crutcher, FB
1973	Guy Morriss, C

## **EAST-WEST SHRINE**

LAJI	-WEST SHIIIIVE
1927	Rags Matthews, E (MVP)
1930	Mike Brumbelow, G
1930	Noble Atkins, C
1944	Clyde Flowers, T
1949	Don Narrell, T
1949	Lindy Berry, QB
1952	Robert Blair, E
1954	Morgan Williams, I
1955	Ron Clinkscale, B
1957	Jim Shofner, RB
1960	Ramon Armstrong, G
1960	Don Floyd, T
1960	Jack Spikes, FB
1960	Arvie Martin, G
1960	Bob Lilly, T
1961	Ray Pinion, G
1961	Robert Plummer, T
	Buddy Iles, E (MVP)
	Sonny Gibbs, QB
1963	Tommy Crutcher, FB
1963	Robert Mangum, G
1965	Steve Garmon, G
1965	Ken Henson, C
1966	Frank Horak, DB
1968	Ross Montgomery, HB
1971	Bob Creech, DE
1980	Chris Judge, S
1985	Sean Thomas, DB
1989	Falanda Newton, DB
1992	Kelly Blackwell, TE





1996	Andre Davis, RB
	Chance McCarty, DE
1998	Matt Harper, DE
	Patrick Batteaux, WR
	Dennis Franchione, coach
	Aaron Schobel, DE
	Shawn Worthen, DT
2001	Cedric James, WR
2002	Charlie Owens, S
	Matt Schobel, TE
	Bo Schobel, DE
	Quincy Butler, CB
	Michael Toudouze, OT
2007	Herb Taylor, OT
	Marvin White, S
	Tommy Blake, DE
	Chase Ortiz, DE
2008	David Roach, S
	Aaron Brown, RB
	Jason Phillips, LB
	Marshall Newhouse, OT
2012	Tank Carder, LB
2013	Blaize Foltz, OG
	Sam Carter, S
2015	Tayo Fabuluje, OT
2015	Chucky Hunter, DT

## **GRIDIRON CLASSIC**

2000	David Bobo, OT
2000	Jeff Garner, C
2001	Victor Payne, OG
2002	Adrian Madise, WR

## **HULA BOWL**

	Morgan Williams, T
	Hugh Pitts, C
	Jim Swink, HB
	Norman Hamilton, T
1960	Jack Spikes, FB
	Bob Lilly, T
1961	Arvie Martin, C
1962	Buddy Iles, E
1962	Bobby Plummer, T
1963	Sonny Gibbs, QB
1964	Tommy Joe Crutcher, FB
1965	Ken Henson, C
1967	John Richards, DB
1968	F.A. Gresham, C
1969	Ross Montgomery, HB
1982	Stanley Washington, WR
1984	James Maness, WR
1986	W.C. Nix III, C/G
1989	Falanda Newton, S
1992	Kelly Blackwell, TE
1994	Royal West, DT
1994	Jimmy Oliver, WR
1995	Andre Davis, RB
1997	Mike Brown, TE
1997	Michael Reeder, K
1999	Reggie Hunt, S
2000	Curtis Fuller, S
2004	Nick Browne, K
	Gary Patterson, coach
2005	Martin Patterson, LB
	Jeff Ballard, QB
2008	David Roach, S

## **JAPAN BOWL**

1982	Steve Stamp, QB
1983	Greg Townsend, DT

## **MEDAL OF HONOR BOWL**

2013	Casey Pachall, C	<u>)</u> E
------	------------------	------------

## **NFLPA GAME**

2011 _	Wayne Daniels, DB
2012_	Johnny Fobbs, S
2013_	Jeremy Coleman, D
2015 _	Trevone Boykin, QE

## **OPTIMIST ALL-AMERICA BOWL**

\_Lloyd Mynatt, LB

## **PARADISE BOWL**

2002	Jason Goss, CB
2002	Kenneth Hilliard, S
2002	Jamal Powell OI

## **SENIOR BOWL**

1957	Charles Curtis, QB
1957	Joe Williams, C
1958	John Groom, G
1960	Don Floyd, T
1966	Frank Horak, DB
1969	Ross Montgomery, HB
	Guy Morriss, C
	Mike Renfro, E
	Kyle Clifton, LB
	James Maness, WR
	Sean Thomas, DB
1985	Kenneth Davis, RB
	Chris Becker, P
	Mitchell Benson, DT
1989	Fred Washington, DT
	Roosevelt Collins, DE
	Barret Robbins, C
1995	Andre Davis, RB
2000	L. Tomlinson, RB (MVP)
	Mike Keathley, OT
2002	LaMarcus McDonald, LB
2010	Jerry Hughes, DE
	Daryl Washington, LB
	Andy Dalton, QB
	Jeremy Kerley, WR
	Jake Kirkpatrick, C
	Tayo Fabuluje, OT
	Kevin White, CB
	Aaron Green, RB
2017	Josh Carraway, LB

## **TEXAS VS. THE NATION**

2007	Eric Buchanan, S
2008	Brian Bonner, S
2009	Stephen Hodge, S
2009	Blake Schlueter, C
2010	Clint Gresham, SN
2011	Wayne Daniels, DE
2013	Skye Dawson, WR
2013	Matthew Tucker, TB

## FROGS IN THE PROS

TCU has sent a total of 217 players into professional camps dating back to 1927, when former Horned Frog Rollin Roach joined the Chicago Cardinals. Included among the group are 12 first-round draft picks.

Frogs currently on NFL roster (July 1, 2017):
Anderson, Jonathan • LB • Chicago Bears, 2015-present
Boyce, Josh • WR • New England Patriots, 2013-2015; Indianapolis Colts, 2016; Cleveland Browns, 2017 Boykin, Trevone • QB • Seattle Seahawks, 2016-present Cannon, Marcus • OT • New England Patriots, 2011-present Carder, Tank • LB • Cleveland Browns, 2012-present Carraway, Josh • LB • Tennessee Titans, 2017-present Collins, Aviante • OT • Minnesota Vikings, 2017-present Dalton, Andy • QB • Cincinnati Bengals, 2011-present Dawson, P.J. • LB • Cincinnati Bengals, 2015-present Doctson, Josh • WR • Washington Redskins, 2016-present (1st round draft pick) Gray, Deante • WR • Houston Texans, 2017-present Green, Aaron • RB • Los Angeles Rams, 2016-present Hughes, Jerry • DE • Indianapolis Colts, 2010-12 (1st round draft pick); Buffalo Bills, 2013-present Hunt, Joey • C • Seattle Seahawks, 2016-present Johnson, Denzel • S • Tennessee Titans, 2017-present Jones, Colin • S • San Francisco 49ers, 2011; Carolina Panthers, 2012-present Kerley, Jeremy • WR • New York Jets, 2011-2015; San Francisco 49ers, 2016-present Kindred, Derrick • S • Cleveland Browns, 2016-present Maponga, Stansly • DE • Atlanta Falcons, 2013-2015; New York Giants, 2016-present

Newhouse, Marshall • OT • Green Bay Packers, 2010-15

New York Giants, 2015-2016; Oakland Raiders, 2017-present Vaitai, Halapoulivaati • OT • Philadelphia Eagles, 2016-present Verrett, Jason • CB • Los Angelese Chargers, 2014-present (1st round Formerly on professional rosters: Alabi, Anthony • OL • Miami Dolphins, 2005-07;

Tampa Bay Buccaneers, 2009

Aldrich, Ki • C-LB • Chicago Cardinals, 1939-40 (1st round draft pick in '39); Washington Redskins, 1941-42, 1945-47

Alford, Bruce Jr. . K . Washington Redskins, 1967; Buffalo Bills 1968-69

Alford, Bruce Sr. • E • New York Yankees, 1946-49; New York Yanks, 1950-51

Allen, Anthony • CB • Denver Gold (USFL), 1983-84; Arizona Outlaws (USFL), 1985

Ankrom, Scott • WR • Dallas Cowboys, 1989-90

Armstrong, Ramon • OG • Oakland Raiders, 1960 Bailey, Morris • E • Edmonton Eskimos (CFL), 1950

Bartosh, Gil • HB • British Columbia Lions (CFL), 1955 Batteaux, Patrick • QB • San Diego Chargers, 2000-01

Baugh, Sammy • QB • Washington Redskins, 1937-52 (1st round draft pick in '37)

Benson, Mitchell • DT • Indianapolis Colts, 1989-91 Berry, Lindy • QB • Edmonton Eskimos (CFL), 1950-51 Berry, Ray • CB • Oakland Invaders (USFL), 1983

Blackwell, Kelly • TE • Chicago Bears, 1992; Dallas Cowboys/San Diego Chargers, 1993

Blackwood, Lyle • DB • Cincinnati Bengals, 1973-75; Seattle Seahawks, 1976; Baltimore Colts, 1977-80; Miami Dolphins, 1981-87

Bonner, Brian • DB • New York Sentinels (UFL), 2007-09; Edmonton Eskimos (CFL), 2011-12

Booty, John • CB • New York Jets, 1989-91; Philadelphia Eagles, 1992; Phoenix Cardinals, 1993-96



Boswell, Ben • T • Portsmouth Spartans, 1933: Boston Redskins 1934

Brav. Zach • OL • St. Louis Rams, 2005

Braziel, Jerome • CB • Saskatchewan Roughriders (CFL), 2006 Brightwell, Doug • C • Saskatchewan Roughriders (CFL), 1949; Edmonton Eskimos (CFL), 1950

Brock, Logan • TE • Houston Texans, 2012; Carolina Panthers, 2013-14

Broughton, Braylon • DE • New Orleans Saints, 2012: Detroit Lions, 2013-14

Brown, Aaron • RB • Detroit Lions, 2009-2011

Brown, George • G • New York Yankees, 1949;

New York Yanks, 1950; British Columbia Lions (CFL), 1954

Brown, Larry • CB • Dallas Cowboys, 1991-95, '98; Oakland Raiders 1996-97

Bulaich, Norm • RB • Baltimore Colts, 1970-72 (Ist-round draft pick in '70); Philadelphia Eagles, 1973-74; Miami Dolphins, 1975-79

Butler, Quincy • CB • Dallas Cowboys, 2006-08;

St. Louis Rams, 2008-11; Calgary Stampeders (CFL), 2011-12 Casper, Charley • HB • St. Louis Gunners, 1934;

Green Bay Packers, 1934; Pittsburgh Pirates, 1935 Christian, Ryan • WR • Toronto Argonauts (CFL), 2010-11

Clifton, Kyle • LB • New York Jets, 1984-96

Clinkscale, Ron • HB • British Columbia Lions (CFL), 1955; Calgary Stampeders, (CFL), 1956-68

Cole, Linzy • WR • Chicago Bears, 1970; Houston Oilers, 1971; Buffalo Bills, 1972; Philadelphia Bell (WFL), 1974

Coleman, Drew • CB • New York Jets, 2006-2011;

Jacksonville Jaguars, 2011 Collins, Roosevelt • LB • Miami Dolphins, 1992-93

Cox, Norm • HB • Chicago Rockets, 1946-47

Creech, Bob • LB • Philadelphia Eagles, 1971-72; New Orleans Saints, 1973: Houston Texans (WFL), 1974: Shreveport Steamers (WFL), 1974-75

Crutcher, Tommy Joe • LB • Green Bay Packers 1964-67, 1971-72; New York Giants, 1968-69

Curtis, Chuck • QB • Winnipeg Blue Bombers (CFL), 1957

Davis, Charlie • DT • Pittsburgh Steelers, 1974; St. Louis Cardinals, 1975-79:

Houston Gamblers (USFL), 1984

Davis, Darrell • LB • New York Jets, 1990; 1993-97; Kansas City Chiefs, 1991-92

Davis, Kenneth • RB • Green Bay Packers (Packers' first pick), 1986-88: Buffalo Bills, 1989-94

Dawson, Skye • WR • Washington Redskins, 2013-15

Dean, Kevin • LB • San Francisco 49ers, 1987

Dribbles, Larry • DT • Calgary Stampeders (CFL), 1973 Dunbar, James • G • Chicago Bears • 2014-15

Dunbar, LaTarence • WR • Atlanta Falcons, 2003;

Cleveland Browns, 2004; Houston Texans, 2005;

Montreal Alouettes (CFL), 2006

Edwards, Weldon "Scratch" • Washington Redskins, 1948 Elliott, Bill • G • Edmonton Eskimos (CFL), 1948

Ellis, Drew • T • Philadelphia Eagles, 1938-39 Engram, Bryan • E • Calgary Stampeders (CFL), 1956-57

Enis, Hunter • QB • Dallas Texans, 1960; San Diego Chargers, 1961; Denver Broncos, 1962; Oakland Raiders, 1963

Epps, Phillip • WR • Green Bay Packers, 1982-88; Buffalo Bills, 1989

Evans, Greg • DB • Buffalo Bills, 1994-95; Indianapolis Colts, 1996

Evans, Lon • G • Green Bay Packers, 1933-37

Evans, Norm • OT • Houston Oilers, 1965;

Miami Dolphins, 1966-75; Seattle Seahawks, 1976-77 Fabuluje, Tayo • OT • Chicago Bears, 2015

Fauver, Jim • HB • Edmonton Eskimos (CFL), 1965

Fitch, Zarnell • DT • New York Jets, 2006; Baltimore Ravens 2007

Flowers, Keith • C • Dallas Texans, 1952

Floyd, Bobby Jack • HB • Green Bay Packers, 1952; Chicago Bears, 1953

Floyd, Don • DE • Houston Oilers, 1960-67

Fuller, Curtis • S • Seattle Seahawks, 2001-02; Green Bay Packers, 2003; Carolina Panthers, 2004

Gault, Billy • DB • Minnesota Vikings, 1961

Gibbs, Donnie • P • New Orleans Saints, 1974

Gibbs, Sonny • QB • Dallas Cowboys, 1963; Detroit Lions, 1964 Godbolt, Marvin • DB • Toronto Argonauts (CFL), 2005-06

Gresham, Clint • LS • Seattle Seahawks, 2010-2015


Hackett, Chris • S • Tampa Bay Buccaneers, 2015; Oakland Raiders, 2016 Hall, John • HB • Chicago Cardinals, 1940-41, 1943;


Detroit Lions, 1942

Hamilton, Norm • T-DF • Montreal Alouettes (CFL), 1957 Handler, Phil • G • Chicago Cardinals, 1930-36

Harper, Matt • DE • Pittsburgh Steelers, 1998-99








## FROGS IN THE PROS







Harrell, Reggie • WR • Dallas Cowboys, 2005; Chicago Bears, 2006

Harris, Marshall • DE • Cleveland Browns, 1980-82; New England Patriots, 1983; New Jersey Generals (USFL), 1984 Hawthorne, David • LB • Seattle Seahawks, 2008-11; New Orleans Saints, 2012-2015 Headrick, Sherrill • LB • Dallas Texans, 1960-62; Kansas City Chiefs, 1963-67; Cincinnati Bengals, 1968 Henson, Ken • C • Pittsburgh Steelers, 1965 Henson, Robert • LB • Washington Redskins, 2009-2010 Hilliard, Kenneth • DB • Buffalo Bills, 2003 Hines, Joe • LB • Washington Federals (USFL), 1984 Hinton, Grassy • QB • Staten Island Stapeltons, 1932
Hodge, Stephen • LB • Dallas Cowboys, 2009-10
Howell, Foster • T • Cincinnati Reds, 1934
Hunt, Reggie • DB • Saskatchewan Rough Riders (CFL), 2002-07; Montreal Alouettes (CFL), 2008-09 Hyder, Gaylon • DT • St. Louis Rams, 1999-2000; Cleveland Browns, 2001 Jackson, Cedric • RB • Detroit Lions, 1991

James, Cedric • WR • Minnesota Vikings, 2001-02;

Dallas Cowboys, 2003; New England Patriots, 2004-05

James, Waymon • RB • Tennessee Titans, 2014 Jeffrey, Tony • RB • Phoenix Cardinals, 1988 Johnson, Chase • C • San Diego Chargers, 2005 Jones, Lenoy • LB • Tennessee Oilers, 1996-98; Cleveland Browns, 1999-2001 Keathley, Mike • OT • San Diego Chargers, 2001-02; Houston Texans, 2003 Kring, Frank • B • Detroit Lions, 1945 Lathan, Terrell • DE • Tennessee Titans, 2016

Lewis, Wilton (Bill) • HB • Cincinnati Reds, 1934 Lilly, Bob • DT • Dallas Cowboys, 1962-74 (1st round draft pick in '61) Linne, Aubrey • E • Baltimore Colts, 1961; Toronto Argonauts (CFL), 1962-63 Listenbee, Kolby • WR • Buffalo Bills, 2016 Looney, Don • E • Philadelphia Eagles, 1940; Pittsburgh Steelers, 1941-42 Lyles, Robert • LB • Houston Oilers, 1984-89;

Lester, Darrell • C • Green Bay Packers, 1937-38

Lawrence, Jimmy • HB • Chicago Cardinals (1st round draft

pick), 1936-39; Green Bay Packers, 1939 **Layne, George •** FB • Atlanta Falcons, 2001-04; San Diego Chargers, 2004; Montreal Alouettes (CFL), 2005

Atlanta Falcons, 1990-92

Madise, Adrian • WR • Denver Broncos, 2003; Tampa Bay Buccaneers, 2004-05; Winnipeg Blue Bombers (CFL), 2006-07

Maness, James • WR • Chicago Bears, 1985 Manton, Tillie • HB • New York Giants, 1936-38; Washington Redskins, 1938; Brooklyn Dodgers, 1943 McCarty, Chance • DE • Tampa Bay Buccaneers, 1998; Dallas Cowboys, 1999; Saskatchewan Rough Riders (CFL), 2002 McCarty, Cody • TE • San Diego Chargers, 2005-06 McCarty, Mickey • E • Kansas City Chiefs, 1969;

McCoy, Greg • CB • Arizona Cardinals, 2012; Minnesota Vikings, 2013-14 McDonald, LaMarcus • New Orleans Saints, 2003-05 McWright, Robert • DB • New York Jets, 1990-91 Mitchell, Basil • RB • Green Bay Packers, 1999;

Chicago Fire (WFL), 1974; Detroit Wheels (WFL), 1974

Denver Broncos, 2000 Modkins, Jeremy • S • Cleveland Browns, 2006 Montgomery, Ross • RB • Chicago Bears, 1969-70 Morriss, Guy • C • Philadelphia Eagles, 1973-83; New England Patriots, 1984-87 Morton, John • LB • San Francisco 49ers, 1953

Mynatt, Lloyd • LB • Oakland Raiders, 1963 Narrell, Don • T • Edmonton Eskimos (CFL), 1950 Newton, Kelvin • LB• Denver Gold (USFL), 1983-84 Nix, Emery • QB • New York Giants, 1943, 1946 Nix, Kent • QB • Pittsburgh Steelers, 1967-69; Chicago Bears, 1970-71; Houston Oilers, 1972 O'Brien, Davey • QB • Philadelphia Eagles, 1939-40 (1st round draft pick)

Oliver, Jimmy • WR • San Diego Chargers, 1995-96; Dallas Cowboys, 1998; Ottawa Renegades (CFL), 2002

Olson, Jeff • G • Dallas Cowboys, 2014 O'Neal, Jim • G • Chicago Rockets, 1946-47 Ortiz, Chase • DL • Winnipeg Blue Bombers (CFL), 2009 Palmer, Derrell • T • New York Yankees, 1946-48; Cleveland Browns, 1949-53

Patterson, Darrell • LB • Winnipeg Blue Bombers (CFL), 1984-90 Patterson, Martin • LB • Philadelphia Eagles, 2005; Atlanta Falcons, 2006

Patton, Cliff • OG • Philadelphia Eagles, 1946-50;

Chicago Cardinals, 1951

Petry, Stanley • CB • Kansas City Chiefs, 1989-90 Phillips, Jason • LB • Baltimore Ravens 2010-11; Carolina Panthers 2011-12

Pitts, Hugh • LB • Los Angeles Rams, 1956; Houston Oilers, 1960 Pollard, Robert • DE • San Diego Chargers, 2004;

Seattle Seahawks, 2005-06

Porter, David • WR • Dallas Cowboys, 2015

Porter, Greg • K • Washington Federals (USFL), 1984 Powell, Jamal • C • Tennessee Titans, 2003; Houston Texans, 2003-04; Hamilton Tiger-Cats (CFL), 2005-06 Priddy, Merlin • RB • Buffalo Bills, 1960 Priest, Rafael • CB • British Columbia Lions (CFL), 2011; Montreal Allouettes (CFL), 2013

Renfro, Mike • WR • Houston Oilers, 1978-84; Dallas Cowboys, 1984-87 Retkofsky, Jared • DS • Pittsburgh Steelers, 2007-09 Richmond, Nic • OT • San Diego Chargers, 2010-11 Roach, David • S • St. Louis Rams, 2008; New Orleans Saints, 2008-09; St. Louis Rams, 2010; Detroit Lions 2010 Roach, Rollin • HB • Chicago Cardinals, 1927 Robb, Joe • DE • Philadelphia Eagles, 1959-60; St. Louis Cardinals, 1961-67; Detroit Lions, 1968-71; Houston Texans (WFL), 1974; Shreveport Steamers (WFL), 1974 Robbins, Barret • C • Oakland Raiders, 1995-03 Roberts, Wesley • OT • New York Jets, 1980; Michigan Panthers (USFL), 1983 Roberts, Glynn • G • Chicago Cardinals, 1939 Rodgers, Cory • WR • British Columbia Lions (CFL), 2007-09 Rowland, Justin • DB • Chicago Bears, 1960; Minnesota Vikings, 1962; Denver Broncos, 1963 Sadler, Bill • RB • Detroit Wheels (WFL), 1974; San Antonio Wings (WFL), 1975 Sanders, Tyrone • DB • Arizona Cardinals, 2004; British Columbia Lions (CFL), 2005

Schobel, Aaron • DE • Buffalo Bills, 2001-09 Schobel, Bo • DE • Tennessee Titans, 2005; Indianapolis Colts, 2006; Arizona Cardinals, 2007-2008 Schobel, Matt • TE • Cincinnati Bengals, 2002-05; Philadelphia Eagles, 2006-09 Sharp, Dan • TE • Atlanta Falcons, 1986-87 Shofner, Jim • DB • Cleveland Browns, 1958-63 (1st round draft pick) Shook, Fred • C • Chicago Cardinals, 1941

Simien, Tracy • LB • Kansas City Chiefs, 1991-97
Smith, Allanda • DB • Los Angeles Express (USFL), 1984-85
Spikes, Jack • FB • Dallas Texans, 1960-62 (1st round draft pick in '60); Kansas City Chiefs, 1963-64; San Diego Chargers, 1964; Houston Oilers, 1965; Buffalo Bills, 1966-67

Stout, Pete • FB • Washington Redskins, 1949-50 Swink, Jim • HB • Dallas Texans, 1960 Taliferro, Mike • DT • Denver Gold (USFL), 1985 Talley, Stan • P • Oakland Invaders (USFL), 1983-85; Los Angeles Raiders, 1986-87

Taylor, Herb • T • Kansas City Chiefs, 2007-08; Denver Broncos, 2009; Green Bay Packers, 2011; Jacksonville Jaguars, 2013 Thomas, Sean • DB • Atlanta Falcons, 1985;

Cincinnati Bengals, 1985; San Francisco 49ers, 1987 Thornton, Charles (Bubba) • WR • Buffalo Bills, 1969; Jacksonville Sharks (WFL), 1974

Tomlinson, LaDainian • TB • San Diego Chargers, 2001-2009 (1st round draft pick); New York Jets, 2010-11

Toudouze, Michael • OT • Indianapolis Colts, 2006-09, 2010-11

Townsend, Greg • DE • Los Angeles Raiders, 1983-93

Tucker, Jason • WR • Dallas Cowboys, 1999-2000; Edmonton Eskimos (CFL), 2002-08

Tucker, Matthew • RB • Philadelphia Eagles, 2013-2015

Tucker, Ryan • C • St. Louis Rams, 1997-2001; Cleveland Browns, 2002-09 Turntine, John • DL • Ottawa Renegades (CFL), 2004-05 Uecker, Vernon • G • Winnipeg Blue Bombers (CFL), 1957 Vaught, Ted • E • San Francisco 49ers, 1955

Walls, Willie • E • New York Giants, 1937-39, 1941-43 Washington, Daryl • LB • Arizona Cardinals, 2010-2013 Washington, Fred • DT • Chicago Bears, 1990 Washington, John • WR • New York Giants, 1998;

Dallas Cowboys, 1999

Washington, Stanley • WR • Montreal Concordes (CFL), 1984; Saskatchewan Roughriders (CFL), 1984; Toronto Argonauts (CFL), 1985

Wells, Vernon • WR • Kansas City Chiefs, 1977; Calgary Stampeders (CFL), 1978 White, Allie • T • Philadelphia Eagles, 1939

White, Kevin • CB • Arizona Cardinals, 2015 White, Marvin • S • Cincinnati Bengals, 2007-08, 2010-11;

Dallas Cowboys, 2009; Detroit Lions, 2009 Williams, Jake • T • Chicago Cardinals, 1929-33
Williams, Malcolm • CB • New England Patriots, 2011-present

Worthen, Shawn • DT • Minnesota Vikings, 2001; Houston Texans, 2002-03

Wright, James • TE • Atlanta Falcons, 1978-79; Denver Broncos, 1980-85

## **ALL-TIME LETTERWINNERS**

Charlie Abel	1977-79
Tony Accomando	
Ab Acker Will H. Acker	
Scott Ackroyd	
Alonzo Adams	2008-10
Earl W. Adams	
Homer Adams	
Larry Adams Vlike Adams	1966-68 1966
Robby Adams	
Frotter Adams	
Woodrow Adams	
Alex Adewunmi Harry Akers	
Anthony Alabi	
	1936-38
Bill Alexander	
Bob Alexander Bret Alexander	
Bret Alexander Clarence Alexander	
Clif Alexander	
C.T. Alexander	1897-98, 00
Ivan Alexander	1921-22
	1940-42
Bruce Alford, Jr	
Rex Alford Andrew Allan	
Anthony Allen	
Cedric Allen	1993-96
Egypt Allen	
	1977-79
Varcus Allen Richard G. Allen	
Ricky Allen	
Tony Allen	
Zach Allen	
Richard Allison	
Garrett Altman Angel Alvarez	
Jim Amburg	
Henry Anders	
Carl Anderson	
Darius Anderson	
Duke Anderson E.N. Anderson	1926 1910-11
Eric Anderson	
Grantland Anderson	
Greg Anderson	
John Anderson	1914
Jonathan Anderson	
Varcus Anderson Vlatt Anderson	
Reggie Anderson	
Shirley Anderson	
Theo Anderson	
Chad Andrus	
Ben Angeley Scott Ankrom	2004-05
John Archer	
Ramon Armstrong	
Greg Arterberry	
Mitch Ashley	
Stuart Ashley Charles Ashmore	
	1904-05, 08
J.T. Aughinbaugh	
Jaelan Austin	
Chad Avery	
Phillip Ayres	1922-24
<b>B-B-B</b> Dean Bagley	1940-42
Erik Bahr	
Morris Bailey	
Paul Bailey Don Baker	
	1900-02

Marshall Baldwin	1908-09
Charles Bales	
Ken Balfanz Joe Ball	
Joe Ball Jeff Ballard	
George Baltimore	
Elton Baptiste	
Fred Barber	
Bobby Barker Mike Barmore	
H.C. Barnard	1906
Clifford Barnes	
Steve Barnes Milford Barr	
Brady Barrick	1927-29 2001-02
Lee Barron	1898
Bernard Bartek	
Leon Bartlett	
Gilbert Bartosh Jim Barwegen	
Brian Bass	
Dexter Bassinger	1949-50
Lee Bassinger	
Charles BasslerRussell Bates	
Patrick Batteaux	
Travaras Battle	2010
Bobby Batton	
Sammy Baugh	
Howard BaxterChad Bayer	
Ernest Bayer	
Jim Bayuk	
Steve Bayuk	
Richard A. Beach Trey Becan	
Chris Becker	
Scott Bednarski	
John Beilue	
Thomas Bell Phillin Bendele	
Phillip BendeleKen Bener	1992
Phillip Bendele Ken Bener James Benson	1992 1979-82 1983-84
Phillip Bendele  Ken Bener  James Benson  Mitchell Benson	1992 1979-82 1983-84 1985-88
Phillip Bendele  Ken Bener  James Benson  Mitchell Benson  Lenward Bentley	1992 1979-82 1983-84 1985-88 1995-97
Phillip Bendele  Ken Bener  James Benson  Mitchell Benson  Lenward Bentley  Luke Benuska  Bill Berry	1992 1979-82 1983-84 1985-88 2014-15 
Phillip Bendele  Ken Bener  James Benson  Mitchell Benson  Lenward Bentley  Luke Benuska  Bill Berry  Lindy Berry	
Phillip Bendele Ken Bener James Benson Mitchell Benson Lenward Bentley Luke Benuska Bill Berry Lindy Berry Ray Berry Ray Berry	1992 1979-82 1983-84 1985-88 1995-97 2014-15 1916 1946-49
Phillip Bendele Ken Bener James Benson Mitchell Benson Lenward Bentley Luke Benuska Bill Berry Lindy Berry Ray Berry Tookie Berry	1992 1979-82 1983-84 1985-88 1995-97 2014-15 1916 1946-49 1978-79
Phillip Bendele Ken Bener James Benson Mitchell Benson Lenward Bentley Luke Benuska Bill Berry Lindy Berry Ray Berry Ray Berry	1992 1979-82 1983-84 1985-88 1995-97 2014-15 1916 1946-49 1978-79 1970-72
Phillip Bendele Ken Bener James Benson Mitchell Benson Lenward Bentley Luke Benuska Bill Berry Lindy Berry Ray Berry Tookie Berry Miles Bevins Joey Biasatti Tony Biasatti	1992 1979-82 1983-84 1985-88 1995-97 2014-15 1916 1946-49 1978-79 1970-72 1908 2000-02
Phillip Bendele Ken Bener James Benson Mitchell Benson Lenward Bentley Luke Benuska Bill Berry Lindy Berry Ray Berry Tookie Berry Miles Bevins Joey Biasatti Tony Biasatti Bobby Biehunko	1992 1979-82 1983-84 1985-88 1995-97 2014-15 1916 1946-49 1978-79 1970-72 1900-02 1974-77
Phillip Bendele Ken Bener James Benson Mitchell Benson Lenward Bentley Luke Benuska Bill Berry Lindy Berry Ray Berry Tookie Berry Miles Bevins Joey Biasatti Tony Biasatti Bobby Biehunko Gus Bierman	1992 1979-82 1983-84 1985-88 1995-97 2014-15 1916 1946-49 1978-79 1970-72 1900-02 1974-77 1959-61 1940-41, 45
Phillip Bendele Ken Bener James Benson Mitchell Benson Lenward Bentley Luke Benuska Bill Berry Lindy Berry Ray Berry Tookie Berry Miles Bevins Joey Biasatti Tony Biasatti Bobby Biehunko	1992 1979-82 1983-84 1985-88 1995-97 2014-15 1916 1946-49 1978-79 1970-72 1908 2000-02 1974-77 1959-61 1940-41, 45
Phillip Bendele Ken Bener James Benson Mitchell Benson Lenward Bentley Luke Benuska Bill Berry Lindy Berry Tookie Berry Miles Bevins Joey Biasatti Tony Biasatti Bobby Biehunko Gus Bierman Albert Billingsley Linden Binion Phil Birdwell	1992 1979-82 1983-84 1985-88 1995-97 2014-15 1916 1946-49 1970-72 1908 2000-02 1974-77 1959-61 1940-41, 45 1906-08 1938-39 1969
Phillip Bendele Ken Bener James Benson Mitchell Benson Lenward Bentley Luke Benuska Bill Berry Lindy Berry Tookie Berry Miles Bevins Joey Biasatti Tony Biasatti Bobby Biehunko Gus Bierman Albert Bilingsley Linden Binion Phil Birdwell Bill Bishop	1992 1979-82 1983-84 1985-88 1995-97 2014-15 1916 1946-49 1978-79 1970-72 1908 2000-02 1974-77 1959-61 1940-41, 45 1906-08 1938-39 1969 1974-76
Phillip Bendele Ken Bener James Benson Mitchell Benson Lenward Bentley Luke Benuska Bill Berry Lindy Berry Tookie Berry Miles Bevins Joey Biasatti Tony Biasatti Bobby Biehunko Gus Bierman Albert Billingsley Linden Binion Phil Birdwell Bill Bishop Hugh Bishop	1992 1979-82 1983-84 1985-88 1995-97 2014-15 1916 1946-49 1978-79 1970-72 1908 2000-02 1974-77 1959-61 1940-41, 45 1906-08 1938-39 1969 1974-76
Phillip Bendele Ken Bener James Benson Mitchell Benson Lenward Bentley Luke Benuska Bill Berry Lindy Berry Ray Berry Tookie Berry Miles Bevins Joey Biasatti Tony Biasatti Bobby Biehunko Gus Bierman Albert Billingsley Linden Binion Phil Birdwell Bill Bishop Hugh Bishop John Bishop	1992 1979-82 1983-84 1985-88 1995-97 2014-15 1916 1946-49 1970-72 1900-02 1974-77 1959-61 1940-41, 45 1906-08 1938-39 1969 1974-76 1974-76
Phillip Bendele Ken Bener James Benson Mitchell Benson Lenward Bentley Luke Benuska Bill Berry Lindy Berry Tookie Berry Miles Bevins Joey Biasatti Tony Biasatti Bobby Biehunko Gus Bierman Albert Billingsley Linden Binion Phil Birdwell Bill Bishop Hugh Bishop	1992 1979-82 1983-84 1985-88 1995-97 2014-15 1916 1946-49 1970-72 1908 2000-02 1974-77 1959-61 1906-08 1938-39 1969 1974-76 1923 1970 1920-23 1946-48
Phillip Bendele Ken Bener James Benson Mitchell Benson Lenward Bentley Luke Benuska Bill Berry Lindy Berry Tookie Berry Miles Bevins Joey Biasatti Tony Biasatti Bobby Biehunko Gus Bierman Albert Billingsley Linden Binion Phil Birdwell Bill Bishop John Bishop Melvin Bishop John Bishop Melvin Bishop Jude Bivins	1992 1979-82 1983-84 1985-88 1995-97 2014-15 1916 1946-49 1970-72 1908 2000-02 1974-77 1959-61 1940-41, 45 1940-41
Phillip Bendele Ken Bener James Benson Mitchell Benson Lenward Bentley Luke Benuska Bill Berry Lindy Berry Tookie Berry Miles Bevins Joey Biasatti Tony Biasatti Bobby Biehunko Gus Bierman Albert Billingsley Linden Binion Phil Birdwell Bill Bishop Hugh Bishop John Bishop John Bishop Jude Bivins James Benson Jude Bivins Miles Bivins	1992 1979-82 1983-84 1985-88 1995-97 2014-15 1916 1946-49 1978-79 1970-72 1908 2000-02 1974-77 1959-61 1940-41, 45 1906-08 1938-39 1969 1974-76 1923 1970 1920-23 1946-48 1913
Phillip Bendele Ken Bener James Benson Mitchell Benson Lenward Bentley Luke Benuska Bill Berry Lindy Berry Tookie Berry Miles Bevins Joey Biasatti Tony Biasatti Bobby Biehunko Gus Bierman Albert Billingsley Linden Binion Phil Birdwell Bill Bishop John Bishop Melvin Bishop John Bishop Melvin Bishop Jude Bivins	1992 1979-82 1983-84 1985-88 1995-97 2014-15 1916 1946-49 1978-79 1970-72 1908 2000-02 1974-77 1959-61 1940-41, 45 1906-08 1938-39 1969 1974-76 1923 1970 1920-23 1946-48 1913 1907-08
Phillip Bendele Ken Bener James Benson Mitchell Benson Lenward Bentley Luke Benuska Bill Berry Lindy Berry Ray Berry Tookie Berry Miles Bevins Joey Biasatti Tony Biasatti Bobby Biehunko Gus Bierman Albert Billingsley Linden Binion Phil Birdwell Bill Bishop Hugh Bishop John Bishop Melvin Bishop Tom Bishop Jude Bivins Miles Bivins Miles Bivins Miles Bick Linnon Blackmon Billy Blackstone	1992 1979-82 1983-84 1985-88 1995-97 2014-15 1916 1946-49 1978-79 1970-72 1998 2000-02 1974-77 1959-61 1940-41, 45 1906-08 1938-39 1969 1974-76 1923 1970-23 1946-48 1913 1907-08 1989-92 1936-37 1940-42
Phillip Bendele Ken Bener James Benson Mitchell Benson Lenward Bentley Luke Benuska Bill Berry Lindy Berry Tookie Berry Miles Bevins Joey Biasatti Tony Biasatti Tony Biasatti Bobby Biehunko Gus Bierman Albert Billingsley Linden Binion Phil Birdwell Bill Bishop Hugh Bishop John Bishop Melvin Bishop Jude Bivins Miles Bivins Mike Black Linnon Blackmon Billy Blackstone Jim Blackwelder	1992 1979-82 1983-84 1985-88 1995-97 2014-15 1916 1946-49 1970-72 1908 2000-02 1974-77 1959-61 1946-48 1938-39 1969 1974-76 1923 1970-1920 1970-08 1989-92 1936-37 1940-42
Phillip Bendele Ken Bener James Benson Mitchell Benson Lenward Bentley Luke Benuska Bill Berry Lindy Berry Tookie Berry Miles Bevins Joey Biasatti Tony Biasatti Bobby Biehunko Gus Bierman Albert Billingsley Linden Binion Phil Birdwell Bill Bishop Hugh Bishop John Bishop Melvin Bishop Jude Bivins Miles Bivins Miles Bivins Miles Bivins Miles Bivins Miles Bivins Miles Bick Linnon Blackmon Jill Blackstone Jim Blackwelder Kelly Blackwell	1992 1979-82 1983-84 1985-88 1995-97 2014-15 1916 1946-49 1978-79 1970-72 1959-61 1940-41, 45 196-08 1938-39 1969 1974-76 1920 1974-76 1923 1970-08 1989-92 1936-37 1940-42 1974-77
Phillip Bendele Ken Bener James Benson Mitchell Benson Lenward Bentley Luke Benuska Bill Berry Lindy Berry Ray Berry Tookie Berry Miles Bevins Joey Biasatti Tony Biasatti Bobby Biehunko Gus Bierman Albert Billingsley Linden Binion Phil Birdwell Bill Bishop Hugh Bishop John Bishop John Bishop John Bishop Jude Bivins Miles Bixon Billy Blackstone Jim Blackwelder Kelly Blackwell Lyle Blackwood	1992 1979-82 1983-84 1985-88 1995-97 2014-15 1916 1946-49 1978-79 1970-72 1908 2000-02 1974-77 1959-61 1940-41, 45 1906-08 1938-39 1969 1974-76 1923 1970-08 1989-92 1936-37 1940-42 1974-77 1988-91
Phillip Bendele Ken Bener James Benson Mitchell Benson Lenward Bentley Luke Benuska Bill Berry Lindy Berry Tookie Berry Miles Bevins Joey Biasatti Tony Biasatti Bobby Biehunko Gus Bierman Albert Billingsley Linden Binion Phil Birdwell Bill Bishop Hugh Bishop John Bishop Melvin Bishop Jude Bivins Miles Bivins Miles Bivins Miles Bivins Miles Bivins Miles Bivins Miles Bick Linnon Blackmon Jill Blackstone Jim Blackwelder Kelly Blackwell	1992 1979-82 1983-84 1985-88 1995-97 2014-15 1916 1946-49 1978-79 1970-72 1908 2000-02 1974-77 1959-61 1940-41, 45 1906-08 1938-39 1969 1974-76 1923 1970 1920-23 1946-48 1913 1907-08 1989-92 1936-37 1940-42 1974-77
Phillip Bendele Ken Bener James Benson Mitchell Benson Lenward Bentley Luke Benuska Bill Berry Lindy Berry Ray Berry Tookie Berry Miles Bevins Joey Biasatti Tony Biasatti Bobby Biehunko Gus Bierman Albert Billingsley Linden Binion Phil Birdwell Bill Bishop Hugh Bishop John Bishop John Bishop Melvin Bishop Jude Bivins Miles Bivins Miles Bick Linnon Blackmon Billy Blackstone Jim Blackwedler Kelly Blackwood Bob Blair Rusty Blair	1992 1979-82 1983-84 1985-88 1995-97 2014-15 1916 1946-49 1978-79 1970-72 1998-91 1940-41, 45 1940-42 1974-77 1959-61 1940-42 1974-77 1988-91 1971-72
Phillip Bendele Ken Bener James Benson Mitchell Benson Lenward Bentley Luke Benuska Bill Berry Lindy Berry Tookie Berry Miles Bevins Joey Biasatti Tony Biasatti Bobby Biehunko Gus Bierman Albert Billingsley Linden Binion Phil Birdwell Bill Bishop John Bishop Melvin Bishop Jude Bivins Miles Bick Linnon Blackmon Billy Blackstone Jim Blackwell Lyle Blackwood Mike Blackwood Mike Blackwood Bob Blair Rusty Blair Tommy Blake	1992 1979-82 1983-84 1985-88 1995-97 2014-15 1916 1946-49 1976-79 1970-72 1959-61 1940-41, 45 1940-41, 45 1940-41, 45 1940-41, 45 1970-72 1970-72 1970-73 1970-78 1970-78 1970-78 1970-78 1970-78 1970-78 1970-78 1988-91 1971-72 1970-72 1970-72 1970-72 1970-72 1970-72 1970-72 1970-72 1970-72
Phillip Bendele Ken Bener James Benson Mitchell Benson Lenward Bentley Luke Benuska Bill Berry Lindy Berry Tookie Berry Miles Bevins Joey Biasatti Tony Biasatti Bobby Biehunko Gus Bierman Albert Billingsley Linden Binion Phil Birdwell Bill Bishop Hugh Bishop John Bishop John Bishop Jude Bivins Miles Bikoho Jim Blackwelder Kelly Blackweld Lyle Blackwood Mike Blackwood Bob Blair Rusty Blair Tommy Blake Bobby Blankenship	1992 1979-82 1983-84 1985-88 1995-97 2014-15 1916 1946-49 1978-79 1970-72 1959-61 1940-41, 45 196-68 1938-39 1969 1974-76 1920-3 1970-08 1989-92 1936-37 1940-42 1974-77 1988-91 1971-72 1975 1950-52 1969 2004-07 2002
Phillip Bendele Ken Bener James Benson Mitchell Benson Lenward Bentley Luke Benuska Bill Berry Lindy Berry Ray Berry Tookie Berry Miles Bevins Joey Biasatti Tony Biasatti Bobby Biehunko Gus Bierman Albert Billingsley Linden Binion Phil Birdwell Bill Bishop Hugh Bishop John Bishop John Bishop John Bishop Jude Bivins Miles Bivins Mike Black Linnon Blackmon Billy Blackstone Jim Blackwelder Kelly Blackwell Lyle Blackwood Mike Blackwood Bob Blair Rusty Blair Tommy Blake Bobby Blankenship Sir Demarco Bledsoe	1992 1979-82 1983-84 1985-88 1995-97 2014-15 1916 1946-49 1978-79 1970-72 1959-61 1940-41, 45 196-68 1938-39 1969 1974-76 1920-3 1970-08 1989-92 1936-37 1940-42 1974-77 1988-91 1971-72 1975 1950-52 1969 2004-07 2002
Phillip Bendele Ken Bener James Benson Mitchell Benson Lenward Bentley Luke Benuska Bill Berry Lindy Berry Ray Berry Tookie Berry Miles Bevins Joey Biasatti Tony Biasatti Bobby Biehunko Gus Bierman Albert Billingsley Linden Binion Phil Birdwell Bill Bishop Hugh Bishop John Bishop John Bishop John Bishop Jin	1992 1979-82 1983-84 1985-88 1995-97 2014-15 1916 1946-49 1978-79 1970-72 1908 2000-02 1974-77 1959-61 1940-41, 45 1906-08 1938-39 1970-78 1992-23 1970-79 1992-23 1974-76 191940-41 1913 1907-08 1989-92 1936-37 1940-42 1974-77 1988-91 1971-72 1975-72 1975-72 1975-72 1975-72 1969-72 2004-07

## **ROGERS TROPHY WINNERS**

The TCU MVP Award is named in honor of Dan Rogers, a very successful TCU graduate and former TCU trustee. He gave his first MVP ring in 1925.

1925	Herman Clark, QB	1972	Mike Luttrell, HB
1926	Rags Matthews, E	1973	Gary Whitman, LB
1927	Merlin Toler, HB	1974	Terry Drennan, DB
1928	Howard Grubbs, QB	1975	Lee Cook, QB
1929	Mike Brumbelow, G	1976	Mike Renfro, WR
1930	Noble Atkins, C	1977	Mike Renfro, WR
1931	Harlos Green, FB	1978	Marshall Harris, DT
1932	Johnny Vaught, G	1979	Steve Barnes, SS
1933	Charley Casper, HB	1980	Bobby Stewart, WR
1934	Darrell Lester, C	1981	Steve Stamp, QB
1935	Jimmy Lawrence, HB	1982	Joe Hines, LB
1936	Sam Baugh, QB	1983	Kyle Clifton, LB
1937	Mason Mayne, G	1984	Kenneth Davis, RB
1938	Davey O'Brien, QB	1985	WC Nix III, C
1939	Durward Horner, E	1986	WC Nix III, C
1940	Bobby Sherrod, G	1987	David Spradlin, DE
1941	Bill Crawford, G	1988	Falanda Newton, DB
1942	Bruce Alford, E	1989	Fred Washington, DT
1943	Clyde Flowers, T	1990	Jason Cauble, LB
1944	James Cooper, C	1991	Roosevelt Collins, DE
1945	Harry Mullins, E	1992	Tony Rand, CB
1946	Fred Taylor, E	1993	Royal West, DT
1947	Carl Knox, HB	1994	Barret Robbins, C
1948	Lindy Berry, QB	1995	Michael Reeder, PK
1949	Don Narrell, T	1996	Ryan Tucker, C
1950	Max Eubank, C	1997	Scott Taft, LB
1951	Keith Flowers, LB	1998	Joseph Phipps, LB
1952	Wayne Martin, E	1999	LaDainian Tomlinson, TB
1953	Morgan Williams, G	2000	LaDainian Tomlinson, TB
1954	Johnny Crouch, E	2001	Adrian Madise, WR
1955	Bryan Engram, E	2002	LaMarcus McDonald, LB
1956	Chuck Curtis, QB	2003	Nick Browne, PK
1957	Jim Shofner, HB		Bo Schobel, DE
1958	Dale Walker, C	2004	Cory Rodgers, WR
1959	Jack Spikes, FB	2005	Jeff Ballard, QB
1960	Bob Lilly, T	2006	Jeff Ballard, QB
1961	Sonny Gibbs, QB	2007	Chase Ortiz, DE
1962	Tommy Joe Crutcher, FB	2008	Jerry Hughes, DE
1963	Steve Garmon, G	2009	Jerry Hughes, DE
1964	Jim Fauver, HB	2010	Andy Dalton, QB
1965	Larry Perry, DE	2011	Casey Pachall, QB
1966	John Richards, DE	2012	Jason Verrett, CB
1967	Cubby Hudler, DB	2013	Jason Verrett, CB
1968	Larry Adams, DT	2014	Trevone Boykin, QB
1969	Linzy Cole, FL	2015	Trevone Boykin, QB
1970	Bob Creech, DE	2016	Kyle Hicks, RB
1971	Steve Judy, QB		

George Boal	1946-49
David Bobo	1997-00
Andy Boerckel	2001-03
Mat Boesen	2016
Matt Boggs	2015-16
Tunji Bolden	1989-92
Duke Bolen	1943
David Bolisomi	2016
John Bond	1941-42
Kendall Bond	1943
Sidney Bond	1971-73
Brian Bonner	2004-07
Richard Booker	1987-90
John Booty	1986-88
Kelly Bostick	1970-71
Ben Boswell	1930-32
Maurice Bouldwin	2003-06
Trevone Boykin	2012-13
Brad Bowen	1977-79
Lane Bowen	1970-72
Bill Bowers	1962-64
Mike Bowers	1977
Josh Boyce	2010-12
Chuck Boyd	1974
Kenny Boyd	2003-04
Sterling Boyd	1995-96

Trevone Boykin	2012-15
Ted Brack	1978-81
Steve Braddock	1971-73
Cecil Bradford	1916-19
Larry Bradford	2003
Patrick Bradford	1984-86
Chris Bradley	2014-16
Marion Brally	1917
Buster Brannon	1931-32
Chris Brasfield	1994-95
Kenny Brasher	1976
Mike Bratcher	1965-66
G.P. Braus	1908-09
David Braxton	1978-79
Zach Bray	2003-04
Jerome Braziel	2003-04
John Braziel	2000, '03-04
Brian Brazil	1983, 85-87
Shannon Brazzell	1997-2000
David Breedlove	1989-92
Jeremy Breedlove	2003-04
Joe Breedlove	1980-82
Jeff Breithaupt	1973-74
Kevin Brewer	1992-95
Ron Zell Brewer	1981-83
Horace Brewster	1925-26

# **ALL-TIME LETTERWINNERS**

D: 1 D : 1	4000
Rick Bridges	1966
Joe Briggs	1996-98
Charles Brightwell	1966-68
Douglas Brightwell	1945-48
Charles Britton	1989
Marion Broadley	
· ·	
Joe Broadnax	
Logan Brock	
Marcus Brock	2003-04, 06-07
Tanner Brock	2009-10
Larry Brogdon	1969
Cliff Bronson	
Daryl Brookins	
Brian Brooks	
Shawn Brooks	2003-04
	1985-86, 88
West Brooks	
Braylon Broughton	
Aaron Brown	
Allen Brown	1967-68
Clinton Brown	1984
Danny Brown	
George Brown	
Hal Brown	
John Brown	2010
Kevin Brown	1999-00. 02
LaDarius Brown	2012-13
Larry Brown	
Leslie Brown	1966
Lynn Brown	1932-33
Matt Brown	
Marvin Brown	1975
Michael Brown	1996-97
Tony Brown	1993-96
Wilbur Brown	1914
Nick Browne	
Barry Browning	
Orein Browning	1947-49
Ronnie Brumbaugh	1939-41
	1995-98
Michael Bruegel	
0	
Mike Brumbelow	
I.B. Bryan	1945
Charles Bryant	1973-74
H.H. Bryant	
·	
Stephen Bryant	
Walter Bryant	2005-08
Eric Buchanan	2003-06
Harold Buchanan	1976
	1950-52
Larry Bulaich	
Norm Bulaich	1966, 68-69
Stanley Bull	1954-55
Mike Bulla	1986-89
Cole Bunce	
Cole Bulice	2010
	2009-11
Donald Burrell	2000
Billy Bob Burdette	1956-60
Landry Burdine	
Logan Burdine	
Clyde Burnett	1904
William Burrell	2007-08
Keith Burnett	1984-86
Ray Burns	
Bryson Burtnett	
Aaron Burton	
James Busby	1944
Bob Buschmann	
Guy Bob Buschmann	
David Bush	
Edgar Bush	1909-10
Clarence Bussey	
W.M. Busy	
Bill Butler	
David Butler	1981-83
Leo Butler	1929-30
Quincy Butler	
Jamie Byrd	2012

C-C-C	
Sean Cady	2012
E.D. Caffey	
William Cage	
Jerry CaillierKenny Cain	
David Caldwell	
David A. Caldwell	
James Calhoun	
Andrew Calovich	
Pug Calvert Cyd Calvin	
Cash Cameron	
Hillard Camp	
Reggie Campbell	
Sonny Campbell	
Tanner Campbell Justus Canfield	
Derek Canine	
Jerry Cannaday	
Marcus Cannon	
Frank Cantelmi	
Ralph Cantrell	
Tank CarderW.G. Carnahan	
T.W. Carpenter	
Josh Carraway	
Barney Carroll	
Harold Carson	
Kit Carson	
Benny CarterBrandon Carter	
Brashant Carter	
Cecil Carter	
Dan Carter	1967-69
Don Carter	
Douglas Carter	
Sam CarterAdan Casas	2011-14
Charles Casper	
B.J. Catalon	
Jason Cauble	
Jai Cavness	
C.E. Chambers	
Terry ChampagneCharles Champine	
Blair Cherry	
Chad Childs	
Daren Childs	
Brown Chiles	
Jason Chilton Marv Chipman	1990-92 1961-63
Zygmunt Choroszy	
Colton Christensen	
Ivory Christian	
Ryan Christian	
Allen ChristopherRay Christopher	
Zeke Chronister	
Earl Clark	
Eddie Clark	1981-82
Herman Clark	
John Clark	
Chris Cisi	
N.L. Clark JrRex Clark	
Robert Clark	
Chris Clarke	2006
Curtis Clay	2007-10
Leon Clay	1989-92
Mike Cleavinger	
Clifton Clemons Pat Clifford	
Kyle Clifton	
Ronald Clinkscale	
David Cody	1975-76
Danny Colbert	1970
Linzy Cole	1968-69

Drew Coleman	2004-05
Jeremy Coleman	2009-10, 2012
Joe Coleman	1932-34
Steven Coleman LJ Collier	2005-08 2016
Aviante Collins	2012-14, 16
B.F. Collins	1907
Brian Collins	1992-95
Roosevelt Collins	1988-91
Terry Collins	1967
Kevin Colon	1998-99
Perry Colston Drew Combs	1975-77 2007-08
Larry Compton	1977
Doug Conaway	1949-51
Stephen Conley	1987-90
Adrian Conlin	1945
Corey Connally	2001-03
Patrick Connelly	1990-92
Bud Conway	1977-80
Charles Conway Aubrey Cook	1940-42 1915
Bob Cook	1937-39
John Cook	1944-47
Lee Cook	1973-75
Terrance Cook	1996
Jim Cooke	1981-82, '84-85
Don Cooper	1954-56
Gary Cooper	1963-65 1944-45
James Cooper James Cooper	1944-45 1954
Jerry Cooper	1968-69
Steve Cooper	1976
Kevin Cordesman	1989, 91-93
La Bron Cornell	1993
Mark Cortez	1994-97
Bryan Cortney	2005-06
Thomas Costello Steve Cotaya	1943 1981-82
Reginald Cottingham	1980-83
H.C. Couser	1931
Bobby Cowan	1973-75
Glenn Cowart	1938-40
John P. Cox	1911-15
Norman Cox	1944-45
Albert Cragwall	1944
Jeff Craig Bill Crawford	1978-79 1939-41
Gary Crawford	1973
Michael Crawford	1997-98
Barry Crayton	1977
Bob Creech	1968-70
Ted Crenwelge	
Dub Crocker	
John Cromwell Danny Cross	
J.G. Crouch	1905-07
Johnny Crouch	
Ronny Crouch	
Brandy Crow	1994-95
Ashley Crowley	
Henry Crowsey	
Levoil Crump	
Bill Crunk	1918
Tommy J. Crutcher Tekerrein Cuba	
George Collen	
Derrick Cullors	1991-93
Stephen Culp	
Gidden Culver	1916
Bob Cummings	
Gerald Cumpton	
Quinton Cunigan	
Jazz Cunningham	
Aaron Curry Bill Curtis	
Dill Odl US	1953

D-D-D	
H.B. Dabbs	1906
Jeff Daily	
Andy Dalton	
Reeves Dalton	
Don Danford Hicks Daniel	
Milton Daniel	1909-11
Wayne Daniels	2006, 08-10
Tony Darthard	
Jay Davern	
Tanner Davidson Andre Davis	
Bobby Davis	
Bobby Davis	
Charles Davis	
Darrell Davis	
David Davis	1981-83
Devon Davis	
Donald Davis Greg Davis	
Kenneth Davis	
Lynn Davis	
Reggie Davis	1985-88
Larry Dawson	
Paul Dawson	
Skye Dawson	
Aundre Dean Kevin Dean	
Robert Deck	
Bill DeFee	1966
Jay DeFee	1969-70
Jarrod Delaney	1985-88
Kim Deloney	
Hubero Dennis Roy Dent	
John Denton	
Ryan DeNucci	
Michael DePriest	2003-06
Tony DeStefano	
Ralph Diamond John Diarse	
Larry Dibbles	
Stu Dickens	
Chuck Dickenson	
Ervin Dickerson	
William Dickerson	
Ad Dietzel Melvin Diggs	
Buddy Dike	
Robert Dille	2009
Walker Dille	
Steve Dingler	1981-82
David Dixon	
Robert Dobry Josh Doctson	1974-75
John Dodson	
R.E. Dodson	
Rex Doerre	
William Doherty	
Robert Dominguez	
Jon Donahue	
Kyle Dooley Bill Doty	
Dan Dougherty	
A. Douglas	
Astynax Douglas	1920
Sammy Douglas	
Jeff Dover	
Michael Downing Zane Drake	
Lloyd Draper	
Marcus Draper	
Terry Drennan	
	1979-81
Ronald Dublin	
Carroll Dubose	
Woodrow Duckworth John Dull	1938-39 1986-87
OOIII Dull	1300-07

James Dunbar \_\_\_

# HORNED FROGS.

## **ALL-TIME LETTERWINNERS**

\_\_\_\_\_ 2010-11, 13 Mike Flynn \_\_

James Dumbar	2010-11, 13	IVIIKE FIYIII	1901-04	Kyle Gillespie	1939-41	Keitii Hall
LaTarence Dunbar	1999-02	Johnny Fobbs	2008-11	Butch Gilliam	1965-66	Mike Hall
Dave Duncan		Blaize Foltz		Jimmy Gilmore		Van Hall
Alec Dunham		Brady Foltz		Jeff Gladney		Vernon Hallbeck
George Dunlap		Billy Fondren		Lee Glasgow		Danny Hallmark
London Dunlap		John Fonua		David Glass		Milton Ham
Johnny Dunn		G.A. Foote	1897	Dale Glasscock	1959-61	Norman Hamilton
Ken Durham	1978, 80-82	Corey Ford	1990, 92-93	S.S. Glasscock	1897-99	James Hampton
Andy Durrett	1968-69	Gary Ford		James Gleaton		Phil Handler
Loraine Dutton		Alan Foret		James Glenn		Travis Hanes
Lordine Dutton	1317					
		Chuck Forney		Ole Glover		Kevin Haney
E-E-E		Ross Forrest	2008-12	John Glud	2001-03	Mike Hanna
Cameron Echols-Luper	2013-14	Jercell Fort	2009-11	Marvin Godbolt	2001-04	Ken Hanson
Jim Eddlemen		Harry Fortson		Jeff Godley		I.C. Harbour
Joe Edens		Bill Foster		Manuel Godwin		Josh Harbuck
Brian Edmondson		Bob Foster		Oscar Golson		Paul Harmon
Trent Edwards	1985	Marvin Foster	1981-83	Rode Gonzales		Quentily Harmon
Weldon Edwards	1946-47	Chester Fowler	1919-21	Justo Gonzalez	1986-87	Bill Harp
Melville Ehlers	1928	Malvin Fowler	1951-53	Dennis Gooch	1985-88	Baraka Harper
Delzon Elenburg		Jim Fox		Rocky Goodman		Matt Harper
Kagen Elenburg				Josh Goolsby		Bob Harrell
		Raymond Fox				
Kent Elenburg		C.J. Fraley		Paul Gorman		Reggie Harrell
Bill Elliott	1948-49	Ronald Frailey	1951-53	Jason Goss	1999-2002	Monroe Harrelson _
Bill Elliott	1987-90	Don Frazee	1923-25	Leon Gough	1910	Don Harris
Criss Elliott	1916	Allen Freeman	1910-13	Ryan Graf	2016	James Harris
Trey Elliott		Bonner Frizzell		J.R. Graham		Larry Harris
						Loo Horrio
Drew Ellis		J.B. Frizzell		Isaiah Graham		Lee Harris
Justin Ellis		T.P. Frizzell	1915	Cory Grant	2007, 09-10	Marshall Harris
Quint Ellis	2000-02	Evan Frosch	2007-10	Jimmie Grant	1927	Marshall E. Harris _
Doug Elms	1983-86	Bill Frost		Jimmy Grant		Marshall K. Harris _
Jimmy D. Elzner		Steve Frost	1969-70	Antonio Graves		R.C. Harris
				Jack Graves		
Trey Englert		James Fry				Scott Harris
Bryan Engram		Kevin Frye		Roy Graves	1917	Ted Harris
Hunter Enis	1956-58	Pete Fulcher	1920-21	T. C. Graves	1910-11	Wylie Harris
Hubert Eoff	1946-49	Corey Fuller	2009-12	Deante' Gray		Wilbert Harrison
Bart Epperson		Curtis Fuller		Allen Greeman		Greg Harriss
Phillip Epps		Al Futrell		Aaron Green		Dan Harston
		Al l'utiell	1570-75			
Graham Estes		0.00		A. D. Green		Brian Hart
Max Eubank		G-G-G		Derrick Green		Mike Harter
J.R. Eubanks	1969-70	Foy Gaddy	1947	Guy Green	1897	Brandon Hartfield
Roy Eury		Bill Gaffney		Harlos Green		Frank Hartman
Greg Evans		Innis Gaines		Ansel Greer		Mike Hartman
						John T. Hartness
H.E. Evans		Jerry Gaither		David Gregg		
John Evans		Edward Galaviz		Abe Greines		John Harville
Larry Evans	1970	Bruce Galbert	2001-03	Clint Gresham	2007-09	A.M. Harwood
Lon Evans	1930-32	Austin Galifaro	2008	E. A. Gresham	1965-67	Joel Hasley
Norman Evans	1962-64	Lee Gallagher	1944	Kelly Griffin	2007-10	Brandon Hassell
Richard Evans		T.B. Gallaher		Kolby Griffin		Froggie Hawes
Rico Evans		Tipa Galeai		Aaron Griffing		Frank Hawkins
Ross Evans		Elvis Gallegos	2003-06	Austin Griffith	1928-30	Wade Hawkins
Tom Evans	1951-52	Keivon Gamble	2012-13	Eddie Grimes	1977-80	David Hawthorne
Beekie Ezell	1945-46	Ben Gantt	1911-14	Frankie Grimmett	1970-72	Chris Hayes
Don Ezell	1941-42	Cliff Gantt	1985-88	Matthew Grimmett	2003-05	Andrew Hayes-Stoke
		Bernee Garcia		Hardy Grissom		Kenny Hayter
F-F-F						
		Harry Garder		John Groom		Sherrill Headrick
Tayo Fabuluje	2012, 2014	Kris Gardner	2008-11	Wilson Groseclose	1933-35	Billy Hearne
Gerald Falls	1975	James Gargus	1981-84	Beau Gross	1996-97	Shellie Hearran
Drake Farmer		Steve Garmon		Howard Grubbs		John A. Heatherly _
Milton Farmer		Jeff Garner		Mark Gudeczauskas		Mike Hebert
Tim Faulk		Ervin Garnett		Anthony Gulley		Brent Hecht
Jim Fauver	1962-64	Rick Garnett	1971	Steve Gunn		Richard Hein
Ted Fay	1967-69	John Garrard	1904	Tye Gunn	2002-05	Jeff Heinichen
Dick Fencer		Dub Garren				Jesse Heiny
Bill Ferguson		Ronald Garrett		H-H-H		James Helwig
					1004.05	
Jarrett Ferguson		Travoskey Garrett		Fred Haberstick		Brian Henderson
John Ferguson	1976-79	Craig Garrison		Chris Hackett		Bryson Henderson _
H.E. Field	1897	George Gartner	1943	John Hadaway	1944	Richard Henderson _
Bob Fields		Russell Gary		Joel Haden		Colvern Henry
Charles Fields		Billy Gault		Carl Hagman		Russell Hensch
Devonte Fields		Chris Gaynor		Clint Hailey		Ken Henson
Craig Fife	1969-71	Donald George		Tony Haire	1917	Robert Henson
David Finney		Mack George	1975-76	Billy Hale	1943-46	Bernie Henyon
		Wack dedrige				
DICK FINNEY	1952-54		1949-51	I.B. Hale	1936-38	C.W. Herman
Dick Finney	1952-54 1955-57	Wilson George		I.B. Hale		C.W. Herman
Zarnell Fitch	1952-54 1955-57 2004-05	Wilson George	1975-77	Jerry Hale	1970	Gene Hernandez
Zarnell Fitch Todd Fitzgerald	1952-54 1955-57 2004-05 1995-96	Wilson George Chuck Giammalva Donnie Gibbs	1975-77 1965-67	Jerry Hale Randy Hale	1970 1968-69	Gene Hernandez Jack Herring
Zarnell Fitch	1952-54 1955-57 2004-05 1995-96	Wilson George	1975-77 1965-67	Jerry Hale	1970 1968-69	Gene Hernandez
Zarnell Fitch Todd Fitzgerald	1952-54 1955-57 2004-05 1934	Wilson George Chuck Giammalva Donnie Gibbs	1975-77 1965-67 1960-62	Jerry Hale Randy Hale	1970 1968-69 1917	Gene Hernandez Jack Herring
Zarnell Fitch		Wilson George Chuck Giammalva Donnie Gibbs Sonny Gibbs Merle Gibson	1975-77 1965-67 1960-62 1944-46	Jerry Hale Randy Hale Shadie Hale Chet Hall	1970 1968-69 1917 1943	Gene Hernandez Jack Herring John Hetherly Bobby Hickey
Zarnell Fitch Todd Fitzgerald Heard Floore		Wilson GeorgeChuck Giammalva Donnie GibbsSonny Gibbs		Jerry Hale Randy Hale Shadie Hale	1970 1968-69 1917 1943 1898-99	Gene Hernandez Jack Herring John Hetherly

Johnny Hall \_\_\_

\_\_1936-38

\_\_\_ 1981-84 Kyle Gillespie \_\_

Keith Hail	1981-82
Mike Hall	
Van Hall	
Vernon Hallbeck	
Danny Hallmark	
Milton Ham Norman Hamilton	1958-60
James Hampton Phil Handler	
Travis Hanes Kevin Haney	
Mike Hanna	
Ken Hanson	
I.C. Harbour	
Josh Harbuck	2001-02
Paul Harmon	1996-97
Quentily Harmon	
Bill Harp	
Baraka Harper	
Matt Harper	
Bob Harrell	1935-36, 38
Reggie Harrell	2002-04
Monroe Harrelson	1944
Don Harris	1977
James Harris	
Larry Harris	
Lee Harris	1970
Marshall Harris	
Marshall E. Harris	1951-53
Marshall K. Harris	1974,76-78
R.C. Harris	1951-53
Scott Harris	
Ted Harris	
Wilbert Harrison	
Greg Harriss	
Dan Harston	1933
Brian Hart	1988
Mike Harter	1940-42
Brandon Hartfield	2016
Frank Hartman	
Mike Hartman	
John T. Hartness	
John Harville	
A.M. Harwood Joel Hasley	
Brandon Hassell	
Froggie Hawes	
Frank Hawkins	
Wade Hawkins	
David Hawthorne	
Chris Hayes	
Andrew Hayes-Stoker	1999-02
Kenny Hayter	2002-03
Sherrill Headrick	1957-58
Billy Hearne	1942
Shellie Hearran	1960
John A. Heatherly	
Mike Hebert	
Brent Hecht	
Richard Hein	
Jeff Heinichen Jesse Hejny	
James Helwig	2004-03
Brian Henderson	
Bryson Henderson	
Richard Henderson	
Colvern Henry	
Russell Hensch	
Ken Henson	
Robert Henson	
Bernie Henyon	
C.W. Herman	
Gene Hernandez	
Jack Herring John Hetherly	
Bobby Hickey	
Jimmy Hickey	
Anthony Hickman	
Brandon Hickman	

\_ 1981-82

\_\_ 1939-41 Keith Hall\_\_

Donald Floyd \_\_\_

1957-59

Deryck Gildon \_\_\_\_

IZ I IF I	2008-11
Kyle Hicks	
Morelle Hicks W. B. Higgins	
Rodney Higgs	
Jason Higham	1999-01
Ryan Hightower	
Tre HightsBrooks Hill	
H. Hill	
Joe Hill	
Kenny Hill	2016
Paul Hill	
Pete Hill	
William (Loey) Hill	
	2012
Kenneth Hilliard	2000-02
	1981-82
Scott Hines	
J.W. (Grassy) Hinton Lonta Hobbs	2002-04 06
Stephen Hodge	2005-08
James Hodges	
Robert Hogg	
Carlos Holcomb	
Richard Holden Jerry Holland	
Phillip Holler	
Larry Hollinquest	
Kevin Holmes	
Todd Holmes	
David HoltR. Holt	
Solon Holt	
Reggie Holts	
Bill Honey	
Allen Hooker	
Geoff Hooker Charles Hooper	
Pud Hooser	1919
Robert Hoot	1977-78
Doug Hooten	
Manvel Hopes Jeff Hopkins	
T.B. Hopkins	
Frank Horak	
	1964-66
Ty Horn	2010-11
Ty Horn Durward Horner	2010-11 1938-40
Ty Horn  Durward Horner Albin Houdek	2010-11 1938-40 1944
Ty Horn  Durward Horner Albin Houdek Mike Houston	2010-11 1938-40 1944 1989, '91-93
Ty Horn  Durward Horner Albin Houdek	2010-11 1938-40 1944 1989, '91-93 1920-21
Ty Horn  Durward Horner  Albin Houdek  Mike Houston  Loren Houtchens  Alex Howard  Randy Howard	2010-11 1938-40 1944 1989, '91-93 1920-21 1906 1963-64
Ty Horn  Durward Horner  Albin Houdek  Mike Houston  Loren Houtchens  Alex Howard  Randy Howard  Travin Howard	
Ty Horn Durward Horner Albin Houdek Mike Houston Loren Houtchens Alex Howard Randy Howard Travin Howard Foster Howell	
Ty Horn  Durward Horner  Albin Houdek  Mike Houston  Loren Houtchens  Alex Howard  Randy Howard  Travin Howard  Foster Howell  Stephan Howland	
Ty Horn Durward Horner Albin Houdek Mike Houston Loren Houtchens Alex Howard Randy Howard Travin Howard Foster Howell	
Ty Horn Durward Horner Albin Houdek Mike Houston Loren Houtchens Alex Howard Randy Howard Travin Howard Foster Howell Stephan Howland Gelen P. Hudgins Tom Hudgins Cubby Hudler	
Ty Horn Durward Horner Albin Houdek Mike Houston Loren Houtchens Alex Howard Randy Howard Travin Howard Foster Howell Stephan Howland Glen P. Hudgins Tom Hudgins Cubby Hudler Shane Hudnall	
Ty Horn Durward Horner Albin Houdek Mike Houston Loren Houtchens Alex Howard Randy Howard Travin Howard Foster Howell Stephan Howland Glen P. Hudgins Cubby Hudler Shane Hudnall Chad Huffman	
Ty Horn Durward Horner Albin Houdek Mike Houston Loren Houtchens Alex Howard Randy Howard Travin Howard Foster Howell Stephan Howland Glen P. Hudgins Tom Hudgins Cubby Hudler Shane Hudnall Chad Huffman Jerry Huffman	
Ty Horn Durward Horner Albin Houdek Mike Houston Loren Houtchens Alex Howard Randy Howard Travin Howard Foster Howell Stephan Howland Gelen P. Hudgins Tom Hudgins Cubby Hudler Shane Hudnall Chad Huffman Jerry Huffman Royce Huffman	
Ty Horn Durward Horner Albin Houdek Mike Houston Loren Houtchens Alex Howard Randy Howard Travin Howard Foster Howell Stephan Howland Gelen P. Hudgins Tom Hudgins Cubby Hudler Shane Hudnall Chad Huffman Jerry Huffman Royce Huffman Royce Huffman II Jerry Hughes	
Ty Horn Durward Horner Albin Houdek Mike Houston Loren Houtchens Alex Howard Randy Howard Travin Howard Foster Howell Stephan Howland Gelen P. Hudgins Tom Hudgins Cubby Hudler Shane Hudnall Chad Huffman Jerry Huffman Royce Huffman Royce Huffman II Jerry Hughes Norman Hudnes	
Ty Horn Durward Horner Albin Houdek Mike Houston Loren Houtchens Alex Howard Randy Howard Travin Howard Foster Howell Stephan Howland Glen P. Hudgins Tom Hudgins Cubby Hudler Shane Hudnall Chad Huffman Jerry Huffman Royce Huffman II Jerry Hughes Norman Hughes John Hulse	
Ty Horn Durward Horner Albin Houdek Mike Houston Loren Houtchens Alex Howard Randy Howard Travin Howard Foster Howell Stephan Howland Gelen P. Hudgins Tom Hudgins Cubby Hudler Shane Hudnall Chad Huffman Jerry Huffman Royce Huffman Royce Huffman II Jerry Hughes Norman Hudnes	
Ty Horn Durward Horner Albin Houdek Mike Houston Loren Houtchens Alex Howard Randy Howard Travin Howard Foster Howell Stephan Howland Glen P. Hudgins Tom Hudgins Cubby Hudler Shane Hudnall Chad Huffman Jerry Huffman Royce Huffman II Jerry Hughes Norman Hughes John Hulse Burl Hulsey Ray Hummel Cole Hunt	2010-11 1938-40 1944 1989, '91-93 1920-21 1966 1963-64 2014-16 1929-32 1985-88 1976 2011-02 2005 1960-61 1970-72 1996-99 2006-09 1949-51 1966 1910 1978
Ty Horn Durward Horner Albin Houdek Mike Houston Loren Houtchens Alex Howard Randy Howard Travin Howard Foster Howell Stephan Howland Glen P. Hudgins Tom Hudgins Cubby Hudler Shane Hudnall Chad Huffman Jerry Huffman Royce Huffman II Jerry Hughes Norman Hughes John Hulse Burl Hulsey Ray Hummel Cole Hunt Jimmy Hunt	2010-11 1938-40 1944 1989, '91-93 1920-21 1906 1963-64 2014-16 1929-32 1985-88 1976 2001-02 2005 1960-61 1970-72 1996-99 2006-09 1949-51 1966-41 1910 1978 2016 1947-49
Ty Horn Durward Horner Albin Houdek Mike Houston Loren Houtchens Alex Howard Randy Howard Travin Howard Foster Howell Stephan Howland Gelen P. Hudgins Tom Hudgins Cubby Hudler Shane Hudnall Chad Huffman Jerry Huffman Royce Huffman II Jerry Hughes Norman Hughes John Hulse Burl Hulsey Ray Hummel Cole Hunt Jimmy Hunt Joey Hunt	2010-11 1938-40 1944 1989, '91-93 1920-21 1906 1963-64 2014-16 1929-32 1985-88 1976 1945-67 2001-02 2005 1960-61 1970-72 1996-99 2006-09 1949-51 1964 1910 1978 2016 1947-49
Ty Horn Durward Horner Albin Houdek Mike Houston Loren Houtchens Alex Howard Randy Howard Travin Howard Foster Howell Stephan Howland Glen P. Hudgins Tom Hudgins Cubby Hudler Shane Hudnall Chad Huffman Jerry Huffman Royce Huffman II Jerry Hughes Norman Hughes John Hulse Burl Hulsey Ray Hummel Cole Hunt Jimmy Hunt Joey Hunt Kam Hunt	2010-11 1938-40 1944 1989, '91-93 1920-21 1906 1963-64 2014-16 1929-32 1985-88 1976 1945 1965-67 2001-02 2005 1960-61 1970-72 1996-99 2006-09 1949-51 1964 1910 1978 2016 1947-49 2012-15
Ty Horn Durward Horner Albin Houdek Mike Houston Loren Houtchens Alex Howard Randy Howard Travin Howard Foster Howell Stephan Howland Gelen P. Hudgins Tom Hudgins Cubby Hudler Shane Hudnall Chad Huffman Jerry Huffman Royce Huffman II Jerry Hughes Norman Hughes John Hulse Burl Hulsey Ray Hummel Cole Hunt Jimmy Hunt Joey Hunt	
Ty Horn Durward Horner Albin Houdek Mike Houston Loren Houtchens Alex Howard Randy Howard Travin Howard Foster Howell Stephan Howland Glen P. Hudgins Cubby Hudler Shane Hudnall Chad Huffman Jerry Huffman Royce Huffman II Jerry Hughes John Hulse Burl Hulsey Ray Hummel Cole Hunt Jimmy Hunt Joey Hunt Kam Hunt Reggie Hunt Reggie Hunt	2010-11 1938-40 1944 1989, '91-93 1920-21 1906 1963-64 2014-16 1929-32 1985-88 1976 2010-02 2005 1960-61 1970-72 1996-99 2006-09 1949-51 1968 1910 1978 2016 1947-49 2012-15 1995-98 1996-99 2012-15
Ty Horn Durward Horner Albin Houdek Mike Houston Loren Houtchens Alex Howard Randy Howard Travin Howard Foster Howell Stephan Howland Glen P. Hudgins Tom Hudgins Cubby Hudler Shane Hudnall Chad Huffman Jerry Huffman Royce Huffman II Jerry Hughes Norman Hughes John Hulse Burl Hulse Burl Hulsey Ray Hummel Cole Hunt Jimmy Hunt Joey Hunt Kam Hunt Reggie Hunt Chucky Hunter	2010-11 1938-40 1944 1989, '91-93 1920-21 1906 1963-64 2014-16 1929-32 1985-88 1976 2001-02 2005 1960-61 1970-72 1996-99 2006-09 1949-51 1964 1910 1978 2012-15 1995-98 1996-99 2011-14 2006-09

<b>I - I - I</b> Alex Ibiloye	2007 10
Buddy lles	
Jason Illian	1995-98
Kenny Iloka	2014, '16
Darius Ingram	
Guy Inman Michael Isaac	
Michael Isaac	
	1974-75
Ray Issahaku	2015-16
Cordel Iwuagwu	2016
J-J-J	
Lindsey Jacks	1921-24
Cedric Jackson	
Charlie Jackson	
Don Jackson	
G.P. Jackson Marcus Jackson	
Michael Jackson	
Ralph Jackson	
Ransom Jackson	1944
	1990-93
William Jackson	
Zach Jackson Henry Jacot	
	1980
Cedric James	
Detrick James	
Royal James	1943
Terence James	
Tony James	
Waymon James Michael Janak	
Chris Jeffery	
Tony Jeffery	1984-87
Ron Jiles	1986-89
Matt Joeckel	
Akili Johnson	
Bart Johnson Brandon Johnson	
Chase Johnson	
Darryl Johnson	
David Johnson	1982
David Johnson	
Denzel Johnson	
Devin Johnson Doyle Johnson	
Ed Johnson	
Fred Johnson	1993
Joe Johnson	1985-86
Lawrence Johnson	1981
Mike Johnson	1980-81
Tejay Johnson Trevorris Johnson	
Dale Johnston	
	1983-86
Bird Jones	1999-00
Bobby Jones	
	2013-15
Calvin Jones Charles Jones	
Colin Jones	
Dalton Jones	
Dan Jones	1963-65
Dub Jones	
Glen Jones	
Gregg Jones H. Jones	
H. Jones Jimmy Jones	
Jonathan Jones	
Lenoy Jones	
Lorenzo Jones	
Paul Jones	
Reuben Jones	
Trevius Jones Bob Jordan	
Rohert Jordan	

Robert Jordan \_

Charles Joslin	1945-48
Chris Judge	
Keith JudySteve Judy	
K-K-K	
	2006-07
Danny Kasper	
Garrett KaufmanChris Kaylakie	
Mike Keathley	1997-00
Frank Kee	2014
Tracey Kellow	
Jason Kelly	
Anson KeltonRobert Kemp	2008-11
James Kennedy	
Enis Kerlee	
Jeremy Kerley	
Bill Kerr	1924
Jared Kesler	
Carlton KikerCarlton Kile	
Kyle Killough	
Harold Kilman	
Chris Kim	2012
Bill Kinder	1977
Derrick Kindred	
Billy KingBryan King	
David King	
Doug King	
Shawn King	
Gerald Kirby	
Jake Kirkpatrick	
Johnny Kitchen David Kline	1932-33 1966
Forrest Kline	
George Kline	
Max Knake	1992-95
H.H. Knight	
Carl Knox	
H.C. Knox Walter Knox	
Carl Koch	
Bram Kohlhausen	2014-15
Jon Koontz	2011-13
Alexander Kornegay	
Frank Kring Mark Krug	
Joe Kucera	
	2004-05
Troy Kunkel	2000
La Juan Kyles	1988-90
L-L-L Mark Labhart	1077 70
Raymone Lacey	
Lane Ladewig	
Shane Ladewig	
Dale Ladner	
Jim Ladner	
Rick LaFavers Danny Lamb	
	1992-93
Blake Lambert	
Hal Lambert	
Standard Lambert	
Tom Lamonica	
Steve Landon Jack Langdon	
Roy (Brick) Largent	
Albert Lasater	
Marvin Lasater	
Dick Laswell	
Ed Laswell	
Terrell Lathan	
Henry G. Lavender Jimmy Lawrence	
Quinton Lawrence	

Joey Lawson	1969
Tevin Lawson	2013-15
Alan Layne	
George Layne	
George Layne	
	1943
Clarence Leatch	2008-10
Lonny Leatherman	
Robert Lee	
Chris Leiss	
Cy Leland	
Tim Lemear	1986
Darrell G. Lester	1933-35
Darrell R. Lester	1964
Forrest Levy	1920, 23-25
Adrian Lewis	1999-00
Allen Lewis	
David Lewis	199
Jon Lewis	
Julius Lewos	2015-16
	2002, 04-06
Ron Lewis	
Thomas Lewis	199
Larry Lilly	1966
Bob Lilly	1958-60
Abe Lincoln	1947
Matty Lindner	2005-07
Jack Lindsey	
Larry Linger	
Aubrey Linne	
Aubrey Linne, Jr.	
Bryon Linwood	
Dick Lipscomb	
Kolby Listenbee	
Garland Littles	
Ronnie Littleton	
Paul Llewellyn	
	1966-68
Paul Lockman	
Peter LoCoco	
Doug Loeser	
Ernest Long	
Don Looney	
Keith Loosier	
Darryl Lowe	
Dick Lowe	
Buddy Lucas	
Jim Lucas	1943, 46-47
Homer Ludiker	
Craig Lund	1974
Mike Luttrell	
Tyler Luttrell	2008-10
Robert Lyles	1980-83
M-M-M Michael MacCrary	2014
Michael MacCrory Marvin Macicek	
Marvin Macicek Roy Mack	
Polond Moolin	

### Duff Maddox 1973-74 Adrian Madise 2001-02 2000-03 Ricky Madison J.M. Magill 1917 Tom Magoffin 1961-63 Terrance Maiden 1997-00 1997-00 Timothy Maiden Marcus Mallet 2011-14 1947-49 Doyle Malone\_ Flander Malone 2002-04 1990 Jeff Malonson James Maness 1981-84 Chris Manfredini 2005-07 Robert Mangum 1961-63 Talden Manton\_ 1933-35 Stansly Maponga 2010-12 Red Marable 1947-50 Rodney Marek \_\_ 1966 1966-69 Vernon Marlar Tyler Marrou \_ 2007-08 John Marsh\_

## **ALL-TIME LETTERWINNERS**

Bill Marshall Kent Marshall	
Arve Martin	
Jesse Martin	1914-15, 17
Mikyha Martin	
Othol (Abe) Martin	
Ralph Martin W.A. Martin	
Wayne Martin	
Gary Martinec	1969-7
Stansly Maponga	2010
Jesse Mason	1944-45
Donald Massey	2005-07
Hugh Massey William Massie	1967
Corey Masters	
Willie Mathis	
Bill Mattern	
Eddie Matthews	
Rags Matthews	1925-27
Ruby Matthews	
Tyler Matthews	
Steve Mauch Dwayne May	
Gene Mayes	
Robbie Mayfield	
Mason Mayne	
Oscar Mayo	
Jimmy McAteer	
Roger McAuley	
	1934-36
Chad McCartyChance McCarty	1998-0
Cody McCarty	
Lacy McClanahan	
John McClean	1978-8
Claude Mc Clellan	
	1897
Harold McClure	
Bob McCollum Fred McConnell	
W.E. McConnell	
Carlton McCormack	
Ralph McCormick	
Greg McCoy	2008-1
Ray Mc Culloch	
Joe McCullom Jay McCullough	
Jay McCullough	
David McDaniel	
Otis McDaniel	
Casey McDermott Vai	2016
LaMarcus McDonald	2000-02
Mark McDowell Bobby McEachern	1968
Bobby McEachern	1951-52
Lawrence McElroy Bobby McFarland	
Bose McFarland	
James McFarland	
J.P. McFarland	1995-96
Mark McFarland	1983
Dennis McGehee	1973-75
James A. McGehee	
David McGinnis Otis McKelvey	
Mike McKendrick	
Doug McKinnon	
Scott McKinnon	1989-9
Charles McKissick	1967
Ewell McKnight	
Jim McKown	
Ray McKown	
Mike McLeod Scott McLeod	
James McMath	
Ron McMillon	1966
Joe McNamara	1913-15
Jim McNiel	1971, 73-74
Kyle McPherson	
David McSpadden	1957-59

Joel McVea	1980-81
Charles McWilliams	
Johnny McWilliams	
Robert McWright	
Frank Medanich	1941
John Medanich	
Amos Melton	
Chico Mendoza	1956-57
Dominic Merka	2012-15
Robert Merrill	2003-05
Wayne Merritt	1967-69
Bubba Meyer	1957-60
Dutch Meyer	1916-17, 20-21
L.D. Meyer	
John Meyers	
Wallace Meyers	
· ·	
Anthony Mican	
Boyd Milby	1991-94
Dugan Miligan	
Bryan Miller	
Clyde Miller	
Jerry Miller	
Kenneth Miller	1956-57
Preston Miller	2014, '16
Virgil Miller	1954-57
Wren Miller	
Jeff Millican	1997-00
Gray Mills	
Sean Millsap	
Jozie Milton	
Michael Milton	
Ed Minter	
George Mitcham	
Basil Mitchell	
Breylin Mitchell	
Charles Mitchell	
Hodges Mitchell	1970
John Mitchell	1955-57
Curtis Modkins	1989-92
Jeremy Modkins	
Gerry Modzelewski	
Joe Moffett	
Alex Molina	1990-91
Beecher Montgomery	
Giles Montgomery	2005-08
Jim Montgomery	
John Montgomery	
Paul Montgomery	
Ross Montgomery	1966-68
Vic Montgomery	1934-36
Kevin Moody	1978-79
John Moon	1990
Chuck Mooney	1987-90
Caylin Moore	
Clovis Moore	
Cody Moore	
Derek Moore	
Greg Moore	
Jordan Moore	
Kenneth Moore Matt Moore	1920-29
Robert Moore	
Robert Moore	
Tavarus Moore	1995-98
William Moore	1899
Zack Moore	2002
Bill Moorman	1947-50
Bob Moorman	
Tommy Moorman	
Ted More	
Harry Moreland	
Toby Morey	
Cecil Morgan	
Jon Morgan	
Steve Morman	
Norman Morrill	
J.C. Morris	
Patrick Morris	
Lynn Morrison	
Guy Morriss	1970-72

Sammy Morrow	1951-50
Jody Morse	1989-92
Cody Mortensen	1995-98
John Morton	1949-50
Gene Moser	1972-74
lan Moser	2014
Baron Mosley	1977-80
Daron Mosley	1977-80
Torrance Mosley	2014-1
Bob Moss	1940-4
Stanley Moss	2001-03
Darrell Mott	1962-64
Mike Moulton	1991-94
Tom Mraz	
Harold Muckleroy	
Harry Mullins	1944-4
Marvin Mullins	1995-96
Cliff Murphy	2012-14
G. Ramon Murphy	
Bobby Murray	
A.J. Muse	
Jon Muther	
Wallace Myers	
Lloyd Mynatt	

### N-N-NBrandon Najarian \_ 1993-94 Jamelle Naff \_ 2013-15 1947-49 Don Narrell Steve Nash \_ 1990-91 1964-66 Jim Nayfa \_ 1955-56 Orville Neal Charlie Needham \_\_ \_1935-36 Billy Neel\_\_\_\_ 1967-68 Don Neely \_ \_\_ 1966 Gordon Nees Bobby Nelson \_ \_1964-66 Conway Nelson \_\_\_ \_\_ 1950 John Nelson 1964-66 Orlon Nelson \_ Tom Nelson \_ \_ 1945 Jamison Newby\_\_\_\_ Jon Newby 1989 2006-09 Marshall Newhouse Biss Newman \_\_\_\_\_ \_\_\_ 1919 Lee Newman \_ Falanda Newton\_ 1985-88 1977-80 Kelvin Newton \_\_\_\_ Ray Newton \_\_\_\_ \_\_\_\_ 1945 2016 Lucas Niang\_\_\_\_ 1968-69, '71 John Nichols John L. Nichols \_\_\_\_ 1980 Ava Nicholson \_\_\_ \_\_1923-24 Ron Nickelson \_\_\_ \_\_ 1985 John Nikkel 1955-57 Henry Niutei \_\_ \_\_ 2009 Ben Nix\_\_\_ 1961-62 Emery Nix\_\_ Fred Nix \_\_ 1966-68 Kent Nix \_ \_1962-64 Scott Nix\_\_\_ 1985-86 WC Nix \_1964-66 Ronnie Nixon Shaun Nixon \_\_ \_ 2015 Mike Noack \_\_\_ 1989-92 Ollie Norris 1983 2014-16 Joseph Noteboom \_ Cole Novak \_\_\_\_ 2016

2012-15

\_1936-38

\_1938-40

\_\_ 1974-76

1992-93

\_\_\_ 1916

Andy Pitts\_ Hugh Pitts\_

Hugh Pitts, Jr.

1953-55

\_ 1919, '21-22

Adam Nunez \_\_\_\_\_

O-O-O
Fred Obenchain \_\_\_\_
Jaden Oberkrom \_\_\_

Davey O'Brien \_\_\_

Jack Odle \_\_

Roland Ogan \_

Scott O'Glee \_

John Oglesby

Frank Oglevie\_

E.G. Ohnsorg\_

Elisha Ulabode	2010-13
Bernard Oldham	1995-96
Rudy Oliveira	1992
Billy Oliver	
Jimmy Oliver	
Red Oliver	
William Oliver	2005
Jeff Olson	2009-11
Corry O'Meally	2014-15
J.C. O'Neal	19/2-//5
Sewo Olonilua	1072 70
Sewo Ulonilua	2016
Matt Orlovsky	2001-02
Nick Orr	2014-16
Todd Orsak	1989-90
Chase Ortiz	
Criase Of tiz	2003-07
Connor Osborne	2016
Oran Osburn	1912
John Ott	1972-73
Billy Overshown	2004
Charlie Owens	
Chester Owens	
Joe Owens	1961-63
Marion Owens	1945
James Ozee	1955-57
Ken Ozee	1982-85
Kell Uzee	1302-03
D D D	
P-P-P	
Steve Page	1981-84
Casey Pachall	
Bill Palmer	1927
Derrell Palmer	1940-42
Tommy Palmer	1986-89
Matt Panfil	2005-08
Luther Parker	
Ronald Parker	
Ben Parks	1918
Hubert Parrett	1950-51
Lowell Parrish	1927
Cale Patterson	2012
Darrell Detterson	1070.00
Darrell Patterson	1979-82
Darrell Patterson Gary Patterson	1979-82 1973-74, '76
Darrell Patterson Gary Patterson	1979-82 1973-74, '76
Darrell Patterson Gary Patterson Kendrick Patterson	1979-82 1973-74, '76 1997-99, '01
Darrell Patterson Gary Patterson Kendrick Patterson Martin Patterson	1979-82 1973-74, '76 1997-99, '01 2001-04
Darrell Patterson	1979-82 1973-74, '76 1997-99, '01 2001-04 2013-14
Darrell Patterson Gary Patterson Kendrick Patterson Martin Patterson Rahmaan Patterson Steve Patterson	
Darrell Patterson Gary Patterson Kendrick Patterson Martin Patterson Steve Patterson Clifton Pattoon	
Darrell Patterson Gary Patterson Kendrick Patterson Martin Patterson Steve Patterson Clifton Pattoon	
Darrell Patterson Gary Patterson Kendrick Patterson Martin Patterson Rahmaan Patterson Steve Patterson Clifton Pattoon Victor Payne	1979-82 1973-74, '76 1997-99, '01 2001-04 2013-14 1971-73 1942
Darrell Patterson Gary Patterson Kendrick Patterson Martin Patterson Steve Patterson Clifton Pattoon Victor Payne Marvin Pearson	1979-82 1973-74, '76 1997-99, '01 2001-04 2013-14 1971-73 1942 1998-01 2004-05
Darrell Patterson Gary Patterson Kendrick Patterson Martin Patterson Rahmaan Patterson Clifton Patton Victor Payne Marvin Pearson Ryan Pearson	1979-82 1973-74, '76 1997-99, '01 2001-04 2013-14 1971-73 1942 1998-01 2004-05 2002-05
Darrell Patterson Gary Patterson Kendrick Patterson Martin Patterson Rahmaan Patterson Clifton Patton Victor Payne Marvin Pearson Ryan Pearson Lee Peebles	1979-82 1973-74, '76 1997-99, '01 2001-04 2013-14 1971-73 1942 1998-01 2004-05 2002-05
Darrell Patterson Gary Patterson Kendrick Patterson Martin Patterson Rahmaan Patterson Clifton Patton Victor Payne Marvin Pearson Ryan Pearson	1979-82 1973-74, '76 1997-99, '01 2001-04 2013-14 1971-73 1942 1998-01 2004-05 2002-05
Darrell Patterson Gary Patterson Kendrick Patterson Martin Patterson Steve Patterson Clifton Pattoon Victor Payne Marvin Pearson Ryan Pearson Lee Peebles Paul Peebles	1979-82 1973-74, '76 1997-99, '01 2001-04 2013-14 1971-73 1942 1998-01 2004-05 2002-05 1926 1957-59
Darrell Patterson Gary Patterson Kendrick Patterson Martin Patterson Steve Patterson Clifton Pattoon Victor Payne Marvin Pearson Ryan Pearson Lee Peebles Paul Peebles Larry Peel	1979-82 1973-74, '76 1997-99, '01 2001-04 2013-14 1971-73 1942 1998-01 2004-05 2002-05 1926 1957-59
Darrell Patterson Gary Patterson Kendrick Patterson Martin Patterson Steve Patterson Clifton Pattoon Victor Payne Marvin Pearson Ryan Pearson Lee Peebles Paul Peebles Larry Peel Mark Penson	1979-82 1973-74, '76 1997-99, '01 2001-04 2013-14 1971-73 1942 1998-01 2004-05 2002-05 1926 1957-59 1966 1993-94
Darrell Patterson Gary Patterson Kendrick Patterson Martin Patterson Steve Patterson Clifton Pattoon Victor Payne Marvin Pearson Ryan Pearson Lee Peebles Paul Peebles Larry Peel Mark Penson Chris Peoples	1979-82 1973-74, '76 1997-99, '01 2001-04 2013-14 1971-73 1942 1998-01 2004-05 2002-05 1926 1957-59 1966 1993-94 2001-03
Darrell Patterson Gary Patterson Kendrick Patterson Martin Patterson Steve Patterson Clifton Pattoon Victor Payne Marvin Pearson Ryan Pearson Lee Peebles Paul Peebles Larry Peel Mark Penson Chris Peoples Ronnie Peoples	1979-82 1973-74, '76 1997-99, '01 2001-04 2013-14 1971-73 1942 1998-01 2004-05 2002-05 1926 1957-59 1966 1993-94 2001-03
Darrell Patterson Gary Patterson Kendrick Patterson Martin Patterson Steve Patterson Clifton Pattoon Victor Payne Marvin Pearson Lee Peebles Paul Peebles Larry Peel Mark Penson Chris Peoples Ronnie Peoples Cy Perkins	1979-82 1973-74, '76 1997-99, '01 2001-04 2013-14 1971-73 1942 1998-01 2004-05 2002-05 1926 1957-59 1966 1993-94 2001-03 1970-72 1931-33
Darrell Patterson Gary Patterson Kendrick Patterson Martin Patterson Steve Patterson Clifton Pattoon Victor Payne Marvin Pearson Lee Peebles Paul Peebles Larry Peel Mark Penson Chris Peoples Ronnie Peoples Cy Perkins	1979-82 1973-74, '76 1997-99, '01 2001-04 2013-14 1971-73 1942 1998-01 2004-05 2002-05 1926 1957-59 1966 1993-94 2001-03 1970-72 1931-33
Darrell Patterson Gary Patterson Kendrick Patterson Martin Patterson Steve Patterson Clifton Pattoon Victor Payne Marvin Pearson Lee Peebles Paul Peebles Larry Peel Mark Penson Chris Peoples Ronnie Peoples Cy Perkins Noah C. Perkins	1979-82 1973-74, '76 1997-99, '01 2001-04 2013-14 1971-73 1942 1998-01 2004-05 2002-05 1926 1957-59 1966 1993-94 2001-03 1970-72 1931-33
Darrell Patterson Gary Patterson Kendrick Patterson Martin Patterson Martin Patterson Steve Patterson Clifton Pattoon Victor Payne Marvin Pearson Ryan Pearson Lee Peebles Paul Peebles Larry Peel Mark Penson Chris Peoples Ronnie Peoples Cy Perkins Noah C. Perkins Ethan Perry	1979-82 1973-74, '76 1997-99, '01 2001-04 2013-14 1971-73 1942 1998-01 2004-05 2002-05 19266 1957-59 1966 1993-94 2001-03 1970-72 1931-33 1906-08 2012-15
Darrell Patterson Gary Patterson Kendrick Patterson Martin Patterson Martin Patterson Steve Patterson Clifton Pattoon Victor Payne Marvin Pearson Ryan Pearson Lee Peebles Paul Peebles Larry Peel Mark Penson Chris Peoples Cy Perkins Noah C. Perkins Ethan Perry Larry Perry	1979-82 1973-74, '76 1997-99, '01 2001-04 2013-14 1971-73 1942 1998-01 2004-05 2002-05 1926 1957-59 1966 1993-94 2001-03 1970-72 1931-33 1996-05 2012-15 1963-65
Darrell Patterson Gary Patterson Kendrick Patterson Martin Patterson Martin Patterson Steve Patterson Clifton Patton Victor Payne Marvin Pearson Ryan Pearson Lee Peebles Paul Peebles Larry Peel Mark Penson Chris Peoples Cy Perkins Noah C. Perkins Ethan Perry Larry Perry Stanley Petry	1979-82 1973-74, '76 1997-99, '01 2001-04 2013-14 1971-73 1942 1998-01 2004-05 2002-05 1926 1957-59 1966 1993-94 2001-03 1970-72 1931-33 1906-08 2012-15 1996-08
Darrell Patterson Gary Patterson Kendrick Patterson Martin Patterson Martin Patterson Steve Patterson Clifton Pattoon Victor Payne Marvin Pearson Lee Peebles Paul Peebles Larry Peel Mark Penson Chris Peoples Cy Perkins Noah C. Perkins Ethan Perry Larry Perry Stanley Petry Andre Petties-Wilson	1979-82 1973-74, '76 1997-99, '01 2001-04 2013-14 1971-73 1942 1998-01 2004-05 2002-05 1926 1957-59 1966 1993-94 2001-03 1970-72 1931-33 1906-08 2012-15 1968-68 1993-65
Darrell Patterson Gary Patterson Kendrick Patterson Martin Patterson Martin Patterson Steve Patterson Clifton Pattoon Victor Payne Marvin Pearson Lee Peebles Paul Peebles Larry Peel Mark Penson Chris Peoples Cy Perkins Noah C. Perkins Ethan Perry Larry Perry Stanley Petry Andre Petties-Wilson	1979-82 1973-74, '76 1997-99, '01 2001-04 2013-14 1971-73 1942 1998-01 2004-05 2002-05 1926 1957-59 1966 1993-94 2001-03 1970-72 1931-33 1906-08 2012-15 1968-68 1993-65
Darrell Patterson Gary Patterson Kendrick Patterson Martin Patterson Steve Patterson Steve Patterson Clifton Pattoon Victor Payne Marvin Pearson Lee Peebles Paul Peebles Larry Peel Mark Penson Chris Peoples Cry Perkins Noah C. Perkins Ethan Perry Larry Perry Stanley Petry Andre Petties-Wilson S.L. Phelps	1979-82 1973-74, '76 1997-99, '01 2001-04 2013-14 1971-73 1942 1998-01 2004-05 2002-05 1926 1937-59 1966 1993-94 2001-03 1970-72 1931-33 1906-08 2012-15 1968-68 1985-88 2015
Darrell Patterson Gary Patterson Kendrick Patterson Martin Patterson Martin Patterson Steve Patterson Steve Patterson Clifton Pattoon Victor Payne Marvin Pearson Lee Peebles Paul Peebles Larry Peel Mark Penson Chris Peoples Ronnie Peoples Cy Perkins Noah C. Perkins Ethan Perry Larry Perry Stanley Petry Andre Petties-Wilson S.L. Phelps Bill Phillips	1979-82 1973-74, '76 1997-99, '01 2001-04 2013-14 1971-73 1942 1998-01 2004-05 2002-05 1926 1957-59 1966 1993-94 2001-03 1970-72 1931-33 1906-08 2012-15 1985-88 2015 1932
Darrell Patterson Gary Patterson Kendrick Patterson Martin Patterson Martin Patterson Steve Patterson Clifton Pattoon Victor Payne Marvin Pearson Ryan Pearson Lee Peebles Paul Peebles Larry Peel Mark Penson Chris Peoples Ronnie Peoples Cy Perkins Noah C. Perkins Ethan Perry Larry Perry Stanley Petty Andre Petties-Wilson St. Phelips Bill Phillips Jason Phillips	1979-82 1973-74, '76 1997-99, '01 2001-04 2013-14 1977-73 1942 1998-01 2004-05 2002-05 19266 1993-94 2001-03 1970-72 1931-33 1906-08 2012-15 1963-65 1998-88 2015 1932 1960-61
Darrell Patterson Gary Patterson Kendrick Patterson Martin Patterson Martin Patterson Steve Patterson Martin Patterson Clifton Pattoon Victor Payne Marvin Pearson Ryan Pearson Lee Peebles Paul Peebles Larry Peel Mark Penson Chris Peoples Cy Perkins Noah C. Perkins Ethan Perry Larry Perry Stanley Petry Andre Petties-Wilson S.L. Phelps Bill Phillips Jason Phillips Preston Phillips	1979-82 1973-74, '76 1997-99, '01 2001-04 2013-14 1971-73 1942 1998-01 2004-05 2002-05 1966 1993-94 2001-03 1970-72 1931-33 1906-08 2012-15 1963-65 1985-88 2015 1932 1960-61 2005-08
Darrell Patterson Gary Patterson Kendrick Patterson Martin Patterson Martin Patterson Steve Patterson Martin Patterson Clifton Pattoon Victor Payne Marvin Pearson Ryan Pearson Lee Peebles Paul Peebles Larry Peel Mark Penson Chris Peoples Cy Perkins Noah C. Perkins Ethan Perry Larry Perry Stanley Petry Andre Petties-Wilson S.L. Phelps Bill Phillips Jason Phillips Preston Phillips	1979-82 1973-74, '76 1997-99, '01 2001-04 2013-14 1971-73 1942 1998-01 2004-05 2002-05 1966 1993-94 2001-03 1970-72 1931-33 1906-08 2012-15 1963-65 1985-88 2015 1932 1960-61 2005-08
Darrell Patterson Gary Patterson Kendrick Patterson Martin Patterson Martin Patterson Steve Patterson Clifton Pattoon Victor Payne Marvin Pearson Ryan Pearson Lee Peebles Paul Peebles Larry Peel Mark Penson Chris Peoples Ronnie Peoples Cy Perkins Noah C. Perkins Ethan Perry Larry Perry Stanley Petry Andre Petties-Wilson S.L. Phelps Bill Phillips Jason Phillips Preston Phillips Preston Phillips	1979-82 1973-74, '76 1997-99, '01 2001-04 2013-14 1971-73 1942 1998-01 2004-05 2002-05 1926 1937-94 2001-03 1970-72 1931-33 1996-08 2012-15 1963-65 1985-88 2015 1932 1960-61 2005-08 2006-08
Darrell Patterson Gary Patterson Kendrick Patterson Martin Patterson Martin Patterson Steve Patterson Steve Patterson Clifton Pattoon Victor Payne Marvin Pearson Lee Peebles Paul Peebles Larry Peel Mark Penson Chris Peoples Cy Perkins Noah C. Perkins Ethan Perry Larry Perry Stanley Petry Andre Petties-Wilson S.L. Phelps Bill Phillips Preston Phillips Preston Phillips Preston Phillips Freston Phillips Tracy Philyaw	1979-82 1973-74, '76 1997-99, '01 2001-04 2013-14 1971-73 1942 1998-01 2004-05 2002-05 19266 1993-94 2001-03 1970-72 1931-33 1906-08 2012-15 1938-88 2015 1932 1960-61 2005-08 2006-08 1966
Darrell Patterson Gary Patterson Kendrick Patterson Martin Patterson Martin Patterson Steve Patterson Steve Patterson Clifton Pattoon Victor Payne Marvin Pearson Lee Peebles Paul Peebles Larry Peel Mark Penson Chris Peoples Cornie Peoples Cy Perkins Noah C. Perkins Ethan Perry Larry Perry Stanley Petry Andre Petties-Wilson S.L. Phelps Bill Phillips Jason Phillips Preston Phillips Preston Phillips Tracy Philyaw Joseph Phipps	1979-82 1973-74, '76 1997-99, '01 2001-04 2013-14 1971-73 1942 1998-01 2004-05 2002-05 1926 1998-01 1998-01 2004-05 2012-15 1966 1993-94 2001-03 1970-72 1931-33 1906-08 2012-15 1998-88 2015 1998-88 2015 1998-88 2016 2015-08 2005-08 2006-08 1960-61 1960
Darrell Patterson Gary Patterson Kendrick Patterson Martin Patterson Martin Patterson Steve Patterson Clifton Pattoon Victor Payne Marvin Pearson Lee Peebles Paul Peebles Larry Peel Mark Penson Chris Peoples Ronnie Peoples Cy Perkins Noah C. Perkins Ethan Perry Larry Perry Stanley Petry Andre Petties-Wilson S.L. Phelps Bill Phillips Preston Phillips Preston Phillips Preston Phillips Tracy Phipps Max Pierce	1979-82 1973-74, '76 1997-99, '01 2001-04 2013-14 1971-73 1942 1998-01 2004-05 2002-05 19266 1933-94 2001-03 1970-72 1931-33 1906-08 2012-15 1936-65 1935-88 2015 1932 1960-61 2005-08 2006-08 1964 1980
Darrell Patterson Gary Patterson Kendrick Patterson Martin Patterson Martin Patterson Steve Patterson Steve Patterson Clifton Pattoon Victor Payne Marvin Pearson Lee Peebles Paul Peebles Larry Peel Mark Penson Chris Peoples Cornie Peoples Cy Perkins Noah C. Perkins Ethan Perry Larry Perry Stanley Petry Andre Petties-Wilson S.L. Phelps Bill Phillips Jason Phillips Preston Phillips Preston Phillips Tracy Philyaw Joseph Phipps	1979-82 1973-74, '76 1997-99, '01 2001-04 2013-14 1971-73 1942 1998-01 2004-05 2002-05 19266 1933-94 2001-03 1970-72 1931-33 1906-08 2012-15 1936-65 1935-88 2015 1932 1960-61 2005-08 2006-08 1964 1980
Darrell Patterson Gary Patterson Kendrick Patterson Martin Patterson Martin Patterson Steve Patterson Clifton Pattoon Victor Payne Marvin Pearson Ryan Pearson Lee Peebles Paul Peebles Larry Peel Mark Penson Chris Peoples Ronnie Peoples Cy Perkins Noah C. Perkins Ethan Perry Larry Perry Stanley Petry Andre Petties-Wilson St. Phelips Bill Phillips Preston Phillips Preston Phillips Preston Phillips Preston Phillips Joseph Phipps Max Pierce Davion Pierson	1979-82 1973-74, '76 1997-99, '01 2001-04 2013-14 1977-73 1942 1998-01 2004-05 2002-05 19266 1937-59 1966 1933-94 2001-03 1970-72 1931-33 1906-08 2012-15 1936-65 1935-88 2015 1932 1960-61 2005-08 2006-08 1964 1980 1995-98
Darrell Patterson Gary Patterson Kendrick Patterson Martin Patterson Martin Patterson Steve Patterson Martin Patterson Clifton Pattoon Victor Payne Marvin Pearson Ryan Pearson Lee Peebles Paul Peebles Larry Peel Mark Penson Chris Peoples Cy Perkins Noah C. Perkins Ethan Perry Larry Perry Stanley Petry Andre Petties-Wilson S.L. Phelps Bill Phillips Jason Phillips Preston Phillips Preston Phillips Tracy Philyaw Joseph Phipps Max Pierce Davion Pierson Alan Pike	1979-82 1973-74, '76 1997-99, '01 2001-04 2013-14 1977-73 1942 1998-01 2004-05 2002-05 1926 1957-59 1966 1993-94 2001-03 1970-72 1931-33 1906-08 2012-15 1932 1960-61 2005-08 2006-08 1964 1980 1995-98 1995-98 1995-98 1995-98
Darrell Patterson Gary Patterson Kendrick Patterson Martin Patterson Martin Patterson Steve Patterson Martin Patterson Clifton Pattoon Victor Payne Marvin Pearson Ryan Pearson Ryan Pearson Ryan Pearson Chris Peobles Larry Peel Mark Penson Chris Peoples Cy Perkins Noah C. Perkins Ethan Perry Larry Perry Stanley Petry Andre Petties-Wilson S.L. Phelps Bill Phillips Jason Phillips Preston Phillips Preston Phillips Tracy Philyaw Joseph Phipps Max Pierce Davion Pierson Alan Pike Chris Piland	1979-82 1973-74, '76 1997-99, '01 2001-04 2013-14 1977-73 1942 1998-01 2004-05 2002-05 1926 1993-94 2001-03 1970-72 1931-33 1906-08 2012-15 1963-65 1985-88 2015 1932 1960-61 2005-08 2006-08 1964 1980 1995-98 1995-98 1995-98
Darrell Patterson Gary Patterson Kendrick Patterson Martin Patterson Martin Patterson Steve Patterson Steve Patterson Clifton Pattoon Victor Payne Marvin Pearson Lee Peebles Paul Peebles Larry Peel Mark Penson Chris Peoples Cy Perkins Noah C. Perkins Ethan Perry Larry Perry Stanley Petry Andre Petties-Wilson S.L. Phelps Bill Phillips Jason Phillips Preston Phillips Preston Phillips Tracy Philyaw Joseph Phipps Max Pierce Davion Pierson Alan Pike Chris Piland Charlie Pillow	1979-82 1973-74, '76 1997-99, '01 2001-04 2013-14 1971-73 1942 1998-01 2004-05 2002-05 1926 1957-59 1966 1993-94 2001-03 1970-72 1931-33 1906-08 2012-15 1998-88 2015 1932 1960-61 2005-08 2006-08 1969-61 1985-88 2015 1932-15 1960-61 2005-08 2016-08 1960-61
Darrell Patterson Gary Patterson Kendrick Patterson Martin Patterson Martin Patterson Steve Patterson Martin Patterson Clifton Pattoon Victor Payne Marvin Pearson Ryan Pearson Ryan Pearson Ryan Pearson Chris Peobles Larry Peel Mark Penson Chris Peoples Cy Perkins Noah C. Perkins Ethan Perry Larry Perry Stanley Petry Andre Petties-Wilson S.L. Phelps Bill Phillips Jason Phillips Preston Phillips Preston Phillips Tracy Philyaw Joseph Phipps Max Pierce Davion Pierson Alan Pike Chris Piland	1979-82 1973-74, '76 1997-99, '01 2001-04 2013-14 1971-73 1942 1998-01 2004-05 2002-05 1926 1957-59 1966 1993-94 2001-03 1970-72 1931-33 1906-08 2012-15 1998-88 2015 1932 1960-61 2005-08 2006-08 1969-61 1985-88 2015 1932-15 1960-61 2005-08 2016-08 1960-61
Darrell Patterson Gary Patterson Kendrick Patterson Martin Patterson Martin Patterson Steve Patterson Steve Patterson Clifton Pattoon Victor Payne Marvin Pearson Lee Peebles Paul Peebles Larry Peel Mark Penson Chris Peoples Cry Perkins Noah C. Perkins Ethan Perry Larry Perry Stanley Petry Andre Petties-Wilson S.L. Phelps Bill Phillips Preston Phillips Preston Phillips Tracy Philyaw Joseph Phipps Max Pierce Davion Pierson Alan Pike Chris Piland Charlie Pillow Ray Pinion	1979-82 1973-74, 76 1997-99, '01 2001-04 2013-14 1971-73 1942 1998-01 2004-05 2002-05 1926 1957-59 1966 1993-94 2001-03 1970-72 1931-33 1906-08 2012-15 1938-88 2015 1932 1960-61 2005-08 2006-08 1966 19995-98 1958-60 2012-15
Darrell Patterson Gary Patterson Kendrick Patterson Martin Patterson Martin Patterson Steve Patterson Clifton Pattoon Victor Payne Marvin Pearson Ryan Pearson Lee Peebles Larry Peel Mark Penson Chris Peoples Ronnie Peoples Cy Perkins Noah C. Perkins Ethan Perry Larry Perry Stanley Petry Andre Petties-Wilson Sil. Phelips Bill Phillips Preston Phillips Preston Phillips Preston Phillips Tracy Phipay Joseph Phipps Max Pierce Davion Pierson Alan Pike Chris Pillow Ray Pinion Roy Pitoock	1979-82 1973-74, '76 1997-99, '01 2001-04 2013-14 1971-73 1942 1998-01 2004-05 2002-05 19266 1993-94 2001-03 1997-72 1931-33 1906-08 2012-15 1932-25 1960-61 2005-08 2006-08 1964-07 1985-88 2015 1932-19 1960-61
Darrell Patterson Gary Patterson Kendrick Patterson Martin Patterson Martin Patterson Steve Patterson Clifton Pattoon Victor Payne Marvin Pearson Ryan Pearson Lee Peebles Paul Peebles Larry Peel Mark Penson Chris Peoples Ronnie Peoples Cy Perkins Noah C. Perkins Ethan Perry Larry Perry Stanley Petry Andre Petties-Wilson St. Phelps Bill Phillips Preston Phillips Preston Phillips Preston Phillips Tracy Phipay Max Pierce Davion Pierson Alan Pike Chris Piland Charlie Pillow Ray Pintoock Wayne Pitcock	1979-82 1973-74, '76 1997-99, '01 2001-04 2013-14 1971-73 1942 1998-01 2004-05 2002-05 19266 1993-94 2001-03 1997-72 1931-33 1906-08 2012-15 1932-25 1960-61 2005-08 2006-08 1964-07 1985-88 2015 1932-19 1960-61

2014

Peter Okonofua

## **ALL-TIME LETTERWINNERS**

Paul Pitts Bobby Plummer	
Harold Pollard	
Robert Pollard	
Jason Pohl	
Lou Porch Ashby Porter	
David Porter	
Emanuel Porter	2014-16
Greg Porter	1978-81
Ralph Porter	
William J. Porter	
	1965-67 1971
Freddie Pouncy Jamal Powell	2000-02
James Power	
Dicky Powers	1973-74
John Prater	
James Prather	
	1937-38
John Preston James Price	
Bud Priddy	
Merlin Priddy	1957-59
Rafael Priest	2006-09
Bobby Prince	1959-60
Casey Printers	
Heine Prinzing	
Randy Pritchett Frank Pruett	1969
Frank Pruett Madison Pruitt	1897
Matt Pryor	
Vincent Pryor	
Chad Pugh	
Leonard Pugh	1940-41
Tim Pulliam	
Saul Pullman	1958
Chad PurcellRusty Putt_	1999-00
John W. Pyburn	
	1966
Ω-Q-Q	
Jim Quinn	1974-76
Sammy Rabb	
Sammy Rabb Heath Raetz	2008
Sammy Rabb Heath Raetz Roy Lee Rambo	2008 1958-59
Sammy Rabb Heath Raetz Roy Lee Rambo Sam Ramirez	2008 1958-59 1983
Sammy Rabb Heath Raetz Roy Lee Rambo Sam Ramirez Jack Ramsay	2008 1958-59 1983 1951-52
Sammy Rabb Heath Raetz Roy Lee Rambo Sam Ramirez Jack Ramsay Bill Ramsey	2008 1958-59 1983 1951-52 1940-41
Samnny Rabb Heath Raetz Roy Lee Rambo Sam Ramirez Jack Ramsay Bill Ramsey Otis Ramsey Tony Rand	
Sammy Rabb Heath Raetz Roy Lee Rambo Sam Ramirez Jack Ramsay Bill Ramsey Otis Ramsey Tony Rand Bill Randolph	2008 1958-59 1983 1951-52 1940-41 1914-15 1989-92
Sammy Rabb Heath Raetz_ Roy Lee Rambo Sam Ramirez Jack Ramsay Ditis Ramsey Tony Rand Bill Randolph David Rascoe	2008 1958-59 1963 1951-52 1940-41 1914-15 1989-92 1946
Sammy Rabb Heath Raetz Roy Lee Rambo Sam Ramirez Jack Ramsay Bill Ramsey Otis Ramsey Tony Rand Bill Randolph David Rascoe C.T. (Blue) Rattan	2008 1958-59 1963 1951-52 1940-41 1914-15 1989-92 1946 1985-88
Sammy Rabb Heath Raetz Roy Lee Rambo Sam Ramirez Jack Ramsay Bill Ramsey Otis Ramsey Tony Rand Bill Randolph David Rascoe C.T. (Blue) Rattan Raiford Rattan	2008 1958-59 1963 1951-52 1940-41 1914-15 1989-92 1946 1985-88 1905-09
Sammy Rabb Heath Raetz Roy Lee Rambo Sam Ramirez Jack Ramsay Bill Ramsey Otis Ramsey Tony Rand Bill Randolph David Rascoe C.T. (Blue) Rattan Rafford Rattan Wm. V. Rattan	2008 1958-59 1983 1951-52 1940-41 1914-15 1989-92 1946 1985-88 1905-09 1989-91
Samny Rabb Heath Raetz Roy Lee Rambo Sam Ramirez Jack Ramsay Bill Ramsey Otis Ramsey Jony Rand Bill Randolph David Rascoe C.T. (Blue) Rattan Raiford Rattan Wm. V. Rattan Beau Rawlins	2008
Sammy Rabb Heath Raetz Roy Lee Rambo Sam Ramirez Jack Ramsay Silli Ramsey Utis Ramsey Sill Randolph Javid Rascoe C.T. (Blue) Rattan Rafford Rattan Mm. V. Rattan Seau Rawlins Jack Ray Jees Ray	2008 1958-59 1968 1958-59 1988 1951-52 1940-41 1914-15 1989-92 1946 1985-88 1905-09 1989-91 1909-10, '12 1991-93
Samnny Rabb Heath Raetz Roy Lee Rambo Sam Ramirez Jack Ramsay Bill Ramsey Oris Ramsey Ditis Ramsey Ditis Ramsey Corny Rand David Rascoe C.T. (Blue) Rattan Raiford Rattan Www. V. Rattan Beau Rawlins Jack Ray James J. Ray	2008 1958-59 1968 1958-59 1988-99 1994-41 1914-15 1989-92 1946 1985-88 1905-99 1989-91 1909-10, '12 1991-33
Sammy Rabb Heath Raetz Roy Lee Rambo Sam Ramirez Jack Ramsay Bill Ramsey Otis Ramsey Dist Ramsey Tony Rand Bill Randolph David Rascoe C.T. (Blue) Rattan Raiford Rattan Wm. V. Rattan Beau Rawlins Jack Ray James J. Ray James Ray	2008 1958-59 1968-59 1988-99 1994-41 1914-15 1989-92 1996-99 1999-10, '12 1991-52 1898-99
Sammy Rabb Heath Raetz Roy Lee Rambo Sam Ramirez Jack Ramsay Bill Ramsey Otis Ramsey Tony Rand Bill Randolph David Rascoe C.T. (Blue) Rattan Raiford Rattan Wm. V. Rattan Beau Rawlins Jack Ray James Ray Lee Ray Luke Ray	2008 1958-59 1963 1951-52 1940-41 1914-15 1989-92 1946 1985-88 1907-00 1989-91 1909-10, '12 1991-93 1951-52 1898-99 1967-69
Samny Rabb Heath Raetz Roy Lee Rambo Sam Ramirez Jack Ramsay Bill Ramsey Otis Ramsey Tony Rand Bill Randolph David Rascoe C.T. (Blue) Rattan Raiford Rattan Wm. V. Rattan Beau Rawlins Jack Ray James Ray Lee Ray Luke Ray Nathan Ray	2008 1958-59 1963 1951-52 1940-41 1914-15 1989-92 1946 1985-88 1907-0, '12 1991-93 1951-52 1898-99 1967-69 1974 1912-13
Samnny Rabb Heath Raetz Roy Lee Rambo Sam Ramirez Jack Ramsay Billi Ramsey Otis Ramsey John Rattan Ramiford Rattan Wm. V. Rattan Beau Rawlins Jack Ray James J. Ray James J. Ray James Ray Luke Ray Nathan Ray Ranorris Ray	2008 1958-59 1963 1951-52 1940-41 1914-15 1989-92 1946 1985-88 1900-90 1989-91 1909-10, '12 1991-93 1951-52 1888-99 1967-69 1974 1912-13
Samnny Rabb Heath Raetz Roy Lee Rambo Sam Ramirez Jack Ramsay Bill Ramsey Otis Ramsey Jony Rand Bill Randolph David Rascoe C.T. (Blue) Rattan Raiford Rattan Www. V. Rattan Beau Rawlins Jack Ray James J. Ray James Ray Lee Ray Lukathan Ray Randorris Ray Ray Randorris Ray Ray Rabon Ray Ray Rabon Ray Ray Randorris Ray Ray Rabon Ray Ray Rabon Ray Ray Rabon Ray Ray Rahanorris Ray Ray Rabon Ray Ray Rabon Ray	2008 1958-59 1968 1958-59 1989-92 1940-41 1914-15 1989-92 1996-10, '12 1991-93 1951-52 1898-99 1967-69 1977-71 2002-05
Sammy Rabb Heath Raetz Roy Lee Rambo Sam Ramirez Jack Ramsay Bill Ramsey Otis Ramsey Tony Rand Bill Randolph David Rascoe C.T. (Blue) Rattan Rafford Rattan Wm. V. Rattan Beau Rawlins Jack Ray James J. Ray Luke Ray Luke Ray Ranorris Ray Ranorris Ray Ranorris Ray Ramy Deshawn Ray Deshawn Raymond	2008 1958-59 1963 1951-52 1940-41 1914-15 1989-92 1946 1985-88 1905-09 1989-91 1909-10, '12 1991-33 1951-52 1898-99 1967-69 1974 1912-13 1970-77 2002-05
Sammy Rabb Heath Raetz Roy Lee Rambo Sam Ramirez Jack Ramsay Bill Ramsey Otis Ramsey Tony Rand Bill Randolph David Rascoe C.T. (Blue) Rattan Raiford Rattan Wm. V. Rattan Beau Rawlins Jack Ray James Ray Lee Ray Luke Ray Ranorris Ray Ranorris Ray Ranorris Ray Ranorris Ray Rabben Ray Deshawn Ray Deshawn Raymond Shae Reagan	2008 1958-59 1963 1951-52 1940-41 1914-15 1989-92 1946 1985-88 1905-09 1989-91 1909-10, '12 1991-33 1951-52 1898-99 1967-69 1912-13 1970-77 2002-05 1976-77 2015
Sammy Rabb Heath Raetz Roy Lee Rambo Sam Ramirez Jack Ramsay Bill Ramsey Otis Ramsey Tony Rand Bill Randolph David Rascoe C.T. (Blue) Rattan Raiford Rattan Wm. V. Rattan Beau Rawlins Jack Ray James Ray Lee Ray Luke Ray Nathan Ray Ranorris Ray Raben Ray Deshawn Ray Deshawn Ray Deshawn Raymond Shae Reagan Jack Reding	2008 1958-59 1963 1951-52 1940-41 1914-15 1989-92 1946 1985-89 1967-69 1976-77 2002-05 1976-77 2015 2006-08
Samnny Rabb Heath Raetz Roy Lee Rambo Sam Ramirez Jack Ramsay Bill Ramsey Utis Ramsey Jony Rand Bill Randolph David Rascoe C.T. (Blue) Rattan Raiford Rattan Wm. V. Rattan Beau Rawlins Jack Ray James J. Ray James Ray Luke Ray Nathan Ray Ranorris Ray Ruben Ray Deshawn Raymond Shae Reagan Jack Redu	2008 1958-59 1963 1951-52 1940-41 1914-15 1989-92 1946 1985-88 1905-09 1989-91 1909-10, '12 1991-93 1951-52 1898-99 1967-69 1974 1912-13 1970-71 2002-05 1976-77 2015 2006-08 1958-59
Samny Rabb Heath Raetz Roy Lee Rambo Sam Ramirez Jack Ramsay Bill Ramsey Otis Ramsey Jory Rand Bill Randolph David Rascoe C.T. (Blue) Rattan Rafford Rattan Wm. V. Rattan Beau Rawlins Jack Ray James J. Ray Luke Ray Luke Ray Nathan Ray Ranorris Ray Ranorris Ray Raben Ray Luke Ray Say Ray Raben Ray Luke Ray Ray Raben Ray Raben Ray Raben Ray Raben Ray Say Raben Ray Say Raben Ray Say Say Say Say Say Say Say Say Say S	2008 2018 2018 2018 2018 2018 2018 2018
Samnny Rabb Heath Raetz Roy Lee Rambo Sam Ramirez Jack Ramsay Bill Ramsey Otis Ramsey John Rand Bill Randolph David Rascoe C.T. (Blue) Rattan Raiford Rattan Www. V. Rattan Beau Rawlins Jack Ray James J. Ray James Ray Lee Ray Lee Ray Lee Ray Nathan Ray Randorris Ray Rabonris Ray Rabonris Ray Beau Rawlins Beau Rawlins Care Ray Lee Ray Lee Ray Lee Ray Lee Ray Lee Ray Loke Ray Deshawn Ray Randorris Ray Rabon Ray Deshawn Raymond Shae Reagan Jack Reding Steve Reed Tom Reed Crawford Reeder Michael Reeder	2008 1958-59 1963 1951-52 1940-41 1914-15 1989-92 1996 1989-91 1909-10, '12 1991-93 1951-52 1898-99 1967-69 1974 1912-13 1970-71 2002-05 1976-77 2015 2006-08 1958-99 1991-92
Samny Rabb Heath Raetz Roy Lee Rambo Sam Ramirez Jack Ramsay Bill Ramsey Otis Ramsey Tony Rand Bill Randolph David Rascoe C.T. (Blue) Rattan Raiford Rattan Wm. V. Rattan Beau Rawlins Jack Ray James Ray Luke Ray Nathan Ray Ranorris Ray Raben Ray Deshawn Raymond Shae Reagan Jack Reding Steve Reed Tom Reed Crawford Reeder Michael Reeder Lark Roy Michael Reeder Lark Reed Lark Reeder Lark Reeves	2008 1958-59 1963 1951-52 1940-41 1914-15 1989-92 1946 1988-88 1905-09 1989-91 1909-10, '12 1991-93 1951-52 1898-99 1967-69 1912-13 1970-71 2002-05 1976-77 2015 2006-08 1958-59 1991-92 1901 1913-14
Samnny Rabb Heath Raetz Roy Lee Rambo Sam Ramirez Jack Ramsay Bill Ramsey Otis Ramsey Tony Rand Bill Randolph David Rascoe C.T. (Blue) Rattan Raiford Rattan Wm. V. Rattan Beau Rawlins Jack Ray James Ray Luke Ray Nathan Ray Ranorris Ray Raben Ray Deshawn Raymond Shae Reagan Jack Reding Steve Reed Tom Reed Crawford Reeder Earl Reeder	2008 1958-59 1963 1951-52 1940-41 1914-15 1989-92 1946 1988-88 1905-09 1989-91 1909-10, '12 1991-93 1951-52 1898-99 1967-69 1912-13 1970-71 2002-05 1976-77 2015 2006-08 1958-59 1991-92 1901 1913-14 1994-97 1916-69
Samny Rabb Heath Raetz Roy Lee Rambo Sam Ramirez Jack Ramsay Silli Ramsey Otis Ramsey Tony Rand Silli Randolph David Rascoe C.T. (Blue) Rattan Raiford Rattan Wm. V. Rattan Beau Rawlins Jack Ray James J. Ray James J. Ray Luke Ray Nathan Ray Ranorris Ray Ruben Ray Deshawn Raymond Shae Reagan Jack Red Torwford Reeder Jom Reed Crawford Reeder Latravey Reeves Harvey Reeves Harvey Reeves Harvey Reeves Harvey Reeves Norman Reeves	2008 1958-59 1963 1951-52 1940-41 1914-15 1989-92 1946 1985-88 1905-99 1989-91 1909-10, '12 1991-93 1951-52 1898-99 1967-69 1970-71 2002-05 1976-77 2015 2006-08 1958-59 1991-92 1901 1913-14 1994-97 1915-64
R-R-R Sammy Rabb Heath Raetz Roy Lee Rambo Sam Ramirez Jack Ramsay Bill Ramsey Otis Ramsey Tony Rand Bill Randolph David Rascoe C.T. (Blue) Rattan Raiford Rattan Wm. V. Rattan Beau Rawlins Jack Ray James Alay Luke Ray Luke Ray Nathan Ray Ranorris Ray Ranorris Ray Ranorris Ray Raeded Corawford Reeder Crawford Reeder Crawford Reeder Earl Reeves Harvey Reeves Norman Reeves Charlie Reid Liver Reid	2008 1958-59 1963 1951-52 1940-41 1914-15 1989-92 1946 1985-88 1905-09 1989-91 1909-10, '12 1991-93 1951-52 1898-99 1967-69 1970-71 2002-05 1976-77 2015 2006-08 1958-59 1991-92 1991 1913-14 1994-97 1915-64 1960 2014-16

Mark Renfro Mike Renfro	1976 1974-77
Jackie Resch	1978
Jared Retkofsky	2004-06 1962-64
Dave Rettig Fain Reynolds	1927-28
Felix Reynolds	1927
Jordy Reynolds	1988-89
Raymond Rhodes	1970
Donald R. Richard	1978-81
John Richards	1964-66
Bobby Richardson Craig Richardson	1977-80 1978-79
Toby Richardson	1988
Bob Richey	1971
Nic Richmond	2006-09
William Riley	1967-69
Jason Ritchmond	1991-93
Aubel Riter Claude Roach	1909 1952-53
David Roach	2004-07
Nathan Roach	2000-01
Phil Roach	1939-41
Rollin Roach	1924
Walter Roach	1934-36
William Roach	1957-59
Joe Robb Barret Robbins	1956-58 1991-94
Clyde Roberson	1928-30
Allen Roberts	1977
B.J. Roberts	1998-01
Glen Roberts	1934-36
Graham Roberts	1943
Rex Roberts Wesley Roberts	1989 1976-79
Dana Robinson	1995-96
Ed Robinson	1971-73
Marshall Robinson	1951-53
Morris Robison	1908
Cory Rodgers	2003-05
Charles Rogers	1950-52
Glynn Rogers Randy Rogers	1935-37 1944-48
Wayne Rogers	1947-49
Curtis Rollins	1957
Henry Rose	1944-46
Justin Rose	2011
Michael Rosner	2009
Zack Roth Ricky Rougely	2010 1985-86
Homer Rowe	1903-80
Justin Rowland	
Allen Rowson	1920
Tyrone Roy	1992-95
Marvin Ruchti	
Kenneth Ruelas	
Bob Ruff Carl Rush	
Vernon Russell	
Scottie Rutherford	
John Ruthstrom	
Sam Rutledge	
Joe Ryan	
Raleigh Ryan	1920-21
Hayes Rydel	1334-33
S-S-S	
Billy Sadler	1971-72
Dan Salkeld	1930-32
Everett Salley	
Jerry Salley	
Mike Salvage	
Bobby Sanders lkey Sanders	
Laderice Sanders	
	2006-09
Russ Sanders	
Tyrone Sanders	2000-03

Don Sanford

\_\_ 1953, 55-56

Jeff Santos	1997
John Saunders	1978
Tony Savino	2006-07
Foster Sawyer	2015-16
Luther Scarborough	1925-26
Mike Scarborough	1998-99
Tim Schade	1991
Eric Schautteet	2004
	1982-83
Ryan Schlenger	
Austin Schlottman	
Blake Schlueter	
Bubba Schmid	
Aaron Schobel	
Bo Schobel	
Bob Schobel	1969-71
Matt Schobel	
Darren Schultz	
Anthony Sciaraffa	1982-84
Bennie Scott	1990-91
	2009, 11
Danny Scott	
E. U. Scott	
	1950-51
Vernon Scott	
Joe Segulja	
Perry Senn	
P.D. Shabay	
Paul Shabay	1987-88
Jack Shackelford	1930-32
Terry Shackelford	1967-69
Doug Shanks	
Dan Sharp	
M.R. Sharp	
Tommy Sharp	
Harold Sharpe	
Kevin Sharples	
Chris Shaw	
Marcus Shaw	2000
Paul Shearer	
Rick Sheddy	
Young Sheffield	1956
Tommy Shehan	1982-85
Daniel Shelley	2010-12
Buster Shelton	1993
	1965-66
Bobby Sherrod	1938-40
Johnny Sherrod	
Stephen Shipley	
W. M. Shirley	1921-23
•	
Luke Shivers	2008-11
Jim Shofner	1955-57
Fred Shook	
Bernard Short	1944
Garland Short	1979-82
Wade Shumate	1899-03
Kurt Shunkey	1979-80
Bill Sikes	1952-53
Butch Silvey	
Tracy Simien	
Berl Simmons	
Markell Simmons	
Paul Simmons	
Stephen Simmons	
Torrie Simmons	
Shane Sims	
Dave Singletary	1918
Wade Sisk	
Adon Sitra	
Ty Slanina	
Jack Sledge	
Logan Sligar	
Cody Slinkard	
Drummond Slover	1940-42
Niko Small	
Al Smith	1987
Allanda Smith	
Billy Joe Smith	
Bobby Smith	1963-64
Brad Smith	1985-86

Brad Smith Charles Smith	
	2006-09
Coke Smith	
David Smith	
Derek Smith	1980
Dick Smith	1943
	1961-63
Don L. Smith	
Don L. Smith, Jr.	
Herman Smith	
James Smith	
John Smith Martinez Smith	
Paul Smith	
Paul Smith	
Paul Smith	1968-69
Ray Smith	1919
Robert Smith	1992-94
Romeo Smith	1984-88
Ted Smith	
Jared Smitherman	
Billy Snow	1964
Paul Snow	
Paul Snow Gary Spann	
Connie Sparks	
Earle Sparks	
Jon Sparks	
Nolan Sparks	
Larry Speake	1969-71
Blanard Spearman	1930-32
Jerry Spearman	1961
Andre Spencer	1987-88
Houston Spikes	
Jack Spikes	
Red Spillar	
David Spradlin	
Bo Springfield Steve Stamp	
Ray Standley	
Todd Stanford	
Edward Stangl	
Frank Stangl	
Chris Staten	1994-97
Oran Steadman	
Ken Steel	1970-72
Fabian Stegall	
Beau Stephens	
Geoff Stephens B.J. Stephenson	
Clint Stephenson	1990-91
Dudley Stephenson	
Tom Stevens	
Ronny Stevenson	1956-58
Bobby Stewart	
Ed Stewart	1912
Grover W. Stewart	1911-12
Jarrison Stewart	
Lon Stewart	
M.C. Stewart	
Russell Stewart Torrey Stewart	
Cecil Stiles	
Duncan Still	
Sean Stilley	
Freddie Stoglin	
David Stoltzman	2011-12
Ricky Stone	1984-85, '87-88
Ja'Juan Story	2013-15
Gary Stout	
Pete Stout	
Russell Stout	1963-65
Robert Stow	
Jack Stratton Alvin Street	
Chester Strickland	1312-14
S. ISSUE SUI	1977_70
True Strong	
True Strong Frank Struska	1910
	1910 1948-50

# **ALL-TIME LETTERWINNERS**

Mike Sullivan Richard Sullivan	
W.W. Sumner	1931-3
Ty Summers	2015-1
Spencer Sunstrum	
Clinton Swink Jim Swink	
Jeff Sypert	
T-T-T	
Clifford Taft Scott Taft	
Mike Taliferro	
Stan Talley	1979-8
Lawrence Tankersley	1922-2
Roscoe Tatum	
Eric Tausch Aaron Taylor	
Alton Taylor	
Bud Taylor	
Bud Taylor	
	1941,'45-4
Fred Taylor Gerald Taylor	
Harry Taylor	
Herb Taylor	
Phil Taylor	201
Ray Taylor	1954-5
Spud Taylor	
Tommy Taylor Wilbur Taylor	
Thad Teaford	
Jason Teague	2009-1
Mickey Teems	
Alan Teichelman Arthur Teixeira	
Jack Temple	
Floyd Terrell	
Jerry J. Terrell	1960, '62-6
Larry Terrell	
Dedrick Terveen	
Donnie Terveen James Teter	1967-6 1960-6
Logo Tevaseu	
Ranthony Texada	
Lester Thannisch	
Dylan Thomas Garry Thomas	
John Thomas	
Larry Thomas	
Manley O. Thomas	1906-07, '0
N. B. Thomas	
Rob Thomas	
Sean Thomas Trent Thomas	1962-6
Billy Thompson	
Bobby Thompson	
Guy Thompson	1953-5
Jurell Thompson	
Michael Thompson Ody Thompson	
Spencer Thompson	
Chris Thomsen	
Bubba Thornton	
Elmer Tidwell	
Jimmy Tidwill Otha Tiner	
Mark Tipps	
Jack Tittle	
Merlin Toler	1926-2
La Dainian Tomlinson	
Bill Tommaney	
Pete Tomme Homer Tompkins	
Roy Topham	
Michael Toudouze	
Greg Townsend	1981-8
J.W. Townsend	
Vince Townsend	
David Towson	

Kent Tramel	1983-87
Ben Trcalek Justin Trejo	1964 2012
Julius Truelson	
Vlike Tuaua	
Jason Tucker	1994-96
Matthew Tucker	
Ryan Tucker Dave Tudor	1993-96 1916
Darron Turner	
Elwood Turner	
Joseph Turner	2006-09
Kevin Turner	1978-79
John Turntine KaVontae Turpin	
ke Tyre	
Paul Tyson	
U-U-U	
	1954-56
Busty Underwood	
Ken Upchurch	1960-62
Gene Uptegraph	
Chad Utley	1972-73
V-V-V	
Carlos Vacek	1955-58
Damon Vacek	
Al Vaiani	
Joe Vail Halapoulivaati Vaitai	1979-80
James Vanderslice	
Frey Van Pelt	1993
Tommy Van Wart	1973-74
Howard Vaughn	
Johnny Vaught	
led Vaught Brad Veale	
_aVar Veale	
anny Verner	
Josh Vernon	2008-10
Jason Verrett	
James Vess Steve Vest	2005-06, 08 1974
Vlatt Vogler	1990-91
W-W-W	
Vayne Waddy	1984-87
John Wade	1977-78
Nallace Wade	1905
Robert Waggaman	1913
Howard Wagner Keith Wagner	
Reith Wagner Ray Wakefield	
Kent Waldrep	
Bubba Walker	
	1956-58
Elbert Walker	
Jimmy Walker Vlark Walker	
viark vvaiker Pat Walker	
Ralph Walker	
Scott Walker	
Brad Wallace	
J.H.J. Wallace	
J.O. Wallace Jewell Wallace	
Robert Wallace	
Valcolm Wallas	
Greg Walls	1997-00
Willie Walls	
Daniel Walsh	
Charlie Walton Kenneth Walton	
	1972-74
Andrew Ward	2004-05
Frix Ward	
Tom Warden	
3ryan F. Ware	1911-12

Scott Warren	1979
Derek Wash	2006-07
Paryl Washington red Washington	2006-09 1986-89
George Washington	1974-75
lohn Washington	1993-96
.B. Washington	1981-84
Stanley Washington	1979-82
ohnny Washmon	1924-26
I.H. Watson	1903
ustin Watts	2005-08
V.T. Watts	1898
Sam Weatherford	1942
Greg Webb	1968-71
Ronnie Webb Billy Weems	1972-73 1991
/ernon Wells	1975-76
id Wesley	2009-11
Rico Wesley	1990-93
Steve Wesley	2015-16
Royal West	1991-94
Richard Westbrook	1965
Narty Whelan	1967-69
Allie White	1936-38
Sob White Cam White	1953
Jam vvnite Desmon White	2011-13 2014-16
Sodfrey White	1994-96
Gevin White	1334-30
Aarvin White	2005-06
Gary Whitman	1971-73
aul Whitmill	2014-16
Oan Wilde	1949-50
Oean Wilkerson	1968-70
eff Wilkinson	1990-92
Vard Wilkinson	1936-38
Bernard Williams	1925-27
Brandon Williams Charlie Williams	2001-03 1937-39
Chris Williams	1982
DeJuan Williams	2004
Derryl Williams	1994-95
red Williams	1978-79
ake Williams	1926-28
arrarcea Williams	2004-06
less Williams	1985-88
oe Williams	1954-56
ohn Williams	1996
Cyle Williams	1996-99
ance Williams	1995-98 1974
ee Williamsionel Williams	1980-81
ynwood Williams	
//alcolm Williams	
Norgan Williams	
D'Day Williams	
Porter Williams	
Raymond Williams	1977
Ricky Williams	
Russell Williams	
Scott Williams	1980-82
Steve Williams	
aj Williamserran Williams	
roy Williams	
Villie Williams	
ee Willie	1916
Billy Willingham	1948-50
rank Willis	
Chuck Wills	1993-94
orance Wills	1976
.W. Wilson	
Montrel Wilson	2015
Steve Wilson	
ravis Wilson	
/aughn Wilson rank Windegger	
rank vvindegger (en Wineburg	1057-56
Chris Wingate	

Richard Wiseman	1970-72
Raymond (Bear) Wolf	
A. F. Wood	
Larry Wood	
Mike Wood	
Raymond Woodard	
James Woodfin	
Richard Woodley	
Ronnie Woodman	
Audie Woods	
Koi Woods	
John Wooldridge	
Vance Woolwine	
J.N. Wooten	
Richard Wooten	
Shawn Worthen	
Charles Wrenn	
Fred Wright	
G.A. Wright	
James Wright	
Larry Wright	
L.C. Wright	1904-07
Mike Wright	
Ricky Wright	1975-76
Buddy Wyatt	1986-89
Ryan Wyatt	2009
Randall Wylie	1960
Mike Wyman	1973-75
Mike Wynn	2002-04
Y-Y-Y	
Armen Yates	1908-09
D.J. Yendrey	2009-11
Cameron Young	1976-79
Charles Young	1965-67
Chester Young	
Clarence Young	1958
Jimmy Young	2007-10
Jimmy Don Young	1974-76
Ine Vouna	1002-04

oldrerice roung	1000
Jimmy Young	2007-10
Jimmy Don Young	1974-76
Joe Young	1982-84
Bill Yung	
Z-Z-Z	
Justin Zavala	2006

# CARY



THE HORNED FROGS HAVE WON AT LEAST 11 GAMES IN 8 OF THE LAST 12 SEASONS. TCU HAS POSTED 5 TOP-10 FINAL RANKINGS IN THE LAST 9 SEASONS. PATTERSON HAS WON A TOTAL OF 20 NATIONAL COACH OF THE YEAR HONORS.



2017

# LSCHE OTBA

 $J_{\overline{u}}^{\underline{s}}$ 

SEPT.2 Jackson State



OCT.7
WEST VIRGINIA\*



NOV.4 TEXAS\*





MKANSAS STATE\*



NOV.11 MOKLAHOMA\*



SEPT.16 SMU





NOV.18 TEXAS TECH\*



**™OKLAHOMA STATE\*** 





NOV.24



HOME AWAY
\*BIG 12 CONFERENCE GAME. DATES SUBJECT TO CHANGE.