

# F-150 OFFICIAL TRUCK



BuyFordNow.com

### PRESEASON SCHEDULE

VS ATL

**AUG. 10** 7:00 PM

PS 2

VS

BAL

**AUG. 17** 7:00 PM

PS 3

3

PS 4

\_

PHI MIN

AUG. 24 7:00 PM AUG. 31 8:00 PM

OCTOBER

WEEK 5

VS

### REGULAR SEASON SCHEDULE

SEPTEMBER

WEEK 1

VS

TB

**SEPT. 10** 1:00 PM

LAC

WEEK 2

@

**SEPT. 17** 4:00 PM WEEK 3

NYJ

**SEPT. 24** 1:00 PM WEEK 4

vs I n

OCT. 1 9:30 AM EST

LONDON

ОСТ. 8

1:00 PM

WEEK 6

ATL

OCT. 15

OCTOBER -

WEEK 7

٧s

NYJ

OCT. 22 1:00 PM WEEK 8

BAL

OCT. 26 8:25 PM WEEK 9

VS

OAK

NOV. 5 8:30 PM NOVEMBER

WEEK 10

WEEK 11

WEEK 12

CAR

NOV. 13 8:30 PM BYE N

1:00 PM

Hard Rock Stadium

TNF

SNF

MNE

DECEMBER

WEEK 13

WEEK 14

VS

TEN NI

DEC. 3

DEC. 11

WEEK 15

BUF

DEC. 17 1:00 PM WEEK 16

KC

DEC. 24 1:00 PM BÜF

**WEEK 17** 

DEC. 31 1:00 PM

MNE

## **DEDICATION**

The 2017 Miami Dolphins Media Guide is dedicated to the memories of former Dolphins players Quentin Moses, Bill Stanfill and Fulton Walker as well as Tom Heckert, Sr., Marti Huizenga and Edwin Pope, each of whom passed away within the past year.



Heckert, Sr. (Sept. 18, 1938 - Sept. 20, 2016) spent 19 seasons with the Dolphins (1989-2007) and was one of the key individuals who helped the team reach the playoffs nine times in that span. Heckert joined the club in 1989 as director of college scouting and spent three years in that position. He was named director of player personnel in 1992 and was promoted to vice president – player personnel in 1995. Heckert spent the 1996-99 seasons as the

club's director of pro personnel and 2000-03 as assistant director of pro personnel. Following that season, he served as a pro scout for the Dolphins until his retirement in 2007.



Huizenga (Nov. 26, 1942 - Jan. 3, 2017) was a community leader and the wife of former Dolphins Owner H. Wayne Huizenga. Along with her husband, she was very involved with the team, especially its charitable and community outreach programs. In addition, she served on boards of many organizations, including the Boys and Girls Clubs of Broward County and the Humane Society of Broward County and received the American Heart Association Golden Heart

Award, the Silver Boys and Girls Club of America Medallion Award, the Habitat for Humanity of Broward Spirit of Humanity Award, the Sun-Sentinel Publisher's Community Service Award, and the Child Care Connection Child Advocate of the Year award.



Moses (Nov. 18, 1983 – Feb. 12, 2017) played defensive end with the Dolphins during the 2007-10 seasons, appearing in 44 games with two starts and recording 31 tackles, 3.5 sacks and one fumble recovery. He was originally drafted in the third round of the 2007 draft by the Oakland Raiders.



Pope (April 11, 1928 – Jan. 19, 2017) was the longtime sports editor and columnist with the Miami Herald, where his work appeared from 1956 until his death in 2017. It was Pope who suggested Don Shula, who was coaching the Baltimore Colts, to Dolphins founder Joe Robbie when asked who should be hired to replace George Wilson as the team's coach in 1970. The Dolphins officially renamed the team's press box at Hard Rock Stadium in Pope's honor

officially renamed the team's press box at Hard Rock Stadium in Pope's honor on Nov. 14, 2010. Pope was inducted into the writer's wing of the Pro Football Hall of Fame in 2002 and was one of only four writers to cover the first 47 Super Bowls



Stanfill (Jan. 13, 1947 - Nov. 10, 2016) played defensive end with the Dolphins during the 1969-76 seasons. A four-time Pro Bowl selection (1971-74) and two-time All-NFL selection (1972-73), Stanfill finished with team records of 67.5 career sacks (currently third), 18.5 single-season sacks in 1973 (currently tied for first) and 8.0 sacks as a rookie in 1969 (now tied for first). He is the only player in team history to record two games with five sacks.

Additionally, he recorded two career interceptions and returned both for touchdowns. Stanfill is a member of the Dolphins Honor Roll and 50th Season All-Time Team. He was drafted in the first round of the 1969 draft by the Dolphins.



Walker (April 30, 1958 - Oct. 12, 2016) played cornerback and kick returner with the Dolphins during the 1981-85 seasons, appearing in 68 games and recording five interceptions and five fumble recoveries. He also recorded 123 kickoff returns for 2,944 yards (23.9 avg.) in the regular season. In Super Bowl XVII, Walker recorded four kickoff returns for 190 yards and a touchdown, setting Super Bowl records for most kick return yards and highest single-game

yards per return average (47.5). This included a record 98-yard kickoff return for a touchdown in the second quarter, the first kickoff ever to be returned for a touchdown in Super Bowl history. Walker was drafted in the sixth round of the 1981 draft by the Dolphins.

## INDEX

- A -	2/2
All-Time Dolphins Won-Lost Records	313
Attendance	534-536
= = = = = = = = = = = = = = = = = = = =	
Biographies Assistant Coaches	2/1_51
Communications	76-78
Directors and Partners	11
Executives	12-21
Gospa Adam	51-/5
Football Operations	
Draft Choices	290-296
Rookie Free Agents	297-306
Ross Stephen M	103-209
Rookie Free Agents	726-727
- C -	
Cheerleaders	70
	/ 10
Comebacks, Largest	528
Community, Dolphins in the	81-82
Credits	/24
Coldest/Warmest Games Comebacks, Largest Community, Dolphins in the Content, Miami Dolphins Credits Crowds, Dolphins' 10 Largest	533
- D -	
Dedication	2
Directory, Ownership and Staff	5-9
Dedication Directory, Ownership and Staff Dolphins Are Among The Best Dolphins Facts, Index of	101-102
Dolphins Facts, Index of	/28
Dolphins - Winners	102_10/
Dolphins on the Air	725-7728
Dolphins vs. the NFL	702 712
Draft, All-Time By Position.	712
Dolphins on the Air Dolphins vs. the NFL Draft, All-Time (1966-2017) Draft, All-Time By Position. Draft, First Round By Position.	712
_ F _	
Flipper Free Agency, Plan B Free Agents, Unrestricted	80
Free Agency, Plan B	718-718
Free Agents, Unrestricted	/19-/21
G -	
Cama Py Cama Starton 2014	326-327
Game-By-Game Statistics, 2016	328-332
Game-By-Game Summaries, 2016 Preseason	368-372
Game-By-Game Statistics, 2016	333-334
- H -	
Hall of Fame, Dolphins In	649-674
Hand Dade Chading	ດາດາ
Hard Rock Stadium Parking Map	95
Hard Rock Stadium Seating Diagram	94 536-571
Hard Rock Stadium Parking Map	634-642
_ L _	/20 /24
Last Time (Playoffs) Last Time (Regular Season) Leaders, All-Time League Leaders, Dolphins Logo, Dolphins	512_514
Leaders, All-Time	472-488
League Leaders, Dolphins	647-648
Logo, Dolphins	104

Margins, Largest of Victory and Defeat Media Information Media Information en Espanol Medical Consultants  - N -  NFL Men Of The Year Numbers, Dolphins By The O -	0/
– N –	0/
– N –	0/
– N –	0/
– N –	
NFL Men Of The Year Numbers, Dolphins By The	
NFL Men Of The Year Numbers, Dolphins By The	
Numbers, Dolphins By The	82
	698-703
- O -	
Orange Bowl	94
Outstanding Performances, Dolphins	492-499
Outstanding Performances, Opponents	505-513
Overtime, Ďolphins In'.'	526-527
Orange Bowl Outstanding Performances, Dolphins. Outstanding Performances, Opponents. Overtime, Dolphins In	
Performance Awards Players of the Week & Month, AFC/NFL Playoff History Playoff Leaders, All-Time Playoff Records, Dolphins Individual Playoff Records, Dolphins Team Playoff Records, Opponents Preseason, All-Time Results Preseason, Miami In Prime Time Dolphins Pro Bowl Selections Pronunciation Guide	642-644
Players of the Week & Month, AFC/NFI	645-647
Playoff History	575.410
Playoff Leaders All-Time	478.437
Playoff Records Dolphins Individual	20-030 470 472
Tayon Necords, Dolphins Tram	020-023
riayoti kecoras, Dolphins Team	623-625
Playoff Records, Opponents	626-62/
Preseason, All-Time Results	3/3-3/8
Preseason, Miami In	363-364
Prime Time Dolphins	531-532
Pro Bowl Selections	636-637
Pronunciation Guide	310-311
– R –	
Record, Home and Away Record, Month-By-Month Records, Dolphins Individual Records, Dolphins Team Records, Opponents Individual Records, Starting Quarterbacks Retired Jerseys Robbie Alumni Plaza Roctor Mones 2016-17	529
Record Month-By-Month	530
Records Dolphins Individual	446-462
Records Dolphins Team	163_171
Records Opponents Individual	500 504
Records, Opponents mundual	
Records, Starting Quarterbacks	0/4
Retired Jerseys	6/5
Robbie Alumni Plaza	/5
Roster, 2017 Rookie and First-Year	310- <u>311</u>
Roster, 2017 Numerical	307
Roster, 2017 Positional	312
Roster, 2017 Veteran	308-309
Roster, All-Time Players and Coaches	676-696
- S -	
Schedule 2017 Dolphins	1
Schedule, 2017 Dolphins Schedule, 2017 NFL Season Leaders, Top 20 Service, Length of Shula, Don Statue	722-723
Season Leaders Ton 20	/189_/191
Sanica Langth of	407
Shula Don Statue	70
Statistical Rocts, 2016	77 210 22F
Statistical Bests, 2016 Statistics, 2016 Dolphins Statistics, 2016 Playoffs Statistics, 2016 Preseason	
Statistics, 2016 Dolphins	314-318
Statistics, 2016 Playoffs	5/2-5/4
Statistics, 2016 Preseason	364-36/
– T –	
T.D. Biography	80
Top Tens, Opponents	504-505
Trades (1966-2017)	712-717
Training Facility, Dolphins	96-97
	70-77
- W -	00.400
	98-100 679-698
What To Look For in 2017 Where They've Come From	
Where They've Come From	
Where They've Come From	
Where They've Come From	395-445
Where They've Come From	395-445

## OWNERSHIP AND STAFF DIRECTORY

#### MIAMI DOLPHINS CORPORATE HEADQUARTERS HARD ROCK STADIUM

BAPTIST HEALTH TRAINING FACILITY AT NOVA SOUTHEASTERN UNIVERSITY

347 Don Shula Drive Miami Gardens, FL 33056 7500 SW 30th Street Davie FI 33314

Miami Gardens, FL 33056 (305) 943-8000 - Office • (888) FINS-TIX - Tickets	Davie, FL 33314 (954) 452-7000
Chairman of the Board/Managing General Partner	Bruce Beal
EXECUTIVES President and Chief Executive Officer	Tom Garfinkel
Executive Vice President, Football Operations	Mike Tannenbaum
General Manager	Chris Grier
Senior Vice President Operations	Todd Boyan
Senior Vice President, Chief Financial Officer	Chris Clements
Senior Vice President, Chief Technology Officer	Tery Howard
Senior Vice President, Miami Dolphins Foundation and DCC	Jennifer Jehn
Senior Vice President, Communications and Community Affairs	Jason Jenkins
Senior Vice President, Chief Commercial Officer	Todd Kline
Senior Vice President, Special Projects and Alumni Relations	Nat Moore
Senior Vice President, General Counsel	
Senior Vice President, Stadium Renovation Senior Vice President, Chief Marketing Officer	
Vice President, Human Resources and Performance Management	Sam Coghill
Vice President, Partnership Activation	Nick Forro
Vice President Guest and VIP Services	Rill Galante
Vice President, Guest and VIP Services Special Advisor to the President and CEO	Dan Marino
FOOTBALL OPERATIONS	
COACHING	
Head Coach	Adam Gase
Associate Head Coach/Special Teams Coordinator	Darren Rizzi
Associate Head Coach/Special Teams Coordinator	Frank Bush
Defensive Backs	Lou Anarumo
Assistant Strength and Conditioning	Jim Arthur
Running Backs	Danny Barrett
Assistant Linebackers	Charlie Bullen
Defensive Coordinator	
Assistant Defensive Line	Andre Carter
Offensive Coordinator Tight Ends	Chang Day
Run Game Coordinator/Offensive Line	Chris Foerster
Offensive Quality Control	Iosh Grizzard
Quarterbacks	Bo Hardegree
Wide Receivers	Shawn Jefferson
Assistant Wide Receivers	
Assistant Defensive Backs	
Assistant Offensive Line	Chris Kuper
Assistant Special Teams	Marwan Maalouf
Defensive Quality Control	Rusty McKinney
Head Strength and Conditioning	Dave Puloka
Defensive Line	Terrell Williams
Assistant to the Head Coach	Jay Kaiser
Coaching Assistant	Kyan Condon
FOOTBALL SUPPORT	
C : D: . E .I IIAI	D 1 CI

Senior Director, Football Administration ......Brandon Shore Senior Director, Team Operations Scott Bullis
Director, Team Security Drew Brooks

Director, Player EngagementPlayer Engagement Coordinator	Kaleb Thornhill
Player Engagement Coordinator	Yves Batoba
Team Operations Coordinator	Matt Langer
Team Security Emeritus	Stuart Weinstein
PLAYER PERSONNEL	
Director, College Scouting	Adam Engroff
Director, Pro Personnel	Anthony Hunt
Senior Scout	
National Scouts	Ron Brockington, Matt Winston
College ScoutsChris Bu	ford, Lenny McGill, JP McGowan
Player Personnel Coordinator/College Scout	Chase Leshin
Pro Scouts	Max Gruder, Chris Rossetti
Player Personnel Scouts	Andy Howell, Grant Wallace
Director, Football Research and Strategy	Matt Sheldon
Director, Football Research	Brian Fleury
Director, Analytics	Dennis Lock
Football Administration/Strategic Planning Coordinator Executive Assistants/Football Operations	Appio Borgor Irma Gonzaloz
·	Ailille Berger, IIIIla Gorizalez
SPORTS PERFORMANCE	
Director, Sports Performance	Wayne Diesel
Team Nutritionist	Mary Ellen Kelly
Sport Science Manager	Dave Regan
Manager, Skills Development	IVIIKE VVanie
ATHLETIC TRAINING	
Head Athletic Trainer	Ryan Grove
Assistant Athletic Trainers	
Assistant Athletic Trainer/Physical Therapist	Jonathan Gress
EQUIPMENT	
	loe Cimino
Equipment ManagerAssistant Equipment Manager	Charlie Thiele
Equipment Assistants	Steve Guida, Jon Swede
Equipment Assistants	Steve Guida, Jon Swede
VIDEO	
VIDEO Video Director	Mike Nobler
VIDEO Video Director Assistant Video Director	Mike Nobler Dane Chester
VIDEO Video Director Assistant Video Director Video Assistants	Mike NoblerDane ChesterNinno DePatrick, Chris Plaster
VIDEO Video Director Assistant Video Director	Mike NoblerDane ChesterNinno DePatrick, Chris Plaster
VIDEO Video Director	Mike NoblerDane ChesterNinno DePatrick, Chris Plaster
VIDEO Video Director	Mike NoblerDane ChesterNinno DePatrick, Chris Plaster
VIDEO Video Director Assistant Video Director Video Assistants  BUSINESS OPERATIONS ALUMNI RELATIONS Alumni Relations Manager	Mike NoblerDane ChesterNinno DePatrick, Chris Plaster
VIDEO Video Director	Mike Nobler Dane Chester Minno DePatrick, Chris PlasterNinno DePatrick, Chris Plaster
VIDEO Video Director	Mike NoblerNinno DePatrick, Chris PlasterAna Cook
VIDEO Video Director	Mike NoblerNinno DePatrick, Chris PlasterAna CookTomas RuizHeather Pearson
VIDEO Video Director	Mike NoblerNinno DePatrick, Chris PlasterAna CookTomas RuizHeather Pearson
VIDEO Video Director	
VIDEO Video Director	
VIDEO Video Director Assistant Video Director Video Assistants  BUSINESS OPERATIONS ALUMNI RELATIONS Alumni Relations Manager BROADCAST OPERATIONS Broadcast Technical Director Broadcast Distribution Manager Broadcast Operations Technician COMMUNICATIONS Senior Director, Football Communications Corporate Communications Manager	Mike NoblerDane ChesterNinno DePatrick, Chris PlasterAna CookTomas RuizHeather PearsonDoug ErwinMatt TaylorMatt TaylorTheresa Garner
VIDEO Video Director	Mike NoblerNinno DePatrick, Chris PlasterAna CookTomas RuizHeather PearsonDoug ErwinMatt TaylorMatt TaylorTheresa Garner
VIDEO Video Director Assistant Video Director Video Assistants  BUSINESS OPERATIONS ALUMNI RELATIONS Alumni Relations Manager BROADCAST OPERATIONS Broadcast Technical Director Broadcast Distribution Manager Broadcast Operations Technician  COMMUNICATIONS Senior Director, Football Communications Corporate Communications Manager Football Communications Managers Communications Coordinators	Mike NoblerNinno DePatrick, Chris PlasterAna CookTomas RuizHeather PearsonDoug ErwinMatt TaylorMatt TaylorTheresa Garner
VIDEO Video Director Assistant Video Director Video Assistants  BUSINESS OPERATIONS  ALUMNI RELATIONS Alumni Relations Manager BROADCAST OPERATIONS Broadcast Technical Director Broadcast Distribution Manager Broadcast Operations Technician COMMUNICATIONS Senior Director, Football Communications Corporate Communications Manager Football Communications Manager Football Communications Manager Communications Coordinators COMMUNITY RELATIONS/YOUTH PROGRAMS	
VIDEO Video Director	Mike NoblerDane ChesterNinno DePatrick, Chris PlasterAna CookTomas RuizHeather PearsonDoug ErwinMatt TaylorMatt TaylorTheresa Garner Brett Brecheisen, Renzo SheppardGayle Baden, Sydney Wade
VIDEO Video Director	
VIDEO Video Director Assistant Video Director Video Assistants  BUSINESS OPERATIONS ALUMNI RELATIONS Alumni Relations Manager BROADCAST OPERATIONS Broadcast Technical Director Broadcast Distribution Manager Broadcast Operations Technician  COMMUNICATIONS Senior Director, Football Communications Corporate Communications Manager Football Communications Manager Football Communications Manager Communications Coordinators  COMMUNITY RELATIONS/YOUTH PROGRAMS Youth Programs Ambassador Senior Manager, Youth Programs and Camps Manager of Youth Programs	
VIDEO Video Director Assistant Video Director Video Assistants  BUSINESS OPERATIONS ALUMNI RELATIONS Alumni Relations Manager BROADCAST OPERATIONS Broadcast Technical Director Broadcast Distribution Manager Broadcast Operations Technician  COMMUNICATIONS Senior Director, Football Communications Corporate Communications Manager Football Communications Manager Football Communications Manager Communications Coordinators  COMMUNITY RELATIONS/YOUTH PROGRAMS Youth Programs Ambassador Senior Manager, Youth Programs and Camps Manager of Youth Programs Community Relations Manager	
VIDEO Video Director	
VIDEO Video Director Assistant Video Director Video Assistants  BUSINESS OPERATIONS ALUMNI RELATIONS Alumni Relations Manager BROADCAST OPERATIONS Broadcast Technical Director Broadcast Distribution Manager Broadcast Operations Technician  COMMUNICATIONS Senior Director, Football Communications Corporate Communications Manager Football Communications Manager Football Communications Managers Communications Coordinators  COMMUNITY RELATIONS/YOUTH PROGRAMS Youth Programs Ambassador Senior Manager, Youth Programs and Camps Manager of Youth Programs Community Relations Manager  CONTENT AND CREATIVE SERVICES Managing Director, Content and Creative	
VIDEO Video Director Assistant Video Director Video Assistants  BUSINESS OPERATIONS ALUMNI RELATIONS Alumni Relations Manager BROADCAST OPERATIONS Broadcast Technical Director Broadcast Distribution Manager Broadcast Operations Technician  COMMUNICATIONS Senior Director, Football Communications Corporate Communications Manager Football Communications Manager Football Communications Managers Communications Coordinators  COMMUNITY RELATIONS/YOUTH PROGRAMS Youth Programs Ambassador Senior Manager, Youth Programs and Camps Manager of Youth Programs Community Relations Manager  CONTENT AND CREATIVE SERVICES Managing Director, Content and Creative	
VIDEO Video Director Assistant Video Director Video Assistants  BUSINESS OPERATIONS ALUMNI RELATIONS Alumni Relations Manager BROADCAST OPERATIONS Broadcast Technical Director Broadcast Distribution Manager Broadcast Operations Technician  COMMUNICATIONS Senior Director, Football Communications Corporate Communications Manager Football Communications Managers Communications Coordinators  COMMUNITY RELATIONS/YOUTH PROGRAMS Youth Programs Ambassador Senior Manager, Youth Programs and Camps Manager of Youth Programs Community Relations Manager CONTENT AND CREATIVE SERVICES Managing Director, Content and Creative Senior Director, Video and Photography Director, Creative & Video	
VIDEO Video Director Assistant Video Director Video Assistants  BUSINESS OPERATIONS ALUMNI RELATIONS Alumni Relations Manager BROADCAST OPERATIONS Broadcast Technical Director Broadcast Distribution Manager Broadcast Operations Technician  COMMUNICATIONS Senior Director, Football Communications Corporate Communications Manager Football Communications Manager Football Communications Managers Communications Coordinators  COMMUNITY RELATIONS/YOUTH PROGRAMS Youth Programs Ambassador Senior Manager, Youth Programs and Camps Manager of Youth Programs Community Relations Manager  CONTENT AND CREATIVE SERVICES Managing Director, Content and Creative	

Managers Video Content	Matt Bergbauer, Leon Gonzalez
Manager, Digital Marketing	Alex Parker
Videographers/Editors	Alex ParkerTre Freeman, Thomas Frenette, Jordan Sims
Video Producer	Logan McCall
Graphic Designer	Aryel Rivero Brandon Moore
Photography Coordinator	Peter McMahon
CORPORATE PARTNERSHIPS	
Senior Director, Corporate Partnerships	Ryan Norys
Directors, Corporate PartnershipsSur	rena Ebrahimi, Christina Epling, David Helfman
Director, Partnership Activation	Dana Geary
Senior Managers Partnership Activation D	Ben Bianchi anielle Deluca, Cathy Jerome, Melissa Silberman
Manager, Partnership Analytics	Whitney Goodman
Managers, Corporate Partnerships	Goyo Perez, Brian Saal
Account Manager, Partnership Activation	Steve Postma
Manager, Partnership Assets	Alfred Vaca Katie Gilbert
Coordinators Partnership Activation	Mallory Glazier, Zenab Keita
DAVIE OPERATIONS	,,
	Edwin Lamour
Facility Security	John Nessl
Senior Facility Engineer	Craig Ferguson
Engineering Assistant	Mark Mroczkowski Ferdinand Titre
Housekeeping	Ferdinand Titre Hubert Fertil
Receptionist	Valerie Tucci
DIGITAL MEDIA	
Senior Director, Digital and Print Media	Scott Stone
Senior Manager, Digital and Social Content	Vince Pannozzo
Social Media Coordinator	John Congemi Stuart Drew
DOLPHINS CANCER CHALLENGE/MIAMI D	
Senior Director, Development	Ryan Davis
Director of Community Affairs	Leslie Nixon
Director of Operations and Logistics, DCC .	Amanda Chase
Marketing Manager	Will Leahy Brittany Reid
Program Manager, Foundation	Gerald Andrew
Special Teams Coordinator	Callie Newbanks
Operations Coordinators, DCC	Anthony Karpinski, Pedro Penaherrera
Coordinator Fundraising	Kimberly Bokamper Abbey Sutton
ENTERTAINMENT AND BRAND IMPACT	
Senior Director, Brand Impact and Entertainn	nentDorie Grogan
Senior Manager, Entertainment and Brand Im	npactKatherine Milliken heerleadersJamie Quadrozzi
Senior Manager, Game Entertainment and Cl	neerleadersJamie Quadrozzi
Entertainment and Events Coordinator	Ariana Aubert Christie Bonk
	Kelly Heinle
Entertainment and Events Operations Coordi	inatorLousaka Polite
FINANCE AND ADMINISTRATION	
Senior Director, Legal and Government Affair	rsMarcus Bach-Armas
Director Digital and Historical Affairs	Michael Geraci Kristin Hingston
Senior Manager, Accounting	Dionne Harris-Pierre
Legal Affairs Coordinator	Brandon Briggs
Accounts Payable Manager	Craig Heil
Manager Rusiness Analytics	Fabiana DeČicco Max Napolitano
	Max Napolitano
,	

Accounts Payable Specialist	Michel Lopez Stephanie Burgos Joshua Cruz, Jonathan Rego, Bryce Zimmer Anita Barton
Executive Assistant to CCO and CMO Executive Assistant, Stadium Renovation Executive Assistant, Human Resources and Ad	Laura Mazzali
HUMAN RESOURCES Director, Human Resources Human Resources Representative	Jeremy Campos Angela Sperbeck
INFORMATION TECHNOLOGY Director, Technology Services and Compliance Director, Football Systems Manager, CRM Systems Development Business Intelligence Architect Telecommunications Manager Event System, Technical Project Manager. Database Architect Business Systems Analyst Manager, Enterprise Systems System Administrator Network Support Specialist Network and System Support Technician Help Desk Coordinator Administrative Assistant	
MARKETING Director, Marketing Project Management Coordinators	Patrick Arthur Cassy Congemi, Karli Kadlecek
TICKET SALES AND MEMBERSHIP SERVICE: Senior Director, Business Development and Pr Senior Director, Membership and Premium Se Senior Director, Sales & Marketing Research & Director, Membership Services Director, Ticket Operations Director, Business Development Director, Premium Sales Director, Group Sales Senior Manager, Ticket Operations Manager, Ticket Operations Manager, Premium Sales Manager, Premium Sales Manager, Ticket Operations Manager, Ticket Operations Manager, Ticket Sales Events & Administration Sales & Marketing Business Analyst Ticket Operations Coordinators CRM Coordinator Senior Groups Sales Account Executives. Group Sales Account Executives.  Account Executives, Business Development	emium Sales
Account Executives, Business Development Phili	Sarah Beauchamp, Chaya Boks, cia Douglas, James Hambrick, Kirsten Hilbert, Riley McMinn, Ryan Messina, Mason Minnich, Trevor Peters, Andre Price, Adam Romano
Senior Manager, Membership Development  Membership Development Manager	

Account Manager, Suite Services Senior Membership Services Representatives	Claudia Doyle, Marcela Orjuela,
Membership Services RepresentativesJame	Casie St. Gelais Bryan Babbo, Andrew Duke, Joshua Harris, Bes Houser, Hunter Latour, Nate Loofbourrow,
Lino	dsey Marlin, Freddy Masterson, Gabe Nunez, Nolan O'Connor, Bobby Scheppske

	Nolan O'Connor, Bobby Scheppske
НА	RD ROCK STADIUM
Assistant Chief Engineer HVAC Mechanic Mechanic Electrician	Rick Schaffer Todd Ellzey Roger Reinsvold Jason Moody Richard Harris Simon Blucher, Eugene Raymonvil, Ronald Reely
Senior Manager, Field Operations Assistant Head Groundskeeper	Alan SigwardtThomas Wilson IIITim CollinsAndrew Gilmore, Brian Tecler, Clive Williams
Senior Manager, Guest Experience Managers, Guest Experience Guest Experience Coordinator	
Senior Manager, Housekeeping Manager, Housekeeping Manager, Post-Event Housekeeping Day Supervisor	Marcelo Essabba James Altidor Elena Pasat Cesar Naranjo Derrik Brookins Diane Hidalgo
Director, Operations Director, Parking Senior Manager, Parking Operations Stadium Security Manager Operations Managers Office Manager Mail Attendant Set-Un Crew Supervisor	

#### **CREDITS**

The 2017 Miami Dolphins Media Guide was published by Scott Stone and written and edited by Jason Jenkins, Matt Taylor, Theresa Garner, Brett Brecheisen, Renzo Sheppard, Gayle Baden, Sydney Wade, Joseph Busatto and Harvey Greene. Special thanks to the Pro Football Hall of Fame and the Elias Sports Bureau for their help and assistance. Editors Emeritus include Jeff Blumb, "Fudge" Browne, Charlie Callahan, Beano Cook, Michael Farnham, Tom Grimes, Neal Gulkis, Mike Hanson, Dick Horning, Bob Kearney, Seth Levit, Arthur Mickelson, Chip Namias, Hank Nathan, Fitz Ollison, Michael Pehanich, Mike Rathet, Eddie White and Rodney Wood. Photography by Jon Willey and printing by Southeastern.



## ROSS

#### CHAIRMAN OF THE BOARD/ MANAGING GENERAL PARTNER

COLLEGE: MICHIGAN // NFL: TENTH SEASON // DOLPHINS: TENTH SEASON

Stephen M. Ross, Chairman and Founder of Related Companies – an international real estate firm – began his ownership interest in the Miami Dolphins in February of 2008 when he became a 50 percent partner with H. Wayne Huizenga in the team, Hard Rock Stadium and the surrounding developable land. He increased that share to a 95 percent ownership of the team and the stadium on Jan. 20, 2009 and assumed the responsibility of managing general partner of both the Dolphins and the stadium, which culminated one of his long-held dreams; Mr. Ross grew up in South Florida and the Dolphins have been a lifetime passion for him.

Under Mr. Ross' leadership, the Dolphins have become one of the most fan-friendly teams in the National Football League. They have significantly expanded the Miami Dolphins Foundation's presence in the South Florida community with a host of new civic and charitable initiatives. Additionally, Mr. Ross reached a unique agreement with Miami-Dade County in June 2014 to modernize the home stadium of the Miami Dolphins. Phase I of the project was completed in time for the 2015 season and changed every seat in the stadium, rebuilt the concourses on the 100 and 300 levels, moved seats 25-feet closer to the field on the north and south sidelines, introduced five new premium spaces and allowed fans to enjoy improved food, enhanced concourses and 16 new restroom facilities throughout the stadium. For the 2016 season, Hard Rock Stadium installed a state-of-the-art canopy that keeps as many as 92 percent of the spectators in the shade and protected from the rain and four giant high-definition video boards. Unveiled in 2017 are remodeled, modernized suites throughout the stadium offering a more intimate club space on the 200 level with improved amenities and food. Also, Mr. Ross has lived up to his pledge to provide the coaches, support staff and players all of the necessary resources to build a winning team, including a \$10 million renovation to make the club's training facility a state-of-the-art venue that incorporates the latest technology and advances.

Mr. Ross is committed to supporting the community that supports the Dolphins. He has strengthened the reach of the Miami Dolphins Foundation, offering tremendous support in the areas of education, health, volunteerism and youth programs. In May 2013, Ross pledged to give more than half of his estate to philanthropic causes and charitable organizations, including South Florida-based institutions. The commitment was made through the Giving Pledge, a long-term global initiative created by Warren Buffett and Bill and Melinda Gates that aims to inspire deeper engagement in philanthropy and increase charitable giving globally. As an NFL owner, he is using his platform to harness the unifying power of sport to advance race relations across the country through the establishment of the nonprofit organization Ross Initiative in Sports for Equality (RISE). The nonprofit's efforts have been so impactful, RISE was recognized in 2017 by ESPN's Humanitarian Awards for the Stuart Scott Enspire Award. The award celebrates people who have taken risk and used an innovative approach to helping the disadvantaged through the power of sports. Ross' efforts through RISE were honored as they personify the ethos of fairness, ethics, respect

and fellowship with others.

Mr. Ross' graduated from the University of Michigan with a Bachelor of Business Administration degree and from Wayne State University Law School with a Juris Doctor degree. He later received a Master of Laws in Taxation from New York University School of Law. In 2004, the University of Michigan renamed its business school the Stephen M. Ross School of Business at the University of Michigan and in 2011, the school awarded him an honorary Doctor of Laws degree at its commencement.

## **DIRECTORS**



BRUCE BEAL VICE CHAIRMAN/PARTNER



MATT HIGGINS VICE CHAIRMAN



JORGE PEREZ VICE CHAIRMAN



**DON SHULA** VICE CHAIRMAN

## **PARTNERS**



MARC ANTHONY **PARTNER** 



**FERGIE PARTNER** 



SERENA WILLIAMS PARTNER



**VENUS WILLIAMS PARTNER** 

#### **DOLPHINS NAME**

Mariners, Marauders, Mustangs, Missiles, Moons, Sharks, Suns. None of those names suggested to the American Football League expansion franchise in 1965 could raise a fin to the runaway winner.

"Dolphins" was submitted by 622 entrants in a contest which attracted 19,843 entries and more than a 1,000 different names. The dozen finalists were delivered to a seven-member screening committee of local media.

The bottlenose dolphin, an intelligent creature with an irresistible builtin grin, has inspired wonder for centuries. Plutarch observed 1,900 years ago that the dolphin "is the only creature who loves man for his own sake." Every trainer will have a tale of the dolphin's cleverness and ingenuity, and scientists are fascinated by a dolphin's natural equipment which far surpasses the range of Navy sonar equipment.



Mrs. Robert Swanson with Dolphins founder Joe

"The dolphin is one of the fastest and smartest creatures of the sea," Joe Robbie said in announcing the team name on October 8, 1965. "Dolphins can attack and kill a shark or a whale. Sailors say bad luck will come to anyone who harms one of them."

Mrs. Robert Śwanson of West Miami won two lifetime passes to Dolphins games with her nickname entry. The tiebreaker was picking the winner and score of the 1965 game between the University of Miami and Notre Dame. It ended in a scoreless tie.



## GARFINKEL

PRESIDENT AND CHIEF EXECUTIVE OFFICER

COLLEGE: COLORADO // NFL: FIFTH SEASON // DOLPHINS: FIFTH SEASON

Tom Garfinkel was hired as president and chief executive officer of the Miami Dolphins and Hard Rock Stadium in September 2013.

His operating experience includes serving as president and chief executive officer of the San Diego Padres, chief operating officer of the Arizona Diamondbacks and executive vice president of Chip Ganassi Racing's NASCAR, IndyCar, and Grand-Am racing teams. Prior to working in sports, Garfinkel held different leadership roles in sales, marketing and branding with Miller Brewing Company and Texaco, Inc.

Garfinkel serves on the board of the Dolphins Cancer Challenge, the Gulliver School's Board of Trustees and the Sports Management Advisory Board and Ross School of Business Advisory Board at the University of Michigan.

Garfinkel graduated with a bachelor's degree from the University of Colorado, Boulder, and earned his MBA at the University of Michigan.

Garfinkel and his wife, Allison, live in Coral Gables with their three sons.



## TANNENBAUM

EXECUTIVE VICE PRESIDENT, FOOTBALL OPERATIONS

COLLEGE: MASSACHUSETTS // NFL: 21ST SEASON // DOLPHINS: THIRD SEASON

Mike Tannenbaum enters his third season as the team's executive vice president of football operations after he was named to the role on Jan. 6, 2015. He originally joined the organization as a consultant in August 2014 and has 20 years of NFL experience at various levels of NFL personnel departments and front offices.

In his role, Tannenbaum oversees and coordinates the effort of football operations and administration. He works together with General Manager Chris Grier and Head Coach Adam Gase, and other senior executives in implementing the philosophy of building a championship caliber football team.

In Tannenbaum's first two seasons he has overseen a successful transition to a new head coach and general manager, and helped the Dolphins earn their first playoff berth in eight years with a 10-6 record in 2016.

One of the team's strategies to building a competitive roster is retaining its own core players. Since Tannenbaum's arrival in 2015, the Dolphins have re-signed or agreed to contract extensions with several key players including center Mike Pouncey (2015), quarterback Ryan Tannehill (2017), defensive end Cameron Wake (2016 and 2017), safety Reshad Jones (2017),

wide receiver Kenny Stills (2017), linebacker Kiko Alonso (2017) and defensive end Andre Branch (2017). That group has combined for nine Pro Bowl selections in their careers.

Tannenbaum has made several significant trades during his Dolphins tenure. He acquired Stills in 2015 from the New Orleans Saints. Stills led the Dolphins with nine touchdowns and finished third in the NFL with a 17.3 yards per reception average in 2016. Prior to the 2016 NFL draft, Tannenbaum swapped first-round picks with Philadelphia, moving down five spots and adding Alonso and cornerback Byron Maxwell. The team used the acquired first-round pick (No. 13 overall) on offensive lineman Laremy Tunsil, successfully adding three starters in exchange for one selection. In 2016, Alonso led the team with 115 tackles (69 solo), Maxwell had more passes defensed (15) than any Dolphins player since 2008 and Tunsil became the first Dolphin to ever start games at both guard and tackle as a rookie. In 2017, Tannenbaum traded a seventh-round pick to Jacksonville in exchange for two-time Pro Bowl tight end Julius Thomas, a player who previously thrived in Denver under Gase, who was his offensive coordinator there.

In his first full offseason with the Dolphins in 2015, Tannenbaum helped land one of the top unrestricted free agents in four-time Pro Bowl defensive tackle Ndamukong Suh. In 2016, Suh was named to his fifth career Pro Bowl after her recorded a career-high 72 tackles (41 solo).

Prior to the Dolphins, Tannenbaum spent two years (2013-14) as an agent and principal at Priority Sports and Entertainment. He spent the previous 16 seasons (1997-2012) in various roles for the New York Jets, including his final seven years (2006-12) as the team's executive vice president and general manager. During his time as general manager, the Jets went to the playoffs three times, won four playoff games and made two AFC Championship game appearances.

Tannenbaum began his tenure in New York as director of player contracts in 1997 and was promoted to assistant general manager and director of pro personnel in 2001. In 2004, he was elevated to the role of assistant general manager and senior vice president of football operations before taking on the role of general manager prior to the 2006 season. Tannenbaum's first draft at the helm as general manager began with the selection of two offensive linemen, making the Jets the first team since the 1975 L.A. Rams to select two offensive lineman in the first round. Both left tackle D'Brickashaw Ferguson, chosen fourth overall, and center Nick Mangold, selected 29th overall, were named to various NFL All-Rookie teams and have since been named to multiple Pro Bowls. That draft class started 47 games in 2006 and helped the Jets advance to the first round of the NFL playoffs with a record of 10-6, a six-win improvement from the 2005 campaign.

In Tannenbaum's second draft as GM, the Jets selected two invaluable additions to their defense. Using the trade route, they moved up in rounds one and two to select cornerback Darrelle Revis and linebacker David Harris, respectively. Both emerged as starters as rookies. Revis quickly blossomed into a perennial All-Pro and Harris emerged as one of the game's most consistent linebackers. The 2011 draft generated an immediate impact when Tannenbaum selected first-rounder Muhammed Wilkerson, who started all 16 games on the defensive line during his rookie season.

Tannenbaum began his career in the NFL with the New Orleans Saints in 1994 before accepting the position of player personnel assistant with the Cleveland Browns in 1995. He returned to the Saints for the 1996 season as a player personnel assistant prior to joining the Jets in 1997.

A native of Needham, Massachusetts, Tannenbaum earned an accounting degree from the University of Massachusetts-Amherst and graduated cum laude from Tulane University Law School. He also was selected to the NFL General Managers Advisory Committee in 2008 and appointed to the Board of Directors of the Sports Lawyers Association, while serving as a member of the American Bar Association in the Sports and Entertainment division.

#### DOLPHINS HOLD NFL RECORD FOR CONSECUTIVE HOME WINS

The Dolphins own the NFL record for consecutive home games won. Over a four-year stretch from 1971-74, the team compiled 27 straight regular season wins at the Orange Bowl. The streak began in the second home game of 1971, a 41-3 decision over New England on October 17, and ended in the 1975 season-opener, a 31-21 loss to Oakland on September 22. The most recent team to threaten this mark was the Green Bay Packers, who won 25 consecutive regular season contests at Lambeau Field between 1995-98 before dropping a 37-24 decision to Minnesota on October 5, 1998. The Denver Broncos won 24 straight home games from 1996-98.



## CHRIS GRIER

**GENERAL MANAGER** 

COLLEGE: MASSACHUSETTS // NFL: 23RD SEASON // DOLPHINS: 18TH SEASON

Chris Grier is entering his 18th season with the Miami Dolphins and second as the club's general manager. Grier was appointed general manager on Jan. 4, 2016 after spending the previous nine years as the team's director of college scouting. He works together with Executive Vice President of Football Operations Mike Tannenbaum and Head Coach Adam Gase to help build a championship-caliber football team. In his role, Grier oversees the draft, both college and pro personnel departments and all scouting efforts.

In his first draft as general manager in 2016, Grier worked with his staff to bring linebacker Kiko Alonso and cornerback Byron Maxwell to Miami in a trade with the Philadelphia Eagles. The deal net the team the 13th pick of the draft, which Grier used to select guard/tackle Laremy Tunsil, who started 14 games as a rookie and became the first offensive lineman in franchise history to start at least one game at guard and tackle in his rookie year. Alonso went on to start 15 games and lead the team with 115 total tackles (69 solo), ranking No. 9 in the AFC in 2016, while Maxwell started 13 games and had 15 passes defensed, the most by a Dolphins player since 2008.

The team also drafted running back Kenyan Drake and wide receiver Jakeem Grant in 2016, who became just the second rookie duo in team history to combine for a kickoff return

and punt return for a touchdown in the same season.

Grier helped turn more than half the roster over in 2016, as the team entered training camp with more than 45 new players acquired during the offseason. The results were a four-game improvement from the previous season, the fifth-best mark in the NFL. The Dolphins finished 10-6 with a playoff berth, the team's best record and first playoff appearance since 2008.

As the team's director of college scouting (2007-15), Grier was part of a front office that discovered some of the best collegiate players the Dolphins have ever drafted, including wide

receiver Jarvis Landry and running back Jay Ajayi.

A second-round selection in 2014, Landry finished his first three NFL seasons with 288 receptions, tied for the most any NFL player has ever recorded in his first three years in the league. A fifth-round pick in 2015, Ajayi became just the fourth player in NFL history to post three 200-yard rushing games in the same season in 2016. His 1,272 rushing yards were third all-time in team history and he holds three of the team's six best single-game rushing performances. Both Landry and Ajayi were Pro Bowl selections following the 2016 season.

In 2011, the Dolphins drafted center Mike Pouncey in the first round. Pouncey has developed into one of the league's best interior linemen and was selected to the Pro Bowl for the third time in his career in 2015.

Ajayi wasn't the only diamond in the rough found by the team during Grier's tenure as director of college scouting. Safety Reshad Jones was a fifth-round pick in 2010 and was named the team's co-MVP following the 2015 season after he became the first player in team history to record at least 100 tackles, four interceptions and two sacks in a single season.

Prior to being the team's director of college scouting, Grier served as an area scout with the club from 2000-02, before being promoted to national scout/assistant director of college scouting in 2003. Miami won the AFC East during his first season with the team.

Grier started with the Patriots as an intern in 1994. He joined the club on a full-time basis the following year, and served as a regional scout until joining the Dolphins in 2000. In 1996, Grier

was part of a New England staff that won the AFC Championship. He helped scout several players for a Patriots roster that went on to win Super Bowls XXXVI, XXXVIII and XXXIX.

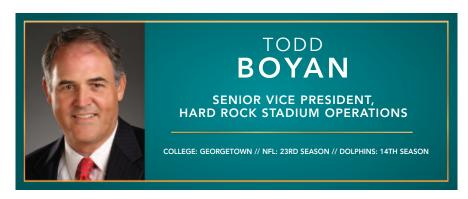
Grier has worked with several of football's most successful coaches and executives throughout his career and that has helped shape his football philosophy. His father, Bobby Grier, is the former vice president of player personnel for the Patriots and recently retired as a senior personnel advisor with the Houston Texans. Chris has also worked with and learned

under Pro Football Hall of Famer Bill Parcells, Patriots Head Coach Bill Belichick, Seattle Seahawks Head Coach Pete Carroll and University of Alabama Head Coach Nick Saban.

Grier attended the University of Massachusetts-Amherst where he majored in journalism and played football for two years before injuries ended his career. He spent his final two years there as an undergraduate assistant.

Chris' brother, Michael, played for the Edmonton Oilers, Washington Capitals, San Jose Sharks and Buffalo Sabres of the National Hockey League. He is currently a scout for the Chicago Blackhawks.

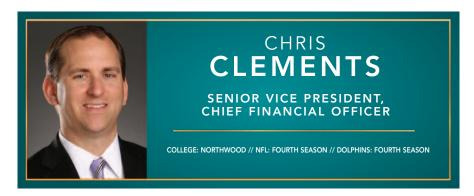
A native of Holliston, Mass., Grier resides in Weston with his wife, Paige, and their two sons, Landon and Jackson.



Todd Boyan is the senior vice president of Hard Rock Stadium operations, responsible for all aspects of the stadium's operations, including engineering, grounds, housekeeping, operations, parking, security and coordinating event logistics with various local, state and federal governmental agencies.

Boyan came to Hard Rock Stadium after nine years as the vice president of operations for the Washington Redskins. Prior to his role with the Redskins, Boyan worked for the Florida Marlins Baseball Club from 1992-1995 in ticketing. He also managed ticket operations for the former Marlins Spring Training site, Space Coast Stadium in Melbourne, when it first opened.

Boyan graduated in 1992 with a bachelor's degree from Georgetown University, where he also played varsity baseball. Boyan and his wife, Christine, live in Plantation with their two children, Rachel and Jack.



Chris Clements is in his fourth season with the Dolphins as senior vice president and chief financial officer. He reports directly to President & Chief Executive Officer Tom Garfinkel and is responsible for the team and Hard Rock Stadium's accounting, payroll, insurance, treasury, business systems, purchasing operations and business analytics, as well as concessions and merchandise.

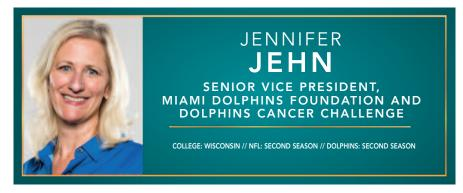
Clements joined the Dolphins after working at IMG Worldwide since 1996 in a variety of senior leadership positions, most recently as senior vice president and business unit chief financial officer of several sports segments in Cleveland.

Clements holds a degree in accounting from Northwood University in Midland, Michigan. In 2015, Clements received the Alumni Achievement Award from his alma mater, the highest honor the university bestows upon an alumnus. He and his wife, Sherry, reside in Parkland with their three children, Riley, Ella and Blaine.



Tery Howard is in her 19th season with the Miami Dolphins as senior vice president and chief technology officer. In her role, Howard is responsible for managing and directing the technology initiatives and strategic direction of information technology at the Miami Dolphins and Hard Rock Stadium. Her primary focus includes converging the technologies and services within infrastructure, telecommunications, business systems and broadcast media to position Hard Rock Stadium and the Miami Dolphins at the forefront of the industry.

Howard joined the Dolphins after 16 years with Carnival Cruise Lines, where she gained experience managing all of Carnival's shipboard technologies. She earned a Bachelor of Science and an MBA from Florida International University, and resides in Miami Beach with her husband Eric and three children, Natalie, Charlie and Monica.



Jennifer Jehn enters her second season as senior vice president of the Miami Dolphins Foundation and the Dolphins Cancer Challenge. In her role, Jehn provides strategic leadership for the foundation and steers it to achieve its full mission and financial objectives.

She joined the Dolphins after serving as the chief executive officer and president of Keep America Beautiful. Prior to joining Keep America Beautiful in 2014, Jehn held several leadership positions with News Corporation, including head of consumer marketing and revenue for the Wall Street Journal and senior vice president of marketing & customer Experiences for the Dow Jones Company. Jehn joined Dow Jones from the New York Post, and previously held executive leadership positions for startup organizations Fortress

Technologies and Liquidmetal Technologies as well as roles with retail chain Caldor, Inc. and R.H. Macy's.

Jehn holds a bachelor's of science degree from the University of Wisconsin.



Jason Jenkins is in his ninth season with the Miami Dolphins and was named senior vice president, communications and community affairs in January 2015. Jenkins oversees the organization's front-facing brands, including media outreach, public relations, digital and social media and community efforts.

Jenkins previously served as the team's vice president of communications, being named to that position in May 2013. Prior to joining the Dolphins, Jenkins worked in the media relations department for the San Francisco 49ers, as well as served as the associate athletic director at Texas Southern University from 1999-2002 and as athletic sales and promotion manager and sports communications assistant at Lehigh University from 1997-99.

A native of Houston, Jenkins earned his bachelor's degree in 1997 in broadcast journalism from Texas Tech University. In 2017, Jenkins was selected by faculty and alumni as an Outstanding Alumni Award winner.

He resides in Coral Springs with his wife, Elizabeth, and their three children, Liya, Aiden and Sloane.



Todd Kline enters his third season with the Miami Dolphins as senior vice president, chief commercial officer. In his role, Kline oversees all sponsorship revenue and activation for the Dolphins.

Kline came to the Dolphins after serving as the senior vice president of partnership and media sales for AEG Global Partnerships. Prior to his time with AEG, Kline served as the senior corporate marketing manager for the NFL Players Association and an account director at GroupM ESP.

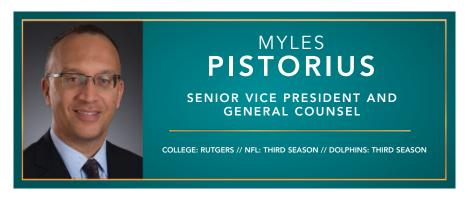
He received his bachelor's degree in business management from the University of Maryland and a master's degree in marketing at Johns Hopkins University.



Longtime Miami Dolphins player and executive Nat Moore is entering his sixth season as senior vice president of special projects and alumni relations, after being named to the position on April 1, 2012. Moore oversees the Dolphins alumni activities and, in an expanded senior advisory role, works closely with Dolphins President & Chief Executive Officer Tom Garfinkel on a variety of special projects.

One of the most celebrated players in Dolphins history, Moore played in Super Bowls XVII and XIX. Establishing a positive reputation on and off the field led Moore to be named the Dolphins' 1984 NFL "Man of the Year," and earned him the 1985 Byron White Humanitarian Award for his service to his team, community and country. In 1987, Dolphins Founder Joe Robbie renamed the Dolphins' community service award to The Nat Moore Community Service Award.

Moore graduated from the University of Florida with a degree in education. He resides in Miami with his wife, Pat.



Myles Pistorius enters his third season with the Miami Dolphins as senior vice president and general counsel. In his role, Pistorius is responsible for oversight of all legal matters related to the Miami Dolphins and Hard Rock Stadium.

Pistorius joined the Dolphins after 15 years at the National Basketball Association where he last served as senior vice president of business affairs & content. Prior to that, Pistorius was senior vice president of legal & business affairs at the NBA.

Pistorius started his legal career as a corporate associate with the law firm of Simpson Thatcher & Bartlett in New York City. He received his juris doctorate from Columbia Law School, and a bachelor's of arts degree with honors in political science from Rutgers University. Pistorius resides in Parkland with his wife, Robin, and their three children.



## SENN

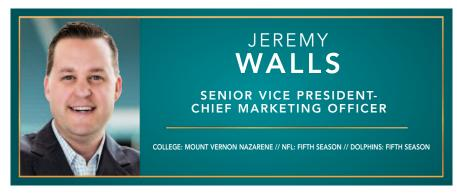
#### SENIOR VICE PRESIDENT, STADIUM RENOVATIONS

COLLEGE: RYERSON // NFL: 12TH SEASON // DOLPHINS: THIRD SEASON

Bill Senn enters his third full season with the Miami Dolphins as senior vice president of stadium renovations. Senn oversees the overall construction development process including ensuring the Dolphins requirements are properly adhered to through contractual commitments with vendors, contractors and consultants.

Prior to his role with the Dolphins, Senn oversaw the upgrades to Lincoln Financial Field for the Philadelphia Eagles. He previously served as senior vice president of infrastructure for the Toronto 2015 Pan and ParaPan Games, owner's representative consultant for the Eagles, as well as with the New York Jets as senior vice president of design & construction participating in the early design and contract stages of MetLife Stadium and overseeing the building of the team's training facility, the Atlantic Health Jets Training Center.

Senn is a graduate of Ryerson University, formerly Ryerson Polytechnical Institute, in Toronto with a Bachelor of Technology degree. He resides in Cooper City with his wife, Laurie.



Jeremy Walls is in his fifth season with the Miami Dolphins and third as the team's senior vice president and chief marketing officer after being named to the position in January 2015. In his role, Walls leads the team's ticket sales and operations, member services, suites, CRM, marketing, brand, creative, video, tour/event space business, in-stadium guest experience and in-game entertainment efforts. He previously served within the organization as the Dolphins chief revenue officer.

Walls previously worked with the San Diego Padres as vice president of ticket sales, service and operations. He also has held roles as the director of team marketing and business operations (TMBO) for the National Basketball Association, director of groups, suites and inside sales for the Arizona Diamondbacks and a group sales manager with the NBA's Phoenix Suns.

Walls has a degree in sports management from Mount Vernon Nazarene University. Walls and his wife, Maile, live in Plantation with their daughter, Kaelin, and son, Kostner.



## COGHILL

VICE PRESIDENT, HUMAN RESOURCES AND PERFORMANCE MANAGEMENT

COLLEGE: INDIANA // NFL: SECOND SEASON // DOLPHINS: SECOND SEASON

Sam Coghill is entering her second season with the Miami Dolphins and first as vice president of human resources and performance management. Reporting directly to Dolphins President & CEO Tom Garfinkel, Coghill leads the department responsible for curating a high-performance culture with heart through talent evaluation and development, as well as establishing processes that incent, measure and drive performance.

Prior to her current role, Coghill drove revenue through corporate partnerships for Chicagobased W Partners, the Chicago Cubs and Atlanta Braves. She also worked in Minor League Baseball, including time with the Buffalo Bison and Indianapolis Indians and the NHL's Atlanta Thrashers.

Coghill is a graduate of Indiana University Bloomington with a degree in kinesiology sport communication. She resides in Parkland with her husband, Jeff Carr, and their two children, Halle and Hunter.



## FORRO

VICE PRESIDENT,
PARTNERSHIP ACTIVATION

COLLEGE: YOUNGSTOWN STATE // NFL: FIFTH SEASON // DOLPHINS: FIFTH SEASON

Nick Forro is entering his fifth season with the Miami Dolphins and first as vice president of partnership activation, reporting directly to Senior Vice President & Chief Commercial Officer Todd Kline. In his new role, Forro is responsible for implementing partnership initiatives, developing activation plans for existing corporate partners, managing an activation and retention staff and overseeing the day-to-day relationships in the Dolphins' client portfolio.

Forro previously served as vice president of ticket sales and service for the Dolphins. Forro has held roles with MLB's New York Yankees and the NBA's Phoenix Suns as director of ticket sales.

Forro earned a bachelor's degree in business administration from Youngstown State University in Ohio. Forro resides in Pembroke Pines with his wife, Erin, and their three children, Carter, Nicholas and Paige.



## BILL **GALANTE**

VICE PRESIDENT, VIP AND GUEST SERVICES

COLLEGE: ST. MARY'S // NFL: 24TH SEASON // DOLPHINS: 24TH SEASON

Bill Galante is in his 24th season with the Miami Dolphins and his second as vice president of guest experience and VIP services. In his role, he oversees the guest experience department, ensuring all visitors coming into Hard Rock Stadium have a seamless and enjoyable experience.

Prior to his current role, Galante served as senior vice president of operations in Davie. Galante spent his first six years in Miami overseeing the stadium's ticket sales, including

serving as vice president of ticket sales and operations.

Galante graduated from St. Mary's University in Winona, Minnesota with a degree in marketing & management. He is a member of the Nova Southeastern University MBA Sport Revenue Generation Advisory Board. Galante is a resident of the city of Ft. Lauderdale.



## DAN MARINO

SPECIAL ADVISOR TO THE PRESIDENT AND CEO

COLLEGE: PITTSBURGH // NFL: 21ST SEASON // DOLPHINS: 21ST SEASON

Dan Marino is entering his fourth season in a front office capacity with the Dolphins after Chairman of the Board and Managing General Partner Stephen Ross named him the team's special advisor on August 24, 2014. In his role, Marino works in a variety of different capacities throughout all facets of the organization.

The most decorated player in team history, Marino spent his entire 17-year playing career with the Dolphins. He played in 242 games (240 starts) and was 4,967-of-8,358 (59.4 percent) passing for 61,361 yards, 420 touchdowns and 252 interceptions for an 86.4 passing efficiency rating.

A native of Pittsburgh, Marino graduated from the University of Pittsburgh with his degree in communications. He received an Honorary Doctorate Degree in broadcast journalism from Pitt in 2008.

Marino and his wife, Claire, have six children, Daniel Charles, Michael Joseph, Joseph Donald, Alexandra Claire, Niki Lin, and Lia, and reside in Weston.

A complete bio of Marino can be found in the Hall of Fame section of the media guide.

### **COACHING STAFF**



## ADAM GASE

**HEAD COACH** 

COLLEGE: MICHIGAN STATE // NFL: 15TH SEASON // DOLPHINS: SECOND SEASON

Adam Gase was named the 12th head coach in Miami Dolphins history on Jan. 9, 2016. In just his first season as an NFL head coach, Gase directed the Dolphins to a 10-6 record and playoff berth, the team's best record and first playoff appearance since 2008.

Miami turned its season around with a six-game winning streak following a 1-4 start. The streak was the team's longest since 2005 and marked just the second time a coach other than Don Shula led the team to six straight regular season wins. From Week 6 through the end of the season, the team was third in the NFL in rushing offense (132.9 yards per game), tied for third in sacks allowed (13), tied for fourth in takeaways (21) and 11th in scoring offense (25.0 points per game).

Halftime adjustments were also key to the team's improvement. The Dolphins finished the 2016 season with a +46 point differential after halftime, which ranked No. 8 in the NFL. The team outscored its opponents by a total of 221-175 after the break, including two overtime wins vs. Cleveland (9/25) and at Buffalo (12/24).

With Gase directing the offense, quarterback Ryan Tannehill posted the most efficient season of his five-year NFL career, despite being lost to a season-ending injury in Week 14. Tannehill completed 261-of-389 passes (67.1 pct.) for 2,995 yards and 19 touchdowns. His 93.5 quarterback rating, 7.7 yards per attempt and 67.1 completion percentage were all career highs. Tannehill completed a 50-plus-yard pass in seven of his 13 games, which tied for the NFL lead. Both Tannehill and quarterback Matt Moore finished first and second in the NFL in highest red zone passer rating (min. six attempts), with Tannehill posting a 119.7 mark and Moore finishing second at 118.8.

Miami found a renewed rushing attack in Gase's first season, led by running back Jay Ajayi. Despite not starting until Week 5, Ajayi totaled 261 carries for 1,272 yards (4.9 avg.) and eight touchdowns. His 1,272 rushing yards were third-best in Dolphins history and he rushed for more than 200 yards in three different games. In just the 2016 season alone, Ajayi now holds three of the team's top six single-game rushing performances and became one of just four players in NFL history to rush for 200 yards in three-or-more games in the same season. Ajayi's 1,085-yard improvement from the 2015 season was the largest of any NFL player in 2016 and he led the NFL with 1,155 rushing yards from Week 6 through the end of the season.

Wide receiver Jarvis Landry also had a great first year under Gase. Landry caught 94 passes for 1,136 yards (12.1 avg.). He and Ajayi marked the second time a Dolphins team had produced a 1,000-yard rusher and 1,000-yard receiver in the same season.

In 2015, Gase was the offensive coordinator for the Chicago Bears. Under Gase, the Bears implemented a balanced offensive attack that improved the team's rushing totals from No. 27 in the season before Gase arrived in Chicago to No. 11 in 2015, as the unit averaged 25.6 more rushing yards per game. Bears quarterback Jay Cutler finished the 2015 season with the highest passer rating (92.3) of his career. Cutler also threw seven fewer interceptions than the previous season and his interception rate of 2.3 percent was the best showing of his career for a season where he played at least 12 games. In addition, Cutler's yards per attempt increased by 0.8, the second-largest one-year increase in his career.

Prior to joining the Bears, Gase spent six seasons (2009-14) with the Denver Broncos, during which the team compiled a 58-38 (.604) regular-season record, won four AFC West titles, three playoff games and an AFC Championship, including a trip to Super Bowl XLVIII.

While Gase was the Denver Broncos' offensive coordinator in 2013 and 2014, the Broncos led the NFL in scoring offense (34.0 points per game), total offense (430.1 yards per game) and passing offense (315.8 yards per game). During his two seasons as coordinator, seven players from the Broncos offense were named to the Pro Bowl: running back C.J. Anderson (2014), tackle Ryan Clady (2014), quarterback Peyton Manning (2013-14), wide receiver Emmanuel Sanders (2014), wide receiver Demaryius Thomas (2013-14) and guard Louis Vasquez (2013).

In 2014, the Broncos finished 12-4, winning the AFC West and earning a bye in the first round of the playoffs. Gase helped Denver finish second in scoring, averaging 30.1 points per contest. Manning continued his excellence, completing 66.2 percent of his passes and passing for 4,727 yards and 39 touchdowns. He set the NFL's career passing touchdown record on Oct. 19, 2014 against San Francisco. Demaryius Thomas broke the franchise's single-season receiving record with 1,619 receiving yards. He finished the year with 111 receptions, second in the league and a career high. Wide receiver Emmanuel Sanders also set career highs in both receptions (101) and receiving yards (1,404), ranking No. 5 in the NFL in both categories. Running back C.J. Anderson, who entered the 2014 season with just seven career carries, was instrumental in helping Denver finish the season strong. In the final seven games of the regular season, Anderson carried the ball 140 times for 648 yards (4.6 avg.) and eight touchdowns as the Broncos won five of their last seven contests. He became the first Denver running back since 2004 to rush for 150-plus yards in consecutive games.

In 2013, Gase's first as offensive coordinator, the Broncos set NFL records in both points (606) and touchdowns (76) and Denver's scoring output increased by 7.8 points per game. The Broncos totaled 59.4 yards per game more than they did in 2012 and led the NFL with 5,444 passing yards and 55 passing touchdowns. The explosive offense helped Denver finish the regular season 13-3, winning the AFC West and earning the top seed in the AFC playoffs,

where the Broncos won the conference title and played in Super Bowl XLVIII.

In addition to setting NFL team records, Gase also helped Manning have the most prolific season of any quarterback in NFL history. Manning's 5,477 passing yards and 55 passing touchdowns were both NFL records that still stand today. Manning earned his fifth NFL MVP award and also was honored as the Maxwell Club Player of the Year and AP Offensive Player of the Year.

In total, the Broncos set or tied 12 NFL offense and scoring records in the 2013 season with Gase as offensive coordinator: points (606), touchdowns (76), players with 10 or more touchdowns (5), passing first downs (293), games with 50-plus points (3), points in the second half (318), individual passing yards (Manning, 5,477), individual passing touchdowns (Manning, 55), most four-touchdown passing games (Manning, 9), most two-touchdown passing games (Manning, 15), most 400-yard passing games (Peyton Manning, 4) and most 90-plus passer rating games (Manning, 15).

The 2013 Broncos were one of just four teams in the past five seasons (2011-15) to have two 1,000-yard receivers and a 1,000-yard rusher. Wide receiver Demaryius Thomas was fourth in the NFL with 1,430 receiving yards, while fellow receiver Eric Decker ranked No. 9 with 1,288. Running back Knowshon Moreno rushed for 1,038 yards and 10 touchdowns. Denver became the only team in NFL history to have four players catch 10 or more touchdown passes in the same season. Demaryius Thomas led the way with 14 touchdown grabs, tight end Julius Thomas was second with 12, Decker finished with 11 and wide receiver

Wes Welker totaled 10 touchdown receptions.

Gase served as Denver's quarterbacks coach from 2011-12. Manning joined the team in 2012 following 14 seasons with the Indianapolis Colts, including a 2011 campaign that he missed due to injury. With Gase as his position coach in 2012, Manning was wildly successful, finishing second in the league in passer rating (105.8), third in passing touchdowns (37) and sixth in passing yards (4,659). He earned the AP NFL Comeback Player of the Year award and was runner-up for NFL MVP. The Broncos won the AFC West with a 13-3 mark and finished the season on an 11-game winning streak. The team's passing offense was fifth in the NFL (283.4 yards per game) and the club finished second in scoring (30.1 points per game) and fourth in total offense (397.9 yards per game).

In 2011, Gase worked with quarterbacks Kyle Orton and Tim Tebow, helping lead the Broncos to the AFC West crown and a Wild Card playoff victory. Tebow rushed for 660 yards, the most by a quarterback in franchise history and 12th-most by an NFL quarterback ever. He

also rushed for six touchdowns.

Gase joined the Broncos in 2009 as the wide receivers coach, a position he held for two seasons

In 2010, he helped wide receiver Brandon Lloyd earn a Pro Bowl invitation after he led the league in receiving with 1,448 yards and 11 touchdowns. It was the first time a Broncos player had ever led the league in receiving yards. The 1,448 yards were 482 more than Lloyd

recorded in any other season throughout his 11-year NFL career. He joined Brett Perriman (Detroit, 1995) as the only two players in NFL history to record their first 1,400-yard campaign in their eighth season or later.

Gase coached another Pro Bowl wide receiver in 2009 when Brandon Marshall caught 101 passes for 1,120 yards (11.1 avg.) and 10 touchdowns. The 101 receptions were the fourth-highest mark in the league and the Pro Bowl selection was Marshall's second of his young career. Marshall set a single-game NFL record with 21 receptions against Indianapolis on Dec. 13, 2009.

Gase spent the 2008 season as an offensive assistant for the San Francisco 49ers.

Prior to San Francisco, Gase held several roles for five seasons (2003-07) with the Detroit Lions. He coached the Lions' quarterbacks in 2007, working with quarterback Jon Kitna in one of the finest seasons of his career. Kitna passed for 4,068 yards, the second-most in his 14-year NFL career, and 18 touchdowns. His 4,068 passing yards ranked No. 6 in the NFL and he finished fifth with 355 completions.

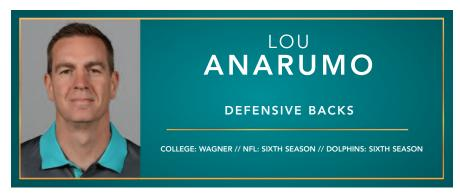
Gase was an offensive quality control coach for the Lions in 2006. He began his NFL career as a scouting/coaching assistant for the Lions, a role he held from 2003 to 2005.

Gase began his coaching career as a defensive graduate assistant at LSU in 2000. He spent the following two seasons on the recruiting staff for Head Coach Nick Saban, winning a Southeastern Conference championship in 2001 and helping recruit a group of players that won the BCS National Championship in 2003.

He and his wife, Jennifer, have a daughter, McKenzie, and two sons, A.J. and Wyatt.

### ADAM GASE'S COACHING CAREER

2000-02 Louisiana State - Graduate Assistant (2000) Recruiting Assistant (2001-02) 2003-07 Detroit Lions - Scouting/Coaching Assistant (2003-05) Offensive Quality Control (2006) Quarterbacks Coach (2007) 2008 San Francisco 49ers - Offensive Assistant 2009-14 Denver Broncos - Wide Receivers Coach (2009-10) Quarterbacks Coach (2011-12) Offensive Coordinator (2013-14) Chicago Bears - Offensive Coordinator 2015 2016-present Miami Dolphins - Head Coach



Lou Anarumo enters his sixth season with the Dolphins after being named defensive backs coach on Feb. 4, 2012.

In 2016, Anarumo helped the Dolphins have their best season since 2008, winning 10 games and reaching the playoffs for the first time in eight years. He helped the Dolphins string together seven straight games with a takeaway from Week 9 to Week 15, totaling 19 turnovers, the most in a seven-game span since 2004. Miami won nine of its final 11 games and during that span, Anarumo helped the passing defense rank No. 15 in the NFL (238.5 passing yards allowed per game) and force 21 turnovers, which tied for fourth in the league. Cornerback Tony Lippett led the team and tied for 11th in the NFL with four interceptions in just his second NFL season despite playing wide receiver in college.

Anarumo entered the 2015 season coaching defensive backs and was named defensive coordinator on Oct. 8. Under Anarumo's direction, cornerback Brent Grimes and safety Reshad Jones were selected to the Pro Bowl, marking the first time since the 2003 season that Miami had two members of their secondary participate in the Pro Bowl in the same season.

In 2014, Anarumo led a secondary that allowed only 222.3 passing yards per game, good for sixth-best in the NFL and the third-straight season of improvement in this category. His group scored three defensive touchdowns (cornerback Cortland Finnegan on a fumble return at Oakland and safety Louis Delmas and Grimes on interception returns at Jacksonville), marking the first season since 2003 when the Dolphins had three different players score defensive touchdowns. Grimes recorded a team-leading five interceptions en route to his second Pro Bowl in as many years since joining the team. Jones was one of three players in the NFL in 2014 to record 70 or more tackles, one sack and three interceptions.

In 2013, Anarumo guided a secondary that saw marked improvement in his second season at the helm, going from being ranked 27th in the NFL in passing yards allowed per game in 2012 to being ranked 16th in 2013. The defense also nearly doubled its interception output, from 10 in 2012 to 18 in 2013. Further, the defense allowed only four touchdown passes to receivers all season and the team's 35 touchdown passes allowed over the 2012-13 seasons were the second-fewest in the NFL to the Seattle Seahawks. The unit was fifth in the NFL in passer rating against, limiting opponents to a 77.3 rating. The defensive backfield was highlighted by the play of Grimes, who earned a Pro Bowl trip after tying for the team lead with four interceptions and pacing the unit with 17 passes defensed.

In Anarumo's first season with the Dolphins in 2012, he coached a secondary which started five different players at cornerback during the season (Nolan Carroll, Richard Marshall, Dimitri Patterson, Sean Smith and Jimmy Wilson). In addition, safeties Chris Clemons and Jones both had the best seasons of their NFL career to date. Starting all 16 games, Clemons set a career high with 96 tackles (69 solo), while Jones recorded 95 tackles (74 solo), one sack, two forced fumbles and four interceptions.

Anarumo joined the Dolphins after spending eight seasons (2004-11) as defensive backs coach at Purdue University. With four new starters in 2010, the Boilermakers' secondary featured true freshman cornerback Ricardo Allen, who finished with three interceptions, returning two of them for touchdowns and led the Big Ten in interception return yardage en route to earning freshman All-America honors. Cornerbacks Brandon King and David Pender were named second team All-Big Ten in 2009, while safety Torri Williams was an honorable mention selection. Pender finished his career ranked tied for second in school history with 33 pass breakups. From 2005 to 2006, the Boilermakers rebuilt their secondary and improved from 287.3 passing yards allowed per game to 241.2 yards. In 2008, they ranked No. 3 overall in the Big Ten, surrendering just 183.2 yards per game. That figure dropped to 152.5 yards in conference games and was tops in the Big Ten. Safety Bernard Pollard was selected by the Kansas City Chiefs in the second round (54th overall pick) of the 2006 NFL draft, becoming the highest-drafted Purdue defensive player since linebacker Fred Strickland (47th overall) by the Los Angeles Rams in 1988.

Anarumo came to the Boilermakers from Marshall, where he coached the defensive backs from 2001-03. He also served as special teams coordinator in 2003. The Thundering Herd ranked No. 10 in the nation in passing defense in 2003, allowing 177.4 yards per game. They were sixth in 2002 at 161.5 yards after ranking No. 37 in 2001 at 198.7 yards. Marshall compiled a 30-8 record over the three seasons and won the GMAC Bowl in 2001 and 2002. Strong safety Chris Crocker was a third-round selection of the Cleveland Browns in the 2003 draft.

Prior to his stint at Marshall, Anarumo was assistant head coach at Harvard from 1995-2000, working with the defensive backs and coordinating the special teams. During his tenure, he helped build a pass defense regarded among the finest in the Ivy League. The Crimson led the league in pass efficiency defense in 1999 and ranked No. 2 in interceptions in 2000.

From 1992-94, Anarumo was defensive coordinator and defensive backs coach at the U.S. Merchant Marine Academy in Kings Point, New York. He also served as the admissions liaison to the athletics department.

Anarumo was a graduate assistant coach at Syracuse during the 1990-91 seasons. He was assistant defensive backs coach under Phil Elmassian – whom Anarumo replaced on the Boilermaker staff – and was responsible for film breakdown and organization of the scout teams.

From January to June 1990, Anarumo was a part-time running backs coach at Wagner College. He filled that same role at the United States Merchant Marine Academy from September 1989 to January 1990.

A native of Staten Island, N.Y., Anarumo earned his B.S. degree in special education from Wagner in 1990. While in college, he served as head junior varsity coach at Susan Wagner High School in Staten Island, N.Y.

Anarumo and his wife, Fran, have three children: Madison, Louis and Christopher. His last name is pronounced aahn-UH-room-oh.

### LOU ANARUMO'S COACHING CAREER

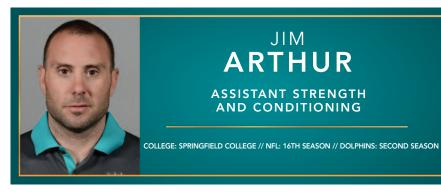
1989-90 United States Merchant Marine Academy - Part Time Running Backs Coach

1990 Wagner College - Part Time Running Backs Coach 1990-91 Syracuse University - Graduate Assistant Coach

1992-94

United States Merchant Marine Academy – Defensive Coordinator/Defensive Backs
Harvard University – Assistant Head Coach
Marshall University – Defensive Backs Coach 1995-2000 2001-03 Purdue University – Defensive Backs Coach 2004-2011 2012-present Miami Dolphins – Defensive Backs Coach (2012-)

Defensive Coordinator (2015)



Jim Arthur enters his 16th NFL season and second with the Miami Dolphins after he was named assistant strength and conditioning coach on Jan. 25, 2016. In his first season with the team, Arthur helped the Dolphins win 10 games and earn their first playoff berth since 2008.

Arthur worked 11 seasons (2005-15) with the strength and conditioning staff of the Chicago Bears, including seven as the team's strength and conditioning coach (2008-14). During his tenure, the Bears won the NFC in 2006 and advanced to the NFC Championship

Prior to Chicago, Arthur spent three years as a strength and conditioning assistant with the Buffalo Bills, where he first worked with his mentor, Rusty Jones. He also interned at Louisiana Tech during the summer of 2001 and at Boston College while finishing his master's degree in 2002.

Arthur began his coaching career at his alma mater, Springfield College, working as a student assistant until his graduation in 2000. He was also a graduate assistant for two seasons, where he earned his master's degree in applied exercise science in 2002.

A native of Cheshire, Conn., Arthur and his wife, Kendra, have a son, Rhett.

#### JIM ARTHUR'S COACHING CAREER

2000-01 Springfield College - Graduate Assistant

2002-04 Buffalo Bills - Strength and Conditioning Assistant Coach 2005-15

Chicago Bears – Assistant Strength and Conditioning Coach (2005-07; 2015) Strength and Conditioning Coach (2008-14)

2016-present Miami Dolphins – Assistant Strength and Conditioning Coach

#### STOFA TWICE TRADED BY DOLPHINS

The only player for whom the Dolphins received trade value twice is QB John Stofa. Stofa, who joined Miami as a free agent in 1966, was traded on December 26, 1967, to Cincinnati for first- and second-round draft choices in 1968. He re-joined the Dolphins as a free agent in 1969 and was traded on November 23, 1971, to Denver for a seventh-round pick in 1972.



## DANNY **BARRETT**

**RUNNING BACKS** 

COLLEGE: CINCINNATI // NFL: SECOND SEASON // DOLPHINS: SECOND SEASON

Danny Barrett enters his second season with the Miami Dolphins after he was named running backs coach on Jan. 25, 2016.

In his first season with the team, Barrett helped running back Jay Ajayi produce the biggest turnaround by any NFL running back from the 2015 season. Ajayi rushed for 1,272 yards in 2016, the third-most in a single season in Dolphins history, and 1,085 more than his 2015 total, which was the biggest improvement by any NFL running back. Ajayi became one of just four NFL players to ever post three 200-yard games in the same season and now holds three of the team's top six all-time single game rushing marks. Ajayi also became just the fourth NFL player to rush for 200 yards in back-to-back games after he ran did so in Week 6 vs. Pittsburgh and Week 7 vs. Buffalo. During Miami's 9-2 finish to the season, Ajayi rushed for 1,155 yards, leading the NFL during that span. Ajayi was also named to his first Pro Bowl.

Prior to Miami, Barrett spent five seasons at Central Florida, where he was named the school's interim head coach on Oct. 25, 2015 and directed the Knights for their final four games. He also coached the team's quarterbacks.

From 2011-14, Barrett was the running backs coach at UCF and helped the Knights reach unforeseen heights. In 2014, Barrett coached William Stanback, a first-team All-American Athletic Conference selection, and helped UCF win the AAC for the second-consecutive season. Barrett mentored two All-AAC backs in 2013 as Storm Johnson was named to the league's first team and Stanback earned second-team honors. Johnson rushed for 1,139 yards with 14 touchdowns and became just the eighth player in school history to top 1,000 rushing yards. Johnson was picked in the seventh round (222nd overall) by the Jacksonville Jaguars in the 2014 NFL draft. The 2013 Knights won a school-record 12 games and went a perfect 8-0 in AAC play, winning the Fiesta Bowl for the first BCS bowl victory in program history. Barrett's star pupil in 2012 was Latavius Murray, who earned All-Conference USA first-team honors with 1,106 rushing yards. Murray was drafted by the Oakland Raiders in the sixth round (181st overall) of the 2013 NFL draft and earned Pro Football Writers Association All-AFC honors in 2015 after he rushed for 1,066 yards. In Barrett's first season at UCF in 2011, the Knights rushed for 168.9 yards per game, the third-highest mark since the school joined the FBS in 1996.

Barrett spent the 2010 season as the quarterbacks coach at Bethune-Cookman, where he helped the Wildcats to a 10-2 record. B-CU won a share of the Mid-Eastern Athletic Conference and the FCS playoffs.

At the University of Buffalo (2007-09), Barrett served as assistant head coach and quarterbacks coach. In 2008, the Bulls won their first Mid-American Conference championship and played in the school's first bowl game, the International Bowl.

Barrett was the head coach and assistant general manager of the CFL's Saskatchewan Roughriders for seven seasons (2000-06). During his tenure, Barrett's teams advanced to the playoffs five consecutive times (2002-06) and reached the West Division final on three occasions.

Barrett began his coaching career in the CFL. He spent two seasons with the BC Lions as wide receivers coach (1999) and assistant offensive coordinator/quarterbacks coach (1998). He also coached quarterbacks for one season with the Calgary Stampeders (1997). In Calgary, he was the position coach for Jeff Garcia, who went on to earn four Pro Bowl appearances with the San Francisco 49ers and Tampa Bay Buccaneers.

Barrett played quarterback for 15 years in the CFL, totaling 23,419 career-passing yards for Calgary, the Toronto Argonauts, BC and the Ottawa Rough Riders. He twice quarterbacked on teams that played in the Grey Cup finals in 1987 (Toronto) and 1991 (Calgary).

A native of Boynton Beach, Florida, Barrett earned his bachelor's degree from Cincinnati, where he earned honorable mention All-America honors at quarterback.

### **DANNY BARRETT'S COACHING CAREER**

1997 Calgary Stampeders – Quarterbacks Coach 1998-99 BC Lions – Assistant Offensive Coordinator/Quarterbacks (1998)

Wide Receivers Coach (1999)

2000-06 Saskatchewan Roughriders – Head Coach

2007-09 University of Buffalo – Assistant Head Coach/Quarterbacks Coach

2010 Bethune-Cookman – Quarterbacks Coach

2011-15 Central Florida – Running Backs Coach (2011-14)

Quarterbacks Coach (2015) Interim Head Coach (2015)

2016-present Miami Dolphins - Running Backs Coach



## CHARLIE BULLEN

#### **ASSISTANT LINEBACKERS**

COLLEGE: IOWA // NFL: SIXTH SEASON // DOLPHINS: SIXTH SEASON

Charlie Bullen enters his sixth season with the Dolphins and second as the team's assistant linebackers coach, having been named to the position on Jan. 25, 2016. Bullen originally joined the organization as the team's defensive assistant on Feb. 10, 2012. He also served three seasons as the team's assistant defensive line coach (2013-15).

In his first season as assistant linebackers coach, Bullen helped linebacker Kiko Alonso become on the AFC's leading tacklers. Alonso's 115 total stops (69 solo) were ninth in the conference and led the team. Alonso also had a game-winning interception return for a touchdown in Week 10 at San Diego to give the Dolphins a 31-24 lead with 1:01 to play, the latest interception return for a touchdown to win a game for the Dolphins since at least 1991. Alonso also became the first Dolphins linebacker since at least 1993 to intercept a pass and recover a fumble in the same game in Week 12 vs. San Francisco.

Bullen was part of a defensive staff that helped the Dolphins finish fourth in the NFL in third-down conversion percentage (36.2 pct.) in 2016. Miami won nine of its final 11 games, posting 11 takeaways which tied for fourth in the NFL during that span. The timely stops and takeaways helped the Dolphins finish 10-6 and earn a playoff berth for the first time since 2008.

As a defensive line assistant from 2013-15, Bullen helped defensive ends Cameron Wake (27.0) and Olivier Vernon (25.5) both rank among the NFL's top 20 players in total sacks during that period. Miami was the only NFL team to have two players among the top 20 in sacks in those three seasons. As a team, the Dolphins ranked in the top half of the NFL with 154 sacks in the four seasons that Bullen worked with the defensive line.

In 2015, Bullen helped Wake join Julius Peppers as the only two players in the NFL to total seven-plus sacks in each of the past six seasons. Wake accomplished the feat despite playing in just seven games due to injury. Wake also totaled four sacks in the win at Tennessee (10/18), tying for the fifth-most sacks in a single game in team history. Miami joined Chicago, New England and Philadelphia as one of just four teams in the NFL to have three players record at least six sacks in the 2015 campaign (Vernon, 7.5; Wake, 7.0; Ndamukong Suh, 6.0).

Bullen assisted with a defensive line that accounted for 30.5 of the team's 39 sacks in 2014. Leading the pass rush was defensive end Cameron Wake, who finished the season with 11.5 sacks and earned his fourth trip to the Pro Bowl. Along with Wake, fellow defensive end Olivier Vernon added 6.5 sacks, bringing his career total to 21.5 sacks, tied for the second-most sacks by a player in their first three NFL seasons with the Dolphins.

In 2013, Bullen helped guide a unit that contributed 34 of the defense's 42 sacks which was the third-consecutive season that the defense had recorded 40-plus sacks and marked the first time in team history the team had accomplished this feat in three straight seasons. Additionally, the Dolphins were one of only four NFL teams to record 40 or more sacks in each of the 2011-13 seasons. Wake earned his third Pro Bowl nod in 2013 with 8.5 sacks and Vernon notched a team-high 11.5 sacks.

Bullen assisted a defense that finished seventh in the NFL and third in the AFC in points allowed per game (19.8) in 2012. The defense's 42.6 percent of red zone touchdowns allowed was the lowest figure in the NFL. Bullen spent a lot of time helping the defensive line, which featured two players who were selected to the Pro Bowl, Wake and Randy Starks. Wake ranked No. 3 in the AFC and No. 4 in the NFL with 15 sacks and that total also tied for the sixth-highest single-season sack total in Dolphins history.

Prior to Miami, Bullen spent the 2009-11 seasons as a graduate assistant coach working with the defense at the University of Iowa. Bullen also served as a student assistant for two seasons (2007-08), working with the Hawkeye quarterbacks while completing work towards his bachelor's degree.

Bullen served as a volunteer assistant coach at Iowa City High School in 2006, working with the quarterbacks.

Prior to attending Iowa, Bullen played quarterback at Harper College in Palatine, Illinois. Bullen earned his bachelor's degree in finance in 2008 and a master's degree in sports management from the University of Iowa in 2011.

Bullen, along with the Dolphins' defensive linemen, participated in the "All-Community Team" program under the group name "First Line of Defense." As part of the program, Bullen and the defensive line purchased tickets, food vouchers, T-shirts and parking to each of the team's regular season home games and donated them to a charitable organization.

A member of the American Football Coaches Association, Bullen is a native of Palatine, Illinois. He and his wife, Megan, have a daughter, Elle, and reside in Davie.

### CHARLIE BULLEN'S COACHING CAREER

2007-11 University of Iowa – Student Assistant (2007-08)
 Graduate Assistant Coach (2009-11)

 2012-present Miami Dolphins – Defensive Assistant Coach (2012)
 Assistant Defensive Line Coach (2013-15)

Assistant Linebackers Coach (2016-)



## BURKE

**DEFENSIVE COORDINATOR** 

COLLEGE: DARTMOUTH // NFL: 14TH SEASON // DOLPHINS: SECOND SEASON

Matt Burke enters his second season with the Miami Dolphins and first as defensive coordinator after he was promoted on Jan. 12, 2017. Burke originally joined the staff as linebackers coach on Jan. 12, 2016.

In Burke's first season with Miami, he helped the Dolphins to their most successful season since 2008, posting 10 wins and earning a playoff berth. He helped linebacker Kiko Alonso lead the team and finish ninth in the AFC with 115 tackles (69 solo). Alonso made several critical plays, including a game-winning 60-yard interception return at San Diego with 1:01 remaining. It was the latest game-winning interception return by the Dolphins since at least 1991. Alonso also became the first Dolphins linebacker since at least 1993 to intercept a pass and recover a fumble in the same game in Week 12 vs. San Francisco.

With Burke overseeing the linebackers, the Dolphins won six consecutive games to bounce back after a 1-4 start. The six-game winning streak was the team's longest since 2005. In Miami's final 11 games, the team went 9-2 and a big part of its success was an opportunistic defense. Burke helped the team generate 21 turnovers during those 11 games, tied for fourth in the NFL during that span.

Prior to Miami, Burke spent the previous seven years as an NFL linebackers coach, working with the position group in Cincinnati (2014-15) and Detroit (2009-13). He also spent five years with the Tennessee Titans, where he served as an administrative assistant (2004-05) and defensive assistant/quality control coach (2006-08).

In 2015, the Bengals had the second-best scoring defense (17.4 points per game) in the NFL. The defense forced 28 turnovers, tied for sixth in the league.

Linebacker Vincent Rey posted the two most productive seasons of his career under Burke. In 2015, Rey made 95 stops (62 solo), one sack, one interception and five passes defensed. Thrust into a starting role due to injuries in 2014, Rey totaled a team-high 121 tackles (61 solo) and five passes defensed that season.

The Bengals missed middle linebacker Rey Maualuga during the first half of the 2014 season, but once he returned during the final seven games of the season, Cincinnati surrendered just 82.0 rushing yards per contest, the second-best mark in the NFL.

Burke came to Cincinnati from the Lions, where he spent five seasons as the linebackers coach. In 2013, he helped lead a Lions defense that ranked No. 6 in the NFL against the run. Linebacker DeAndre Levy was tied for second in the NFL in interceptions (6), becoming only the third linebacker in Lions history with six-plus interceptions and the first since 1958. The Lions held opponents to 30.3 percent on third downs, the lowest conversion rate in the league, and were second in red-zone touchdown percentage (38.1) in 2013. The defense went 37 straight quarters without allowing a rushing touchdown, breaking a club record from 1934. The Lions became the first NFL team since 1933 to allow 62 or fewer rushing yards in six consecutive games without allowing a rushing touchdown. In 2011, Detroit won 10 games and earned a playoff berth for the first time since 1999.

and earned a playoff berth for the first time since 1999.

Burke spent five years with the Tennessee Titans as an administrative assistant and defensive assistant. He worked primarily with linebackers in 2008 when the Titans posted a 13-3 mark, the best record in the NFL and tied for the winningest season in franchise history. Burke also spent time coaching at Harvard (2003), Boston College (2002-03) and Bridgton Academy (1998-99) in Maine.

A native of Hudson, Massachusetts, Burke played safety at Dartmouth. He was part of an undefeated lvy League championship team in 1996.

#### MATT BURKE'S COACHING CAREER

1998-99 Bridgton Academy (North Bridgton, Maine) – Secondary Coach

**2000-02** Boston College – Graduate Assistant

2003 Harvard – Assistant Secondary/Cornerbacks Coach
 2004-08 Tennessee Titans – Administrative Assistant (2004-05)

Defensive Assistant/Quality Control Coach (2006-08)

2009-13Detroit Lions – Linebackers Coach2014-15Cincinnati Bengals – Linebackers Coach2016-presentMiami Dolphins – Linebackers Coach (2016)

Miami Dolphins – Linebackers Coach (2016)

Defensive Coordinator (2017-)

#### **DOLPHINS POST THREE PLAYOFF SHUTOUTS**

Since the 1970 merger of the American and National Football Leagues, the Miami Dolphins have recorded three of the eight shutouts registered by AFC teams in the playoffs. The Dolphins recorded a 31-0 win over the San Diego Chargers on January 10, 1993, a 14-0 win over the N.Y. Jets on January 23, 1983, and a 21-0 win over the Baltimore Colts on January 2, 1972. The only other AFC playoff shutouts were by the Kansas City Chiefs (30-0 over the Houston Texans on January 9, 2016), the New York Jets (41-0 over the Indianapolis Colts on January 4, 2003), the Oakland Raiders (27-0 over the Dolphins on January 6, 2001), the San Diego Chargers (17-0 over the Kansas City Chiefs on January 2, 1993) and the Baltimore Colts (17-0 over the Cincinnati Bengals on December 26, 1970).



## FRANK BUSH

## ASSISTANT HEAD COACH/

COLLEGE: NORTH CAROLINA ST. // NFL: 34TH SEASON // DOLPHINS: FIRST SEASON

Frank Bush is in his first season with the Miami Dolphins after he was named assistant head coach/linebackers on Jan. 19, 2017.

Bush has 33 total years of NFL experience including 26 years as a coach, five years as a scout and two years as a player. During that time, he spent two years as a defensive coordinator (Houston; 2009-10) and one season as an assistant head coach (Arizona; 2006) while he has primarily focused on the linebacker unit, the same position he played in college and the NFL.

Bush spent the past four years (2013-16) as the linebackers coach for the St. Louis/Los Angeles Rams. He helped groom the team's leading tackler in three of his four seasons with the Rams. In 2013, Bush guided a unit that had three of its six players in their first NFL season. Rookie Alec Ogletree led the team with 119 tackles (95 solo). His six forced fumbles was tied for third in the NFL.

In 2011-12, Bush coached the linebackers for Tennessee. Prior to that, he spent four seasons (2007-10) with the Houston Texans, including two (2009-10) as defensive coordinator.

As defensive coordinator, Bush helped the Texans establish new franchise lows for fewest points allowed per game (20.8) and yards allowed per game (324.9). In both 2009 and 2010, Houston allowed the two lowest rushing yardage totals up in their franchise's history. Additionally, linebacker Brian Cushing earned Defensive Rookie of the Year honors in 2009.

Bush was the linebackers coach (2004-05) and assistant head coach/linebackers (2006) in Arizona and helped the team make a significant defensive turnaround. In 2003, the year before his arrival, the Cardinals ranked No. 26 in defense but improved to No. 12 in his first season (2004) and No. 8 in his second (2005).

Prior to Arizona, Bush spent nine seasons (1995-2003) with the Denver Broncos in a variety of coaching roles and earned two Super Bowl Rings (XXXII and XXXIII). On the 1998 championship team, the top three leading tackles (John Mobley, Glenn Cadrez and Bill Romanowski) were all linebackers – the position he coached.

Bush's first coaching job came with the Houston Oilers from 1992-94 where he coached linebackers.

Prior to his coaching career, Bush served five seasons (1987-91) as a college scout for the Oilers. He was a fifth-round pick (133rd overall) by Houston in the 1985 NFL draft and played two seasons (1985-86) at linebacker before his career was cut short due to injury. He earned all-rookie honors in 1985.

A native of Athens, Georgia, Bush was a three-year starter at North Carolina State. He and his wife, Stephanie, reside in Fort Lauderdale.

### FRANK BUSH'S COACHING CAREER

1992-94	Houston Oilers – Linebackers (1992)
	Defensive Quality Control/Linebackers (1993-94)
1995-2003	Denver Broncos – Linebackers (1995-99)
.,,,,,,,,,,,,,,,,,,,,,,,,,,,,,,,,,,,,,,	Secondary/Nickel (2000)
	Special Teams (2001-03)
2004-06	Arizona Cardinals – Linebackers (2004-05)
	Assistant Head Coach/Linebackers (2006)
2007-10	Houston Texans – Senior Defensive Assistant (2007-08)
	Defensive Coordinator (2009-10)
2011-12	Tennessee Titans – Linebackers
2013-16	
	St. Louis/Los Angeles Rams – Linebackers
2017-present	Miami Dolphins – Assistant Head Coach/Linebackers



## ANDRE CARTER

**ASSISTANT DEFENSIVE LINE** 

COLLEGE: CALIFORNIA // NFL: 14TH SEASON // DOLPHINS: FIRST SEASON

Andre Carter is in his first season with the Miami Dolphins after he was named assistant defensive line coach on Feb. 10, 2017.

Carter was a Bill Walsh NFL Diversity Coaching Fellowship participant with San Francisco in 2016. He began his coaching career in 2015 as a graduate student assistant at his alma mater, California.

Prior to coaching, Carter played 13 seasons in the NFL as a defensive end, totaling 184 games played with 147 starts for San Francisco (2001-05), Washington (2006-10), New England (2011, 2013) and Oakland (2012). He recorded career totals of 517 tackles (388 solo), 80.5 sacks, 18 forced fumbles and four fumble recoveries.

In 2011, Carter earned All-AFC honors and was selected to the Pro Bowl after he recorded 10 sacks and two forced fumbles. His most productive season came in 2002 when he totaled 54 tackles (45 solo) and a career-high 12.5 sacks for San Francisco. Carter was a first-round pick (seventh overall) by San Francisco in the 2001 NFL draft.

Carter had an illustrious collegiate career at California where he was a unanimous All-American selection as a senior in 2000. He was named first-team All-Pac-10 twice (1999-2000) and won the Morris Trophy in 2000, awarded to the Pac-10's top defensive lineman.

Carter earned his bachelor's degree in American studies. His father, Rubin Carter, played at the University of Miami and had a 12-year NFL career as a defensive lineman with Denver (1975-86).

He and his wife, Bethany, have two children, Aysha and Quincy.

#### ANDRE CARTER'S COACHING CAREER

2015 California – Graduate Student Assistant 2017-present Miami Dolphins – Assistant Defensive Line



Clyde Christensen is in his second season with the Miami Dolphins after he was named offensive coordinator on Jan. 20, 2016.

In Christensen's first season with the Dolphins, he helped the team to its most successful season since 2008, winning 10 games and earning a playoff berth. The team saw the emergence of running back Jay Ajayi, continued success by wide receiver Jarvis Landry and a career year for quarterback Ryan Tannehill. The Dolphins won nine of their final 11 games. During that span, Miami was third in the NFL in rushing (132.9 yards per game) and allowed just 13 sacks, tied for third-best in the league.

Ajayi took the league by storm, totaling 261 carries for 1,272 yards (4.9 avg.), the thirdhighest single-season rushing total in Dolphins history. Despite not starting until Week 5, Ajayi posted a 1,085-yard improvement from 2015, the largest year-to-year gain by an NFL player in 2016. Ajayi became the fourth player in NFL history to have at least three 200-yard rushing performances in the same season and two of them came in back-to-back games. In just the 2016 season alone, Ajayi posted three of the team's top six single-game rushing efforts. He was also named to his first Pro Bowl.

Landry continued to have success in Miami's new offense, catching 94 passes for 1,136 yards. His 94 receptions were fourth in single-season team history and his 1,136 receiving yards were eighth. He joined Ajayi as just the second tandem in Dolphins history to post a 1,000-yard rushing and 1,000-yard receiving season in the same year. Landry was also named to his second Pro Bowl.

Tannehill had the most efficient season in his five-year NFL career, completing 67.1 percent of his passes for 2,995 yards and 19 touchdowns. His 93.5 quarterback rating, 7.7 yards per attempt and 67.1 completion percentage were all career highs. Tannehill also was a threat down the field, completing at least one 50-yard pass in seven of the 13 games that he played, which tied for the NFL lead. Tannehill and quarterback Matt Moore led the NFL in highest red zone passer rating (min. six attempts), with Tannehill posting a 119.7 rating, while Moore was second at 118.8.

Prior to Miami, Christensen spent the previous 14 seasons (2002-15) with the Indianapolis Colts, where he was most recently the offensive coordinator (2010-11) and the quarterbacks coach (2012-15). During his tenure, the Colts set a league record with seven consecutive seasons of 12-plus wins.

In Indianapolis, Christensen worked closely with quarterbacks Peyton Manning and Andrew Luck. In his four seasons as quarterbacks coach, the Colts went 41-23 (.641), advanced to the playoffs three times and won the AFC South twice. From 2012-14, Luck recorded the most passing yards (12,957), the second-most passing touchdowns (86) and tied for the secondmost regular season victories (33) by any NFL quarterback in his first three seasons.

In 2014, Luck set a single-season franchise record for passing yards (4,761) and led the NFL with 40 touchdown passes, earning his third-straight Pro Bowl selection and helping the

Colts reach the AFC Championship game.

The Colts won the AFC South with an 11-5 mark in 2013. In the AFC Wild Card game against Kansas City, Luck totaled the second-most passing yards (443) in a single game in franchise postseason history. He earned his second-straight Pro Bowl nod.

Luck was drafted in 2012 and Christensen helped him achieve one of the most successful rookie seasons in NFL history. Luck passed for 4,374 yards on 627 attempts and posted six 300yard passing games, all NFL rookie records. He was second among all-time league rookies in completions (339) and third in touchdown passes (23). He also broke the league's single-game rookie record for passing yards (433) in Week 9 against Miami and earned Pro Bowl honors.

As offensive coordinator for the Colts (2010-11), Christensen helped Manning set an NFL record with 450 completions in 2010. Manning posted his 13th consecutive 25-plus touchdown season and 11th 4,000-plus yards passing season in 2010 and set then-career highs for completions (450), attempts (679) and yards (4,700). Those numbers were also single-season franchise records.

Christensen worked with the Colts' wide receivers from 2002-09 and added assistant head coach responsibilities in 2008. The Colts had at least one wide out selected to the Pro Bowl in all eight seasons he worked with the unit. Wide receivers Marvin Harrison and Reggie Wayne played the majority of their NFL careers with Christensen as their position coach and currently rank No. 1 and No. 2 in team history in nearly every career receiving category, including receptions, receiving yards, touchdowns and 100-yard receiving games. Christensen also helped Indianapolis win Super Bowl XLI on Feb. 4, 2007.

Prior to Indianapolis, Christensen spent six seasons (1996-2001) on the Tampa Bay Buccaneers staff. He served as tight ends coach (1996-98), quarterbacks coach (1999-2000) and was promoted to offensive coordinator in 2001, where he helped the Buccaneers reach the NFC playoffs after a 9-7 regular-season finish. Under Christensen in 2001, wide receiver Keyshawn Johnson set the franchise record with 106 receptions and quarterback Brad Johnson set the club's then single-season mark with 340 completions.

Christensen entered the NFL following 17 years of coaching at the collegiate level. He made stops at Clemson (1994-95), Maryland (1992-93), South Carolina (1991), Holy Cross (1989-90), East Carolina (1986-88), Temple (1983-85), East Tennessee State (1980-82) and Mississippi (1979). He was the co-offensive coordinator and quarterbacks coach at Clemson and helped the Maryland offense rank in the top five nationally during his two seasons as the school's quarterbacks coach.

Christensen was an All-America quarterback at Fresno City Junior College in 1975 and finished his playing career at the University of North Carolina (1977-78). There, he helped the Tar Heels earn Peach and Liberty Bowl bids during his career.

A Covina, California native, Christensen earned his bachelor's degree in industrial relations from North Carolina. He and his wife, Debbie, have three daughters, Rachel, Rebecca and Ruth.

#### CLYDE CHRISTENSEN'S COACHING CAREER 1979 Mississippi – Graduate Assistant 1980-82 East Tennessee State - Quarterbacks/Wide Receivers Coach 1983-85 Temple - Quarterbacks/Wide Receivers Coach 1986-88 East Carolina – Offensive Coordinator/Running Backs/Quarterbacks 1989-90 Holy Cross - Receivers/Tight Ends Coach (1989) Offensive Coordinator (1990) 1991 South Carolina - Running Backs Coach 1992-93 Maryland - Quarterbacks Coach 1994-95 Clemson – Co-Offensive Coordinator/Quarterbacks Coach 1996-2001 Tampa Bay Buccaneers - Tight Ends Coach (1996-98) Quarterbacks Coach (1999-2000) Offensive Coordinator (2001) 2002-15 Indianapolis Colts - Wide Receivers Coach (2002-07) Assistant Head Coach/Wide Receivers (2008-09) Offensive Coordinator (2010-11) Quarterbacks Coach (2012-15) 2016-present Miami Dolphins - Offensive Coordinator



Shane Day is in his second season with the Miami Dolphins after he was named tight ends coach on Jan. 12, 2016.

In Day's first season with the team, the Dolphins had their most successful season since 2008, winning 10 games and earning a playoff berth. The team won nine of its final 11 contests. During that span, the team was third in the NFL in rushing (132.9 yards per game) and tied for third with 13 sacks allowed.

Despite losing starter Jordan Cameron to injury in Week 3, Day prepared Dion Sims to have one of the best seasons of his career. Sims set career highs with 11 starts, 26 receptions and four receiving touchdowns. Sims set a single-game career high with five receptions in the AFC Wild Card game at Pittsburgh (1/8/17). Tight end MarQueis Gray also had the best season of his four-year NFL career, setting career highs with seven starts, 14 receptions and 174 receiving yards.

Day came to Miami after two seasons as the assistant offensive line coach (2014-15) with the Washington Redskins, where he worked with Dolphins run game coordinator/offensive line coach Chris Foerster in 2014.

The Redskins ranked No. 10 in the NFL with 24.3 points per game and No. 6 with 7.0 yards per pass attempt in 2015. Day helped the offensive line allow just 27 sacks, the fifth-best mark in the league. Washington won the NFC East for the second time since 1999 with a nine-win campaign. Tackle Trent Williams earned his fourth-consecutive Pro Bowl selection and was named to the Associated Press All-Pro second team for the first time in his career. In 2014, running back Alfred Morris rushed for 1,074 yards, his third-consecutive 1,000-yard season. The passing attack gained 6.7 yards per attempt, the eighth-best mark in the NFL. Williams earned another Pro Bowl selection, the third of his career.

Prior to Washington, Day was the quarterbacks coach at Connecticut for two seasons (2012-13). In 2013, he took over play-calling duties after an 0-9 start and helped the Huskies close the season on a three-game winning streak as the team passed for seven touchdowns and only one interception.

Day coached quarterbacks for the Chicago Bears from 2010-11. In his first season, Day helped quarterback Jay Cutler post the second-highest passer rating (86.3) at that point of his career as an NFL starter. The Bears went 11-5 and won the NFC North, advancing to the NFC Championship game that season.

Day also spent three seasons on the offensive staff with the San Francisco 49ers (2007-09) as an offensive quality control coach. He worked with the team's quarterbacks in 2007, running backs in 2008 and offensive line in 2009. During Day's stint in San Francisco, running back Frank Gore gained 3,258 rushing yards, the fifth-most in the NFL in that three-year span.

From 2005-06, Day served as an offensive quality control coach at Michigan, where he worked with the quarterbacks. The Wolverines earned a berth to the 2007 Rose Bowl following the 2006 season.

Day began coaching at Auburn Riverside High School in Auburn, Wash., where he spent one season coaching the wide receivers (2001) and three years coaching the quarterbacks (2002-04). He also served as offensive coordinator for two seasons (2003-04).

A wide receiver at Rhode College in Memphis, Tennessee, Day was a two-sport athlete, also playing baseball. He graduated from Kansas State in 1999 with a degree in English. He and his wife, Christie, have a daughter, Vivienne.

#### SHANE DAY'S COACHING CAREER 2001-04 Auburn Riverside HS (Auburn, Wash.) - Wide Receivers (2001) Quarterbacks Coach (2002); Quarterbacks and Offensive Coordinator (2003-04) 2005-06 Michigan - Offensive Quality Control 2007-09 San Francisco 49ers - Offensive Quality Control Chicago Bears – Quarterbacks 2010-11 Connecticut – Quarterbacks 2012-13 2014-15 Washington Redskins - Assistant Offensive Line 2016-present Miami Dolphins – Tight Ends



Chris Foerster is in his second season of his second stint with the Miami Dolphins. He was promoted to run game coordinator/offensive line coach on Feb. 10, 2017 after he was originally named offensive line coach on Jan. 12, 2016.

Foerster's offensive line was critical to Miami's four-win turnaround from 2015 to 2016. After starting the season 1-4, the Dolphins won nine of their final 11 games to earn a playoff

berth and their first winning season since 2008. During those 11 games, the team's offensive line was outstanding, helping the Dolphins rank No. 3 in the NFL with 132.9 rushing yards per game and tied for third with just 13 sacks allowed.

Miami's offensive line accomplished this despite several injuries to some of their best players. Pro Bowl center Mike Pouncey and Pro Bowl left tackle Branden Albert combined to play just 17 games, while first-round pick Laremy Tunsil missed two contests. Tunsil became the first Dolphins lineman in team history to start at least one game at guard and tackle in his rookie season.

The unit helped pave the way for running back Jay Ajayi to have one of the best seasons in Dolphins history. Ajayi totaled 1,272 rushing yards, third-best in team history, and rushed for 200-plus-yards in three different games, becoming just the fourth NFL player to do so in a single season. Ajayi rushed for 1,085 yards more than he did in 2015, the largest year-to-year improvement in the NFL in 2016.

Quarterback Ryan Tannehill also benefitted from Foerster's offensive line. Tannehill set career highs in quarterback rating (93.5), yards per attempt (7.7) and completion percentage (67.1). The protection also held up for longer developing plays, as Tannehill tied for the NFL lead by posting seven different games with a completion of at least 50 yards.

Throughout his lengthy coaching career, Foerster has mentored six players that were selected to 15 Pro Bowls – center Jeff Christy (2000), center Tony Mayberry (1996-99), guard Randall McDaniel (1993, 1995, 2000), tackle Jonathan Ogden (2005-07), tackle Joe Staley (2015) and tackle Trent Williams (2012-14).

In his lone season in San Francisco (2015), Foerster helped an offensive line battle through adversity and pave the way for the 18th-ranked rushing attack in the NFL. The 49ers had lost the franchise's all-time leading rusher, Frank Gore in the offseason and had so many injuries at the running back position that no tailback played more than eight games the entire season.

Foerster came to San Francisco after spending five seasons (2010-14) as the offensive line coach for the Washington Redskins. There, his unit helped running back Alfred Morris top 1,000 yards in each of his first three NFL seasons. Throughout his five-year tenure in Washington, the Redskins ranked No. 4 in the NFL in yards per carry (4.54).

During the 2012-13 seasons, Foerster's offensive line helped the Redskins rush for a league-leading 4,873 yards during that span. They were one of just two teams to average at least five yards per carry (5.01) over the two years.

The 2013 season saw Washington rank No. 5 in the league in rushing yards (2,164). It was the first time the Redskins had rushed for more than 2,000 yards in consecutive seasons since 2005-06.

In 2012, Washington rushed for a team-record 2,709 yards and led the NFL in rushing for the first time since 1933. Morris set the franchise's new single-season record with 1,613 rushing yards, despite being a rookie. The offensive line also protected rookie quarterback Robert Griffin III, who earned NFL Offensive Rookie of the Year honors as he helped lead the Redskins to their first NFC East title since 1999.

Under Foerster, tackle Trent Williams earned three straight Pro Bowl selections (2012-14), the first three of his career.

Prior to Washington, Foerster worked for the 49ers (2008-09) and the Baltimore Ravens (2005-07), where he oversaw the offensive line for each team. In Baltimore, he also held assistant head coach responsibilities. In 2006, the Ravens set team records for fewest sacks allowed (17) and wins (13), as they won the AFC North and earned a bye in the playoffs.

Foerster was the Dolphins' offensive coordinator in 2004. He also held coaching positions with the Indianapolis Colts (2002-03), Tampa Bay Buccaneers (1996-2001), Minnesota Vikings (1993-95), University of Minnesota (1992), Stanford (1988-91) and his alma mater, Colorado State (1982-87).

Foerster played center at Colorado State, beginning his career as a walk-on before earning a scholarship as a sophomore. His last name is pronounced FURR-stir.

#### CHRIS FOERSTER'S COACHING CAREER 1982-87 Colorado State - Graduate Assistant (1982) Offensive Line Coach (1983-87) 1988-91 Stanford - Assistant Offensive Line/Special Teams 1992 Minnesota - Offensive Line Coach 1993-95 Minnesota Vikings – Assistant Offensive Line/Tight Ends 1996-2001 Tampa Bay Buccaneers – Offensive Line Coach 2002-03 Indianapolis Colts – Tight Ends Coach 2004 Miami Dolphins - Offensive Coordinator 2005-07 Baltimore Ravens - Offensive Line/Assistant Head Coach 2008-09 San Francisco 49ers - Offensive Line Coach 2010-14 Washington Redskins - Offensive Line Coach 2015 San Francisco 49ers – Offensive Line Coach Miami Dolphins - Offensive Line Coach (2016) 2016-present Run Game Coordinator/Offensive Line Coach (2017-)



## JOSH **GRIZZARD**

OFFENSIVE QUALITY CONTROL

COLLEGE: YALE // NFL: FIRST SEASON // DOLPHINS: FIRST SEASON

Josh Grizzard is in his first season with the Miami Dolphins after he was named offensive quality control on Feb. 10, 2017.

Grizzard spent the past four seasons at Duke where he was a graduate assistant/quality control working primarily with the quarterbacks. He was promoted into that role following the 2013 season, when he served as a football operations assistant.

At Duke, Grizzard helped the Blue Devils to their best three-year stretch (2013-15) in school history with 27 total wins, an ACC Coastal division title and three consecutive bowl appearances. In 2016, he worked with quarterback Daniel Jones and helped the redshirt freshman rank No. 6 in the ACC and lead all conference freshmen with 276.8 yards of total offense per game.

In 2015, Grizzard helped first-year starter Thomas Sirk throw for 2,625 yards and 16 touchdowns while rushing for 803 yards and eight more scores. Sirk became one of just three quarterbacks in ACC history to throw for 2,500-plus yards and rush for 800-plus yards in a single season. His 3,428 total offensive yards were second all-time in single-season school history.

The 2014 Blue Devils featured five All-ACC selections and compiled 421 total points, the second-most in school history. Quarterback Anthony Boone, the winningest quarterback in the history of Duke football, earned All-ACC honors and the team finished in the conference's top five in six offensive statistics.

Grizzard played defensive back at Yale and graduated with a degree in political science. He earned his master's degree in Christian studies from Duke. Grizzard is a native of Zebulon, North Carolina and currently resides in Fort Lauderdale. His last name is pronounced Grizz-ARD.

### JOSH GRIZZARD'S COACHING CAREER

2013-16 Duke – Football Operations Assistant (2013)

Graduate Assistant (2014-15)

Assistant Quarterbacks/Graduate Assistant/Quality Control (2016)

2017-present Miami Dolphins - Offensive Quality Control

### A PLAYERS COACH

When Bryan Cox was named the team's pass rush coach in 2011, he became the ninth person to have both played and coached with the Dolphins. Cox was chosen by Miami in the fifth round of the 1991 draft and played the first five years of his career with the Dolphins at linebacker (1991-95). The first to have achieved this was Bob Matheson, who was a linebacker from 1971-79 before going on to serve with the staff from 1983-86. The others who followed Matheson and preceded Cox are Larry Seiple (P/RB/TE, 1967-77; Coach, 1988-99), Tony Nathan (RB, 1979-87; Coach, 1989-95), Dwight Stephenson (C, 1980-87; Coach, 1992), Bernie Parmalee (RB, 1992-98; Coach, 2002-04), Jeff Dellenbach (T/C, 1985-94; Coach, 2004), Terry Robiskie (FB, 1980-81; Coach, 2007) and James Saxon (RB, 1992-94; Coach, 2008-10). In addition, while not seeing action in a game, Jason Garrett served as the team's 3rd quarterback for five games in 2004 before joining the coaching staff from 2005-06 as the team's quarterbacks coach.



## HARDEGREE

QUARTERBACKS

COLLEGE: TENNESSEE // NFL: FOURTH SEASON // DOLPHINS: SECOND SEASON

Bo Hardegree is in his second season with the Miami Dolphins after he was named quarterbacks coach on Jan. 20, 2016.

In his first season with the team, Hardegree helped quarterback Ryan Tannehill have the most efficient season of his five-year NFL career. Despite getting injured in Week 14 and missing the rest of the season, Tannehill still set career highs with a 93.5 quarterback rating, 7.7 yards per attempt and a 67.1 completion percentage. He tied for the NFL lead with seven games where he completed at least one 50-yard pass.

Both Tannehill and quarterback Matt Moore led the NFL in red zone passer rating (min. six attempts). Tannehill posted a 119.7 mark to lead the league, while Moore finished second at 118.8. After Tannehill's injury, Hardegree groomed Moore to win two of his three starts,

propelling the Dolphins into the playoffs for the first time since 2008.

Prior to Miami, Hardegree spent one season in Chicago as an offensive assistant. He helped the Bears' rushing attack improve from 27th to 11th in the NFL as the unit averaged 25.6 more rushing yards per game. Bears quarterback Jay Cutler finished the 2015 season with the highest passer rating (92.3) of his career and threw seven fewer interceptions than the prior year. He also posted the best interception rate (2.3) of his career in a season where he played at least 12 games. Running back Jeremy Langford rushed for 537 yards and six touchdowns as a rookie. His 537 rushing yards ranked No. 7 among NFL rookies and his six touchdowns were tied for fourth amongst rookie rushers.

In 2014, Hardegree was an offensive quality control coach for the Denver Broncos, also working with Head Coach Adam Gase. Hardegree helped the Broncos finish 12-4, earn an AFC West title and first-round bye in the playoffs. Denver ranked No. 2 in the NFL in scoring, averaging 30.1 points per contest. Quarterback Peyton Manning completed 66.2 percent of his passes for 4,727 yards and 39 touchdowns and set the NFL's career-passing touchdown record on Oct. 19, 2014 against San Francisco. Wide receiver Demaryius Thomas recorded 1,619 receiving yards, breaking the team record for most receiving yards in a season. Thomas' 111 receptions were a career high and ranked No. 2 in the NFL. Wide receiver Emmanuel Sanders also set career highs in both receptions (101) and receiving yards (1,404) and ranked No. 5 in the NFL in both categories. Running back C.J. Anderson, who entered the 2014 season with just seven career carries, rushed for 648 yards on 140 carries (4.6 avg.) and eight touchdowns over the final seven games of the regular season, helping the Broncos win five of the seven contests. Anderson was the first Denver running back since 2004 to rush for 150 yards in back-to-back games.

Prior to Denver, Hardegree spent three years (2011-13) as an intern at Louisiana State, working with the offense in 2012-13 and the defense in 2011. During his three seasons, LSU went 33-7 overall, winning the SEC in 2011 and advancing to the 2012 BCS National Championship game. In 2013, LSU ranked No. 23 out of 124 FBS teams in scoring, averaging 35.8 points per game. Current Miami Dolphins wide receiver Jarvis Landry was the team's leading receiver, hauling in 77 receptions for 1,193 yards (15.5 avg.) and 10 touchdowns. At LSU, Hardegree also coached N.Y. Giants wide out Odell Beckham, a two-time Pro Bowl selection and the 2014 Associated Press NFL Offensive Rookie of the Year, and Cincinnati Bengals running back Jeremy Hill, who rushed for 1,124 yards as a rookie in 2014.

Hardegree began his coaching career as a graduate assistant at Duke (2008-10), where he earned his master's degree. He worked primarily with the offense under head coach David Cutcliffe, who coached both Peyton and Eli Manning at Tennessee and Ole Miss, respectively.

Hardegree played quarterback at Tennessee, where he was also a tennis student-athlete. He earned All-SEC Academic team honors from 2004-07 and graduated in 2007 with a degree in exercise science. A native of Jackson, Tennessee, he is married to his wife, Lauren.

### **BO HARDEGREE'S COACHING CAREER**

2008-10 Duke - Graduate Assistant

2011-13 Louisiana State - Defensive Coaching Intern (2011) Offensive Coaching Intern (2012-13)

Denver Broncos - Offensive Quality Control

2014 Chicago Bears - Offensive Assistant 2015 2016-present Miami Dolphins - Quarterbacks Coach



## SHAWN **JEFFERSON**

WIDE RECEIVERS

COLLEGE: CENTRAL FLORIDA // NFL: 26TH SEASON // DOLPHINS: SECOND SEASON

Shawn Jefferson is in his second season with the Miami Dolphins after he was named wide receivers coach on Jan. 12, 2016.

In Jefferson's first season with the team, he helped wide receiver Jarvis Landry earn a Pro Bowl selection for the second straight year. Landry caught 94 passes for 1,136 yards (12.1 avg.) and four touchdowns. His 94 receptions were tied for seventh in the NFL and his 1,136 receiving yards were 10th in the league. The 94 receptions were also the fourth-most in single-season team history while the 1,136 receiving yards were eighth-best in Dolphins annals. Landry finished the season tied for seventh in the NFL with 26 third-down receptions and ninth with 335 receiving yards on third down. He became the first Dolphins wide receiver to top 1,000 yards in back-to-back seasons since 2012-13 (Brian Hartline) and is tied for the NFL record for most receptions (288) in the first three seasons of a career. Landry also tied the team's postseason single-game record with 11 receptions in the AFC Wild Card game at Pittsburgh (1/8/17).

Jefferson also helped wide receiver Kenny Stills have one of the finest seasons of his career in 2016. Stills caught 42 passes for 726 yards (17.3 avg.) and a team-leading nine touchdowns. His 17.3 yards per reception was third in the NFL and his nine touchdown receptions tied for sixth in the league. Stills became the first Dolphins player to have three touchdown catches of at least 50 yards in the same season since Mark Duper did in 1986.

A former wide receiver himself, Jefferson played for 13 seasons in the NFL and spent nine years coaching the position for the Tennessee Titans (2013-15) and Detroit Lions (2005-12), prior to joining the Dolphins in 2016.

As the wide receivers coach for the Titans (2013-15), Jefferson mentored Kendall Wright, who ranked No. 12 among AFC wide receivers in receptions (187) and receiving yards (2,202) from 2013-15, despite missing several games of the 2015 season due to injury.

An immediate impact was made on Wright and the Titans' receivers when Jefferson joined the staff in 2013. In just his second year in the NFL, Wright totaled 94 receptions in 1,079 yards (11.5 avg.), the fifth-most receptions by a Titans player in team history. His receiving total was the fourth-best among second-year players. Wright became the first receiver in franchise history to lead the team in receptions in each of his first two years. In 2011, Wright and wide receiver Nate Washington combined to catch 152 passes for 1,998 yards (13.1 avg.).

Prior to Tennessee, Jefferson spent eight seasons on the Lions' coaching staff. As wide receiver Calvin Johnson's position coach, Jefferson helped the standout break the NFL record for receiving yards in a season (1,964) in 2012. Jefferson worked with Johnson in 2011 and 2012 where he led the NFL in receiving both seasons. Johnson set numerous NFL records, including most receiving yards in a single season (1,964), first player to have consecutive seasons with 1,600 receiving yards (2011, 2012), first player with consecutive games of at least 100-receiving yards (8), first player with consecutive games of at least 10 receptions (4) and most receptions in a four-quarter game (329). During the five years that Jefferson worked with

him, Johnson led the NFL in receiving yards (7,080), receiving touchdowns (50) and receptions of 25 yards or more (70). Johnson earned three Pro Bowl invitations (2010-12) and twice was named to the Associated Press All-Pro team in 2011 and 2012.

In 2011, Detroit's vaunted passing attack earned the Lions a 10-win season and their first playoff berth since 1999. The Lions offense set team records for completions (423) and passing yards (5,071) as Johnson caught 16 touchdowns, the most by an NFL player since 2007. Jefferson also helped develop wide receiver Nate Burleson, who posted a career high with 73 receptions, and rookie wide receiver Titus Young, who totaled 48 grabs.

He joined the Lions in 2005 as a coaching assistant and was promoted to offensive assistant in 2006 and assistant wide receivers coach in 2007. After his playing career was over, Jefferson began coaching in 2004 as a volunteer assistant coach at his former high school, William Raines in Jacksonville, Florida.

Jefferson played wide receiver for four NFL teams over 13 seasons - the San Diego Chargers (1991-95), New England Patriots (1996-99), Atlanta Falcons (2000-02) and Detroit Lions (2003). He totaled 195 games played, 470 receptions, 7,023 receiving yards and 29 touchdowns. Jefferson was a ninth-round selection (240th overall) of the Houston Oilers in 1991.

A Jacksonville, Florida native, Jefferson played at Central Florida from 1988-90. He and his wife, Marla, have two daughters, Paige and Faith, and a son, Van.

#### SHAWN JEFFERSON'S COACHING CAREER

2004 William Raines HS (Jacksonville, Fla.) – Volunteer Assistant

2005-12 Detroit Lions – Coaching Assistant (2005) Offensive Assistant (2006)

Assistant Wide Receivers Coach (2007)

Wide Receivers Coach (2008-12)

2013-15 Tennessee Titans – Wide Receivers Coach 2016-present Miami Dolphins – Wide Receivers Coach



Ben Johnson enters his sixth season with the Dolphins and his second as the team's assistant wide receivers coach, having been named to the position on Jan. 25, 2016. Johnson originally joined the organization as the team's offensive assistant on Feb. 10, 2012 and spent three seasons as the team's assistant quarterbacks coach (2013-15). He was also the team's tight ends coach for the final 12 games of the 2015 season.

In 2016, Johnson's first as assistant wide receivers coach, he helped the Dolphins win 10 games and earn their first playoff berth since 2008. Wide receiver Jarvis Landry caught 94 passes for 1,136 yards (12.1 avg.) and four touchdowns, earning his second consecutive Pro Bowl selection. Landry's 94 receptions were fourth in single-season team history and his 1,136 receiving yards were eighth. It was Landry's second straight 1,000-yard season. He also tied for seventh in the NFL with 26 third-down receptions and had 335 receiving yards on third downs, the ninth-best mark in the league.

Wide receiver Kenny Stills also had a remarkable season. He caught 42 passes for 726 yards (17.3 avg.) and nine touchdowns. His 17.3 yards per catch average was third in the NFL and his nine touchdowns led the team and tied for sixth in the league. Stills became the first Dolphins player since Mark Duper in 1986 to have three touchdown receptions of at least 50 yards in the same season.

As the tight ends coach in 2015, Johnson helped Jordan Cameron catch at least one pass in every game. All three of Cameron's touchdown receptions came after Johnson began to oversee the position group in Week 5. Dion Sims caught 18 passes for 127 yards (7.1 avg.) and one touchdown, all in the final 12 games of the year.

Johnson spent the offseason and the first four games of the 2015 season assisting with the quarterback position and the development of Ryan Tannehill. Tannehill passed for 4,208 passing yards and steadily improved his passing yardage in all four of his NFL seasons with Johnson coaching his position. Tannehill's 15,460 passing yards in his first four seasons were the third-most by any quarterback in NFL history over the course of their first four seasons, behind only Peyton Manning and Dan Marino. Tannehill threw for more than 3,000 yards in each of his four seasons, becoming the first to do so in his first four seasons with the team.

In 2014, Johnson helped Tannehill finish with 4,045 passing yards and he joined Marino as the only quarterbacks in franchise history to surpass 4,000 yards in a season. His 27 touchdowns in 2014 were the sixth-most in Dolphins history, and the most since Marino threw 30 in 1994. Tannehill also had a completion percentage of 66.4 and a passer rating of 92.8. Additionally, Tannehill set a franchise record with his 392 completions, surpassing Marino's 385 in 1994.

Johnson helped guide quarterback Tannehill to throw for 3,912 passing yards in 2013. His 7,207 passing yards through his first two seasons were the fifth-most by any quarterback over the course of their first two seasons in NFL history.

In 2012, Johnson assisted with an offensive unit which finished fourth in the AFC in rushing touchdowns (15) and tied for third in the NFL in fewest offensive penalties (39). In addition, Tannehill set franchise rookie records in several offensive categories and became the first quarterback in Dolphins history to start in all of the team's games in his first year in the league.

Johnson joined the Dolphins after spending three years (2009-11) at Boston College. He spent his final season as tight ends coach after spending his first two seasons as a graduate assistant.

Johnson played four seasons as a quarterback for North Carolina after walking on to the team in 2004. He graduated from North Carolina in 2008 with a B.S. in mathematics and a B.S. in computer science. Johnson resides in Hollywood with his wife, Jessica, and daughter, Emory.

#### BEN JOHNSON'S COACHING CAREER

2009-11 Boston College – Graduate Assistant (2009-10)

Tight Ends Coach (2011)

2012-present Miami Dolphins – Offensive Assistant Coach (2012)

Assistant Quarterbacks Coach (2013-15)

Tight Ends (2015)

Assistant Wide Receivers (2016-)



Daronte Jones begins his second season with the Miami Dolphins after he was named assistant defensive backs coach on Feb. 12, 2016.

In Jones' first year with the team, he helped the Dolphins win 10 games and earn a playoff berth for the first time since 2008. The team won nine of its final 11 games and ranked No. 15 in the NFL in passing defense (238.5 passing yards allowed per game) and tied for fourth in turnovers (21) during that span. The turnovers were critical in Miami's turnaround and the team had a seven-game streak, for Week 9 to Week 15, where they forced at least one turnover in each game for a total of 19 turnovers in the seven contests. It was the most

turnovers forced by a Dolphins defense in a seven-week span since 2004. Cornerback Tony Lippett led the team with four interceptions, which tied for 11th in the NFL, in just his second NFL season despite playing wide receiver in college.

Jones served the 2015 season as the defensive backs coach at Wisconsin. In his lone season there, he helped the Badgers lead the nation with just seven passing touchdowns allowed. Additionally, Wisconsin's defense ranked No. 2 in the Big Ten and No. 7 nationally in passing defense, allowing just 173.2 passing yards per game. Safety Michael Caputo earned All-Big Ten honors with 65 tackles (36 solo) and two interceptions.

Prior to Wisconsin, Jones spent three seasons as the secondary coach at Hawaii and added assistant head coach responsibilities in 2014. Jones helped improve Hawaii's passing defense by 62.1 yards per game as the Rainbow Warriors went from 85th nationally in 2011 to the 11th-best passing defense in 2012. Cornerback Mike Edwards was an All-Mountain West selection with 43 total tackles (38 solo), 15 passes broken up, five tackles for loss and two interceptions in 2012.

Jones spent the 2011 season as the defensive backs coach for the Montreal Alouettes of the Canadian Football League and was a cornerbacks coach for UCLA in 2010.

Jones was the assistant head coach and defensive coordinator at Bowie State for five years (2005-09) where his defense finished in the top three nationally in three of his five seasons. He previously served as the defensive coordinator at two Louisiana high schools – Jeannerette High School (2004) and Franklin High School (2003). He also spent one season coaching safeties at Nicholls State (2002) and began his coaching career as a graduate assistant at Lenoir-Rhyme (2001).

Jones played four seasons at Morgan State before graduating in 2001. He is a native of Capital Heights, Maryland. His first name is pronounced DUH-rawn-tay.

### **DARONTE JONES' COACHING CAREER**

2001 Lenoir-Rhyme – Graduate Assistant
 2002 Nicholls State – Safeties Coach
 2003 Franklin HS (Franklin, La.) – Defensive Coordinator
 2004 Jeanerette HS (Jeanerette, La.) – Defensive Coordinator
 2005-09 Bowie State – Assistant Head Coach/Defensive Coordinator

2005-09 Bowie State – Assistant Head Coach/Defensive Coordinator 2010 UCLA – Cornerbacks Coach

2011 Montreal Alouettes – Defensive Backs Coach

2012-14 Hawaii – Secondary Coach (2012-13)

Assistant Head Coach/Secondary (2014)

2015 Wisconsin – Defensive Backs Coach

2016-present Miami Dolphins - Assistant Defensive Backs Coach



Chris Kuper is in his second season with the Miami Dolphins and first as the assistant offensive line coach. He originally joined the team as offensive quality control on Jan. 25, 2016.

In his first season with the team, Kuper helped the Dolphins to their most successful season in eight years, winning 10 games and advancing to the playoffs for the first time since 2008. Miami won nine of its final 11 games. During those 11 contests, the team ranked No. 3 in the NFL with 132.9 rushing yards per game and tied for third with just 13 sacks allowed. Quarterback Ryan Tannehill had the most efficient season of his career, setting career highs

in quarterback rating (93.5), yards per attempt (7.7) and completion percentage (67.1). Running back Jay Ajayi rushed for 1,272 yards, the third-most in a single season in Dolphins history. Wide receiver Jarvis Landry caught 94 passes, the fourth-most in a single season in team history. Landry and Ajayi became the second Dolphins duo to top 1,000 yards rushing and receiving in the same season and both earned Pro Bowl selections.

Kuper played eight years (2006-13) in the NFL, all as a guard for the Denver Broncos. During his career, he allowed just 12.5 sacks and was penalized only 20 times in 90-career games played. He was named one of the team's co-captains three times from 2010-12.

Kuper started 79 career games, 68 at right guard and 11 at left guard. He was selected to the Pro Bowl following the 2012 season, and his teammates chose him as the recipient of the Ed Block Courage Award in 2012 after he persevered through a fractured/dislocated ankle suffered in the 2011 regular-season finale and a broken forearm sustained during training camp.

In 2011, Kuper was named first-team All-Pro by Rick Gosselin of the Dallas Morning News after he started all 16 regular-season games and helped the Broncos lead the league in rushing with a team-record 2,632 yards.

During the 2008 campaign, Kuper was the only guard in the NFL to start all 16 games and not surrender a sack. The Broncos set a club record for fewest sacks allowed (12) that season and ranked No. 3 in the league in yards per rush (4.8).

Kuper played collegiately at North Dakota and earned All-American honors from the Associated Press in each of his final two seasons. A native of Anchorage, Alaska, he is married to his wife, Cynthia. They have three children – Madeline, James and Anna. His last name is pronounced KOO-pehr.

#### CHRIS KUPER'S COACHING CAREER

2016-present Miami Dolphins – Offensive Quality Control (2016) Assistant Offensive Line (2017-)



## MARWAN MAALOUF

ASSISTANT SPECIAL TEAMS

COLLEGE: BALDWIN-WALLACE // NFL: 13TH SEASON // DOLPHINS: FIFTH SEASON

Marwan Maalouf enters his fifth season with the Dolphins after being named assistant special teams coach on Jan. 30, 2013.

Working with Associate Head Coach/Special Teams Coordinator Darren Rizzi, Maalouf has helped the Dolphins rank in the top half of Rick Gosselin's annual Dallas Morning News Special Teams rankings each season he has been in Miami.

Gosselin ranked the Dolphins special teams unit No. 7 in the NFL in 2016. The high ranking was due in part because Miami led the league in opponent gross punting as opposing punters tried to keep it away from Jakeem Grant. Grant and Kenyan Drake became the first Dolphins rookie tandem to return a punt and a kickoff for a touchdown in the same season since 1981. It's just the fourth time in the NFL since the merger in 1970 that different rookies on the same team took back a punt and a kickoff for touchdowns in the same year. Miami also ranked in the top 10 in opponents' starting field position after a kickoff (10th/24.4 yard line), own starting field position after a kickoff (8th/25.3 yard line), and opponents' net punting average (3rd/37.4 net yards per punt). The Dolphins also tied for the NFL lead with four blocked kicks. Three of those were credited to the field goal block unit, which ranked No. 5 in the NFL in field goal percentage against. Kicker Andrew Franks made the first two game-winning kicks of his NFL career and drilled an even more impressive kick, booting a 55-yard field goal at Buffalo (12/24) to send the game into overtime as the field goal unit rushed onto the field with time running out.

In 2015, Maalouf helped the Dolphins rank No. 15 despite having a rookie punter and kicker. Wide receiver and punt returner Jarvis Landry opened the season with a 69-yard punt return for a touchdown in the Week 1 win at Washington, earning himself AFC Special Teams Player of the Week honors. Rookie punter Matt Darr averaged 47.6 yards per punt, the fourthbest single-season mark in team history and finished third in the NFL in the statistic. Rookie kicker Andrew Franks successfully converted 13 of his 16 field goal attempts and the field goal block unit ranked No. 1 in the NFL in field goal percentage against.

Maalouf assisted with a unit that set a franchise record with three blocked punts in a season in 2014. They also added two blocked field goals, giving Miami five blocked kicks on the year, the most since the team blocked seven in 1977. Explosive plays weren't limited to the block units as rookie Jarvis Landry won AFC Special Teams Player of the Month for October when he returned five kickoffs for 178 yards (35.6), with a long of 54 yards. The 35.6 average kickoff return was the second-highest in the NFL in October and was the highest October average in franchise history. Landry finished the season with a 28.1 kick return average, the fourth-highest in the NFL and tops among rookies.

In 2013, Maalouf assisted with a unit that was rated among the top eight in the NFL based on the annual Dallas Morning News Special Teams rankings. The 2013 special teams units were highlighted by the play of Brandon Fields, who earned his first Pro Bowl berth. Fields ranked No. 2 in the NFL in punt average (48.8 yards per punt), No. 2 in net average (42.4, which is the eight best in NFL history), tied for No. 3 with 33 punts inside the 20-yard line and also recorded the third-longest punt (74 yards) during the season. Fields is one of only two Dolphins punters to be selected to the Pro Bowl, joining Reggie Roby (1984, 1989).

Maalouf joined the Dolphins after spending the 2012 season as special teams coordinator with the Indianapolis Colts. Under his direction, the Colts special teams significantly improved in 2012, aided in part by returning a punt and a kickoff for a touchdown in the same season for the just the sixth time in franchise history and first since 2001. The kick return unit recorded its first touchdown since 2009. The Colts also posted an 11.1-yard average per punt return which ranked as the fourth-highest punt return average in franchise history. Individually, the Colts special teams saw returner Deji Karim return a kickoff 101 yards for a touchdown in the final week of the regular season against the Houston Texans. Karim's return was the longest return in franchise history in 39 years. In 2012, Pat McAfee was among the elite kickoff specialists and punters in the NFL, finishing third in the AFC and fifth in the NFL in punting average with a 47.9 per punt average. McAfee, who also handled the kickoff duties for Indianapolis, finished fourth in the AFC and eighth in the NFL with 43 touchback kicks. McAfee made his mark in the Colts history books as his 2012 season set franchise singleseason records for kickoff touchbacks (43), punting average (47.9), net punting average (40.3), 50.0-yard average games (five) and tied the franchise record for punts inside the 20 (26). Rounding out Maalout's unit in 2012 was kicker Adam Vinatieri. His 53-yard game-winning field goal against the Minnesota Vikings was the longest game-winning field goal Vinatieri has made in his career in the last minute of the fourth quarter or in overtime. Also in 2012, Vinatieri surpassed 100 points scored for the season for the 15th time in his career.

Prior to joining the Colts, Maalouf spent four seasons (2008-11) as the assistant special teams coach for the Baltimore Ravens. In 2010, Maalouf helped rookie kickoff returner David Reed lead the NFL in kickoff return average (29.2) and coached a unit which finished third in the league in opponent average starting position (27.2-yard line). Kicker Billy Cundiff earned his first Pro Bowl invitation after tying an NFL mark with 40 touchbacks (since kickoffs moved

back to the 30-yard line).

In 2009, Baltimore ranked No. 2 in the NFL in both kickoff return average (26.3) and opponents' average starting field position (26.9). Maalouf joined the Ravens in 2008 and that season coached punter Sam Koch, who had the NFL's fifth-best net punting average (39.9). Koch also led the league with 18 punts inside the 10-yard line and was second in the league with 34 kicks inside the 20-yard line. Maalouf also helped guide special teams ace Brendon Ayanbadejo to his third Pro Bowl selection.

Prior to coming to Baltimore, Maalouf spent the 2007 season working for Scouts Inc., writing weekly scouting reports and game reviews for ESPN.com and worked as a volunteer

coach for Baldwin-Wallace.

From 2004-06, Maalouf was the special teams quality control coach for the Cleveland Browns. During his final season, he coached Josh Cribbs, who ranked No. 3 in the NFL with 1,545 total return yards. The Browns' punt return average of 10.3 yards also ranked No. 7 in the NFL.

Maalouf spent two seasons (2002-03) as an assistant offensive line coach/graduate assistant at Rutgers following a brief stint at Eastern Michigan as a graduate assistant. He also held positions as an assistant offensive line coach for Fordham (2001) and Baldwin-Wallace College (2000).

Collegiately, Maalouf earned three letters while playing guard for Baldwin-Wallace (1997-1999) and was a two-time All-Ohio Athletic Conference selection. He was Baldwin-Wallace's Outstanding Offensive Lineman and was elected as a team captain his senior season.

Maalouf is a graduate of Strongsville (Ohio) High School, where he lettered in football and track and field. He and his wife, Dana, have a son, Mason. His last name is pronounced mah-LOOF.

#### MARWAN MAALOUF'S COACHING CAREER

Baldwin-Wallace College - Assistant Offensive Line Coach

2001 Fordham – Assistant Öffensive Line Coach
 2002 Eastern Michigan – Graduate Assistant Coach
 2002-03 Rutgers – Assistant Offensive Line/Graduate Assistant Coach
 2004-06 Cleveland Browns – Special Teams Quality Control Coach
 2008-11 Baltimore Ravens – Assistant Special Teams Coach

2012 Indianapolis Colts – Special Teams Coordinator 2013-present Miami Dolphins – Assistant Special Teams Coach



2000

### RUSTY McKINNEY

DEFENSIVE QUALITY CONTROL

COLLEGE: TOWSON // NFL: FOURTH SEASON // DOLPHINS: SECOND SEASON

Rusty McKinney is in his second season with the Miami Dolphins after he was named defensive quality control on Jan. 25, 2016.

During McKinney's first season in Miami, he helped the Dolphins have their most successful season in eight years, winning 10 games and earning a playoff berth for the first time since 2008. The team won nine of its final 11 games and during that span, forced 21 turnovers, tied for the fourth-most in the NFL. Miami's defense was very opportunistic, finishing fourth in the NFL in third-down conversion percentage, allowing opponents to convert just 36.2 percent of third downs. The team also had a seven-game streak with at least one turnover, it's longest such streak since 2013. The 19 turnovers they forced in those seven games were the most in a seven-game span by the team since 2004. Defensive end Cameron Wake and defensive tackle Ndamukong Suh both earned Pro Bowl selections.

Prior to Miami, McKinney spent two seasons (2014-15) as a coaching intern for the Cleveland Browns. He also spent five years on the staff at Bentley University (2009-13), including the 2013 season as the defensive coordinator.

At Bentley, McKinney had several responsibilities, including linebackers coach, strength and conditioning coordinator and special teams coordinator.

McKinney's first coaching job was at Saint Anselm College in 2008 where he was the team's outside linebackers coach.

McKinney was a four-year letterwinner at Towson where he was named a team captain and team MVP as a senior. He garnered second-team All-Patriot League honors in both 2000 and 2001 and earned his bachelor's degree in business administration from the school in 2002. McKinney also earned an associate's degree in culinary arts from Johnson and Wales in 2004.

#### RUSTY McKINNEY'S COACHING CAREER

2008 Saint Anselm – Linebackers Coach

2009-13 Bentley University – Linebackers/Special Teams Coordinator (2009-12)

Linebackers/Defensive Coordinator (2013)

2014-15 Cleveland Browns – Coaching Intern 2016-present Miami Dolphins – Defensive Quality Control



# DAVE PULOKA

HEAD STRENGTH AND CONDITIONING

COLLEGE: HOLY CROSS // NFL: 11TH SEASON // DOLPHINS: 10TH SEASON

Dave Puloka begins his 10th season as a member of the Dolphins' coaching staff and his second as the team's head strength and conditioning coach, having been promoted to the position on Jan. 25, 2016. He originally joined the Dolphins as an assistant strength and conditioning coach on Jan. 28, 2008.

Puloka oversees all aspects of the players' weight training, along with the team's offseason conditioning program and rehabilitation process. In his first season as head strength and conditioning coach in 2016, he helped the team win 10 games and reach the playoffs for the first time since 2008.

Prior to Miami, Puloka spent the 2007 season as the assistant strength and conditioning coach with the Atlanta Falcons, his first year in the NFL. Prior to embarking on his NFL stint, Puloka served as a graduate assistant strength and conditioning coach at the University of Virginia from 2005-06.

Puloka went to training camp with the Cincinnati Bengals as an undrafted college free agent in 2001. He lettered in football and track at Holy Cross College (1997-2000), where he played defensive end. His career totals in football included 19 sacks. He served as a team captain on the football team each of his final two years while he was also a first-team All-Patriot Leaque and All-New England performer. Puloka earned his degree in psychology from Holy Cross College and his master's degree in exercise physiology from the University of Virginia.

Puloka and his wife, Sela, live in Fort Lauderdale. His last name is pronounced Puh-LOH-kuh.

### DAVE PULOKA'S COACHING CAREER

2005-06 Virginia - Graduate Assistant Strength and Conditioning Coach 2007 Atlanta Falcons - Assistant Strength and Conditioning Coach 2008-present Miami Dolphins – Assistant Strength and Conditioning Coach (2008-15)

Head Strength and Conditioning (2016-)



## DARREN RIZZI

ASSOCIATE HEAD COACH/ SPECIAL TEAMS COORDINATOR

COLLEGE: RHODE ISLAND // NFL: NINTH SEASON // DOLPHINS: NINTH SEASON

Darren Rizzi enters his ninth season as a member of the Dolphins' coaching staff. The 2016 season will mark his seventh as special teams coordinator and first as associate head coach after he added those responsibilities on Jan. 19, 2017. He joined the Dolphins as assistant special teams coach in 2009.

In his tenure in Miami, three members of the special teams (long snapper John Denney [two times], punter Brandon Fields and kicker Dan Carpenter) have been named to the Pro Bowl. Rizzi has coached four players to the NFL All-Rookie team in just the past four years. Punter Matt Darr earned All-Rookie honors in 2015, kick returner Jarvis Landry in 2014 and kicker Caleb Sturgis and special-teamer Don Jones in 2013.

Rizzi's units have ranked in the top half of Rick Gosselin's annual Dallas Morning News Special Teams rankings in all six years that Rizzi has served as the Dolphins' special teams

coordinator, including a No. 7 ranking in 2016.

Miami led the NFL in opponent gross punting average (41.8 yards per punt) and tied for league lead with four blocked kicks in 2016. Kicker Andrew Franks made the first two gamewinning kicks of his career and drilled an important 55-yard field goal at Buffalo (12/24) as the field goal unit was rushing onto the field to tie the game and send it to overtime. The eventual Dolphins win went on to solidify the team's first playoff berth since 2008. Rookie punt returner Jakeem Grant and kickoff returner Kenyan Drake each had touchdown returns, becoming the second Dolphins rookie tandem and fourth NFL rookie duo to return a punt and kickoff for a touchdown in the same season. Michael Thomas tied for the NFL lead in special teams tackles (19) and Mike Hull was third (18). Walt Aikens scored the first 2-point defensive conversion in team history after he returned a blocked PAT for two points vs. Arizona (12/11). The team finished in the top 10 in several additional special teams units including opponents starting field position following a kickoff (10th/24.4 yard line), own starting field position following a kickoff (8th/25.3 yard line) and opponent net punting average (3rd/37.4 yards per punt).

The Dolphins were No. 15 in Gosselin's rankings in 2015. Landry earned AFC Special Teams Player of the Week honors for his Week 1 performance at Washington where he returned a punt 69 yards for a touchdown in the win. Landry was fourth in the league with 356 punt return yards. Darr posted the fourth-best single-season punting average (47.6) in team history and earned NFL All-Rookie team honors as his average ranked third in the league. Franks was 13-for-16 in field goal attempts as a rookie. The Dolphins ranked in the top 10 in

five special teams categories.

In 2014, Rizzi guided a special teams unit that set the franchise record with three blocked punts in a season. They also added two blocked field goals, giving Miami five blocked kicks on the year, the most since the team blocked seven in 1977. Explosive plays weren't limited to the block units as Jarvis Landry won AFC Special Teams Player of the Month for October when he returned five kickoffs for 178 yards (35.6), with a long of 54 yards. The 35.6 average kickoff return was the second-highest in the NFL in October and was the highest October average in franchise history. Landry finished the season with a 28.1 kick return average, the fourth-highest in the NFL and tops among rookies.

In 2013, for the third-consecutive season, the Dolphins' special teams under the direction of Rizzi were rated among the top eight units in the NFL based on the annual Dallas Morning News Special Teams rankings. Miami was one of three teams to remain in the top 10 (along with Baltimore and Seattle) in both the 2013 and 2012 rankings. Additionally, from 2011-13,

only Miami and Seattle were ranked by the Dallas Morning News in the top 10.

Rizzi's 2013 special teams units were highlighted by the play of Fields, who earned his first Pro Bowl berth. Fields ranked second in the NFL in punt average (48.8 yards per punt), second in net average (42.4, which was eighth-best in NFL history at the time), tied for third with 33 punts inside the 20-yard line and also recorded the third-longest punt (74 yards) during the season. Fields is one of only two Dolphins punters to be selected to the Pro Bowl, joining Reggie Roby (1984, 1989).

The 2012 campaign built off a strong 2011 season for Rizzi and the Dolphins special teams. Gosselin ranked Miami as one of the top five special teams units in the NFL for the second consecutive year, making the Dolphins the only team in the NFL to rank in the top five

during both the 2012 and 2011 seasons, following a second place finish in '11.

In 2012, Fields continued to establish himself as one of the most productive punters in NFL history, leading the NFL with a 50.2 average, while moving into first place in team history for highest-career punting average (46.4), highest-career net punting average (38.7) and second place in NFL history for highest-career punting average (46.4). Newcomer Marcus Thigpen became the first player in team history to return a kickoff (96 yards at Buffalo on November 5, 2012) and a punt (72 yards at Houston on September 9, 2012) for touchdowns in the same season. Thigpen also stood alone as the only player in the NFL to rank in the top five in kickoff return average (27.4) and punt return average (12.2) in 2012. Additionally, Miami became the first NFL team in the last 20 years to block a field goal, block a punt and recover their own onside kick in the same game when the unit accomplished that feat at the New York Jets on October 28, 2012.

Rizzi led an impressive 2011 season by the Dolphins special teams. The units showed the biggest improvement of any NFL special teams unit in the NFL from 2010 to 2011 according

to the annual special teams report compiled by Gosselin. The improvement saw the Dolphins jump from their 2010 ranking of 24th in the NFL to second in 2011. The 22-place advancement was aided by Carpenter's 13 of 16 in field goals from 40 yards and beyond and Fields' net punting average of 41.1 yards, finishing just behind the special teams units of the San Francisco 49ers.

After Rizzi took over the special teams in Week 5, the Dolphins improved in almost every major statistical special teams category, including net and gross punt average, punt and kick

return average, average drive start and opponent's gross and net punt average.

Rizzi joined the Dolphins with four years of experience as a collegiate head coach, including the 2008 season at the University of Rhode Island. Prior to taking over the program at URI, Rizzi was an assistant at Rutgers for the previous six seasons (2002-07), where he headed up the Scarlet Knights' special teams unit. He also tutored the team's running backs his first three years there and the linebackers for his final three. In addition, he held the title of assistant head coach from 2004-06 and associate head coach in 2007. In Rizzi's six years at Rutgers, he coached three players who earned first-team All-Big East honors in special teams including kick returner Nate Jones (2002), kick/punt returner Willie Foster (2005) and punter Joe Radigan (2006). Jones also was named the conference's co-Special Teams Player of the Year in 2002 while Foster was the Big East Special Teams Player of the Year in 2005.

Before his stint at Rutgers, Rizzi was the head coach at the University of New Haven, where he guided the Chargers to a three-year record of 15-14 from 1999-2001. Rizzi was the special teams and linebackers coach at Northeastern University in 1998. He coached at New Haven from 1994-97, where he was UNH's defensive coordinator in his final year there, after overseeing the special teams and defensive line his first three. Rizzi began his coaching career

as a graduate assistant at Colgate in 1993.

Rizzi played tight end at Rhode Island, where he first walked on in 1988. He went on to tally 160 receptions for 2,426 yards (15.2 avg.) and 15 touchdowns in his collegiate career and was a consensus All-American in 1992. Following his time at Rhode Island, Rizzi was signed as a free agent by the Philadelphia Eagles prior to beginning his coaching career.

A native of Hillsdale, New Jersey and a graduate of Bergen (N.J.) Catholic High School in New Jersey, Rizzi earned a degree in speech communications from URI in 1992. During the spring of 2013, Rizzi was inducted into the Bergen Catholic High School Hall of Fame. A two-sport high school star, he concluded his prep football career with 69 receptions, a school record which stood for 22 years, while also excelling as an All-League outfielder for the baseball team.

He and his wife, Tracey, have two daughters, Mackenzie and Alexandra, and three sons, Christian, Casey and Cameron.

### DARREN RIZZI'S COACHING CAREER

1993 Colgate – Graduate Assistant

1994-97 New Haven – Special Teams/Defensive Line Coach (1994-96)

– Defensive Coordinator (1997)

1998 Northeastern – Special Teams/Linebackers Coach

1999-2001 New Haven – Head Coach

**2002-07** Rutgers – Special Teams/Running Backs Coach (2002-03)

- Assistant Head Coach/Special Teams Coordinator/Running Backs Coach (2004)

Linebackers/Assistant Head Coach/Special Teams (2005-06)

- Outside Linebackers/Special Teams/Associate Head Coach (2007)

2008 Rhode Island – Head Coach

2009-present Miami Dolphins – Assistant Special Teams Coach (2009)

Special Teams Coach (2010)

Special Teams Coordinator (2011-15)

Assistant Head Coach/Special Teams Coordinator (2015-16) Associate Head Coach/Special Teams Coordinator (2017-)

#### 1972 DOLPHINS LEAD NFL IN POINTS SCORED AND ALLOWED

En route to their perfect 17-0 season, the 1972 Miami Dolphins led the NFL that year in both points scored and points allowed. During the regular season, they averaged 27.5 points per contest while yielding an average of only 12.2. They are one of only 12 teams in NFL history to achieve this feat, and of the other 11, only the 1996 Green Bay Packers went on to win the Super Bowl.



## TERRELL WILLIAMS

**DEFENSIVE LINE** 

COLLEGE: EAST CAROLINA // NFL: SIXTH SEASON // DOLPHINS: THIRD SEASON

Terrell Williams enters his third season with the Dolphins after being named defensive line coach on Feb. 6, 2015.

In 2016, Williams helped the Dolphins to their most successful season in eight years, winning 10 games and earning their first playoff berth since 2008. Defensive end Cameron Wake returned from an Achilles injury at 34 years old and had one of the most dominant seasons of his eight-year NFL career. Wake finished third in the AFC and tied for sixth in the NFL with 11.5 sacks. Miami won nine of its final 11 games and in those 11 contests, Wake was second in the NFL with 10.5 sacks. Since Williams joined the coaching staff in 2015, Wake has forced nine fumbles, the most in the NFL during that span, despite playing just seven games in 2015. Defensive tackle Ndamukong Suh once again ranked in the NFL's top 10 in sacks by a defensive tackle with five and his 72 total tackles (41 solo) were a career high and third among all interior defensive linemen in the league. Both Suh and Wake earned Pro Bowl selections.

In his first season with Miami, Williams helped the defensive line become one of just four NFL teams to have three players with six-plus sacks in 2015 (defensive end Cameron Wake, 7.0; defensive tackle Ndamukong Suh, 6.0; defensive end Olivier Vernon, 7.5). Wake posted four sacks in the win at Tennessee (10/18), tied for the fifth-most sacks in a single game in club history. He also helped Wake rank tied for second in the NFL with four forced fumbles in 2015 despite only playing in seven games due to injury. The defensive end totaled seven sacks for the sixth consecutive season and joined Julius Peppers as the only two NFL players to total at least seven sacks in each of the past six seasons.

Williams was also influential in the play of Vernon and Suh. Vernon finished the 2015 campaign with 36 quarterback hits, the third-most in the NFL, and tied for fourth among all players with 18 tackles for loss. Among all defensive tackles, Suh was second with 11.5 tackles for loss. He also was tied for fourth among players at his position with 20 quarterback hits.

Williams joined the Dolphins from the University of Florida, having been named the school's defensive line coach on Jan. 3, 2015. Prior to Florida, Williams spent three seasons as the defensive line coach for the Oakland Raiders (2012-14). In 2014, Williams' unit helped the defense rank eighth in the NFL in fewest rushing yards allowed per play (3.97) and finished second in the NFL in stuffs (tackles recorded at or behind the line of scrimmage) with 54. In 2013, the Raiders ranked 13th in the NFL and sixth in the AFC in rushing yards allowed per game (107.9), while limiting three opponents to less than 40 yards on the ground. Additionally that season, the Raiders held opponents to only five rushes of 20-ormore yards, tied for the fewest allowed in the league.

Prior to joining the Raiders, Williams spent two seasons (2010-11) as defensive line coach at Texas A&M. During his tenure, the Aggies advanced to a pair of bowl games, including a win over Northwestern in the Meineke Car Care Bowl of Texas in 2011. The Aggies led the nation with 51 sacks in 2011 and finished third nationally with an average of eight tackles for loss per game. In 2010, Williams helped lead the Aggies to a share of the program's first Big 12 South crown in more than a decade and a berth in the Cotton Bowl. Texas A&M allowed just 101.9 rushing yards per game, ranking 12th in the nation. In his first season, A&M improved from 90th to 30th nationally in rushing defense, allowing 130.2 yards per contest.

Williams came to A&M after four years (2006-09) as the defensive line coach at Purdue. During his time with the Boilermakers, Williams coached the entire line each year with the exception of 2008, when he focused solely on the defensive end position. During his time at Purdue, Williams tutored future NFL lineman Anthony Spencer, who led the NCAA in tackles for loss and was a first-team All-American before becoming a first-round pick of the

Dallas Cowboys. He also coached future NFL players Cliff Avril, Alex McGee, Mike Neal, Ryan Kerrigan and Kawann Short.

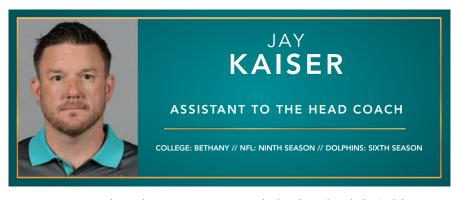
Prior to his tenure at Purdue, Williams coached the defensive line at Akron from 2004-05. During his time at Akron, the Zips won the Mid-American Conference championship game (2005) and played in the Motor City Bowl, both marking firsts in program history. Williams spent two years (2002-03) as the defensive line coach at Youngstown State and served on the coaching staff at North Carolina A&T from 1999-2001. He helped North Carolina A&T rank third in total defense among NCAA Division I-AA schools in 1999, allowing 259.4 yards per game, and fifth in 2000 with 261.2 yards per game. Williams got his start in coaching working with the defensive line at Fort Scott Community College during the 1998 season.

In 2007, Williams served an internship with the Seattle Seahawks, assisting the defensive line during training camp. During the summer of 1999, Williams interned with the Jacksonville Jaguars, assisting with the defensive line, and with the Dallas Cowboys in 2008.

A native of Los Angeles, Williams played nose guard at East Carolina and helped the Pirates to a Liberty Bowl victory over Stanford in 1995. He transferred to East Carolina from West Los Angeles College and earned a bachelor's degree in communications with a minor in history. He and his wife, Tifini, have two sons, Tahj and Tyson, who passed away in 2012.

### TERRELL WILLIAMS' COACHING CAREER

1998 Fort Scott CC - Defensive Line Coach 1999-2001 North Carolina A&T - Defensive Line Coach Youngstown State - Defensive Line Coach 2002-03 2004-05 Akron - Defensive Line Coach 2006-09 Purdue - Defensive Line Coach 2010-11 Texas A&M - Defensive Line Coach 2012-14 Oakland Raiders - Defensive Line Coach 2015 Florida - Defensive Line Coach 2015-present Miami Dolphins - Defensive Line Coach



Jay Kaiser enters his sixth season as assistant to the head coach with the Dolphins. He is responsible for assisting Head Coach Adam Gase in organizing football operations for the club. Kaiser manages several elements of Gase's off-field agenda, involving the day-to-day schedule, player and staff communications and the football calendar, including the offseason programs, minicamps and training camp.

In the three years (2009-11) before coming to the Dolphins, Kaiser served in a similar capacity for Raheem Morris, the head coach of the Tampa Bay Buccaneers, including the Bucs' 10-6 season in 2010.

Prior to joining the Buccaneers, Kaiser spent seven seasons (2002-08) on the Kansas State football staff. In 2008, he served as the director of recruiting operations for the Wildcats. In addition to organizing Kansas State's recruiting efforts, he assisted with day-to-day operations and oversaw the Powercat Pride program.

Kaiser served as a graduate assistant at Toledo before working for Kansas State, where he spent one year as the Rockets' assistant quarterbacks and receivers coach. He also coached tight ends and special teams at Northern Iowa as an assistant coach in 1999 following a two-year stint as a graduate assistant at Northwest Missouri State. While on staff with the Bearcats, Kaiser helped the program win an NCAA Division II national title.

Kaiser received his start as a student coach at Bethany College from 1993 through 1996. He earned a bachelor's degree from Bethany and later added a master's degree from Northwest Missouri State.

A native of Liberal, Kansas, Kaiser is married to his wife, Camille. The couple has two children, Karson and Payton.

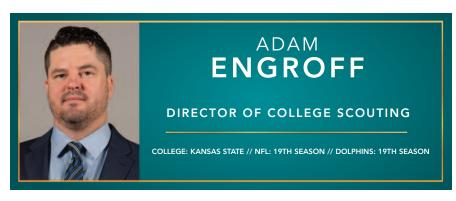


Ryan Condon is entering his third season with the Miami Dolphins and first as a coaching assistant. He was promoted to football operations coordinator in 2016 and coaching assistant in 2017. Condon serves as an administrative assistant to Head Coach Adam Gase and works with the offensive coaching staff in their weekly preparation.

Condon earned his bachelor's degree in business administration from Ithaca College, where he also played quarterback for the Bomber football team. While at Ithaca, he interned with the NFL league office in London, Priority Sports & Entertainment and the Ithaca College Athletic Department.

Condon is originally from Westwood, New Jersey and currently resides in Fort Lauderdale.

### PLAYER PERSONNEL



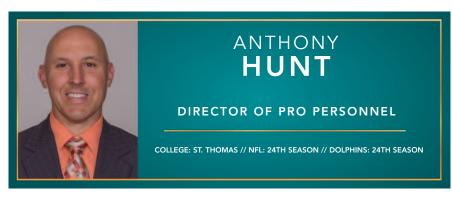
Adam Engroff is entering his 19th season with the team and his second as the team's director of college scouting. In his role, Engroff oversees the team's college scouting department and is also responsible for scouting the top prospects across the entire country.

He previously spent four seasons as a national scout, where he was responsible for scouting the entire country. Engroff spent nine seasons as a regional scout covering the Western portion of the country in the team's scouting system.

Engroff first joined the Dolphins in 1999 in the team's college scouting department. During that time, he performed a myriad of functions, including college scouting and draft preparation. Prior to his tenure with the Dolphins, Engroff worked in football operations for the Orange Bowl Committee from 1998-99. He also worked for the Prep Recruiting Network from 1997-98, where he scouted high school football players.

A native of Topeka, Kansas, Engroff received his undergraduate degree from Kansas State in 1997. He went on to earn his master's degree in sports administration from Lynn University in Boca Raton, Fla., in 2000.

Engroff and his wife, Beth, reside in Boise, Idaho, with their three sons, Austin, Brody and Beau.



Anthony Hunt is in his 24th season with the Dolphins and his fifth as the director of propersonnel, after being promoted to the position in 2013. Hunt works closely with Executive Vice President of Football Operations Mike Tannenbaum and General Manager Chris Grier to continually upgrade the roster through free agent acquisitions, trades, waiver claims and practice squad signings. He assists Head Coach Adam Gase and the coaching staff with their weekly preparation for upcoming opponents by providing advance scouting reports during the season.

Hunt is responsible for overseeing the team's pro scouting efforts which include player evaluations, managing depth charts, organizing tryouts and monitoring transactions around the NFL as well as other professional leagues. Hunt collaborates with football administration and analytics to assess the marketplace and establish contract values heading into the free agency period. He helps the college scouting department with evaluating prospects, attending pro days and identifying team needs leading up to the annual draft.

Hunt previously served as a national scout for the Dolphins and oversaw the Eastern half of the United States from 2009-2012. He covered the Southeast, Southwest, Northeast and parts of the Midwest as a regional scout from 2003-2008. He was the club's BLESTO representative in his first few seasons as a scout from 2000-2002. Hunt was a scouting assistant from 1996-1999 after beginning his career as a personnel intern from 1994-1995.

During Hunt's tenure with the Miami Dolphins, he has had the privilege of working with legendary coaches Don Shula, Bill Parcells, Jimmy Johnson and Nick Saban.

A Miami native, Hunt attended Archbishop Curley-Notre Dame High School and graduated from St. Thomas University, where he earned a bachelor's degree in sports administration. He and his wife, Suzy, have two sons, Keaton and Marshall, and a daughter, Jolie.

#### **DUAL 100-YARD RUSHING GAMES**

In the history of the franchise, the Dolphins have had four dual 100-yard individual rushing games and the team is 4-0 in those games. The combination of Larry Csonka and Jim Kiick had two dual 100-yard games, both of which were during the 1971 season. Kiick (20 carries for 108 yards) and Csonka (20-103-1) first accomplished the feat on Sept. 26 at Buffalo. Csonka (20-137-2) and Kiick (17-121) again both surpassed the 100-yard mark on Oct. 24 at the N.Y. Jets. In 1974, Benny Malone (19-104-1) and Don Nottingham (10-102-1) both rushed for 100-plus yards on Oct 27 at Baltimore. In 1975, Nottingham (21-102-3) teamed with Mercury Morris (31-125) to both gain 100-yards on Oct. 5 at Green Bay.



### TERRY BRADWAY

**SENIOR SCOUT** 

COLLEGE: ROWAN // NFL: 32ND SEASON // DOLPHINS: THIRD SEASON

Terry Bradway is entering his third season as a member of the Dolphins' scouting staff. As senior scout, he is primarily focused on scouting the East Coast region for the organization.

Prior to Miami, Bradway spent the previous 14 seasons (2001-14) in various roles with the New York Jets, with his last two as senior director of college scouting. Following the 2012 NFL draft, Bradway added the responsibility of overseeing all team efforts surrounding the draft, a role he had from 2006-08. During that span, he also oversaw the Jets' pro scouting operations. For five seasons (2001-05), he served as the Jets' general manager and executive vice president. During that time, the Jets appeared in the postseason three times in four years (2001, '02, '04), earning Bradway Executive of the Year honors in 2002 by the New Jersey Sportswriters Association.

Bradway originally joined the Jets in 2001 after having worked for the Kansas City Chiefs for nine seasons in the team's player personnel department. He held several positions in Kansas City, including vice president of player personnel (2000), director of player personnel (1997-99) and director of college scouting (1992-96). The Chiefs had seven winning seasons and five postseason appearances in his nine years.

Prior to the Chiefs, he spent six years (1986-91) as a scout with the New York Giants, participating in two Super Bowl runs (XXI and XXV). Bradway also spent three seasons (1983-85) as assistant director of player personnel for the USFL's Philadelphia/Baltimore Stars, highlighted by three championship game appearances and two USFL titles. Bradway started his football career as a graduate assistant coaching the receivers at the University of Cincinnati in 1978 and as running backs coach at the United States Merchant Marine Academy in 1979.

The former defensive back at Trenton State (now the College of New Jersey) earned three letters there before transferring and graduating from Glassboro State (now Rowan University) with a bachelor's degree in health/physical education in 1978. He earned his master's degree in health and physical education from Rowan in 1982. Born in Atlantic City, New Jersey, he was inducted into the Holy Spirit High School (Absecon, N.J.) Hall of Fame in October 2004.

Bradway and his wife, Kathy, have two sons, Mike and Tom, and a daughter, Jen. Jen played lacrosse at Delaware before graduating in December 2011. Mike played tight end and graduated from Villanova, is currently the assistant director of college scouting for the Philadelphia Eagles. Tom played wide receiver and graduated from Temple.

#### **DUAL 100-YARD RECEIVING GAMES**

In the history of the franchise, the Dolphins have had 22 dual 100-yard receiving games, 24 including playoffs. The most frequent duo has been Mark Clayton and Mark Duper, who combined for four dual 100-yard receiving games. Overall, Clayton was part of eight such games while Duper was in seven. The most recent game in which the Dolphins had two players attain the 100-yard mark occurred on Sept. 18, 2016 when Jarvis Landry accumulated 137 yards on 10 receptions and DeVante Parker totaled 106 yards on eight catches at New England. The Dolphins are 9-13 in regular season games when they have had a pair of 100-yard receivers and 10-14 overall, including playoffs.



## BROCKINGTON

NATIONAL SCOUT

COLLEGE: MASSACHUSETTS // NFL: 21ST SEASON // DOLPHINS: 12TH SEASON

Ron Brockington is entering his 12th season as a member of the Dolphins' scouting staff after spending the previous nine years in the player personnel department of the New York Jets, including the last seven as a scout. The Dolphins promoted him to national scout in 2016. Brockington started full-time with the Jets in 1997 when he worked in the team's personnel

Brockington started full-time with the Jets in 1997 when he worked in the team's personnel department. After two years as an assistant in player personnel, he was elevated to a scout for the 1999 season.

Brockington is a 1997 graduate of the University of Massachusetts-Amherst where he lettered as a running back for three seasons (1994-96). He had his best year as a senior, when he led the team with 776 yards rushing and six touchdowns on 123 attempts (6.3 avg.).

Brockington earned his bachelor's degree in sports management. During the summers while he was in college (1993-96), Brockington worked in the Jets' operations department where he served in a myriad of roles. From 1991-93, he worked in the club's equipment room as a student assistant. As a high school student, he also helped in the team's marketing department in the summer of 1990.

<sup>1</sup>Brockington is a native of Hempstead, New York, where he was a two-time All-Long Island linebacker (1990-91) at Hempstead High School. He resides in Indianapolis with his wife, Aixa, daughters, Dajanae and Savaya, and son, Christopher.



# WINSTON

NATIONAL SCOUT

COLLEGE: TEXAS A&M // NFL: 12TH SEASON // DOLPHINS: 10TH SEASON

Matt Winston enters his 10th season with the Dolphins and second in his current role as a national scout. He spent the previous five seasons as a college scout, focusing on the Southwest region of the country.

In 2010, he served as a pro scout and spent his first two seasons in Miami working in the player personnel department as a scouting assistant, where he performed a variety of functions to aid in the day-to-day operations of the department.

Prior to joining the Dolphins in 2008, Winston was the Director of Football Operations at Florida International University in 2007 and worked as a college scouting intern for the Houston Texans in 2006.

Winston completed his bachelor's degree at Texas A&M in economics and earned his MBA from Florida Atlantic University.

A native of Midland, Texas, Winston resides in Frisco, Texas, with his wife and three children.



## **CHRIS** BUFORD

**COLLEGE SCOUT** 

COLLEGE: BAYLOR // NFL: SIXTH SEASON // DOLPHINS: SIXTH SEASON

Chris Buford is entering his sixth season with the team and fourth as a college scout. Buford will focus on the Midwest region of the country for the third straight season after covering the Northeast region in 2014.

Buford joined the Dolphins in 2012 as an assistant in the team's scouting department. Over those two seasons, he provided support to all levels of the department while focusing on overall evaluation and preparation for the NFL draft.

Prior to his tenure with the Dolphins, Buford was a four-year letterwinner for the Baylor football team (2007-10). He appeared in 30 games in his career and, as a senior, he was a part of a Bears football team that made its first bowl appearance since 1994. Buford was a four-time member of the Big 12 Commissioner's Honor Roll and earned a degree in education with a minor in corporate communications. He also received a master's degree from Baylor in sports management in 2012.

A native of Arlington, Texas, Buford attended Bowie High School and earned honorable mention all-district honors as a senior football player. Buford currently resides in Brookfield, Wisconsin with his wife, Jasmine, and their daughter, Charley Rose.



## LENNY McGILL

**COLLEGE SCOUT** 

COLLEGE: ARIZONA STATE // NFL: 18TH SEASON // DOLPHINS: THIRD SEASON

Lenny McGill enters his third season with the Dolphins after spending the prior six seasons (2009-14) with the Denver Broncos. In his current role, he is responsible for scouting the West Coast region of the Dolphins scouting system.

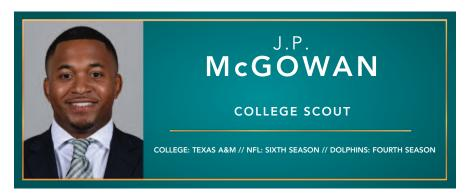
McGill scouted the Southwest region for the Broncos in 2014 after spending his first five years with the team as assistant director of college scouting. His scouting efforts helped Denver capture three consecutive AFC West division titles from 2011-13 with a young nucleus of talent that played major roles for the club. The Broncos went on to win the AFC Championship game in 2013 and play in Super Bowl XLVIII.

McGill joined the Broncos after nine years (2000-08) as a college scout for the Green Bay Packers following the conclusion of his five-year NFL playing career. As a college scout with the Packers, McGill was responsible for scouting the Central Plains region. Hired by Green Bay in 2000, he was part of five playoff berths and four division titles.

Before beginning his scouting career, McGill played cornerback in the NFL and saw time in 62 career regular-season games (nine starts) and three postseason contests with Green Bay (1994-95), Atlanta (1996-97) and Carolina (1998). He totaled 104 tackles (84 solo), four interceptions, 16 pass breakups, one sack, two fumble recoveries and one forced fumble during his NFL career.

McGill played at Arizona State University from 1990-93 and was a two-year starter for the Sun Devils, earning honorable mention All-Pac-10 honors as a senior. He also lettered for three seasons on the Sun Devils' track and field team, finishing second in the conference in the triple jump as a sophomore.

McGill is a graduate of Arizona State with a bachelor's degree in criminal justice.



J.P. McGowan is entering his fourth season as a member of the Dolphins and his second as college scout after he was promoted from scouting assistant in 2016. In his role, he is responsible for evaluating players at schools in the Northeast region of the country in preparation for the NFL draft.

Prior to joining the Dolphins, McGowan spent three seasons in the scouting department of other NFL teams, first as a scouting intern for both the Houston Texans (2009-10) and the Tennessee Titans (2012-13), and most recently as a scouting assistant with the Philadelphia Eagles (2013-14).

A native of Houston, McGowan graduated from Texas A&M in 2010 where he worked in the recruiting department during his time there (2006-10). McGowan also received a master's degree in sports business from the University of Washington in 2011.

McGowan and his wife, Melissa, reside in Miami.



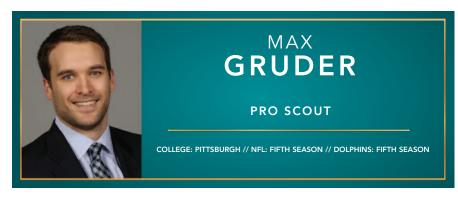
Chase Leshin is entering his ninth season with the team and his second as player personnel coordinator/college scout. He spent four seasons as player personnel coordinator after serving as the college scouting coordinator from 2011-12.

He is responsible for managing college data, including compiling and distributing scouting reports, and organizing and planning the yearly player personnel calendar. Additionally, he assists with all levels of the department, professional and college, and scouts the state of Florida, Georgia and South Carolina.

Leshin joined the Dolphins in 2009 in the equipment department as a staff assistant and worked as an operations assistant in 2010 before transitioning to the player personnel

department in 2011.

A native of Corpus Christi, Texas, Leshin earned a Bachelor of Business Administration degree in marketing from Texas. In his senior year, he worked for the Longhorn football team in the equipment department, where he received the Darrell K. Royal Memorial Scholarship. Leshin resides with his wife, Krysten, in Fort Lauderdale.



Max Gruder is entering his fifth season with the team and his fourth as a pro scout after spending 2013 as a scouting assistant. In his current role, he monitors personnel moves throughout the NFL, evaluates professional players and manages player databases. Gruder also performs advance scouting for future opponents.

Gruder joined the Dolphins in 2013 as an assistant in the team's scouting department. In that role, he provided support to all levels of the department while focusing on overall

evaluation and preparation for the NFL draft.

Prior to his tenure with the Dolphins, Gruder was a four-year letterwinner at linebacker with the University of Pittsburgh football team. He signed with the Atlanta Falcons as an undrafted free agent following the 2012 NFL draft before being released at the end of training camp.

At Pittsburgh, Gruder appeared in 52 games with 39 starts and totaled 296 tackles (159 solo), 13.5 tackles for loss, one sack and one interception. As a senior, he recorded a career and team-high 116 total tackles, 8.5 tackles for loss, 0.5 sacks and was named second-team All-Big East. Additionally, he was a two-time honoree on the Big East All-Academic team who majored in business.

A native of Charlotte, North Carolina, Gruder attended Charlotte Country Day School, where he played linebacker and was selected to the first-team All-North Carolina Independent School Association as a senior.

Gruder currently resides in Davie.

#### THREE DOLPHINS NAMED PRO BOWL MVP

Three Dolphins have been named Most Valuable Player in the Pro Bowl. The first to do it was kicker Garo Yepremian, who accomplished the feat in the 1974 game, when he kicked five field goals, including a 42-yarder with 21 seconds remaining, lifting the AFC to a 15-13 victory over the NFC. Almost 30 years later, running back Ricky Williams duplicated the achievement, when he rushed for 56 yards and two touchdowns, and forced a fumble on special teams, en route to the AFC's 45-20 triumph in the 2003 contest, following the 2002 season. The most recent Dolphins player named Pro Bowl MVP was wide receiver Brandon Marshall, as he caught six passes for 176 yards and a Pro Bowl-record four touchdowns as the AFC used a second-half surge to beat the NFC, 59-41, in the 2012 Pro Bowl.



## CHRIS ROSSETTI

PRO SCOUT

COLLEGE: GUELPH // NFL: THIRD SEASON // DOLPHINS: THIRD SEASON

Chris Rossetti is entering his third season with the Dolphins and second as a pro scout after being promoted in 2016. He originally joined the Dolphins as a pro personnel assistant in 2015 after serving as the director of player personnel for the Toronto Argonauts in the CFL. In his current role, he monitors personnel moves throughout the NFL, evaluates professional players in the NFL, Canadian Football League and Arena Football League and manages

player databases. Rossetti also performs team advancing for future opponents.

Prior to Miami, Rossetti spent three seasons (2012-14) in the CFL with the Toronto Argonauts' player personnel department. He initially began as a scouting assistant in 2012 on the 100th Grey Cup team before being promoted to player personnel assistant the following year and serving as director of player personnel in 2014. His duties included recruitment strategies in both Canada and the U.S., hosting free agent camps, scouting NFL camps, contract negotiations and coordinating CFL draft preparation. While with Toronto, Rossetti was responsible for the signing of both wide receiver Vidal Hazelton and defensive end Tristan Okpalaugo who went on to win back-to-back CFL East Division Rookie of the Year awards, the first time for Toronto in 28 years.

A four-year letterman and two-year starter as a quarterback at the University of Guelph (Ontario), Rossetti was named OUA Player of the Week in 2010 and was an Academic All-

Canadian in 2011. He graduated in 2012 with an honors degree in history.

Rossetti is a Mississauga, Ontario native and attended St. Michael's College School in Toronto where he played quarterback. His team lost only one game in four seasons and captured three Provincial championships.

Rossetti and his wife, Alex, currently reside in Fort Lauderdale.



## ANDY HOWELL

PLAYER PERSONNEL SCOUT

COLLEGE: OHIO // NFL: FIFTH SEASON // DOLPHINS: SECOND SEASON

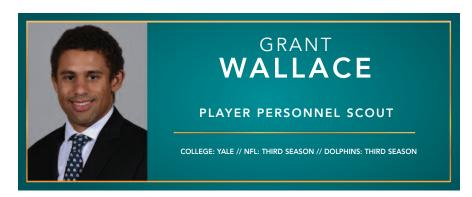
Andy Howell is entering his second season with the Dolphins and his first as player personnel scout. In his current role, he monitors personnel moves throughout the NFL, evaluates professional players, and assists with the advancing of future opponents.

Howell joined the Dolphins after one year at Western Michigan, where he oversaw all aspects of the football recruiting department as the director of player personnel, including initial player evaluation, coordinating recruiting visits, arranging coaches recruiting schedules and management of social media accounts.

Prior to that, Howell spent two years with the New York Jets as a pro personnel intern, where he evaluated professional players, coordinated free agent workouts, created player profile tapes and assisted with player database management. He also spent one season with the Cleveland Browns as a college scouting assistant in 2012 and was a training camp intern in the Browns scouting department in 2011.

Howell was a walk-on safety at the University of Kansas prior to earning his bachelor's degree in sports management from Ohio University. He was a student assistant at Ohio, where he worked primarily with the defensive line and in the recruiting department.

A native of Avon Lake, Ohio, Howell currently resides in Davie with his wife, Tara.

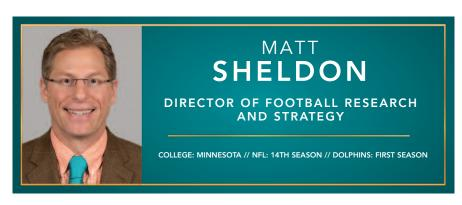


Grant Wallace is entering his third season with the Dolphins and his first as player personnel scout. He spent the 2016 season as a player personnel assistant and the 2015 season as a scouting intern, assisting both the college and pro personnel departments.

In his current role, Wallace assists both the college and pro personnel departments in daily operations, assisting with player evaluations and traveling to different colleges around the country. Additionally, Wallace will continue to evaluate current NFL players around the league and assist with advanced scouting for the coaching staff.

Wallace attended Yale University where he was a three-year letterman and three-year starter at wide receiver. Wallace finished his collegiate career ranked No. 4 all-time in school history in receptions (146) and receiving yards (1,923). He led the FCS in receiving yards per game (113.9) as a senior.

A native of St. Louis, Wallace graduated from Yale with a degree in political science. He currently resides in Fort Lauderdale.



Matt Sheldon joins the Dolphins in his first season as the team's director of football research and strategy, focusing on league-wide research, self-scouting and strategy.

Sheldon brings a diverse background to the Dolphins, having previously served in analytics, coaching and video. He was most recently director of analytics and football research for the Chicago Bears (2015-16). Previous, he was director of sports solutions development with Zebra Technologies (2013-14), the official player tracking provider of the NFL.

Sheldon spent 12 seasons as a coach at the professional level. In 2012, he coached linebackers for the Montreal Alouettes of the CFL, mentoring linebacker Shea Emry to all-star and East Division Most Outstanding Defender honors. From 2010-11, Sheldon was the assistant defensive backs coach with the Minnesota Vikings.

From 2006-09, Sheldon coached linebackers with the Buffalo Bills, developing middle linebacker Paul Posluszny, who earned team defensive MVP honors in 2008. In 2009, the Bills defense was second in the NFL with 28 interceptions.

Sheldon joined the NFL coaching ranks with the St. Louis Rams (2001-05), where he was a defensive and special teams assistant. In his first season, the Rams were NFC champions and played in Super Bowl XXXVI.

Sheldon began his coaching career at Wisconsin (1997-1999), where he served as a graduate assistant and assisted with the secondary. He helped the Badgers become the only school in Big Ten history to win back-to-back Rose Bowls.

Passionate about evangelizing the game at every level, Sheldon has been a clinician for professional, collegiate and high school teams and leagues in both North America and Europe, most recently speaking at the USA Football National Conference. He played defensive back at Minnesota (1987-91) and earned an undergraduate degree from the Carlson School of Management and is a graduate of the University of Wisconsin MBA program.



Brian Fleury enters his second season with the Dolphins and first as the director of football research. In his role, he works closely with Defensive Coordinator Matt Burke to help prepare for upcoming opponents and follow league-wide trends.

Fleury was Miami's football research analyst in 2016 and joined the team from the Cleveland Browns, where he coached outside linebackers from 2014-15.

Fleury was Cleveland's outside linebackers coach in 2015 and assistant linebackers coach in 2014 and oversaw the outside linebackers during both seasons. In 2014, he helped guide sixthyear NFL veteran Paul Kruger to career highs in tackles (53), sacks (11) and forced fumbles (4).

As a quality control coach for the Buffalo Bills in 2013, Fleury worked with the linebacker unit. He helped develop current Dolphins linebacker Kiko Alonso during his rookie season with the Bills. Alonso totaled 159 tackles (87 solo), four interceptions, two sacks, four passes defensed, two fumble recoveries and one forced fumble and was named PFWA NFL Defensive Rookie of the Year.

Fleury spent four seasons at Towson (2009-12), where he served as the special teams coordinator and coached the defensive backs. He helped the team achieve top 10 national rankings in kickoff return yardage (24.28 yards per return) in 2011 and punt return defense (3.46 yards per return) in 2010. Towson won the Colonial Athletic Association in 2011 and earned a share of the conference title in 2012.

Fleury was the defensive coordinator (2006-08) and defensive backs coach (2005) at Sacred Heart. He spent time as a graduate assistant (2004) and coaching intern (2003) at Maryland.

A four-year quarterback at Towson (1998-2002), Fleury earned his bachelor's degree in sports management from the school in 2002. He and his wife, Natasha, have a daughter, Nadia, and reside in Plantation.



## **DENNIS** LOCK

**DIRECTOR OF ANALYTICS** 

COLLEGE: ST. LAWRENCE // NFL: FOURTH SEASON // DOLPHINS: FOURTH SEASON

Dennis Lock is entering his fourth season with the Dolphins. He was promoted to director of analytics in 2015 after serving as head analyst in 2014. In his role, he supports football operations through statistical analysis and research.

Lock graduated with his PhD in statistics from Iowa State University with a dissertation on utilizing statistics in sports. While at Iowa State, Lock worked as a consultant for many academic departments as well as the Iowa State University men's basketball team. During this time, he also served as a co-author on a prominent statistics textbook, currently in its second edition.

Originally from Canton, New York, Lock earned his bachelor's degree in mathematics from St. Lawrence University in 2008. He and his wife, Amy, have a daughter, Jocelyn, and reside in Fort Lauderdale.



## TOM PASQUALI

FOOTBALL ADMINISTRATION/ STRATEGIC PLANNING COORDINATOR

COLLEGE: ST. LAWRENCE // NFL: FOURTH SEASON // DOLPHINS: FOURTH SEASON

Tom Pasquali enters his fourth season with the Dolphins and first as football administration/strategic planning coordinator.

Pasquali's primary responsibilities include assisting with the club's salary cap planning and management as well as in veteran player contract negotiation strategy. He is responsible for NFL player contract and marketplace analysis and statistical and salary cap related studies. Pasquali also collaborates with the coaching and personnel staffs on a variety of analytics projects.

Pasquali spent the previous three seasons as a football analyst. As part of the football analytics group, he supported the department in the gathering and interpretation of statistics and data for the coaching staff, pro personnel and sports science departments.

Upon graduating from St. Lawrence University with a degree in mathematics, Pasquali earned his master's degree in applied statistics from Villanova University. While at Villanova, he tutored for the statistics department and interned at Turnkey Sports & Entertainment.

A Voorheesville, New York native, Pasquali also interned for the New York Yankees as a quantitative analyst in their baseball operations department before joining the Dolphins. He resides in Davie.

### SPORTS PERFORMANCE



## WAYNE **DIESEL**

SPORTS PERFORMANCE DIRECTOR

COLLEGE: WITWATERSRAND // NFL: THIRD SEASON // DOLPHINS: THIRD SEASON

Wayne Diesel enters his third season with the Miami Dolphins as the sports performance director. He oversees all of the team's sports science initiatives and works closely with the training and strength and conditioning departments. His focus includes player load monitoring, recovery, injury prevention and rehabilitation in an effort to reach optimal performance. This includes vetting and exploring new technology.

Diesel joined the Dolphins after spending the previous 12 years (2003-15) as head of medical services with Charlton Athletic (2003-07) and Tottenham Hotspur Football Club

(2007-15) of the English Premier League.

Diesel has 12 years of experience running private physiotherapy practices, including setting up the first physiotherapy practice at the Sports Science Institute of South Africa based in Cape Town. While in South Africa, he worked as head physiotherapist for a range of different sports. Additionally, Diesel was appointed as the head physiotherapist for South African teams at the All African (1992), Olympics (1996) and Commonwealth Games (1998).

A native of South Africa, Diesel graduated as a physiotherapist from the University of Witwatersrand in 1986 and then gained a first-class pass in sports science in 1988 allowing him to proceed directly to a PhD in exercise physiology, which was completed in 1994. Diesel and his wife, Jean, have one son, Nicholas, and one daughter, Christine.



## MARY ELLEN **KELLY**

**TEAM NUTRITIONIST** 

COLLEGE: BOSTON UNIVERSITY // NFL: FOURTH SEASON // DOLPHINS: FOURTH SEASON

Mary Ellen Kelly joined the Miami Dolphins as team nutritionist in November 2014 as part of the organization's efforts to improve player performance and health. She is responsible for nutrition education, individual meal planning, recovery nutrition protocols, and medical nutrition therapy. She works with food service providers regarding all team meals both at home and on the road. Kelly also collaborates with the medical, strength & conditioning and sports science staffs on various areas including body composition management, hydration and electrolyte protocols, nutrition related lab analysis and dietary supplementation.

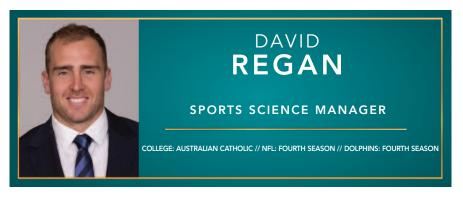
Kelly came to the Dolphins after serving as the head sports nutritionist at the University of North Carolina from 2011-14 and staff sports nutritionist in 2010. In that role, she worked closely with UNC's varsity athletic program, providing sports nutrition education, menu planning, dietary supplement review and individual nutrition counseling.

Prior to working at UNC, she served as the campus dietitian and sports nutritionist at St. John's University in Queens, New York, where she collaborated with dining services and the Department of Student Wellness as well as worked closely with its varsity Division I athletics

programs.

Kelly holds a Bachelor of Science in nutrition from Boston University, where she was a member of the varsity women's track and field team. She earned her master's degree in clinical nutrition from New York University and completed her clinical training at the James J. Peters Veteran's Affairs Medical Center in Bronx, N.Y. Kelly is credentialed as a registered dietitian (RD) and certified specialist in sports dietetics (CSSD). Additionally, she is a member of the Academy of Nutrition and Dietetics; Sports Cardiovascular, and Wellness Nutrition (SCAN) dietetics practice group; and the Collegiate & Professional Sports Dietitians Association (CPSDA).

A native of Boston, Kelly and her husband, Peter, reside in Fort Lauderdale.



Dave Regan is entering his fourth season with the team as sports science manager. In his role, he helps support the strength and conditioning department through examining player performance.

Prior to joining the Dolphins, Regan worked in the training room department for Port Adelaide Football Club from 2010-14, which plays in the Australian Football League. While working for Port Adelaide, he attended Edith Cowan University in Perth, Australia and earned a master's degree in exercise science in 2014. Additionally, from 2008-14, he taught at Mazenod College and was the director of sport from 2012-14.

A native of Melbourne, Australia, Regan graduated from Australian Catholic University in 2006 with a degree in exercise science. While there, he was a member of the Australian Rules football team and cricket team.

Regan resides in Fort Lauderdale.

#### THE 200-YARD MAN

Running back Jay Ajayi rushed for 200 yards in three contests in 2016, including back-to-back games in Week 6 and Week 7, becoming one of only four players to accomplish that feat in NFL history. Two of his 200-yard games came against the Buffalo Bills while the other was vs. the Pittsburgh Steelers. Ajayi joined O.J. Simpson (1973 and 1976), Earl Campbell (1980) and Ricky Williams (2002) as the only players in NFL history to rush for 200-plus yards in consecutive games. He became one of just four NFL players to ever rush for 200 yards at least three times in the same season. The others to do so are Campbell (1980, four times), Simpson (1973, three times) and Tiki Barber (2005, three times). Ajayi rushed for 420 yards in two games against Buffalo in 2016, the fourth-highest rushing total against one team in a single season, trailing Jamal Lewis (500 vs. Cleveland in 2003), Simpson (469 vs. New England in 1973) and LaDainian Tomlinson (430 vs. Oakland in 2003).



## MICHAEL WAHLE

MANAGER, SKILLS DEVELOPMENT

COLLEGE: NAVAL ACADEMY // NFL: 14TH SEASON // DOLPHINS: THIRD SEASON

Mike Wahle enters his third season with the Dolphins and first as skills development manager. He previously served as head of applied innovations in 2016. Wahle joined the organization in 2015 as a sports performance assistant and was later elevated to assistant tight ends coach during the 2015 season.

Wahle is primarily responsible for assisting players in the identification and development of core components of their essential skills, such as tackling and blocking. The skills development program works in unison with Miami's offseason training, presenting opportunities for players to enhance their skill-specific movement patterns, create routines, and further develop their technical mastery.

During the season, Wahle continues supporting player's on-field success through an in-game pattern assessment and development model. In collaboration with the sports performance team and coaching staff, Wahle develops individual plans to help players maintain or improve their technical abilities during the regular season and playoffs. He also is responsible for vetting and developing relationships with new initiatives for the sports performance team and conducting studies to enhance the athletic performance of the team, working with athletes on return-to-play protocols, and assisting the strength and conditioning staff in their endeavors.

Wahle played 11 years in the NFL with the Green Bay Packers (1998-2004), Carolina Panthers (2005-07) and Seattle Seahawks (2008). He played in 152 regular season games with 138 starts on the offensive line and also appeared in and started nine playoff contests. He earned All-Pro and Pro Bowl honors in 2005. Wahle played collegiately at the United States Naval Academy.

A native of Portland, Oregon, Wahle resides in Weston, with his wife, Trina, and two children, Teagan and Maddox.

### ATHLETIC TRAINING



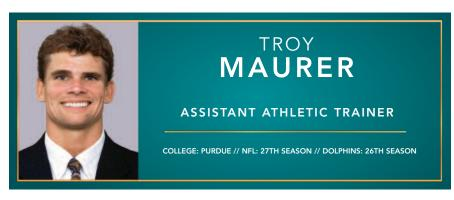
Ryan Grove is entering his fourth season as head athletic trainer with the Dolphins after spending 17 seasons with the Pittsburgh Steelers. Along with Troy Mauer, Naohisa Inoue and

Jonathan Gress, Grove is responsible for the day-to-day treatment and rehabilitation of Dolphins players in coordination with the club's medical staff.

Prior to joining the Dolphins, Grove was the Steelers assistant athletic trainer for 15 years (1999-2013). He was part of a staff named the 2008 Professional Football Athletic Training Staff of the Year by the Professional Football Athletic Training Society. He initially served as an intern athletic trainer for the Steelers for the 1992-93 seasons and a graduate assistant athletic trainer for the team from 1994-96.

Grove graduated magna cum laude, receiving his Bachelor of Science degree in athletic training from the University of Pittsburgh in 1993, and a master's degree in athletic training/exercise physiology in 1996. He previously served as an assistant athletic trainer at East Tennessee State University, where he was the head athletic trainer for the school's men's basketball, baseball and tennis teams.

An Indiana, Pennsylvania native, Grove is a member of the Association of Florida Athletic Trainers, the American College of Sports Medicine and National Athletic Trainers' Association. Grove and his wife, AnnMarie, have one daughter, Samantha Ann, and one son, Tyler Ryan, and reside in Davie.



Troy Maurer is entering his 26th season as assistant athletic trainer with the Dolphins, having joined the organization in 1992. Along with Naohisa Inoue, Jonathan Gress and under the direction of Head Athletic Trainer Ryan Grove, he assists with the day-to-day training room operation and the rehabilitation of injured Dolphins players.

Following the 2011 season, Maurer was awarded the AFC Tim Davey Assistant Athletic Trainer of the Year by the Professional Football Athletic Trainers Society. Maurer was the second recipient of the honor, which recognizes one assistant athletic trainer from each conference. As voted by the members of the PFATS, this award is emblematic of the commitment, dedication and high level of integrity that Tim Davey brought to the field of Athletic Training and is representative of his level of service which he dedicated to his surrounding community.

In 2006, Maurer was part of the staff that was recognized by their peers as the "Athletic Training Staff of the Year" by the Professional Football Athletic Trainers Society.

A Purdue graduate, Maurer began his NFL career by serving undergraduate internships with both the Indianapolis Colts and New York Jets. Upon graduation from Purdue, he accepted a seasonal athletic trainer position with the Colts in 1989 before being hired by Doctors' Hospital in Coral Gables as an athletic trainer in the physical therapy department in 1990. Prior to joining the Dolphins, Maurer was head basketball athletic trainer and assistant football athletic trainer at Kansas State from 1990-92.

A native of Lafayette, Indiana, Maurer and his wife, Jill, live in Coral Springs with their son, Luke, and daughter, Laura.



## NAOHISA INOUE

**ASSISTANT ATHLETIC TRAINER** 

COLLEGE: ILLINOIS // NFL: EIGHTH SEASON // DOLPHINS: EIGHTH SEASON

Naohisa Inoue (Now-he-sa, In-ew-way) is entering his eighth season with the Dolphins and sixth as an assistant athletic trainer having joined the organization for the 2010 season. Along with Troy Maurer, Jonathan Gress and under the direction of Head Athletic Trainer Ryan Grove, he assists with the day-to-day training room operation and the rehabilitation of injured Dolphins players.

Inoue is a 2001 graduate of Fuji University in Hanamaki, Iwate, Japan, where he earned a degree in economics. He is also a 2007 graduate of the University of Illinois, where he earned

a degree in athletic training.

Inoue was a student assistant for the Illini baseball and football teams during his time in Champaign-Urbana. Upon graduation from Illinois, he was accepted into the graduate program at the University of Kentucky where he worked with the Wildcats football program. Inoue began his NFL career by serving as a graduate intern with the Dolphins during the 2007 season.

A native of Toyonaka in Osaka, Japan, Inoue is single and lives in Fort Lauderdale.



# JONATHAN GRESS

ASSISTANT ATHLETIC TRAINER/
PHYSICAL THERAPIST

COLLEGE: OKLAHOMA // NFL: FOURTH SEASON // DOLPHINS: FOURTH SEASON

Jonathan Gress is entering his fourth season as an assistant athletic trainer/physical therapist. Along with Troy Maurer, Naohisa Inoue and under the direction of Head Athletic Trainer Ryan Grove, he assists with the day-to-day athletic training room operation and the rehabilitation of injured Dolphins players.

Prior to joining the Dolphins, Gress spent four years (2010-14) at the University of Arizona as an assistant athletic trainer/physical therapist. He received his master's degree in physical therapy from Oklahoma in 2008 and another master's degree in athletic training at Texas Tech in 2010.

A native of Norman, Oklahoma, Gress and his wife, Gina, reside in Plantation.

### MIAMI DOLPHINS MEDICAL CONSULTANTS

Chief Orthopedic Consultant	Dr. John Uribe
Orthopedic Consultant	Dr. Gautam Yagnik
Primary Care Sports Medicine	Dr. Michael Swartzon
Internal Medicine Consultant	Dr. Howard Bush
Sports Dentistry Consultant	Dr. Ira Kotch, DDS
Optometry & Vision Training Consultant	Dr. Robert Davis
Öptometry & Vision Training Consultant Chiropractic Consultant	Dr. Nicholas Ruggiero
I	

### **EQUIPMENT**



# JOE

**EQUIPMENT MANAGER** 

COLLEGE: ST. THOMAS // NFL: 24TH SEASON // DOLPHINS: 24TH SEASON

Joe Cimino is entering his 24th season as a member of the Dolphins equipment staff and 11th in his current role after being promoted to equipment manager during the 2007 offseason. He first worked in the department in 1987 prior to his return in 1995.

Cimino is responsible for issuing, ordering and maintaining all playing equipment for the team. Along with assistants Charlie Thiele, Jon Swede and Steve Guida, Cimino coordinates the transport of the club's equipment to and from each road site. He is a certified member of the Athletic Equipment Managers Association.

On March 15, 2013, Cimino was named the winner of the Whitey Zimmerman award as the NFL Equipment Manager of the Year. He is the first member of the Dolphins to win that award, which is voted on by the 32 equipment managers in the league. The award was started in 1994 and named after the former longtime equipment manager of the Atlanta Falcons.

Cimino attended St. Thomas University in Miami, where he earned his undergraduate degree in sports administration and master's degree in management.

A native of Dania, Cimino and his wife, Holly, reside in Davie with their daughter, Christianna, and their son, Christian.

#### **DOLPHINS NO. 1 OVERALL DRAFT PICKS**

The Dolphins have had five former No. 1 overall picks play for the team, but only one was selected by the Dolphins. Former No. 1 picks to play for the Dolphins include wide receiver Irving Fryar (1984 by New England), defensive tackles Steve Emtman (1992 by Indianapolis), Dan Wilkinson (1994 by Cincinnati), defensive end Mario Williams (2006 by Houston) and tackle Jake Long (2008 by Miami). This does not include running back Jim Grabowski (drafted in the 1966 AFL draft by Miami), but signed instead with the NFL's Green Bay Packers or quarterback Bernie Kosar, who was selected as the first overall pick in the 1985 supplemental draft by the Cleveland Browns before joining the Dolphins later in his career.



## CHARLIE THIELE

**ASSISTANT EQUIPMENT MANAGER** 

COLLEGE: SPRINGFIELD COLLEGE // NFL: 23RD SEASON // DOLPHINS: 23RD SEASON

Charlie Thiele is entering his 23rd season with the Miami Dolphins as assistant equipment manager. His responsibilities include equipment maintenance, apparel inventory and on-field practice duties as well as assisting with the transport of all equipment to and from each road site. Thiele has been a certified equipment manager for the past 20 years.

A native of Connecticut, he graduated from Springfield College in Massachusetts with a degree in general studies.



## STEVE

**EQUIPMENT ASSISTANT** 

COLLEGE: SOUTH FLORIDA // NFL: SIXTH SEASON // DOLPHINS: SIXTH SEASON

Steve Guida is in his sixth season with the Miami Dolphins as an equipment assistant. His responsibilities include game day uniforms, apparel inventory as well as assisting defensive coaches during practice. He started as an intern with the team during the 2012 season.

Prior to joining the Dolphins, Guida served as a training camp intern for the Tampa Bay Buccaneers in 2009. In addition, he served as head equipment manager for the Arena Football League's Tampa Bay Storm in 2008. Previously, he was a student equipment manager at the University of South Florida for the football team from 2004-08.

Guida resides in Plantation with his wife, Sarah.

#### **DOLPHINS DRAFT FROM FLORIDA COLLEGES**

The Dolphins have selected a player from a Florida university in 25 of the team's 52 college drafts. Overall, the Dolphins have drafted 46 players from a Florida school. With the selection of center Mike Pouncey out of the University of Florida in 2011, the Dolphins have selected a player from the state of Florida eight times in the first round. The University of Miami leads the way with 17 Dolphins draftees, followed by 14 from the University of Florida, eight from Florida State University, four from the University of Tampa, two from Bethune-Cookman and one from Florida A&M.



## JON SWEDE

**EQUIPMENT ASSISTANT** 

COLLEGE: WILLIAM PATERSON // NFL: 10TH SEASON // DOLPHINS: 10TH SEASON

Jon Swede is in his 10th season with the Miami Dolphins as an equipment assistant. In his role, Swede helps special teams coaches set up appropriate equipment during practice as well as keeping inventory of the team's Nike apparel. He started as an intern with the team during the 2008 season.

The New Jersey native graduated from William Paterson University with a degree in sociology.

### **VIDEO**



## MIKE NOBLER

VIDEO DIRECTOR

COLLEGE: WESTERN ILLINOIS // NFL: THIRD SEASON // DOLPHINS: THIRD SEASON

Mike Nobler enters his third season with the Miami Dolphins as video director. In his role, he oversees the department's efforts to support all of the coaching and football operations video needs. Additionally, he helps maintain a full NFL and college video library on the XOS system and coordinates all practice and game filming and editing.

Nobler joined the Dolphins in 2015 after spending the previous six seasons (2008-14) as football video coordinator at the University of Nebraska. His primary responsibilities included managing Nebraska's 45-client XOS coaching video network and, along with a video staff of eight, he helped implement the video system for the day-to-day use by coaches, including the taping and editing of practice and games as well as opponent video breakdowns. Nebraska was one of the first two schools to begin shooting, editing and distributing practice video in HD in the spring of 2011.

Prior to joining Nebraska, Nobler spent two years as a field representative for XOS Digital. He provided on-site support, installations of all software and hardware as well as staff training on the video system in college football and basketball, and NFL video departments.

Before his time at XOS Digital, Nobler spent four years as assistant video director at Oklahoma. He handled video of practice and games while working alongside the Sooners coaching staff as a video editor, and was a co-network administrator supporting the Oklahoma video setup. Nobler also spent one year in a similar video position at Illinois and began his career as a video intern with the St. Louis Rams.

A native of Lake Villa, Illinois, Nobler graduated from Western Illinois University in 2001 with a degree in communications. Mike and his wife, Heather, have a daughter, Madeline, and a son, Miles.



## CHESTER

**ASSISTANT VIDEO DIRECTOR** 

COLLEGE: BALDWIN-WALLACE // NFL: THIRD SEASON // DOLPHINS: THIRD SEASON

Dane Chester enters his third season with the Dolphins as assistant video director. In his role, he supports the department's efforts to assist in the video needs of the coaching and football operations staffs as well as the players. He also provides technical support to the staff as well as edit practices and games.

Chester joined the Dolphins in 2015 after spending the 2014 season as director of football game analysis at the University of Illinois. Prior to joining the Fighting Illini, Chester worked as a support manager at DVSport Software, where he provided technical support to NFL, NCAA and Replay clients, and tested future products. Chester spent the 2012 season as a video intern with the Cleveland Browns, where he videotaped practices and entered practice data, managed video needs in meeting rooms and created weekly highlight packages. He was assistant director of football video at The Ohio State University in 2011, where he videotaped practices and games, oversaw OSU's student video staff and managed the program's video database for recruiting, practice and games. In 2010, Chester was the video coordinator for the Arena Football League's Cleveland Gladiators.

A 2010 graduate of Baldwin-Wallace College with a degree in sports management and minors in business management and marketing, he served as assistant equipment manager for the school's football team for two seasons and also worked as the football video coordinator. He supplemented his video experience while in college by working as an instant replay field technician for Browns games from 2006-10, while also serving an internship with the NFL team's new media department.

Chester was a four-year golfer at Buckeye Local High School in his hometown of Medina, Ohio. He is married to Mary Wilson-Chester and resides in Davie.



# NINNO **DePATRICK**

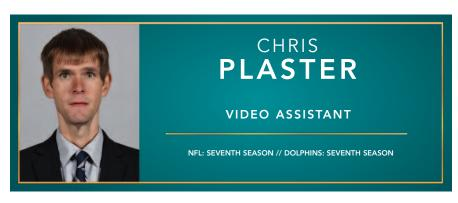
**VIDEO ASSISTANT** 

COLLEGE: SAN FRANCISCO // NFL: NINTH SEASON // DOLPHINS: SIXTH SEASON

Ninno DePatrick is entering his sixth season with the Dolphins as a video assistant. In his role, he films and edits all games and practices as well as additional content for coaches, scouts and players, including technical support, weekly highlights and administering team meetings.

Prior to joining the Dolphins in 2012, DePatrick spent two years with the Oakland Raiders (2009, 2011) and one with the San Francisco 49ers (2011). He has a Bachelor of Arts degree in theatre from SUNY Stony Brook and a master's degree in sport management from University of San Francisco. His hobbies include guitar and photography, as well as being an

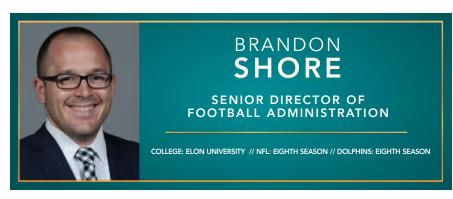
avid motorcyclist. He remains a member of the Screen Actors Guild, and his claim to fame was playing a fireman on Days Of Our Lives and as Rick James on the E! Network.



Chris Plaster is entering his seventh season with the Dolphins as a video assistant. In his role, he films coaches video for practices and games, formats and edits video for computer and iPad use by coaches, scouts and players and produces weekly teach tapes for use by players and coaches. Additionally, he provides technical support for coaches, scouts and

Plaster is from Martinsville, Virginia and currently resides in Plantation.

# **FOOTBALL SUPPORT**



Brandon Shore is entering his eighth season with the Miami Dolphins, having been named senior director of football administration in September 2016. Shore previously served as the club's senior director of human resources (2015-2016), director of human resources (2014-2015), senior manager of human resources & football administration (2014), finance & legal affairs specialist (2012-2014) and football administration assistant (2010-2012).

Shore serves as the team's lead negotiator for player contracts and is responsible for managing the salary cap, day-to-day football administration matters, football operations budgets, club compliance with the NFL's Collective Bargaining Agreement and as the organization's liaison on labor relations and league matters. Shore's primary responsibilities include working closely with Executive Vice President of Football Operations Mike Tannenbaum, Head Coach Adam Gase and General Manager Chris Grier on all football operations and administration support functions.

In Shore's previous roles in human resources, he led the team's efforts in building and cultivating a strategic human resources department designed to drive company performance and establish a consistent culture and value structure across the organization. Shore was responsible for all human resources activities across football and business operations, including staffing, performance management, employee relations, development, compensation and benefits.

As finance and legal affairs specialist, Shore was involved in a number of finance and legal functions across the organization including serving as the franchise's business operations attorney, managing the club's insurance programs and related business affairs. Also, Shore served as a liaison between football and business operations.

Shore began his career with the Dolphins as a football administration assistant, conducting various player contract and marketplace analysis, assisting with player payroll and on salary cap

and player personnel related research.

Shore was born and raised in South Florida. He received a Bachelor of Science degree from Elon University with majors in accounting and business management and a Juris Doctorate from the University of Miami School of Law. He is a member of the Florida Bar and a licensed Certified Public Accountant. Shore lives in Cooper City with his wife, Alison, and their two dogs, Cooper and Lily.



Scott Bullis is entering his eighth season with the Miami Dolphins. He was promoted to senior director of team operations in 2016. Bullis is responsible for all aspects of the Baptist Health Training Facility at Nova Southeastern University operations in Davie and oversees engineering, grounds, catering, housekeeping, facility security and operations. He also oversees the team's travel for home and away games.

Bullis received his Bachelor of Science degree in business administration from Western New England University in Springfield, Massachusetts, where he also played on the men's varsity soccer team. He holds an MBA in management from Wagner College in Staten Island, New York, where he worked as a graduate assistant in the athletic department as the manager of operations and equipment for 18 varsity sports.



Drew Brooks is entering his second season with the Dolphins as the director of team security after being named to the post in 2016. He previously worked with the team as a law enforcement liaison since the 2004 season.

In his role, Brooks helps facilitate the day-to-day functioning of team security, ensuring the safety of the players, coaches and staff while at the facility. He conducts background checks and interviews with potential players and is also responsible for team travel security, including airport screening, team hotel and at the stadium on game day. Brooks also oversees the team hotel and sideline security for home games and is on the field for all practices.

Prior to the Dolphins, Brooks served as a police officer for the City of Pembroke Pines Police Department for 20 years, including 12 years as a detective investigating various crimes. He was also a member of the SWAT team for 15 years and served on the executive board of the police union (Police Benevolent Association).

A South Florida native, Brooks graduated from Florida State University with a Bachelor of Science degree in criminology. He lives every day in honor of his son, Dillon, who passed away from cancer at the age of nine in 2014.



Kaleb Thornhill enters his eighth season with the Dolphins as the organization's director of player engagement. In his role, Thornhill engages, educates and empowers individuals to reach their full potential both on and off the field. He also helps players in the transition process both into and out of the NFL through continuing education, financial education and providing assistance in dealing with family matters through player programs.

Since joining the Dolphins, Thornhill has completed the NFL Athlete Development

Professional Certification Program conducted by the Wharton School Executive Education program at the University of Pennsylvania. Since 2013, he has served as a member of the NFL's Steering Committee for NFL Player Engagement. He also helped create the Dolphins Business Combine, a first-of-its-kind program, where Dolphins players meet with business leaders in a variety of industries, including Stephen Ross' Related Companies, in New York for one week during the offseason.

Thornhill joined the Dolphins from the Detroit Lions, where he worked in the team's football operation and player development departments.

A four-year letterman with the MSU Spartan football team, Thornhill started three years at middle linebacker. He was also named a four-time All-Academic Big Ten selection and was elected team captain in 2007. He was named Michigan State's Potsy Ross Scholar-Athlete Award in 2007, given to the team's top senior scholar-athlete.

A native of Lansing, Michigan, Thornhill earned his bachelor's degree from Michigan State in inner disciplinary studies in human resources and earned his master's degree in kinesiology, with a concentration in sports administration. He also earned his MBA at Nova Southeastern University.

Thornhill's late father, Charlie, played on Michigan State's back-to-back Big Ten championship teams in 1965-66, while his brother, Josh, was a four year starter at linebacker for the Spartans from 1998-2001. Thornhill and his wife, Tara, reside in Plantation with their daughter, Charlee, and son, Maddox.



# BATOBA

PLAYER ENGAGEMENT COORDINATOR

COLLEGE: OKLAHOMA STATE // NFL: THIRD SEASON // DOLPHINS: THIRD SEASON

Yves Batoba is in his third season with the Miami Dolphins, working in player engagement since 2015. In his role, he manages the holistic development of players on the team with a focus on helping them reach their full potential in off-field opportunities.

Prior to joining the Dolphins, Batoba spent one year at Notre Dame in the student welfare and development department, where he helped shape student-athletes in the areas of leadership development, community outreach and career preparation. Batoba served as a Big 12 Conference representative on the NCAA's Division I Student-Athlete Advisory Committee (SAAC), and was the liaison for the NCAA's Minority Opportunities and Interest Committee (MOIC).

Batoba earned a bachelor's degree in business administration, sports management and marketing from Oklahoma State, where he played football. Originally from the Democratic Republic of Congo, Batoba grew up in the Dallas/Fort Worth area and currently resides in Fort Lauderdale.



# LANGER

TEAM OPERATIONS COORDINATOR

COLLEGE: MASSACHUSETTS // NFL: FOURTH SEASON // DOLPHINS: FOURTH SEASON

Matt Langer is entering his fourth season with the Dolphins and third as operations coordinator. He originally joined the organization in 2014 as an operations assistant. In his role, he helps manage the day-to-day operations of the Baptist Health Training Facility at Nova Southeastern University in Davie, assists with team travel and all road game logistics, coordinates all in-house and outside catering for the players, coaches and staff as well as facilitating player visits.

Prior to coming to Miami, Langer interned for the New York Jets in their operations department for the 2013 preseason. Before joining the Jets, he held a season-long internship in 2013 with the New York Islanders in the hockey operations department, following an internship with the New York Mets baseball operations department in 2012.

Langer attended the University of Massachusetts where he holds a degree in sport management. A native of Commack, New York, he currently resides in Davie.



# STUART WEINSTEIN

DIRECTOR OF TEAM SECURITY
EMERITUS

COLLEGE: FLORIDA ATLANTIC // NFL: 33RD SEASON // DOLPHINS: 33RD SEASON

Stuart Weinstein is entering his 33rd season with the Dolphins and his third as team director of security emeritus after he served as the director of team security for 25 years. He joined the organization in 1985.

In his role, Weinstein helps facilitate the day-to-day functioning of team security, primarily providing off-the-field support for coaches, players and staff on civil, criminal and traffic legal matters. His additional duties include helping to obtain passports, Florida drivers licenses and tags. In 1987, he began conducting background checks on players eligible for the NFL draft and the same service has expanded to include veteran NFL free agents. Weinstein was responsible for team travel security, including airport screening, team hotel and at the stadium on game day and now assists Director of Team Security Drew Brooks on these matters. Similarly, he helps Brooks oversee the team hotel and stadium security for home games and is on the field for all practices.

Weinstein works closely with the Director of Player Engagement Kaleb Thornhill to help players off the field while playing and with their careers following retirement. He helps prepare rookies for the transition into the NFL and also works with the community relations department to assist with player appearances.

A native of Miami, Weinstein attended Miami Norland High School followed by Miami Dade Junior College before graduating from Florida Atlantic University. He went through seven rounds of chemotherapy to fight non-Hodgkin's lymphoma while continuing to work through the treatment in 2016.

Weinstein and his wife, Renee, have two children, Brian and Julie, along with three grandchildren.

#### JOE ROBBIE ALUMNI PLAZA



On Sept. 12, 2011, just hours before the season opener against the New England Patriots, Dolphins Chairman of the Board/Managing General Partner Stephen Ross was accompanied by Tim Robbie and Hall of Famers Dan Marino, Bob Griese, Larry Little and Dwight Stephenson as Ross rededicated a statue of team founder Joe Robbie on the newly named Joe Robbie Alumni Plaza, located at Gate C of the Hard Rock Stadium.

Later during the 2011 season on Dec. 4, a little more than an hour before the Dolphins and Oakland Raiders game, the Dolphins unveiled the newly minted Walk of Fame. The Walk of Fame surrounds the statue of the late Robbie as the centerpiece of the Joe Robbie Alumni Plaza. Hall of Famers Don Shula, Marino, Griese, Nick Buoniconti, Jim Langer, Little, Larry Csonka, Stephenson and Paul Warfield joined Robbie in having their names immortalized in bronze as the inaugural inductees into the Walk. The second class of the Walk of Fame was inducted on Dec. 16, 2012 and included Tim Bowens, A.J. Duhe, Manny Fernandez, Nat Moore, Earl Morrall and Don Strock. On Dec. 29, 2013, Kim Bokamper, O.J. McDuffie, Eugene "Mercury" Morris and Keith Sims were officially inducted as the third Walk of Fame class. On Sept. 21, 2014, the Dolphins inducted the fourth class to the Walk of Fame, which included Jeff Cross, Sam Madison, Tony Nathan and Ed Newman.

## COMMUNICATIONS



# TAYLOR

SENIOR DIRECTOR OF FOOTBALL COMMUNICATIONS

COLLEGE: VIRGINIA TECH // NFL: SEVENTH SEASON // DOLPHINS: THIRD SEASON

Matt Taylor is entering his third season with the Miami Dolphins and first as senior director of football communications. Taylor oversees the day-to-day football communications and serves as the primary media contact for Head Coach Adam Gase.

Prior to joining the Dolphins, Taylor spent three seasons at the University of Maryland as assistant athletics director of football communications, overseeing media relations for the football program and Head Coach Randy Edsall.

He previously served as assistant director of communications for the Indianapolis Colts during the 2011 season. Prior to Indianapolis, Taylor spent three seasons with the Washington Redskins as a media relations assistant. Taylor worked on the NFL's public relations team during Super Bowls XLIV, XLV, XLVI, 50 and XLI.

Taylor holds a communications degree from Virginia Tech and an MBA from George Washington University. He currently resides in Fort Lauderdale.



# THERESA **GARNER**

CORPORATE COMMUNICATIONS
MANAGER

COLLEGE: CENTRAL FLORIDA // NFL: FOURTH SEASON // DOLPHINS: FOURTH SEASON

Theresa Garner enters her fourth season with the Dolphins after joining the communications team on May 5, 2014. In her role, she is responsible for the organization's corporate communications.

Garner joined the Dolphins after working as a sports business writer in Boston. Her articles were featured across ESPN platforms, including ESPN The Magazine and ESPN.com, as well as in the Boston Business Journal. Prior to that, she worked for the SportsBusiness Journal/Daily in Charlotte. North Carolina.

Garner holds a degree in broadcast journalism from the University of Central Florida, where she also attained master's degrees in both business administration and sports business management.



# BRETT **BRECHEISEN**

**FOOTBALL** COMMUNICATIONS MANAGER

COLLEGE: FLORIDA STATE // NFL: THIRD SEASON // DOLPHINS: SECOND SEASON

Brett Brecheisen is in his second season with the Dolphins, having been named football communications manager on Dec. 30, 2015. In his role, he oversees the team's weekly release, media website and assists the communications staff with day-to-day football responsibilities.

Brecheisen joined the Dolphins after two seasons (2014-15) at the University of Arkansas, where he worked with Head Coach Bret Bielema to help develop communications strategies for the football program. Prior to arriving at Arkansas, Brecheisen spent a year at KemperLesnik as the media relations coordinator for college basketball's Maui Invitational (2013) and was a public relations intern for the Green Bay Packers (2012).

A Weston native, Brecheisen earned his bachelor's degree in finance and business management from Florida State and earned his MBA and Masters of Sports Administration from Ohio University. He resides in Davie with his wife, Rachel.



# RENZO **SHEPPARD**

**FOOTBALL** COMMUNICATIONS MANAGER

COLLEGE: NORTH FLORIDA // NFL: 10TH SEASON // DOLPHINS: SECOND SEASON

Renzo Sheppard is in his second season with the Dolphins as a football communications manager. In his role, he is responsible for facilitating interviews of players and coaches for media members, as well as preparing members of the organization for media appearances.

Sheppard joined the Dolphins after eight seasons (2008-15) with the Jacksonville Jaguars, where he served most recently as the team's community relations manager. He began his tenure in Jacksonville as a communications assistant and was promoted to community relations coordinator in 2012 before another promotion to community relations manager in 2014. Sheppard was a member of the NFL's PR team for Super Bowl XLI.

À Jacksonville native, Sheppard earned his bachelor's degree in communications and public relations from the University of North Florida, where he also played baseball. Sheppard served in the Air National Guard from 2002-08.



# GAYLE **BADEN**

**COMMUNICATIONS COORDINATOR** 

NFL: 36TH SEASON // DOLPHINS: 36TH SEASON

Gayle Baden enters her 36th season with the Miami Dolphins and third as a communications coordinator. In her role, she helps facilitate media interview requests and works on select off-field publicity projects. She also assembles and distributes release packets to network personnel and media of opposing teams, along with managing credential requests.

Baden spent her first 33 years with the Dolphins as communications executive assistant. She resides in Pembroke Pines.



# SYDNEY WADE

COMMUNICATIONS COORDINATOR

COLLEGE: MICHIGAN // NFL: FOURTH SEASON // DOLPHINS: SECOND SEASON

Sydney Wade enters her second season as a communications coordinator with the Miami Dolphins. She assists with the day-to-day player and media relations of the department and also publicizes and generates coverage for the organization's off-field events in the South Florida community.

Prior to joining the Dolphins, Wade was a public relations intern for the Baltimore Ravens during the 2014 and 2015 seasons. She was also a member of the NFL's public relations staff for Super Bowls XLIX, 50 and XLI.

A Miami native, Wade graduated from the University of Michigan in 2014 with a bachelor's degree in communication studies.

#### **DOLPHINS SEND 187 PLAYERS TO PRO BOWL**

Since the 1970 AFL-NFL merger, the Dolphins have sent a total of 187 players to the Pro Bowl, including four following the 2016 season. Over the course of those 46 seasons, 102 offensive players, 76 defensive players and nine special teams players have been chosen. The positions that have been represented the most are guard and wide receiver, which have each occurred on 20 occasions, including following the 2016 season when wide receiver Jarvis Landry was selected. The only seasons since 1970 that the Dolphins did not have a player selected to the Pro Bowl were 1980 and 1997.

# MIAMI DOLPHINS CHEERLEADERS



The Miami Dolphins Cheerleaders are among the most highly regarded and recognized cheerleader brands in the world. They are the most accessible and visible ambassadors of the Miami Dolphins, the face of the organization locally, nationally and globally. This ethnically diverse team represents all women – professional, educated, and hard working. The Miami Dolphins Cheerleaders represent the very best aspirations of the team itself, symbolizing the pursuit of perfection, intelligence, performance, teamwork and competition.

DORIE GROGAN – Senior Director of Brand Impact and Entertainment

JAMIE QUADROZZI – Senior Manager of Game Entertainment and Cheerleaders

ARIANA AUBERT – Cheerleader Coordinator

BROOKE NIX – Cheerleader Choreographer

# 2017 MIAMI DOLPHINS CHEERLEADERS TRAINING CAMP ROSTER

#### A PERFECT MOMENT IN TIME



On January 31, 2010, prior to kickoff of the Pro Bowl game played at the stadium, the Miami Dolphins unveiled the "Perfect Moment In Time" statue in honor of Hall of Fame Coach Don Shula. The 10-foot tall bronze sculpture of Shula riding on the shoulders of Hall-of-Fame linebacker Nick Buoniconti and reserve offensive lineman Al Jenkins after winning Super Bowl VII to complete the Perfect Season was unveiled in front of the team's corporate headquarters at Gate E at the stadium. The event marked the return of the Dolphins front office to Miami-Dade County after 16 years. Additionally on that day, the stadium's new address was announced as 347 Don Shula Drive in honor of the head coach's career victory total.



# 1 // MASCOT

T.D.

HT: 7-0 // WT: ALL MUSSELS // COLLEGE: ATLANTIS '97 ACQUIRED: FA, 1997 // NFL: 21ST SEASON // DOLPHINS: 21ST SEASON

T.D., the official mascot of the Miami Dolphins, has been a fixture at Dolphins games since his introduction at the Miami Dolphins' Draft Party on April 19, 1997. His charming personality, outstanding sense of humor and ability to relate to young and old alike make him a "Fin"-tastic ambassador for the Dolphins.

T.D. performs at every Dolphins home game, but his job isn't done when the season is over. He can be found throughout South Florida, making appearances at schools, parades, hospitals and various other functions.

À nine-time Pro Bowl mascot, T.D. also has performed at the Chinese New Year's Day Parade in Hong Kong, traveled overseas to meet American troops abroad and was the first mascot to participate in the Hall of Fame Game in Canton, Ohio.

When T.D. originally debuted, he had not yet been named. The Dolphins' "Name the Mascot Contest" drew more than 13,000 entries from all 50 states and more than 22 countries. Sara Fernandez of Miami was the first to submit the name "T.D.," and she won two tickets to Super Bowl XXXII when the name was selected at the annual Dolphins Awards Banquet on June 4, 1997.

Prior to T.D., the club had a live dolphin named "Flipper," who was situated in a fish tank in the open end of the Orange Bowl. The club also had "Dolfan Denny" patrol the sidelines for several seasons. However, with the debut of T.D., the Dolphins finally had an official mascot.

If you'd like to score a T.D. at your next event, please email CBonk@dolphins.com.

#### **FLIPPER**

From 1966-68, a live dolphin was situated in a water tank in the open (east) end of the Orange Bowl. He would jump in the tank to celebrate touchdowns and field goals. Flipper was removed from the Orange Bowl after 1968.

from the Orange Bowl after 1968. In the 1994 feature film, "Ace Ventura", starring Jim Carrey, the plot involved Snowflake, a fictional live dolphin who did tricks after the Dolphins score a touchdown and was the basis of the film after he was kidnapped as part of a revenge plot against Dolphins quarterback Dan Marino.



# **DOLPHINS IN THE COMMUNITY**

The Miami Dolphins take great pride in playing an active role in the South Florida community. By lending support to both civic- and community-based charitable causes, the Dolphins are able to make an impact in the lives of those who need it most. The assistance the Dolphins provide comes from the teamwork of coaches, players, alumni, cheerleaders, T.D. (the Dolphins' mascot) and staff as well as stakeholders working together toward the common goals of helping those in need and supporting the community. Established in 1996 as the fundraising arm of the football franchise, the Miami Dolphins Foundation is committed to making a year-round difference in the South Florida community.



The Dolphins Cancer Challenge is the NFL's single largest fundraiser. The annual event is critical in raising funds for cancer research that stays in South Florida through Sylvester Comprehensive Cancer Center.



Dolphins President & CEO Tom Garfinkel fishing as part of Fins Weekend. The event also includes golf and parties that raise money for education through City Year Miami



The Dolphins boast the NFL's largest active alumni base that is directly involved in community efforts such as Alumni Weekend, complete with a gala, golf tournament and game halftime honor.



AARP Foundation and the Dolphins have partnered for four years, bringing in more than 4,000 volunteers to pack one million meals each year for those less fortunate.



The Dolphins and the Ross Initiative in Sports for Equality (RISE) team with local law enforcement to recognize youth football players, coaches and parents who have demonstrated their commitment to being leaders on and off the field.



Miami Dolphins Youth Programs host nearly 250 girls and a dozen teams for the Girls Flag Football Jamboree. The jamboree features high school girls flag football teams from the South Florida area.



Dolphins players distribute backpacks to 150 students from Title I schools in Broward and Miami-Dade County schools. The students enjoy dinner, receive a Dolphins T-shirt and have a chance to play games alongside Dolphins players.



Dolphins players, alumni, cheerleaders, mascot TD and Miami Dolphins Women's Organization members pair up with Publix to host students to shop for Thanksgiving meals



The Dolphins have a long tradition of assisting those in need with funds for Thanksgiving meals throughout South Florida. In all, more than 10,000 people benefit from each year's Thanksgiving meals distribution.



The Dolphins host high school and youth football teams during their Organized Team Activities (OTAs) and minicamp practices as part of the team's youth football platform of character building and reinforcing safety standards.

#### THREE DOLPHINS NAMED NFL MAN OF THE YEAR

The NFL's Man of the Year award is the highest off-the-field honor attainable by an NFL player. It recognizes players for their excellence both on the field and in their communities. Center Dwight Stephenson (1985), quarterback Dan Marino (1998) and defensive end Jason Taylor (2007) have each won the award while playing for the Dolphins. Miami is one of only seven teams to have three or more of its players receive the honor since it was instituted by the league in 1970. Kansas City has had five players win the award, Chicago, Pittsburgh and San Diego have each had four players recognized as the NFL Man of the Year, while Miami, Dallas and Cincinnati both each boast three award winners.



Dwight Stephenson



Dan Marino



Jason Taylor

# HARD ROCK STADIUM



#### HARD ROCK STADIUM

347 Don Shula Drive, Miami Gardens, FL 33056 • (305) 943-8000 www.HardRockStadium.com

#### HARD ROCK STADIUM

Hard Rock Stadium is a global entertainment destination that serves as home to the Miami Dolphins, University of Miami football team, Orange Bowl, Super Bowl LIV and the 100th anniversary of the NFL, College Football Playoff Semifinals, major concerts, international soccer and a host of world-class events.

The multi-purpose, open-air complex is in the midst of a multi-year renovation fine-tuned to enhance the fan experience. On June 17, 2014, the Miami-Dade County Commission approved by a 7-4 vote a Performance-Based Marquee Event Grant Agreement, which moved forward Hard Rock Stadium's modernization plan. The agreement gives bonus payments to the Miami Dolphins for hosting major events in exchange for Dolphins Owner Stephen Ross being financially responsible for the renovation of Hard Rock Stadium without county assistance. The modernization is being privately funded by Ross at an estimated cost of more than \$500 million.

Phase I of the project was completed for the 2015 season and changed every seat in the stadium, rebuilt the concourses on the 100 and 300 levels, moved seats 25 feet closer to the field on the north and south sidelines, introduced five new premium spaces and allowed fans to enjoy improved food, enhanced concourses and 16 new restroom facilities throughout the facility. For the 2016 season, Hard Rock Stadium installed a state-of-the-art canopy that keeps as many as 92 percent of the spectators in the shade and protected from the rain and four giant high-definition video boards. Unveiled in 2017 are remodeled, modernized suites throughout the stadium offering a more intimate club space on the 200 level with improved amenities and food.

Hard Rock Stadium hosted its first football game in August 1987 and its first regular season Major League Baseball game in April 1993. It has been home to five Super Bowls, four BCS National Championships and was the first stadium to host the NFL Pro Bowl after 30 years of the game being held in Hawaii.

#### HISTORY

Now in its 30th year of operation, Hard Rock Stadium was the first of its kind to be constructed entirely with private funds, costing \$115 million when it was completed in 1987. The late Dolphins owner Joe Robbie led the financing campaign to build "Joe Robbie Stadium." The stadium revolutionized the economics of professional sports when it opened that year. Inclusion of a club level, along with executive suites, helped to finance the construction of the stadium. Season ticket holders committed to long-term agreements and in return they received first-class amenities in a state-of-the-art facility, which is still used as a model for new facilities across the country.

On March 7, 1990, H. Wayne Huizenga, then Chairman of the Board and Chief Executive Officer of Blockbuster Video and Huizenga Holdings Inc., agreed to purchase fifty percent of Joe Robbie Stadium and became the point man in the drive to bring Major League Baseball to South Florida. That effort was rewarded in July 1991, when South Florida was awarded a National League expansion franchise. On Jan. 24, 1994, Huizenga acquired the remaining fifty percent of the stadium to give him 100 percent ownership.

On Aug. 26, 1996, Pro Player, the sports apparel division of Fruit of the Loom, sponsored the renaming of Joe Robbie Stadium as Pro Player Stadium. It became the first sports

marketing and products company to entitle a stadium or arena.

The first football game in Joe Robbie Stadium was held on Aug. 16, 1987, when the Miami Dolphins met the Chicago Bears in a preseason battle. The game also marked the 22nd anniversary of the Dolphins franchise. The stadium hosted the National Football League's premier game, Super Bowl XXIII, on Jan. 22, 1989. It marked the return of the Super Bowl to South Florida after a 10-year absence. Subsequent Super Bowls include Super Bowl XXIX (Jan. 29, 1995), Super Bowl XXIII (Jan. 31, 1999), Super Bowl XLI (Feb. 4, 2007) and Super Bowl XLIV (Feb. 1, 2010). Hard Rock Stadium has the honor of hosting South Florida's record 11th Super Bowl in 2020, the 100th anniversary of the NFL.

Major League Baseball officially began in South Florida in the spring of 1993 as the Florida Marlins opened their inaugural campaign as a National League team. On April 5, 1993, the "new" look of Joe Robbie Stadium as a baseball facility was unveiled to the public for the first time as the Florida Marlins earned a 6-3 win over the Los Angeles Dodgers. On Sept. 28, 2011, the Marlins played their final game at the stadium. A crowd of 34,615 watched as the Marlins dropped a 3-1 decision to the Washington Nationals. In all, the Marlins played 1,504 games in the stadium and posted a record of 781-723.

In 1997, the stadium hosted four World Series games between the Marlins and the Cleveland Indians, including Game 1 on Oct. 18, 1997, the first Series game ever played at the stadium, and Game 7 on Oct. 26, 1997, which the Marlins won, 3-2 in 11 innings, to capture their first World Championship.

Before the arrival of the Marlins, the stadium had played host to 13 spring training games

that attracted 370,000 fans and paved the way for baseball in South Florida.

The stadium was renamed Dolphins Stadium in Jan. 2005, as part of a major plan renovation initiated by Huizenga. In April 2006, two high-definition video boards, the largest and second largest in professional sports at that time, were unveiled. A new fascia LED ribbon-board was installed in July 2006.

In 2007, Hard Rock Stadium underwent \$250 million in improvements and innovations, adding 360,000 square feet of programmable space, new casual seating and gathering areas throughout the stadium, an all-new club level, refurbished luxury suites, new team merchandise store and other amenities. In 2010, corporate offices were built on the east side of Hard Rock Stadium in order to consolidate the business offices of the Miami Dolphins. "A Perfect Moment In Time" statue honoring Don Shula and the team's undefeated season in 1972 was unveiled and proudly adorns the entrance of the offices.

In 2008, Huizenga sold 50 percent of the team, stadium and surrounding developable land to Stephen M. Ross, Chairman of Related Companies, an international real estate development company. Huizenga remained the managing general partner of the franchise until he sold another 45 percent of the team and stadium to Ross in Jan. 2009. Ross became managing general partner with 95 percent ownership of the Dolphins and the stadium while Huizenga retained a five percent share of both and remained a 50 percent partner in the land.

In one of his first moves to improve the fan experience at the stadium, in May 2009, Ross and celebrated singer songwriter Jimmy Buffett announced Dolphin Stadium would be renamed Land Shark Stadium. The unique branding brought Buffett's Margaritaville and Land Shark themes to enhance the game-day experience. To mark the announcement, Buffett performed three songs and unveiled the new lyrics to his iconic song "FINS," written expressly for the team.

On Jan. 20, 2010, the stadium's name was changed to Sun Life Stadium as the international financial services organization made Miami and South Florida a major part of a multi-city philanthropic endeavor through a comprehensive marketing partnership with the Miami Dolphins and the Miami Dolphins Foundation.

On Aug. 17, 2016, the Dolphins and Hard Rock International announced an 18-year agreement to name the newly renovated facility Hard Rock Stadium. As part of the agreement, the iconic lifestyle brand became the official Dolphins' hotel and resort partner, casual dining restaurant partner, hospitality partner and Native American Tribe.

#### LOCATION

Hard Rock Stadium is located at 347 Don Shula Drive in Miami Gardens, only one mile south of the Miami-Dade Broward County Line. The 160-acre site stands midway between downtown Miami (16 miles) and downtown Fort Lauderdale (18 miles).

#### **WORLD-CLASS EVENTS**

Hard Rock Stadium displays its versatility every year by hosting a wide variety of events. Along with Miami Dolphins football, Hard Rock Stadium is home to University of Miami college football and the Capital One Orange Bowl game. The stadium has hosted five Super

Bowls (XXIII, XXIX, XXXIII, XLI and XLIV), the 2010 NFL Pro Bowl and four BCS National Championship Games (2001, 2005, 2009 and 2013). The facility will host its sixth Super Bowl, when Super Bowl LIV is played at Hard Rock Stadium on Feb. 2, 2020. Hard Rock Stadium's largest attendance came when Alabama defeated Notre Dame in the 2013 BCS National Championship game in front of a record crowd of 81,120. Hard Rock Stadium had the distinction of being the first to host the Pro Bowl before the Super Bowl was played, and the first to host the Pro Bowl on the U.S. mainland in 30 years. Major League Baseball's premier event, the World Series, was played at the stadium in 1997 and 2003. The building is recognized throughout the industry as one of the busiest multi-purpose facilities in the world due in large part to Hard Rock Stadium's expertise in hosting big events.

Hard Rock Stadium has hosted numerous world class international soccer matches, including the International Champions Cup Finals in 2013 and 2014. The facility is the first to host El Clasico Miami, a Relevent Sports' soccer match between Real Madrid and FC Barcelona hosted for the first time in North America. The event was July 29, 2017 and was preceded by a match on July 26 between Paris Saint-Germain F.C. and Juventus F.C. at Hard Rock Stadium. The stadium has hosted the sport's most recognizable clubs including Manchester United, FC Barcelona, Chelsea FC and AC Milan. National teams matches have included international powerhouses Brazil, Spain, Colombia, England, USA and Honduras. The Brazil vs. Colombia match on Sept. 5, 2014 established the attendance record (73,429) for a soccer match held in the state of Florida.

Hard Rock Stadium also hosted the Florida high school class 3A, 4A, 5A and 6A state championship football games in 2005, 2006 and 2007, Monster Jam, lacrosse competitions as well as various festivals and trade shows.

Numerous concerts also have been performed at Hard Rock Stadium, featuring entertainers such as Pink Floyd, Elton John/Billy Joel, the Rolling Stones, Chicago, Genesis, Gloria Estefan, Guns & Roses, The Who, Hall & Oates, Rod Stewart, Paul McCartney, New Kids on the Block, the Three Tenors World Tour, U2, 'N Sync, The Police, the Black Eyed Peas, Madonna and Jay Z and Beyonce. Hard Rock Stadium has twice broken its attendance records for entertainment events. U2's 360 Tour broke the record for highest concert attendance in the stadium's history when a crowd of 75,529 attended the rocking show on June 29, 2011. The record was broken as Hard Rock Stadium hosted the largest ever crowd for an entertainment event when 78,363 attended WrestleMania on April 1, 2012. At the time, that figured marked record attendance for the WWE. In the summer of 2017, Hard Rock Stadium hosted U2, Metallica and Coldplay.

#### PLAYING SURFACE

Hard Rock Stadium is equipped with Platinum TE Paspalum, which was installed prior to the 2016 season. Platinum TE Paspalum is a scientifically engineered grass that has a higher tolerance for shade than most grasses. Platinum TE Paspalum spreads quickly and forms a dense turf. All of the sod used by the Dolphins and Hard Rock Stadium goes through a sixmonth enhancement process of being harvested and installed on plastic to thicken the sod and toughen the turf to meet the standards of the NFL. Hard Rock Stadium also has purchased 13 field grow lights to make up for the loss of direct sun light due to the shade canopy installed over the seating bowl, as well as six large oscillating fans to keep the grass as dry as possible on the surface. The mission is to provide the best playing surface in the NFL and for all international events.

#### **NEW SEATING PRODUCTS**

Hard Rock Stadium's modernization included doubling unique seating experiences from eight to 16. Some of the newest seating products include:

#### THE 72 CLUB

The 598 seats in the 72 Club take the premium seating experience to another level. It's the most luxurious seating experience in all of South Florida sports and entertainment. Seats are double-padded, have 11 inches more legroom and are located at midfield. At any point in-game, guests are able to enjoy sideline field views and a private drink rail, located directly on the north side of the field, before walking to their private club designed by the Rockwell Group.

#### LIVING ROOM BOXES

Hard Rock Stadium has created private four-person boxes known as Living Room Boxes. Located on the 35-yard line and within the Atos Club presented by DELL EMC and Ford Field Club in the end zones, Living Room Boxes are the biggest, most comfortable seats in the stadium. These boxes give guests the ability to watch replays and highlights on their own private screens.

#### **HYUNDAI CLUB**

The Hyundai Club is a club located between the 30-yard lines on the north side that offers wider, padded seats for fans and an air conditioned club to enjoy pre-game and throughout the game. The club is designed by the Rockwell Group.

#### **CORNER TERRACES**

The 100 level Corner Terraces provide a unique social experience where guests can watch the game from a high-top table and comfortable swivel chairs. Corner Terraces provide guests the enjoyment of sitting with family or friends without being confined to a row of seats.

#### THE NINE HOSTED BY ASTON MARTIN RESIDENCES AT 300 BISCAYNE BOULEVARD WAY

The NINE, hosted by Aston Martin Residences at 300 Biscayne Boulevard Way, are the ultimate luxury hospitality experience at Hard Rock Stadium. Designed as open-air suites between the 30s that connect to a private club designed by the Rockwell Group, the NINE presents guests with complimentary car service, a private entrance and a dedicated game day concierge for a truly unforgettable experience.

#### **EXECUTIVE SUITES**

Hard Rock Stadium's 147 suites were completely renovated during the 2017 offseason. These suites offer luxury and comfort in the ultimate setting to watch any event. Suites vary in size from 10 seats up to 50 seats offering air conditioning and DirecTV access with NFL Sunday Ticket, multi-feed sound systems, refrigerators, ice-makers and private telephone services. Suite attendants provide personal service in each suite during the games. Centerplate caters the suites with a wide-variety of food and beverages.

#### THEATRE BOXES

New in 2017, Hard Rock Stadium features Theatre Boxes on the Bank United Club Level. These 4-6 person individual boxes are located in a shared suite environment with inclusive food and beverage. This new seating product is a perfect option for families or small businesses who may not have a need for a full suite but want to enjoy the amenities of the suite experience.

#### LIV AT HARD ROCK STADIUM

The South Beach experience made its way to the stadium and Dolphins football games in 2010. The 10,000-square-foot LIV at Hard Rock Stadium has the look and feel of the LIV nightclub. Complete with a pair of bars, private cabanas and tables and a dance floor and DJ booth, the space overlooks the west end zone and creates a nightclub experience for the fan before, during and after the game.

#### DINING

Full service hospitality facilities, managed by Centerplate, are available on all levels and include flavors of South Florida like Café Versailles and Sloppy Joe's. On the BankUnited Club Level, premium food stations feature delicacies such as sushi, freshly-baked pizza, hand-carved sandwiches, sauté dishes, delicious desserts and much more.

## HARD ROCK STADIUM FACTS

Stadium Address	
Stadium Talanhana	Miami Gardens, FL 33056
Relative Location	(305) 943-8000 16 miles northwest of downtown Miami
	18 miles southwest of Fort Lauderdale
	3/4 mile south of Calder Race Course
	1 mile south of Miami-Dade-Broward county line on N.W. 27th Ave.
Opening Date	August 16, 1987
E: . D        C	Chicago Bears 10, Miami Dolphins 3
First Baseball Game	March 11, 1988
	Los Angeles Dodgers 10, Baltimore Orioles 8
First Soccer Game	March 4, 1988
	U.S. National team 2, Millonarios (Colombia) 1
First Concert	July 3, 1988
	Rod Stewart, Hall and Oates and Chicago
First Super Bowl	January 22, 1989
•	San Francisco 49ers 20, Cincinnati Bengals 16

First Blockbuster Bowl December 29, 1990 (Micron P.C. Bowl, Carquest Bowl) Florida State 24, Penn State 17
First Capital One Orange Bowl December 31, 1996

Nebraska 41, Virginia Tech 21
First World Series October 18, 1997
Florida Marlins 7, Cleveland Indians 4

#### HARD ROCK STADIUM HISTORY

Mar. 5, 1976 - Consultants are hired to do feasibility study for South Florida stadium.

July 21, 1976 – Preliminary plan for 70,000-seat stadium is unveiled.

Nov. 15, 1977 – Miami voters reject \$15 million bond issue for Orange Bowl renovations.

- May 22, 1978 Committee estimates to Dade County a cost of \$40 million to build a new Orange Bowl next to the old one with financing coming from a resort tax and ticket surcharge.
- Feb. 19, 1979 County attorney rules resort tax money cannot be used to build a new Orange Bowl.
- March, 1979 National Football League rejects Miami as a Super Bowl site until stadium situation is rectified.
- Dec. 22, 1981 Dolphins owner Joe Robbie reveals that he is negotiating to develop privately a stadium at Lake Lucerne in north Dade County.
- Nov. 2, 1981 Voters in Dade and Broward counties overwhelmingly defeat a sales tax increase which would go toward building a new stadium.
- Dec. 14, 1983 City of Miami voters reject sales tax increase to renovate the Orange Bowl.
- Mar. 5, 1984 Dolphins owner Joe Robbie announces plans to build a new multi-purpose stadium in north Dade County at the team's annual awards banquet.
- Mar. 13, 1984 City of Miami voters reject raising taxes to pay for \$55 million bond issue to repair the Orange Bowl.
- May 10, 1984 Dolphins owner Joe Robbie begins campaign to market Dolphin Stadium executive suites and club seats.
- July 3, 1984 Metro Commission accepts 160 acres donated by Emil and Lawrence Morton at Lake Lucerne, then leases it to Dolphin Stadium Corporation for 99 years.
- Dec. 6, 1984 Metro commissioners unanimously agree to let Dolphins owner Joe Robbie sell \$85 million in tax exempt bonds to finance his stadium project.
- Jan. 8, 1985 Dolphins owner Joe Robbie announces that he is ready to spend two million dollars for stadium blueprints and engineering studies.
- Mar. 14, 1985 At the NFL meetings in Phoenix, Dolphin Stadium is named as the host site for Super Bowl XXIII (1989).
- July 22, 1985 Clearing of stadium site begins.
- Sept. 9, 1985 South Florida Regional Planning Council recommends approval of proposed Dolphin Center.
- Sept. 26, 1985– Metro Commission approves development order and zoning request of Dolphin Center.
- Dec. 1, 1985 Groundbreaking ceremonies for Dolphin Stadium take place.
- Dec. 19, 1985 Foundation permit is issued to Dolphin Stadium Corporation by Dade County.
- Dec. 26, 1985 First concrete is poured at stadium site.
- Dec. 31, 1985 Dolphins owner Joe Robbie obtains construction loan and is granted permanent financing for the new stadium.
- June 3, 1986 Dolphins owner Joe Robbie plants a ceremonial 30-foot Royal Palm tree to begin a million-dollar beautification project for neighborhoods near Dolphin Stadium.
- Aug. 27, 1986– Topping Out Ceremonies take place at Dolphin Stadium as highest point of construction is reached.
- Feb. 3, 1987 Metro Commission unanimously passes a resolution recommending that Dolphin Stadium be named after its builder, Joe Robbie.
- April 30, 1987– Tim Robbie, designated spokesman for the Robbie children, announces that Dolphin Stadium has been renamed "Joe Robbie Stadium."
- Aug. 2, 1987 An estimated 40,000 people attend Family Day at Joe Robbie Stadium, the general public's first opportunity to see the new facility.
   Aug. 16, 1987 The Miami Dolphins play host to the Chicago Bears in the first game ever
- Aug. 16, 1987 The Miami Dolphins play host to the Chicago Bears in the first game ever played in Joe Robbie Stadium. The Bears put a damper on the festive evening with a 10-3 preseason victory in front of 63,451 fans. The date also marks the 22nd anniversary of the Dolphins franchise.
- Oct. 11, 1987 The Dolphins' "replacement" team records a 42-0 shutout win over the Kansas City Chiefs in the first regular-season game at JRS.

- Mar. 4, 1988 The first soccer game ever played at JRS takes place as part of the Marlboro Soccer Cup of Miami. The U.S. National team defeats Millonarios of Colombia, 2-1, in the match before 14,877 fans.
- Mar. 11, 1988 The first baseball game ever played at JRS takes place in front of 24,247 spectators, then the largest crowd ever to see a major-league game in the state of Florida. The Los Angeles Dodgers defeat the host Baltimore Orioles, 10-8, in the exhibition contest. The following night, the Montreal Expos beat the Orioles, 9-3, with 17,830 in attendance. Seven home runs are hit each night as a temporary 30-foot wall in left field compensates for a distance of 272 feet down the foul line.
- April 16, 1988– A technical inspection team from FIFA, soccer's international governing body, visits JRS as part of the United States' bid to host the 1994 World Cup.
- July 3, 1988 The first concert ever held at JRS takes place. "Happy Birthday America '88" features performances by Rod Stewart, Hall and Oates and Chicago.
- Jan. 22, 1989 The first Super Bowl ever held at JRS takes place. The game marks the first time since Super Bowl XIII (January 21, 1979) that the NFL's Championship game is played in Miami. The San Francisco 49ers defeat the Cincinnati Bengals, 20-16.
- Mar. 7, 1990 H. Wayne Huizenga, Chairman of the Board and Chief Executive Officer of Blockbuster Video and Huizenga Holdings, Inc., agrees to purchase fifty percent of Robbie Stadium Corporation (the parent company of Joe Robbie Stadium), as well as a fifteen percent limited partnership interest in the Miami Dolphins.
- April 14 & 15, Nearly 100,000 people pack the stands in Joe Robbie Stadium over a two-1990 day period to see former Beatle Paul McCartney perform live in concert.
- April 17, 1990– The Blockbuster Bowl, college football's newest post-season bowl game, is officially certified by the NCAA. The bowl is scheduled to kickoff its inaugural matchup on December 29, 1990, at Joe Robbie Stadium.
- Dec. 29, 1990 The Florida State Seminoles defeat the Penn State Nittany Lions, 24-17, in the inaugural Blockbuster Bowl at JRS before a capacity crowd of 74,021.
- Jan. 5, 1991 Dolphins host the Kansas City Chiefs in the first NFL playoff game ever played in JRS. The Dolphins come back to defeat the Chiefs, 17-16.
- Jan. 28, 1991 Seats are removed on the north side of JRS to begin renovating for baseball.

  March 26, 1991– H. Wayne Huizenga and the Robbie family jointly purchase 42 acres adjacent to JRS. In addition, Huizenga purchases two additional lots, totaling 65 acres.

  The lots were purchased from the estates of Emil and Lawrence Morton.
- March 30, 1991 The New York Yankees and the Baltimore Orioles play an exhibition game before 67,654 fans at Joe Robbie Stadium the largest crowd ever to watch a baseball game in a non-Major League city. The Yankee-Oriole game the following day draws 57,359, giving the two-game series at JRS a total attendance figure of 125,013.
- May 23, 1991 At the NFL meetings in Minneapolis, Joe Robbie Stadium is selected as the host site for Super Bowl XXIX, to be played on January 29, 1995.
- June 10, 1991– The National League expansion committee recommends South Florida (Joe Robbie Stadium) and Denver to Major League Baseball's ownership committee as the two sites for National League expansion. The two teams will begin play in 1993.
- July 18, 1991 Major League Baseball officially awards South Florida a National League expansion franchise, the Florida Marlins, who will begin play in 1993 at JRS.
- Jan. 25, 1992 The U.S. World Cup soccer team faces the Soviet National Team (C.I.S.) before a crowd of 30,386.
- Jan. 17, 1993 The Dolphins host the Buffalo Bills in the first AFC Championship Game ever played at JRS. The Bills defeat the Dolphins, 29-10, and advance to Super Bowl XXVII.
- April 5, 1993 In the first regular season baseball game ever played at JRS, the Florida Marlins win their inaugural game, defeating the Los Angeles Dodgers, 6-3.
- Jan. 24, 1994 H. Wayne Huizenga acquires remaining 50 percent of Joe Robbie Stadium and the additional 85 percent of the Miami Dolphins, leaving him with 100-percent ownership of both the stadium and Dolphins.
- Jan. 25, 1995 The second Super Bowl game held at JRS takes place. In Super Bowl XXIX, the San Francisco 49ers defeat the San Diego Chargers, 49-26.
- May 11, 1996 Al Leiter of the Marlins pitches the first no-hitter in JRS history, shutting out the Colorado Rockies, 11-0.
- Aug. 26, 1996– Pro Player, the sports apparel division of Fruit of the Loom, sponsors the renaming of Joe Robbie Stadium to Pro Player Stadium for \$20 million over a 10-year period.

- Oct. 31, 1996 At the NFL meetings in New Orleans, Pro Player Stadium is selected as the host site for Super Bowl XXXIII, to be played on January 31, 1999.
- Dec. 31, 1996 The Nebraska Cornhuskers defeat the Virginia Tech Hokies, 41-21, in the first FedEx Orange Bowl played at Pro Player Stadium.
- Mar. 8, 1997 Pro Player Stadium plays host to the Three Tenors concert (Luciano Pavrotti, Placido Domingo, Jose Carreras).
- Oct. 18, 1997 Pro Player Stadium hosts its first ever World Series game, as the Florida Marlins defeat the Cleveland Indians, 7-4, in Game One.
- Oct. 25, 1997 The Pro Player Stadium crowd of 67,498 to watch the Marlins defeat the Indians in Game Six is the largest to see a World Series game since 1954.
- Oct. 26, 1997 Edgar Renteria's single in the bottom of the 11th inning of Game Seven of the World Series drives in Craig Counsell to give the Marlins a 3-2 win and the World Championship.
- Jan. 31, 1999 The third Super Bowl game held at Pro Player Stadium takes place. In Super Bowl XXXIII, the Denver Broncos defeat the Atlanta Falcons, 34-19.
- Jan. 3, 2001 The Oklahoma Sooners defeat the Florida State Seminoles, 13-2, in the FedEx Orange Bowl to win the National Championship.
- Aug. 2, 2001 Pro Player Stadium plays host to the \*NSYNC concert.
  Oct 21, 2003 Pro Player Stadium hosts its second World Series as 65,731 fans file in to watch the New York Yankees defeat the Florida Marlins, 6-1, in Game 3 of the Fall Classic. Marlins rebound to win their second world title in six games.
- Jan, 4, 2005 USC defeats Oklahoma, 55-19, in the FedEx Orange Bowl to claim the national championship.
- Jan. 10, 2005 Pro Player Stadium is re-named Dolphins Stadium. A three-phase improvement process to the stadium includes a remodeled club level and luxury suites, improved traffic flow, additional parking and state-of-the-art scoreboards.
- April 8, 2006 Owner H. Wayne Huizenga and Dolphins Enterprises CEO Joe Bailey announce and unveil a new logo and modified name for the stadium. The new name, Dolphin Stadium, appears on the new logo with a contemporarylooking dolphin. The world's largest hi-definition video boards are also unveiled and used for the first time. Dolphin Stadium begins a \$250 million historic transformation.
- Dolphin Stadium begins a \$250 million historic transformation unlike any stadium in the United States has experienced. With the addition of 360,000 Dec., 2006 square feet, Dolphin Stadium is creating space for incredible experiences.
- Feb. 4, 2007 The fourth Super Bowl held at Dolphin Stadium takes place. In Super Bowl XLI the Indianapolis Colts defeat the Chicago Bears, 29-17.
- July 10, 2007 "Sting" and The Police perform at Dolphin Stadium
- Jan. 3, 2008 Kansas defeats Virginia Tech, 24-21, in the 74th FedEx Orange Bowl.
- Feb. 22, 2008 H. Wayne Huizenga announces Stephen M. Ross becomes 50 percent partner of stadium and team.
- Aug. 28, 2008- The University of Miami plays its first home football game at Dolphin Stadium with a 52-7 win over Charleston Southern before a crowd of 48,119.
- Nov. 26, 2008- Madonna performs at Dolphin Stadium.
- Dec. 30, 2008- The NFL announces that Dolphin Stadium will be the first venue in recent history to host the Pro Bowl outside of Hawaii. The 2010 Pro Bowl is only the second Pro Bowl played in the same city as the Super Bowl. The Los Angeles Coliseum hosted the first Super Bowl on January 15, 1967, and the Pro Bowl the following week. The 2010 Pro Bowl will be played on Sunday, January 31, 2010 also the site of Super Bowl XLIV a week later on Sunday, February 7.
- Jan. 8, 2009 The Florida Gators win their second National Championship in three years with a 24-14 win over the Oklahoma Sooners in the 2009 BCS National Championship Game played before a crowd of 78,468 at Dolphin Stadium.
- Jan. 20, 2009 Wayne Huizenga and Stephen M. Ross jointly announce that Ross has closed on the purchase of an additional 45 percent of the Miami Dolphins and Dolphin Stadium. Coupled with his earlier purchase of 50 percent of the franchise, the stadium, and the excess developable land last February 22, Ross now has 95 percent ownership of the Dolphins and the stadium while Huizenga will retain a 5 percent share of both and remains a 50 percent partner in that land.
- Dolphin Stadium plays host to the second round (Pool 2) of the World Mar. 14-18 Baseball Classic. A total of six games are played at the stadium featuring 2009 Puerto Rico, the Netherlands, United States and Venezuela. The United States and Venezuela advanced from the group to the semi-finals in Los Angeles.

- May 3, 2009 Mike Dee is named as Chief Executive Officer of the Miami Dolphins and Dolphin Stadium by Dolphins Owner and Managing General Partner Stephen M. Ross.
- May 8, 2009 Stephen M. Ross and celebrated singer songwriter Jimmy Buffett announce that Dolphin Stadium will be renamed Land Shark Stadium. The unique branding brings Buffett's Margaritaville and Land Shark themes to enhance the game-day experience. To mark the announcement, Buffett performs three songs and unveils the new lyrics to his iconic song "FINS", written expressly for the team.
- Nov. 4, 2009 Honduras plays Peru in an international soccer friendly match.
- Jan. 20, 2010 Land Shark Stadium is renamed Sun Life Stadium after Sun Life Financial enters into a multi-year naming rights partnership with the stadium and the Dolphins.
- Jan. 31, 2010 The 2010 NFL Pro Bowl takes place at Sun Life Stadium. The first Pro Bowl
- game to be played outside of Hawaii in 30 years.
  Feb. 7, 2010 The fifth Super Bowl at Sun Life Stadium takes place. The New Orleans Saints defeat the Indianapolis Colts, 31-17.

  April 3, 2010 – Paul McCartney's "Up & Coming Tour" stops at Sun Life Stadium.

  Sept. 26, 2010–LIV Sun Life Stadium makes its debut during the Dolphins-Jets game. The
- South Beach-style club is situated west endzone in the stadium's Club Level. It combines the excitement of Dolphins football with the allure of South Beach and features waitress and butler service, premium bars, HDTVs, celebrity appearances, DJs and a dance floor.
- Feb. 9, 2011 At the Fontainebleau Hotel in Miami Beach, it is announced that WrestleMania XXVIII will be held at Sun Life Stadium on April 1, 2012. In addition to the actual main event, which will be televised via pay-per-view to more than 100 countries, there will be a week-long slate of events similar to Super Bowl week. Among them will be the 2012 WWE Hall of Fame Induction Ceremony, WrestleMania Axxess, the finals of the WrestleMania Reading Challenge and a Celebrity Pro-Am Golf Tournament.
- June 29, 2011 Featuring one of the biggest concert stages ever built, the U2 360 Tour stops at Sun Life Stadium before a crowd of more than 73,000.
- Aug. 3, 2011 FC Barcelona, the 2011 UEFA Champions League champions, face one of Mexico's most popular clubs, CD Guadalajara, as part of the 2011 Herbalife World Football Challenge, at Sun Life Stadium. This marks the first time ever FC Barcelona has played in South Florida. Chivas stuns Barcelona, 4-1, on four second half goals before a record crowd of 70,080 to see a soccer event in South Florida. It eclipsed the previous record of 57,724 set in 1984 when Colombia played AC Milan in the Orange Bowl.
- Sept. 28, 2011-The Marlins play their final game at Sun Life Stadium. A crowd of 34,615 watch as the Marlins drop a 3-1 decision to the Washington Nationals. Since their debut season in 1993, in all the Marlins played 1,504 games in the stadium and posted a record of 781-723.
- Nov. 23, 2011- The Black Eyed Peas play their final show in an all-star heavy concert featuring Cee Lo Green, Jason DeRulo, T-Pain, Sean Kingston, Flo Rida, DJ Smiley, and host Queen Latifah.
- March 3, 2012- The inaugural Orange Bowl Lacrosse Classic is held at Sun Life Stadium as the all-day event features three high school games, a middle-school contest and an interactive lacrosse camp.
- April 1, 2012 The WWE's WrestleMania XXVIII is held at the stadium before a crowd of 78,363. The four-hour show featured CM Punk, John Cena, The Rock, The Undertaker, Triple H, as well as Flo Rida, Diddy and MGK.
- June 23, 2012- The World Soccer Masters Tour stops at Sun Life Stadium as a crowd of 48,327 watched as Lionel Messi and other stars come together. Messi, who has been named the World Soccer Player of the Year the previous three seasons, makes his South Florida debut by scoring three goals and adding two assists in a steady game-long rain as his Black Masters team tie the Red Stars, 7-7.
- July 28, 2012 AC Milan defeats Chelsea, 1-0, in front of a crowd of 57,748 at Sun Life Stadium in an exhibition match as part of the Herbalife World Football Challenge.
- Jan. 7, 2013 The Alabama Crimson Tide win their second consecutive National Championship and third title in four years with a 42-14 win over the Fighting Irish of Notre Dame in the 2013 BCS National Championship Game played before a crowd of 80,120 at Sun Life Stadium.

- Jan. 10, 2013 Cirque du Soleil debuts at Sun Life Stadium with TOTEM, a new big top production. Under the blue and yellow Big Top, TOTEM explores the ties that bind Man to other species, his dreams and his infinite potential.
- Feb. 22, 2013 With more than 23 Grammy Awards, 67 million albums sold and two Emmys combined, music icons JAY Z and Justin Timberlake announce 12 once-in-a-lifetime stadium performances which will conclude with an Aug. 16, 2013 concert at Sun Life Stadium.
- May 30, 2013 It is announced that eight world-class soccer teams AC Milan, Inter Milan, Valencia, Chelsea, Real Madrid, Everton, Juventus and the Los Angeles Galaxy will participate in the inaugural Guinness International Champions Cup, which will conclude with an exciting pair of doubleheaders at Sun Life Stadium on Aug. 6-7, where every team will play in an unprecedented two-day event.
- June 8, 2013 Spain, the defending World Cup champions, defeated Haiti, 2-1, in front of a crowd of 36,535 at Sun Life Stadium. Through Project Phoenix, the match directly supported the Haitian community by not only donating one dollar per ticket sold to help construct a national team stadium in Cité Soleil, Haiti, but also develop a surrounding community center. Additionally, 100 percent of proceeds of a specially designed jersey sold at Sun Life Stadium went directly to the development efforts.
- Aug. 6-7, 2013—The championship rounds of the inaugural Guinness International Champions Cup take place at Sun Life Stadium before a two-day crowd of 105,750. On Aug. 6, in the seventh-place match, Inter defeats Juventus on penalty kicks by a score of 9-8 after the match was tied 1-1 at the end of regulation. In the second game of the evening, playing for fifth place in the tournament, Valencia defeats Everton by a score of 1-0. On Aug. 7, in the third-place game, Milan defeats the L.A. Galaxy by a 2-0 score. Later that evening, Real Madrid wins the Guinness ICC trophy, defeating Chelsea by a score of 3-1. Cristiano Ronaldo leads the way for Madrid by scoring two goals and earning Man of the Tournament honors.
- Aug. 16, 2013– The Legends of the Summer Tour, featuring Justin Timberlake and Jay Z, closes its 13-city, 15-show tour with a sold-out stop at Sun Life Stadium.
- Sept. 9, 2013 Tom Garfinkel is named President and Chief Executive Officer of the Miami Dolphins and Sun Life Stadium. Garfinkel joined the organizations after working with the San Diego Padres from 2009-13, where he served as president and chief executive officer.
- Nov. 16, 2013– Playing before a crowd of 71,124, an all-time attendance record for soccer in the state of Florida, Brazil defeats Honduras by a score of 5-0.
- April 5, 2014 For the first time in its 41-year history, the American Invitational, presented by G&C Farm, is held at Sun Life Stadium. Known as the "Super Bowl of Show Jumping," it is the only major equestrian competition held in a football stadium in the United States.
- June 4 & 7, 2014—The English national soccer team plays to a 2-2 tie against Ecuador (June 4) and a 0-0 tie against Honduras (June 7) at Sun Life Stadium. The matches are part of England's final preparations for the 2014 FIFA World Cup.
- part of England's final preparations for the 2014 FIFA World Cup.

  June 9, 2014 The Ghana national soccer team earns a 4-0 victory at Sun Life Stadium over Korea in preparation for the 2014 FIFA World Cup.
- June 17, 2014– Miami-Dade County Commission approved by a 7-4 vote a Performance-Based Marquee Event Grant Agreement, which moved forward Hard Rock Stadium's modernization plan. The agreement gives bonus payments to the Miami Dolphins for hosting major events in exchange for Dolphins Owner Stephen Ross being financially responsible for the renovation of Hard Rock Stadium without county assistance. The modernization is privately funded by Ross at an estimated cost of more than \$500 million.
- June 25, 2014– With a combined 300 million records sold worldwide and 36 Grammys, Beyoncé and Jay Z launch their "On The Run" tour at Sun Life Stadium.
- June 28, 2014– The Dolphins commence work on the modernization of Sun Life Stadium. The multi-year construction project, which will encompass a host of improvements, including all-new seats, a shade canopy, new video boards, and concourse and concession improvements, is expected to be complete by the start of the 2016 football season.
- Sept. 5, 2014 Sun Life Stadium again breaks the attendance record for the largest crowd to watch a soccer game in the state of Florida when Brazil and Colombia compete in front of 73,429 fans.
- Aug. 29, 2015– The Dolphins unveil Phase I of the new-look stadium in a 13-9 preseason victory against the Atlanta Falcons. The first phase of the stadium renovation

project includes changing every seat in the stadium, rebuilding the concourses on the 100 and 300 levels, moving the seats 25 feet closer to the field on the north and south sidelines, introducing five new premium spaces and allowing fans to enjoy improved food, enhanced concourses and 16 new restroom facilities throughout the facility.

Dec. 31, 2015 - The 2015 Capital One Orange Bowl matches the undefeated and No. 1 overall team in the nation, the Clemson Tigers, against the one-loss Oklahoma Sooners in a College Football Playoff semifinal. Clemson earns a 37-17 victory to advance to the 2016 College Football Playoff National Championship.

May 24, 2016 - NFL owners vote at the spring league meetings in Charlotte, North Carolina, to award the Dolphins' stadium the 2020 Super Bowl, which will culminate the 2019 season - the 100th season of professional football. Super Bowl LIV will be the 11th played in South Florida, the most for any region. South Florida currently is tied with New Orleans.

Aug. 17, 2016 - Hard Rock International and the Miami Dolphins announce an 18-year facility

naming rights agreement, renaming the venue to Hard Rock Stadium.

July 26, 2017 – Paris Saint-Germain F.C. takes on Juventus F.C. as part of the 2017

International Champions Cup presented by Heineken.

July 29, 2017 - El Clasico Miami between Real Madrid C.F. and F.C. Barcelona takes place at Hard Rock Stadium, the first time the match has been hosted in North America. The event is part of the 2017 International Champions Cup presented by Heineken.

### HARD ROCK STADIUM FIRSTS

#### **FOOTBALL**

PRESEASON GAME: 8/16/87 - Chicago 10, Dolphins 3

REGULAR SEASON GAME: 10/11/87 - Dolphins 42, Kansas City 0 DOLPHINS PLAYOFF GAME: 1/5/91 - Dolphins 17, Kansas City 16 AFC CHAMPIONSHIP GAME: 1/17/93 - Buffalo 29, Dolphins 10 SUPER BOWL: 1/22/89 - San Francisco 49ers 20, Cincinnati Bengals 16

COLLEGE BOWL GAME: 12/29/90 - Florida State 24, Penn State 17 (Blockbuster Bowl)

DOLPHINS WIN: 10/11/87- Dolphins 42, Kansas City 0 DOLPHINS LOSS: 10/25/87 - Buffalo 34, Dolphins 31 (OT) DOLPHINS SHUTOUT: 10/11/87 - Dolphins 42, Kansas City 0 SHUTOUT, OPPONENT: 7/26/91 - Chicago 6, Dolphins 0 (preseason)

OVERTIME GAME: 10/25/87- Buffalo 34, Dolphins 31

#### **REGULAR SEASON GAMES**

NATIONAL ANTHEM, PERFORMANCE: Thomas Brown, III vs. Kansas City, 10/11/87 (played trumpet)

NATIONAL ANTHEM, SINGING: Pete Harris vs. Buffalo, 10/25/87

COIN TOSS: vs. Kansas City, 10/11/87 (won by Chiefs)

**DOLPHINS CAPTAINS:** Kyle Mackey, Tim Pidgeon, Demetrious Johnson KICKOFF: Willie Beecher (Dolphins) vs. Kansas City, 10/11/87 (to 2-yard line)

KICKOFF RETURN: Kevin Wyatt of Kansas City, 10/11/87 (21 yards) DOLPHINS KICKOFF RETURN: Pete Roth vs. Kansas City, 10/11/87 (23 yards)

TACKLE, ON KICKOFF: Scott Nicolas (Dolphins) vs. Kansas City, 10/11/87 (of Kevin Wyatt)

KICKOFF RETURNED FOR TD: Stanford Jennings (Cincinnati) vs. San Francisco (SB XXIII), 1/22/89

PUNT: Kelly Goodburn of Kansas City, 10/11/87 (47 yards) DOLPHINS PUNT: Stacy Gore vs. Kansas City, 10/11/87 (35 yards)

PUNT RETURN: Mike Caterbone (Dolphins) vs. Kansas City, 10/11/87 (15 yards)

PUNT RETURNED FOR TD: O.J. McDuffie (Dolphins) vs. Indianapolis, 10/24/93 (71 yards)

BLOCKED PUNT: William Judson (Dolphins) vs. Green Bay, 9/18/88

PENALTY: On Dolphins vs. Kansas City, 10/11/87 (illegal formation)

FIELD GOAL ATTEMPT: Willie Beecher (Dolphins) vs. Kansas City, 10/11/87 (missed from 49 yards)

FIELD GOAL: Scott Norwood of Buffalo, 10/25/87 (41 yards)

DOLPHINS FIELD GOAL: Fuad Reveiz vs. Buffalo, 10/25/87 (46 yards)

TURNOVER: Alex Espinosa of Kansas City intercepted by Liffort Hobley of Dolphins, 10/11/87

DOLPHIN TURNOVER: Lawrence Sampleton fumbles (recovered by James Harrell) vs. Kansas City, 10/11/87

FUMBLE: Blaine Smith of Kansas City, 10/11/87 (own recovery)

DOLPHINS FUMBLE: Lawrence Sampleton vs. Kansas City, 10/11/87 (recovered by Chiefs' James Harrell)

FORCED FUMBLE: Mike Lambrecht (Dolphins) vs. Kansas City, 10/11/87 (on Chris Smith)

FUMBLE LOST: Chris Smith of Kansas City, 10/11/87 (recovered by Liffort Hobley)

FUMBLE RECOVERY: Blaine Smith of Kansas City 10/11/87 (his own)

FUMBLE RETURNED FOR TD: Liffort Hobley (Dolphins) vs. Kansas City, 10/11/87 (55 yards)

INTERCEPTION: Liffort Hobley (Dolphins) vs. Kansas City, 10/11/87 (of Alex Espinosa)

INTERCEPTION RETURNED FOR TD: Donnie Shell of Steelers, 11/1/87 (50 yards)

SCORING PLAY: Rickey Isom (Dolphins) vs. Kansas City, 10/11/87 (6-yard TD run)

SCORING PLAY, OPPONENT: Scott Norwood of Buffalo, 10/25/87 (41-yard FG)

TOUCHDOWN: Rickey Isom (Dolphins) vs. Kansas City, 10/11/87 (6-yard run) RUSHING TOUCHDOWN: Rickey Isom (Dolphins) vs. Kansas City, 10/11/87 (6 yards)

RUSHING TOUCHDOWN: Rickey Isom (Dolphins) vs. Kansas City, 10/11/8/ (6 yards) RUSHING TOUCHDOWN, OPPONENT: Robb Riddick of Buffalo, 10/25/87 (1 yard)

PASSING TOUCHDOWN: Dan Marino to Mark Duper (Dolphins) vs. Buffalo, 10/25/87 (5 yards) PASSING TOUCHDOWN, OPPONENT: Jim Kelly to Chris Burkett (Buffalo), 10/25/87 (14 yards)

DEFENSIVE TOUCHDOWN: Liffort Hobley (Dolphins) vs. Kansas City, 10/11/87 (55-yard fumble return)
DEFENSIVE TOUCHDOWN, OPPONENT: Donnie Shell of Steelers, 11/1/87 (50-yard interception return)
SPECIAL TEAMS TOUCHDOWN: Marc Logan (Dolphins) vs. Buffalo, 9/10/89 (blocked punt recovery)

SCORING DRIVE: By Miami (7 plays, 54 yards in 3:28) vs. Kansas City, 10/11/87

PAT: Willie Beecher (Dolphins) vs. Kansas City, 10/11/87 (Good)
MISSED PAT: Fuad Reveiz (Dolphins) vs. Washington, 12/20/87
FIRST DOWN: Robert Parker of Kansas City, 10/11/87 (1-yard run)

DOLPHIN FIRST DOWN: Dameon Reilly (Dolphins) vs. Kansas City, 10/11/87 (16-yard pass from Kyle Mackey)

THIRD-DOWN CONVERSION: By Kansas City, 10/11/87 (Robert Parker 1-yard run)

DOLPHINS THIRD-DOWN CONVERSION: vs. Kansas City, 10/11/87 (16-yard pass from Kyle Mackey to Dameon Reilly) FOURTH-DOWN CONVERSION: By Dolphins vs. Buffalo, 10/25/87 (17-yard pass from Dan Marino to Mark

Duper)

TACKLE: Mike Lambrecht (Dolphins) vs. Kansas City, 10/11/87 (of Robert Parker)
TACKLE, OPPONENT: Chris Lindstrom of Kansas City, 10/11/87 (of John Tagliaferri)
QB SACK: Ike Readon (Dolphins) vs. Kansas City, 10/11/87 (of Matt Stevens)
QB SACK, OPPONENT: Bruce Smith of Buffalo, 10/25/87 (of Dan Marino)

RUSHING ATTEMPT: Robert Parker of Kansas City, 10/11/87 (2 yards)

DOLPHINS RUSHING ATTEMPT: John Tagliaferri vs. Kansas City, 10/11/87 (2 yards)

PASSING ATTEMPT: Matt Stevens of Kansas City, 10/11/87 (incomplete, intended for David Montagne)
DOLPHINS PASSING ATTEMPT: Kyle Mackey vs. Kansas City, 10/11/87 (incomplete, intended for Eddie Chavis)

PASS COMPLETION: Matt Stevens to John Trahan (Kansas City), 10/11/87 (5 yards)

DOLPHINS PASS COMPLETION: Kyle Mackey to Mark Konecny vs. Kansas City, 10/11/87 (10 yards)

TIMEOUT: By Dolphins vs. Kansas City, 10/11/87 (2:23 of 2nd quarter)

#### **BASEBALL**

**EXHIBITION GAME:** March 11, 1988, Los Angeles Dodgers 10, Baltimore Orioles 8

**REGULAR SEASON GAMES:** 

GAME: April 5, 1993, Florida Marlins 6, Los Angeles Dodgers 3
CEREMONIAL FIRST PITCH: New York Yankee great Joe DiMaggio

PITCH: Charlie Hough (Marlins) a called strike to Jose Offerman (Dodgers), 4/5/93

HIT: Bret Barberie (Marlins) first inning single to left field off Orel Hershiser (Dodgers), 4/5/93

**DOUBLE:** Eric Davis (Dodgers) second inning, 4/5/93 **TRIPLE:** Walt Weiss (Marlins), second inning, 4/5/93

HOME RUN: Tim Wallach (Dodgers), sixth inning solo home run over left field wall, 4/5/93

RUN: Benito Santiago (Marlins), second inning, 4/5/93 RBI: Walt Weiss (Marlins), second inning, 4/5/93

STOLEN BASE: Jeff Conine (Marlins), eighth inning 4/5/93

STRIKEOUT: Jose Offerman (Dodgers) goes down looking to Charlie Hough in first inning, 4/5/93

WALK: Eric Karros (Dodgers), second inning off Charlie Hough, 4/5/93

ERROR: Jody Reed (Dodgers), muffs first inning ground ball hit by Scott Pose, 4/5/93

WINNING PITCHER: Charlie Hough (Marlins), 4/5/93 LOSING PITCHER: Orel Hershiser (Dodgers), 4/5/93

SAVE: Bryan Harvey (Marlins), 4/5/93 NO-HITTER: Al Leiter (Marlins), 5/11/96

WORLD SERIES GAME: October 18, 1997, Florida Marlins 7, Cleveland Indians 4

#### SOCCER

(all 3/4/88, U.S. vs. Millonarios)

GAME: 3/4/88 U.S. National team 2, Millonarios (Colombia) 1

GOAL: Jorge Raigoza (Millonarios) at 55:44 ASSIST: Ruben Dario Hernandez (Millonarios)

GAME-WINNING GOAL: Bruce Murray (U.S.), at 78:34

PENALTY KICK: Tab Ramos (U.S.), saved by Ruben Cousillas of Millonarios

# HARD ROCK STADIUM SEATING



#### THE ORANGE BOWL

The 1986 season marked the end of an era for the Miami Dolphins as the team played its final season in the Orange Bowl.

In 21 years at the venue, the Dolphins posted a 110-38-3 (.738) regular-season record. In the playoffs, Miami was 10-4 at the 75,206-seat Orange Bowl, giving the team a 120-43-3 (.736) mark in all games played there.

Miami played in the Orange Bowl from the team's initial season in 1966 through the 1986 campaign. From 1966 to 1969, the Orange Bowl had a grass playing field. The playing surface was changed to Poly-Turf in 1970, was replaced in 1972 and finally removed in March 1976, so that Prescription Athletic Turf could be installed.

The Orange Bowl was the site of many great sporting events, including five Super Bowls, the annual Orange Bowl Classic, Olympic soccer matches and championship boxing matches.

The 2007 season was the final one for the Orange Bowl. The University of Miami, who called the Orange Bowl home from 1937-2007, played its final game there on Nov. 10, 2007, when it dropped a 48-0 decision to the University of Virginia. The final collegiate game at the Orange Bowl occurred on Dec. 1, 2007 when Florida International defeated North Texas, 38-19. The final organized game took place on January 4, 2008 in "The O-D All-American Bowl," a high school all-star game. A "Farewell To The Orange Bowl" celebration was held on Jan. 26, 2008. Approximately 15,000 people watched a team of ex-Miami Hurricanes beat a team of ex-Dolphins, 65-51, in a flag-football exhibition. Demolition began in March of 2008 and was completed in May.

# HARD ROCK STADIUM PARKING



# BAPTIST HEALTH TRAINING FACILITY AT NOVA SOUTHEASTERN UNIVERSITY



On July 11, 1993, the Miami Dolphins officially moved into their new training facility at Nova Southeastern University in Davie, Florida, from their long-time base at St. Thomas University (formerly Biscayne College) in Miami. On Aug. 8, 2012, the Dolphins announced a comprehensive marketing and community partnership agreement with Baptist Health South Florida. The partnership includes the naming rights to the team's training facility as well as sports medicine care through Miami Orthopedics & Sports Medicine Institute. As a result of the partnership, the complex became officially known as the Baptist Health Training Facility at Nova Southeastern University.

The \$10 million state-of-the-art facility covers 393,784.4 square feet and incorporates the latest technology and advances that were utilized in the design of other NFL training facilities.

The Dolphins' training center not only houses the team's football operation personnel, but it also serves as the site of the club's preseason training camp and all offseason conditioning programs.

The facility includes a large locker room area, sauna and steam rooms, a full size 18-by-40 foot cold plunge pool, whirlpools, a state-of-the-art weight training room and a sports science lab.

In addition to the physical training needs, modern support facilities also were constructed. Those include a full-size kitchen and dining lounge, player lounge, conference rooms, equipment rooms, laundry areas, video editing labs, an auditorium that functions as a site for major press conferences as well as for full team and staff meetings and the Dolphins Pro Shop, which sells official team merchandise.

Administrative offices, located on the second floor, include the head coach's office with an adjacent conference room overlooking the practice fields. Offensive and defensive coaches' offices flank these areas. Other office space exists for personnel and administrative staff members.

At the rear of the facility are two full-sized grass football fields. The Dolphins also have their own indoor practice field, which was completed in July 2006. The 96,000-square foot structure sits on a three-acre tract adjacent to the two outdoor fields. The 100-yard field is made of a "Twenty-Four/Seven" grass-like synthetic turf, manufactured by The Motz Group. With a primary emphasis to design the complex in a "fan-friendly" manner, a bleacher

With a primary emphasis to design the complex in a "fan-friendly" manner, a bleacher structure adjacent to the fields was constructed, utilizing elements of the stadium itself. When the stadium was revised to accommodate baseball, large sections of seats from the stadium

were removed. Those sections were relocated to the Nova Southeastern facility as part of the new complex. As a result, the bleacher facility at the Baptist Health Training Facility at Nova Southeastern University can accommodate 2,400 spectators, including 600 in chair-back seats, for open practice sessions and other special events. The structure also provides fans permanent amenities such as concession areas, a merchandise pro shop and restrooms. The Dolphins unveiled several exciting changes for the 2016 training camp to improve the fan experience, including a brand new canopy over the seated area, providing fans with shade and a more comfortable experience than ever before.



## **FACTS AND FIGURES**

Site	
Distance to Facility From Airport	7500 S.W. 30th Street, Davie, Florida 33314 12 miles-Ft. Lauderdale Int'l
Number of Stories of Facility	2
Total Acreage	9.04 acres
Square Feet of Training Facility	76,562 feet
Square Feet of Bleacher Building	15,000 feet
	2,400 (600 chairbacks; 1,800 bench seating)
	7,500 feet
Square Feet of Locker Room	4,600 feet
Number of Lockers	80 players, 24 coaches & 24 staff
	8 and 1 auditorium
Number of Conference Rooms	4
	2,950 feet
	110 seats
Work Spaces in Media Workroom	1,255 feet 25
Number of Whirlpools	4 portable and 2 cold pools
Number of Practice Fields	3 (2 grass, 1 indoor turf)
Type of Grass for Practice FieldsTi	fway 419 Bermuda and Platinum TE Paspalum
Type of Drainage System	Prescription Athletic Turf-
	patented (sub-terrain vacuum drainage)

# **INDOOR FIELD FACTS AND FIGURES**

Total Acreage	3 acres (approx.)
	96,800 feet
	420′ long x 230′ wide x 70′ high at peak
Bubble Material	28 oz. per square yard vinyl-coated
polyester with '	'Stay Clean" coating and 14 oz. Thermaliner with "Rip Stop" construction
Manufacturer	Air Structures American Technologies, Inc.
Surface	

#### CHRONOLOGY OF MIAMI DOLPHINS TRAINING SITES

July 5, 1966 - July 15, 1966 July 16, 1966 - August 6, 1966 August 7, 1966 - April 24, 1970 April 25, 1970 - July 11, 1970 July 12, 1970 - June 30, 1993 July 1, 1993 - present St. Petersburg Beach (St. Petersburg, Fla.)
Boca Ciega High School (St. Petersburg, Fla.)
St. Andrew's School (Boca Raton, Fla.)
Indoctrination Camp at Univ. of Miami (Miami, Fla.)
Biscayne College/St. Thomas University (Miami, Fla.)
Baptist Health Training Facility at Nova Southeastem
University (Davie, Fla.)

# WHAT TO LOOK FOR IN 2017

#### **RB JAY AJAYI...**

- Has 1,459 career rushing yards. Needs 541 rushing yards to reach 2,000 and 1,041 to reach 2,500 in his career.
- Has 1,459 career rushing yards. Can move into the team's all-time top 10 rushing leaders with 1,173 yards.
- With 1,000 yards rushing, can become the third player in Dolphins history to rush for 1,000 yards in back-to-back seasons, joining Ricky Williams (2002-03) and Larry Csonka (1972-73).

#### S NATE ALLEN...

- Has played in 93 games. Needs to play in seven games to reach 100 in his career.
- Has 355 total tackles. Needs 45 tackles to reach 400 in his career.
- Has 13 interceptions. Needs two interceptions to reach 15 in his career.

#### LB KIKO ALONSO...

- Has 317 total tackles. Needs 83 tackles to reach 400 in his career.
- Has seven interceptions. Needs three interceptions to reach 10 in his career.

#### DE ANDRE BRANCH...

- Has 139 total tackles. Needs 61 tackles to reach 200 in his career.
- Has 19.5 sacks. Needs 0.5 sacks to reach 20.0 and 5.5 sacks to reach 25.0 in his career.

#### P MATT DARR...

• Has 182 punts. Needs 45 punts to move into the team's all-time top five punting leaders.

#### LS JOHN DENNEY...

- Extending his consecutive games played streak, which currently stands at a franchise-record 192, having played in every game in his 12-year career.
- Has played in 192 games. Needs to play in five games to surpass Bob Kuechenberg (196) for third place and 13 games to surpass Jason Taylor (204) for second place in team history for most games played.

#### **RB KENYAN DRAKE...**

 Has one kickoff return touchdown. Needs one kickoff return touchdown to tie for second (Ted Ginn, Jr.) in all-time team history and one kickoff return touchdown to join Mercury Morris (1969-71) as the only Dolphins to return kickoffs for touchdowns in consecutive seasons.

#### TE ANTHONY FASANO...

- Has 2,104 receiving yards as a Dolphin. Needs 352 receiving yards to surpass Bruce Hardy (2,455) for second place in team history among tight ends.
- Has 23 receiving touchdowns as a Dolphin. Needs three receiving touchdowns to surpass Bruce Hardy (25) and become the team's all-time leader among tight ends.
- Has 287 receptions. Needs 13 receptions to reach 300 in his career.
- Has 3,171 receiving yards. Needs 329 receiving yards to reach 3,500 in his career.
- Has 35 touchdown receptions. Needs five touchdown receptions to reach 40 in his career.
- Has played in 164 games. Needs to play in 11 games to become just the 36th NFL tight end to play in 175 career games.

#### WR JAKEEM GRANT...

 Has one punt return touchdown. Needs one kickoff return touchdown to tie the all-time team lead (Freddie Solomon, Tom Vigorito, O.J. McDuffie) and one punt return touchdown to join Freddie Solomon (1975-76) and Tom Vigorito (1981-82) as the only Dolphins to return punts for touchdowns in consecutive seasons.

#### TE MARQUEIS GRAY...

• Has played in 45 games. Needs to play in five games to reach 50 in his career.

#### DE WILLIAM HAYES...

- Has 46 starts. Needs to start four games to reach 50 in his career.
- Has 313 tackles. Needs 37 tackles to reach 350 in his career.
- Has 34.5 sacks. Needs 5.5 sacks to reach 40.0 in his career.

#### T JA'WUAN JAMES...

- Has played in 39 games. Needs to play in 11 games to reach 50 in his career.
- Has 39 starts. Needs to start 11 games to reach 50 in his career.

#### S RESHAD JONES...

- Has played in 94 games. Needs to play in six games to reach 100 in his career.
- Has 9.0 sacks. Needs 2.5 sacks to surpass Yeremiah Bell (11) and become the team's alltime leader for most sacks by a defensive back.
- Has 442 tackles. Needs 58 tackles to reach 500 in his career.
- Has 16 interceptions. Needs four interceptions to reach 20 in his career.
- Has 40 passes defensed. Needs 10 passes defensed to reach 50 in his career.

#### WR JARVIS LANDRY...

- Has 288 receptions, tied for the most by any NFL player in his first three seasons. Needs 55 receptions to surpass Anquan Boldin (342) for the most receptions by an NFL player in his first four seasons and 12 receptions to reach 300 in his career.
- Has two consecutive 1,000-yard seasons. Needs 1,000 receiving yards to become the first player in Dolphins history with three consecutive 1,000-yard seasons.
- Has 3,051 receiving yards. Needs 949 receiving yards to reach 4,000 for his career.
- Has 13 receiving touchdowns. Needs seven touchdown receptions to reach 20 for his career.

#### C/G TED LARSEN...

• Has 65 starts. Needs 10 starts to reach 75 in his career.

#### **CB TONY LIPPETT...**

- Has four interceptions. Needs six interceptions to reach 10 in his career.
- Has 77 total tackles. Needs 23 tackles to reach 100 in his career.

#### **CB BYRON MAXWELL...**

- Has 44 starts. Needs six starts to reach 50 in his career.
- Has 187 total tackles. Needs 13 tackles to reach 200 in his career.
- Has 10 interceptions. Needs five interceptions to reach 15 in his career.

#### CB BOBBY McCAIN...

• Has 66 total tackles. Needs 34 tackles to reach 100 in his career.

#### S T.J. McDONALD...

- Has 281 total tackles. Needs 19 tackles to reach 300 in his career.
- Has 17 passes defensed. Needs three passes defensed to reach 20 in his career.

#### LB KOA MISI..

- Has played in 84 games. Needs to play in 16 games to reach 100 in his career.
- Has 72 starts. Needs three starts to reach 75 in his career.
- Has 350 total tackles. Needs 50 tackles to reach 400 in his career.

#### QB MATT MOORE...

- Has played in 45 games. Needs to play in five games to reach 50 in his career.
- Has 6,077 passing yards. Needs 923 passing yards to reach 7,000 in his career.
- Has 41 passing touchdowns. Needs nine passing touchdowns to reach 50 in his career.

#### WR DeVANTE PARKER...

- Has 1,238 receiving yards. Needs 762 receiving yards to reach 2,000 in his career.
- Has 82 receptions. Needs 18 receptions to reach 100 in his career.
- Has seven receiving touchdowns. Needs three receiving touchdowns to reach 10 in his career.

#### WR KENNY STILLS...

- Has played in 63 games. Needs to play in 12 games to reach 75 in his career.
- Has 40 starts. Needs 10 starts to reach 50 in his career.
- Has 164 receptions. Needs 36 receptions to reach 200 in his career.
- Has 2,738 receiving yards. Needs 262 receiving yards to reach 3,000 in his career.
- Has 20 receiving touchdowns. Needs five receiving touchdowns to reach 25 in his career.

#### DT NDAMUKONG SUH...

- Has played in 110 games. Needs to play in 15 games to reach 125 in his career.
- Has 110 starts. Needs 15 starts to reach 125 in his career.
- Extending his consecutive games started streak, which currently stands at 83. The current mark is second among all active NFL defensive tackles (Domata Peko, 112).
- Has 371 total tackles. Needs 29 tackles to reach 400 in his career.
- Has 47.0 sacks. Needs three sacks to reach 50 in his career.
- Has 26 passes defensed. Needs four passes defensed to reach 30 in his career.

#### **QB RYAN TANNEHILL...**

- Has 18,455 passing yards. Needs 1,545 passing yards to reach 20,000 in his career.
- Has 106 passing touchdowns. Needs 19 passing touchdowns to reach 125 in his career.
- Has 1,653 completions. Needs 274 completions to surpass Bob Griese (1,926) for second place in team history.

#### TE JULIUS THOMAS...

- Has 41 starts. Needs nine starts to reach 50 in his career.
- Has 2,018 receiving yards. Needs 482 receiving yards to reach 2,500 in his career.
- Has 33 receiving touchdowns. Needs seven receiving touchdowns to reach 40 in his career.
- Has two seasons with 10+ touchdown receptions. Needs 10 receiving touchdowns to become the fifth tight end in NFL history with three double-digit touchdown seasons (Antonio Gates, Jimmy Graham, Rob Gronkowski and Tony Gonzalez).

#### LB LAWRENCE TIMMONS...

- Extending his consecutive games started streak, which currently stands at 101, the most
  by an active NFL defensive player.
- Extending his consecutive games played streak, which currently stands at 120, the most by an active NFL linebacker.
- Has played in 158 games. Needs to play in 15 games to reach 173 and move into the NFL's top 100 for all-time games played by a linebacker.
- Has 952 total tackles. Needs 48 tackles to become just the 46th NFL player since 1994 to reach 1,000 career tackles.
- Has 35.5 sacks. Needs 4.5 sacks to reach 40.0 in his career.
- Has 13 forced fumbles. Needs two forced fumbles to reach 15 in his career.
- Has 12 interceptions. Needs three interceptions to reach 15 in his career.
- Has 42 passes defensed. Needs eight passes defensed to reach 20 in his career.

#### C/G KRAIG URBIK...

• Has 63 starts. Needs 12 starts to reach 75 in his career.

#### DE CAMERON WAKE...

- Has 96 starts. Needs four starts to reach 100 in his career.
- Has recorded 81.5 sacks in his Dolphins career. Needs 11.5 sacks to surpass Jason Taylor (92.5) for most sacks by a Dolphins player in the first nine seasons on the team.
- Has recorded five games with three-plus sacks in his career. Needs one game with three-or-more sacks to move into a tie for first place for the most games with three-plus sacks in franchise history, joining Jason Taylor (six games).
- Can become the 11th player in NFL history (since 1982) and just the third in the past 15 years (John Abraham and Julius Peppers) to record a double-digit sack season at the age of 35 or older.
- Has 276 total tackles. Needs 34 tackles to reach 300 in his career.
- Has 14 passes defensed. Needs one pass defensed to reach 15 in his career.
- Has 21 forced fumbles. Needs four forced fumbles to reach 25 in his career.

#### **RB DAMIEN WILLIAMS...**

- Has played in 47 games. Needs to play in three games to reach 50 in his career.
- Has scored eight touchdowns (three rushing and five receiving). Needs two touchdowns for 10 in his career.

## DOLPHINS ARE AMONG THE BEST

Since the 1970 merger of the National and American Football Leagues, the Miami Dolphins have the fourth-highest regular season winning percentage in the NFL with a record of 424-302-2 (.584) and overall winning percentage with an overall mark of 444-323-2 (.579) over that time span, behind the Pittsburgh Steelers, Denver Broncos and Dallas Cowboys.

REGULAR SEASON				OVER	ALL				
	TEAM	W	L	Т	PCT.	W	L	Т	PCT.
1.	Pittsburgh	444	282	2	.611	480	305	2	.611
	Denver	426	296	6	.590	449	315	6	.587
	Dallas	426	302	0	.585	459	325	0	.585
	MIAMI	424	302	2	.584	444	323	2	.579
5.	New England	413	315	0	.567	444	333	0	.571
6.	San Francisco	402	322	4	.555	432	341	4	.559
7.		405	320	3	.558	422	346	3	.549
8.		181	154	1	.540	196	162	1	.547
9.	Green Bay	386	333	9	.537	408	352	9	.537
10.	Washington Oakland	382	343 343	3 6	.527	402	358	3	.529
		379 371	343 349	8	.525 .515	401 386	359 369	6	.528 .511
13.	Philadelphia	369	349 357	2	.508	387	309 377	8 2	.507
14.	Indianapolis Seattle	325	318	1	.505	341	333	1	.506
	N.Y. Giants	360	365	3	.497	380	377	3	.502
	Carolina	172	179	1	.490	181	186	1	.493
	Kansas City	360	361	7	.499	364	376	7	.492
	Chicago	357	370	1	.491	367	383	1	.489
19.	L.A. Rams	353	370		.488	369	388	5	.488
20.	Tennessee	343	383	5 2 5 2 3 5	.472	355	399	2	.471
21.	L.A. Chargers	340	383	5	.470	350	396	2 5 2 3	.469
22.	Buffalo	335	391	2	.462	347	404	2	.462
23.	Cincinnati	337	388	3	.465	342	402	3	.460
	Atlanta	329	394	5	.455	338	407	5	.454
	New Orleans	326	398	4	.450	333	407	4	.450
	N.Y.Jets	323	403	2	.445	333	415	2	.445
27.		155	197	0	.440	160	203	0	.441
00	Houston	106	134	0	.442	109	138	0	.441
	Arizona	310	411	7	.430	316	419	7	.430
30.		282	395	3	.417	286	406	3	.414
31.		302 250	422 393	4 1	.417 .389	303	434	4 1	.411 .389
32.	Tampa Bay	250	373	- 1	.307	256	402	ı	.307

Since 1970, the Miami Dolphins have the ninth-best regular-season winning percentage of any team in the four major professional sports (minimum 20 seasons played). Miami's regular-season winning percentage of .584 (424-302-2) is behind only the San Antonio Spurs, Los Angeles Lakers, Pittsburgh Steelers, Montreal Canadiens, Boston Bruins, Denver Broncos, Philadelphia Flyers and Dallas Cowboys among the combined 122 teams from the National Football League, Major League Baseball, National Hockey League and National Basketball Association. Football and baseball records are through the end of the 2016 season. Basketball and hockey records are through the end of the 2016-17 seasons.

TEAM	SPORT	W	L	Т	PCT.
1. San Antonio Spurs	Basketball	2067	1247	0	.624
<ol><li>Los Angeles Lakers</li></ol>	Basketball	2336	1470	0	.614
3. Pittsburgh Steelers	Football	444	282	2	.611
4. Montreal Canadiens	Hockey	1930	*1342	384	.599
Boston Bruins	Hockey	1934	*1364	358	.599
6. Denver Broncos	Football	426	296	6	.590
7. Philadelphia Flyers	Hockey	1866	*1389	401	.585
8. Dallas Cowboys	Football	426	302	0	.585
9. MIAMI DOLPHINS	FOOTBALL	424	302	2	.584

	TEAM	SPORT	W	L	Т	PCT.
10.	Boston Celtics	Basketball	2194	1611	0	.577
11.	New England Patriots	Football	413	315	0	.567
12.	New York Yankees	Baseball	4189	3283	0	.561
13.	Minnesota Vikings	Football	405	320	3	.558
14.	San Francisco 49ers	Football	402	322	4	.555
15.	Oklahoma City Thunder	Basketball	2097	1709	0	.551
16.	Phoenix Suns	Basketball	2091	1715	0	.549
17.	Minnesota Wild	Hockey	607	*616	55	.544
	Nashville Predators	Hockey	686	*696	60	.544
19.	Anaheim Ducks	Hockey	865	*848	107	.543
20.	New York Rangers	Hockey	1748	*1558	350	.542

<sup>\*</sup>Includes overtime losses and shootout losses, teams credited with a point in some instances.

# **DOLPHINS = WINNERS**

# Highest Winning Percentage In NFL History (regular season, minimum 50 seasons)

	TEAM	W	L	Т	PCT.
1.	Dallas	493	367	6	.573
2.	Green Bay	730	553	37	.569
3.		744	568	42	.567
	MIAMI	439	341	4	.563
5.	New England	476	383	9	.554
	Highest Winning	Percentage S	ince NFL-AFL	Merger	
		gular season, 19	•	0	
	Pittsburgh	444	282	2	.611
	Denver	426	296	6 0	.590
	Dallas	426 <b>424</b>	302 <b>302</b>	2 2	.585 . <b>584</b>
	New England	413	315	0	.567
٥.				O	.507
		st Record in th			
1		season, minimur	n six seasons) 47	0	.706
	San Francisco Buffalo	113 103	47 57	0	.644
	Kansas City	102	58	0	.638
	Dallas	101	59	0	.631
	MIAMI	<b>95</b>	<b>65</b>	0	.594
٠.	Minnesota	95	65	Ō	.594
	Por	st Record in th	a 1090a		
	De:	regular seaso)			
1	San Francisco	104	47	1	.688
	Washington	97	55	0	.638
	MIAMI	94	<b>57</b>	1	.622
	Denver	93	58	1	.615
5.	Chicago	92	60	0	.605
	Bes	st Record in th	e 1970s		
		(regular seaso			
1.	Dallas	105	39	0	.729
	MIAMI	104	39	1	.726
3.	Oakland	100	38	6	.715
4.	St. Louis	98	42	4	.694
	Minnesota	99	43	2	.694

# Most Total Points Scored Since NFL-AFL Merger (1970-2016, among teams that have played every season)

4	(1970-2016, among teams that have played every season)	4 / 440
	Denver	16,413
	New England Dallas	16,361 16,346
	San Francisco	16,345
	Minnesota	15,997
	Pittsburgh	15,915
	Green Bay	15,901
8.	MIAMI	15,823
	Fewest Total Points Allowed Since NFL-AFL Merger (1970-2016, among teams that have played every season)	
1.	Pittsburgh	13,018
	MIAMI	13,962
	Dallas	14,191 14,372
	San Francisco	14,393
		,
4	Fewest Penalties Since NFL-AFL Merger (1970-2016, among teams that have played every season)	2.004
	MIAMI	<b>3,981</b> 4,135
	New England	4,175
	Green Bay	4,263
5.	New York Giants	4,344
	Most Seasons With 10 Or More Wins Since NFL-AFL Merge	r
	(1970-2016)	•
1.	Dallas	25
	Pittsburgh	24
2.	San Francisco	23
5.		23
5.	Most Seasons With a Winning Record Since NFL-AFL Merg	22
	Most Seasons With a Winning Record Since NFL-AFL Merg (1970-2016)	ger 22
1.	MIAMI	22
1.	Most Seasons With a Winning Record Since NFL-AFL Merg (1970-2016) Pittsburgh	22 ger 34 31 31
1. 2. <b>4.</b>	MIAMI	22 ger 34 31 31 30
1. 2. <b>4.</b>	MIAMI  Most Seasons With a Winning Record Since NFL-AFL Merg (1970-2016)  Pittsburgh  New England  Dallas.  MIAMI  Minnesota	22 ger 34 31 31
1. 2. <b>4.</b> 5.	MIAMI	22 ger 34 31 31 30 28
1. 2. <b>4.</b> 5.	MIAMI	22 ger 34 31 31 30 28
1. 2. <b>4.</b> 5.	MIAMI  Most Seasons With a Winning Record Since NFL-AFL Merge (1970-2016)  Pittsburgh	22 ger 34 31 31 30 28
1. 2. 4. 5.	MIAMI	22 ger 34 31 31 30 28
1. 2. 4. 5. 4. 5.	MIAMI  Most Seasons With a Winning Record Since NFL-AFL Merg (1970-2016)  Pittsburgh  New England  Dallas  MIAMI  Minnesota  Most Division Championships Since NFL-AFL Merger (1970-2016)  Pittsburgh  San Francisco  Dallas  New England  Minnesota	22 ger 34 31 30 28 22 19 19 18 17
1. 2. 4. 5. 4. 5.	MIAMI  Most Seasons With a Winning Record Since NFL-AFL Merg (1970-2016)  Pittsburgh.  New England.  Dallas.  MIAMI  Minnesota  Most Division Championships Since NFL-AFL Merger (1970-2016)  Pittsburgh.  San Francisco  Dallas.  New England.  Minnesota  Indianapolis	22 ger 34 31 30 28 22 19 19 18 17 15
1. 2. 4. 5. 6.	Most Seasons With a Winning Record Since NFL-AFL Merg (1970-2016)  Pittsburgh	22 ger 34 31 30 28 22 19 19 18 17 15 15
1. 2. 4. 5. 6.	Most Seasons With a Winning Record Since NFL-AFL Merg (1970-2016)  Pittsburgh	22 ger 34 31 30 28 22 19 19 18 17 15
1. 2. 4. 5. 6. 8.	Most Seasons With a Winning Record Since NFL-AFL Merg (1970-2016)  Pittsburgh	22 ger 34 31 30 28 22 19 19 18 17 15 15
1. 2. 4. 5. 6. 8. 1.	Most Seasons With a Winning Record Since NFL-AFL Merg (1970-2016)  Pittsburgh	22 ger 34 31 30 28 22 19 19 18 17 15 15 13
1. 2. 4. 5. 4. 5. 6. 8. 1. 2.	Most Seasons With a Winning Record Since NFL-AFL Merge (1970-2016)  Pittsburgh	22 ger 34 31 30 28 22 19 19 18 17 15 15 13
1. 2. 4. 5. 4. 5. 6. 8. 1. 2. 3.	Most Seasons With a Winning Record Since NFL-AFL Merge (1970-2016)  Pittsburgh	22 ger 34 31 30 28 22 19 19 18 17 15 15 13
1. 2. 4. 5. 6. 8. 1. 2. 3. 4.	Most Seasons With a Winning Record Since NFL-AFL Merge (1970-2016)  Pittsburgh	22 ger  34 31 31 30 28  22 19 19 18 17 15 15 13  29 28 26 24
1. 2. 4. 5. 6. 8. 1. 2. 3. 4.	Most Seasons With a Winning Record Since NFL-AFL Merge (1970-2016)  Pittsburgh	22 ger 34 31 30 28 22 19 19 18 17 15 15 13

#### Best Home Record Since NFL-AFL Merger

	(reg	ular season, 19	70-2016)	•	
1.	Pittsburgh	262	101	1	.721
2.	Denver	254	107	4	.702
3.	Baltimore	115	52	1	.688
4.	Minnesota	243	121	1	.667
5.	MIAMI	240	122	1	.663
	Best Road I	Record Since N	NFL-AFL Merge	er	
	(reg	jular season, 19	70-2016)		
1.	Dallas	188	176	0	.516
	MIAMI	184	180	1	.505
3.	Pittsburgh	182	181	1	.501
4.	San Francisco	181	182	1	.499
5.	New England	178	186	0	.489
	Best Interconfere			Merger	
		jular season, 19			
	MIAMI	108	65	0	.624
2.	Pittsburgh	105	66	1	.613
3.	Denver	102	74	2	.579
	Dallas	99	73	0	.576
5.	Baltimore	46	35	1	.567

#### MIAMI DOLPHINS LOGO HISTORY

On April 25, 2013, the Miami Dolphins unveiled the fifth team logo in the organization's history. The new logo was developed during a creative process spanning more than a year and a half and incorporated input from ownership, members of the organization, former players and the franchise's loyal fans.

Highlighting the evolution is the return to the original aqua and orange color scheme that has come to embody the team and the surrounding Miami area. The iconic elements, the sun and the dolphin, remain prominent and allow the redesigned logo to remain connected throughout the team's history while representing the constant influence of the South Florida environment and community.

Within the logo, the aqua, along with the marine blue, first introduced in 1997 and now finessed through this process, are inspired by the color of South Florida's Atlantic Ocean; while the orange is representative of the bright South Florida sun. The dolphins' positioning has been refined and now features the moment of most power in the marine mammal's trajectory, right before it breaks the plane of the water. The sun has also been refined to incorporate more rays as well as an overall enhancement to a more bright and vibrant color.

The original logo featured the dolphin jumping in front of a sunburst using the team's base colors (aqua, coral and white). In 1974, the dolphin was repositioned in front of the sunburst and the aqua color was strengthened. In 1989, there was a further strengthening of the aqua color and the dolphin's tail was elongated. In 1997, the traditional logo and colors were kept as a base, while the sunburst on the logo was accentuated and the dolphin was strengthened with a stronger definition of its shape. In addition, the sunburst was more prominently displayed with the elimination of the hashmarks around the sun's perimeter, while the dolphin's features were accentuated by navy highlights.











# 2017 MIAMI DOLPHINS Wieson.



# 35 // S WALT **AIKENS**

HT: 6-1 // WT: 212 // BORN: 6/19/91 // COLLEGE: LIBERTY '14 ACQUIRED: D4, 2014 // NFL: FOURTH SEASON // DOLPHINS: FOURTH SEASON

#### **PRO CAREER**

**CAREER TRANSACTIONS:** Originally a fourth-round selection (125th overall) of the Dolphins in the 2014 NFL draft.

**2016** (Dolphins) - Played in 15 games ... Inactive for one game ... Made seven special teams tackles (four solo) ... Returned a defensive two-point conversion following a DT Jordan Phillips blocked PAT in the fourth quarter to extend Miami's lead to 23-15 vs. Arizona (12/11) ... The defensive two-point conversion was the first in team history ... Recorded one assisted special teams tackle and one blocked punt at N.Y. Jets (12/17) ... Blocked a P Lachlan Edwards punt and returned it 11 yards for a touchdown ... It was Miami's first blocked punt return for a touchdown since 2012 ... Downed a P Matt Darr punt at the Buffalo 16-yard line at Buffalo (12/24) ...

POSTSEASON: Recorded one special teams tackle in the AFC Wild Card game at Pittsburgh (1/8/17).

**2015** (Dolphins) -Played in all 16 games with four starts ... Totaled 20 tackles (15 solo) ... Added 10 special teams stops (nine solo) ... Made his first career start in the 17-10 victory at Washington (9/13) and registered two solo tackles and one solo special teams stop ... Started his second-straight game of season at Jacksonville (9/20), registering four tackles (two solo) ... Registered a season-high six tackles (five solo) in start at Philadelphia (11/15) and also made three special teams stops.

**2014 (Dolphins)** - Played in 15 games as a rookie ... Inactive for one contest ... Recorded nine tackles (seven solo), an interception, a pass defensed and six special teams tackles ... Made NFL debut vs. New England (9/7) and registered one special teams tackle ... Recorded one solo special teams tackle vs. Kansas City (9/21) ... Posted the first interception of his career at Oakland in London (9/28) and returned it for 43 yards ... Registered two tackles (one solo) vs. San Diego (11/2) ... Recorded four tackles (three solo) at New England (12/14).

#### COLLEGE

Three-year starter (2011-13) at Liberty ... Transferred from Illinois ... Played in 34 career games with 31 starts for Liberty ... Recorded career totals of 162 tackles (120 solo), three sacks, seven interceptions, 20 passes defensed and six forced fumbles ... Played in 12 games with 10 starts as a senior in 2013 ... Tied for the team lead with 62 tackles (50 solo) and added three interceptions for 45 yards, six passes defensed, 3.5 tackles for loss and a sack ... Also had two punt returns for two yards and two kickoff returns for 57 yards (28.5 avg.) with a long of 43 yards ... His 50 solo tackles ranked third in the Big South Conference ... Named first-team All-Big South Conference ... Played in 11 games with 10 starts as a junior in 2012 ... Led school's defensive backs with 51 tackles (39 solo) ... Tied for the conference lead with three forced fumbles ... Returned four punts for 42 yards (10.5 avg.) with a long of 22 yards ... Added an interception and six passes defensed ... Named second-team All-Big South Conference ... Started all 11 games as a sophomore in 2011 ... Recorded 49 tackles (31 solo), three interceptions, three forced fumbles and two sacks ... Named second-team All-Big South Conference ... Transferred from Illinois prior to 2010 and sat out the season ... Played in 10

games with five starts at safety for Illinois as a freshman in 2009 ... Recorded 32 tackles (26 solo) and two passes defensed ... Made first start at Indiana and led the team with seven tackles, all solo stops ... Earned All-Big Ten freshman honors from The Sporting News ... Majored in sports management.

#### **PERSONAL**

Attended Harding University High School in Charlotte, N.C. ... Played quarterback and defensive back ... Named All-Queen City Conference Offensive Player of the Year, first-team All-Queen City All-Conference on defense and earned The Gridiron Great award as a senior ... Threw for 1,500 yards and 15 touchdowns and ran for 565 yards and five touchdowns, leading the team in both categories ... Recorded six interceptions, running one back 104 yards for a touchdown ... Also played basketball under his father, Walter, who is the head basketball coach at Harding ... Averaged 26.0 points per game in basketball ... Served as the Miami Dolphins correspondent at the 2017 NFL Pro-Bowl in Orlando, Fla. ... Born June 19, 1991.

#### WALT AIKENS' NFL REGULAR SEASON STATISTICS **TACKLES** INTERCEPTIONS **FUMBLES** GP GS TOT SOLO ASST SK YDS NO YDS LG TD PD FF FR YDS YEAR TEAM 2014 Miami 0 2 0.0 43 43 0 15 7 0.0 0 0 5 0.0 20 15 0.0 0 0 0 0 2015 Miami 16 4 0 0 2016 Miami 15 0 0 0 0.0 0.0 0 0 0 0 0 0 0 0

7 0.0

0.0

43 43

0 1

0

0

22

	WALT AIKENS' NFL PLAYOFF STATISTICS													
TACKLES INTERCEPTIONS										FU	MB	LES		
YEAR TEAM	GP GS	TOT	SOLO	ASST	SK	YDS	NO	YDS	LG	TD	PD	FF	FR	YDS
2016 Miami	1 0	0	0	0	0.0	0.0	0	0	0	0	0	0	0	0

#### ADDITIONAL STATS

Special Teams Touchdowns: 1 blocked punt return in 2016.

Special Teams Tackles: 6 in 2014, 10 in 2015, 7 in 2016 for total of 23.

Blocked Kicks: 1 punt in 2016.

**NFL TOTALS** 

Defensive 2-Point Conversions: 1 in 2016.

46

4 29

#### DOLPHINS PRO BOWL TOUCHDOWNS

In the 2016 Pro Bowl, Dolphins wide receiver Jarvis Landry scored the final touchdown of the game, a 31-yard reception to give his team a 49-27 lead and victory. Landry became the seventh Dolphins player to score in a Pro Bowl. In the 2012 Pro Bowl, Dolphins wide receiver Brandon Marshall caught a Pro Bowl-record four touchdown receptions and was named as the game's MVP. Prior to that, the most recent Dolphins player to have accounted for a touchdown in the Pro Bowl was wide receiver Chris Chambers, who scored on a 16-yard reception from Peyton Manning in the first quarter to open the 2006 game's scoring. Other Dolphins scoring Pro Bowl touchdowns include running back Ricky Williams, who scored on a pair of 1-yard runs as he was named the MVP in the AFC's 45-20 route of the NFC in the 2003 game, wide receiver Mark Clayton, who caught a 9-yard touchdown pass from Buffalo's Jim Kelly in the 1991 game, tight end Ferrell Edmunds, who had a 5-yard scoring reception from Seattle's Dave Krieg in the 1989 game, and Hall of Fame wide receiver Paul Warfield, who caught a 32-yard TD pass from Dolphins teammate Bob Griese in the '74 contest.



# 23 // RB JAY AJAYI

HT: 6-0 // WT: 223 // BORN: 6/15/93 // COLLEGE: BOISE STATE '15 ACQUIRED: D5B, 2015 // NFL: THIRD SEASON // DOLPHINS: THIRD SEASON

# **PRO CAREER**

**CAREER PRO BOWL SELECTIONS: 1 (2016)** 

**CAREER TRANSACTIONS:** Originally a fifth-round selection (149th overall) of the Dolphins in the 2015 NFL draft.

2016 (Dolphins) - Played in 15 games with 12 starts ... Inactive for one game ... Rushed 260 times for 1,272 yards (4.9 avg.) and eight touchdowns ... Also recorded 27 receptions for 151 yards (5.6 avg.) ... The 1,272 rushing yards were the third-most in Dolphins single-season history ... Ranked No. 4 in the NFL with 1,272 rushing yards and No. 7 in the league with a 4.89 rushing average ... Rushed seven times for 28 yards (4.0 avg.) and one touchdown vs. Cleveland (9/25) ... His 11-yard touchdown run in overtime sealed the Dolphins' 30-24 victory ... Made first career start vs. Tennessee (10/9) and rushed 13 times for 42 yards (3.2 avg.) and one touchdown ... Rushed 25 times for 204 yards (8.2 avg.) and two touchdowns vs. Pittsburgh (10/16) ... His 204 rushing yards are the sixth-most in Dolphins history (including playoffs) ... Ran for a 62-yard touchdown (a season long) ... His average of 8.16 yards per carry is the second-highest by a Dolphins running back in a single game in team history ... Rushed 28 times for 214 yards (7.6 avg.) and one touchdown in the 28-25 victory vs. Buffalo (10/23) ... With his 214 rushing yards, Ajayi became the fourth player (fifth time overall) in NFL history to rush for 200 yards in consecutive games, joining O.J. Simpson (1973, 1976), Earl Campbell (1980) and Ricky Williams (2002) ... Had nine runs of 10-plus yards, which is tied for the third highest single-game total in the NFL since 1994 ... His 214 rushing yards were the third-most in Dolphins history (including playoffs) ... Carried the ball 24 times for 111 yards (4.6 avg.) and one touchdown in the 27-23 victory vs. N.Y. Jets (11/6) ... This marked his third-consecutive game with 100-plus rushing yards ... His 529 rushing yards in Weeks 6-9 were the third most over a three-game span in a single season by a Dolphin ... Rushed 18 times for 45 yards (2.5 avg.) and one touchdown vs. San Francisco (11/27) ... Scored on a 2-yard run in the second quarter to tie the game 7-7 ... Served as a game captain ... Carried the ball 12 times for 61 yards (5.1 avg.) at Baltimore (12/4) ... Also recorded a season-high six receptions for 26 yards (4.3 avg.) ... Carried the ball 19 times for 51 yards (2.7 avg.) at N.Y. Jets (12/17) ... Eclipsed the 1,000-yard rushing mark for the first time in his career ... Ajayi became the 10th player in Dolphins history to ever rush for 1,000 yards and it was the 14th time the Dolphins have produced a 1,000-yard rusher ... Also served as a game captain ... Rushed a season-high 32 times for 206 yards (6.4 avg.) and one touchdown in the 34-31 overtime win at Buffalo (12/24) ... Became just the fourth player in NFL history to ever rush for 200 yards in three-plus games in the same season, joining Tiki Barber (2005), Earl Campbell (1980) and O.J. Simpson (1973) ... Also the fourth NFL player to ever rush for more than 420 yards in a single season against the same opponent, joining Jamal Lewis in 2003 (500 vs. Cleveland), O.J. Simpson in 1973 (469 vs. New England) and LaDainian Tomlinson in 2003 (430 vs. Oakland) ...

**POSTSEASON:** Rushed 16 times for 33 yards (2.1 avg.) in the AFC Wild Card game at Pittsburgh (1/8/17) ... Also caught three receptions for 12 yards (4.0 avg.) ... Served as a game captain ...

**PRO BOWL:** Named to the AFC Pro Bowl roster, replacing Bills RB LeSean McCoy ... Led the AFC team with seven carries for 18 yards (2.6 avg.) ...

PLAYER OF THE WEEK: Became the third player in Dolphins history to be named Player of the Week three times in a season, joining CB Sam Madison (1999) and QB Dan Marino

(1984) ... Earned AFC Offensive Player of the Week honors and named FedEx Ground NFL Player of the Week for Week 6 after he had the first 200-yard performance of his career with 204 yards vs. Pittsburgh (10/16) ... Named AFC Offensive Player of the Week for his Week 7 performance when he rushed for 214 yards vs. Buffalo (10/23) ... Earned Week 16 AFC Offensive Player of the Week and FedEx Ground Player of the Week honors after he rushed for 206 yards and one touchdown in the win at Buffalo (12/24) ... Became the first Dolphins player to win back-to-back Player of the Week awards ... Also named FedEx Ground NFL Player of the Week for Week 7 ...

**HONORS:** Awarded the Dan Marino Most Valuable Player Award, as voted on by his teammates ... Ranked No. 69 overall on the NFL Network's "The Top 100 Players of 2017" as voted on by the players ...

AMONG THE ALL-TIME SINGLE-SEASON DOLPHINS RUSHERS: Ajayi's 1,272 rushing yards were third in team history for most rushing yards in a season:

MOST SINGLE-	SEASON	RUSHIN	NG YARDS IN DOL	PHINS F	HISTORY
PLAYER	YEAR	YDS.	PLAYER	YEAR	YDS
1. Ricky Williams	2002	1,853	5. Lamar Smith	2000	1,139
2. Ricky Williams	2003	1,372	6. Ricky Williams	2009	1,121
3. JAY AJAYI	2016	1,272	7. Larry Csonka	1972	1,117
4. Delvin Williams	1978	1,258	8. Karim Abdul-Jabbar	1996	1,116

**AMONG THE ALL-TIME SINGLE-GAME DOLPHINS RUSHERS:** Ajayi's three 200-yard games in 2016 produced three of the team's six best single-game performances and three of the team's five best regular season single-game rushing totals:

MOST SINGLE-GAME RUSHING YARDS IN DOLPHINS HISTORY										
PLAYER	DATE, OPP.	YDS.	PLAYER	DATE, OPP.	YDS					
<ol> <li>Ricky Williams</li> </ol>	12/1/02, at Buf.	228	5. JAY AJAYI	12/24/16, AT BUF.	206					
2. Ricky Williams	12/9/02, vs. Chi.	216	6. JAY AJAYI	10/16/16, VS. PIT.	204					
3. JAY AJAYI	10/23/16, VS. BUF	. 214	7. Reggie Bush	12/18/11, at Buf.	203					
4. Lamar Smith	12/30/00, vs. Ind.*	209	8. Mercury Morris	9/30/73, vs. NE	197					
* Playoff game										

THREE 200-YARD GAMES IN THE SAME SEASON: Ajayi became the fourth player in NFL history to rush for 200 yards in at least three games in the same season, joining Tiki Barber (2005), Earl Campbell (1980) and O.J. Simpson (1973) ... Ajayi is the first NFL player to accomplish this feat since Barber did so in 2005:

MOST	200-YARD	RUSH	ING (	GAMES IN A SINGLE SEASON
PLAYER	TEAM	YEAR	NO.	200-YARD GAMES
Earl Campbell	Houston	1980	4	203 vs. TB (10/19), 202 vs. Cin. (10/26), 206 at Chi. (11/16), 203 vs. Min. (12/21)
JAY AJAYI	MIAMI	2016	3	204 VS. PIT. (10/16), 214 VS. BUF. (10/23), 206 AT BUF. (12/24)
Tiki Barber	N.Y. Giants	2005	3	206 vs. Was. (10/30), 220 vs. KC (12/17), 203 at Oak. (12/31)
O.J. Simpson	Buffalo	1973	3	250 at NE (9/16), 219 vs. NE (12/9), 200 at NYJ (12/16)

BACK-TO-BACK 200-YARD GAMES: Ajayi became the fourth player (fifth time overall) in NFL history to rush for 200 yards in consecutive games, joining O.J. Simpson (1973, 1976), Earl Campbell (1980) and Ricky Williams (2002). He totaled 204 rushing yards in a win vs. Pittsburgh (10/16) and 214 rushing yards the following week in a win vs. Buffalo (10/23):

CONSEC	CONSECUTIVE 200-YARD RUSHING GAMES IN NFL HISTORY											
PLAYER	TEAM	FIRST 200-YARD GAME	SECOND 200-YARD GAME									
JAY AJAYI	MIAMI	204, VS. PITTSBURGH (10/16/16)	214, VS. BUFFALO (10/23/16)									
Ricky Williams	Miami	228, at Buffalo (12/1/02)	216, vs. Chicago (12/9/02)									
Earl Campbell	Houston	203, vs. Tampa Bay (10/19/80)	202, vs. Cincinnati (10/26/80)									
O.J. Simpson	Buffalo	273, at Detroit (11/25/76)	203, at Miami (12/5/76)									
O.J. Simpson	Buffalo	219, vs. New England (12/9/73)	200, at N.Y. Jets (12/16/73)									

**AMONG THE NFL'S TOP RUSHERS IN 2016:** Ajayi's 1,272 rushing yards were fourth in the league and his 4.89 average was seventh in the NFL in 2016:

TOP NFL RUSHERS IN 2016											
RUSHIN	RUSHING YARDS RUSHING AVERAGE (min. 100 attempts)										
PLAYER	TEAM	YDS.		PLAYER	TEAM	AVG.					
1. Ezekiel Elliott	Dallas	1,631	1.	Mike Gillislee	Buffalo	5.71					
2. Jordan Howard	Chicago	1,313	2.	Bilal Powell	N.Y. Jets	5.51					
3. DeMarco Murray	Tennessee	1,287	3.	LeSean McCoy	Buffalo	5.41					
4. JAY AJAYI	MIAMI	1,272	4.	Jordan Howard	Chicago	5.21					
5. Le'Veon Bell	Pittsburgh	1,268	5.	Mark Ingram	New Orleans	5.09					
6. LeSean McCoy	Buffalo	1,267	6.	Ezekiel Elliott	Dallas	5.07					
7. David Johnson	Arizona	1,239	7.	JAY AJAYI	MIAMI	4.89					
8. LeGarrette Blount	New England	1,161	8.	Le'Veon Bell	Pittsburgh	4.86					

**10-PLUS YARD RUNS:** Ajayi had nine runs of 10 yards or more in the 28-25 victory vs. Buffalo (10/23), helping him rush for 214 yards in the game. The nine runs of at least 10 yards were tied for the third-most in a single NFL game since 1994:

MOST 10-PLUS	YARD RU	NS IN A SINGI	E G	AME (SII	NCE 1994)
PLAYER	TEAM	DATE, OPP.	ATT	YDS	10+ RUSHES
1. Priest Holmes	Kansas City	12/9/01, at Oak.	28	168	10
LaDainian Tomlinson	San Diego	12/28/03, vs. Oak.	31	243	10
3. JAY AJAYI	MIAMI	10/23/16, VS. BUF.	28	214	9
Marshall Faulk	St. Louis	12/24/00, at NO	32	220	9
Priest Holmes	Kansas City	11/24/02, at Sea.	23	197	9
Alfred Morris	Washington	12/30/12, vs. Dal.	33	200	9
Adrian Peterson	Minnesota	11/4/07, vs. SD	30	296	9
Barry Sanders	Detroit	9/14/97, at Chi.	19	161	9

1,000-YARD DUOS: With 1,272 receiving yards, Ajayi joined WR Jarvis Landry as just the second Dolphins duo to post 1,000 yards rushing and receiving ... Landry totaled 1,136 receiving yards ... The only other time the Dolphins had a 1,000-yard duo was in 2011 when RB Reggie Bush rushed for 1,086 yards and WR Brandon Marshall posted 1,124 receiving yards.

**2015** (**Dolphins**) - Played in nine games as a rookie ... Placed on injured reserve/designated for return on Sept. 6 ... Activated from injured reserve/designated for return on Nov. 7 ... Missed the first seven games of the season due to injury ... Recorded 49 carries for 187 yards (3.8 avg.) and one touchdown ... Added seven receptions for 90 yards (12.9 avg.) ... Led the team in rushing on three occasions ... Played in first-career game and rushed for 41 yards on five carries (8.2 avg.) at Buffalo (11/8) ... Rushed for 48 yards on six carries (8.0 avg.) in a 20-19 win at Philadelphia (11/15) ... Caught four passes for 52 yards (13.0 avg.) and rushed three times for six yards (2.0 avg.) at N.Y. Jets (11/29) ... Rushed for 12 yards on four carries (3.0 avg.) and scored on a two-point conversion in the 15-13 victory against Baltimore (12/6) ... Rushed for 27 yards and one touchdown on six carries (4.5 avg.) at San Diego (12/20) ... The touchdown, a 12-yard carry, was the first of his career.

#### **COLLEGE**

Three-year letterman (2012-14) at Boise State ... Played in 38 career games with 26 starts ... Recorded 678 rushes for 3,796 yards (10.6 avg.) and 50 touchdowns ... Added 73 receptions for 771 yards (10.6 avg.) and five touchdowns ... Finished his college career ranked in the top 10 in nine of the school's all-time offensive categories, including rushing touchdowns (50, tied for second), 200-yard rushing games (two, second), touchdowns (55, third), 100-yard rushing games (17, tied for third), rushing yards (3,796, fourth), yards per carry (5.60, fourth), rushing attempts (678, fifth), scoring (330 points, fifth) and all-purpose yards (4,583, eighth) ... Started all 13 games as a junior in 2014 ... Recorded 347 rushes for 1,823 yards (5.3 avg.) with 28 touchdowns ... Added 50 receptions for 535 yards (10.7 avg.) and four touchdowns ... Became the first player in FBS history to accumulate 1,800 rushing yards and 500 receiving yards in a single season ... Posted 10 games with 100-plus yards rushing, including two games of 200-ormore rushing yards ... Earned seven All-America nods ... Was a finalist for the Earl Campbell Tyler Rose Award and a Doak Walker Award semifinalist ... Played in 13 games with 12 starts as a sophomore in 2013 ... Rushed for 1,425 yards and 18 touchdowns on 249 carries (5.7 avg.) during the regular season ... Also caught 22 passes for 222 yards (10.1 avg.) and a touchdown ... Had six 100-yard rushing games, including a 222-yard performance against Nevada ... Named first-team All-Mountain West ... Played in 11 games as a redshirt freshman in 2012 ... Recorded 548 yards rushing on 82 carries (6.7 avg.) with four touchdowns ... His 6.68 yards per carry qualified as the best single-season mark in school history (minimum 75 attempts) ... Caught one pass for 14 yards ... Added one kickoff return for 16 yards ... Redshirted as a freshman in 2011.

#### **PERSONAL**

Attended Frisco (Texas) Liberty High School ... Earned two letters in football and one in track and field ... Recorded 225 carries for 2,240 rushing yards (10.0 avg.) and 35 touchdowns as a senior ... Also caught seven passes for 67 yards (9.6 avg.) and one score ... Named second-team all-state ... Voted as a Parade All-American ... Named Collin County Player of the Year ... Tallied 209 carries for 1,627 rushing yards (7.8 avg.) and 20 touchdowns as a junior ... Member of the 4x400 meter, 4x200m and 4x100m district championship track teams ... Member of The National Society of High School Scholars ... Has served as a NFL UK Ambassador making appearances on BBC Sports and Sky Sports... Last name is pronounced uh-JYE-ee ... Born June 15, 1993.

	JAY AJAYI'S NFL REGULAR SEASON STATISTICS												
RUSHING RECEIVING													
YEAR	TEAM	GP	GS	ATT.	YDS.	AVG.	LG	TD	NO.	YDS.	AVG.	LG	TD
2015	Miami	9	0	49	187	3.8	24	1	7	90	12.9	20	0
2016	Miami	15	12	260	1,272	4.9	62t	8	27	151	5.6	15	0
NFL T	NFL TOTALS 24 12 309 1,459 4.7 62t 9 34 241 7.1 20 0									0			

		JAY	AJA	YI'S	NFL	PLA	OF	F ST	ATIST	ICS			
				I	F	USHING	à		ı	RE	CEIVING	3	
YEAR	TEAM	GP	GS	ATT.	YDS.	AVG.	LG	TD	NO.	YDS.	AVG.	LG	TD
2016	Miami	1	1	16	33	2.1	8	0	3	12	4.0	5	0

#### **ADDITIONAL STATS**

Miscellaneous Tackles: 2 in 2016.

Miscellaneous Fumble Recoveries: 2 in 2016.

Kickoff Returns: 1 for 20 in 2015.

#### SINGLE-GAME HIGHS

**Rushes:** 32 at Buffalo, 12/24/16

28 vs. Buffalo, 10/23/16

25 vs. Pittsburgh, 10/16/16

24 vs. N.Y. Jets, 11/6/16

20 vs. Arizona, 12/11/16

Rushing Yards: 214 vs. Buffalo, 10/23/16

206 at Buffalo, 12/24/16204 vs. Pittsburgh, 10/16/16

111 vs N.Y. Jets, 11/6/16 79 at San Diego, 11/13/16

Longest Runs: 62t vs. Pittsburgh, 10/16/16

57 at Buffalo, 12/24/16 53 vs. Buffalo, 10/23/16 40 at San Diego, 11/13/16 36 at L.A. Rams, 11/20/16

**TD Runs:** 2 vs. Pittsburgh, 10/16/16

1 7 times (last: at Buffalo, 12/24/16)

**Receptions:** 6 at Baltimore, 12/4/16

4 at N.Y. Jets, 11/29/15 4 at New England, 9/18/16

Receiving Yards: 52 at N.Y. Jets, 11/29/15

31 at New England, 9/18/1626 at Baltimore, 12/4/16

Longest Receptions: 20 vs. Dallas, 11/22/15 15 3 times (last: vs. Arizona, 12/11/16)

# 100-YARD RUSHING GAMES (4)

DATE	OPPONENT	ATT.	YDS.	AVG.	LG	TD
10/16/16	vs. Pittsburgh	25	204	8.2	62t	2
10/23/16	vs. Buffalo	28	214	7.6	53	1
11/6/16	vs. N.Y. Jets	24	111	4.6	20t	1
12/24/16	at Buffalo	32	206	6.4	57	1

### 2015 GAME-BY-GAME STATISTICS

			RUSHING			RECEIVING				l		
DATE	OPPONENT	P/S	ATT.	YDS.	LG	TD	NO.	YDS.	LG	TD	W/L	SCORE
9/13	at Washington		IR/Des	ignated	d for R	eturn						
9/20	at Jacksonville		IR/Des	ignated	d for R	eturn						
9/27	BUFFALO		IR/Des	ignated	d for R	eturn						
10/4	N.Y. JETS			ignated								
	at Tennessee			ignated								
	HOUSTON			ignated								
10/29	at New England		IR/Des	ignated	d for R	eturn						
11/8	at Buffalo	1/0	5	41	23	0	0	0	-	0	L	17-33
	at Philadelphia	1/0	6	48	24	0	0	0	-	0	W	20-19
	DALLAS	1/0	4	13	5	0	2	23	20	0	L	14-24
	at N.Y. Jets	1/0	3	6	5	0	4	52	15	0	L	20-38
12/6	BALTIMORE	1/0	4	12	4	0	0	0	-	0	W	15-13
12/14	N.Y. GIANTS	1/0	5	15	9	0	0	0	-	0	L	24-31
	at San Diego	1/0	6	27	12t	1	1	15	15	0	L	14-30
	INDIANAPOLIS	1/0	9	23	10	0	0	0	-	0	L	12-18
1/3/16	NEW ENGLAND	1/0	7	2	4	0	0	0	-	0	W	20-10
2015	TOTALS	9/0	49	187	24	1	7	90	20	0		

# 2016 GAME-BY-GAME STATISTICS

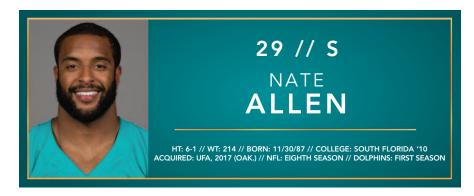
			RUSHING			RECEIVING						
DATE	OPPONENT	P/S	ATT.	YDS.	LG	TD	NO.	YDS.	LG	TD	W/L	SCORE
9/11	at Seattle		I	NACTI\	/E							
9/18	at New England	1/0	5	14	8	0	4	31	11	0	L	24-31
9/25	CLEVELAND	1/0	7	28	11t	1	0	0	-	0	W	30-24*
9/29	at Cincinnati	1/0	6	33	11	0	2	13	11	0	L	7-22
10/9	TENNESSEE	1/1	13	42	9	1	0	0	-	0	L	17-30
10/16	PITTSBURGH	1/1	25	204	62t	2	1	3	3	0	W	30-15

#### 2016 GAME-BY-GAME STATISTICS

				RUSH	IING		F	RECEI	∕ING	i		
DATE	OPPONENT	P/S	ATT.	YDS.	LG	TD	NO.	YDS.	LG	TD	W/L	SCORE
10/23	BUFFALO	1/1	28	214	53	1	1	2	2	0	W	28-25
11/6	N.Y. JETS	1/1	24	111	20t	1	3	19	10	0	W	27-23
11/13	at San Diego	1/1	19	79	40	0	1	1	1	0	W	31-24
11/20	at Los Angeles	1/1	16	77	36	0	3	7	8	0	W	14-10
11/27	SAN FRANCISCO	1/1	18	45	18	1	1	11	11	0	W	31-24
12/4	at Baltimore	1/1	12	61	19	0	6	26	13	0	L	6-38
12/11	ARIZONA	1/1	20	48	13	0	1	15	15	0	W	26-23
12/17	at N.Y. Jets	1/1	19	51	8	0	0	0	-	0	W	34-14
12/24	at Buffalo	1/1	32	206	57	1	1	3	3	0	W	34-31*
1/1/17	NEW ENGLAND	1/1	16	59	11	0	3	20	11	0	L	14-35
1/8/17	at Pittsburgh#	1/1	16	33	8	0	3	12	5	0	L	12-30
2016	TOTALS	15/12	260	1,272	62t	8	27	151	15	0		
PLAY	OFF TOTALS	1/1	16	33	8	0	3	12	5	0		

<sup>#</sup> Playoff Game

<sup>\*</sup> Overtime



#### **PRO CAREER**

CAREER TRANSACTIONS: Signed with the Dolphins as an unrestricted free agent from Oakland on March 10, 2017 ... Signed by Oakland on Feb. 11, 2016 ... Released by Oakland on Feb. 9, 2016 ... Signed by Oakland as an unrestricted free agent from Philadelphia on March 12, 2015 ... Originally a second-round selection (37th overall) by Philadelphia in the 2010 NFL draft.

**2016** (Dolphins) - Played in 14 games with four starts ... Inactive for two games ... Recorded 26 tackles (20 solo), two interceptions and three passes defensed ... Added seven special teams tackles (four solo) ... Totaled three tackles (one solo), one interception and one pass defensed vs. Buffalo (12/4) ... Intercepted QB Tyrod Taylor with Buffalo backed up inside their own 5-yard line in the fourth quarter to set up an Oakland touchdown that made it a two-score game ... Made a season-high eight stops (six solo) in his first start of the season at Kansas City (12/8) ... Also added three solo special teams tackles ... Recorded seven solo tackles and one interception vs. Indianapolis (12/24) ... Picked off QB Andrew Luck in the first quarter to set up Oakland's first score of the game ...

POSTSEASON: Inactive for the AFC Wild Card game at Houston (1/7/17).

**2015** (Raiders) - Played in five games with three starts ... Inactive for three games ... Missed seven games on the injured reserve/designated for return list ... Missed the season finale after he was placed on injured reserve on Dec. 30 ... Recorded 11 tackles (seven solo), one interception and two passes defensed ... Made his Raiders debut vs. Cincinnati (9/13) and

made one solo tackle before exiting the game due to injury in the first quarter ... Returned from injury vs. Minnesota (11/15) and totaled a season-high four tackles (two solo) ... Started at Tennessee (11/29) and recorded an interception that he returned 5 yards ... Intercepted QB Marcus Mariota with less than a minute remaining to preserve a 24-21 victory.

**2014** (Eagles) - Started 15 games ... Inactive for one game ... Recorded 62 tackles (51 solo), one sack, four interceptions, five passes defensed, one forced fumble and three fumble recoveries ... His four interceptions led the team ... Also tied for the team lead with his three fumble recoveries ... Totaled three tackles (two solo) and one sack in the season opener vs. Jacksonville (9/7) ... Recorded seven tackles (six solo) and one pass defensed vs. Washington (9/21) ... Posted four tackles (three solo) and a forced fumble at Arizona (10/26) ... Stripped RB Andre Ellington of the ball and recovered the fumble himself ... Recorded three solo tackles, one interception and two passes defensed vs. Carolina (11/10) ... Picked off QB Cam Newton as Carolina was driving at the end of the first half ... Recorded the first multi-turnover game of his career with an interception and fumble recovery at Dallas (11/27) ... Intercepted QB Tony Romo in the fourth quarter ... Made two stops (one solo) and one interception at Washington (12/20) ... Intercepted QB Robert Griffin III in the fourth quarter to set up a game-tying field goal ... Totaled five tackles (four solo) and one interception at N.Y. Giants (12/28) ... Sealed the victory with an interception of QB Eli Manning on the Giants' final drive that he returned 40 yards.

**2013** (Eagles) - Started all 16 games ... Recorded 82 tackles (59 solo), one sack, one interception, one forced fumble and five passes defensed ... Totaled a season-high 10 tackles (seven solo) and one pass defensed vs. San Diego (9/15) ... Posted five solo stops, one sack and one pass defensed vs. Kansas City (9/19) ... Recorded nine tackles (eight solo) at Denver (9/29) ... Made five tackles (four solo) and forced a fumble at Green Bay (11/10) ... Totaled eight tackles (seven solo), one interception and one pass defensed vs. Arizona (12/1) ... Picked off QB Carson Palmer in the first guarter and returned it 43 yards ...

POSTSEASON: Started the NFC Wild Card game vs. New Orleans (1/4/14) ... Recorded six solo tackles and one pass defensed.

**2012** (Eagles) - Played in 15 games with 11 starts ... Inactive for one game ... Recorded 69 tackles (56 solo) and four passes defensed ... Added four solo special teams tackles ... Totaled a season-high 10 tackles (nine solo) and one pass defensed vs. Baltimore (9/16) ... Posted eight tackles (seven solo) and one pass defensed at Pittsburgh (10/7) ... Made nine stops (eight solo) vs. Atlanta (10/28) ... Recorded five tackles (four solo) and one pass defensed vs. Cincinnati (12/13).

**2011** (Eagles) - Played in 15 games with 12 starts ... Inactive for one game ... Recorded 57 tackles (44 solo), two interceptions and seven passes defensed ... Added two solo special teams tackles ... Totaled a season-high 13 tackles (10 solo) at Buffalo (10/9) ... Tallied three stops (two solo), one interception and two passes defensed at Washington (10/16) ... Intercepted QB Rex Grossman in the second quarter ... Posted 10 tackles (five solo) and one special teams stop at Seattle (12/1) ... Recorded five tackles (four solo), one interception and two passes defensed vs. Washington (1/1/12) ... Picked off QB Rex Grossman for the second time on the season and returned it 31 yards in the second quarter.

**2010** (Eagles) - Started 13 games ... Inactive for one game ... Placed on injured reserve on Dec. 21 and missed the final two games of the season ... Recorded 48 tackles (42 solo), two sacks, three interceptions and one forced fumble ... Became the first player in team history to record at least three interceptions and two sacks in his rookie season ... Made his NFL debut with five solo tackles, an interception and pass defensed vs. Green Bay (9/12) ... Picked off QB Aaron Rodgers in the fourth quarter, leading to a field goal that cut the deficit to one score ... Joined DE Brandon Graham as the first pair of defensive rookies to start on opening day for the team since 1983 ... Totaled three solo stops, one interception and two passes defensed at Detroit (9/19) ... Intercepted QB Shaun Hill on Detroit's first possession of the game ... Recorded three solo tackles and his first career sack at Jacksonville (9/26) ... Posted three solo stops and an interception vs. Washington (10/3) ... Picked off QB Donovan McNabb in the third quarter and returned it 16 yards ... Totaled four solo tackles, one sack and a forced fumble vs. Houston (12/2) ... Strip-sacked QB Matt Schaub in the fourth quarter to stop a Houston drive near midfield ...

**HÖNORS**: Earned NFL Defensive Rookie of the Month honors for September after he recorded 11 solo tackles, one sack and two interceptions in the first month of his rookie season.

#### **COLLEGE**

Four-year letterman (2006-09) and three-year starter at South Florida ... Played in 48 career games with 39 starts ... Recorded 224 tackles (144 solo), nine interceptions, one sack, three forced fumbles and four fumble recoveries ... Started the final 39 straight games of his collegiate career ... His nine interceptions were fourth on the school's all-time list ... Started all 13 games as a senior in 2009 ... Recorded 85 tackles (40 solo) and four interceptions ... Earned second-team All-Big East honors ... His 85 tackles were second on the team ... Served as a team captain ... Started all 13 games as a junior in 2008 ... Recorded 53 tackles (39 solo), one sack and one interception ... Started all 13 games as a sophomore in 2007 ... Recorded 84 tackles (65 solo) and four interceptions ... His four interceptions were sixth in the Big East ... His 84 tackles were second on the team ... Played in nine games as a true freshman in 2006 ... Recorded two assisted tackles ... Majored in communications.

#### **PERSONAL**

Attended Cape Coral (Fla.) High School ... Played on both sides of the ball, serving as the team's starting safety and starting quarterback ... Earned Class 5A All-State honorable mention twice and earned all-area honors three times ... Threw for more than 5,000 yards as a quarterback, breaking all of the school's passing records ... Also played basketball ... Scored over 1,000 points in his basketball career ... Averaged 16.3 points, 6.6 rebounds and 2.9 steals per game as a senior ... Annually hosts Allen's F.L.Y. High Youth Football Camp in Cape Coral, Florida, giving the community an opportunity to take part in an organized football experience ... Married to wife, Courtney ... The couple has a son, Isaiah ... Born on Nov. 30, 1987.

	NATE A	\LL	ΕN	'S N	IFL R	EGU	LAF	R SE	<b>4SC</b>	NC:	STA	ATI:	STI	CS		
					TA	ACKLES	;		IN	TERC	EPT	ION	S	FU	МВ	LES
YEAR	TEAM	GP	GS	TOT	SOLO	<b>ASST</b>	SK	YDS	NO	YDS	LG	TD	PD	FF	FR '	YDS
2010	Philadelphia	13	13	48	42	6	2.0	17.0	3	27	16	0	8	1	0	0
2011	Philadelphia	15	12	57	44	13	0.0	0.0	2	44	31	0	7	0	0	0
2012	Philadelphia Philadelphia	15	13	69	56	13	0.0	0.0	0	0	0	0	4	0	0	0
2013	Philadelphia Philadelphia	16	16	82	59	23	1.0	8.0	1	43	43	0	5	1	0	0
2014	Philadelphia Philadelphia	15	15	62	51	11	1.0	9.0	4	45	40	0	5	1	3	25
2015	Oakland	5	3	11	7	4	0.0	0.0	1	5	5	0	2	0	0	0
2016	Oakland	14	4	26	20	6	0.0	0.0	2	5	4	0	3	0	0	0
NFL T	OTALS	93	76	355	279	76	4.0	34.0	13	169	43	0	34	3	3	25

	N/	<b>ATE</b>	A	LLEI	N'S N	IFL P	LA	OFI	= S1	ΓΑΤΙ	ST	ICS	5			
					T/	ACKLES	;		IN	TERC	EPT	ION	S	FU	JME	BLES
	TEAM															
2013	Philadelphia	1	1	6	6	0	0.0	0.0	0	0	0	0	0	0	0	0

#### **ADDITIONAL STATS**

Special Teams Tackles: (Philadelphia) 2 in 2011, 4 in 2012, (Oakland) 7 in 2016 for total of 13.

#### SINGLE-GAME HIGHS

**Tackles:** 13 at Buffalo, 10/9/11

10 at Seattle, 12/1/1110 vs. Baltimore, 9/16/12

10 vs. San Diego, 9/15/13

Passes Defensed: 2 6 times (last: vs. Carolina, 11/10/14)

**Interceptions:** 2 vs. Baltimore, 9/29/13

1 13 times (last: vs. Indianapolis, 12/24/16)



# KIKO ALONSO

HT: 6-3 // WT: 233 // BORN: 8/14/90 // COLLEGE: OREGON '13
ACQUIRED: T, 2016 (PHI.) // NFL: FIFTH SEASON // DOLPHINS: SECOND SEASON

# **PRO CAREER**

**CAREER TRANSACTIONS:** Acquired by the Dolphins in a trade from Philadelphia on March 9, 2016 ... Traded to Philadelphia by Buffalo on March 10, 2015 ... Originally a second-round selection (46th overall) by Buffalo in the 2013 NFL draft.

2016 (Dolphins) - Started 15 games ... Inactive for one game due to injury ... Recorded 115 tackles (69 solo), two interceptions, four passes defensed, one forced fumble and four fumble recoveries ... His 115 total tackles led the team and were ninth in the AFC ... Tied for first in the NFL with four defensive fumble recoveries ... The four fumble recoveries were the most by a Dolphins player since DE Jason Taylor had four in 2001 ... Made Dolphins debut at Seattle (9/11) and recorded 11 tackles (three solo) and one fumble recovery ... Recovered a QB Russell Wilson fumble in the fourth quarter ... Totaled 11 tackles (four solo) and one fumble recovery at New England (9/18) ... Recorded eight tackles (five solo) at Cincinnati (9/29) and served as a game captain ... Totaled a season-high 12 tackles (eight solo) vs. Tennessee (10/9) ... Led the team with six tackles (five solo) in the 28-25 victory vs. Buffalo (10/23) ... Recorded five solo tackles and two passes defensed vs. N.Y. Jets (11/6) ... Registered four solo tackles and one interception in the 31-24 victory at San Diego (11/13) ... Intercepted QB Philip Rivers with 1:01 remaining in the fourth quarter and returned it 60 yards for a touchdown, sealing Miami's 31-24 win ... It was his first career touchdown and his first interception of the season ... The defensive touchdown was Miami's first since Dec. 6, 2015 when DE Derrick Shelby had a 22-yard interception return for a score ... The play was the latest interception return in a game to give the Dolphins a lead since at least 1991 and the latest by any NFL player since Atlanta's Robert Alford had a 59-yard interception return in overtime to defeat Washington on Oct. 11, 2015 ... The interception return was the third-longest in the AFC in 2016 ... Led the team with eight tackles (six solo), one forced fumble and one fumble recovery in the 14-10 win at Los Angeles (11/20) ... Forced a fumble by TE Lance Kendricks and recovered the ball in the third quarter ... Led the team with 11 tackles (four solo), one interception and one fumble recovery in the 31-24 win vs. San Francisco (11/27) ... Became the first Dolphins linebacker since at least 1993 to recover a fumble and intercept a pass in the same game ... Recovered a TE Garrett Celek fumble that was forced by CB Byron Maxwell in the second quarter ... Intercepted a QB Colin Kaepernick pass intended for WR Torrey Smith and returned the ball 10 yards in the third quarter ... Tackled QB Colin Kaepernick along with DT Ndamukong Suh at Miami's 2-yard line on the final play to end the game ... Led the team with six tackles (three solo) at N.Y. Jets (12/17) ... His performance pushed him over the 100tackle plateau for the season and the 300-tackle mark for his career ... Registered seven tackles (five solo) at Buffalo (12/24) and served as a game captain ...

POSTSEASON: Started in the AFC Wild Card game at Pittsburgh (1/8/17) ... Recorded six tackles (one solo).

**2015** (Eagles) - Played in 11 games with one start ... Recorded 43 total tackles (30 solo), one interception and one pass defensed ... Made six stops (four solo) and hauled in a one-handed interception in the end zone in the season opener at Atlanta (9/14) ... Started and made four tackles (two solo) at Detroit (11/26) ... Totaled eight tackles (five solo) against Washington (12/26) ... Made a season-high nine stops (eight solo) at N.Y. Giants (1/3/16).

**2014** (Bills) - Missed the entire season due to injury ... Buffalo placed him on injured reserve on Aug. 26.

2013 (Bills) - Started all 16 games for Buffalo ... Recorded 159 tackles (87 solo), four interceptions, two sacks, four passes defensed, two fumble recoveries and one forced fumble ... Became just the eighth linebacker in the NFL since 1989 to record at least 150-plus tackles and four-plus interceptions in a single season ... His tackle total (159) ranked No. 3 in the NFL ... Played 100 percent of Buffalo's 1,145 defensive snaps and was one of just three NFL linebackers (Nick Roach and Lawrence Timmons) to play all of his team's defensive snaps ... Led or tied for the team lead in tackles in 11 of 16 games ... Totaled double-digit tackles in eight games ... Tied for the team lead with nine tackles (five solo), forced a fumble and recovered a fumble in his NFL debut vs. New England (9/8) ... Recorded his first career sack and interception vs. Carolina (9/15) ... Picked off N.Y. Jets (9/22) quarterback Geno Smith in his first road contest ... Intercepted two passes against Baltimore (9/29) and earned Pepsi Max Rookie of the Week honors for his performance in the win ... Totaled 22 tackles (nine solo) against Cincinnati (10/13), the second most by any NFL player during the 2013 season ...

AMONG NFL TACKLE LEADERS: Became just the eighth linebacker in the NFL since 1989 to record at least 150-plus tackles and four-plus interceptions in a single season ... His tackle total (159) ranked third in the NFL and first among NFL rookies in 2013:

MOS	T TOTAL TACK	CLES IN THE N	IFL IN 2013	}
PLAYER	TEAM	TOTAL	SOLO	ASSISTS
1. Vontaze Burfict	Cincinnati	171	114	57
2. Paul Posluszny	Jacksonville	162	122	40
3. KIKO ALONSO	BUFFALO	159	87	72
4. Luke Kuechly	Carolina	156	93	63
5. Lavonte David	Tampa Bay	144	106	38

In addition, his 22 tackles against Cincinnati (10/13) were the second most by any NFL player during the 2013 season:

HIGHEST N	NFL SING	LE-GAN	IE TOTAL	. TACKL	ES IN 2	2013
PLAYER	TEAM	OPP.	DATE	TOTAL	SOLO	ASSISTS
1. Luke Kuechly	Car.	N.O.	12/22/13	24	9	15
2. KIKO ALONSO	BUF.	CIN.	10/13/13	22	9	13
3. Paul Worrilow	Atl.	Sea.	11/10/13	19	10	9
Paul Worrilow	Atl.	Car.	11/03/13	19	9	10
5. Sean Lee	Dal	SD	9/29/13	18	15	3
Patrick Willis	S.F.	Atl.	12/23/13	18	15	3

NFL HONORS: Earned PFWA NFL Defensive Rookie of the Year honors ... Intercepted two passes against Baltimore (9/29) and earned Pepsi Max Rookie of the Week honors for his performance in the win ...

#### COLLEGE

Three-year letterman (2009, 2011-12) at Oregon ... Played in 36 career games ... Recorded career totals of 143 tackles (99 solo), 3.5 sacks, six interceptions, nine passes defensed, three forced fumbles and two fumble recoveries ... Appeared in all 12 games as a senior in 2012 ... Recorded 81 tackles (58 solo), one sack and four interceptions ... Saw action in 12 games as a junior in 2011 ... Recorded 46 tackles (28 solo), two interceptions and 2.5 sacks ... Tallied five tackles, one interception and 1.5 sacks en route to being named Rose Bowl Defensive Player of the Game vs. Wisconsin (1/2/12) ... Missed the 2010 season due to injury ... Appeared in 12 games as a freshman in 2009 ... Recorded 16 tackles (three solo) and one forced fumble ... Redshirted the 2008 season.

# **PERSONAL**

Prepped at Los Gatos (Calif.) High School ... Earned first-team defense All-Northern California honors from GoldenStatePreps.com ... Recorded 150 tackles (81 solo) and 27 sacks as a senior in 2007 ... Captured 35 catches for 559 yards (16.0 avg.) and seven touchdowns ... Also helped his team win the league title ... Born to a Colombian mother and Cuban father ... Speaks Spanish fluently and embraces Miami's Latin culture... Hosted a youth football camp in Puerto Rico during the 2017 offseason... Full name is Kristian Alonso ... Born Aug.14, 1990.

#### KIKO ALONSO'S NFL REGULAR SEASON STATISTICS INTERCEPTIONS **FUMBLES TACKLES** YEAR TEAM TOT SOLO ASST SK YDS NO YDS LG TD PD FF FR YDS GP GS 2013 Buffalo 16 16 87 72 2.0 17.0 38 32 2014 Buffalo INJURED RESERVE 2015 Philadelphia 11 30 13 0.0 0.0 0 0 0 0 0 2016 Miami 15 15 115 69 46 0.0 0.0 2 70 60t 1 4 1 2 **NFL TOTALS** 42 32 317 186 131 2.0 17.0 108 60t 2 2

KII	(O A	AL(	SNC	O'S	NFL	PLA	YOF	FS	TAT	TIS:	TIC	S			
TACKLES INTERCEPTIONS FUMBLES YEAR TEAM GP GS TOT SOLO ASST SK YDS NO YDS LG TD PD FF FR YDS															
YEAR TEAM	GP (	GS	TOT	SOLO	ASST	SK	YDS	NO	YDS	LG	TD	PD	FF	FR	YDS
2016 Miami	1	1	6	1	5	0.0	0.0	0	0	0	0	0	0	0	0

#### **ADDITIONAL STATS**

Defensive Touchdowns: (Miami) 1 interception return in 2016.

Kickoff Returns: 1 for 20 in 2015.

# SINGLE-GAME HIGHS

Tackles: 9 vs. Carolina, 9/15/13

9 vs. Cincinnati, 10/13/13

8 at New Orleans, 10/27/13

8 vs. Atlanta, 12/1/13

8 at N.Y. Giants, 1/3/16 8 vs Tennessee, 10/9/16

1 vs. Carolina, 9/15/13

1 vs. Kansas City, 11/3/13

**Interceptions:** 2 vs. Baltimore, 9/29/13

1 5 times (last: vs. San Francisco, 11/27/16)



Sacks:

# 49 // LB LAMIN BARROW

HT: 6-2 // WT: 235 // BORN: 11/29/90 // COLLEGE: LOUISIANA STATE '14 ACQUIRED: FA, 2017 // NFL: FOURTH SEASON // DOLPHINS: FIRST SEASON

# **PRO CAREER**

**CAREER TRANSACTIONS:** Signed by the Dolphins on Jan. 10, 2017 ... Signed to the Dolphins practice squad on Dec. 28, 2016 ... Waived by Chicago on Dec. 5, 2016 ... Activated from Chicago's practice squad on Sept. 12, 2015 ... Signed to Chicago's practice squad on Sept. 8, 2015 ... Waived by Denver on Sept. 5, 2015 ... Originally a fifth-round selection (156th overall) by Denver in the 2014 NFL draft.

**2016** (Bears/Dolphins) - Placed on injured reserve by Chicago on Aug. 31 ... Waived by Chicago on Dec. 5 ... Signed to the Dolphins practice squad on Dec. 28.

**2015** (Bears) - Played all 16 games ... Recorded six special teams tackles (four solo) ... Made one solo special teams stop in the season opener vs. Green Bay (9/13) ... Totaled one solo special teams tackle in the win vs. Oakland (10/4) ... Recorded one solo special teams tackle at Kansas City (10/11).

**2014 (Broncos)** - Played in all 16 games with one start ... Recorded one assisted tackle ... Added eight special teams tackles (six solo) ... Made his NFL debut and had one solo special teams stop vs. Indianapolis (9/7) ... Tallied one assisted tackle at Seattle (9/21) ... Made his first NFL start vs. Miami (11/23) ... Recorded two solo special teams stops vs. Oakland (12/28) ...

POSTSEASON: Played in the NFC Divisional round game vs. Indianapolis (1/11/15).

# COLLEGE

Four-year letterman (2010-13) and two-year starter at Louisiana State ... Played in 51 career games with 28 starts ... Recorded career totals of 230 tackles (87 solo), 1.5 sacks, seven passes defensed, one forced fumble and one fumble recovery ... Started all 13 games as a senior in 2013 ... Recorded 91 tackles (23 solo), 1.5 sacks and two passes defensed ... Earned second-team All-SEC honors ... His 91 tackles led the team ... Started all 13 games as a junior in 2012 ... Recorded 104 tackles (52 solo), five passes defensed, one forced fumble and one fumble recovery ... His 104 tackles were second on the team ... Played in 12 games with one start as a sophomore in 2011 ... Recorded 17 tackles (four solo) ... Played in 12 games with one start as a redshirt freshman in 2010 ... Recorded 18 tackles (eight solo) ... Redshirted in 2009 ... Majored in general studies.

#### **PERSONAL**

Attended John Ehret High School in Marrero, Louisiana ... Recorded 71 tackles, two interceptions, five forced fumbles and four fumble recoveries as a senior in 2008 ... Two of his fumble recoveries he returned for touchdowns ... Earned all-state honors ... Named district defensive MVP ... First name is pronounced La-MEEN ... Born on Nov. 29, 1990.

LAMIN E	BAR	RO	W'S	NFL	REG	UL	AR S	EA	<b>102</b>	N S	TA	TIS	TIC	CS	
				T/	ACKLES	;		IN	TERC	EPT	ION	S	FU	JME	BLES
YEAR TEAM	GP	GS	TOT	SOLO	ASST	SK	YDS	NO	YDS	LG	TD	PD	FF	FR	YDS
2014 Denver	16	1	1	0	1	0.0	0.0	0	0	0	0	0	0	0	0
2015 Chicago	16	0	0	0	0	0.0	0.0	0	0	0	0	0	0	0	0
NFL TOTALS	32	1	1	0	1	0.0	0.0	0	0	0	0	0	0	0	0


LAN	ΛIN	BA	ARRO	DW'S	NFL	. PL	AYC	FF	STA	ATI:	STI	CS			
	TACKLES  YEAR TEAM GP GS TOT SOLO ASST SK YI												FU	JME	BLES
YEAR TEAM	GP	GS	тот	SOLO	ASST	SK	YDS	NO	YDS	LG	TD	PD	FF	FR	YDS
2014 Denver	1	0	0	0	0	0.0	0.0	0	0	0	0	0	0	0	0

#### ADDITIONAL STATS

Special Teams Tackles: (Denver) 8 in 2014, (Chicago) 6 in 2015 for total of 14.

#### DON SHULA'S COACHING LONGEVITY

Former Dolphins Head Coach Don Shula was one of only five coaches in NFL history to have coached the same team for 20 or more consecutive seasons. Shula (1970-95) completed 26 seasons with the Dolphins. Green Bay's Curley Lambeau (1921-49) and Dallas' Tom Landry (1960-88) share the record with 29 seasons each, while Pittsburgh's Chuck Noll (1969-91) and the N.Y. Giants' Steve Owen (1931-53) coached 23 years with their teams.



# 50 // DE ANDRE BRANCH

HT: 6-5 // WT: 263 // BORN: 7/14/89 // COLLEGE: CLEMSON '12 ACQUIRED: UFA, 2016 (JAX.) // NFL: SIXTH SEASON // DOLPHINS: SECOND SEASON

# **PRO CAREER**

**CAREER TRANSACTIONS:** Signed by the Dolphins as an unrestricted free agent from Jacksonville on March 16, 2016 ... Originally a second-round selection (38th overall) by Jacksonville in the 2012 NFL draft.

2016 (Dolphins) - Played in 16 games with 11 starts ... Recorded 49 tackles (27 solo), 5.5 sacks, one pass defensed and two forced fumbles ... Made his Dolphins debut and recorded four assisted tackles at Seattle (9/11) ... Registered one solo tackle and one sack vs. Cleveland (9/25) ... Sacked QB Cody Kessler for a loss of 3 yards on third down in the third quarter ... Tallied three tackles (two solo) and one forced fumble at Cincinnati (9/29) ... Forced a QB Andy Dalton fumble in the fourth quarter on third-and-1, resulting in a Bengals punt on the next play ... Made first start for the Dolphins in the 30-15 win vs. Pittsburgh (10/16) ... Registered four tackles (three solo) and 1.5 sacks ... Sacked QB Ben Roethlisberger for an 11-yard loss in the first quarter ... Split a sack with DE Cameron Wake in the first quarter for a loss of 9 yards ... Marked his third career game with multiple sacks ... Recorded two assisted tackles and 0.5 sacks vs. Buffalo (10/23) and served as a game captain ... Split a sack of QB Tyrod Taylor with DE Cameron Wake for a loss of 6 yards in the fourth quarter ... Registered four tackles (three solo) and 0.5 sacks in the 31-24 win at San Diego (11/13) ... Split a sack with DT Ndamukong Suh for a loss of 6 yards in the fourth quarter ... Recorded five tackles (four solo) and one sack in the 31-24 victory vs. San Francisco (11/27) ... Sacked QB Colin Kaepernick for a loss of 5 yards in the fourth quarter ... Tallied a season-high six tackles (three solo), one sack, one pass defensed and one forced fumble in the 26-23 win vs. Arizona (12/11) ... Sacked QB Carson Palmer for a loss of 5 yards, forcing a fumble ... Registered five solo tackles in the 34-31 victory at Buffalo (12/24) ...

POSTSEASON: Started in the AFC Wild Card game at Pittsburgh (1/8/17) ... Recorded one solo tackle.

**2015** (Jaguars) - Appeared in 13 games with nine starts ... Inactive for three games due to injury ... Recorded 24 tackles (18 solo), four sacks, four passes defensed, two forced fumbles and one fumble recovery ... Tallied two solo tackles, one sack and one forced fumble vs. Buffalo (10/25) ... Totaled four solo tackles, two sacks, one pass defensed, one forced fumble and one fumble recovery vs. Indianapolis (12/13) ... Registered four tackles (two solo) in the season finale at Houston (1/3/16).

**2014** (Jaguars) - Saw action in nine games ... Inactive for seven games due to injury ... Recorded 18 tackles (12 solo), three sacks, three passes defensed, two forced fumbles and one fumble recovery ... Registered three solo tackles, two sacks and two forced fumbles at Philadelphia (9/7) ... Posted two solo tackles and one sack vs. Indianapolis (9/21) ... Recorded four tackles (two solo) and one pass defensed vs. Cleveland (10/19) ... Tallied four tackles (one solo) and one pass defensed at Houston (12/28).

**2013** (Jaguars) - Played in all 16 games ... Recorded 37 tackles (30 solo), six sacks and three passes defensed ... Tallied his second career sack (first of the season) and three solo tackles at St. Louis (10/6) ... Produced five tackles (four solo) and one sack vs. Buffalo (12/15).

**2012** (Jaguars) - Appeared in 13 games with three starts ... Inactive for one game due to injury ... Placed on injured reserve on Dec. 18 prior to the final two games of the regular

season ... Recorded 11 tackles (nine solo), one sack, one pass defensed, one forced fumble and one fumble recovery ... Made first career start vs. Houston (9/16), totaling a season-high four tackles (three solo) and one pass defensed ... Registered first career sack vs. quarterback Aaron Rodgers at Green Bay (10/28).

#### **COLLEGE**

Four-year letterman at Clemson (2007-11) ... Appeared in 48 games with 27 starts in his career ... Recorded 197 tackles (142 solo), 17.5 sacks, 33.5 tackles for loss and 11 passes defensed ... Made at least one tackle in 41 straight games ... Started all 14 games as a senior in 2011 ... Finished with 85 tackles (64 solo), a career-high 10.5 sacks, one forced fumble and one fumble recovery ... Also served as team co-captain ... Earned second-team All-America honors from the Walter Camp Foundation, CBSSports.com, Phil Steele, Rivals.com and Sports Illustrated ... Was a first-team All-ACC selection ... One of six finalists for the Ted Hendricks Award ... Started 13 games as a junior in 2010 ... Tallied 55 tackles (36 solo) and five sacks ... Led all ACC defensive ends with seven passes defensed ... Appeared in all 14 games as a sophomore in 2009 ... Registered 46 tackles (33 solo) and two sacks ... Played in the first four games as a freshman and the Tigers' final three games in 2008 ... Totaled 11 tackles (nine solo) and two special teams tackles ... Redshirted the 2007 season ... Majored in sociology.

# **PERSONAL**

Prepped at Varina High School in Richmond, Va. ... Was a two-year starter at linebacker and tight end ... Helped team to an 11-2 mark as a senior and a 9-1 record as a junior ... Named all-district and second-team all-region as a senior after recording 62 tackles, seven tackles for loss, three sacks, two interceptions and two fumble recoveries ... Also a two-year starter in basketball, earning all-district honors as a power forward ... Participated in the 2017 Miami Dolphins Business Combine ... Full name is Orlandus Andre Branch ... Born July 14, 1989.

ANDRE B	RA	NO	CH'S	NFL	REG	iUL	AR S	EΑ	102	N S	TA	TIS	TK	CS	
				TA	ACKLES	;		IN	TERC	EPT	ION	S	FU	MB	LES
YEAR TEAM	GP	GS	TOT	SOLO	<b>ASST</b>	SK	YDS	NO	YDS	LG	TD	PD	FF	FR	YDS
2012 Jacksonville	13	3	11	9	2	1.0	7.0	0	0	-	0	1	1	1	0
2013 Jacksonville	16	0	37	30	7	6.0	53.0	0	0	-	0	3	0	0	0
2014 Jacksonville	9	0	18	12	6	3.0	26.0	0	0	-	0	3	2	1	0
2015 Jacksonville	13	9	24	18	6	4.0	36.0	0	0	-	0	4	2	1	49
2016 Miami	16	11	49	27	22	5.5	34.5	0	0	-	0	1	2	0	0
NFL TOTALS	67	23	139	96	431	19.5	156.5	0	0	0	0	12	7	3	0

ı	ANDRE	BKA	INC	'H.2	NFL	REG	UL	AR S	EA	<b>501</b>	N 2	IΑ	1112	ш	2	
		YEAR TEAM GP GS TOT SOLO ASST SK YD											S	FU	МВ	LES
	YEAR TEAM	GP	GS	TOT	SOLO	<b>ASST</b>	SK	YDS	NO	YDS	LG	TD	PD	FF	FR	YDS
	2016 Miami	1	1	1	1	0	0.0	0.0	0	0	0	0	0	0	0	0

#### **ADDITIONAL STATS**

Special Teams Tackle: 1 in 2012.

Sacks:

## SINGLE-GAME HIGHS

**Tackles:** 6 vs. Arizona, 12/11/16

5 vs. Buffalo, 12/15/135 vs. San Francisco, 11/27/16

5 at Buffalo, 12/24/16

4 11 times (last: at San Diego, 11/13/16)

2 at Philadelphia, 9/7/14

2 vs. Indianapolis, 12/13/151.5 vs. Pittsburgh, 10/16/16

1 13 times (last: vs. Arizona, 12/11/16)



# 64 // C JAKE BRENDEL

HT: 6-4 // WT: 299 // BORN: 9/10/92 // COLLEGE: UCLA '16 ACQUIRED: FA, 2016 // NFL: SECOND SEASON // DOLPHINS: SECOND SEASON

#### **PRO CAREER**

**CAREER TRANSACTIONS:** Signed to the Dolphins' active roster on Nov. 19, 2016 ... Signed to the Dolphins' practice squad on Oct. 11, 2016 ... Released from Dallas' practice squad on Sept. 22, 2016 ... Signed to Dallas' practice squad on Sept. 4, 2016 ... Waived by Dallas on Sept. 3, 2016 ... Originally signed by Dallas as an undrafted college free agent on May 6, 2016.

**2016** (**Dolphins**) - Played one game ... Did not play in six games ... Played one snap vs. San Francisco (11/27) ...

POSTSEASON: Appeared on special teams in the AFC Wild Card game at Pittsburgh (1/8/17).

#### COLLEGE

Four-year starter (2012-15) at UCLA ... Started all 52 games he played in his career ... Became UCLA's all-time leader in games started ... Started all 13 games as a senior in 2015 ... Served as a team captain for the third time in his career ... Finalist for the Campbell Trophy as the nation's top scholar-athlete ... Earned second-team All-Pac 12 honors (AP and Coaches) ... Helped team allow just 14 sacks, the second-lowest in school history ... Started 12 games as a junior in 2014 ... Named a team co-captain ... Earned second-team All-Pac 12 honors ... Started all 13 games as a sophomore in 2013 ... Earned honorable mention All-Pac 12 honors ... Started all 14 games as a redshirt freshman in 2012 ... Earned first-team Freshman All-America honors by The Sporting News ... Named honorable mention All-Pac 12 by the conference's coaches ... Redshirted in 2011 ... Majored in economics.

#### **PERSONAL**


Attended Plano (Texas) East High School ... Served as a team captain ... Played defensive line as a freshman and sophomore ... Did not allow a sack as a junior or senior ... Earned all-district honors as a defensive lineman in his sophomore season ... Born Sept. 10, 1992.

# JAKE BRENDEL'S NFL REGULAR SEASON STATISTICS

**GAMES/STARTS:** 2016: 1/0

# JAKE BRENDEL'S NFL PLAYOFF STATISTICS

**GAMES/STARTS:** 2016: 1/0



# 74 // G/T JERMON BUSHROD

HT: 6-5 // WT: 318 // BORN: 8/19/84 // COLLEGE: TOWSON '07 ACQUIRED: FA, 2016 // NFL: 11TH SEASON // DOLPHINS<u>: SECOND SEASON</u>

# **PRO CAREER**

CAREER PRO BOWL SELECTIONS: 2 (2011, 2012).

**CAREER TRANSACTIONS:** Signed by the Dolphins on March 11, 2016 ... Released by Chicago on Feb. 16, 2016 ... Signed by Chicago as an unrestricted free agent from New Orleans on March 12, 2013 ... Originally a fourth-round selection (125th overall) by New Orleans in the 2007 NFL draft.

**2016** (**Dolphins**) - Started all 16 games at right guard ... Protected QB Ryan Tannehill, who prior to his Week 14 injury posted a 93.5 quarterback rating and 7.70 yards per attempt ... Part of an offensive line that helped RB Jay Ajayi eclipse the 1,000-yard rushing mark (1,272) for the first time in his career ... Ajayi's 1,272 rushing yards were the third-most in Dolphins history ... Made Dolphins debut and first career start at right guard at Seattle (9/11) ... Earned his 100th career start at Cincinnati (9/29) ... Protected QB Ryan Tannehill who completed 24-of-32 throws (75.0 pct.), earning a 97.4 QB rating in the 30-15 victory vs. Pittsburgh (10/16) ... Part of an o-line that did not allow a sack on the day ... Also blocked for RB Jay Ajayi who rushed for 204 yards, the sixth-most in a single game in team history ... Blocked for RB Jay Ajayi who rushed for a season-high 214 yards, the third most in a single game in franchise history, in the 28-25 win vs. Buffalo (10/23) ... Protected QB Matt Moore in his first start since 2011 in the 34-13 victory at the N.Y. Jets (12/17) ... Moore completed 12-of-18 (66.7 pct.) throws for 236 yards and a career-high four touchdowns ... Moore also earned a 126.2 QB rating, the fourth-highest of his career ... Blocked for RB Jay Ajayi who rushed 32 times for 206 yards (6.4 avg.) and one touchdown at Buffalo (12/24) ... Ajayi's 206 rushing yards were the fifth-most in a single game in team history ...

the fifth-most in a single game in team history ...

POSTSEASON: Started in the AFC Wild Card game at Pittsburgh (1/8/17) ... Helped protect QB Matt Moore, who completed 29-of-36 passes (80.5 pct.) for 289 yards and one touchdown.

**2015** (Bears) - Saw action in 12 games with four starts ... Inactive for four games due to injury ... Blocked for QB Jay Cutler, who completed 311-of-483 attempts for 3,669 yards and 21 touchdowns ... Part of an offensive line that allowed 34 sacks (seventh in the NFL) ... Helped the rushing attack rank No. 11 in yards (1,851) and yards per game (115.7).

**2014** (Bears) - Played in and started 14 games ... Inactive for two games due to injury ... Helped Chicago's offense produce 4,035 gross passing yards and 3,792 net passing yards ... Paved the way for RB Matt Forte to surpass the 1,000-yard rushing mark for the third time in his career.

**2013** (Bears) - Started all 16 games ... Part of an offensive line that allowed 30 sacks (fourth fewest in the NFL) ... Chicago's offense achieved then-franchise records in net yards (6,109), gross passing yards (4,450), net passing yards (4,281), completion percentage (64.4), passing touchdowns (32) and first downs (344) ... Helped RB Matt Forte rush for 1,339 yards and nine touchdowns on 289 carries (4.6 avg).

**2012** (Saints) - Started all 16 games ... Anchored a line that was tied for third in the NFL in fewest sacks allowed (26) ... Helped New Orleans rank No. 2 in total offense (410.9 yards per game) and No. 3 in scoring (28.8 points per game) ... Offense also compiled 6,574 total net yards ...

PRO BOWL: Earned second-consecutive Pro Bowl nod.

**2011 (Saints)** - Started all 16 games for New Orleans ... Blocked for QB Drew Brees who completed 468-of-657 for 5,476 passing yards and 46 touchdowns ... Offensive line allowed just 24 sacks (tied for second in the NFL) ... New Orleans also led the NFL in total offense (467.1 yards per game), recording 7,474 net yards and 547 total points ...

POSTSEASON: Started two playoff contests, the NFC Wild Card game vs. Detroit (1/7/12) and NFC Divisional game at San Francisco (1/14/12) ...

PRO BOWL: Named to first career Pro Bowl ...

**HONORS:** Part of a Saints offensive line that won the Madden Most Valuable Protectors Award given annually to the best offensive line in the NFL.

**2010 (Saints)** - Started all 16 games ... Offensive line allowed 26 sacks (fifth fewest in the NFL) ... New Orleans ranked No. 6 in the league in total offense (372.5 yards per game) and No. 3 in passing offense (277.6 net yards per game) ...

POSTSEASON: Started NFC Wild Card game at Seattle (1/8/11).

**2009 (Saints)** - Saw action in 15 games with 14 starts for New Orleans ... Inactive for one game due to injury ... New Orleans led the NFL in scoring offense (31.9 points per game) and total offense (403.8 yards per game) en route to winning Super Bowl XLIV ... Part of an offensive line that allowed just 20 sacks on the season ...

POSTSEASON: Started all three playoff games as the Saints won Super Bowl XLIV ... Started in NFC Divisional game vs. Arizona (1/16/10) and NFC Conference Championship game vs. Minnesota (1/24/10) ... Protected QB Drew Brees who thew for 32-of-39 yards for 288 yards and two touchdowns in Super Bowl XLIV vs. Indianapolis (2/7/10)...

**HONORS:** Part of a Saints offensive line that won the Madden Most Valuable Protectors Award given annually to the best offensive line in the NFL.

**2008** (Saints) - Played in two games for New Orleans ... Did not play in two contests ... Inactive for 12 games ... Saw action on special teams.

2007 (Saints) - Appeared in one game for New Orleans ... Did not play in one game ... Inactive for 14 games ... Saw action on special teams ... Made NFL debut at Houston (11/18).

#### COLLEGE

Four-year starter at Towson (2002-06) ... Was an All-Atlantic 10 selection at left tackle as a senior ... Finished career with 38 consecutive starts ... Earned third-team all-league honors as a junior... Named to the third-team All-Atlantic 10 after posting 72 knockdown blocks as a sophomore ... Redshirted as a freshman in 2002.

#### **PERSONAL**

Prepped at King George (Va.) High School, where he was a standout in football, basketball and baseball ... Was an honorable mention all-state selection at tackle ... Created The Visualize and Rize Foundation to support youth sports and education programs ... Holds an annual golf tournament to raise book scholarships for student athletes in his hometown of King George, Va. ... Also holds an annual summer football camp ... Has worked as a substitute teacher and done community service work at various NAACP events ... Participated in the 2017 Miami Dolphins Business Combine ... Married with two children ... First name is pronounced JURR-mahn ... Born Aug. 19, 1984.

#### JERMON BUSHROD'S NFL REGULAR SEASON STATISTICS

**GAMES/STARTS:** (New Orleans) 2007: 1/0, 2008: 2/0, 2009: 15/14, 2010: 16/16, 2011: 16/16, 2012: 16/16, (Chicago) 2013: 16/16, 2014: 14/14, 2015: 12/4, (Miami) 2016: 16/16

NFL TOTALS: 124/112

# JERMON BUSHROD'S NFL PLAYOFF STATISTICS

GAMES/STARTS: (New Orleans) 2009: 3/3, 2010: 1/1, 2011: 2/2, (Miami) 2016: 1/1

PLAYOFF TOTALS: 7/7

#### ADDITIONAL STATS

Special Teams Tackle: (New Orleans) 1 in 2009, (Chicago) 1 in 2013 for total of 2. Miscellaneous Tackles: (New Orleans) 1 in 2010, 2 in 2012, (New Orleans) 1 in 2013, 2 in 2014, 1 in 2015 for total of 7.

Miscellaneous Fumble Recoveries: (Chicago) 1 in 2013, (Miami) 1 in 2016 for total of 2.



#### **PRO CAREER**

CAREER TRANSACTIONS: Originally a third-round selection (86th overall) of the Dolphins in the 2016 NFL draft.

2016 (Dolphins) - Played in 14 games with two starts ... Inactive for two games ... Recorded three receptions for 29 yards (9.7 avg.) ... Made NFL and Dolphins debut at Seattle (9/11) ... Recorded two receptions for 14 yards (7.0 avg.) ... Registered a 12-yard catch from QB Ryan Tannehill to convert a third down in the fourth quarter ... Caught his first career receiving touchdown vs. San Francisco (11/27) ... Hauled in a 15-yard touchdown catch in the fourth quarter to extend Miami's lead to 31-14 ...

POSTSEASON: Inactive for the AFC Wild Card game at Pittsburgh (1/8/17).

#### COLLEGE

Four-year letterman (2012-15) and two-year starter at Rutgers ... Played in 44 career games with 22 starts ... Recorded career totals of 122 receptions for 2,373 yards (19.5 avg.) and 29 touchdowns ... Left Rutgers as the school's all-time leader with 29 receiving touchdowns ... Played in eight games with six starts as a senior in 2015 ... Recorded team-leading totals of 39 receptions for 809 yards (20.7 avg.) and 10 touchdowns ... Named the recipient of the Homer Hazel Trophy as the team's most valuable player ... Earned All-Big Ten honors ... Started all 13 games as a junior in 2014 ... Recorded 55 receptions for 1,086 yards (19.7 avg.) and 10 touchdowns ... Named team's offensive MVP and All-Big Ten ... His 19.7 yards per reception average was the highest in the nation (minimum 51 receptions) ... Played in 10 games with three starts as a sophomore in 2013 ... Recorded 28 receptions for 478 yards (17.1 avg.) and nine touchdowns ... His nine touchdowns led the team ... Eight of his nine touchdowns came in the fourth quarter or overtime ... Played in all 13 games as a true freshman in 2012 ... Mostly contributed on special teams ... Double majored in labor studies and employment relations and communication.

#### **PERSONAL**

Attended Don Bosco Prep in Ramsey, N.J. ... Three-year letterwinner ... Recorded 82 receptions for 1,548 yards (18.9 avg.) and 18 touchdowns in final two seasons ... Key member of a high school team that won its 46th consecutive game and sixth consecutive Non-Public Group 4 title with a 42-14 victory over arch-rival Bergen Catholic at MetLife Stadium ... Recorded 37 receptions for 543 yards (14.7 avg.) and four touchdowns as a senior ... Helped the school to an 11-0 record as a senior, including a No. 1 national ranking in several polls, including USA Today ... U.S. Army All-American Bowl selection ... Earned all-state honors ... Two-time all-county honoree ... Also ran track ... Helped deliver beds from Ashley HomeStore to underprivileged children in 2017 ... Name is pronounced LEON-tay Cuh-ROO ... Born Jan. 24, 1994.

# LEONTE CARROO'S NFL REGULAR SEASON STATISTICS

				REC	CEIVING			I	RU	SHING		
YEAR TEA	VI GP	GS	NO.	YDS.	AVG.	LG	TD	ATT.	YDS.	AVG.	LG	TD
2016 Miar	ni 14	2	3	29	9.7	15t	1	0	0	0.0	0	0

### LEONTE CARROO'S NFL PLAYOFF STATISTICS

			I	REC	CEIVING				RU	SHING		
YEAR TEAM	GP	GS	NO.	YDS.	AVG.	LG	TD	ATT.	YDS.	AVG.	LG	TD
2016 Miami				IN	IACTIVE							

### 2016 GAME-BY-GAME STATISTICS

			F	RECEI	/ING		RUSHING					
DATE	OPPONENT	P/S	NO.	YDS.	LG	TD	ATT.	YDS.	LG	TD	W/L	SCORE
9/11	at Seattle	1/1	2	14	12	0	0	0	0	0	L	10-12
9/18	at New England	1/0	0	0	0	0	0	0	0	0	L	24-31
9/25	CLEVELAND	1/0	0	0	0	0	0	0	0	0	W	30-24*
9/29	at Cincinnati	1/1	0	0	0	0	0	0	0	0	L	7-22
10/9	TENNESSEE	1/0	0	0	0	0	0	0	0	0	L	17-30
10/16	PITTSBURGH	1/0	0	0	0	0	0	0	0	0	W	30-15
10/23	BUFFALO	1/0	0	0	0	0	0	0	0	0	W	28-25
11/6	N.Y. JETS	1/0	0	0	0	0	0	0	0	0	W	27-23
11/13	at San Diego	1/0	0	0	0	0	0	0	0	0	W	31-24
11/20	at Los Angeles	1/0	0	0	0	0	0	0	0	0	W	14-10
11/27	SAN FRANCISCO	1/0	1	15	15t	1	0	0	0	0	W	31-24
12/4	at Baltimore	1/0	0	0	0	0	0	0	0	0	L	6-38
12/11	ARIZONA	1/0	0	0	0	0	0	0	0	0	W	26-23
12/17			0	0	0	0	0	0	0	0	W	34-13
12/24	12/24 at Buffalo			INACT	IVE							
1/1/17	NEW ENGLAND			INACT	IVE							
1/8/17	at Pittsburgh#			INACT	IVE							
2016	TOTALS	8/2	6	33	15	0	0	0	-	0		

<sup>\*</sup> Overtime

#### LEAGUE LEADERS IN FEWEST SACKS ALLOWED

The Dolphins hold NFL records for most seasons leading the league in fewest sacks allowed (10 – 1973, 1982-90) and most consecutive seasons leading the league in the same category (1982-90). In addition, during the 1988 and 1989 seasons the Dolphins set an NFL record by not allowing a quarterback sack in 19 consecutive games. The streak far outdistanced the previous NFL mark of five straight games, which was accomplished on many occasions. In 1988, Miami set the NFL's single-season sack record by allowing only seven sacks in the 16-game season.

<sup>#</sup> Playoff Game



# 4 // P MATT **DARR**

HT: 6-1 // WT: 217 // BORN: 7/2/92 // COLLEGE: TENNESSEE '15 ACQUIRED: FA, 2015 // NFL: THIRD SEASON // DOLPHINS: THIRD SEASON

# **PRO CAREER**

CAREER TRANSACTIONS: Originally signed by the Dolphins as an undrafted college free agent on May 8, 2015.

2016 (Dolphins) - Played in all 16 games ... Punted 90 times for 3,991 yards (44.3 avg.) and a 39.9 net avg. ... Also had 32 punts inside the 20-yard line ... Ranked No. 5 in the NFL with 3,991 gross punting yards and 3,591 net yards ... Tied for seventh in the league with 32 punts inside the 20 ... Punted seven times for 327 yards (46.7 avg) and had three punts inside the 20-yard line at Seattle (9/11) ... Punted six times for 293 yards (48.8 avg.) and a 48.8 net avg. vs. Cleveland (9/25) ... Also had a season-high four punts inside the 20-yard line ... Punted seven times for 344 yards (49.1 avg.) and a 43.0 net avg. at Cincinnati (9/29) ... Boomed a season-high 66-yard punt out of bounds in the first quarter to pin the Bengals at their own 10-yard line ... The 66-yard net punt was the longest of his career and longest by a Dolphins punter since Brandon Fields on Dec. 22, 2013 ... Booted two punts for 77 yards (38.5 avg.) and a 38.5 net avg. vs. Pittsburgh (10/16) ... Booted a 34-yard punt to pin the Steelers at their own 3-yard line with 4:20 remaining in the fourth quarter ... Punted 10 times for 453 yards (45.3 avg.) and a 42.6 net avg. in the 14-10 win at Los Angeles (11/20) ... Also had two punts inside the Rams' 20-yard line ... Punted eight times for 346 yards (43.3 avg.) and a 39.3 net avg. in the 26-23 victory vs. Arizona (12/11) ... Also landed three punts inside Arizona's 20yard line ... Booted a 40-yard punt that was downed by S Walt Aikens at Arizona's 1-yard line ... Booted five punts for 207 yards (41.4 avg.) and a 36.8 net avg. in the 34-31 victory at Buffalo (12/24) ... Landed three punts inside Buffalo's 20-yard line ... Booted a 41-yard punt that was saved by CB Bobby McCain at the Buffalo 2-yard line and then downed by TE MarQueis Gray at Buffalo's 4-yard line in overtime ...

POSTSEASON: Punted twice for 102 yards (51.0 avg.) in the AFC Wild Card game at Pittsburgh (1/8/17) ... Booted a 61-yard punt to Pittsburgh's end zone in the first quarter.

2015 (Dolphins) - Played in all 16 games ... Finished with 92 punts for 4,380 yards, an average of 47.6 yards per punt, and a net of 39.7 ... Placed 30 punts inside the 20-yard line ... Posted the three-highest single-game gross punting averages by a rookie in team history ... Made his NFL debut at Washington (9/13) ... Recorded a 54.3 average per punt against the Redskins, which at the time was the sixth-highest single-game average in team history and the best by a rookie ... Both marks were topped later in the season ... It was also the highest punting average for a Dolphins' punter on opening day ... Registered four punts for 196 yards (49.0 avg.) with a net of 47.3 and placed three inside the 20-yard line vs. Buffalo (9/27) ... Punted the ball seven times for 322 yards (46.0 avg.) vs N.Y. Jets (10/4) ... Punted six times for 349 yards (58.2 avg.) at New England (10/29), including a 70-yard punt in the second quarter which was tied for the longest punt by a rookie in Dolphins history ... The 58.2 gross punting average was the third best in team history and set the team's rookie record ... Had three punts for 114 yards (38.0 avg.) at Buffalo (11/8) ... Recorded seven punts for 305 yards (43.6 avg.), including five inside the 20-yard line, which is tied for the second-most in a game in team history, vs. Dallas (11/22) ...

AMONG NFL PUNTING LEADERS IN 2015: Darr's 92 punts, 4,380 punting yards and gross average of 47.6 yards per punt were third in the NFL in 2015:

2015 N	IFL GROS	S PU	NTIN	G AVERAGE	LEADE	RS	
PLAYER	TEAM	NO.	YARDS	GROSS AVG.	ТВ	IN 20	LG
1. Johnny Hekker	STL	96	4,601	47.9	6	41	68
2. Pat McAfee	Ind.	85	4,052	47.7	6	28	63
3. MATT DARR	MIA.	92	4,380	47.6	10	30	70
4. Brett Kern	Ten.	88	4,175	47.4	1	34	61
5. Shane Lechler	Hou.	95	4,497	47.3	10	24	64

AMONG DOLPHINS PUNTING LEADERS: Darr's 2015 season ranks among the top by a Dolphins punter in franchise history ... His 4,380 punting yards were the most in a season, his 92 punts were third and his gross average of 47.6 yards per punt was fourth:

DOLPHINS A	LL-TIME	SINC	SLE-SE	ASON PUN	TING L	EADER	RS					
GROSS AVERAGE												
PLAYER	YEARS	NO.	YARDS	GROSS AVG.	TB	IN 20	LG					
1. Brandon Fields	2012	74	3,715	50.2	9	29	67					
2. Brandon Fields	2011	78	3,810	48.85	7	32	70					
Brandon Fields	2013	85	4,150	48.82	7	33	74					
4. MATT DARR	2015	92	4,380	47.6	10	30	70					
5. Brandon Fields	2014	58	2,688	46.345	3	21	60					
John Kidd	1996	78	3,611	46.295	11	26	63					
Brandon Fields	2009	75	3,472	46.293	6	25	66					

Darr also had the third-highest gross punting average in a single-game in Dolphins history when he averaged 58.2 yards per punt at New England on Oct. 29:

DOLPHINS ALL-TIME SINGLE-GAME PUNTING LEADERS												
GROSS AVERAGE												
PLAYER DATE, OPP.	NO.	YARDS	GROSS AVG.	ТВ	IN 20	LG						
1. Brandon Fields 9/23/12 vs. NYJ	1 4	235	58.8	1	0	62						
2. Reggie Roby 9/28/86 vs. SF	4	234	58.5	N/A	N/A	N/A						
3. MATT DARR 10/29/15 AT N	E 6	349	58.2	2	1	70						
4. Brandon Fields 12/12/10 at NY.	J 10	564	56.4	0	1	69						
5. Brandon Fields 12/4/11 vs. OAI	< 4	222	55.5	2	1	66						

HONORS: Named to the PFWA All-Rookie team.

# **COLLEGE**

Four-year letterman (2011-14) at Tennessee ... Played in 30 career games ... Recorded career totals of 136 punts for 5,527 yards (40.6 avg.) with 46 inside the 20 ... Played in 13 games as a senior in 2014 ... Punted 80 times for 42.2 average with 30 punts inside the 20-yard line and 21 punts of 50 or more yards ... Had 19 punts of 50-plus yards in the last 10 games ... Did not play in a game as a junior in 2013 ... Played in six games as a sophomore in 2012 ... Punted 16 times for 624 yards (39.0 avg.) with six punts inside the 20 ... Played in 11 games as a freshman in 2011 ... Had 40 punts for 1,525 yards (38.1 avg.) with 10 inside the 20-yard line ... Redshirted in 2010 ... Graduated in Spring 2014 with a degree in management with a concentration in marketing collateral ... Recipient of the First Family Men's Athletic Endowment and the Jerome G. Taylor Memorial Athletic Scholarship.

#### **PERSONAL**

Attended Frontier High School in Bakersfield, Calif. ... Rated as the nation's No. 1 punting prospect ... Averaged 42.9 yards per punt as senior with career long of 71 ... Added 96 tackles from the linebacker position ... Handled placekicking duties ... Made 34 PATs and 11 field goals in senior season ... Averaged 46.3 yards per punt with 93 tackles as a junior ... Also

excelled in shot put and discus ... Led school to the state championship in 2009 ... Two-time defending state champion in shot put, with career-best throw of 63-9.75 in 2010 state event ... Also won state discus title as junior a with toss of 192-0 ... For combined efforts in football and track, named finalist for MaxPreps National Athlete of the Year ... Handed out backpacks to local students at 2016 Back to School event ... Traveled overseas to visit military troops in Jordan and Italy during the 2017 offseason ... Is pursuing a Masters in Business Administration degree ... Married to wife, Lauren ... Born July 2, 1992.

	MATT DARR'S NFL REGULAR SEASON STATISTICS													
YEAR	TEAM	GP	NO.	YDS.	AVG.	OPP. RET.	YDS.	NET	ТВ	IN20	LG	вк		
2015	Miami	16	92	4,380	47.6	50	526	39.7	10	30	70	0		
2016	Miami	16	90	3,991	44.3	37	300	39.9	5	32	66	0		
NFL TO	OTALS	32	182	8,371	46.0	87	826	39.8	15	62	70	0		

	MATT DARR'S NFL PLAYOFF STATISTICS												
YEAR	TEAM	GP	NO.	YDS.	AVG.	OPP. RET.	YDS.	NET	ТВ	IN20	LG	ВК	
2016	Miami	1	2	102	51.0	1	9	36.5	1	0	61	0	

#### ADDITIONAL STATS

Rushing: 1 attempt for 0 yards in 2016.

Fumble Recoveries: 1 in 2016.

Special Teams Tackles: 1 in 2015 and 2 in 2016 for total of 3.

Kickoffs: 6 kickoffs and 1 touchback in 2015.

# SINGLE-GAME HIGHS

Punts: 10 at Los Angeles, 11/20/16 9 vs. Baltimore, 12/6/15 8 at Philadelphia, 11/15/15 8 at N.Y. Jets 11/29/15

8 at N.Y. Jets, 11/29/15 8 at San Diego, 12/20/15 8 vs. Arizona, 12/11/16

Gross Punting Yards: 453 at Los Angeles, 11/20/16 412 vs. Baltimore, 12/6/15

393 at Philadelphia, 11/15/15 366 at San Diego, 12/20/15 360 at N.Y. Jets, 11/29/15

**Gross Punting Avg.:** 58.2 at New England, 10/29/15 (Min. 4 punts) 54.3 at Washington, 9/13/15

51.6 at San Diego, 11/13/16 49.8 at New England, 9/18/16 49.7 vs. Tennessee, 10/9/16

**Longest Punts:** 70 at New England, 10/29/15

68 vs. N.Y. Giants, 12/14/15 66 at Cincinnati, 9/29/16 64 at Philadelphia, 11/15/15 63 at Washington, 9/13/15

Inside The 20: 5 vs. Dallas, 11/22/15 4 vs. N.Y. Giants, 12/14/15 4 vs. Cleveland, 9/25/16

3 7 times (last: vs. New England, 1/1/17)



# 77 // T JESSE DAVIS

HT: 6-6 // WT: 321 // BORN: 9/15/91 // COLLEGE: IDAHO '16 ACQUIRED: FA, 2017 // NFL: FIRST SEASON // DOLPHINS: FIRST SEASON

# **PRO CAREER**

**CAREER TRANSACTIONS:** Signed by the Dolphins on Jan. 10, 2017 ... Signed to the Dolphins practice squad on Nov. 22, 2016 ... Released from N.Y. Jets practice squad on Nov. 15, 2016 ... Signed to N.Y. Jets practice squad on Nov. 1, 2016 ... Waived by N.Y. Jets on Aug. 28, 2016 ... Signed by N.Y. Jets on Jan. 11, 2016 ... Waived by Seattle on Aug. 31, 2015 ... Originally signed by Seattle as an undrafted college free agent on May 2, 2015.

**2016** (Jets/Dolphins) - Spent the season on the N.Y. Jets and Dolphins practice squads ... Went through the offseason program and training camp with the N.Y. Jets.

2015 (Seahawks) - Spent the offseason program and training camp with Seattle before he was waived on Aug. 31.

#### COLLEGE

Four-year letterman (2011-14) and three-year starter at Idaho ... Played in 39 career games with 27 starts ... Recorded career totals of 22 tackles (10 solo), two passes defensed and one fumble recovery on defense ... Played in all 11 games with nine starts as a senior in 2014 ... Made all nine of his starts at tackle ... Started five games at tackle as a junior in 2013 ... Moved from defensive tackle to offensive tackle during the spring season in 2013 ... Started all 12 games at defensive tackle as a sophomore in 2012 ... Recorded 13 tackles (seven solo), one pass defensed and one fumble recovery ... His five quarterback hurries led the team ... Played in 11 games with one start as a redshirt freshman in 2011 ... Recorded nine tackles (three solo) and one pass defensed ... Redshirted in 2010 ... Majored in general studies. Attended Plano (Texas) East High School ... Served as a team captain ... Played defensive line as a freshman and sophomore ... Did not allow a sack as a junior or senior ... Earned all-district honors as a defensive lineman in his sophomore season ... Born Sept. 10, 1992.

# **PERSONAL**

Attended Asotin (Idaho) High School ... Recorded 10 receptions for 169 yards (16.9 avg.) and four touchdowns as a senior in 2009 ... Also had 35 tackles (14 solo), two sacks, one pass defensed, one fumble recovery and one blocked punt ... Earned first-team all-district honors at tight end ... Also earned first-team all-district honors as a junior in 2008 ... Participated in basketball and baseball ... Born on Sept. 15, 1991.



\* active streak

# 92 // LS JOHN DENNEY

HT: 6-5 // WT: 242 // BORN: 12/13/78 // COLLEGE: BRIGHAM YOUNG '05 ACQUIRED: FA, 2005 // NFL: 13TH SEASON // DOLPHINS: 13TH SEASON

#### **PRO CAREER**

CAREER PRO BOWL SELECTIONS: 2 (2010, 2012).

CAREER TRANSACTIONS: Originally signed by the Dolphins as an undrafted college free agent on April 29, 2005.

2015 (Dolphins) - Played in all 16 games as the long snapper ... Recorded one special teams tackle ... Extended his consecutive games played streak to 192, the longest in franchise history ... Began serving as a season-long captain vs. Buffalo (10/23) ... Appeared in his 184th career game at San Diego (11/13), moving past former Dolphins WR Nat Moore into sole possession of fourth place on the team's all-time games played list ...

**POSTSEASON:** Played in the AFC Wild Card game at Pittsburgh (1/7/17) ... Snapped for K Andrew Franks on 2-of-2 FGs and 1-of-1 PATs ... Also helped P Matt Darr punt twice for 102 yards (51.0 avg.) and a 36.5 net avg. ... Played in his 194th consecutive game (including playoffs), a franchise record ...

MOST CONSECUTIVE-GAMES PLAYED: Denney has not missed a game in his 12 NFL seasons ... He ranks No. 1 in Dolphins history with 192 consecutive regular season games played ... He moved ahead of DE/LB Jason Taylor into first place when he played his 131st consecutive game vs. Atlanta on Sept. 22, 2013:

#### MOST CONSECUTIVE-GAMES PLAYED IN DOLPHINS HISTORY CONSECUTIVE-**PLAYER GAMES PLAYED STREAK** 1ST (2005)-16TH (2016) 1. JOHN DENNEY 192\* 1. Jason Taylor 130 15th (1999)-16th (2007) 128 10th (1970)-9th (1979) 3. Jim Langer 127 4. Garo Yepremian 2nd (1970)-16th (1978) Bob Baumhower 125 1st (1977)-14th (1984)

In addition, his 176-consecutive games played is tied for the sixth-longest active streak in the NFL:

MOST CONSECUTIVE-GAMES PLAYED, ACTIVE NFL PLAYERS										
PLAYER	TEAM	POSITION	CONSECUTIVE- GAMES PLAYED							
1. Shane Lechler	Oakland/Houston	Punter	238							
2. Jason Witten	Dallas	Tight End	219							
3. Eli Manning	N.Y. Giants	Quarterback	199							
4. JOHN DENNEY	MIAMI	LONG SNAPPER	192							
Donnie Jones	Philadelphia	Punter	192							

**2015** (**Dolphins**) - Served as the long snapper all 16 games ... Recorded four special teams tackles (three solo).

**2014** (**Dolphins**) - Served as the long snapper all 16 games ... Recorded two tackles and a fumble recovery on special teams ... Recovered a fumble on a third quarter punt at Denver (11/23).

**2013** (**Dolphins**) - Served as the long snapper all 16 games ... Named co-winner (with punter Brandon Fields) of the team's 2013 Nat Moore Community Service Award ... Recorded three special teams tackles and a fumble recovery ... Recovered a fumbled punt by Atlanta's Harry Douglas on the Falcons 19-yard line with 1:58 left in the third quarter vs. Atlanta (9/22) ... The turnover resulted in a Dolphins touchdown to tie the game at 20-20 in a contest the Dolphins went on to win 27-23.

**2012** (**Dolphins**) - Played in all 16 games as the long snapper ... Recorded two special teams tackles and a forced fumble ...

PRO BOWL: Named to second career Pro Bowl following the season as the squad's 43rd player (coach's selection) ... Had previously been selected to the 2010 Pro Bowl ... Became the first Dolphins player to twice be selected to a Pro Bowl as a "need" player and also the first non-punting or kicking Dolphins special teams player to be twice named to an AFC Pro Bowl squad in team history.

**2011** (**Dolphins**) - Played in all 16 games as the long snapper ... Recorded four special teams tackles ... Posted a season-high two special teams solo tackles vs. New England (9/12) ... Had one special teams tackle at Denver (10/23) and at N.Y. Giants (10/30).

**2010** (**Dolphins**) - Played in all 16 games as the long snapper ... Recorded four special teams tackles ...

PRO BOWL: Added to the AFC Pro Bowl team as the squad's 43rd player (coach's selection) ... Became the second Dolphins "need" player selected to a Pro Bowl team in franchise history, along with linebacker Zach Thomas in 2000 ... In addition, he also became only the second non-punting or kicking Dolphins special teams player named to an AFC Pro Bowl squad in Dolphins history, joining special teamer Larry Izzo, a 2000 selection.

**2009** (**Dolphins**) - Played in all 16 games as the long snapper ... Recorded seven special teams tackles ... Had three special teams tackles at Atlanta (9/13).

**2008** (**Dolphins**) - Played in all 16 games as the long snapper ... Recorded four special teams tackles during regular season action ...

POSTSEASON: Registered one special teams tackle during the AFC Wild Card playoff game against the Ravens (1/4/09).

**2007** (**Dolphins**) - Played in all 16 games as the long snapper ... Contributed three tackles on the punt coverage unit.

**2006** (**Dolphins**) - Played in all 16 games as the long snapper ... Registered five tackles on the punt coverage unit over the course of the season, in addition to a fumble recovery ... Notched two tackles and a fumble recovery in a Monday night game vs. N.Y. Jets (12/25) ... Pounced on a Brad Kassell fumbled punt at the Jets' 42 in the fourth quarter, leading to an Olindo Mare field goal eight plays later, tying the game at 10-10.

**2005** (**Dolphins**) - Played in all 16 games as the long snapper ... Beat out incumbent Ed Perry for the long-snapping duties following the preseason ... Was the only undrafted rookie to spend all 16 games on the team's 53-man roster ... Registered five tackles on the punt coverage unit over the course of the season, including two at San Diego (12/11) ... Part of a unit that yielded just 4.9 yards per punt return, the second-best figure in the AFC and third in the NFL.

#### COLLEGE

Three-year letterman (2002-04) at Brigham Young ... As a defensive end, appeared in a total of 32 games, including 29 starts ... Also handled the long-snapping duties for the Cougars ... Recorded 94 tackles in his career ... As a senior, posted 27 tackles, 8.5 stops for loss, 4.5 sacks and a forced fumble as he was chosen to play in the Hula Bowl ... Amassed 42 tackles, six stops for loss and 4.5 sacks as a junior when he received Academic All-Mountain West Conference honors ... Redshirted in 2001 after transferring from Ricks Junior College in Rexburg, Idaho, where he played in 2000 ... Majored in business management.

#### **PERSONAL**

Attended Horizon High School in Thornton, Colo., where he graduated with National Student-Athlete Honors ... Spent two years serving on a Spanish-speaking church mission in Morristown, N.J. after graduating from high school in 1997 ... Has played the violin since age five and still plays it on occasion ... Enjoys playing golf in his spare time ... Has made hospital visits and participated in Hurricane Wilma relief efforts and taken part in the Miami Dolphins Foundation Golf and Fishing Tournaments ... Also has been part of "Rebuilding Together" ... Read to kids at Lee County, Fla. library ... Donated money to help purchase toys and meals for families during the holidays ... Worked with local schools in team bowling, Dave & Buster's, mini-golf and go-karting events ... Helped with the inaugural Dolphins Cancer Challenge (DCC) in 2010 ... Handed out backpacks to South Florida youth as part of the Kids and Fins Back to School Kickoff event ... Served lunch on Valentine's Day in 2011 to the homeless ... Lists "Seinfeld" as his favorite television show, "Lone Survivor" as his favorite book and Jake Shimabukuro as his favorite recording artist ... Growing up, his favorite sports team was the Denver Broncos ... Graduated with his MBA from the University of Miami in 2016 ... Brother, Ryan, was a defensive end with Houston (2010) and Buffalo (2002-09), after the Bills made him a second-round draft choice in 2002 ... Cheered on participants at the seventh annual DCC in February 2017 ... Participated in the 2017 Miami Dolphins Business Combine... Married to wife, Christy, with three sons, Austin, Brock and Wes, and two daughters, Gracie and Bailey ... Born Dec. 13, 1978 in Denver, Colo.

# JOHN DENNEY'S NFL REGULAR SEASON STATISTICS

**GAMES/STARTS:** 2005: 16/0, 2006: 16/0, 2007: 16/0, 2008: 16/0, 2009: 16/0, 2010: 16/0, 2011: 16/0, 2012: 16/0, 2013: 16/0, 2014: 16/0, 2015: 16/0, 2016: 16/0 **NFL TOTALS:** 192/0

# JOHN DENNEY'S NFL PLAYOFF STATISTICS

GAMES/STARTS: 2008: 1/0, 2016: 1/0 PLAYOFF TOTALS: 2/0

#### **ADDITIONAL STATS**

Special Teams Tackles: 4 in 2005, 5 in 2006, 3 in 2007, 4 in 2008, 7 in 2009, 4 in 2010, 4 in 2011, 2 in 2012, 3 in 2013, 2 in 2014, 4 in 2015, 1 in 2016 for total of 43 (P-1).

Special Teams Forced Fumbles: 1 in 2012.

Special Teams Fumble Recoveries: 1 in 2006, 1 in 2013, 1 in 2014 for total of 3.

# 1972 DOLPHINS BOAST PAIR OF 1,000-YARD RUSHERS

The 1972 Miami Dolphins led the NFL by averaging 211.4 yards rushing per game that year. They were led by running backs Larry Csonka and Mercury Morris, who rushed for 1,117 and 1,000 yards, respectively. The '72 Dolphins are one of only six teams in NFL history to have two 1,000-yard rushers in the same season. They are joined by the 1976 Pittsburgh Steelers (Franco Harris – 1,128; Rocky Bleier – 1,036), the 1985 Cleveland Browns (Kevin Mack – 1,104; Earnest Byner – 1,002), the 2006 Atlanta Falcons (Warrick Dunn – 1,140; Michael Vick – 1,039), the 2008 New York Giants (Brandon Jacobs – 1,089; Derrick Ward – 1,025) and the 2009 Carolina Panthers (Jonathan Stewart – 1,133; DeAngelo Williams – 1,177).



# 6 // QB BRANDON DOUGHTY

HT: 6-3 // WT: 212 // BORN: 10/6/91 // COLLEGE: WESTERN KENTUCKY '16 ACQUIRED: D7A, 2016 // NFL: FIRST SEASON // DOLPHINS: FIRST SEASON

# **PRO CAREER**

**CAREER TRANSACTIONS:** Signed by the Dolphins on Jan. 11, 2017 ... Signed to the Dolphins practice squad on Sept. 15, 2017 ... Waived by the Dolphins on Sept. 14, 2017 ... Originally a seventh-round selection (223rd overall) of the Dolphins in the 2016 NFL draft.

**2016** (Dolphins) - Inactive for one game ... Spent the rest of the season on the Dolphins practice squad.

# **COLLEGE**

Three-year starter (2013-15) at Western Kentucky ... Played in 43 career games with 38 starts ... Finished with career totals of 1,023-of-1,491 (68.6 pct.) for 12,855 yards, 111 touchdowns and 34 interceptions for a passer efficiency of 161.0 ... Added 102 carries for -285 yards (-2.8 avg.) and three touchdowns ... Set 37 school records during his collegiate career, including 17 career, 14 season and six single-game marks ... Became the school's all-time leader in nearly every passing category, including passing yards (12,855), touchdown passes (111), completions (1,023), attempts (1,491), completion percentage (68.6) and passer efficiency (161.0) ... His completion percentage (69.9) and passer efficiency (171.7) in Conference USA games were tops in conference history ... Started all 14 games as a graduate student in 2015 ... Finished 388-of-540 (71.9 pct.) for 5,055 yards, 48 touchdowns and nine interceptions for a passer efficiency of 176.5 ... Added 27 carries for -122 yards (-4.5 avg.) and one touchdown ... Was granted a sixth year of eligibility after sustaining a season-ending injury in 2012 ... His 5,055 passing yards, 48 touchdown passes and 71.9 completion percentage all led the nation ... Became just the third quarterback in the past 50 years to lead the nation in all three major passing categories ... Led the Hilltoppers to their first C-USA title and Associated Press Top 25 ranking in school history ... Named C-USA Most Valuable Player, first-team All-C-USA and third-team All-American ... Was a finalist for the Senior CLASS Award, Manning Award and Unitas Golden Arm ... Started all 13 games as a senior in 2014 ... Finished 375-of-552 (67.9 pct.) for 4,830 yards, 49 touchdowns and 10 interceptions for a passer efficiency of 167.1 ... Added 39 carries for -52 yards (-1.3 avg.) and two touchdowns ... Set a school and C-USA record with 49 touchdown passes, which led the NCAA ... Also set single-season school records for passing yards per game (371.5) and touchdowns responsible for (51) ... Led the nation's fourth-best offense (534.6 ypg) and second-best passing attack (374.3 ypg) ... His performance that season helped the Hilltoppers break 49 team and individual offensive records ... Named C-USA Most Valuable Player ... Earned the Sammy Baugh Trophy awarded annually to the nation's top college passer ... Played in 12 games with 10 starts as a junior in 2013 ... Finished 246-of-374 (65.8 pct.) for 2,857 yards, 14 touchdowns and 14 interceptions for a passer efficiency of 134.8 ... Added 34 carries for -109 yards (-3.2 avg.) ... Set four new school passing records, all of which he would break later in his career ... Played in two games as a sophomore in 2012 ... Finished 1-of-3 (33.3 pct.) for 7 yards for a passer efficiency of 52.9 ... Suffered a season-ending injury that would later grant him an additional year of eligibility due to medical hardship ... Played in two games with one start as a redshirt freshman in 2011 ... Finished 13-of-22 (59.1 pct.) for 106 yards with one interception for a passer efficiency of 90.5 ... Added two carries for -2 yards (-1.0 avg.) ... Redshirted in 2010.

#### **PERSONAL**

Attended North Broward Prep in Coconut Creek, Fla. ... Finished with 170 completions for 2,885 yards and 23 touchdown passes as a senior ... Earned first-team all-county honors ... Named an FACA North-South All-Star and a Miami Dade-Broward All-Star ... His head coach at North Broward Prep was former Dolphins offensive lineman Jeff Dellenbach (1985-94) ... Has participated in the Dan Marino Autism Walk for 12 consecutive years ... Married to wife, Sydney ... Last name is pronounced DOW-tee ... Born Oct. 6, 1991.



#### **PRO CAREER**

**CAREER TRANSACTIONS:** Originally a third-round selection (73rd overall) of the Dolphins in the 2016 NFL draft.

2016 (Dolphins) - Played in 16 games with one start ... Rushed 33 times for 179 yards (5.4 avg.) and two touchdowns ... Recorded nine receptions for 46 yards (5.1 avg.) ... Also returned 13 kickoffs for 397 yards (30.5 avg.) and one touchdown ... Made NFL and Dolphins debut at Seattle (9/11) ... Rushed twice for 12 yards (6.0 avg.) and his first career touchdown at New England (9/18) ... Made first career start vs. Cleveland (9/25) and led the team with nine rushes for 37 yards (4.1 avg.) ... Returned two kickoffs for 123 yards (61.5 avg.) and one touchdown vs. N.Y. Jets (11/6) ... Returned a kickoff 96 yards for a touchdown with 5:15 remaining in the fourth quarter, sealing Miami's 27-23 victory ... His 96-yard kickoff return for a touchdown was tied for the sixth-longest return in franchise history and was the second-longest kickoff return by a rookie in team history ... It was Miami's first kickoff return for a touchdown since Nov. 15, 2012 (Marcus Thigpen) ... The score was the latest game-winning kickoff return for a touchdown in the NFL since 2003 (Kansas City's Dante Hall) ... Returned three kickoffs for 99 yards (33.0 avg.) vs. San Francisco (11/27) ... Longest kickoff return was for 78 yards ... Rushed four times for a seasonhigh 56 yards and one touchdown in the 34-31 overtime victory at Buffalo (12/24) ... Rushed for a 45-yard touchdown in the second quarter to give Miami a 14-0 lead.

POSTSEASON: Returned three kickoffs for 101 yards (33.7 avg.) in the AFC Wild Card game at Pittsburgh (1/8/17) ... Returned a kickoff 58 yards in the third quarter ... Became the third Dolphins player to total three kickoff returns of at least 50 yards (regular season and postseason combined) in the same season ...

50-PLUS YARD KICKOFF RETURNS: Drake tied the team record with three kickoff returns of at least 50 yards in a single season ... He posted kickoff returns of 96, 78 and 58 yards ... Joined S Brock Marion (1999) and RB Marcus Thigpen (2012) as the only Dolphins to ever accomplish that feat ...

ROOKIÉ RETURNERS: Drake's 96-yard kickoff return for a touchdown vs. N.Y. Jets (11/6) was the second touchdown return of the season for Miami after WR Jakeem Grant returned a punt 74 yards for a touchdown vs. Tennessee (10/9) ... It marked just the second time in Dolphins history and fourth time in NFL history that a team had a kickoff and punt returned for a touchdown in the same season by two different rookies ... The Dolphins also did this in 1981 when Tommy Vigorito (punt) and Fulton Walker (kickoff) had return touchdowns ... It marked just the fifth time in Dolphins history that the team returned a kickoff and punt for a touchdown in the same season (2012, 1989, 1981 and 1970).

#### **COLLEGE**

Four-year letterman (2012-15) at Alabama ... Played in 42 career games with six starts ... Recorded career totals of 233 carries for 1,495 yards (6.4 avg.) and 18 touchdowns ... Added 46 receptions for 570 yards (12.4 avg.) and four touchdowns ... Also returned 19 kickoffs for 505 yards (26.6 avg.) and one touchdown ... Played in 13 games with four starts as a senior in 2015 ... Recorded 77 carries for 408 yards (5.3 avg.) and one touchdown ... Added 29 receptions for 276 yards (9.5 avg.) and one touchdown ... Also returned 19 kickoffs for 505 yards (26.6 avg.) and one touchdown ... Totaled 19 first downs rushing and nine first downs receiving ... Returned a kickoff 95 yards for a touchdown with less than eight minutes remaining in Alabama's 45-40 College Football Playoff National Championship victory over Clemson (1/11/16) ... Played five games with one start as a junior in 2014 ... Recorded 22 carries for 112 yards (5.1 avg.) and four touchdowns ... Added five receptions for 159 yards (31.8 avg.) and two touchdowns ... Converted 11 first downs (six rushing, five receiving) ... Played in 12 games with one start as a sophomore in 2013 ... Recorded 92 carries for 694 yards (7.5 avg.) and eight touchdowns ... Added 12 receptions for 135 yards (11.3 avg.) and one touchdown ... Also blocked a punt and made four tackles on kickoff coverage ... Totaled 37 first downs on the ground and seven through the air ... Averaged 71.8 rushing yards per game in conference play ... Played in 12 games as a true freshman in 2012 ... Recorded 42 carries for 281 yards (6.7 avg.) and five touchdowns ... Helped Alabama win the 2013 BCS National Championship following the 2012 season.

#### **PERSONAL**

Attended Hillgrove High School in Powder Springs, Ga. ... Recorded 175 carries for 1,610 yards (9.2 avg.) with 18 touchdowns as a senior ... Added 315 receiving yards and five receiving touchdowns ... Also returned two kickoffs for touchdowns ... Named Georgia's Gatorade High School Player of the Year ... Earned All-American and all-state honors ... Also ran track and won the Georgia AAAAA championship in the 100-meter dash ... Cheered on participants at the seventh annual Dolphins Cancer Challenge in February 2017 ... Born Jan. 26, 1994.

KENYAN DRAKE	S NFL REGULAR	SEASON STATISTICS
ı	RUSHING	RECEIVING

					RUS	SHING				RE	CEIVING	j	
YEAR	TEAM	GP	GS	ATT.	YDS.	AVG.	LG	TD	NO.	YDS.	AVG.	LG	TD
2016	Miami	16	1	33	179	5.4	45t	2	9	46	5.1	9	0

# KENYAN DRAKE'S NFL PLAYOFF STATISTICS

				I	RUS	HING			I	RE	CEIVING	i	
YEAR	TEAM	GP	GS	ATT.	YDS.	AVG.	LG	TD	NO.	YDS.	AVG.	LG	TD
2016	Miami	1	0	0	0	0.0	0	0	0	0	0.0	0	0

# KENYAN DRAKE'S NFL REGULAR SEASON RETURN STATISTICS

			KICKOF	F RETUI	RNS	I	1	PUNT F	RETURN	S		
YEAR	TEAM	RET.	YDS.	AVG.	LG	TD	NO.	FC	YDS.	AVG.	LG	TD
2016	Miami	13	397	30.5	96t	1	0	0	0	0.0	0	0

#### KENYAN DRAKE'S NFL PLAYOFF RETURN STATISTICS

KICKOFF RETURNS								F	PUNT F	RETURN	S	
YEAR	TEAM	RET.	YDS.	AVG.	LG	TD	NO.	FC	YDS.	AVG.	LG	TD
2016	Miami	3	101	33.7	58	0	0	0	0	0.0	0	0

#### ADDITIONAL STATS

Special Teams Tackles: 4 in 2016. Miscellaneous Tackles: 1 in 2016.

### SINGLE-GAME HIGHS

Rushes: 9 vs. Cleveland, 9/25/16

5 at N.Y. Jets, 12/17/16 4 at Buffalo, 12/24/16

4 vs. New England, 1/1/17

2 3 times (last: vs. Tennessee, 10/9/16)

Rushing Yards: 56 at Buffalo, 12/24/16

37 vs. Cleveland, 9/25/16 16 at N.Y. Jets, 12/17/16

15 at Cincinnati, 9/29/1612 at New England, 9/18/16

Longest Runs: 45t at Buffalo, 12/24/16 16 at N.Y. Jets, 12/17/16

12 at Cincinnati, 9/29/16 11 vs. Cleveland, 9/25/16

9 2 times (last: vs. San Francisco, 11/27/16)

TD Runs: 1 at New England, 9/18/16

1 at Buffalo, 12/24/16 2 at New England, 9/18/16 2 vs. Cleveland, 9/25/16

2 vs. Tennessee, 10/9/161 3 times (last: vs. Arizona, 12/11/16)

Receiving Yards: 16 vs. Tennessee, 10/9/16

11 vs. Cleveland, 9/25/16

6 2 times (last: vs. N.Y. Jets, 11/6/16)

Longest Receptions: 9 vs. Tennessee, 10/9/16

7 vs. Cleveland, 9/25/167 vs. Tennessee, 10/9/16

### 2016 GAME-BY-GAME STATISTICS

			RUSHING			RECEIVING						
DATE	OPPONENT	P/S	ATT.	YDS.	LG	TD	NO.	YDS.	LG	TD	W/L	SCORE
9/11	at Seattle	1/0	0	0	0	0	0	0	0	0	L	10-12
9/18	at New England	1/0	2	12	7t	1	2	6	4	0	L	24-31
9/25	CLEVELAND	1/1	9	37	11	0	2	11	7	0	W	30-24*
9/29	at Cincinnati	1/0	2	15	12	0	0	0	0	0	L	7-22
10/9	TENNESSEE	1/0	2	4	6	0	2	16	9	0	L	17-30
10/16	PITTSBURGH	1/0	0	0	0	0	0	0	0	0	W	30-15
10/23	BUFFALO	1/0	0	0	0	0	0	0	0	0	W	28-25
11/6	N.Y. JETS	1/0	0	0	0	0	1	6	6	0	W	27-23
11/13	at San Diego	1/0	1	9	9	0	0	0	0	0	W	31-24
11/20	at Los Angeles	1/0	1	2	2	0	0	0	0	0	W	14-10
11/27	SAN FRANCISCO	1/0	1	9	9	0	0	0	0	0	W	31-24
12/4	at Baltimore	1/0	1	1	1	0	1	4	4	0	L	6-38
12/11	ARIZONA	1/0	1	8	8	0	1	3	3	0	W	26-23
12/17	at N.Y. Jets	1/0	5	16	16	0	0	0	0	0	W	34-13
12/24	at Buffalo	1/0	4	56	45t	1	0	0	0	0	W	34-31*
1/1/17	NEW ENGLAND	1/0	4	10	4	0	0	0	0	0	L	14-35
1/8/17	7 at Pittsburgh#	1/0	0	0	0	0	0	0	0	0	L	12-30
2016	TOTALS	16/1	33	179	45t	2	9	46	9	0		
PLAY	OFF TOTALS	1/0	0	0	0	0	0	0	0	0		

<sup>\*</sup> Overtime

Receptions:

<sup>#</sup> Playoff Game



# 83 // TE THOMAS DUARTE

HT: 6-2 // WT: 244 // BORN: 3/30/95 // COLLEGE: UCLA '16 ACQUIRED: D7B, 2016 // NFL: SECOND SEASON // DOLPHINS: SECOND SEASON

#### **PRO CAREER**

**CAREER TRANSACTIONS:** Activated from the Dolphins practice squad on Nov. 5, 2016 ... Signed to the Dolphins practice squad on Sept. 4, 2016 ... Waived by the Dolphins on Sept. 3, 2016 ... Originally a seventh-round selection (231st overall) of the Dolphins in the 2016 NFL draft

2016 (Dolphins) - Played in one game ... Inactive for eight games ... Spent seven games on the Dolphins practice squad ... Made NFL debut vs. N.Y. Jets (11/6).
POSTSEASON: Inactive for the AFC Wild Card game at Pittsburgh (1/8/17).

#### COLLEGE

Three-year letterwinner (2013-15) and two-year starter at UCLA ... Played in 38 career games with 22 starts at receiver ... Recorded career totals of 97 receptions for 1,626 yards (16.8 avg.) and 17 touchdowns ... Finished his career ranked No. 17 in school history in career receiving yards (1,626) ... Played in all 13 games with 11 starts as a junior in 2015 ... Recorded 53 receptions for 872 yards (16.5 avg.) and 10 touchdowns ... His 10 touchdown receptions led the team, were No. 17 nationally and tied him for No. 4 on the all-time single-season school list ... His 53 receptions and 872 yards were both second on the team ... Earned second-team All-Pac 12 honors ... Played in 12 games with seven starts as a sophomore in 2014 ... Recorded 28 receptions for 540 yards (19.3 avg.) and four touchdowns ... His 540 receiving yards were second on the team ... Led the team and ranked No. 15 nationally with a 19.3 yards per catch average ... Earned honorable mention All-Pac 12 honors ... Played 13 games with four starts as a true freshman in 2013 ... Recorded 16 receptions for 214 yards (13.4 avg.) and three touchdowns ... His three touchdowns tied a school single-season mark for true freshmen ... Earned honorable mention All-Pac 12 honors.

#### **PERSONAL**

Attended Mater Dei High School in Santa Ana, Calif. ... Played wide receiver and linebacker in high school ... Recorded 58 receptions for 1,025 yards (17.7 avg.) and 17 touchdowns as a senior ... Added 42 tackles, 10 sacks and three interceptions on defense ... Served as team captain ... Earned All-American honors ... Named the area's Offensive Player of the Year ... Last name is pronounced DOO-art-ee ... Born March 30, 1995.

# THOMAS DUARTE'S NFL REGULAR SEASON STATISTICS

					RECEIVING						RU	SHING		
'	YEAR	TEAM	GP	GS	NO.	YDS.	AVG.	LG	TD	ATT.	YDS.	AVG.	LG	TD
-	2016	Miami	1	0	0	0	0.0	0	0	0	0	0.0	-	0



# 9 // QB DAVID FALES

HT: 6-2 // WT: 213 // BORN: 10/4/90 // COLLEGE: SAN JOSE STATE '14 ACQUIRED: FA, 2017 // NFL: THIRD SEASON // DOLPHINS: FIRST SEASON

# **PRO CAREER**

CAREER TRANSACTIONS: Signed by the Dolphins on April 5, 2017 ... Signed by Chicago off Baltimore's practice squad on Nov. 23, 2016 ... Signed to Baltimore's practice squad on Nov. 19, 2016 ... Released from Baltimore's practice squad on Nov. 16, 2016 ... Signed to Baltimore's practice squad on Nov. 10, 2016 ... Released from Baltimore's practice squad on Nov. 8, 2016 ... Signed to Baltimore's practice squad on Sept. 6, 2016 ... Waived by Chicago on Sept. 3, 2016 ... Activated from Chicago's practice squad on Nov. 23, 2015 ... Signed to Chicago's practice squad on Oct. 14, 2015 ... Waived by Chicago on Oct. 13, 2015 ... Activated from Chicago's practice squad on Sept. 22, 2015 ... Signed to Chicago's practice squad on Sept. 17, 2015 ... Waived by Chicago on Sept. 15, 2015 ... Activated from Chicago's practice squad on Dec. 13, 2014 ... Signed to Chicago's practice squad on Sept. 15, 2014 ... Waived by Chicago on Sept. 15, 2014 ... Signed to Chicago's practice squad on Sept. 15, 2014 ... Waived by Chicago on Sept. 13, 2014 ... Originally a sixth-round selection (183rd overall) by Chicago in the 2014 NFL draft.

**2016** (Bears/Ravens) - Played one game for Chicago ... Did not play five games for Chicago ... Spent the majority of the season on Baltimore's practice squad ... Went through the offseason program and training camp with Chicago before he was waived on Sept. 3 ... Finished 2-of-5 (40.0 pct.) for 22 yards with no touchdowns and no interceptions ... Added one rush for 0 yards ... Made his NFL debut at Minnesota (1/1/17) where he went 2-of-5 (40.0 pct.) for 22 yards.

**2015** (Bears) - Did not play seven games ... Inactive for three contests ... Spent the remainder of the season on Chicago's practice squad ... Also participated in offseason activities and training camp with Chicago.

**2014** (Bears) - Did not play one game ... Inactive for three contests ... Spent the remainder of the season on Chicago's practice squad ... Also participated in offseason activities and training camp with Chicago.

# **COLLEGE**

Two-year starter at San Jose State (2012-13) ... Started all 25 games ... Finished with career totals of 639-of-938 (68.1 pct.) for 8,382 yards, 66 touchdowns and 22 interceptions for a passer efficiency of 161.7 ... Added 90 carries for -132 yards (-1.5 avg.) and two touchdowns ... Finished his collegiate career holding 25 school records and sharing three others ... Also finished his career holding two Mountain West Conference records and sharing one other ... Became first quarterback in school history to surpass 4,000 passing yards in consecutive seasons ... Started all 12 games as a senior in 2013 ... Finished 312-of-487 (64.1 pct.) for 4,189 yards, 33 touchdowns and 13 interceptions for a passer efficiency of 153.4 ... Added 48 carries for 7 yards (0.2 avg.) and two touchdowns ... Set eight career, six season and four single-game school records ... Set a conference record for surpassing 300 passing yards in five straight games ... Started all 13 games ... Finished 327-of-451 (72.5 pct.) for 4,193 yards, 33 touchdowns and nine interceptions for a passer efficiency of 170.8 ... Added 42 carries for -139 yards (-3.3 avg.) and no touchdowns ... Set seven single-season school passing records

... His 72.5 completion percentage led FBS ... Earned second-team All-Western Athletic Conference honors ... Named All-American honorable mention ... Transferred to San Jose State from Monterey Peninsula College after the 2011 season ... Completed 61.8 percent of his passes for 4,635 yards and 37 touchdowns at Monterey Peninsula College ... Led his team to a 2011 Coast Conference co-championship and a berth in the Sierra Central Credit Union Bowl ... Ranked among the state's top 10 in completions, completion percentage, passing yards, touchdown passes and passing efficiency as a sophomore in 2011 ... Transferred to Monterey Peninsula College from Nevada following the 2009 season ... Redshirted in 2009 ... Majored in psychology.

#### **PERSONAL**

Attended Palma High School in Salinas, California ... Completed 220-of-319 passes (69.0 pct.) for 3,267 yards, 31 touchdowns and six interceptions during his final two seasons ... Earned all-league honors twice ... Named the Tri-County League Most Valuable Offensive Player as a senior in 2008 ... Last name rhymes with NAILS ... Born on Oct. 4, 1990.

# DAVID FALES' NFL REGULAR SEASON PASSING STATISTICS

							YDS					YDS	
YEAR TEAM	GP	GS	ATT.	CMP.	PCT.	YDS	ATT.	TD	INT.	LG	SK	LST	RATE
2016 Chicago	1	0	5	2	40.0	22	4.4	0	0	0	1	5	53.8

# DAVID FALES' NFL REGULAR SEASON RUSHING STATISTICS

YEAR	TEAM	NO.	YDS.	AVG.	LG	TD
2016	Chicago	1	0	0.0	0	0



# 80 // TE ANTHONY FASANO

HT: 6-4 // WT: 258 // BORN: 4/20/84 // COLLEGE: NOTRE DAME '06 ACQUIRED: UFA, 2017 (TEN.) // NFL: 12TH SEASON // DOLPHINS: SIXTH SEASON

# **PRO CAREER**

**CAREER TRANSACTIONS:** Signed by the Dolphins as an unrestricted free agent from Tennessee on March 9, 2017 ... Signed by Tennessee on March 13, 2015 ... Released by Kansas City on Feb. 26, 2015 ... Signed by Kansas City as an unrestricted free agent from the Dolphins on March 13, 2013 ... Acquired by the Dolphins in a trade from Dallas on April 26, 2008 ... Originally a second-round selection (53rd overall) by Dallas in the 2006 NFL draft.

**2016** (Titans) - Played in all 16 games with 10 starts ... Recorded eight receptions for 83 yards (10.4 avg.) and two touchdowns ... Added one miscellaneous fumble recovery ... Led the team in receptions and receiving yards once ... Totaled one reception for a 15-yard touchdown vs. Cleveland (10/16) ... The reception from QB Marcus Mariota gave Tennessee a two-score lead in the fourth quarter ... Caught a 10-yard pass for a first down vs. Indianapolis (10/23) ... It was the third straight game he caught a pass for a first down ... Recorded one reception for a 9-yard touchdown vs. Green Bay (11/13) ... The score came near the end of the first quarter and extended Tennessee's lead to 21-0 ...

ALL-TIME DOLPHINS TIGHT END LEADERS: In his five seasons with the Dolphins (2008-12), Fasano has totaled 177 receptions for 2,104 yards (11.9 avg.) and 23 touchdowns ... His totals rank among the all-time Dolphins tight end leaders as his 177 receptions and 2,104 yards are third and his 23 touchdowns are tied for second:

ALL-TIME DOLPHINS TIGHT ENDS LEADERS											
RECEP	TIONS		RECEIVI	NG YARD	RECEIVING TDs						
PLAYER	YEARS	NO	PLAYER	YEARS	YDS	PLAYER	YEARS	TDs			
R. McMichael	2002-06	283	R. McMichael	2002-06	3,096	B. Hardy	1978-89	25			
B. Hardy	1978-89	256	B. Hardy	1978-89	2,455	A. FASANO	2008-12	23			
A. FASANO	2008-12	177	A. FASANO	2008-12	2,104	J. Mandich	1970-77	23			
C. Clay	2011-14	161	K. Jackson	1992-94	1,880	K. Jackson	1992-94	18			
K. Jackson	1992-94	146	C. Clay	2011-14	1,809	R. McMichael	2002-06	18			

**2015** (Titans) - Played in all 16 games with 11 starts ... Recorded 26 receptions for 289 yards (11.1 avg.) and two touchdowns ... Added one miscellaneous tackle ... Made his Titans debut with one reception for 18 yards in the season-opening win at Tampa Bay (9/13) ... Totaled a season-high five receptions for 84 yards (16.8 avg.) and one touchdown at Cleveland (9/20) ... All five receptions converted first downs, including a season-long 33-yard catch ... Caught three passes for 33 yards (11.0 avg.) and one touchdown at New Orleans (11/8) ... His 5-yard touchdown reception from QB Marcus Mariota in overtime won the game ... Posted three receptions for 21 yards (7.0 avg.) at New England (12/20).

**2014 (Chiefs)** - Played in 15 games with 13 starts ... Inactive for one game ... Recorded 25 receptions for 226 yards (9.0 avg.) and four touchdowns ... Added one miscellaneous tackle ... Totaled three receptions for 29 yards (9.7 avg.) and one touchdown in the season opener vs. Tennessee (9/7) ... All three receptions were for first downs ... Caught three passes for a season-high 39 yards (13.0 avg.) at Denver (9/14) ... Recorded four receptions for 32 yards (8.0 avg.) at San Francisco (10/5) ... Made three catches for 24 yards (8.0 avg.) and one touchdown vs. N.Y. Jets (11/2) ... Totaled two receptions for 30 yards (15.0) and one touchdown at Oakland (11/20) ... Caught one pass for a 20-yard touchdown vs. Denver (11/30).

**2013** (Chiefs) - Started nine games ... Inactive for six games ... Did not play one game ... Recorded 23 receptions for 200 yards (8.7 avg.) and three touchdowns ... Made his Chiefs debut with two receptions for 8 yards (4.0 avg.) at Jacksonville (9/8) ... Recorded four receptions for 27 yards (6.8 avg.) vs. Houston (10/20) ... Totaled four receptions for 37 yards (9.3 avg.) and one touchdown at Denver (11/17) ... Posted four receptions for 21 yards (5.3 avg.) and one touchdown vs. San Diego (11/24) ... Recorded three receptions for 28 yards (9.3 avg.) and one touchdown vs. Denver (12/1) ...

POSTSEASON: Started the AFC Wild Card game at Indianapolis (1/4/14) ... Recorded two receptions for 6 yards (3.0 avg.), including one first down.

**2012** (Dolphins) - Started all 16 games ... Recorded 41 receptions for 332 yards (8.1 avg.) and five touchdowns ... Added three miscellaneous tackles ... Caught two passes for 19 yards (9.5 avg.) vs. Oakland (9/16) ... His 14-yard touchdown reception in the fourth quarter was the first touchdown pass of QB Ryan Tannehill's career ... Totaled five receptions for 47 yards (9.4 avg.) vs. N.Y. Jets (9/23) ... Posted four catches for 33 yards (8.3 avg.) and a touchdown vs. St. Louis (10/14) ... Caught a 1-yard touchdown from QB Ryan Tannehill to extend Miami's lead to two scores in the third quarter ... Recorded a season-high six receptions for 56 yards (9.3 avg.) and a touchdown vs. Jacksonville (12/16).

**2011 (Dolphins)** - Started 15 games ... Inactive for one game ... Recorded 32 receptions for 451 yards (14.1 avg.) and five touchdowns ... Added three miscellaneous tackles ... Led the Dolphins in receptions once and in reception yardage twice in 2011 ... Had five catches for 82 yards (16.4 avg.) vs. New England (9/12), with three 20-plus yard receptions (25, 22, and 21 yards) ... Had two catches for 22 yards (11.0 avg.) and one touchdown, coming on a 16-yard pass from QB Matt Moore vs. Denver (10/23) ... Had two catches for 38 yards (11/6) and two touchdowns at Kansas City (11/6) ... His TD receptions came on scoring passes of 3 yards and 35 yards from QB Matt Moore ... It was the second time in his career he caught two touchdown passes in a game, along with his two TD catches on Dec. 21, 2008 at Kansas City ... Posted three catches for 60 yards (20.0 avg.) vs. Washington (11/13), including a 28-yard reception ... Had two catches

for 8 yards (4.0 avg.) and one touchdown vs. Buffalo (11/20), coming on a one-yard reception from QB Matt Moore ... Tied for the team lead with four receptions and led the Dolphins with 66 receiving yards (16.5 avg.) vs. Oakland (12/4) ... Led the team with three catches for 56 yards (18.7 avg.) vs. Philadelphia (12/11) ... Had two catches for 28 yards (14.0 avg.) and one touchdown at Buffalo (12/18), coming on a 22-yard pass from QB Matt Moore.

**2010** (**Dolphins**) - Started 15 games ... Inactive for one game ... Recorded 39 receptions for 528 yards (13.5 avg.) and four touchdowns ... Added two miscellaneous tackles ... His four touchdown receptions were fourth on the team ... Led the Dolphins in receptions and receiving yards twice during the season ... Caught two passes for 14 yards (7.0 avg.) and a touchdown, coming on a 3-yard pass from QB Chad Henne, vs. N.Y. Jets (9/26) ... Grabbed five catches for 67 yards (10/4) vs. New England (10/4) ... Had one catch, a 22-yard touchdown grab from QB Chad Henne, at Green Bay (10/17) ... The catch came with 5:20 left in regulation to give the Dolphins a 20-13 lead in a game they would go on to win 23-20 in overtime ... Recorded three catches for 49 yards (16.3 avg.) vs. Pittsburgh (10/24) ... Tied for the team lead with five catches and led the team with 107 receiving yards (21.4 avg.) and a touchdown vs. Tennessee (11/14) ... The touchdown came on a 9-yard pass from QB Tyler Thigpen ... His 107 receiving yards was his first career 100-yard receiving game ... Had four catches for 41 yards (10.3 avg.) and a touchdown, coming on an 11-yard pass from QB Chad Henne, vs. Cleveland (12/5) ...

AMONG DOLPHINS TIGHT ENDS ALL-TIME SINGLE-GAME RECEIVING LEADERS: When Fasano posted 107 receiving yards vs. Tennessee (11/14) it was the first time a Dolphins tight end had 100-plus receiving yards in a game since Oct. 19, 2003, when Randy McMichael had 102 yards on eight catches (12.8 avg.) vs. New England ... It marked the ninth time in team history that a Dolphins tight end had 100-or-more receiving yards in a game (TE Charles Clay did it twice since then) ... Overall, Fasano's 107 yards against the Titans is the fifth-highest regular season single-game yardage total and the sixth-highest overall (including playoffs) by a Dolphins tight end in team history:

MOST SINGLE-0	GAME REC	EIVING YARDS	BY A I	DOLPHIN	S TIGHT I	END			
PLAYER	DATE	OPPONENT	REC.	YARDS	LG	TD			
1. Ferrell Edmunds	11/27/88	at N.Y. Jets	2	117	80t	1			
2. Charles Clay	12/21/14	Minnesota	6	114	41	0			
3. Jim Jensen	11/6/88	at New England	12	110	17	0			
4. Charles Clay	9/15/13	at Indianapolis	5	109	67	0			
Keith Jackson	1/8/95*	at San Diego	8	109	31	2			
6. ANTHONY FASAN	O 11/14/10	TENNESSEE	5	107	31	1			
7. Larry Seiple	11/16/69	at Buffalo	8	106	25	0			
* Playoff game									

**2009** (Dolphins) - Started 14 games ... Inactive for two games ... Recorded 31 receptions for 339 yards (10.9 avg.) and two touchdowns ... Added three miscellaneous tackles ... Led the team in receptions twice and in reception yardage once during season ... Had a team-high four catches for 38 yards (9.5 avg.) and one touchdown vs. N.Y. Jets (10/12) ... His long catch in the contest, a 21-yard reception, came on a RB Ronnie Brown pass from the Wildcat formation ... Led the Dolphins in receptions and reception yardage with five catches for 74 yards (14.8 avg.) at Buffalo (11/29) ... Had five catches for 67 yards (13.4 avg.) vs. New England (12/6) ... Totaled four catches for 36 yards (9.0 avg.) and a touchdown, coming on a 2-yard reception from QB Chad Henne, at Tennessee (12/20) ... The score came on a fourthand-1 on the Tennessee 2-yard line with 1:34 left in the 4th quarter to tie the contest after the Dolphins had faced a 24-9 deficit earlier in the quarter ... Had two catches for 41 yards (20.5 avg.), including a 27-yard reception, vs. Pittsburgh (1/3/10).

**2008** (Dolphins) - Started all 16 games ... Recorded 34 catches for 454 yards (13.4 avg.) and a team-high seven touchdown receptions ... Added one kickoff return for 0 yards ... Led the team in receptions once and in receiving yardage twice ... Made his Dolphins debut in a starting role and led the team in both receptions and receiving yardage with eight catches for 84 yards (10.5 avg.) and a touchdown vs. N.Y. Jets (9/7) ... His first Dolphins touchdown came on a 5-yard pass from QB Chad Pennington ... Fasano's eight receptions tied for the third-highest single-game figure by a Dolphins tight end, behind only Jim Jensen's 12 catches at New England on Nov. 6, 1988 and Randy McMichael's nine catches vs. Cleveland on Dec. 26, 2004 ... In that contest against the Jets, Fasano combined with fellow tight end David Martin,

who recorded four catches for 53 yards (13.3 avg.) and one touchdown, for a total of 12 catches for 137 yards (11.4 avg.) and two touchdowns ... The 12 receptions were the secondmost ever by a Dolphins tight end tandem, behind only the 14 combined of Jensen (12) and Ferrell Edmunds (2) at New England on Nov. 6, 1988 ... With Fasano and Martin each catching a touchdown pass, it was the first time two Dolphins tight ends caught at least one touchdown pass each in the same game since Oct. 29, 2005 at Buffalo, when McMichael and Will Heller each had a score ... Recorded three catches for a team-high 66 yards (22.0 avg.) and one touchdown at New England (9/21), with the touchdown coming on a 19-yard option pass from RB Ronnie Brown ... His touchdown catch from Brown was the first completion by a nonquarterback for the Dolphins since WR Marty Booker tossed a 48-yard completion to WR Chris Chambers vs. St. Louis on Oct. 24, 2004 ... It was the first touchdown pass by a nonquarterback for the Dolphins since RB Terry Kirby tossed a 31-yard TD pass to WR Irving Fryar at New England on Sept. 19, 1995 ... Hauled in two catches for 17 yards (8.5 avg.) and one touchdown vs. Buffalo (10/26) ... His touchdown came on a 2-yard grab from QB Chad Pennington ... Continued to be a reliable receiver as he had three catches for 36 yards (12.0 avg.), including a 20-yard touchdown pass, at Buffalo in Toronto (12/7) ... Recorded three catches for 47 yards (15.7 avg.) and two touchdown receptions, coming on two 14-yard passes from QB Chad Pennington, at Kansas City (12/21) ... It was the first time a Dolphins tight end had two touchdown catches in the same game since Oct. 14, 2007 when David Martin had scores of 14 and 4 yards ... Overall, Fasano became the eighth Dolphins tight end to have two touchdown catches in a game, a feat which, at the time, had happened 12 times in the regular season and 16 times overall, including playoffs ... With TE David Martin also catching a touchdown pass in the Chiefs game, it was the third time two Dolphins tight ends caught at least one touchdown pass each in the same game in 2008 ... Had three catches for 39 yards (13.0 avg.) and one touchdown at N.Y. Jets (12/28), as the Dolphins captured the AFĆ East Division title ... His touchdown reception, coming on a 20-yard pass from QB Chad Pennington, was Fasano's seventh of the year, tying Keith Jackson (1994) for the team record for most touchdown catches by a Dolphins tight end in a season ...

POSTSEASON: Started but did not record a reception vs. Baltimore (1/4/09) in the AFC Wild Card game ...

AMONG DOLPHINS TIGHT ENDS: Fasano caught eight passes for 84 yards (10.5 avg.) and a touchdown in his Dolphins debut vs. N.Y. Jets (9/7) ... His eight receptions tied for the third-highest single-game figure by a Dolphins tight end, behind only Jim Jensen's 12 catches at New England on Nov. 6, 1988 and Randy McMichael's nine catches vs. Cleveland on Dec. 26, 2004:

PLAYER	OPPONENT	DATE	RECEPTIONS
1. Jim Jensen	at New England	11/6/88	12
2. Randy McMichael	Cleveland	12/26/04	9
3. ANTHONY FASANO	N.Y. JETS	9/7/08	8
Randy McMichael	at N.Y. Jets	10/15/06	8
Randy McMichael	at N.Y. Jets	9/18/05	8
Randy McMichael	Tennessee	9/11/04	8
Randy McMichael	New England	10/19/03	8
Keith Jackson	at San Diego	1/8/95*	8
Andre Tillman	at New England	10/22/78	8
Larry Seiple	at Buffalo	12/16/69	8

With seven touchdown receptions in 2008, Fasano is tied for the highest single-season total of touchdown catches by a tight end in Dolphins history, along with Keith Jackson, who had seven touchdown catches in 1994:

MOST SINGLE-SEASON	I TD CATCHES BY A	DOLPHINS TIGHT END
PLAYER	YEAR	TD RECEPTIONS
1. ANTHONY FASANO	2008	7
Keith Jackson	1994	7
3. Charles Clay	2013	6
Keith Jackson	1993	6
Jim Mandich	1974	6

In addition, with Fasano's seven scoring catches, along with three by David Martin and one by Joey Haynos, the 11 total touchdown receptions the trio accounted for is tied for the highest total of touchdown receptions by Dolphins tight ends in a single season:

### MOST SINGLE-SEASON TD CATCHES BY DOLPHINS TIGHT ENDS

YEAR	PLAYER	TD RECEPTIONS
1. 2008	ANTHONY FASANO (7), DAVID MARTIN (3), JOEY HAYNOS	(1) 11
1985	Bruce Hardy (4), Joe Rose (4), Don Johnson (3)	11
3. 1984	Bruce Hardy (5), Don Johnson (3), Joe Rose (2)	10

Fasano (454 yards), Martin (450) and Joey Haynos (22) combined for 926 total receiving yards on the year, accounting for the highest total of receiving yards by Dolphins tight ends in a single season:

MOST	SINGLE-SEASON RECEIVING YARDS BY DOLPHINS TIGHT	ENDS
YEAR	PLAYER	YARDS
1. 2008	ANTHONY FASANO (454), DAVID MARTIN (450), JOEY HAYNOS (22)	926
2. 2014	Charles Clay (605), Dion Sims (284), Gator Hoskins (21)	910
3. 2004	Randy McMichael (791), Donald Lee (110)	901
4. 1984	Don Johnson (426), Bruce Hardy (257), Joe Rose (195)	878

**2007** (Cowboys) - Played in all 16 games with six starts ... Recorded 14 receptions for 143 yards (10.2 avg.) and a touchdown ... Added one special teams tackle and one miscellaneous stop ... Of his 14 catches on the year, six were good for a first down ... Accounted for a season-long 26-yard reception vs. New England (10/14) ... Tied that season long vs. Green Bay (11/29), as his 26-yard reception was good for his first career touchdown as the Cowboys went on to a 37-27 victory over the Packers ... Had a season-high three receptions for 15 yards (5.0 avg.) in the season finale at Washington (12/30) ...

POSTSEASON: Started the NFC Divisional game vs. N.Y. Giants (1/13/08) ... Caught one pass for 5 yards.

**2006** (Cowboys) - Played in all 16 games with five starts ... Recorded 14 receptions for 126 yards (9.0 avg.) ... Blocking proved key as RB Julius Jones rushed for 1,084 yards ... Started opener at Jacksonville (9/10), becoming just the third rookie tight end in Cowboys history to start in the opener ... In second career outing, vs. Washington (9/17), tallied his first NFL receptions with three catches for 39 yards (13.0 avg.) ... Also had three catches for 11 yards (3.7 avg.) at Carolina (10/29) ... Had a season-long 22-yard reception vs. Indianapolis (11/19) ...

POSTSEASON: Played but did not record any stats in the NFC Wild Card game at Seattle (1/6/07).

### **COLLEGE**

Four-year letterman at Notre Dame (2003-05) ... Played in 34 career games with 24 starts ... Recorded career totals of 92 receptions for 1,112 yards (12.1 avg.) and eight touchdowns ... His 92 receptions and 1,112 receiving yards both ranked No. 2 in school history among tight ends when he finished his collegiate career ... Had a reception in each of his final 20 collegiate appearances ... Started all 12 games as a senior in 2005 ... Recorded 47 receptions for 576 yards (12.3 avg.) and two touchdowns ... His 47 receptions were a career high ... Was a finalist for the John Mackey Award given annually to the nation's top tight end ... Played in 11 games with nine starts as a junior in 2004 ... Recorded 27 receptions for 367 yards (13.6 avg.) and four touchdowns ... Played in 11 games with three starts as a sophomore in 2003 ... Recorded 18 receptions for 169 yards (9.4 avg.) and two touchdowns ... Did not play as a freshman in 2002 ... Majored in marketing.

### **PERSONAL**

Attended Verona (N.J.) High School ... Was a four-year letterman in football as a tight end and linebacker ... Served as team captain his final two years ... As a senior, caught 78 passes for

1,460 yards (18.7 avg.) and a county-record 23 touchdowns as he helped the school to the state title among Group I schools ... Finished his career with a county-record 42 touchdown receptions ... Also lettered in basketball and was team captain his final two years ... Was a two-time all-state selection in track and won the New Jersey Group I state championship in the javelin in his first year competing in the event ... Played on the school's baseball team and in his first outing as a freshman pitcher, tossed a one-hitter ... Started the Anthony Fasano Foundation in 2007, which helps military families and less fortunate in his children in his home state of New Jersey ... Also founded Next Chapter Addiction Treatment facility in 2015 to help others fight addiction ... Has participated in the Miami Dolphins Foundation Kids Fishing Clinic and Fishing Tournament ... Shopped with a family in need selected by the Cooperative Feeding Program and shopped with children in need from local schools as part of the Kids and Fins Publix Shopping Spree ... Took part in the Miami Dolphins Touchdown For Life Blood Drive ... Participated in the Dolphins Foundation Rebuilding Together program to help refurbish a home of a military veteran ... Participated in the 2017 Fins Weekend Fishing Tournament ... Married to wife, Cary ... The couple has a daughter, Florence ... Born on April 20, 1984.

A۱	ANTHONY FASANO'S NFL REGULAR SEASON STATISTICS												
					REC	CEIVING			I	RU	SHING		
YEAR	TEAM	GP	GS	NO.	YDS.	AVG.	LG	TD	ATT.	YDS.	AVG.	LG	TD
2006	Dallas	16	5	14	126	9.0	22	0	0	0	0.0	-	0
2007	Dallas	16	6	14	143	10.2	26t	1	0	0	0.0	_	0
2008	Miami	16	16	34	454	13.4	24	7	0	0	0.0	_	0
2009	Miami	14	14	31	339	10.9	27	2	0	0	0.0	_	0
2010	Miami	15	15	39	528	13.5	31	4	0	0	0.0	_	0
2011	Miami	15	15	32	451	14.1	35t	5	0	0	0.0	_	0
2012	Miami	16	16	41	332	8.1	22	5	0	0	0.0	_	0
2013	Kansas City	9	9	23	200	8.7	20	3	0	0	0.0	_	0
2014	Kansas City	15	13	25	226	9.0	22	4	0	0	0.0	_	0
2015	Tennessee	16	11	26	289	11.1	33	2	0	0	0.0	_	0
2016	Tennessee	16	10	8	83	10.4	17	2	0	0	0.0	_	0
NFL T	OTALS	164	130	287	3,171	11.0	35t	35	0	0	0.0	-	0

ANTHONY FASANO'S NFL PLAYOFF STATISTICS													
					REC	EIVING				RU	SHING		
YEAR	TEAM	GP	GS	NO.	YDS.	AVG.	LG	TD	ATT.	YDS.	AVG.	LG	TD
2006	Dallas	1	0	0	0	0.0	_	0	0	0	0.0	-	0
2007	Dallas	1	1	1	5	5.0	5	0	0	0	0.0	_	0
2008	Miami	1	1	0	0	0.0	_	0	0	0	0.0	_	0
2013	Kansas City	1	1	2	6	3.0	5	0	0	0	0.0	_	0
PLAYOFF TOTALS 4 3 3 11 3.7 5 0 0 0 0.0 -									0				

### ADDITIONAL STATS

Special Teams Tackles: (Dallas) 1 in 2007.

Miscellaneous Tackles: (Dallas) 1 in 2007, (Miami) 3 in 2009, 2 in 2010, 3 in 2011, 3 in 2012, (Kansas

City) 1 in 2014, (Tennessee) 1 in 2015 for total of 14.

Miscellaneous Fumble Recoveries: (Miami) 1 in 2011, (Kansas City) 1 in 2013, (Tennessee) 1 in 2016 for total of 3.

Kickoff Returns: (Miami) 1 for 0 yards in 2008.

### SINGLE-GAME HIGHS

Receptions: 8 vs. N.Y. Jets, 9/7/08

6 vs. Jacksonville, 12/16/12

5 8 times (last: at Cleveland, 9/20/15)

Receiving Yards: 104 vs. Tennessee, 11/14/10

84 vs. N.Y. Jets, 9/7/08

84 at Cleveland, 9/20/1582 vs. New England, 9/12/11

74 at Buffalo, 11/29/09

Longest Receptions: 35t at Kansas City, 11/6/11

33 at Cleveland, 9/20/15

31 vs. Tennessee, 11/14/10

28 at N.Y. Jets, 12/12/10 28 vs. Washington, 11/13/11

**TD Receptions:** 2 at Kansas City, 12/21/08

2 at Kansas City, 11/6/11

1 31 times (last: vs. Green Bay, 11/13/16)

### 100-YARD RECEIVING GAMES (1)

DATE	OPPONENT	ATT.	YDS.	AVG.	LG	TD
11/14/10	Tennessee	5	107	21.4	31	1

### 2006 GAME-BY-GAME STATISTICS (Dallas)

			RECEIVING			RUSHING						
DATE	OPPONENT	P/S	NO.	YDS.	LG	TD	ATT.	YDS.	LG	TD	W/L	SCORE
9/10	at Jacksonville	1/1	0	0	-	0	0	0	-	0	L	17-24
9/17	WASHINGTON	1/1	3	39	14	0	0	0	-	0	W	27-10
10/1	at Tennessee	1/1	0	0	-	0	0	0	-	0	W	45-14
10/8	at Philadelphia	1/0	0	0	-	0	0	0	-	0	L	24-38
10/15	HOUSTON	1/0	0	0	-	0	0	0	-	0	W	34-6
10/23	N.Y. GIANTS	1/0	2	16	9	0	0	0	-	0	L	22-36
10/29	at Carolina	1/0	3	11	5	0	0	0	-	0	W	35-14
11/5	at Washington	1/1	2	16	11	0	0	0	-	0	L	19-22
11/12	at Arizona	1/0	0	0	-	0	0	0	-	0	W	27-10
11/19	INDIANAPOLIS	1/0	1	22	22	0	0	0	-	0	W	21-14
11/23	TAMPA BAY	1/0	1	9	9	0	0	0	-	0	W	38-10
12/3	at N.Y. Giants	1/1	0	0	-	0	0	0	-	0	W	23-20
12/10	<b>NEW ORLEANS</b>	1/0	0	0	-	0	0	0	-	0	L	17-42
12/16	at Atlanta	1/0	0	0	-	0	0	0	-	0	W	38-28
12/25	PHILADELPHIA	1/0	2	13	7	0	0	0	-	0	L	7-23
12/31	DETROIT	1/0	0	0	-	0	0	0	-	0	L	31-39
1/6/07	at Seattle#	1/0	0	0	-	0	0	0	-	0	L	20-21
2006	TOTALS	16/5	14	126	22	0	0	0	-	0		
PLAYC	OFF TOTALS	1/0	0	0	-	0	0	0	-	0		

### 2007 GAME-BY-GAME STATISTICS (Dallas)

			RECEIVING			RUSHING						
DATE	OPPONENT	P/S	NO.	YDS.	LG	TD	ATT.	YDS.	LG	TD	W/L	SCORE
9/9	N.Y. GIANTS	1/0	0	0	-	0	0	0	-	0	W	45-35
9/16	at Miami	1/0	1	12	12	0	0	0	-	0	W	37-20
9/23	at Chicago	1/0	1	3	3	0	0	0	-	0	W	34-10
9/30	ST. LOUIS	1/1	1	14	14	0	0	0	-	0	W	35-7
10/8	at Buffalo	1/0	1	2	2	0	0	0	-	0	W	25-24
10/14	NEW ENGLAND	1/1	1	26	26	0	0	0	-	0	L	27-48
10/21	MINNESOTA	1/0	2	14	10	0	0	0	-	0	W	24-14
11/4	at Philadelphia	1/1	0	0	-	0	0	0	-	0	W	38-17
11/11	at N.Y. Giants	1/1	1	9	9	0	0	0	-	0	W	31-20
11/18	WASHINGTON	1/0	0	0	-	0	0	0	-	0	W	28-23
11/22	N.Y. JETS	1/0	0	0	-	0	0	0	-	0	W	34-3
11/29	GREEN BAY	1/0	1	26	26t	1	0	0	-	0	W	37-27
12/9	at Detroit	1/0	0	0	-	0	0	0	-	0	W	28-27
12/16	PHILADELPHIA	1/0	1	10	10	0	0	0	-	0	L	6-10
12/22	at Carolina	1/1	1	12	12	0	0	0	-	0	W	20-13
	at Washington	1/1	3	15	9	0	0	0	-	0	L	6-27
1/13/08	N.Y. GIANTS#	1/1	1	5	5	0	0	0	-	0	L	17-21
	TOTALS	16/6	14	143	26t	1	0	0	-	0		
PLAYC	FF TOTALS	1/1	1	5	5	0	0	0	-	0		

### 2008 GAME-BY-GAME STATISTICS (Miami)

			RECEIVING				RUSHING					
DATE	OPPONENT	P/S	NO.	YDS.	LG	TD	ATT.	YDS.	LG	TD	W/L	SCORE
9/7	N.Y. JETS	1/1	8	84	17	1	0	0	-	0	L	14-20
9/14	at Arizona	1/1	0	0	-	0	0	0	-	0	L	10-31
9/21	at New England	1/1	3	66	24	1	0	0	-	0	W	38-13
10/5	SAN DIEGO	1/1	3	47	20	0	0	0	-	0	W	17-10
10/12	at Houston	1/1	1	12	12	0	0	0	-	0	L	28-29
10/19	BALTIMORE	1/1	2	25	16	0	0	0	-	0	L	13-27
10/26	BUFFALO	1/1	2	17	15	1	0	0	-	0	W	25-16
11/2	at Denver	1/1	2	37	24	0	0	0	-	0	W	26-17
11/9	SEATTLE	1/1	1	17	17	0	0	0	-	0	W	21-19
11/16	OAKLAND	1/1	0	0	-	0	0	0	-	0	W	17-15
11/23	NEW ENGLAND	1/1	0	0	-	0	0	0	-	0	L	28-48
11/30	at St. Louis	1/1	1	7	7	0	0	0	-	0	W	16-12
12/7	at Buffalo	1/1	3	36	20t	1	0	0	-	0	W	16-3
12/14	SAN FRANCISCO	) 1/1	2	20	12	0	0	0	-	0	W	14-9
12/21	at Kansas City	1/1	3	47	19	2	0	0	-	0	W	38-31
12/28	at N.Y. Jets	1/1	3	39	20t	1	0	0	-	0	W	24-17
1/4/09	BALTIMORE#	1/1	0	0	-	0	0	0	-	0	L	9-27
2008 1	TOTALS	16/16	34	454	24	7	0	0	-	0		
PLAYC	FF TOTALS	1/1	0	0	_	0	0	0	-	0		

### 2009 GAME-BY-GAME STATISTICS (Miami)

			RECEIVING				RUSHING				I	
DATE	<b>OPPONENT</b>	P/S	NO.	YDS.	LG	TD	ATT.	YDS.	LG	TD	W/L	SCORE
9/13	at Atlanta	1/1	2	10	10	0	0	0	-	0	L	7-19
9/21	INDIANAPOLIS	1/1	1	1	1	0	0	0	-	0	L	23-27
9/27	at San Diego	1/1	0	0	-	0	0	0	-	0	L	13-23
10/4	BUFFALO	1/1	1	7	7	0	0	0	-	0	W	38-10
10/12	N.Y. JETS	1/1	4	38	21	1	0	0	-	0	W	31-27
10/25	<b>NEW ORLEANS</b>	1/1	3	21	14	0	0	0	-	0	L	34-46
11/1	at N.Y. Jets	1/1	2	16	10	0	0	0	-	0	W	30-25
11/8	at New England	1/1	1	20	20	0	0	0	-	0	L	17-27
11/15	TAMPA BAY		١N	IACTIVI	E							
11/19	at Carolina		١N	IACTIVI	E							
11/29	at Buffalo	1/1	5	74	18	0	0	0	-	0	L	14-31
12/6	NEW ENGLAND	1/1	5	67	19	0	0	0	-	0	W	22-21
12/13	at Jacksonville	1/1	0	0	-	0	0	0	-	0	W	14-10
12/20	at Tennessee	1/1	4	36	18	1	0	0	-	0	L	24-27
12/27	HOUSTON	1/1	1	8	8	0	0	0	-	0	L	20-27
	PITTSBURGH	1/1	2	41	27	0	0	0	-	0	L	24-30
2009 1	TOTALS	14/14	31	339	27	2	0	0	-	0		

### 2010 GAME-BY-GAME STATISTICS (Miami)

			RECEIVING			RUSHING						
DATE	OPPONENT	P/S	NO.	YDS.	LG	TD	ATT.	YDS.	LG	TD	W/L	SCORE
9/12	at Buffalo	1/1	3	46	21	0	0	0	-	0	W	15-10
9/19	at Minnesota	1/1	0	0	-	0	0	0	-	0	W	14-10
9/26	N.Y. JETS	1/1	2	14	11	1	0	0	-	0	L	23-31
10/4	<b>NEW ENGLAND</b>	1/1	5	67	21	0	0	0	-	0	L	14-41
10/17	at Green Bay	1/1	1	22	22t	1	0	0	-	0	W	23-20
10/24	PITTSBURGH	1/1	3	49	22	0	0	0	-	0	L	22-23
10/31	at Cincinnati	1/1	3	36	15	0	0	0	-	0	W	22-14
11/7	at Baltimore	1/1	3	26	11	0	0	0	-	0	L	10-26
11/1	TENNESSEE	1/1	5	107	31	1	0	0	-	0	W	29-17
11/18	CHICAGO	1/1	1	16	16	0	0	0	-	0	L	0-16
11/28	at Oakland	1/1	2	10	6	0	0	0	-	0	W	33-17
12/5	CLEVELAND	1/1	4	41	14	1	0	0	-	0	L	10-13
12/12	at N.Y. Jets	1/1	2	33	28	0	0	0	-	0	W	10-6
12/19	BUFFALO	1/1	3	30	16	0	0	0	-	0	L	14-17
12/26	DETROIT	1/1	2	31	20	0	0	0	-	0	L	27-34
1/2/11	at New England		IN	IACTIV	Ξ							
2010	TOTALS	15/15	39	528	31	4	0	0	-	0		

### 2011 GAME-BY-GAME STATISTICS (Miami)

			RECEIVING		RUSHING				l			
DATE	OPPONENT	P/S	NO.	YDS.	LG	TD	ATT.	YDS.	LG	TD	W/L	SCORE
9/12	NEW ENGLAND	1/1	5	82	25	0	0	0	-	0	L	24-38
9/18	HOUSTON	1/1	0	0	-	0	0	0	-	0	L	13-23
9/25	at Cleveland	1/1	1	26	26	0	0	0	-	0	L	16-17
10/2	at San Diego	1/1	1	9	9	0	0	0	-	0	L	16-26
10/17	at N.Y. Jets	1/1	1	13	13	0	0	0	-	0	L	6-24
10/23	DENVER	1/1	2	22	16t	1	0	0	-	0	L	15-18
10/30	at N.Y. Giants	1/1	0	0	-	0	0	0	-	0	L	17-20
11/6	at Kansas City	1/1	2	38	35t	2	0	0	-	0	W	31-3
11/13	WASHINGTON	1/1	3	60	28	0	0	0	-	0	W	20-9
11/20	BUFFALO	1/1	2	8	7	1	0	0	-	0	W	35-8
11/24	at Dallas	1/1	2	32	19	0	0	0	-	0	L	19-20
12/4	OAKLAND	1/1	4	66	26	0	0	0	-	0	W	34-14
12/11	PHILADELPHIA	1/1	3	56	25	0	0	0	-	0	L	10-26
12/18	at Buffalo	1/1	2	28	22t	1	0	0	-	0	W	30-23
12/24 at New England			١N	IACTIVI	E							
1/1/12	1/1/12 N.Y. JETS 1/1		4	11	4	0	0	0	-	0	W	19-17
2011	2011 TOTALS 15		32	451	35t	5	0	0	-	0		

### 2012 GAME-BY-GAME STATISTICS (Miami)

			RECEIVING				RUSH	ING				
DATE	OPPONENT	P/S	NO.	YDS.	LG	TD	ATT.	YDS.	LG	TD	W/L	SCORE
9/9	at Houston	1/1	3	19	12	0	0	0	-	0	L	10-30
9/16	OAKLAND	1/1	2	19	14t	1	0	0	-	0	W	35-13
9/23	N.Y. JETS	1/1	5	47	17	0	0	0	-	0	L	20-23
9/30	at Arizona	1/1	5	30	8	0	0	0	-	0	L	21-24
10/7	at Cincinnati	1/1	3	28	13	0	0	0	-	0	W	17-13
10/14	ST. LOUIS	1/1	4	33	13	1	0	0	-	0	W	17-14
10/28	at N.Y. Jets	1/1	1	4	4t	1	0	0	-	0	W	30-9
11/4	at Indianapolis	1/1	1	8	8	0	0	0	-	0	L	20-23
11/11	TENNESSEE	1/1	1	4	4	0	0	0	-	0	L	3-37
11/15	at Buffalo	1/1	1	8	8	0	0	0	-	0	L	14-19
11/25	SEATTLE	1/1	1	10	10	0	0	0	-	0	W	24-21
12/2	NEW ENGLAND	1/1	1	14	14	0	0	0	-	0	L	16-23
12/9	at San Francisco	1/1	2	9	6	1	0	0	-	0	L	13-27
12/16	JACKSONVILLE	1/1	6	56	22	1	0	0	-	0	W	24-3
12/23	BUFFALO	1/1	2	12	7	0	0	0	-	0	W	24-10
12/30	at New England	1/1	3	31	13	0	0	0	-	0	L	0-28
		16/16	41	332	22	5	0	0	-	0		

### 2013 GAME-BY-GAME STATISTICS (Kansas City)

			RECEIVING					RUSH	ING			
DATE	OPPONENT	P/S	NO.	YDS.	LG	TD	ATT.	YDS.	LG	TD	W/L	SCORE
9/8	at Jacksonville	1/1	2	8	4	0	0	0	-	0	W	28-2
9/15	DALLAS	1/1	2	26	14	0	0	0	-	0	W	17-16
9/19	at Philadelphia		١N	IACTIVI	Ξ							
9/29	N.Y. GIANTS			IACTIVI								
10/6	at Tennessee		١N	IACTIVI	Ξ							
10/13	OAKLAND		١N	IACTIVI	Ξ							
10/20	HOUSTON	1/1	4	27	11	0	0	0	-	0	W	17-16
10/27	CLEVELAND	1/1	2	14	8	0	0	0	-	0	W	23-17
11/3	at Buffalo	1/1	1	20	20	0	0	0	-	0	W	23-13
11/17	at Denver	1/1	4	37	12	1	0	0	-	0	L	17-27
11/24	SAN DIEGO	1/1	4	21	16	1	0	0	-	0	L	38-41
12/1	DENVER	1/1	3	28	12t	1	0	0	-	0	L	28-35
12/8	at Washington			IACTIVI								
12/15	at Oakland		١N	IACTIVI								
12/22	INDIANAPOLIS	1/1	1	19	19	0	0	0	-	0	L	7-23
12/29	at San Diego			ID NOT								
1/4/14	at Indianapolis#	1/1	2	6	5	0	0	0	-	0	L	44-45
2013 1	TOTALS	23	200	20	3	0	0	-	0			
PLAYC	OFF TOTALS	1/1	2	6	5	0	0	0	-	0		

### 2014 GAME-BY-GAME STATISTICS (Kansas City)

			RECEIVING		RUSHING							
DATE	OPPONENT	P/S	NO.	YDS.	LG	TD	ATT.	YDS.	LG	TD	W/L	SCORE
9/7	TENNESSEE	1/1	3	29	18	1	0	0	-	0	L	10-26
9/14	at Denver	1/1	3	39	22	0	0	0	-	0	L	17-24
9/21	at Miami	1/1	2	23	13	0	0	0	-	0	W	34-15
9/29	<b>NEW ENGLAND</b>	1/1	0	0	-	0	0	0	-	0	W	41-14
10/5	at San Francisco	1/1	4	32	13	0	0	0	-	0	L	17-22
10/19	at San Diego	1/1	0	0	-	0	0	0	-	0	W	23-20
10/26	ST. LOUIS	1/1	4	19	7	0	0	0	-	0	W	34-7
11/2	N.Y. JETS	1/1	3	24	12	1	0	0	-	0	W	24-10
11/9	at Buffalo	1/1	1	7	7	0	0	0	-	0	W	17-13
11/16	SEATTLE		١N	IACTIVI	E							
11/20	at Oakland	1/0	2	30	19t	1	0	0	-	0	L	20-24
11/30	DENVER	1/1	1	20	20t	1	0	0	-	0	L	16-29
12/7	at Arizona	1/1	0	0	-	0	0	0	-	0	L	14-17
12/14	OAKLAND	1/1	1	2	2	0	0	0	-	0	W	31-13
12/21	at Pittsburgh	1/0	1	1	1	0	0	0	-	0	L	12-20
12/28	SAN DIEGO	1/1	0	0	-	0	0	0	-	0	W	19-7
		15/13	25	226	22	4	0	0	-	0		

### 2015 GAME-BY-GAME STATISTICS (Tennessee)

			RECEIVING		RUSHING							
DATE	OPPONENT	P/S	NO.	YDS.	LG	TD	ATT.	YDS.	LG	TD	W/L	SCORE
9/13	at Tampa Bay	1/0	1	18	18	0	0	0	-	0	W	42-14
9/20	at Cleveland	1/1	5	84	33	1	0	0	-	0	L	14-28
9/27	INDIANAPOLIS	1/0	1	26	26	0	0	0	-	0	L	33-35
10/11	BUFFALO	1/0	0	0	-	0	0	0	-	0	L	13-14
10/18	MIAMI	1/1	2	1	10	0	0	0	-	0	L	10-38
10/25	ATLANTA	1/0	3	21	8	0	0	0	-	0	L	7-10
11/1	at Houston	1/1	1	9	9	0	0	0	-	0	L	6-20
11/8	at New Orleans	1/1	3	33	23	1	0	0	-	0	W	34-28
11/15	CAROLINA	1/1	1	19	19	0	0	0	-	0	L	10-27
11/19	at Jacksonville	1/1	2	14	8	0	0	0	-	0	L	13-19
11/29	OAKLAND	1/1	2	22	17	0	0	0	-	0	L	21-24
12/6	JACKSONVILLE	1/1	0	0	-	0	0	0	-	0	W	42-39
12/13	at N.Y. Jets	1/0	0	0	-	0	0	0	-	0	L	8-30
12/20	at New England	1/1	3	21	8	0	0	0	-	0	L	16-33
12/27	HOUSTON	1/1	2	21	12	0	0	0	-	0	L	6-34
1/3/16	at Indianapolis	1/1	0	0	-	0	0	0	-	0	L	24-30
2015	TOTALS	16/11	26	289	33	2	0	0	-	0		

### 2016 GAME-BY-GAME STATISTICS (Tennessee)

			RECEIVING			RUSH	ING					
DATE	OPPONENT	P/S	NO.	YDS.	LG	TD	ATT.	YDS.	LG	TD	W/L	SCORE
9/11	MINNESOTA	1/0	0	0	-	0	0	0	-	0	L	16-25
9/18	at Detroit	1/1	1	1	1	0	0	0	-	0	W	16-15
9/25	OAKLAND	1/0	0	0	-	0	0	0	-	0	L	10-17
10/2	at Houston	1/0	0	0	-	0	0	0	-	0	L	20-27
10/9	at Miami	1/1	1	10	10	0	0	0	-	0	W	30-17
10/16	CLEVELAND	1/1	1	15	15t	1	0	0	-	0	W	28-26
10/23	INDIANAPOLIS	1/1	1	10	10	0	0	0	-	0	L	26-34
10/27	JACKSONVILLE	1/1	0	0	-	0	0	0	-	0	W	36-22
11/6	at San Diego	1/1	1	9	9	0	0	0	-	0	L	35-43
11/13	GREEN BAY	1/1	1	9	9t	1	0	0	-	0	W	47-25
11/20	at Indianapolis	1/0	0	0	-	0	0	0	-	0	L	17-24
11/27	at Chicago	1/1	0	0	-	0	0	0	-	0	W	27-21
12/11	DENVER	1/0	1	17	17	0	0	0	-	0	W	13-10
12/18	at Kansas City	1/1	0	0	-	0	0	0	-	0	W	19-17
12/24	at Jacksonville	1/0	1	12	12	0	0	0	-	0	L	17-38
1/1/17	HOUSTON	1/1	0	0	-	0	0	0	-	0	W	24-17
2016	TOTALS	16/10	8	83	17	2	0	0	-	0		
							•					

# Playoff game



# 78 // DE TERRENCE FEDE

HT: 6-4 // WT: 264 // BORN: 11/19/91 // COLLEGE: MARIST '14 ACQUIRED: D7, 2014 // NFL: FOURTH SEASON // DOLPHINS: FOURTH SEASON

### **PRO CAREER**

CAREER TRANSACTIONS: Originally a seventh-round selection (234th overall) of the Dolphins in the 2014 NFL draft.

**2016** (Dolphins) - Played in nine games ... Inactive for seven games ... Recorded 14 tackles (six solo) and one fumble recovery ... Registered a season-high four tackles (two solo) and one fumble recovery in the 26-23 win vs. Arizona (12/11) ... Recovered a QB Carson Palmer fumble at the Arizona 39-yard line ... It was Fede's first career fumble recovery ...

POSTSEASON: Recorded two tackles (one solo) in the AFC Wild Card game at Pittsburgh (1/8/17).

**2015** (Dolphins) - Played in 15 games ... Inactive vs. N.Y. Giants (12/14) ... Registered 16 tackles (nine solo) ... Recorded a season-high six tackles (four solo) in the season-opening victory at Washington (9/13) ... Played 15 defensive snaps and seven special teams snaps, adding two tackles (one solo) in the 38-10 victory at Tennessee (10/18) ... Totaled two tackles (one solo) in 44-26 victory vs. Houston (10/25) ... Registered one solo tackle in the 20-19 win at Philadelphia (11/15) ... Helped hold Philadelphia, who entered the game with the 10th ranked rushing attack in the NFL, to 83 yards on 35 carries (2.4 avg.).

**2014** (Dolphins) - Played in 11 games as a rookie ... Inactive for five games ... Recorded 10 tackles (eight solo) and one sack on defense ... Added a blocked punt and a kickoff return for 13 yards on special teams ... Made NFL debut at Oakland in London (9/28) and recorded one tackle ... Registered two solo tackles vs. Green Bay (10/12) ... Registered the first sack of his career, bringing down fellow rookie QB Blake Bortles for a loss of 4 yards at Jacksonville (10/26) ... Posted two tackles vs. San Diego (11/2) ... Blocked a punt in the end zone which resulted in a safety with 41 seconds remaining in regulation vs. Minnesota (12/21), giving Miami a two-point lead that would hold until the end of the game ... The Dolphins became the first team in NFL history to produce a go-ahead safety in the final minute of a fourth quarter ... Registered a kickoff return for 13 yards in the season finale vs. N.Y. Jets (12/28).

### COLLEGE

Four-year letterman (2009, 2011-13) and three-year starter at Marist ... Became the first player from his school to be selected in the NFL draft ... Played in 41 career games with 34 starts ... Recorded career totals of 215 tackles (91 solo), 47 tackles for loss, 12 passes defensed, three fumble recoveries and two forced fumbles ... Left with school's career sack record (30.5) ... Also blocked three field goals ... Started all 11 games as a senior in 2013 ... Named to the Walter Camp FCS All-America Team as well as first-team All-America selection by The Sports Network ... Finished sixth nationally in the voting for the Buck Buchanan Award, which is presented to the best defensive player in the FCS ... Named Pioneer Football League Defensive Player of the Year ... Recorded 59 tackles (30 solo), 18 tackles for loss and a forced fumble ... Set school's single-season record with 13 sacks ... Started all 11 games as a junior in 2012 ... Named first-team All-PFL ... Recorded 63 tackles (28 solo), one fumble recovery and a blocked field goal ... Led team with nine sacks and 12.5 tackles for loss ... Named PFL

Defensive Player of the Week after recording three sacks and a blocked field goal at Campbell ... Started all 11 games as a sophomore in 2011 ... Named second-team All-PFL ... Recorded 72 tackles (27 solo), a forced fumble, a fumble recovery, a blocked kick and two pass break-ups ... Led team with 8.5 sacks and 16 tackles for loss ... Did not play in 2010 ... Played in eight games with one start as a freshman in 2009 ... Recorded 21 tackles (six solo) and three passes defensed ... Majored in business and marketing.

### **PERSONAL**

Attended Nyack (N.Y.) High School ... Earned four letters in both football and basketball ... Named first-team all-state in football in addition to earning all-section, all-county and all-league honors ... Completed an NFL externship in the athletic department at the University of Maryland in 2016 ... In 2016, he participated in the Dolphins' Hurricane Matthew relief efforts by flying to Haiti to distribute food, water and hygienic kits to those affected by the storm ... Is of Haitian descent ... Participated in the 2017 Miami Dolphins Business Combine ... Last name is pronounced Fuh-DAY ... Born Nov. 19, 1991.

### TERRENCE FEDE'S NFL REGULAR SEASON STATISTICS **TACKLES** INTERCEPTIONS **FUMBLES** GP GS TOT SOLO ASST SK YDS NO YDS LG TD PD FF FR YDS YEAR TEAM 2014 Miami 11 10 2 1 0 5.0 9 7 0.0 0 0 - 0 0 0 0 0 2015 Miami 15 0 16 0.0 2016 Miami 9 0 14 6 8 0.0 0.0 0 0 0 0 0 0

17 1.0

5.0

0 0 0

0

TER	TERRENCE FEDE'S NFL PLAYOFF STATISTICS														
TACKLES INTERCEPTIONS FUMBLES												LES			
YEAR TEAM				SOLO											
2016 Miami	1	0	2	1	1	0.0	0.0	0	0	-	0	0	0	0	0

### **ADDITIONAL STATISTICS**

Kickoff Returns: 1 for 13 yards in 2014.

35

0

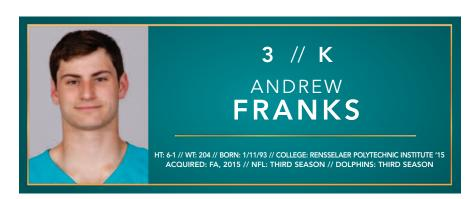
40

23

Safeties: 1 in 2014.

NFL TOTALS

Blocked Kicks: 1 blocked punt in 2014.



### **PRO CAREER**

CAREER TRANSACTIONS: Originally signed by the Dolphins as an undrafted college free agent on May 8, 2015.

2016 (Dolphins) - Played in all 16 games ... Led the team in scoring with a season-high 89 points, converting 16-of-21 (76.2 pct.) FGs and 41-of-42 (97.6 pct.) PATs ... Kicked a season-high 3-of-5 FGs and 3-of-3 PATs vs. Pittsburgh (10/16) ... His 12 points on the day were a season high ... Converted 1-of-1 FGs and 4-of-4 PATs in the 31-24 win at San Diego (11/13) ... Kicked a 27-yard field goal with 2:57 remaining in the fourth quarter to tie the game 24-24 ... Made a 21-yard field goal on the final play of the game to give Miami the 26-23 victory vs. Arizona (12/11) ... It was the first game-winning field goal of his career ... Also made 3-of-3 PATs ... Connected on 2-of-3 FGs and 4-of-4 PATs in the 34-31 win at Buffalo (12/24) ... Converted a 55-yard field goal with 6 seconds left in regulation to tie the game at 31 ... Also kicked a 27-yard game-winning field goal in overtime ...

kicked a 27-yard game-winning field goal in overtime ...

POSTSEASON: Converted 2-of-2 FGs and 1-of-1 PATs in the AFC Wild Card game at Pittsburgh (1/8/17) ... Kicked a 47-yard field goal before halftime, the fifth-longest kick of his career

GAME-WINNING KICKS: Franks had two game-winning kicks in 2016 ... With the game tied 23-23, Franks hit on a game-winning 21-yard field goal in driving rain on the final play of regulation vs. Arizona (12/11) ... It was his first career game-winning kick ... He also connected on a 27-yard game-winning field goal in overtime at Buffalo (12/24) to clinch a 34-31 victory ... Earlier in that game, he converted a 55-yard field goal with 6 seconds left in regulation to tie the game 31-31 and send it to overtime ... He did have one game-tying field goal in both 2016 and in 2015 in the fourth quarter of games the Dolphins would go on to win:

FR	ANKS' (	GAME-TYING OR WINNING A OVERTIME KICKS	TH QUA	RTE	R/
DATE	OPP.	SITUATION	DISTANCE	W/L	FINAL SCORE
9/13/15	at Wash.	Trailing 10-7 with 11:34 left in regulation	22 yards	W	17-10
11/13/16	at SD	Trailing 24-21 with 2:57 left in regulation	27 yards	W	31-24
12/11/16	vs. Ari.	Tied 23-23 on the final play of regulation	21 yards	W	26-23
12/24/16	at Buf.	Trailing 31-28 with 0:06 left in regulation	55 yards	W	34-31*
12/24/16	at Buf.	Tied 31-31 with 0:47 left in overtime	27 yards	W	34-31*
* Overtime					

2015 (Dolphins) - Played in all 16 games ... Led the team in scoring with 72 points, converting 13-of-16 (81.3 pct.) FGs and 33-of-36 (81.3 pct.) PATs ... Made his NFL debut in the 17-10 victory at Washington (9/13) and made first-career field goal from 22 yards ... Connected on two field goals, including a 48-yarder at Jacksonville (9/20) ... Converted as eason-long 53-yard field goal vs. Houston (10/25), which tied for the third-longest field goal by a rookie in Dolphins history ... Connected on a 36-yard field goal and three extra points vs. N.Y. Giants (12/14) ... Made two field goals in 20-10 win vs. New England (1/3/16) ...

AMONG DOLPHINS ROOKIE KICKERS: Franks converted a season-long 53-yard field goal vs. Houston (10/25), which is tied for the third-longest field goal by a rookie in Dolphins history:

LONGEST FIELI	D GOALS BY A RO	OOKIE IN DOLPHII	NS HISTORY
PLAYER	DATE	OPPONENT	DISTANCE
1. Pete Stoyanovich	November 12, 1989	at New York Jets	59
2. Caleb Sturgis	September 15, 2013	at Indianapolis	54
3. Uwe von Schamann	October 21, 1979	at New England	53
ANDREW FRANKS	OCTOBER 25, 2015	HOUSTON	53
5. Caleb Sturgis	October 27, 2013	at New England	52

### **COLLEGE**

Four-year letterman (2011-14) at Rensselaer Polytechnic Institute ... Played all 11 games as a senior in 2014 ... Had 45 punts for 1,738 yards (38.6 avg.) with a long of 60 yards ... Made 16 field goals on 25 attempts, (64.0 pct.) with three 50-plus yard field goals ... Set school record with 54-yard field goal ... First on team in scoring with 78 points ... Named Liberty League Special Teams Player of the Year ... Was an All-Liberty League First Team as a kicker and second team as a punter ... Named Liberty League All-Academic ... Played all 10 games as a junior in

2013 ... Led team in scoring with 53 points ... Converted 9-of-11 (81.8 pct.) FGs, including a long of 50 yards ... Converted 26-of-28 (92.9 pct.) PATs ... Punted 57 times for 2,058 yards (36.1 avg.) ... Liberty League Special Teams Performer of the Week three times and D3Football.com National Team of the Week once ... Named ECAC North West Special Teams Player of the Week twice ... Was All-Liberty League First Team as a kicker and second team as a punter ... Was Liberty League Special Teams Player of the Year ... Earned Liberty League All-Academic honors ... Played in all nine games as a sophomore in 2012 ... Led team in scoring with 55 points ... Converted 8-of-14 (57.1 pct.) FGs with a long of 50 yards ... Converted 31-of-34 (91.2 pct.) PATs ... Named Special Teams Player of the Week twice ... Was All-Liberty League First Team ... Played in all nine games as a freshman in 2011 ... Was second on team in scoring with 40 points ... Went 4-of-6 (66.7 pct.) on FGs ... Named All-Liberty League Honorable Mention ... Was on the Dean's List ... Majored in biomedical engineering.

### **PERSONAL**

Attended Carmel (Calif.) High School ... Earned four letters in football at wide receiver, defensive back, kicker and punter ... Named all-league and all-county as a senior ... Team won 2008, 2009 (undefeated) and 2010 MTAL Championships ... Played one year of soccer and was a four-year baseball starter at shortstop ... Was an exchange student in Nanao, Japan ... Participated in an internship with medical technologies company Stryker in 2017 utilizing his biomedical degree ... Also did an NFLPA externship with Under Armour in Baltimore ... Born Jan. 11, 1993.

ANDRI	EW F	RANK	S' NFL	. REGI	JLAR	SEA	SON :	STATI!	STICS	5
YEAR TEAM	GP	FGM	FGA	PCT.	LG	XP	XPA	PCT.	BLK	PTS
2015 Miami	16	13	16	81.3	53	33	36	91.7	0	72
2016 Miami	16	16	21	76.2	55	41	42	97.6	1	89
NFL TOTALS	32	29	37	78.4	55	74	78	94.9	1	161

	Α	NDRI	EW FF	RANKS'	NFL	PLAY	OFF	STATI	STICS		
YEAR	TEAM	GP	FGM	FGA	PCT.	LG	XP	XPA	PCT.	BLK	PTS
2016	Miami	1	2	2	100.0	47	0	0	0.0	0	6

### **ADDITIONAL STATS**

Special Teams Tackles: 1 in 2016.

Kickoffs: 62 kickoffs and 43 touchbacks in 2015, 74 kickoffs and 43 touchbacks in 2016 for total of 136 kickoffs and 86 touchbacks (P-3 and 0).

### FIELD-GOAL ACCURACY

YEAR	TEAM	1-19	PCT.	20-29	PCT.	30-39	PCT.	40-49	PCT.	50+	PCT.
2015	Miami	1/1	100.0	3/3	100.0	4/4	100.0	4/6	66.7	1/2	50.0
2016	Miami	0/0	0.0	8/10	80.0	6/6	100.0	1/3	33.3	1/2	50.0
CAREER	TOTALS	1/1	100.0	11/13	84.6	10/10	100.0	5/9	55.6	2/4	50.0

### KICKING VENUES

		HOME	AWAY					
YEAR	TEAM	TOTAL	TOTAL	GRASS	TURF	INDOORS	OUTDOORS	TOT.
2015	Miami	6/7	7/9	12/14	1/2	0/0	13/16	13/16
2016	Miami	11/13	5/8	12/15	4/6	0/0	16/21	16/21
CAREE	R TOTALS	17/20	12/17	24/29	5/8	0/0	29/37	29/37

### SINGLE-GAME HIGHS

Field Goals Made: 3 vs. Pittsburgh, 10/16/16

2 8 times (last: at Pittsburgh, 1/8/17\*)

Field Goal Attempts: 5 vs. Pittsburgh, 10/16/16

3 at Jacksonville, 9/20/15

3 vs. New England, 1/3/16

3 at Buffalo, 12/24/16

2 6 times (last: at Pittsburgh, 1/8/17\*)

Longest Field Goals Made: 55 at Buffalo, 12/24/16

53 vs. Houston, 10/25/15

48 at Jacksonville, 9/20/15 48 at Buffalo, 11/8/15

47 at Pittsburgh, 1/8/17\* 5 at Tennessee, 10/18/15

5 vs. Houston, 10/25/15

4 5 times (last: at Buffalo, 12/24/16)

PAT Attempts: 6 vs. Houston, 10/25/15

5 at Tennessee, 10/18/15

5 at N.Y. Jets, 12/17/16

4 3 times (last: at Buffalo, 12/24/16)

**Points:** 12 vs. Pittsburgh, 10/16/16

10 at Buffalo, 12/24/16 9 vs. N.Y. Jets, 11/6/16

8 6 times (last: vs. Buffalo, 10/23/16)

\* Playoff Game

PATs Made:



### **PRO CAREER**

**CAREER TRANSACTIONS:** Originally a sixth-round selection (186th overall) of the Dolphins in the 2016 NFL draft.

**2016 (Dolphins)** - Played in all 16 games ... Returned 19 kickoffs for 439 yards (23.1 avg.) and 20 punts for 165 yards (8.3 avg.) and one touchdown ... Also rushed once for 1 yard ... Made NFL debut at Seattle (9/11) ... Returned three punts for 16 yards (5.3 avg.) and two kickoffs for 67 yards (33.5 avg.) ... Returned one punt 74 yards for his first career touchdown vs. Tennessee (10/9) ... It was the seventh-longest punt return in team history and the third-longest by a rookie ... Also returned two kickoffs for 47 yards (23.5 avg.) ... Returned one kickoff 41 yards at Buffalo (12/24) ... Rushed once for 1 yard vs. New England (1/1/17) ...

POSTSEASON: Returned one kickoff for 18 yards in the AFC Wild Card game at

Pittsburgh (1/8/17) ...

ROŎKIĒ RETŪRNERS: Grant's 74-yard punt return for a touchdown vs. Tennessee (10/9) was the first of two special teams touchdown returns of the season for Miami ... A few weeks later, RB Kenyan Drake returned a kickoff 96 yards for a touchdown vs. N.Y. Jets (11/6) ... It marked just the second time in Dolphins history and fourth time in NFL history that a team had a kickoff and punt returned for a touchdown in the same season by two different rookies ... The Dolphins also did this in 1981 when Tommy Vigorito (punt) and Fulton Walker (kickoff)

had return touchdowns ... It marked just the fifth time in Dolphins history that the team returned a kickoff and punt for a touchdown in the same season (2012, 1989, 1981 and 1970).

### **COLLEGE**

Four-year letterman (2012-15) and three-year starter at Texas Tech ... Played in 50 career games with 32 starts ... Recorded career totals of 255 receptions for 3,289 yards (12.9 avg.) and 27 touchdowns ... Added 33 carries for 199 yards (6.0 avg.) and two touchdowns ... Also returned 87 kickoffs for 2,169 yards (24.9 avg.) and four touchdowns ... All-time leading receiver (3,289 yards) in school history ... Played in all 13 games with 10 starts as a senior in 2015 ... Recorded 90 receptions for 1,268 yards (14.1 avg.) and 10 touchdowns ... Added eight carries for 68 yards (8.5 avg.) and two touchdowns ... Also returned 39 kickoffs for 1,017 yards (26.1 avg.) and two touchdowns ... His 181.0 all-purpose ypg ranked No. 4 nationally, led the Big 12 and was a single-season school record i... His 1,017 kickoff return yards were fourth nationally and tops in the Big 12 ... His two kickoff return touchdowns were fifth nationally and tied for the Big 12 lead ... Ranked No. 2 in the Big 12 with 6.9 receptions per game and fourth with 1,268 receiving yards ... Earned All-American honors as a kickoff returner/all-purpose player ... Named first-team All-Big 12 ... Played in all 12 games with 11 starts as a junior in 2014 ... Recorded 67 receptions for 938 yards (14.0 avg.) and seven touchdowns ... Added five carries for 35 yards (7.0 avg.) ... Also returned 23 kickoffs for 515 yards (22.4 avg.) ... Led team in receptions and receiving yards ... Totaled 100-plus allpurpose yards in eight of his 12 contests ... Was the only Big 12 player to have at least 900 receiving and 500 kickoff return yards ... His 67 receptions ranked fourth in the Big 12 ... Earned All-Big 12 honorable mention ... Played in 12 games and started eight as a sophomore in 2013 ... Recorded 65 receptions for 796 yards (12.2 avg.) and seven touchdowns ... Added 12 carries for 77 yards (6.4 avg.) ... Also returned 19 kickoffs for 400 yards (21.1 avg.) ... His 65 receptions ranked fifth in the Big 12 and his 796 receiving yards were sixth ... Earned All-Big 12 honorable mention ... Played in all 13 games with three starts as a redshirt freshman in 2012 ... Recorded 33 receptions for 287 yards (9.7 avg.) and three touchdowns ... Added eight carries for 19 yards (2.4 avg.) ... Also returned six kickoffs for 237 yards (39.5 avg.) and two touchdowns ... Earned All-Big 12 Freshman team honors ... Redshirted in 2011 ... Majored in exercise and sport sciences.

### **PERSONAL**

Attended Mesquite (Texas) Horn High School ... Recorded 79 receptions for 1,306 yards (16.5 avg.) and 13 touchdowns as a senior ... Added 66 carries for 516 yards (7.8 avg.) and nine touchdowns ... Earned all-state honors in both football and track and field ... Named to the all-area team ... Born Oct. 30, 1992.

### JAKEEM GRANT'S NFL REGULAR SEASON STATISTICS

					REC	CEIVING				RU	SHING		
YEAR	TEAM	GP	GS	NO.	YDS.	AVG.	LG	TD	ATT.	YDS.	AVG.	LG	TD
2016	Miami	16	0	0	0	0.0	0	0	1	1	1.0	1	0

### JAKEEM GRANT'S NFL PLAYOFF STATISTICS

				I	REC	EIVING			l	RU	SHING		
YEAR	TEAM	GP	GS	NO.	YDS.	AVG.	LG	TD	ATT.	YDS.	AVG.	LG	TD
2016	Miami	1	0	0	0	0.0	0	0	0	0	0.0	0	0

### JAKEEM GRANT'S NFL REGULAR SEASON RETURN STATISTICS

		KICKOF	F RETUI	RNS		I	ı	PUNT F	RETURN	S	
YEAR TEAM	RET.	YDS.	AVG.	LG	TD	NO.	FC	YDS.	AVG.	LG	TD
2016 Miami	19	439	23.1	45	0	20	3	165	8.3	74t	1

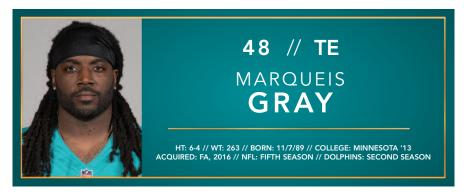
### JAKEEM GRANT'S NFL PLAYOFF RETURN STATISTICS

			KICKOF	F RETU	RNS			F	PUNT	RETURN	S	
YEAR	TEAM	RET.	YDS.	AVG.	LG	TD	NO.	FC	YDS.	AVG.	LG	TD
2016	Miami	1	18	18.0	18	0	0	0	0	0.0	0	0

### **ADDITIONAL STATS**

Special Teams Tackles: 1 in 2016.

Special Teams Fumble Recoveries: 3 in 2016.



### **PRO CAREER**

CAREER TRANSACTIONS: Signed by the Dolphins as a free agent on March 31, 2016 ... Awarded off waivers to Buffalo on Nov. 20, 2014 ... Waived by Minnesota on Nov. 19, 2014 ... Awarded off waivers to Minnesota on Aug. 31, 2014 ... Waived by Cleveland on Aug. 30, 2014 ... Awarded off waivers to Cleveland on Sept. 1, 2013 ... Waived by San Francisco on Aug. 31, 2013 ... Originally signed by San Francisco as an undrafted college free agent on May 7, 2013.

**2016** (Dolphins) - Played in 16 games with seven starts ... Recorded 14 receptions for 174 yards (12.4 avg.) ... Provided a pancake block at the point of attack on RB Jay Ajayi's 11-yard game-winning touchdown run vs. Cleveland (9/25) ... Started vs. Pittsburgh (10/16) and recorded three receptions for a season-high 81 yards (27.0 avg.) ... Caught a season-high 53-yard pass from QB Ryan Tannehill in the second quarter ... Downed a 36-yard punt by P Matt Darr at Arizona's 10-yard line in the first quarter vs. Arizona (12/11) ... Recorded three receptions for 28 yards (9.3 avg.) and returned one kickoff for 11 yards in the 34-13 victory at N.Y. Jets (12/17) ...

POSTSEASON: Started in the AFC Wild Card game at Pittsburgh (1/8/17).

**2015** (Bills) - Appeared in four games for Buffalo ... Recorded a lone catch for 2 yards vs. N.Y. Giants (10/4).

**2014** (Vikings/Bills) - Appeared in total of 13 games with five starts ... Saw action in eight games for Minnesota and was inactive for two contests ... Started five games for Buffalo and was inactive for one game ... Recorded nine catches for 134 yards (14.9 avg.) ... Returned one kickoff for 14 yards ... Registered one reception for 16 yards at Green Bay (10/2) ... Waived by Minnesota on Nov. 19 ... Awarded off waivers to Buffalo on Nov. 20 ... Caught two passes for 71 yards (35.5 avg.) vs. Cleveland (11/30) ... Recorded two receptions for 15 yards (7.5 avg.) at Oakland (12/21) ... Hauled in three passes for 35 yards (11.7 avg.) at New England (12/28).

**2013 (Browns)** - Saw action in 12 games with two starts for Cleveland ... Missed two games due to injury ... Inactive for two games ... Recorded two receptions for 8 yards (4.0 avg.) ... Rushed for 43 yards (7.2 avg.) on six attempts ... Caught one pass for 5 yards at Kansas City (10/27) ... Registered one catch for 3 yards at New England (12/8).

### COLLEGE

Four-year letterman (2009-12) for Minnesota ... Played in 47 games (26 starts) ... Made starts at both quarterback and wide receiver ... Recorded career totals of 2,053 passing yards and 14 touchdowns ... Also registered 1,731 rushing yards and 12 touchdowns ... Hauled in 766 receiving yards and six touchdowns ... Played in 11 games with eight starts as a senior in 2012 ... Finished 34-of-59 (57.6 pct.) for 472 yards and five touchdowns ... Added 72 carries for 390 yards (5.4 avg.) and five touchdowns ... Also caught 12 passes for 121 yards (10.1 avg.) ... Played in 11 games with 10 starts as a junior in 2011 ... Named the starting quarterback before the season after previously splitting time between quarterback and wide receiver ... Completed 108-of-213 passes (50.7 pct.) for 1,495 yards and eight touchdowns ... Ran for 966 yards and six touchdowns on 199 carries (4.9 avg.) ... Appeared in all 12 games with seven starts as a sophomore in 2010 ... Recorded 42 receptions for 587 yards (14.0 avg.) and five touchdowns ... Also rushed for 119 yards on 23 carries ... Completed 2-of-8 passes (25.0 pct.) for 24 yards ... Saw action at both quarterback and wide receiver as a freshman in 2009 ... Rushed for 265 yards ... Majored in youth studies.

### **PERSONAL**

Prepped at Ben Davis High School in Indianapolis, Ind. ... Was a three-year starter ... Participated in the Elite 11 Quarterback Camp and the U.S. Army All-American Bowl ... Suffered a broken bone in his non-throwing arm, missing a majority of his senior season ... Saw action in five games as a senior in 2007 ... Played in three games after returning from injury ... Completed 26-of-41 passes (63.4 pct.) for 376 yards and three touchdowns ... Rushed for 302 yards and four touchdowns on 64 carries (4.7 avg.) ... Also caught five passes for 86 yards (17.2 avg.) and one touchdown ... Earned honorable mention Class 5A all-state honors as a junior in 2006 ... Completed 73-of-140 passes (52.1 pct.) for 1,113 yards and 12 touchdowns ... Also made 127 rushing attempts for 603 yards (4.7 avg.) and seven touchdowns ... Won the starting quarterback job midway through his sophomore season in 2005 ... Recorded 959 passing yards ... Visited military troops in Jordan and Italy during the 2017 offseason ... Married with three children, two boys and a girl ... First name is pronounced Mar-QUEES ... Born Nov. 7, 1989.

N	/IARQUE	IS C	GRA'	1 2'Y	NFL F	REGU	LAF	R SE	<b>ASON</b>	I STA	TISTI	CS	
				I	REC	EIVING				RU	SHING		
YEAR	TEAM	GP	GS	NO.	YDS.	AVG.	LG	TD	ATT.	YDS.	AVG.	LG	TD
2013	Cleveland	12	2	2	8	4.0	5	0	6	43	7.2	18	0
2014	Minnesota	8	0	1	16	16.0	16	0	0	0	0.0	_	0
	Buffalo	13	5	8	118	14.8	41	0	0	0	0.0	_	0
2015	Buffalo	4	0	1	2	2.0	2	0	0	0	0.0	_	0
2016	Miami	16	7	14	174	12.4	53	0	0	0	0.0	_	0
NFL T	OTALS	45	14	26	318	12.2	53	0	6	43	7.2	18	0

	M.	ARQU	IEIS	GR/	<b>Y</b> 'S	NFL F	<b>LA</b>	<b>OFF</b>	STA	TISTI	CS				
	RECEIVING RUSHING YEAR TEAM GP GS NO. YDS. AVG. LG TD ATT. YDS. AVG. LG TD														
YEAR	TEAM	GP	GS	NO.	YDS.	AVG.	LG	TD	ATT.	YDS.	AVG.	LG	TD		
2016	Miami	1	1	0	0	0.0	-	0	0	0	0.0	-	0		

### **ADDITIONAL STATS**

Special Teams Tackles: 1 in 2013, 2 in 2014, 3 in 2016 for total of 6.

Miscellaneous Tackles: 1 in 2013.

Miscellaneous Fumble Recoveries: 1 in 2016.

Kickoff Returns: 1 for 14 yards in 2014, 1 for 11 yards in 2016 for total of 2 for 25 yards.

### SINGLE-GAME HIGHS

Receptions: 3 at New England, 12/28/14

3 vs. Pittsburgh, 10/16/163 at N.Y. Jets. 12/17/16

2 5 times (last: at San Francisco, 11/27/16)

Receiving Yards: 81 vs. Pittsburgh, 10/16/16

71 vs. Cleveland, 11/30/14

28 at N.Y. Jets, 12/17/16

25 at New England, 12/28/14

20 at Buffalo, 12/24/16

Longest Receptions: 53 vs. Pittsburgh, 10/16/16

41 vs. Cleveland, 11/30/14

20 at Buffalo, 12/24/16

19 at N.Y. Jets, 12/17/16

16 at Green Bay, 10/2/14



## 95 // DE WILLIAM HAYES

HT: 6-3 // WT: 278 // BORN: 5/2/85 // COLLEGE: WINSTON-SALEM ST. '08 ACQUIRED: T, 2017 (LAR) // NFL: 10TH SEASON // DOLPHINS: FIRST SEASON

### PRO CAREER

**CAREER TRANSACTIONS:** Acquired by the Dolphins in a trade from L.A. Rams on March 10, 2017 ... Signed by St. Louis as an unrestricted free agent from Tennessee on April 6, 2012 ... Originally a fourth-round selection (103rd overall) by Tennessee in the 2008 NFL draft.

**2016** (L.A. Rams) - Started 14 games ... Inactive for two games ... Recorded 43 tackles (31 solo) and five sacks ... Totaled five tackles (four solo) in the season opener at San Francisco (9/12) ... Posted five tackles (one solo) and his first sack of the season in the win vs. Seattle (9/18) ... Tallied three solo stops and one sack at N.Y. Jets (11/13) ... Made four tackles (three solo) and one sack vs. Atlanta (12/11) ... Recorded a season-high six tackles (two solo) and one sack at Seattle (12/15) ... Totaled two solo tackles and one sack vs. Arizona (1/1/17) ...

TOP 25 NFL ACTIVE LEADERS (AMONG DEFENSIVE LINEMEN): Hayes ranks in the top 25 among active NFL defensive linemen in several career statistical categories ... His 124 career games played are tied for 18th ... His 313 career tackles are 16th ... His 34.5 sacks are 22nd.

**2015** (St. Louis) - Played in all 16 games with 11 starts ... Started the final 11 games of the season ... Recorded 53 tackles (36 solo), 5.5 sacks and two forced fumbles ... Totaled four tackles (three solo) in the season-opening overtime win vs. Seattle (9/13) ... Posted three tackles (two solo), two sacks and two forced fumbles vs. Cleveland (10/25) ... Strip-sacked QB Josh McCown on Cleveland's second drive of the game, creating a turnover that led to a Rams field goal on the ensuing possession ... With Cleveland driving into Rams territory in the fourth quarter, he strip-sacked QB Josh McCown again and forced another turnover ... Made four stops (two solo) and had a half-sack vs. Chicago (11/15) ... Recorded season highs with nine tackles (seven solo) and three sacks as the Rams finished a season sweep at Seattle (12/27) ... It was the fifth multisack game of his career ... Brought down QB Russell Wilson on a third-and-8 in the second quarter that forced a Seattle punt and led to a Rams touchdown on the next play.

**2014 (St. Louis)** - Played in all 16 games with nine starts ... Recorded 42 tackles (33 solo), four sacks, one forced fumble and one fumble recovery ... Posted four tackles (three solo) at Tampa Bay (9/14) ... Made four tackles (three solo) and recovered a fumble at Kansas City (10/26) ... Totaled three tackles (two solo) and two sacks at San Francisco (11/2) ... Recorded a season-high six solo tackles, one sack and one forced fumble vs. Oakland (11/30) ... Totaled four solo tackles and one sack at Washington (12/7).

**2013 (St. Louis)** - Played in 14 games ... Inactive for two games ... Recorded 28 tackles (21 solo), five sacks, one interception, three passes defensed and two fumble recoveries ... Totaled three solo tackles and one sack vs. Arizona (9/8) ... Sacked QB Carson Palmer on Arizona's final possession, running more time off the clock and keeping the Cardinals from getting in field goal range ... Posted a season-high four tackles (two solo) at Carolina (10/20) ... Recorded two solo stops and one sack vs. Seattle (10/28) ... Totaled two solo tackles and one sack vs. Tennessee (11/3) ... Matched his season high with four tackles (two solo) and one pass defensed at Arizona (12/8) ... Recorded one solo tackle and two fumble recoveries vs. Tampa Bay (12/22) ... Recovered a fumble in the second quarter that led to a Rams touchdown drive ... Recovered another fumble in the fourth quarter that led to a field goal and made it a two-score game.

**2012 (St. Louis)** - Played in all 16 games ... Recorded 35 tackles (29 solo), seven sacks, two passes defensed and one fumble recovery ... Made his Rams debut at Detroit (9/9) ... Totaled four solo stops vs. Seattle (9/30) ... Recorded two tackles (no solo), a half-sack and one fumble recovery vs. Arizona (10/4) ... Recovered a QB Kevin Kolb fumble forced by DE Robert Quinn to end Arizona's final possession and seal the victory ... Posted one solo stop and one sack vs. Green Bay (10/21) ... Totaled two solo tackles, one sack and one pass defensed at Arizona (11/25) ... Tallied three stops (two solo) and 1.5 sacks vs. San Francisco (12/2) ... Recorded four tackles (three solo), two sacks and one pass defensed at Tampa Bay (12/23) ... Made three tackles (two solo) and one sack at Seattle (12/30).

**2011 (Tennessee)** - Played in 10 games with one start ... Inactive for six games ... Recorded 16 tackles (11 solo) and 1.5 sacks ... Totaled two solo tackles and one sack in the season opener at Jacksonville (9/11) ... Posted one tackle (no solo) and a half-sack at Carolina (11/13) ... Recorded a season-high five tackles (four solo) at Houston (1/1/12).

**2010 (Tennessee) -** Played in 14 games ... Inactive for two games ... Recorded 32 tackles (25 solo), 1.5 sacks and one forced fumble ... Totaled four tackles (three solo) vs. Philadelphia (10/24) ... Posted four solo stops, one sack and one forced fumble at Houston (11/28) ... Recorded a season-high seven tackles (three solo) and a half-sack vs. Jacksonville (12/5) ... Totaled three solo tackles at Indianapolis (1/2/11).

**2009 (Tennessee)** - Played in all 16 games with 11 starts ... Recorded 50 tackles (30 solo), four sacks and two forced fumbles ... Added one solo special teams tackle ... Totaled four tackles (two solo) and a half-sack at Pittsburgh (9/10) ... Posted four solo stops and one sack at Jacksonville (10/4) ... Made his first NFL start and had three tackles (two solo) vs. Indianapolis (10/11) ... Recorded three tackles (two solo), 1.5 sacks and one forced fumble at San Francisco (11/8) ... Posted three tackles (two solo), one sack and one forced fumble vs. Buffalo (11/15) ... Sacked QB Trent Edwards on third-and-9 to force a punt in a one-score game in the fourth quarter ... Totaled five tackles (one solo) vs. Arizona ... Tallied a season-high seven tackles (three solo) vs. St. Louis (12/13).

**2008** (Tennessee) - Played in eight games ... Inactive for eight games ... Recorded 14 tackles (11 solo), one sack, one pass defensed, one forced fumble and one fumble recovery ... Made his NFL debut at Cincinnati (9/14) ... Totaled a season-high three solo tackles vs. Houston (9/21) ... Made three stops (two solo) at Houston (12/14) ... Matched his season high with three tackles (two solo), one sack, one forced fumble and one fumble recovery vs. Pittsburgh (12/21) ... Strip-sacked QB Ben Roethlisberger in the second quarter to create a turnover that led to a Titans touchdown ...

POSTSEASON: Played in the AFC Divisional game vs. Baltimore (1/10/09) but did not record any statistics.

### COLLEGE

Four-year letterman (2004-07) and two-year starter at Winston-Salem State ... Played in 30 career games with 24 starts ... Recorded career totals of 150 tackles (80 solo), 15 sacks, one interception, nine passes defensed, seven forced fumbles and six fumble recoveries ... Started all 11 games as a senior in 2007 ... Recorded 78 tackles (46 solo), 8.5 sacks, three passes defensed, seven forced fumbles and four fumble recoveries ... His 8.5 sacks and seven forced fumbles were both team highs ... His 78 tackles were second on the team ... Played in all 11 games with nine starts as a junior in 2006 ... Recorded 57 tackles (25 solo), 6.5 sacks, one interception, five passes defensed and two fumble recoveries ... Led the team with 6.5 sacks

... His 57 tackles were fourth on the team ... Played in three games with two starts as a sophomore in 2005 ... Recorded seven tackles (six solo) ... Played in five games with two starts as a redshirt freshman in 2004 ... Recorded eight tackles (three solo) and one pass defensed ... Redshirted in 2003 ... Majored in sports management.

### **PERSONAL**

Attended High Point (N.C.) Andrews High School ... Was a member of the school's Mid-State 2A Conference Championship team in 2002 ... Played defensive end, linebacker and tight end during his high school career ... Returned home to High Point, North Carolina and visited with the local elementary and high schools to speak with students about the importance of education and goal-setting ... Participated in numerous community events, including Taste of the NFL, Hayes for the Holidays, Big Plays Little Wishes to benefit Big Brothers Big Sisters, Urban League Turkey Distribution and the All-Community Team Ticket program ... In July 2015, he spent a night homeless with teammate Chris Long to give the two players a feeling of how it feels to not have a place to live or food to eat for 24 hours ... Spoke to students at Miami Norland Senior High School in May 2017 ... Enjoys both fresh water and salt water fishing ... Born on May 2, 1985.

	WILLIAN	ΛН	AY	ES'	NFL	REG	JLA	AR SE	EAS	ON	Sī	ΓΑΤ	TST	TIC:	S	
					TA	ACKLE!	5		IN	TERC	EPT	ION	IS	FUI	ИΒ	LES
YEAR	TEAM	GP	GS	TOT	SOLO	<b>ASST</b>	SK	YDS	NO	<b>YDS</b>	LG	TD	PD	FF	FR	YDS
2008	Tennessee	8	0	14	11	3	1.0	1.0	0	0	-	0	1	1	1	4
2009	Tennessee	16	11	50	30	20	4.0	41.5	0	0	_	0	0	2	0	0
2010	Tennessee	14	0	32	25	7	1.5	17.5	0	0	_	0	0	1	0	0
2011	Tennessee	10	1	16	11	5	1.5	8.5	0	0	_	0	0	0	0	0
2012	St. Louis	16	0	35	29	6	7.0	28.5	0	0	_	0	2	0	1	0
2013	St. Louis	14	0	28	21	7	5.0	24.0	1	5	5	0	3	0	2	0
2014	St. Louis	16	9	42	33	9	4.0	32.0	0	0	_	0	0	1	1	6
2015	St. Louis	16	11	53	36	17	5.5	36.0	0	0	_	0	0	2	0	0
2016	Los Angeles	14	14	43	31	12	5.0	28.0	0	0	_	0	0	0	0	0
NFL T	OTALS	124	46	313	227	86	34.5	217.0	1	5	5	0	6	7	5	10

	WII	LLI/	٩M	HA'	YES'	NFL	PLA	YO	F :	STA	ΓIS	TIC	S			
	TACKLES INTERCEPTIONS FUMBLES YEAR TEAM GP GS TOT SOLO ASST SK YDS NO YDS LG TD PD FF FR YDS															
YEAR	TEAM	GP	GS	TOT	SOLO	ASST	SK	YDS	NO	YDS	LG	TD	PD	FF	FR	YDS
2008	Tennessee	1	0	0	0	0	0.0	0.0	0	0	-	0	0	0	0	0

### ADDITIONAL STATS

Special Teams Tackles: (Tennessee) 1 in 2009.

S	SINGLE-GAME HIGHS
9	at Seattle, 12/27/15
7	vs. St. Louis, 12/13/09
7	vs. Jacksonville, 12/5/10
6	vs. Oakland, 11/30/14
6	at Baltimore, 11/22/15
6	at Seattle, 12/15/16
3	at Seattle, 12/27/15
2	at Tampa Bay, 12/23/12
2	at San Francisco, 11/2/14
2	vs. Cleveland, 10/25/15
5	twice (last: vs. San Francisco, 12/2/12)
1	at Indianapolis, 11/10/13
1	6 times (last: at Arizona, 12/8/13)
2	vs. Cleveland, 10/25/15
1	vs. Pittsburgh, 12/21/08
1	at San Francisco. 11/8/09
1	vs. Buffalo, 11/15/09
	9 7 7 6 6 6 3 2 2 5 1 1 1

### Fumble Recoveries:

- 1 at Houston, 11/28/10
- 1 vs. Oakland, 11/30/14
- 2 vs. Tampa Bay, 12/22/13
- 1 vs. Pittsburgh, 12/21/08
- 1 vs. Arizona, 10/4/12
- 1 at Kansas City, 10/26/14



### **PRO CAREER**

**CAREER TRANSACTIONS:** Activated from the Dolphins practice squad on Dec. 28, 2016 ... Signed to the Dolphins practice squad on Sept. 4, 2016 ... Waived by the Dolphins on Sept. 3, 2016 ... Originally signed by the Dolphins as an undrafted college free agent on May 6, 2016.

**2016** (Dolphins) - Played in one game ... Spent 15 games on the practice squad ... Played on special teams vs. New England (1/1/17).

POSTSEASON: Inactive for the AFC Wild Card game at Pittsburgh (1/8/17).

### **COLLEGE**

Four-year letterman (2011-13; 2015) at Maryland ... Played in 42 career games with 18 starts ... Recorded career totals of 142 career tackles (91 solo), four fumble recoveries, two interceptions and nine passes defensed ... Both interceptions were returned for touchdowns ... Started all 12 games as a senior in 2015 ... Recorded 76 tackles (48 solo), one fumble recovery and four passes defensed ... His 76 tackles ranked fourth on the team ... Redshirted in 2014 ... Played in 13 games with three starts as a junior in 2013 ... Recorded 32 tackles (20 solo), two fumble recoveries, one interception and three passes defensed ... Recovered two fumbles and intercepted a pass, returning it for a 28-yard touchdown vs. West Virginia (9/21) ... The performance earned him ACC Defensive Back of the Week and Walter Camp Defensive Player of the Week honors ... Played in eight games as a sophomore in 2012 ... Recorded four tackles (three solo) ... Played in nine games with three starts as a freshman ... Recorded 30 tackles (20 solo), one fumble recovery, one interception and two passes defensed ... Returned his first career interception for a 32-yard touchdown at North Carolina State (11/26) ... Majored in criminology and criminal justice.

### **PERSONAL**

Attended Bowie (Md.) High School ... Played in all three phases ... Recorded 30 tackles and five interceptions, including three returned for touchdowns, as a senior ... Totaled 592 receiving yards and seven receiving touchdowns ... Added three punt returns for touchdowns ... Earned second-team all-state honors as a senior ... Team captain ... Recorded 41 catches for 464 yards (11.3 avg.) and seven touchdowns as a junior ... Participated in the 2017 Dolphins Business Combine at Hard Rock Stadium where he and teammates learned about the different behind-the-scenes jobs of an NFL team ... Born April 8, 1993.

## A.J. HENDY'S NFL REGULAR SEASON STATISTICS TACKLES INTERCEPTIONS FUMBLES YEAR TEAM GP GS TOT SOLO ASST SK YDS NO YDS LG TD PD FF FR YDS

0.0

0 -

0 0 0 0

0 0 0



### **PRO CAREER**

CAREER TRANSACTIONS: Originally signed by the Dolphins as an undrafted college free agent on May 14, 2013.

**2016** (Dolphins) - Played in 16 games with five starts ... Recorded 57 tackles (35 solo), one sack, one pass defensed and one fumble recovery ... Added seven special teams tackles (five solo) ... Registered six tackles (five solo) vs. Cleveland (9/25) ... Registered six tackles (two solo) vs. San Francisco (11/27) ... Recorded three tackles (two solo) and one fumble recovery at Baltimore (12/4) ... Recovered a TE Dennis Pitta fumble that was forced by CB Byron Maxwell at Baltimore's 35-yard line in the fourth quarter ... Tallied four tackles (three solo) and one sack at N.Y. Jets (12/17) ... Notched his first career sack in the third quarter for a loss of 9 yards ... Started in the 34-31 overtime victory at Buffalo (12/24) and recorded a career-high nine tackles (six solo) ... Registered four tackles (two solo) vs. New England (1/1/17) ... Served as a game captain ...

POSTSEASON: Recorded five tackles (three solo) in the AFC Wild Card game at Pittsburgh (1/8/17).

**2015** (Dolphins) - Played in all 16 games with two starts ... Registered 32 tackles (22 solo), three passes defensed and one interception ... Added seven special teams tackles (five solo) ... Made his NFL debut in the 17-10 victory at Washington (9/13) ... Recorded two tackles (one solo) in 38-10 victory at Tennessee (10/18) ... Totaled two solo tackles, including one for loss, in 44-26 win vs. Houston (10/25) ... Played special teams and saw extended action on defense at Philadelphia (11/15), totaling a season-high six solo tackles ... Made first career start vs. Dallas (11/22) and posted four tackles (two solo) and his first career interception, picking off quarterback Tony Romo in the third quarter ... Tied for a team-high six tackles (four solo), including one for loss and one pass defensed in start vs. New England (1/3/16).

### **COLLEGE**

Two-year starter (2013-14) at Marshall ... Played in 28 career games with 25 starts ... Recorded 208 tackles, including 16.5 for loss and 7.5 sacks, with two interceptions, four pass breakups, two fumble recoveries and one forced fumble ... Voted as 2014 Conference USA Defensive Player of the Year by league coaches as a senior in 2014 ... Elected as the school's Defensive MVP by his coaches ... Recorded a conference-high 123 tackles ... Led the Herd defense in a 13-1 season ... Played both inside linebacker spots ... Recorded 85 tackles (30 solo), including 3.5 tackles for loss and 2.5 sacks as a junior in 2013 ... Also made an interception, and had a pass breakup, fumble recovery and forced fumble ... Graduated in

2016 Miami

May 2015 with a degree in business management ... Came to Marshall after two seasons at Georgia Military College ... Had 65 tackles, five tackles for loss and five pass breakups in 2012 ... Played a hybrid safety/linebacker spot.

### **PERSONAL**

Attended Rockdale County High School in Conyers, Ga. ... Cheered on participants at the seventh annual Dolphins Cancer Challenge in February 2017 ... Participated in the 2017 Dolphins Business Combine at Hard Rock Stadium where he and teammates learned about the different behind-the-scenes jobs of an NFL team ... Born April 6, 1993.

NEVILLE	HE.	WI٦	T'S	NFL	REG	UL/	AR S	EA:	102	۱S	TA	TIS	TIC	CS	
				TA	ACKLES	;		IN	TERC	EPT	ION	S	FU	MB	LES
YEAR TEAM	GP	GS	TOT	SOLO	<b>ASST</b>	SK	YDS	NO	YDS	LG	TD	PD	FF	FR	YDS
2015 Miami	16	2	32	22	10	0.0	0.0	1	0	-	0	3	0	0	0
2016 Miami	16	5	57	35	22	1.0	9.0	0	0	-	0	1	0	1	0
NFL TOTALS	32	7	89	57	32	1.0	9.0	1	0	_	0	4	0	1	0

INEV	ILL.	EН	EVV	111.2	NFL	PL	AYO	FF	SIA	MIE.	יו ו כ	CS			
	TACKLES INTERCEPTIONS FUMBLES YEAR TEAM GP GS TOT SOLO ASST SK YDS NO YDS LG TD PD FF FR YDS														
YEAR TEAM	GP	GS	TOT	SOLO	<b>ASST</b>	SK	YDS	NO	YDS	LG	TD	PD	FF	FR	YDS
2016 Miami	1	0	5	3	2	0.0	0.0	0	0	-	0	0	0	0	0

### **ADDITIONAL STATS**

Special Teams Tackles: 7 in 2015, 7 in 2016 for total of 14.

### SINGLE-GAME HIGHS

Tackles: 9 at Buffalo, 12/24/16

6 at Philadelphia, 11/15/15

6 vs. New England, 1/3/16

6 vs. Cleveland, 9/25/16


6 vs. San Francisco, 11/27/16

**Sacks**: 1 at N.Y. Jets, 12/17/16

### **BROTHERLY LOVE**

In 2006, Renaldo Hill and Ray Hill became the third set of brothers to play for the Dolphins. Ray played with the team from 1998-2000 while Renaldo was a member of the Dolphins from 2006-08. The first set of brothers to play for the Dolphins were the Blackwoods, which included Glenn (1979-87) and Lyle (1981-86), both of whom played safety. In 2003, fullback Obafemi Ayanbadejo and linebacker Brendon Ayanbadejo, each of whom were in their first seasons with the Dolphins, became the second set of brothers to play for the team in franchise history.

The Dolphins also have had two sets of brothers serve on the team's coaching staff. The first set of brothers to have coached with the Dolphins was the Shulas, which included David (1982-88) and his younger brother, Mike (1991-92, 2000-02). In addition, Judd Garrett was an offensive quality control coach with the club from 2000-05, while his brother, Jason, was the team's guarterbacks coach from 2005-06.



# 25 // CB XAVIEN HOWARD

HT: 6-1 // WT: 196 // BORN: 7/4/93 // COLLEGE: BAYLOR '16 ACQUIRED: D2, 2016 // NFL: SECOND SEASON // DOLPHINS: SECOND SEASON

### **PRO CAREER**

**CAREER TRANSACTIONS:** Originally a second-round selection (38th overall) of the Dolphins in the 2016 NFL draft.

**2016** (Dolphins) - Played in seven games with six starts ... Inactive for nine games due to injury ... Recorded 40 tackles (29 solo), six passes defensed and one forced fumble ... Made first career start at Seattle (9/11) in his NFL debut ... Became the first Dolphins rookie to start Week 1 at cornerback since Sean Smith (2009) ... Recorded a season-high 11 tackles (six solo) ... Totaled six solo tackles, one pass defensed and one forced fumble vs. Cleveland (9/25) ... Forced a fumble from WR Ricardo Lewis in the third quarter ... Recorded six tackles (five solo) at Cincinnati (9/29) ... Registered three solo tackles and three passes defensed at N.Y. Jets (12/17) ... Totaled six tackles (four solo) and one pass defensed at Buffalo (12/24) ... Broke up a QB Tyrod Taylor pass intended for WR Sammy Watkins in the second quarter ...

POSTSEASON: Recorded five tackles (three solo), one tackle for loss, one interception and two passes defensed in the AFC Wild Card game at Pittsburgh (1/8/17) ... Broke up a pass intended for WR Antonio Brown on third-and-10 in the fourth quarter, forcing Pittsburgh to punt ... Intercepted QB Ben Roethlisberger on third-and-8, returning it 11 yards in the fourth quarter ... He became the second rookie in team history to record an interception in a playoff game, joining Troy Vincent (1992).

### **COLLEGE**

Three-year letterman (2013-15) and two-year starter at Baylor ... Played in 39 career games with 26 starts ... Recorded career totals of 98 tackles (84 solo), 1.5 sacks, 10 interceptions and 33 passes defensed ... Also forced a fumble and a fumble recovery ... Was part of the Baylor program during its most successful four-year span in school history, winning two conference titles (2013-14), two bowl games and compiling 40 wins ... Started all 13 games as a junior in 2015 ... Recorded 42 tackles (37 solo), five interceptions and 15 passes defensed ... Added a fumble recovery that was returned for a 30-yard touchdown at Kansas (10/10) ... His five interceptions led the team ... Earned consensus first-team All-Big 12 honors ... Started all 13 games as a sophomore in 2014 ... Recorded a career-high 51 tackles (42 solo), 1.5 sacks, four interceptions and a career-high 13 passes defensed ... Ranked No. 11 nationally and No. 2 in the Big 12 in passes defensed (17) ... Tied for third in the Big 12 with four interceptions ... Earned honorable mention All-Big 12 honors ... Played all 13 games as a redshirt freshman in 2013 ... Recorded five solo tackles, one interception, one pass defensed and one forced fumble ... Redshirted in 2012 ... Majored in health, kinesiology and leisure studies.

### COLLEGE

Attended Wheatley High School in Houston ... Recorded 32 solo tackles, nine interceptions and 33 pass breakups as a senior in 2011 ... Returned two of his nine interceptions for touchdowns ... Earned first-team all-state honors and led Wheatley to the area finals ... Played for the Texas team in the Texas-Louisiana High School All-Star Bayou Bowl ... Also played quarterback ... Participated in basketball and ran track ... Has one daughter ... Cheered on

participants at the seventh annual Dolphins Cancer Challenge in February 2017 ... Helped surprise 100 underprivileged children with their own beds from Ashley HomeStore in 2017 ... First name is pronounced EX-ay-vee-n ... Born July 4, 1993.

### XAVIEN HOWARD'S NFL REGULAR SEASON STATISTICS

								IN	TERC	EPT	ION	IS	FU	МВ	LES
YEAR TEAM	GP	GS	TOT	SOLO	<b>ASST</b>	SK	YDS	NO	YDS	LG	TD	PD	FF	FR	YDS
2016 Miami	7	6	40	29	11	0.0	0.0	0	0	-	0	6	1	0	0

### XAVIEN HOWARD'S NFL PLAYOFF STATISTICS

				TACKLES				IN	TERC	EPT	ION	IS	FUI	MB	LES
YEAR TEAM	GP	GS	TOT	SOLO	<b>ASST</b>	SK	YDS	NO	YDS	LG	TD	PD	FF	FR	YDS
2016 Miami	1	1	5	3	2	0.0	0.0	1	11	11	0	2	0	0	0

### **ADDITIONAL STATS**

Special Teams Tackles: 7 in 2015, 7 in 2016 for total of 14.

### SINGLE-GAME HIGHS

**Tackles:** 9 at Buffalo, 12/24/16

6 at Philadelphia, 11/15/15

6 vs. New England, 1/3/16

6 vs. Cleveland, 9/25/16

6 vs. San Francisco, 11/27/16

**Sacks**: 1 at N.Y. Jets, 12/17/16



# 45 // LB MIKE HULL

HT: 6-0 // WT: 232 // BORN: 5/25/91 // COLLEGE: PENN STATE '15 ACQUIRED: FA, 2015 // NFL: SECOND SEASON // DOLPHINS: SECOND SEASON

### **PRO CAREER**

**CAREER TRANSACTIONS:** Activated from the Dolphins practice squad on Jan. 2, 2016 ... Signed to the Dolphins practice squad on Dec. 1, 2015 ... Waived by the Dolphins on Nov. 28, 2015 ... Activated from the Dolphins practice squad on Nov. 14, 2015 ... Signed to the Dolphins practice squad on Sept. 6, 2015 ... Waived by the Dolphins on Sept. 5, 2015 ... Originally signed by the Dolphins as an undrafted college free agent on May 8, 2015.

2016 (Dolphins) - Played in 16 games with one start ... Recorded 15 tackles (seven solo), one interception and one pass defensed ... Finished second in the NFL with 18 special teams tackles ... Registered two special teams tackles vs. Pittsburgh (10/16) and served as a game captain ... Recorded four special teams tackles (one solo) vs. San Francisco (11/27) ... Registered four tackles (three solo) at Baltimore (12/4) ... Made first career start in the 26-23 victory vs. Arizona (12/11) ... Recorded a season-high eight tackles (two solo), one

interception and one pass defensed ... Intercepted QB Carson Palmer, returning the ball 8 yards in the first quarter ... Also served as a game captain ... Tallied two solo tackles and one special teams stop vs. New England (1/1/17).

POSTSEASON: Made one special teams tackle in the AFC Wild Card game at Pittsburgh (1/8/17).

**2015** (Dolphins) - Played in three games ... Spent most of the season on the Dolphins practice squad ... Made his NFL debut and registered one solo tackle in the 20-19 win at Philadelphia (11/15).

### **COLLEGE**

Four-year letterman (2011-14) at Penn State ... Left school ranked No. 6 on Penn State's career tackles list with 294 ... Started 13 games as a senior in 2014 ... Led the conference with 140 tackles and had 10.5 tackles for loss, two sacks, one interception, a forced fumble, one fumble recovery and three pass breakups ... Elected a co-captain before the season ... Earned eight All-America recognitions, including FWAA, Sporting News and USA Today second team honors and Associated Press third-team accolades ... Named 2014 Big Ten Butkus-Fitzgerald Linebacker of the Year ... Selected first-team All-Big Ten by the coaches and media ... Played in 10 games with eight starts as a junior in 2013 ... Recorded 78 tackles (44 solo), 4.5 tackles for loss, 0.5 sacks, forced one fumble, recovered a fumble and had two pass breakups ... Claimed his third Academic All-Big Ten honor ... Played in every game as a sophomore in 2012, making his first career start against Wisconsin ... In addition to helping Penn State rank No. 2 in the Big Ten and No. 16 nationally in scoring defense at 19.1 ppg, he saw action on all four punt and kickoff units ... Recorded 58 tackles (34 solo), the highest total among non-starters, 4.0 sacks, recorded five tackles for loss, two fumble recoveries, including one for a touchdown, an interception, a blocked punt and four pass breakups ... Earned Academic All-Big Ten honors ... Played in every game on special teams and defense and was an immediate contributor as a redshirt freshman in 2011 ... Recorded 18 tackles, including 1.5 tackles for loss, and had two pass breakups and one blocked kick ... Redshirted in 2010 ... Majored in finance.

### PERSONAL

Attended Canon-McMillan High School in Canonsburg, Pa. ... Recorded 97 tackles in just seven games and rushed for 443 yards and seven touchdowns as a senior ... Led the WPIAL in rushing as a junior with more than 1,300 yards ... Also was a three-year letterman and a team captain in baseball, a two-year letterman and a team captain in wrestling and was a member of the track and field team for one year ... Father, Tom (1971-73), and uncle, John Hull (1970-71), were Penn State football lettermen ... His father, a linebacker, helped the Nittany Lions to a 33-3 record in his career, including a 12-0 mark in 1973 ... Father, Tom, was drafted by the San Francisco 49ers and played for the 49ers (1974) and Green Bay Packers (1975) ... Another uncle, Louis Kreznoski, played football at North Carolina State ... Participated in the 2017 Miami Dolphins Business Combine ... Likes to spend his free time fly fishing ... Born May 25, 1991.

MIKE HULL'S NFL REGULAR SEASON STATISTICS															
				TA	ACKLES	;		IN	TERC	EPT	ION	S	FUI	MBI	LES
YEAR TEAM	GP	GS	TOT	SOLO	<b>ASST</b>	SK	YDS	NO	YDS	LG	TD	PD	FF	FR	YDS
2015 Miami	3	0	1	1	0	0.0	0.0	0	0	-	0	0	0	0	0
2016 Miami	16	1	15	7	8	0.0	0.0	1	8	8	0	1	0	0	0
NFL TOTALS	19	1	16	8	8	0.0	0.0	1	8	8	0	1	0	0	0

	MIKE HULL'S NFL PLAYOFF STATISTICS														
l			ı	TA	CKLES	;		IN	TERC	EPT	ION	S	FU	MB	LES
l	YEAR TEAM	I GP G	S TOT	SOLO	ASST	SK	YDS	NO	YDS	LG	TD	PD	FF	FR	YDS
l	2016 Miam	i 1	0 0	0	0	0.0	0.0	0	0	-	0	0	0	0	0

### **ADDITIONAL STATS**

Special Teams Tackles: 18 in 2016.



### 70 // T JA'WUAN **JAMES**

HT: 6-6 // WT: 307 // BORN: 6/3/92 // COLLEGE: TENNESSEE '14 ACQUIRED: D1, 2014 // NFL: FOURTH SEASON // DOLPHINS: FOURTH SEASON

### **PRO CAREER**

**CAREER TRANSACTIONS:** Originally a first-round selection (19th overall) of the Dolphins in the 2014 NFL draft.

2016 (Dolphins) - Started all 16 games at right tackle ... Protected QB Ryan Tannehill, who prior to his Week 14 injury posted a 93.5 quarterback rating and 7.70 yards per attempt ... Part of an offensive line that helped RB Jay Ajayi eclipse the 1,000-yard rushing mark (1,272) for the first time in his career ... Ajayi's 1,272 rushing yards were the third-most in Dolphins history ... Protected QB Ryan Tannehill, who completed 25-of-39 passes (64.1 pct.) for 319 yards and three touchdowns vs. Cleveland (9/25) ... Helped QB Ryan Tannehill complete 24of-32 throws (75.0 pct.), earning a 97.4 QB rating vs. Pittsburgh (10/15) ... Part of an o-line that did not allow a sack on the day ... Also blocked for RB Jay Ajayi who rushed for 204 yards, the sixth-most in a single game in team history ... Blocked for RB Jay Ajayi who rushed for a career-high 214 yards, the third most in a single game in franchise history in the 28-25 win vs. Buffalo (10/23) ... Protected QB Ryan Tannehill who completed 17-of-28 (60.7 pct.) passes for 149 yards and one touchdown in the 27-23 victory vs. N.Y. Jets (11/6) ... Also blocked for RB Jay Ajayi who carried the ball 24 times for 111 yards (4.6 avg.) and one touchdown ... This was the third consecutive game Ajayi topped the 100-yard rushing mark ... Helped QB Ryan Tannehill complete 17-of-24 throws (70.1 pct.) for 240 yards and two touchdowns at San Diego (11/13) ... Tannehill posted a season-high 130.6 QB rating ... Played on an o-line that helped QB Ryan Tannehill complete 20-of-30 passes (66.7 pct.) for 285 yards and three touchdowns in the 31-24 victory vs. San Francisco ... Tannehill also earned a 130.6 QB rating, tying his season high ... Protected QB Ryan Tannehill who completed 15-of-20 (75.0 pct.) passes for 195 yards, three touchdowns and a 124.0 QB rating in the 26-23 win vs. Arizona (12/11) ... This marked Tannehill's third game of the season with three-plus touchdown passes ... Started and served as a game captain in the 34-13 victory at N.Y. Jets (12/17) ... Protected QB Matt Moore in his first start since 2011 ... Moore completed 12-of-18 (66.7 pct.) throws for 236 yards and a career-high four touchdowns ... Moore also earned a 126.2 QB rating, the fourth highest of his career ... Blocked for RB Jay Ajayi who rushed a career-high 32 times for 206 yards (6.4 avg.) and one touchdown in the 34-21 win at Buffalo (12/24) ... Also protected QB Matt Moore who completed 16-of-30 passes (53.3 pct.) for 233 yards and two touchdowns ... O-line did not allow a sack on the day ...

POSTSEASON: Started in the AFC Wild Card game at Pittsburgh (1/8/17).

**2015** (Dolphins) - Played in and started seven games at right tackle ... Inactive for nine contests ... Started at right tackle in a 17-10 victory at Washington (9/13) ... Helped the offense reach 434 total yards, including 180 rushing yards in start at Tennessee (10/18) ... Helped lead the offense to 503 total yards in 44-26 victory vs. Houston (10/25) ... Opened lanes for running back Lamar Miller to gain 175 yards and one touchdown on 14 carries (12.5 avg.) and also the first back-to-back 100-plus rushing yard games of Miller's career ... Provided protection for quarterback Ryan Tannehill to have the first perfect passer rating (158.3) of his career and throw four touchdown passes ... Missed the remainder of the season due to injury.

**2014** (Dolphins) - Started all 16 games as a rookie ... Started the first nine games at right tackle, before starting the final seven games at left tackle ... Named to NFL.com's Midseason All-Rookie

Team ... Was part of an offensive line that produced 361 first downs for the season, tied for the second-most in a season in franchise history ... Helped running back Lamar Miller surpass the 1,000-yard rushing mark (1,099) for the first time in his career, and protected quarterback Ryan Tannehill on his way to throwing for 4,045 passing yards (most since Dan Marino's 4,453 in 1994) ... It marked the first time in franchise history that the team had a 1,000-yard rusher and 4,000yard passer in a season ... Made his NFL debut in a starting role in the season opener vs. New England (9/7), and paved the way for 191 rushing yards, the fifth-most in a season opener in franchise history ... Blocked for an offense that averaged 7.05 yards per carry (20 rushes for 141 yards), tied for the 10th-highest single-game average in team history, vs. Kansas City (9/21) ... Helped the offense churn out 284 first half yards at Oakland in London (9/28), the most by Miami since Oct. 23, 2000, when the team gained 299 first half yards vs. N.Y. Jets ... Started in 37-0 shutout of San Diego (11/2) and helped the Dolphins offense amass 441 net yards, Tannehill achieve a 125.6 passer rating and throw three touchdown passes, all while giving up no sacks on the day ... Moved into the left tackle position at Detroit (11/9), after tackle Branden Albert left the game in the second quarter with an injury ... Made first career start at left tackle vs. Buffalo (11/13) ... Started at Denver (11/23), left in the first half with an injury and did not return ... Helped Miami's offense set a single-game franchise record with 36 first downs vs. Minnesota (12/21) ...

ROOKIE DOLPHINS LINEMEN: With his 16 starts in 2014, James became the eighth rookie offensive lineman in Dolphins history to start all 16 games in a season, joining tackle Jonathan Martin (2012), center Mike Pouncey (2011), left tackle Jake Long (2008), center Samson Satele (2007), left tackle Wade Smith (2003), right tackle Todd Wade (2000) and left tackle Richmond Webb (1990).

### COLLEGE

Four-year starter (2010-13) at Tennessee ... Started all 49 games played in his career at right tackle ... His 49 starts were the most in school history by an offensive lineman ... Started 12 games as a senior in 2013 ... Received honorable mention All-American and second-team All-Southeastern Conference honors ... Named one of the team's four captains ... Recorded a blocking consistency grade of 87.3 percent, the third-highest in the conference ... Registered 89 knockdowns/key blocks, along with posting seven touchdown resulting blocks for the ground game ... Started all 12 games as a junior in 2012 ... Earned first-team All-SEC honors ... Registered a blocking consistency grade of 89.83 percent, the highest for any offensive lineman in the conference ... Allowed just one sack and four pressures on 477 passing plays ... Started all 12 games as a sophomore in 2011 ... Earned second-team All-SEC honors ... Made 11 touchdown resulting blocks ... Started all 13 games as a freshman in 2010 ... Named to the SEC's All-Freshman Team ... Majored in arts and sciences.

### **PERSONAL**

Attended North Gwinnett High School in Suwannee, Georgia ... Averaged 12 knockdown blocks per game for a 12-1 team that won the Region 7-5A championship and advanced to the state quarterfinals as a senior ... Named after former Miami Heat player and current Heat assistant coach, Juwan Howard ... Participated in the Miami Dolphins "All-Community Team" program under the group name "Ja'Wuan's Zone Blockers" ... As part of the program, he purchased tickets, food vouchers, T-shirts and parking to each of the team's regular season home games and donated them to a charitable organization ... Participated in the Stephen Ross externship at Hard Rock Stadium during the 2017 offseason ... Full name is Ja'Wuan Amir James ... First name is pronounced JUH-wan ... Born June 3, 1992 in Atlanta.

### JA'WUAN JAMES' NFL REGULAR SEASON STATISTICS

GAMES/STARTS: 2014: 16/16, 2015: 7/7, 2016: 16/16 NFL TOTALS: 39/39

### JA'WUAN JAMES' NFL PLAYOFF STATISTICS

**GAMES/STARTS:** 2016: 1/1

### **ADDITIONAL STATS**

Miscellaneous Tackles: 1 in 2014, 1 in 2016 for total of 2.



## 27 // RB STORM JOHNSON

HT: 6-0 // WT: 228 // BORN: 7/10/92 // COLLEGE: CENTRAL FLORIDA '14 ACQUIRED: FA, 2017 // NFL: SECOND SEASON // DOLPHINS: FIRST SEASON

### PRO CAREER

**CAREER TRANSACTIONS:** Signed by the Dolphins on Jan. 10, 2017 ... Signed to the Dolphins practice squad on Nov. 8, 2016 ... Waived by Tampa Bay on Aug. 28, 2016 ... Signed by Tampa Bay on April 25, 2016 ... Waived by Jacksonville on Sept. 4, 2015 ... Originally a seventh-round selection (222nd overall) by Jacksonville in the 2014 NFL draft.

**2016** (Buccaneers/Dolphins) - Spent eight weeks on the Dolphins practice squad ... Was with Tampa Bay during the offseason and training camp before he was waived on Aug. 28.

**2015** (Jaguars) - Spent the offseason and training camp with Jacksonville before he was waived on Sept. 4.

**2014** (Jaguars) - Played six games with one start ... Inactive for nine games ... Did not play one contest ... Recorded 29 carries for 86 yards (3.0 avg.) and two touchdowns ... Added one reception for -4 yards ... Made his NFL debut and totaled four carries for 27 yards (6.8 avg.) vs. Pittsburgh (10/5) ... Made his first NFL start and had 10 carries for 21 yards (2.1 avg.) and one touchdown at Tennessee (10/12) ... Scored a 1-yard touchdown on Jacksonville's first possession for his first NFL score ... Recorded six carries for 16 yards (2.7 avg.) and one touchdown vs. Cleveland (10/19).

### COLLEGE

Two-year letterman (2012-13) and one-year starter at Central Florida ... Transferred from Miami (Fla.) following the 2010 season ... Played in 26 career games with 18 starts ... Recorded career totals of 326 carries for 1,646 yards (5.1 avg.) and 18 touchdowns ... Added 40 receptions for 280 yards (7.0 avg.) and three touchdowns ... Started all 13 games as a junior in 2013 ... Recorded 213 carries for 1,139 yards (5.3 avg.) and 14 touchdowns ... Added 30 receptions for 260 yards (8.7 avg.) and three touchdowns ... His 1,139 yards and 14 rushing touchdowns led the American Athletic Conference ... Earned consensus first-team All-AAC honors ... Helped the school to its best season in program history with a 12-1 record and a Fiesta Bowl victory ... Became only the 10th player in school history to rush for 1,000 yards in a season ... Posted five 100-yard rushing games ... Played in 13 games with five starts as a sophomore at UCF in 2012 ... Recorded 113 carries for 507 yards (4.5 avg.) and four touchdowns ... Added 10 receptions for 20 yards (2.0 avg.) ... Sat out the 2011 season due to NCAA rules after transferring from Miami (Fla.) ... Played in 10 games as a true freshman at Miami (Fla.) in 2010 ... Recorded nine carries for 119 yards (13.2 avg.) and one touchdown ... Majored in interpersonal/organizational communications.

### **PERSONAL**

Attended Loganville (Ga.) High School as a senior in 2009 ... Rushed for 1,932 yards and 31 touchdowns ... Added 11 receptions for 150 yards (13.6 avg.) and two kickoff returns for touchdowns ... Earned second-team All-American honors ... Named the Atlanta Journal

Constitution Class AAAA Player of the Year ... Earned first-team all-state honors ... Played his junior season in 2008 at Buford (Ga.) High School ... Rushed for 1,300 yards and 21 touchdowns ... Helped Buford to back-to-back undefeated seasons ... Born on July 10, 1992.

### STORM JOHNSON'S NFL REGULAR SEASON STATISTICS

					RUSHING					RE	CEIVING	3	
YEAR	TEAM	GP	GS	ATT.	YDS.	AVG.	LG	TD	NO.	YDS.	AVG.	LG	TD
2014	Jacksonville	9	0	49	187	3.8	24	1	7	90	12.9	20	0



### **PRO CAREER**

**CAREER PRO BOWL SELECTIONS: 1 (2015)** 

CAREER TRANSACTIONS: Originally was a fifth-round selection (163rd overall) of the Dolphins in the 2010 NFL draft.

**2016** (**Dolphins**) - Played in six games with six starts ... Missed 10 games after being placed on injured reserve on Oct. 19 ... Recorded 51 tackles (31 solo), 0.5 sacks, one interception and four passes defensed ... Led the team with 12 tackles (six solo) and one pass defensed at Seattle (9/11) ... Led the team with 10 tackles (nine solo), 0.5 sacks and one pass defensed vs. Cleveland (9/25) ... Split a sack of QB Cody Kessler with DT Ndamukong Suh for a loss of 0.5 yards ... Led the team with nine tackles (five solo) and one pass defensed at Cincinnati (9/29) ... Batted down an QB Andy Dalton pass at the line of scrimmage in the fourth quarter ... Totaled five tackles (four solo), one interception and one pass defensed in the 30-15 victory vs. Pittsburgh (10/16) ... Intercepted a QB Ben Roethlisberger pass, returning it 17 yards ... Voted by teammates to serve as a season-long captain ...

HONORS: Named Ike Taylor's Defensive Back of the Week on NFL Now for Week 6 ... SACKS: Had one half-sack during the 2016 season ... He has had at least a half-sack during each of his seven NFL seasons ... His total of nine career sacks is the second-most career sacks by a Dolphins defensive back in team history:

MOST CAREER SACKS BY A DOLPHINS DEFENSIVE BACK											
PLAYER	YEARS	SACKS	PLAYER	YEARS	SACKS						
1. Yeremiah Bell	2004-11	11.0	4. Jerry Wilson	1996-2000	5.5						
2. RESHAD JONES	2010-16	9.0	5. Will Allen	2006-11	4.0						
3. Patrick Surtain	1998-2004	6.5	Calvin Jackson	1994-99	4.0						
3. Liffort Hobley	1987-1993	6.0	Nate Jones	2009-11	4.0						

**2015** (**Dolphins**) - Started all 16 games ... Registered 135 tackles (106 solo), two sacks, five interceptions for 104 yards, including two for touchdowns, 10 passes defensed, two sacks and one fumble recovery ... First player in Dolphins history to record at least 100 tackles, four

interceptions and two sacks in a season ... His five interceptions were the most by a Dolphins' safety since 2002 (Brock Marion) ... Made first start of the season in the 17-10 victory at Washington (9/13) and registered a game-high 12 tackles (seven solo) ... His 12 tackles in Week 1 also led all defensive backs in the NFL ... Named a captain and posted 11 tackles (eight solo) at Jacksonville (9/20) ... Along with linebacker Jelani Jenkins, recorded double-digit tackles for the second consecutive week, which marked the first time a Dolphins player has recorded double-digit tackles in the first two weeks of a season since Zach Thomas accomplished the feat in 2007 ... Registered a game-high 11 tackles (10 solo) vs N.Y. Jets (10/4) ... Recorded eight tackles (five solo) and returned an interception for a touchdown in win at Tennessee (10/18) ... His 30-yard interception return for a touchdown in the third quarter was the second score of his NFL career (10/6/13 vs. Baltimore) ... Totaled eight solo tackles and one interception for a touchdown vs. Houston (10/25), becoming the first player in Dolphins' history to record an interception for a touchdown in back-to-back games ... Racked up seven tackles (six solo) including one sack for a 12-yard loss at Buffalo (11/8) ... Totaled nine tackles (seven solo), including one sack for 1 yard, and one interception in the 20-19 victory at Philadelphia (11/15) ... Posted 10 tackles (seven solo) and one interception in the 15-13 victory vs. Baltimore (12/6) ... Recorded eight solo stops and one interception at San Diego (12/20) ...s. Baltimore (12/6) ... Recorded eight solo stops and one interception at San Diego (12/20) ...

PRO BOWL: Named to his first career Pro Bowl ... Extended Miami's streak to 18 consecutive seasons with a defensive player selected to the Pro Bowl ... Joined cornerback Brent Grimes on the roster and marked the first time since following the 2003 season (cornerback Patrick Surtain and safety Brock Marion) that the Dolphins have had two members of their secondary selected to the Pro Bowl in the same season ... Became the first Dolphins safety to be selected to the Pro Bowl since Yeremiah Bell was named to the game following the 2009 season ... Was the sixth safety in team history to earn Pro Bowl status, joining Jake Scott (1971-75), Dick Anderson (1972-74), Tim Foley (1979), Marion (2000, 2002-03) and Bell ...

HONORS: Named co-winner of the Dan Marino Most Valuable Player award along with wide receiver Jarvis Landry ... Jones became the first safety, and only the second defensive back, to win the MVP award in team history, joining cornerback Brent Grimes (2013) ...

TOP 100 PLAYERS: For the first time in his career, Jones landed a spot on the NFL Network's Top 100 list, based on a poll of players around the league ... He placed as the No. 64 player on the Top 100 list ...

**TACKLES:** Registered 135 tackles (106 solo), two sacks, five interceptions in 2015 ... Became the first player in Dolphins history to record at least 100 tackles, four interceptions and two sacks in a season ... Overall, his 135 tackles led all NFL defensive backs in 2015:

MOST TOTAL TA	ACKLES AMO	NG NFL DEFEN	NSIVE BACK	S IN 2015
PLAYER	TEAM	TOTAL	SOLO	ASSISTS
1. RESHAD JONES	MIAMI	135	106	29
2. Corey Graham	Buffalo	122	91	31
3. Mark Barron	St. Louis	113	76	37
Barry Church	Dallas	113	75	38
5. Deone Bucannon	Arizona	109	90	19

**INTERCEPTIONS:** Jones' five interceptions in 2015 were the most by a Dolphins safety since 2002 (Brock Marion) ... Had consecutive games with an interception return for a touchdown at Tennessee (10/18) and vs. Houston (10/25), becoming the first player in Dolphins history to record an interception for a touchdown in back-to-back games.

**2014 (Dolphins)** - Played and started in 12 games .... Finished with 79 tackles (70 solo), seven passes defensed, three interceptions, one sack and one forced fumble ... Suspended for the first four games of the season ... Activated to Miami's active roster on Oct. 6 ... Made season debut vs. Green Bay (10/12) and led the team with nine solo tackles ... Led the team with seven tackles and added his first interception of the season, returning it for 50 yards in 27-14 win, at Chicago (10/19) ... The interception led to a 10-yard touchdown pass from ΩB Ryan Tannehill to WR Mike Wallace ... Had a team-high eight tackles and recorded a sack for an 8-yard loss at Jacksonville (10/26) ... Led the team in tackles (five solo) for the fourth straight week vs. San Diego (11/2), including one for a loss on an early fourth-and-1 attempt by the Chargers ... Added his second interception of the season in the second quarter and returned it 16 yards ... Recognized by Peter King of The Monday Morning Quarterback as his Defensive Player of the Week for his efforts vs. San Diego ... Had 10 tackles (eight solo) vs. Baltimore

(12/7) ... Registered six total tackles at New England (12/14) ... Posted six tackles vs. Minnesota (12/21) ... Recorded seven tackles vs. N.Y. Jets (12/28).

2013 (Dolphins) - Started all 16 games ... Finished second on the Dolphins with 107 tackles (84 solo) and added four passes defensed, 1.5 sacks and one interception which he returned 25 yards for a touchdown ... It marked his first season with 100-plus tackles ... Led the team in tackles three times and was second four times ... Had three games of double-figure tackles ... Tied for the team lead with six tackles at Cleveland (9/8) ... Had nine tackles including a 0.5 sacks at Indianapolis (9/15) ... Finished second on the team with seven tackles vs. Atlanta (9/22) ... Had three tackles and an interception, picking off a Joe Flacco pass and returning it 25 yards for his first-career touchdown vs. Baltimore (10/6) ... It was the first interception for a touchdown by a Dolphins safety since Brock Marion had a 100-yard return vs. Buffalo on Jan. 6, 2002 ... Led the Dolphins with 10 tackles (nine solo), including a sack of Bills quarterback Thad Lewis for a nine-yard loss, vs. Buffalo (10/20) ... Led the team with 11 tackles vs. N.Y. Jets (12/29).

2012 (Dolphins) - Started all 16 games ... Finished fourth on the Dolphins with 95 tackles (74 solo) and added one sack and two fumble recoveries ... Led the team with four interceptions he returned 28 yards ... Led the Dolphins in tackles once and finished second on the team in tackles three times ... Had two games of double-figure tackles ... Registered three tackles and an interception, picking off a Carson Palmer pass and returning it 8 yards, vs. Oakland (9/18) ... Posted seven stops and an interception at Cincinnati (10/7), picking off an Andy Dalton pass with 1:30 left in the game at midfield to secure the Dolphins' 17-13 win ... Led team with 14 tackles and added a pass defensed and a forced fumble at Buffalo (11/15) ... Had 10 tackles, an interception and a 5-yard sack vs. New England (12/2) ... Involved in three takeaways with one interception and two fumble recoveries vs. Buffalo (12/23) ... His first fumble recovery came when he recovered a WR Steve Johnson fumble that resulted in a Dolphins touchdown ... His second fumble recovery came when he recovered a QB Ryan Fitzpatrick fumble that was caused by a sack by Cameron Wake, which resulted in a Dolphins field goal ... His interception came when he picked off a Fitzpatrick pass on the Dolphins 4-yard line with 1:20 left in the game to seal the Dolphins' 24-10 win.

**2011 (Dolphins)** - Played in 15 games with 12 starts ... Inactive for one game ... Recorded 62 tackles (45 solo), one interception, which he returned 1 yard, and had two sacks for 14 yards in losses ... Led the team in tackles one game and finished second twice ... Led the Dolphins with 12 tackles vs. New England (9/12) ... Finished tied for second with six tackles including one sack, tackling Texans QB Matt Schaub for a 10-yard loss, vs. Houston (9/18) ... Tied for second with four stops vs. Buffalo (11/20) ... Recorded three tackles including one sack, tackling Eagles QB Michael Vick for a 4-yard loss vs. Philadelphia (12/11) ... Had five tackles and one interception, picking off a Ryan Fitzpatrick pass and returning it 1 yard, at Buffalo (12/18).

**2010** (**Dolphins**) - Played in 13 games with two starts at free safety ... Inactive for three games ... Finished with 14 tackles (11 solo), one sack, two passes defensed and an interception ... Also ranked No. 5 on the team with seven special teams tackles and added a fumble recovery ... Made his Dolphins and NFL debut in a reserve role at Buffalo (9/12) ... Had two tackles vs. Tennessee (11/14), including first career NFL sack, tackling QB Vince Young for a 10-yard loss ... Also had first career NFL interception, picking off Young in the end zone for a touchback with 3:28 left in the game to help seal the Dolphins' 29-17 win ... Made his first NFL start vs. Chicago (11/18) and had five tackles ... Had three special teams tackles and played a key coverage role in helping P Brandon Fields post a net average of 49.6 yards per attempt at N.Y. Jets (12/12), a major factor behind the Dolphins' 10-6 win.

### COLLEGE

Three-year letterman (2007-09) and two-year starter at Georgia ... Played in 39 games with 27 starts (14 at strong safety, 13 at free safety) ... Recorded career totals of 206 tackles (129 solo), including 10 stops for losses ... Batted away 13 passes and intercepted 11 others for 174 yards (15.8 avg.) in returns ... Became the eighth player since statistics were kept in 1950 to lead the team in interceptions in consecutive seasons ... Started all 13 games at strong safety as a junior in 2009 ... Named as a second-team All-SEC selection ... Earned the team's Most Improved Player Award for defense ... Ranked No. 2 on the team with 73 tackles (44 solo), including 4.5

stops for losses, and added a forced fumble ... Totaled a team-high four interceptions for 89 yards in returns ... Also deflected seven passes, with three coming on third-down action ... Played in all 13 games with 12 starts as a sophomore in 2008 ... Named second-team Sophomore All-American and added second-team All-SEC honors ... Recipient of the team's Most Improved Defensive Back Award ... Recorded a career-best 76 tackles (45 solo) that included 2.5 stops for loss ... Also recovered a fumble and deflected three passes ... Led the team and tied for fourth in the conference with five interceptions for 32 yards in returns ... Added 38 yards on a pair of punt returns ... Played in all 13 games with two starts as a redshirt freshman in 2007 ... Named the team's Most Improved Defensive Back ... Recorded 57 tackles (40 solo) with three stops for losses ... Had two interceptions for 53 yards in returns ... Also deflected three passes ... Redshirted as a freshman in 2006 ... Majored in housing.

### **PERSONAL**

Attended Booker T. Washington High School in Atlanta ... Earned AAAA All-State and Defensive Player of the Year honors from the Atlanta Journal-Constitution and the Georgia Sports Writers Association as a senior ... Was the No. 1 rated safety in the country by Rivals ... Recorded 82 tackles and two interceptions on defense while scoring 15 touchdowns as a running back and wide receiver on offense ... Posted 71 tackles and 10 interceptions on defense as a junior ... Also lettered in track and basketball ... Participated in the three-day Miami Dolphins Stephen Ross externship in July 2016 in New York ... Took part in the Miami Dolphins Foundation Fishing Tournament and the Kids and Fins Publix Shopping Spree ... Part of the Dolphins All-Community team in which players purchase game tickets for local charities ... Donated money to help purchase toys and meals for the holidays ... Worked with local schools in team's laser tag, Dave & Buster's and go-karting events ... Lists Lil Wayne as his favorite recording artist ... Took part in the second annual Dolphins Cancer Challenge Celebrity Golf Tournament in April 2017 ... Full name is Reshad Monquez Jones ... Born February 25, 1988, in Atlanta.

R	RESHAD JONES' NFL REGULAR SEASON STATISTICS															
					TA	ACKLES			IN	TERC	EPT	ION	S	FU	JMB	BLES
YEAR T	EAM	GΡ	GS	TOT	SOLO	<b>ASST</b>	SK	YDS	NO	YDS	LG	TD	PD	FF	FR	YDS
2010 M	1iami	13	2	14	11	3	1.0	10.0	1	0	0	0	2	0	1	0
2011 M	1iami	15	12	62	45	17	2.0	14.0	1	1	1	0	4	0	0	0
2012 M	1iami	16	16	94	73	21	1.0	5.0	4	28	15	0	9	2	2	24
2013 M	1iami	16	16	107	84	23	1.5	9.0	1	25	25t	1	4	0	0	0
2014 M	1iami	12	12	79	70	9	1.0	8.0	3	62	50	0	7	1	0	0
2015 M	1iami	16	16	135	106	29	2.0	13.0	5	104	42	2	10	0	1	9
2016 M	1iami	6	6	51	31	20	0.5	0.5	1	17	17	0	4	0	0	0
NFL TOTA	ALS	94	80	542	420	122	9.0	59.5	16	237	50	3	40	3	4	33

### ADDITIONAL STATS

Special Teams Tackles: 7 in 2010, 5 in 2011, 1 in 2014 for total of 13.

Punt Returns: 1 for 0 yards in 2012. Kickoff Returns: 2 for 43 yards in 2015.

Defensive Touchdowns: 25-yard interception return vs. Baltimore (10/6/13); 30-yard interception return at Tennessee (10/18/15); 23-yard interception return vs. Houston (10/25); for total of 3.

### SINGLE-GAME HIGHS

Tackles: 14 at Buffalo, 11/15/12

12 vs. New England, 9/12/11

12 at Washington, 9/13/15

12 at Seattle, 9/11/16

11 3 times (last: vs. N.Y. Jets, 10/4/15)

Passes Defensed: 2 vs. Tennessee, 11/14/10

2 at Chicago, 10/19/14

2 vs. Buffalo, 11/13/14

2 vs. Houston, 10/25/15

1 32 times (last: vs. Pittsburgh, 10/16/16)



## 44 // LB DEON LACEY

HT: 6-3 // WT: 235 // BORN: 7/18/90 // COLLEGE: WEST ALABAMA '13 ACQUIRED: FA, 2017 // NFL: FIRST SEASON // DOLPHINS: FIRST SEASON

### PRO CAREER

**CAREER TRANSACTIONS:** Signed by the Dolphins on Jan. 10, 2017 ... Waived by Dallas on Aug. 27, 2013 ... Originally signed by Dallas as an undrafted college free agent on May 10, 2013.

2014-16 (CFL) - Played three seasons with the Canadian Football League's Edmonton Eskimos ... Recorded career totals of 114 tackles, seven sacks, three interceptions, four forced fumbles and five fumble recoveries ... Added 68 special teams tackles ... Played in all 18 games in 2016 ... Recorded 87 tackles, one sack, three interceptions and one fumble recovery ... Added 16 special teams tackles ... His 87 tackles were sixth in the CFL ... Played in all 18 games in 2015 ... Recorded 18 tackles, six sacks, four forced fumbles and two fumble recoveries ... Added 23 special teams tackles ... Helped Edmonton win the Grey Cup ... Played in all 18 games in 2014 ... Recorded nine tackles and two fumble recoveries ... Added 29 special teams tackles ... Named to the CFL West All-Star team as a special teams player ... His 29 special teams tackles set a team record and led the CFL.

**2013 (Cowboys)** - Spent the offseason and training camp with Dallas before being waived on Aug. 27.

### **COLLEGE**

Four-year letterman (2009-12) and three-year starter at West Alabama ... Played in 49 career games with 36 starts ... Recorded career totals of 281 tackles (171 solo), nine sacks, five interceptions, 15 passes defensed and five forced fumbles ... Started 36 consecutive games to finish his career ... Started all 13 games as a senior in 2012 ... Recorded 68 tackles (46 solo), two sacks, one interception, three passes defensed and one forced fumble ... Earned first-team All-Gulf South Conference honors at linebacker ... Started all 12 games as a junior in 2011 ... Recorded 97 tackles (43 solo), four sacks, two interceptions, six passes defensed, two forced fumbles and one fumble recovery ... Named GSC Defensive Player of the Year ... Earned All-American honors ... Started all 11 games as a sophomore in 2010 ... Recorded 49 tackles (34 solo), one interception, five passes defensed and two forced fumbles ... Played in all 13 games as a redshirt freshman in 2009 ... Recorded 67 tackles (48 solo), three sacks, one interception and one pass defensed ... Added a blocked field goal ... Redshirted in 2008 ... Majored in physical education.

### **PERSONAL**

Attended Hueytown (Ala.) High School ... Earned all-state, all-metro and defensive player of the year honors ... Served as a team captain as a senior in 2007 ... Also participated in basketball and track and field ... Set the school record in the 400 meters with a time of 52.57 seconds ... Born on July 18, 1990.



## 14 // WR JARVIS ANDRY

HT: 5-11 // WT: 208 // BORN: 11/28/92 // COLLEGE: LOUISIANA STATE '14 ACQUIRED: D2, 2014 // NFL: FOURTH SEASON // DOLPHINS: FOURTH SEASON

### PRO CAREER

CAREER PRO BOWL SELECTIONS: 2 (2015-16)

CAREER TRANSACTIONS: Originally a second-round draft selection (63rd overall) of the Dolphins in the 2014 NFL draft.

2016 (Dolphins) - Started all 16 games ... Recorded 94 receptions for 1,136 yards (12.1 avg.) and four touchdowns ... Rushed five times for 17 yards (3.4 avg.) ... Returned 16 punts for 163 yards (10.2 avg.) ... Tied for seventh in the NFL in receptions (94), 10th in receiving yards (1,136) and tied for seventh in receptions on third down (26) ... His 1,136 receiving yards were the eighth-best in Dolphins history ... Hauled in 10 receptions for 135 yards (13.7 avg.) at New England (9/18) ... Eclipsed the 2,000 career-receiving-yard benchmark ... Became the secondfastest player in team history to reach 2,000 career receiving yards (34 games) after WR Mark Duper did so in 28 games ... Recorded seven receptions for 120 yards (17.1 avg.) and one touchdown vs. Cleveland (9/25) ... His first receiving touchdown of the season came on a 42yard throw from QB Ryan Tannehill ... Posted back-to-back 100-yard receiving games for the first time in his career ... Tied a franchise record that he set in 2015 with 24 receptions through the first three games of the season ... Hauled in seven receptions for 91 yards (13.0 avg.) in the 30-15 win vs. Pittsburgh (10/16) ... Recovered an onside kick attempt by Pittsburgh with 1:02 remaining in the fourth quarter ... Caught five passes for 78 yards (15.6 avg.) in the 28-25 victory vs. Buffalo (10/23) ... Caught a pass from QB Ryan Tannehill for a successful twopoint conversion attempt in the third quarter ... Recovered an onside kick attempt by Buffalo with 14 seconds remaining in the fourth quarter ... Recorded three receptions for 33 yards (11.0 avg.) in the 27-23 victory vs. N.Y. Jets (11/6) and eclipsed the 2,500 career receiving yards mark ... Recorded five receptions for 28 yards (5.6 avg.) and one touchdown in the 14-10 victory at Los Angeles (11/20) ... Caught a 10-yard touchdown pass with 4:02 remaining in the fourth quarter to give Miami its first score of the game ... Recorded his fifth-career regular season game with 10-plus catches, setting a Dolphins regular-season career record at Baltimore (12/4) ... Landry is the only player in franchise history to record three career regular season games with 11 or more catches ... Caught four passes for 103 yards (25.8 avg.) in the 26-23 win vs. Arizona (12/11) ... Posted a season-high 71-yard catch in the third quarter, placing the offense at Arizona's 3-yard line ... Recorded three receptions for 108 yards (36.0 avg.) and one touchdown in the 34-13 victory at N.Y. Jets (12/17) ... Hauled in a 66-yard catch-and-run touchdown from QB Matt Moore, extending Miami's lead 34-10 in the third quarter ... The touchdown catch pushed him over the 1,000-yard receiving mark for the second consecutive year ... This was also Landry's second consecutive 100-yard performance, fourth 100-yard game of the season and the seventh of his career ...

POSTSEASON: Led the team with 11 receptions for 102 yards (9.3 avg.) in the AFC Wild Card game at Pittsburgh (1/8/17) ... Tied the Dolphins record for most receptions in a playoff game ... Posted the 13th 100-yard receiving performance in team postseason history ...

PRO BOWL: Named to the AFC Pro Bowl roster, replacing Bengals WR A.J. Green ... Started at wide receiver, but did not record any statistics ...

HONORS: Ranked No. 42 overall on the NFL Network's "The Top 100 Players of 2017"

as voted on by the players ...

AMONG ALL-TIME SINGLE-SEASON DOLPHINS RECEIVERS: Landry's 110 receptions in 2015 set the team record for most receptions in a season ... He totaled 94 receptions in

2016 and 84 receptions as a rookie, giving him three of the top-six single-season reception totals in franchise history, including the top two:

MOST SINGLE	-SEASO	N REC	EPTIONS IN DOLI	PHINS HIS	TORY
PLAYER	YEAR	REC.	PLAYER	YEAR	REC.
1. JARVIS LANDRY	2015	110	7. Chris Chambers	2005	82
2. JARVIS LANDRY	2016	94	8. Brandon Marshall	2011	81
3. O.J. McDuffie	1998	90	9. Davone Bess	2010	79
4. Mark Clayton	1988	86	10. O.J. McDuffie	1997	76
Brandon Marshall	2010	86	Davone Bess	2009	76
6. JARVIS LANDRY	2014	84	Brian Hartline	2013	76

BACK-TO-BACK 1,000-YARD SEASONS: Landry became the sixth Dolphins player to ever post consecutive 1,000-yard receiving seasons with 1,157 yards in 2015 and 1,136 yards in 2016 ... Other Dolphins receivers to accomplish the feat include Mark Clayton, Mark Duper, Irving Fryar, Brian Hartline and Brandon Marshall ... Landry was the first Dolphins player to top 1,000 receiving yards in back-to-back seasons since Brian Hartline did so in 2012 and 2013 ...

AMONG ĂLL-TIME DOLPHINS RECEIVERS BY MONTH: Landry had three of the most productive single months in Dolphins history ... His 35 receptions in December of 2014 were the second-most by a Dolphins receiver in any month in franchise history and the most by a player in a December ... His 34 receptions in November of 2015 are the third-most receptions by a Dolphins player in any month and the second-most by a player in a November ... He holds the team record for most catches in a September with 31 in 2016, which is tied for fifthmost of any month in Dolphins history:

MOST RECEPTIONS BY A DOLPHINS PLAYER IN A MONTH								
PLAYER	MONTH	YEAR	RECEPTIONS					
1. O.J. McDuffie	November	1998	36					
2. JARVIS LANDRY	DECEMBER	2014	35					
3. JARVIS LANDRY	NOVEMBER	2015	34					
4. Chris Chambers	December	2005	32					
5. Terry Kirby	December	1993	31					
JARVIS LANDRY	SEPTEMBER	2016	31					

**DOUBLE-DIGIT CATCH GAMES:** Landry recorded two games during the 2016 season with 10-plus catches, including 10 receptions at New England (9/18) and 11 receptions at Baltimore (12/4) ... He has three career regular season games with 11-plus receptions and is the only player in franchise history to record multiple regular season games with at least 11 catches ...

**FIRST THREE NFL SEASONS:** Landry recorded 288 receptions in his first three NFL seasons, which ties him with his college teammate, N.Y. Giants WR Odell Beckham Jr., for the most all-time receptions in the first three seasons of an NFL career:

MOST RECEPTION	ONS BY AN	NFL PLAYE	r in first t	HREE SEAS	SONS
TEAM	PLAYER	FIRST YEAR	SECOND YEAR	THIRD YEAR	TOTAL
1. JARVIS LANDRY	MIAMI	84 (2014)	110 (2015)	94 (2016)	288
Odell Beckham Jr. 3. A.J. Green	N.Y. Giants Cincinnati	91 (2014) 65 (2011)	96 (2015) 97 (2012)	101 (2016) 98 (2013)	288 260
4. Anquan Boldin	Arizona	101 (2003)	56 (2004)	102 (2005)	259
5. DeAndre Hopkins	Houston	52 (2013)	76 (2014)	111 (2015)	239

HIGHEST PERCENTAGE OF TARGETS CAUGHT: Landry has caught 288 of the 409 passes thrown his way during his first three NFL seasons ... His percentage of targets caught is 70.4, which is the third-highest in the NFL among active wide receivers with a minimum of 200 targets since the start of 2014:

### HIGHEST PERCENTAGE OF TARGETS CAUGHT FROM 2014-16

PLAYER	TEAM	TARGETS	RECEPTIONS	PERCENTAGE
1. Cole Beasley	Dallas	222	164	73.9%
2. Doug Baldwin	Seattle	326	238	73.0%
3. JARVIS LANDRY	MIAMI	409	288	70.4%
4. Antonio Brown	Pittsburgh	528	371	70.3%
5. Larry Fitzgerald	Arizona	399	279	69.9%

MOST RECEPTIONS IN A POSTSEASON GAME: Landry caught 11 passes in Miami's AFC Wild Card game at Pittsburgh (1/8/17), tying the team's single-game postseason record set by WR O.J. McDuffie on Dec. 30, 1995 at Buffalo:

MOST RECEPTIONS IN A DOLPHINS POSTSEASON GAME								
PLAYER	DATE	OPP.	REC.	YARDS	AVG.	TDs		
1. JARVIS LANDRY	1/8/17	AT PITTSBURGH	11	102	9.3	0		
O.J. McDuffie	12/30/95	at Buffalo	11	154	14.0	1		
3. Tony Nathan	1/20/85	at San Francisco*	10	83	8.3	0		
Tony Nathan	1/4/86	vs. Cleveland	10	101	10.1	0		
5. Mark Duper	12/31/83	vs. Seattle	9	117	13.0	1		
O.J. McDuffie	1/9/99	at Denver	9	118	13.1	0		
Tony Nathan	1/2/82	vs. San Diego	9	114	12.7	1		
* Super Bowl								

THIRD DOWN RECEPTIONS: Landry caught 26 passes for 335 yards (12.9 avg.) on third downs ... The 26 receptions were tied for seventh and the 335 yards ranked No. 9 in the NFL in 2016 ... 1,000-YARD DUOS: With 1,136 receiving yards, Landry joined RB Jay Ajayi as just the second Dolphins duo to post 1,000 yards rushing and receiving ... Ajayi rushed for 1,272 yards ... The only other time the Dolphins had a 1,000-yard duo was in 2011 when RB Reggie Bush rushed for 1,086 yards and WR Brandon Marshall posted 1,124 receiving yards.

2015 (Dolphins) - Played in all 16 games with 14 starts ... Recorded 110 receptions for 1,157 yards (10.5 avg.) with four touchdowns ... Added 18 rushes for 113 yards (6.3 avg.) with one touchdown ... Returned 36 punts with 16 fair catches for 356 yards (9.9 avg.) with one touchdown and a long of 69 yards ... Added 13 kickoff returns for 321 yards (24.7 avg.) with a long of 50 yards ... Ranked No. 4 in the NFL in receptions and No. 5 in yards after catch (583) ... His punt return yards were fourth-best in the league ... Started at wide receiver and led the team in catches with eight for 53 yards (6.6 avg.) in a win at Washington (9/13) ... Named AFC Special Teams Player of the Week after returning a punt for 69 yards and the go-ahead touchdown ... First Dolphins punt return for a touchdown since 2012 (Marcus Thigpen at Houston) ... Marked the third punt return for a touchdown in a Dolphins season opener (Marcus Thigpen at Houston in 2012 and Tom Vigorito at N.Y. Jets in 1982) ... Totaled eight receptions for 110 yards (13.8 avg.) and one rush for 6 yards at Jacksonville (9/20) ... Topped the 100-catch mark in his 18th career game, becoming the fastest player in Dolphins history to reach 100 career receptions (previous record was 26 games by Davone Bess and Troy Stradford) ... Caught eight passes for 67 yards (8.4 avg.) vs. Buffalo (9/27) ... Set a franchise record with 24 receptions through the first three games of the season ... Reeled in three passes for 42 yards (14.0 avg.) and rushed twice for 24 yards (12.0 avg.) and one touchdown in a start at Tennessee (10/18) ... Scored the first rushing touchdown of his NFL career on a 22-yard run in the first quarter ... Became the first Dolphins wide receiver to score a rushing touchdown since Brian Hartline scored on a 16-yard run against Pittsburgh in 2010 ... Registered five receptions for 83 yards (16.6 avg.) and two touchdowns in start vs. Houston (10/25) ... His 50-yard touchdown reception was his longest reception of the season ... Set season highs in both receptions and yards with 13 catches for 165 yards (12.7 avg.) and one touchdown at N.Y. Jets (11/29) ... His third reception of the game was his 150th career reception in just his 27th career game ... Became the fastest player to top 150 receptions in Dolphins history ... Caught 11 passes for 99 yards (9.0 avg.) vs. N.Y. Giants (12/14) ... Totaled eight receptions for 54 yards (6.8 avg.) at San Diego (12/20) ... During the game, he set a new Dolphins single-season record for receptions as he passed O.J. McDuffie, who caught 90 passes in 1998 ... Recorded seven receptions for 111 yards (15.9 avg.) in a start vs. Indianapolis (12/27) ... With his 15-yard reception in the fourth quarter, he recorded his 100th catch of the year and he became the first player in team history to record 100-plus receptions in a season ... Finished the game sitting at

1,085 receiving yards for the season, becoming the eighth receiver (19th time overall) in team history to surpass 1,000 yards ... Finished the season with 110 receptions, which set a team record for most receptions in a season ... With 84 receptions in 2014 and 110 receptions in 2015, he has 194 receptions in his first two NFL seasons, which is the most in NFL history ... His total of 1,947 combined yards ranked No. 5 in club annals ...

PRO BOWL: Named to his first career Pro Bowl ... Became the eighth wide receiver in team history to be selected to the Pro Bowl and first since Brandon Marshall in 2011 ... Joined Mark Duper (1983) and Mark Clayton (1984) as the only wide receivers in team history to earn a spot on the Pro Bowl roster following his second NFL season ...

PLAYER OF THE WEEK: Named AFC Special Teams Player of the Week after returning a punt for 69 yards for the go-ahead touchdown in the season-opening win at Washington (9/13) ... It was the second time in Landry's career he was recognized for his special teams work as he was named AFC Special Teams Player of the Month for October 2014 ... It marked the first time a Dolphins player had been named AFC Special Teams Player of the Week since Week 8 of the 2012 season when Olivier Vernon was recognized for a performance against the N.Y. Jets ... The last Dolphins returner to win AFC Special Teams Player of the Week honors was Ted Ginn Jr., who won the award in 2009 after returning two kickoffs for a touchdown in a victory at the N.Y. Jets ...

NFL TOP 100 PLAYERS: Landry was ranked as the No. 98 player on the NFL Network's list of the Top 100 for 2016, an annual list which is based on a poll of players around the NFL ...

HONORS: Named co-winner of the Dan Marino Most Valuable Player award along with S Reshad Jones ... It marked only the fifth time in team history a wide receiver won the MVP award, as Landry joined Paul Warfield (1970), O.J. McDuffie (1997-98), and Chris Chambers (2005) ...

DOLPHINS RUSHING LEADER'S AMONG RECEIVERS: Landry had one of the most productive rushing seasons by a Dolphins receiver in franchise history in 2015 ... Overall, he recorded 18 carries for 113 yards (6.3 avg.) and a touchdown in 2015 ... His 18 rushing attempts are the most by a Dolphins receiver in a season, breaking the previous record of 14 attempts by Nat Moore in 1977 ... His 113 rushing yards on the season is the second-highest single-season total by a Dolphins wide receiver, surpassed only by the 115 rushing yards produced by Paul Warfield in 1971 ... When Landry rushed twice for 24 yards (12.0 avg.) and one touchdown at Tennessee (10/18), he scored the first rushing touchdown of his NFL career on a 22-yard run in the first quarter and became the first Dolphins wide receiver to score a rushing touchdown since Brian Hartline scored on a 16-yard run against Pittsburgh in 2010 ...

FIRST TWO NFL SEASONS: Landry recorded 194 receptions over the course of his first two seasons, which is the most in NFL history by a player in his first two NFL seasons:

MOST RECEPTION	ONS BY AN	NFL PLAYE	R IN FIRST TWO	SEASONS
TEAM	PLAYER	FIRST YEAR	SECOND YEAR	TOTAL
1. JARVIS LANDRY	MIAMI	84 (2010)	110 (2015)	194
2. Odell Beckham Jr.	N.Y. Giants	91 (2104)	96 (2015)	187
3. Marques Colston	New Orleans	70 (2006)	98 (2007)	168
4. A.J. Green	Cincinnati	65 (2011)	97 (2012)	162
5. Reggie Bush	New Orleans	88 (2006)	73 (2007)	161
Larry Fitzgerald	Arizona	58 (2004)	103 (2005)	161

AMONG SECOND-YEAR NFL RECEIVERS: Landry's 110 catches in 2015 were the second-most receptions by a second-year player, behind only WR Isaac Bruce, who recorded 119 receptions in 1995 as a member of the St. Louis Rams:

MOST RECEPT	ONS BY NFL P	LAYERS IN SEC	OND SEASON
PLAYER	TEAM	YEAR	RECEPTIONS
1. Isaac Bruce	St. Louis	1995	119
2. JARVIS LANDRY	MIAMI	2015	110
3. Larry Fitzgerald	Arizona	2005	103
4. Brandon Marshall	Denver	2007	102
5. Marques Colston	New Orleans	2007	98
6. A.J. Green	Cincinnati	2012	97
7. Odell Beckham Jr.	N.Y. Giants	2015	96
8. Kendall Wright	Tennessee	2013	94
9. Lionel Taylor	Denver	1960	92
10. Sterling Sharpe	Green Bay	1989	90

2014 (Dolphins) - Played in all 16 games with 11 starts as a rookie ... Recorded 84 receptions for 758 yards (9.0 avg.) with five touchdowns ... Added two rushes for -4 yards (-2.0 avg.) ... Returned 25 punts for 204 yards (8.2 avg.) with a long of 32 yards ... Added 34 kickoff returns for 954 yards (28.1 avg.) with a long of 74 yards ... He ranked No. 4 in the NFL in average kickoff return average ... Played in his first career game vs. New England (9/7) and returned two kickoffs for 56 yards (29.0 avg.) and three punts for 24 yards (8.0 avg.) ... Caught his first career pass at Buffalo (9/14) and finished the game with five receptions for 49 yards (9.8 avg.) ... Had a 74-yard kickoff return in the third quarter vs. Kansas City (9/21) and finished the day with 174 kickoff yards on five returns (34.8 avg.), the ninth-most kick return yards for a rookie in a single game in Dolphins history ... Also caught three passes for 24 yards (8.0 avg.) ... Ranked No. 2 on the team with four receptions for 38 yards (9.5 avg.) at Oakland in London (9/28) ... Made first career start at wide receiver vs. Green Bay (10/12) and recorded six receptions for 75 yards and caught his first touchdown pass, 11 yards from QB Ryan Tannehill on the opening drive of the second half ... Added two returns for 91 yards (45.5 avg.), including a 54-yarder ... Recorded four receptions for 46 yards (11.5 avg.) at Chicago (10/19) ... Returned one kickoff for 32 yards at Jacksonville (10/26) and added three receptions for 23 yards (7.7 avg.) ... Recorded a 14-yard touchdown reception in the third quarter vs. the Chargérs (11/2) ... Posted seven receptions for 53 yards (7.6 avg.) at Detroit (11/9) and added two kickoff returns for 77 yards (38.5 avg.) ... Recorded his third touchdown of the season on an 8-yard reception in the fourth quarter vs. Buffalo (11/13) ... Recorded seven receptions for 50 yards (7.1 avg.) nd two touchdowns at Denver (11/23) ... His two touchdown receptions were the most by a Dolphins rookie since WR Chris Chambers recorded two touchdown receptions on Dec. 10, 2001 ... Caught a season-high eight passes for 68 yards (8.5 avg.) at N.Y. Jets (12/1) ... Recorded six receptions for 55 yards vs. Baltimore (12/7) ... Had a season-high 99 yards on eight receptions at New England (12/14) ... Posted eight receptions for 31 yards vs. Minnesota (12/21) ... Closed season with five catches for 55 yards vs. N.Y. Jets (12/28) ...

AMONG ALL-TIME DOLPHINS RECEIVERS: After being inserted into the starting lineup in Week 6 vs. Green Bay (10/12), Landry caught at least five passes in 12 of the final 14 games of the season ... Further, he recorded five-or-more receptions in each of the last nine games of the season to set a new franchise single-season record for consecutive games with five-or-more receptions, surpassing O.J. McDuffie's eight-straight games in 1998 ... Extended the streak to 12 games by catching five-plus passes in the first three contests of the 2016 season ...

AMÓNG ALL-TIME DOLPHINS ROOKIES: Landry's 84 receptions were the most on the team and set a Dolphins rookie record, while his five receiving touchdowns were tied for second-most by a rookie in a single season in franchise history:

MIAMI DO	MIAMI DOLPHINS ROOKIE RECEIVING LEADERS											
RECEPTIONS RECEIVING TOUCHDOWNS												
PLAYER	YEAR	NO.	PLAYER	YEAR	TDS.							
1. JARVIS LANDRY	2014	84	1. Chris Chambers	2001	7							
2. Terry Kirby (RB)	1993	75	2. JARVIS LANDRY	2014	5							
3. Jack Clancy	1967	67	Andre Brown	1989	5							
4. Davone Bess	2008	54	4. Randy McMichael	2002	4							
5. Troy Stradford (RB)	1987	48	5. Six players		3							
Chris Chambers	2001	48										

Over the course of the season, Landry recorded 758 receiving yards, 1,158 combined return yards and -4 rushing yards ... His 1,912 all-purpose yards were the second-most among all Dolphins rookies in a season:

MOST ALL-PURPOSE YARDS BY A DOLPHINS ROOKIE										
PLAYER	YEAR	RUSH	REC	RET	ALL-PURPOSE					
1. Ted Ginn Jr.	2007	3	420	1,663	2,086					
2. JARVIS LANDRY	2014	-4	758	1,158	1,912					
3. Wes Welker	2004	0	0	1,777	1,777					

AMONG ALL-TIME NFL ROOKIES: Landry's 84 receptions in 2014 are the seventh-most for a rookie in NFL history and were sixth-most at the time:

ALL-TIME N	FL ROOKIE REC	CEIVER RECEPTION	N LEADERS
PLAYER	TEAM	YEAR	RECEPTIONS
1. Anquan Boldin	Arizona	2003	101
2. Michael Thomas	New Orleans	2016	92
3. Odell Beckham	N.Y. Giants	2014	91
Eddie Royal	Denver	2008	91
5. Terry Glenn	New England	1996	90
6. Reggie Bush (RB)	New Orleans	2006	88
7. JARVIS LANDRY	MIAMI	2014	84
8. Earl Cooper	San Francisco	1980	83
9. Keith Jackson	Philadelphia	1988	81
10. Michael Clayton	Tampa Bay	2004	80

In addition, Landry's 84 receptions was the second-most receptions by a NFL rookie in 2014:

2014 NFL ROOKIE RECEPTION LEADERS											
PLAYER	TEAM	GAMES	REC	YDS	TD						
1. Odell Beckham	N.Y. Giants	12	91	1,305	12						
2. JARVIS LANDRY	MIAMI	16	84	758	5						
<ol><li>Kelvin Benjamin</li></ol>	Carolina	16	73	1,008	9						
4. Mike Evans	Tampa Bay	15	68	1,051	12						
5. Jordan Matthews	Philadelphia	16	67	872	8						

HIGHEST PERCENTAGE OF TARGETS CAUGHT: Landry caught 84 of the 112 passes thrown his way in 2014 ... His percentage of targets caught was 75.0, the second-highest percentage in the NFL in 2014 among wide receivers with a minimum of 50 receptions:

HIGHEST PERCENTAGE OF TARGETS CAUGHT IN 2014										
PLAYER	TEAM	TARGETS	RECEPTIONS	PERCENTAGE						
1. Kenny Stills	New Orleans	83	63	75.9%						
2. JARVIS LANDRY	MIAMI	112	84	75.0%						
3. Randall Cobb	Green Bay	127	91	71.7%						
4. Emmanuel Sanders	Denver	141	101	71.6%						
5. Antonio Brown	Pittsburgh	181	129	71.3%						

SPECIAL TEAMS PLAYER OF THE MONTH: Landry was named AFC Special Teams Player of the Month for October ... He returned five kickoffs for 178 yards (35.6), with a long of 54 yards ... The 35.6 average kickoff return was second-highest in the NFL in October and is the highest October average in franchise history ... He was the first Miami special teams player to be honored with the monthly award since kicker Dan Carpenter was recognized for his accomplishments during the month of October in 2010.

#### COLLEGE

Three-year letterman (2011-13) and one-year starter at Louisiana State ... Played in 40 career games with 12 starts ... Finished with career totals of 137 receptions for 1,809 yards (13.2 average) and 15 touchdowns ... Added 87 yards on five kickoff returns and 38 yards on three punt returns ... Registered 21 tackles (10 solo) and a pair of fumble recoveries on special teams ... Played in 13 games with 10 starts as a junior in 2013 ... Named second-team All-Southeastern Conference as a junior in 2013 ... Named the recipient of the 2013 Charles McClendon Award, which goes to the school's most valuable player ... Served as team captain ... Recorded 77 receptions for 1,193 yards (15.5 avg.) with 10 touchdowns ... Had five 100-yard games ... Led the team while ranking No. 3 in the league and No. 18 in the nation in yards receiving ... Paced the Tigers with 77 catches, the third-best season total in school history ... His 10 touchdowns, ranked No. 3 in the SEC and No. 22 in the nation ... Played in 13 games with one start as a sophomore in 2012 ... Led team with 56 receptions for 573 yards

(10.2 avg.) and five touchdowns ... Posted a team-high nine special team tackles and also recovered a pair of fumbles ... Added 76 yards on four kickoff returns and 7 yards on a punt return ... Played in 14 games with one start as a freshman in 2011 ... Recorded four receptions for 43 yards (10.8 avg.) ... Returned a punt 31 yards, had an 11-yard kickoff return and led the special teams units with 11 tackles (five solo) ... Majored in sports administration.

#### **PERSONAL**

Attended Lutcher (La.) High School ... Ranked as the nation's top wide receiver by MaxPreps.com and the fourth-best receiver by Rivals.com and Scout.com as a senior ... Named team's most valuable player in the 2011 Under Armour All-America Game after catching eight passes for 70 yards and a touchdown ... Registered 51 catches for 716 yards (14.0 avg.) and 11 TDs as a senior ... Recorded 62 receptions for 1,158 yards (18.7 avg.) and 13 touchdowns as a junior ... Brother, Gerard, played football at Southern University ... Cousin of NFL defensive tackle Glenn Dorsey, who starred at LSU (2004-07) ... Hosted "Jarvis Landry's Hometown GiveBack" at his alma mater, Lutcher High School, in Baton Rouge during the 2015-16 offseason ... In 2015, the event was for 50 disadvantaged kids and supplied each participant with school supplies for the upcoming school year ... In 2016, the event hosted 100 boys from the St. James Parish area and Landry announced the formation of his Building Winners Academic Scholarship, granted annually to one graduating senior at Lutcher High School ... Hosted a youth football camp at Archbishop McCarthy High School in Southwest Ranches, Florida in 2016-17 invited a Make-A-Wish child to the camp ... Promoted financial literacy in partnership with Bank United 4 Downs for Finance program throughout the 2015-16 seasons ... Participated in the NFL UK Live Tour in April 2017 ... Has a daughter, Joy ... Full name is Jarvis Charles Landry ... Born Nov. 28, 1992 in Convent, Louisiana.

JARVIS	JARVIS LANDRY'S NFL REGULAR SEASON STATISTICS												
RECEIVING RUSHING													
YEAR TEAM	GP	GS	NO.	YDS.	AVG.	LG	TD	ATT.	YDS.	AVG.	LG	TD	
2014 Miami	16	11	84	758	9.0	25	5	2	-4	-2.0	4	0	
2015 Miami	16	14	110	1,157	10.5	50t	4	18	113	6.3	22t	1	
2016 Miami	16	16	94	1,136	12.1	71	4	5	17	3.4	13	0	
NFL TOTALS 48 41 288 3,051 10.6 71 13 25 126 5.0 22t 1													

	J	ARVIS	LAI	NDR'	Y'S N	IFL P	LAY	OFF	STAT	ISTIC	CS		
	RECEIVING RUSHING												
YEAR	YEAR TEAM GP GS NO. YDS. AVG. LG TD ATT. YDS. AVG. LG TD										TD		
2016 Miami 1 1 11 102 9.3 17 0 0 0 0.0 0										0			

JAR	VIS L	ANDRY'S	NFL	REGU	ILAR :	SEA:	SON	REI	URN	SIAI	ISTIC	LS
KICKOFF RETURNS PUNT RETURNS												
YEAR	<b>TEAM</b>	RET.	YDS.	AVG.	LG	TD	NO.	FC	YDS.	AVG.	LG	TD
2014	Miami	34	954	28.1	74	0	25	19	204	8.2	32	0
2015	Miami	13	321	24.7	50	0	36	16	356	9.9	69t	1
2016	Miami	0	0	0.0	0	0	16	15	163	10.2	20	0
NFL T	OTALS	47	1,275	27.1	74	0	77	50	723	9.4	69t	1

JAR\	IS LAND	RY'S I	NFL P	LAYO	OFF	RETU	JRN	STAT	<b>TISTIC</b>	CS	
KICKOFF RETURNS PUNT RETURNS											
YEAR TEAM	RET.	YDS.	AVG.	LG	TD	NO.	FC	YDS.	AVG.	LG	TD
2016 Miami	0	0	0.0	0	0	1	0	9	9.0	9	0

#### **ADDITIONAL STATS**

Passing: 1-of-1 for 9 yards in 2015, 0-of-1 for 0 yards in 2016 for total of 1-of-2 for 9 yards.

Special Teams Tackles: 1 in 2014, 1 in 2016 for total of 2.

Special Teams Fumble Recoveries: 2 in 2014.

Miscellaneous Tackles: 1 in 2014, 2 in 2016 for total of 3.

#### SINGLE-GAME HIGHS

	•	SINGLE-GAINE HIG
Receptions:	13	at N.Y. Jets, 11/29/15
•	11	vs. N.Y. Giants, 12/14/15
	11	at Baltimore, 12/4/16
	11	at Pittsburgh, 1/8/17*
	10	at Buffalo, 11/8/15
	10	at New England, 9/18/16
Receiving Yards	165	at N.Y. lets 11/29/15

Receiving Yards: 165 at N.Y. Jets, 11/29/15 135 at New England, 9/18/16 120 vs. Cleveland, 9/25/16 111 vs. Indianapolis, 12/27/15

110 at Jacksonville, 9/20/15

Longest Receptions: 71 vs. Arizona, 12/11/16

66t at N.Y. Jets, 12/17/16 50t vs. Houston, 10/25/15 47 vs. Dallas, 11/22/15 42t vs. Cleveland, 9/25/16 TD Receptions: 2 at Denver, 11/23/14

2 vs. Houston, 10/25/15 1 9 times (last: vs. New England, 1/1/17)

Rushes:

5 at Buffalo, 11/8/15
2 vs. N.Y. Jets, 10/4/15
2 at Tennessee, 10/18/15
2 vs. New England, 1/3/16
2 vs. Cleveland, 9/25/16
Rushing Yards:
29 vs. N.Y. Jets, 10/4/15

Rushing Yards:

29 vs. N.Y. Jets, 10/4/15
24 at Tennessee, 10/18/15
20 at Buffalo, 11/8/15
16 vs. Cleveland, 9/25/16
14 at Washington, 9/13/15

Longest Rushes: 22t at Tennessee, 10/18/15 15 vs. N.Y. Jets, 10/4/15 14 at Washington, 9/13/15

14 vs. N.Y. Jets, 10/4/1513 vs. Cleveland, 9/25/16

#### 100-YARD RECEIVING GAMES (7)

DATE	OPPONENT	ATT.	YDS.	AVG.	LG	TD
9/20/15	at Jacksonville	8	110	13.8	36	0
11/29/15	at N.Y. Jets	13	165	12.7	40	1
12/27/15	vs. Indianapolis	7	111	15.9	26	0
9/18/16	at New England	10	135	13.5	33	0
9/25/16	vs. Cleveland	7	120	17.1	42t	1
12/11/16	vs. Arizona	4	103	25.8	71	0
12/17/16	at N.Y. Jets	3	108	36.0	66t	1

#### 2014 GAME-BY-GAME STATISTICS

			RECEIVING				RUSHING					
DATE	OPPONENT	P/S	NO.	YDS.	LG	TD	ATT.	YDS.	LG	TD	W/L	SCORE
9/7	NEW ENGLAND	1/0	0	0	-	0	0	0	-	0	W	33-20
9/14	at Buffalo	1/0	5	49	16	0	0	0	-	0	L	10-29
9/21	KANSAS CITY	1/0	3	24	16	0	0	0	-	0	L	15-34
9/28	at Oakland	1/0	4	38	18	0	0	0	-	0	W	38-14
10/12	GREEN BAY	1/1	6	75	21	1	0	0	-	0	L	24-27
10/19	at Chicago	1/1	4	46	15	0	0	0	-	0	W	27-14
10/26	at Jacksonville	1/1	3	23	11	0	1	4	4	0	W	27-13

<sup>\*</sup> Playoff game

#### **2014 GAME-BY-GAME STATISTICS**

			F	RECEI	/ING			RUSH	ING			
DATE	OPPONENT	P/S	NO.	YDS.	LG	TD	ATT.	YDS.	LG	TD	W/L	SCORE
11/2	SAN DIEGO	1/1	5	46	14t	1	0	0	-	0	W	37-0
11/9	at Detroit	1/1	7	53	12	0	1	-8	-8	0	L	16-20
11/13	BUFFALO	1/0	5	46	12	1	0	0	-	0	W	22-9
11/23	at Denver	1/1	7	50	20	2	0	0	-	0	L	36-39
12/1	at N.Y. Jets	1/1	8	68	25	0	0	0	-	0	W	16-13
12/7	BALTIMORE	1/1	6	55	20	0	0	0	-	0	L	13-28
12/14	at New England	1/1	8	99	25	0	0	0	-	0	L	13-41
12/21	MINNESOTA	1/1	8	31	11	0	0	0	-	0	W	37-35
12/28	N.Y. JETS	1/1	5	55	17	0	0	0	-	0	L	37-24
2014	TOTALS	16/11	84	758	25	5	2	-4	4	0		

#### 2015 GAME-BY-GAME STATISTICS

				RECEI	/ING			RUSH	ING		l	
DATE	OPPONENT	P/S	NO.	YDS.	LG	TD	ATT.	YDS.	LG	TD	W/L	SCORE
9/13	at Washington	1/1	8	53	20	0	1	14	14	0	W	17-10
9/20	at Jacksonville	1/1	8	110	36	0	1	6	6	0	L	20-23
9/27	BUFFALO	1/1	8	67	13	0	1	-1	-1	0	L	14-41
10/4	N.Y. JETS	1/1	4	40	20	0	2	29	15	0	L	14-27
10/18	at Tennessee	1/1	3	42	19	0	2	24	22t	1	W	38-10
10/25	HOUSTON	1/1	5	83	50t	2	1	5	5	0	W	44-26
10/29	at New England	1/1	6	71	18	0	0	0	-	0	L	7-36
11/8	at Buffalo	1/1	10	67	24	0	5	20	9	0	L	17-33
11/15	at Philadelphia	1/1	7	52	18	1	1	6	6	0	W	20-19
11/22	DALLAS	1/0	4	66	47	0	0	0	-	0	L	14-24
11/29	at N.Y. Jets	1/1	13	165	40	1	1	4	4	0	L	20-38
12/6	BALTIMORE	1/1	2	5	6	0	0	0	-	0	W	15-13
12/14	N.Y. GIANTS	1/1	11	99	25	0	1	0	0	0	L	24-31
12/20	at San Diego	1/0	8	54	14	0	0	0	-	0	L	14-30
12/27	INDIANAPOLIS	1/1	7	111	26	0	0	0	-	0	L	12-18
1/3/16	NEW ENGLAND	1/1	6	72	19	0	2	6	5	0	W	20-10
2015	TOTALS	16/14	110	1,157	50t	4	18	113	22t	1		

#### 2016 GAME-BY-GAME STATISTICS

				RECEI	VING			RUSH	ING			
DATE	OPPONENT	P/S	NO.	YDS.	LG	TD	ATT.	YDS.	LG	TD	W/L	SCORE
9/11	at Seattle	1/1	7	59	28	0	0	0	-	0	L	10-12
9/18	at New England	1/1	10	135	33	0	0	0	-	0	L	24-31
9/25	CLEVELAND	1/1	7	120	42t	1	2	16	13	0	W	30-24*
9/29	at Cincinnati	1/1	7	61	24	0	0	0	-	0	L	7-22
10/9	TENNESSEE	1/1	3	28	11	0	1	2	2	0	L	17-30
10/16	PITTSBURGH	1/1	7	91	39	0	0	0	-	0	W	30-15
10/23	BUFFALO	1/1	5	78	26	0	0	0	-	0	W	28-25
11/6	N.Y. JETS	1/1	3	33	14	0	0	0	-	0	W	27-23
11/13	at San Diego	1/1	6	53	25	0	0	0	-	0	W	31-24
11/20	at Los Angeles	1/1	5	28	12	1	0	0	-	0	W	14-10
11/27	SAN FRANCISCO	1/1	4	47	17	0	0	0	-	0	W	31-24
12/4	at Baltimore	1/1	11	87	26	0	1	-1	-1	0	L	6-38
12/11	ARIZONA	1/1	4	103	71	0	0	0	-	0	W	26-23
12/17	at N.Y. Jets	1/1	3	108	66t	1	0	0	-	0	W	34-13
12/24	at Buffalo	1/1	3	29	15	0	1	0	-	0	W	34-31*
1/1/17	NEW ENGLAND	1/1	9	76	14	1	0	0	-	0	L	14-35
1/8/17	at Pittsburgh#	1/1	11	102	17	0	0	0	-	0	L	12-30
2016	TOTALS	16/16	94	1,136	71	4	5	17	13	0		
PLAYC	OFF TOTALS	1/1	11	102	17	0	0	0	0	0		

<sup>\*</sup> Overtime

<sup>#</sup> Playoff game



### 62 // C/G TED LARSEN

HT: 6-3 // WT: 320 // BORN: 6/13/87 // COLLEGE: NORTH CAROLINA STATE '10 ACQUIRED: UFA, 2017 (CHL.) // NFL: EIGHTH SEASON // DOLPHINS: FIRST SEASON

#### **PRO CAREER**

CAREER TRANSACTIONS: Signed by the Dolphins as an unrestricted free agent from Chicago on March 10, 2017 ... Signed by Chicago as an unrestricted free agent from Arizona on March 31, 2016 ... Signed by Arizona as an unrestricted free agent from Tampa Bay on March 12, 2014 ... Awarded off waivers to Tampa Bay on Sept. 5, 2010 ... Waived by New England on Sept. 4, 2010 ... Originally a sixth-round selection (205th overall) by New England in the 2010 NFL draft.

**2016** (Bears) - Played in all 16 games with eight starts ... His eight starts came at right guard ... Allowed just one half-sack ... Added one miscellaneous tackle ... Helped the team finish fifth in the NFL, averaging 5.90 yards per play ... Part of an offensive line that blocked for the third-most prolific passing attack (3,969 net passing yards) in team history ... Paved the way for the team's 4.57 rushing average, the sixth-best in the NFL.

**2015** (Cardinals) - Started 10 games ... Inactive for three games ... Did not play three contests ... Three of his starts came at left guard and seven at right guard ... Was not called for a holding penalty all season and picked up just one non-false start call (illegal hands to the face) ... Helped the team finish with the No. 1 offense in the NFL for the first time in team history and set franchise records for points (489) and touchdowns (59) ...

POSTSEASON: Started both playoff games at right guard ... Was the starting right guard in the overtime win vs. Green Bay (1/16/16) in the NFC Divisional round ... Started at right guard in the NFC Championship game at Carolina (1/24/16).

**2014** (Cardinals) - Started all 16 games ... Had 14 starts at left guard and two at right guard ... Added two miscellaneous tackles ... Part of a unit that allowed just 28 sacks on the season, tied for the sixth-fewest in the league ... Made his Cardinals debut as the starter at left guard vs. San Diego (9/8) ...

POSTSEASON: Played in his first postseason contest as the starter at left guard in the NFC Wild Card game at Carolina (1/3/15).

**2013** (Buccaneers) - Played in all 16 games with four starts ... Made three of his starts at left guard and the other at center ... Did not allow a sack in his four starts ... Added one miscellaneous tackle.

**2012** (Buccaneers) - Played in all 16 games with 13 starts ... Nine of his starts came at center and the other four were at right guard ... Allowed just a half-sack the entire season ... Was flagged for just two live ball penalties (both holding) ... Started at center for the first time in his career at Oakland (11/4) and helped the offense amass 515 yards from scrimmage, the second-most in a single game in team history.

**2011 (Buccaneers)** - Played in all 16 games with three starts ... All three starts came at left guard ... Was penalized just once the entire season.

**2010** (Buccaneers/Patriots) - Played in 12 games with 11 starts ... All 11 starts came at left guard ... Spent the offseason and training camp with New England ... Awarded to Tampa Bay off waivers on Sept. 5 ... Made his NFL debut in Week 6 vs. New Orleans (10/17) ... Made his first NFL start when he was the starting left guard vs. St. Louis (10/24) ... Was penalty-free in eight of his 11 starts during his rookie season.

#### **COLLEGE**

Four-year letterman (2006-09) and two-year starter at North Carolina State ... Played in 48 career games with 30 starts ... Switched from defensive tackle to center following his sophomore season in 2007 ... Recorded career totals of 52 tackles (36 solo), five sacks, one pass defensed and one forced fumble ... Started all 12 games at center as a senior in 2009 ... Earned second-team All-ACC honors ... Started all 13 games at center as a junior in 2008 ... Earned the team's most outstanding offensive lineman award in just his first season playing the position ... Played in 12 games with two starts as a sophomore in 2007 ... Recorded 22 tackles (18 solo), three sacks, one pass defensed and one forced fumble ... Played in 11 games with three starts as a redshirt freshman in 2006 ... Recorded 30 tackles (18 solo) and two sacks ... Redshirted in 2005 ... Majored in history.

#### **PERSONAL**

Attended University High School in Palm Harbor, Florida ... Played defensive line in high school ... Recorded 65 tackles, eight sacks and one blocked kick as a senior in 2004 ... Was named district player of the year ... Earned first-team all-county honors ... Recorded 85 tackles and 15 sacks as a junior in 2003 ... Earned second-team all-county honors ... Also competed in the shot put and discus during track season ... In April 2011, pulled three teenagers to safety after their kayaks capsized from choppy waters in the Gulf of Mexico ... Born on June 13, 1987.

#### TED LARSEN'S NFL REGULAR SEASON STATISTICS

**GAMES/STARTS:** (Tampa Bay) 2010: 12/11, 2011: 16/3, 2012: 16/13, 2013: 16/4, (Arizona) 2014: 16/16, 2015: 10/10, (Chicago) 2016: 16/8 **NFL TOTALS: 102/65** 

#### TED LARSEN'S NFL PLAYOFF STATISTICS

GAMES/STARTS: (Arizona) 2014: 1/1, 2015: 2/2 PLAYOFF TOTALS: 3/3



# 36 // CB TONY LIPPETI

HT: 6-3 // WT: 192 // BORN: 7/2/92 // COLLEGE: MICHIGAN STATE '15 ACQUIRED: D5D, 2015 // NFL: THIRD SEASON // DOLPHINS: THIRD SEASON

#### **PRO CAREER**

**CAREER TRANSACTIONS:** Originally was a fifth-round selection (156th overall) of the Dolphins in the 2015 NFL draft.

**2016** (Dolphins) - Played in 16 games with 13 starts ... Recorded 67 tackles (45 solo), four interceptions and 10 passes defensed ... Tied for 11th in the NFL and led the team with four interceptions ... His four interceptions were the most by a Dolphins player in his first or second NFL season since CB Vontae Davis had four during his rookie season in 2009 ... Earned first career start at Cincinnati (9/29) and recorded six tackles (one solo) and two passes defensed ... Tallied a season-high nine tackles (eight solo) vs. Tennessee (10/9) ... Led the team with

seven solo tackles and two interceptions in the 31-24 victory at San Diego (11/13) ... Intercepted QB Philip Rivers in the end zone with 12:38 remaining in the fourth quarter for his first career interception ... Logged another interception with 44 seconds remaining in the fourth quarter, sealing the game for Miami ... Totaled four tackles (three solo) and one pass defensed in the 31-24 victory vs. San Francisco (11/27) ... Tallied five tackles (three solo), two interceptions and two passes defensed in the 34-13 win at N.Y. Jets (12/17) ... Intercepted QB Bryce Petty in the third quarter ... Intercepted QB Ryan Fitzpatrick in the end zone on fourth-and-6 as time expired in the fourth quarter ... Recorded six tackles (five solo) and two passes defensed in the 34-31 victory at Buffalo (12/24) ... Led the team with eight tackles (two solo) vs. New England (1/1/17) ...

POSTSEASON: Recorded four tackles (two solo) in the AFC Wild Card game at Pittsburgh (1/8/17).

**2015** (Dolphins) - Played in nine games ... Was inactive for seven games ... Registered 10 tackles (nine solo) and one pass defensed ... Added three special teams tackles (all solo) ... Made NFL debut playing nine snaps on defense and nine snaps on special teams in the 44-26 win vs. Houston (10/25) ... Recorded first career tackle in a 20-19 win at Philadelphia (11/15) ... Totaled two tackles (one solo) while seeing playing time at cornerback at San Diego (12/20) ... Registered a season-high five solo stops vs. Indianapolis (12/27).

#### COLLEGE

Four-year letterman (2011-14) at Michigan State ... Played in 54 career games with 34 starts .. Made 27 starts at wide receiver and seven at cornerback ... Recorded 149 receptions for 2,247 yards (15.1 avg.) with 15 touchdowns ... Added six rushes for 51 yards (8.5 avg.) with one touchdown ... Posted 23 tackles (14 solo), five passes defensed and a fumble recovery on defense ... Started 13 games as a senior in 2014 ... Made starts at both wide receiver and cornerback at Penn State to become MSU's first two-way starter in the same game since 1968 ... Recorded 65 receptions for 1,198 yards (18.4 avg.) and 11 touchdowns ... Had two rushes for 51 yards (25.5 avg.) and a touchdown ... Added four tackles and four passes defensed on defense ... Became just the third player in school history to record at least 50 receptions, 10 touchdown catches, 1,000 yards and five 100-yard receiving games in a season ... Was a firstteam All-Big Ten selection ... Named recipient of the Governor's Award for team MVP ... Corecipient of MSU's Downtown Coaches Club Award (outstanding senior on offense) ... Was the first Spartan to be named Richter-Howard Big Ten Receiver of the Year since the award's inception in 2011 ... Played 14 games with 10 starts at split end as a junior in 2013 ... Recorded 44 receptions for 613 yards (13.9 avg.) and two touchdowns ... Had one rush for 3 yards ... Hit on 1-of 2 passes for 5 yards and a touchdown ... Added one tackle on defense ... Ranked No. 1 on the team with 11 explosive plays (20-plus yards) ... Was the recipient of MSU's Danziger Award for the outstanding Detroit-area player ... Played in all 14 games, including five starts at cornerback, as a sophomore in 2012 ... Recorded 36 receptions for 392 yards (10.9 yards) and two touchdowns ... Ranked No. 4 on the team with 22 first-down catches ... Played in 14 games as a freshman ... Named honorable mention All-Big Ten Freshman selection ... Recorded 18 tackles (nine solo) and five passes defensed ... Had four catches for 44 yards (11.0 avg.) on offense ... Redshirted in 2010 ... Majored in communications.

#### **PERSONAL**

Attended Crockett High School in Detroit ... Was a three-year starter ... Represented the East in the 2010 Michigan High School All-Star Game ... Has one daughter... Led all receivers with four catches for 95 yards ... Born July 2, 1992.

TONY L	.IPP	EΤΊ	<b>1</b> 2'7	NFL F	REGU	ILA	R SE	AS	ON	ST	ΑT	IST	ICS	5	
				TA	CKLES	;		IN	TERC	EPT	ION	S	FUI	MBI	LES
YEAR TEAM	GP	GS	тот	SOLO	ASST	SK	YDS	NO	YDS	LG	TD	PD	FF	FR	YDS
2015 Miami	9	0	10	9	1	0.0	0.0	0	0	_	0	1	0	0	0
2016 Miami	16	13	67	45	22	0.0	0.0	4	0	_	0	10	0	0	0
NFL TOTALS	25	13	77	54	23	0.0	0.0	4	0	-	0	11	0	0	0

## TONY LIPPETT'S NFL PLAYOFF STATISTICS TACKLES INTERCEPTIONS FUMBLES YEAR TEAM GP GS TOT SOLO ASST SK YDS NO YDS LG TD PD FF FR YDS 2016 Miami 1 1 4 2 2 0.0 0.0 0 0 0 0 0 0 0 0 0 0 0 0 0

#### **ADDITIONAL STATS**

Special Teams Tackles: 5 in 2015.

#### SINGLE-GAME HIGHS

**Tackles:** 9 vs. Tennessee, 10/9/16

8 vs. New England, 1/1/177 at San Diego, 11/13/16

6 at Cincinnati, 9/29/166 at Baltimore, 12/4/16

6 at Buffalo, 12/24/16

Passes Defensed: 2 at Cincinnati, 9/29/16

2 at San Diego, 11/13/162 at N.Y. Jets, 12/17/16

2 at Buffalo, 12/24/161 3 times (last: vs. San Francisco, 11/27/16)

Interceptions: 2 at San Diego, 11/13/16

2 at N.Y. Jets, 12/17/16



### 21 // CB JORDAN LUCAS

HT: 6-0 // WT: 202 // BORN: 8/2/93 // COLLEGE: PENN STATE '16 ACQUIRED: D6B, 2016 // NFL: SECOND SEASON // DOLPHINS: SECOND SEASON

#### **PRO CAREER**

**CAREER TRANSACTIONS:** Originally was a sixth-round selection (204th overall) of the Dolphins in the 2016 NFL draft.

**2016** (Dolphins) - Played in eight games ... Inactive for eight games ... Made NFL and Dolphins debut on special teams at Seattle (9/11) ... Recorded two assisted special teams tackles vs. Buffalo (10/23) ...

POSTSEASON: Recorded one assisted special teams tackle in the AFC Wild Card game at Pittsburgh (1/8/17).

#### **COLLEGE**

Four-year letterman (2012-15) and three-year starter at Penn State ... Played in 46 career games with 33 starts ... Recorded career totals of 180 tackles (116 solo) with four sacks, three interceptions, 28 passes defensed and three forced fumbles ... Started 27 consecutive games before suffering a season-ending injury near the end of his senior season ... Played and

started nine games as a senior in 2015 ... Recorded 56 tackles (34 solo), one sack, one forced fumble and three passes defensed ... Shifted from corner to safety in the offseason prior to his senior year ... Played in all 13 games with 12 starts as a junior in 2014 ... Recorded 58 tackles (37 solo), nine passes defensed and a career-high two sacks ... His nine pass breakups led the team ... His 58 tackles were third on the squad ... Earned third-team All-Big Ten honors ... Selected to ESPN.com's All-Bowl team after he made seven stops (five solo) and a fourth-quarter sack in the New Era Pinstripe Bowl vs. Boston College (12/27) ... Started all 12 games as a sophomore in 2013 ... Recorded a career-high 65 tackles (45 solo), one sack, three interceptions, 16 passes defensed and two forced fumbles ... His three interceptions – all in Big Ten play – led the team ... Led the team and ranked No. 3 in the Big Ten with 16 passes defensed ... Earned honorable mention All-Big Ten honors ... Played in all 12 games as a true freshman in 2012 ... Recorded one assisted tackle ... Majored in journalism.

#### **PERSONAL**

Attended Worcester (Mass.) Academy ... Played defensive back and running back ... Recorded 13 touchdowns ... Attended New Rochelle (N.Y.) High School prior to Worcester Academy ... Earned AA South Section Back of the Year honors ... Was named a first-team all-star by his local newspaper ... Participated in the Dan Marino WalkAbout Autism in January 2017 ... Regularly attends events spreading autism awareness in support of his younger brother, who has autism ... Born Aug. 2, 1993.

JORDAI	N LU	ICA	AS' I	NFL F	REGL	JLA	R SE	AS	ON	ST	AT	IST		S	
				TA	CKLES	;		IN	TERC	EPT	ION	S	FU	МВ	LES
YEAR TEAM	GP (	GS	тот	SOLO	ASST	SK	YDS	NO	YDS	LG	TD	PD	FF	FR	YDS
2016 Miami	8	0	0	0	0	0.0	0.0	0	0	-	0	0	0	0	0

JO	RDA	N/	LUC	CAS'	NFL	PLA	YOF	F S	TAT	TIS'	TIC	S			
				TA	ACKLES	;		IN	TERC	EPT	ION	IS	FU	МВ	LES
YEAR TEAM				SOLO											
2016 Miami	1	0	0	0	0	0.0	0.0	0	0	-	0	0	0	0	0

#### **ADDITIONAL STATS**

Special Teams Tackles: 2 in 2016 (P-1).



#### PRO CAREER

CAREER TRANSACTIONS: Signed by the Dolphins on June 8, 2017 ... Waived by Minnesota on May 30, 2017 ... Signed by Minnesota on March 30, 2017 ... Released from Cleveland's

practice squad on Nov. 1, 2016 ... Signed to Cleveland's practice squad on Oct. 11, 2016 ... Waived by Kansas City on Aug. 30, 2016 ... Originally signed by Kansas City as an undrafted college free agent on May 6, 2016.

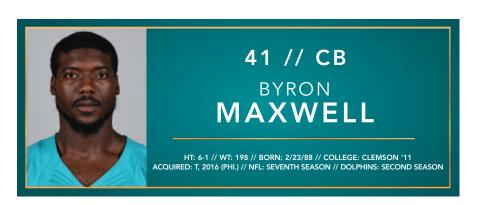
2016 (Chiefs/Browns) - Spent the offseason and training camp with Kansas City before he was waived on Aug. 30 ... Was on Cleveland's practice squad for three games.

#### COLLEGE

Four-year letterman (2012-15) and two-year starter at BYU ... Played in 41 career games with 27 starts ... Recorded career totals of 152 receptions for 2,083 yards (13.7 avg.) and 24 touchdowns ... His 24 career receiving touchdowns were fifth in school history and ninth among active NCAA players at the time his collegiate career ended ... Caught at least one pass in each of his final 26 collegiate games ... Played in all 13 games with 11 starts as a senior in 2015 ... Recorded 54 receptions for 737 yards (13.6 avg.) and 11 touchdowns ... Added one tackle ... Earned first-team All-Independent honors ... His 11 touchdown receptions were tied for seventh in single-season school history and were 12th in the nation that season ... Started all 13 games as a junior in 2014 ... Recorded 73 receptions for 922 yards (12.6 avg.) and nine touchdowns ... Added a blocked field goal ... Earned first-team All-Independent honors ... Caught 16 passes for 182 yards (11.4 avg.) and two touchdowns vs. Nevada (10/18) ... The 16 receptions were the second most in a single game in school history ... Played in nine games with three starts as a sophomore in 2013 ... Recorded 23 receptions for 397 yards (17.3 avg.) and four touchdowns ... Played in six games as a redshirt freshman in 2012 ... Recorded two receptions for 27 yards (13.5 avg.) ... Missed the 2010 and 2011 seasons on a church mission ... Redshirted in 2009 ... Majored in exercise science.

#### **PERSONAL**

Attended Southridge High School in Beaverton, Oregon ... Recorded 26 receptions for 475 yards (18.3 avg.) and seven touchdowns in just five games as a senior ... Totaled 42 receptions for 586 yards (14.0 avg.) and six touchdowns as a junior ... Also played baseball and earned second-team all-state honors as a junior ... Born on April 15, 1991.



#### **PRO CAREER**

CAREER TRANSACTIONS: Acquired by the Dolphins in a trade from Philadelphia on March 9, 2016 ... Signed by Philadelphia as an unrestricted free agent from Seattle on March 10, 2015 ... Originally a sixth-round selection (173rd overall) by Seattle in the 2011 NFL draft.

**2016** (Dolphins) - Started 13 games ... Did not play one game ... Inactive for two games due to injury ... Recorded 53 tackles (43 solo), two interceptions, 15 passes defensed and four forced fumbles ... Finished second in the NFL among defensive backs with four forced fumbles ... His four forced fumbles were the most be a Dolphins defensive back in franchise history and

the most by an NFL cornerback since Charles Tillman had 10 in 2012 ... Tied for 13th in the league with 15 passes defensed ... His 15 passes defensed this season are the most by a Dolphins player since 2008 (Andre Goodman) ... Made first start for the Dolphins at Seattle (9/11) and recorded four solo tackles and one pass defensed ... Also served as a game captain ... Registered five tackles (two solo) and a forced fumble at New England (9/18) ... Forced a fumble from RB LeGarrette Blount in the fourth quarter with 4:45 to play ... Recorded seven tackles (five solo) and three passes defensed in the 30-24 victory vs. Cleveland (9/25) ... Recorded five tackles (four solo) and a season-high four passes defensed in the 30-15 victory vs. Pittsburgh (10/16) ... Recorded five solo tackles, one interception and two passes defensed in the 31-24 win at San Diego (11/13) ... Picked off QB Philip Rivers with 6:59 left in the game ... Also broke up a pass intended for WR Tyrell Williams with 5:06 remaining in the fourth quarter ... Totaled five tackles (four solo) and one pass defensed in the 14-10 victory at Los Angeles (11/20) ... Registered six tackles (five solo), two passes defensed and one forced fumble in the 31-24 win vs. San Francisco (11/27) ... Forced a TE Garrett Celek fumble in the second quarter and the ball was recovered by LB Kiko Alonso ... Broke up a QB Colin Kaepernick pass at Miami's 6-yard line with 5 seconds remaining in the fourth quarter ... Totaled three solo tackles, one interception and one forced fumble at Baltimore (12/4) ... Recorded three solo tackles and one pass defensed in the 26-23 victory vs. Arizona (12/11) ... POSTSEASON: Inactive for the AFC Wild Card game at Pittsburgh (1/8/17).

2015 (Eagles) - Started 14 games ... Missed two games due to injury (shoulder) ... Recorded 64 tackles (53 solo), two interceptions, 10 passes defensed, two forced fumbles and one fumble recovery ... Forced a fumble that was recovered by safety Malcolm Jenkins and returned 34 yards in the fourth quarter vs. Dallas (9/20) ... Recovered a fumble that was forced by linebacker DeMeco Ryans in the fourth quarter of the win vs. New Orleans (10/11) ... Notched his first interception as a member of the Eagles after he picked off quarterback Cam Newton in the third quarter at Carolina (10/25) ... Intercepted quarterback Tom Brady in the end zone during the third quarter at New England (12/6) ...

quarter at New England (12/6) ...

INTERCEPTION LEADERS FROM 2013-15: Maxwell totaled nine interceptions since 2013 (including playoffs) – two in 2015, three in 2014 and four in 2013 ... His nine interceptions were tied for ninth among NFL cornerbacks during that time period.

**2014** (Seahawks) - Played 13 games with 12 starts ... Missed three games due to injury ... Recorded 39 tackles (35 solo), two interceptions, 12 passes defensed, one forced fumble and a fumble recovery ... Made five tackles (four solo) and intercepted QB Aaron Rodgers in the season-opener vs. Green Bay (9/4) ... Totaled four solo stops and forced a fumble at San Diego (9/14) ... Made a season-high 11 total tackles (nine solo) in a win vs. Denver (9/21) ... Intercepted a pass in the second quarter of a 19-3 win vs. Arizona (11/23) ... Totaled four solo tackles and two passes defensed at Philadelphia (12/7) ...

**POSTSEASON:** Played in all three playoff games and started Super Bowl XLIX ... Recorded 11 tackles (10 solo) with one interception and one pass defensed ... Played in the NFC Divisional contest vs. Carolina (1/10/15) ... Intercepted Rodgers for the second time on the season when he picked off a second-quarter pass in the NFC Championship game vs. Green Bay (1/18/15) ... Tallied five tackles in Super Bowl XLIX vs. New England (2/1/15).

2013 (Seahawks) - Appeared in all 16 regular season games with five starts for the Super Bowl champions ... Recorded 25 tackles (22 solo), one tackle for loss, four interceptions and 12 passes defensed ... Added three special teams tackles (one solo) ... Earned the first start of his career vs. New Orleans (12/2) and notched two passes defensed ... Made his first career interception at San Francisco (12/8) when he snagged a pass from quarterback Colin Kaepernick ... Picked off two passes from quarterback Eli Manning during a 23-0 shutout win at N.Y. Giants (12/15) ... Intercepted a pass in the regular-season finale at St. Louis (12/29) ...

POSTSEASON: Started all three postseason games, including a start at right cornerback in Super Bowl XLVIII ... Recorded 12 tackles (eight solo), two passes defensed and one forced fumble ... Posted five tackles in the NFC Divisional round win vs. New Orleans (1/11/14) ... Posted three tackles (two solo) in the NFC Championship vs. San Francisco (1/19/14) ... Totaled four tackles and forced a fumble that was recovered by Super Bowl MVP LB Malcolm Smith in the Super Bowl XLVIII win over Denver (2/2/14).

**2012** (Seahawks) - Played in nine games ... Inactive for seven games, missing two games due to injury ... Recorded six solo tackles and three passes defensed ... Added eight tackles, a forced fumble and a fumble recovery on special teams ... Played cornerback vs. Arizona (12/9) and recorded two tackles, a forced fumble and a fumble recovery on punt coverage.

**2011 (Seahawks)** - Saw action in nine games as a rookie and played mostly on special teams ... Was inactive for seven games, missing three games due to injury ... Posted one tackle and a fumble recovery on special teams ... Appeared in his first NFL game at San Francisco (9/11) ... Recovered his first fumble at St. Louis (11/20) as a member of the punt coverage unit.

#### COLLEGE

Four-year letterman (2006-10) for Clemson ... Appeared in 53 games (eight starts) during his career ... Recorded 165 tackles (128 solo), four interceptions, one sack, 20 passes defensed, six forced fumbles and one fumble recovery ... Played in all 13 games (eight starts) as a senior in 2010 ... Recorded 48 tackles (37 solo), two interceptions, seven passes defensed and three forced fumbles ... Saw action in all 14 games as a junior in 2009 ... Recorded 36 tackles (24 solo), two interceptions, five passes defensed, one forced fumble and one fumble recovery ... Appeared in all 13 games as a sophomore in 2008 ... Totaled 54 tackles (46 solo), four passes defensed and two forced fumbles ... Led the team with 21 special teams tackles ... Named Special Teams Player of the Week three times ... Earned Defensive Player of the Week honors after tallying eight tackles (seven solo) at Virginia ... Played in all 13 games as a redshirt freshman in 2007 ... Registered 27 tackles and one sack ... Redshirted in 2006 due to an injury sustained in his senior year of high school ... Majored in sociology and minored in education.

#### **PERSONAL**

Prepped at Fort Dorchester High School in North Charleston, South Carolina ... Began playing football at age 11 ... Rated as the No. 3 high school player in South Carolina by The State ... Ranked as the No. 40 player in the nation by ESPN.com and the No. 2 cornerback by Scout.com ... Recorded 60 tackles, 19 passes defensed and five interceptions as a junior ... Also ran track, participating in the 100-meter and 200-meter dash ... Selected by the NFL to participate in the league's 2017 USO Tour to visit soldiers overseas ... Cheered on participants in the 2017 Dolphins Cancer Challenge ... Also participated in the 2017 Miami Dolphins Business Combine ... Born Feb. 23, 1988.

B'	YRON M	AX	WE	ELĽS	NFL	. REC	iUL	AR S	SEA	SO	N :	STA	XTI:	STI	CS	
					TA	ACKLES	;		IN	TERC	EPT	ION	S	FU	МВ	LES
YEAR	TEAM	GP	GS	TOT	SOLO	ASST	SK	YDS	NO	YDS	LG	TD	PD	FF	FR	YDS
2011	Seattle	9	0	0	0	0	0.0	0.0	0	0	-	0	0	0	1	0
2012	Seattle	9	0	6	6	0	0.0	0.0	0	0	-	0	2	1	1	11
2013	Seattle	16	5	25	22	3	0.0	0.0	4	6	6	0	12	1	1	0
2014	Seattle	13	12	39	35	4	0.0	0.0	2	23	21	0	12	1	1	0
2015	Philadelphia	14	14	64	53	11	0.0	0.0	2	22	22	0	10	2	1	2
2016	Miami	13	13	53	43	10	0.0	0.0	2	29	27	0	15	4	0	0
NFL T	OTALS	74	44	187	159	28	0.0	0.0	10	80	27	0	51	9	5	13

	BYRC	N	MA	λXΝ	/ELĽS	NF	. Pl	_AYC	DFF	ST	4TI	ST	ICS			
					TA	CKLES	;		IN	TERC	EPT	ION	IS	FU	МВ	LES
YEAR	TEAM	GP	GS	TOT	SOLO	<b>ASST</b>	SK	YDS	NO	YDS	LG	TD	PD	FF	FR	YDS
2012	Seattle	1	0	0	0	0	0.0	0.0	0	0	0	0	0	0	0	0
2013	Seattle	3	3	12	8	4	0.0	0.0	0	0	0	0	2	1	0	0
2014	Seattle	3	2	11	10	1	0.0	0.0	1	5	5	0	1	0	0	0
PLAYO	FF TOTALS	7	5	23	18	5	0.0	0.0	1	5	5	0	3	1	0	0

#### ADDITIONAL STATS

Special Teams Tackles: (Seattle) 1 in 2011, 8 in 2012, 3 in 2013 for total of 12.

#### SINGLE-GAME HIGHS

**Tackles:** 11 vs. Denver, 9/21/14

10 at Atlanta, 9/14/15

8 at N.Y. Jets, 9/27/15

7 vs. Cleveland, 9/25/16

6 5 times (last: vs. San Francisco, 11/27/16)

4 vs. Pittsburgh, 10/16/16

3 at San Francisco, 12/8/13

3 vs. Cleveland, 9/25/16

2 11 times (last: vs. San Francisco, 11/27/16)

Interceptions: 2 at N.Y. Giants, 12/15/13

1 9 times (last: at Baltimore, 12/4/16)



**Passes Defensed:** 

## 28 // CB BOBBY McCAIN

HT: 5-11 // WT: 192 // BORN: 8/18/93 // COLLEGE: MEMPHIS '15 ACQUIRED: D5A, 2015 // NFL: THIRD SEASON // DOLPHINS: THIRD SEASON

#### **PRO CAREER**

**CAREER TRANSACTIONS:** Originally a fifth-round selection (145 overall) of the Dolphins in the 2015 NFL draft.

**2016** (**Dolphins**) - Played in 16 games with eight starts ... Recorded 44 tackles (32 solo), one sack, one interception, six passes defensed and one forced fumble ... Added two special teams stops (one solo) ... Totaled two solo tackles and one forced fumble at New England (9/18) ... Recorded four tackles (two solo), one sack and one pass defensed at Cincinnati (9/29) ... Sacked QB Andy Dalton for a loss of 11 yards for the first sack of his career ... Totaled three solo tackles, one interception and one pass defensed in the 27-23 win vs. N.Y. Jets (11/6) ... Intercepted QB Ryan Fitzpatrick in the end zone in the fourth quarter for his first career interception ... Downed a 39-yard punt by P Matt Darr at the Rams 2-yard line in the first quarter at Los Angeles (11/20) ... Made five tackles (four solo) and one pass defensed in the 31-24 win vs. San Francisco (11/27) ... Tallied four tackles (one solo) and one pass defensed at Baltimore (12/4) ... Recorded four tackles (two solo) and one pass defensed in the 26-23 victory vs. San Francisco (12/11) ... Saved a P Matt Darr punt at the Buffalo 2-yard line by batting the ball back into the field of play in overtime at Buffalo (12/24) ... Totaled a seasonhigh six tackles (five solo) and one pass defensed vs. New England (1/1/17) ...

POSTSEASON: Recorded two assisted tackles in the AFC Wild Card game at Pittsburgh (1/8/17).

**2015** (Dolphins) - Played in all 16 games with four starts in his rookie season ... Recorded 22 tackles (19 solo) on defense ... Added six special teams stops (four solo) ... Made his NFL debut in a victory at Washington (9/13) ... Registered first-career tackle vs N.Y. Jets (10/4) ... Totaled three solo tackles and one special teams stop in a 38-10 victory at Tennessee (10/18) ... Racked up one solo tackle, two passes defensed and two special teams stops in the 44-26 victory vs. Houston (10/25) ... Helped the defense hold Houston's offense to zero first downs in their first seven drives of the game ... Made first career start and played 95 of 96 defensive snaps at Philadelphia (11/15) and registered two tackles (one solo) and one pass defensed ... Totaled a season-high seven solo tackles and one pass defensed in start vs. Baltimore (12/6).

#### **COLLEGE**

Four-year starter (2011-14) at Memphis ... Played in 45 career games with 43 starts ... Recorded 136 tackles (108 solo), 12 interceptions with four returned for touchdowns, 1.5 sacks, 15 passes defensed, three fumble recoveries and one forced fumble ... Finished his career at Memphis tied for fifth all-time in interceptions while his 246 interception return yards ranked No. 2 all-time ... Started 13 games as a senior in 2014 ... Recorded 46 tackles (38 solo), five interceptions with one returned for a touchdown, four passes defensed and a fumble recovery ... Also returned 13 kickoffs for 326 yards (25.1 avg.) ... Named to first-team All-American Athletic Conference as selected by the conference's coaches ... Scored on a 15-yard interception return at Tulane (11/22) ... Played in and started nine games as a junior in 2013 ... Recorded 25 tackles (21 solo), six interceptions with two returned for touchdowns, four passes defensed and two fumble recoveries in Had one kickoff return for 14 yards in Scored on a 75-yard interception return vs. Duke (9/7) ... Had three interceptions for 33 yards and a touchdown at South Florida (11/16) ... Played in and started 12 games as a sophomore in 2012 ... Recorded 36 tackles (26 solo), 1.5 sacks and three passes defensed ... Played in 11 games with nine starts as a freshman in 2011 ... Recorded 29 tackles (23 solo), one interception for a 79-yard touchdown, four passes defensed and a forced fumble ... Had 28 kickoff returns for 721 yards (25.8 avg.) ... Scored on a 79-yard interception return for a touchdown at Tulane (10/22) ... Graduated in May 2015 with a bachelor's degree in sports & leisure management.

#### **PERSONAL**

Attended Oxford (Ala.) High School ... Credited with 35 tackles and an interception as a senior in 2010 ... Also caught 25 passes for 378 yards (15.1 avg.) and three touchdowns and carried the ball 28 times for 212 yards (7.6 avg.) with six scores ... Was 10-of-21 passing (47.6 pct.) for 221 yards ... Recorded 39 tackles, one interception and five pass breakups as a junior in 2009 ... Also lettered in baseball, playing outfield and catcher ... Participated in the Ashley HomeStore Hope to Dream sleepover event, surprising 100 underprivileged children with their own bed ... Born Aug. 18, 1993 in Sylacauga, Alabama.

#### BOBBY McCAIN'S NFL REGULAR SEASON STATISTICS

				TA	CKLES	;		IN	TERC	EPT	ION	IS	FU	МВ	LES
YEAR TEAM	GP	GS	TOT	SOLO	<b>ASST</b>	SK	YDS	NO	YDS	LG	TD	PD	FF	FR	YDS
2015 Miami	16	4	22	19	3	0.0	0.0	0	0	-	0	4	0	0	0
2016 Miami	16	8	44	32	12	1.0	11.0	1	0	_	0	6	1	0	0
NFL TOTALS	32	12	66	51	15	1.0	11.0	1	0	-	0	10	1	0	0

#### **BOBBY McCAIN'S NFL PLAYOFF STATISTICS**

						TA	ACKLES	5		IN	TERC	EPT	ION	IS	FU	MBI	LES
l	YEAR	TEAM	GP	GS	TOT	SOLO	<b>ASST</b>	SK	YDS	NO	<b>YDS</b>	LG	TD	PD	FF	FR	YDS
l	2016	Miami	1	1	2	0	2	0.0	0.0	0	0	-	0	0	0	0	0

#### **ADDITIONAL STATS**

Special Teams Tackles: 6 in 2015, 2 in 2016 for total of 8.

#### SINGLE-GAME HIGHS

Tackles: 7 vs. Baltimore, 12/6/15

6 vs. New England, 1/1/17


5 vs. San Francisco, 11/27/16

4 3 times (last: vs. Arizona, 12/11/16)

Passes Defensed: 2 vs. Houston, 10/25/15

1 8 times (last: vs. New England, 1/1/17)

Interceptions: 1 vs. N.Y. Jets, 11/6/16



### 22 // S T.J. **McDONALD**

HT: 6-2 // WT: 223 // BORN: 1/26/91 // COLLEGE: SOUTHERN CALIFORNIA '13 ACQUIRED: UFA, 2017 (LAR) // NFL: FIFTH SEASON // DOLPHINS: FIRST SEASON

#### **PRO CAREER**

**CAREER TRANSACTIONS:** Signed by the Dolphins as an unrestricted free agent from L.A. Rams on March 31, 2017 ... Originally a third-round selection (71st overall) by St. Louis in the 2013 NFL draft.

**2016** (Rams) - Started all 16 games ... Recorded 62 tackles (49 solo), one sack, two interceptions and six passes defensed ... Totaled a season-high eight solo tackles in the season opener at San Francisco (9/12) ... Posted three solo stops and one sack at Tampa Bay (9/25) ... Tallied one solo stop, two passes defensed and his first interception of the season at Arizona (10/2) ... Intercepted QB Drew Stanton in the end zone on the final play of the game to preserve the victory ... Totaled seven solo tackles and one pass defensed at New Orleans (11/27) ... Posted five tackles (three solo) and an interception vs. Arizona (1/1/17).

**2015** (Rams) - Started 11 games ... Inactive for one game ... Missed the final four games of the season after being placed on injured reserve on Dec. 11 ... Recorded 62 tackles (38 solo), one sack, one pass defensed, one forced fumble and one fumble recovery ... Added one special teams tackle ... Totaled five tackles (three solo) and one pass defensed in the season opener vs. Seattle (9/13) ... Posted a season-high eight tackles (five solo) vs. Pittsburgh ... Recorded six tackles (five solo) and one sack at Arizona (10/4) ... Sacked QB Carson Palmer on a third-and-2 inside the red zone in the third quarter, forcing Arizona to kick a field goal ... Totaled seven stops (three solo) and one forced fumble vs. Cleveland (10/25) ... Tallied seven tackles (two solo) at Baltimore (11/22).

**2014** (Rams) - Started all 16 games ... Recorded 104 tackles (84 solo), two sacks, one interception and six passes defensed ... Blocked a field goal and a punt at Tampa Bay (9/14) ... It marked the first time since Dec. 2, 1979 the Rams blocked two kicks in the same game ... Totaled a season-high 11 tackles (10 solo) and one pass defensed at Philadelphia (10/5) ... Made 10 stops (seven solo) vs. San Francisco (10/13) ... Posted nine solo tackles and one sack at Arizona (11/9) ... Totaled four assisted tackles and one interception at Washington (12/7) ... Intercepted QB Colt McCoy in the fourth quarter and returned it 20 yards ... Matched his season-high with 11 tackles (nine solo) and one sack vs. N.Y. Giants (12/21).

**2013** (Rams) - Started 10 games ... Missed six games after he was placed on the injured reserve/designated to return list ... Recorded 53 tackles (45 solo), one sack, one interception and four passes defensed ... Made his NFL debut and started his first NFL game with five tackles (four solo) and one pass defensed vs. Arizona (9/8) ... Totaled seven tackles (six solo) and one pass defensed at Dallas (9/22) ... Posted a season-high eight tackles (seven solo) at Arizona (12/8) ... Recorded five tackles (four solo) and his first career interception vs. New Orleans (12/15) ... Intercepted QB Drew Brees on New Orleans' first play from scrimmage to set up a touchdown drive that gave the Rams an early 7-0 lead ... Totaled six solo stops and one sack vs. Tampa Bay (12/22).

#### **COLLEGE**

Four-year letterman (2009-12) and three-year starter at Southern California ... Played in 50 career games with 36 starts ... Recorded 273 tackles (151 solo), two sacks, eight interceptions and 17 passes defensed ... Added three blocked kicks ... Also returned one kickoff for 2 yards and one punt return for 24 yards ... Served as a team captain twice ... Started all 13 games as a senior in 2012 ... Recorded 110 tackles (54 solo), one sack, two interceptions and five passes defensed ... Added one blocked kick and one kickoff return for 2 yards ... Earned All-American honorable mention recognition ... Named second-team All-Pac-12 ... Semifinalist for the Thorpe Award (awarded to the nation's top defensive back) ... Played in all 12 games with 11 starts as a junior in 2011 ... Recorded 67 tackles (39 solo), three interceptions and five passes defensed ... Added one blocked kick ... Earned first-team All-American honors ... Named first-team All-Pac-12 ... Semifinalist for the Thorpe Award (awarded to the nation's top defensive back) ... Started 12 games as a sophomore in 2010 ... Recorded 89 tackles (54 solo), one sack, three interceptions and seven passes defensed ... Added one blocked kick and one punt return for 24 yards ... Earned first-team All-Pac-10 honors ... His 89 tackles led the team ... Played in all 13 games as a true freshman in 2009 ... Recorded seven tackles (four solo) ... Majored in communications.

#### **PERSONAL**

Attended Edison High School in Fresno, California ... Recorded 87 tackles and three interceptions as a senior in 2008 ... Earned All-American and all-county honors ... Named all-county/Metro Athletic Conference Defensive MVP ... Earned second-team Junior All-American honors during his junior season in 2007 ... Along with 15 USC teammates, spent five days in Haiti in the spring of 2012 building homes and assisting those in need ... Participated in numerous community events, including Make-A-Wish Celebrity Server dinner, Coach Fisher's Celebrity Softball game, the 6th Annual Playground Build at Marygrove and the All-Community Team ticket program - T-Mac Attack ... Father, Tim McDonald, was his high school head coach and played at USC and in the NFL for 13 years with the Cardinals and 49ers ... Brother, Tevin, went undrafted in the 2015 draft and was signed by the Oakland Raiders in 2015 ... His initials, T.J., stand for Tim Jr. ... Born on Jan. 26, 1991.

	T.J. McD	ON	IAL	D'S	NFL	REG	ULA	AR S	EA:	103	I S	TA	ΓIS	TIC	S	
					TA	ACKLES			IN	TERC	EPT	ION	S	FU	МВ	LES
YEAR	TEAM	GP	GS	TOT	SOLO	<b>ASST</b>	SK	YDS	NO	<b>YDS</b>	LG	TD	PD	FF	FR	YDS
2013	St. Louis	10	10	53	45	8	1.0	9.0	1	-2	-2	0	4	0	0	0
2014	St. Louis	16	16	104	84	20	2.0	13.0	1	20	20	0	6	0	1	3
2015	St. Louis	11	11	62	38	24	1.0	6.0	0	0	0	0	1	1	1	0
2016	Los Angeles	16	16	62	49	13	1.0	6.0	2	0	0	0	6	0	0	0
NFL T	OTALS	53	53	281	216	65	5.0	34.0	4	18	20	0	17	1	2	3

#### **ADDITIONAL STATS**

Special Teams Tackles: (St. Louis) 1 in 2015, (Los Angeles) 2 in 2016 for total of 3. Blocked Kicks: (St. Louis) 1 blocked punt and 1 blocked field goal in 2014 for total of 2.

#### SINGLE-GAME HIGHS

Tackles: 11 at Philadelphia, 10/5/14

11 vs. N.Y. Giants, 12/21/14

10 vs. San Francisco, 10/13/14

9 at Arizona, 11/9/14

8 4 times (last: at San Francisco, 9/12/16)

Passes Defensed: 2 vs. Denver, 11/16/14

2 at Arizona, 10/2/16

1 13 times (last: vs. Arizona, 1/1/17)

Interceptions: 1 vs. New Orleans, 12/15/13

1 at Washington, 12/7/14

1 at Arizona, 10/2/16

1 vs. Arizona, 1/1/17



### 72 // DE ARTHUR MILEY

HT: 6-5 // WT: 265 // BORN: 3/3/93 // COLLEGE: SOUTHERN '15 ACQUIRED: FA, 2017 // NFL: FIRST SEASON // DOLPHINS: FIRST SEASON

#### **PRO CAREER**

**CAREER TRANSACTIONS:** Signed by the Dolphins on Jan. 10, 2017 ... Waived by Carolina on Sept. 3, 2016 ... Originally signed by Carolina as an undrafted college free agent on May 4, 2015.

**2016** (Panthers) - Spent the offseason and training camp with Carolina before he was waived on Sept. 3, 2016.

2015 (Panthers) - Missed the 2015 season after he was placed on injured reserve on Sept. 5.

#### COLLEGE

Four-year letterman (2011-14) and three-year starter at Southern ... Played in 47 career games with 36 starts ... Recorded career totals of 172 tackles (78 solo), 14 sacks, six passes defensed, two forced fumbles and two fumble recoveries ... Started all 13 games as a senior in 2014 ... Recorded 59 tackles (28 solo), seven sacks and two passes defensed ... Earned first-team All-Southwestern Athletic Conference honors ... His seven sacks led the team ... Served as a team captain ... Started all 13 games as a junior in 2013 ... Recorded 56 tackles (21 solo), two sacks, one pass defensed, one forced fumble and two fumble recoveries ... Played in 11 games with nine starts as a sophomore in 2012 ... Recorded 35 tackles (18 solo), three sacks, one pass defensed and one forced fumble ... Played in 10 games with one start as a true freshman in 2011 ... Recorded 22 tackles (11 solo), two sacks and two passes defensed ... Majored in therapeutic recreation.

#### **PERSONAL**

Attended Mangham (La.) High School ... Born on March 3, 1993.

#### SHULA IS COACH TO HALL OF FAMERS

Hall of Fame and former Dolphins Head Coach Don Shula has had 15 of his former players enshrined into the Pro Football Hall of Fame in Canton, Ohio. This total of 15 is the second-most players that an NFL head coach has had inducted into the Hall of Fame, trailing only George Halas, who had 25 players enshrined. Of this group, seven played for Shula while he was head coach with the Baltimore Colts (1963-69), while eight were on his teams with the Dolphins (1970-95).

Hall of Famers who played under Shula in Baltimore include DE Gino Marchetti (Class of 1972), WR Raymond Berry (1973), OT Jim Parker (1973), RB Lenny Moore (1975), QB Johnny Unitas (1979), LB Ted Hendricks (1990) and TE John Mackey (1992).

The Dolphins contingent includes WR Paul Warfield (1983), FB Larry Csonka (1987), Jim Langer (1987), QB Bob Griese (1990), G Larry Little (1993), C Dwight Stephenson (1998), LB Nick Buoniconti (2001) and QB Dan Marino (2005).



## 55 // LB KOA MISI

HT: 6-3 // WT: 265 // BORN: 1/17/87 // COLLEGE: UTAH '10 <u>ACQUIRE</u>D: <u>D2, 2010 // NFL: EIGHTH SEASON //</u> DOLPHINS: EIGHTH SEASON

#### **PRO CAREER**

**CAREER TRANSACTIONS:** Originally a second-round selection (40th overall) of Miami in the 2010 NFL draft.

**2016** (**Dolphins**) - Played in three games with two starts ... Inactive for two games ... Placed on injured reserve on Oct. 10, missing the final 11 games ... Recorded 22 tackles (11 solo) ... Totaled 10 tackles (five solo) at Seattle (9/11) ... Tallied nine tackles (four solo) at New England (9/18) ... Recorded three tackles (two solo) vs. Cleveland (9/25), before leaving the game with an injury in the second quarter.

**2015** (**Dolphins**) - Played in and started 13 games ... Did not play in one contest ... Placed on injured reserve on Dec. 22, missing the final two games of the season ... Recorded 78 tackles (59 solo) and one pass defensed ... Posted first start of the season and recorded 11 tackles (nine solo) in the 17-10 victory at Washington (9/13) ... The 11 stops were the most he made in a game since he notched 11 tackles at Houston on Sept. 9, 2012 ... Named captain and started vs. Buffalo (9/27), registering six solo tackles ... Recorded eight tackles (five solo) and one pass defensed vs. N.Y. Jets (10/4) ... Totaled eight tackles (six solo) in the start at Tennessee (10/18) ... Registered four tackles (three solo) at San Diego (12/20) before leaving the game due to injury ... Placed on injured reserve on Dec. 22.

**2014** (**Dolphins**) - Played in and started 11 games in his first season at middle linebacker ... Inactive for five games ... Recorded 64 tackles (49 solo), one pass defensed, one sack and one fumble recovery ... Started vs. New England (9/7) and recorded two tackles before leaving the game with an injury ... Registered nine tackles and one quarterback hit vs. Green Bay (10/12) ... Made six solo tackles at Chicago (10/19) as Miami limited the Bears to 52 yards rushing on the day ... Recorded five tackles vs. San Diego (11/2) ... Had seven tackles at Denver (11/23) ... Posted a season-high 12 tackles at N.Y. Jets (12/1), including his first sack of the season ... Registered five solo tackles vs. Baltimore (12/7) ... Led the team with seven tackles vs. Minnesota (12/21).

**2013** (Dolphins) - Played in 15 games with 12 starts ... Inactive for one contest ... Recorded 54 tackles (34 solo), three passes defensed and two sacks ... Had season-high eight tackles, including a sack, vs. Baltimore (10/6) ... Suffered a knee injury vs. Cincinnati (10/31) ... Was inactive at Tampa Bay (11/11) because of a knee injury suffered in Bengals game ... Suffered a shoulder injury on Sept. 22nd vs. Atlanta ... Tallied three tackles including a sack at N.Y. Jets (12/1).

**2012** (Dolphins) - Played in and started 14 games ... Inactive for two games ... Recorded 60 tackles (47 solo), two passes defensed and 3.5 sacks for a total of 15.5 yards in losses ... Led the Dolphins in tackles once and finished second twice ... Had one game with double-figure tackles ... Led team with 11 tackles in the season opener at Houston (9/9) ... Finished with eight tackles vs. N.Y. Jets (9/23) ... Posted first multi-sack game of his career with four tackles, including 1.5 sacks for 6.5 yards in losses, at Arizona (9/30) ... Registered five tackles and one forced fumble at Cincinnati (10/7) ... Had two tackles including one sack at Buffalo (11/15) ... Tied for second on the Dolphins with six tackles vs. Seattle (11/25) ... Recorded five tackles including one sack vs. New England (12/2) ... Suffered an injury at San Francisco (12/9).

**2011** (**Dolphins**) - Played in 12 games with nine starts ... Inactive for two games ... Placed on injured reserve on Dec. 20, missing two games ... Recorded 31 tackles, one sack for 7 yards in losses and one pass defensed ... Registered three tackles including one sack, tackling Jets QB Mark Sanchez for a 7-yard loss, at N.Y. Jets (10/17) ... Posted five tackles vs. Philadelphia (12/11) before sustaining an injury late in the fourth quarter.

2010 (Dolphins) - Played in all 16 games with 11 starts ... Earned All-Rookie recognition by the Pro Football Writers Association ... Finished with 41 tackles (29 solo) ... Ranked No. 2 on the Dolphins with 4.5 sacks for 19.5 yards in losses and had two fumble recoveries and a pair of passes defensed ... Finished second on the team in tackles once in 2010 ... Made his NFL and Dolphins debut in a reserve role at Buffalo (9/12) and had four tackles, including his first career NFL sack, tackling QB Trent Edwards for a 9-yard loss ... Became the first Dolphins rookie to record a sack in his NFL debut since Kendall Langford accomplished the feat in the 2008 season opener against the N.Y. Jets on Sept. 7 ... Had two tackles and one fumble recovery at Minnesota (9/19), coming in the end zone for his first career NFL touchdown when he recovered a Brett Favre fumble that was forced by a Cameron Wake sack ... Posted a 1-yard sack of quarterback Tom Brady vs. New England (10/4) ... Finished with three tackles vs. Green Bay (10/17), including one sack, tackling quarterback Aaron Rodgers for a 1-yard loss ... Had two tackles vs. Pittsburgh (10/24), including a half-sack for 0.5 yards in losses, combining with Chris Clemons for a 1-yard sack of QB Ben Roethlisberger ... Also had a fumble recovery, collecting a Roethlisberger fumble after he was sacked by Yeremiah Bell and Cameron Wake ... Registered six tackles at Baltimore (11/7) ... Had two tackles vs. Buffalo (12/19) including one sack, tackling QB Ryan Fitzpatrick for an 8-yard loss ...

**DEFENSIVE TOUCHDOWNS:** Recovered a Brett Favre fumble in the end zone for a touchdown that was forced by a Cameron Wake sack at Minnesota on Sept. 19, 2010 ... It was Misi's first-career touchdown ... It was the first defensive fumble recovery for a touchdown by a Dolphins defender since Jason Taylor had a 48-yard return for a score off a Shonn Greene fumble on Nov. 1, 2009 at the N.Y. Jets ... It was the first fumble recovery for a touchdown by a Dolphins rookie since Derrick Pope had a 1-yard return for a touchdown of a Tim Rattay fumble on Nov. 28, 2004 at San Francisco ...

**2010 ROOKIE SACK LEADERS:** With 4.5 sacks in 2010, Misi ranked No. 7 overall and No. 2 among linebackers in team history among rookie sack leaders ... He also ranked No. 3 in the AFC and tied for No. 4 in the NFL in sacks among 2010 rookies:

MOS	T SACKS BY NF	L ROOKIES IN 2010	
PLAYER	TEAM	ROUND, SELECTION	SACKS
1. Ndamukong Suh	Detroit	1,2	10.0
2. Carlos Dunlap	Cincinnati	2,54	9.5
3. Lamarr Houston	Oakland	2,44	5.0
4. KOA MISI	MIAMI	2,40	4.5
Jason Pierre-Paul	N.Y. Giants	1,15	4.5

#### **COLLEGE**

Three-year letterman (2007-09) and starter at Utah ... Recorded career totals of 206 tackles (94 solo) with 10.5 sacks and 26.0 stops for losses ... His six forced fumbles tied for fourth on the school's career record list ... Also recovered three fumbles, returning one 28 yards for a touchdown and deflected eight passes ... Started 12 games at right defensive end as a senior in 2009 ... Named first-team All-Mountain West Conference ... Recorded career-best 71 tackles (34 solo) with five sacks, 9.5 stops for losses and caused three fumbles ... Started all 13 games as a junior in 2008 (12 games at left defensive end and one game at left defensive tackle) ... Named second-team All-MWC ... Finished with 68 tackles (31 solo), adding three sacks and 8.5 stops for losses ... Also caused three fumbles, recovered another and had six pass deflections ... Played a major part as the Utes ranked No. 11 in the nation in rush defense (99.15 ypg) ... Played in all 13 games with starts in the final nine games of the season as a sophomore in 2007 ... Started two games at nose guard, before shifting to left defensive tackle for the remainder of the season ... Finished with 67 tackles (29 solo) ... Credited with 2.5 sacks and eight stops for losses ... Also deflected two passes ... Attended Santa Rosa Junior College from 2005-06, earning an associates degree in sociology ... Earned All-Northern California Conference honors while helping the team win the division title and receive a bowl invitation ... Did not play football in 2005 ... Majored in sociology.

#### **PERSONAL**

Attended Montgomery High School in Santa Rosa, California ... Honor Roll student ... Twice earned all-conference honors in football ... Named the league's Defensive Player of the Year as a senior as school went 13-0 and won the league title ... Also lettered in baseball and basketball ... Spoke at the Broward County Juvenile Detention Center ... Participated in the Miami Dolphins Foundation Fishing Tournament ... Handed out backpacks to South Florida youth as part of the Kids and Fins Back to School Kickoff event ... Donated money to help purchase toys and meals for the holidays ... Worked with local schools in Dolphins' laser tag, Dave & Buster's, kite flying, pirate ship and go-karting events ... Read to kids at a South Florida library ... Took photos with children who are up for adoption as part of Heart Gallery ... His father, Sione, played football for Hawaii ... Misi is a third cousin of Dolphins Head Strength and Conditioning Coach Dave Puloka, but they had no idea of their connection until Koa returned from a celebratory dinner in Utah with some distant relatives ... As best the families can establish, the connection dates back to Melenaite Misi, Koa's paternal grandmother, and Latu Puloka, the coach's late grandfather ... Married to Elizabeth and the couple has one daughter ... Full name is Nawaakoa Lisiate Foti Analeseanoa Misi ... Name is pronounced CO-uh ME-see ... Born Jan. 17, 1987, in Santa Rosa, Calif.

	KOA MISI'S NFL REGULAR SEASON STATISTICS															
				I	TACKLES						EPT	ION	IS	FUMBLES		
YEAR	TEAM	GP	GS	тот	SOLO	ASST	SK	YDS	NO	YDS	LG	TD	PD	FF	FR	YDS
2010	Miami	16	11	41	29	12	4.5	19.5	0	0	_	0	2	0	2	0
2011	Miami	12	9	31	23	8	1.0	7.0	0	0	_	0	1	0	0	0
2012	Miami	14	14	60	47	13	3.5	15.5	0	0	_	0	2	2	0	0
2013	Miami	15	12	54	34	20	2.0	16.0	0	0	_	0	3	0	0	0
2014	Miami	11	11	64	49	15	1.0	8.0	0	0	_	0	1	0	1	0
2015	Miami	13	13	78	59	19	0.0	0.0	0	0	_	0	1	0	0	0
2016	Miami	3	2	22	11	11	0.0	0.0	0	0	_	0	0	0	0	0
NFL T	OTALS	84	72	350	252	98	12.0	66.0	0	0	-	0	10	2	3	0

#### **ADDITIONAL STATS**

Defensive Touchdowns: 1 fumble return in 2010. Special Teams Tackles: 5 in 2012, 1 in 2014. Special Teams Forced Fumble: 1 in 2012.

#### SINGLE-GAME HIGHS

Tackles: 11 at Houston, 9/9/12

Sacks:

11 at Washington, 9/13/15

10 at N.Y. Jets, 12/1/14

10 at Seattle, 9/11/16

9 vs. Green Bay, 10/12/14

9 at New England, 9/18/16


1.5 at Arizona, 9/30/12

1 10 times (last: at N.Y. Jets, 12/1/14)

Forced Fumbles: 1 2 times (last: at Cincinnati, 10/7/12)

#### DOLPHINS REGULAR SEASON WIN STREAKS AMONG NFL BEST

Since the 1970 NFL-AFL merger, the Dolphins and New England Patriots are the only teams to have two regular season winning streaks of 16 or more games. Miami won 16 consecutive games from 1971-73 (1 in 1971, 14 in 1972, 1 in 1973) and another 16-game streak from 1983-84 (5 in 1983, 11 in 1984). New England had a 21-game streak from 2006-08 (3 in 2006, 16 in 2007, 2 in 2008) and an 18-game streak from 2003-04 (12 in 2003, 6 in 2004). Teams that had one streak of 16 or more consecutive wins since 1970 include Indianapolis' NFL-record 23 consecutive regular season wins from 2008-09 (9 in 2008, 14 in 2009), Carolina's 18-game streak from 2014-15 (4 in 2014 and 14 in 2015) and Pittsburgh's 16-game streak from 2004-05 (14 in 2004, 2 in 2005).



### 8 // QB MATT **MOORE**

HT: 6-3 // WT: 219 // BORN: 8/9/84 // COLLEGE: OREGON STATE '07 ACQUIRED: UFA, 2011 (CAR.) // NFL: 11TH SEASON // DOLPHINS: SEVENTH SEASON

#### PRO CAREER

**CAREER TRANSACTIONS:** Signed by the Dolphins as an unrestricted free agent from Carolina on July 29, 2011 ... Awarded off waivers by Carolina on Sept. 2, 2007 ... Waived by Dallas on Sept. 1, 2007 ... Signed as an undrafted college free agent by Dallas on May 14, 2007.

2016 (Dolphins) - Played in four games with three starts ... Did not play in 12 games ... Completed 55-of-87 passes (63.2 pct.) for 721 yards, eight touchdowns and three interceptions ... Earned a 105.6 QB rating ... Also rushed once for -1 yards ... Entered the game vs. Arizona (12/11) for an injured QB Ryan Tannehill in the third quarter ... Completed 3-of-5 (60.0 pct.) passes for 47 yards ... Also engineered the fifth game-winning drive of his career, completing 2of-2 (100 pct.) passes for 41 yards on the final possession ... Threw a 29-yard strike to WR Kenny Stills to place Miami at the Arizona 1-yard line, setting up a K Andrew Franks 21-yard field goal to win the game ... Started first game since 2011 in the 34-13 win at N.Y. Jets (12/17) ... Completed 12-of-18 passes (66.7 pct.) for 236 yards and a season-high four touchdowns ... Also earned a 126.2 QB rating, a season-high ... Hit TE Dion Sims twice for 1-yard touchdowns in the second and third quarter ... Threw a 52-yard touchdown to WR Kenny Stills with 1:58 remaining in the second quarter to give Miami a 13-7 lead ... Connected with WR Jarvis Landry on a 66yard touchdown pass, extending Miami's lead 34-10 in the third quarter ... The 66-yard throw was a season high ... Completed a season-high 16-of-30 (53.3 pct.) passes for 233 yards and two touchdowns in the 34-31 victory at Buffalo (12/24) ... Led the Dolphins to his second gamewinning drive of the season and sixth of his career ... It marked the third time in Moore's career that he threw for 200-plus yards in back-to-back games and the first time since 2011 ... Threw a 56-yard touchdown pass to WR DeVante Parker on Miami's first possession of the second half ... Completed 24-of-34 passes (70.6 pct.) for 205 yards and two touchdowns vs. New England (1/1/17) ... Also served as a game captain ...

POSTSEASON: Completed 29-of-36 passes (80.5 pct.) for 289 yards and one touchdown in the AFC Wild Card game at Pittsburgh (1/8/17) ... Earned a 97.8 QB rating ... His 29 completions were tied for second in Dolphins postseason history ... His 80.6 completion percentage (min. 20 attempts) was the second-best in a postseason game in Dolphins history ... Set a Dolphins playoff record with 14 consecutive completions in the third and fourth quarters ... Threw a 4-yard touchdown pass to RB Damien Williams in the fourth quarter ...

HONORS: Named AFC Offensive Player of the Week for his Week 15 performance at N.Y. Jets (12/17) ...

TOUCHDOWN PASSES: Moore added his sixth career game of three-or-more touchdown passes in 2016 in a 34-13 win at N.Y. Jets (12/17) ... He is 5-1 all-time in those contests (2-0 with Carolina and 3-1 with Miami) ... In 2011 he had three games of three or more touchdown passes and the Dolphins were 2-1 in those contests ... In 2016 he had three games of two-or-more touchdown passes, all of them in his three starts on the season, and the Dolphins were 2-1 in those contests ... In his career, he has 11 games of two or more touchdown passes and he is 9-2 in those contests (4-0 with Carolina and 4-2 with Miami) ...

**FOURTH QUARTER COMEBACKS:** Moore had one fourth-quarter comeback victory in 2016, the fourth of his career:

M	MOORE'S FOURTH QUARTER COMEBACK VICTORIES											
DATE	OPPONENT	4TH QTR DEFICIT	4TH QTR STATS	FINAL SCORE								
12/24/16	at Buffalo	28-31	11-6-51-0-0	34-31								
1/1/12	vs. N.Y. Jets	6-10	5-6-24-1-0	19-17								
10/24/10	vs. San Francisco	13-20	19-13-162-1-1	23-20								
12/20/09	vs. Minnesota	6-7	7-5-160-2-0	26-7								

QUARTERBACK RATING: Moore's 2016 campaign moved him up the Dolphins' all-time career passer rating charts ahead of Ryan Tannehill and Pro Football Hall of Fame QB Dan Marino ... Moore now ranks No. 2 in team history in quarterback rating (minimum 250 attempts) behind QB Chad Pennington:

ALL-TIME DOLPHINS CAREER PASSER RATING LEADERS													
(Minimum 250 attempts)													
PLAYER	YEARS	ATT.	COMP.	PCT.	YARDS	TD	INT	RATE					
1. Chad Pennington	2008-10	552	373	67.6	4,085	20	9	94.5					
2. MATT MOORE	2011-16	464	281	60.6	3,437	25	14	88.8					
3. Ryan Tannehill	2012-16	2,637	1,653	62.7	18,455	106	66	86.5					
4. Dan Marino	1983-99	8,358	4,967	59.4	61,361	420	252	86.4					

**COMPLETION PERCENTAGE:** Moore's completion percentage of 60.6 is the fourth-highest career completion percentage in Dolphins history:

ALL-TIME DOLPHINS CAREER COMPLETION PERCENTAGE LEADERS												
(Minimum 250 attempts)												
PLAYER	YEARS	ATT.	CMP.	PCT.								
1. Chad Pennington	2008-10	552	373	67.6								
2. Ryan Tannehill	2012-16	2,637	1,653	62.7								
3. Chad Henne	2009-11	1,065	646	60.7								
4. MATT MOORE	2011-16	464	281	60.6								
5. Dan Marino	1983-99	8,358	4,967	59.4								

MOST COMPLETIONS IN A POSTSEASON GAME: Moore completed 29 passes in the AFC Wild Card game at Pittsburgh (1/8/17), including 14 straight completions ... The 14 consecutive completions set a new Dolphins postseason record, breaking the previous mark of 12 set by QB Don Strock on Jan. 2, 1982 vs. San Diego ... Moore's 29 completions were tied for the second-most in a postseason game in team history and his 80.6 completion percentage was also second-best in Dolphins postseason history:

## MOST COMPLETIONS IN A POSTSEASON GAME, DOLPHINS HISTORY

PLAYER	DATE, OPP.	ATT.	COMP.	PCT.	YARDS	TD	INT	RATE
1. Dan Marino	12/30/95 at Buf.	64	33	51.6	422	2	3	63.4
2. MATT MOORE	1/8/17 AT PIT.	36	29	80.6	289	1	1	97.8
Dan Marino	1/20/85 at SF*	50	29	58.0	318	1	2	66.9
Don Strock	1/2/82 vs. SD	43	29	67.4	403	4	1	118.7
* Super Bowl								

**2015** (Dolphins) - Played in one game ... Did not play in 15 games ... Finished 1-of-1 for 14 yards with no touchdowns or interceptions for a rating of 118.8 ... Added three rushes for -2 yards (-0.7 avg.) ... Completed one pass for a 14-yard first down in win vs. Houston (10/25).

**2014** (Dolphins) - Played in two games ... Did not play in 14 games ... Finished 2-of-4 (50.0 pct.) for 21 yards with no touchdowns or interceptions for a rating of 65.6 ... Added two rushes for -2 yards (-1.0 avg.) ... Entered game at Raiders at London (9/28) in the fourth quarter and carried twice for -2 yards (-1.0 avg.) to end game ... Completed 2-of-4 (50.0 pct.) passes for 21 yards vs. San Diego (11/2).

**2013** (Dolphins) - Played in one game ... Did not play in 15 games ... Finished 2-of-6 (33.3 pct.) for 53 yards with no touchdowns and two interceptions for a rating of 27.1 ... Entered the game at Buffalo (12/22) in the fourth quarter following an injury to Ryan Tannehill and was 2-of-6 (33.3 pct.) for 53 yards with no touchdowns and two interceptions ... Had a 50-yard completion to Brian Hartline in that contest.

**2012** (**Dolphins**) - Played in two games ... Did not play in 14 games ... Finished 11-of-19 (57.9 pct.) for 131 yards with one touchdown and no interceptions for a rating of 96.6 ... Added five rushes for -2 yards (-0.4 avg.) ... Made season debut in a relief role of injured Ryan Tannehill in first quarter at N.Y. Jets (10/28) ... Went 11-of-19 (57.9 pct.) for 131 yards with one touchdown and no interceptions to lead the Dolphins to a 30-9 win ... His touchdown pass came on a 4-yard toss to Anthony Fasano ... Also saw action vs. Tennessee (11/11).

**2011** (**Dolphins**) - Played in 13 games with 12 starts ... Did not play the first three games of season ... Finished 210-of-347 (60.5 pct.) for 2,497 yards with 16 touchdowns and nine interceptions for a rating of 87.1 ... Added 32 rushes for 65 yards (2.0 avg.) and two touchdowns ... Ranked No. 5 in the AFC and No. 12 in the NFL in passing ... His attempts, completions, passing yards and touchdowns all represent his single-season career highs ... Made Dolphins debut in a reserve role at San Diego (10/2) following an injury to Chad Henne ... Was forced to leave the game in the third quarter vs. Philadelphia (12/11) with an injury ... Was named as the 2011 winner of the Dan Marino Most Valuable Player award ...

**LEAGUE HONORS:** Was named as AFC Offensive Player of the Week for Week 9 of 2011 as a result of his efforts at Kansas City (11/6) when he was 17-of-23 (73.9 pct.) for 244 yards with three touchdowns and no interceptions for a rating of 147.5 in the Dolphins' 31-3 win ... He last won NFL honors as a rookie in 2007 as a member of the Carolina Panthers when he was named NFL Offensive Rookie of the Month for December ... It was the first NFL award by a Dolphins player since Ricky Williams won the AFC Offensive Player of the Week for Week 11 of 2009 following his game against the Carolina Panthers on Nov. 19, 2009 ... It also was the first NFL award by a Dolphins quarterback since Chad Pennington won the AFC Offensive Player of the Week for Week 8 in 2008 after his performance vs. Buffalo on Oct. 26, 2008 ...

GAME HIGHLIGHTS: Played in a reserve role at San Diego (10/2), replacing Chad Henne, who left the game in the first quarter with a injury ... Moore went 17-of-26 (65.4 pct.) for 167 yards with no touchdowns and one interception ... Made his first start as a member of the Dolphins at N.Y. Jets (10/17) and was 16-of-34 (47.1 pct.) for 204 yards with no touchdowns and two interceptions ... Hit on 22-of-33 (66.7 pct.) for 197 yards with one touchdown and no interceptions vs. Denver (10/23) ... Threw his first touchdown pass as a member of the Dolphins on a 16-yard scoring strike to Anthony Fasano ... Was 13-of-22 (59.1 pct.) for 138 yards with no touchdowns and one interception at N.Y. Giants (10/30) ... Also had five carries for 31 yards (6.2 avg.) and one touchdown, coming on a 1-yard run ... It was his first career rushing touchdown ... Hit on 17-of-23 (73.9 pct.) for 244 yards with three touchdowns and no interceptions for a rating of 147.5 at Kansas City ... His touchdowns came on 3- and 35-yard TD passes to Anthony Fasano and a 14-yard touchdown pass to Brandon Marshall ... For his efforts in that contest, he was named the AFC Offensive Player of the Week for Week 9 ... Completed 14-of-20 (70.0 pct.) passes for 160 yards with three touchdowns and no interceptions for a rating of 133.3 vs. Buffalo (10/20) ... His touchdowns came on a 1-yard pass to Anthony Fasano, a 12-yard pass to Charles Clay, and a 4-yard pass to Davone Bess ... Was 19-of-32 (59.4 pct.) for 288 yards with one touchdown and no interceptions for a rating of 99.5 at Dallas on Thanksgiving Day (11/24) ... Hit on 10-of-20 (50.0 pct.) passes for 217 yards with two touchdowns and no interceptions for a rating of 122.3 at Buffalo (12/18) ... His touchdowns came on a 22-yard pass to Anthony Fasano and a 65-yard pass to Brandon Marshall ... Was 16of-32 (50.0 pct.) for 281 yards with three touchdowns and one interception at New England (12/24) ... His touchdowns came on a 19-yard pass to Brandon Marshall, a 1-yard pass to Charles Clay and a 15-yard pass to Davone Bess ... It also was his fourth game of the season and the eighth game of his career throwing for two or more touchdowns ...

FINAL NINE GAMES OF SEASON: Over the last nine games of the 2011 season he was 142-of-232 (61.2 percent) for 1,791 yards with 15 touchdowns and five interceptions for a rating of 97.8 and the Dolphins were 6-3 in those contests ... That was the sixth-best quarterback rating by any quarterback in the NFL over the last nine games of 2011:

NFL LEADERS	IN QU	ARTERE	BACK RA	TING, I	LAST NINE	GAM	ES OF	2011
PLAYER	TEAM	ATT.	COMP.	PCT.	YARDS	TD	INT	RATE
1. Drew Brees	N.O.	314	226	72.0	2,730	27	4	121.6
2. Aaron Rodgers	G.B.	263	172	65.4	2,271	25	3	119.5
3. Tony Romo	Dal.	270	188	69.6	2,225	20	3	114.5
4. Tom Brady	N.E.	339	217	64.0	2,874	21	4	106.5
5. Matt Ryan	Atl.	314	193	61.5	2,494	20	4	102.3
6. MATT MOORE	MIA.	232	142	61.2	1,791	15	5	97.8

**DOLPHINS STARTER:** Moore started the last 12 games of the 2011 season, and in those 12 contests as a starter, he was 193-of-321 (60.1 pct.) for 2,330 yards with 16 touchdowns and eight interceptions for a rating of 88.7 ... The Dolphins were 6-6 in those 12 starts ... His six wins in his first 12 career starts was tied for the eighth-highest total by any Dolphins quarterback in their first 12 starts with the team ...

SINGLE-GAME PASSER RATING: Moore hit on 17-of-23 (73.9 pct.) for 244 yards with three touchdowns and no interceptions for a rating of 147.5 at Kansas City ... His passer rating ranks as the third-highest by a Dolphins quarterback in a game (minimum 20 attempts):

	MIAMI DOLPHINS SINGLE-GAME PASSER RATING														
	(Minimum 20 attempts)														
	PLAYER	YEARS	OPP.	ATT.	COMP.	YARDS	TD	INT	RATE						
1.	Jay Fiedler	11/27/03	at Dal.	20	16	239	3	0	156.0						
2.	Dan Marino	9/2/84	at Wash.	28	21	311	5	0	150.4						
3.	MATT MOORE	11/6/11	AT KC	23	17	244	3	0	147.5						
4.	Don Strock	12/10/83	Atl.	22	18	229	2	0	140.3						
5.	Dan Marino	11/10/96	Ind.	23	17	204	3	0	140.2						

2010 (Panthers) - Played in six games with five starts ... Did not play in two games ... Missed the final eight games after being placed on injured reserve ... Completed 79-of-143 passes (55.2 pct.) for 857 yards and five touchdowns with 10 interceptions to compile a 55.6 quarterback rating ... Rushed five times for 25 yards (5.0 avg.) ... Tossed a 19-yard touchdown to wide receiver Steve Smith at N.Y. Giants (9/12) ... Connected on 28-of-41 passes (68.3 pct.) for 308 yards and two touchdowns with one interception vs. San Francisco (10/24) ... Threw touchdowns of 18 and 23 yards to wide receiver David Gettis in the second and fourth quarters ... Engineered his first career game-winning drive ... Directed Panthers 38 yards on five plays in 29 seconds, capped by a John Kasay 37-yard field goal with 39 seconds remaining ... During the game-winning possession, completed only attempt for 35 yards to wide receiver Brandon LaFell to the 49ers 22-yard line ... Suffered a season-ending injury while being sacked in the second quarter vs. New Orleans (11/7).

**2009 (Panthers)** - Played in seven games with five starts ... Did not play in nine games ... Completed 85-of-138 passes (61.6 pct.) for 1,053 yards and eight touchdowns with two interceptions to produce a 98.5 quarterback rating ... Started the final five games, directing the Panthers to a 4-1 record, after QB Jake Delhomme suffered a season-ending injury ... In five starts, completed 79-of-126 passes (62.7 pct.) for 990 yards and eight touchdowns with one interception to generate a 104.9 quarterback rating ... Made first start of the season in place of an injured Delhomme vs. Tampa Bay (12/6) and completed 14-of-20 (70.0 pct.) passes for 161 yards with one interception ... Amassed season-highs of 21 completions, 33 attempts, 299 yards and three touchdowns vs. Minnesota (12/20) ... Threw touchdowns of 1 yard to fullback Brad Hoover, 42 yards to wide receiver Steve Smith and 2 yards to running back Jonathan Stewart ... Compiled a 75.0 completion percentage and 139.8 quarterback rating on 15-of-20 passing for 171 yards and three touchdowns with no interceptions at N.Y. Giants (12/27) ... Threw three touchdowns on scoring strikes of 22 yards to wide receiver Muhsin Muhammad, 2 yards to tight end Jeff King and 27 yards to Smith.

**2008** (Panthers) - Was the inactive third quarterback for the final 12 regular season games and one postseason contest ... Missed the first four games of the regular season due to injury.

2007 (Panthers) - Played in nine games with three starts ... Completed 63-of-111 attempts (56.8 pct.) for 730 yards and three touchdowns with five interceptions ... Compiled a 2-1 record as a starter over the final three weeks of the season, leading Carolina to victories vs. Seattle (12/16) and at Tampa Bay (12/30) ... Made NFL debut when starting QB David Carr was injured and left the game in the first quarter at New Orleans (10/7), completing his first NFL passing attempt for 43 yards to WR Keary Colbert directing the offense 69 yards in eight plays to set up a John Kasay field goal ... Made first career start vs. Seattle (12/16) and completed 19-of-27 passes (70.1 pct.) for 208 yards and no touchdowns with no interceptions to produce a 92.8 quarterback rating ... Completed passes to seven different receivers, including a then career-long 54-yarder to tight end Dante Rosario ... Completed 15-of-28 attempts (53.6 pct.) for 182 yards with one touchdown with one interception vs. Dallas (12/22) ... Threw first career touchdown when he connected with WR Steve Smith for an 11-yard scoring strike ... Produced a season-long 57-yard completion to Smith in the fourth quarter ... Posted a 94.8 quarterback rating, completing 15-of-24 passes (62.5 pct.) for 174 yards and two touchdowns with one interception at Tampa Bay (12/30) against a Buccaneers pass defense that entered the contest ranked No. 2 in the NFL ... Notched the first two-touchdown pass performance of his career, throwing touchdown passes of 2 yards to tight end Christian Fauria and 20 yards to tight end Dante Rosario ...

**ROOKIE HONORS:** Named NFL Offensive Rookie of the Month for December after completing 49-of-79 passes (62.0 pct.) for 564 yards and three touchdowns with two interceptions to generate an 86.1 quarterback rating.

#### **COLLEGE**

Two-year letterman at Oregon State (20005-06) ... Began career at UCLA (2002-03) ... Started all 24 games that he played for the Beavers ... Finished career with 5,733 passing yards, 29 touchdowns and 26 interceptions on 440-of-733 passing attempts (60.0 pct.) ... Started 14 games as a senior in 2006 ... Named as an All-Pac 10 honorable mention ... Completed 229of-378 passes (60.6 pct.) for 3,022 yards and 18 touchdowns with seven interceptions ... Set an Oregon State record for the most consecutive pass attempts (182) without an interception ... Named MVP of the Sun Bowl after throwing for 356 yards and four touchdowns and rushing for one touchdown ... Started 10 games as a junior in 2005 ... Completed 211-of-355 passes (59.4 pct.) for 2,711 yards and 11 touchdowns with 19 interceptions ... Attended the College of the Canyons in Santa Clarita, California in 2004 but did not play football ... Played in 13 games with five starts for the Bruins during his freshman and sophomore seasons ... Overall completed 85-of-165 passes (51.5 pct.) for 967 yards and four touchdowns with six interceptions ... Played in eight games with four starts for UCLA as a sophomore in 2003 ... Completed 52-of-103 passes (50.5 pct.) for 555 yards and two touchdowns with six interceptions ... Played in five games with one start as a freshman in 2002 ... Completed 33of-62 passes (53.2 pct.) for 412 yards and two touchdowns with no interceptions ... Became the first true freshman quarterback in UCLA history to lead the Bruins to a victory in his first start ... Majored in speech communication.

#### **PERSONAL**

Attended William S. Hart High School in Newhall, California ... Led his team to a 13-0 record as a quarterback, culminating in a 42-13 win over Valencia in the CIF-Southern Section Division III title game as a senior ... Completed 234-of-353 (66.3 pct.) passes for 3,334 yards and 33 touchdowns and ran for 415 yards and seven scores ... Played as a safety as a junior, earning All-CIF acclaim with 80 tackles and 10 interceptions on the season ... Lettered twice in baseball, playing shortstop and third base ... Played youth football for six years with Palmdale Youth Football in California ... Selected as a third baseman in the 22nd round of the Major League Baseball Draft by the Los Angeles Angels in 2004 ... Worked with local schools in the Dolphins' Dave & Buster's and go-karting events ... Donated time and money to the team's annual holiday meal and toy giveaways ... Participated in the Miami Dolphins Foundation's Fins Weekend events ... Took part in the second annual Dolphins Cancer Challenge Celebrity Golf Tournament in April 2017 ... Married to Tara ... Has a daughter, Aubrey, and sons, Brodie and Wyatt ... Born Aug. 9, 1984.

MA	TT MOOR	E'S	NF	L RE	GUL	AR S	EASC	ON F	PAS	SIN	G S	TAT	IST	ICS
								YDS					YDS	
YEAR	TEAM	GP	GS	ATT.	CMP.	PCT.	YDS	ATT.	TD	INT.	LG	SK	LST	RATE
2007	Carolina	9	3	111	63	56.8	730	6.6	3	5	57	6	40	67.0
2008	Carolina					- 1	NACTI\	/E						
2009	Carolina	7	5	138	85	61.6	1,053	7.6	8	2	66	9	78	98.5
2010	Carolina	6	5	143	79	55.2	857	6.0	5	10	39	13	90	55.6
2011	Miami	13	12	347	210	60.5	2,497	7.2	16	9	65t	36	229	87.1
2012	Miami	2	0	19	11	57.9	131	6.9	1	0	37	2	9	96.6
2013	Miami	1	0	6	2	33.3	53	8.8	0	2	50	0	0	27.1
2014	Miami	2	0	4	2	50.0	21	5.3	0	0	14	0	0	65.6
2015	Miami	1	0	1	1	100.0	14	14.0	0	0	14	0	0	118.8
2016	Miami	4	3	87	55	63.2	721	8.3	8	3	66t	1	0	105.6
NFL T	OTALS	45	28	856	508	59.3	6,077	7.1	41	31	66	67	446	82.0

Career Regular Season Record As A Starter: (Carolina) 2-1 in 2007, 4-1 in 2009, 1-4 in 2010; (Miami) 6-6 in 2011, 2-1 in 2016 for total of 15-13.

MATT	MOO	RE'	S N	L PL	AYO	FF P	ASSI	NG	STA	ATIS	TIC	CS	
							YDS					YDS	
YEAR TEAM	GP	GS	ATT.	CMP.	PCT.	YDS	ATT.	TD	INT.	LG	SK	LST	RATE
2016 Miami	1	1	36	29	80.6	289	8.0	1	1	37	5	36	97.8

Career Playoff Record As A Starter: (Miami) 0-1 in 2016.

MAT	T MOC	RE'S NFL	REGULAR	<b>SEASON</b>	<b>RUSHING STATIS</b>	STICS
YEAR	TEAM	NO.	YDS.	AVG.	LG	TD
2007	Carolina	3	5	1.7	5	0
2008	Carolina			INACTIVE		
2009	Carolina	12	-3	-0.3	5	0
2010	Carolina	5	25	5.0	8	0
2011	Miami	32	65	2.0	16	2
2012	Miami	5	-3	-0.6	1	0
2013	Miami	0	0	0.0	_	0
2014	Miami	2	-2	-1.0	-1	0
2015	Miami	3	-2	-0.7	0	0
2016	Miami	1	-1	-1.0	-1	0
NFL TO	OTALS	63	84	1.3	16	2

	MATT	MOORE'S I	VFL PLAY	OFF RUSHIN	NG STATISTICS	
YEAR	TEAM	NO.	YDS.	AVG.	LG	TD
2016	Miami	1	2	2.0	2	0

#### **ADDITIONAL STATS**

Miscellaneous Tackles: 2 in 2011.

#### SINGLE-GAME HIGHS

Pass Attempts: 41 vs. San Francisco, 10/24/10

37 at St. Louis, 10/31/10

36 at Pittsburgh, 1/8/17\*

34 at N.Y. Jets, 10/17/11

34 vs. New England, 1/1/17

Pass Completions: 29 at Pittsburgh, 1/8/17\*

28 vs. San Francisco, 10/24/10

24 vs. New England, 1/1/17 23 at St. Louis, 10/31/10 22 vs. Denver, 10/23/11 22 vs. N.Y. Jets, 1/1/12

Yards Passing: 308 vs. San Francisco, 10/24/10

299 vs. Minnesota, 12/20/09289 at Pittsburgh, 1/8/17\*288 at Dallas, 11/24/11

281 at New England, 12/24/11

TD Passes: 4 at N.Y. Jets. 12/17/16

3 vs. Minnesota, 12/20/09
3 at N.Y. Giants, 12/27/09
3 at Kansas City, 11/6/11
3 vs. Buffalo, 11/20/11

3 at New England, 12/24/11 Long Passes: 66 vs. Tampa Bay, 12/6/09 66t at N.Y. Jets, 12/17/16

65t at Buffalo, 12/18/11 57 vs. Dallas, 12/22/07 56t at Buffalo, 12/24/16

Completion Percentage: 80.6 at Pittsburgh, 1/8/17\* (29 of 36)

75.0 at N.Y. Giants, 12/27/09 (15 of 20) 73.9 at Kansas City, 11/6/11 (17 of 23) 70.6 vs. New England, 1/1/17 (24 of 34) 70.4 vs. Seattle, 12/16/07 (19 of 27)

Passer Rating: 147.5 at Kansas City, 11/6/11

139.8 at N.Y. Giants, 12/27/09 133.3 vs. Buffalo, 11/20/11 126.2 at N.Y. Jets, 12/17/16

123.2 vs. Minnesota, 12/20/09 **Rush Attempts:** 5 vs. Minnesota, 12/20/09

5 at N.Y. Giants, 10/30/11 5 vs. Oakland, 12/4/11 4 at N.Y. Giants, 12/27/09 4 at Kansas City, 11/6/11 4 at N.Y. Jets, 10/28/12 31 at N.Y. Giants, 10/30/11

**Rushing Yards:** 31 at N.Y. Giants, 10/30/11 22 vs. Oakland, 12/4/11

15 at N.Y. Giants, 9/12/1014 vs. Washington, 11/13/1116 at N.Y. Giants, 10/30/11

Long Run: 16 at N.Y. Giants, 10/30/1 14 vs. Oakland, 12/4/11

#### 2007 GAME-BY-GAME STATISTICS (Carolina)

				PASSING							RUSHING					
DATE	OPPONENT	P/S	ATT	CMP	YDS	PCT	TD	INT	LG	TKLD	ATT	YDS	LG	TD	W/L	SCORE
10/7	at New Orleans	1/0	2	1	43	50.0	0	0	43	0/0	0	0	-	0	W	16-13
10/14	at Arizona	1/0	0	0	0	0.0	0	0	0	0/0	0	0	-	0	W	25-10
11/4	at Tennessee	1/0	5	2	36	40.0	0	1	30	0/0	0	0	-	0	L	7-20
11/11	ATLANTA	1/0	1	0	0	0.0	0	1	0	0/0	0	0	-	0	L	13-20
11/25	NEW ORLEANS	1/0	14	8	66	57.1	0	1	14	0/0	0	0	-	0	L	6-31
12/9	at Jacksonville	1/0	10	3	21	30.0	0	0	8	0/0	0	0	-	0	L	6-37
12/16	SEATTLE	1/1	27	19	208	70.4	0	0	54	0/0	2	5	5	0	W	13-10
12/22	DALLAS	1/1	28	15	182	53.6	1	1	57	5/35	0	0	-	0	L	13-20
12/30	at Tampa Bay	1/1	24	15	174	62.5	2	1	46	1/5	1	0	-	0	W	31-23
2008 1	OTALS	9/3	111	63	730	56.8	3	5	57	6/40	3	5	5	0		

<sup>\*</sup> Playoff Game

#### 2009 GAME-BY-GAME STATISTICS (Carolina)

				F	PASS	ING					R	USH	NG			
DAT	E OPPONENT	P/S	ATT	CMP	YDS	PCT	TD	INT	LG	TKLD	ATT	YDS	LG	TD	W/L	SCORE
9/13	PHILADELPHIA	1/0	11	6	63	54.5	0	1	19	1/10	0	0	-	0	L	10-38
11/1	at Arizona	1/0	1	0	0	0.0	0	0	-	0/0	1	-1	-1	0	W	34-21
12/6	TAMPA BAY	1/1	20	14	161	70.0	0	1	66	1/9	1	-1	-1	0	W	16-6
12/1	3 at New England	1/1	30	15	197	50.0	1	0	44	2/18	0	0	-	0	L	10-20
12/2	0 MINNESOTA	1/1	33	21	299	63.6	3	0	55	2/26	5	-2	1	0	W	26-7
12/2	27 at N.Y. Giants	1/1	20	15	171	75.0	3	0	27t	1/2	4	2	5	0	W	41-9
1/3/	10 NEW ORLEANS	1/1	23	14	162	60.9	1	0	30t	2/13	1	-1	-1	0	W	23-10
200	9 TOTALS	7/5	138	85	61.61	1.053	8	2	66	9/78	12	-3	5	0		

#### 2010 GAME-BY-GAME STATISTICS (Carolina)

				F	PASS	ING					R	USH	NG			
DATE	OPPONENT	P/S	ATT	CMP	YDS	PCT	TD	INT	LG	TKLD	ATT	YDS	LG	TD	W/L	SCORE
9/12	at N.Y. Giants	1/1	33	14	182	42.4	1	3	27	4/34	2	15	8	0	L	18-31
9/19	TAMPA BAY	1/1	16	6	125	37.5	1	1	37t	4/25	1	2	2	0	L	7-20
10/10	CHICAGO	1/0	10	5	35	50.0	0	2	14	0/0	0	0	-	0	L	6-23
10/24	SAN FRANCISC	01/1	41	28	308	68.3	2	1	39	1/5	1	3	3	0	W	23-20
10/31	at St. Louis	1/1	37	23	194	62.2	1	3	20	3/18	1	5	5	0	L	10-20
11/7	NEW ORLEANS	S 1/1	6	3	13	50.0	0	0	6	1/8	0	0	-	0	L	3-34
2010 1	TOTALS	7/6	143	79	55.2	857	5	10	39	13/90	5	25	8	0		

#### 2011 GAME-BY-GAME STATISTICS (Miami)

				Р	ASS	ING					R	USH	NG			
DATE	OPPONENT	P/S	ATT	CMP	YDS	PCT	TD	INT	LG	TKLD	ATT	YDS	LG	TD	W/L	SCORE
9/12	NEW ENGLAN	D		[	DID N	OT PL	ΑY									
9/18	HOUSTON			[	DID N	OT PL	ΑY									
9/25	at Cleveland			[	N DIC	OT PL	ΑY									
10/2	at San Diego	1/0	26	17	167	65.4	0	1	31	3/18	1	-1	-1	0	L	16-26
10/17	at N.Y. Jets	1/1	34	16	204	47.1	0	2	46	4/14	0	0	-	0	L	6-24
10/23	DENVER	1/1	33	22	197	66.7	1	0	29	4/24	2	-1	1	0	L	15-18*
10/30	at N.Y. Giants	1/1	22	13	138	59.1	0	1	24	5/37	5	31	16	1	L	17-20
11/6	at Kansas City	1/1	23	17	244	73.9	3	0	35t	0/0	4	3	5	0	W	31-3
11/13	WASHINGTON	I 1/1	29	20	209	69.0	0	1	28	2/9	2	14	9	0	W	20-9
11/20	BUFFALO	1/1	20	14	160	70.0	3	0	46	1/13	3	2	3	0	W	35-8
11/24	at Dallas	1/1	32	19	288	59.4	1	0	41	4/25	3	3	3	0	L	19-20
12/4	OAKLAND	1/1	25	13	162	52.0	1	0	38	1/9	5	22	14	1	W	34-14
12/11	PHILADELPHIA	1/1	19	11	95	57.9	1	1	21	4/22	1	1	1	0	L	10-26
12/18	at Buffalo	1/1	20	10	217	50.0	2	0	65t	2/23	0	0	1	0	W	30-23
12/24	at New England	d 1/1	32	16	281	50.0	3	1	47	5/28	3	-8	0	0	L	24-27
1/1/12	N.Y. JETS	1/1	32	22	135	68.8	1	2	19	1/7	3	-1	1	0	W	19-17
2011 T	OTALS	13/12	347	210:	497	60.5	16	9	65t2	36/229	32	65	16	2		

#### 2012 GAME-BY-GAME STATISTICS (Miami)

				Р	<b>ASS</b>	ING					H	USH	ING			
DATE	OPPONENT	P/S	ATT	CMP	YDS	PCT	TD	INT	LG	TKLD	ATT	YDS	LG	TD	W/L	SCORE
9/9	at Houston				DID N	OT PL	ΑY									
9/16	OAKLAND				DID N	OT PL	ΑY									
9/23	N.Y. JETS				DID N	OT PL	ΑY									
9/30	at Arizona				DID N	OT PL	ΑY									
10/7	at Cincinnati				DID N	OT PL	ΑY									
10/14	ST. LOUIS				DID N	OT PL	ΑY									
10/28	at N.Y. Jets	1/0	19	11	131	57.9	1	0	37	1/1	4	-4	-1	0	W	30-9
11/4	at Indianapolis				DID N	OT PL	ΑY									
11/11	TENNESSEE	1/0	0	0	0	0.0	0	0	-	1/8	1	1	1	0	L	3-37
11/15	at Buffalo				DID N	OT PL	ΑY									
11/25	SEATTLE				DID N	OT PL	ΑY									
12/2	NEW ENGLAND	)			DID N	OT PL	ΑY									
12/9	at San Francisco	)			DID N	OT PL	ΑY									
12/16	JACKSONVILLE				DID N	OT PL	ΑY									
12/23	BUFFALO				DID N	OT PL	ΑY									
12/30	at New England				DID N	OT PL	ΑY									
2012 1	TOTALS	2/0	19	11	131	57.9	1	0	37	2/9	5	3	1	0		

#### 2013 GAME-BY-GAME STATISTICS (Miami)

				P/	٩SS	ING					R	USH	ING			
DATE	OPPONENT	P/S	ATT	CMP '	YDS	PCT	TD	INT	LG	TKLD	ATT	YDS	LG	TD	W/L	SCORE
9/8	at Cleveland			D	ID N	OT PL	ΑY									
9/15	at Indianapolis			D	ID N	OT PL	.AY									
9/22	ATLANTA			D	ID N	OT PL	ΑY									
9/30	at New Orleans			D	ID N	OT PL	ΑY									
10/6	BALTIMORE			D	ID N	OT PL	.AY									
10/20	BUFFALO			D	ID N	OT PL	ΑY									
10/27	at New England			D	ID N	OT PL	ΑY									
10/31	CINCINNATI			D	ID N	OT PL	ΑY									
11/11	at Tampa Bay			D	ID N	OT PL	.AY									
11/17	SAN DIEGO			D	ID N	OT PL	ΑY									
11/24	CAROLINA			D	ID N	OT PL	ΑY									
12/1	at N.Y. Jets			D	ID N	OT PL	.AY									
12/8	at Pittsburgh			D	ID N	OT PL	ΑY									
12/15	NEW ENGLAND	)		D	ID N	OT PL	ΑY									
12/22	at Buffalo	1/0	6	2	53	33.3	0	2	50	0/0	0	0	-	0	L	0-19
12/29	N.Y. JETS			D	ID N	OT PL	.AY									
2013 1	OTALS	1/0	6	2	53	33.3	0	2	50	0/0	0	0	-	0		

#### 2014 GAME-BY-GAME STATISTICS (Miami)

			ı		PASS	ING					I	RUSH	ING		l	
DATE	OPPONENT	P/S	ATT	CMP	YDS	PCT	TD	INT	LG	TKLD	ATT	YDS	LG	TD	W/L	SCORE
9/7	NEW ENGLAN	D		[	DID N	OT PL	_AY									
9/14	at Buffalo			[	DID N	OT PL	.AY									
9/21	KANSAS CITY			[	DID N	OT PL	.AY									
9/28	at Oakland	1/0	0	0	0	0.0	0	0	-	0/0	2	-2	-1	0	W	38-14
10/12	GREEN BAY			[	DID N	OT PL	.AY									
10/19	at Chicago			[	DID N	OT PL	.AY									
10/26	at Jacksonville			[	DID N	OT PL	.AY									
11/2	SAN DIEGO	1/0	4	2	21	50.0	0	0	14	0/0	0	0	-	0	W	37-0
11/9	at Detroit			[	DID N	OT PL	.AY									
11/13	BUFFALO			[	DID N	OT PL	.AY									
11/23	at Denver			[	DID N	OT PL	_AY									
12/1	at N.Y.Jets			[	DID N	OT PL	.AY									
12/7	BALTIMORE			[	DID N	OT PL	.AY									
12/14	at New England	d		[	DID N	OT PL	_AY									
12/21	MINNESOTA			[	DID N	OT PL	.AY									
12/28	N.Y. JETS			[	DID N	OT PL	.AY									
2014 1	TOTALS	2/0	4	2	21	50.0	0	0	14	0/0	2	-2	-1	0		

#### 2015 GAME-BY-GAME STATISTICS (Miami)

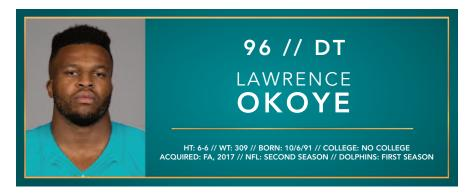
					PASS	ING					I	RUSH	ING		I	
DATE	OPPONENT	P/S	ATT	CMP	YDS	PCT	TD	INT	LG	TKLD	ATT	YDS	LG	TD	W/L	SCORE
9/13	at Washington				DID N	OT PL	ΔY									
9/20	at Jacksonville				DID N	OT PL	ΔY									
9/27	BUFFALO				DID N	OT PL	AΥ									
10/4	N.Y. JETS				DID N	OT PL	ΔY									
10/18	at Tennessee				DID N	OT PL	ΔY									
10/25	HOUSTON	1/0	1	1	14	100.0	0	0	14	0/0	3	-2	0	0	W	44-26
10/29	at New England				DID N	OT PL	ΔY									
11/8	at Buffalo				DID N	OT PL	ΔY									
11/15	at Philadelphia				DID N	OT PL	ΔY									
11/22	DALLAS				DID N	OT PL	ΔY									
11/29	at N.Y. Jets				DID N	OT PL	ΔY									
12/6	BALTIMORE				DID N	OT PL	ΔY									
12/14	N.Y. GIANTS				DID N	OT PL	ΔY									
12/20	at San Diego				DID N	OT PL	ΔY									
12/27	INDIANAPOLIS				DID N	OT PL	ΔY									
	NEW ENGLAND					OT PL	ΔY									
2015 1	TOTALS	1/0	1	1	141	100.0	0	0	14	0/0	3	-2	0	0	l	

#### 2016 GAME-BY-GAME STATISTICS (Miami)

					PASS	ING						RUSH	ING			
DATE	OPPONENT	P/S	ATT	CMP	YDS	PCT	TD	INT	LG	TKLD	ATT	YDS	LG	TD	W/L	SCORE
9/11	at Seattle			DID NO	DT PL	ΑY										
9/18	at New England	1		DID NO	DT PL	ΑY										
9/25	CLEVELAND			DID NO	DT PL	ΑY										
9/29	at Cincinnati			DID NO	DT PL	ΑY										
10/9	TENNESSEE			DID NO	DT PL	ΑY										
10/16	PITTSBURGH			DID NO	DT PL	ΑY										
10/23	BUFFALO			DID NO	DT PL	ΑY										
11/6	N.Y. JETS			DID NO	DT PL	ΑY										
11/13	at San Diego			DID NO	DT PL	ΑY										
11/20	at Los Angeles			DID NO	DT PL	ΑY										
11/27	SAN FRANCISC	0		DID NO	DT PL	ΑY										
12/4	at Baltimore			DID NO	DT PL	ΑY										
12/11	ARIZONA	1/0	5	3	47	60.0	0	0	29	0/0	0	0	0	0	W	26-23
12/17	at N.Y. Jets	1/1	18	12	236	66.7	4	1	66t	1/0	0	0	0	0	W	34-23
12/24	at Buffalo	1/1	30	16	233	53.3	2	1	56t	0/0	1	-1	-1	0	W	34-31*
1/1/17	NEW ENGLAND	D1/1	34	24	205	70.6	2	1	25t	0/0	0	0	0	0	L	14-35
1/8/17	at Pittsburgh#	1/1	36	29	289	80.6	1	1	37	5/36	1	2	2	0	L	12-30
	OTALS	4/3	87	55	721	63.2	8	3	66t	1/0	1	-1	-1	0		
PLAYO	FF TOTALS	1/1	36	29	289	80.6	1	1	37	5/36	1	2	2	0		

<sup>\*-</sup>Overtime

<sup>#</sup> Playoff game



#### PRO CAREER

CAREER TRANSACTIONS: Signed by the Dolphins on Jan. 12, 2017 ... Signed to Chicago's practice squad on Nov. 23, 2016 ... Waived by Dallas on Sept. 3, 2016 ... Signed by Dallas on June 8, 2016 ... Waived by N.Y. Jets on June 1, 2016 ... Signed by N.Y. Jets on Jan. 12, 2016 ... Signed to N.Y. Jets practice squad on Nov. 13, 2015 ... Released from Arizona's practice squad on Oct. 20, 2015 ... Signed to Arizona's practice squad on Sept. 8, 2015 ... Signed to San Francisco on Aug. 31, 2015 ... Signed by San Francisco on Jan. 2, 2015 ... Signed to San Francisco's practice squad on Aug. 31, 2014 ... Waived by San Francisco on Aug. 30, 2014 ... Originally signed by San Francisco on May 7, 2013.

**2016** (Bears/Cowboys/Jets) - Spent six games on Chicago's practice squad after he was signed on Nov. 23 ... Was with Dallas for training camp before being waived on Sept. 3 ... Spent part of the offseason with N.Y. Jets before he was waived on June 1.

2015 (Jets/Cardinals/49ers) - Spent time on N.Y. Jets and Arizona's practice squads ... Was with San Francisco during the offseason and training camp before he was waived on Aug. 31.

2014 (49ers) - Spent the entire season on San Francisco's practice squad.

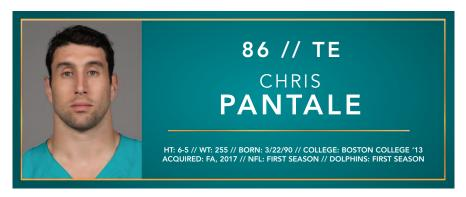
2013 (49ers) - Missed the season after he was placed on injured reserve on Aug. 28.

#### **COLLEGE**

Did not attend college but has an offer to attend Oxford University Law school when his athletic career is complete.

#### **PERSONAL**

Did not play football until he signed an NFL contract ... Was a rugby union player ... Picked up the discus throw and began training full-time in 2010 ... Won the gold medal at the 2011 European Athletics U23 championships ... Competed in the discus throw for Great Britain at the 2012 Olympic Games in London ... Reached the Olympic finals with a throw of 65.28 meters ... Finished 12th at the Olympics with a throw of 61.03 meters in the finals ... Still holds the British discus record with a throw of 68.24 meters, set on May 19, 2012 at the Hallesche Werfertage meet in Halle, Germany ... Participated in the 2016 Dallas Cowboys U High School Camp ... Married to wife, Philippa ... Last name is pronounced Uh-KOY-ay ... Born on Oct. 6, 1991 in Croydon, England.



#### **PRO CAREER**

CAREER TRANSACTIONS: Signed by the Dolphins on Jan. 10, 2017 ... Waived by Philadelphia on Sept. 3, 2016 ... Signed by Philadelphia on Jan. 14, 2016 ... Signed to Philadelphia's practice squad on Sept. 21, 2015 ... Waived by Chicago on Aug. 30, 2015 ... Awarded off waivers to Chicago on May 11, 2015 ... Waived by N.Y. Jets on May 8, 2015 ... Activated from N.Y. Jets practice squad on Dec. 1, 2014 ... Signed to N.Y. Jets practice squad on Sept. 1, 2014 ... Waived by N.Y. Jets on Aug. 30, 2014 ... Activated from N.Y. Jets practice squad on Nov. 27, 2013 ... Signed to N.Y. Jets practice squad on Sept. 1, 2013 ... Waived by N.Y. Jets on Aug. 31, 2013 ... Originally signed by N.Y. Jets as an undrafted college free agent on May 10, 2013.

**2016 (Eagles)** - Spent the offseason and training camp with Philadelphia before being waived on Sept. 3.

**2015** (Eagles/Bears) - Spent the majority of the season on Philadelphia's practice squad ... Was with Chicago during the offseason and training camp before being waived on Aug. 30.

**2014** (Jets) - Played in five games ... Spent the remainder of the season on the practice squad ... Recorded one kickoff return for 24 yards ... Made his NFL debut vs. Miami (12/1) and recorded one kickoff return for 24 yards.

**2013** (Jets) - Spent most of the season on the practice squad ... Promoted to the active roster on Nov. 27 ... Did not play in five games.

#### COLLEGE

Four-year starter (2009-12) at Boston College ... Played in 46 career games with 43 starts ... Recorded career totals of 98 receptions for 986 yards (10.1 avg.) and seven touchdowns ...

Added nine tackles (seven solo) ... Played in eight games with seven starts as a senior in 2012 ... Recorded 21 receptions for 189 yards (9.0 avg.) and two touchdowns ... Started all 12 games as a junior in 2011 ... Recorded 21 receptions for 236 yards (11.2 avg.) and three touchdowns ... His 236 receiving yards were third on the team ... Started all 13 games as a sophomore in 2010 ... Recorded 31 receptions for 338 yards (10.9 avg.) and one touchdown ... His 31 receptions were second on the team ... Played in all 13 games with 11 starts as a redshirt freshman in 2009 ... Recorded 25 receptions for 223 yards (8.9 avg.) and one touchdown ... Earned All-ACC Freshman Team honors ... His 25 catches were third on the team ... Redshirted in 2008 ... Majored in communications.

#### **PERSONAL**

Attended Wayne (N.J.) Valley High School ... Recorded 26 receptions for 385 yards (14.8 avg.) and six touchdowns as a senior in 2007 ... Also played defensive end and registered a school-record 16 sacks ... Earned first-team all-county and second-team All-North Jersey honors ... Named all-conference and all-area by the Herald News ... Also participated in basketball and track and field ... Earned all-state honors in track ... Last name is pronounced Pan-TELL-ee ... Born on March 22, 1990.

## CHRIS PANTALE'S NFL REGULAR SEASON STATISTICS RECEIVING RUSHING YEAR TEAM GP GS NO. YDS. AVG. LG TD ATT. YDS. AVG. LG TD 2014 N.Y. Jets 5 0 0 0 0 0.0 - 0 0 0 0 0 0.0 - 0

#### **ADDITIONAL STATISTICS**

Kickoff Returns: (N.Y. Jets) 1 for 24 yards in 2014.



#### **PRO CAREER**

**CAREER TRANSACTIONS:** Originally a first-round draft selection (14th overall) of the Dolphins in the 2015 NFL draft.

**2016** (Dolphins) - Played in 15 games with eight starts ... Inactive for one game due to injury ... Recorded 56 receptions for 744 yards (13.3 avg.) and four touchdowns ... Added two miscellaneous tackles ... Recorded eight receptions for 106 yards (13.3 avg.) at New England (9/18) ... All eight receptions came in the second half ... Registered three catches for 51 yards (17.0 avg.) and one touchdown vs. Cleveland (9/25) ... Hauled in a 26-yard touchdown reception from QB Ryan Tannehill in the first quarter ... Caught two passes for 70 yards (35.0 avg.) vs. Tennessee (10/9) ... Recorded five catches for 28 yards (5.6 avg.) vs. Pittsburgh (10/16) ... Registered five receptions for 103 yards (20.6 avg.) in the 31-24 victory at San Diego (11/13) ... Led the team with eight receptions for 79 yards (9.9 avg.) and one touchdown in the 14-10 win at Los Angeles (11/20) ... Hauled in a 9-yard go-ahead touchdown catch with

36 seconds remaining in the game to put Miami up 14-10 ... Recorded three receptions for 34 yards (11.3 avg.) and one touchdown at Baltimore (12/4) ... Scored a touchdown on an 8-yard catch in the fourth quarter ... Led the team with four receptions for 85 yards (21.3 avg.) and one touchdown in the 34-31 victory at Buffalo (12/24) ... Hauled in a 56-yard touchdown catch on Miami's first possession of the second half ... It tied the longest reception of his season and was his longest touchdown catch of the year ...

POSTSEASON: Recorded four receptions for 55 yards (13.8 avg.) in the AFC Wild Card game at Pittsburgh (1/8/17).

**2015** (Dolphins) - Played in 14 games with four starts as a rookie ... Inactive for one contest and did not play in one game ... Recorded 26 receptions for 494 yards (19.0 avg.) with three touchdowns ... Added one miscellaneous tackle ... Made his NFL debut in 17-10 win at Washington (9/13) ... Recorded the first reception of his career for 3 yards at Jacksonville (9/20) ... Caught four passes for 80 yards (20.0 avg.) and one touchdown at N.Y. Jets (11/29) ... The touchdown, a 33-yard reception from QB Ryan Tannehill, was the first of his career ... Made first career start vs. Baltimore (12/6) and caught three passes for 63 yards (21.0 avg.), including a 38-yard touchdown from QB Ryan Tannehill ... Totaled four receptions for 87 yards (21.8 avg.) at San Diego (12/20) ... Caught four passes for 93 yards (23.3 avg.) in a start vs. Indianapolis (12/27) ... Posted 106 yards and one touchdown on five catches (21.2 avg.) in a start vs. New England (1/3/16) ... Became the first Dolphins rookie wide receiver to top 100 receiving yards in a game since 2001 (Chris Chambers at New England) ...

AVERAGE PER RECEPTION: With his 26 receptions for 494 yards, Parker averaged 19.0 yards per catch ... His 19.0 avg. was the highest among rookies in Dolphins history:

HIGHEST YARDS PE	R CATCH AMO	ONG ALL-TIME	DOLPHINS R	OOKIES
	(Minimum	20 catches)		
PLAYER	YEAR	REC.	YARDS	AVG.
1. DEVANTE PARKER	2015	26	494	19.0
2. Chris Chambers	2001	48	883	18.4
3. Ferrell Edmunds	1988	33	575	17.4
4. Nat Moore	1974	37	605	16.4
5. Brian Hartline	2009	31	506	16.3

In addition, his 19.0 avg. was the highest among rookies in the NFL in 2015 with at least 25 receptions:

HIGHEST YARDS	PER CATCH A	MONG NFL	ROOKIES IN 2	2015											
	(Minimum 20 catches)														
PLAYER	TEAM	REC.	YARDS	AVG.											
1. DEVANTE PARKER	MIAMI	26	494	19.0											
2. Dorial Green-Beckham	Tennessee	32	549	17.2											
3. Devin Funchess	Carolina	31	473	15.3											
4. Amari Cooper	Oakland	72	1,070	14.9											
5. Stefon Diggs	Minnesota	52	720	13.9											

**DECEMBER/JANUARY SUCCESS:** Parker led all NFL rookies with 365 receiving yards in December 2015/January 2016 ... He also led AFC rookie wide receivers with 18 receptions in that time period ... In addition, he was tied among all AFC rookies with two touchdown receptions in December/January:

MOST RECEIVING YA	RDS AMONG R	OOKIES IN DECEMBE	R/JANUARY
PLAYER	TEAM	REC. YARDS	TDs
1. DEVANTE PARKER	MIAMI	365	2
2. Tyler Lockett	Seattle	318	3
3. Dorial Green-Beckham	Tennessee	306	2
4. Will Tye	N.Y. Giants	238	3
5. Amari Cooper	Oakland	219	2

#### **COLLEGE**

Four-year letterman (2011-14) and two-year starter at Louisville ... Played in 42 career games with 18 starts ... Recorded career totals of 156 receptions for 2,775 yards (17.8 avg.) and 33 touchdowns ... Had 10 career 100-yard games ... Played in and started six games as a senior in 2014 ... Earned second-team All-ACC honors ... Recorded 43 receptions for 855 yards (19.9 avg.) and five touchdowns ... Started all 12 games as a junior in 2013 ... Finished season with 55 receptions for 885 yards (16.1 avg.) ... Tied school record with 12 receiving touchdowns ... Played in all 13 games as a sophomore in 2012 ... Led team with 744 receiving yards and 10 touchdowns ... Ended season with six straight games with a touchdown ... Finished season with two 100-yard receiving games ... Played in 11 games as a freshman in 2011 ... Totaled 291 yards on 18 receptions (16.2 avg.) ... Led team with six touchdowns on the season ... Majored in communications.

#### **PERSONAL**

Attended Ballard High School in Louisville, Ky. ... Named first-team all-state twice in football Caught 68 passes for 1,793 yards (26.4 avg.) and 19 touchdowns as a senior ... Co-winner of the Paul Hornung Award as the state's top player ... Helped distribute Thanksgiving meals to local South Florida families in November 2016 ... Father, Anthony Shelman, played running back at Louisville ... Born Jan. 20, 1993.

#### DEVANTE PARKER'S NFL REGULAR SEASON STATISTICS

				RECE	IVING				1	RUSHIN	G	
YEAR TEAM	GP	GS	NO.	YDS.	AVG.	LG	TD	ATT.	YDS.	AVG.	LG	TD
2015 Miami	14	4	26	494	19.0	49	3	0	0	0.0	_	0
2016 Miami	15	8	56	744	13.3	56t	4	0	0	0.0	_	0
NFL TOTALS	29	12	82	1,238	15.1	56t	7	0	0	0.0	-	0

#### **DEVANTE PARKER'S NFL PLAYOFF STATISTICS**

RECEIVING								RUSHING					
YEAR TEAM	GP	GS	NO.	YDS.	AVG.	LG	TD	ATT.	YDS.	AVG.	LG	TD	
2016 Miami	1	0	4	55	13.8	37	0	0	0	0.0	-	0	

#### HS

	9	SINGLE-GAME HIGH
Receptions:	8	at New England, 9/18/16
•	8	at Los Angeles, 11/20/16
	5	vs. New England, 1/3/16
	5	vs. Pittsburgh, 10/16/16
	5	at San Diego, 11/13/16
	5	vs. New England, 1/1/17
Receiving Yards:	106	vs. New England, 1/3/16
1	106	at New England, 9/18/16
1	103	at San Diego, 11/13/16
	93	vs. Indianapolis, 12/27/15
	87	at San Diego, 12/20/15
Longest Receptions:	56	at San Diego, 11/13/16
	56t	at Buffalo, 12/24/16
	50	vs. Tennessee, 10/9/16
	49	vs. Indianapolis, 12/27/15
	46	vs. New England, 1/3/16
	46	vs. San Francisco, 11/27/16
TD Receptions:	1	at N.Y. Jets, 11/29/15
	1	vs. Baltimore, 12/6/15
	1	vs. New England, 1/3/16
	1	vs. Cleveland, 9/25/16
	1	at Los Angeles, 11/20/16
	1	at Baltimore, 12/4/16
	1	at Buffalo, 12/24/16

#### 100-YARD RECEIVING GAMES (3)

DATE	OPPONENT	ATT.	YDS.	AVG.	LG	TD
1/3/16	vs. New England	5	106	21.2	46	1
9/18/16	at New England	8	106	13.3	28	0
11/13/16	at San Diego	5	103	20.6	56	0

#### 2015 GAME-BY-GAME STATISTICS

			RECEIVING			RUSHING						
DATE	OPPONENT	P/S	NO.	YDS.	LG	TD	ATT.	YDS.	LG	TD	W/L	SCORE
9/13	at Washington	1/0	0	0	-	0	0	0	-	0	W	17-10
9/20	at Jacksonville	1/0	1	3	3	0	0	0	-	0	L	20-23
9/27	BUFFALO	1/0	3	46	19	0	0	0	-	0	L	14-41
10/4	N.Y. JETS	1/0	0	0	-	0	0	0	-	0	L	14-27
10/18	at Tennessee	1/0	0	0	-	0	0	0	-	0	W	38-10
10/25	HOUSTON	1/0	0	0	-	0	0	0	-	0	W	44-26
10/29	at New England	1/0	0	0	-	0	0	0	-	0	L	7-36
11/8	at Buffalo		١N	IACTIVI	E							
11/15	at Philadelphia		DID NOT PLAY									
11/22	DALLAS	1/0	0	0	-	0	0	0	-	0	L	14-24
11/29	at N.Y. Jets	1/0	4	80	33t	1	0	0	-	0	L	20-38
12/6	BALTIMORE	1/1	3	63	38t	1	0	0	-	0	W	15-13
12/14	N.Y. GIANTS	1/1	2	16	14	0	0	0	-	0	L	24-31
	at San Diego	1/0	4	87	35	0	0	0	-	0	L	14-30
	INDIANAPOLIS	1/1	4	93	49	0	0	0	-	0	L	12-18
	NEW ENGLAND	1/1	5	106	46	1	0	0	-	0	W	20-10
2015 TOTALS 14/4		26	494	49	3	0	0	-	0			

#### 2016 GAME-BY-GAME STATISTICS

			RECEIVING				RUSHING					
DATE	OPPONENT	P/S	NO.	YDS.	LG	TD	ATT.	YDS.	LG	TD	W/L	SCORE
9/11	at Seattle		IN.	IACTIVI	E							
9/18	at New England	1/1	8	106	28	0	0	0	-	0	L	24-31
9/25	CLEVELAND	1/1	3	51	26t	1	0	0	-	0	W	30-24*
9/29	at Cincinnati	1/1	2	20	15	0	0	0	-	0	L	7-22
10/9	TENNESSEE	1/0	2	70	50	0	0	0	-	0	L	17-30
10/16	PITTSBURGH	1/0	5	28	11	0	0	0	-	0	W	30-15
10/23	BUFFALO	1/0	3	20	9	0	0	0	-	0	W	28-25
11/6	N.Y. JETS	1/0	2	8	4	0	0	0	-	0	W	27-23
11/13	at San Diego	1/1	5	103	56	0	0	0	-	0	W	31-24
11/20	at Los Angeles	1/1	8	79	15	1	0	0	-	0	W	14-10
11/27	SAN FRANCISCO	1/0	3	64	46	0	0	0	-	0	W	31-24
12/4	at Baltimore	1/1	3	34	17	1	0	0	-	0	L	6-38
12/11	ARIZONA	1/1	2	14	11	0	0	0	-	0	W	26-23
12/17	at N.Y. Jets	1/0	1	17	17	0	0	0	-	0	W	34-13
12/24	at Buffalo	1/0	4	85	56t	1	0	0	-	0	W	34-31*
1/1/17	NEW ENGLAND	1/1	5	45	18	0	0	0	-	0	L	14-35
1/8/17	7 at Pittsburgh#	1/0	4	55	37	0	0	0	-	0	L	12-30
2016 TOTALS 15/8		15/8	56	744	56t	4	0	0	-	0		
		1/0	4	55	37	0	0	0	_	0		

<sup>\*</sup> Overtime

#### **COACHING REUNIONS**

When Chris Foerster was named as the Dolphins offensive line coach prior to the 2016 season, it marked his second stint on the team's coaching staff, having previously served as offensive coordinator during the 2004 season. Foerster became the seventh coach in Dolphins history two serve two separate terms on the team's coaching staff. He joined Bill Arnsparger (1970-73 and 1976-83), Monte Clark (1970-75 and 1995), George Edwards (2005-09 and 2012-13), Dan Henning (1979-80 and 2008-10), Howard Schnellenberger (1970-72 and 1975-78) and Mike Shula (1991-92 and 2000-01).

<sup># -</sup> Playoff Game



### 34 // RB SENORISE PERRY

HT: 6-0 // WT: 210 // BORN: 9/19/91 // COLLEGE: LOUISVILLE '14 ACQUIRED: FA, 2017 // NFL: THIRD SEASON // DOLPHINS: FIRST SEASON

### **PRO CAREER**

CAREER TRANSACTIONS: Signed by the Dolphins on Jan. 10, 2017 ... Signed to Miami's practice squad on Oct. 12, 2016 ... Released from Chicago's practice squad on Sept. 13, 2016 ... Signed to Chicago's practice squad on Sept. 4, 2016 ... Waived by Chicago on Aug. 28, 2016 ... Originally signed by Chicago as an undrafted college free agent on May 19, 2014.

**2016** (Bears/Dolphins) - Spent 11 games on the Dolphins practice squad and one contest on Chicago's practice squad ... Was with Chicago during the offseason and training camp before being waived on Aug. 28.

2015 (Bears) - Missed the entire season after he was placed on injured reserve on Sept. 1.

**2014** (Bears) - Played in all 16 games ... Recorded one reception for -1 yard ... Added four kickoff returns for 88 yards (22.0 avg.) ... Also made 10 special teams tackles and forced two fumbles ... Made his NFL debut with one assisted special teams tackle vs. Buffalo (9/7) ... Forced the first fumble of his career and had one solo special teams stop at Carolina (10/5) ... Totaled two special teams tackles (one solo) and one forced fumble at Detroit (11/27) ... Also played on offense and had one reception for -1 yard.

### **COLLEGE**

Four-year letterman (2010-13) and one-year starter at Louisville ... Played in 46 career games with six starts ... Recorded career totals of 289 carries for 1,409 yards (4.9 avg.) and 18 touchdowns ... Added 36 receptions for 359 yards (10.0 avg.) and one touchdown ... Also returned 22 kickoff returns for 513 yards (23.3 avg.) ... Totaled 30 tackles (23 solo) and one forced fumble ... Played in all 13 games with six starts as a senior in 2013 ... Recorded 141 carries for 677 yards (4.8 avg.) and six touchdowns ... Added 18 receptions for 178 yards (9.9 avg.) and one touchdown ... Also returned seven kickoffs for 166 yards (23.7 avg.) ... Had seven tackles (six solo) and one forced fumble ... Played in 11 games as a junior in 2012 ... Recorded 136 carries for 705 yards (5.2 avg.) and 11 touchdowns ... Added 18 receptions for 181 yards (10.1 avg.) ... Also returned seven kickoffs for 137 yards (19.6 avg.) ... Had five tackles (two solo) ... His 11 rushing touchdowns led the team and his 705 rushing yards were second on the squad ... Played in all 13 games as a sophomore in 2011 ... Recorded 12 carries for 27 yards (2.3 avg.) and one touchdown ... Added eight kickoff returns for 210 yards (26.3 avg.) ... Also had 11 tackles (nine solo) and one blocked punt ... Played in nine games as a true freshman in 2010 ... Recorded seven tackles (six solo) on special teams ... Majored in communications.

### **PERSONAL**

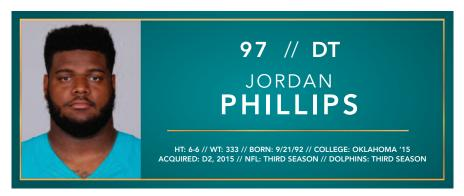
Attended Chattooga High School in Summerville, Georgia ... Recorded 918 rushing yards, 216 receiving yards, 12 offensive touchdowns and six return touchdowns as a senior in 2009 ... Earned all-state honors as a return specialist ... Also played linebacker and was an all-area selection on defense ... Also participated in track and field ... Won the state championship in the 100 meters as a sophomore in spring 2008 ... Participated in the 2017 Dolphins Business Combine at Hard

Rock Stadium where he and teammates learned about the different behind the scenes jobs of an NFL team ... First name is pronounced Suh-norris ... Born on Sept. 19, 1991.

## SENORISE PERRY'S NFL REGULAR SEASON STATISTICS RUSHING RECEIVING YEAR TEAM GP GS ATT. YDS. AVG. LG TD NO. YDS. AVG. LG TD 2014 Chicago 16 0 0 0 0.0 - 0 1 -1 -1.0 -1 0

### ADDITIONAL STATISTICS

**Special Teams Tackles:** (Chicago) 10 in 2014. **Kickoff Returns:** (Chicago) 4 for 86 yards in 2014.



### **PRO CAREER**

**CAREER TRANSACTIONS** - Originally a second-round selection (52nd overall) of the Dolphins in the 2015 NFL draft.

**2016** (Dolphins) - Played in 16 games with 11 starts ... Recorded 23 tackles (13 solo), 0.5 sacks, one interception and three passes defensed ... Recorded four assisted tackles and a half-sack in the season opener at Seattle (9/11) ... Pushed Seattle's left guard into ΩB Russell Wilson, causing a fumble recovered by the Dolphins ... Totaled one solo tackle, one interception and one pass defensed in the 27-23 win vs. N.Y. Jets (11/6) ... Intercepted ΩB Ryan Fitzpatrick and returned it 17 yards in the third quarter ... Blocked a K Chandler Catanzaro PAT that was returned by S Walt Aikens for a defensive two-point conversion vs. Arizona (12/11) ... Totaled two solo tackles and one pass defensed vs. New England (1/1/17) ...

POSTSEASON: Recorded three tackles (two solo) in the AFC Wild Card game at Pittsburgh (1/8/17).

2015 (Dolphins) - Played in 15 games with four starts ... Inactive for one contest ... Recorded 19 tackles (14 solo), two sacks and four passes defensed ... Totaled at least one tackle in each of the final seven games of the season ... Knocked down two passes and made two solo stops vs. Dallas (11/22) ... Posted two solo stops at N.Y. Jets (11/29) ... Made first career start vs. Baltimore (12/6) and totaled four tackles (one solo) and one pass defensed that led to a S Reshad Jones interception ... Registered two solo tackles in a win vs. New England (1/3/16).

### **COLLEGE**

Three-year letterman and two-year starter (2013-14) at Oklahoma ... Played in 28 career games with 17 starts ... Recorded 57 tackles (28 solo), two sacks, two passes defensed and a fumble recovery ... Started all 13 games at defensive tackle in 2014 as a redshirt freshman ... Named second-team All-Big 12 Conference ... Recorded 38 tackles (20 solo), two sacks, one pass defensed and one fumble recovery ... Started the first four games of his sophomore

season before suffering a injury which ended his 2013 season ... Recorded seven tackles (two solo), 1.5 sacks and a pass defensed ... Played in 11 games as a redshirt freshman in 2012 ... Recorded 12 tackles (six solo) ... Redshirted for the 2011 season ... Majored in criminology.

### **PERSONAL**

Attended Circle High School in Towanda, Kansas ... Ranked as the top overall recruit in the state of Kansas by Rivals.com and Scout.com ... Named an Under Armour All-American and a Class 4A all-state selection as a senior in 2010 ... Recorded 68 tackles and 8.5 sacks ... Also collected two fumble recoveries, two blocked kicks and an interception ... Registered 17 receptions for 400 yards (23.5 avg.) and four touchdowns, two rushing touchdowns and had a 36.9 yard punting average ... Recorded 40 tackles, 2.5 sacks, one forced fumble and two fumble recoveries as a junior in 2009 ... Also caught 15 passes for 138 yards (9.2 avg.) and two touchdowns ... Cheered on participants at the Dolphins Cancer Challenge in February 2017 ... Born Sept. 21, 1992.

JORDAN PHILLIPS' NFL REGULAR SEASON STATISTICS															
				TA	CKLES			IN	TERC	EPT	ION	S	FUI	МВ	LES
YEAR TEAM	GP	GS	TOT	SOLO	ASST	SK	YDS	NO	YDS	LG	TD	PD	FF	FR	YDS
2015 Miami	15	4	19	14	5	2.0	14.0	0	0	-	0	4	0	0	0
2016 Miami	16	11	23	13	10	0.5	0.0	1	17	17	0	3	0	0	0
NFL TOTALS	31	15	42	27	15	2.5	14.0	1	17	17	0	7	0	0	0

	JORDAN PHILLIPS' NFL PLAYOFF STATISTICS															
					TACKLES				IN	TERC	IS	FU	MB	LES		
YEAR	TEAM	GP	GS	TOT	SOLO	ASST	SK	YDS	NO	YDS	LG	TD	PD	FF	FR	YDS
2016	Miami	1	0	3	2	1	0.0	0.0	0	0	-	0	0	0	0	0

### **ADDITIONAL STATISTICS**

Blocked Kicks: 1 extra point in 2016.

### SINGLE-GAME HIGHS

Tackles: 4 vs. Baltimore, 12/6/15

4 at Seattle, 9/11/16 3 at Pittsburgh, 1/8/17\*

2 12 times (last: vs. New England, 1/1/17)

Sacks: 1 at Washington, 9/13/15

1 at Buffalo, 11/8/15

0.5 at Seattle, 9/11/16

Interceptions: 1 vs. N.Y. Jets, 11/6/16

### THE LONGEST YARDS

Miami's 21-play, 92-yard drive vs. the New York Jets on January 1, 2012 was the longest scoring drive in terms of plays in franchise history. The previous team-long for a scoring drive was 18 plays, which happened three times (December 11, 2007 vs. Buffalo, September 17, 2008 at Arizona and December 27, 2009 vs. Houston). The drive against the Jets was also the longest scoring drive in team history in terms of time possession with 12 minutes and 29 seconds. The previous high was 10 minutes and 30 seconds vs. the Los Angeles Raiders on October 16, 1994.

<sup>\*</sup> Playoff game



# 40 // CB LAFAYETTE PITTS

HT: 5-11 // WT: 196 // BORN: 9/24/92 // COLLEGE: PITTSBURGH '16 ACQUIRED: FA, 2016 // NFL: SECOND SEASON // DOLPHINS: SECOND SEASON

### **PRO CAREER**

**CAREER TRANSACTIONS:** Activated from the Dolphins practice squad on Nov. 7, 2016 ... Signed to the Dolphins practice squad on Sept. 5, 2016 ... Waived by the Dolphins on Sept. 3, 2016 ... Originally signed by the Dolphins as an undrafted college free agent on May 6, 2016.

2016 (Dolphins) - Played in eight games, appearing on special teams ... Spent eight games on the Dolphins' practice squad ... Made his NFL and Dolphins debut at San Diego (11/13) ... Recorded an assisted special teams tackle at Los Angeles (11/20) ... Tallied an assisted special teams tackle vs. San Francisco (11/27) ... Made one solo special teams stop at Baltimore (12/4) ... POSTSEASON: Played on special teams in the AFC Wild Card game at Pittsburgh (1/8/17).

### **COLLEGE**

Four-year letterman (2012-15) at Pittsburgh ... Played in all 52 career games with 51 starts ... Recorded career totals of 152 tackles (118 solo), one sack, four interceptions, three fumble recoveries and 25 pass breakups ... Added 52 kickoff returns for 1,196 yards (23.0 avg.) ... Started all 13 games as a senior in 2015 ... Recorded 34 tackles (29 solo), one sack, one interception, one fumble recovery and six pass breakups ... Added three kickoff returns for 28 yards (9.3 avg.) ... Team captain ... Started all 13 games as a junior in 2014 ... Recorded 39 tackles (32 solo), two interceptions and six pass breakups ... Played in all 13 games with 12 starts as a sophomore in 2013 ... Recorded 44 tackles (33 solo), one fumble recovery and four pass breakups ... Added 19 kickoff returns for 439 yards (23.1 avg.) ... Started all 13 games as a freshman in 2012 ... Recorded 35 tackles (24 solo), one interception, one fumble recovery and nine pass breakups ... Added 30 kickoff returns for 729 yards (24.3 avg.) ... Redshirted in 2011 ... Majored in administration of justice.

### **PERSONAL**

Attended Woodland Hill (Pa.) High School ... Played running back and cornerback in high school ... Rushed for 1,758 yards on 218 carries (8.1 avg.) and scored 28 touchdowns ... Earned first-team all-state honors as an athlete ... Also earned first-team all-class honors as a defensive back ... Helped his team reach the state title game in each of his final two seasons ... Traveled on a Dolphins military tour to Jordan and Italy during the 2017 offseason ... Helped distribute Thanksgiving meals to local South Florida families in November 2016 ... Participated in the Dolphins holiday toy event in December 2016 ... Participated in the 2017 Dolphins Business Combine at Hard Rock Stadium where he and his teammates learned about the different behind-the-scenes jobs of an NFL team ... Has nine siblings ... Born Sept. 24, 1992.

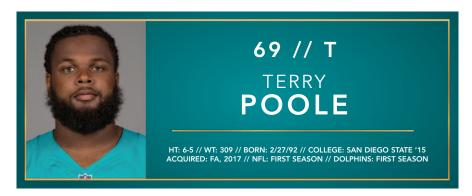
### LAFAYETTE PITTS' NFL REGULAR SEASON STATISTICS

						IN	TERC	EPT	ION	IS	FUMBLES			
YEAR TEAM	GP GS	TOT	SOLO	<b>ASST</b>	SK	YDS	NO	YDS	LG	TD	PD	FF	FR	YDS
2016 Miami	8 0	0	0	0	0.0	0.0	0	0	-	0	0	0	0	0

	LAFAYETTE PITTS' NFL PLAYOFF STATISTICS																
					TACKLES				INTERCEPTIONS						FUMBLES		
YEAR T	ГЕАМ	GP	GS	тот	SOLO	ASST	SK	YDS	NO	YDS	LG	TD	PD	FF	FR	YDS	
2016 N	Miami	1	0	0	0	0	0.0	0.0	0	0	-	0	0	0	0	0	

### ADDITIONAL STATISTICS

Special Teams Tackles: 3 in 2016.



### PRO CAREER

CAREER TRANSACTIONS: Signed by the Dolphins on Jan. 10, 2017 ... Signed to the Dolphins practice squad on Oct. 11, 2016 ... Waived by Seattle on Oct. 3, 2016 ... Signed by Seattle on Jan. 19, 2016 ... Released from Seattle's practice squad on Nov. 24, 2015 ... Signed to Seattle's practice squad on Sept. 8, 2015 ... Waived by Seattle on Sept. 5, 2015 ... Originally a fourth-round selection (130th overall) by Seattle in the 2015 NFL draft.

**2016** (Seahawks/Dolphins) - Spent 11 weeks on the Dolphins practice squad ... Was with Seattle during the offseason and training camp before being placed on injured reserve on Sept. 4 and waived/injured on Oct. 3.


**2015** (Seahawks) - Spent most of the season on Seattle's practice squad ... Was with Seattle during the offseason and training camp.

### **COLLEGE**

Two-year starter (2013-14) at San Diego State ... Transferred from Monterey Peninsula College following the 2011 season ... Started all 25 career games at San Diego State ... Started all 13 games as a senior in 2014 ... Moved to left tackle prior to the 2014 season and made all 13 of his starts there ... Earned second-team All-Mountain West honors ... Was named the team's Offensive Lineman of the Year ... Served as a team captain ... Started 12 games as a junior in 2013 ... All 12 starts came at right tackle ... Earned All-Mountain West honorable mention recognition ... Redshirted in 2012 at San Diego State ... Played the 2010 and 2011 seasons at Monterey Peninsula College ... Earned first-team Region III All-California honors as a sophomore in 2011 ... Majored in criminal justice.

#### **PERSONAL**

Attended Seaside (Calif.) High School ... Also played basketball ... Born on Feb. 27, 1992.



# 51 // C MIKE POUNCEY

HT: 6-5 // WT: 298 // BORN: 7/24/89 // COLLEGE: FLORIDA '11
ACQUIRED: D1, 2011 // NFL: SEVENTH SEASON // DOLPHINS: SEVENTH SEASON

### **PRO CAREER**

CAREER PRO BOWL SELECTIONS: 3 (2013-15)

**CAREER TRANSACTIONS:** Originally a first-round draft selection (15th overall) of the Dolphins in the 2011 NFL draft.

**2016** (Dolphins) - Started five games ... Inactive eight games due to injury ... Placed on injured reserve on Dec. 13, missing three games ... Only penalized once and allowed zero sacks on the season ... Made first start of the season vs. Tennessee (10/9) ... Helped QB Ryan Tannehill complete 12-of-18 passes (66.7 pct.) for 191 yards ... Protected QB Ryan Tannehill who completed 24-of-32 throws (75.0 pct.), and earned a 97.4 QB rating vs. Pittsburgh (10/16) ... Part of an o-line that did not allow a sack on the day ... Also blocked for RB Jay Ajayi who rushed for 204 yards, the sixth-most in a single game in team history ... The game marked his first football contest at any level competing against twin brother, C Maurkice Pouncey ... Helped QB Ryan Tannehill complete 15-of-25 passes (60 pct.) for 204 yards and one touchdown vs. Buffalo (10/23) ... Blocked for RB Jay Ajayi who rushed for a career-high 214 yards, the third most in a single game in franchise history ... Protected QB Ryan Tannehill who completed 17-of-28 (60.7 pct.) passes for 149 yards and one touchdown vs. N.Y. Jets (11/6) ... Also blocked for RB Jay Ajayi who carried the ball 24 times for 111 yards (4.6 avg.) and one touchdown ... This was the third consecutive game Ajayi topped the 100-yard rushing mark ... Helped QB Ryan Tannehill complete 17-of-24 throws (70.1 pct.) for 240 yards and two touchdowns at San Diego (11/13) ... Tannehill posted a season high 130.6 QB rating ... Elected as a season-long team captain by his teammates.

**2015** (**Dolphins**) - Played in and started 14 games ... Inactive for two contests ... Helped QB Ryan Tannehill throw for 4,208 yards, the ninth-best mark in the NFL ... Blocked for RB Lamar Miller, who matched his career high with eight rushing touchdowns ... Opened the season as the starting center in the 17-10 victory at Washington (9/13) ... Helped the offense total 434 yards and 180 rushing yards in a 38-10 win at Tennessee (10/18) ... Blocked for an offense that totaled season highs with 503 total yards and 248 rushing yards in a win vs. Houston (10/25) ... Paved the way for Miller's first-career back-to-back 100-plus yard rushing games ... Also protected Tannehill, who posted hist first-career perfect passer rating (158.3) ...

PRO BOWL: Named to the Pro Bowl team for the third consecutive season ... Became the ninth offensive lineman in team history with three or more Pro Bowl selections and the only one to be selected at two different positions (selected as a guard in 2014) ... Pouncey's consecutive Pro Bowl nods are the most for a Dolphins offensive lineman since Keith Sims was selected to three-consecutive games following the 1993-95 seasons ... Joined Jim Langer and Dwight Stephenson as the only centers in team history to earn multiple Pro Bowl nods ...

HONORS: Earned the team's Don Shula Leadership Award ... The honor is voted on by the players ... Pouncey also won the award in 2012 ... Joined Dan Marino, Zach Thomas, Derrick Rodgers, Jason Taylor, Junior Seau, Karlos Dansby and Cameron Wake as the only Dolphins to win the award twice ... Also awarded the Good Guy Award, voted on annually by the local media.

**2014** (Dolphins) - Played in and started 12 games at right guard ... Inactive the first four games of the season due to an injury ... Part of an offensive line that produced 361 first downs, tied for the second-most in a season in franchise history ... Helped RB Lamar Miller surpass the 1,000-yard rushing mark (1,099) for the first time in his career, and protected QB

Ryan Tannehill on his way to throwing for 4,045 passing yards (most since Dan Marino's 4,453 in 1994) ... It marked the first time in franchise history that the team had a 1,000-yard rusher and a 4,000-yard passer in a season ... Started first game of the season at right guard vs. Green Bay (10/12) ... It marked his first career NFL start at a position other than center ... Started at Chicago (10/19) and helped protect Tannehill en route to completing 25-of-32 passes (78.1 pct.) for 277 yards and two touchdowns, good for a 123.6 passer rating ... Started vs. San Diego (11/2) and helped the Dolphins' offense amass 441 net yards, while not giving up a sack on the day ... Started vs. Minnesota (12/21), helping Miami's offense set a franchise single-game record with 36 first downs as Tannehill threw four touchdown passes ... Started vs. N.Y. Jets (12/28), helping Miller rush for 178 yards, including a 97-yarder in the third quarter, tied for the third-longest run in NFL history ...

PRO BOWL: Named to the NFL Pro Bowl team for the second straight year ... Selected to the Pro Bowl as a guard after making the roster the previous year at center ... He is the first offensive player and one of only three Dolphins overall to earn Pro Bowl recognition at different positions, joining Randy Starks (defensive end in 2011 and defensive tackle in 2013) and Cameron Wake (linebacker in 2011 and defensive end from 2013-15) ... He became the first Dolphins offensive lineman to appear in back-to-back Pro Bowls since Jake Long made four straight from 2009-12.

**2013** (Dolphins) - Started 14 games at center ... Inactive for games vs. San Diego (11/17) and Carolina (11/24) because of an illness ...

**PRO BOWL:** Named to the NFL Pro Bowl team ... It marked his first selection to the Pro Bowl ... Became the first Dolphins center selected to the Pro Bowl since Tim Ruddy in 2000 and he is the fourth center selected overall in team history, joining Ruddy and Hall of Famers Jim Langer (1973-78) and Dwight Stephenson (1983-87).

**2012** (**Dolphins**) - Started at center all 16 games ... Received the team's Don Shula Leadership Award following the season by a vote of his teammates.

**2011** (Dolphins) - Started at center all 16 games ... Made his Dolphins and NFL debut in a start at center vs. New England (9/12) ... Part of an offensive line that helped the Dolphins rush for more than 200 yards twice in a three-game stretch (209 yards vs. Oakland (12/4) and 254 yards at Buffalo (12/18)) ...

ROOKIE DOLPHINS LINEMEN: With his 16 starts in 2011, Pouncey became the sixth rookie offensive lineman in Dolphins history to start all 16 games in a season, joining left tackle Jake Long in 2008, center Samson Satele in 2007, left tackle Wade Smith in 2003, right tackle Todd Wade in 2000 and left tackle Richmond Webb in 1990.

### COLLEGE

Four-year letterman (2007-10) and three-year starter at Florida ... Played in 54 career games with 45 starts ... Started games at right offensive guard (28 games), center (13) and weak-side defensive tackle (four) ... Selected to play in the 2011 Under Armour Senior Bowl ... Started all 13 games at center as a senior in 2010, including the 2011 Outback Bowl game ... Earned second-team All-SEC honors by the Associated Press ... Started all 14 games as a junior in 2009, including the SEC Championship game vs. Alabama and the 2010 Allstate Sugar Bowl win vs. Cincinnati ... Started all 14 games at right guard as a sophomore in 2008 as part of the Gators' BCS National Championship team ... Played in 13 games with four starts as a true freshman in 2007 ... Started the final four regular season games of the year ... Made the move from offensive line to defensive line the week prior to the Vanderbilt game due to several injuries on the defensive line ... Had only seen action on the defensive side of the ball in goal line situations in high school ... Finished with eight tackles (five solo) ... Added one tackle for a loss of two yards and tallied one interception ... Made his first career interception in the fourth quarter of the Capital One Bowl vs. Michigan and returned it 9 yards, which eventually led to a go-ahead Florida touchdown ... Graduated with his B.A. in sociology in Aug. 2016.

### **PERSONAL**

Attended Lakeland (Fla.) Senior High School ... Rated among the nation's top offensive guard recruits according to Scout.com (seventh) and Rivals.com (31st) ... Helped lead 2006 national champions Lakeland to its 45th consecutive victory, third-consecutive Class 5A state championship and second straight USA Today National Championship as a senior in 2006 ...

Integral part of an offensive line that blocked for a 4,000-yard rushing team ... One of 16 offensive linemen in the Atlanta Journal-Constitution's Super Southern 100 ... Earned all-state honors as a junior ... Twin brother, Maurkice, was a first-round selection (18th overall) of the Pittsburgh Steelers in the 2010 NFL draft ... Mike and Maurkice held their seventh annual "Team Pouncey 2 Of A Kind Football Camp and Cheer/Dance Clinic" on July 9, 2017 on their former high school field at Bryant Stadium in Lakeland, Fla ... Free for boys and girls ages 7-14, the camp teaches local children fundamental football skills with an emphasis on good sportsmanship, academic success, respect and leadership ... Also hosted a book bag drive in July 2017 through his Team Pouncey Foundation ... Participated in the Dolphins Cancer Challenge Celebrity Golf Tournament in April 2016 ... Participated in the Miami Dolphins "All-Community Team" program under the group name "Pouncey's Posse" ... As part of the program, he purchased tickets, food vouchers, T-shirts and parking to each of the team's regular season home games and donated them to a charitable organization ... Attended a fundraiser for Guadalupe Center ... Played video games with kids with disabilities from charities in Miami-Dade, Broward and Palm Beach county at Dave & Buster's ... Participated in the Dan Marino WalkAbout Autism ... Worked with local schools in team's Dave & Buster's, mini-golf and go-karting events ... Took part in "A Prom To Remember" for local high schoolers with cancer ... Made a school visit as part of the NFL Play 60 program ... Shopped with foster kids at a local Dick's Sporting Goods ... Fan of the Tampa Bay Buccaneers and L.A. Lakers as a child, and his favorite athletes were Bucs linebacker Derrick Brooks and Lakers quard Kobe Bryant ... Lists The Discovery Channel as favorite television show and Lil Wayne, Young Jeezy and Plies as his favorite recording artists ... Has a daughter, Janiyah, and a son, Kayden ... Last name is pronounced POUNCE-e ... Full name is James Michael Pouncey ... Born July 24, 1989 in Bartow, Florida.

### MIKE POUNCEY'S NFL REGULAR SEASON STATISTICS

GAMES/STARTS: 2011: 16/16, 2012: 16/16, 2013: 14/14, 2014: 12/12, 2015: 14/14, 2016: 5/5 NFL TOTALS: 77/77



### **PRO CAREER**

**CAREER TRANSACTIONS:** Signed by the Dolphins on Dec. 19, 2016 ... Signed to New England's practice squad on Oct. 20, 2016 ... Waived/injured by the N.Y. Jets on Sept. 3, 2016 ... Originally a seventh-round selection (233rd overall) by the N.Y. Jets in the 2014 NFL draft.

**2016** (Patriots/Dolphins) - Played in two games ... Spent Weeks 7-15 on New England's practice squad ... Made Dolphins debut at Buffalo (12/24) ... Recorded one assisted special teams tackle ... Downed a P Matt Darr punt at Buffalo's 11-yard line with 4:12 remaining in the fourth quarter ... Registered one special teams tackle vs. New England (1/1/17) ...

POSTSEASON: Recorded one assisted special teams tackle in the AFC Wild Card game at Pittsburgh (1/8/17).

**2015** (Jets) - Played in 15 games ... Inactive for one contest ... Totaled four tackles (two solo), one sack, one quarterback hit and one forced fumble ... Second on the team with 12 special teams tackles (nine solo) ... Recorded his first career sack and forced fumble in the season opener vs. Cleveland (9/13) ... Totaled four special teams tackles at New England (10/25) ... Had two special teams stops at Dallas (12/19).

**2014** (Jets) - Played in 14 games ... Inactive for two contests ... Totaled seven tackles (three solo) ... Fourth on the team with eight special teams stops (five solo) ... Made his NFL debut vs. Oakland (9/7) ... Recorded his first NFL tackle vs. Chicago (9/22) ... Totaled two tackles (one solo) and one special teams stop at Buffalo (11/24).

### **COLLEGE**

Four-year letterman and three-year starter at Utah (2010-13) ... Played in 48 career games with 31 starts ... Finished his career ranking in the top five in school history in sacks (20, tied for fourth), sack yards (144, fourth), tackles for loss (37, third), tackles for loss yards (202, fourth) fumble recoveries (6, tied for fourth) and forced fumbles (8, tied for second) ... Recorded career totals of 235 tackles, 37 tackles for loss, 20 sacks, eight forced fumbles and six fumble recoveries ... Started all 12 games as a senior in 2013 ... Totaled 100 tackles, 16 tackles for loss and 8.5 sacks, all of which led the team ... Earned first-team All-Pac 12 honors at defensive end ... Named honorable mention AP All-American ... Served as a team captain ... Started all 12 games as a junior in 2012 ... Totaled 69 tackles, 6.5 tackles for loss, 4.5 sacks, three forced fumbles, one fumble recovery and four pass breakups ... His 69 tackles led the team ... Earned honorable mention All-Pac 12 honors ... Played in 13 games with eight starts as a sophomore in 2011 ... Totaled 47 tackles, nine tackles for loss, five sacks, four forced fumbles and two pass breakups ... Played in 11 games as a redshirt freshman in 2010 ... Totaled 19 tackles, five tackles for loss and two sacks ... Redshirted in 2009 ... Majored in economics.

### **PERSONAL**

Attended Valley Center (Calif.) High School ... Totaled 83 tackles, 13 tackles for loss, six sacks and one fumble recovery as a senior ... Also played tight end and caught 24 passes for 290 yards (12.1 avg.) and three touchdowns ... Earned second team All-CIF honors ... Also played basketball and volleyball ... Set a world record for onion eating in 2004 ... Served on a two-year Latter-Day Saints mission in Sweden between high school and college ... Participated in the Dolphins Cancer Challenge Celebrity Golf Tournament in April 2017 ... Married to wife, Jessica ... The couple has two daughters and a son ... Born Jan. 17, 1988.

	TREVOR REILLY'S NFL REGULAR SEASON STATISTICS															
					TA	CKLES			IN	TERC	EPT	ION	S	FU	МВ	LES
YEAR	TEAM	GP	GS	тот	SOLO	ASST	SK	YDS	NO	YDS	LG	TD	PD	FF	FR	YDS
2014	N.Y. Jets	14	0	7	3	4	0.0	0.0	0	0	-	0	0	0	0	0
2015	N.Y. Jets	15	0	4	2	2	1.0	7.0	0	0	_	0	0	1	0	0
2016	Miami	2	0	0	0	0	0.0	0.0	0	0	_	0	0	0	0	0
NFL T	OTALS	33	0	11	5	6	1.0	7.0	0	0	0	0	0	1	0	0

	TREVOR REILLY'S NFL PLAYOFF STATISTICS																
						TA		IN	TERC	EPT	ION	IS	FU	МВ	LES		
	YEAR	TEAM					ASST										
ı	2016	Miami	1	0	0	0	0	0.0	0.0	0	0	-	0	0	0	0	0

### ADDITIONAL STATISTICS

Special Teams Tackles: (N.Y. Jets) 8 in 2014, 12 in 2015, (Miami) 2 in 2016 for total of 22 (P-1).



## 87 // WR RASHAWN SCOTT

HT: 6-0 // WT: 199 // BORN: 1/29/92 // COLLEGE: MIAMI '16 ACQUIRED: FA, 2016 // NFL: SECOND SEASON // DOLPHINS: SECOND SEASON

### PRO CAREER

**CAREER TRANSACTIONS:** Activated from the Dolphins practice squad on Dec. 1, 2016 ... Signed to the Dolphins practice squad on Sept. 5, 2016 ... Waived by the Dolphins on Sept. 3, 2016 ... Originally signed by the Dolphins as an undrafted college free agent on May 6, 2016.

**2016** (**Dolphins**) - Played in two games ... Inactive for three games ... Spent 11 games on the Dolphins practice squad ...

POSTSEASON: Played but did not record any statistics in the AFC Wild Card game at Pittsburgh (1/8/17).

### COLLEGE

Four-year letterman (2011-13; 2015) at Miami (Fla.) ... Played in 32 career games with 11 starts ... Recorded 91 receptions for 1,247 yards (13.7 avg.) and eight touchdowns ... Played in all 13 games with 11 starts as a senior in 2015 ... Recorded career highs of 52 receptions for 695 yards (13.2 avg.) and five touchdowns ... Redshirted in 2014 due to injury ... Played in four games as a junior in 2013 ... Recorded three receptions for 38 yards (12.7 avg.) ... Played in nine games as a sophomore in 2012 ... Recorded 35 catches for 512 yards (14.6 avg.) and three touchdowns ... Played in six games as a true freshman in 2011 ... Recorded one catch for 2 yards ... Majored in liberal arts.

### **PERSONAL**

Attended Melbourne Central (Fla.) Catholic High School ... Recorded 845 receiving yards, 945 rushing yards and 565 passing yards as a senior... Accounted for 31 total touchdowns ... Added three interceptions and two fumble returns for touchdowns as a safety ... Recorded 45 receptions for 901 yards (20.0 avg.) and 12 touchdowns as a junior ... Also played basketball and ran track ... Made a number of school visits throughout the 2016 season to speak to children ... Participated in the Dolphins Cancer Challenge Fall Family Fest in October 2016 ... Helped give away beds to 100 underprivileged children at the Ashley HomeStore Hope to Dream Sleepover in February 2017 ... Attended the Dolphins and AARP Foundation Million Meal Pack in April 2017 ... Born Jan. 29, 1992.

### RASHAWN SCOTT'S NFL REGULAR SEASON STATISTICS

	RECEIVING					I		RUSHIN	G				
YEAR	TEAM	GP	GS	NO.	YDS.	AVG.	LG	TD	ATT.	YDS.	AVG.	LG	TD
2016	Miami	2	0	0	0	0.0	_	0	0	0	0.0	-	0

## RASHAWN SCOTT'S NFL PLAYOFF STATISTICS RECEIVING RUSHING YEAR TEAM GP GS NO. YDS. AVG. LG TD ATT. YDS. AVG. LG TD 2016 Miami 1 0 0 0.0 0 0 0.0 0



### 65 // C/G ANTHONY STEEN

HT: 6-4 // WT: 320 // BORN: 5/9/90 // COLLEGE: ALABAMA '14 ACQUIRED: FA, 2016 // NFL: SECOND SEASON // DOLPHINS: SECOND SEASON

### PRO CAREER

CAREER TRANSACTIONS: Signed by the Dolphins on Jan. 5, 2016 ... Signed to the Dolphins practice squad on Nov. 24, 2015 ... Released from Arizona's practice squad on Sept. 22, 2015 ... Signed to Arizona's practice squad on Sept. 10, 2015 ... Waived by Arizona on Sept. 5, 2015 ... Activated from Arizona's practice squad on Dec. 1, 2014 ... Signed to Arizona's practice squad on Aug. 31, 2014 ... Waived by Arizona on Aug. 30, 2014 ... Originally signed by Arizona as an undrafted college free agent on May 12, 2014.

**2016** (**Dolphins**) - Played in 15 games with seven starts at center ... Inactive one game due to injury ... Only penalized twice and did not allow a sack on the season ... Appeared in first NFL game and started at Seattle (9/11) ... Protected QB Ryan Tannehill who completed 16-of-29 for 186 yards and a 74.8 QB rating ... Started at New England (9/18) and helped QB Ryan Tannehill complete 32-of-45 passes for 387 yards and two touchdowns ... O-line did not allow a sack in the game ... Started vs. Cleveland (9/25) and helped QB Ryan Tannehill complete 25-of-39 passes (64.1 pct.) for 319 yards and three touchdowns ... Left the game due to injury in the fourth quarter ... Entered the game at left guard for three plays in place of an injured G/T Laremy Tunsil vs. Pittsburgh (10/16) ... Started at center for an injured C Mike Pouncey at Los Angeles (11/20) ... Protected QB Ryan Tannehill, who completed 24-of-34 (70.6 pct.) passes for 172 yards and two touchdowns ... Started at center vs. San Francisco (11/27) ... Played on an o-line that helped QB Ryan Tannehill complete 20-of-30 passes (66.7 pct.) for 285 yards and the teacher vs. Arizona (12/11) and helped QB Ryan Tannehill complete 15-of-20 (75.0 pct.) passes for 195 yards, three touchdowns and a 124.0 QB rating ... This marked Tannehill's third game of the season with three-plus touchdown passes ...

POSTSEASON: Played on special teams in the AFC Wild Card game at Pittsburgh (1/8/17).

**2015** (Cardinals/Dolphins) - Spent time on the Miami and Arizona practice squads.

**2014 (Cardinals)** - Inactive for five games with Arizona ... Spent the rest of the season on Arizona's practice squad.

### **COLLEGE**

Four-year letterman (2010-13) and three-year starter at Alabama ... Played in all 11 games with 10 starts as a senior in 2013 ... Earned second-team All-SEC honors ... Started all 14 games at

right guard as a junior in 2012 ... Was the only member of the offensive line that did not record a penalty or allow a quarterback sack during the season ... Named the team's offensive player of the week for his performance against Western Carolina (11/17) ... Played in 13 games with nine starts as a sophomore in 2011 ... Played in all 13 games and started the final two regular season games as a redshirt freshman in 2010 ... Redshirted as a freshman in 2009.

### **PERSONAL**

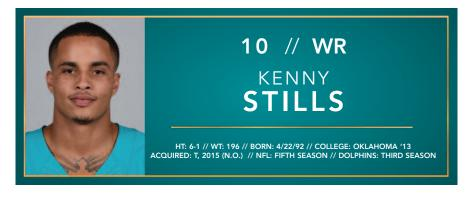
Played on the offensive line and defensive line while also serving as a long snapper and kicker at Lee Academy in Clarksdale, Mississippi ... Ranked as the nation's No. 25 offensive guard by Scout.com and as the No. 29 prospect in Mississippi by Super Prep magazine ... Member of the 2008 All-Press Register (Clarksdale) football team ... Named MVP lineman of the North AA Conference and was a Mississippi Private School Association All-Star selection ... Attended the Dolphins Cancer Challenge Celebrity Golf Tournament in April 2017 ... Born May 9, 1990.

### ANTHONY STEEN'S NFL REGULAR SEASON STATISTICS

**GAMES/STARTS:** 2016: 15/7

### ANTHONY STEEN'S NFL PLAYOFF STATISTICS

**GAMES/STARTS:** 2016: 1/0



### **PRO CAREER**

**CAREER TRANSACTIONS:** Acquired by the Dolphins in a trade from New Orleans on March 13, 2015 ... Originally a fifth-round selection (144th overall) of New Orleans in the 2013 NFL draft.

**2016** (Dolphins) - Started all 16 games ... Recorded 42 receptions for 726 yards (17.3 avg.) and nine touchdowns ... Ranked No. 3 in the league with 17.3 yards per reception avg. and No. 2 with 13.0 yards at catch avg. ... Led the team with nine receiving touchdowns on the season ... Hauled in two receptions for 39 yards (19.5 avg) and one touchdown at New England (9/18) ... His 24-yard touchdown reception came in the third quarter ... Registered one catch for a season-long 74-yard touchdown at Cincinnati (9/29) ... His 74-yard touchdown reception came on the second play of the game for the Dolphins offense ... Recorded five receptions for 100 yards (20.0 avg.) and one touchdown in the 28-25 win vs. Buffalo (10/23) ... Caught a 66-yard touchdown pass from QB Ryan Tannehill with 2:24 remaining in the fourth quarter to put Miami up 28-17 ... Recorded two receptions for 47 yards (23.5 avg.) and one touchdown in the 31-24 victory at San Diego (11/13) ... Hauled in a 39-yard touchdown catch in the second quarter for Miami's first score of the game ... Tallied three receptions for 72 yards (24.0 avg.) and one touchdown in the 31-24 victory vs. San Francisco (11/27) ...

Caught a 43-yard touchdown pass on third-and-3 in the third quarter, extending Miami's lead 24-14 ... Caught six passes for 97 yards (16.2 avg.) and one touchdown in the 26-23 victory vs. Arizona (12/11) ... Caught a 28-yard touchdown from QB Ryan Tannehill on Miami's first possession, giving the Dolphins a 7-0 lead ... Also caught a 29-yard strike from QB Matt Moore to place Miami at the Arizona 1-yard line, setting up a K Andrew Franks 21-yard field goal to win the game ... Recorded one catch for 52 yards and one touchdown in the 34-13 win at N.Y. Jets (12/17) ... Hauled in a 52-yard touchdown from QB Matt Moore in the second quarter to give Miami a 13-7 lead ... Caught three passes for 35 yards (11.7 avg.) and one touchdown in the 34-31 victory at Buffalo (12/24) ... Posted a 6-yard touchdown reception to give Miami a 28-14 lead in the third quarter ... Also served as a game captain ... Registered four receptions for 41 yards (10.3 avg.) and one touchdown vs. New England (1/1/17) ... Posted a 25-yard touchdown catch in the third quarter ...

POSTSEÁSON: Recorded five receptions for 82 yards (16.4 avg.) in the AFC Wild Card game at Pittsburgh (1/8/17) ...

HONORS: Awarded the Nat Moore Community Service Award, as chosen by the Miami Dolphins Foundation ...

NFL HIGHEST RECEIVING AVERAGE FROM 2013-16: Stills caught 164 passes for 2,738 yards for an average of 16.7 yards per reception from 2013-16 ... His average yards per reception was the fifth-best in the NFL during the 2013-16 seasons (minimum 80 receptions):

HIGHEST AVERA	GE PER RECEPT	ION IN TH	E NFL FRO	M 2013-16
PLAYER	TEAM(S)	RECEPTIONS	YARDS	AVERAGE
1. DeSean Jackson	Philadelphia/Washingt	on 224	4,034	18.0
2. Malcom Floyd	San Diego	88	1,566	17.8
3. Josh Gordon	Cleveland	111	1,949	17.6
4. Torrey Smith	Baltimore/San Francisc	o 167	2,825	16.9
5. KENNY STILLS	MIAMI	164	2,738	16.7
6. Sammy Watkins	Buffalo	153	2,459	16.1
7. Michael Floyd	Arizona/New England	201	3,219	16.0
8. Terrance Williams	Dallas	177	2,791	15.8
9. Rob Gronkowski	New England	218	3,432	15.7

**2016 NFL HIGHEST RECEIVING AVERAGE:** Stills caught 42 passes for 726 yards for an average of 17.3 yards per reception in 2016 ... His average yards per reception was third-best in the NFL during the 2016 season (minimum 32 receptions):

HIGHEST AV	ERAGE PER R	ECEPTION IN	THE NFL	IN 2016
PLAYER	TEAM(S)	RECEPTIONS	YARDS	AVERAGE
1. DeSean Jackson	Washington	56	1,005	17.9
2. Chris Hogan	New England	38	680	17.9
3. KENNY STILLS	MIAMI	42	726	17.3
4. Julio Jones	Atlanta	83	1,409	17.0
5. Marvin Jones	Detroit	55	930	16.9

NFL RECEIVING TOUCHDOWN LEADERS: Stills caught 42 passes for 728 yards (17.3 avg.) and nine touchdowns ... His nine receiving touchdowns were tied for sixth in the NFL in 2016:

HIGHEST RE	ECEIVING TO	OUCHDOWN LE	EADERS	IN 2016
PLAYER	TEAM(S)	RECEPTIONS	YARDS	TOUCHDOWNS
1. Jordy Nelson	Green Bay	97	1,257	14
2. Davante Adams	Green Bay	75	997	12
Antonio Brown	Pittsburgh	106	1,284	12
Mike Evans	Tampa Bay	96	1,321	12
5. Odell Beckham Jr.	N.Y. Giants	101	1,367	10
6. KENNY STILLS	MIAMI	42	726	9
Rishard Matthews	Tennessee	65	945	9
Michael Thomas	New Orleans	92	1,137	9

**2016 NFL HIGHEST YARDS AT CATCH AVERAGE:** Stills caught 42 passes and was 547 yards downfield at the time of the catch, giving him a 13.0 yards at catch average, which ranked No. 2 in the NFL during the 2016 season:

HIGHEST YA	RDS AT CATC	H AVERAGE IN	THE NFL	IN 2016
PLAYER	TEAM(S)	RECEPTIONS	YARDS AT CATCH	YARDS AT CATCH AVG.
1. Dez Bryant	Dallas	50	654	13.1
2. KENNY STILLS	MIAMI	42	547	13.0
<ol><li>DeSean Jackson</li></ol>	Washington	100	718	12.8
4. Marvin Jones	Detroit	55	693	12.6
5. J.J. Nelson	Arizona	34	425	12.5

**2015** (Dolphins) - Played in all 16 games with eight starts ... Recorded 27 receptions for 440 yards (16.3 avg.) and three touchdowns ... Caught a season-high five passes for 81 yards (16.2 avg.) and one touchdown vs. N.Y. Jets (10/4) ... Totaled three receptions for 74 yards (24.7 avg.) at Buffalo (11/8) ... Registered two receptions for 52 yards (26.0 avg.), including a 29-yard touchdown vs. Dallas (11/22) ... Recorded two receptions for 49 yards (24.5 avg.) and scored on a season-high 47-yard touchdown catch vs. N.Y. Giants (12/14).

**2014** (Saints) - Played in 15 games with six starts ... Inactive for one contest ... Recorded 63 receptions for 931 yards (14.8 avg.) and three touchdowns ... Had one rushing attempt for -2 yards ... Caught two passes for 62 yards (31.0 avg.) at Dallas (9/28) ... Notched five receptions for 103 yards (20.6 avg.) and a touchdown at Detroit (10/19) ... Tallied five receptions for 72 yards (14.4 avg.) at Carolina (10/30) ... Posted four receptions for 32 yards (8.0 avg.) with a touchdown vs. Cincinnati (11/16) ... Recorded a season-high eight receptions for 98 yards (12.3 avg.) vs. Baltimore (11/24) ... Caught five passes for a season-high 162 yards (12.3 avg.) and a touchdown at Pittsburgh (11/30) ... His touchdown was a season-long 69-yard reception ... Notched five receptions for 67 yards (13.4 avg.) at Chicago (12/15) ... Tallied six receptions for 68 yards (11.3 avg.) vs. Atlanta (12/21) ... Registered five grabs for 82 yards at Tampa Bay ...

CATCH PERCENTAGE: Stills caught 63 of the 83 passes thrown his way in 2014 ... His percentage of targets caught was 75.9, the highest percentage in the NFL in 2014 among wide receivers with a minimum of 50 receptions:

HIGHEST PE	RCENTAGE	OF TARC	SETS CAUGHT	IN 2014
PLAYER	TEAM	TARGETS	RECEPTIONS	PERCENTAGE
1. KENNY STILLS	NEW ORLEANS	83	63	75.9%
2. Jarvis Landry	Miami	112	84	75.0%
3. Randall Cobb	Green Bay	127	91	71.7%
4. Emmanuel Sanders	Denver	141	101	71.6%
5. Antonio Brown	Pittsburgh	181	129	71.3%

**2013** (Saints) - Played in all 16 games with 10 starts ... Recorded 32 receptions for 641 yards (20.0 avg.) with five touchdowns ... Added three rushing attempts for 10 yards (3.3 avg.) Ranked No. 1 in the NFL in receiving average, the highest figure by a Saints rookie in team history ... Made NFL debut in the season opener vs. Atlanta (9/8) and recorded two receptions for 86 yards, including a 67-yard reception, the longest by a Saints rookie in his debut ... Caught three passes for 64 yards (21.3 avg.) and a 34-yard touchdown at New England (10/13) ... Caught three passes for a season-high 129 yards (43.0 avg.) and two touchdowns, including a 69-yard score, vs. Buffalo (10/27) ... Stills' 43.0 yards per catch average ranked No. 4 in the Saints record books (min. three rec.) ... Finished with three receptions for 75 yards (25.0 avg.) and one touchdown on a 52-yard reception vs. Dallas (11/1) ... Had a season-long 76-yard touchdown in the regular season finale vs. Tampa Bay (12/29) ...

**POSTSEASON:** Played in both playoff games with one start ... Recorded three receptions for 35 yards (11.7 avg.) in the NFC Wild Card Playoff at Philadelphia (1/4/14) ... Appeared in the NFC Divisional round content at Seattle (1/11/14) ...

**2013 NFL HIGHEST RECEIVING AVERAGE:** Stills caught 32 passes for 641 yards for an average of 20.0 yards per reception in 2013 ... His average yards per reception was the best in the NFL during the 2013 season:

HIGHEST AVERAGE PER RECEPTION IN THE NFL IN 2013										
PLAYER	TEAM	RECEPTIONS	YARDS	AVERAGE						
1. KENNY STILLS	NEW ORLEANS	32	641	20.0						
2. Josh Gordon	Cleveland	87	1,646	18.9						
3. Riley Cooper	Philadelphia	47	835	17.8						
4. Calvin Johnson	Detroit <sup>'</sup>	84	1,492	17.8						
5. Torrey Smith	Baltimore	65	1,128	17.4						

### **COLLEGE**

Three-year starter (2010-12) for Oklahoma ... Recorded career totals of 204 receptions for 2,594 yards (12.7 avg.) and 24 touchdowns ... He left school ranked No. 4 in school record books in receptions, No. 3 in receiving yards and No. 5 in touchdown catches ... Was a unanimous All-Big 12 second-team selection as a junior in 2012 ... Started all 13 games ... Led the team with a career-high 82 receptions for 959 yards (11.7 avg.) and 11 touchdowns ... Added 22 yards on two carries (11.0 avg.) ... His reception total ranked No. 5 on the school's single-season record list ... Reached the 100-yard receiving mark in three contests and recorded at least six receptions in 10 games ... Named All-Big 12 Conference second-team by league's coaches and honorable mention by the Associated Press as a sophomore in 2011 ... Started 11 games ... Finished second on the team and sixth in the league in receptions with 61 receptions for 848 yards (13.9 avg.) and eight touchdowns ... Gained over 100 yards in three contests and at least seven receptions in four games ... Named Freshman All-American first-team by The NFL Draft Report and Phil Steele in 2010 ... Started 14 games ... Finished third on the team with 61 catches for 786 yards (12.9 avg.) and five touchdowns ... Set the Sooners freshman records for catches and yardage ... Also gained 16 yards on a punt return and recorded a solo tackle ... Majored in communications with an emphasis in broadcasting and electronic media.

### **PERSONAL**

Attended La Costa Canyon High School in Carlsbad, California ... Recorded career totals of 3,041 yards receiving, which established a San Diego area career record ... Named as an All-CIF first- team choice as a senior in 2009 ... Hauled in 45 receptions for 914 yards (20.3 avg.) and 10 touchdowns ... Grabbed 62 passes for 1,500 yards (24.2 avg.) and 17 touchdowns as a junior in 2008 ... Enjoys designing hats for New Era ... Attended every community event during the 2016 season on the players' day off ... Participated in a ride along with the Broward Sheriff's Office during the 2016 season ... Helped give away 100 beds to underprivileged kids at the Ashley HomeStore Hope to Dream sleepover event ... Participated in the Dolphins and AARP Foundation Million Meal Pack in April 2017 ... Awarded the 2016 Nat Moore Community Service Award ... Born on April 22, 1992.

	KENNY STILLS' NFL REGULAR SEASON STATISTICS												
				l	RE	CEIVING	i		I	RU	JSHING		
YEAR	TEAM	GP	GS	NO.	YDS.	AVG.	LG	TD	ATT.	YDS.	AVG.	LG	TD
2013	New Orle	eans 16	10	32	641	20.0	76t	5	3	10	3.3	4	0
2014	New Orle	eans 15	6	63	931	14.8	69t	3	1	-2	-2.0	-2	0
2015	Miami	16	8	27	440	16.3	47t	3	0	0	0.0	-	0
2016	Miami	16	16	42	726	17.3	74t	9	0	0	0.0	-	0
NFL T	OTALS	63	40	164	2,738	16.7	76t	20	4	8	2.0	4	0

	KENNY STILLS' NFL PLAYOFF STATISTICS												
				l	RECE	IVING			l		RUSHIN	G	
YEAR	TEAM	GP	GS	NO.	YDS.	AVG.	LG	TD	ATT.	YDS.	AVG.	LG	TD
2013	New Orlear	ns 2	1	3	35	11.7	14	0	1	1	1.0	1	0
2016	Miami	1	1	5	82	16.4	36	0	0	0	0.0	-	0
NFL TO	OTALS	3	2	8	117	14.6	36	0	1	1	1.0	1	0

### **ADDITIONAL STATISTICS**

Miscellaneous Tackles: (New Orleans) 1 in 2013, 1 in 2014, (Miami) 4 in 2016 for total of 6.

### **SINGLE-GAME HIGHS**

Receptions: 8 vs. Baltimore, 11/24/14

6 vs. Atlanta, 12/21/14

6 vs. Arizona, 12/11/16

5 9 times (last: at Pittsburgh, 1/8/17\*)

**Receiving Yards:** 162 at Pittsburgh, 11/30/14 129 vs. Buffalo, 10/27/13

103 at Detroit, 10/19/14

100 vs. Buffalo, 10/23/16

98 vs. Baltimore, 11/24/14

Longest Receptions: 76t vs. Tampa Bay, 12/29/13 74t at Cincinnati, 9/29/16

69t vs. Buffalo, 10/27/13 69t at Pittsburgh, 11/30/14 67 vs. Atlanta, 9/8/13

**TD Receptions:** 2 vs. Buffalo, 10/27/13

1 18 times (last: vs. New England, 1/1/17)

### 100-YARD RECEIVING GAMES (4)

DATE	OPPONENT	ATT.	YDS.	AVG.	LG	TD
10/27/13	vs. Buffalo	3	129	43.0	69t	2
10/19/14	at Detroit	5	103	20.6	46t	1
11/30/14	at Pittsburgh	5	162	32.4	69t	1
10/23/16	vs. Buffalo	5	100	20.0	66t	1

### 2013 GAME-BY-GAME STATISTICS (New Orleans)

			F	RECEIV	/ING			RUSH	ING			
DATE	OPPONENT	P/S	NO.	YDS.	LG	TD	ATT.	YDS.	LG	TD	W/L	SCORE
9/8	ATLANTA	1/0	2	86	67	0	0	0	-	0	W	23-17
9/15	at Tampa Bay	1/1	1	10	10	0	0	0	-	0	W	16-14
9/22	ARIZONA	1/1	0	0	-	0	0	0	-	0	W	31-7
9/30	MIAMI	1/0	4	38	18	0	0	0	-	0	W	38-17
10/6	at Chicago	1/0	0	0	-	0	0	0	-	0	W	26-18
10/13	at New England	1/1	3	64	34t	1	0	0	-	0	L	27-30
10/27	BUFFALO	1/1	3	129	69t	2	1	4	4	0	W	35-17
11/3	at N.Y. Jets	1/0	3	35	19	0	0	0	-	0	L	20-26
11/10	DALLAS	1/1	3	75	52t	1	0	0	-	0	W	49-17
11/17	SAN FRANCISCO	1/0	1	11	11	0	0	0	-	0	W	23-20
11/21	at Atlanta	1/1	2	22	16	0	0	0	-	0	W	17-13
12/2	at Seattle	1/1	1	3	3	0	0	0	-	0	L	7-34
12/8	CAROLINA	1/1	2	22	14	0	0	0	-	0	W	31-13
12/15	at St. Louis	1/1	4	47	20	0	1	3	3	0	L	16-27
12/22	at Carolina	1/1	2	23	19	0	1	3	3	0	L	13-17
12/29	TAMPA BAY	1/0	1	76	76t	1	0	0	-	0	W	42-17
1/4/14	at Philadelphia#	1/1	3	35	14	0	1	1	1	0	W	26-24
1/11/14	l at Seattle#	1/0	0	0	-	0	0	0	-	0	L	15-23
2013 7	TOTALS	16/10	32	641	76t	5	3	10	4	0		
PLAYC	OFF TOTALS	2/1	3	35	14	0	1	1	1	0		

### 2014 GAME-BY-GAME STATISTICS (New Orleans)

			ŀ	KECEI	VING	i		RUSH	ING			
DATE	OPPONENT	P/S	NO.	YDS.	LG	TD	ATT.	YDS.	LG	TD	W/L	SCORE
9/7	at Atlanta			INAC								
9/14	at Cleveland	1/1	3	25	14	0	0	0	-	0	L	24-26
9/21	MINNESOTA	1/1	4	38	15	0	0	0	-	0	W	20-9
9/28	at Dallas	1/0	2	62	46	0	0	0	-	0	L	17-38

<sup>\*</sup> Playoff game

### 2014 GAME-BY-GAME STATISTICS (New Orleans)

			F	RECEIN	/ING			RUSH	ING			
DATE	OPPONENT	P/S	NO.	YDS.	LG	TD	ATT.	YDS.	LG	TD	W/L	SCORE
10/5	TAMPA BAY	1/0	1	16	16	0	0	0	-	0	W	37-31
10/19	at Detroit	1/0	5	103	46t	1	0	0	-	0	L	23-24
10/26	GREEN BAY	1/0	4	57	45	0	0	0	-	0	W	44-23
10/30	at Carolina	1/0	5	72	18	0	0	0	-	0	W	28-10
11/9	SAN FRANCISCO	1/1	3	26	16	0	0	0	-	0	L	24-27
11/16	CINCINNATI	1/1	4	32	16	1	0	0	-	0	L	10-27
11/24	BALTIMORE	1/1	8	98	33	0	1	-2	-2	0	L	27-34
11/30	at Pittsburgh	1/0	5	162	69t	1	0	0	-	0	W	35-32
12/7	CAROLINA	1/0	3	23	14	0	0	0	-	0	L	10-41
12/15	at Chicago	1/1	5	67	21	0	0	0	-	0	W	31-15
12/21	ATLANTA	1/0	6	68	22	0	0	0	-	0	L	14-30
12/28	at Tampa Bay	1/0	5	82	44	0	0	0	-	0	W	23-20
2014 1	TOTALS	15/6	63	931	69t	3	1	-2	-2	0		

### 2015 GAME-BY-GAME STATISTICS (Miami)

			F	RECEI	VING			RUSH	ING			
DATE	OPPONENT	P/S	NO.	YDS.	LG	TD	ATT.	YDS.	LG	TD	W/L	SCORE
9/13	at Washington	1/0	1	12	12	0	0	0	-	0	W	17-10
9/20	at Jacksonville	1/0	2	8	8	0	0	0	-	0	L	20-23
9/27	BUFFALO	1/0	0	0	-	0	0	0	-	0	L	14-41
10/4	N.Y. JETS	1/0	5	81	42	1	0	0	-	0	L	14-27
10/18	at Tennessee	1/1	2	46	38	0	0	0	-	0	W	38-10
10/25	HOUSTON	1/1	0	0	-	0	0	0	-	0	W	44-26
10/29	at New England	1/1	3	58	25	0	0	0	-	0	L	7-36
11/8	at Buffalo	1/1	3	74	46	0	0	0	-	0	L	17-33
11/15	at Philadelphia	1/0	0	0	0	0	0	0	-	0	W	20-19
11/22	DALLAS	1/1	2	52	29t	1	0	0	-	0	L	14-24
11/29	at N.Y. Jets	1/1	2	12	7	0	0	0	-	0	L	20-38
12/6	BALTIMORE	1/1	0	0	-	0	0	0	-	0	W	15-13
12/14	N.Y. GIANTS	1/0	2	49	47t	1	0	0	-	0	L	24-31
12/20	at San Diego	1/0	1	23	23	0	0	0	-	0	L	14-30
12/27	INDIANAPOLIS	1/0	3	14	9	0	0	0	-	0	L	12-18
1/3/16	NEW ENGLAND	1/1	1	11	11	0	0	0	-	0	W	20-10
2015	TOTALS	16/8	27	440	47t	3	0	0	-	0		

### 2016 GAME-BY-GAME STATISTICS (Miami)

			F	RECEI	∕ING			RUSH	ING			
DATE	OPPONENT	P/S	NO.	YDS.	LG	TD	ATT.	YDS.	LG	TD	W/L	SCORE
9/11	at Seattle	1/1	1	16	16	0	0	0	-	0	L	10-12
9/18	at New England	1/1	2	39	24t	1	0	0	-	0	L	24-31
9/25	CLEVELAND	1/1	5	76	28	0	0	0	-	0	W	30-24*
9/29	at Cincinnati	1/1	1	74	74t	1	0	0	-	0	L	7-22
10/9	TENNESSEE	1/1	0	0	-	0	0	0	-	0	L	17-30
10/16	PITTSBURGH	1/1	2	12	7	0	0	0	-	0	W	30-15
10/23	BUFFALO	1/1	5	100	66t	1	0	0	-	0	W	28-25
11/6	N.Y. JETS	1/1	1	11	11	0	0	0	-	0	W	27-23
11/13	at San Diego	1/1	2	47	39t	1	0	0	-	0	W	31-24
11/20	at Los Angeles	1/1	4	33	15	0	0	0	-	0	W	14-10
11/27	SAN FRANCISCO	1/1	3	72	43t	1	0	0	-	0	W	31-24
12/4	at Baltimore	1/1	2	21	12	0	0	0	-	0	L	6-38
12/11	ARIZONA	1/1	6	97	29	1	0	0	-	0	W	26-23
12/17	at N.Y. Jets	1/1	1	52	52t	1	0	0	-	0	W	34-13
12/24	at Buffalo	1/1	3	35	17	1	0	0	-	0	W	34-31*
1/1/17	<b>NEW ENGLAND</b>	1/1	4	41	25t	1	0	0	-	0	L	14-35
1/8/17	at Pittsburgh#	1/1	5	82	36	0	0	0	-	0	L	12-30
2016	TOTALS	16/16	42	726	74t	9	0	0	-	0		
PLAYC	OFF TOTALS	1/1	5	82	36	0	0	0	-	0		

<sup>\*</sup> Overtime

<sup># -</sup> Playoff Game



# 93 // DT NDAMUKONG SUH

HT: 6-4 // WT: 305 // BORN: 1/6/87 // COLLEGE: NEBRASKA '10 ACQUIRED: UFA, 2015 (DET.) // NFL: EIGHTH SEASON // DOLPHINS: THIRD SEASON

### **PRO CAREER**

CAREER PRO BOWL SELECTIONS - 5 (2010, 2012, 2013, 2014, 2016).

**CAREER TRANSACTIONS** - Signed by the Dolphins as an unrestricted free agent from Detroit on March 11, 2015 ... Originally a first-round selection (second overall) by Detroit in the 2010 NFL draft.

2016 (Dolphins) - Started all 16 games ... Recorded 72 tackles (41 solo), five sacks, six passes defensed and one fumble recovery ... Totaled four tackles (two solo), one sack and one pass defensed at Seattle (9/11) ... Sacked QB Russell Wilson for a 13-yard loss in the third quarter ... Led the team with a season-high 12 tackles (four solo) at New England (9/18) ... Totaled six tackles (four solo) and 1.5 sacks vs. Cleveland (9/25) ... His 1.5 sacks on QB Cody Kessler were for a loss of 7.5 yards ... Started his 100th career game in the 30-15 win vs. Pittsburgh (10/16) ... Part of a defense that held QB Ben Roethlisberger to a 57.1 QB rating, the 15th lowest single-game rating of his career ... Recorded two tackles (one solo) and one sack in the 28-25 victory vs. Buffalo (10/23) ... Sacked QB Tyrod Taylor for a loss of 6 yards on third-and-6 in the fourth quarter, forcing Buffalo to punt ... Registered five tackles (four solo), one sack and one pass defensed in the 27-23 victory vs. N.Y. Jets (11/6) ... Sacked QB Ryan Fitzpatrick for a loss of 8 yards on third-and-6 in the fourth quarter, ending the Jets' final drive of the game and forcing a punt ... Also broke up a pass intended for WR Quincy Enunwa in the second quarter on third-and-3, holding the Jets to a field goal ... Recorded five tackles (three solo), 0.5 sacks and one pass defensed in the 31-24 win at San Diego (11/13) ... Split a sack with DE Andre Branch for a loss of 6 yards in the fourth quarter ... Totaled six tackles (three solo) and one pass defensed in the 14-10 victory at Los Angeles (11/20) ... Began serving as a team captain ... Recorded three solo tackles in the 31-24 win vs. San Francisco (11/27) ... Tackled QB Colin Kaepernick short of the goal line with LB Kiko Alonso on the final play of the game ... Registered five tackles (four solo) and one fumble recovery in the 34-13 victory at N.Y. Jets (12/17) ... Recovered a fumble that was forced by DE Cameron Wake on third-and-4 in the first quarter ... Recorded six tackles (three solo) and one pass defensed in the 34-31 win at Buffalo (12/24) ... Tipped a QB Tyrod Taylor pass at the line of scrimmage on third-and-2 in overtime, forcing Buffalo to punt and setting up a K Andrew Franks game-winning 27-yard field goal ... Made four tackles (three solo) and one pass defensed vs. New England (1/1/17) ...

POSTSEASON: Recorded four solo tackles and one sack in the AFC Wild Card game at Pittsburgh (1/8/17) ... Sacked QB Ben Roethlisberger for a loss of 9 yards on third-and-goal, holding Pittsburgh to a field goal in the third quarter ...

PRO BOWL: Selected to start for the AFC in the 2017 Pro Bowl, his fifth selection (2010, 2012-16) ...

HONORS: Named second team AP All-Pro as an interior lineman ... Selected to the PFWA All-AFC team ... Ranked No. 55 overall on the NFL Network's "The Top 100 Players of 2017" as voted on by the players ... Suh is one of the nine players to make the NFL Network's Top 100 players every year since it debuted in 2011 ...

DEFENSIVE TACKLE LEADERS FROM 2010-16: Suh has recorded 47 sacks since entering the NFL in 2010, which is the second-most among all NFL defensive tackles from 2010-16:

MOST SACKS	BY NFL	. DEF	ENS	IVE TA	ACKLE	ES FR	OM :	2010	-16
PLAYER	TEAM(S)	2010	2011	2012	2013	2014	2015	2016	TOTAL
1. Geno Atkins	Cin.	3.0	7.5	12.5	6.0	3.0	11.0	9.0	52.0
2. NDAMUKONG SUH	DET./MIA.	10.0	4.0	8.0	5.5	8.5	6.0	5.0	47.0
3. Gerald McCoy	TB	3.0	1.0	5.0	9.5	8.5	8.5	7.0	42.5
4. Marcell Dareus	Buf.	_	5.5	5.5	7.5	10.0	2.0	3.5	34.0
5. Jurrell Casey	Tenn.	-	2.5	3.0	10.5	5.0	7.0	5.0	33.0

In addition, Suh's 48.5 stuffs lead the NFL among defensive tackles since beginning his career in 2010 ... A stuff is defined as any tackle of a ball carrier behind the line of scrimmage during a rushing attempt:

MOST STUFFS	BY NFL	. DEI	ENS	IVE T	ACKL	ES FF	ROM	2010	)-16
PLAYER	TEAM(S)	2010	2011	2012	2013	2014	2015	2016	TOTAL
1. NDAMUKONG SUH	DET./MIA.	6.0	2.5	8.0	6.0	10.0	11.5	4.5	48.5
2. Kyle Williams	Buf.	7.0	1.0	9.0	7.0	3.5	1.5	6.0	35.0
3. Aaron Donald	STL./LAR	_	-	_	_	10.5	13.5	10.5	34.0
4. Geno Atkins	Cin.	0.0	5.0	6.0	1.5	6.5	9.0	4.5	32.5
5. Paul Soliai	Mia./Atl./C	ar.7.0	4.5	8.0	3.0	5.5	3.0	1.0	32.0

Suh also is among the NFL's defensive tackle leaders in tackles ... Since entering the league in 2010, Suh has 371 total tackles which is second among all players at his position during that timespan ... His 72 tackles (41 solo) in 2016 were third among all interior defensive linemen ... Suh has finished among the top five in total tackles by NFL interior defensive linemen for three straight seasons ...

**CONSECUTIVE GAMES STARTED:** Suh enters the 2017 season having started in 67 consecutive games ... That streak is second-longest among defensive tackles who were active in the NFL at the conclusion of the 2016 season:

MOST CONSECUTIVE GAMES STARTED, ACTIVE NFL DEFENSIVE TACKLES									
PLAYER	TEAM(S)	CONSECUTIVE GAMES STARTED STREAK							
1. Domata Peko	Cincinnati	112							
2. NDAMUKONG SUH	DETROIT/MIAMI	83							
3. Geno Atkins	Cincinnati	48							
Mike Daniels	Green Bay	48							

**2015** (Dolphins) - Started all 16 games ... Recorded 61 tackles (39 solo), six sacks and five passes defensed ... Made his Dolphins debut and recorded two tackles (one solo) in the season-opening win at Washington (9/13) ... Totaled four solo tackles vs. Buffalo (9/27) ... Registered six stops (five solo), two sacks and two passes defensed in a victory vs. Houston (10/25) ... Finished with three tackles (one solo) and one sack at Buffalo (11/8) ... Recorded a season-high nine tackles (seven solo) and one sack in a win at Philadelphia (11/15) ... The nine tackles were the most by a Dolphins defensive tackle since Daryl Gardener had nine stops vs. Tampa Bay in 2000 ... Posted seven tackles (four solo) the following week vs. Dallas (11/22) ... Recorded at least one half-sack in each of the final three games of the season at San Diego (12/20), vs. Indianapolis (12/27) and New England (1/3/16) ...

HONORS: Named All-AFC by the Professional Football Writers of America ... Ranked No. 40 overall on the NFL Network's "The Top 100 Players of 2016" as voted on by the players ... Suh has appeared on the NFL Network Top 100 list every year since it began in 2011 ... This was the third time he has come in at No. 40, which also happened in 2013 and 2014; Suh was the No. 24 player in 2015.

**2014** (Lions) - Started all 16 games ... Recorded 53 tackles (44 solo), 8.5 sacks and three passes defensed ... His 53 tackles were fifth-most in the NFL among defensive tackles ... His 8.5 sacks were tied for the third-most in the NFL among defensive tackles ... Added 21 tackles for loss, which was the third-most in the NFL ... It surpassed Hall of Fame DT Warren Sapp for

the most tackles for loss by a defensive tackle since at least 2000 ... Part of a defensive effort that limited the Giants to 197 yards of total offense as he finished the night with three solo tackles at the N.Y. Giants (9/8) ... Helped lead the defensive line to limit the Panthers offense to 62 yards rushing, finishing the game with three solo tackles, including two tackles for loss at Carolina (9/14) ... Picked up his first sack of the season with an 8-yard drop of quarterback Aaron Rodgers at Green Bay (9/21), helping the Lions' defense limit the Packers to just 223 yards of total offense ... Registered four tackles and one quarterback hit, while helping the defensive line hold the Bills to only 49 yards rushing vs. Buffalo (10/5) ... Recorded two sacks at Minnesota (10/12) ... Registered four tackles (three for loss), one sack and three quarterback hits vs. Miami (11/9) ... Recorded four tackles (three for loss) at New England (11/23) ... Registered six tackles, one sack and three quarterback hits vs. Tampa Bay (12/7) ... Collected four tackles, one sack and one quarterback hit vs. Minnesota (12/14) ... Recorded four tackles, two sacks, three quarterback hits and one pass defensed at Chicago (12/21) ... Registered seven tackles (six solo and one for loss), one quarterback hit and defended one pass at Green Bay (12/28) ...

POSTSEASON: Started one playoff game ... Posted three solo tackles and two sacks in the NFC Wild Card game at Dallas (1/4/15) ... Became the first Lions player with two-plus sacks in a postseason game since sacks became an official statistic in 1982 ...

PRO BOWL: Suh was named to the NFL Pro Bowl team ... It marked his fourth overall and third consecutive selection to the Pro Bowl ...

HONORS: Named first-team All-Pro by the Associated Press, Pro Football Writers of

America and The Sporting News ...

TACKLES FOR LOSS: Suh finished the season with 21 tackles for loss ... The total surpassed Hall of Famer Warren Sapp for the most tackles for loss by a defensive tackle since at least 2000.

**2013** (Lions) - Started all 16 games ... Recorded 49 tackles (36 solo), 5.5 sacks, six passes defensed, one forced fumble and one safety ... Posted three tackles and two quarterback hits, at Arizona (9/15) ... Recorded four solo tackles, two sacks (22 yards), and a sack-fumble vs. Chicago (9/29) ... Posted four tackles (three solo) and a half-sack at Green Bay (10/6) ... Registered one sack and three solo tackles vs. Cincinnati (10/20) ... Posted two solo tackles, one sack (nine yards), four quarterback hits and one pass defense at Chicago (11/10) ... Had three tackles vs. Tampa Bay (11/24) ... Registered his first career safety on a 1-yard sack vs. Green Bay (11/28) ... He also recorded four tackles ... Tied for the team lead with 10 tackles (seven solo) at Philadelphia (12/8) ... Had two quarterback hits and one pass defensed vs. N.Y. Giants (12/22) ... Recorded three tackles and two passes defensed at Minnesota (12/29) ...

PRO BOWL: Suh was named to the NFL Pro Bowl team ... It marked his third selection to the Pro Bowl ... He recorded one tackle and a quarterback hit in the game ...

HONORS: Named first-team All-Pro by the Associated Press and The Sporting News.

2012 (Lions) - Started all 16 games ... Recorded 34 tackles (24 solo), 8.0 sacks and two passes defensed ... Finished with two tackles and a sack for a 12-yard loss on quarterback Sam Bradford vs. St. Louis (9/9) ... Also recorded two tackles for loss, including a one-armed stop on running back Steven Jackson as part of a defensive line effort that held Jackson to only 53 yards rushing ... Registered one sack for a total loss of 17 yards on quarterback Alex Smith vs. San Francisco (9/16), marking the second time in three NFL seasons he registered sacks in each of the season's first two games ... He recorded sacks in the first two games of his rookie season in 2010 ... Finished with two solo tackles and one pass defensed that came on a thirddown play at Philadelphia (10/14) ... Recorded his third sack of the season on Bears quarterback Jay Cutler for a loss of eight yards at Chicago (10/22) ... Delivered a strong performance vs. Indianapolis (12/2), racking up one sack, six tackles (five solo) and one pass defense against the Colts ... Picked up a sack on a 1-yard takedown on Cardinals quarterback Ryan Lindley and finished with three tackles at Arizona (12/16) ... Had a half-sack vs. Atlanta (12/22), giving him seven sacks on the season and making him the first Lions defensive tackle since 1982 to record seven-plus sacks in two different seasons ... Collected a sack vs. Chicago (12/30), giving him eight sacks on the season ... He was the only Lions defensive tackle since 1982 to record seven-plus sacks in two different seasons (10 in 2010 and eight in 2012) ... He later added 8.5 sacks in 2014 to make it three seasons with seven-plus sacks ...

PRO BOWL: Suh was named to the 2012 NFL Pro Bowl team ... It marked his second selection to the Pro Bowl ... He recorded two tackles in the game ...

HONORS: Named second-team All-Pro by the Associated Press.

**2011** (Lions) - Started 14 games ... Suspended for two games ... Recorded 36 tackles (26 solo), four sacks, one pass defensed and one blocked field goal ... Part of a defensive unit that

helped the Lions to a 27-20 opening day win at Tampa Bay (9/11) ... Through the first three quarters, the Lions defense forced three-and-outs on five of the Bucs' first eight possessions, including three straight to open the third quarter ... Recorded his first sack of the season for a loss of 9 yards to end the first half vs. Kansas City (9/18) ... Recorded second sack of the season for a loss of 9 yards at Minnesota (9/25) on the Vikings' second drive of the game ... With the Raiders lining up for a 65-yard game-winning field goal with four seconds left at Oakland (12/18), Suh got his right hand on the attempt by Oakland K Sebastian Janikowski ... It was the first Lions blocked kick since DT Grady Jackson blocked a kick at San Francisco on Dec. 27, 2009 ....

POSTSEASON: Posted three solo tackles, 0.5 sacks and two quarterback hits in the NFC Wild Card game at New Orleans (1/7/12) ...

HONORS: Named first-team All-Pro by The Sporting News.

**2010** (Lions) - Started all 16 games as a rookie ... Recorded 66 tackles (49 solo) and a teamhigh 10 sacks ... Also had three passes defensed, one interception, one fumble recovery (returned for a 17-yard touchdown) and a forced fumble ... Led all rookies and NFL defensive tackles with 10 sacks ... Recorded one solo tackle and one sack at Chicago (9/12) in his NFL debut ... Tied a season high with eight tackles (six solo) and one sack vs. Philadelphia (9/19) ... Tallied three solo tackles and had one sack at Green Bay (10/3) ... Notched three tackles (two solo) and his first career interception (returned 20 yards) vs. St. Louis (10/10) ... Recorded three tackles (two solo) and 1.5 sacks, his first multi-sack career game at N.Y. Giants (10/17) ... Tallied five tackles and a season-high two sacks including his first career fumble recovery, which was returned 17 yards for a touchdown at Washington (10/31) ... Recorded three tackles at Buffalo (11/14) ... Tied a season high with eight tackles (five solo) and a half-sack at Dallas (11/21) ... Notched four tackles (three solo) and one sack vs. New England (11/25) ... Registered four tackles vs. Chicago (12/5) ... Recorded three tackles vs. Green Bay (12/12) ... Made three stops at Tampa Bay (12/19) ... Recorded five solo tackles and one sack at Miami (12/26) ... Tallied six tackles (four solo) and one sack in the season final vs. Minnesota (1/2/11) ...

PRO BOWL: Suh was named to the NFL Pro Bowl team ...

HONORS: Named first-team All-Pro by the Associated Press, Pro Football Writers of America and The Sporting News ... He was the first rookie defensive tackle to be named to the Associated Press All-Pro Team since the recognition was designated by offense and defense in 1951 ... He was the first rookie defensive lineman to be named AP All-Pro since Titans DE Jevon Kearse in 1999 ...

ROOKIE OF THE YEAR: Named Associated Press Defensive Rookie of the Year, Rookie of the Year by The Sporting News and Pro Football Writers of America ... Since the Associated Press Rookie of the Year Award was first established in 1967, Suh is only the sixth defensive tackle to win the honor and the first since Dolphins DT Tim Bowens in 1994 ...

**2010 NFL SACK LEADERS AMONG DTs:** Suh led all rookies and NFL defensive tackles in sacks with 10:

MOST SACKS	MOST SACKS BY NFL DEFENSIVE TACKLES IN 2010							
PLAYER	TEAM	SACKS						
1. NDAMUKONG SUH*	DETROIT	10.0						
2. Justin Smith	San Francisco	8.5						
3. Cullen Jenkins	Green Bay	7.0						
Tommy Kelly	Oakland	7.0						
5. B.J. Raji	Green Bay	6.5						
* - Rookie								

### COLLEGE

Five-year letterman (2005-09) and three-year starter at Nebraska ... Played in 53 career games with 39 starts ... Recorded 215 tackles (125 solos) with 24 sacks for minus-187 yards, 57 stops for losses of 252 yards and 39 pressures ... Forced three fumbles and recovered another, intercepted four passes for 79 yards in returns that included two touchdowns and 15 passes defensed ... Also added a 2-yard touchdown pass and six blocked kicks ... His 57 tackles behind the line of scrimmage ranked No. 2 in school history behind Grant Wistrom (58.5, 1994-97) ... Those 57 stops for loss led all active NCAA defensive tackles and ranked No. 2 overall to defensive end George Selvie of South Florida (69, 2006-09) ... His 24 stops behind the line of

scrimmage in 2009 rank second on the school season-record list behind Jim Skow's 25 in 1985 ... His seven tackles for loss (five solo/two assisted) vs. Texas in the 2009 Big 12 Championship Game (12/5) tied the Nebraska single-game record ... His 12 sacks in 2009 were the secondmost ever by a Husker defensive tackle ... His 10 passes defensed in 2009 set the school season-record for a defensive lineman and his 15 total pass break-ups are another Husker defensive lineman career-record ... Holds the school game (2 vs. Iowa State in 2009), season (3 in 2009) and career (6) records for most kicks blocked by a down lineman ... Set school seasonrecord for a defensive tackle with two interceptions in 2008 and Husker lineman record by returning both for touchdowns ... In 2009, named Unanimous All-American and All-Big 12 Conference First selection ... Named the Associated Press College Player of the Year, CBSSports.com National Defensive Player of the Year, Big 12 Conference Defensive Player of the Year/Defensive Lineman of the Year and was a finalist for the Walter Camp National Player of the Year Award ... Was one of five finalists for the Heisman Trophy and the first defensive lineman to be named a finalist for that trophy since Warren Sapp in 1994 ... 2009 Rotary Lombardi Award, Outland Trophy, Bronko Nagurski Trophy, Chuck Bednarik Award, Bill Willis Award and Guy Chamberlin Award winner ... Lott Trophy finalist (one of four), earning Lott Trophy Impact Player of the Week vs. Missouri and Iowa State ... Nebraska Team MVP ... Member of the Big 12 Commissioner's Spring Academic Honor Roll and garnered Academic All-Big 12 Second Team recognition ... Set numerous position, game, season and career records, as he became the first Husker defensive lineman to lead the team in tackles in consecutive seasons ... Recorded a career-best 85 tackles (52 solo), as he also led the team with 12.0 sacks for minus 77 yards, 24 stops for losses of 93 yards and 26 pressures .. Second on the team with 10 passes defensed, a season-record for down lineman ... All-American Second Team selection in 2008 by The NFL Draft Report ... Consensus All-Big 12 Conference First Team choice ... Named the team's co-Lifter of the Year and Defensive Most Valuable Player ... Started all 13 games at nose tackle as a junior in 2008, becoming the first defensive tackle since 1973 to lead the team in tackles, as he totaled 76 (39 solo) ... Ranked No. 8 in the conference and led the team with 7.5 sacks for minus 67 yards and also paced the Huskers with 19 stops for losses totaling 85 yards ... Caused a fumble and deflected three passes ... Set school records for a defensive lineman with two interceptions, returning both for touchdowns totaling 79 yards ... Blocked two kicks ... Started 11 games at nose tackle as a sophomore in 2007 ... Recorded 34 tackles (22 solos), included a 6-yard sack, four pressures, two pass deflections and a blocked kick ... Made all six of his stops behind the line of scrimmage in an early four-game stretch ... As a redshirt freshman in 2006, played in all 14 games as a backup nose tackle and earned a start vs. Oklahoma ... Named Freshman All-Big 12 Conference by The Sporting News ... Finished the year with 19 tackles (12 solos), 3.5 sacks for minus 37 yards, eight stops for losses of 45 yards and two pressures. ... Also caused one fumble and intercepted a pass ... Saw time on special teams as a blocker on the place-kicking unit ... One of a school-record 13 true freshmen to see action in 2005 ... Played in the first two games and had an assisted tackle vs. Wake Forest (9/10) before missing the remainder of the season with an injury, receiving a medical redshirt ... Graduated with a degree in construction management.

### PERSONAL

Attended Grant High School in Portland, Oregon ... The two-way star earned Parade All-American honors and was voted the 2004 Portland Interscholastic League Defensive Player of the Year and the state Class 4A Defensive Player of the Year ... As a senior, he recorded 65 tackles, including 10 sacks and recovered four fumbles ... Also starred on the offensive line, helping the Generals to a 9-3 record and a berth in the state quarterfinals ... Earned first-team all-league honors on both offense and defense, and in addition to his defensive accolades was a first-team all-state pick on offense by at least one media outlet ... First-team All-Portland Interscholastic League pick on both offense and defense as a junior and was an All-State pick as a junior ... Listed as the top prospect in the state of Oregon by Rivals.com and among the top 10 defensive tackle prospects in the country ... Played in the U.S. Army All-American Game, where he lined up on the offensive line ... Also played basketball and was a track standout for Grant High School, earning honorable mention All-League honors in basketball as a junior and senior ... In track, Suh was the district shot put champion in 2004 and won the OSAA Class 4A shot put title in 2005 with a school record throw of 61-4 ... Thanks to his all-around athletic accomplishments, he was a finalist for the Portland Tribune's Athlete of the Year ... Volunteered at Nebraska local hospitals ... Volunteered his time as a speaker at Pound Middle School in Lincoln, Nebraska ... Interned with Related Companies during the 2016 offseason ... Gave away backpacks to students at Booker T. Washington High School in Miami in September 2016 ... During the 2016 season, Suh invited fans and teammates to join him for a number of movie premieres ... Joined forces with Pay Away the Layaway to purchase clothing for families in need during the 2016 holiday season ... Suh's mother, Bernadette, is from Jamaica, while his father, Michael, hails from Cameroon ... In the Ngema tribe in Cameroon, Ndamukong means "House of Spears" ... Name is pronounced En-dom-ah-ken Soo ... Born January 6, 1987.

NDAMUI	KON	IG S	SUH	'S NF	L RE	GU	LAR	SE	ASC	)N	ST	AT	IST	IC	S
				TACKLES				INTERCEPTIONS				S	FUMBLES		
YEAR TEAM	GP	GS	тот	SOLO	ASST	SK	YDS	NO	YDS	LG	TD	PD	FF	FR	YDS
2010 Detroit	16	16	66	49	17	10.0	47.5	1	20	20	0	3	1	1	17
2011 Detroit	14	14	36	26	10	4.0	31.0	0	0	_	0	1	0	0	0
2012 Detroit	16	16	34	24	10	8.0	67.0	0	0	_	0	2	0	0	0
2013 Detroit	16	16	49	36	13	5.5	43.5	0	0	_	0	6	1	0	0
2014 Detroit	16	16	53	44	9	8.5	54.5	0	0	_	0	3	0	0	0
2015 Miami	16	16	61	39	22	6.0	41.0	0	0	_	0	5	0	0	0
2016 Miami	16	16	72	41	31	5.0	37.5	0	0	_	0	6	0	1	0
NFL TOTALS	110	110	371	259	112	47.0	322.0	1	20	20	0	26	2	2	17

NDAMUKONG SUH'S NFL PLAYOFF STATISTICS															
				TACKLES					INTERCEPTIONS				FUMBLES		
YEAR TEAM	GP	GS	тот	SOLO	<b>ASST</b>	SK	YDS	NO	YDS	LG	TD	PD	FF	FR	YDS
2011 Detroit	1	1	3	0	3	0.5	3.0	0	0	-	0	0	0	0	0
2014 Detroit	1	1	3	3	0	2.0	15.0	0	0	_	0	0	0	0	0
2016 Miami	1	1	4	4	0	1.0	9.0	0	0	_	0	0	0	0	0
PLAYOFF TOTALS	3	3	10	7	3	3.5	27.0	0	0	-	0	0	0	0	0

### **ADDITIONAL STATISTICS**

Extra Point Attempts: (Detroit) 0 for 1 in 2010. Blocked Kicks: (Detroit) 1 field goal attempt in 2011. Touchdowns: (Detroit) 1 fumble return in 2010.

	SI	NGLE-GAME HIGHS
Tackles:	12	at New England, 9/18/16
	10	at Philadelphia, 12/8/13
	9	at Philadelphia, 11/15/15
	8	vs. Philadelphia, 9/19/10
	8	at Dallas, 11/21/10
Sacks:	2	vs. Washington, 10/31/10
	2	vs. Chicago, 9/29/13
	2	at Minnesota, 10/12/14
	2	at Chicago, 12/21/14
	2	at Dallas, 1/4/15*
	2	vs. Houston, 10/25/15
Interceptions:	1	vs. St. Louis, 10/10/10
Passes Defensed:	2	at Minnesota, 12/29/13
	2	at Tennessee, 10/18/15
	2	vs. Houston, 10/25/15
	1	20 times (last: vs. New England, 1/1/17)
Forced Fumbles:	1	at Miami, 12/26/10
	1	vs. Chicago, 9/29/13
Fumble Recoveries:	1	vs. Washington, 10/31/10
	1	at N.Y. Jets, 12/17/16
Fumble Return Yards:	17	vs. Washington, 10/31/10
Fumble Return TDs:	1	vs. Washington, 10/31/10
Blocked Field Goals:	1	at Oakland, 12/18/11

<sup>\* -</sup> Playoff game



## 17 // QB RYAN TANNEHILL

HT: 6-4 // WT: 217 // BORN: 7/27/88 // COLLEGE: TEXAS A&M '12 ACQUIRED: D1, 2012 // NFL: SIXTH SEASON // DOLPHINS: SIXTH SEASON

### **PRO CAREER**

CAREER TRANSACTIONS: Originally a first-round draft selection (eighth overall) of the Dolphins in the 2012 NFL draft.

2016 (Dolphins) - Started 13 games ... Inactive three games due to injury ... Completed 261of-389 passes (67.1 pct.) for 2,995 yards, 19 touchdowns and 12 interceptions and a 93.5 QB rating ... Also rushed 39 times for 164 yards (4.2 avg.) and one touchdown ... Completed 16of-29 passes (55.2 pct.) for 186 yards and a 74.8 QB rating at Seattle (9/11) ... Also rushed five times for 17 yards (3.4 avg.) and one touchdown ... Scored a 2-yard touchdown run in the fourth quarter to give Miami the lead with 4:08 remaining in the game ... Completed 32-of-45 passes (71.1 pct.) for 387 yards and two touchdowns at New England (9/18) ... The 273 second-half passing yards were tied for the sixth-most in franchise history ... Completed 25of-39 passes (64.1 pct.) for 319 yards and three touchdowns in the 30-24 overtime victory vs. Cleveland (9/25) ... Led a three-play, 44-yard touchdown drive in overtime that won the game ... Completed 24-of-32 throws (75.0 pct.) for 252 yards in the 30-15 victory vs. Pittsburgh (10/16) ... The win was the 31st of Tannehill's career and moved him into sole possession of fourth place on the team's all-time winningest quarterbacks chart ... Completed 15-of-25 passes (60.0 pct) for 204 yards and one touchdown in the 28-25 victory over Buffalo (10/23) ... Delivered a 66-yard strike for a touchdown to WR Kenny Stills with 2:24 remaining in the fourth quarter, putting Miami up 28-17 ... Completed 17-of-28 (60.7 pct.) passes for 149 yards and one touchdown in the 27-23 win vs. N.Y. Jets (11/6) ... Hit TE Dominique Jones for a 1yard touchdown in the second quarter to go ahead 14-10 before halftime ... Completed 17of-24 throws (70.8 pct) for 240 yards and two touchdowns in the 31-24 victory at San Diego (11/13) ... Completed 24-of-34 (70.6 pct.) passes for 172 yards and two touchdowns in the 14-10 win at Los Angeles (11/20) ... Also rushed twice for 19 yards (9.5 avg.) ... This was the 13th come-from-behind win of Tannehill's career ... In Miami's final two drives, Tannehill completed 12-of-13 throws (92.3 pct) for 115 yards and two touchdowns ... Became the franchise's all-time leading rusher as a quarterback, surpassing Hall of Fame QB Bob Griese (994) ... Completed 20-of-30 passes (66.7 pct.) for 285 yards and three touchdowns in the 31-24 victory vs. San Francisco (11/27) ... Posted a season-high 130.6 QB rating ... Hit TE Dion Sims for a 16-yard go-ahead touchdown, giving Miami a 14-7 lead ... This marked the 100th touchdown pass of his career ... Threw a 43-yard strike to WR Kenny Stills in the third quarter, extending Miami's lead to 24-14 ... His third touchdown of the day was a 15-yard catch by WR Leonte Carroo, giving Miami a 31-14 lead ... During Miami's six-game winning streak, Tannehill completed 117-of-173 passes (67.6 pct.) for 1,302 yards, nine touchdowns and one interception, earning a 104.7 QB rating ... Completed 15-of-20 passes (75.0 pct.) for 195 yards and three touchdowns in the 26-23 victory vs. Arizona (12/11) ... Threw for three-plus touchdowns for the third time this season and the 11th time in his career ... Left the game due to injury in the third quarter ... Selected by teammates to serve as a team captain for the 2016 season ...

POSTSEASON: Inactive for the AFC Wild Card game at Pittsburgh (1/8/17) ... COMPLETION PERCENTAGE: Tannehill's career completion percentage of 62.7 is the second-highest career completion percentage in Dolphins history:

ALL-TIME DOLPHI	ALL-TIME DOLPHINS CAREER COMPLETION PERCENTAGE LEADERS									
(Minimum 250 attempts)										
PLAYER	YEARS	ATT.	CMP.	PCT.						
1. Chad Pennington	2008-10	552	373	67.6						
2. RYAN TANNEHILL	2012-16	2,637	1,653	62.7						
3. Chad Henne	2009-11	1,065	646	60.7						
4. Matt Moore	2011-16	464	281	60.6						
5. Dan Marino	1983-99	8,358	4,967	59.4						

In addition, Tannehill's 67.1 completion percentage in 2016 was the second-highest singleseason completion percentage in franchise history:

DOLPHINS SINGLE-SEASON COMPLETION PERCENTAGE LEADERS									
(Minimum 224 attempts)									
PLAYER	YEAR	ATT.	CMP.	PCT.					
1. Chad Pennington	2008	476	321	67.4					
2. RYAN TANNEHILL	2016	389	261	67.1					
2. RYAN TANNEHILL	2014	590	392	66.4					
4. Dan Marino	1984	564	362	64.2					
5. Dan Marino	1995	482	309	64.1					

QUARTERBACK RATING: In Tannehill's five-year career, he has had a quarterback rating of 100.0 or higher 17 times. In those 17 games, the Dolphins are 14-3 ... Overall, Tannehill's 86.5 passer rating figure for his Dolphins career is the third-highest of any Dolphins quarterback in team history ... He surpassed Hall of Fame QB Dan Marino last season when Tannehill posted a 93.5 rating, the fourth-highest passer rating in a season and team history and the highest by a Dolphins quarterback since QB Chad Pennington in 2008:

ALL-TIME DOLPHINS CAREER PASSER RATING LEADERS										
(Minimum 250 attempts)										
PLAYER	YEARS	ATT.	COMP.	PCT.	YARDS	TD	INT	RATE		
1. Chad Pennington	2008-10	552	373	67.6	4,085	20	9	94.5		
2. Matt Moore	2011-16	464	281	60.6	3,437	25	14	88.8		
3. RYAN TANNEHILL	2012-16	2,637	1,653	62.7	18,455	106	66	86.5		
4. Dan Marino	1983-99	8,358	4,967	59.4	61,361	420	252	86.4		
5. Bob Griese	1967-80	3,429	1,926	56.2	25,092	192	172	77.1		

Tannehill's 93.5 quarterback rating in 2016 was the fourth-highest by a Dolphins quarterback in team history ... Tannehill now holds two of the top five team single-season marks:

ALL-TIME DO	ALL-TIME DOLPHINS SINGLE-SEASON PASSER RATING LEADERS									
(Minimum 250 attempts)										
PLAYER	YEARS	ATT.	COMP.	PCT.	YARDS	TD	INT	RATE		
1. Dan Marino	1984	564	362	64.2	5,084	48	17	108.9		
2. Chad Pennington	2008	476	321	67.4	3,653	19	7	97.4		
3. Dan Marino	1983	296	173	58.4	2,210	20	6	96.0		
4. RYAN TANNEHILL	2016	389	261	67.1	2,995	19	12	93.5		
5. RYAN TANNEHILL	2014	590	392	66.4	4,045	27	12	92.8		

300-YARD GAMES: In his career, Tannehill has a total of 16 games with 300-plus yards ... With 16 career 300-yard passing games, Tannehill ranks No. 2 in Dolphins history, behind only the 63 games of 300 yards by Marino:

MOST CAREER 300-Y	MOST CAREER 300-YARD PASSING GAMES BY A DOLPHINS QB							
PLAYER	YEARS	300-YARD GAMES						
1. Dan Marino	1983-99	63						
2. RYAN TANNEHILL	2012-16	16						
3. Chad Henne	2009-11	7						
4. Bob Griese	1967-80	3						
Jay Fiedler	2000-04	3						

**FOURTH QUARTER COMEBACKS:** Tannehill has 13 fourth-quarter or overtime comeback victories in his career with the Dolphins, with seven at home and six on the road ... In the fourth quarter of those 13 games, he is 82-of-125 (65.6 pct.) for 979 yards with 12 touchdowns and no interceptions for a rating of 121.4:

1AT	NNEHILĽS FOUF	RTH QUARTER	R COMEBACK VIC	TORIES
DATE	OPPONENT	4TH QTR DEFICIT	4TH QTR STATS	FINAL SCORE
11/25/12	vs. Seattle	7-14	7-9-156-1-0	24-21
9/22/13	vs. Atlanta	20-23	9-13-69-1-0	27-23
10/31/13	vs. Cincinnati	17-20	10-14-96-1-0	22-20
12/8/13	at Pittsburgh	24-28	5-8-40-1-0	34-28
12/15/13	vs. New England	17-20	7-11-68-2-0	24-20
12/1/14	at N.Y. Jets	6-13	5-8-68-0-0	16-13
12/21/14	vs. Minnesota	28-35	12-15-140-2-0	37-35
9/15/15	at Washington	7-10	4-7-30-0-0	17-10
11/15/15	at Philadelphia	13-16	4-8-34-1-0	20-19
10/23/16	vs. Buffalo	14-17	4-3-88-1-0	28-25
11/6/16	vs. N.Y. Jets	20-23	6-1-17-0-0	27-23
11/13/16	at San Diego	21-24	6-2-57-0-0	31-24
11/20/16	at Los Angeles	0-10	16-13-116-2-0	14-10

CAREER RUSHING YARDS: Tannehill's career total of 1,065 rushing yards is the highest career rushing total by a Dolphins quarterback in team history:

MOST CAREER RUSHING YARDS BY A DOLPHINS QB								
PLAYER	YEAR	ATT	YARDS	AVG	TD			
1. RYAN TANNEHILL	2012-16	216	1,065	4.9	6			
2. Bob Griese	1967-80	261	994	3.8	7			
3. Jay Fiedler	2000-04	201	834	4.1	11			
4. David Woodley	1980-83	173	771	4.5	9			
5. Chad Henne	2008-11	66	196	3.0	2			

IN THE REDZONE: Tannehill led the NFL with a 119.7 QB rating in the red zone (minimum 15 attempts) during the 2016 season:

NFL QUARTE	NFL QUARTERBACK RATING IN THE RED ZONE LEADERS (2016)										
(Minimum 15 attempts)											
PLAYER	TEAM	ATT.	COMP.	PCT.	YARDS	TD	INT	<b>RATE</b>			
1. RYAN TANNEHILL	MIAMI	44	30	68.2	224	11	0	119.7			
2. Colin Kaepernick	San Francisco	32	19	59.4	185	13	0	115.2			
3. Andrew Luck	Indianapolis	66	44	66.7	258	20	0	113.5			
4. Marcus Mariota	Tennessee	54	34	63.0	251	18	0	113.5			
5. Tom Brady	New England	62	43	69.4	288	20	1	112.1			

50-YARD PLAYS: Tannehill tied for the NFL lead with seven games with at least one 50-yard completion during the 2016 season ... Baltimore QB Joe Flacco and Washington QB Kirk Cousins also had seven games with at least one 50-yard completion.

2015 (Dolphins) - Started all 16 games ... Finished 363-of-586 (61.9 percent) for 4,208 yards with 24 touchdowns and 12 interceptions for an 88.7 passer rating ... Added 32 rushes for 141 yards (4.4 avg.) and one touchdown ... Completed 22-of-34 passes (64.7 pct.) for 226 yards and one touchdown in the season-opening victory at Washington (9/13) ... The come-frombehind win was the eighth of his career ... Completed 30 passes in 44 attempts (68.2 pct.) for 359 yards, two touchdowns and no interceptions at Jacksonville (9/20) ... The 359 yards passing marked the ninth time he had surpassed the 300-yard plateau in his career ... His 108.0 passer rating was his third-highest in the 2015 season ... Was 14-of-19 (73.7 pct.) for 175 yards and one touchdown in the first half ... Totaled 297 passing yards on 26-of-49 passing (53.1 pct.) and two touchdowns vs. Buffalo (9/27) ... Surpassed Dan Marino's team record with his 160th consecutive pass without an interception ... Completed 22 passes on 29 attempts for 266 yards and two touchdowns in the win at Tennessee (10/18) ... Went 18-of-19 (94.7 pct.) for 282 yards and four touchdowns in the win vs. Houston (Oct. 25) ... His performance earned him a perfect 158.3 passer rating ... By completing his last seven attempts at Tennessee and his first 18 attempts vs. Houston, he completed an NFL record 25 consecutive passes ... His 94.7 percent completion percentage was a single-game team record ... Became the first NFL quarterback since Randall Cunningham in 1998 with three 50yard touchdown passes in the first half of a game ... Earned Offensive Player of the Week and FedEx Air Player of the Week recognition ... Caught a 9-yard pass from WR Jarvis Landry, the first reception of his career, at Buffalo (11/8) ... Posted the ninth fourth-quarter comeback of his career with a 21-for-36 performance (58.3 pct.) for 217 yards and two touchdowns in the win at Philadelphia (11/15) ... Surpassed the 3,000-yard plateau in the win ... Became just the fourth quarterback in NFL history to pass for 3,000-plus yards in each of his first four NFL seasons vs. Baltimore (12/6) ... Completed 25 of 38 attempts (65.7 pct.) for 350 yards and two touchdown in season finale vs. New England (1/3/17) ...

HONORS: Tannehill was named as AFC Offensive Player of the Week and FedEx Air Player of the Week in Week 7 for his efforts vs. Houston (9/25) ... Went 18-of-19 for 282 yards (94.7 pct.) and four touchdowns ... His performance earned him a perfect 158.3 passer rating ... His 94.7 percent completion percentage was a single-game team record ... Became the first NFL quarterback since Randall Cunningham in 1998 with three 50-yard touchdown passes in the first half of a game ...

CONSECUTIVE COMPLETIONS: Tannehill set an NFL record in 2015 by completing 25 consecutive pass attempts, which included his last seven attempts at Tennessee (10/18) and his first 18 attempts in the following week vs. Houston (10/25) ... It eclipsed the previous NFL record of 24 consecutive pass completions by Philadelphia's Donovan McNabb in 2004:

MOST CONSECUTIVE PASS COMPLETIONS IN NFL HISTORY						
PLAYER	TEAM	CONSEC. COMP.	STREAK			
1. R. TANNEHILL 2. D. McNabb	MIAMI Phi.	<b>25</b> 24	<b>AT TENN. (7), 10/18/15; VS. HOU. (18), 10/25/15</b> vs. NYG (10), 11/28/04; vs. GB (14), 12/5/04			

It also shattered the Dolphins' record for consecutive pass completions of 17, which was jointly held by Chad Pennington in 2008 and Chad Henne in 2009 ...

**COMPLETION PERCENTAGE:** Tannehill completed 94.7 percent of his pass attempts (18-of-19) vs. Houston (10/25), which set a team record for highest completion percentage in a single game ... It surpassed the previous record of 92.3 percent (12-of-13) by Bob Griese vs. New England on Dec. 18, 1978:

DOLPHINS SINGLE-GAME COMPLETION PERCENTAGE LEADERS							
(Minimum 12 completions)							
PLAYER	DATE	OPP.	ATT.	CMP.	PCT.		
1. RYAN TANNEHILL	10/25/15	HOUSTON	19	18	94.7		
2. Bob Griese	12/18/78	New England	13	12	92.3		
3. Chad Pennington	9/21/08	at New England	20	17	85.0		
4. David Woodley	1/8/83*	New England	19	16	84.2		
5. Earl Morrall	12/1/75	New England	17	14	82.4		
* Playoff game							

QUARTERBACK RATING: Tannehill recorded a perfect 158.3 quarterback rating with his performance vs. Houston (10/25) ... He joined Griese as the only quarterbacks in Dolphins history to record a 158.3 quarterback rating in a game (minimum 12 completions):

DOL	DOLPHINS SINGLE-GAME PASSER RATING LEADERS								
	(Minin	num 12	completic	ons)					
PLAYER	DATE, OPP.	ATT.	COMP.	PCT.	YARDS	TD	INT	RATE	
1. Bob Griese	12/18/78, vs. NE	13	12	92.3	171	2	0	158.3	
R. TANNEHILL	10/25/15, VS. HOU.	. 19	18	94.7	282	4	0	158.3	
3. Jay Fiedler	11/27/03, at Dal.	20	16	80.0	239	3	0	156.0	
4. Jay Fiedler	10/24/04, vs. STL	17	13	76.5	203	2	0	154.8	
5. David Woodley	1/8/83, vs. NE*	19	16	84.2	246	2	0	153.8	
6. Dan Marino	9/2/84, at Was.	28	21	75.0	311	5	0	150.4	
* - Playoff game									

PASSING YARDAGE: Tannehill's 4,208 passing yards in 2015 was the fifth-highest single-season total in Dolphins history and the most by any Dolphins quarterback other than Dan Marino ... It was also the most by any Dolphins quarterback since 1994:

MOST SINGLE-S	EASON	I PASSII	۷G	YARDS IN DO	LPHINS I	HISTORY
PLAYER	YEAR	YARDS		PLAYER	YEAR	YARDS
1. Dan Marino	1984	5,084	6	Dan Marino	1985	4,137
2. Dan Marino	1986	4,746	7.	Dan Marino	1992	4,116
3. Dan Marino	1994	4,453	8.	RYAN TANNEHILL	2014	4,045
4. Dan Marino	1988	4,434	9	. Dan Marino	1991	3,970
5. RYAN TANNEHILL	2015	4,208	10	RYAN TANNEHILL	2013	3,913

**4,000-YARD PASSING SEASONS:** With 4,208 passing yards in 2015, Tannehill registered his second consecutive 4,000-yard passing season ... He and Dan Marino (six times) are the only Dolphins quarterbacks to record 4,000 or more passing yards in a season ... Tannehill's two-consecutive seasons with 4,000-plus passing yards was the second-longest streak in Dolphins history, behind only Marino's three consecutive 4,000-yard seasons from 1984-86 ...

3,000-YARD PASSING SEASONS: With 4,208 passing yards in 2014, Tannehill registered his fourth career 3,000-plus yard passing season ... He and Dan Marino (13 times) are the only Dolphins quarterbacks to record two or more seasons passing for 3,000 yards in a season ... Tannehill was the first Dolphins quarterback to throw for 3,000 or more yards in each of his first four years in the league ...

300-YARD GAMES: Tannehill had six 300-yard games in 2015 ... His six games with 300-plus passing yards are tied for the second-most in a season by a Dolphins quarterback behind the nine 300-yard passing games by Dan Marino in 1984 and tied the six 300-yard games by Marino in 1985, 1986 and 1988:

MOST 300-YARD PASSING GAMES BY A DOLPHINS QB IN A SEASON						
PLAYER	YEARS	300-YARD GAMES				
1. Dan Marino	1984	9				
2. Dan Marino	1985	6				
Dan Marino	1986	6				
Dan Marino	1988	6				
RYAN TANNEHILL	2015	6				

PASSING YARDS TO START NFL CAREER: With his 4,208 yards passing in 2015, combined with his 4,045 yards passing in 2014, 3,913 yards passing in 2013 and 3,294 yards passing as a rookie in 2012, Tannehill's career total of 15,460 yards passing was the thirdmost passing yards in NFL history by a quarterback in the first four seasons of their careers:

MOST PASSING	YARDS IN	FIRST FO	OUR SEASO	NS OF CAR	EER, NFL H	HISTORY
PLAYER, TEAM	YEARS	ROOKIE YARDS	2ND YEAR YARDS	3RD YEAR YARDS	4TH YEAR YARDS	TOTAL YARDS
1. P. Manning, Ind.	1998-2001	3,739	4,135	4,413	4,131	16,418
2. D. Marino, Mia.	1983-86	2,210	5,084	4,137	4,746	16,177
3. R. TANNEHILL, MIA	. 2012-15	3,294	3,913	4,045	4,208	15,460
5. A. Luck, Ind.	2012-15	4,374	3,822	4,761	1,881	14,838
4. A. Dalton, Cin.	2011-14	3,398	3,669	4,293	3,398	14,758

**20 TOUCHDOWN PASSES:** With 24 touchdown passes in 2015, it marked the third straight season Tannehill passed for 20 or more touchdown passes ... He joined Dan Marino (13 times) as the only Dolphins quarterbacks to have three or more seasons with 20 or more touchdown passes in a season ...

50-YARD TOUCHDOWN PASSES: Tannehill threw three first-half touchdown passes for 50-plus yards vs. Houston (10/25), including 53 yards to wide receiver Rishard Matthews, 50 yards to wide receiver Jarvis Landry and 54 yards to running back Lamar Miller ... Tannehill became the first NFL quarterback since Randall Cunningham (Philadelphia) in 1998 to throw three 50-plus yard touchdown passes in the first half of a game.

2014 (Dolphins) - Started all 16 games ... Finished 392-of-590 (66.4 percent) for 4,045 yards with 27 touchdowns and 12 interceptions for a 92.8 passer rating ... Added 56 rushes for 311 yards (5.6 avg.) and one touchdown ... Completed 18 passes (32 attempts) for 178 yards and two touchdowns in the victory vs. New England (9/7) ... Was 23-for-31 (74.2 pct.) for 278 yards with one touchdown and one interception in the win at Oakland (9/28) in London ... Completed 14 straight passes, spanning the first and second quarter ... Completed 20-of-31 passes (64.5 pct.) for 231 yards and two touchdowns vs. Green Bay (10/12) ... Had a 40-yard rush, the second-longest run by a Miami quarterback in franchise history ... Completed 25-of-32 passes (78.1 pct.) for 277 yards and two touchdowns, good for a 123.6 passer rating at Chicago (10/19) ... His 155.1 first-half passer rating was the third-highest first-half passer rating by a Dolphins quarterback since 1991 ... His third quarter fourth-and-1 30-yard run was the second-longest gain by a Dolphins player in a fourth-and-1 or fourth-and-2 situation since 1991, trailing only a 39-yard run by Larry Izzo off of a fake punt against Green Bay in 2000 ... Additionally, it was the longest run by a Dolphins quarterback on a fourth-and-1 or fourth-and-2, topping the previous high of 3 yards shared by Jay Fiedler in 2003 and Joey Harrington in 2006 ... The 30-yard gain also was the longest run on fourth-and-1 or fourthand-2 by an NFL quarterback since 2006 when Tennessee's Vince Young went 36 yards on fourth-and-2 in the second quarter against the Buffalo Bills ... Completed 16-of-29 passes (55.2 pct.) for 196 yards, one touchdown and one interception at Jacksonville (10/19) ... Added five carries for 48 yards (9.6 avg.), including a 30-yard scamper in the fourth guarter ... With his 30-yard rush against the Jaguars, he became just the second NFL quarterback, joining Michael Vick in 2004, to post runs of 30 or more yards in three consecutive games ... Completed 24-of-34 passes (70.6 pct.) for 288 yards and three touchdowns, good for a career-high 125.6 passer rating in the 37-0 win vs. San Diego (11/2) ... With his 22-yard run vs. San Diego, Tannehill joined Steve Young and Michael Vick as the only quarterbacks with a 20-plus yard run in at least four consecutive games in the past 25 years ... Completed 26of-34 passes (76.5 pct.) for 240 yards and two touchdowns, good for a 114.8 passer rating vs. Buffalo (11/13) ... He also completed 9-of-10 passes for 90 yards in the first quarter ... Finished the game at Denver (11/23) by completing 26-of-36 passes (72.2 percent) for 228 yards, three touchdowns and one interception, good for a 104.9 passer rating ... Extended his consecutive games streak with at least a 70 percent completion rate for the fourth straight game, setting a franchise record ... Added four carries for 15 yards (3.8 avg.), including a 1-yard touchdown run in the second quarter ... It was his first touchdown run of the season and the fourth of his career ... Completed 25-of-35 passes (71.4 pct.) for 235 yards and an interception at N.Y. Jets (12/1) ... Engineered the game-winning drive that led to a 26-yard field goal by Caleb Sturgis with 1:57 left in the fourth quarter to give the team a 16-13 victory ... His 71.4 completion percentage increased his consecutive games streak with a 70-plus completion percentage to five games, the only guarterback in the franchise to accomplish that feat ... Completed 23-of-33 passes (69.7 pct.) for 227 yards and a touchdown vs. Baltimore (12/7) ... With his 227 passing yards, he reached 10,251 career passing yards ... Completed 35-of-47 passes (74.5 pct.) or 396 yards, four touchdowns and one interception vs. Minnesota (12/21) ... His 396 passing yards made it the eighth time in his career that he has passed for 300 or more yards in a game, moving him past QB Chad Henne for sole possession of second-most games with

300-or-more passing yards in franchise history ... His 259 passing yards vs. N.Y. Jets (12/28) improved his season total to 4,045 ... He joined Dan Marino as the only quarterbacks in franchise history to surpass 4,000 yards in a season ... With his one touchdown pass, Tannehill finished the season with 27 touchdown passes ... His 27 touchdowns were the most by a Dolphins quarterback since Marino threw 30 in 1994 ... Set the franchise record for most completions in a season with 392.

**ATTEMPTS AND COMPLETIONS:** Tannehill's pass attempts and completions in 2014 were the fourth-highest and highest single-season totals respectively in team history:

DOLPHINS SE	ASON	I ATTEMPTS	AND COMPLE	TION	LEADERS
ATTEM		COMPLI	ETIONS		
PLAYER	YEAR	ATT.	PLAYER	YEAR	COMP.
1. Dan Marino	1986	623 1.	RYAN TANNEHILL	2014	392
2. Dan Marino	1994	615 2.	Dan Marino	1994	385
3. Dan Marino	1988	606 3.	Dan Marino	1986	378
4. RYAN TANNEHILL	2014	590 4.	<b>RYAN TANNEHILL</b>	2015	363
5. RYAN TANNEHILL	2013	<b>588</b> 5.	Dan Marino	1984	362

CONSECUTIVE 70-PLUS COMPLETION PERCENTAGE GAMES: Tannehill became the first player in team history to complete at least 70 percent of his passes in four straight and five straight games (70.6 vs. San Diego on 11/2, 71.1 at Detroit on 11/9, 76.5 vs. Buffalo on 11/13, 72.2 at Denver on 11/23 and 71.4 vs. N.Y. Jets on 12/1) ... He was the only player in the NFL in 2014 to record five consecutive games with a 70-plus completion percentage ... Additionally, his eight games completing 70-plus percent of his passes in 2014 were tied for the most in the NFL with Saints QB Drew Brees ... SINGLE-SEASON TOUCHDOWN PASSES: Tannehill's 27 touchdown passes in 2014

SINGLE-SEASON TOUCHDOWN PASSES: Tannehill's 27 touchdown passes in 2014 made him only the second Dolphins quarterback (along with Marino) to throw for as many as 27 touchdown passes in a season ... Tannehill's 27 touchdown passes in 2014 were sixth-most in Dolphins history and the most by a Dolphins player since Marino threw 30 in 1994:

MOST SINGL	E-SEAS(	ON TD F	PASSES IN DOLPH	HINS HIS	TORY
PLAYER	YEAR	TDS	PLAYER	YEAR	TDS
1. Dan Marino	1984	48	8. Dan Marino	1991	25
2. Dan Marino	1986	44	9. Dan Marino	1989	24
3. Dan Marino	1985	30	Dan Marino	1992	24
Dan Marino	1994	30	Dan Marino	1995	24
5. Dan Marino	1988	30	RYAN TANNEHILL	2013	24
6. RYAN TANNEHILL	2014	27	RYAN TANNEHILL	2015	24
7. Dan Marino	1987	26			

**TOUCHDOWN-INTERCEPTION RATIO:** In 2014, Tannehill threw 27 touchdown passes with 12 interceptions ... His touchdown-to-interception differential of plus-15 was third best in Dolphins history:

HIGHEST SEASON	N TOUCHDOWN	I-TO-INTERCEP	TION DIFFER	ENTIAL
PLAYER	YEAR	ATT.	CMP.	PCT.
1. Dan Marino	1984	48	17	+31
2. Dan Marino	1986	44	23	+21
3. RYAN TANNEHILL	2014	27	12	+15
4. Dan Marino	1983	20	6	+14
5 Dan Marino	1987	26	13	+13
Dan Marino	1994	30	17	+13

SINGLE-SEASON RUSHING: Tannehill's 311 yards rushing in 2014 is the second-highest single-season rushing total by a Dolphins quarterback in team history ... Tannehill has four of the top 10 quarterback single-season rushing totals:

MOST RUSHING	S YARDS IN	I A SEAS	ON BY A D	OLPHINS	QB
PLAYER	YEAR	ATT	YARDS	AVG	TD
1. Jay Fiedler	2001	73	321	4.4	4
2. RYAN TANNEHILL	2014	56	311	5.6	1
3. David Woodley	1981	63	272	4.3	4
4. Jay Fiedler	2000	54	267	4.9	1
5. RYAN TANNEHILL	2013	40	238	6.0	1
6. Bob Griese	1968	42	230	5.5	1
7. David Woodley	1980	55	214	3.9	3
8. RYAN TANNEHILL	2012	49	211	4.3	2
9. David Woodley	1982	36	207	5.8	2
10. RYAN TANNEHILL	2016	39	164	4.2	1

4,000 YARDS PASSING AND 300 YARDS RUSHING: In 2014, Tannehill (4,045 yards passing and 311 yards rushing) became just the eighth quarterback (ninth overall) in NFL history to throw for 4,000 or more yards and rush for 300 or more yards in a single season ... The other quarterbacks to accomplish this feat are San Francisco's Steve Young (twice; 4,023/407 in 1993 and 4,170/454 in 1998), Green Bay's Don Majkowski (4,318/358 in 1989), Jacksonville's Mark Brunell (4,367/396 in 1996); San Francisco's Jeff Garcia (4,278/414 in 2000), Minnesota's Daunte Culpepper (4,717/406 in 2004), Green Bay's Aaron Rodgers (4,434/316 in 2009); Carolina's Cam Newton (4,051/706 in 2011), Seattle's Russell Wilson (4,024/553 in 2015) and Jacksonville's Blake Bortles (4,428/310 in 2015) ...

2013 (Dolphins) - Started all 16 games ... Finished 355-of-588 (60.4 pct.) for 3,913 yards with 24 touchdowns and 17 interceptions for a 81.7 rating ... Added 40 rushes for 238 yards (6.0 avg.) and one TD ... Was 24-of-38 (63.2 pct.) for 272 yards with one touchdown and one interception for a rating of 82.3 at Cleveland (9/8) ... His touchdown came on a 34-yard scoring pass to Brian Hartline ... With Miami ahead 13-10 with 11:54 left in the fourth quarter, Tannehill led the Dolphins on a 10-play, 85-yard scoring drive to give the Dolphins a 20-10 lead in a game they would win 23-10 ... In that drive Tannehill was 6-of-7 for 78 yards ... Was 23-of-34 (67.6 pct.) for 319 yards with one touchdown and no interceptions for a rating of 107.4 at Indianapolis (9/15) ... It was Tannehill's first 300-yard passing game of the 2013 season and the second of his career ... Was 24-of-35 (68.6 pct.) for 236 yards with two touchdowns and one interception for a 94.5 rating at Atlanta (9/22) ... With the Dolphins trailing 23-20 with 4:46 left in the game, Tannehill led Miami on a 13-play, 75-yard touchdown drive, culminating with his touchdown pass to Dion Sims with 38 seconds left in the game to give the Dolphins a 27-23 win ... In that drive he was 9-of-12 for 69 yards and that touchdown ... Was 21-of-40 (52.5 pct.) for 307 yards with one touchdown and no interceptions for a rating of 86.1 vs. Baltimore (10/6) ... It was his third career 300-yard passing game ... In the game, he had three completions of 45 or more yards (45 yards to Charles Clay, 46 yards to Brandon Gibson and 49 yards to Mike Wallace) ... It was the first time in his career he had three completions of 45 or more yards in the same game ... Was 19-of-37 (51.4 pct.) for 194 yards with three touchdown passes and two interceptions for a rating of 71.2 vs. Buffalo (10/20) ... It was his first game of three-or-more touchdown passes of his career ... Was 20-of-28 (71.4 pct.) for 208 yards with no touchdowns or interceptions vs. Cincinnati (10/31) ... Had one rush for a 1-yard touchdown run ... His scoring run was the third touchdown run of his career ... With the Dolphins trailing 20-17 with 1:18 left in the fourth quarter and the ball on their own 24-yard line with one timeout, Tannehill went 5-of-7 for 57 yards to lead the Dolphins to the Bengals' 26-yard line where Caleb Sturgis kicked a 44-yard field goal to tie the game with 16 seconds left, a contest they went on to win 22-20 in overtime ... It was Tannehill's second fourth-quarter comeback of the 2013 season and the third of his career ... Was 28-of-42 (66.7 pct.) for 310 yards with one touchdown and one interception vs. Carolina (11/24) ... His touchdown came on a 53-yard scoring pass to Mike Wallace ... Also had a 57-yard completion to Wallace ... It was his third 300-yard passing game of the 2013 season and the fourth of his career ... Completed passes to 10 different receivers in the contest ... Also led the Dolphins in rushing with four carries for 36 yards (9.0 avg.) ... Was 28-of-43 (65.1 pct.) for 331 yards with two touchdowns and one interception for a rating of 94.2 at N.Y. Jets (12/1) ... Went over the 3,000 yards passing mark for the season in the contest ... Coupled with his 310 yards passing vs. Carolina (11/24), it marked the first time in his career he threw for 300 or more yards in consecutive games ... His touchdown passes came on 31 yards to Brian Hartline and 28 yards to Mike Wallace ... Was 20-of-33 (65.1 pct.) for 200 yards with three touchdowns and one

interception for a rating of 95.5 at Pittsburgh (12/8) ... His second touchdown pass to Clay came with 2:53 left in the game to allow the Dolphins to grab the lead from the Steelers 31-28 in a game Miami went on to win 34-28 ... With the Dolphins trailing 28-24 with 14:56 left in the fourth quarter, Tannehill went 5-of-8 for 40 yards and that touchdown pass to Clay to lead the Dolphins to the comeback win ... Also rushed for 56 yards on three carries (18.7 avg.), including a 48-yard run ... It was the longest run by a Dolphins QB in team history ... Was 25of-37 (67.6 pct.) for 312 yards with three touchdowns and no interceptions for a rating of 120.6 vs. New England (12/15) ... It was his fifth 300-yard passing game of the 2013 season and the sixth of his career ... It was his third game of three or more touchdown passes in 2013 ... Coupled with his three touchdown passes in his previous game (Dec. 8 at Pittsburgh) it marked the first time a Dolphins quarterback threw three or more touchdowns in consecutive games since 1994 when Dan Marino threw four touchdown passes at the N.Y. Jets on Nov. Ž7 (the fake spike play game) and then had three touchdown passes vs. Buffalo on Dec. 4 ... It was Tannehill's seventh game of two or more touchdown passes during the 2013 season ... His touchdown pass to Thigpen came with 1:15 left in the game to allow the Dolphins to overcome a 20-17 deficit to the Patriots and give them a 24-20 win ... With the Dolphins trailing 20-17 with 4:14 left in the game, Tannehill led the Dolphins on a nine-play, 60-yard drive culminating on that winning scoring pass to Thigpen with 1:15 left ... On that drive, Tannehill was 6-of-8 for 66 yards and one touchdown, including converting a fourth-and-5 on the Dolphins' 45-yard line with a 6-yard pass to Charles Clay to keep the drive alive ... It was Tannehill's fourth-quarter comeback of the season ...

QUARTERBACK RUSHING: Tannehill rushed for 56 yards on three carries, including a 48-yard run, at Pittsburgh (12/8) ... It was the longest run by a Dolphins quarterback in team history:

LONGEST RUNS BY DOLPHINS QUARTERBACK IN TEAM HISTORY						
PLAYER	DATE	OPPONENT	YARDS			
1. RYAN TANNEHILL	12/8/13	AT PITTSBURGH	48			
2. RYAN TANNEHILL	10/12/14	VS. GREEN BAY	40			
3. Pat White	11/8/09	at New England	33			
4. RYAN TANNEHILL	12/23/12	VS. BUFFALO	31			
5. Four times (Last: Ryan Tannehill at Jacksonville, 10/26/14)						
` '						

2012 (Dolphins) - Started all 16 games ... Finished 282-of-484 (58.3 pct.) for 3,294 yards with 12 touchdowns and 13 interceptions for a rating of 76.1 ... Added 49 carries for 211 yards (4.3 avq.) and two touchdowns ... Made his NFL debut in a start and was 20-of-36 (55.6 pct.) for 219 yards with no touchdowns and three interceptions at Houston (9/9) ... He became the first rookie quarterback in Dolphins history to start a season opener ... His first NFL completion came on his first career attempt, a 10-yard completion to Davone Bess on the second play from scrimmage in the game ... Was 18-of-30 (60.0 pct.) for 200 yards with one touchdown and no interceptions for a rating of 91.0 vs. Oakland (9/16) ... Also had three rushes for 14 yards (4.7 avg.) and one touchdown ... It was his first victory as an NFL starter ... Scored his first NFL rushing touchdown with a 2-yard run with 9:19 remaining in the first quarter ... Threw his first career NFL touchdown pass with a 14-yard pass to Anthony Fasano with 11:45 remaining in the fourth quarter ... Was 16-of-36 (44.4 pct.) for 196 yards with no touchdowns and one interception vs. N.Y. Jets (9/23) ... With the Jets leading 20-17 with 2:52 left in regulation, Tannehill drove the Dolphins to a game-tying field goal with 21 seconds left to send the game into overtime ... Was 26-of-41 (63.4 pct.) for 431 yards with one touchdown and two interceptions at Arizona (9/30) ... His touchdown came on an 80-yard scoring pass to Brian Hartline, which was tied for the fourth-longest completion in Dolphins history ... Tannehill's 26 completions were the most ever by a Dolphins rookie in team history, surpassing the previous mark of 25 completions by Dan Marino in his rookie season on Oct. 30, 1983 vs. the L.A. Rams ... His 431 passing yards is a Dolphins' single-game rookie record and is tied for the sixth-highest single-game passing yardage total in Dolphins history ... In addition, it was the third-highest single-game passing yardage total by a rookie in NFL history ... It was his first-career 400-yard and 300-yard passing game ... Was 21-of-29 (72.4 pct.) for 185 yards with two touchdowns and no interceptions for a rating of 112.0 vs. St. Louis (10/14) ... It was Tannehill's first career game of two or more touchdown passes ... Tannehill's quarterback rating of 112.0 marked the first time in his career he had a QB rating over 100.0 in a game ... Was 22-of-38 (57.9 pct.) for 290 yards with one touchdown and no interceptions for a rating of 90.9 at Indianapolis (11/4) ... His touchdown came on a 31-yard pass to Charles Clay ... Threw for 151 yards in the first half of the game when he had a passer rating of 132.4

(10-of-14 for 151 yards with one touchdown and no interceptions) ... Was 18-of-26 (69.2 pct.) for 253 yards with one touchdown and one interception for a rating of 97.1 vs. Seattle (11/25) ... His touchdown pass came on a 29-yard toss to Charles Clay with 5:13 left in the game to bring the Dolphins back from a 21-14 deficit to a 21-21 tie in a contest they went on to win 24-21 with Dan Carpenter's 43-yard field goal on the game's final play ... Tannehill began the fourth quarter with a 14-7 deficit and went 7-of-9 for 156 yards with one touchdown and no interceptions in that quarter, a rating of 155.8, to lead the Dolphins to their comeback win ... It was the first fourth-quarter comeback win of his NFL career ... With the Dolphins trailing 14-7 with 12:03 left in the game, he led the team on an 82-yard touchdown drive to tie the score at 14-14 ... With 7:54 left in the game and the Dolphins trailing 21-14, he led the team on an 80-yard touchdown drive to tie the score at 21-21 i... With 1:32 left in the game and the score tied at 21-21, he led the Dolphins on a 65-yard drive that culminated with Carpenter's gamewinning field goal ... Was 22-of-28 (78.6 pct.) for 220 yards with two touchdowns and no interceptions for a rating of 123.2 vs. Jacksonville (12/16) ... Tannehill's quarterback rating of 123.2 was the second-highest single-game quarterback rating by a Dolphins rookie quarterback, surpassed only by Dan Marino's 126.4 rating on Oct. 23, 1983 at Baltimore ... Was 13-of-25 (52.0 pct.) for 130 yards with two touchdowns and no interceptions for a rating of 93.8 vs. Buffalo (12/23) ... In the contest, he went over 3,000 yards passing for the season, becoming the first Dolphins' rookie quarterback to reach that plateau ... Was 20-of-35 (57.1 pct.) or 245 yards, no touchdowns and one interception at New England (12/30) ... With his start in that game he became the Dolphins' first rookie quarterback to start all of the team's games in his initial season ...

ALL-TIME NFL SINGLE-GAME ROOKIE PASSING LEADERS: Tannehill's 431 yards at Arizona (9/30) are the third-most yards passing by a rookie in NFL history, behind fellow rookie quarterbacks Andrew Luck (Indianapolis), who had 433 yards passing on Nov. 4, 2012 vs. Miami and Cam Newton (Carolina), who had 432 yards passing on Sept. 18, 2011 vs. Green Bay:

MOST SINGLE-GAME PASSING YARDS BY ROOKIE NFL QUARTERBACKS						
PLAYER	TEAM	DATE, OPPONENT	YARDS			
1. Andrew Luck	Indianapolis	11/4/12 vs. Miami	433			
2. Cam Newton	Carolina	9/18/11 vs. Green Bay	432			
3. RYAN TANNEHILL	MIAMI	9/30/12 AT ARIZONA	431			
4. Cam Newton	Carolina	9/11/11 at Arizona	422			
Matthew Stafford	Detroit	11/22/09 vs. Cleveland	422			

400-YARD GAMES: Tannehill had one 400-yard passing game (431 yards at Arizona (9/30)) ... It was the most yards passing in a single game by a rookie in Dolphins history, breaking the former record of 322 yards, set by Dan Marino as a rookie on Oct. 9, 1983 vs. the Buffalo Bills ... He became only the sixth quarterback in Dolphins history to throw for 400 or more yards in a game (Dan Marino – 15 times; Tannehill, Chad Henne, Joey Harrington, David Woodley and Don Strock – once each) ... In addition, his 431 yards is tied for the sixth-highest single-game total in Dolphins history:

MOST SINGLE-GAME PASSING YARDS IN DOLPHINS HISTORY							
PLAYER	OPP., DATE	ATT.	COMP.	YARDS			
1. Dan Marino	vs. NYJ, 10/23/88	60	35	521			
2. Dan Marino	vs. NE, 9/4/94	42	23	473			
3. Dan Marino	vs. L.A. Rams, 12/2/84	57	35	470			
4. Dan Marino	at Cin., 10/1/95	48	33	450			
5. Dan Marino	at NYJ, 9/21/86	50	30	448			
6. RYAN TANNEHILL	AT ARI., 9/30/12	41	26	431			
Dan Marino	at Min., 9/25/94	54	29	431			

ROOKIE SEASON RECORDS: Tannehill set Dolphins rookie single-season passing records with 484 attempts, 282 completions and 3,294 passing yards ... On Nov. 25, 2012 vs. Seattle, he broke Dan Marino's rookie mark of 2,210 yards passing which he had set in 1983:In addition, Tannehill's completion percentage of 58.3 percent is the second highest by a Dolphins rookie quarterback (behind Marino's 58.4 percent in 1983) ... His quarterback rating of 76.1 is also the second highest rating by a Dolphins rookie quarterback, surpassed only by Marino's 96.0 rating in 1983:

ALL-TIME DOLPHINS ROOKIE SEASON PASSING LEADERS										
PASS	5 СОМР	LETION	IS PASS	ATTEMPT	rs	PASSING YARDS				
PLAYER	YEAR	CMP.	PLAYER	YEAR	ATT.	PLAYER	YEAR	YDS		
R. TANNEHILL	2012	282	R. TANNEHILL	2012	484	R. TANNEHILL	2012	3,294		
D. Woodley	1980	176	B. Griese	1967	331	D. Marino	1983	2,210		
D. Marino	1983	173	D. Woodley	1980	327	B. Griese	1967	2,005		
B. Griese	1967	166	D. Marino	1983	296	D. Woodley	1980	1,850		

In addition, Tannehill's completion percentage of 58.3 percent is the second highest by a Dolphins rookie quarterback (behind Marino's 58.4 percent in 1983) ... His quarterback rating of 76.1 is also the second highest rating by a Dolphins rookie quarterback, surpassed only by Marino's 96.0 rating in 1983 ...

**COMPLETION PERCENTAGE LEADERS:** Tannehill's completion percentage of 78.6 was the second-highest single-game completion percentage by a Dolphins rookie quarterback in team history:

#### SINGLE-GAME COMPLETION PERCENTAGE, ROOKIE QUARTERBACK, DOLPHINS HISTORY (Minimum 12 Completions) **PLAYER** OPP., DATE ATT. COMP. PCT. Bob Griese vs. NYJ, 10/22/67 21 17 81.0 VS. JAX., 12/16/12 2. RYAN TANNEHILL 28 78.6 3. RYAN TANNEHILL VS. STL, 10/14/12 29 21 72.4 4. David Woodlev vs. SF, 11/16/80 72.0 5. Dan Marino vs. Bal., 11/20/83 21 14 66.7 6. Dan Marino vs. L.A. Rams, 10/30/83 25 38 65.8

OCTOBER: In Miami's three games in the month of October, Tannehill went 40-of-60 (66.7 percent) for 426 yards with two touchdowns and no interceptions for a rating of 98.3 and the Dolphins went 3-0 in those contests ... He became the first rookie quarterback in Dolphins history not to throw an interception in any single month (minimum three games played).

### COLLEGE

Four-year letterman (2008-11) at Texas A&M ... Played in 50 games with 25 starts (six at receiver and 19 at quarterback) ... Saw double duty as both a quarterback and receiver in five games ... Finished with career passing totals of 484 completions of 774 attempts (62.5 pct.) for 5,450 passing yards with 42 touchdown passes and 21 interceptions ... Added 112 receptions for 1,596 receiving yards (14.3 avg.) and 10 touchdowns as a receiver ... Was a three-time first-team Academic All-Big 12 Conference ... Started all 13 games as a senior at quarterback in 2011 ... Completed 327-of-531 passes (61.6 pct.) for 3,744 yards with 29 touchdown passes and 15 interceptions ... Threw for more than 300 yards seven times, including one 400-yard effort ... Earned honorable mention All-American honors ... Was a finalist for the Johnny Unitas Golden Arm Award and a semi-finalist for the Davey O'Brien Award ... Named as a finalist for the 2011 William V. Campbell Trophy, which is given annually to the best scholar-athlete in the nation ... Played in all 13 games as a junior in 2010 ... Had six starts at quarterback ... Saw action at receiver for first seven games of season ... Recorded 11 receptions for 143 yards (13.0 avg.) and one touchdown ... Took over starting quarterback duties for the final six contests, guiding the team to a 5-1 record ... Completed 152-of-234 attempts (65.0 pct.) for 1,638 yards, 13 touchdowns and six interceptions ... Also gained 76 rushing yards on 51 carries (1.5 avg.) and one touchdown ... Named to the ESPN Academic All-District team and the Academic All-Big Twelve squad ... Threw for 449 yards on 36-of-50 passing against Texas Tech (10/30) in his first-career start at quarterback ... Played in 13 games at receiver as a sophomore in 2009 ... Named as an honorable mention All-Big 12 selection ... Recorded 46 receptions for 609 yards (13.2 avg.) and four touchdowns ... In all, 36 of his 46 catches (78.2 percent) were good for a first down or a touchdown ... Also completed four of eight passes (50.0 pct. ) for 60 yards ... Played in 11 games with six starts as a redshirt freshman ... Voted school's offensive MVP by his teammates ... Earned

honorable-mention Freshman All-American accolades from College Football News ... Was also honored as a first-team Academic All Big 12 Conference pick ... Started the season battling for the starting quarterback spot but switched to receiver after fall camp ... Set school's freshman records with 55 receptions for 844 yards (15.3-avg.) and five touchdowns ... Had 15 catches of 20-plus yards ... Of his 55 receptions, 35 resulted in a first down ... Caught 12 passes for 210 yards and a touchdown vs. Kansas State (10/11) ... Redshirted as a freshman in 2007 ... Earned B.S. in biology in May 2011.

### **PERSONAL**

Attended Big Spring (Texas) High School ... Saw action at defensive back, punter, receiver and quarterback ... Led the school to the playoffs as a junior and senior, as he threw for 1,258 yards, ran for 617 more and added 62 yards on three catches (20.7 avg.) ... Also handled punting chores, recording a 39.2 yard average, including a career-long 84-yarder ... Also lettered in basketball, baseball, golf and track and field ... Ryan and his wife, Lauren, founded Tannehill's A.C.E.S. (Achieving Community Education Success) program that consisted of 17 sophomores from American Senior High School in Hialeah, Florida, and focused on rewarding the participating students who strive for good grades and took on an active role in their community ... The Tannehills spent time with the group by hosting monthly events which reward the students with fun and also took them out into the community to give back ... The students graduated in June 2016 ... Participated in the Miami Dolphins "All-Community Team" program under the group name "Tannehill's A.C.E.S" ... As part of the program, he purchased tickets, food vouchers, T- shirts and parking to each of the Dolphins' regular season home games and donated them to a charitable organization ... Has hosted the Citi Ryan Tannehill Football ProCamp ... His father, Tim, played football at Texas Tech from 1985-87 ... Lists "Breaking Bad" as his favorite television show ... Enjoys fishing and playing golf in his spare time ... Worked with local schools in Dolphins' Dave & Buster's, kite flying and gokarting events ... Participated in the Miami Dolphins Foundation's Fins Weekend events ... Donated time and money to the team's annual holiday meal and toy giveaways ... Actively participated in the 2017 DCC VII in February ... Also participated in the 2017 Miami Dolphins Business Combine ... Plans to attend medical school with the career goal of becoming an orthopedic surgeon ... Full name is Ryan Timothy Tannehill ... Married to wife, Lauren ... The couple has a son, Steel ... Last name is pronounced TAN-uh-hill ... Born July 27, 1988 in Lubbock, Texas.

RYA	N TAN	INEHILI	<u>'S N</u>	JFL F	REGU	LAR	SEAS	ON	PAS	SIN	G S	TAT	ISTI	CS
								YDS					YDS	
YEAR	TEAM	GP	GS	ATT.	CMP.	PCT.	YDS	ATT.	TD	INT.	LG	SK	LST	RATE
2012	Miami	16	16	484	282	58.3	3,294	6.8	12	13	80t	35	234	76.1
2013	Miami	16	16	588	355	60.4	3,913	6.7	24	17	67	58	399	81.7
2014	Miami	16	16	590	392	66.4	4,045	6.9	27	12	50	46	337	92.8
2015	Miami	16	16	586	363	61.9	4,208	7.2	24	12	54t	45	420	88.7
2016	Miami	13	13	389	261	67.1	2,995	7.7	19	12	74t	29	216	93.5
NFL TO	OTALS	77	77	2,637	1,653	62.7	18,455	7.0	106	66	80t	213	1,606	86.5

Career Regular Season Record As A Starter: 7-9 in 2012; 8-8 in 2013; 8-8 in 2014; 6-10 in 2015; 8-5 in 2016 for a total of 37-40.

RYAI	N TAN	NEHILĽS NFL	REGUL	AR SEASON	<b>RUSHING STATIS</b>	TICS
YEAR	TEAM	NO.	YDS.	AVG.	LG	TD
2012	Miami	49	211	4.3	31	2
2013	Miami	40	238	6.0	48	1
2014	Miami	56	311	5.6	40	1
2015	Miami	32	141	4.4	28	1
2016	Miami	39	164	4.2	18	1
NFL TO	OTALS	216	1,065	4.9	48	6

### **ADDITIONAL STATISTICS**

**Receiving:** 1 for -4 yards in 2014, 1 for 9 yards in 2015 for total of 2 for 5 yards. **Miscellaneous Tackles:**: 1 in 2012, 2 in 2013, 3 in 2014, 4 in 2015 for total of 10.

### SINGLE-GAME HIGHS

**Pass Attempts:** 58 at N.Y. Jets, 11/29/15

49 at Buffalo, 9/14/14

49 vs. Buffalo, 9/27/15

47 at New England, 12/14/14 47 vs. Minnesota, 12/21/14

Pass Completions: 35 vs. Minnesota, 12/21/14

33 at N.Y. Jets, 11/29/15

32 at New England, 9/18/16

31 at Buffalo, 9/14/14

30 at Jacksonville, 9/20/15

Yards Passing: 431 at Arizona, 9/30/12

396 vs. Minnesota, 12/21/14387 at New England, 9/18/16

359 at Jacksonville, 9/20/15

351 at N.Y. Jets. 11/29/15

TD Passes: 4 vs. Minnesota, 12/21/14 4 vs. Houston, 10/25/15

3 9 times (last: vs. Arizona, 12/11/16)

Long Passes: 80t at Arizona, 9/30/12

74t at Cincinnati, 9/29/16 71 vs. Arizona, 12/11/16

67 at Indianapolis, 9/15/13 66t vs. Buffalo, 10/23/16

Completion Percentage: 94.7 vs. Houston, 10/25/15 (18 of 19)

78.6 vs. Jacksonville, 12/16/12 (22 of 28)

78.1 at Chicago, 10/19/14 (25 of 32) 76.5 vs. Buffalo, 11/13/14 (26 of 34)

75.9 at Tennessee, 10/18/15 (22 of 29)

Passer Rating: 158.3 vs. Houston, 10/25/15

130.6 at San Diego, 11/13/16 130.6 vs. San Francisco, 11/27/16

125.6 vs. San Diego, 11/2/14 124.0 vs. Arizona, 12/11/16

Rush Attempts: 8 vs. Jacksonville, 12/16/12

6 6 times (last: vs. San Francisco, 11/27/16)

Rushing Yards: 56 at Pittsburgh, 12/8/13

52 vs. Jacksonville, 12/16/1249 vs. Green Bay, 10/12/1448 at New Orleans, 9/30/13

48 at Chicago, 10/19/14 48 at Jacksonville, 10/26/14

Long Run: 48 at Pittsburgh, 12/8/13

40 vs. Green Bay, 10/12/14 31 vs. Buffalo, 12/23/12 30 vs. Jacksonville, 12/16/12 30 at Chicago, 10/19/14

30 at Jacksonville, 10/26/14

**Rushing TDs:**1 vs. Oakland, 9/16/12
1 vs. New England, 10/2/12

1 vs. Cincinnati, 10/31/13 1 at Denver, 11/23/14 1 at San Diego, 12/20/15

1 at Seattle, 9/11/16

# **300-YARD PASSING GAMES (16)**

DATE	OPPONENT	ATT	CMP	PCT	YDS	TD	INT	LG	RATE
9/30/12	at Arizona	41	26	63.4	431	1	2	80t	86.5
9/15/13	at Indianapolis	34	23	67.6	319	1	0	67	107.4
10/6/13	vs. Baltimore	40	21	52.5	307	1	0	49	86.1
11/24/13	vs. Carolina	42	28	66.7	310	1	1	57	86.4
12/1/13	at N.Y. Jets	43	28	65.1	331	2	1	31t	94.2
12/15/13	vs. New England	37	25	67.6	312	3	0	39t	120.6
12/14/14	at New England	47	29	61.7	346	1	2	50	73.5
12/21/14	vs. Minnesota	47	35	74.5	396	4	1	41	118.8
9/20/15	at Jacksonville	44	30	68.2	359	2	0	48	108.0
10/29/15	at New England	44	28	63.6	300	0	2	29	64.6
11/8/15	at Buffalo	35	26	74.3	307	0	0	46	100.5
11/29/15	at N.Y. Jets	58	33	56.9	351	3	1	40	84.8
12/27/16	vs. Indianapolis	38	26	68.4	329	0	1	49	84.2
1/3/16	vs. New England	38	25	65.8	350	2	0	46	112.8
9/16/16	at New England	45	32	71.1	387	2	2	33	93.5
9/25/16	vs. Cleveland	39	25	64.1	319	3	2	42t	93.9

# **2012 GAME-BY-GAME STATISTICS**

					P/	ASSIN	١G					RUSH	IING	i		
DATE	OPPONENT	P/S	ATT	CMP	YDS	PCT	TD	INT	LG	TKLD	ATT	YDS	LG	TD	W/L	SCORE
9/9	at Houston	1/1	36	20	219	55.6	0	3	34	2/20	3	-4	0	0	L	10-30
9/16	OAKLAND	1/1	30	18	200	60.0	1	0	25	1/11	3	14	13	1	W	35-13
9/23	N.Y. JETS	1/1	36	16	196	44.4	0	1	41	0/0	3	3	5	0	L	20-23*
9/30	at Arizona	1/1	41	26	431	63.4	1	2	80t	4/37	1	0	0	0	L	21-24*
10/7	at Cincinnati	1/1	26	17	223	65.4	0	0	30	2/12	4	-4	-1	0	W	17-13
10/14	ST. LOUIS	1/1	29	21	185	72.4	2	0	29t	3/29	4	16	10	0	W	17-14
10/28	at N.Y. Jets	1/1	5	2	18	40.0	0	0	12	1/9	0	0	-	0	W	30-9
11/4	at Indianapolis	1/1	38	22	290	57.9	1	0	35	2/9	1	-1	-1	0	L	20-23
11/11	TENNESSEE	1/1	39	23	217	59.0	0	3	17	1/8	1	-1	-1	0	L	3-37
11/15	at Buffalo	1/1	28	14	141	50.0	1	2	19	3/17	1	7	7	0	L	14-19
11/25	SEATTLE	1/1	26	18	253	69.2	1	1	39	1/7	4	33	19	0	W	24-21
12/2	NEW ENGLAND	D1/1	29	13	186	44.8	0	0	28	3/10	5	19	9	1	L	16-23
12/9	at San Francisco	1/1	33	17	150	51.5	1	0	28	2/17	3	25	20	0	L	13-27
12/16	JACKSONVILLE	1/1	28	22	220	78.6	2	0	37	1/11	8	52	30	0	W	24-3
12/23	BUFFALO	1/1	25	13	130	52.0	2	0	30	2/11	6	44	31	0	W	24-10
12/30	at New England	1/1	35	20	235	57.1	0	1	22	7/26	2	8	8	0	L	0-28
2012 1	OTALS	16-16	484	282	3294	58.3	12	13	80t	35/234	49	211	31	2		

# 2013 GAME-BY-GAME STATISTICS

				PASSING					RUSHING							
DATE	OPPONENT	P/S	ATT	CMP	YDS	PCT	TD	INT	LG	TKLD	ATT	YDS	LG	TD	W/L	SCORE
9/8	at Cleveland	1/1	38	24	272	63.2	1	1	34t	4/17	5	3	3	0	W	23-10
9/15	at Indianapolis	1/1	34	23	319	67.6	1	0	67	5/22	4	1	2	0	W	24-20
9/22	ATLANTA	1/1	35	24	236	68.6	2	1	21	5/41	2	7	8	0	W	27-23
9/30	at New Orleans	1/1	35	22	249	62.9	1	3	50	4/33	4	48	26	0	L	17-38
10/6	BALTIMORE	1/1	40	21	307	52.5	1	0	49	6/35	2	6	6	0	L	23-26
10/20	BUFFALO	1/1	37	19	194	51.4	3	2	46	2/21	3	5	3	0	L	21-23
10/27	at New England	1/1	42	22	192	52.4	2	2	25	6/47	1	12	12	0	L	17-27
10/31	CINCINNATI	1/1	28	20	208	71.4	0	0	40	3/20	1	1	1t	1	W	22-20*
11/11	at Tampa Bay	1/1	42	27	229	64.3	2	1	19t	2/18	1	2	2	0	L	19-22
11/17	SAN DIEGO	1/1	35	22	268	62.9	1	1	39t	4/29	4	21	10	0	W	20-16
11/24	CAROLINA	1/1	42	28	310	66.7	1	1	57	3/30	4	36	19	0	L	16-20
12/1	at N.Y. Jets	1/1	43	28	331	65.1	2	1	31t	1/3	3	22	18	0	W	23-3
12/8	at Pittsburgh	1/1	33	20	200	60.6	3	1	40	2/14	3	56	48	0	W	34-28
12/15	NEW ENGLAN	01/1	37	25	312	67.6	3	0	39t	4/23	1	-1	-1	0	W	24-20
12/22	at Buffalo	1/1	27	10	82	37.0	0	0	13	7/46	0	0	-	0	L	0-19
12/29	N.Y. JETS	1/1	40	20	204	50.0	1	3	25	0/0	2	19	20	0	L	7-20
2013 1	OTALS	16/16	588	355	3913	60.4	24	17	67	58/399	40	238	48	1		

# 2014 GAME-BY-GAME STATISTICS

					PA	ASSIN	١G					RUSH	IING	i		
DATE	OPPONENT	P/S	ATT	CMP	YDS	PCT	TD	INT	LG	TKLD	ATT	YDS	LG	TD	W/L	SCORE
9/7	NEW ENGLAN	ID1/1	32	18	178	56.3	2	1	24	1/9	3	-2	0	0	W	33-20
9/14	at Buffalo	1/1	49	31	241	63.3	1	1	18	4/31	4	11	6	0	L	10-29
9/21	KANSAS CITY	1/1	43	21	205	48.8	1	0	30	4/14	1	9	9	0	L	15-34
9/28	at Oakland	1/1	31	23	278	74.2	2	1	35	0/0	5	35	18	0	W	38-14
10/12	<b>GREEN BAY</b>	1/1	31	20	244	64.5	2	2	25	1/7	3	49	40	0	L	24-27
10/19	at Chicago	1/1	32	25	277	78.1	2	0	26	4/21	6	48	30	0	W	27-14
10/26	at Jacksonville	1/1	29	16	196	55.2	1	1	50	3/18	5	48	30	0	W	27-13
11/2	SAN DIEGO	1/1	34	24	288	70.6	3	0	38	0/0	4	47	22	0	W	37-0
11/9	at Detroit	1/1	38	27	201	71.1	1	1	20	3/29	2	0	3	0	L	16-20
11/13	BUFFALO	1/1	34	26	240	76.5	2	0	32	5/35	4	16	15	0	W	22-9
11/23	at Denver	1/1	36	26	228	72.2	3	1	21	1/12	4	15	8	1	L	36-39
12/1	at N.Y. Jets	1/1	35	25	235	71.4	0	1	25	2/18	4	13	10	0	W	16-13
12/7	BALTIMORE	1/1	33	23	227	69.7	1	0	27	6/41	2	6	7	0	L	13-28
12/14	at New Englan	id 1/1	47	29	346	61.7	1	2	50	4/38	3	21	15	0	L	13-41
12/21	MINNESOTA	1/1	47	35	396	74.5	4	1	41	1/13	6	-5	5	0	W	37-35
12/28	N.Y. JETS	1/1	39	23	259	59.0	1	0	33	7/51	0	0	-	0	L	24-37
2014 1	TOTALS	16/16	590	392	4045	66.4	27	12	50	46/337	56	311	40	1		

# **2015 GAME-BY-GAME STATISTICS**

					PA	ASSIN	١G					RUSH	ING	i		
DATE	OPPONENT	P/S	ATT	CMP	YDS	PCT	TD	INT	LG	TKLD	ATT	YDS	LG	TD	W/L	SCORE
9/13	at Washington	1/1	34	22	226	64.7	1	0	27	3/44	3	7	5	0	W	17-10
9/20	at Jacksonville	1/1	44	30	359	68.2	2	0	48	2/15	3	17	9	0	L	20-23
9/27	BUFFALO	1/1	49	26	297	53.1	2	3	46t	2/8	1	-1	-1	0	L	14-41
10/4	N.Y. JETS	1/1	44	19	198	43.2	2	2	42	3/31	1	4	4	0	L	14-27
10/18	at Tennessee	1/1	29	22	266	75.9	2	2	38	2/12	2	14	10	0	W	38-10
10/25	HOUSTON	1/1	19	18	282	94.7	4	0	54t	4/41	1	3	3	0	W	44-26
10/29	at New England	1/1	44	28	300	63.6	0	2	29	5/45	2	-1	0	0	L	7-36
11/8	at Buffalo	1/1	35	26	307	74.3	0	0	46	2/27	2	3	3	0	L	17-33
11/15	at Philadelphia	1/1	36	21	217	58.3	2	0	43	4/27	2	-2	-1	0	W	20-19
11/22	DALLAS	1/1	24	13	188	54.2	2	1	47	3/48	3	13	7	0	L	14-24
11/29	at N.Y. Jets	1/1	58	33	351	56.9	3	1	40	3/30	0	0	-	0	L	20-38
12/6	BALTIMORE	1/1	19	9	86	47.4	1	0	38t	1/4	1	11	11	0	W	15-13
12/14	N.Y. GIANTS	1/1	41	25	236	61.0	1	0	47t	1/1	4	24	12	0	L	24-31
12/20	at San Diego	1/1	34	20	216	58.8	0	0	35	3/29	3	4	2	1	L	14-30
12/27	INDIANAPOLIS	1/1	38	26	329	68.4	0	1	49	6/50	1	28	28	0	L	12-18
1/3/16	NEW ENGLAND	01/1	38	25	350	65.8	2	0	46	1/8	3	17	19	0	W	20-10
2015 T	OTALS 1	6/16	586	3634	1,208	61.9	24	12	54t	45/420	32	141	28	1		

# 2016 GAME-BY-GAME STATISTICS

	PASSING											RUSH	IING	i		
DATE	OPPONENT	P/S	ATT	CMP	YDS	PCT	TD	INT	LG	TKLD	ATT	YDS	LG	TD	W/L	SCORE
9/11	at Seattle	1/1	29	16	186	55.2	0	0	50	5/36	5	17	11	1	L	10-12
9/18	at New Englan	d 1/1	45	32	387	71.1	2	2	33	0/0	6	35	17	0	L	24-31
9/25	CLEVELAND	1/1	39	25	319	64.1	3	2	42t	1/8	1	2	2	0	W	30-24*
9/29	at Cincinnati	1/1	25	15	189	60.0	1	1	74t	5/29	0	0	-	0	L	7-22
10/9	TENNESSEE	1/1	18	12	191	66.7	0	2	58	6/42	0	0	-	0	L	17-30
10/16	PITTSBURGH	1/1	32	24	252	75.0	0	0	53	0/0	2	3	4	0	W	30-15
10/23	BUFFALO	1/1	25	15	204	60.0	1	0	66t	1/6	6	21	13	0	W	28-25
11/6	N.Y. JETS	1/1	28	17	149	60.7	1	0	24	1/12	2	-3	-1	0	W	27-23
11/13	at San Diego	1/1	24	17	240	70.8	2	0	56	1/9	3	16	18	0	W	31-24
11/20	at Los Angeles	1/1	34	24	172	70.6	2	1	15	4/30	2	19	10	0	W	14-10
11/27	S. FRANCISCO	1/1	30	20	285	66.7	3	0	46	2/22	6	34	17	0	W	31-24
12/4	at Baltimore	1/1	40	29	226	72.5	1	3	26	2/11	1	0	0	0	L	6-38
12/11	ARIZONA	1/1	20	15	195	75.0	3	1	71	1/11	5	20	12	0	W	26-23
12/17	at N.Y. Jets				NACT	IVE										
12/24	at Buffalo			- 1	NACT	IVE										
1/1/17	NEW ENGLAN	D			NACT	IVE										
1/8/17	at Pittsburgh			- 1	NACT	IVE										
2016 T	TOTALS	13/13	389	2612	2,995	67.1	19	12	74t	29/216	39	164	18	1		

<sup>\*</sup> Overtime

<sup>#</sup> Playoff game



# 89 // TE JULIUS THOMAS

HT: 6-5 // WT: 262 // BORN: 6/27/88 // COLLEGE: PORTLAND STATE '11 ACQUIRED: T, 2017 (JAX.) // NFL: SEVENTH SEASON // DOLPHINS: FIRST SEASON

# **PRO CAREER**

CAREER PRO BOWL SELECTIONS: 2 (2013-14).

**CAREER TRANSACTIONS:** Acquired by the Dolphins in a trade from Jacksonville on March 9, 2017 ... Signed by Jacksonville as an unrestricted free agent from Denver on March 11, 2015 ... Originally a fourth-round selection (129th overall) by Denver in the 2011 NFL draft.

**2016** (Jaguars) - Played in nine games with six starts ... Inactive for three games ... Missed the final four games of the season after he was placed on injured reserve on Dec. 10 ... Recorded 30 receptions for 281 yards (9.4 avg.) and four touchdowns ... Added two miscellaneous tackles ... Totaled five receptions for 64 yards (12.8 avg.) and one touchdown in the season opener vs. Green Bay (9/11) ... His 22-yard touchdown in the second quarter gave Jacksonville a 17-14 lead ... Four of his five receptions were for first downs ... Posted four receptions for 71 yards (17.8 avg.) at San Diego (9/18) ... Recorded three receptions for 20 yards (6.7 avg.) and one touchdown vs. Oakland (10/23) ... Caught three passes for 28 yards (9.3 avg.) and one touchdown at Tennessee ... Totaled a season-high six receptions for 24 yards (4.0 avg.) and one touchdown vs. Houston ...

AMONG NFL TIGHT END TOUCHDOWN LEADERS: Thomas' 33 touchdown receptions since 2013 rank No. 2 in the NFL during the past four seasons:

NFL TIGHT E	ND TOUCHDOWN REC	CEPTION I	EADERS (201	3-16)
PLAYER	TEAM(S)	REC.	YARDS	TDs
1. Jimmy Graham	New Orleans/Seattle	284	3,632	34
2. JULIUS THOMAS	DENVER/JACKSONVILLE	184	2,013	33
3. Rob Gronkowski	New England	218	3,432	30
4. Antonio Gates	San Diego	255	2,871	28
5. Delanie Walker	Tennessee	282	3,349	23

2015 (Jaguars) - Played in 12 games with 10 starts ... Inactive for four games ... Recorded 46 receptions for 455 yards (9.9 avg.) and five touchdowns ... Made his Jaguars debut with two receptions for 20 yards (10.0 avg.) at Tampa Bay (10/11) ... Totaled seven receptions for 78 yards (11.1 avg.) and one touchdown vs. Houston ... Posted five receptions for 28 yards (5.6 avg.) and one touchdown vs. Tennessee (11/19) ... Caught a 5-yard touchdown pass from QB Blake Bortles with 3:30 remaining to give Jacksonville a 16-13 lead and the eventual win ... Recorded season highs with nine receptions for 116 yards (12.9 avg.) and one touchdown vs. San Diego (11/29) ... Totaled five receptions for 54 yards (10.8 avg.) and one touchdown vs. Indianapolis (12/13) ... Hauled in a 3-yard touchdown pass from QB Blake Bortles in the fourth quarter ... CONSECUTIVE GAMES WITH A TOUCHDOWN: Thomas caught a touchdown in four

CONSECUTIVE GAMES WITH A TOUCHDOWN: Thomas caught a touchdown in four straight games between Nov. 19 and Dec. 13, the longest streak by a Jaguars tight end since Marcedes Lewis from Dec. 1, 2013 - Dec. 22, 2013.

2014 (Broncos) - Played in 13 games with nine starts ... Inactive for two games ... Did not play one contest ... Recorded 43 receptions for 489 yards (11.4 avg.) and 12 touchdowns ... Tied his own team record of 12 receiving touchdowns by a tight end ... Became the first tight end in NFL

history to record 12 touchdown receptions in back-to-back seasons ... Added three miscellaneous tackles ... Totaled a season-high seven receptions for 104 yards (14.9 avg.) and three touchdowns vs. Indianapolis (9/7) ... All three of his touchdown receptions came in the second quarter ... It was just the ninth time (and third by Thomas) in team history that a tight end totaled 100 yards and multiple touchdowns in a game ... Posted six receptions for 66 yards (11.0 avg.) and two touchdowns vs. Arizona (10/5) ... Caught QB Peyton Manning's 500th career touchdown pass in the first quarter ... Broke the franchise record set last year for most touchdown catches (7) through the team's first four games of a season ... Recorded four receptions for 51 yards (12.8 avg.) and two touchdowns at N.Y. Jets (10/12) ... It was his eighth and ninth touchdown receptions of the season, tying for the most in NFL history by a tight end through the first five games ... Marked his third game with multiple touchdowns to set a single-season team record by a tight end ... Totaled two receptions for 33 yards (16.5 avg.) and one touchdown at New England (11/2) ... The score marked just the 15th time in league history a player reached double-digit receiving touchdown totals in just eight games ... Became the third player in team history to post back-to-back seasons with at least 10 touchdown receptions ... Caught six passes for 63 yards (10.5 avg.) and two touchdowns ... Hauled in his 100th career reception during the game ... Tied the NFL record with 12 receiving touchdowns through nine games ...

POSTSEASON: Recorded six receptions for 53 yards (8.8 avg.) in the AFC Divisional

round game vs. Indianapolis (1/11/15) ...

PRO BOWL: Thomas was named to the 2014 Pro Bowl but did not participate due to injury ... It was his second consecutive Pro Bowl selection ...

**HONORS:** Earned AFC Offensive Player of the Week honors after he led the team with seven receptions for 104 yards (14.9 avg.) and three touchdowns in the season opener vs. Indianapolis (9/7) ... Named NFLPA's Community MVP for the week of Oct. 10 for his impact through his foundation Reading Equates to Success ...

**BRONCOS ALL-TIME TIGHT END TOUCHDOWN RECEPTION LEADERS:** Thomas ranks No. 3 among tight ends in Broncos history with 24 touchdown receptions during his four seasons (2011-14) there:

MOST TD RECE	PTIONS BY A TI	GHT END IN B	RONCOS HIS	TORY
PLAYER	YEARS	REC.	YARDS	TDs
1. Shannon Sharpe	1990-2003	675	8,439	55
2. Riley Odoms	1972-83	396	5,755	41
3. JULIUS THOMAS	2011-14	109	1,282	24
4. Dwayne Carswell	1994-2005	192	1,707	15
5. Tony Scheffler	2006-09	138	1,896	14

BRONCOS ALL-TIME TIGHT END SINGLE-SEASON TOUCHDOWN RECEPTION LEADERS: Thomas posted 12 receiving touchdowns in consecutive seasons (2013-14), the first time that had ever been done by a Broncos tight end ... His 12 touchdown seasons are tops in team history among tight ends:

MOST SINGLE-	MOST SINGLE-SEASON TD RECEPTIONS IN BRONCOS HISTORY (TIGHT ENDS)												
PLAYER	YEAR	REC.	YARDS	TDs									
1. JULIUS THOMAS	2014	43	489	12									
JULIUS THOMAS	2013	65	788	12									
3. Shannon Sharpe	1996	80	1,062	10									
Shannon Sharpe	1998	64	768	10									
5. Shannon Sharpe	1993	81	995	9									

AMONG NFL TIGHT END TOUCHDOWN LEADERS: Thomas' 12 receiving touchdowns tied for the NFL lead among tight ends in 2014:

NFL TIGHT EN	ID TOUCHDOWN	RECEPTION	LEADERS IN 2	2014
PLAYER	TEAM	REC.	YARDS	TDs
1. JULIUS THOMAS	DENVER	43	489	12
Rob Gronkowski	New England	82	1,124	12
Antonio Gates	San Diego	69	821	12
4. Jimmy Graham	New Orleans	85	889	10
5. Dwayne Allen	Indianapolis	29	395	8
Coby Fleener	Indianapolis	51	774	8

2013 (Broncos) - Started 14 games ... Inactive for two contests ... Recorded 65 receptions for 788 yards (12.1 avg.) and 12 touchdowns ... His 12 touchdown receptions were tied for fifth in the NFL, third among tight ends and established a franchise record for tight ends ... Totaled five receptions for 110 yards (22.0 avg.) and two touchdowns in the season opener vs. Baltimore (9/5) ... His 110 receiving yards were the most by a Broncos tight end since Shannon Sharpe had 214 yards in a game in 2002 ... Caught three passes for 37 yards (12.3 avg.) and one touchdown vs. Oakland (9/23) ... Joined teammate WR Wes Welker and Saints TE Jimmy Graham as the only players in the NFL to catch touchdown passes in each of the first three games of the 2014 season ... Posted season highs with nine receptions for 122 yards (13.6 avg.) and two touchdowns at Dallas (10/6) ... Recorded three receptions for 96 yards (32.0 avg.) and one touchdown at San Diego (11/10) ... Scored on a 74-yard touchdown pass from QB Peyton Manning in the first quarter ... It was the second-longest touchdown reception by a tight end in team history ... Totaled five receptions for 35 yards (7.0 avg.) and one touchdown vs. Tennessee (12/8) ... The score was his 11th of the season and established a new single-season franchise record ... Recorded six receptions for 78 yards (13.0 avg.) and one touchdown at Houston ... The touchdown reception was the 51st of the season for QB Peyton Manning, setting a new NFL single-season record ...

POSTSEASON: Started all three postseason games ... Recorded totals of 18 receptions for 188 yards (10.4 avg.) ... Totaled six receptions for 76 yards (12.7 avg.) in the AFC Divisional round vs. San Diego (1/12/14) ... His 76 receiving yards led the team ... Posted eight receptions for 85 yards (10.6 avg.) vs. New England (1/19/14) ... His eight receptions led the team ... Recorded four receptions for 27 yards (6.8 avg.) in Super Bowl XLVIII vs. Seattle (2/2/14) ...

PRO BOWL: Selected to his first career Pro Bowl but did not participate because his team was playing in Super Bowl XLVIII ...

AMONG NFL TIGHT END TOUCHDOWN LEADERS: Thomas' 12 receiving touchdowns was third in the NFL among tight ends:

NFL TIGHT EN	ND TOUCHDOWN	RECEPTION	LEADERS IN 2	2013
PLAYER	TEAM	REC.	YARDS	TDs
1. Jimmy Graham	New Orleans	86	1,215	16
2. Vernon Davis	San Francisco	52	850	13
3. JULIUS THOMAS	DENVER	65	788	12
4. Tony Gonzalez	Atlanta	83	859	8
Tony Witten	Dallas	73	851	8

2012 (Broncos) - Played in four games ... Inactive for 12 games ... Did not record any statistics.

2011 (Broncos) - Played in five games with one start ... Inactive for 11 games ... Recorded one reception for 5 yards ... Started in his NFL debut vs. Oakland (9/12) ... Caught his first career pass for 5 yards vs. Cincinnati (9/18).

### **COLLEGE**

One-year letterman (2010) at Portland State ... Played in 11 games with one start ... Recorded 29 receptions for 453 yards (15.6 avg.) and two touchdowns ... Totaled nine receptions of 20plus yards and 18 first down catches ... Earned first-team All-Big Sky honors ... Played just one year of football ... Walked onto the football team after exhausting his basketball eligibility ...

Played four seasons (2006-10) on the Portland State basketball team ... Averaged 10.8 points and 5.9 rebounds per game, while shooting a school-record .671 from the floor as a senior (2009-10) ... Set school records in games played (121), career wins (78) and field goal percentage (.663) ... Earned Big Sky Conference All-Tournament Team honors in 2008 and 2009, helping the team win the conference title and advance to the NCAA Tournament both seasons ... Majored in business administration.

### **PERSONAL**

Attended Tokay High School in Lodi, California ... Played power forward and center on the basketball team ... Named Co-Player of the Year on the hardwood by The Record ... Founded the Reading Equates to Success Foundation, which encourages children to read ... Nominated as the Jacksonville Jaguars' Walter Payton Man of the Year candidate in 2016 ... Born on June 27, 1988.

	JULIUS 1	ГНС	)MA	S' N	IFL R	EGUI	AR	SEA	SON	STA	<b>FISTI</b>	CS	
				l	RE	CEIVING	j		I	RU	JSHING		
YEAR	TEAM	GP	GS	NO.	YDS.	AVG.	LG	TD	ATT.	YDS.	AVG.	LG	TD
2011	Denver	5	1	1	5	5.0	5	0	0	0	0.0	-	0
2012	Denver	4	0	0	0	0.0	_	0	0	0	0.0	_	0
2013	Denver	14	14	65	788	12.1	74t	12	0	0	0.0	_	0
2014	Denver	13	10	43	489	11.4	35t	12	0	0	0.0	_	0
2015	Jacksonville	12	10	46	455	9.9	34	5	0	0	0.0	_	0
2016	Jacksonville	9	6	30	281	9.4	24	4	0	0	0.0	_	0
NFL T	OTALS	57	41	185	2,018	10.9	74t	33	0	0	0.0	-	0

	JULIUS THOMAS' NFL PLAYOFF STATISTICS														
						RUSHIN	G								
YEAR	TEAM	GP	GS	NO.	YDS.	AVG.	LG	TD	ATT.	YDS.	AVG.	LG	TD		
2013	Denver	3	3	18	188	10.4	37	0	0	0	0.0	_	0		
2014			0	6	53	8.8	32	0	0	0	0.0	_	0		
NFL TO	NFL TOTALS 4 3				241	10.0	37	0	0	0	0.0	-	0		

# **ADDITIONAL STATISTICS**

Miscellaneous Tackles: (Denver) 3 in 2014, (Jacksonville) 2 in 2016 for total of 5 (P-2).

3 vs. Indianapolis, 9/7/14

2 five times (last: at Oakland, 11/9/14)

### SINGLE-GAME HIGHS

	•	SINGLE-GAIVIE I IIGI
Receptions:	9	at Dallas, 10/6/13
	9	vs. San Diego, 11/29/15
	8	vs. New England, 1/19/14*
	7	vs. Indianapolis, 9/7/14
	7	vs. Houston, 10/18/15
Receiving Yards:	122	at Dallas, 10/6/13
	116	vs. San Diego, 11/29/15
	110	vs. Baltimore, 9/5/13
	104	vs. Indianapolis, 9/7/14
	96	at San Diego, 11/10/13
Longest Receptions:	74t	at San Diego, 11/10/13
	44	vs. Baltimore, 9/5/13
	37	vs. New England, 1/19/14*
	35t	vs. Indianapolis, 9/7/14
	34	vs. San Diego, 11/29/15

<sup>\*</sup> Playoff game

**Touchdown Receptions:** 

# 100-YARD RECEIVING GAMES (4)

DATE	OPPONENT	ATT.	YDS.	AVG.	LG	TD
9/5/13	vs. Baltimore	5	110	22.0	44	2
10/6/13	at Dallas	9	122	13.6	29	2
9/7/14	vs. Indianapolis	7	104	14.9	35t	3
11/29/15	vs. San Diego	9	116	12.9	34	1

# 2011 GAME-BY-GAME STATISTICS (Denver)

			RECEIVING			i		RUSH	ING			
DATE	OPPONENT	P/S	NO.	YDS.	LG	TD	ATT.	YDS.	LG	TD	W/L	SCORE
9/12	OAKLAND	1/1	0	0	-	0	0	0	-	0	L	20-23
9/18	CINCINNATI	1/0	1	5	5	0	0	0	-	0	W	24-22
9/25	at Tennessee			IACTIVE								
10/2	at Green Bay		IN	IACTIVE								
10/9	SAN DIEGO		IN	IACTIVE								
10/23	at Miami		IN	NACTIVE								
10/30	DETROIT	1/0	0	0	-	0	0	0	-	0	L	10-45
11/6	at Oakland	1/0	0	0	-	0	0	0	-	0	W	38-24
11/13	at Kansas City	1/0	0	0	-	0	0	0	-	0	W	17-10
11/17	N.Y. JETS		IN	IACTIVE	-							
11/27	at San Diego		IN	IACTIVE	-							
12/4	at Minnesota			IACTIVE								
12/11	CHICAGO		IN	IACTIVE	-							
12/18	NEW ENGLAND			IACTIVE								
12/24	at Buffalo		IN	IACTIVE								
1/1/12	KANSAS CITY		INACTIVE									
1/1/12 KANSAS CITY INACTIVE 2011 TOTALS 5/1 1 5 5 0 0 0 - 0												

# 2012 GAME-BY-GAME STATISTICS (Denver)

								-, -		,		
			F	RECEIV	/ING	i	l	<b>RUSH</b>	ING			
DATE	OPPONENT	P/S	NO.	YDS.	LG	TD	ATT.	YDS.	LG	TD	W/L	<b>SCORE</b>
9/12	PITTSBURGH	1/0	0	0	-	0	0	0	-	0	W	31-19
9/17	at Atlanta	1/0	0	0	-	0	0	0	-	0	L	21-27
9/23	HOUSTON	1/0	0	0	-	0	0	0	-	0	L	25-31
9/30	OAKLAND	1/0	0	0	-	0	0	0	-	0	W	37-6
10/7	at New England		١N	IACTIVE								
10/15	at San Diego		INACTIVE INACTIVE									
10/28	NEW ORLEANS		١N	IACTIVE								
11/4	at Cincinnati		INACTIVE									
11/11	at Carolina		١N	IACTIVE								
11/18	SAN DIEGO		١N	IACTIVE								
11/25	at Kansas City		١N	IACTIVE								
12/2	TAMPA BAY		IN.	IACTIVE								
12/6	at Oakland		١N	IACTIVE								
12/16	at Baltimore		IN.	IACTIVE								
12/23	CLEVELAND		١N	IACTIVE								
12/30	KANSAS CITY		١N	IACTIVE								
1/12/13	BALTIMORE#		١N	IACTIVE								
2012 T	OTALS	4/0	0	0	-	0	0	0	-	0		
PLAYO	FF TOTALS		l IN	IACTIVI								

# 2013 GAME-BY-GAME STATISTICS (Denver)

			F	RECEI	VING	i		RUSH	ING			
DATE	OPPONENT	P/S	NO.	YDS.	LG	TD	ATT.	YDS.	LG	TD	W/L	SCORE
9/5	BALTIMORE	1/1	5	110	44	2	0	0	-	0	W	49-27
9/15	at N.Y. Giants	1/1	6	47	19	1	0	0	-	0	W	41-23
9/23	OAKLAND	1/1	3	37	14	1	0	0	-	0	W	37-21
9/29	PHILADELPHIA	1/1	4	43	13	0	0	0	-	0	W	52-20
10/6	at Dallas	1/1	9	122	29	2	0	0	-	0	W	51-48
10/13	<b>JACKSONVILLE</b>	1/1	4	22	11	1	0	0	-	0	W	35-19
10/20	at Indianapolis	1/1	5	41	13	1	0	0	-	0	L	33-39
10/27	Washington	1/1	3	29	19	0	0	0	-	0	W	45-21

# 2013 GAME-BY-GAME STATISTICS (Denver)

			F	RECEIVING				RUSH	ING			
DATE	OPPONENT	P/S	NO.	YDS.	LG	TD	ATT.	YDS.	LG	TD	W/L	SCORE
11/10	at San Diego	1/1	3	96	74t	1	0	0	-	0	W	28-20
11/17	KANSAS CĪTY	1/1	3	43	20	1	0	0	-	0	W	27-17
11/24	at New England	1	١N	IACTIV	Ξ							
12/1	at Kansas Čity		١N	IACTIV	Ξ							
12/8	TENNESSEE	1/1	5	35	12	1	0	0	-	0	W	51-28
12/12	SAN DIEGO	1/1	4	49	22	0	0	0	-	0	L	20-27
12/22	at Houston	1/1	6	78	25t	1	0	0	-	0	W	37-13
12/29	at Oakland	1/1	5	36	10	0	0	0	-	0	W	34-14
1/12/14	SAN DIEGO#	1/1	6	76	21	0	0	0	-	0	W	24-17
1/19/14	NEW ENGLAND	D# 1/1	8	85	37	0	0	0	-	0	W	26-16
2/2/14	vs. Seattle#	1/1	4	27	11	0	0	0		0	L	8-43
2013 T	OTALS	14/14	65	788	74t	12	0	0	-	0		
PLAYO	FF TOTALS	3/0	18	188	37	0	0	0	-	0		

# 2014 GAME-BY-GAME STATISTICS (Denver)

			RECEIVING					RUSH	ING			
DATE	OPPONENT	P/S	NO.	YDS.	LG	TD	ATT.	YDS.	LG	TD	W/L	SCORE
9/7	INDIANAPOLIS	1/1	7	104	35t	3	0	0	-	0	W	31-24
9/14	KANSAS CITY	1/1	4	39	16	1	0	0	-	0	W	24-17
9/21	at Seattle	1/1	3	17	-9	1	0	0	-	0	L	20-26
10/5	ARIZONA	1/1	6	66	25	2	0	0	-	0	W	41-20
10/12	at N.Y. Jets	1/1	4	51	22t	2	0	0	-	0	W	31-17
10/19	SAN FRANCISCO	1/1	4	27	10	0	0	0	-	0	W	42-17
10/23	SAN DIEGO	1/1	2	23	17	0	0	0	-	0	W	35-21
11/2	at New England	1/1	2	33	18t	1	0	0	-	0	L	21-43
11/9	at Oakland	1/1	6	63	32t	2	0	0	-	0	W	41-17
11/16	at St. Louis	1/1	2	3	-2	0	0	0	-	0	L	7-22
11/23	MIAMI			IACTIVE	_							
11/30	at Kansas City			IACTIVE								
12/7	BUFFALO		DI	D NOT								
12/14	at San Diego	1/0	1	30	30	0	0	0	-	0	W	22-10
12/22	at Cincinnati	1/0	2	33	26	0	0	0	-	0	L	28-37
12/28	OAKLAND	1/0	0	0	-	0	0	0	-	0	W	47-14
1/11/15	1/11/15 INDIANAPOLIS# 1/1			53	32	0	0	0	-	0	L	13-24
2014 T	OTALS	13/10	43	489	35t	12	0	0	-	0		
PLAYO	FF TOTALS	1/1	6	53	32	0	0	0	-	0		

# 2015 GAME-BY-GAME STATISTICS (Jacksonville)

			RECEIVING				RUSH	ING				
DATE	OPPONENT	P/S	NO.	YDS.	LG	TD	ATT.	YDS.	LG	TD	W/L	SCORE
9/13	CAROLINA		١N	IACTIVI	Ξ							
9/20	MIAMI		١N	IACTIV	Ξ							
9/27	at New England			IACTIV								
10/4	at Indianapolis		١N	IACTIVI	Ξ							
10/11	at Tampa Bay	1/0	2	20	15	0	0	0	-	0	L	31-38
10/18	HOUSTON	1/1	7	78	29t	1	0	0	-	0	L	20-31
10/25	BUFFALO	1/0			4	0	0	0	-	0	W	34-31
11/8	at N.Y. Jets	1/1	3 14 7			0	0	0	-	0	L	23-28
11/15	at Baltimore	1/1	2	23	12	0	0 0	0	-	0	W	22-20
11/19	TENNESSEE	1/1	_	5 28 12				0	-	0	W	19-13
11/29	SAN DIEGO	1/1	9	116	34	1	0	0	-	0	L	25-31
12/6	at Tennessee	1/1	2	15	9t	1	0	0	-	0	L	39-42
12/13	INDIANAPOLIS	1/1	5	54	30	1	0	0	-	0	W	51-16
12/20	ATLANTA	1/1	6	79	22	0	0	0	-	0	L	17-23
12/27	at New Orleans	1/1	2	12	8	0	0	0	-	0	L	27-38
1/3/15		1/1	2 12 6 0				0	0	-	0	L	6-30
2015 T	OTALS	12/10	46	455	34	5	0	0	-	0		

### 2016 GAME-BY-GAME STATISTICS (Jacksonville)

			1	KECEI	VIING			KUSH	IING			
DATE	OPPONENT	P/S	NO.	YDS.	LG	TD	ATT.	YDS.	LG	TD	W/L	SCORE
9/11	GREEN BAY	1/1	5	64	22t	1	0	0	-	0	L	23-27
9/18	at San Diego	1/1	4	71	24	0	0	0	-	0	L	14-38
9/25	BALTIMORE	1/1	2	13	8	0	0	0	-	0	L	17-19
10/2	INDIANAPOLIS		١N	IACTIVI	E							
10/16	at Chicago	1/1	2	28	15	0	0	0	-	0	W	17-16
10/23	OAKLAND	1/1	3	20	9t	1	0	0	-	0	L	16-33
10/27	at Tennessee	1/1	3	28	10t	1	0	0	-	0	L	22-36
11/6	at Kansas City	1/0	2			0	0	0	-	0	L	14-19
11/13	HOUSTON	1/0	6	6 24		1	0	0	-	0	L	21-24
11/20	at Detroit	1/0	3	12	9	0	0	0	-	0	L	19-26
11/27	at Buffalo		١N	IACTIVI	E							
12/4	DENVER		١N	IACTIVI	E							
12/11	MINNESOTA		١N	<b>JURED</b>	RESE	RVE						
12/18	at Houston		١N	JURED	RESE	RVE						
12/24	TENNESSEE		١N	JURED	RESE	RVE						
1/1/17	at Indianapolis		IN.	JURED	RESE	RVE						
2016 T	OTALS	9/6	30	281	24	4	0	0	-	0		

# - Playoff Game



# 31 // S MICHAEL THOMAS

HT: 5-11 // WT: 195 // BORN: 3/17/90 // COLLEGE: STANFORD '12 ACQUIRED: FA, 2013 // NFL: FIFTH SEASON // DOLPHINS: FIFTH SEASON

### **PRO CAREER**

CAREER TRANSACTIONS: Signed by the Dolphins off San Francisco's practice squad on Dec. 10, 2013 ... Signed to San Francisco's practice squad on Sept. 2, 2013 ... Waived by San Francisco on Aug. 31, 2013 ... Signed by San Francisco on Feb. 11, 2013 ... Signed to San Francisco's practice squad on Sept. 1, 2012 ... Waived by San Francisco on Aug. 31, 2012 ... Originally signed by San Francisco as an undrafted college free agent on May 4, 2012.

**2015** (Dolphins) - Played in 16 games with eight starts ... Recorded 39 tackles (27 total), one sack, one pass defensed, two forced fumbles and one fumble recovery ... Tied for the NFL lead with 19 special teams tackles ... Registered three tackles (two solo), one sack and a forced fumble at New England (9/18/16) ... Sacked QB Jacoby Brissett for a loss of 8 yards and a forced fumble in the fourth quarter ... The forced fumble and sack were both the first of his career ... Recorded six tackles (four solo) and his first career fumble recovery at Baltimore (12/4) ... Recovered a loose ball, returning it 27 yards in the fourth quarter ... Made a season-high eight tackles (seven solo) in the 34-31 win at Buffalo (12/24) ... Forced RB Mike Gillislee to fumble on a kickoff return in the second quarter ... Served as a season-long captain for the Dolphins ...

POSTSEASON: Recorded six tackles (three solo), one interception and one pass defensed in the AFC Wild Card game at Pittsburgh (1/8/17) ... Intercepted QB Ben Roethlisberger, returning it 16 yards ... Converted a fake punt on fourth-and-1 at the Miami 41-yard line and rushed for 3 yards ... It was the first rush of his career ... He is the first player

in Dolphins history to intercept a pass and have a rushing attempt in the same game and the first NFL player to do this in any game since Nov. 18, 2012 (Panthers S Haruki Nakamura) ... He is the first NFL player since the 1998 season to have at least one interception and one rushing attempt in a playoff game ...

HONORS: Awarded the Good Guy Award, voted on annually by the local media.

**2015** (Dolphins) - Played in 16 games with 13 starts ... Recorded 71 tackles (56 solo) and two passes defensed on defense ... Added 14 special teams tackles (10 solo) ... Made five tackles (two solo) and one special teams stop at New England (10/29) ... Registered eight tackles (four solo) and two special teams stops (one solo) at N.Y. Jets (11/29) ... Totaled a season-high 11 tackles (10 solo), three solo special teams stops and one pass defensed at San Diego (12/20) ... Recorded six tackles (five solo) and one pass defensed in a 20-10 victory vs. New England (1/3/16) ...

HONORS: Éarned the team's Nat Moore Community Service Award, given annually to the Dolphins player recognized for his involvement in the South Florida community ... Winner is chosen by the Miami Dolphins Foundation ... Earned the award due to his consistently positive attitude and taking initiative off the field ... Earned first-team All-Pro honors on special teams from Pro Football Focus.

**2014** (Dolphins) - Played in eight games with two starts ... Recorded eight tackles (six solo) on defense and 10 tackles (one solo) on special teams ... Registered two special teams tackles vs. New England (9/7) ... Made his first career start at Buffalo (9/14) and posted three tackles ... Made two special teams tackles vs. Kansas City (9/21) ... Recorded one solo tackle at Oakland in London (9/28) and added two special teams tackles ... Started at nickel corner and recorded one tackle at Chicago (10/19) ... Recovered a first quarter field goal that was blocked by DE Olivier Vernon and ran it back for 18 yards at Jacksonville (10/26) ... Also added two tackles and one special teams stop ... Recorded one solo tackle and two special teams stops vs. San Diego (11/2) ... Placed on injured reserve on Nov. 3 and missed the remainder of the season.

2013 (49ers/Dolphins) - Played in three games for the Dolphins ... Recorded two solo tackles and an interception on defense ... Added one tackle on special teams ... Spent the first 14 weeks of the season on the San Francisco's practice squad ... Made NFL debut vs. New England (12/15) and saw extensive playing time in the fourth quarter following injuries to cornerbacks Nolan Carroll and Brent Grimes ... With the Dolphins protecting a 24-20 lead with 27 seconds left in the game and the Patriots on the Dolphins' 19-yard line, Thomas broke up a Tom Brady pass on first down in the end zone that was intended for Danny Amendola ... On fourth-and-5 on Miami's 14-yard line with 7 seconds left in regulation time, Thomas intercepted a pass in the end zone intended for Austin Collie to preserve the Dolphins' victory ...

HONORS: Thomas was named as AFC Defensive Player of the Week for Week 15 of the season for his efforts vs. New England (12/15) ... He was playing in his first career NFL game after being signed off the San Francisco's practice squad five days earlier on Dec. 10 ... It marked the second time in team history a Dolphins player received an AFC Player of the Week award for his performance in his first career NFL game ... Following the 1996 season opener vs. New England on Sept. 1, rookie RB Kareem Abdul-Jabbar was named AFC Offensive Player of the Week when he rushed for 115 yards on 26 carries (4.4 avg.) with one touchdown in his first career NFL game to help the Dolphins to a 24-10 victory ... Thomas' award was the first time a Dolphins defensive back won the AFC Defensive Player of the Week since Lance Schulters won it in Week 3 of the 2005 season.

2012 (49ers) - Spent the entire season on San Francisco's practice squad.

# COLLEGE

Four-year letterman at Stanford (2008-11) ... Played in 51 career games with 24 starts ... Recorded career totals of 189 tackles, 30 passes defensed, 12.5 tackles for loss, five interceptions, three forced fumbles, two fumble recoveries and 2.5 sacks ... Played in all 13 games as a senior in 2011 ... Recorded 66 tackles (41 solo), one sack, three interceptions and five pass breakups ... Played in all 13 games as a junior in 2010 ... Recorded 61 tackles (43 solo), one interception, three pass breakups, three forced fumbles and one fumble recovery ... Earned honorable mention All-Pac-10 honors ... Named the Pac 10's Defensive Player of the Week after forcing two fumbles and returning a fumble recovery for a touchdown at UCLA

(9/11) ... Played in all 13 games as a sophomore in 2009 ... Recorded 23 tackles (16 solo), 0.5 sacks and five pass breakups ... Added 10 kickoff returns for 228 yards (22.8 avg.) ... Played in all 12 games as a true freshman in 2008 ... Recorded 39 tackles (23 solo), one sack, one interception and two pass breakups ... Added four rushes for 24 yards (6.0 avg.) ... Majored in sociology.

# **PERSONAL**

Attended Nimitz High School in Houston, Texas ... Given an honorary key to the city of Fort Pierce, Florida by Mayor Linda Hudson on Oct. 20, 2015 for his involvement in the community ... Participated in a "Walk for Prayer" in his hometown of Houston in an effort to end violence ... Hosted his second annual "Camp Mike T" in 2016 and introduced unique opportunities to kids by exposing them to computer science and college preparation programs ... Actively participated in a number of RISE events throughout the 2016 season ... Participated in a ridealong with the Broward Sheriff's Office ride along ... Actively volunteers with the Van Duzer Foundation's First Step Program, aiming to bring community leaders together with local children every Tuesday ... Created the Big Plays for Big Brothers Big Sisters of Miami in 2016 where individuals were encouraged to donate \$1 for every turnover created by the Dolphins defense ... Worked with Big Brothers Big Sisters of Miami "Home for the Holidays" event to promote youth mentoring in 2016 ... Traveled to The Bahamas during the Dolphins' 2016 bye week to deliver building supplies to areas impacted by Hurricane Matthew ... Named the Week 14 NFLPA Community MVP for his work with youth mentorship in 2016 ... Partnered with Food for the Hungry and traveled to Haiti in March 2017 with his wife, Gloria, NFL cornerback Coty Sensabaugh and safety Jonathan Meeks, to help raise funds to reduce poverty in the country ... Recognized during National Volunteer Week with the Daily Point of Light Award, which honors those who take action to create change in their communities ... Also participated in the 2017 Miami Dolphins Business Combine... Married to wife, Gloria ... The couple has a daughter ... Born on March 17, 1990.

MICH	AEL TH	101	MAS	' NFL	_ REC	iUL	AR $!$	SEA	SO	N S	ST/	ATI:	STI	CS	
				TA	ACKLES			IN	TERC	EPT	ION	S	FUI	ИBI	_ES
YEAR TEAN	YEAR TEAM GP 0 2012 San Francisco			SOLO	<b>ASST</b>	SK	YDS	NO	YDS	LG	TD	PD	FF	FR	YDS
2012 San F	rancisco		F	PRACTION	CE SQU										
2013 Miam	i 3	0	2	2	0	0.0	0.0	1	0	0	0	2	0	0	0
2014 Miam	i 8	2	8	6	2	0.0	0.0	0	0	_	0	0	0	0	0
2015 Miam	16	13	71	56	15	0.0	0.0	0	0	_	0	2	0	0	0
2016 Miam	16	8	39	27	12	1.0	14.0	0	0	0	0	1	2	1	0

29 1.0 14.0

	MICHAEL THOMAS' NFL PLAYOFF STATISTICS																
			IN	TERC	EPT	ION	S	FU	МВ	LES							
ı	YEAR	TEAM	GP	GS	TOT	SOLO	ASST	SK	YDS	NO	YDS	LG	TD	PD	FF	FR	YDS
ı	2016	Miami	1	1	6	3	3	0.0	0.0	1	16	16	0	1	0	0	0

#### **ADDITIONAL STATISTICS**

**Special Teams Tackles:** 1 in 2013, 10 in 2014, 14 in 2015, 19 in 2016 for total of 44. **Rushing:** (P-1 for 3).

91

120

43 23

**NFL TOTALS** 

### WAKE GAVE MIAMI A WALK-OFF WIN

Defensive end Cameron Wake gave Miami a walk-off win when he sacked Cincinnati quarterback Andy Dalton in the end zone for a safety to score the winning points in the Dolphins' 22-20 overtime win on Halloween 2013. This game marked only the third time in league history that a game in overtime ended on a safety. The other two times occurred when the Minnesota Vikings defeated the St. Louis Rams 23-21 (11/5/89) and when the Chicago Bears defeated the Tennessee Titans 19-17 (11/14/04).

2

0



# 94 // LB LAWRENCE TIMMONS

HT: 6-1 // WT: 242 // BORN: 5/14/86 // COLLEGE: FLORIDA STATE '07 ACQUIRED: UFA, 2017 (PIT.) // NFL: 11TH SEASON // DOLPHINS: FIRST SEASON

# PRO CAREER

**CAREER PRO BOWL SELECTIONS: 1 (2014)** 

**CAREER TRANSACTIONS:** Signed by the Dolphins as an unrestricted free agent from Pittsburgh on March 10, 2017 ... Originally a first-round selection (15th overall) by Pittsburgh in the 2007 NFL draft.

**2016** (Steelers) - Started all 16 games for the sixth consecutive season ... Recorded 114 tackles (78 solo), 2.5 sacks, two interceptions, five passes defensed and one forced fumble ... It was the sixth season of his career he had 100-plus tackles ... His 114 tackles led the team, the fifth straight season he led the team in tackles ... Totaled a season-high 11 solo tackles vs. New England (10/23) ... Played in his 150th career game at Baltimore (11/6) and had 10 tackles (eight solo) ... Recorded a team-high 10 tackles (eight solo) at Indianapolis (11/24) ... Totaled seven stops (three solo) and one interception vs. N.Y. Giants (12/4) ... Intercepted QB Eli Manning and returned it 58 yards ... Posted 10 tackles (eight solo), one sack and one forced fumble vs. Baltimore (12/25) ... His sack of QB Joe Flacco moved him into a tie with LB Kevin Greene (35.5) for the eighth-most sacks in team history (since sacks became an official statistic in 1982) ...

POSTSEASON: Started all three postseason games ... Recorded 29 tackles (17 solo) and two sacks ... Totaled 14 tackles (eight solo) and two sacks in the AFC Wild Card game vs. Miami (1/8/17) ... Made one assisted tackle in the AFC Divisional game at Kansas City (1/15/17) ... Recorded 14 tackles (nine solo) in the AFC Championship game at New England (1/22/17) ...

**CONSECUTIVE GAMES STARTED:** Timmons has started 101 consecutive games, dating back to Dec. 5, 2010 ... His 101 consecutive games started streak is the longest current streak of any defensive player in the NFL ... Here is how Timmons ranks among NFL linebackers:

	MOST CONSECUTIVE GAMES STARTED, ACTIVE NFL LINEBACKERS									
PLAYER	TEAM(S)	CONSECUTIVE GAMES STARTED								
1. LAWRENCE TIMMONS	PITTSBURGH	101								
2. Ryan Kerrigan	Washington	96								
3. Connor Barwin	Houston/Philadelphia	96								

CONSECUTIVE GAMES PLAYED: Timmons has played in 120 consecutive games, dating back to Nov. 15, 2009 ... His 120 consecutive games played streak is the longest current streak among NFL linebackers:

	CTIVE NFL LINEB	and the control of th
PLAYER	TEAM(S)	CONSECUTIVE GAMES PLAYED
1. LAWRENCE TIMMONS	PITTSBURGH	120
2. Vincent Rey	Cincinnati	98
3. Ryan Kerrigan	Washington	96
4. Connor Barwin	Houston/Philadelphia	96
5. Jerry Hughes	Indianapolis/Buffalo	83

AMONG THE NFL'S LEADING TACKLERS (2009-16): Since Timmons became a full-time starter in 2009, he has totaled 893 tackles (616 solo) ... His 893 tackles are second in the NFL during that span:

LEADING TACKLERS IN THE NFL (2009-16)										
PLAYER TEAM(S) SOLO ASSISTED TOTAL										
1. Paul Posluszny	Buffalo/Jacksonville	735	282	1,017						
2. LAWRENCE TIMMONS	PITTSBURGH	616	277	893						
3. David Harris	N.Y. Jets	565	319	884						
4. Chad Greenway	Minnesota	594	284	878						
5. Karlos Dansby	Ari./Mia./Cle./Cin.	647	230	877						

ONE OF THE NFL'S MOST WELL-ROUNDED LINEBACKERS: Since Timmons became a full-time starter in 2009, he is the only NFL player to have at least 500 total tackles (893) and 30 sacks (30.5) ... Timmons' 11 interceptions in that span are tied for the sixth-most among NFL linebackers ... His 39 passes defensed are tied for seventh among NFL linebackers since 2009 ...

AMONG ALL-TIME STEELERS LEADERS: Timmons posted 952 tackles (652 solo) in the 10 years he spent with Pittsburgh ... His 952 total tackles are second all-time in Steelers history since 1994:

ALL-T	ALL-TIME STEELERS TACKLING LEADERS										
PLAYER	YEARS	SOLO	ASSISTED	TOTAL							
1. James Farrior	2002-11	732	342	1,074							
2. LAWRENCE TIMMONS	2007-16	652	300	952							
3. Levon Kirkland	1992-2000	596	253	849							
4. Troy Polamalu	2003-14	563	192	755							
5. James Harrison	2002-16	497	188	685							

AMONG ALL-TIME STEELERS LINEBACKERS: Timmons is among the top five linebackers in Steelers history in several statistical categories ... His 952 total tackles rank No. 2 among Steelers linebackers ... His 42 passes defensed are tied for third ... His 12 interceptions rank No. 5 in Steelers history among linebackers:

A	ALL-TIME STEELERS LINEBACKERS LEADERS										
TACKLES*			PASSES D	EFENSED*	INTERCEPTIONS						
PLAYER	YEAR	NO.	PLAYER	YEAR	YDS.	PLAYER	YEAR	TD			
J. Farrior	2002-11	1,074	J. Farrior	2002-11	53	J. Ham	1971-82	32			
L. TIMMONS	2007-16	952	L. Kirkland	1992-2000	45	J. Lambert	1974-84	28			
L. Kirkland	1992-2000	849	L. TIMMONS	2007-16	42	A. Russell	1963-76	18			
J. Harrison	2002-16	685	J. Gildon	1994-2003	42	B. Hinkle	1982-93	15			
L. Foote	2002-13	606	J. Porter	1999-2006	42	L. TIMMONS	2007-16	12			
*Since 1994											

Timmons was also tied for sixth among Steelers linebackers in all-time sacks with 32.5 ...

AMONG THE NFL'S LEADING TACKLERS FOUR STRAIGHT SEASONS: Timmons has finished among the NFL's top 20 tacklers in four consecutive seasons ... His 114 tackles in 2016 were tied for 19th ... In 2015, he posted 119 tackles which ranked No. 11 ... Posted 132 tackles in 2014 which was seventh in the league ... His 126 tackles in 2013 were tied for 13th.

**2015** (Steelers) - Started all 16 games ... Recorded 119 tackles (77 solo), five sacks, one interception, six passes defensed and one forced fumble ... His 119 tackles led the team and his five sacks were the fourth straight season he posted at least five sacks ... Totaled a season-high 11 tackles (10 solo) vs. Baltimore (10/1) ... Started his 100th career game and had six tackles (four solo) and one interception vs. Arizona (10/18) ... Recorded 10 tackles (seven solo) and a half-sack at Kansas City (10/25) ... Posted 10 tackles (seven solo) and one sack vs. Cleveland (11/15) ... Totaled six tackles (four solo) and one sack vs. Denver (12/20) ... The sack moved him into 10th place on the team's all-time sack list since the statistic became official in 1982 ... Recorded 10 tackles (seven solo), 1.5 sacks and one forced fumble in the season finale at Cleveland (1/3/16) ...

POSTSEASON: Started both postseason games ... Recorded 10 tackles (seven solo) ... Totaled four tackles (two solo) in the AFC Wild Card game at Cincinnati (1/9/16) ... Posted six stops (five solo) in the AFC Divisional game at Denver (1/17/16).

**2014 (Steelers)** - Started all 16 games ... Recorded 132 tackles (87 solo), two sacks and one pass defensed ... His 132 tackles led the team ... Totaled a team-high 12 tackles (seven solo) at Baltimore (9/11) ... Posted 12 tackles (11 solo) and one sack vs. Houston (10/20) ... Recorded 11 tackles (seven solo) and one sack vs. Baltimore (11/2) ... Made a season-high 13 stops (seven solo) at N.Y. Jets (11/9) ... Matched his season high with 13 tackles (nine solo) vs. Kansas City (12/21) ...

POSTSEASON: Recorded seven tackles (three solo) in the AFC Wild Card game vs. Baltimore (1/3/15) ...

PRO BOWL: Earned his first career Pro Bowl selection ... Led Team Carter with nine solo tackles ...

HONORS: Earned second-team All-Pro honors from the Associated Press.

**2013** (Steelers) - Started all 16 games ... Recorded 126 tackles (86 solo), three sacks, two interceptions, five passes defensed, one forced fumble and one fumble recovery ... His 126 tackles led the team ... Totaled nine tackles (seven solo) vs. Chicago (9/22) ... Posted six stops (one solo) and one interception at N.Y. Jets (10/13) ... Intercepted QB Geno Smith in the red zone and returned it 23 yards ... Recorded a season-high 17 tackles (12 solo) vs. Baltimore (10/20) ... Posted eight tackles (six solo) and a forced fumble at Oakland (10/27) ... Stripped WR Jacoby Ford of a ball that was recovered by the Steelers and led to a touchdown drive in the fourth quarter ... Totaled 11 tackles (four solo) at New England (11/3) ... Recorded 10 tackles (eight solo) and one sack at Green Bay (12/22) ... Posted eight tackles (six solo), one sack and one interception vs. Cleveland (12/29).

2012 (Steelers) - Started all 16 games ... Recorded 106 tackles (75 solo), six sacks, three interceptions, four passes defensed, two forced fumbles and one fumble recovery ... His 106 tackles and three interceptions led the team ... His six sacks were tied for the team lead ... Became the first Steelers linebacker since Joey Porter (2002) to lead or tie for the team lead in tackles, interceptions and sacks in the same season ... Totaled nine tackles (eight solo) and one forced fumble vs. Philadelphia (10/7) ... Stripped QB Michael Vick, which led to a recovery by the Steelers ... Posted six stops (two solo) and one interception at Tennessee (10/11) ... Intercepted QB Matt Hasselbeck in the fourth quarter and set up a Steelers field goal ... Totaled a season-high 11 tackles (four solo) at Cincinnati (10/21) ... Recorded three solo tackles and one sack at N.Y. Giants (11/4) ... Sacked QB Eli Manning on a third down in the fourth quarter to force a punt ... Totaled seven tackles (four solo) and one interception vs. Kansas City (11/12) ... Picked off QB Matt Cassel in overtime and returned it 23 yards inside the Chiefs' 5-yard line to set up a game-winning field goal ... Recorded 10 tackles (six solo) and one interception at Cleveland (11/25) ... Intercepted QB Brandon Weeden on the first possession of the game and returned it 53 yards for a touchdown ... Posted six stops (five solo) and one sack at Dallas (12/16) ... Totaled 10 tackles (eight solo) and two sacks vs. Cincinnati (12/23) ... Recorded six tackles (five solo), two sacks and a forced fumble vs. Cleveland (12/30) ... It marked the first time in his career he recorded sacks in three consecutive games ...

HONORS: Earned All-Pro honors from Sports Illustrated.

**2011 (Steelers)** - Started all 16 games ... Recorded 88 tackles (63 solo), two sacks, one interception, five passes defensed and one forced fumble ... Added five special teams tackles ... Totaled a season-high 12 tackles (10 solo) in the season opener at Baltimore (9/11) ...

Posted eight stops (five solo) vs. Seattle (9/18) ... Recorded four tackles (three solo) and one interception at Cincinnati (11/13) ... Totaled 10 stops (seven solo) and one sack vs. St. Louis (12/24) ... Posted five solo tackles, one sack, one pass defensed and one forced fumble at Cleveland (1/1/12) ...

POSTSEASON: Recorded six tackles (five solo) in the AFC Wild Card game at Denver (1/8/12).

**2010 (Steelers)** - Played in all 16 games with 15 starts ... Recorded 132 tackles (95 solo), three sacks, two interceptions, nine passes defensed, two forced fumbles and two fumble recoveries ... Added three special teams tackles ... His 132 tackles led the team ... Helped the defense hold opponents to an NFL-best and team-record 62.8 rushing yards per game ... Totaled 11 tackles (nine solo) vs. Atlanta (9/12) ... Posted a season-high 15 tackles (12 solo) and one forced fumble at Tennessee (9/19) ... Recorded seven stops (five solo), one sack and one pass defensed at Tampa Bay (9/26) ... Tallied 11 tackles (nine solo), two sacks and one interception vs. Cleveland (10/17) ... Earned AFC Defensive Player of the Week honors ... Totaled four tackles (three solo), one interception and two passes defensed at Cincinnati (11/8) ... Made 13 stops (10 solo) vs. N.Y. Jets (12/19) ... Recorded nine solo tackles and one forced fumble at Cleveland (1/2/11) ...

POSTSEASON: Started all three postseason games ... Recorded 22 tackles (19 solo) and one pass defensed ... His 22 tackles led the team in the postseason ... Recorded nine tackles (seven solo) in the AFC Divisional game vs. Baltimore (1/15/11) ... Posted 10 stops (nine solo) and one pass defensed in the AFC Championship game vs. N.Y. Jets (1/23/11) ... Totaled three solo tackles in Super Bowl XLV vs. Green Bay (2/6/11) ...

HONORS: Earned All-Pro honors from Sports Illustrated ... Named to Pro Football Weekly's Midseason All-Pro team ... Earned AFC Defensive Player of the Week honors after he recorded 11 tackles (nine solo), two sacks and one interception vs. Cleveland (10/17).

**2009 (Steelers)** - Played in 14 games with 13 starts ... Inactive for two games ... Recorded 76 tackles (55 solo), seven sacks, four passes defensed and four forced fumbles ... Added two special teams tackles ... Totaled three solo tackles and two passes defensed in the season opener at Chicago (9/20) ... Posted six tackles (five solo) and one sack at Detroit (10/11) ... Recorded five solo tackles, two sacks and two forced fumbles vs. Cleveland (10/18) ... Totaled a season-high eight tackles (four solo) vs. Cincinnati (11/15) ... Tallied four tackles (three solo), one sack and one forced fumble at Kansas City (11/22) ... Recorded seven stops (five solo), two sacks and one forced fumble at Baltimore (11/29) ... Totaled seven solo tackles and one sack at Miami (1/3/10).

**2008 (Steelers)** - Played in all 16 games with two starts ... Recorded 57 tackles (35 solo), five sacks, one interception, three passes defensed, one forced fumble and one fumble recovery ... Added eight special teams tackles ... Totaled three tackles (two solo) and one sack vs. Baltimore (9/29) ... Sacked QB Joe Flacco in overtime for his first career sack ... Tallied nine tackles (six solo) and two sacks at Cincinnati (10/19) ... Posted four tackles (three solo) and one sack at Washington (11/3) ... Made his first NFL start and had five tackles (four solo) vs. Indianapolis (11/9) ... Totaled five tackles (three solo) and had his first career interception at New England (11/30) ... Intercepted QB Matt Cassel and returned it 89 yards to the 1-yard line ... His 89-yard interception return was the third-longest in Steelers history ... Posted four solo stops, one sack, one pass defensed and one forced fumble at Baltimore (12/14) ... Stripsacked QB Joe Flacco on the Ravens' second-to-last possession, knocking them out of field goal range ...

POSTSEASON: Played in all three postseason games ... Recorded 12 tackles (nine solo) and one fumble recovery ... Added four special teams tackles ... Totaled four stops (two solo) and two special teams tackles in the AFC Divisional round vs. San Diego (1/11/09) ... Posted four tackles (three solo) and one fumble recovery in the AFC Championship game vs. Baltimore (1/18/09) ... His fumble recovery late in the fourth quarter essentially sealed the win ... Recorded four solo tackles and one special teams stop in the Super Bowl XLIII win vs. Arizona (2/1/09).

**2007 (Steelers)** - Played in all 16 games ... Recorded two tackles (one solo) and two fumble recoveries ... Added 11 special teams tackles ... Made his NFL debut with one special teams stop at Cleveland (9/9) ... Posted two special teams tackles vs. Buffalo (9/16) ... Recovered the first fumble of his career on a special teams play vs. Baltimore (11/5) ... Made his first career defensive fumble recovery vs. Miami (11/26) ...

POSTSEASON: Played, but did not record any statistics in the AFC Wild Card game vs. Jacksonville (1/5/08).

### **COLLEGE**

Three-year letterman (2004-06) and one-year starter at Florida State ... Played in 38 career games with 13 starts ... Recorded career totals of 126 tackles (70 solo), eight sacks, one interception, eight passes defensed, two forced fumbles and two fumble recoveries ... Added four blocked kicks (punts and field goals) ... Also blocked two extra point attempts ... Scored touchdowns on a fumble return, interception return and blocked punt return ... Started all 13 games as a junior in 2006 ... Recorded 79 tackles (42 solo), five sacks, one interception, seven passes defensed and one fumble recovery ... Added two blocked kicks ... Earned second-team All-ACC honors ... Played in all 13 games as a sophomore in 2005 ... Recorded 35 tackles (17 solo), three sacks, one pass defensed, two forced fumbles and one fumble recovery ... Added two blocked punts ... Played in all 12 games as a true freshman in 2004 ... Recorded 12 tackles (11 solo) ... Majored in social sciences.

### **PERSONAL**

Attended Wilson High School in Florence, South Carolina ... Recorded over 150 tackles and two sacks as a senior in 2004 ... Also played tight end and caught 47 passes for more than 800 yards and five touchdowns ... Earned defensive player of the year honors ... Named firsteam all-state ... Recorded 95 tackles and four sacks as a junior in 2003 ... Added 42 receptions for 680 yards (16.2 avg.) and 14 touchdowns at tight end ... Earned all-state honors ... Born on May 14, 1986.

LAWRENCE TIMMONS' NFL REGULAR SEASON STATISTICS														
		Ī	TACKLES				INTERCEPTIONS					FUMBLES		
YEAR TEAM	GP GS	TOT	SOLO	<b>ASST</b>	SK	YDS	NO	YDS	LG	TD	PD	FF	FR	YDS
2007 Pittsburgh	16 0	2	1	1	0.0	0.0	0	0	-	0	0	0	2	5
2008 Pittsburgh	16 2	57	35	22	5.0	43.0	1	89	89	0	3	1	1	0
2009 Pittsburgh	14 13	76	55	21	7.0	67.0	0	0	-	0	4	4	0	0
2010 Pittsburgh	16 15	132	95	37	3.0	10.0	2	5	5	0	9	2	2	0
2011 Pittsburgh	16 16	88	63	25	2.0	13.0	1	0	-	0	5	1	0	0
2012 Pittsburgh	16 16	106	75	31	6.0	51.0	3	80	53t	1	4	2	1	1
2013 Pittsburgh	16 16	126	86	40	3.0	24.0	2	26	23	0	5	1	1	29
2014 Pittsburgh	16 16	132	87	45	2.0	11.0	0	0	-	0	1	0	0	0
2015 Pittsburgh	16 16	119	77	42	5.0	36.5	1	0	-	0	6	1	0	0
2016 Pittsburgh	16 16	114	78	36	2.5	22.0	2	74	58	0	5	1	0	0
NFL TOTALS	158 126	952	652	300	35.5	277.5	12	274	89	1	42	13	7	35

LAV	LAWRENCE TIMMONS' NFL PLAYOFF STATISTICS														
			I	TACKLES					INTERCEPTIONS					MBL	_ES
YEAR TEAM	GP	GS	TOT	SOLO	<b>ASST</b>	SK	YDS	NO	YDS	LG	TD	PD	FF	FR '	YDS
2007 Pittsbur	gh 1	0	0	0	0	0.0	0.0	0	0	0	0	0	0	0	0
2008 Pittsbur	gh 3	0	12	9	3	0.0	0.0	0	0	0	0	0	0	1	0
2010 Pittsbur	gh 3	3	22	19	3	0.0	0.0	0	0	0	0	1	0	0	0
2011 Pittsbur	gh 1	1	6	5	1	0.0	0.0	0	0	0	0	0	0	0	0
2014 Pittsbur	gh 1	1	7	3	4	0.0	0.0	0	0	0	0	0	0	0	0
2015 Pittsbur	gh 2	2	10	7	3	0.0	0.0	0	0	0	0	0	0	0	0
2016 Pittsbur	gh 3	3	29	17	12	2.0	21.0	0	0	0	0	0	0	0	0
PLAYOFF TOT	ALS 14	10	86	60	26	2.0	21.0	0	0	0	0	1	0	1	0

#### ADDITIONAL STATISTICS

Special Teams Tackles: (Pittsburgh) 11 in 2007, 8 in 2008, 2 in 2009, 3 in 2010, 5 in 2011 for total of 29 (P-4).

Touchdowns: (Pittsburgh) 1 interception return in 2012.

### SINGLE-GAME HIGHS

**Tackles:** 17 vs. Baltimore, 10/20/13

15 at Tennessee, 9/19/10

14 vs. Miami, 1/8/17\*

14 at New England, 1/22/17\*

13 four times (last: vs. Kansas City, 12/21/14)

2 seven times (last: vs. Miami, 1/8/17\*)

2 vs. Cleveland, 10/18/09

1 11 times (last: vs. Baltimore, 12/25/16

1 12 times (last: at Cincinnati, 12/18/16)

Interceptions:

\* Playoff game

Forced Fumbles:

Sacks:



# PRO CAREER

**CAREER TRANSACTIONS:** Originally a third-round selection (67th overall) of the Dolphins in the 2014 NFL draft.

2015 (Dolphins) - Started 14 games (12 at left guard and two at left tackle) ... Inactive for two games due to injury ... Allowed just 0.5 sacks in his 12 starts at left guard ... Protected QB Ryan Tannehill, who prior to his Week 14 injury posted a career-high 93.5 quarterback rating and 7.70 yards per attempt ... Part of an offensive line that helped RB Jay Ajayi eclipse the 1,000-yard rushing mark (1,272) for the first time in his career and ... Ajayi's 1,272 rushing yards were the third-most in Dolphins history ... Made NFL and Dolphins debut as a starter at left quard at Seattle (9/11) ... Helped QB Ryan Tannehill complete 25-of-39 passes (64.1 pct.) for 319 yards and three touchdowns vs. Cleveland (9/25) ... Started at left tackle at Cincinnati (9/29) ... Became the first offensive lineman in franchise history to start at least one game at guard and tackle in his rookie season ... Protected QB Ryan Tannehill who completed 24-of-32 throws (75.0 pct.) vs. Pittsburgh (10/16) ... Part of an o-line that did not allow a sack on the day ... Also blocked for RB Jay Ajayi who rushed for 204 yards, the sixth-most in a single game in team history ... Protected QB Ryan Tannehill who completed 15-of-25 passes (60 pct.) for 204 yards and one touchdown vs. Buffalo (10/23) ... Blocked for RB Jay Ajayi who rushed for 214 yards, the third most in a single game in franchise history ... Helped QB Ryan Tannehill complete 17-of-28 passes (60.7 pct.) for 149 yards and one touchdown vs. N.Y. Jets (11/6) ... Also blocked for RB Jay Ajayi who carried the ball 24 times for 111 yards (4.6 avg.) and one touchdown ... This was the third consecutive game Ajayi topped the 100-yard rushing mark ... Started in the 31-24 win at San Diego (11/13) ... Moved to left tackle for 11 plays in place of an injured T Branden Albert before returning to left guard ... QB Ryan Tannehill completed 17-of-24 throws (70.1 pct.) for 240 yards and two touchdowns ... Tannehill posted a seasonhigh 130.6 QB rating ... Started at left tackle for an injured T Branden Albert at Los Angeles (11/20) ... Protected QB Ryan Tannehill, who completed 24-of-34 (70.6 pct.) passes for 172 yards and two touchdowns ... Blocked for QB Ryan Tannehill, who completed 15-of-20 (75.0 pct.) passes for 195 yards, three touchdowns and a 124.0 QB rating vs. Arizona (12/11) ... This marked Tannehill's third game of the season with three-plus touchdown passes ... Started in

the 34-13 victory at N.Y. Jets (12/17) ... Protected QB Matt Moore in his first start since 2011 ... Moore completed 12-of-18 (66.7 pct.) throws for 236 yards and a career-high four touchdowns ... Moore also earned a 126.2 QB rating ... Blocked for RB Jay Ajayi who rushed 32 times for 206 yards (6.4 avg.) and one touchdown in the 34-31 win at Buffalo (12/24) ... Also protected QB Matt Moore who completed 16-of-30 passes (53.3 pct.) for 233 yards and two touchdowns ... O-line did not allow a sack on the day ...

POSTSEASON: Started in the AFC Wild Card game at Pittsburgh (1/8/17) ...

HONORS: Selected to the PFWA All-Rookie team.

# **COLLEGE**

Three-year starter (2013-15) at Mississippi ... Played in 29 career games with 26 starts at left tackle ... Played in and started six games at left tackle as a junior in 2015 ... The Rebels went 5-1 and averaged 201.7 rushing ypg, 514.0 total ypg and one sack allowed per game in the six contests he played in ... Named second-team All-American and first-team All-SEC ... Started 11 games at left tackle as a sophomore in 2014 ... Earned second-team All-American and first-team All-SEC honors ... Won the Kent Hull Trophy as the state of Mississippi's top collegiate offensive lineman ... Played in 12 games with nine starts at left tackle as a true freshman in 2013 ... Named to the Freshman All-American, SEC All-Freshman and All-SEC second teams ... Joined teammate tight end Evan Engram as one of the first two true freshmen in school history to earn All-SEC honors ... Majored in journalism.

### **PERSONAL**

Attended Lake City (Fla.) Columbia High School ... Named U.S. Army, USA Today, MaxPreps and SuperPreps All-American ... Earned Florida Class 6A All-State and Player of the Year honors ... Participated in the Ashley HomeStore Hope to Dream sleepover event, surprising 100 underprivileged children with their own bed ... Helped distribute Thanksgiving meals to local South Florida families in November 2016 ... Visited patients at the Baptist Children's Hospital in December 2016 ... Name is pronounced LAIR-uh-mee TUHN-suhl ... Born Aug. 2, 1994, in Lake City, Florida.

### LAREMY TUNSIL'S NFL REGULAR SEASON STATISTICS

GAMES/STARTS: 2016: 14/14

# LAREMY TUNSIL'S NFL PLAYOFF STATISTICS

**GAMES/STARTS:** 2016: 1/1

### TRADING PLACES

When the National Football League rescheduled the Dolphins' home game against the Kansas City Chiefs in 2005 to Friday, October 21 because of the impending arrival of Hurricane Wilma, it was not the first time the club had to change a contest's date or venue for a variety of reasons. In fact, that marked the third straight year and fourth time in five seasons this occurred.

Since 1990, the Dolphins have had to alter the date or venue of a game six times, and the Dolphins are 3-3 in such games. The following are games in which the Dolphins have either had to change a date or site on short notice since 1990:

Original Date, Venue	Орр.	New Date, Venue	Reason	Result
9/7/92, Joe Robbie Stadium	N.E.	10/18/92, JRS	Hurricane Andrew	Dolphins, 38-17
10/26/97, Pro Player Stadium	Chi.	10/27/97, PPS	World Series	Bears, 36-33, OT
9/16/01, Pro Player Stadium	Buff.	1/6/02, PPS	9/11	Dolphins, 34-7
10/27/03, Qualcomm Stadium	S.D.	10/27/03, Sun Devil	California Wildfires	Dolphins, 26-10
9/12/04, Pro Player Stadium	Tenn.	9/11/04, PPS	Hurricane Ivan	Titans, 17-7
10/23/05, Dolphins Stadium	K.C.	10/21/05, DS	Hurricane Wilma	Chiefs, 30-20



# KRAIG URBIK

HT: 6-6 // WT: 327 // BORN: 9/23/85 // COLLEGE: WISCONSIN '09 ACQUIRED: FA, 2016 // NFL: NINTH SEASON // DOLPHINS: SECOND SEASON

# PRO CAREER

**CAREER TRANSACTIONS:** Signed by the Dolphins as a free agent on March 22, 2016 ... Released by Buffalo on March 1, 2016 ... Acquired from waivers by Buffalo on Sept. 5, 2010 ... Waived by Pittsburgh on Sept. 4, 2010 ... Originally a third-round selection (79th overall) by Pittsburgh in the 2009 NFL draft.

**2016** (Dolphins) - Played in 16 games with six starts, four at center and two at left guard ... Entered the game at center for an injured C/G Anthony Steen in the fourth quarter vs. Cleveland (9/25) ... Started at center at Cincinnati (9/29) ... Protected QB Ryan Tannehill, who completed 15-of-25 passes (60 pct.) for 189 yards and one touchdown ... Played vs. Pittsburgh (10/16), entering the game at right guard for six plays ... Played at San Diego (11/13) ... Entered the game at left guard for 11 plays in place of G/T Laremy Tunsil who moved to left tackle ... Started at left guard at Los Angeles (11/20) ... Protected QB Ryan Tannehill, who completed 24-of-34 (70.6 pct.) passes for 172 yards and two touchdowns ... Started at left guard for an injured G/T Laremy Tunsil vs. San Francisco (11/27) ... Played on an o-line that helped QB Ryan Tannehill complete 20-of-30 passes (66.7 pct.) for 285 yards and three touchdowns ... Tannehill also earned a 130.6 QB rating, tied for the second-best mark of his career ... Started at center in the 34-13 victory at N.Y. Jets (12/17) ... Protected QB Matt Moore in his first start since 2011 ... Moore completed 12-of-18 (66.7 pct.) throws for 236 yards and four touchdowns ... Moore also earned a 126.2 QB rating ... Started at center in the 34-31 win at Buffalo (12/24) ... Blocked for RB Jay Ajayi who rushed a careerhigh 32 times for 206 yards (6.4 avg.) and one touchdown ... Also protected QB Matt Moore who completed 16-of-30 passes (53.3 pct.) for 233 yards and two touchdowns ... O-line did not allow a sack on the day ... Played in 100th career game and started at center vs. New England (1/1/17) ... QB Matt Moore completed 24-of-34 passes (70.6 pct.) for 205 yards and two touchdowns ... Part of an o-line that did not allow a sack on the day ...

POSTSEASON: Started in the AFC Wild Card game at Pittsburgh (1/8/17).

**2015** (Bills) - Played in 16 games with four starts ... Saw action on special teams ... Replaced guard John Miller after he left the game due to injury at Miami (9/27).

**2014** (Bills) - Appeared in 16 games with nine starts for Buffalo ... Protected QB Kyle Orton who completed 287-of-447 passes (64.2 pct.) for 3, 018 yards and 18 touchdowns ... Helped RB Fred Jackson average 4.9 yards per rush at Detroit (10/5) ... Started at left guard vs. Kansas City (11/9) ... Helped pave the way for Orton's first rushing touchdown of the season at Denver (12/7).

**2013** (Bills) - Saw action in 16 games with 16 starts for Buffalo ... Blocked for a running back duo (C.J. Spiller and Fred Jackson) that each exceeded 800 rushing yards ... Helped RB C.J. Spiller rush for 103 yards vs. Carolina (9/15) ... Recorded one fumble recovery vs. Baltimore (9/29) ... Part of an offensive line that did not allow a sack or quarterback hit and helped the rushing attack amass 241 yards vs. Kansas City (11/3) ... Blocked for Jackson who rushed for 105 yards and one touchdown on 18 carries (5.8 avg.) vs. Miami (12/22).

**2012** (Bills) - Played in 13 games with 13 starts for Buffalo ... Inactive for three games due to injury ... Helped the offense hold opponents to 30 sacks (fifth fewest in the AFC) ... Helped

the rushing attack average 138.6 yards per game (ranked No. 2 in the AFC) ... Blocked for RB C.J. Spiller who rushed for 169 yards and one touchdown on 14 carries (12.1 avg.) at N.Y. Jets (9/9) ... Part of an offense that produced a 100-yard rusher (C.J. Spiller - 107) and a 100-yard receiver (Stevie Johnson - 106) at Indianapolis (11/25).

**2011** (Bills) - Played in 13 games with 13 starts for Buffalo ... Inactive for three games due to injury ... Part of an offensive line that allowed a league-best 23 sacks and ranked No. 5 with 4.9 yards per rush ... Started at right guard and blocked for a rushing attack that amassed 163 yards on 39 carries at Kansas City (9/11) ... Started at right guard and moved to center after Eric Woods left the game due to injury at Dallas (11/13) ... Made first career start at center at N.Y. Jets (11/27).

**2010** (Bills) - Appeared in 10 games with two starts for Buffalo ... Missed four games due to injury and was inactive for an additional two games ... Made first NFL start at right guard vs. Pittsburgh (11/28) ... Started at right guard and moved to center in the first quarter after C Geoff Hangartner left the game due to injury at Minnesota (12/5) ... Placed on injured reserve on Dec. 7.

2009 (Bills) - Inactive for the entire season for Buffalo.

### COLLEGE

Four-year starter (2005-08) at Wisconsin ... Started 50 career games, 34 at right guard and 16 at right tackle ... Started 11 games as a senior in 2008 ... Earned first-team All-Big Ten by Athlon Sports, Lindy's and Blue Ribbon College Yearbook ... Also named by Phil Steele as a fourth-team All-American ... Started 13 games (10 at right guard and three at right tackle) as a junior in 2007 ... Earned third-team honors from The NFL Draft Report and second-team All-Big Ten honors ... Helped the offense rank No. 2 in the Big Ten and No. 21 in the nation in rushing yards (200.8 avg.) ... Started all 14 games as a sophomore in 2006 ... Part of an offensive line that posted a 211.5 passing yard average and 161.2 rushing yards per game ... Started 12 games as a freshman in 2005 ... Named a second-team Freshman All-American selection by the Sporting News and Rivals.com ... Majored in biology.

# **PERSONAL**

Prepped at Hudson (Wis.) High School ... Rated as one of the top 55 players in the Midwest by Super Prep as a senior ... Rated the third-best player in Wisconsin by Rivals.com ... Named to Prep Star's All-American team ... Earned first-team all-state honors from the Milwaukee Journal Sentinel as a senior ... Was a first-team all-conference selection ... Served as team captain and named team MVP ... Started every game as a junior and senior ... Also lettered in basketball and track and field ... Placed fifth in shot put at the Division I state meet as a senior ... Participated in the 2017 Miami Dolphins Business Combine ... Married to Emily with one son ... Last name is pronounced ERR-bick ... Born Sept.23, 1985.

#### KRAIG URBIK'S NFL REGULAR SEASON STATISTICS

**GAMES/STARTS:** (Buffalo) 2010: 10/2, 2011: 13/13, 2012: 13/13, 2013: 16/16, 2014: 16/9, 2015: 16/4, (Miami) 2016: 16/6 **NFL TOTALS: 100/63** 

### KRAIG URBIK'S NFL PLAYOFF STATISTICS

**GAMES/STARTS:** 2016: 1/0

### **DOLPHINS BEFORE AND AFTER BYES**

Since the NFL first instituted the open week in 1990, the Dolphins are 14-13 in games preceding the bye week. Miami owns a 16-12 record in games following a bye week.



# 91 // DE CAMERON WAKE

HT: 6-3 // WT: 263 // BORN: 1/30/82 // COLLEGE: PENN STATE '05 ACQUIRED: FA, 2009 // NFL: NINTH SEASON // DOLPHINS: NINTH SEASON

# **PRO CAREER**

CAREER PRO BOWL SELECTIONS: 4 (2010, 2012, 2013, 2014, 3026).

**CAREER TRANSACTIONS:** Signed by the Dolphins on Jan. 19, 2009 ... Signed by the BC Lions of the Canadian Football League in May 2007 ... Waived by the N.Y. Giants on June 22, 2005 ... Originally signed with the N.Y. Giants as an undrafted college free agent on May 6, 2005.

2015 (Dolphins) - Played in 16 games with 11 starts ... Recorded 29 tackles (22 solo), 11.5 sacks, one interception, two passes defensed and five forced fumbles ... Finished third in the AFC and tied for sixth in the NFL with 11.5 sacks ... His 81.5 career sacks moved him into a tie for second place (Pittsburgh LB James Harrison) among undrafted players in NFL history ... The 81.5 sacks also moved him in front of Hall of Fame DE/LB Jason Taylor (80.5) for the most sacks by a Dolphins player in their first eight seasons with the team ... Wake is one of three NFL players (DE Julius Peppers, 2015 and DE John Abraham, 2012-13) in the past decade to have a double-digit sack season at age 34 or older ... His nine forced fumbles since the start of the 2015 season lead the NFL ... Recorded two tackles (one solo), one sack and one forced fumble vs. Cleveland (9/25)  $\dots$  Sacked QB Cody Kessler for a loss of 7 yards and forced a fumble that was recovered by DE Jason Jones  $\dots$  Made first start of the season vs. Pittsburgh (10/16) ... Registered two tackles (one solo tackle) and 0.5 sacks ... Split a sack with DE Andre Branch on third down for a loss of 4.5 yards ... Recorded two tackles (one solo) and 1.5 sacks vs. Buffalo (10/23) ... Sacked QB Tyrod Taylor for a loss of 5 yards on third-and-12 in the first quarter ... Split a sack with DE Andre Branch for a loss of 6 yards in the fourth quarter ... Totaled four solo tackles, two sacks and two forced fumbles in the 27-23 victory vs. N.Y. Jets (11/6) ... Recorded two strip-sacks on QB Ryan Fitzpatrick in the first half ... This was his 15th career game with two-or-more sacks, which ranks No. 2 in team history behind DE/LB Jason Taylor (25) ... Registered three tackles (two solo) and 1.5 sacks in the 31-24 win at San Diego (11/13) ... Combined with DE Mario Williams to sack QB Philip Rivers for a loss of 3 yards ... Recorded two solo tackles and one sack in the 14-10 victory at Los Angeles (11/20) ... Sacked QB Jared Goff on third-and-4 for a loss of 9 yards with 2:32 remaining in the second quarter ... Tallied three tackles (two solo) and one sack in the 31-24 win vs. San Francisco (11/27) ... Sacked QB Colin Kaepernick for a loss of 9 yards on third-and-3 in the third quarter ... Made two solo tackles, one sack and one forced fumble vs. Arizona (12/11) ... Forced a RB David Johnson fumble in the first quarter ... Sacked QB Carson Palmer for a loss of 9 yards on third-and-2 in the second quarter, pushing back a field goal attempt that was ultimately missed ... Recorded two solo tackles, one sack, one interception, one pass defensed and one forced fumble in the 34-13 win at N.Y. Jets (12/17) ... Had a strip-sack of QB Bryce Petty on third-and-4 in the first quarter ... Recorded his first career interception, returning it for 12 yards in the second quarter ... He is the first Dolphins defensive lineman with a forced fumble and interception in the same game since 2006, when DE Jason Taylor did it twice (11/5/06 at Chicago and 11/19/06 vs. Minnesota) ... Tallied three tackles (two solo) and one sack in the 34-31 victory at Buffalo (12/24) ... Sacked QB Tyrod Taylor for a loss of 12 yards on third-and-10 ... Elected by teammates to serve as a season-long team captain ...

POSTSEASON: Recorded six tackles (three solo) in the AFC Wild Card game at Pittsburgh (1/8/17) ...

PRÓ BOWL: Selected to start for the AFC in the 2017 Pro Bowl, his fifth selection (2010, 2012-16) ... Did not record any statistics in the AFC's 20-13 victory ...

HONORS: Named second-team AP All-Pro as an edge rusher ... Awarded the Ed Block Courage Award and Don Shula Leadership Award as voted on by his teammates ... Ranked No. 62 overall on the NFL Network's "The Top 100 Players of 2017" as voted on by the players ...

AMONG NFL SACK LEADERS: Wake's 11.5 sacks ranked No. 3 in the AFC and tied for

No. 6 in the NFL in 2016:

2016 NFL SACK LEADERS							
PLAYER	TEAM	NO.					
1. Vic Beasley Jr.	Atlanta	15.5					
2. Von Miller	Denver	13.5					
3. Lorenzo Alexander	Buffalo	12.5					
Markus Golden	Arizona	12.5					
Danielle Hunter	Minnesota	12.5					
6. CAMERON WAKE	MIAMI	11.5					
Cliff Avril	Seattle	11.5					

AMONG NFL FORCED FUMBLE LEADERS: Wake leads the NFL with nine forced fumbles since 2015:

NFL FORCED FUMBLE LEADERS FROM 2015-16								
PLAYER	TEAM	NO.						
1. CAMERON WAKE	MIAMI	9						
2. Vic Beasley Jr.	Atlanta	8						
Chandler Jones	New England/Arizona	8						
4. Cliff Avril	Seattle	7						
Jamie Collins	New England/Cleveland	7						
Melvin Ingram	San Diego	7						
Khalil Mack	Oakland	7						
Von Miller	Denver	7						
Bruce Irvin	Seattle/Oakland	7						

MULTI-SACK GAMES: Wake had three multiple sack (1.5 or more) games in 2016, recording 2.0 sacks vs. N.Y. Jets (11/6), 1.5 sacks vs. Buffalo (10/23) and 1.5 sacks at San Diego (11/13) ... He has totaled 20 multiple-sack games in his career and the Dolphins are 12-8 in those contests ... He has 15 games with two or more sacks, which is second in Dolphins history:

MOST GAMES WITH TWO	O OR MORE SACKS IN DOLPH	IINS HISTORY
PLAYER	YEARS	NO.
1. Jason Taylor	1997-07, 09, 11	25
2. CAMERON WAKE	2009-16	15
3. Trace Armstrong	1995-00	12
Jeff Cross	1988-95	12
5. Doug Betters	1978-87	8

NFL SACK LEADERS FROM 2009-16: Wake's 80.5 sacks in the last seven years (dating back to the start of the 2009 season) is tied for the fourth-highest total among NFL players in that span:

NFL SACK LEADERS FROM 2009-16										
PLAYER	TEAM(S)	2009	2010	2011	2012	2013	2014	2015	2016	TOTAL
1. DeMarcus Ware	Dal./Den.	11.0	15.5	19.5	11.5	6.0	10.0	7.5	4.0	85.0
2. CAMERON WAKE	MIAMI	5.5	14.0	8.5	15.0	8.5	11.5	7.0	11.5	81.5
3. Jared Allen	Min./Chi.	14.5	11.0	22.0	12.0	11.5	5.5	2.0	-	78.5
4. J.J. Watt	Houston	_	-	5.5	20.5	10.5	20.5	17.5	1.5	76.0
5. Von Miller	Denver	_	_	11.5	18.5	5.0	14.0	11.0	13.5	73.5

AMONG DOLPHINS CAREER SACK LEADERS: Wake's 81.5 sacks with the Dolphins ranks second among the team's all-time sack leaders:

MIAMI DOLPHINS ALL-TIME CAREER SACK LEADERS										
PLAYER	YEARS	NO.								
1. Jason Taylor	1997-07, 2009, 2011	131.0								
2. CAMERON WAKE	2009-16	81.5								
3. Bill Stanfill	1969-76	67.5								
4. Doug Betters	1978-87	65.5								
5. Vern Den Herder	1971-82	64.0								
6. Jeff Cross	1988-95	59.5								
7. Trace Armstrong	1995-00	56.5								
8. Bob Baumhower	1977-86	39.5								
Kim Bokamper	1977-85	39.5								
10. A.J. Duhe	1977-84	38.5								

**SACKS IN FIRST EIGHT DOLPHINS SEASONS:** In his first eight years with the Dolphins (2009-16), Wake has recorded 81.5 sacks ... That is the most sacks by any Dolphins player in his first eight seasons with the team:

MOST SACKS IN FIRST EIGHT SEASONS WITH DOLPHINS									
PLAYER 1. CAMERON WAKE	YEARS 2009-16	NO. 81.5							
Jason Taylor     Bill Stanfill	1997-04 1969-76	80.5 69.5							
4. Doug Betters 5. Jeff Cross	1978-85 1988-95	61.5 59.5							

UNDRAFTED PLAYER SACK LEADERS: With 81.5 sacks in his career, Wake is tied for second in NFL history (since sacks were recognized as an official statistic in 1982) for most career sacks by players who were undrafted (does not include supplemental draft picks):

MOST SACKS BY UNDRAFTED PLAYERS IN NFL HISTORY (1982-2016)								
PLAYER	YEARS	NO.						
1. John Randle	1990-03	137.5						
2. CAMERON WAKE	2009-16	81.5						
James Harrison	2004-14	81.5						
4. Chris Clemons	2004-15	69.0						
5. Adewale Ogunleye	2001-10	67.0						

**SEVEN-PLUS SACK SEASONS:** Wake and Julius Peppers (Chicago, Green Bay) are the only NFL players who have recorded seven-or-more sacks in each of the past seven seasons (2010-16) ...

CONSECUTIVE GAMES WITH A SACK: Recorded at least one sack in five straight games Oct. 23 vs. Buffalo through Nov. 27 vs. San Francisco) and had a total of 7.0 sacks in those contests ... It tied the longest streak of consecutive games with at least one sack in his career with a five-game streak in 2012 (Sept. 30 at Arizona through Nov. 4 at Indianapolis) and 2014 (Oct. 12 vs. Green Bay through Nov. 9 at Detroit).

**2015** (**Dolphins**) - Played in and started the first seven games ... Placed on injured reserve on Nov. 2 ... Recorded nine tackles (seven solo), seven sacks, one pass defensed and four forced fumbles ... All seven of his solo tackles were sacks ... Totaled four solo stops and four sacks, including two forced fumbles, in the 38-10 win at Tennessee (10/18) ... All four sacks came in the first half, which tied a mark for most sacks in a first half by an NFL player since 1991 ... His four sacks were tied for the fourth-most in a single-game in Dolphins history ... His four-sack performance gave him 67.0 for his career and also moved him ahead of Vern Den Herder (64.0) and Doug Betters (65.5) into third place in team history in all-time sacks ... Joined Hall of Fame defensive end Reggie White as the only undrafted players to have multiple career games with four-plus sacks since the statistic became official in 1982 ... Earned

AFC Defensive Player of the Week honors in Week 6 ... Backed up his performance with a two-sack outing vs. Houston (10/25) ... Also forced two fumbles and recorded a pass defensed ... Posted two tackles (one solo) and one sack before suffering a season-ending injury at New England (10/29) ... The sack gave him 70.0 for his career as he surpassed Bill Stanfill (69.5) for second-most in team history ... His seven sacks in three games were the most in a three-game span in Dolphins history ...

THREE-PLUS SACK GAMES: Wake's four-sack game at Tennessee (10/18) gave him a total of five games with three or more sacks, which is second in team history:

MOST GAMES WITH THREE OR MORE SACKS IN DOLPHINS HISTORY								
PLAYER	YEARS	NO.						
1. Jason Taylor	1997-07, 09, 11	6						
2. CAMERON WAKE	2009-16	5						
3. Jeff Cross	1988-95	4						
4. Adewale Ogunleye	2000-03	2						
5. Doug Betters	1978-87	2						

**PLAYER OF THE WEEK:** Wake was named as the AFC Defensive Player of the Week for Week 6, following his performance at Tennessee (10/18) ... In that contest, Wake totaled four solo stops and four sacks, including two forced fumbles ... All four sacks came in the first half, which tied a mark for most sacks in a first half by an NFL player since 1991 ... His four sacks tied the fourth-most in a single-game in Dolphins history.

2014 (Dolphins) - Started all 16 games ... Recorded 38 tackles (32 solo), 11.5 sacks, three passes defensed, three forced fumbles and one fumble recovery ... For the third-consecutive year and the fourth time in five years, Wake landed a spot on the NFL Network's Top 100 list ... He placed at No. 39 for 2015 in the rankings based on a vote of players after finishing 66th for 2014, 89th on the list in 2013 and 63rd in 2011 ... Started vs. New England (9/7) and produced two sacks and two forced fumbles ... Was the first Dolphins player to record at least two sacks and two forced fumbles in the same game since LB Charlie Anderson recorded two sacks and two forced fumbles on Nov. 15, 2009 against Tampa Bay ... Recorded his third sack of the season vs. Green Bay (10/12) when he took down QB Aaron Rodgers for a loss of 6 yards in the first quarter ... He later split a sack with DE Olivier Vernon to bring his season total to 3.5 ... Recorded a sack of Bears QB Jay Cutler in the fourth quarter of Miami's 27-14 win at Chicago (10/19) ... On the play, he forced a fumble and recovered it, giving him the second fumble recovery of his career ... Recorded a sack for a loss of 3 yards in the second quarter at Jacksonville (10/26) ... The sack moved him past Trace Armstrong for sixth-most sacks in franchise history ... Notched a third quarter sack vs. San Diego (11/2) ... Wake's 2.0 sacks at Detroit (11/9) moved him past Jeff Cross for the fifth-most sacks in franchise history and improved his career total to 60.0, moving him past Bill Stanfill for most sacks by a player through their first six seasons with the team ... His sacks against Detroit resulted in him registering a sack in five straight games ... Recorded his 9.5 sack of the season in the third guarter at N.Y. Jets (12/1) ... Recorded a sack in the second guarter vs. Minnesota (12/21) for a loss of 5 yards and another in the fourth quarter for a loss of 4 yards ... His 11.5 sacks on the season were the third time in his career he has recorded double-digit sacks in a season (14.0 in 2010 and 15.0 in 2012), becoming the fourth Dolphins player since sacks became an official statistic in 1982 to record double-digit sacks in at least three seasons with the team -

Jason Taylor (six seasons), Trace Armstrong (three seasons) and Jeff Cross (three seasons) ... CONSECUTIVE GAMES WITH A SACK: Recorded at least one sack in five straight games (Oct. 12 vs. Green Bay through Nov. 9 at Detroit) and had a total of 6.5 sacks in those contests ... It tied the longest streak of consecutive games with at least one sack in his career with a five game streak in 2012 (Sept. 30 at Arizona through Nov. 4 at Indianapolis) and 2016 (Oct. 23 vs. Buffalo through Nov. 27 vs. San Francisco) ...

PLAYER OF THE WEEK: Wake was named as the AFC Defensive Player of the Week for Week 1, following his performance vs. New England (9/7) ... In that contest, he had three tackles, two sacks, two quarterback hits and recorded two forced fumbles in the Dolphins 33-20 victory ... Wake became the first Dolphins defensive player to win the Player of the Week Award for an opening week performance since 2001 when linebacker Zach Thomas was selected for his performance against the Tennessee Titans on September 9, 2001 ...

HONORS: Named second-team All-Pro by the Associated Press ... Named to CBSSports.com's Midseason All-Pro Team by Pete Prisco ...

PRO BOWL: Wake was named to the 2015 NFL Pro Bowl team ... It marked his fourth selection to the Pro Bowl and his third as a defensive end ... He made the Pro Bowl in 2011

as a linebacker ... He is one of only three Dolphins to make the Pro Bowl at different positions, joining Randy Starks, who made it as a defensive end in 2010 and as a defensive tackle in 2012, and Mike Pouncey, who made it as a center in 2013 and a guard in 2014.

**2013** (Dolphins) - Started 15 games ... Inactive at New Orleans (9/30) due to a knee injury ... Recorded 37 tackles (29 solo), 8.5 sacks and two forced fumbles ... Also had two points via a safety ... Had 2.5 sacks at Cleveland (9/8) for the 10th multi-sack game of his career ... Had five tackles, including three sacks of Bengals QB Andy Dalton for a total of 23 yards in losses, vs. Cincinnati (10/31) ... It was his second multi-sack game of the season and the 11th multi-sack game of his career ... Was named as AFC Defensive Player of the Week for his efforts ... Posted four tackles including one sack, tackling QB Philip Rivers for a 5-yard loss, vs. San Diego (11/17) ... The sack came on a second-and-2 on the Chargers' 42-yard line with 56 seconds left in the game and the Dolphins protecting a 20-16 lead ... Recorded three tackles, one sack for 2 yards in losses and one forced fumble at Pittsburgh (12/8) ... The sack and the forced fumble came on the same play when he sacked QB Ben Roethlisberger for a 2-yard loss and forced him to fumble on the play ... The fumble was recovered by Randy Starks on the Steelers 31-yard line and the turnover led to the Dolphins' first touchdown of the game ... Had three tackles including one sack, tackling Patriots QB Tom Brady for a 7-yard loss, vs. New England (12/15) ...

MULTIPLE SACK GAMES: Wake had two multiple (1.5 or more) sack games in 2013 with 3.5 sacks vs. Cincinnati (10/31) and 2.5 sacks at Cleveland (9/8) ... The Dolphins were 2-0 in

those games ...

PLAYER OF THE WEEK: Wake was named as the AFC Defensive Player of the Week for Week 9, following his performance vs. Cincinnati (10/31) ... In that contest, he had five tackles, including three sacks of Bengals QB Andy Dalton ... When he sacked Dalton for a 9-yard loss in the first quarter, he also forced Dalton to fumble and then went on to recover that fumble ... His third sack came on the last play of the game when he tackled Dalton in the end zone for an 8-yard loss and his first-career safety with 6:42 remaining in overtime to give the Dolphins a 22-20 win ... It was only the third time in NFL history an overtime game ended with a safety ... The honor marked the first time that Wake has been selected as the AFC Defensive Player of the Week ... He was honored in 2012 as the AFC Defensive Player of the Month for October ... He became the first Dolphins defensive player to win the award since Week 5 of the 2012 season when Randy Starks was selected for his performance against the Cincinnati Bengals on Oct. 7, 2012 ...

PRO BOWL: Wake was named to the 2014 NFL Pro Bowl team ... It marked his third selection to the Pro Bowl team and his second as a defensive end.

2012 (Dolphins) - Started all 16 games ... Moved to defensive end after playing linebacker for the first three seasons of his Dolphins career ... Recorded 53 tackles (38 solo), 15 sacks, three forced fumbles and one pass defensed ... His 15 sacks were the most of his career, surpassing his previous high of 1'4 sacks in 2010 ... It also marked the second time in his career he recorded double figures in sacks for the season ... Recorded five tackles, including 4.5 sacks for a total of 30.5 yards in losses, tackling QB Kevin Kolb four times for 29 yards in losses and sharing a 3-yard sack of Kolb with Koa Misi, at Arizona (9/30) ... Wake's 4.5 sacks are the fourth-best single-game total in Dolphins history ... It was the seventh multi-sack game of his career ... Posted five tackles, including one sack for 5 yards, at Cincinnati (10/7) ... He shared a 7-yard sack of QB Andy Dalton with Kevin Burnett and a 3-yard sack of Dalton with Randy Starks ... Registered three tackles including one sack vs. St. Louis (10/14), tackling QB Sam Bradford for a 4-yard loss ... It marked the third straight game he recorded at least one sack ... Had one tackle at the N.Y. Jets (10/28), a 7-yard sack of QB Mark Sanchez ... Posted four tackles including one sack, tackling QB Andrew Luck for a 14-yard loss, at Indianapolis (11/4) ... Forced Luck to fumble on that sack, but the ball was recovered by the Colts ... Recorded five tackles, including one sack at Buffalo (11/15), tackling QB Ryan Fitzpatrick for a 3-yard loss ... Registered three tackles vs. New England (12/2), including 1.5 sacks for 9.5 yards in losses, tackling Patriots QB Tom Brady for a 6-yard loss and sharing a 7-yard sack of Patriots QB Tom Brady with Paul Soliai ... It was his second multi-sack game of the season and the eighth such game of his career ... Had six tackles, including three sacks of QB Colin Kaepernick for a total of 13 yards in losses, at San Francisco (12/9) ... It was his third multisack game of the season and the ninth such game of his career ... Posted three tackles, including one sack of QB Ryan Fitzpatrick for a 6-yard loss vs. Buffalo (12/23) ...

AMONG NFL SACK LEADERS: Wake's 15 sacks ranked No. 3 in the AFC and No. 4 in the NFL in sacks in 2012:

2012 NFL SACK LEADERS								
PLAYER	TEAM	NO.						
1. J.J. Watt	Houston	20.5						
2. Aldon Smith	San Francisco	19.5						
3. Von Miller	Denver	18.5						
4. CAMERON WAKE	MIAMI	15.0						
5. Clay Matthews	Green Bay	13.0						

AMONG DOLPHINS SACK LEADERS: Wake's 15 sacks in 2012 are tied for the sixth-highest single-season sack total in Dolphins history ... He has accounted for two of the top 11 single-season sack totals in club annals ... He joins Jason Taylor (two times – 2000, 2002) as the only players in Dolphins history to have multiple seasons of 14 or more sacks:

MIAMI DOLPHINS SINGLE-SEASON SACK LEADERS							
PLAYER	YEAR	NO.					
1. Bill Stanfill	1973	18.5					
Jason Taylor	2002	18.5					
3. Joey Porter	2008	17.5					
4. Trace Armstrong	2000	16.5					
5. Doug Betters	1983	16.0					
6. Adewale Ogunleye	2003	15.0					
CAMERON WAKE	2012	15.0					
8. Jason Taylor	2000	14.5					
9. Doug Betters	1984	14.0					
Bryan Cox	2002	14.0					
CAMERON WAKE	2010	14.0					

Wake had three multiple-sack games in 2012 (4.5 sacks at Arizona (9/30), 1.5 sacks vs. New England (12/2) and 3.0 sacks at San Francisco (12/9)) ... His 4.5 sacks at Arizona are the fourth-highest single-game sack total in Dolphins history:

MOST SACKS IN A SINGLE GAME IN DOLPHINS HISTORY									
PLAYER	OPP., DATE	SACKS							
1. Bill Stanfill	vs. Jets, 10/7/73	5.0							
Vern Den Herder	vs. Buffalo, 10/21/73	5.0							
Bill Stanfill	vs. Buffalo, 11/17/74	5.0							
4. CAMERON WAKE	AT ARIZONA, 9/30/12	4.5							
5. Six times		4.0							

With his 4.5 sacks at Arizona coupled with his three sacks at San Francisco (12/9), Wake became the first Dolphins player to have multiple games of three or more sacks in a season since Jason Taylor in 2005, when he had three sacks at Oakland on Nov. 17 and three sacks against the N.Y. Jets on Dec. 18 that year ...

CONSECUTIVE GAMES WITH A SACK: Recorded at least one sack in five-straight games (Sept. 30 at Arizona through Nov. 4th at Indianapolis) and had a total of 8.5 sacks in those contests ... It surpassed his previous high of four straight games with at least one sack, which he recorded on Nov. 18, 2010 vs. Chicago through Dec. 12, 2010 at the N.Y. Jets ...

PLAYER OF THE MONTH: Named as AFC Defensive Player of the Month for October ... He recorded nine tackles and three sacks as the Dolphins went 3-0 and were the only team in the AFC to go undefeated in October ... It marked the first Player of the Month Award in his career ... He became the first Dolphins defensive player to win that monthly award since Joey Porter accomplished the feat in October 2008 ... This was the 12th time in franchise history that a defensive player had been selected for this award and fifth time that a defensive end has received the honor ...

HONORS: Named first-team All-Pro by the Associated Press, Pro Football Writers Association, The Sporting News and Sports Illustrated (Peter King) ...

PRO BOWL: Named as a starting defensive end on the AFC Pro Bowl squad ... Recorded a 6-yard sack of Saints guarterback Drew Brees in the first guarter.

**2011 (Dolphins)** - Played in all 16 games with 14 starts ... Recorded 42 tackles and a teamleading 8.5 sacks for 47.5 yards in losses ... Finished tied for 12th in the AFC in sacks ... Had three tackles, including one sack, vs. New England (9/12), tackling Patriots QB Tom Brady for a 1-yard loss ... Posted three tackles including one sack vs. Houston (9/18), tackling Texans QB Matt Schaub for a 5-yard loss ... Registered three tackles including one sack at San Diego (10/2), tackling Chargers QB Philip Rivers for an 8-yard loss ... Recorded two sacks vs. Denver (10/23), tackling Broncos QB Tim Tebow twice for a total of 9 yards in losses ... It was the sixth multiple-sack game of his career ... Had three tackles including a half-sack for 3.5 yards in losses at Kansas City (11/6), sharing a 7-yard sack of Chiefs QB Matt Cassel with Kevin Burnett ... Generated four tackles including one sack at Dallas (11/24), tackling Cowboys QB Tony Romo for an 8-yard loss ... Tied for the team lead with seven tackles including one sack at Buffalo (12/18), tackling Bills QB Ryan Fitzpatrick for a 10-yard loss ... Had two tackles including one sack at New England (12/24), tackling Patriots QB Tom Brady for a 3-yard loss.

2010 (Dolphins) - Started all 16 games at outside linebacker ... Finished with 57 tackles (48 solo), four passes defensed, three forced fumbles and led the team with 14 sacks for a total of 89.5 yards in losses ... Had four multiple-sack games in 2010 (two sacks on Dec. 12 at N.Y. Jets, 1.5 sacks on Dec. 5 vs. Cleveland, two sacks on Nov. 7 at Baltimore and three sacks on Oct. 17 at Green Bay) and the Dolphins were 2-2 in those games ... Opened the season at Buffalo (9/12) with three tackles, including a sack of QB Trent Edwards for a 5-yard loss and added two passes defensed ... Had four tackles, including one sack and a forced fumble, at Minnesota (10/19) ... The forced fumble came when he sacked QB Brett Favre for a 5-yard loss in the end zone and forced him to fumble, which was recovered by Koa Misi for a touchdown ... It proved the winning margin in the Dolphins' 14-10 win ... Recorded five tackles, including a sack of QB Tom Brady for a 6-yard loss, vs. New England (10/4) ... Had three tackles, each of them a sack of QB Aaron Rodgers for a total of 24 yards in losses, at Green Bay (10/17) ... It was the most sacks by a Dolphins player since Joey Porter had four sacks on Sept. 21, 2008 at New England ... Combined with Yeremiah Bell to sack QB Ben Roethlisberger for an 8-yard loss which caused Roethlisberger to fumble vs. Pittsburgh (10/24) ... Recorded two sacks of QB Joe Flacco for a total of 7 yards in losses at Baltimore (11/7) ... Posted six tackles, including a sack of QB Jay Cutler for an 8-yard loss which forced him to fumble on the play vs. Chicago (11/18) ... Had two tackles including a sack of QB Bruce Gradkowski at Oakland (11/28) ... Finished with four stops, including 1.5 sacks for 12.5 yards in losses, vs. Cleveland (12/5) sacking QB Jake Delhomme once for an 8-yard loss and combining with Tony McDaniel for a 9-yard sack of Delhomme ... Had five tackles including two sacks at N.Y. Jets (12/12) ... Both sacks of Mark Sanchez occurred on the Jets' final drive, once on second down and once on fourth down, to allow the Dolphins to protect their 10-6 lead and win the game ...

AMONG 2010 NFL SACK LEADERS: Wake posted 14.0 sacks in 2010 which ranked second in the AFC and third in the NFL in sacks:

2010 NFL SACK LEADERS								
PLAYER	TEAM	NO.						
1. DeMarcus Ware	Dallas	15.5						
2. Tamba Hali	Kansas City	14.5						
3. CAMERON WAKE	MIAMI	14.0						
4. Clay Matthews	Green Bay	13.5						
5. John Abraham	Atlanta	13.0						

HONORS: Named first-team All-Pro by The Sporting News and Sports Illustrated (Peter King) ... Earned second-team All-NFL honors from the Associated Press ... Ranked 63rd overall on the NFL Network's Top 100 Players of 2010 as voted on by the players themselves ... Was a starter at outside linebacker for the 2010 AFC Pro Bowl team ... It marked his first Pro Bowl selection ... He became the eighth linebacker in Dolphins history to be chosen to the Pro Bowl, joining Nick Buoniconti (1972-73), Kim Bokamper (1979), A.J. Duhe (1984), John Offerdahl (1986-90), Bryan Cox (1992, 1994-95), Zach Thomas (1999-2003, 2005-06) and Joey Porter (2008) ... He also became just the fifth Dolphins linebacker to be chosen to start in a Pro Bowl, joining Offerdahl (1986, 1988-90), Cox (1992), Thomas (1999, 2002-03, 2006) and Porter (2008).

**2009** (Dolphins) - Played in 14 games with one start ... Inactive for two games ... Finished with 11 tackles (10 solo), 5.5 sacks for a total of 28.5 yards in losses, a forced fumble and a pass defensed ... Added 11 special teams tackles ... Inactive for the first two games of the season ... Made NFL debut in reserve role at San Diego (9/27) and made a tackle on the first play of his career on the game's opening kickoff ... Recorded six stops, including 2.5 sacks, vs. Buffalo (10/4) ... They were the first sacks of his NFL career ... Wake's 2.5 sacks are the third-highest single-game total by a rookie or first year player in Dolphins history, behind only linebacker A.J. Duhe (Nov. 6, 1977 at N.Y. Jets) and defensive end Marco Coleman (Oct. 25, 1992 vs. Indianapolis), who each recorded three sacks in a game ... Had one tackle, a 4-yard sack of QB Tom Brady, at New England (11/8) ... Registered two tackles including one sack, tackling QB Josh Freeman for a 9-yard loss, vs. Tampa Bay (11/15) ... Made one tackle, a 3-yard sack of QB David Garrard, at Jacksonville (12/13) ... Started the season finale vs. Pittsburgh (1/3/10).

**2007-08 (CFL)** - Recorded 39 sacks in two seasons as a member of the Canadian Football League's B.C. Lions ... Named CFL Defensive Player of the Year in both 2007 and 2008 ... Recorded 65 tackles and a league-high 23 sacks while recovering three fumbles in 2008 ... Captured second consecutive Norm Fieldgate Trophy, awarded to the outstanding defensive player in the West Division ... Named 2008 TSN's Friday Night Gladiator of the Year for his effort, toughness and sacrifice on the weekly CFL national broadcast, becoming the first defensive player to win the award ... Selected as an All-Western Division performer ... Totaled 72 tackles along with a league-leading 16 sacks and a blocked field goal during his rookie campaign in 2007 ... Became the first player in CFL history to be named Rookie of the Year and Defensive Player of the Year in the same season ... Also named an All-Western Division selection.

**2005** (**Giants**) - Signed with the N.Y. Giants as an undrafted college free agent on May 6, 2005, but was waived on June 22.

# COLLEGE

Four-year letterwinner (2001-04) at Penn State ... Played mainly as a linebacker for the Nittany Lions, but also played the defensive end position ... Finished his collegiate career with 191 total tackles, two forced fumbles, 8.5 sacks and 24 tackles for losses as well as seven blocked kicks ... Majored in sociology.

### PERSONAL

Attended DeMatha High School in Hyattsville, Maryland ... Named the Washington Post's Defensive Player of the Year as a senior in 1999 ... After being released by the N.Y Giants, Wake entered the corporate world and spent 2006 as a mortgage broker, before he resumed his professional football career in Canada with the B.C. Lions ... Participated in the three-day Miami Dolphins Stephen Ross Externship Experience in July 2016 in New York ... Donated money to help purchase toys and meals for the holidays ... Participated in community outreach while in Hawaii at the Pro Bowl ... Played video games with kids with disabilities at Dave & Buster's from charities in Miami-Dade, Broward and Palm Beach counties ... Shopped with children from schools during the Kids and Fins Publix Shopping Spree ... Worked with local schools in team's Dave & Buster's and go-karting events ... Participated in the Miami Dolphins "All-Community Team" program along with his fellow defensive linemen under the group name "First Line of Defense" ... As part of the program, they purchased tickets, food vouchers, T-shirts and parking to each of the team's regular season home games and donated them to a charitable organization ... Participated in the 2017 Miami Dolphins Business Combine during the offseason ... Awarded the Ed Block Courage Award and Don Shula Leadership award as voted on by his teammates ... Full name is Derek Cameron Wake, born Jan. 30, 1982 in Beltsville, Md.

CAMERON WAKE'S NFL REGULAR SEASON STATISTICS															
TACKLES									NTER	CEP	TIOI	NS	FU	MB	LES
YEAR TEA	VI GP	GS	TOT	<b>SOLO</b>	<b>ASST</b>	SK	YDS	NO	<b>YDS</b>	LG	TD	PD	FF	FR	YDS
2009 Mian	ni 14	1	11	10	1	5.5	28.5	0	0	-	0	1	1	0	0
2010 Mian	ni 16	16	57	48	9	14.0	89.5	0	0	-	0	4	3	0	0
2011 Mian	ni 16	14	42	37	5	8.5	47.5	0	0	-	0	2	0	0	0
2012 Mian	ni 16	16	53	38	15	15.0	92.0	0	0	_	0	1	3	0	0
2013 Mian	ni 15	15	37	29	8	8.5	56.0	0	0	_	0	0	2	1	0
2014 Mian	ni 16	16	38	32	6	11.5	59.5	0	0	_	0	3	3	1	0
2015 Mian	ni 7	7	9	7	2	7.0	39.0	0	0	_	0	1	4	0	0
2016 Mian	ni 16	11	29	22	7	11.5	90.5	1	12	12	0	2	5	0	0
NFL TOTAL	5 116	96	276	223	53	81.5	502.5	1	12	12	0	14	21	2	0

	CAMERON WAKE'S NFL PLAYOFF STATISTICS																
TACKLES									IN	NTER	EP.	TIOI	NS	FU	MB	LES	
l	YEAR	TEAM	GP	GS	TOT	<b>SOLO</b>	<b>ASST</b>	SK	YDS	NO	YDS	LG	TD	PD	FF	FR	YDS
l	2016	Miami	1	1	6	3	3	0.0	0.0	0	0	0	0	0	0	0	0

# **ADDITIONAL STATS**

Special Teams Tackles: 12 in 2009.

**Safeties:** 1 in 2013.

### SINGLE-GAME HIGHS

	•	MAGEE-GAME HIGHS
Tackles:	8 7	at Baltimore, 11/7/10
	-	at Buffalo, 12/18/11
	6	vs. Buffalo, 10/4/09
	6	vs. Chicago, 11/18/10
	6	at San Francisco, 12/9/12
	6	at Pittsburgh, 1/8/17*
Sacks:	4.5	at Arizona, 9/30/12
	4	at Tennessee, 10/18/15
	3	at Green Bay, 10/17/10
	3	at San Francisco, 12/9/12
	3	vs. Cincinnati, 10/31/13
Interceptions:	1	at N.Y. Jets, 12/17/16
Passes Defensed:	2	at Buffalo, 9/12/10
	1	12 times (last: at N.Y. Jets, 12/17/16)
Forced Fumbles:	2	vs. New England, 9/7/14
	2	at Tennessee, 10/18/15
	2	vs. Houston, 10/25/15
	2	vs. N.Y. Jets, 11/6/16
	1	13 times (last: at N.Y. Jets, 12/17/16)
Fumble Recoveries:	1	vs. Cincinnati, 10/31/13
	1	at Chicago, 10/19/14

<sup>\*</sup> Playoff game

# TALOR HAS THREE TOURS OF DUTY WITH DOLPHINS

When future Hall of Fame defensive end Jason Taylor played in the season opener on Sept. 12, 2011 vs. New England, he became the first player in team history to have been a member of the Dolphins' roster three different tours of duty interrupted by stints with other teams (1997-07, 2009, 2011). The last NFL player to appear in a game in three different stints with one franchise was linebacker Jeremiah Trotter, who played for the Philadelphia Eagles for a third time in 2009 after having previously played for them from 1998-2001 and 2004-06.



# 73 // DE JULIUS WARMSLEY

HT: 6-2 // WT: 297 // BORN: 5/16/90 // COLLEGE: TULANE '14 ACQUIRED: FA, 2016 // NFL: SECOND SEASON // DOLPHINS: SECOND SEASON

# PRO CAREER

CAREER TRANSACTIONS: Signed by the Dolphins on Jan. 10, 2017 ... Signed to the Dolphins practice squad on Oct. 31, 2016 ... Waived by the Dolphins on Oct. 26, 2016 ... Signed by the Dolphins on Jan. 5, 2016 ... Signed to the Dolphins practice squad on Dec. 17, 2015 ... Released from Seattle's practice squad on Dec. 1, 2015 ... Signed to Seattle's practice squad on Nov. 28, 2015 ... Released from Seattle's practice squad on Nov. 18, 2015 ... Signed to Seattle's practice squad on Nov. 10, 2015 ... Waived by Seattle on Sept. 5, 2015 ... Signed by Seattle on May 11, 2015 ... Waived by Seattle on May 5, 2015 ... Signed by Seattle's practice squad on Sept. 1, 2014 ... Waived by Houston on Aug. 30, 2014 ... Signed by Houston as an undrafted college free agent on May 19, 2014.

**2015** (**Dolphins**) - Played in five games ... Inactive for two games ... Spent nine games on the Dolphins practice squad ... Recorded eight tackles (four solo) ... Totaled two tackles (one solo) in first career game at Seattle (9/11) ... Registered two tackles (one solo) at New England (9/18) ... Recorded two solo tackles vs. Cleveland (9/25) ... Totaled one assisted tackle at Cincinnati (9/29) ... Registered one assisted tackle vs. Tennessee (10/9).

2015 (Seahawks/Dolphins) - Spent time on Seattle and Miami's practice squads.

2014 (Texans/Seahawks) - Spent time on Houston and Seattle's practice squads.

### **COLLEGE**

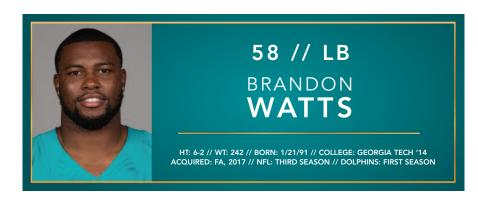
Four-year letterman at Tulane (2010-13) ... Played in 44 games with 24 starts ... Recorded career totals of 102 tackles (61 solo), 14.5 sacks, five pass breakups, four forced fumbles and one fumble recovery ... Added a pair of blocked kicks ... Finished his career ranked No. 5 in school history in tackles for loss (30.5) and No. 6 in sacks (14.5) ... Started all 13 games as a senior in 2013 with 10 starts at defensive tackle and three at defensive end ... Recorded 46 tackles (31 solo), six sacks, two pass breakups and two forced fumbles ... Earned first-team All-Conference USA honors ... Led the team with 18.5 tackles for loss and his 1.42 tackles for loss per game average was tops in C-USA ... Played in 11 games with nine starts as a junior in 2012 ... Started seven games at nose tackle, one at defensive tackle and one at defensive end ... Recorded 26 tackles (12 solo), three sacks and one forced fumble ... Added two blocked field goals ... Earned honorable mention All-C-USA honors ... Ranked No. 2 on the team with six tackles for loss and three sacks ... Played in all 13 games as a sophomore in 2011 ... Recorded 27 tackles (17 solo), 5.5 sacks, three pass breakups, one forced fumble and one fumble recovery ... Was second on the team with 5.5 sacks and tied for ninth in C-USA in sacks per game (Ó.42) ... Played in seven games with two starts as a true freshman in 2010 ... Recorded three tackles (one solo) ... Also competed in track and field as a true freshman ... Posted teambest distances in the javelin (60.33m) and discus (41.16m) ... Majored in business management.

### **PERSONAL**

Attended U.S. Military Preparatory School in West Point, New York in 2009 ... Started all six games along the defensive line ... Also competed in shot put and javelin for the track and field team ... Attended St. Michael's High School in Baton Rouge, Louisiana, where he lettered three seasons at tight end and defensive end ... Recorded 107 tackles and 13 sacks as a senior ... Earned first-team all-state and all-metro honors ... Selected to play in the 2008 U.S. Army Red Stick Bowl ... Recorded 82 tackles and seven sacks as a junior ... Recorded 30 tackles, 11 sacks, seven forced fumbles and three blocked kicks as a sophomore ... Also participated in basketball, weightlifting and track and field ... Named Athlete of the Year by the Advocate in Baton Rouge ... Handed out backpacks to South Florida youth as part of the Kids and Fins Back to School Kickoff event ... Participated in the Dolphins holiday toy and meal giveaways in 2016 ... Attended the Dolphins and AARP Foundation Million Meal Pack in April 2017 ... Participated in the 2017 Dolphins Business Combine at Hard Rock Stadium where he and teammates learned about the different behind-the-scenes jobs of an NFL team ... Engaged to Simonetti ... Born May 16, 1990.

# JULIUS WARMSLEY'S NFL REGULAR SEASON STATISTICS

				TACKLES					l IN	NTERC	CEPT	TIOI	NS	FU	MB	LES
YEAR	TEAM	GP	GS	TOT	<b>SOLO</b>	ASST	SK	YDS	NO	YDS	LG	TD	PD	FF	FR	YDS
2016	Miami	5	0	8	4	4	0.0	0.0	0	0	-	0	0	0	0	0



# **PRO CAREER**

**CAREER TRANSACTIONS:** Signed by the Dolphins on Jan. 10, 2017 ... Signed to the Dolphins practice squad on Sept. 6, 2016 ... Waived by Minnesota on Sept. 3, 2016 ... Activated from Minnesota's practice squad on Oct. 27, 2015 ... Signed to Minnesota's practice squad on Sept. 6, 2015 ... Waived by Minnesota on Sept. 5, 2015 ... Originally a seventh-round selection (223rd overall) by Minnesota in the 2014 NFL draft.

**2016** (Dolphins/Vikings) - Spent the entire season on the Dolphins practice squad ... Was with Minnesota during the offseason and training camp.

**2015** (Vikings) - Played in seven games ... Inactive for three games ... Spent the other six games on the practice squad ... Recorded three tackles (two solo) and one forced fumble ... Added four special teams tackles ... Totaled two tackles (one solo) at Oakland (11/15) ... Forced the first fumble of his career vs. Seattle (12/6).

**2014** (Vikings) - Played in two games ... Inactive for 14 games ... Made his NFL debut at Detroit (12/14) ... Recorded his first NFL tackle at Miami (12/21).

### COLLEGE

Four-year letterman (2010-13) and two-year starter at Georgia Tech ... Played in 49 career games with 29 starts ... Recorded career totals of 179 tackles (104 solo), 7.5 sacks, one interception, four passes defensed and four forced fumbles ... Added one blocked kick ... Started 12 games as a senior in 2013 ... Recorded 66 tackles (42 solo), 2.5 sacks, one interception, two passes defensed and one forced fumble ... His 66 tackles tied for the team lead ... Played in all 14 games with 13 starts as a junior in 2012 ... His two forced fumbles led the team ... Recorded 77 tackles (44 solo), two sacks, one pass defensed and two forced fumbles ... Added one blocked kick ... Helped lead Georgia Tech to the ACC Coastal division title and a berth in the ACC Championship game ... Played in 11 games with one start as a sophomore in 2011 ... Recorded 15 tackles (six solo), three sacks, one pass defensed and one forced fumble ... Played in 12 games with three starts as a redshirt freshman in 2010 ... Recorded 21 tackles (12 solo) ... Redshirted in 2009 ... Majored in management.

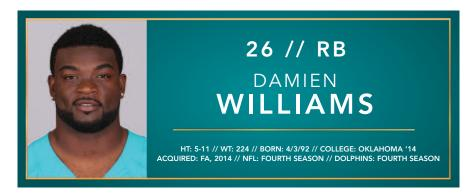
### **PERSONAL**

Attended Washington County High School in Sandersville, Georgia ... Played quarterback and safety in high school ... Recorded 86 tackles, nine tackles for loss and three interceptions as a senior in 2008 ... Also had three rushing touchdowns ... Earned all-state honorable mention honors ... Named Region 3AAA Defensive Player of the Year ... Earned four varsity letters ... Served two years as a team captain ... Also participated in basketball and track and field ... Fascinated with fast cars and could see a future working with them after his football career is over ... Has one daughter ... Born on Jan. 21, 1991.

BRANDON WATTS' NFL REGULAR SEASON STATISTICS															
TACKLES INTERCEPTIONS FUMBLES													LES		
YEAR TEAM	GP	GS	TOT	SOLO	ASST	SK	YDS	NO	YDS	LG	TD	PD	FF	FR	YDS
2014 Minnesota	2	0	1	1	0	0.0	0.0	0	0	-	0	0	0	0	0
2015 Minnesota	7	0	3	2	1	0.0	0.0	0	0	-	0	0	1	0	0
NFL TOTALS	9	0	4	3	1	0.0	0.0	0	0	-	0	0	1	0	0

#### ADDITIONAL STATS

Special Teams Tackles: (Minnesota) 4 in 2015.



### PRO CAREER

**CAREER TRANSACTIONS:** Signed by the Dolphins as an undrafted college free agent on May 12, 2014.

2016 (Dolphins) - Played in 15 games ... Inactive for one game ... Rushed 35 times for 115 yards (3.3 avg.) and three touchdowns ... Recorded 23 receptions for 249 yards (10.8 avg.) and three touchdowns ... Rushed once for 15 yards vs. Cleveland (9/25) ... Recorded three receptions for 10 yards (3.3 avg.) and one touchdown ... His 10-yard touchdown reception from QB Ryan Tannehill came in the fourth quarter to extend Miami's lead ... Rushed once for 3 yards vs. Tennessee (10/9) and caught two passes for 67 yards (33.5 avg.) ... His season-high 58-yard reception in the second quarter set up a touchdown drive for Miami ... Carried the ball six times for 12 yards (2.0 avg.) and one touchdown in the 30-15 win vs. Pittsburgh (10/16) ... Scored first career rushing touchdown on a 1-yard run to put the Dolphins up 16-8 ... Rushed four times for 16 yards (4.0 avg.) and one touchdown in the 28-25 win vs. Buffalo (10/23) ... Scored a 12-yard go-ahead touchdown with 3:56 remaining in the fourth quarter, putting Miami up 21-17 ... Carried the ball five times for a season-high 29 yards (5.8 avg.) in the 27-23 win vs. N.Y. Jets (11/6) ... Longest run was for a season-high 23 yards ... Rushed twice for 2 yards (1.0 avg.) and one touchdown in the 31-24 win at San Diego (11/13) ... Also caught one pass for 18 yards and a touchdown ... Scored a 2-yard go-ahead touchdown run in the third quarter to put Miami up 14-10 ... Also caught an 18-yard touchdown pass with 1:43 remaining in the third quarter to extend Miami's lead 21-17 ... Served as a game captain at Los Angeles (11/20) ... Carried the ball five times for 7 yards (1.4 avg.) in the 26-23 victory vs. Arizona (12/11) ... Also caught two passes for 1 yard (0.5 avg.) and one touchdown ... Scored on a 3-yard catch, extending the team's lead to 21-9 ... Recorded two receptions for 51 yards (25.5 avg.) at Buffalo (12/24) ... Caught a 44-yard pass on third-and-3 in the third quarter, setting up a touchdown pass to WR Kenny Stills ...

POSTSEASON: Rushed three times for 14 yards (4.7 avg.) and caught one reception for

a 4-yard touchdown in the AFC Wild Card game at Pittsburgh (1/8/17).

2015 (Dolphins) - Played in all 16 games ... Recorded 16 rushes for 59 yards (3.7 avg.) and 21 receptions for 142 yards (6.8 avg.) and one touchdown ... Added 21 kickoff returns for 457 yards (21.8 avg.) ... Hauled in three passes for 15 yards (5.0 avg.), including a 10-yard touchdown reception at Jacksonville (9/20) ... Logged season highs with four carries for 19 yards (4.8 avg.) and caught two passes for 10 yards in a win vs. Houston (10/25) ... Totaled three receptions for 33 yards (11.0 avg.) vs. Indianapolis (12/27) ... Posted a season-high 38 receiving yards on three receptions (12.7 avg.) and rushed three times for 11 yards (3.7 avg.) in win vs. New England (1/3/16).

2014 (Dolphins) - Played in all 16 games as a rookie ... Recorded 36 rushes for 122 yards (3.4 avg.) and 21 receptions for 187 yards (8.9 avg.) and one touchdown ... Added five kickoff returns for 102 yards (22.5 avg.), one tackle and a forced fumble on special teams ... Made his NFL debut vs. New England (9/7), returning a kick for 19 yards ... Had five carries for 19 yards (3.8 avg.) at Buffalo (9/14) ... Returned a kick for 25 yards vs. Kansas City (9/21) ... Posted six carries for 23 yards (3.8 yards) at Oakland in London (9/28) ... Recorded his first career reception at Chicago (10/19), a 7-yard pass from QB Ryan Tannehill ... Registered a 21-yard reception vs. San Diego (11/2) ... Recorded a season-long 19-yard rush at Detroit (11/9) ... Had a season-long 32-yard reception vs. Buffalo (11/13) ... Forced a fumble at Denver (11/23) on a Broncos punt return in the third quarter ... It was recovered by John Denney and led to a Jarvis Landry touchdown reception ... Recorded his first career touchdown on a 3-yard reception in the fourth quarter vs. Minnesota (12/21), tying the game at 35-35..

# **COLLEGE**

Two-year letterman (2012-13) at Oklahoma ... Played in 22 career games with 10 starts ... Recorded career totals of 290 rushes for 1,499 yards and 18 touchdowns ... Added 43 receptions for 410 yards (9.5 avg.) ... Played in nine games with one start as a senior in 2013 ... Recorded 114 rushes for 553 yards (4.9 avg.) and seven touchdowns ... Played in 13 games with nine starts as a junior in 2012 ... Named second-team All-Big 12 and Big 12 honorable mention Offensive Newcomer of the Year by the conference's coaches ... Recorded 176 rushes for 946 yards (5.4 avg.) with 11 touchdowns ... Added 34 receptions for 320 yards (9.4 avg.) and one touchdown ... Finished seventh in the Big 12 in rushing yards and tenth for all-purpose yards ... Attended Arizona Western as a sophomore in 2011 ... Recorded 259 rushes for 1,931 yards (7.5 avg.) with 26 touchdowns ... Also had 20 receptions for 317 yards (7.5 avg.) and 15 kickoff returns for 365 yards (24.3 avg.) ... Posted 30 overall touchdowns with 26 rushing, two receiving, one kickoff return and one passing touchdown ... Was voted a first-team NJCAA All-American ... Named the WSFL Offensive Player of the Year, ACCAC Co-Offensive Player of the Year and

earned first team honors on both the All-WSFL and All-ACCAC postseason teams ... Recorded 95 carries for 723 yards and 10 touchdowns as a freshman in 2010 ... Added seven receptions for 183 yards (26.1 avg.) and two touchdowns ... Majored in multidisciplinary studies.

# **PERSONAL**

Attended Mira Mesa High School in San Diego, Calif. ... Recorded 2,287 yards rushing and 24 touchdowns as a senior ... Born April 3, 1992.

DAMIEN WILLIAMS' NFL REGULAR SEASON STATISTICS													
RUSHING RECEIVING													
YEAR	TEAM	GP	GS	ATT.	YDS.	AVG.	LG	TD	NO.	YDS.	AVG.	LG	TD
2014	Miami	16	0	36	122	3.4	19	0	21	187	8.9	32	1
2015	Miami	16	0	16	59	3.7	19	0	21	142	6.8	23	1
2016	Miami	15	0	35	115	3.3	23	3	23	249	10.8	58	3
NFL TO	OTALS	47	0	87	296	3.4	23	3	65	578	8.9	58	5

	DAMIEN WILLIAMS' NFL PLAYOFF STATISTICS												
RUSHING RECEIVING										3			
YEAR	TEAM	GP	GS						NO.				
2016	Miami	1	0	3	14	4.7	15	0	1	4	4.0	4t	1

DAIV	DAMIEN WILLIAMS' NFL REGULAR SEASON RETURN STATISTICS											
				F	ONT R	ETURN:	5					
YEAR	TEAM	RET.	YDS.	AVG.	LG	TD	NO.	FC	YDS.	AVG.	LG	TD
2014	Miami	5	102	20.4	26	0	0	0	0	0.0	-	0
2015	Miami	21	457	21.8	37	0	0	0	0	0.0	-	0
2016	Miami	2	32	16.0	17	0	0	0	0	0.0	-	0
NFL T	OTALS	28	591	21.1	37	0	0	0	0	0.0	-	0

# **ADDITIONAL STATS**

Special Teams Tackles: 4 in 2014, 4 in 2015, 2 in 2016 for total of 10.

Miscellaneous Tackles: 1 in 2016. Forced Fumbles: 1 in 2014.

Fumble Recoveries: 1 for 0 yards in 2015.

#### SINGLE-GAME HIGHS

	-	MINULE-OAME HIGHS
Rushes:	11	vs. San Diego, 11/2/14
	7	at Detroit, 11/9/14
	6	at Oakland, 9/28/14
	6	vs. Pittsburgh, 10/16/16
	5	3 times (last: vs. Arizona, 12/11/16)
Rushing Yards:	34	at Detroit, 11/9/14
	29	vs. N.Y. Jets, 11/6/16
	28	vs. San Diego, 11/2/14
	23	at Oakland, 9/28/14
	19	at Buffalo, 9/14/14
	19	vs Houston, 10/25/15
Longest Runs:	23	vs. N.Y. Jets, 11/6/16
	19	at Detroit, 11/9/14
	19	vs. Houston, 10/25/15
	15	vs. Cleveland, 9/25/16
	15	at Pittsburgh, 1/8/17*
TD Runs:	1	vs. Pittsburgh, 10/16/16
	1	vs. Buffalo, 10/23/16
	1	at San Diego, 11/13/16

Receptions: 6 vs. Minnesota, 12/21/14

3 6 times (last: vs. New England, 1/1/17)
 67 vs. Tennessee, 10/9/16

Receiving Yards: 67 vs. Tennessee, 10/9/16

51 at Buffalo, 12/24/16 50 vs. Minnesota, 12/21/14

38 vs. Buffalo, 11/13/14

38 vs. New England, 1/3/16
Longest Receptions: 58 vs. Tennessee, 10/9/16

44 at Buffalo, 12/24/16

32 vs. Buffalo, 11/13/1429 at Seattle, 9/11/16

23 vs. Indianapolis, 12/27/15

# 2014 GAME-BY-GAME STATISTICS

			RUSHING			RECEIVING						
DATE	OPPONENT	P/S	ATT.	YDS.	LG	TD	NO.	YDS.	LG	TD	W/L	SCORE
9/7	NEW ENGLAND	1/0	0	0	-	0	0	0	-	0	W	33-20
9/14	at Buffalo	1/0	5	19	7	0	0	0	-	0	L	10-29
9/21	KANSAS CITY	1/0	1	-3	-3	0	0	0	-	0	L	15-34
9/28	at Oakland	1/0	6	23	12	0	0	0	-	0	W	38-14
10/12	GREEN BAY	1/0	0	0	-	0	0	0	-	0	L	24-27
10/19	at Chicago	1/0	1	-1	12	0	6	50	20	1	W	37-35
12/28	N.Y. JETS	1/0	0	0	-	0	2	22	11	0	L	24-37
2014	TOTALS	16/0	36	122	19	0	21	187	32	1		

# **2015 GAME-BY-GAME STATISTICS**

			RUSHING			RECEIVING						
DATE	OPPONENT	P/S	ATT.	YDS.	LG	TD	NO.	YDS.	LG	TD	W/L	SCORE`
9/13	at Washington	1/0	1	0	-	0	1	3	3	0	W	17-10
9/20	at Jacksonville	1/0	2	5	3	0	3	15	10t	1	L	20-23
9/27	BUFFALO	1/0	2	17	14	0	1	5	5	0	L	14-41
10/4	N.Y. JETS	1/0	0	0	-	0	1	1	1	0	L	14-27
10/18	at Tennessee	1/0	2	5	4	0	0	0	-	0	W	38-10
10/25	HOUSTON	1/0	4	19	19	0	2	10	8	0	W	44-26
10/29	at New England	1/0	0	0	-	0	0	0	-	0	L	7-36
11/8	at Buffalo	1/0	0	0	-	0	0	0	-	0	L	17-33
11/15	at Philadelphia	1/0	0	0	-	0	0	0	-	0	W	20-19
11/22	DALLAS	1/0	0	0	-	0	0	0	-	0	L	14-24
11/29	at N.Y. Jets	1/0	0	0	-	0	2	10	7	0	L	20-38
12/6	BALTIMORE	1/0	1	1	1	0	1	5	5	0	W	15-13
12/14	N.Y. GIANTS	1/0	0	0	-	0	2	11	7	0	L	24-31
12/20	at San Diego	1/0	1	1	1	0	2	11	6	0	L	14-30
12/27	INDIANAPOLIS	1/0	0	0	0	0	3	33	23	0	L	12-18
1/3/16	NEW ENGLAND	1/0	3	11	8	0	3	38	22	0	W	20-10
2015	TOTALS	9/0	49	187	24	1	21	142	23	1		

# 2016 GAME-BY-GAME STATISTICS

			RUSHING				REC	NG				
DATE	OPPONENT	P/S	ATT.	YDS.	LG	TD	NO.	YDS.	LG	TD	W/L	SCORE
9/11	at Seattle	1/0	2	9	5	0	1	29	29	0	L	10-12
9/18	at New England		IN	ACTIV	Ξ							
9/25	CLEVELAND	1/0	1	15	15	0	3	10	10t	1	W	30-24*
9/29	at Cincinnati	1/0	2	9	7	0	1	6	6	0	L	7-22
10/9	TENNESSEE	1/0	1	3	3	0	2	67	58	0	L	17-30
10/16	PITTSBURGH	1/0	6	12	10	1	2	5	5	0	W	30-15
10/23	BUFFALO	1/0	4	16	12t	1	0	0	-	0	W	28-25
11/6	N.Y. JETS	1/0	5	29	23	0	2	20	19	0	W	27-23
11/13	at San Diego	1/0	2	2	2t	1	1	18	18t	1	W	31-24
11/20	at Los Angeles	1/0	0	0	0	0	0	0	-	0	W	14-10

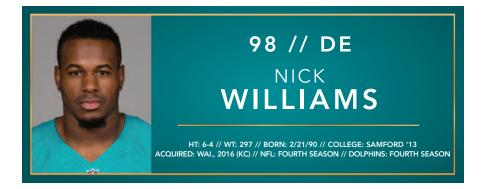
<sup>\*</sup> Playoff game

### 2016 GAME-BY-GAME STATISTICS

				RUSHING				RECEIVING				
DATE	OPPONENT	P/S	ATT.	YDS.	LG	TD	NO.	YDS.	LG	TD	W/L	SCORE
11/27	SAN FRANCISCO	1/0	1	7	7	0	2	11	6	0	W	31-24
12/4	at Baltimore	1/0	1	1	1	0	2	8	6	0	L	6-38
12/11	ARIZONA	1/0	5	7	5	0	2	1	3t	1	W	26-23
12/17	at N.Y. Jets	1/0	3	0	0	0	0	0	-	0	W	34-13
12/24	at Buffalo	1/0	0	0	-	0	2	51	44	0	W	34-31*
1/1/17	NEW ENGLAND	1/0	2	5	5	0	3	23	16	0	L	14-35
1/8/17	7 at Pittsburgh#	1/0	3	14	15	0	1	4	4t	1	L	12-30
2016	TOTALS	15/0	35	115	23	3	23	249	58	3		
PLAY	OFF TOTALS	1/0	3	14	15	0	1	4	4t	1		

<sup>\*</sup> Overtime

<sup>#</sup> Playoff Game



# **PRO CAREER**

**CAREER TRANSACTIONS:** Awarded off waivers to the Dolphins on Oct. 19, 2016 ... Waived by Kansas City on Oct. 18, 2016 ... Signed by Kansas City on Nov. 24, 2014 ... Signed to Pittsburgh's practice squad on Aug. 31, 2014 ... Waived by Pittsburgh on Aug. 30, 2014 ... Originally a seventh-round selection (223rd overall) by Pittsburgh in the 2013 NFL draft.

**2016** (Chiefs/Dolphins) - Played in 10 games, five with Kansas City and five with Miami ... Inactive for five games ... Recorded seven tackles (six solo) ... Tallied two tackles (one solo) vs. San Diego (9/11) ... Made one solo tackle at Houston (9/18) ... Made two solo tackles at Pittsburgh (10/2) ... Waived by Kansas City on Oct. 18 ... Awarded off waivers to the Dolphins on Oct. 19 ... Recorded two solo tackles at Buffalo (12/24) ...

POSTSEASON: Recorded two tackles (one solo) in the AFC Wild Card game at Pittsburgh (1/8/17).

**2015** (Chiefs) - Played in 14 contests ... Did not play in two games ... Totaled nine tackles (five solo) ... Made his first career tackle vs. Denver (9/17) ... Recorded two tackles (one solo) at Cincinnati (10/4) ... Tallied three stops (two solo) at Minnesota (10/18) ... Made two tackles (one solo) at Baltimore (12/20).

**2014** (Chiefs) - Played in two games ... Inactive for three contests ... Signed to the active roster on Nov. 24 ... Spent the first part of the season on Kansas City's practice squad ... Did not record any statistics ... Made his NFL debut at Arizona (12/7) ... Also played vs. Oakland (12/14).

2013 (Steelers) - Missed the entire season due to injury ... Placed on injured reserve on Aug.

### **COLLEGE**

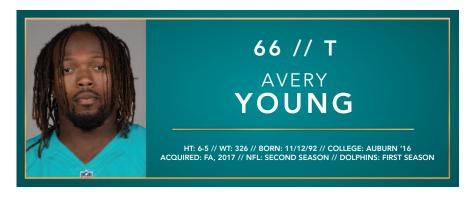
Four-year letterman and two-year starter at Samford (2009-12) ... Played in 40 career games ... Recorded 66 career tackles ... Started all 11 games as a senior in 2012 ... Totaled 31 tackles, eight tackles for loss, six sacks and one blocked kick ... Started all 11 games as a junior in 2011 ... Totaled 23 tackles (17 solo) and three tackles for loss ... Played in all 11 games as a sophomore in 2010 ... Totaled nine tackles (four solo) and one forced fumble ... Played in seven games as a redshirt freshman in 2009 ... Totaled three solo tackles ... Redshirted in 2008 ... Majored in public administration.

### **PERSONAL**

Attended Minor High School in Adamsville, Alabama ... Helped distribute Thanksgiving meals to local South Florida families in November 2016 ... Didn't play football until his senior year in high school ... Born Feb. 21, 1990.

	NICK WILLIAMS' NFL REGULAR SEASON STATISTICS															
TACKLES INTERCEPTIONS FUMBLES YEAR TEAM GP GS TOT SOLO ASST SK YDS NO YDS LG TD PD FF FR YDS												LES				
YEAR	TEAM	GP	GS	TOT	SOLO	ASST	SK	YDS	NO	YDS	LG	TD	PD	FF	FR	YDS
2014	Kansas City	2	0	0	0	0	0.0	0.0	0	0	-	0	0	0	0	0
2015	Kansas City	14	0	9	5	4	0.0	0.0	0	0	-	0	0	0	0	0
2016	Kansas City	5	0	5	4	1	0.0	0.0	0	0	-	0	0	0	0	0
	Miami	5	0	2	2	0	0.0	0.0	0	0	-	0	0	0	0	0
NFL T	NFL TOTALS 26 0 16 11 5 0.0 0.0 0 0 - 0 0 0 0 0															

	NICK WILLIAMS' NFL PLAYOFF STATISTICS															
	TACKLES INTERCEPTIONS FUMBLES															
YEAR	TEAM	GP	GS	TOT	<b>SOLO</b>	ASST	SK	YDS	NO	<b>YDS</b>	LG	TD	PD	FF	FR	YDS
2015	Kansas City	1	0	0	0	0	0.0	0.0	0	0	-	0	0	0	0	0
2016	Miami	1	0	2	1	1	0.0	0.0	0	0	-	0	0	0	0	0
NFL T	OTALS	2	0	2	1	1	0.0	0.0	0	0	-	0	0	0	0	0



## **PRO CAREER**

**CAREER TRANSACTIONS:** Signed by the Dolphins on March 22, 2017 ... Waived by New Orleans on Feb. 27, 2017 ... Originally signed by New Orleans as an undrafted college free agent on May 6, 2016.

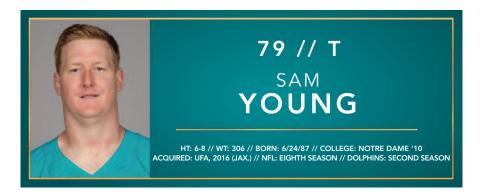
2016 (Saints) - Spent the entire season on the non-football injury list.

### COLLEGE

Four-year letterman (2012-15) and three-year starter at Auburn ... Played in 37 career games with 36 starts ... Started 12 games as a senior in 2015 ... All 12 starts came at right tackle ... Earned third-team All-SEC honors ... Started all 13 games as a junior in 2014 ... Began the season as the starter at right guard, but eventually started seven games at right tackle and three at left guard ... Started nine games as a sophomore in 2013 ... All nine of his starts came at right tackle ... Helped his school win the SEC title ... Started at right tackle in the BCS National Championship Game vs. Florida State (1/6/14) ... Played in three games with two starts as a true freshman in 2012 ... Majored in fitness, conditioning and performance.

## **PERSONAL**

Attended Palm Beach Gardens (Fla.) High School ... Participated in the 2012 Under Armour All-American Game ... Older brother, Willie Jr., is a linebacker for the Chicago Bears ... Cousin, Thomas Davis, is a linebacker for the Carolina Panthers ... Born on Nov. 12, 1992.



# **PRO CAREER**

CAREER TRANSACTIONS: Signed by the Dolphins on Oct. 11, 2016 ... Waived by the Dolphins on Sept. 3, 2016 ... Signed with the Dolphins as an unrestricted free agent from Jacksonville on March 11, 2016 ... Awarded off waivers to Jacksonville on Oct. 8, 2013 ... Waived by Buffalo on Oct. 7, 2013 ... Awarded off waivers to Buffalo on Sept. 6, 2011 ... Waived by Dallas on Sept. 9, 2011 ... Originally a sixth-round selection (179th overall) by Dallas in the 2010 NFL draft.

2016 (Dolphins) - Played in eight games with one start ... Inactive for three games ... Not on the Dolphins' roster for five games ... Played 14 snaps as an extra offensive lineman vs. Buffalo (10/23) ... Entered the game at left tackle in the second quarter for an injured G/T Laremy Tunsil at Los Angeles (11/20) ... Started at left tackle for an injured T Branden Albert vs. San Francisco (11/27) ... Played on an o-line that helped QB Ryan Tannehill complete 20-of-30 passes (66.7 pct.) for 285 yards and three touchdowns ... Tannehill also earned a 130.6 QB rating ... Played as an extra offensive lineman on 10 plays vs. Arizona (12/11) ... Played 14 snaps as an extra offensive lineman at N.Y. Jets (12/17) ... Saw action on 15 snaps as an extra offensive lineman at Buffalo (12/24) ...

POSTSEASON: Inactive for the AFC Wild Card game at Pittsburgh (1/8/17).

**2015** (Jaguars) - Saw action in 16 games with three starts ... Part of an offensive line that blocked for QB Blake Bortles who completed 355-of-606 passes (58.6 pct.) for 4,428 yards and 35 touchdowns ... Paved the way for rookie RB T.J. Yeldon to rush for 740 yards and two touchdowns (4.1 avg.) on 182 carries.

**2014** (Jaguars) - Appeared in nine games with six starts ... Inactive for seven games ... Saw action on special teams ... Inserted at right tackle in the second half at Washington (9/14).

**2013** (Bills/Jaguars) - Played in 15 games (four games for Buffalo and 11 games for Jacksonville) ... Saw action on special teams and one play at left tackle in the third quarter at Tennessee (11/10).

**2012** (Bills) - Saw action in 12 games with four starts ... Inactive for four games ... Helped RB C.J. Spiller rush for 1,244 yards (6.0 avg.) and six touchdowns on 207 attempts ... Spiller ranked in the NFL's top 10 for rushing average (third) and yards (eighth).

**2011** (Bills) - Appeared in four games ... Inactive for 12 games ... Blocked for QB Ryan Fitzpatrick who completed 353-of-569 passes (62.0 pct.) for 3,832 yards and 24 touchdowns.

**2010** (Cowboys) - Appeared in two games ... Missed two games due to injury (knee) ... Inactive for 12 games.

# **COLLEGE**

Four-year starter (2006-09) at Notre Dame ... Started 50 consecutive games (40 at left tackle and 10 at right tackle) ... Selected to Phil Steele's preseason second-team in 2009 ... Also ranked by Phil Steele as the fourth-best tackle in the county ... Started all 12 games as a senior in 2009 ... Helped the Irish amass 450 yards per game ... Started all 13 games as a junior in 2008 ... Started all 12 games as a sophomore in 2007 ... Opened the season at right tackle and moved to left tackle after three games ... Started all 13 games as a freshman in 2006 ... Became the first Irish player to start the season opener on the offensive line since freshmen regained their eligibility in 1972 ... Named first-team Freshman All-American by The Sporting News and Rivals.com ... Protected QB Brady Quinn, who surpassed 3,000 passing yards and paved the way for RB Darius Walker as he eclipsed 1,000 rushing yards ... Majored in management-entrepreneurship after enrolling in the Mendoza College of Business.

## **PERSONAL**

Prepped at St. Thomas Aquinas High School in Fort Lauderdale ... Named first-team All-American on the USA Today prep All-America squad ... Rated as the top lineman by Parade and was one of 16 candidates for their All-American High School Player of the Year award ... Played in the 2006 U.S. Army All-American Bowl ... Named the 2005 Florida Gatorade Player of the Year ... Did not allow a single sack during his junior and senior seasons ... Also won the state title in shot put, setting multiple school records ... Participated in the three-day Miami Dolphins Business Combine in 2016 and 2017 in New York ... In February 2017, joined DCC VII by participating in the 5K ... Helped distribute Thanksgiving meals to local South Florida families in November 2016 ... Participated in the Dolphins holiday toy event in December 2016 ... Took part in the second annual Dolphins Cancer Challenge Celebrity Golf Tournament in April 2017 ... Participated in the 2017 Dolphins Business Combine at Hard Rock Stadium where he and teammates learned about the different behind-the-scenes jobs of an NFL team ... Married to wife, Lauren ... Born on June 24, 1987.

### SAM YOUNG'S NFL REGULAR SEASON STATISTICS

**GAMES/STARTS:** (Dallas) 2010: 2/0, (Buffalo) 2011: 4/0, 2012: 12/4, (Buffalo/Jacksonville) 2013: 15/0, (Jacksonville) 2014: 9/6, 2015: 16/3, (Miami) 2016: 8/1 **NFL TOTALS:** 66/14

# 2017 DRAFT CHOICES

RD.	NO.	NAME	POS.	HT.	WT.	BIRTHDATE	COLLEGE
1	22	Charles Harris	DE	6-3	250	3/6/95	Missouri
2	54	Raekwon McMillan	LB	6-2	248	11/17/96	Ohio State
3	97	Cordrea Tankersley	CB	6-1	196	11/19/93	Clemson
5a	164	Isaac Asiata	G	6-3	341	12/29/92	Utah
5b	178	Davon Godchaux	DT	6-3	305	11/11/94	LSU
6	194	Vincent Taylor	DT	6-3	296	1/5/94	Oklahoma State
7	237	Isaiah Ford	WR	6-1	189	2/9/96	Virginia Tech



# 68 // G ISAAC ASIATA

HT: 6-3 // WT: 341 // BORN: 12/29/92 // COLLEGE: UTAH '17 ACQUIRED: D5A, 2017 // NFL: ROOKIE SEASON // DOLPHINS: ROOKIE SEASON

## COLLEGE

Four-year letterman (2013-16) and three-year starter at Utah ... Played in 45 career games with 43 starts ... Started 39 consecutive games to finish his career ... Started all 13 games at left guard as a senior in 2016 ... Earned the Morris Award as the Pac-12's best offensive lineman, voted on by the league's starting defensive linemen ... Named second-team All-Pac-12 ... Scored a touchdown vs. USC (9/23) after falling on a fumble in the end zone ... Started all 13 games at left guard as a junior in 2015 ... Earned All-Pac-12 honorable mention honors ... Started all 13 games - seven at right guard and six at left guard - as a sophomore in 2014 ... Played in six games with four starts at right tackle as a redshirt freshman in 2013 ... Missed the 2012 season on a church mission ... Redshirted in 2011 ... Majored in sociology.

## **PERSONAL**

Attended Spanish Fork (Utah) High School ... Was a three-year starter ... Named team captain his junior and senior seasons ... Cousin, Matt Asiata, played five seasons (2012-16) as a running back for the Minnesota Vikings ... Served on a church mission in Tulsa, Oklahoma in 2012 ... Married to wife, Angel ... Last name is pronounced Ah-see-ah-ta ... Born on Dec. 29, 1992.

# ISAAC ASIATA'S COLLEGE STATISTICS

GAMES/STARTS: 2013: 6/4, 2014: 13/13, 2015: 13/13, 2016: 13/13 COLLEGE TOTALS: 45/43

#### ADDITIONAL STATS

Tackles: 1 in 2016.



# 15 // WR ISAIAH FORD

HT: 6-1 // WT: 189 // BORN: 2/9/96 // COLLEGE: VIRGINIA TECH '17 ACQUIRED: D7, 2017 // NFL: ROOKIE SEASON // DOLPHINS: ROOKIE SEASON

# **COLLEGE**

Three-year starter (2014-16) at Virginia Tech ... Played in 40 career games with 37 starts ... Recorded career totals of 210 receptions for 2,967 yards (14.1 avg.) and 24 touchdowns ... Finished his career as the only player in ACC history to hold sole possession of his school's career records for receptions, receiving yards and receiving touchdowns ... Started all 14 games as a junior in 2016 ... Recorded 79 receptions for 1,094 yards (13.9 avg.) and seven touchdowns ... Added six rushes for 33 yards (5.5 avg.) ... His 79 catches were a single-season school record ... Earned consensus second-team All-ACC honors ... Played in all 13 games with 12 starts as a sophomore in 2015 ... Recorded 75 receptions for 1,164 yards (15.5 avg.) and 11 touchdowns ... Added seven rushes for 51 yards (7.3 avg.) ... His 1,164 receiving yards and 11 touchdown receptions were each single-season school records ... Earned first-team All-ACC honors ... Played in all 13 games with 11 starts as a true freshman in 2014 ... Recorded 56 receptions for 709 yards (12.7 avg.) and six touchdowns ... Added four rushes for 0 yards (0.0 avg.) ... Earned honorable mention All-ACC honors ... His 56 receptions and 709 receiving yards led the team ... Majored in human development.

# **PERSONAL**

Attended Trinity Catholic in Jacksonville, Florida ... Recorded 717 receiving yards and 12 touchdowns as a senior in 2013 ... Added 201 rushing yards and four rushing touchdowns ... Also threw a touchdown pass ... Earned Class 3A first-team all-state honors ... Also played basketball and averaged 37 points per game as a senior ... Earned first-team All-First Coast honors in basketball and scored more than 1,500 career points ... Born on Feb. 9, 1996.

	ISAIAH FORD'S COLLEGE STATISTICS														
	RECEIVING RUSHING YEAR TEAM GP GS NO. YDS. AVG. LG TD ATT. YDS. AVG. LG TD														
YEAR	TEAM	GP	GS	NO.	YDS.	AVG.	LG	TD	ATT.	YDS.	AVG.	LG	TD		
2014	Virginia Tech	13	11	56	709	12.7	33	6	4	0	0.0	5	0		
	Virginia Tech														
2016	Virginia Tech	14	14	79	1,094	13.9	53	7	6	33	5.5	26	0		
COLLEGE TOTALS 40 37 210 2,967 14.1 75 24 17 84 4.9 26 0															

#### **ADDITIONAL STATS**

Passing: 1-for-1 (1.000 pct.) for 30 yards in 2014, 1-for-2 (50.0 pct.) for 14 yards in 2015 and 0-for-1 (0.0 pct.) in 2016 for total of 2-for-4 (50.0) pct. for 44 yards.



# 56 // DT DAVON GODCHAUX

HT: 6-3 // WT: 305 // BORN: 11/11/94 // COLLEGE: LSU '17 ACQUIRED: D5B, 2017 // NFL: ROOKIE SEASON // DOLPHINS: ROOKIE SEASON

### **COLLEGE**

Three-year starter (2014-16) at Louisiana State ... Played in 37 career games with 34 starts ... Recorded career totals of 145 tackles (51 solo), 12.5 sacks, two passes defensed and two forced fumbles ... Finished his career with 33 consecutive starts ... Started all 12 games as a junior in 2016 ... Recorded 62 tackles (24 solo), 6.5 sacks and one pass defensed ... His 6.5 sacks were second on the team ... Ranked No. 3 on the team with 8.5 tackles for loss ... Started all 12 games as a sophomore in 2015 ... Recorded 41 tackles (12 solo), six sacks, one pass defensed and one forced fumble ... His six sacks were second on the team and his nine tackles for loss were third ... Played in all 13 games with 10 starts as a true freshman in 2014 ... Recorded 42 tackles (15 solo) and one forced fumble ... Started the final nine games of the season ... Majored in kinesiology.

# **PERSONAL**

Attended Plaquemine (La.) High School ... Had his senior season cut short by injury in 2013 ... Recorded 60 tackles, 22 tackles for loss and 4.5 sacks as a junior in 2012 ... Earned Class 4A first-team all-state honors ... His hometown of Plaquemine honored him in 2017 by making May 9th Davon Godchaux Day ... Name is pronounced duh-VAHN GOD-chaw ... Born on Nov. 11, 1994.

DAVON GODCHAUX'S COLLEGE STATISTICS															
TACKLES INTERCEPTIONS FUMBLES YEAR TEAM GP GS TOT SOLO ASST SK YDS NO YDS LG TD PD FF FR YDS															
YEAR TEAM	GP	GS	TOT	SOLO	ASST	SK	YDS	NO	YDS	LG	TD	PD	FF	FR	YDS
2014 LSU	13	10	42	15	27	0.0	0.0	0	0	-	0	0	1	0	0
2015 LSU	12	12	41	12	29	6.0	35.0	0	0	-	0	1	1	0	0
2016 LSU	12	12	62	24	38	6.5	33.0	0	0	-	0	1	0	0	0
COLLEGE TOTALS	37	34	145	51	94	12.5	68.0	0	0	-	0	2	2	0	0

#### **DOLPHINS SOARED THROUGH THE 1980s**

From 1980-89, the Dolphins were among the decade's most proficient passing teams. The Dolphins scored a decade-best 285 passing touchdowns during the decade, ahead of the second-place San Francisco 49ers (272). Miami totaled 38,132 passing yards during the 10-year period, which was the third-highest total in the decade, behind only the San Diego Chargers (41,195) and the 49ers (38,833 yards). In 1984, the Dolphins set then-NFL records with 5,164 gross yards (currently No. 11 in NFL history) and 48 touchdowns passes (currently No. 5 in NFL history).



# 90 // DE CHARLES HARRIS

HT: 6-3 // WT: 250 // BORN: 3/6/95 // COLLEGE: MISSOURI '17 ACQUIRED: D1, 2017 // NFL: ROOKIE SEASON // DOLPHINS: ROOKIE SEASON

### **COLLEGE**

Three-year letterman (2014-16) and two-year starter at Missouri ... Played in 38 career games with 25 starts ... Recorded career totals of 136 tackles (80 solo), 18.0 sacks, five passes defensed, five forced fumbles and one fumble recovery ... Finished his career tied for seventh in school history with 18 sacks and 11th with 34.5 tackles for loss in his career ... Started all 12 games as a junior in 2016 ... Recorded 61 tackles (35 solo), nine sacks, two passes defensed, two forced fumbles and one fumble recovery ... Led the team in sacks (9.0), tackles for loss (12.0) and quarterback hurries (10) ... The nine sacks were tied for the ninth-most in a single season in school history ... His 61 tackles were second on the team ... Earned second-team All-SEC honors ... Started all 12 games as a sophomore in 2015 ... Recorded 56 tackles (32 solo), seven sacks, one pass defensed and two forced fumbles ... Led the SEC with 18.5 tackles for loss in his first season as a starter ... Earned second-team All-SEC honors ... Played in all 14 games with one start as a redshirt freshman in 2014 ... Recorded 19 tackles (13 solo), two sacks, two passes defensed and one forced fumble ... Helped his school win the SEC East divisional crown ... Redshirted in 2013 ... Majored in biology.

### **PERSONAL**

Attended Lincoln Prep High School in Kansas City, Missouri ... Recorded 60 tackles, 12 sacks and two forced fumbles as a senior in 2012 ... Added 15 receptions for 285 yards (19.0 avg.) and five touchdowns ... Earned third-team All-Kansas City metro honors at defensive end and the league's defensive MVP ... Recorded 40 tackles and six sacks as a junior in 2011 ... Also played basketball ... Earned first-team All-Interscholastic League and Player of the Year honors on the hardwood as a junior (2011-12) ... Born on March 6, 1995.

	CHARLES HARRIS' COLLEGE STATISTICS															
TACKLES INTERCEPTIONS FUMBLES																
YEAR	TEAM	GP	GS	тот	SOLO	ASST	SK	YDS	NO	YDS	LG	TD	PD	FF	FR	YDS
2014	Missouri	14	1	19	13	6	2.0	11.0	0	0	-	0	2	1	0	0
2015	Missouri	12	12	56	32	24	7.0	51.0	0	0	-	0	1	2	0	0
2016	Missouri	12	12	61	35	26	9.0	51.0	0	0	-	0	2	2	1	12
COLLE	GE TOTALS	38	25	136	80	56	18.0	113.0	0	0	-	0	5	5	1	12



# 52 // LB RAEKWON McMILLAN

HT: 6-2 // WT: 248 // BORN: 11/17/96 // COLLEGE: OHIO STATE '17 <u>ACQUIRED: D2, 201</u>7 // NFL: ROOKIE SEASON // DOLPHINS: ROOKIE SEASON

# **COLLEGE**

Three-year letterman (2014-16) and two-year starter at Ohio State ... Played in 41 career games with 26 starts ... Recorded career totals of 270 tackles (128 solo), six sacks, one interception, 10 passes defensed and two forced fumbles ... Led the team in tackles in each of his two seasons as a starter (2015-16) ... Started all 13 games as a junior in 2016 ... Recorded 102 tackles (49 solo), two sacks, four passes defensed and two forced fumbles ... His 102 tackles led the team ... Earned second-team All-America honors ... Named to the All-Big Ten first team ... Was a semifinalist for both the Butkus Award (best collegiate linebacker) and the Lott IMPACT Trophy (best combination of performance and character for a defensive player) ... Served as team captain ... Started all 13 games as a sophomore in 2015 ... Recorded 119 tackles (57 solo), 1.5 sacks and four passes defensed ... His 119 tackles led the team and were fourth in the Big Ten ... The 119 tackles were the most by a sophomore at Ohio State since 1990 ... Earned second-team All-American honors ... Named All-Big Ten first team ... Played in all 15 games as a true freshman in 2014 ... Recorded 49 tackles (22 solo), 2.5 sacks, one interception and two passes defensed ... The interception was returned 24 yards for a touchdown at Maryland (10/4) ... Earned Freshman All-American honors ... Part of Ohio State's 2014 national championship and Big Ten title team ... Had more snaps than the team's starter at his position in nine games ... Majored in family resource management.

### **PERSONAL**

Attended Liberty County High School in Hinesville, Georgia ... Started all four years ... Recorded totals of 456 tackles and 10 forced fumbles in his high school career ... Totaled 159 tackles, 35.5 tackles for loss and 8.5 sacks as a senior in 2013 ... Added nearly 700 rushing yards on offense ... Earned the national high school Butkus Award as the top prep linebacker in the country ... Named first-team All-American ... Earned Georgia Region 3 AAAA Defensive Player of the Year honors ... Named first-team all-state ... Earned the Savannah Morning News Player of the Year award as both a senior in 2013 and as a junior in 2012 ... First name is pronounced RAY-kwon ... Born on Nov. 17, 1996.

	RAEKWON WICHILLAN'S COLLEGE STATISTICS															
TACKLES INTERCEPTIONS FUMB YEAR TEAM GP GS TOT SOLO ASST SK YDS NO YDS LG TD PD FF FR												LES				
YEAR	TEAM	GP	GS	TOT	SOLO	ASST	SK	YDS	NO	YDS	LG	TD	PD	FF	FR	YDS
2014	Ohio State	15	0	49	22	27	2.5	15.0	1	24	24t	1	2	0	0	0
2015	Ohio State	13	13	119	57	62	1.5	5.0	0	0	-	0	4	0	0	0
2016	Ohio State	13	13	102	49	53	2.0	12.0	0	0	-	0	4	2	0	0

142 6.0 32.0

24

10

128

BAEKWONI MAMILLANIS COLLEGE STATISTICS

COLLEGE TOTALS 41 26 270



# 30 // CB CORDREA TANKERSLEY

HT: 6-1 // WT: 196 // BORN: 11/19/93 // COLLEGE: CLEMSON '17 ACQUIRED: D3, 2017 // NFL: ROOKIE SEASON // DOLPHINS: ROOKIE SEASON

### **COLLEGE**

Four-year letterman (2013-16) and two-year starter at Clemson ... Played in 55 career games with 30 starts ... Recorded career totals of 119 tackles (91 solo), one sack, nine interceptions and 29 passes defensed ... Finished his career second in Clemson history in total games played (55) ... Started all 15 games as a senior in 2016 ... Recorded 52 tackles (39 solo), four interceptions and 15 passes defensed ... Helped Clemson win the 2016 national championship and the ACC title ... Semifinalist for the Jim Thorpe Award (best defensive back) and Bednarik Award (best defensive player) ... Earned first-team All-American honors ... Named first-team All-ACC ... Started all 15 games as a junior in 2015 ... Recorded 48 tackles (39 solo), one sack, five interceptions and 14 passes defensed ... Helped Clemson finish as the national runner-up and win the ACC title ... Earned third-team All-ACC honors ... Named the team's most improved player on defense ... Returned an interception for a 36-yard touchdown at Miami (10/24) ... Played in all 13 games as a sophomore in 2014 ... Recorded 12 tackles (11 solo) ... The coaching staff credited him with seven special teams tackles ... Played in 12 games as a true freshman in 2013 ... Recorded seven tackles (two solo) ... The coaching staff credited him with a team-high nine special teams tackles ... Majored in parks, recreation and tourism management.

## **PERSONAL**

Attended Hargrave Military Academy in Chatham, Virginia in 2012 ... Attended Silver Bluff High School in Aiken, South Carolina ... Recorded 40 tackles as a senior in 2011 ... Added 650 rushing yards and five touchdowns ... Also passed for 708 yards and six touchdowns ... Earned Augusta Chronicle All-Area team honors ... First name is pronounced cohr-DRAY ... Born on Nov. 19, 1993.

C	CORDREA TANKERSLEY'S COLLEGE STATISTICS														
TACKLES INTERCEPTIONS FUMBLES															
YEAR TEAM	I GP	GS	TOT	SOLO	<b>ASST</b>	SK	YDS	NO	<b>YDS</b>	LG	TD	PD	FF	FR	YDS
2013 Clems	on 12	0	7	2	5	0.0	0.0	0	0	-	0	0	0	0	0
2014 Clems	on 13	0	12	11	1	0.0	0.0	0	0	-	0	0	0	0	0
2015 Clems	on 15	15	48	39	9	1.0	3.0	5	50	36	1	14	0	0	0
2016 Clems	on 15	15	52	39	13	0.0	0.0	4	22	18	0	15	0	0	0
COLLEGE TO	TALS 55	30	119	91	28	1.0	3.0	9	72	36	1	29	5	1	12



# 53 // DT VINCENT TAYLOR

HT: 6-3 // WT: 296 // BORN: 1/5/94 // COLLEGE: OKLAHOMA STATE '17 ACQUIRED: D6, 2017 // NFL: ROOKIE SEASON // DOLPHINS: ROOKIE SEASON

# COLLEGE

Three-year letterman (2014-16) and two-year starter at Oklahoma State ... Played in 36 career games with 26 starts ... Recorded career totals of 112 tackles (66 solo), 12 sacks, two passes defensed and two forced fumbles ... Added five blocked kicks, which tied the school's all-time career record ... Started all 13 games as a junior in 2016 ... Recorded 51 tackles (28 solo), seven sacks, one pass defensed and two forced fumbles ... Added four blocked kicks ... His four blocked kicks led the FBS and tied the school's single-season record ... His seven sacks led all Big 12 interior linemen ... His 51 tackles and seven sacks were the most by any interior lineman at the school since at least 2005 ... Earned first-team All-Big 12 honors ... Named a team captain ... Was a finalist for the Piesman Trophy (the lineman who makes the best play with the ball) after he blocked a PAT, recovered, returned it and lateraled the ball mid-return to a teammate, who scored a defensive two-point conversion vs. Texas (10/1) ... Started all 13 games as a sophomore in 2015 ... Recorded 48 tackles (30 solo), five sacks and one pass defensed ... Played in 10 games as a redshirt freshman in 2014 ... Recorded 13 tackles (eight solo) ... Redshirted in 2013 ... Majored in university studies/education.

### **PERSONAL**

Attended James Madison High School in San Antonio ... Recorded 79 tackles and two sacks as a senior in 2012 ... Earned Class 5A first-team all-state honors ... Named the area player of the year by the San Antonio Express-News ... Earned district defensive player of the year honors ... Family was displaced by Hurricane Katrina in 2005 ... Born on Jan. 5, 1994.

VINCENT TAYLOR'S COLLEGE STATISTICS															
TACKLES INTERCEPTIONS FUMBLES															
YEAR TEA	M GP	GS	TOT	SOLO	ASST	SK	YDS	NO	YDS	LG	TD	PD	FF	FR	YDS
2014 Okl	ahoma St. 10	0	13	8	5	0.0	0.0	0	0	-	0	0	0	0	0
2015 Okl	ahoma St. 13	13	48	30	18	5.0	30.0	0	0	-	0	1	0	0	0
	ahoma St. 13				23	7.0	57.0	0	0	-	0	1	2	0	0
COLLEGE	TOTALS 36	26	112	66	46	12.0	87.0	0	0	-	0	2	2	0	0

### **DOLPHINS RAN THROUGH THE 1970s**

From 1970-79, the Dolphins were the decade's most proficient rushing team. Miami totaled 23,720 rushing yards in the decade, ahead of the second place Dallas Cowboys (23,651 yards), and averaged a decade-best 4.41 yards per carry, ahead of the Buffalo Bills (4.33 avg.). Miami scored 188 touchdowns on the ground in that 10-year period, tied for second with the Cowboys, behind only the Pittsburgh Steelers (192 TDs). Additionally, the Dolphins set a then-NFL record with 2,960 rushing yards (currently No. 7 in NFL history) during the team's "perfect season" of 1972.

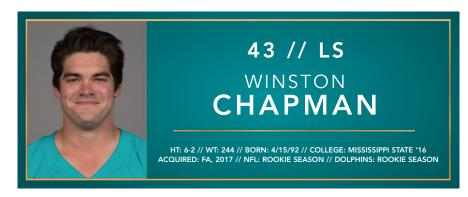
# 2017 ROOKIE FREE AGENTS



# 59 // LB CHASE ALLEN

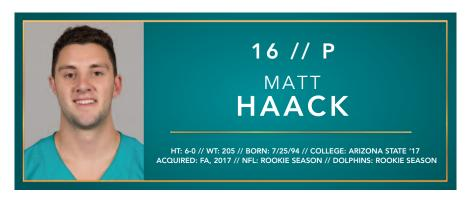
HT: 6-3 // WT: 250 // BORN: 8/29/93 // COLLEGE: SOUTHERN ILLINOIS '17 ACQUIRED: FA, 2017 // NFL: ROOKIE SEASON // DOLPHINS: ROOKIE SEASON

Signed by the Dolphins as an undrafted college free agent on May 5, 2017 ... Four-year letterman (2013-16) and three-year starter at Southern Illinois ... Played in 45 games with 30 starts ... Recorded career totals of 324 tackles (157 solo), six sacks, seven passes defensed, four forced fumbles, two fumble recoveries and four blocked kicks ... Finished his career 12th in school history with 324 career tackles ... Played in 10 games and started eight as a senior in 2016 ... Recorded 77 tackles (49 solo), one sack, one pass defensed, one forced fumble and one blocked kick ... Earned honorable mention All-Missouri Valley Football Conference honors ... Named Team MVP ... His 77 tackles led the team and were ninth in the MVFC ... Became the second player in school history to lead the team in tackles for three straight seasons ... Played in all 11 games with 10 starts as a junior in 2015 ... Recorded 120 tackles (44 solo), 2.5 sacks, two passes defensed, two forced fumbles, two fumble recoveries and three blocked kicks ... Also returned one punt for 18 yards ... Earned second-team All-MVFC honors ... His 120 tackles led the team and his 10.9 tackles per game ranked No. 3 in the MVFC ... Returned a fumble 25 yards for a touchdown vs. Missouri State (10/10) ... Started all 12 games as a sophomore in 2014 ... Recorded 95 tackles (45 solo), one sack, three passes defensed and one forced fumble ... Transitioned to middle linebacker after beginning his collegiate career as an outside linebacker ... His 95 tackles led the team and were ninth in the MVFC ... Played in all 12 games as a redshirt freshman in 2013 ... Recorded 32 tackles (19 solo), 1.5 sacks and one pass defensed ... Redshirted in 2012 ... Majored in management ... Attended Belleville (III.) East High School ... Recorded 107 tackles and five interceptions as a senior ... Added 700 rushing yards ... Earned all-state and all-conference honors at linebacker ... Born on Aug. 29, 1993.



Signed by the Dolphins on Feb. 21, 2017 ... Four-year letterman (2012-15) at Mississippi State ... Played in 40 career games ... Recorded career totals of three tackles (one solo) ... Never

failed on a snap during his career ... Played in two games as a senior in 2015 ... Recorded one assisted tackle ... Had his season cut short due to injury while making a tackle ... Played in all 13 games as a junior in 2014 ... Recorded one solo tackle ... Played in all 13 games as a sohomore in 2013 ... Played in all 13 games as a redshirt freshman in 2012 ... Recorded one assisted tackle ... Redshirted in 2011 ... Majored in agricultural business ... Attended Fairhope (Ala.) High School ... Helped his team to an 8-5 mark and advance to the second round of the state playoffs as a senior in 2010 ... Born on April 15, 1992.



Signed by the Dolphins as an undrafted college free agent on May 5, 2017 ... Four-year of 209 punts for 8,991 yards (43.0 avg.), 10 touchbacks, 50 fair catches and 73 inside the 20 ... Totaled 52 punts of 50-plus yards in his career ... Added two solo tackles ... Also went 1-for-1 passing for 27 yards and had one rush for 7 yards ... His 43.0 yards per punt average was tied for fourth in school history ... Played in all 12 games as a senior in 2016 ... Punted 66 times for 2,897 yards (43.9 avg.), three touchbacks, 24 fair catches and 21 inside the 20 ... Added 16 punts of 50-plus yards, including a career long of 76 yards ... Also rushed once for 7 yards ... Earned second-team All-Pac-12 honors ... Posted a net average of 44.4 yards, which was sixth-best in FBS ... Finalist for the William V. Campbell Trophy, which recognizes the top scholar-athlete in the nation ... Played in all 13 games as a junior in 2015 ... Punted 74 times for 3,186 yards (43.1 avg.), two touchbacks, 13 fair catches and 32 inside the 20 ... Added 19 punts of 50-plus yards ... Also completed 1-of-1 passes for 27 yards and recorded one solo tackle ... His 43.1 gross average was fifth-best in FBS ... His 32 punts inside the 20 ranked No. 2 in the nation and were four more than any other player in the Pac-12 ... His two touchbacks were tied for the lowest in the nation ... Played in all 13 games as a sophomore in 2014 ... Punted 53 times for 2,296 yards (43.3 avg.), four touchbacks, seven fair catches and 17 inside the 20 ... Added 14 punts of 50-plus yards ... Played in six games as a true freshman in 2013 ... Punted 16 times for 612 yards (38.3 avg.), one touchback, six fair catches and three inside the 20 ... Added three punts of 50-plus yards ... Also made one solo tackle ... Majored in sports business and media ... Attended Dowling High School in West Des Moines, Iowa ... Earned first-team all-state honors ... Helped his team to a 9-3 record and reach the state quarterfinals as a senior in 2012 and as a junior in 2011 ... Also played wide receiver ... Last name is pronounced HAWK ... Born on July 25, 1994.

### ALONSO'S PICK-SIX WAS A LATE PICK ME UP

Linebacker Kiko Alonso made the game-winning play in Miami's Week 10 victory at San Diego, picking off Chargers quarterback Philip Rivers and returning it for a 60-yard touchdown to give the Dolphins a 31-24 lead with 1:01 to play. Alonso's touchdown was the latest a Dolphins player had returned an interception for a touchdown to give Miami the lead since at least 1991. It was the latest any NFL player had given his team a lead since Atlanta's Robert Alford had a 59-yard interception return in overtime to defeat Washington on Oct. 11, 2015.



# 33 // CB LARRY HOPE

HT: 5-11 // WT: 188 // BORN: 10/19/93 // COLLEGE: AKRON '17 ACQUIRED: FA, 2017 // NFL: ROOKIE SEASON // DOLPHINS: ROOKIE SEASON

Signed by the Dolphins as an undrafted college free agent on May 5, 2017 ... Two-year letterman (2015-16) and one-year starter for Akron ... Transferred from Miami (Fla.) after his redshirt freshman season ... Played in 22 games with 10 starts at Akron ... Recorded career totals of 56 tackles (32 solo), 11 passes defensed and one interception ... Played in 11 games with 10 starts as a senior in 2016 ... Recorded 48 tackles (25 solo), nine passes defensed and one interception ... Played in 11 games as a junior in 2015 ... Recorded eight tackles (seven solo) and two passes defensed ... Sat out the 2014 season due to NCAA transfer rules ... Transferred from Miami (Fla.) to Akron following the 2013 season ... Played in two games as a redshirt freshman in 2013 at Miami (Fla.) ... Recorded three tackles (two solo) ... Redshirted in 2012 ... Majored in organizational supervision ... Attended American Senior High School in Hialeah, Florida ... Born on Oct. 19, 1993.

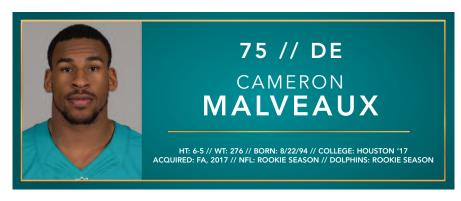


# 18 // WR MALCOLM LEWIS

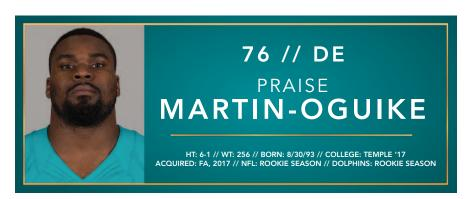
HT: 5-10 // WT: 194 // BORN: 10/27/93 // COLLEGE: MIAMI (FLA.) '17 ACQUIRED: FA, 2017 // NFL: ROOKIE SEASON // DOLPHINS: ROOKIE SEASON

Signed by the Dolphins as an undrafted college free agent on May 5, 2017 ... Five-year letterman (2012-16) and one-year starter at Miami (Fla.) ... Played in 50 career games with 15 starts ... Recorded career totals of 62 receptions for 649 yards (10.5 avg.) and three touchdowns ... Added 21 kickoff returns for 470 yards (22.4 avg.) ... Also had one carry for -2 yards and returned one punt for -8 yards ... Made six tackles (four solo) and had one pass defensed ... Became the 11th player in school history to play in 50-plus games ... Played all 13 games with four starts as a senior in 2016 ... Recorded 17 receptions for 211 yards (13.7 avg.) ... Added 19 kickoff returns for 405 yards (21.3 avg.) ... Also had one pass defensed ... His four starts were the final four games of the season ... Played in nine games with one start as a junior in 2015 ... Recorded five receptions for 47 yards (9.4 avg.) ... Added one rush for -2 yards and one assisted tackle ... Played in 13 games with seven starts as a sophomore in 2014 ... Recorded 25 receptions for 248 yards (9.9 avg.) and one touchdown ... Added one solo tackle ... Played in 11 games with two starts as a redshirt freshman in 2013 ... Recorded seven receptions for 71 yards (10.1 avg.) ... Added one kickoff return for 26 yards and four tackles (three solo) ... Played in four games with one start as a true freshman in 2011 ... Recorded eight receptions for 73 yards (9.1 avg.) and one touchdown ... Added one kickoff return for 39 yards and one punt return for -8 yards ... Also made one solo tackle ... Had season cut short because of injury and was granted

an additional year of eligibility ... Majored in sports administration ... Attended Miramar (Fla.) High School ... Recorded 48 receptions for 716 yards (14.9 avg.) and seven touchdowns as a senior in 2011 ... Totaled 1,010 all-purpose yards ... Earned first-team all-county honors ... Served as a team captain ... Recorded 32 receptions for 572 yards (17.9 avg.) and five touchdowns as a junior in 2010 ... Born on Oct. 27, 1993.



Signed by the Dolphins as an undrafted college free agent on May 5, 2017 ... Four-year letterman (2013-16) and two-year starter at Houston ... Played in 52 career games with 27 starts ... Recorded career totals of 81 tackles (44 solo), four sacks, five passes defensed and three fumble recoveries ... Started all 13 games as a senior in 2016 ... Recorded 21 tackles (11 solo), one sack, one pass defensed and two fumble recoveries ... His two fumble recoveries tied the team lead ... Served as a team captain ... Played in all 14 games with 13 starts as a junior in 2015 ... Recorded 33 tackles (23 solo), 2.5 sacks and three passes defensed ... His 8.5 tackles for loss were fourth on the team ... Played in all 13 games with one start as a sophomore in 2014 ... Recorded 15 tackles (seven solo), 0.5 sacks and one pass defensed ... Played in 12 games as a redshirt freshman in 2013 ... Recorded 12 tackles (three solo) and one fumble recovery ... Redshirted in 2012 ... Majored in supply chain and logistics technology ... Attended Hamshire-Fannett High School in Hamshire, Texas ... Recorded 74 tackles as a senior in 2011 ... Also played tight end and had 272 receiving yards and three touchdowns ... Named first-team all-district ... Threw discus and shot put in track ... Also earned first-team all-district honors on the basketball court ... Uncle, Felman Malveaux Jr., played wide receiver at Michigan, in the CFL and spent time with the Washington Redskins (1997-98) and Tampa Bay Buccaneers (1999) ... Last name is pronounced Mal-VOH ... Born on Aug. 22, 1994.



Signed by the Dolphins as an undrafted college free agent on May 5, 2017 ... Four-year letterman (2011, 2014-16) and two-year starter at Temple ... Played in 47 career games with

28 starts ... Recorded career totals of 124 tackles (80 solo), 18.5 sacks, one interceptions, two passes defensed, 11 forced fumbles and four fumble recoveries ... Also added five blocked kicks ... Finished his career ranked No. 2 among FBS active players with 11 career forced fumbles ... Played in all 14 games with 11 starts as a senior in 2016 ... Recorded 54 tackles (31 solo), 7.5 sacks, one pass defensed, three forced fumbles and two fumble recoveries ... Added one blocked kick ... Earned second-team All-American Athletic Conference honors ... His 7.5 sacks were second on the team and fifth in the AAC ... Played in all 14 games with six starts as a junior in 2015 ... Recorded 30 tackles (22 solo), four sacks, one interception and three forced fumbles ... Added two blocked kicks ... Played in all 12 games with 11 starts as a sophomore in 2014 ... Recorded 37 tackles (25 solo), seven sacks, five forced fumbles and one fumble recovery ... Added two blocked kicks ... Earned second-team All-AAC honors ... His seven sacks led the team and were tied for fourth in the AAC ... His five forced fumbles were fourth-most in FBS ... Did not play football in 2012-13 ... Played in seven games as a true Attended Woodbridge (N.J.) High School ... Recorded 112 tackles, 12 sacks, two interceptions and four forced fumbles as a senior in 2010 ... Earned first-team all-area recognition ... Recorded 90 tackles, two sacks and three blocked kicks as a junior in 2009 ... Played both linebacker and tight end ... Also participated in basketball and track ... Last name pronounced Martin OH-gwee-kay ... Born on Aug. 30, 1993.



Signed by the Dolphins as an undrafted college free agent on May 5, 2017 ... Four-year letterman (2013-16) and two-year starter at UNLV ... Played in 49 career games with 22 starts ... Recorded career totals of 138 tackles (100 solo), 0.5 sacks, four interceptions, 28 passes defensed and one forced fumble ... Added 21 kickoff returns for 404 yards (19.2 avg.) ... Started 11 games as a senior in 2016 ... Recorded 49 tackles (34 solo), three interceptions and 15 passes defensed ... Added 20 kickoff returns for 384 yards (19.2 avg.) ... His 15 passes defensed and three interceptions both led the team ... Played in all 12 games and started 11 as a junior in 2015 ... Recorded 51 tackles (42 solo), 0.5 sacks, 10 passes defensed and one forced fumble ... Played in all 13 games as a sophomore in 2014 ... Recorded 30 tackles (21 solo) and two passes defensed ... Added one kickoff return for 20 yards ... Played in all 13 games as a true freshman in 2013 ... Recorded eight tackles (three solo) and one interception ... Majored in interdisciplinary studies ... Attended Cathedral High School in Los Angeles ... Recorded 30 tackles, nine tackles for loss and 13 passes defensed as a senior in 2012 ... Added 33 receptions for 662 yards (20.1 avg.) and 10 touchdowns as a wide receiver ... Father, Tim McTyer, was an all-conference defensive back for BYU (1995-96) and played three seasons in the NFL with Philadelphia (1997-98) and Cleveland (1999) ... Born on April 10, 1995.



# 81 // WR DREW MORGAN

HT: 6-0 // WT: 187 // BORN: 12/2/94 // COLLEGE: ARKANSAS '17 ACQUIRED: FA, 2017 // NFL: ROOKIE SEASON // DOLPHINS: ROOKIE SEASON

Signed by the Dolphins as an undrafted college free agent on May 5, 2017 ... Four-year letterman (2013-16) and two-year starter at Arkansas ... Played in 49 career games with 19 starts ... Recorded career totals of 138 receptions for 1,763 yards (12.8 avg.) and 14 touchdowns ... Added eight carries for 28 yards (3.5 avg.) ... Also returned three kickoffs for 58 yards (19.3 avg.) and four punts for 37 yards (9.3 avg.) ... Finished his career ranked No. 7 all-time in school history in receptions (138), No. 15 in receiving yards (1,763) and No. 13 in receiving touchdowns (14) ... Recorded a catch in 27 straight games to end his career ... Played in all 13 games with nine starts as a senior in 2016 ... Recorded 65 receptions for 739 yards (11.4 avg.) and three touchdowns ... Added four carries for 8 yards (2.0 avg.) ... Also returned three kickoffs for 58 yards (19.3 avg.) and four punts for 37 yards (9.3 avg.) ... Earned second-team All-SEC honors ... His 65 receptions led the team, ranked No. 3 in single-season school history and were fourth in the SEC ... His 40 receptions for first downs led the team and were tied for second in the SEC ... Played in all 13 games with 10 starts as a junior in 2015 ... Recorded 63 receptions for 843 yards (13.4 avg.) and 10 touchdowns ... Added four carries for 20 yards (5.0 avg.) ... Earned second-team All-SEC honors ... His 63 receptions led the team, were tied for sixth in the SEC and ranked No. 4 in single-season school history ... His 843 receiving yards led the team and were ninth in the SEC ... His 10 receiving touchdowns led the team, were second in the SEC, 17th in FBS and third in single-season school history ... Posted eight receiving touchdowns in conference games which led the SEC ... Became the school's first player since 2011 to post three 100-yard receiving games in conference play in the same season ... Played in all 13 games as a sophomore in 2014 ... Recorded 10 receptions for 181 yards (18.1 avg.) and one touchdown ... Played in 10 games as a true freshman in 2013 ... Majored in management ... Attended Greenwood (Ark.) High School ... Helped lead his team to back-to-back undefeated state championship seasons in 2011 and 2012 ... Was named MVP of the state title game in both 2011 and 2012 ... Recorded 83 receptions for 1,122 yards (13.5 avg.) and 14 touchdowns as a senior in 2012 ... Added 82 carries for 764 yards (9.3 avg.) and 19 touchdowns ... Also totaled 73 tackles, 2.5 sacks, three interceptions, five passes defensed and three forced fumbles ... Named the state of Arkansas' best high school football player ... Recorded 85 receptions for 1,400 yards (16.5 avg.) and 25 touchdowns as a junior in 2011 ... Also totaled 89 tackles, 4.5 sacks and four interceptions ... Born on Dec. 2, 1994.

#### NATIONAL CHAMPIONSHIPS

The Dolphins selected two players in the 2017 NFL draft who won national championships – LB Raekwon McMillan won the title as a true freshman at Ohio State in 2014 and CB Cordrea Tankersley won a national championship as a senior at Clemson in 2016.

McMillan and Tankersley joined RB Kenyan Drake, C/G Anthony Steen, C Mike Pouncey and undrafted college free agent S Maurice Smith as players on the Dolphins roster who have won national championships. Steen (2011-12) and Drake (2012, 2015) each won two national championships at Alabama, while Pouncey was on Florida's 2008 national championship squad. Smith was also a member of Alabama's 2015 national title team.

The last time the Dolphins took two players who won national titles in the same draft was 2001 when they selected QB Josh Heupel and RB Travis Minor. Heupel won the 2000 national title as the starting quarterback at Oklahoma while Minor was on Florida State's 1999 national championship team.



# 82 // WR FRANCIS OWUSU

HT: 6-3 // WT: 210 // BORN: 12/27/94 //COLLEGE: STANFORD '17 ACQUIRED: FA, 2017 // NFL: ROOKIE SEASON // DOLPHINS: ROOKIE SEASON

Signed by the Dolphins as an undrafted college free agent on May 5, 2017 ... Four-year letterman (2013-16) and one-year starter at Stanford ... Played in 50 career games with 14 starts ... Recorded career totals of 34 receptions for 482 yards (14.2 avg.) and three touchdowns ... Played in 11 games with seven starts as a senior in 2016 ... Recorded eight receptions for 113 yards (14.1 avg.) and one touchdown ... Added one solo tackle ... Played in all 14 games with five starts as a junior in 2015 ... Recorded 13 receptions for 175 yards (13.5 avg.) and one touchdown ... Also had one carry for 1 yard ... Played in all 13 games with two starts as a sophomore in 2014 ... Recorded 11 receptions for 138 yards (12.5 avg.) ... Also had two carries for 9 yards (4.5 avg.) ... Played in 12 games as a true freshman in 2013 ... Recorded two receptions for 56 yards (28.0 avg.) and one touchdown ... Added three tackles (two solo) ... Majored in science, technology and society ... Attended Oaks Christian School in Westlake Village, California ... Recorded 50 receptions for 935 yards (18.7 avg.) and 11 touchdowns as a senior in 2012 ... Added seven carries for 206 yards (29.4 avg.) and two touchdowns ... Earned first-team all-county and third-team all-state honors ... Also played basketball and ran track ... Brother, Chris, was a wide receiver at Stanford (2008-11) and played in the NFL for Tampa Bay (2012-14) and the N.Y. Jets (2014-15) ... Last name is pronounced Oh-woo-sue ... Born on Dec. 27, 1994.

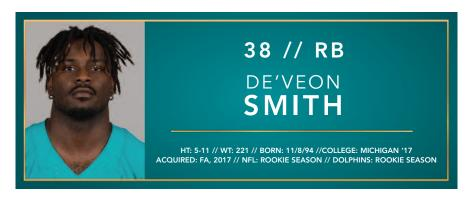


# 61 // DE JOBY SAINT FLEUR

HT: 6-4 // WT: 253 // BORN: 11/11/92 // COLLEGE: NW OKLAHOMA ST. '17 ACQUIRED: FA, 2017 // NFL: ROOKIE SEASON // DOLPHINS: ROOKIE SEASON

Signed by the Dolphins as an undrafted college free agent on May 5, 2017 ... Four-year letterman (2013-16) and three-year starter at Northwestern Oklahoma State ... Played in all 43 career games with 32 starts ... Recorded career totals of 208 tackles (128 solo), 23 sacks, 10 passes defensed, six forced fumbles, three fumble recoveries and one blocked kick ... Led the team in sacks for three straight seasons ... Played in all 11 games with 10 starts as a senior in 2016 ... Recorded 41 tackles (26 solo), four sacks, two passes defensed, two forced fumbles and one fumble recovery ... Earned second-team All-Great American Conference honors ... His nine tackles for loss and four sacks both led the team ... Started all 11 games as a junior in 2015 ... Recorded 77 tackles (48 solo), 10.5 sacks, three passes defensed, three forced fumbles and one fumble recovery ... Named D2 All-American honorable mention ... Earned first-team All-Great American Conference with

10.5 sacks ... His 77 tackles were second on the team and he led the school with 17 tackles for loss ... Played in all 10 games with nine starts as a sophomore in 2014 ... Recorded 53 tackles (29 solo), 7.5 sacks, five passes defensed, one forced fumble and one blocked kick ... Earned All-Great American Conference honorable mention recognition ... His 7.5 sacks led the team ... Played in all 11 games with two starts as a redshirt freshman in 2013 ... Recorded 37 tackles (25 solo), one sack and one fumble recovery ... Redshirted in 2012 ... Majored in pre-law ... Attended Lake Region High School in Eagle Lake, Florida ... Earned defensive team MVP honors ... Also participated in basketball and track ... Born on Nov. 11, 1992.



Signed by the Dolphins as an undrafted college free agent on May 5, 2017 ... Four-year letterman (2013-16) and two-year starter at Michigan ... Played in 49 career games with 26 starts ... Recorded career totals of 495 carries for 2,235 yards (4.5 avg.) and 22 touchdowns ... Added 38 receptions for 251 yards (6.6 avg.) and one touchdown ... Also had two solo tackles ... Started all 13 games as a senior in 2016 ... Recorded 181 carries for 846 yards (4.7 avg.) and 10 touchdowns ... Added 16 receptions for 66 yards (4.1 avg.) ... Also had one solo tackle ... Earned All-Big Ten honorable mention recognition ... Played in 12 games with 11 starts as a junior in 2015 ... Recorded 180 carries for 753 yards (4.2 avg.) and six touchdowns ... Added 19 receptions for 159 yards (8.4 avg.) and one touchdown ... Also had one solo tackle ... Earned All-Big Ten honorable mention recognition ... Played in 12 games with two starts as a sophomore in 2014 ... Recorded 108 carries for 519 yards (4.8 avg.) and six touchdowns ... Added three receptions for 26 yards (8.7 avg.) ... Played in four games as a true freshman in 2013 ... Recorded 26 carries for 117 yards (4.5 avg.) ... Majored in general studies ... Attended Howland High School in Warren, Óhio ... Set a county record with 6,750 career rushing yards and scored 82 touchdowns ... Recorded 1,883 rushing yards and 27 touchdowns as a senior in 2012 ... Earned first-team all-state honors and was named Ohio's offensive player of the year ... Named first-team all-county, all-conference and all-district ... Was a finalist for the Ohio's Mr. Football award ... Recorded 160 carries for 2,200 yards (13.8 avg.) and 26 touchdowns as a junior in 2011 ... Added 74 tackles, five sacks and three interceptions on defense ... Born on Nov. 8, 1994.

#### **BROTHERS FIRST**

Dolphins center Mike Pouncey (2011, 15th overall) and his brother, center Maurkice (2010, 18th overall, Pittsburgh), are one of eight pairs of siblings to both be drafted in the first round. The Pounceys join defensive end J.J. (2011, 11th overall, Houston) and linebacker T.J. (2017, 30th overall, Pittsburgh) Watt, defensive end Chris (2008, 2nd overall, St. Louis) and guard Kyle (2013, 20th overall, Chicago) Long; comerback Marcus (2003, 11th overall, Seattle) and cornerback Desmond (2013, 22nd overall, Atlanta) Trufant; cornerback Vontae (2009, 25th overall, Miami) and tight end Vernon (2006, sixth overall, San Francisco) Davis; quarterback Eli (2004, 1st overall, San Diego/Traded to New York Giants) and quarterback Peyton (1998, 1st overall, Indianapolis) Manning; defensive end Jerome (2003, 15th overall, Philadelphia) and tackle Stocker (2000, 20th overall, Detroit) McDougle; and linebacker Clay Jr. (1978, 12th overall, Cleveland) and guard/center Bruce (1983, 9th overall, Houston) Matthews.



# 71 // T ERIC SMITH

HT: 6-4 // WT: 321 // BORN: 9/2/95 // COLLEGE: VIRGINIA '17 ACQUIRED: FA, 2017 // NFL: ROOKIE SEASON // DOLPHINS: ROOKIE SEASON

Signed by the Dolphins as an undrafted college free agent on May 5, 2017 ... Four-year starter (2013-16) at Virginia ... Played in 45 career games with 44 starts ... Started 44 consecutive games to finish his career ... Started all 12 games at right tackle as a senior in 2016 ... Recorded 45 knockdown blocks and 13 cut blocks ... Led the team by appearing in 834 offensive plays ... Helped block for RB Taquan Mizzell who became the first player in ACC history with 1,500 career rushing and 1,500 career receiving yards ... Started all 12 games at right tackle as a junior in 2015 ... Appeared in 766 offensive plays and allowed just two sacks ... Helped block for RB Taquan Mizzell who broke the single-season ACC record for receiving yards by a running back (721) ... Started all 12 games at right tackle as a sophomore in 2014 ... Appeared in 777 offensive plays ... Played in nine games with eight starts as a true freshman in 2013 ... Earned Freshman All-American honors ... Became just the fourth true freshman to start at a tackle position in school history ... Appeared in 611 offensive plays ... Majored in anthropology ... Attended Columbia High School in Decatur, Georgia ... Earned all-county honors ... Also played basketball ... Born on Sept. 2, 1995.



# 2 // S MAURICE SMITH

HT: 6-0 // WT: 197 // BORN: 6/14/95 // COLLEGE: GEORGIA '17 ACQUIRED: FA, 2017 // NFL: ROOKIE SEASON // DOLPHINS: ROOKIE SEASON

Signed by the Dolphins as an undrafted college free agent on May 5, 2017 ... One-year starter (2016) at Georgia ... Was a graduate transfer from Alabama after the 2015 season ... Played in all 13 games with 11 starts as a senior in 2016 at Georgia ... Recorded 50 tackles (32 solo), one sack, two interceptions, five passes defensed and two forced fumbles ... Served as a team captain ... Three-year letterman at Alabama (2013-15) ... Played in 40 career games with two starts at Alabama ... Recorded career totals of 38 tackles (19 solo), 1.5 sacks, five passes defensed and one fumble recovery at Alabama ... Played in all 15 games as a junior in 2015 at Alabama ... Recorded 15 tackles (seven solo), one sack, one pass defensed and one forced fumble ... Helped Alabama win the 2015 national championship ... Played in all 14 games with one start as a sophomore in 2014 ... Recorded 10 tackles (seven solo), 0.5 sacks and one pass defensed ... Played in 11 games with one start as a true freshman in 2013 ... Recorded 13 tackles (five solo) and three passes defensed ... Majored in exercise science ... Attended Dulles High School in Sugar Land, Texas ... Recorded one interception as a senior in 2012 ... Added 21 receptions for 389 yards (18.5 avg.) and seven touchdowns on offense ... Recorded 63 tackles and three interceptions as a junior in 2011 ... Born on June 14, 1995.



# 84 // WR DAMORE'EA STRINGFELLOW

HT: 6-2 // WT: 222 // BORN: 10/18/94 // COLLEGE: MISSISSIPPI '17 ACQUIRED: FA, 2017 // NFL: ROOKIE SEASON // DOLPHINS: ROOKIE SEASON

Signed by the Dolphins as an undrafted college free agent on May 5, 2017 ... Two-year letterman (2015-16) and one-year starter at Mississippi ... Transferred from Washington following the 2013 season ... Played in 24 career games with 17 starts at Mississippi ... Recorded career totals of 82 receptions for 1,219 yards (14.9 avg.) and 11 touchdowns at Mississippi ... Started all 12 games as a junior in 2016 ... Recorded 46 receptions for 716 yards (15.6 avg.) and six touchdowns ... Also had one tackle ... His average of 59.7 receiving yards per game were 11th, his 15.6 yards per catch was 12th and his six touchdown receptions were tied for 12th in the SEC ... Played in 12 games with five starts as a sophomore in 2015 ... Recorded 36 receptions for 503 yards (14.0 avg.) and five touchdowns ... Also had two solo tackles ... Helped his offense break several single-season school records including most total yards, points, touchdowns and passing yards ... Sat out the 2014 season due to NCAA transfer rules ... Played in 12 games with three starts as a true freshman in 2013 at Washington ... Recorded 20 receptions for 259 yards (13.0 avg.) and one touchdown ... Also had four solo tackles ... Majored in general studies ... Attended Rancho Verde High School in Moreno Valley, California ... Earned first-team all-division and third-team all-state honors ... Born on Oct. 18. 1994.

### **DOLPHINS ARE TRUE GLOBETROTTERS**

The Miami Dolphins have been the NFL's globetrotters in their history, having played regular season games in London (three times) and Toronto as well as preseason contests in London, Berlin, Tokyo and Mexico City. Miami is scheduled to play its fourth regular season game in London on Oct. 1, 2017 vs. the New Orleans Saints.

The Dolphins and Bills took part in the NFL's first-ever regular season game staged in Canada on Dec. 7, 2008 as Miami recorded a 16-3 victory at the Rogers Centre in Toronto. On Oct. 28, 2007. The Dolphins also battled the New York Giants at London's Wembley Stadium before a crowd of 81,176 in the first-ever NFL regular season game that was staged outside of North America. Miami returned to Wembley on Sept. 28, 2014, and earned 38-14 win against Oakland before a crowd of 83,436 and made its third regular season appearance in London when the team fell to the New York Jets, 27-14, at Wembley Stadium on Oct. 4, 2015.

From 1986-2003, the NFL held American Bowl games and the Dolphins made four appearances in the preseason series. Miami was 4-0 in those games played on foreign soil, with wins in London (1988), Tokyo (1991), Berlin (1992) and Mexico City (1997). The Dolphins became the first NFL team to win four American Bowl contests, and they also became the first team to win an American Bowl matchup in each of the three continents in which the games have been played.



London 1988



Tokyo 1991

# **2017 NUMERICAL ROSTER**

2	Maurice Smith	S
3	Andrew Franks	K
4	Matt Darr	Р
5	Torry McTyer	CB
6	Brandon Doughty	QB
8	Matt Moore	QB
9	David Fales	QB
10	Kenny Stills	WR
11	DeVante Parker	
14	Jarvis Landry	
15	Isaiah Ford	
16	Matt Haack	
17	Ryan Tannehill	
18	Malcolm Lewis	
19	Jakeem Grant	
20	Reshad Jones	
21	Jordan Lucas	
22	T.J. McDonald	
23	Jay Ajayi	
25	Xavien Howard	
26	Damien Williams	
27	Storm Johnson	
28	Bobby McCain	
29	Nate Allen	
30	Cordrea Tankersley	
31	Michael Thomas	
32		
	Kenyan Drake	
33	Larry Hope	CB
34	Senorise Perry	
35	Walt Aikens	
36	Tony Lippett	
37	A.J. Hendy	
38	De'Veon Smith	
40	Lafayette Pitts	
41	Byron Maxwell	
43	Winston Chapman	
44	Deon Lacey	
45	Mike Hull	
46	Neville Hewitt	
47	Kiko Alonso	
48	MarQueis Gray	TE
49	Lamin Barrow	
50	Andre Branch	
51	Mike Pouncey	
52	Raekwon McMillan	LB

Vincent Taylor	DT
Koa Misi	LB
Davon Godchaux	DT
Trevor Reilly	LB
Brandon Watts	LB
Chase Allen	
Anthony Steen	C/G
Avery Young	T
Laremy Tunsil	T
Isaac Asiata	G
Terry Poole	T
Ja'Wuan James	T
Eric Smith	T
Arthur Miley	DE
Julius Warmsley	DE
Praise Martin-Oguike	DE
Sam Young	T
Name ukana Cub	LS
Jordan Phillips	
	Koa Misi

# **MIAMI DOLPHINS 2017**

NO.	NAME	POS.	HT.	WT.	BIRTHDATE
35	Aikens, Walt	S	6-1	212	6/19/91
23	Ajayi, Jay	RB	6-0	223	6/15/93
29	Allen, Nate	S	6-1	214	11/30/87
47	Alonso, Kiko	LB	6-3	233	8/14/90
49	Barrow, Lamin	LB	6-2	235	11/29/90
50	Branch, Andre	DE	6-5	263	7/14/89
64	Brendel, Jake	C_	6-4	299	9/10/92
74	Bushrod, Jermon	G/T	6-5	318	8/19/84
88	Carroo, Leonte	WR	6-1	215	1/24/94
4	Darr, Matt	P	6-1	217	7/2/92
92	Denney, John	LS	6-5	242	12/13/78
32	Drake, Kenyan	RB	6-1	211	1/26/94
83 9	Duarte, Thomas	TE QB	6-2 6-2	244 213	3/30/95 10/4/90
80	Fales, David Fasano, Anthony	TE	6-2 6-4	258	4/20/84
78	Fede, Terrence	DE	6-4	267	11/19/91
3	Franks, Andrew	K	6-1	204	1/11/93
19	Grant, Jakeem	WR	5-7	169	10/30/92
48	Gray, MarQueis	TE	6-4	263	11/7/89
95	Hayes, William	DE	6-3	278	5/2/85
46	Hewitt, Neville	LB	6-2	234	4/6/93
25	Howard, Xavien	CB	6-1	196	7/4/93
45	Hull, Mike	LB	6-0	232	5/25/91
70	James, Ja'Wuan	T	6-6	307	6/3/92
27	Johnson, Storm	RB	6-0	228	7/10/92
20	Jones, Reshad	S	6-1	223	2/25/88
14	Landry, Jarvis	WR	5-11	208	11/28/92
62	Larsen, Ted	C/G	6-3	320	6/13/87
36	Lippett, Tony	СВ	6-3	192	7/2/92
21	Lucas, Jordan	СВ	6-0	202	8/2/93
41	Maxwell, Byron	СВ	6-1	198	2/23/88
28	McCain, Bobby	СВ	5-11	192	8/18/93
22	McDonald, T.J.	S	6-2	223	1/26/91
55	Misi, Koa	LB	6-3	265	1/17/87
8	Moore, Matt	QB	6-3	219	8/9/84
96	Okoye, Lawrence	DT	6-6	309	10/6/91
11	Parker, DeVante	WR	6-3	212	1/20/93
34 97	Perry, Senorise	RB	6-0	210	9/19/91
	Phillips, Jordan	DT CB	6-6 5-11	333	9/21/92
<u>40</u> 51	Pitts, Lafayette Pouncey, Mike	CB C	5-11 6-5	194 298	9/24/92 7/24/89
57	Reilly, Trevor	LB	6-5	240	1/17/88
87	Scott, Rashawn	WR	6-0	199	1/29/92
65	Steen, Anthony	C/G	6-4	320	5/9/90
10	Stills, Kenny	WR	6-1	196	4/22/92
93	Suh, Ndamukong	DT	6-4	305	1/6/87
17	Tannehill, Ryan	QB	6-4	216	7/27/88
89	Thomas, Julius	TE	6-5	262	6/27/88
31	Thomas, Michael	S	5-11	195	3/17/90
94	Timmons, Lawrence	LB	6-1	242	5/14/86
67	Tunsil, Laremy	Т	6-5	318	8/2/94
60	Urbik, Kraig	C/G	6-6	327	9/23/85
91	Wake, Cameron	DE	6-3	263	1/30/82
73	Warmsley, Julius	DE	6-2	297	5/15/90
58	Watts, Brandon	LB	6-2	242	1/21/91
26	Williams, Damien	RB	5-11	224	4/3/92
98	Williams, Nick	DE	6-4	297	2/21/90
66	Young, Avery	T	6-5	326	11/12/92
79	Young, Sam	Т	6-8	306	6/24/87

# **VETERANS ROSTER**

NFL EXP.	COLLEGE	HOMETOWN	HOW ACQUIRED
4	Liberty '14	Charlotte, N.C.	D4, '14
3	Boise State '15	Plano, Texas	D5b, '15
8	South Florida '10	Cape Coral, Fla.	UFA, '17 (Oak.)
5	Oregon '13	Los Gatos, Calif.	T, '16 (Phi.)
4	LSU '14	Marrero, La.	FA, '17
6	Clemson '12	Richmond, Va.	UFA, '16 (Jax.)
2	UCLA '16	Plano, Texas	FA, '16
11	Towson '07	King George, Va.	FA, '16
2	Rutgers '16	Edison, N.J.	D3b, '16
3	Tennessee '15	Bakersfield, Calif.	FA, '15
13	Brigham Young '05	Thornton, Colo.	FA, '05
2	Alabama '16	Powder Springs, Ga.	D3a, '16
2	UCLA '16	Fullerton, Calif.	D7b, '16
3	San Jose State '14	Salinas, Calif.	FA, '17
12	Notre Dame '06	Verona, N.J.	UFA, '17 (Ten.)
4	Marist '14	Nyack, N.Y.	D7, '14
3 2	RPI '15 Texas Tech '16	Carmel, Calif.	FA, '15
5		Mesquite, Texas	D6a, '16 FA, '16
10	Minnesota '13 Winston-Salem St. '08	Indianapolis, Ind. High Point, N.C.	T, '17 (LAR)
3	Marshall '15	Conyers, Ga.	FA, '15
2	Baylor '16	Houston, Texas	D2, '16
2	Penn State '15	Cononsburg, Pa.	FA, '15
4	Tennessee '14	Suwanee, Ga.	D1, '14
2	UCF '14	Loganville, Ga.	FA, '17
8	Georgia '10	Atlanta, Ga.	D5b, '10
4	LSU 'Ĭ4	Lutcher, La.	D2, '14
8	NC State '10	Palm Harbor, Fla.	UFA, '17 (Chi.)
3	Michigan State '15	Detroit, Mich.	D5d, '15
2	Penn State '16	New Rochelle, N.Y.	D6b, '16
7	Clemson '11	North Charleston, S.C.	T, '16 (Phi.)
3	Memphis '15	Oxford, Ala.	D5a, '15
5	USC '13	Fresno, Calif.	UFA, '17 (LAR)
8	Utah '10	Santa Rosa, Calif.	D2, '10
11	Oregon State '07	Newhall, Calif.	UFA, '11 (Car.)
2	None	Croydon, England	FA, '17
3	Louisville '15 Louisville '14	Louisville, Ky.	D1, '15 FA, '16
3	Oklahoma '15	Summerville, Ga. Wichita, Kan.	D2, '15
2	Pittsburgh '16	Duquesne, Pa.	FA, '16
7	Florida '11	Lakeland, Fla.	D1, '11
3	Utah '14	Valley Center, Calif.	FA, '16
2	Miami (FL) '16	Melbourne, Fla.	FA, '16
2	Alabama '14	Clarksdale, Miss.	FA, '16
5	Oklahoma '13	Carlsbad, Calif.	T, '15 (N.O.)
8	Nebraska '10	Portland, Ore.	UFA, '15 (Det.)
6	Texas A&M ′12	Big Spring, Texas	D1, '12
7	Portland State '11	Stockton Calif.	T, '17 (Jax.)
5	Stanford '12	Houston, Texas	FA, '13
11	Florida State '07	Florence, S.C.	UFA, '17 (Pit.)
2 9	Mississippi '16 Wissonsin '09	Lake City, Fla.	D1, '16
9	Wisconsin '09 Penn State '05	Hudson, Wis. Hyattsville, Md.	FA, '16 FA, '09
2	Tulane '14	Baton Rouge, La.	FA, '16
3	Georgia Tech '14	Tennille, Ga.	FA, '17
4	Oklahoma '14	San Diego, Calif.	FA, '14
4	Samford '13	Birmingham, Ala.	Wai., '16 (K.C.)
2	Auburn '16	Palm Beach Gardens, Fla.	FA, '17
8	Notre Dame '10	Coral Springs, Fla.	UFA, '16 (Jax.)

# MIAMI DOLPHINS 2017 ROOKIE AND

NO.	NAME	POS.	HT.	WT.	BIRTHDATE	
59	Allen, Chase	LB	6-3	250	8/29/93	
68	Asiata, Isaac	G	6-3	341	12/29/92	
43	Chapman, Winston	LS	6-2	244	4/15/92	
77	Davis, Jesse	Т	6-6	321	9/15/91	
6	Doughty, Brandon	QB	6-3	212	10/6/91	
15	Ford, Isaiah	WR	6-2	195	2/9/96	
56	Godchaux, Davon	DT	6-3	305	11/11/94	
16	Haack, Matt	Р	6-0	205	7/25/94	
90	Harris, Charles	DE	6-3	250	3/6/95	
37	Hendy A.J.	S	6-0	206	4/8/93	
33	Hope, Larry	СВ	5-11	188	10/19/93	
44	Lacey, Deon	LB	6-3	235	7/18/90	
18	Lewis, Malcolm	WR	5-10	194	10/27/93	
75	Malveaux, Cameron	DE	6-5	276	8/22/94	
_76	Martin-Oguike, Praise	DE	6-1	256	8/30/93	
85	Mathews, Mitch	WR	6-6	213	4/15/91	
52	McMillan, Raekwon	LB	6-2	248	11/17/96	
5	McTyer, Torry	CB	5-11	184	4/10/95	
81	Morgan, Drew	WR	6-0	187	12/2/94	
82	Owusu, Francis	WR	6-3	210	12/27/94	
86	Pantale, Chris	TE	6-5	255	3/22/90	
69	Poole, Terry	Τ	6-5	309	2/27/92	
61	Saint Fleur, Joby	DE	6-4	253	11/11/92	
38	Smith, De'Veon	RB	5-11	221	11/8/94	
71	Smith, Eric	Т	6-4	321	9/2/95	
2	Smith, Maurice	S	6-0	197	6/14/95	
84	Stringfellow, Damore'ea	WR	6-2	222	10/18/94	
30	Tankersley, Cordrea	CB	6-1	196	11/19/93	
53	Taylor, Vincent	DT	6-3	296	1/5/94	

# **PRONUNCIATION GUIDE**

Player	Phonetically
RB Jay Ajayi	uh-JYE-ee
G Isaac Asiata	Ah-see-ah-ta
LB Lamin Barrow	La-MEEN
G/T Jermon Bushrod	JURR-mahn
WR Leonte Carroo	
QB Brandon Doughty	
TE Thomas Duarte	
QB David Fales	
DE Terrence Fede	
DT Davon Godchaux	
TE MarQueis Gray	
P Matt Haack	
CB Xavien Howard	
T Ja'Wuan James	
DE Cameron Malveaux	
DE Praise Martin-Oquike	
LB Raekwon McMillan	
LB Koa Misi	
DT Lawrence Okoye	
WR Francis Owusu	

# FIRST-YEAR ROSTER

NFL EXP.	COLLEGE	HOMETOWN	HOW ACQUIRED
R	Southern Illinois '17	Belleville, III.	FA, '17
R	Utah '17	Spanish Fork, Utah	D5a, '17
1	Mississippi State '16	Fairhope, Ala.	FA, <sup>1</sup> 17
1	Idaho '16	Asotin, Wash.	FA, '17
1	Western Kentucky '16	Davie, Fla.	D7a, '16
R	Virginia Tech '17	Jacksonville, Fla.	D7, '17
R	LSŪ '17	Plaquemine, La.	D5b, '17
R	Arizona State '17	West Des Moines, Iowa	FA, '17
R	Missouri '17	Kansas City, Mo.	D1, '17
1	Maryland '16	Bowie, Md.	FA, '16
R	Akron '17	Miami, Fla.	FA, '17
1	W. Alabama '13	Brighton, Ala.	FA, '17
R	Miami (FL) '17	Miramar, Fla.	FA, '17
R	Houston '17	Beaumont, Texas	FA, '17
R	Temple '17	Woodbridge, N.J.	FA, '17
1	BYU '16	Beaverton, Ore.	FA, '17
R	Ohio State '17	Hinesville, Ga.	D2, '17
R	UNLV '17	Los Angeles, Calif.	FA, '17
R	Arkansas '17	Greenwood, Ark.	FA, '17
R	Stanford '17	Oxnard, Calif.	FA, '17
1	Boston College '13	Wayne, N.J.	FA, '17
1	San Diego State '15	Seaside, Calif.	FA, '17
R	NW Oklahoma St. '17	Winter Haven, Fla.	FA, '17
R	Michigan '17	Warren, Ohio	FA, '17
R	Virginia '17	Decatur, Ga.	FA, '17
R	Georgia '17	Sugar Land, Texas	FA, '17
R	Mississippi '17	Perris, Calif.	FA, '17
R	Clemson '17	Beech Island, S.C.	D3, '17
R	Oklahoma State '17	San Antonio, Texas	D6, '17

# PRONUNCIATION GUIDE (Continued)

Player TE Chris Pantale RB Senorise Perry C Mike Pouncey WR Damore'ea Stringfellow DT Ndamukong Suh CB Cordrea Tankersley QB Ryan Tannehill T Laremy Tunsil C/G Kraig Urbik	Suh-norris POUNCE-ee Duh-MORE-ee-ay En-dom-ah-ken Soo cohr-DRAY TAN-uh-hill LAIR-uh-mee TUHN-suhl
Coach/Staff Lou Anarumo Joe Cimino Chris Foerster Josh Grizzard Nachisa Inoue Daronte Jones Chris Kuper Marwan Maalouf Dave Puloka	

# **2017 POSITIONAL ROSTER**

	QUARTERBACKS (4)			
6	Doughty, BrandonQB			
8	Moore, MattQB			
9	Fales, DavidQB			
17	Tannehill, RyanQB			
	RUNNING BACKS (6)			
23	Ajayi, JayRB			
26	Williams, DamienRB			
27	Johnson, Storm RB			
32	Drake, KenyanRB			
34	Perry, SenoriseRB			
38	Smith, De'VeonRB			
	WIDE RECEIVERS (12)			
10	Stills, KennyWR			
11	Parker, DeVanteWR			
14	Landry, JarvisWR			
15	Ford, IsaiahWR			
18	Lewis, MalcolmWR			
19	Grant, JakeemWR			
81	Morgan, DrewWR			
82	Owusu, FrancisWR			
84	Stringfellow, Damore'eaWR			
85	Mathews, MitchWR			
87 88	Scott, RashawnWR			
00	Carroo, LeonteWR			
	TIGHT ENDS (5)			
48	Gray, MarQueisTE			
80	Fasano, AnthonyTE			
83	Duarte, ThomasTE			
86	Pantale, ChrisTE			
89	Thomas, JuliusTE			
_	OFFENSIVE LINEMEN (4.4)			
_	OFFENSIVE LINEMEN (14)			
51	Pouncey, MikeC			
60	Urbik, Kraig			
62	Larsen, Ted			
64	Brendel, JakeC			
65	Steen, Anthony			
66	Young, AveryT			
67	Tunsil, LaremyT			
68	Asiata, IsaacG			
69	Poole, TerryT			
70	James, Ja'WuanT			
71	Smith, EricT			
74	Bushrod, JermonG/T			
77	Davis, JesseT			
79	Young, SamT			

	DEFENSIVE LINEMEN (16)	
50	Branch, Andre	
53	Taylor, Vincent	DT
56	Godchaux, Davon	
61	Saint Fleur, Joby	
72	Miley, Arthur	DE
73	Warmsley, Julius	DE
75	Malveaux, Cameron	
76	Martin-Oguike, Praise	DE
78	Fede, Terrence	DE
90	Harris, Charles	DE
91	Wake, Cameron	
93	Suh, Ndamukong	DT
95	Hayes, William	DE
96	Okoye, Lawrence	DT
97	Phillips, Jordan	DT
98	Williams, Nick	
	LINEBACKERS (11)	
44	Lacey, Deon	ΙB
45	Hull, Mike	
46	Hewitt, Neville	
47	Alonso, Kiko	
49	Barrow, Lamin	
52	McMillan, Raekwon	
55	Misi, Koa	LB
57	Reilly, Trevor	
58	Watts, Brandon	LB
59	Allen, Chase	
94	Timmons, Lawrence	LB
	DEFENSIVE BACKS (16)	
2	Smith, Maurice	S
5	McTyer, Torry	СВ
20	Jones, Reshad	
21	Lucas, Jordan	
22	McDonald, T.J	
25	Howard, Xavien	
28	McCain, Bobby	
29	Allen, Nate	
30	Tankersley, Cordrea	
31	Thomas, Michael	
33	Hope, Larry	
35	Aikens, Walt	
36	Lippett, Tony	
37	Hendy, A.J.	
40	Pitts, Lafayette	
41	Maxwell, Byron	
	SPECIALISTS (5)	
3	Franks, Andrew	
4	Darr, Matt	P
16	Haack, Matt	P
43	Chapman, Winston	
92	Denney, John	LS

# **HOW THEY WERE ACQUIRED**

DRAFT (28)			
LB Koa Misi	D2. '10		
S Reshad Jones	D5b, '10		
C Mike Pouncey			
QB Ryan Tannehill	D1, '12		
T Ja'Wuan James			
WR Jarvis Landry			
S Walt Aikens	D4, 14		
DE Terrence Fede			
WR DeVante Parker			
DT Jordan Phillips	D2, '15		
CB Bobby McCain			
RB Jay Ajayi	D5b, '15		
CB Tony Lippett	D5d, '15		
T Laremy Tunsil	D1, '16		
CB Xavien Howard	D2, '16		
RB Kenyan Drake			
WR Leonte Carroo			
WR Jakeem Grant	D6a, '16		
CB Jordan Lucas	D6b, '16		
QB Brandon Doughty	D7a, '16		
TE Thomas Duarte	D7b, '16		
DE Charles Harris			
LB Raekwon McMillan			
CB Cordrea Tankerslev	D3, '17		
CB Cordrea Tankersley G Isaac Asiata	D5a, '17		
DT Davies Cadabass	D5a, 17		
DT Davon Godchaux			
DT Vincent Taylor	D36, 17		
WR Isaiah Ford	D7, '17		
WAIVERS (1)			
WAIVERS (1)			
DE Nick Williams	Wai., '16 (KC)		
DE Nick Williams			
DE Nick Williams  UNRESTRICTED FREE AC	GENTS (9)		
UNRESTRICTED FREE AC	<b>GENTS (9)</b> JFA, '11 (Car.)		
UNRESTRICTED FREE AC  OB Matt Moore	JFA, '11 (Car.) JFA, '15 (Det.)		
UNRESTRICTED FREE AC  OB Matt Moore	JFA, '11 (Car.) JFA, '15 (Det.)		
UNRESTRICTED FREE AC  OB Matt Moore	JFA, '11 (Car.) JFA, '15 (Det.)		
UNRESTRICTED FREE AC  QB Matt Moore	JFA, '11 (Car.) JFA, '15 (Det.) JFA, '16 (Jax.) JFA, '16 (Jax.) JFA, '17 (Oak.)		
UNRESTRICTED FREE AC  QB Matt Moore	JFA, '11 (Car.) JFA, '15 (Det.) JFA, '16 (Jax.) JFA, '16 (Jax.) JFA, '17 (Oak.)		
DE Nick Williams	GENTS (9)  JFA, '11 (Car.)  JFA, '15 (Det.)  JFA, '16 (Jax.)  JFA, '17 (Oak.)  JFA, '17 (Ten.)  JFA, '17 (Chi.)		
DE Nick Williams	GENTS (9)  JFA, '11 (Car.)  JFA, '15 (Det.)  JFA, '16 (Jax.)  JFA, '17 (Oak.)  JFA, '17 (Ten.)  JFA, '17 (Chi.)		
DE Nick Williams	JFA, '11 (Car.) JFA, '15 (Det.) JFA, '16 (Jax.) JFA, '16 (Jax.) JFA, '17 (Ten.) JFA, '17 (Chi.) JFA, '17 (Chi.) JFA, '17 (LAR)		
DE Nick Williams	JFA, '11 (Car.) JFA, '15 (Det.) JFA, '16 (Jax.) JFA, '16 (Jax.) JFA, '17 (Ten.) JFA, '17 (Chi.) JFA, '17 (Chi.) JFA, '17 (LAR)		
DE Nick Williams	GENTS (9)  JFA, '11 (Car.)  JFA, '15 (Det.)  JFA, '16 (Jax.)  JFA, '17 (Oak.)  JFA, '17 (Chi.)  JFA, '17 (LAR)  UFA, '17 (Pit.)		
DE Nick Williams	GENTS (9)  JFA, '11 (Car.)  JFA, '15 (Det.)  JFA, '16 (Jax.)  JFA, '16 (Jax.)  JFA, '17 (Oak.)  JFA, '17 (Chi.)  JFA, '17 (LAR)  UFA, '17 (Pit.)		
DE Nick Williams	GENTS (9)  JFA, '11 (Car.)  JFA, '15 (Det.)  JFA, '16 (Jax.)  JFA, '16 (Jax.)  JFA, '17 (Oak.)  JFA, '17 (Chi.)  JFA, '17 (Chi.)  JFA, '17 (Pit.)  6)		
DE Nick Williams	GENTS (9)  JFA, '11 (Car.)  JFA, '15 (Det.)  JFA, '16 (Jax.)  JFA, '17 (Oak.)  JFA, '17 (Chi.)  JFA, '17 (Chi.)  JFA, '17 (Pit.)  G) FA, '05 FA, '09		
DE Nick Williams	GENTS (9)  JFA, '11 (Car.)  JFA, '15 (Det.)  JFA, '16 (Jax.)  JFA, '17 (Oak.)  JFA, '17 (Chi.)  JFA, '17 (LAR)  UFA, '17 (Pit.)  6) FA, '05 FA, '09 FA, '13		
DE Nick Williams	GENTS (9)  JFA, '11 (Car.)  JFA, '15 (Det.)  JFA, '16 (Jax.)  JFA, '17 (Oak.)  JFA, '17 (Chi.)  JFA, '17 (LAR)  UFA, '17 (Pit.)  6)		
DE Nick Williams	GENTS (9)  JFA, '11 (Car.) JFA, '15 (Det.) JFA, '16 (Jax.) JFA, '17 (Oak.) JFA, '17 (Chi.) JFA, '17 (Chi.) JFA, '17 (En.) JFA, '17 (Fit.)		
DE Nick Williams	GENTS (9)  JFA, '11 (Car.) JFA, '15 (Det.) JFA, '16 (Jax.) JFA, '16 (Jax.) JFA, '17 (Ten.) JFA, '17 (Chi.) JFA, '17 (Chi.) JFA, '17 (Pit.)  6)		
DE Nick Williams	GENTS (9)  JFA, '11 (Car.)  JFA, '15 (Det.)  JFA, '16 (Jax.)  JFA, '17 (Oak.)  JFA, '17 (Chi.)  JFA, '17 (Chi.)  JFA, '17 (Pit.)  6)		
DE Nick Williams	GENTS (9)  JFA, '11 (Car.)  JFA, '15 (Det.)  JFA, '16 (Jax.)  JFA, '17 (Oak.)  JFA, '17 (Chi.)  JFA, '17 (Chi.)  JFA, '17 (Pit.)  6) FA, '05 FA, '13 FA, '14 FA, '15 FA, '15		
DE Nick Williams	GENTS (9)  JFA, '11 (Car.)  JFA, '15 (Det.)  JFA, '16 (Jax.)  JFA, '17 (Oak.)  JFA, '17 (Chi.)  JFA, '17 (Chi.)  JFA, '17 (Pit.)  6) FA, '05 FA, '13 FA, '14 FA, '15 FA, '15		
UNRESTRICTED FREE AC  QB Matt Moore	GENTS (9)  JFA, '11 (Car.) JFA, '15 (Det.) JFA, '16 (Jax.) JFA, '16 (Jax.) JFA, '17 (Cak.) JFA, '17 (Chi.) JFA, '17 (Chi.) JFA, '17 (Pit.)  6) FA, '05FA, '04FA, '15FA, '15		

S	A.J. HendyFA, '1	6
LB	Trevor ReillyFA, '1	
RB	Senorise PerryFA, '1	6
СВ	Lafayette PittsFA, '1	6
WR	Rashawn ScottFA, '1	
	i Anthony SteenFA, '1	_
	i Kraig UrbikFA, '1	
DE	Julius WarmsleyFA, '1	
LB	Chase AllenFA, '1	
LB	Lamin BarrowFA, '1	
LS	Winston ChapmanFA, '1	
T	Jesse DavisFA, '1	
QB	David FalesFA, '1	
Р	Matt HaackFA, '1	
СВ	Larry HopeFA, '1	
RB	Storm JohnsonFA, 1	
LB	Deon LaceyFA, 1	
WR		
DE	,	
DE	Praise Martin-OguikeFA, '1	
WR	Mitch MathewsFA, '1	
CB	Torry McTyerFA, '1	
DE	Arthur MileyFA, '1	
WR	Drew MorganFA, '1	
DT	Lawrence OkoyeFA, '1	
WR	Francis OwusuFA, '1	
TE	Chris PantaleFA, '1	
Т	Terry PooleFA, '1	
DE	Joby Saint FleurFA, '1	-
RB	De'Veon SmithFA, '1	
Т	Eric SmithFA, '1	
S	Maurice SmithFA, '1	
WR	Damore'ea StringfellowFA, '1	
LB	Brandon WattsFA, '1	
Т	Avery YoungFA, '1	
_	TRADE (5)	_
WR	Kenny StillsT, '15 (N.O	١)
LB	Kiko Alonso	٠,
CB	Byron MaxwellT, '16 (Phi	١.)
DE	William Haves T '17 (I ΔF	۲)
TE	William HayesT, '17 (LAF Julius ThomasT, '17 (Jax	.)
. –		.,,

# 2016 DOLPHINS STATISTICS

	REGULAR SEASON RESULTS (10-6)						
DATE	OPPONENT	SCORE	W/L	ATTENDANCE			
Sept. 11	at Seattle	10-12	L	69,012			
Sept. 18	at New England	24-31	L	66,829			
SEPT. 25	CLEVELAND	30-24 OT	W	65,176			
Sept. 29	at Cincinnati	7-22	L	60,834			
OCT. 9	TENNESSEE	17-30	L	64,425			
OCT. 16	PITTSBURGH	30-15	W	65,351			
OCT. 23	BUFFALO	28-25	W	65,658			
NOV. 6	NEW YORK JETS	27-23	W	65,722			
Nov. 13	at San Diego	31-24	W	55,107			
Nov. 20	at Los Angeles	14-10	W	83,483			
NOV. 27	SAN FRANCISCO	31-24	W	65,856			
Dec. 4	at Baltimore	6-38	L	70,916			
DEC. 11	ARIZONA	26-23	W	65,750			
Dec. 17	at New York Jets	34-13	W	78,160			
Dec. 24	at Buffalo	34-31 OT	W	64,690			
JAN. 1, 2017	NEW ENGLAND	14-35	L	66,163			
		TEAM STATIS	STICS				
			DOLPHINS	OPPONENTS			
TOTAL FIRST	DOWNS		278	349			
			90	109			
			167	199			
			21	41			
3rd Down: N	Made/Att ct		69/188 36.7	77/213 36.2			
4th Down: N	/lade/Att		0/4	9/16			
	ct.		0.0	56.3			
	AVG		28:23	31:37			
TOTAL NET Y	ARDS		5324	6122			
	me		332.8	382.6			
T . I DI			012	1000			

Score By Quarters 1 2	3 4	ОТ	Total
Returns	4		I
Passing	27		30
Rushing			12
TOUCHDOWNS	45		43
FUMBLES/BALL LOST			24/9
PENALTIES/YARDS			109/919
NET PUNTING AVG.	90/39.9		74/37.4
PUNTS/AVERAGE	90/44.3		74/41.8
Had Intercepted	15		16
Completion Pct			62.3
Att./Completions	477/316		591/368
Gross Yards			4101
Sacked/Yards Lost	30/216		33/226
Avg. Per Game	218.8		242.2
NET YARDS PASSING			3875
Total Rushes	405		464
Avg. Per Game			140.4
NET YARDS RUSHING	1824		2247
Avg. Per Play	5.8		5.6
Total Plays	912		1088
Avg. Per Game	332.8		382.6
TOTAL NET YARDS	5324		6122
POSSESSION AVG	28:23		31:37
4th Down Pct.	0.0		56.3
4th Down: Made/Att	0/4		9/16
3rd Down Pct			36.2
3rd Down: Made/Att			77/213
Penalty	21		41
Passing	167		199
Rushing	90		109

Score By Quarters	1	2	3	4	ОТ	Total
DOLPHINS	41	101	111	101	9	363
OPPONENTS	110	95	58	117	0	380

		RI	SHING	<u> </u>						
	NO.		DS.	_	AVG.			LG		TD
	260		272		4.9			62t		8
Drake	33		179		5.4			45t		2
Tannehill	39		164		4.2			18		1
D. Williams	35		115		3.3			23		3
Foster	22		55		2.5			9		0
Pead	8		22		2.8			4		0
Landry	5		17		3.4			13		0
Grant	1		1		1.0			1		0
Darr	1 1		0 -1		0.0 -1.0			0 -1		0
Moore  DOLPHINS	405	1	824		4.5			62t		14
OPPONENTS	464		247		4.8			60t		12
		PA	SSING	i						
								SACK		
ATT.	COMP.	YDS.	PCT.	TD	INT.		LG	LOS		ATING
Tannehill 389	261	2995	67.1	19	12		74t	29/21		93.5
Moore 87	55	721	63.2	8	3		66t	1/0		105.6
<u>Landry 1</u>	0	0	0.0	0	0		0	0/0		39.6
DOLPHINS 477 OPPONENTS 591	316 368	3716 4101	66.2 62.3	27 30	15 16		74t 77t	30/21 <i>6</i> 33/22 <i>6</i>		95.5 88.5
		REC	EIVIN	G						
	NO.		DS.		AVG.			LG		TD
Landry	94	,	136		12.1			71		4
Parker	56		744		13.3			56t		4
Stills	42		726		17.3			74t		9
Ajayi	27		151		5.6			15		0
Sims	26		256		9.8			28		4
D. Williams	23		249		10.8			58		3
Gray	14 9		174	12.4		53			0	
Drake	8		46 60		5.1 7.5			9 13		1
D. Jones	7		61		8.7			24		1
Foster	6		78		13.0			50		Ó
Carroo	3		29		9.7			15t		1
Pead	1		6		6.0			6		0
DOLPHINS OPPONENTS	316 368		716 101		11.8 11.1			74t 77t		27 30
			CEPTIC	) N						
	NO.		DS.	<u> </u>	AVG.			LG		TD
Lippett	4		0		0.0			0		0
Alonso	2		70		35.0			60t		1
Maxwell	2		29		14.5			27		0
Abdul-Quddus	2		16		8.0			9		0
R. Jones	1		17		17.0			17		0
Phillips	1		17		17.0			17		0
Rambo	1		17		17.0			17		0
Wake	1		12		12.0			12		0
Hull	1		8		8.0			8		0
McCain	1		104		0.0			0		0
DOLPHINS OPPONENTS	16 15		186 106		11.6 7.1			60t 53		1 1
		PU	NTING	<u> </u>						
	NO.	YDS.			NET	ТВ	IN 2	20	LG	BLK
Darr	90	3991	44.	.3	39.9	5	;	32	66	0
DOLPHINS	90	3991			39.9	5			66	0
OPPONENTS	74	3095			37.4	0			62	1

PUNT RETURNS									
	RET.	FC	YDS.	AVG.	LG	TD			
Grant	20	3	165	8.3	74t	1			
Landry	16	15	163	10.2	20	0			
DOLPHINS	36	18	328	9.1	74t	1			
OPPONENTS	37	26	300	8.1	30	0			

	KICKOFF	RE7	ΓURI	NS
$\overline{}$	VDC	,		A1/C

	NO.	YDS.	AVG.	LG	TD
Grant	19	439	23.1	45	0
Drake	13	397	30.5	96t	1
D. Williams	2	32	16.0	17	0
Gray	1	11	11.0	11	0
TEAM	35	879	25.1	96t	1
OPPONENTS	31	632	20.4	44	0

# **FIELD GOALS**

				-		
	1-19	20-29	30-39	40-49	50+	TOTALS
Franks	0/0	8/10	6/6	1/3	1/2	16/21
DOLPHINS	0/0	8/10	6/6	1/3	1/2	16/21
OPPONENTS	0/0	8/8	6/7	10/17	2/3	26/35

## **SCORING**

	TOTAL	TDR	TDP	TDRt	PAT	FG	S	2-PT	TP
Franks	. 0	0	0	0	41/42	16/21	0	0	89
Stills	. 9	0	9	0	0	0	0	0	54
Ajayi	. 8	8	0	0	0	0	0	0	48
D. Williams	. 6	3	3	0	0	0	0	0	36
Landry	. 4	0	4	0	0	0	0	1	26
Parker	. 4	0	4	0	0	0	0	0	24
Sims	. 4	0	4	0	0	0	0	0	24
Drake	. 3	2	0	1	0	0	0	0	18
Aikens	. 1	0	0	1	0	0	0	1	8
Alonso	. 1	0	0	1	0	0	0	0	6
Cameron	. 1	0	1	0	0	0	0	0	6
Carroo	. 1	0	1	0	0	0	0	0	6
Grant	. 1	0	0	1	0	0	0	0	6
D. Jones	. 1	0	1	0	0	0	0	0	6
Tannehill	. 1	1	0	0	0	0	0	0	6
DOLPHINS	. 45	14	27	4	41/42	16/21	0	2	363
OPPONENTS	. 43	12	30	1	34/38	26/35	0	5	380

# TWO-POINT CONVERSIONS

Landry 1.

**DOLPHINS 1-2, OPPONENTS 5-5** 

# **DEFENSIVE TWO-POINT CONVERSIONS**

Aikens 1.

**DOLPHINS 1, OPPONENTS 0** 

# **SACKS**

Wake 11.5, Branch 5.5, Suh 5, J. Jones 3.5, M. Williams 1.5, Abdul-Quddus 1, Hewitt 1, McCain 1, M. Thomas 1, TEAM 1, R. Jones 0.5, Phillips 0.5.

**DOLPHINS 33.0, OPPONENTS 30.0** 

# 2016 DEFENSIVE STATISTICS

PLAYER	SOLO	ASST	TOT	SACKS/YDS	TFL	QBH	INT	PD	FF	FR
Alonso	69	46	115	0.0/0.0	5	6	2/70	4	1	4
Abdul-Qudd	us 49	28	77	1.0/2.0	2	5	2/16	5	0	0
Suh	41	31	72	5.0/37.5	11	17	0/0	6	0	1
Lippett	45	22	67	0.0/0.0	1	0	4/0	10	0	0
Hewitt	35	22	57	1.0/9.0	4	1	0/0	1	0	1
Maxwell	43	10	53	0.0/0.0	1	0	2/29	15	4	0
Paysinger	37	15	52	0.0/0.0	0	2	0/0	3	0	1
R. Jones	31	20	51	0.5/0.5	4	0	1/17	4	0	0
Branch	27	22	49	5.5/34.5	8	12	0/0	1	2	0
McCain	32	12	44	1.0/11.0	3	2	1/0	6	1	0
Howard	29	11	40	0.0/0.0	1	0	0/0	6	1	0
M. Thomas	27	12	39	1.0/14.0	3	3	0/0	1	1	1
Rambo	25	14	39	0.0/0.0	1	1	1/17	3	0	0
J. Jones	22	14	36	3.5/12.0	3	12	0/0	2	0	1
Wake	22	7	29	11.5/90.5	6	24	1/12	2	5	0
Jenkins	15	14	29	0.0/0.0	2	0	0/0	1	0	0
Butler	17	11	28	0.0/0.0	3	0	0/0	0	0	0
Phillips	13	10	23	0.5/0.0	5	3	1/17	3	0	0
Misi	11	11	22	0.0/0.0	0	0	0/0	0	0	0
Mitchell	11	6	17	0.0/0.0	3	1	0/0	0	0	0
Hull	7	8	15	0.0/0.0	0	0	1/8	1	0	0
Fede	6	8	14	0.0/0.0	1	0	0/0	0	0	1
M. Williams	9	4	13	1.5/9.0	4	5	0/0	1	0	0
Warmsley	4	4	8	0.0/0.0	0	1	0/0	0	0	0
C. Jones	4	2	6	0.0/0.0	1	1	0/0	0	0	0
N. Williams	2	0	2	0.0/0.0	0	0	0/0	0	0	0
Chekwa	2	0	2	0.0/0.0	0	0	0/0	0	0	0
Orr	1	0	1	0.0/0.0	1	0	0/0	0	0	0

NOTE: Special teams and miscellaneous tackles not included above.

**DEFENSIVE TOUCHDOWNS:** K. Alonso 60-yard interception return (11/13 at SD).

MISCELLANEOUS TACKLES: K. Stills - 4, J. Landry - 2, J. Ajayi - 2, D. Parker - 2, J. Cameron - 1, K. Drake - 1, J. James - 1, D. Sims - 1, D. Williams - 1.

MISCELLANEOUS FUMBLE RECOVERIES: R. Tannehill - 3, J. Ajayi - 2, J. Bushrod - 1, M. Darr - 1, M. Gray - 1, J. James - 1, M. Moore - 1, S. Paysinger - 1.

#### SACKS:

Wake (11.5) - 1 vs. Cleveland (9/25), 0.5 vs. Pittsburgh (10/16), 1.5 vs. Buffalo (10/23), 2 vs. N.Y. Jets (11/6), 1.5 at San Diego (11/13), 1 at Los Angeles (11/20), 1 vs. San Francisco (11/27), 1 vs. Arizona (12/11), 1 at N.Y. Jets (12/17), 1 at Buffalo (12/24)

Branch (5.5) - 1 vs. Cleveland (9/25), 1.5 vs Pittsburgh (10/16), 0.5 vs. Buffalo (10/23), 0.5 at San Diego (11/13), 1 vs. San Francisco (11/27), 1 vs. Arizona (12/11)

Suh (5.0) - 1 at Seattle (9/11), 1.5 vs. Cleveland (9/25), 1 vs. Buffalo (10/23), 1 vs. N.Y. Jets (11/6), 0.5 at San Diego (11/13)

J. Jones (3.5) - 0.5 at Seattle (9/11), 1 at New England (9/18), 1 vs. Buffalo (10/23), 1 at Buffalo (12/24)

M. Williams (1.5) - 1 at Seattle (9/11), 0.5 at San Diego (11/13)

Abdul-Quddus (1.0) - 1 at N.Y. Jets (12/17)

Hewitt (1.0) - 1 at N.Y. Jets (12/17)

McCain (1.0) - 1 at Cincinnati (9/29)

M. Thomas (1.0) - 1 at New England (9/18)

TEAM - 1 vs. Arizona (12/11)

R. Jones (0.5) - 0.5 vs. Cleveland (9/25)

Phillips (0.5) - 0.5 at Seattle (9/11)

#### **INTERCEPTIONS:**

Lippett (4) - 2 at San Diego (11/13), 2 at N.Y. Jets (12/17)

Alonso (2) - 1 at San Diego (11/13), 1 vs. San Francisco (11/27)

Maxwell (2) - 1 at San Diego (11/13), 1 at Baltimore (12/4)

Abdul-Quddus (2) - 1 at Seattle (9/11), 1 vs. Pittsburgh (10/16)

Hull (1) - 1 vs. Arizona (12/11)

R. Jones (1) - 1 vs. Pittsburgh (10/16)

Phillips (1) - 1 vs. N.Y. Jets (11/6)

Rambo (1) - 1 vs. Arizona (12/11) Wake (1) - 1 at N.Y. Jets (12/17)

McCain (1) - 1 vs. N.Y. Jets (11/6)

# 2016 SPECIAL TEAMS STATISTICS

				FUM.	FUM.	BLOCK	BLOCK	BLOCK
PLAYER	SOLO	ASST.	TOTAL	FOR.	REC.	FG	PATs	PUNTS
M. Thomas	16	3	19	1	0	0	0	0
Hull	11	7	18	0	0	0	0	0
Paysinger	5	2	7	0	0	0	0	0
Hewitt	5	2	7	0	0	0	0	0
Aikens	4	3	7	0	0	0	0	1
Drake	2	2	4	0	0	0	0	0
Gray	1	2	3	0	0	0	0	0
Pitts	1	2	3	0	0	0	0	0
Rambo	0	3	3	0	0	0	0	0
D. Williams	2	0	2	0	1	0	0	0
Vigil	2	0	2	0	0	0	0	0
McCain	1	1	2	0	0	0	0	0
Darr	1	1	2	0	0	0	0	0
Reilly	1	1	2	0	0	0	0	0
Lucas	0	2	2	0	0	0	0	0
Abdul-Quddu	ıs 1	0	1	0	0	0	0	0
Grant	1	0	1	0	3	0	0	0
Franks	1	0	1	0	0	0	0	0
Landry	1	0	1	0	0	0	0	0
Chekwa	0	1	1	0	0	0	0	0
Denney	0	1	1	0	0	0	0	0
C. Jones	0	0	0	0	0	0	1	0
Phillips	0	0	0	0	0	0	1	0
J. Jones	0	0	0	0	0	0	1	0

# **2016 STATISTICAL BESTS**

## **DOLPHINS INDIVIDUAL**

RUSHING

PASSING	
Longest Run from Scrimmage Longest Run from Scrimmage for TD	
Yards by Quarterback	
Touchdowns	
Yards	
Attempts	

PASSING
Attempts
Completions
Yards
Touchdowns
Completion Percentage (min. 12 comp.)
Interceptions
Longest Completion
Longest Completion for TD

Passer Rating (min. 12 comp.) .....

32	Jay Ajayi at Buffalo,	12/24
	I A D D	

214 Jay Ajayi vs. Buffalo, 10/232 Jay Ajayi vs. Pittsburgh, 10/16

35 Ryan Tannehill at New England, 9/18

62t Jay Ajayi vs. Pittsburgh, 10/16 62t Jay Ajayi vs. Pittsburgh, 10/16

45 Ryan Tannehill at New England, 9/18

32 Ryan Tannehill at New England, 9/18 387 Ryan Tannehill at New England, 9/18

4 Matt Moore at N.Y. Jets, 12/17 80.6 Matt Moore at Pittsburgh, 1/8/17^

3 Ryan Tannehill at Baltimore, 12/4

74t Ryan Tannehill at Cincinnati, 9/29 74t Ryan Tannehill at Cincinnati, 9/29

130.6 Ryan Tannehill at San Diego, 11/13 Ryan Tannehill vs. San Francisco, 11/27

RECEIVING Receptions	11	
Yards Touchdowns Longest Reception Longest Reception by Running Back Yards by Running Back	74t	Dion Sims at N.Y. Jets, 12/17 Kenny Stills at Cincinnati, 9/29 Damien Williams vs. Tennessee, 10/9
TOTAL YARDS FROM SCRIMMAGE	216	Jay Ajayi vs. Buffalo, 10/23
DEFENSE TACKLES Total		Reshad Jones at Seattle, 9/11 Ndamukong Suh at New England, 9/18 Kiko Alonso vs. Tennessee, 10/9 Reshad Jones vs. Cleveland, 9/25 Tony Lippett at San Diego, 11/13 Tony Lippett at N.Y. Jets, 12/17 Kiko Alonso at San Diego, 11/13 Kiko Alonso at San Diego, 11/13
Total Forced		Cameron Wake vs. N.Y. Jets, 11/6 Kiko Alonso at Seattle, 9/11 Kiko Alonso at New England, 9/18 Jason Jones vs. Cleveland, 9/25 Kiko Alonso at Los Angeles, 11/20 Kiko Alonso vs. San Francisco, 11/27 Neville Hewitt at Baltimore, 12/4 Terrence Fede vs. Arizona, 12/11 Spencer Paysinger vs. Arizona, 12/11 Ndamukong Suh at N.Y. Jets, 12/17
SACKS Total Yards Lost	2 15.5	Cameron Wake vs. N.Y. Jets, 11/6 Andre Branch vs. Pittsburgh, 10/16
SPECIAL TEAMS Field Goals Made Field Goal Attempts Longest Field Goal Made Longest Field Goal Made Longest Field Goal Attempt Punts Longest Punt, yards Highest Gross Punting Average Highest Net Punting Average Most Punt Returns Most Punt Return Yards Highest Punt Return Average* Longest Punt Return Most Kickoff Return Most Kickoff Return Average* Longest Kickoff Return		Andrew Franks vs. Pittsburgh, 10/16 Andrew Franks vs. Pittsburgh, 10/16 Andrew Franks at Buffalo, 12/24 Andrew Franks at Buffalo, 12/24 Matt Darr at Los Angeles, 11/20 Matt Darr at Cincinnati, 9/29 Matt Darr at San Diego, 11/13 Matt Darr vs. Cleveland, 9/25 Jarvis Landry vs. Arizona, 12/11 Jakeem Grant vs. Tennessee, 10/9 Jarvis Landry vs. Arizona, 12/11 Jakeem Grant vs. Tennessee, 10/9 Jakeem Grant vs. Tennessee, 10/9 Jakeem Grant vs. San Francisco, 11/27 Kenyan Drake vs. San Francisco, 11/27 Kenyan Drake vs. N.Y. Jets, 11/6 Kenyan Drake vs. N.Y. Jets, 11/6 Kenyan Drake vs. N.Y. Jets, 11/6
OPPONENTS INDIVIDUA	٩L	
Attomata	20	Lo'Voon Poll at Pittaburgh 1/9/17A

Attempts .....

29 Le'Veon Bell at Pittsburgh, 1/8/17^ 167 Le'Veon Bell at Pittsburgh, 1/8/17^

Touchdowns	113 60t	Le'Veon Bell at Pittsburgh, 1/8/17^ Colin Kaepernick vs. San Francisco, 11/27 Darrius Heyward-Bey vs. Pittsburgh, 10/16 Darrius Heyward-Bey vs. Pittsburgh, 10/16
PASSING Attempts	47 36 381 4 76.6 4 77t 77t 135.4	Joe Flacco at Baltimore, 12/4 Philip Rivers at San Diego, 11/13 Tom Brady vs. New England, 1/1/17 Tom Brady vs. New England, 1/1/17 Jimmy Garoppolo at New England, 9/18
RECEIVING Receptions Yards Touchdowns.		Bilal Powell at N.Y. Jets, 12/17 A.J. Green at Cincinnati, 9/29 Danny Amendola at New England, 9/18 Dennis Pitta at Baltimore, 12/4 Charles Clay at Buffalo, 12/24 Antonio Brown at Pittsburgh, 1/8/17^
Longest Reception Longest Reception by Running Back Yards by Running Back	22	Julian Edelman vs. New England, 1/1/17 Bilal Powell at N.Y. Jets, 12/17 Bilal Powell at N.Y. Jets, 12/17
TOTAL YARDS FROM SCRIMMAGE	174	Le'Veon Bell at Pittsburgh, 1/8/17^
DEFENSE TACKLES Total Solo	14 10	Lawrence Timmons at Pittsburgh, 1/8/17^ Jordan Poyer vs. Cleveland, 9/25 Korey Toomer at San Diego, 11/13 Zachary Orr at Baltimore, 12/4
INTERCEPTIONS Total	1	Jamie Collins at New England, 9/18 Duron Harmon at New England, 9/18 Jamar Taylor vs. Cleveland, 9/25 Briean Boddy-Calhoun vs. Cleveland, 9/25 Chris Lewis-Harris at Cincinnati, 9/29 Daimion Stafford vs. Tennessee, 10/9 Jason McCourty vs. Tennessee, 10/9 Maurice Alexander at Los Angeles, 11/20 Lardarius Webb at Baltimore, 12/4 Eric Weddle at Baltimore, 12/4 Jerraud Powers at Baltimore, 12/4 Marcus Cooper vs. Arizona, 12/11 Juston Burris at N.Y. Jets, 12/17 Corey White at Buffalo, 12/24 Logan Ryan vs. New England, 1/1/17 Ryan Shazier at Pittsburgh, 1/8/17^
Longest Return Longest Return for TD	53 27t	Eric Weddle at Baltimore, 12/4 Briean Boddy-Calhoun vs. Cleveland, 9/25
FUMBLES Total Forced	1	Cassius Marsh at Seattle, 9/11 Ahtyba Rubin at Seattle, 9/11 Logan Ryan at New England, 9/18 Jonathan Freeny at New England, 9/18 Corey Lemonier vs. Cleveland, 9/25 Carlos Dunlap at Cincinnati, 9/29 C.J. Spiller vs. N.Y. Jets, 11/6 Steve McLendon vs. N.Y. Jets, 11/6

Total Recovered	1	Melvin Ingram at San Diego, 11/13 Steve Smith Sr. at Baltimore, 12/4 Calais Campbell vs. Arizona, 12/11 Devin McCourty vs. New England, 1/1/17 James Harrison at Pittsburgh, 1/8/17^ Mike Mitchell at Pittsburgh, 1/8/17^ Trey Flowers at New England, 9/18 Chris Long at New England, 9/18 Corey Lemonier vs. Cleveland, 9/25 Domata Peko at Cincinnati, 9/29 Darrell Stuckey at San Diego, 11/13 Rodney Gunter vs. Arizona, 12/11 Alex Okafor vs. Arizona, 12/11 Shea McClellin vs. New England, 1/1/17 Stephon Tuitt at Pittsburgh, 1/8/17^ L.T. Walton at Pittsburgh, 1/8/17^
SACKS Total  Yards Lost	2	Carlos Dunlap at Cincinnati, 9/29 Jurrell Casey vs. Tennessee, 10/9 Derrick Morgan vs. Tennessee, 10/9 Brian Orakpo vs. Tennessee, 10/9 Dominique Easley at Los Angeles, 11/20 Lawrence Timmons at Pittsburgh, 1/8/17^ Lawrence Timmons at Pittsburgh, 1/8/17^
SPECIAL TEAMS Field Goals Made	6 56 56 8 62	Mike Nugent at Cincinnati, 9/29 Cody Parkey vs. Cleveland, 9/25 Chandler Catanzaro vs. Arizona, 12/11 Chandler Catanzaro vs. Arizona, 12/11 Johnny Hekker at Los Angeles, 11/20 Drew Butler vs. Arizona, 12/11 Drew Kaser at San Diego, 11/13 Drew Kaser at San Diego, 11/13 Marc Mariani vs. Tennessee, 10/9 Tavon Austin at Los Angeles, 11/20 Isaiah Burse at San Diego, 11/13 Nick Marshall at N.Y. Jets, 12/17 Brandon Tate vs. Buffalo, 10/23 Nick Marshall at N.Y. Jets, 12/17 Nick Marshall at N.Y. Jets, 12/17 Benny Cunningham at Los Angeles, 11/20 Benny Cunningham at Los Angeles, 11/20

<sup>\*</sup> Minimum of two returns ^ Playoff Game

# DOI DUING TEAM

DOLPHINS TEAM				
FIRST DOWNE		HIGHS		LOWS
FIRST DOWNS Total	26	vs. Buffalo, 10/23		at Cincinnati, 9/29 vs. Tennessee, 10/9
Rushing Passing		vs. Buffalo, 10/23 at New England, 9/18	1 5	at Pittsburgh, 1/8/17/ at Cincinnati, 9/29 vs. Tennessee, 10/9
Penalty	4	vs. N.Y. Jets, 11/6		four times (last, 1/1/1) vs. New England)
TOTAL NET YARDS Total	494	at Buffalo, 12/24	200	vs. Tennessee, 10/9
RUSHING Attempts Yards Average Touchdowns	41 261 6.9	vs. Buffalo, 10/23 at Buffalo, 12/24 at Buffalo, 12/24 vs. Pittsburgh, 10/16	13 51 2.5	at Cincinnati, 9/29 vs. Tennessee, 10/9 at N.Y. Jets, 12/17 six times (last, 1/1/17
				vs. New England)

7

PASSING	4 -	-+ N F 1 0/10	10	T
Attempts	45	at New England, 9/18		vs. Tennessee, 10/9 at N.Y. Jets, 12/17
Completions	32	at New England, 9/18	12	
Completions	02	at New England, 7710		at N.Y. Jets, 12/17
Interceptions	3	at Baltimore, 12/4		six times (last, 11/27 vs.
				San Francisco)
Net Yards		at New England, 9/18		vs. N.Y. Jets, 11/6
Touchdowns	4	at N.Y. Jets, 12/17	0	three times (last, 10/9
Passer Rating	130.6	at San Diogo 11/13	62.3	vs. Tennessee) vs. Tennessee, 10/9
rasser Rating		at San Diego, 11/13 vs. San Francisco, 11/2		vs. remiessee, 10/7
Completion Percentage		vs. Pittsburgh, 10/16		at Buffalo, 12/24
Time's Sacked	6	vs. Tennessee, 10/9		four times (last, 1/1/17
				vs. New England)
Yards Lost	42	vs. Tennessee, 10/9	0	four times (last, 1/1/17
				vs. New England)
PUNTS				
Total	10	at Los Angeles, 11/20	2	vs. Pittsburgh, 10/16
Yards		at Los Angeles, 11/20	77	
Long		at Cincinnati, 9/29	43	
Gross Average		at San Diego, 11/13		vs. Buffalo, 10/23
Net Average		vs. Cleveland, 9/25	25.0	
Returns	Э	vs. Buffalo, 10/23	0	at New England, 9/18 at Baltimore, 12/4
Return Yards	86	vs. Tennessee, 10/9	0	at New England, 9/18
		101 10111000007 1077	Ö	at Baltimore, 12/4
Return Average	43.0	vs. Tennessee, 10/9	1.0	
			1.0	at Los Angeles, 11/20
DENIALTIES				
PENALTIES Total	1/	vs. Arizona, 12/11	2	at Buffalo, 12/24
Yards		vs. Arizona, 12/11		at Buffalo, 12/24
1 01 03		V3. 7 (1120110), 12711	10	at Danaio, 12/21
ELIMADI EG				
FUMBLES	-	Ari 10/11	0	for the 12/24 at
FUMBLES Total	5	vs. Arizona, 12/11	0	five times (last, 12/24 at Ruffala)
Total				Buffalo)
	2	vs. Arizona, 12/11 at New England, 9/18 vs. Arizona, 12/11		
Total	2	at New England, 9/18		Buffalo) 10 times (last, 12/24 at
Total  Lost  TIME OF POSSESSION	2 2	at New England, 9/18 vs. Arizona, 12/11	0	Buffalo) 10 times (last, 12/24 at Buffalo)
Total	2 2	at New England, 9/18	0	Buffalo) 10 times (last, 12/24 at
Total  Lost  TIME OF POSSESSION  Game	2 2	at New England, 9/18 vs. Arizona, 12/11	0	Buffalo) 10 times (last, 12/24 at Buffalo)
Total  Lost  TIME OF POSSESSION	2 2	at New England, 9/18 vs. Arizona, 12/11 vs. Buffalo, 10/23	0	Buffalo) 10 times (last, 12/24 at Buffalo) at Cincinnati, 9/29
Total  Lost  TIME OF POSSESSION  Game	2 2	at New England, 9/18 vs. Arizona, 12/11	0	Buffalo) 10 times (last, 12/24 at Buffalo)
Total  Lost  TIME OF POSSESSION Game  OPPONENTS TEAM  FIRST DOWNS Total	2 2 37:02	at New England, 9/18 vs. Arizona, 12/11 vs. Buffalo, 10/23  HIGHS at Buffalo, 12/24	0 21:58	Buffalo) 10 times (last, 12/24 at Buffalo) at Cincinnati, 9/29  LOWS at Los Angeles, 11/20
Total  Lost  TIME OF POSSESSION Game  OPPONENTS TEAM FIRST DOWNS	2 2 37:02	at New England, 9/18 vs. Arizona, 12/11 vs. Buffalo, 10/23	0 21:58 12 3	Buffalo) 10 times (last, 12/24 at Buffalo) at Cincinnati, 9/29  LOWS at Los Angeles, 11/20 vs. Pittsburgh, 10/16
Total  Lost  TIME OF POSSESSION Game  OPPONENTS TEAM  FIRST DOWNS Total	2 2 37:02	at New England, 9/18 vs. Arizona, 12/11 vs. Buffalo, 10/23  HIGHS at Buffalo, 12/24	0 21:58 12 3 3	Buffalo) 10 times (last, 12/24 at Buffalo) at Cincinnati, 9/29  LOWS at Los Angeles, 11/20 vs. Pittsburgh, 10/16 vs. N.Y. Jets, 11/6
Total  Lost  TIME OF POSSESSION Game  OPPONENTS TEAM  FIRST DOWNS Total	2 2 37:02	at New England, 9/18 vs. Arizona, 12/11 vs. Buffalo, 10/23  HIGHS at Buffalo, 12/24	0 21:58 12 3 3 3	Buffalo) 10 times (last, 12/24 at Buffalo) at Cincinnati, 9/29  LOWS at Los Angeles, 11/20 vs. Pittsburgh, 10/16 vs. N.Y. Jets, 11/6 at San Diego, 11/13
Total  Lost  TIME OF POSSESSION Game  OPPONENTS TEAM  FIRST DOWNS Total	2 2 37:02 30 14	at New England, 9/18 vs. Arizona, 12/11 vs. Buffalo, 10/23  HIGHS at Buffalo, 12/24 at Buffalo, 12/24	0 21:58 12 3 3 3 3	Buffalo) 10 times (last, 12/24 at Buffalo)  at Cincinnati, 9/29  LOWS  at Los Angeles, 11/20 vs. Pittsburgh, 10/16 vs. N.Y. Jets, 11/6 at San Diego, 11/13 at Los Angeles, 11/20
Total  Lost  TIME OF POSSESSION Game  OPPONENTS TEAM  FIRST DOWNS Total	2 2 2 37:02 30 14 20	at New England, 9/18 vs. Arizona, 12/11 vs. Buffalo, 10/23  HIGHS at Buffalo, 12/24 at Buffalo, 12/24 at Baltimore, 12/4	0 21:58 12 3 3 3	Buffalo) 10 times (last, 12/24 at Buffalo) at Cincinnati, 9/29  LOWS at Los Angeles, 11/20 vs. Pittsburgh, 10/16 vs. N.Y. Jets, 11/6 at San Diego, 11/13 at Los Angeles, 11/20 at Los Angeles, 11/20
Total  Lost  TIME OF POSSESSION  Game  OPPONENTS TEAM  FIRST DOWNS  Total  Rushing  Passing  Penalty	2 2 2 37:02 30 14 20	at New England, 9/18 vs. Arizona, 12/11 vs. Buffalo, 10/23  HIGHS at Buffalo, 12/24 at Buffalo, 12/24	0 21:58 12 3 3 3 3 6	Buffalo) 10 times (last, 12/24 at Buffalo) at Cincinnati, 9/29  LOWS at Los Angeles, 11/20 vs. Pittsburgh, 10/16 vs. N.Y. Jets, 11/6 at San Diego, 11/13 at Los Angeles, 11/20 at Los Angeles, 11/20
Total	2 2 37:02 30 14 20 7	at New England, 9/18 vs. Arizona, 12/11  vs. Buffalo, 10/23  HIGHS  at Buffalo, 12/24 at Buffalo, 12/24  at Baltimore, 12/4 at San Diego, 11/13	0 21:58 12 3 3 3 3 6 0	Buffalo) 10 times (last, 12/24 at Buffalo)  at Cincinnati, 9/29  LOWS  at Los Angeles, 11/20 vs. Pittsburgh, 10/16 vs. N.Y. Jets, 11/6 at San Diego, 11/13 at Los Angeles, 11/20 at Los Angeles, 11/20 at Baltimore, 12/4
Total  Lost  TIME OF POSSESSION  Game  OPPONENTS TEAM  FIRST DOWNS  Total  Rushing  Passing  Penalty	2 2 37:02 30 14 20 7	at New England, 9/18 vs. Arizona, 12/11 vs. Buffalo, 10/23  HIGHS at Buffalo, 12/24 at Buffalo, 12/24 at Baltimore, 12/4	0 21:58 12 3 3 3 3 6 0	Buffalo) 10 times (last, 12/24 at Buffalo) at Cincinnati, 9/29  LOWS at Los Angeles, 11/20 vs. Pittsburgh, 10/16 vs. N.Y. Jets, 11/6 at San Diego, 11/13 at Los Angeles, 11/20 at Los Angeles, 11/20
Total Lost	2 2 37:02 30 14 20 7	at New England, 9/18 vs. Arizona, 12/11  vs. Buffalo, 10/23  HIGHS  at Buffalo, 12/24 at Buffalo, 12/24  at Baltimore, 12/4 at San Diego, 11/13	0 21:58 12 3 3 3 3 6 0	Buffalo) 10 times (last, 12/24 at Buffalo)  at Cincinnati, 9/29  LOWS  at Los Angeles, 11/20 vs. Pittsburgh, 10/16 vs. N.Y. Jets, 11/6 at San Diego, 11/13 at Los Angeles, 11/20 at Los Angeles, 11/20 at Baltimore, 12/4
Total	2 2 37:02 30 14 20 7	at New England, 9/18 vs. Arizona, 12/11  vs. Buffalo, 10/23  HIGHS  at Buffalo, 12/24 at Buffalo, 12/24  at Baltimore, 12/4 at San Diego, 11/13	0 21:58 12 3 3 3 3 6 0	Buffalo) 10 times (last, 12/24 at Buffalo) at Cincinnati, 9/29  LOWS at Los Angeles, 11/20 vs. Pittsburgh, 10/16 vs. N.Y. Jets, 11/6 at San Diego, 11/13 at Los Angeles, 11/20 at Los Angeles, 11/20 at Baltimore, 12/4 at Los Angeles, 11/20
Total	2 2 37:02 30 14 20 7 589 49 272	at New England, 9/18 vs. Arizona, 12/11  vs. Buffalo, 10/23  HIGHS  at Buffalo, 12/24 at Buffalo, 12/24  at Baltimore, 12/4 at San Diego, 11/13  at Buffalo, 12/24  at Buffalo, 12/24	0 21:58 12 3 3 3 6 0 227	Buffalo) 10 times (last, 12/24 at Buffalo) at Cincinnati, 9/29  LOWS at Los Angeles, 11/20 vs. Pittsburgh, 10/16 vs. N.Y. Jets, 11/6 at San Diego, 11/13 at Los Angeles, 11/20 at Los Angeles, 11/20 at Los Angeles, 11/20 at Los Angeles, 11/20 vs. Pittsburgh, 10/16 vs. Buffalo, 10/23
Total	2 2 37:02 30 14 20 7 589 49 272 8.0	at New England, 9/18 vs. Arizona, 12/11  vs. Buffalo, 10/23  HIGHS  at Buffalo, 12/24 at Buffalo, 12/24 at Baltimore, 12/4 at San Diego, 11/13 at Buffalo, 12/24 at Buffalo, 12/24 vs. Pittsburgh, 10/16	0 21:58 12 3 3 3 6 0 227 16 67 2.1	Buffalo) 10 times (last, 12/24 at Buffalo) at Cincinnati, 9/29  LOWS at Los Angeles, 11/20 vs. Pittsburgh, 10/16 vs. N.Y. Jets, 11/6 at San Diego, 11/13 at Los Angeles, 11/20 at Los Angeles, 11/20 at Baltimore, 12/4 at Los Angeles, 11/20 vs. Pittsburgh, 10/16 vs. Buffalo, 10/23 at Cincinnati, 9/29
Total	2 2 37:02 30 14 20 7 589 49 272 8.0	at New England, 9/18 vs. Arizona, 12/11  vs. Buffalo, 10/23  HIGHS  at Buffalo, 12/24 at Buffalo, 12/24  at Baltimore, 12/4 at San Diego, 11/13  at Buffalo, 12/24  at Buffalo, 12/24	0 21:58 12 3 3 3 6 0 227 16 67 2.1	Buffalo) 10 times (last, 12/24 at Buffalo) at Cincinnati, 9/29  LOWS at Los Angeles, 11/20 vs. Pittsburgh, 10/16 vs. N.Y. Jets, 11/6 at San Diego, 11/13 at Los Angeles, 11/20 at Los Angeles, 11/20 at Baltimore, 12/4 at Los Angeles, 11/20 vs. Pittsburgh, 10/16 vs. Buffalo, 10/23 at Cincinnati, 9/29 five times (last, 12/17 at
Total	2 2 37:02 30 14 20 7 589 49 272 8.0	at New England, 9/18 vs. Arizona, 12/11  vs. Buffalo, 10/23  HIGHS  at Buffalo, 12/24 at Buffalo, 12/24 at Baltimore, 12/4 at San Diego, 11/13 at Buffalo, 12/24 at Buffalo, 12/24 vs. Pittsburgh, 10/16	0 21:58 12 3 3 3 6 0 227 16 67 2.1	Buffalo) 10 times (last, 12/24 at Buffalo) at Cincinnati, 9/29  LOWS at Los Angeles, 11/20 vs. Pittsburgh, 10/16 vs. N.Y. Jets, 11/6 at San Diego, 11/13 at Los Angeles, 11/20 at Los Angeles, 11/20 at Baltimore, 12/4 at Los Angeles, 11/20 vs. Pittsburgh, 10/16 vs. Buffalo, 10/23 at Cincinnati, 9/29
Total Lost	2 2 37:02 30 14 20 7 589 49 272 8.0	at New England, 9/18 vs. Arizona, 12/11  vs. Buffalo, 10/23  HIGHS  at Buffalo, 12/24 at Buffalo, 12/24 at Baltimore, 12/4 at San Diego, 11/13 at Buffalo, 12/24 at Buffalo, 12/24 vs. Pittsburgh, 10/16	0 21:58 12 3 3 3 6 0 227 16 67 2.1	Buffalo) 10 times (last, 12/24 at Buffalo) at Cincinnati, 9/29  LOWS at Los Angeles, 11/20 vs. Pittsburgh, 10/16 vs. N.Y. Jets, 11/6 at San Diego, 11/13 at Los Angeles, 11/20 at Los Angeles, 11/20 at Baltimore, 12/4 at Los Angeles, 11/20 vs. Pittsburgh, 10/16 vs. Buffalo, 10/23 at Cincinnati, 9/29 five times (last, 12/17 at
Total	2 2 37:02 30 14 20 7 589 49 272 8.0 2	at New England, 9/18 vs. Arizona, 12/11  vs. Buffalo, 10/23  HIGHS  at Buffalo, 12/24 at Buffalo, 12/24 at Baltimore, 12/4 at San Diego, 11/13 at Buffalo, 12/24 at Buffalo, 12/24 vs. Pittsburgh, 10/16	21:58  12 3 3 3 6 0  227  16 67 2.1 0	Buffalo) 10 times (last, 12/24 at Buffalo) at Cincinnati, 9/29  LOWS at Los Angeles, 11/20 vs. Pittsburgh, 10/16 vs. N.Y. Jets, 11/6 at San Diego, 11/13 at Los Angeles, 11/20 at Los Angeles, 11/20 at Baltimore, 12/4 at Los Angeles, 11/20 vs. Pittsburgh, 10/16 vs. Buffalo, 10/23 at Cincinnati, 9/29 five times (last, 12/17 at

Net Yards
Passer Rating
PUNTS
Total
Total
Yards       364 at Los Angeles, 11/20       93 at Baltimore, 12/4         Long       62 vs. Arizona, 12/11       37 at New England, 9/18         Gross Average       49.8 at San Diego, 11/13       31.0 at Baltimore, 12/4         Net Average       49.0 at San Diego, 11/13       17.8 vs. Tennessee, 10/9         Returns       5 at Los Angeles, 11/20       0 vs. Pittsburgh, 10/16         Return Yards       45 at San Diego, 11/13       0 vs. Cleveland, 9/25         0 vs. Pittsburgh, 10/16       0 vs. New England, 1/1/17         Return Average       30.0 vs. Buffalo, 10/23       0 vs. Cleveland, 9/25         0 vs. Pittsburgh, 10/16       0 vs. New England, 1/1/17         PENALTIES       13 vs. Cleveland, 9/25       3 at N.Y. Jets, 12/17         Yards       91 vs. Cleveland, 9/25       3 at N.Y. Jets, 12/17         Yards       91 vs. Cleveland, 9/25       3 at N.Y. Jets, 12/17         Yards       91 vs. Arizona, 12/11       0 four times, last (1/1/17         Lost       2 vs. Arizona, 12/11       0 four times, last (1/1/17         Vs. New England)       0 eight times, last (1/1/17         Vs.
Section
Net Average
Return   S   at Los Angeles, 11/20   O   vs. Pittsburgh, 10/16   O   vs. Cleveland, 9/25   O   vs. Pittsburgh, 10/16   O   vs. New England, 1/1/17   O   vs. New England   O   vs. New Engla
Return Yards
Return Average
Return Average
O vs. Pittsburgh, 10/16
PENALTIES           Total
Total
Yards       91 vs. Cleveland, 9/25       29 at San Diego, 11/13         FUMBLES <ul> <li>Total</li> <li>Lost</li> <li>2 vs. Arizona, 12/11</li> <li>6 eight times, last (1/1/17 vs. New England)</li> <li>6 eight times, last (1/1/17 vs. New England)</li> </ul> TIME OF POSSESSION <ul> <li>Game</li> <li>40:33 at Buffalo, 12/24</li> <li>22:58 vs. Buffalo, 10/23</li> </ul> IN 2016 MIAMI WAS:           3-0 when leading after the 1st quarter         4-4 in road games           6-0 when leading after the 2nd quarter         0-0 when playing in domes           8-0 when leading after the 3rd quarter         10-6 when playing outdoors
FUMBLES Total
Total
Lost
Lost
vs. New England)  TIME OF POSSESSION Game
Game
IN 2016 MIAMI WAS:  3-0 when leading after the 1st quarter when leading after the 2nd quarter when leading after the 3rd quarter when leading after the 3rd quarter when playing outdoors
<ul> <li>3-0 when leading after the 1st quarter</li> <li>6-0 when leading after the 2nd quarter</li> <li>8-0 when leading after the 3rd quarter</li> <li>10-6 when playing in domes when playing outdoors</li> </ul>
6-0 when leading after the 2nd quarter 0-0 when playing in domes 8-0 when leading after the 3rd quarter 10-6 when playing outdoors
8-0 when leading after the 3rd quarter 10-6 when playing outdoors
2.5 Which behind diter the 1st quarter 2.5 Which playing on artificial tall
4-6 when behind after the 2nd quarter 8-3 when playing on natural grass
2-6 when behind after the 3rd quarter 5-0 when Miami scores first 4-5 after winning the coin toss 9-1 when scoring 21 points or more
5-6 when opponent scores first 1-5 when yielding 20 points or less
0-0 when tied at halftime 2-0 in overtime contests
6-2 in home games
DRIVE PRODUCTION
POSS         TD         FGM         FGA         PUNT         INT         FUM         DWNS         TIME         SAF           Dolphins         188         41         16         21         90         15         6         3         12         0
Opponents 194 42 26 35 74 16 9 6 12 0
RED ZONE PRODUCTION
RZ RZ RZ POSS TD FGM FGA INT FUM DWNS TIME PLAYS RUSH PASS
POSS TD FGM FGA INT FUM DWNS TIME PLAYS RUSH PASS Dolphins 47 26 14 16 1 2 1 1 108 55 53
Opponents 51 29 12 16 3 1 1 1 136 58 78

	TAI	KEAW	'AYS	G	<b>IVEAWA</b>	YS		
GAME	INT F	MBL	TOT	INT	FMBL	TOT	DIFF	W/L
9/11 at Seattle	1	1	2	0	0	0	+2	L
9/18 at New England	0	1	1	2	2	4	-3	L
9/25 CLEVELAND	0	1	1	2	1	3	-2	W
9/29 at Cincinnati	0	0	0	1	1	2	-2	L
10/9 TENNESSEE	0	0	0	2	0	2	-2	L
10/16 PITTSBURGH	2	0	2	0	0	0	+2	W
10/23 BUFFALO	0	0	0	0	0	0	0	W
11/6 N.Y. JETS	2	0	2	0	0	0	+2	W
11/13 at San Diego	4	0	4	0	1	1	+3	W
11/20 at Los Angeles	0	1	1	1	0	1	0	W
11/27 SAN FRANCISCO	1	1	2	0	0	0	+2	W
12/4 at Baltimore	1	1	2	3	0	0	-1	L
12/11 ARIZONA	2	2	4	1	2	3	+1	W
12/17 at N.Y. Jets	3	1	4	1	0	1	+3	W
12/24 at Buffalo	0	0	0	1	0	0	-1	W
1/1/17 NEW ENGLAND	0	0	0	1	1	2	-2	L
TOTAL	16	9	25	15	8	23	+2	10-6

### **BLOCKS**

	FGs	PATs	PUNTS	TOTAL
By Dolphins	0	3	1	4
By Opponents	2	0	0	2

### DOLPHINS BIG PLAYS

PASSING (25-yards and longer	PA	SSING	(25-	yards	and	longer
------------------------------	----	-------	------	-------	-----	--------

- 74t R. Tannehill to K. Stills at Cincinnati, 9/29
- 71 R. Tannehill to J. Landry vs. Arizona, 12/11 66t R. Tannehill to K. Stills vs. Buffalo, 10/23
- 66t M. Moore to J. Landry at N.Y. Jets, 12/17
- 58 R. Tannehill to D. Williams vs. Tennessee, 10/9
- 56 R. Tannehill to D. Parker at San Diego, 11/13
- 50 N. Talifielilli to D. Talker at Sail Diego, 117
- 56t M. Moore to D. Parker at Buffalo, 12/24 53 R. Tannehill to M. Gray vs. Pittsburgh, 10/16
- 52t M. Moore to K. Stills at N.Y. Jets, 12/17
- 50 R. Tannehill to D. Parker vs. Tennessee, 10/9
- 50 R. Tariffellili to D. Farker vs. Teriffessee, To/1
- 50 R. Tannehill to A. Foster at Seattle, 9/11
- 46 R. Tannehill to D. Parker at San Francisco, 11/27
- 44 M. Moore to D. Williams at Buffalo, 12/24
- 43t R. Tannehill to K. Stills vs San Francisco, 11/27
- 42t R. Tannehill to J. Landry vs. Cleveland, 9/25
- 39t R. Tannehill to K. Stills at San Diego, 11/13
- 39 R. Tannehill to J. Landry vs. Pittsburgh, 10/16
- 37 M. Moore to D. Parker at Pittsburgh, 1/8/17\*
- 36 M. Moore to K. Stills at Pittsburgh, 1/8/17\*
- 33 R. Tannehill to J. Landry at New England, 9/18
- 32 R. Tannehill to J. Landry vs. Cleveland, 9/25
- 31 M. Moore to J. Landry at N.Y. Jets, 12/17
- 29 R. Tannehill to D. Williams at Seattle, 9/11
- 29 M. Moore to K. Stills vs. Arizona, 12/11
- 27 W. WOOTE to K. Stills Vs. Alizona, 12/1
- 28 R. Tannehill to J. Landry at Seattle, 9/11
- 28 R. Tannehill to D. Parker at New England, 9/18
- 28 R. Tannehill to K. Stills vs. Cleveland, 9/25
- 28t R. Tannehill to K. Stills vs. Arizona, 12/11
- 28 M. Moore to D. Sims at N.Y. Jets, 12/18
- 26t R. Tannehill to D. Parker vs. Cleveland, 9/25
- Zot R. Tariffellii to D. Farker vs. Cleveland, 7/
- 26 R. Tannehill to J. Landry vs. Buffalo, 10/23
- 26 R. Tannehill to J. Landry at Baltimore, 12/4
- 26 M. Moore to K. Stills at Pittsburgh, 1/8/17\*
- 25 R. Tannehill to J. Landry at New England, 9/18
- 25 R. Tannehill to J. Landry at San Diego, 11/13
- 25t M. Moore to K. Stills at New England, 1/1/17

### RUSHING (15-yards and longer)

- 62t J. Ajayi vs. Pittsburgh, 10/16
- 57 J. Ajayi at Buffalo, 12/24
- 53 J. Ajayi vs. Buffalo, 10/23
- 45t K. Drake at Buffalo, 12/24
- 40 J. Ajayi at San Diego, 11/13
- 36 J. Ajayi at Los Angeles, 11/20
- 33 J. Ajayi vs. Pittsburgh, 10/16
- 23 D. Williams vs. N.Y. Jets, 11/6
- 21 J. Ajayi at San Diego, 11/13
- 20 J. Ajayi vs. Pittsburgh, 10/16
- 20t J. Ajayi vs. N.Y. Jets, 11/6
- 20 J. Ajayi vs. N.Y. Jets, 11/6
- 19 J. Ajayi at Baltimore, 12/4
- 19 J. Ajayi at Buffalo, 12/24
- 18 J. Ajayi vs. San Francisco, 11/27
- 17 J. Ajayi vs. Buffalo, 10/23
- 16 J. Ajayi vs. N.Y. Jets, 11/6
- 16 K. Drake at N.Y. Jets, 12/17
- 15 D. Williams vs. Cleveland, 9/25
- 15 D. Williams at Pittsburgh, 1/8/17\*

### OPPONENTS BIG PLAYS

### PASSING (25-yards and longer)

- 77t T. Brady to J. Edelman vs. New England, 1/1/17
- 67t T. Taylor to M. Goodwin vs. Buffalo, 10/23
- 62t B. Roethlisberger to A. Brown at Pittsburgh, 1/8/17\*
- J. Flacco to B. Perriman at Baltimore, 12/4
- T. Taylor to S. Watkins at Buffalo, 12/24
- A. Dalton to A. Green at Cincinnati, 9/29
- 51t P. Rivers to T. Williams at San Diego, 11/13
- 50t B. Roethlisberger to A. Brown at Pittsburgh, 1/8/17\*
- 43 A. Dalton to A. Green at Cincinnati, 9/29
- C. Kessler to T. Pryor vs. Cleveland, 9/25 40
- 40t B. Petty to R. Anderson at N.Y. Jets, 12/17
- 38t T. Taylor to S. Watkins at Buffalo, 12/24
- 37 J. Brissett to M. Bennett at New England, 9/18
- 35 C. Kaepernick to V. McDonald vs. San Francisco, 11/27
- 34 T. Taylor to R. Woods at Buffalo, 12/24
- 29 M. Mariota to D. Walker vs. Tennessee, 10/9
- 28 C. Kessler to R. Louis vs. Cleveland, 9/25
- 28 B. Petty to R. Anderson at N.Y. Jets, 12/17
- 27 R. Fitzpatrick to R. Anderson vs. N.Y. Jets, 10/6
- 27 B. Petty to Q. Enunwa at N.Y. Jets, 12/17
- 26 J. Garoppolo to M. Bennett at New England, 9/18
- 26 T. Pryor to G. Barnidge vs Cleveland, 9/25
- 25 P. Rivers to T. Williams at San Diego, 11/13
- C. Kessler to T. Pryor vs. Cleveland, 9/25 25 25 T. Taylor to B. Tate vs. Buffalo, 10/23
- C. Kessler to T. Pryor vs. Cleveland, 9/25 25
- 25 R. Fitzpatrick to Q. Enunwa vs. N.Y. Jets, 11/6
- 25 C. Kaepernick to R. Streater vs. San Francisco, 11/27
- 25 J. Flacco to D. Pitta at Baltimore, 12/4

### RUSHING (15-yards and longer)

- 60t D. Heyward-Bey vs. Pittsburgh, 10/16
- 56t J. Nelson vs. Arizona, 12/11 M. Gillislee at Buffalo, 12/24
- 32 M. Forte vs. N.Y. Jets, 11/6
- 31t M. Forte vs. N.Y. Jets, 11/6
- C. Kaepernick vs. San Francisco, 11/27
- 26 L. Blount at New England, 9/18 26
- L. Bell at Pittsburgh, 1/8/17\* 25 I. Crowell vs. Cleveland, 9/25
- 25 M. Gillislee at Buffalo, 12/24
- 25 L. Bell at Pittsburgh, 1/8/17\*
- 24t T. Gurley at Los Angeles, 11/20
- C. Hyde vs. San Francisco, 11/27 24
- T. Taylor at Buffalo, 12/24 23 22 D. Henry vs. Tennessee, 10/9
- 21 M. Mariota vs. Tennessee, 10/9
- 20 M. Gillislee vs. Buffalo, 10/23
- 20 C. Kaepernick vs. San Francisco, 11/27
- 20 K. Williams vs. Arizona, 12/11 19
- J. Hill at Cincinnati, 9/29 19 M. Mariota vs. Tennessee, 10/9
- 19 M. Gordon at San Diego, 11/13
- 19 D. Johnson vs. Arizona, 12/11
- 19t L. McCoy at Buffalo, 12/24
- 19 L. Blount vs. New England, 1/1/17
- 18 M. Gordon at San Diego, 11/13
- 18 T. Gurley at Los Angeles, 11/20
- D. Johnson vs. Cleveland, 9/25 17 17
- K. Dixon at Baltimore, 12/4 17 K. Dixon at Baltimore, 12/4
- 16 J. White at New England, 9/18
- 15 D. Johnson vs. Cleveland, 9/25
- 15 T. Pryor vs. Cleveland, 9/25
- 15 T. West at Baltimore, 12/4
- L. Bell at Pittsburgh, 1/8/17\* L. Bell at Pittsburgh, 1/8/17\*

### DOLPHINS BIG GAMES

### 100-YARD RUSHERS

- 214 J. Ajayi vs. Buf., 10/23
- 206 J. Ajayi at Buf., 12/24
- 204 J. Ajayi vs. Pit., 10/16 111 J. Ajayi vs. N.Y. Jets, 11/6 106 D. Parker at N.E., 9/18

### 100-YARD RECEIVERS

- 135 J. Landry at N.E., 9/18
- 120 J. Landry vs. Cle., 9/25
- 108 J. Landry at N.Y. Jets, 12/17
- 103 J. Landry vs. Ari., 12/11

### 300-YARD PASSERS

387 R. Tannehill at N.E., 9/18 319 R. Tannehill vs. Cle., 9/25

### 103 D. Parker at S.D., 11/13 100 K. Stills vs. Buf., 10/23

## OPPONENTS BIG GAMES

### 100-YARD RUSHERS

- 167 L. Bell at Pit., 1/8/17\*
- 128 L. McCoy at Buf., 12/24
- 123 L. Blount at N.E., 9/18
- 121 D. Murray vs. Ten., 10/9 113 C. Kaepemick vs. S.F., 11/27

### 100-YARD RECEIVERS

- 173 A. Green at Cin., 9/29 154 S. Watkins at Buf., 12/24
- 144 T. Pryor vs. Cle., 9/29
- 125 T. Williams at S.D., 11/13
- 124 A. Brown at Pit., 1/8/17\* 114 M. Bennett vs. N.E., 9/18

## 300-YARD PASSERS

- 381 J. Flacco at Bal., 12/4 329 T. Taylor at Buf., 12/24
- 151 J. Edelman vs. N.E., 1/1/17 326 P. Rivers at S.D., 11/13

<sup>\* -</sup> Playoff Game

# 2016 **GAME-BY-**

OFFENSE					
GAME	WR	LT	LG	С	RG
at Seattle	Stills	Albert	Tunsil	Steen	Bushrod
at New England	Stills	Albert	Tunsil	Steen	Bushrod
CLEVELAND	Stills	Albert	Tunsil	Steen	Bushrod
at Cincinnati	Stills	Tunsil	Turner	Urbik	Bushrod
TENNESSEE	Stills	Turner	D. Thomas	Pouncey	Bushrod
PITTSBURGH	Stills	Albert	Tunsil	Pouncey	Bushrod
BUFFALO	Stills	Albert	Tunsil	Pouncey	Bushrod
N.Y. JETS	Stills	Albert	Tunsil	Pouncey	Bushrod
at San Diego	Stills	Albert	Tunsil	Pouncey	Bushrod
at Los Angeles	Stills	Tunsil	Urbik	Steen	Bushrod
SAN FRANCISCO	Stills	Young	Urbik	Steen	Bushrod
at Baltimore	Stills	Albert	Tunsil	Steen	Bushrod
ARIZONA	Stills	Albert	Tunsil	Steen	Bushrod
at N.Y. Jets	Stills	Albert	Tunsil	Urbik	Bushrod
at Buffalo	Stills	Albert	Tunsil	Urbik	Bushrod
NEW ENGLAND	Stills	Albert	Tunsil	Urbik	Bushrod
at Pittsburgh*	Stills	Albert	Tunsil	Urbik	Bushrod
DEFENSE					
GAME	LE	DT	DT	RE	LB
at Seattle	J. Jones	Suh	Phillips	M. Williams	Alonso
at New England	J. Jones	Suh	Phillips	M. Williams	Alonso
CLEVELAND	J. Jones	Suh	Phillips	M. Williams	Alonso
at Cincinnati	J. Jones	Suh	Phillips	M. Williams	Alonso
TENNESSEE	J. Jones	Suh	Phillips	M. Williams	Alonso
PITTSBURGH	Branch	Suh	Phillips	Wake	Alonso
BUFFALO	Branch	Suh	Phillips	Wake	Alonso
N.Y. JETS	Branch	Suh	Phillips	Wake	Alonso
at San Diego	Branch	Suh	Phillips	Wake	Alonso
at Los Angeles	Branch	Suh	Phillips	Wake	Alonso
SAN FRANCISCO	Branch	Suh	Phillips	Wake	Alonso
at Baltimore	Branch	Suh	Mitchell	Wake	Alonso
					Hull
ARIZONA	Branch	Suh	Mitchell	VVake	Hull
ARIZONA at N.Y. Jets	Branch Branch	Suh Suh	Mitchell Mitchell	Wake Wake	
at N.Y. Jets	Branch	Suh	Mitchell	Wake	Alonso

at Pittsburgh\*
\* - Playoff Game

REGULAR SEASON GAMES PLAYED-STARTED-DID NOT PLAY-INACTIVE: Abdul-Quddus 15-15-0-0; Aikens 15-0-0-1; Ajayi 15-12-0-1; Albert 12-12-0-4; Alonso 15-15-0-1; Benwikere 0-0-0-3; Branch 16-11-0-0; Brendel 1-0-6-0; Bushrod 16-16-0-0; Butler 14-5-0-1; Cameron 3-3-0-4; Carroo 14-2-0-2; Chekwa 3-0-0-0; Culliver 0-0-0-1; Darr 16-0-0-0; Denney 16-0-0-0; Doughty 0-0-0-1; Douglas 1-0-0-0; Drake 16-1-0-0; Duarte 1-0-0-8; Fede 9-0-0-7; Foster 4-2-0-3; Franks 16-0-0-0; Grant 16-0-0-0; Gray 16-7-0-0; Hendy 1-0-0-0; Harris 0-0-1-1; Hewitt 16-5-0-0; Howard 7-6-0-9; Hull 16-1-0-0; Hunter 1-0-0-2; James 16-16-0-0; Jenkins 9-7-0-7; Jones, C. 7-0-0-0; Jones, D. 9-2-0-3; Jones, J. 14-5-0-0; Mose, R. 6-6-0-0; Landry 16-16-0-0; Licas 8-0-0-8; Maxwell 13-13-1-2; McCain 16-8-0-0; Misi 3-2-0-2; Mitchell 9-5-0-0; Moore 4-3-12-0; Orr 5-0-0-1; Parker 15-8-0-1; Paysinger 15-3-0-1; Pead 3-0-0-2; Phillips 16-11-0-0; Pitts 8-0-0-0; Pouncey 5-5-0-8; Rambo 9-5-0-0; Reilly 2-0-0-0; Scott 2-0-0-3; Sims 14-11-0-2; Steen 15-7-0-1; Stills 16-16-0-0; Suh 16-16-0-0; Tannehill 13-13-0-3; Thomas, D. 1-1-1-3; Thomas, M. 16-8-0-0; Tunsil 14-14-0-2; Turner 5-2-0-0; Urbik 16-6-0-0; Vigil 7-0-0-0; Wake 16-11-0-0; Warmsley 5-0-0-2; Williams, D. 15-0-0-1; Williams, M. 13-5-0-3; Williams, N. 5-0-0-5; Yates 0-0-3-0; Young 8-1-0-3.

**Phillips** 

Wake

Alonso

Suh

REGULAR SEASON INACTIVES: at Seattle: Doughty; Parker; Pead; Ajayi; Pouncey; Thomas, D.; Fede. at New England: Hunter; Lucas; Pead; Williams, D.; Pouncey; Butler; Thomas, D. CLEVELAND: Hunter; Lucas; Foster; Paysinger; Pouncey; Thomas, D.; Fede. at Cincinnati: Foster; Pouncey; Jenkins; Misi; Steen; Albert; Cameron. TENNESSEE: Howard; Foster; Jenkins; Misi; Tunsil; Albert; Cameron. PITTSBURGH: Howard; Benwikere; Aikens; Warmsley; Fede; Young; Cameron. BUFFALO: Howard; Benwikere; Warmsley;

Branch

# **GAME STARTERS**

RT	TE	WR	QB	RB	WR
James	Cameron	Landry	Tannehill	Foster	Carroo
James	Cameron	Landry	Tannehill	Foster	Parker
James	Cameron	Landry	Tannehill	Drake	Parker
James	Sims	Landry	Tannehill	Carroo (WR)	Parker
James	Sims	Landry	Tannehill	Ajayi	Gray (TE)
James	Sims	Landry	Tannehill	Ajayi	Gray (TE)
James	D. Jones	Landry	Tannehill	Ajayi	Gray (TE)
James	D. Jones	Landry	Tannehill	Ajayi	Gray (TE)
James	Sims	Landry	Tannehill	Ajayi	Parker
James	Sims	Landry	Tannehill	Ajayi	Parker
James	Sims	Landry	Tannehill	Ajayi	Gray (TE)
James	Sims	Landry	Tannehill	Ajayi	Parker
James	Sims	Landry	Tannehill	Ajayi	Parker
James	Sims	Landry	Moore	Ajayi	Gray (TE)
James	Sims	Landry	Moore	Ajayi	Gray (TE)
James	Sims	Landry	Moore	Ajayi	Parker
James	Sims	Landry	Moore	Ajayi	Gray (TE)
LB	LB	СВ	СВ	S	S
<b>LB</b> Misi	LB M. Thomas (CB)		<b>CB</b> Howard	<b>S</b> R. Jones	<b>S</b> Abdul-Quddus
Misi	M. Thomas (CB) Jenkins	Maxwell	Howard	R. Jones	Abdul-Quddus
Misi Misi	M. Thomas (CB) Jenkins	Maxwell Maxwell	Howard Howard	R. Jones R. Jones	Abdul-Quddus Abdul-Quddus
Misi Misi M. Thomas (CB)	M. Thomas (CB) Jenkins Jenkins	Maxwell Maxwell Maxwell Lippett	Howard Howard Howard	R. Jones R. Jones R. Jones	Abdul-Quddus Abdul-Quddus Abdul-Quddus
Misi Misi M. Thomas (CB) Butler	M. Thomas (CB) Jenkins Jenkins Hewitt	Maxwell Maxwell Maxwell Lippett Lippett	Howard Howard Howard Howard	R. Jones R. Jones R. Jones R. Jones	Abdul-Quddus Abdul-Quddus Abdul-Quddus Abdul-Quddus
Misi Misi M. Thomas (CB) Butler Butler	M. Thomas (CB) Jenkins Jenkins Hewitt Hewitt	Maxwell Maxwell Maxwell Lippett Lippett Lippett	Howard Howard Howard Howard Maxwell	R. Jones R. Jones R. Jones R. Jones R. Jones	Abdul-Quddus Abdul-Quddus Abdul-Quddus Abdul-Quddus Abdul-Quddus
Misi Misi M. Thomas (CB) Butler Butler Jenkins	M. Thomas (CB) Jenkins Jenkins Hewitt Hewitt McCain (CB) McCain (CB)	Maxwell Maxwell Lippett Lippett Lippett Lippett Lippett Lippett	Howard Howard Howard Howard Maxwell Maxwell	R. Jones R. Jones R. Jones R. Jones R. Jones R. Jones	Abdul-Quddus Abdul-Quddus Abdul-Quddus Abdul-Quddus Abdul-Quddus Abdul-Quddus
Misi Misi M. Thomas (CB) Butler Butler Jenkins Jenkins	M. Thomas (CB) Jenkins Jenkins Hewitt Hewitt McCain (CB)	Maxwell Maxwell Lippett Lippett Lippett Lippett Lippett Lippett Lippett	Howard Howard Howard Howard Maxwell Maxwell Maxwell	R. Jones R. Jones R. Jones R. Jones R. Jones R. Jones M. Thomas	Abdul-Quddus Abdul-Quddus Abdul-Quddus Abdul-Quddus Abdul-Quddus Abdul-Quddus Abdul-Quddus
Misi Misi M. Thomas (CB) Butler Butler Jenkins Jenkins Jenkins	M. Thomas (CB) Jenkins Jenkins Hewitt Hewitt McCain (CB) McCain (CB) McCain (CB)	Maxwell Maxwell Lippett Lippett Lippett Lippett Lippett Lippett Lippett Lippett Lippett	Howard Howard Howard Howard Maxwell Maxwell Maxwell Maxwell	R. Jones R. Jones R. Jones R. Jones R. Jones R. Jones M. Thomas M. Thomas	Abdul-Quddus
Misi Misi M. Thomas (CB) Butler Butler Jenkins Jenkins Jenkins Butler Butler	M. Thomas (CB) Jenkins Jenkins Hewitt Hewitt McCain (CB) McCain (CB) McCain (CB) Hewitt Hewitt	Maxwell Maxwell Lippett	Howard Howard Howard Maxwell Maxwell Maxwell Maxwell Maxwell Maxwell	R. Jones R. Jones R. Jones R. Jones R. Jones R. Jones M. Thomas M. Thomas M. Thomas M. Thomas M. Thomas	Abdul-Quddus
Misi Misi M. Thomas (CB) Butler Butler Jenkins Jenkins Jenkins Butler Butler Butler Jenkins	M. Thomas (CB) Jenkins Jenkins Hewitt Hewitt McCain (CB) McCain (CB) Hewitt Hewitt McCain (CB)	Maxwell Maxwell Maxwell Lippett	Howard Howard Howard Howard Maxwell Maxwell Maxwell Maxwell Maxwell Maxwell Maxwell	R. Jones R. Jones R. Jones R. Jones R. Jones R. Jones M. Thomas M. Thomas M. Thomas M. Thomas M. Thomas M. Thomas	Abdul-Quddus
Misi Misi M. Thomas (CB) Butler Butler Jenkins Jenkins Butler Butler Butler Butler Jenkins Paysinger	M. Thomas (CB) Jenkins Jenkins Hewitt Hewitt McCain (CB) McCain (CB) Hewitt Hewitt McCain (CB) McCain (CB) McCain (CB) McCain (CB) McCain (CB)	Maxwell Maxwell Maxwell Lippett	Howard Howard Howard Howard Maxwell Maxwell Maxwell Maxwell Maxwell Maxwell Maxwell Maxwell Maxwell	R. Jones M. Thomas M. Thomas M. Thomas M. Thomas M. Thomas Rambo Rambo	Abdul-Quddus
Misi Misi M. Thomas (CB) Butler Butler Jenkins Jenkins Jenkins Butler Butler Butler Jenkins Paysinger Paysinger	M. Thomas (CB) Jenkins Jenkins Hewitt Hewitt McCain (CB) McCain (CB) Hewitt Hewitt McCain (CB) McCain (CB) Hewitt McCain (CB) McCain (CB) McCain (CB)	Maxwell Maxwell Maxwell Lippett	Howard Howard Howard Howard Maxwell	R. Jones R. Jones R. Jones R. Jones R. Jones R. Jones M. Thomas M. Thomas M. Thomas M. Thomas R. Thomas Rambo Rambo Rambo	Abdul-Quddus
Misi Misi M. Thomas (CB) Butler Butler Jenkins Jenkins Jenkins Butler Butler Butler Jenkins Paysinger Paysinger Jenkins	M. Thomas (CB) Jenkins Jenkins Hewitt Hewitt McCain (CB) McCain (CB) Hewitt Hewitt McCain (CB) McCain (CB) Hewitt McCain (CB) McCain (CB) McCain (CB) McCain (CB)	Maxwell Maxwell Maxwell Lippett	Howard Howard Howard Maxwell	R. Jones R. Jones R. Jones R. Jones R. Jones R. Jones M. Thomas	Abdul-Quddus
Misi Misi M. Thomas (CB) Butler Butler Jenkins Jenkins Jenkins Butler Butler Jenkins Paysinger Paysinger Jenkins Butler	M. Thomas (CB) Jenkins Jenkins Hewitt Hewitt McCain (CB) McCain (CB) Hewitt Hewitt McCain (CB) Hewitt Hewitt McCain (CB) Hewitt	Maxwell Maxwell Maxwell Lippett	Howard Howard Howard Maxwell Howard	R. Jones R. Jones R. Jones R. Jones R. Jones R. Jones M. Thomas	Abdul-Quddus
Misi Misi M. Thomas (CB) Butler Butler Jenkins Jenkins Jenkins Butler Butler Butler Jenkins Paysinger Paysinger Jenkins	M. Thomas (CB) Jenkins Jenkins Hewitt Hewitt McCain (CB) McCain (CB) Hewitt Hewitt McCain (CB) McCain (CB) Hewitt McCain (CB) McCain (CB) McCain (CB) McCain (CB)	Maxwell Maxwell Maxwell Lippett	Howard Howard Howard Maxwell	R. Jones R. Jones R. Jones R. Jones R. Jones R. Jones M. Thomas	Abdul-Quddus

Williams, N.; Fede; Sims; Cameron. N.Y. JETS: Lucas; Howard; Benwikere; Williams, N.; Fede; Young; Sims. at San Diego: Lucas; Howard; Culliver; Williams, N.; Fede; Young; Duarte. at Los Angeles: Howard; Pouncey; Jenkins; Williams, N.; Albert; Duarte; Williams, M. SAN FRANCISCO: Lucas; Howard; Pouncey; Tunsil; Albert; Duarte; Orr. at Baltimore: Lucas; Howard; Pouncey; Jenkins; Duarte; Scott. ARIZONA: Howard; Alonso; Pouncey; Jenkins; Duarte; Scott; Williams, M. at N.Y. Jets: Tannehill; Lucas; Williams, N.; Fede; Duarte; Jones, D.; Scott. at Buffalo: Tannehill; Lucas; Maxwell; Jenkins; Duarte; Jones, D.; Carroo; Williams, M.

PLAYOFF GAMES PLAYED-STARTED-DID NOT PLAY-INACTIVE: Aikens 1-0-0-0; Ajayi 1-1-0-0; Albert 1-1-0-0; Alonso 1-1-0-0; Branch 1-1-0-0; Brendel 1-0-0-0; Bushrod 1-1-0-0; Butler 1-0-0-0; Carroo 0-0-0-1; Darr 1-0-0-0; Denney 1-0-0-0; Drake 1-0-0-0; Duarte 0-0-0-1; Fede 1-0-0-0; Franks 1-0-0-0; Grant 1-0-0-0; Gray 1-1-0-0; Hendy 0-0-0-1; Hewitt 1-0-0-0; Howard 1-1-0-0; Hull 1-0-0-0; James 1-1-0-0; Jenkins 1-1-0-0; Jones, D. 1-0-0-0; Landry 1-1-0-0; Lippett 1-1-0-0; Lucas 1-0-0-0; Maxwell 0-0-0-1; McCain 1-1-0-0; Mitchell 1-0-0-0; Moore 1-1-0-0; Sarker 1-0-0-0; Paysinger 1-0-0-0; Phillips 1-1-0-0; Pitts 1-0-0-0; Rambo 1-1-0-0; Reilly 1-0-0-0; Scott 1-0-0-0; Sims 1-1-0-0; Steen 1-0-0-0; Stills 1-1-0-0; Suh 1-1-0-0; Tannehill 0-0-0-1; Thomas, M. 1-1-0-0; Tunsil 1-1-0-0; Urbik 1-1-0-0; Wake 1-1-0-0; Williams, D. 1-0-0-0; Williams, M. 1-0-0-0; Williams, N. 1-0-0-0; Viviliams, N. 1-0-0-0; Viviliam

PLAYOFF GAME INACTIVES: at Pittsburgh: Tannehill; Hendy; Maxwell; Young; Duarte; Carroo.

# 2016 GAME-BY-GAME OFFENSE

# 2016 MIAMI DOLPHINS OFFENSIVE STATISTICS

FU	2-0	3-2	1-1	1-1	0-0	0-0	0-0	3-0	3-1	0-0	2-0	2-0	5-2	1-0	0-0	3-1	3-2	
TIME OF	POSSESSION	25:28	23:14	29:12	21:58	23:16	36:30	37:02	30:22	27:01	28:41	30:32	30:46	30:04	27:28	33:40	28:38	32:02
	FG/ATT.	1/2	1/1	1/1	0/0	1/1	3/5	2/2	2/2	1/1	0/0	1/1	0/1	1/1	0/0	2/3	0/0	2/2
ق	PAT/ATT.	1/1	3/3	3/3	1/1	2/2	3/3	2/2	3/3	4/4	2/2	4/4	0/0	3/3	4/5	4/4	2/2	0/0
Ž Z	TD RETURN	0	0	0	0	-	0	0	-	_	0	0	0	0	-	0	0	0
SCORING	TD PASS	0	2	m	-	0	0	-	-	7	2	m	-	m	4	7	2	_
0,	TD RUSH	-	-	-	0	-	m	2	-	-	0	-	0	0	0	2	0	0
	POINTS	10	24	30	7	17	30	28	27	31	14	31	9	26	34	34	14	12
PEN.	LOST	9	49	67	89	83	95	116	82	81	82	42	22	118	2	15	73	64
Я	NO.	4	2	∞	7	ω	ω	13	∞	11	ω	4	7	14	6	2	6	9
	INT.	0	2	2	-	2	0	0	0	0	-	0	m	-	-	-	-	-
	COMP.	16	32	25	15	12	24	15	17	17	24	20	29	18	12	16	24	29
g	ATT.	29	45	39	22	18	32	22	29	24	34	9	40	22	18	30	34	36
PASSING	GROSS YDS.	186	387	319	189	191	252	204	149	240	172	285	226	242	236	233	205	289
2	YDS. LOST	36	0	∞	29	42	0	9	12	6	30	22	1	7	0	0	0	36
	SACKS	Ŋ	0	-	2	9	0	-	-	-	4	7	7	-	-	0	0	2
	NET YARDS	150	387	311	160	149	252	198	137	231	142	263	215	231	236	233	205	253
S S	AVG.	3.2	4.4	4.6	4.8	3.0	6.2	6.2	4.3	4.2	5.2	3.7	3.9	2.7	2.5	6.9	3.3	2.5
RUSHING	20	16	25	13	17	38	41	32	25	19	26	16	31	27	38	23	21	
R	YARDS	64	70	115	62	51	222	256	137	10%	8	95	62	83	29	261	75	52
. 8	AVG.	4.0	7.5	9.9	5.2	4.9	7.0	8.9	4.4	6.7	4.2	6.2	4.8	5.5	9.9	7.3	4.9	4.9
TOTAL OFFENSE	PLAYS	54	61	92	43	41	89	29	62	20	57	28	28	57	46	89	22	62
	NET YARDS	214	457	426	222	200	474	454	274	337	240	358	277	314	303	494	280	305
NS NS	CONV.	m	2	2	2	4	7	2	2	4	-	9	4	4	2	2	7	9
3rd DOWNS	ATT.	14	10	10	11	11	14	12	11	10	11	12	13	13	12	12	12	14
	PENALTY	-	2	2	0	0	2	2	4	-	2	-	2	-	-	0	0	-
1st DOWNS	PASS	7	19	15	2	2	10	6	6	11	10	12	11	11	10	10	13	16
Ď	RUSH	т	2	9	m	m	12	15	7	2	2	9	m	m	2	12	m	-
₹	TOTAL	11	23	23	∞	∞	24	26	20	17	17	19	16	15	13	22	16	18
	SCORE	10-12	24-31	30-24 OT	7-22	17-30	30-15	28-25	27-23	31-24	14-10	31-24	9-38	26-23	34-13	34-31 OT	14-35	12-30
		9/11 at Seattle	9/18 at New England	9/25 CLEVELAND	9/29 at Cincinnati	10/9 TENNESSEE	10/16 PITTSBURGH	10/23 BUFFALO	11/6 NEW YORK JETS 27-23	11/13 at San Diego	11/20 at Los Angeles	11/27 SAN FRANCISCO	12/4 at Baltimore	12/11 ARIZONA	12/17 at New York Jets   34-1	12/24 at Buffalo	1/1/17 NEW ENGLAND	1/8/17 at Pittsburgh*
		9/1	9/1	9/2	9/2	9	10/1	10/2	1	11/1	11/2	11/2	12/	12/1	12/1	12/2	1/1/1	1/8/1

# 2016 GAME-BY-GAME DEFENSE

# 2016 MIAMI DOLPHINS DEFENSIVE STATISTICS

141 DOWNNS   14   14   14   14   15   14   15   15			_	_	_	_	_	_	_	_	_	_	_	_	_	_	_	_	_	
14t DOWNNS   Act	FU					2-0	1-0	0-0	0-0	3-0	0-0	1-1	1	-1	4-2	4.7	1-0	0-0	0-0	
1st DOWNS   OFFENSE   RUSHING   PASSING   PEN.   SCORING   PEN.   SCORING   PEN.   SCORING   PEN.	TIME OF	POSSESSION	34:32	36:46	37:22	38:02	36:44	23:30	22:58	29:38	32:59	31:19	29:28	29:14	29:56	32:32	40:33	31:22	27:58	
1st DOWNS   DOWNS   OFFENSE   RUSHING   PASSING   PEN   SCORING   PEN		FG/ATT.	2/2	1/3	3/6	2/2	1/1	0/0	1/1	3/3	1/1	1/2	1/1	1/1	1/2	2/2	1/3	2/3	1/1	
14t DOWNN	<u> </u>	PAT/ATT.	1/0	4/4	1/1	1/1	3/4	1/1	2/2	2/2	3/3	1/1	3/3	5/2	0/2	1/1	4/4	3/3	3/4	
14t DOWNS   3rd   TOTAL   RUSHING   PASSING   PEN.   PASSING   PEN.   PASSING   PEN.   PASSING   PEN.   PASSING	툹	TD RETURN	0	0	-	0	0	0	0		0	0	0	0			0	0	0	
14t DOWNS   3rd   TOTAL   RUSHING   PASSING   PEN.   PASSING   PEN.   PASSING   PEN.   PASSING   PEN.   PASSING	S	TD PASS	-	m	0	-	m	-	-	-	m	0	m	4	7	-	m	m	2	
1st DOWNS	01	TD RUSH	0	-	-	0	-	-	7	-	0	-	0	-	-	0	-	-	2	
1st DOWNS   3rd   TOTAL   TOTAL   RUSHING   PASSING		POINTS	12	31	24	22	8	12	22	23	24	10	24	38	23	_	31	32	30	
1st DOWNS   3rd   TOTAL   FOLKLING   FUSFING	ż	LOST	69	92	91	8	8	92	45	77	29	20	92	89	24	42	32	64	9	
1st DOWNS	P	NO.	∞	7	13	9	2	9	9	10	4	œ	7	_	7	m	2	7	9	
1st DOWNS		INT.	-	0	0	0	0	2	0	7	4	0	-	-	7	m	0	0	2	
1st DOWNS   According to the property of the		COMP.	27	24	24	22	20	19	14	18	23	17	29	37	18	25	26	25	13	
1st DOWNS	ក្ន	ATT.	43	35	38	31	29	32	28	29	44	31	46	20	33	46	39	34	18	
1st DOWNS	ASSIN	GROSS YDS.	-	324	279	296	163	189	221	213	326	134	-	386	145	266	329	276	197	
1st DOWNS   DOWNS   DOFFENSE   RUSHING   LO-12   LO-12   LO-14   LO-12   LO-15   LO-	2	YDS. LOST	18	22	18	=	0	20	21	22	17	6	14	0	20	22	12	0	6	
1st DOWNS   DOWNS   DOWNS   OFFENSE   RUSHING		SACKS	_	2	4	-	0	_	—	r	Ь	1	2	_	_		—		-	
1st DOWNS   DOWNS   DOFFENSE   RUSHING   DOWNS   DOWNS   DOWNS   DOWNS   DOWNS   DOFFENSE   RUSHING   DOWNS   DOWNS   DOFFENSE   RUSHING   DOWNS   DOFFENSE   RUSHING   DOFFENSE   DOFFEN		NET YARDS	240	302	261	285	163	169	200	191	309	125	282	386	125	244	317	276	188	
1st DOWNS	ក្ន	AVG.	3.5	4.2	5.3	2.1	5.7	8.0	3.0	6.7	2.9	3.6	7.7	5.5	6.5	5.0	5.6	4.1	5.1	
1st DOWNS	JSHIN	ATT.				37	41	16	22	21	24	28	25	20	27	23	46	29	35	
1st DOWNS   DOWNS   DOWNS   OFFENS   DOWNS   OFFENS   O	R	YARDS			169	77	235	128	29	140	2	102	193	110	175	116	272	120	179	
14   DOWNS	. #	AVG.	4.5	6.2	5.8	5.2	2.7	5.6	4.9	6.2	5.3	3.8	6.5	7.1	4.8	5.0	6.5	6.3	8.9	
14   DOWNS	OTAL	PLAYS	78	75	74	69	70	53	54	53	71	09	73	70	63	72	06	63	54	
10-12 21 4 16 1 1 1 1 1 1 1 1 1 1 1 1 1 1 1 1 1		NET YARDS	352	463	430	362	398	297	267	331	379	227	475	496	300	360	589	396	367	
10-12 21 4 16 1 1 1 1 1 1 1 1 1 1 1 1 1 1 1 1 1	- SN	CONV.	2	_	4	т	2	m	m	m	9	2	7	2	4	2	∞	7	4	
10-12 24-31	3rc DOW	ATT.	16	14	15	15	12	11	13	10	11	13	14	11	13	15	18	12	6	
A 24-31 OT 28-25 OT 2		PENALTY	-	m	m	2	2	-	m	2	7	е	-	0	2	2	-	2	m	
A 24-31 OT 28-25 OT 2	NNS	PASS	16	15	10	13	∞	11	6	10	19	9	15	20	10	10	15	12	7	
A 24-31 OT 28-25 OT 2	DQ +	RUSH	4	11	00	4	13	m	4	c	e	3	6	00	9	∞	14	00	6	
Definition of the control of the con	2	TOTAL	21	29	21	19	23	15	16	18	29	12	25	28	21	20	30	22	19	
2		SCORE	10-12		_			30-15			31-24	10					5			
				at New England	CLEVELAND		TENNESSEE	10/16 PITTSBURGH	10/23 BUFFALO	11/6 NEW YORK JETS	11/13 at San Diego	Т	11/27 SAN FRANCISCO		12/11 ARIZONA	12/17 at New York Jets		1/1/17 NEW ENGLAND	1/8/17 at Pittsburgh*	

' - Playoff Game

# 2016 GAME-BY-GAME RUSHING

# 2016 MIAMI DOLPHINS' INDIVIDUAL RUSHING STATISTICS (CARRIES-YARDS GAINED-LONGEST-TOUCHDOWNS)

DATE	OPPONENT	SCORE	AJAYI	DRAKE	TANNEHILL	D.WILLIAMS	FOSTER	PEAD	LANDRY	GRANT	DARR
9/11	at Seattle	10-12	Inactive	0-0-0-0	5-17-11-1	2-9-5-0	13-38-9-0	Inactive	0-0-0-0	0-0-0-0	0-0-0-0
9/18	at New England	24-31	5-14-8-0	2-12-7t-1	6-35-17-0	Inactive	3-9-5-0	Inactive	0-0-0-0	0-0-0-0	0-0-0-0
9/25	CLEVELAND	30-24 от	7-28-11t-1	9-37-11-0	1-2-2-0	1-15-15-0	Inactive	5-17-4-0	2-16-13-0	0-0-0-0	0-0-0-0
9/29	at Cincinnati	7-22	6-33-11-0	2-15-12-0	0-0-0-0	2-9-7-0	Inactive	3-5-4-0	0-0-0-0	0-0-0-0	0-0-0-0
10/9	TENNESSEE	17-30	13-42-9-1	2-4-6-0	0-0-0-0	1-3-3-0	Inactive	0-0-0-0	1-2-2-0	0-0-0-0	0-0-0-0
10/16	PITTSBURGH	30-15	25-204-62t-2	0-0-0-0	2-3-4-0	6-12-10-1	3-3-3-0	Not On Roster	0-0-0-0	0-0-0-0	0-0-0-0
10/23	BUFFALO	28-25	28-214-53-1	0-0-0-0	6-21-13-0	4-6-12t-1	3-5-3-0	Not On Roster	0-0-0-0	0-0-0-0	0-0-0-0
11/6	NEW YORK JETS	27-23	24-111-20t-1	0-0-0-0	2-(-3)-(-1)-0	5-29-23-0	Res./Retired	Not On Roster	0-0-0-0	0-0-0-0	1-0-0-0
11/13	at San Diego	31-24	19-79-40-0	1-9-6-0	3-16-18-0	2-2-2t-1	Res./Retired	Not On Roster	0-0-0-0	0-0-0-0	0-0-0-0
11/20	1/20 at Los Angeles	14-10	16-77-36-0	1-2-2-0	2-19-10-0	0-0-0-0	Res./Retired	Not On Roster	0-0-0-0	0-0-0-0	0-0-0-0
11/27	SAN FRANCISCO	31-24	18-45-18-1	1-9-6-0	6-34-17-0	1-7-7-0	Res./Retired	Not On Roster	0-0-0-0	0-0-0-0	0-0-0-0
12/4	at Baltimore	98-9	12-61-19-0	1-1-1-0	1-0-0-0	1-1-1-0	Res./Retired	Not On Roster	1-(-1)-(-1)-0	0-0-0-0	0-0-0-0
12/11	ARIZONA	26-23	20-48-13-0	1-8-8-0	5-20-12-0	2-7-2-0	Res./Retired	Not On Roster	0-0-0-0	0-0-0-0	0-0-0-0
12/17	at New York Jets	34-13	19-51-8-0	5-16-16-0	Inactive	3-0-0-0	Res./Retired	Not On Roster	0-0-0-0	0-0-0-0	0-0-0-0
12/24	at Buffalo	34-31 от	32-206-57-1	4-56-45t-1	Inactive	0-0-0-0	Res./Retired	Not On Roster	1-0-0-0	0-0-0-0	0-0-0-0
1/1/17	/1/17 NEW ENGLAND	14-35	16-59-11-0	4-10-4-0	Inactive	2-5-5-0	Res./Retired	Not On Roster	0-0-0-0	1-0-0-0	0-0-0-0
1/8/17	/8/17 at Pittsburgh*	12-30	16-33-8-0	0-0-0-0	Inactive	3-14-15-0	Res./Retired	Not On Roster	0-0-0-0	0-0-0-0	0-0-0-0

OTHERS: MOORE: 1-(-1)-(-1)-0 at Buffalo (12/24), 1-2-2-0 at Pittsburgh\* (1/8/17). M. THOMAS: 1-3-3-0 at Pittsburgh\* (1/8/17).

<sup>\* -</sup> Playoff Game

# 2016 GAME-BY-GAME RECEIVING

# 2016 MIAMI DOLPHINS' INDIVIDUAL RECEIVING STATISTICS

(RECEPTIONS-YARDS GAINED-LONGEST-TOUCHDOWNS)

DATE	OPPONENT	SCORE	LANDRY	PARKER	STILLS	AJAYI	SIMS	D. WILLIAMS	GRAY	DRAKE	CAMERON
9/11	at Seattle	10-12	7-59-28-0	Inactive	1-16-16-0	Inactive	0-0-0-0	1-29-29-0	0-0-0-0	0-0-0-0	2-6-5-0
9/18	at New England	24-31	10-135-33-0	8-106-28-0	2-39-24t-1	4-31-11-0	1-21-21-0	Inactive	0-0-0-0	2-6-4-0	5-49-13-1
9/25	CLEVELAND	30-24 ○⊤	7-120-42t-1	3-51-26t-1	5-76-28-0	0-0-0-0	4-46-18-0	3-10-10t-1	0-0-0-0	2-11-7-0	1-5-5-0
9/29	at Cincinnati	7-22	7-61-24-0	2-20-15-0	1-74-74t-1	2-13-11-0	1-9-9-0	1-6-6-0	0-0-0-0	0-0-0-0	Inactive
10/9	TENNESSEE	17-30	3-28-11-0	2-70-50-0	0-0-0-0	0-0-0-0	1-6-6-0	2-67-58-0	0-0-0-0	2-16-9-0	Inactive
10/16	PITTSBURGH	30-15	7-91-39-0	5-28-11-0	2-12-7-0	1-3-3-0	1-12-12-0	2-5-5-0	3-81-53-0	0-0-0-0	Inactive
10/23	BUFFALO	28-25	5-78-26-0	3-20-9-0	5-100-66t-1	1-2-2-0	Inactive	0-0-0-0	0-0-0-0	0-0-0-0	Inactive
11/6	NEW YORK JETS	27-23	3-33-14-0	2-8-4-0	1-11-11-0	3-19-10-0	Inactive	2-20-19-0	2-10-6-0	1-6-6-0	Injured Reserve
11/13	at San Diego	31-24	6-53-25-0	5-103-56-0	2-47-39t-1	1-1-1-0	0-0-0-0	1-18-18t-1	2-18-9-0	0-0-0-0	Injured Reserve
11/20	at Los Angeles	14-10	5-28-12-1	8-79-15-1	4-33-15-0	3-7-8-0	3-20-9-0	0-0-0-0	1-5-5-0	0-0-0-0	Injured Reserve
11/27	1/27 SAN FRANCISCO	31-24	4-47-17-0	3-64-46-0	3-72-43t-1	1-11-11-0	4-53-23-1	2-11-6-0	2-12-7-0	0-0-0-0	Injured Reserve
12/4	at Baltimore	9-38	11-87-26-0	3-34-17-1	2-21-12-0	6-26-13-0	3-39-22-0	2-8-6-0	0-0-0-0	1-4-4-0	Injured Reserve
12/11	ARIZONA	26-23	4-103-71-0	2-14-11-0	6-97-29-1	1-15-15-0	2-9-7t-1	2-1-3t-1	0-0-0-0	1-3-3-0	Injured Reserve
12/17	at New York Jets	34-13	3-108-66t-1	1-17-17-0	1-52-52t-1	0-0-0-0	4-31-28-2	0-0-0-0	3-28-19-0 0-0-0-0	0-0-0-0	Injured Reserve
12/24	at Buffalo	34-31 ○⊤	3-29-15-0	4-85-56t-1	3-35-17-1	1-3-3-0	2-10-7-0	2-51-44-0	1-20-20-0 0-0-0-0	0-0-0-0	Injured Reserve
1/1/17	/1/17 NEW ENGLAND	14-35	9-76-14-1	5-45-18-0	4-41-25t-1	3-20-11-0	0-0-0-0	3-23-16-0	0-0-0-0	0-0-0-0	Injured Reserve
1/8/17	1/8/17 at Pittsburgh*	12-30	11-102-17-0 4-55-37-0		5-82-36-0	3-12-5-0	5-34-17-0	1-4-4t-1	0-0-0-0	0-0-0-0	Injured Reserve

OTHERS: D. JONES: 2-4-5-0 vs. Tennessee (10/9), 1-8-8-0 vs. Pittsburgh (1/16), 3-42-24-1 vs. N.Y. Jets (11/6), 1-7-7-0 at Baltimore (12/4). FOSTER: 3-62-50-0 at Seattle, 2-12-7-0 vs. Pittsburgh (10/16), 1-4-4-0 vs. Buffalo (10/23). CARROO: 2-14-12-0 at Seattle (9/11), 1-15-15t-1 vs. San Francisco (11/27). PEAD: 1-6-6-0 at Cincinnati (9/29).

\* - Playoff Game

# 2016 GAME-BY-GAME PASSING

### **RYAN TANNEHILL**

DATE	OPPONENT	ATT	СОМ	YDS	PCT	TD	INT	LG	SKD/YDS	RATING
9/11	at Seattle	29	16	186	55.2	0	0	50	5/36	74.8
9/18	at New England	45	32	387	71.1	2	2	33	0/0	93.5
9/25	CLEVELAND	39	25	319	64.1	3	2	42t	1/8	93.9
9/29	at Cincinnati	25	15	189	60.0	1	1	74t	5/29	80.3
10/9	TENNESSEE	18	12	191	66.7	0	2	58	6/42	62.3
10/16	PITTSBURGH	32	24	252	75.0	0	0	53	0/0	97.4
10/23	BUFFALO	25	15	204	60.0	1	0	66t	1/6	99.4
11/6	N.Y. JETS	28	17	149	60.7	1	0	24	1/12	86.8
11/13	at San Diego	24	17	240	70.8	2	0	56	1/9	130.6
11/20	at Los Angeles	34	24	172	70.6	2	1	15	4/30	89.3
11/27	SAN FRANCISCO	30	20	285	66.7	3	0	46	2/22	130.6
12/4	at Baltimore	40	29	226	72.5	1	3	26	2/11	63.1
12/11	ARIZONA	20	15	195	75.0	3	1	71	1/11	124.0
12/17	at N.Y. Jets			IN	IACTIVE					
12/24	at Buffalo			IN	IACTIVE					
1/1/17	NEW ENGLAND			IN	IACTIVE					
1/8/17	at Pittsburgh*			IN	IACTIVE					

## **MATT MOORE**

DATE	OPPONENT	ATT	СОМ	YDS	PCT	TD	INT	LG	SKD/YDS	RATING
9/11	at Seattle			DID	NOT PLA	1				
9/18	at New England			DID	NOT PLA	1				
9/25	CLEVELAND			DID	NOT PLA	1				
9/29	at Cincinnati			DID	NOT PLA	1				
10/9	TENNESSEE			DID	NOT PLA	1				
10/16	PITTSBURGH			DID	NOT PLA	1				
10/23	BUFFALO			DID	NOT PLA	1				
11/6	N.Y. JETS			DID	NOT PLA	1				
11/13	at San Diego			DID	NOT PLA	1				
11/20	at Los Angeles			DID	NOT PLA	1				
11/27	SAN FRANCISCO	ICISCO DID NOT PLAY								
12/4	at Baltimore			DID	NOT PLA	1				
12/11	ARIZONA	5	3	47	60.0	0	0	29	0/0	91.3
12/17	at N.Y. Jets	18	12	236	66.7	4	1	66t	1/0	126.2
12/24	at Buffalo	30	16	233	53.3	2	1	56t	0/0	87.2
1/1/17	NEW ENGLAND	34	24	205	70.6	2	1	25t	0/0	93.4
1/8/17	at Pittsburgh*	36	29	289	80.6	1	1	37	5/36	97.8

OTHERS: JARVIS LANDRY: 1-0-0-0.0-0-0-0-0/0-39.6 vs. N.Y. Jets (11/6).

<sup>\* -</sup> Playoff Game

# **2016 INDIVIDUAL GAME STATUS**

Abdell-Outdoles	PLAYER	SEA	NE	CLE	CIN	TEN	PIT	BUF	NYJ	SD	LA	SF	BAL	ARZ	NYJ	BUF	NE	PIT*
Alkens PL PL PL PL PL PL NS PL																		
Ajayi																		
Albeste LT LT LT IN IN IN LT LT LT LT IN IN LT																		
Alonso																		
Barrow																		
Berwikere   NR																		
Branche																		
Brendel																		
Brown																		
Burgess																		
Bushrod  RG R																	_	
Butler																		
Camero																		
Carrior																		
Chekwa	_																	
Culliver PUP																		
Darvis																		
Davis																		
Denney																		
Doughty   N	_																	
Douglas																		
Drakée																		
Duarte																		
Ekpre-Olomu   IR																		
Fede																		
Foster																		
Franks																		
Grant PL																		
Gray	_																	
Hendy	_																	
Harris																		
Hewitt																		
Howard   CB																		
Hull																		
Hunter																		
James																		
Jenkins																		
John																		
Johnson																		
Jones, C.																		
Jones, D.   NR   NR   NR   NR   NR   PL   PL   TE   TE   PL   PL   PL   PL   PL   NR   IN   IN   IN   PL   Jones, J.   DE   DE   DE   DE   DE   DE   PL   PL   PL   PL   PL   SUS   SUS   PL   PL   PL   PL   PL   NR   Jones, R.   S   S   S   S   S   S   S   R   IR   I																		
Jones, J.   DE   DE   DE   DE   DE   PL   PL   PL   PL   PL   PL   SUS   SUS   PL   PL   PL   PL   NR   NR   Jones, R.   S   S   S   S   S   S   S   S   S																		
Jones, R.   S																		
NFI   NFI																		
Laing																		
Landry  WR W																		
Lippett         PL         PL         PL         CB         CB <t< td=""><td></td><td></td><td></td><td></td><td></td><td></td><td></td><td></td><td></td><td></td><td></td><td></td><td></td><td></td><td></td><td></td><td></td><td></td></t<>																		
Lucas         PL         IN         IN         PL         PL         PL         PL         IN         IN         IN         PL         PL         PL         PL         IN         IN         PL         IN         IN         PL         IN         IN         PL         CB																		
Maxwell         CB         CB         CB         DNP         CB         <																		
McCain																		
Misi         LB         LB         PL         IN         IN         IR         I																		
Mitchell         PL         IR         PL         DNP																		
Moore         DNP																		
Orr         NR         NR         PS         PS         PS         PL         PL         PL         PL         PL         IN         NR																		
Parker         IN         WR         WR         WR         PL         PL         PL         PL         WR         WR         PL         PL         WR         WR         PL         PL         WR         PL         WR         WR         PL         PL         WR         PL         WR         WR         PL         PL         PL <th< td=""><td>_</td><td></td><td></td><td></td><td></td><td></td><td></td><td></td><td></td><td></td><td></td><td></td><td></td><td></td><td></td><td></td><td></td><td></td></th<>	_																	
Paysinger         PL         PL         IN         PL																		
Pead         IN         IN         PL         PL         PL         NR         N																		
Perry         NR         NR         NR         NR         PS																		
Phillips																		
Pitts         PS         PS         PS         PS         PS         PS         PS         PS         PL																		
Poole         NR         NR         NR         NR         PS																		
Pouncey IN IN IN IN C C C C C IN IN IN IN IR IR IR Rambo NR NR NR NR NR NR NR PL PL S S S S PL S S																		
Rambo NR NR NR NR NR NR PL PL S S S PL S S																		
Reilly NR PL PL PL																		
	Reilly	NR	NR	NR	NR	NR	NR	NR	NR	NR	NR	NR	NR	NŘ	NR	PL	PL	۲L

PLAYER	SEA	NE	CLE	CIN	TEN	PIT	BUF	NYJ	SD	LA	SF	BAL	ARZ	NYJ	BUF	NE	PIT*
Scott	PS	PS	PS	PS	IN	IN	IN	PL	PL	PL							
Sims	PL	PL	PL	TE	TE	TE	IN	IN	TE	TE	TE	TE	TE	TE	TE	TE	TE
Steen	С	С	С	IN	PL	PL	PL	PL	PL	C	С	С	С	PL	PL	PL	PL
Stills	WR	WR	WR	WR	WR	WR	WR	WR	WR	WR							
Suh	DT	DT	DT	DT	DT	DT	DT	DT	DT	DT							
Tannehill	QB	QB	QB	QB	QB	QB	IN	IN	IN	IN							
Thomas, D.	IN	IN	IN	DNP	LG	NR	NR	NR	NR	NR	NR	NR	NR	NR	NR	NR	NR
Thomas, M.	CB	PL	CB	PL	PL	PL	S	S	S	S	PL	PL	PL	PL	S	S	S
Tunsil	LG	LG	LG	LT	IN	LG	LG	LG	LG	LT	IN	LG	LG	LG	LG	LG	LG
Turner	PL	PL	PL	LG	LT	NR	NR	NR	NR	NR	NR	NR	NR	NR	NR	NR	NR
Urbik	PL	PL	PL	C	PL	PL	PL	PL	PL	LG	LG	PL	PL	С	C	С	С
Vigil	NFI	PL	PL	PL	PL	PL	PL	PL	NR	NR	NR						
Wake	PL	PL	PL	PL	PL	DE	DE	DE	DE	DE	DE	DE	DE	DE	DE	DE	DE
Warmsley	PL	PL	PL	PL	PL	IN	IN	PS	PS	PS	PS	PS	PS	PS	PS	PS	PS
Watts	PS	PS	PS	PS	PS	PS	PS	PS	PS	PS							
Williams, D.	PL	IN	PL	PL	PL	PL	PL	PL	PL	PL	PL	PL	PL	PL	PL	PL	PL
Williams, J.	PS	PS	NR	NR	NR	NR	NR	NR	NR	NR	NR	NR	NR	NR	NR	NR	NR
Williams, M.	DE	DE	DE	DE	DE	PL	PL	PL	PL	IN	PL	PL	IN	PL	PL	IN	PL
Williams, N.	NR	NR	NR	NR	NR	NR	IN	IN	IN	IN	PL	PL	PL	IN	PL	PL	PL
Yates	NR	NR	NR	NR	NR	NR	DNP	DNP	DNP	PL							
Young	NR	NR	NR	NR	NR	IN	PL	IN	IN	PL	LT	PL	PL	PL	PL	PL	IN

### \* - Playoff Game

POSITION IN CAPS = STARTER NFI = NON-FOOTBALL INJURY PS = PRACTICE SQUAD

PUP = PHYSICALLY UNABLE TO PERFORM

### **LEGEND**

IN = INACTIVE PL = PLAYED/SUBSTITUTED DNP = DID NOT PLAY RET = RETURNED SUSP = SUSPENDED IR = INJURED RESERVE NR = NOT ON ROSTER

## 2016 GAME SUMMARIES

### GAME 1

SEATTLE 12, MIAMI 10 SEPT. 11, 2016 CENTURYLINK FIELD SEATTLE, WASH.

The Dolphins put up a tremendous effort at what is considered perhaps the toughest venue in the NFL, but ultimately left Seattle with a disappointing loss. Seattle converted a make-or-break fourth-down situation and later scored the game-winning touchdown with 31 seconds left to hand the Dolphins a 12-10 loss at CenturyLink Field in Adam Gase's head-coaching debut. Ryan Tannehill scored on a 2-yard quarterback draw with 4:08 left in the fourth quarter to give the Dolphins a 10-6 lead and Miami then had a chance to all but wrap up the victory when Seattle faced a fourth-and-4 from its 47-yard line. The Seahawks converted on a 22-yard completion from Russell Wilson to Doug Baldwin, and those two combined again on the game-winning touchdown, a 2-yard pass on second-and-goal. Earlier in the drive, Seattle converted a fourth-and-1 with a 7-yard run by Christine Michael. Under new Defensive Coordinator Vance Joseph, the Dolphins kept Wilson and the Seattle offense in check most of the game, allowing only a pair of Steven Hauschka field goals before the last-minute touchdown. The Dolphins defense came up with two takeaways — an interception by new safety Isa Abdul-Quddus and a fumble recovery by new linebacker Kiko Alsono. The Dolphins also stopped Seattle on fourth down when Abdul-Quddus broke up a pass in the flat intended for Baldwin. Ultimately, it was missed opportunities that ended up costing the Dolphins. After Arian Foster was stopped for no gain on fourth-and-1 from the Seattle 17 in the first quarter, Tannehill threw a perfect deep pass to Kenny Stills on the Dolphins' next possession after Stills got way behind the Seattle secondary. But Stills dropped the pass, turning an easy touchdown into an incompletion. Trailing 6-3 in the fourth quarter, the Dolphins had a first-and-goal from the Seattle 5-yard line six plays after Alonso's fumble recovery, but couldn't get into the end zone and Andrew Franks then had his 27-yard attempt blocked. Tannehill's touchdown capped a seven-play, 86-yard drive that featured completions of 16 yards to Stills, 28 yards to Jarvis Landry and 29 yards to Damien Williams.

MIAMI	0	3	0	7	_	10
SEATTLE	3	3	0	6	_	12

TIME	PLAY DESCRIPTION	DRIVE INFO	MIA	SEA
5:11	S.Hauschka 39 yd. Field Goal	12-46, 6:08	0	3
8:45	A.Franks 41 yd. Field Goal	6-19, 2:06	3	3
0:00	S.Hauschka 38 yd. Field Goal	10-72, 1:52	3	6
4:08	R.Tannehill 2 yd. run (A.Franks kick)	7-86, 3:01	10	6
0:31	D.Baldwin 2 yd. pass from R.Wilson (kick blocked)	14-75, 3:37	10	12
	5:11 8:45 0:00 4:08	TIME 5:11 S.Hauschka 39 yd. Field Goal 8:45 A.Franks 41 yd. Field Goal 8:45 S.Hauschka 38 yd. Field Goal 8:408 R.Tannehill 2 yd. run (A.Franks kick) D.Baldwin 2 yd. pass from R.Wilson (kick blocked)	5:11       S.Hauschka 39 yd. Field Goal       12-46, 6:08         8:45       A.Franks 41 yd. Field Goal       6-19, 2:06         0:00       S.Hauschka 38 yd. Field Goal       10-72, 1:52         4:08       R.Tannehill 2 yd. run (A.Franks kick)       7-86, 3:01	5:11       S.Hauschka 39 yd. Field Goal       12-46, 6:08       0         8:45       A.Franks 41 yd. Field Goal       6-19, 2:06       3         0:00       S.Hauschka 38 yd. Field Goal       10-72, 1:52       3         4:08       R.Tannehill 2 yd. run (A.Franks kick)       7-86, 3:01       10

	DOLPHINS	SEAHAWKS
FIRST DOWNS	11	21
Rushing	3 7	4
Passing	7	16
Penalty	1	1
3rd-Down Efficiency	3 for 14	5 for 16
4th-Down Efficiency	0 for 1	2 for 3
TOTAL NET YARDS	214	352
TOTAL NET PLAYS	54	78
Average Gain	4.0	4.5
NET YARDS RUSHING	64	112
Rushes	20	32
Yards per Rush	3.2	3.5
NET YARDS PASSING	150	240
Completed - Attempted	16-29	27-43
Yards per Pass Play	4.4	5.2
Sacked - Yards Lost	5-36	3-18
Had Intercepted	0	1
PUNTS - AVERAGE	7-327-46.7	6-253-42.2
RETURN YARDAGE	125	40
Punts - Return Yards	4-32	3-40
Kickoffs - Return Yards	3-84	0-0
Interceptions - Return Yards	1-9	0-0
PENALTIÉS - YARDS	4-40	8-69
FUMBLES - LOST	2-0	1-1
RED-ZONE EFFICIENCY	1 for 3	1 for 2
GOAL-TO-GO EFFICIENCY	1 for 2	1 for 1
TIME OF POSSESSION	25:28	34:32

RUSHING (Att-Yds-TD): Miami: A. Foster 13-38, R. Tannehill 5-17-1, D. Williams 2-9. Seattle: C. Michael 15-66, T. Rawls 12-32, R. Wilson 4-16, C. Prosise 1-(-2).

PASSING (A-C-Y-TD-I): Miami: R. Tannehill 29-16-186-0-0.

Seattle: R. Wilson 43-27-258-1-1.

RECEIVING (Rec-Yds-TD): Miami: J. Landry 7-59, A. Foster 3-62, L. Carroo 2-14, J. Cameron 2-6, D. Williams 1-29, K. Stills 1-16.

Seattle: D. Baldwin 9-92-1, J. Kearse 5-57, T. Rawls 3-26, T. Lockett 3-17, L. Willson 2-26, C. Michael 2-5, C. Prosise 1-13, P. Richardson 1-11, J. Graham 1-11.

SACKS (Sk-Yds): Miami: N. Suh 1-13, M. Williams 1-5, J. Phillips 0.5-0, J. Jones 0.5-0. Seattle: M. Bennett 1-9, C. Marsh 1-9, F. Clark 1-8, C. Avril 1-8, K. Wright 1-2.

INTERCEPTIONS (Int-Yds): Miami: I. Abdul-Quddus 1-9.

Seattle: None.

FORCED FUMBLES: Miami: None Seattle: C. Marsh 1, A. Rubin 1.

FUMBLE RECOVERIES (No-Yds): Miami: K. Alonso 1-2.

Seattle: None.

### GAME 2

NEW ENGLAND 31, MIAMI 24 SEPT. 18, 2016 GILLETTE STADIUM FOXBOROUGH, MASS.

The Dolphins almost pulled off a remarkable comeback, but came up short at Gillette Stadium. The New England Patriots scored touchdowns on their first three possessions before quarterback Jimmy Garoppolo left the game with an injury, building a 24-0 lead and held on for a 31-24 victory. Tannehill threw two touchdown passes, to wide receiver Kenny Stills and tight end Jordan Cameron, and rookie Kenyan Drake scored his first NFL touchdown on a 7-yard run as the Dolphins outscored New England 21-7 in the second half. The Dolphins also got a 27-yard field goal from Andrew Franks on the last play of the first half. New England almost put the game away by getting four first downs and setting up for a 39-yard field goal attempt, but Stephen Gostkowski was wide right. The Dolphins had one final chance after getting the ball at their own 29-yard line with 1:04 left but no timeouts. The Dolphins got the ball to the New England 29 thanks to a 20-yard completion from Tannehill to DeVante Parker and a 17-yard scramble by Tannehill, but the comeback attempt ended when Duron Harmon recorded an interception in the end zone on fourth-and-5 on a pass intended for Parker. Before leaving the game with a shoulder injury in the second quarter, Garoppolo threw three touchdown passes, two to wide receiver Danny Amendola and one to tight end Martellus Bennett. The Dolphins committed two turnovers in the first half — one interception and a fumble by wide receiver Jarvis Landry — and also had a drive end when center Anthony Steen snapped the ball before Tannehill was ready on a third-and-6. Running back Jay Ajayi, back in the lineup after being inactive in the opener, lost a fumble on the Dolphins' first drive of the second half and New England followed with a 68-yard touchdown drive to make it 31-3. But the Dolphins began their comeback attempt after that, scoring their touchdowns on drives of 75, 88 and 75 yards.

DOLPHINS	0	3	7	14	_	24
PATRIOTS	14	10	7	0	_	31

TEAM	QTR	TIME	PLAY DESCRIPTION	DRIVE INFO	MIA	NE
Patriots	1	10:53	D.Amendola 12 yd. pass from J.Garoppolo (S.Gostkowski kick)	8-75, 4:07	0	7
Patriots	1	6:22	M.Bennett 20 yd. pass from J.Garoppolo (S.Gostkowski kick)	7-75, 3:10	0	14
Patriots	2	13:10	D.Amendola 10 yd. pass from J.Garoppolo (S.Gostkowski kick)	12-76, 6:21	0	21
Patriots	2	2:48	S.Gostkowski 34 yd. Field Goal	9-36, 3:01	0	24
Dolphins	2	0:00	A.Franks 27 yd. Field Goal	9-77, 0:58	3	24
Patriots	3	8:44	L.Blount 9 yd. run (S.Gostkowski kick)	5-68, 2:51	3	31
Dolphins	3	5:45	K.Stills 24 yd. pass from R.Tannehill (A.Franks kick)	7-75, 2:59	10	31
Dolphins	4	14:51	J.Cameron 12 yd. pass from R.Tannehill (A.Franks kick)	5-88, 2:13	17	31
Dolphins	4	6:06	K.Drake 7 yd. run (A.Franks kick)	9-74, 4:43	24	31

### **ATT.** - 66,829

	DOLPHINS	PATRIOTS
FIRST DOWNS	23	29
Rushing	2	11
Passing	19	15
Penalty	2	3
3rd-Down Efficiency	5 for 10	7 for 14
4th-Down Efficiency	0 for 1	0 for 0
TOTAL NET YARDS	457	463
TOTAL NET PLAYS	61	75
Average Gain	7.5	6.2
NET YARDS RUSHING	70	161
Rushes	16	38
Yards per Rush	4.4	4.2
Net Yards Passing	387	302
Completed - Attempted	32-45	24-35
Yards per Pass Play	8.6	8.2
Sacked - Yards Lost	0-0	2-22
Had Intercepted	2	2 22
PUNTS - AVERAGE	4-199-49.8	4-128-32.0
RETURN YARDAGE	15	64
Punts - Return Yards	0-0	3-33
Kickoffs - Return Yards	1-15	1-18
Interceptions - Return Yards	0-0	2-13
PENALTIES - YARDS	5-49	7-65
FUMBLES - LOST	3-47	3-1
RED-ZONE EFFICIENCY	2 for 3	3 for 4
GOAL-TO-GO EFFICIENCY	0 for 1	1 for 1
TIME OF POSSESSION	23:14	36:46
HIVE OF FUSSESSION	23:14	30:40

### INDIVIDUAL STATISTICS

RUSHING (Att-Yds-TD): Miami: R. Tannehill 6-35, J. Ajayi 5-14, K. Drake 2-12, A. Foster 3-9.

New England: L. Blount 29-123-1, J. White 4-19, J. Brissett 4-12, D. Foster 1-7.

PASSING (A-C-Y-TD-I): Miami: R. Tannehill 45-32-387-2-2.

New England: J. Garoppolo 26-18-232-3-0, J. Brissett 9-6-92-0-0.

RECEIVING (Rec-Yds-TD): Miami: J. Landry 10-135, D. Parker 8-106, J. Cameron 5-49-1, J. Ajayi 4-31, K. Stills 2-39-1, K. Drake 2-6, D. Sims 1-21.

New England: J. Edelman 7-76, M. Bennett 5-114-1, C. Hogan, 4-59, D. Amendola 4-48-2, J. White 2-10, M. Mitchell 1-15, D. Foster 1-2.

SACKS (Sk-Yds): Miami: M. Thomas 1-14, J. Jones 1-8.

New England: None.

INTERCEPTIONS: Miami: None.

New England: J. Collins 1-13, D. Harmon 1-0.

FORCED FUMBLES: Miami: B. Maxwell 1, B. McCain 1, M. Thomas 1.

New England: J. Freeny 1, L. Ryan 1.

FUMBLE RECOVERIES (No-Yds): Miami: K. Alonso 1-0.

New England: T. Flowers 1-0, C. Long 1-0.

### GAME 3

MIAMI 30, CLEVELAND 24 (OT) SEPT. 25, 2016 HARD ROCK STADIUM MIAMI GARDENS, FLA.

In a game that featured more than its share of swings and ups and downs, the Dolphins found a way to beat the Cleveland Browns in their home opener. Jay Ajayi scored on an 11-yard touchdown run with 8:26 left in overtime to give the Dolphins a 30-24 victory in the first regular season game at the newly named Hard Rock Stadium. Ajayi's touchdown came right after Ryan Tannehill hit Jarvis Landry with a 32-yard pass

down the left sideline. The Browns won the overtime coin toss and made the unusual decision to kick off, giving the Dolphins the chance to win with a touchdown. Instead, the Dolphins went three-and-out. But after a sack by Ndamukong Suh and an offensive holding penalty, Cleveland had to punt the ball back after getting one first down and Landry's 13-yard punt return set up the Dolphins to start their game-winning drive at the Cleveland 44. Cleveland had a chance to win the game on the final play of the game, but Cody Parkey was wide left on a 46-yard attempt — his third miss of the game. That opportunity was set up by a fumble recovery by Browns linebacker Corey Lemonier, who also sacked Tannehill and forced a fumble on that play. It was a fourth consecutive unsuccessful drive for the offense, which looked to have found its groove in the second half when Tannehill threw touchdown passes to Jarvis Landry and Damien Williams on back-to-back possessions to turn a 13-10 deficit into a 24-13 lead. But Cleveland answered with a touchdown run by Terrelle Pryor, a two-point conversion pass from Cody Kessler to Gary Barnidge and a field goal. Tannehill ended with three touchdown passes; he connected with DeVante Parker in the first half.

CLEVELAND	0	13	0	11	0	24
MIAMI	7	3	7	7	6	30

TEAM	QTR	TIME	PLAY DESCRIPTION	DRIVE INFO	CLE	MIA
Dolphins	1	10:16	D.Parker 26 yd. pass from R.Tannehill (A.Franks kick)	5-61, 2:37	0	7
Browns	2	13:32	C.Parkey 46 yd. Field Goal	10-58, 5:03	3	7
Browns	2	6:47	B.Boddy-Calhoun 27 yd. interception return (C.Parkey kick)		10	7
Dolphins	2	1:57	A.Franks 37 yd. Field Goal	10-56, 4:50	10	10
Browns	2	0:42	C.Parkey 48 yd. Field Goal	8-45, 1:15	13	10
Dolphins	3	5:17	J.Landry 42 yd. pass from R.Tannehill (A.Franks kick)	4-68, 2:10	13	17
Dolphins	4	14:17	D.Williams 10 yd. pass from R.Tannehill (A.Franks kick)	6-64, 3:16	13	24
Browns	4	10:12	T.Pryor 3 yd. run (C.Kessler-G.Barnidge pass)	9-83, 4:05	21	24
Browns	4	3:14	C.Parkey 38 yd. Field Goal	8-74, 3:03	24	24
Dolphins	OT	8:26	J.Ajayi 11 yd. run	3-44, 1:13	24	30

	<b>ATT.</b> – 65,176 <b>BROWNS</b>	DOLPHINS
FIRST DOWNS	21	23
Rushing	8	6
Passing	10	15
Penalty	3	2
3rd-Down Efficiency	4 for 15	2 for 10
4th-Down Efficiency	0 for 0	0 for 0
TOTAL NET YARDS	430	426
TOTAL NET PLAYS	74	65
	5.8	6.6
Average Gain NET YARDS RUSHING	169	115
	32	25
Rushes		
Yards per Rush	5.3	4.6
NET YARDS PASSING	261	311
Completed - Attempted	24-38	25-39
Yards per Pass Play	6.2	7.8
Sacked - Yards Lost	4-18	1-8
Had Intercepted	0	2
PUNTS - AVERAGE	5-223-44.6	6-293-48.8
RETURN YARDAGE	75	40
Punts - Return Yards	1-0	1-13
Kickoffs - Return Yards	3-51	1-27
Interceptions - Return Yards	2-24	0-0
PENALTIES - YARDS	13-91	8-67
FUMBLES - LOST	3-1	1-1
RED ZONE EFFICIENCY	1 for 3	2 for 3
GOAL-TO-GO EFFICIENCY	1 for 2	1 for 1
TIME OF POSSESSION	25:28	34:32

### INDIVIDUAL STATISTICS

RUSHING (Att-Yds-TD): Cleveland: I. Crowell 15-79, D. Johnson 10-69, T. Pryor 4-21-1, A. Hawkins 1-1, C. Kessler 2-(-1).

Miami: K. Drake 9-37, J. Ajayi 7-28-1, I. Pead 5-17, J. Landry 2-16, D. Williams 1-15, R. Tannehill 1-2. **PASSING (A-C-Y-TD-I):** Cleveland: C. Kessler 33-21-244-0-0, T. Pryor 5-3-35-0-0. Miami: R. Tannehill 39-25-319-3-2.

RECEIVING (Rec-Yds-TD): Cleveland: T. Pryor 8-144, G. Barnidge 5-66, D. Johnson 5-12, R. Louis 3-40, A. Hawkins 2-14, M. Johnson 1-3.

Miami: J. Landry 7-120-1, K. Stills 5-76, D. Sims 4-46, D. Parker 3-51-1, D. Williams 3-10-1, K. Drake 2-11, J. Cameron 1-5.

SACKS (Sk-Yds): Cleveland: C. Lemonier 1-8.

Miami: N. Suh 1.5-7.5, C. Wake 1-7, A. Branch 1-3, R. Jones 0.5-0.5.

INTERCEPTIONS (Int-Yds): Cleveland: B. Boddy-Calhoun 1-27-1, J. Taylor 1-(-3).

Miami: None.

FORCED FUMBLES: Cleveland: C. Lemonier 1.

Miami: X. Howard 1, C. Wake 1.

FUMBLE RECOVERIES (No-Yds): Cleveland: C. Lemonier 1-0.

Miami: J. Jones 1-0.

### **GAME 4**

CINCINNATI 22, MIAMI 7 SEPT. 29, 2016 PAUL BROWN STADIUM CINCINNATI, OHIO

The Dolphins faced a tough challenge having to travel to Cincinnati on a short week, and it was made tougher by a rash of injuries that hit the team. A big play gave the Dolphins a lead in the first quarter, but the Bengals took control from there and went on to a 22-7 victory at Paul Brown Stadium. The Dolphins faced the Bengals without starters Arian Foster, Branden Albert and Anthony Steen on offense and Jelani Jenkins and Koa Misi on defense. Cornerback Byron Maxwell, who started the first three games, was active but didn't play. After giving up a field goal on the opening drive, the Dolphins took a 7-3 lead on their second offensive snap when Ryan Tannehill connected with Kenny Stills for a 74-yard touchdown, the team's longest pass play since 2012. But the rest of the game was a struggle for the offense. The Dolphins finished with 222 total yards and were only 2-of-11 in third-down conversions. One positive on offense was the running game, with the Dolphins averaging 4.8 yards on 13 rushing attempts. The defense couldn't contain wide receiver A.J. Green, whose 123 receiving yards in the first half were the most for any NFL player so far this season. Green finished with 10 catches for 173 yards and a 7-yard touchdown that gave Cincinnati a 10-7 lead, a lead the Bengals would never relinquish. One highlight on defense was the ability to stop the run. The Dolphins held Cincinnati to 77 yards on 37 attempts, a meager 2.1 average. Even taking away Andy Dalton's four kneel-downs, Cincinnati still averaged only 2.5 yards per rushing attempt. The rest of the scoring came from Bengals kicker Mike Nugent, who kicked five field goals, including a 43-yard kick late in the second quarter that gave the Bengals a 16-7 lead going into halftime. Cornerback Bobby McCain recorded the only sack of the game for the Dolphins when he came in free on a blitz and dropped Dalton for an 11-yard loss.

MIAMI	7	0	0	0	-	7
CINCINNATI	10	6	3	3	_	22

TEAM	QTR	TIME	PLAY DESCRIPTION	DRIVE INFO	MIA	CIN
Bengals	1	9:51	M.Nugent 42 yd. Field Goal	11-54, 5:09	0	3
Dolphins	1	9:04	K.Stills 74 yd. pass from R.Tannehill (A.Franks kick)	2-81, 0:47	7	3
Bengals	1	3:19	A.Green 7 yd. pass from A.Dalton (M.Nugent kick)	7-90, 3:24	7	10
Bengals	2	4:12	M.Nugent 22 yd. Field Goal	14-80, 8:25	7	13
Bengals	2	1:06	M.Nugent 43 yd. Field Goal	4-2, 1:01	7	16
Bengals	3	6:09	M.Nugent 22 yd. Field Goal	9-85, 4:16	7	19
Bengals	4	13:30	M.Nugent 47 yd. Field Goal	10-45, 5:25	7	22

### **ATT.** – 60,834

	DOLPHINS	BENGALS
FIRST DOWNS	8	19
Rushing	3 5	4
Passing	5	13
Penalty	0	2
3rd-Down Efficiency	2 for 11	3 for 15
4th-Down Efficiency	0 for 1	1 for 1
TOTAL NET YARDS	222	362
TOTAL NET PLAYS	43	69
Average Gain	5.2	5.2
Net Yards Rushing	62	77
Rushes	13	37
Yards per Rush	4.8	2.1
NET YARDS PASSING	160	285
Completed - Attempted	15-25	22-31
Yards per Pass Play	5.3	8.9
Sacked - Yards Lost	5-29	1-11
Had Intercepted	1	0
PUNTS - AVERAGE	7-344-49.1	4-184-46.0
RETURN YARDAGE	63	55
Punts - Return Yards	3-13	3-23
Kickoffs - Return Yards	3-50	1-21
Interceptions - Return Yards	0-0	1-11
PENALTIĖS - YARDS	7-68	6-40
FUMBLES - LOST	1-1	2-0
RED-ZONE EFFICIENCY	0 for 0	1 for 3
GOAL-TO-GO EFFICIENCY	0 for 0	1 for 2
TIME OF POSSESSION	21:58	38:02

RUSHING (Att-Yds-TD): Miami: J. Ajayi 6-33, K. Drake 2-15, D. Williams 2-9, I. Pead 3-5.

Cincinnati: J. Hill 21-71, G. Bernard 10-18, A. Dalton 6-(-12).

PASSING (A-C-Y-TD-I): Miami: R. Tannehill 25-15-189-1-1.

Cincinnati: A. Dalton 31-22-296-1-0.

RECEIVING (Rec-Yds-TD): Miami: J. Landry 7-61, D. Parker 2-20, J. Ajayi 2-13, K. Stills 1-74-1, D. Sims 1-9, D. Williams 1-6, I. Pead 1-6.

Cincinnati: A. Green 10-173-1, C. Uzomah 4-45, B. LaFell 4-44, G. Bernard 3-24, T. Boyd 1-10.

SACKS (Sk-Yds): Miami: B. McCain 1-11.

Cincinnati: C. Dunlap 2-14, G. Atkins 1.5-10.5, W. Clarke 1-0, M. Johnson 0.5-4.5.

INTERCEPTIONS (Int-Yds): Miami: None. Cincinnati: C. Lewis-Harris 1-11. FORCED FUMBLES: Miami: A. Branch 1.

-ORCED FUMBLES: Miami: A. Branch 1. Cincinnati: C. Dunlap 1.

FUMBLE RECOVERIES (No-Yds): Miami: None.

Cincinnati: D. Peko 1-0.

### GAME 5

### TENNESSEE 30, MIAMI 17 OCT. 9, 2016

HARD ROCK STADIUM MIAMI GARDENS, FLA.

The Dolphins got a couple of electrifying plays in their return to Hard Rock Stadium, but it wasn't enough to produce a victory against the Tennessee Titans. Marcus Mariota threw three touchdown passes and ran for another score as the Titans beat the Dolphins 30-17. Mariota's touchdown passes went to former University of Miami star Andre Johnson, tight end Delanie Walker and former Dolphins wide receiver Rishard Matthews. Mariota was sacked four times and knocked out of the game last year when the Dolphins beat the Titans 38-10 in Nashville, but he had the upper hand in this one. The Dolphins got touchdowns on a 74-yard punt return by rookie Jakeem Grant and a 4-yard run by Jay Ajayi. The touchdown was the first of Grant's career and the fourth punt return for a touchdown by a rookie in franchise history. Grant, the sixth-round pick from Texas Tech, used his speed to run around two Tennessee players, then avoided two tacklers down the right sideline before racing into the end zone. The other big play for the Dolphins was a 58-yard reception by running back Damien Williams that set up Ajayi's touchdown. Williams made two defenders miss after catching a swing pass to the left, then sprinted down the left sideline for the longest reception by a Dolphins running back since 2009 when Ricky Williams had a 59-yard gain against the New York Jets. Tannehill was sacked six times and intercepted twice. The Dolphins were 4-for-11 in third-down conversions, and had the ball on offense for only 23:16. While Pro Bowl center Mike Pouncey made his 2016 debut against the Titans, the Dolphins still had to play without their projected starting offensive line. Billy Turner became the third different starting left tackle for the Dolphins this season, as Branden Albert and Laremy Tunsil both were inactive. Turner started at left guard in the previous game against Cincinnati after Tunsil moved over from left guard to replace Albert. The Dolphins also were without starting linebackers Jelani Jenkins and Koa Misi for a second consecutive week, as well as tight end Jordan Cameron, running back Arian Foster and cornerback Xavien Howard.

MIAMI	0	14	3	0	-	17
TENNESSEE	7	14	3	6	_	30

TEAM	QTR	TIME	PLAY DESCRIPTION	DRIVE INFO	TEN	MIA
Titans	1	0:23	M.Mariota 5 yd. run (R.Succop kick)	5-61, 2:49	7	0
Dolphins	2	12:23	J.Grant 74 yd. punt return (A.Franks kick)		7	7
Titans	2	5:30	A.Johnson 5 yd. pass from M.Mariota (R.Succop kick)	12-76, 6:53	14	7
Dolphins	2	2:00	J.Ajayi 4 yd. run (A.Franks kick)	6-79, 3:30	14	14
Titans	2	0:47	D.Walker 20 yd. pass from M.Mariota (R.Succop kick)	6-75, 1:13	21	14
Titans	3	10:33	R.Succop 40 yd. Field Goal	4-2, 1:25	24	14
Dolphins	3	5:10	A.Franks 24 yd. Field Goal	8-69, 5:23	24	17
Titans	4	8:23	R.Matthews 4 yd. pass from M.Mariota (kick blocked)	9-66, 4:54	30	17

### **ATT.** - 64,425

	TITANS	DOLPHINS
FIRST DOWNS	23	8
Rushing	13	3
Passing	8	5
Penalty	2	0
3rd-Down Efficiency	5 for 12	4 for 11
4th-Down Efficiency	0 for 1	0 for 0
TOTAL NET YARDS	398	200
TOTAL NET PLAYS	70	41
Average Gain	5.7	4.9
NET YARDS RUSHING	235	51
Rushes	41	17
Yards per Rush	5.7	3.0
Net Yards Passing	163	149

Completed - Attempted	20-29	12-18
Yards per Pass Play	5.6	6.2
Sacked - Yards Lost	0-0	6-42
Had Intercepted	0	2
PUNTS - AVERAGE	5-175-35.0	6-298-49.7
RETURN YARDAGE	45	133
Punts - Return Yards	4-20	2-86
Kickoffs - Return Yards	1-20	2-47
Interceptions - Return Yards	2-5	0-0
PENALTIĖS - YARDS	5-40	8-83
FUMBLES - LOST	1-0	0-0
RED-ZONE EFFICIENCY	3 for 3	1 for 2
GOAL-TO-GO EFFICIENCY	3 for 3	1 for 1
TIME OF POSSESSION	36:44	23:16

RUSHING (Att-Yds-TD): Tennessee: D. Murray 27-121, M. Mariota 7-60-1, D. Henry 7-54. Miami: J. Ajayi 13-42-1, K. Drake 2-4, D. Williams 1-3, J. Landry 1-2.

PASSING (A-C-Y-TD-I): Tennessee: M. Mariota 29-20-163-3-0.

Miami: R. Tannehill 18-12-191-0-2.

RECEIVING (Rec-Yds-TD): Tennessee: D. Walker 5-66-1, D. Murray 5-16, R. Matthews 4-32-1, T. Sharpe 2-17, A. Johnson 2-13-1, A. Fasano 1-10, K. Wright 1-9.

Miami: J. Landry 3-28, D. Parker 2-70, D. Williams 2-67, K. Drake 2-16, D. Jones 2-4, D. Sims 1-6.

SACKS (Sk-Yds): Tennessee: B. Orakpo 2-19, J. Casey 2-14, D. Morgan 2-9.

Miami: None.

INTERCEPTIONS (Int-Yds): Tennessee: D. Stafford 1-4, J. McCourty 1-1.

Miami: None.

FORCED FUMBLES: Tennessee: None.

Miami: B. Maxwell 1.

FUMBLE RECOVERIES (No-Yds): Tennessee: None.

Miami: None.

### GAME 6

MIAMI 30, PITTSBURGH 15 OCT. 16, 2016

HARD ROCK STADIUM MIAMI GARDENS, FLA.

15

Jay Ajayi put together one of the greatest rushing performances in Dolphins history, and the result was an impressive victory against one of the best teams in the AFC. Ajayi rushed for a career-high 204 yards and two touchdowns, including a game-clinching 62-yard run with 50 seconds left, to lead the Dolphins to a 30-15 victory against the Pittsburgh Steelers at Hard Rock Stadium in the second of four consecutive home games. It was the first 200-yard rushing performance by a Dolphins running back since December 2011 when Reggie Bush did it against the Buffalo Bills. Ryan Tannehill didn't throw a touchdown pass, but had completions of 53 yards to tight end MarQueis Gray and 39 yards to Jarvis Landry. Tannehill also wasn't sacked and played mistake-free football. The defense did its part in the victory, holding quarterback Ben Roethlisberger and wide receiver Antonio Brown in check. Roethlisberger came in having thrown three touchdown passes in each of the previous two weeks, but he was held without one until only 1:02 remained in the fourth quarter. Landry recovered the onside kick after the Steelers cut the Dolphins lead to 23-15 and Ajayi sealed the victory on the next play. Ajayi joined Ricky Williams, Lamar Smith and Bush as Dolphins players with 200-yard rushing performances. The Dolphins intercepted Roethlisberger twice, once by Reshad Jones and the other by fellow safety Isa Abdul-Quddus. The Dolphins opened with its projected starting offensive line — Branden Albert, Laremy Tunsil, Mike Pouncey, Jermon Bushrod and Ja Wuan James — for the first time all season and it clearly made a difference. The Dolphins controlled every aspect of the game and the only reason the score wasn't more lopsided — besides the late Pittsburgh touchdown – was the inability to produce in the red zone as they had to settle for three short field goals by Andrew Franks, who also had a short attempt blocked. The Dolphins also had a touchdown pass from Tannehill to Dominique Jones nullified by an illegal formation penalty.

		MIAMI	3	13	7	7	_	30		
TEAM	QTR	TIME	PLAY DESCRIPTION	ON			DRIVE IN	IFO	PIT	MIA
Dolphins	1	8:34	A.Franks 30 yd. Fi	ield Goal			9-53, 3:39	9	0	3
Steelers	1	5:39	D.Heyward-Bey 60	yd. run (B.Roethli	isberger-L.Bell	pass)	6-75, 2:5	5	8	3
Dolphins	2	8:18	A.Franks 23 yd. Fi	eld Goal	Ü		12-85, 7:0	30	8	6
Dolphins	2	5:23	A.Franks 30 yd. Fi	ield Goal			4-1, 2:43		8	9
Dolphins	2	0:21	D.Williams 1 yd. r	un (A.Franks kid	ck)		9-71, 2:20	5	8	16
Dolphins	3	1:39	J.Ajayi 1 yd. run (A	A.Franks kick)			6-52, 3:3	1	8	23
Steelers	4	1:02	C.Hamilton 23 yd. pa	ass from B.Roethlis	sberger (C.Bos)	well kick)	10-97, 3:	18	15	23
Dolphins	4	0:50	J.Ajayi 62 yd. run	(A.Franks kick)	-		1-62, 0:12	2	15	30

7

**ATT.** - 65,351

**PITTSBURGH** 

	STEELERS	DOLPHINS
FIRST DOWNS	15	24
Rushing	3	12
Passing	11	10
Penalty	1	2
3rd-Down Efficiency	3 for 11	7 for 14
4th-Down Efficiency	0 for 1	0 for 0
TOTAL NET YARDS	297	474
TOTAL NET PLAYS	53	68
Average Gain	5.6	7.0
NET YARĎS RUSHING	128	222
Rushes	16	36
Yards per Rush	8.0	6.2
NET YARDS PASSING	169	252
Completed - Attempted	19-35	24-32
Yards per Pass Play	4.6	7.9
Sacked - Yards Lost	2-20	0-0
Had Intercepted	2	0
PUNTS - AVERAGE	5-180-36.0	2-77-38.5
RETURN YARDAGE	57	50
Punts - Return Yards	0-0	2-26
Kickoffs - Return Yards	3-57	0-0
Interceptions - Return Yards	0-0	2-24
PENALTIES - YARDS	6-65	8-95
FUMBLES - LOST	0-0	0-0
RED-ZONE EFFICIENCY	0 for 0	2 for 6
GOAL-TO-GO EFFICIENCY	0 for 0	2 for 3
TIME OF POSSESSION	23:30	36:30

RUSHING (Att-Yds-TD): Pittsburgh: D. Heyward-Bey 1-60-1, L. Bell 10-53, D. Williams 3-10, A. Brown 1-6, L. Jones 1-(-1).

Miami: J. Ajayi 25-204-2, D. Williams 6-12-1, A. Foster 3-3, R. Tannehill 2-3.

PASSING (A-C-Ý-TD-I): Pittsburgh: B. Roethlisberger 34-19-189-1-2, L. Jones 1-0-0-0. Miami: R. Tannehill 32-24-252-0-0.

RECEIVING (Rec-Yds-TD): Pittsburgh: L. Bell 6-55, A. Brown 4-39, E. Rogers 4-35, C. Hamilton 2-36-1, J. James 2-13, X. Grimble 1-11.

Miami: J. Landry 7-91, D. Parker 5-28, M. Gray 3-81, K. Stills 2-12, A. Foster 2-12, D. Williams 2-5, D. Sims 1-12, D. Jones 1-8, J. Ajayi 1-3.

SACKS (Sk-Yds): Pittsburgh: None.

Miami: A. Branch 1.5-15.5, C. Wake 0.5-4.5. INTERCEPTIONS (Int-Yds): Pittsburgh: None. Miami: R. Jones 1-17, I. Abdul-Quddus 1-7. FORCED FUMBLES: Pittsburgh: None.

Miami: None.

FUMBLE RECOVERIES (No-Yds): Pittsburgh: None.

Miami: None.

### GAME 7

MIAMI 28, BUFFALO 25 OCT. 23, 2016 HARD ROCK STADIUM MIAMI GARDENS, FLA.

Jay Ajayi and the Dolphins did it again. Ajayi had a second consecutive tremendous rushing performance and the Dolphins beat the Buffalo Bills 28-25 at Hard Rock Stadium. A week after rushing for 204 yards against Pittsburgh, Ajayi finished with 214 yards as he joined O.J. Simpson, Earl Campbell and former Dolphins running back Ricky Williams as the only players in NFL history with back-to-back 200-yard games. Ajayi reached the 200-yard mark on a 14-yard run in the fourth quarter that came three plays before Damien Williams scored the go-ahead touchdown on a 12-yard run. Williams scored after breaking two tackles at the 4-yard line, getting some help from two offensive linemen who pushed the pile toward the end zone. The Dolphins added to their lead with 2:24 left when Ryan Tannehill connected with Kenny Stills for a 66-yard touchdown pass on a huge third-and-6 play. Buffalo made the score closer with a touchdown and a two-point conversion with 14 seconds left. Ajayi's effort against Buffalo included a 4-yard touchdown run in the third quarter that cut the Dolphins' deficit to 17-14 after a successful two-point conversion on a pass from Tannehill to Jarvis Landry. The Dolphins handled the league's top-ranked rushing offense, holding Buffalo to 67 yards on 22 carries. LeSean McCoy, who started despite being questionable with a hamstring injury, was held to 11 yards on eight attempts before leaving the game. Tyrod Taylor ran for a touchdown and passed for another for Buffalo, which came in riding a four-game winning streak, the team's longest since the 2008 season.

Buffalo	3	7	7	8	_	25
Miami	3	3	8	14	-	28

TEAM	QTR	TIME	PLAY DESCRIPTION	DRIVE INFO	BUF	MIA
Dolphins	1	7:28	A.Franks 36 yd. Field Goal	15-64, 7:32	0	3
Bills	1	0:49	D.Carpenter 29 yd. Field Goal	6-20, 1:59	3	3
Bills	2	11:47	T.Taylor 10 yd. run (D.Carpenter kick)	7-40, 2:50	10	3
Dolphins	2	3:47	A.Franks 33 yd. Field Goal	12-58, 8:00	10	6
Bills	3	5:51	M.Goodwin 67 yd. pass from T.Taylor (D.Carpenter kick)	1-67, 0:09	17	6
Dolphins	3	0:18	J.Ajayi 4 yd. run (R.Tannehill-J.Landry pass)	10-75, 5:33	17	14
Dolphins	4			7-64, 3:49	17	21
Dolphins	4	2:24	K.Stills 66 yd. pass from R.Tannehill (A.Franks kick)	3-70, 1:03	17	28
Bills	4	0:14	R.Bush 1 yd. run (T.Taylor-R.Bush pass)	13-75, 2:10	25	28

### ATT. - 65,658

BILLS	DOLPHINS
16	26
4	15
9	9
3	2
3 for 13	5 for 12
0 for 0	0 for 0
267	454
54	67
4.9	6.8
	256
22	41
3.0	6.2
200	198
14-28	15-25
6.3	7.6
4-21	1-6
0	0
7-316-45.1	5-175-35.0
93	87
1-30	5-28
3-63	3-59
0-0	0-0
6-45	13-116
0-0	0-0
2 for 3	2 for 4
2 for 2	1 for 1
22:58	37:02
	16 4 9 3 3 3 for 13 0 for 0 267 54 4.9 67 22 3.0 200 14-28 6.3 4-21 0 7-316-45.1 93 1-30 3-63 0-0 6-45 0-0 2 for 3 2 for 2

### INDIVIDUAL STATISTICS

RUSHING (Att-Yds-TD): Buffalo: T. Taylor 7-35-1, M. Gillislee 5-20, L. McCoy 8-11, R. Bush 1-1-1, J. Felton 1-0. Miami: J. Ajayi 28-214-1, R. Tannehill 6-21, D. Williams 4-16-1, A. Foster 3-5.

PASSING (A-C-Y-TD-I): Buffalo: T. Taylor 28-14-221-1-0.

Miami: R. Tannehill 25-15-204-1-0.

RECEIVING (Rec-Yds-TD): Buffalo: M. Goodwin 4-93-1, B. Tate 2-31, C. Clay 2-29, J. Hunter 2-25, W. Powell 2-23, R. Bush 1-13, N. O'Leary 1-7.

Miami: K. Stills 5-100-1, J. Landry 5-78, D. Parker 3-20, A. Foster 1-4, J. Ajayi 1-2.

SACKS (Sk-Yds): Buffalo: L. Alexander 1-6.

Miami: C. Wake 1.5-8, N. Suh 1-6, J. Jones 1-4, A. Branch 0.5-3.

INTERCEPTIONS (Int-Yds): Buffalo: None.

Miami: None.

FORCED FUMBLES: Buffalo: None.

Miami: None.

FUMBLE RECOVERIES (No-Yds): Buffalo: None.

Miami: None.

### **GAME 8**

MIAMI 27, N.Y. JETS 23 NOV. 6, 2016 HARD ROCK STADIUM MIAMI GARDENS, FLA.

Kenyan Drake's holding penalty nullified a touchdown in the second quarter, but he more than made up for it later. The rookie third-round pick returned a kickoff 96 yards for a touchdown with 5:15 left in the fourth quarter to lead the Dolphins to a 27-23 victory against the New York Jets in a thriller at Hard Rock Stadium. The victory gave the Dolphins a 4-4 record as they reached the halfway mark of the season on a three-game winning streak. Drake's touchdown came after the Jets took a 23-20 lead on a touchdown pass from Ryan Fitzpatrick to Jalin Marshall two plays after punter Matt Darr dropped a perfect snap on fourth down. The winning touchdown came on a re-kick after the Jets were penalized for being offside on their original kickoff. After taking the ball at the 4-yard line, Drake found a hole up the middle before shifting to the right and outracing kicker Nick Folk to the end zone. Ndamukong Suh's sack on third down ended the

Jets' offensive possession following Drake's touchdown, and the Dolphins were able to kill off the rest of the clock thanks in part to a pass interference penalty on third down and four runs by Jay Ajayi that gained 44 yards. Drake's penalty for an illegal block in the back in the first half nullified a punt return for a touchdown by fellow rookie Jakeem Grant. After back-to-back 200-yard rushing performances against Pittsburgh and Buffalo, Ajayi didn't have nearly as much open field against the No. 1-ranked rushing defense in the NFL. But Ajayi still managed to rush for 111 yards and had a rushing touchdown for a fourth consecutive game. Tight end Dominique Jones scored his first career touchdown in the second quarter on a 1-yard reception to give the Dolphins a lead that lasted until the Jalen Marshall touchdown.

3

		iviiami	/ / 0 /	_	21	
TEAM	QTR	TIME	PLAY DESCRIPTION	DRIVE INF	O NYJ	MIA
Jets	1	8:26	N.Folk 23 yd. Field Goal	13-70, 6:34	. 3	0
Dolphins	1	4:56	J.Ajayi 20 yd. run (A.Franks kick)	6-75, 3:30	3	7
Jets	1	0:35	M.Forte 31 yd. run (N.Folk kick)	8-75, 4:21	10	7
Dolphins	2	10:16	D.Jones 1 yd. pass from R.Tannehill (A.Franks kick)	11-75, 5:19	10	14
Jets	2	5:20	N.Folk 21 yd. Field Goal	9-75, 4:56	13	14
Dolphins	3	5:08	A.Franks 33 yd. Field Goal	10-56, 4:53	13	17
Dolphins	3	3:22	A.Franks 29 yd. Field Goal	4-3, 1:38	13	20
Jets	4	12:50	N.Folk 28 yd. Field Goal	9-67, 5:32	16	20
Jets	4	5:42	J.Marshall 18 yd. pass from R.Fitzpatrick (N.Folk kic	k) 2-18, 0:10	23	20
Dolphins	4	5:15	K.Drake 96 yd. kickoff return (A.Franks kick)		23	27

### **ATT.** - 65,658

	JETS	DOLPHINS
FIRST DOWNS	18	20
Rushing	3	7
Passing	10	9
Penalty	5	4
3rd-Down Efficiency	3 for 10	5 for 11
4th-Down Efficiency	0 for 0	0 for 1
TOTAL NET YARDS	331	274
TOTAL NET PLAYS	53	62
Average Gain	6.2	4.4
NET YARDS RUSHING	140	137
Rushes	21	32
Yards per Rush	6.7	4.3
NET YARDS PASSING	191	137
Completed - Attempted	18-29	17-29
Yards per Pass Play	6.0	4.6
Sacked - Yards Lost	3-22	1-12
Had Intercepted	2	0
PUNTS - AVERAGE	3-121-40.3	3-120-40.0
RETURN YARDAGE	47	186
Punts - Return Yards	2-10	2-12
Kickoffs - Return Yards	2-37	3-157
Interceptions - Return Yards	0-0	2-17
PENALTIES - YARDS	10-77	8-85
FUMBLES - LOST	3-0	3-0
RED-ZONE EFFICIENCY	1 for 5	1 for 4
GOAL-TO-GO EFFICIENCY	0 for 1	1 for 2
TIME OF POSSESSION	29:38	30:22

### INDIVIDUAL STATISTICS

RUSHING (Att-Yds-TD): N.Y. Jets: M. Forte 12-92-1, R. Fitzpatrick 3-26, B. Powell 6-22.

Miami: J. Ajayi 24-111-1, D. Williams 5-29, M. Darr 1-0, R. Tannehill 2-(-3).

PASSING (A-C-Y-TD-I): N.Y. Jets: R. Fitzpatrick 27-16-194-1-2, B. Petty 2-2-19-0-0.

Miami: R. Tannehill 28-17-149-1-0, J. Landry 1-0-0-0-0.

RECEIVING (Rec-Yds-TD): N.Y. Jets: B. Marshall 5-46, R. Anderson 4-49, B. Powell 4-29, J. Marshall 3-59-1, Q. Enunwa 1-25, M. Forte 1-5.

Miami: D. Jones 3-42-1, J. Landry 3-33, J. Ajayi 3-19, D. Williams 2-20, M. Gray 2-10, D. Parker 2-8, K. Stills 1-11, K. Drake 1-6.

SACKS (Sk-Yds): N.Y. Jets: L. Mauldin 0.5-6, J. Martin 0.5-6.

Miami: C. Wake 2-14, N. Suh 1-8.

N.Y. Jets

INTERCEPTIONS (Int-Yds): N.Y. Jets: None.

Miami: J. Phillips 1-17, B. McCain 1-0.

FORCED FUMBLES: N.Y. Jets: S. McLendon 1, C. Spiller 1.

Miami: C. Wake 2

FUMBLE RECOVERIES (No-Yds): N.Y. Jets: None.

Miami: None.

23

Miami

31

Linebacker Kiko Alonso came up with the biggest of a series of big defensive plays in the fourth quarter to keep the Dolphins rolling. Alonso returned an interception 60 yards for a touchdown with 1:01 left to give the Dolphins a 31-24 victory at Qualcomm Stadium. The interception came after the Chargers drove to the Miami 42-yard line and appeared in position to set themselves up for a potential game-winning field goal. The touchdown came shortly after Dolphins kicker Andrew Franks made a 27-yard field goal to tie the game at 24. Tony Lippett also had two interceptions in the fourth quarter and Byron Maxwell added another one. Lippett's first pick came in the back of the end zone on a second-and-goal from the Miami 2yard line. Damien Williams and Kenny Stills, who both are from the San Diego area, combined for the other three Dolphins touchdowns as Miami extended its winning streak to four games. Williams scored on a 2yard run and an 18-yard reception, and Stills was on the receiving end of a 39-yard pass from Ryan Tannehill as the Dolphins rallied from a 10-0 deficit in a game that featured five lead changes in the second half. The Dolphins fell behind 24-21 after a Philip Rivers touchdown pass to Tyrell Williams for 56 yards, but they answered with a 75-yard drive that featured a 56-yard completion from Tannehill to DeVante Parker. Cameron Wake had another two sacks, giving him six in the past four games. Jay Ajayi came up short in his quest for a fourth consecutive 100-yard rushing performance but did have some success in the second half. He was held to 16 yards on 11 attempts in the first half before busting loose for runs of 40 and 21 yards in the third quarter.

	IVIIaiiii		0	,	17	10	_	J 1		
	San Die	go	0	10	7	7	_	24		
TEAM QT	R TIME	PLAY DESCRIP					DRIVE IN	FO N	ΛIA	SD
Chargers 2	14:51	J.Lambo 45 yd.	. Field	Goal			7-46, 3:03		0	3
Chargers 2	7:37	A.Gates 11 yd.	pass fr	om P.Rivers	(J.Lambo	kick)	9-80, 4:53		0	10
Dolphins 2	2:50	K.Stills 39 yd. p	ass fro	m R.Tannel	nill (A.Frank	s kick)	9-74, 4:47		7	10
Dolphins 3	12:29	D.Williams 2 yo	l. run (	A.Franks kic	k)		5-75, 2:31		14	10
Chargers 3	5:36	H.Henry 7 yd. p	bass fro	m P.Rivers	(J.Lambo ki	ick)	12-75, 6:5	3	14	17
Dolphins 3	1:43	D.Williams 18 vo	d. pass	from R.Tann	ehill (A.Fran	ks kick)	8-75, 3:53		21	17
Chargers 4	4:04	Ty.Williams 51	vd. pas	ss from P.Riv	vers (J.Laml	bo kick)	4-58, 1:02		21	24
Dolphins 4	2:57	A.Franks 27 yd.	Field	Goal			5-66, 1:07		24	24
Dolphins 4	1:01	K.Alonso 60 yd			rn (A.Franks	s kick)		;	31	24

10

### **ATT.** - 55,107

	DOLPHINS	CHARGERS
FIRST DOWNS	17	29
Rushing	5	3
Passing	11	19
Penalty	1	
3rd-Down Efficiency	4 for 10	6 for 11
4th-Down Efficiency	0 for 0	0 for 0
TOTAL NET YARDS	337	379
Total Net Plays	50	71
Average Gain	6.7	5.3
NET YARDS RUSHING	106	70
Rushes	25	24
Yards per Rush	4.2	2.9
NET YARDS PASSING	231	309
Completed - Attempted	17-24	23-44
Yards per Pass Play	9.2	6.6
Sacked - Yards Lost	1-9	3-17
Had Intercepted	0	4
PUNTS - AVERAGE	5-258-51.6	4-199-49.8
RETURN YARDAGE	144	66
Punts - Return Yards	3-3	3-45
Kickoffs - Return Yards	2-54	1-21
Interceptions - Return Yards	4-87	0-0
PENALTIĖS - YARDS	11-81	4-29
FUMBLES - LOST	3-1	0-0
RED-ZONE EFFICIENCY	2 for 3	2 for 3
GOAL-TO-GO EFFICIENCY	1 for 2	1 for 2
TIME OF POSSESSION	27:01	32:59

### INDIVIDUAL STATISTICS

RUSHING (Att-Yds-TD): Miami: J. Ajayi 19-79, R. Tannehill 3-16, K. Drake 1-9, D. Williams 2-2-1.

San Diego: M. Gordon 24-70.

PASSING (A-C-Y-TD-I): Miami: R. Tannehill 24-17-240-2-0.

San Diego: P. Rivers 44-23-326-3-4.

RECEIVING (Rec-Yds-TD): Miami: J. Landry 6-53, D. Parker 5-103, K. Stills 2-47-1, M. Gray 2-18, D. Williams 1-18-1, J. Ajayi 1-1

San Diego: Ty. Williams 5-125-1, M. Gordon 5-62, D. Inman 5-43, A. Gates 4-63-1, H. Henry 2-11-1, S. McGrath 1-12, G. Whalen 1-10.

SACKS (Sk-Yds): Miami: C. Wake 1.5-7, M. Williams 0.5-4, N. Suh 0.5-3, A. Branch 0.5-3. San Diego: M. Ingram 1-9.

INTERCEPTIONS (Int-Yds): Miami: T. Lippett 2-0, K. Alonso 1-60-1, B. Maxwell 1-27.

San Diego: None.

FORCED FUMBLES: Miami: None.

San Diego: M. Ingram 1.

FUMBLE RECOVERIES (No-Yds): Miami: None.

San Diego: D. Stuckey 1-0.

### GAME 10

### MIAMI 14, LOS ANGELES 10 NOV. 20, 2016

LOS ANGELES MEMORIAL COLISEUM LOS ANGELES, CALIF.

On a rainy and overcast day at the Los Angeles Memorial Coliseum, the Dolphins overcame adversity and pulled off a remarkable late comeback to extend their winning streak to five games. DeVante Parker scored the game-winning touchdown on a 9-yard pass from Ryan Tannehill with 36 seconds left in regulation as the Dolphins beat the Los Angeles Rams 14-10 to move their record to 6-4 on the season. The Dolphins trailed 10-0 with 4:02 left in the fourth quarter before Tannehill threw a 10-yard pass to Jarvis Landry. Landry was met by a couple of Rams defenders at the 3-yard line, but tackle Ja'Wuan James led a group of Dolphins players who pushed the pile into the end zone. The Miami defense then forced a three-and-out and got the ball back at its 25-yard line with 2:11 left with a chance to tie or win the game. The Dolphins got 30 yards on the very first play when Tannehill connected with Kenny Stills for a 15-yard pass and a roughing-thepasser penalty was tacked on to move the ball to the Rams 45. A completion to DeVante Parker moved the ball to the 35-yard line. The next three plays gained 9, 9 and 8 yards before Tannehill threw a strike to Parker in the corner of the end zone to complete the seven-play, 75-yard game-winning drive. The game ended with the Dolphins batting away a Rams Hail Mary from the Dolphins 47-yard line on the last play. Todd Gurley scored the only touchdown for the Rams. The Dolphins started the game without three-time Pro Bowl center Mike Pouncey and two-time Pro Bowl left tackle Branden Albert, which put new starters at three different spots along the offensive line. First-year player Anthony Steen made his fourth start of the season at center, veteran Kraig Urbik started at left guard and rookie first-round pick Laremy Tunsil started the game at left tackle in place of Albert. But Tunsil left in the second quarter because of a shoulder injury and did not return. Tannehill came in with a chance to tie his own franchise record with five consecutive games without getting intercepted, but his streak ended in the third quarter when Rams cornerback Maurice Alexander picked him off in the end zone. The interception came on the very next play after Dolphins linebacker Kiko Alonso forced a fumble by tight end Lance Kendricks and recovered the loose ball at the Rams 37-yard line.

Miami	0	0	0	14	_	14
Los Angeles	7	0	3	0	-	10

TEAM	QTR	TIME	PLAY DESCRIPTION	DRIVE INFO	MIA	LA
Rams	1	9:47	T.Gurley 24 yd. run (G.Zuerlein kick)	4-68, 1:55	0	7
Rams	3		G.Zuerlein 46 yd. Field Goal	10-49, 6:05	0	10
Dolphir	ns 4	4:02	J.Landry 10 yd. pass from R.Tannehill (A.Franks kick)	8-77, 2:38	7	10
Dolphir	ns 4		D.Parker 9 yd. pass from R.Tannehill (A.Franks kick)		14	10

### ATT. - 83,483

	DOLPHINS	RAMS
FIRST DOWNS	17	12
Rushing	5	3
Passing	10	6
Penalty	2	3
3rd-Down Efficiency	1 for 11	2 for 13
4th-Down Efficiency	0 for 0	1 for 1
TOTAL NET YARDS	240	227
Total Net Plays	57	60
Average Gain	4.2	3.8
NET YARDS RUSHING	98	102
Rushes	19	28
Yards per Rush	5.2	3.6
NET YARDS PASSING	142	125
Completed - Attempted	24-34	17-31
Yards per Pass Play	3.7	3.9
Sacked - Yards Lost	4-30	1-9
Had Intercepted	1	0
PUNTS - AVERAGE	10-453-45.3	8-364-45.5
RETURN YARDAGE	19	113
Punts - Return Yards	1-1	5-27

Kickoffs - Return Yards	1-18	2-86
Interceptions - Return Yards	0-0	1-0
PENALTIĖS - YARDS	8-82	8-70
FUMBLES - LOST	0-0	1-1
RED-ZONE EFFICIENCY	2 for 2	0 for 0
GOAL-TO-GO EFFICIENCY	0 for 0	0 for 0
TIME OF POSSESSION	28:41	31:19

RUSHING (Att-Yds-TD): Miami: J. Ajayi 16-77, R. Tannehill 2-19, K. Drake 1-2. Los Angeles: T. Gurley 20-76-1, J. Goff 4-11, T. Austin 2-8, B. Cunningham 2-7.

PASSING (A-C-Y-TD-I): Miami: R. Tannehill 34-24-172-2-1.

Los Angeles: J. Goff 31-17-134-0-0.

RECEIVING (Rec-Yds-TD): Miami: D. Parker 8-79-1, J. Landry 5-28-1, K. Stills 4-33, D. Sims 3-20, J. Ajayi 3-7, M. Gray 1-5.

Los Angeles: K. Britt 5-43, L. Kendricks 4-38, B. Quick 3-21, T. Higbee 2-4, T. Austin 1-21, P. Cooper 1-10, B. Cunningham 1-(-3). SACKS (Sk-Yds): Miami: C. Wake 1-9.

Los Angeles: D. Easley 2-13, R. Quinn 1-10, L. Joyner 1-7.

INTERCEPTIONS (Int-Yds): Miami: None.

Los Angeles: M. Alexander 1-0.

FORCED FUMBLES: Miami: K. Alonso 1.

Los Angeles: None.

FUMBLE RECOVERIES (No-Yds): Miami: K. Alonso 1-0.

Los Angeles: None.

### **GAME 11**

### MIAMI 31, SAN FRANCISCO 24 NOV. 27, 2016

HARD ROCK STADIUM MIAMI GARDENS, FLA.

24

The Dolphins weren't able to run over the 32nd-ranked rushing defense in the NFL, but it still didn't stop them from extending their winning streak. Ryan Tannehill threw three touchdown passes, including the first touchdown of rookie Leonte Carroo's career, and the Dolphins defeated the San Francisco 49ers 31-24 at Hard Rock Stadium. Tight end Dion Sims and wide receiver Kenny Stills also had touchdown catches for the Dolphins, and Jay Ajayi scored on a 2-yard run. It was the 10th career game with at least three touchdown passes for Tannehill, who also added 32 rushing yards. Colin Kaepernick threw three touchdown passes for San Francisco, hitting running back Carlos Hyde, tight end Garrett Celek and wide receiver Torrey Smith. The 49ers, who haven't won since beating the Los Angeles Rams 28-0 on opening weekend, kept fighting even after the Dolphins seemingly had pulled away with the touchdown passes to Stills and Carroo that made the score 31-14. San Francisco had a touchdown and a field goal on its next two drives, and the Dolphins didn't clinch the victory until Kaepernick was tackled at the Dolphins 2-yard line on a scramble from the 6-yard line on the final play, after he threw incomplete in the end zone on the previous play. Linebacker Kiko Alonso was the defensive star for the Dolphins with a fumble recovery and an interception. His fumble recovery in the second quarter was among the biggest plays of the game as it stopped a 49ers scoring threat when the game was tied at 7. Cornerback Byron Maxwell forced the fumble by tight end Garrett Celek and Alonso recovered at the Dolphins 16-yard line. It was Alonso's fourth fumble recovery of the season, making him the NFL leader in that category. It also was his third consecutive game with a takeaway, after an interception at San Diego and a fumble recovery at Los Angeles.

		Miami	0 14 10 7	_ 3	31	
TEAM	QTR	TIME	PLAY DESCRIPTION	DRIVE INFO	SF	MIA
49ers	1	9:46	C.Hyde 11 yd. pass from C.Kaepernick (P.Dawson kick	:) 8-62, 3:30	7	0
Dolphins	2	12:22	J.Ajayi 2 yd. run (A.Franks kick)	11-91, 5:28	7	7
Dolphins	2	2:17	D.Sims 16 yd. pass from R.Tannehill (A.Franks kick)	11-84, 6:50	7	14
Dolphins	3	12:31	A.Franks 24 yd. Field Goal	5-20, 2:18	7	17
49ers	3	7:34	G.Celek 4 yd. pass from C.Kaepernick (P.Dawson kick)	9-91, 4:57	14	17
Dolphins	3	1:33	K.Stills 43 yd. pass from R.Tannehill (A.Franks kick)	5-60, 1:50	14	24
Dolphins	4	11:31	L.Carroo 15 yd. pass from R.Tannehill (A.Franks kick)	6-67, 3:23	14	31
49ers	4	7:42	T.Smith 1 yd. pass from C.Kaepernick (P.Dawson kick)	8-75, 3:49	21	31
49ers	4	2:15	P.Dawson 36 yd. Field Goal	14-62, 3:36	24	31

0

10

### ATT. - 65,856

	49ERS	DOLPHINS
FIRST DOWNS	25	19
Rushing	9	6
Passing	15	12
Penalty	1	1
3rd-Down Efficiency	7 for 14	6 for 12
4th-Down Efficiency	2 for 2	0 for 0

San Francisco

TOTAL NET YARDS	475	358
Total Net Plays	73	58
Average Gain	6.5	6.2
NET YARDS RUSHING	193	95
Rushes	25	26
Yards per Rush	7.7	3.7
NET YARDS PASSING	282	263
Completed - Attempted	29-46	20-30
Yards per Pass Play	5.9	8.2
Sacked - Yards Lost	2-14	2-22
Had Intercepted	1	0
PUNTS - AVERAGE	4-189-47.3	5-209-41.8
RETURN YARDAGE	52	150
Punts - Return Yards	1-2	3-6
Kickoffs - Return Yards	3-50	5-134
Interceptions - Return Yards	0-0	1-10
PENALTIES - YARDS	7-65	4-42
FUMBLES - LOST	1-1	2-0
RED-ZONE EFFICIENCY	3 for 5	3 for 4
GOAL-TO-GO EFFICIENCY	1 for 2	1 for 1
TIME OF POSSESSION	29:28	30:32

RUSHING (Att-Yds): San Francisco: C. Kaepernick 10-113, C. Hyde 13-65, D. Harris 2-15. Miami: J. Ajayi 18-45-1, R. Tannehill 6-34, K. Drake 1-9, D. Williams 1-7.

PASSING (A-C-Y-TD-I): San Francisco: C. Kaepernick 46-29-296-3-1.

Miami: R. Tannehill 30-20-285-3-0.

RECEIVING (Rec-Yds): San Francisco: S. Draughn 6-49, C. Hyde 5-30-1, V. McDonald 4-60, R. Streater 4-46, T. Smith 3-24-1, C. Harper 2-32, J. Kerley 2-24, G. Celek 2-19-1, Q. Patton 1-12. Miami: D. Sims 4-53-1, J. Landry 4-47, K. Stills 3-72-1, D. Parker 3-64, M. Gray 2-12, D. Williams 2-11,

L. Carroo 1-15, J. Ajayi 1-11.

SACKS (Sk-Yds): San Francisco: R. Blair 1-9, N. Bellore 0.5-6.5, A. Brooks 0.5-6.5.

Miami: C. Wake 1-9, A. Branch 1-5.

INTERCEPTIONS (Int-Yds): San Francisco: None.

Miami: K. Alonso 1-10. FORCED FUMBLES: San Francisco: None.

Miami: B. Maxwell 1.

FUMBLE RECOVERIES (No-Yds): San Francisco: None.

Miami: K. Alonso 1-0.

### **GAME 12**

BALTIMORE 38, MIAMI 6 DEC. 4, 2016

Miami

**M&T BANK STADIUM** BALTIMORE, MD.

The Dolphins winning streak ended on a disappointing afternoon in Baltimore. Quarterback Joe Flacco threw four touchdown passes, including three in the first half, and the Ravens handed the Dolphins a 38-6 loss at M&T Bank Stadium, Miami's first loss since Oct. 9. The Dolphins' six-game winning streak was their longest since the 2005 season. DeVante Parker, who didn't practice all week because of a back injury, scored the Dolphins' only touchdown on an 8-yard pass from Ryan Tannehill on the third play of the fourth quarter. The Dolphins unfortunately trailed 24-0 at that time and the score remained 24-6 after Jarvis Landry was tackled short of the goal line after catching Tannehill's pass on the two-point conversion attempt. Five plays later, Flacco threw a 53-yard touchdown pass to Breshad Perriman to make it 31-6. Running back Terrence West, who caught one of Flacco's touchdown passes, scored on a 15-yard run with 5:55 left in the fourth quarter. Tight end Dennis Pitta caught two of Flacco's touchdown passes in the first half, his first two touchdown receptions since late in the 2013 season. The highlights on a rough day for the defense were two turnovers, and cornerback Byron Maxwell was involved in both. He picked off Flacco in the second quarter and forced a Pitta fumble that was recovered by safety Michael Thomas. Thomas returned the fumble to the Baltimore 8-yard line, and Tannehill connected with Parker for the touchdown on first-and-goal on the next play. Along with Parker, offensive linemen Branden Albert and Laremy Tunsil both returned after being sidelined by injuries. The Ravens had 303 yards of offense in the first half, converted 4 of 6 third downs and were 2-for-2 on fourth down. Flacco was 27-for-34 for 258 yards and three touchdowns in the first half.

		Baltimo	re 1	4 10	0	14		38		
<b>TEAM</b> Ravens	QTR 1		PLAY DESCRIPT T.West 3 vd. pa		o (J.Tucker kid	:k)	<b>DRIVE IN</b> 8-79, 4:03		MIA O	<b>BAL</b> 7
Ravens	1		D.Pitta 13 yd. pa				8-63, 3:3		Ō	14
Ravens	2	2:10	D.Pitta 9 yd. pas	ss from J.Flaco	o (J.Tucker kic	:k)	18-88, 8:	57	0	21
Ravens	2	0:00	J.Tucker 55 yd.	Field Goal			7-48, 0:59	9	0	24
Dolphins	4	14:42	D.Parker 8 yd. p	ass from R.Tar	nnehill (pass fa	iled)	1-8, 0:05		6	24
Ravens	4	12:49	B.Perriman 53 y			er kick)	4-75, 1:5		6	31
Ravens	4	5:55	T.West 9 yd. rur	n (J.Tucker kick	<b>:</b> )		4-41, 1:2	6	6	38

	DOLPHINS	RAVENS
FIRST DOWNS	16	28
Rushing	3	8
Passing	11	20
Penalty	2	0
3rd-Down Efficiency	4 for 13	5 for 11
4th-Down Efficiency	0 for 0	2 for 2
TOTAL NET YARDS	277	496
Total Net Plays	58	70
Average Gain	4.8	7.1
NET YARDS RUSHING	62	110
Rushes	16	20
Yards per Rush	3.9	5.5
NET YARDS PASSING	215	386
Completed - Attempted	29-40	37-50
Yards per Pass Play	5.1	7.7
Sacked - Yards Lost	2-11	0-0
Had Intercepted	3	1
PUNTS - AVERAGE	6-222-37.0	3-93-31.0
RETURN YARDAGE	20	73
Punts - Return Yards	0-0	3-3
Kickoffs - Return Yards	1-18	1-17
Interceptions - Return Yards	_1-2	3-53
PENALTIĖS - YARDS	7-57	7-68
FUMBLES - LOST	2-0	1-1
RED-ZONE EFFICIENCY	1 for 2	4 for 4
GOAL-TO-GO EFFICIENCY	1 for 1	2 for 2
TIME OF POSSESSION	30:46	29:14

RUSHING (Att-Yds-TD): Miami: J. Ajayi 12-61, K. Drake 1-1, D. Williams 1-1, R. Tannehill 1-0, J. Landry 1-(-1). Baltimore: K. Dixon 6-56, T. West 10-50-1, C. Moore 1-7, R. Mallett 3-(-3).

PASSING (A-C-Y-TD-I): Miami: R. Tannehill 40-29-226-1-3.

Baltimore: J. Flacco 47-36-381-4-1, R. Mallett 3-1-5-0-0.

RECEIVING (Rec-Yds-TD): Miami: J. Landry 11-87, J. Ajayi 6-26, D. Sims 3-39, D. Parker 3-34-1, K. Stills 2-21, D. Williams 2-8, D. Jones 1-7, K. Drake 1-4.

Baltimore: D. Pitta 9-90-2, M. Wallace 6-59, S. Smith 6-53, K. Dixon 4-21, K. Aiken 3-41, T. West 3-18-1, B. Perriman 2-59-1, N. Boyle 2-24, D. Waller 1-15, K. Juszczyk 1-6.

SACKS (Sk-Yds): Miami: None

Baltimore: M. Judon 1-9, B. Urban 1-2.

INTERCEPTIONS (Int-Yds): Miami: B. Maxwell 1-2.

Baltimore: E. Weddle 1-53, L. Webb 1-0, J. Powers 1-0.

FORCED FUMBLES: Miami: B. Maxwell 1.

Baltimore: None.

FUMBLE RECOVERIES (No-Yds): Miami: N. Hewitt 1-0.

Baltimore: None

### GAME 13

MIAMI 26, ARIZONA 23 DEC. 11, 2016 HARD ROCK STADIUM MIAMI GARDENS, FLA.

The Dolphins bounced back against the Arizona Cardinals in a game that featured a lot of rain, a lot of turnovers, an injury to starting quarterback Ryan Tannehill and a crazy finish. Andrew Franks kicked a 21-yard field goal on the last play of regulation to give the Dolphins a 26-23 victory at Hard Rock Stadium. The Dolphins improved to 8-5 with their seventh victory in eight games. Tannehill threw three touchdown passes — of 28 yards to wide receiver Kenny Stills, 7 yards to tight end Dion Sims and 3 yards to running back Damien Williams — before leaving the game late in the third quarter. The Dolphins led 21-9 when Tannehill was injured, but Arizona came back with two touchdown passes from Carson Palmer and a two-point conversion, mixed in with a Dolphins return for two points on a blocked extra point return. The Dolphins drove 44 yards to set up Franks' game-winning kick after Jarvis Landry had a 20-yard punt return. The big play in the drive, which began at the Arizona 47-yard line, was a 29-yard completion from Matt Moore to Kenny Stills to the 1. The Dolphins tied a franchise record with three takeaways in the first quarter, which came on interceptions by linebacker Mike Hull and safety Bacarri Rambo and a fumble recovery by linebacker Spencer Paysinger. Defensive end Terrence Fede added a fumble recovery in the second quarter. The Dolphins also got their first points off a conversion attempt when Walt Aikens returned a blocked PAT after Jordan Phillips blocked the kick. Cameron Wake, who had 4.5 sacks the last time the Dolphins faced Arizona, had a sack and a forced fumble in the first half. Hull, making his first NFL start in place of the injured Kiko Alonso, ended Arizona's first drive when Carson Palmer's pass went off the hands of wide receiver Larry Fitzgerald and Hull secured the interception.

Arizona	6	3	0	14	_	23
Miami	7	7	7	5	_	26

TEAM	QTR	TIME	PLAY DESCRIPTION	DRIVE INFO	ARI	MIA
Dolphins	1	9:27	K.Stills 28 yd. pass from R.Tannehill (A.Franks kick)	4-52, 2:09	0	7
Cardinals	1	8:00	J.Nelson 56 yd. run (kick failed, wl)	3-75, 1:27	6	7
Dolphins	2	11:41	D.Sims 7 yd. pass from R.Tannehill (A.Franks kick)	5-43, 2:55	6	14
Cardinals	2	1:18	C.Catanzaro 56 yd. Field Goal	4-0, 0:21	9	14
Dolphins	3	11:17	D.Williams 3 yd. pass from R.Tannehill (A.Franks kick)	6-77, 3:43	9	21
Cardinals	4	7:05	B.Golden 9 yd. pass from C.Palmer	12-99, 6:43	15	21
Dolphins	4	7:05	W.Aikens defensive two point conversion		15	23
Cardinals	4	3:01	J.Nelson 8 yd. pass from C.Palmer (C.Palmer-D.Johnson pass)	7-50, 2:13	23	23
Dolphins	4	0:00	A.Franks 21 yd. Field Goal	6-44, 1:29	23	26

### **ATT.** - 65,750

	CARDINALS	DOLPHINS
FIRST DOWNS	21	15
Rushing	6	3
Passing	10	11
Penalty	5	1
3rd-Down Efficiency	4 for 13	4 for 13
4th-Down Efficiency	0 for 0	0 for 0
TOTAL NET YARDS	300	314
Total Net Plays	63	57
Average Gain	4.8	5.5
NET YARDS RUSHING	175	83
Rushes	27	31
Yards per Rush	6.5	2.7
NET YARDS PASSING	125	231
Completed - Attempted	18-33	18-25
Yards per Pass Play	3.5	8.9
Sacked - Yards Lost	3-20	1-11
Had Intercepted	2	1
PUNTS - AVERAGE	5-236-47.2	8-346-43.3
RETURN YARDAGE	35	121
Punts - Return Yards	3-12	4-52
Kickoffs - Return Yards	1-23	2-44
Interceptions - Return Yards	1-0	2-25
PENALTIĖS - YARDS	7-54	14-118
FUMBLES - LOST	4-2	5-2
RED-ZONE EFFICIENCY	2 for 3	2 for 4
GOAL-TO-GO EFFICIENCY	1 for 1	1 for 3
TIME OF POSSESSION	29:56	30:04

### INDIVIDUAL STATISTICS

RUSHING (Att-Yds-TD): Arizona: D. Johnson 20-80, J. Nelson 1-56-1, K. Williams 3-34, C. Palmer 3-5. Miami: J. Ajayi 20-48, R. Tannehill 5-20, K. Drake 1-8, D. Williams 5-7.

PASSING (A-C-Y-TD-I): Arizona: C. Palmer 33-18-145-2-2.

Miami: R. Tannehill 20-15-195-3-1, M. Moore 5-3-47-0-0.

RECEIVING (Rec-Yds-TD): Arizona: J. Gresham 5-45, D. Johnson 5-41, L. Fitzgerald 3-12, M. Floyd 2-18, D. Fells 1-12, B. Golden 1-9-1, J. Nelson 1-8-1.

Miami: K. Stills 6-97-1, J. Landry 4-103, D. Parker 2-14, D. Sims 2-9-1, D. Williams 2-1-1, J. Ajayi 1-15, K. Drake 1-3.

SACKS (Sk-Yds): Arizona: TEAM 1-11.

Miami: C. Wake 1-9, A. Branch 1-5, TEAM 1-6.

INTERCEPTIONS (Int-Yds): Arizona: M. Cooper 1-0.

Miami: B. Rambo 1-17, M. Hull 1-8.

FORCED FUMBLES: Arizona: C. Campbell 1.
Miami: A. Branch 1, C. Wake 1.
FUMBLE RECOVERIES (No-Yds): Arizona: R. Gunter 1-0, A. Okafor 1-0.

Miami: T. Fede 1-0, S. Paysinger 1-0.

### GAME 14

MIAMI 34, N.Y. JETS 13 DEC. 17, 2016

METLIFE STADIUM EAST RUTHERFORD, N.J.

Quarterback Matt Moore's first start in almost five years was one to remember. Moore, starting for the first time since the 2011 season finale because of Ryan Tannehill's knee injury, threw a career-high four touchdown passes to lead the Dolphins to a 34-13 victory against the New York Jets at MetLife Stadium. The victory, the Dolphins' eighth in their past nine games, moved their record to 9-5 and in temporary possession of the second wild-card position for the AFC playoffs. The victory clinched the Dolphins' first winning record since 2008 when they won the AFC East title with an 11-5 record. The Dolphins led 13-10 at halftime, thanks to Moore's first two touchdown passes, before they put the game away with three touchdowns in a span of 4:04 on the third quarter. The first touchdown came when Walt Aikens blocked a Jets punt and returned the loose ball 11 yards. It was the second consecutive week reaching the end zone for Aikens, who returned a blocked PAT for two points against the Arizona Cardinals. Dion Sims caught two 1-yard TD passes from Moore, becoming the first Dolphins tight end with two touchdown receptions in a game since 2013. The other TD passes went to Kenny Stills for 52 yards in the second quarter and to Jarvis Landry for 66 yards in the third quarter. Moore became the fifth quarterback in Dolphins history to throw four or more touchdown passes in a game, as he joined John Stofa, Bob Griese, Dan Marino and Tannehill. The running game didn't produce big numbers, but Jay Ajayi went over the 1,000-yard mark for the season by rushing for 51 yards on 19 carries. Landry went over the 1,000-yard receiving mark in the game, giving the Dolphins a 1,000-yard rusher and receiver in the same season for the second time in franchise history (it also happened in 2011 with Reggie Bush and Brandon Marshall). The defense contributed to the victory with four takeaways, including the first career interception by defensive end Cameron Wake. Wake also forced a fumble with a sack and the loose ball was recovered by defensive tackle Ndamukong Suh. Cornerback Tony Lippett had two interceptions in the second half, including one on the final play of the game.

Miami	0	13	21	0	_	34
N.Y. Jets	7	3	0	3	-	13

TEAM	QTR	TIME	PLAY DESCRIPTION	DRIVE INFO	MIA	NYJ
Jets	1	11:32	R.Anderson 40 yd. pass from B.Petty (N.Folk kick)	7-75, 3:28	0	7
Dolphins	2	10:57	D.Sims 1 yd. pass from M.Moore (kick failed, hlu)	8-52, 4:23	6	7
Dolphins	2	1:58	K.Stills 52 yd. pass from M.Moore (A.Franks kick)	3-53, 1:51	13	7
Jets	2	0:18	N.Folk 48 yd. Field Goal	11-48, 1:40	13	10
Dolphins	3	10:30	W.Aikens 11 yd. return of blocked punt (A.Franks kid	ck)	20	10
Dolphins	3	7:43	D.Sims 1 yd. pass from M.Moore (A.Franks kick)	5-60, 2:40	27	10
Dolphins	3	6:26	J.Landry 66 yd. pass from M.Moore (A.Franks kick)	1-66, 0:10	34	10
Jets	4	5:43	N.Folk 36 yd. Field Goal	9-37, 4:08	34	13

### **ATT.** - 78,160

	DOLPHINS	JETS
FIRST DOWNS	13	20
Rushing	2	8
Passing	10	10
Penalty	1	2
3rd-Down Efficiency	5 for 12	5 for 15
4th-Down Efficiency	0 for 0	0 for 3
TOTAL NET YARDS	303	360
Total Net Plays	46	72
Average Gain	6.6	5.0
NET YARDS RUSHING	67	116
Rushes	27	23
Yards per Rush	2.5	5.0
NET YARDS PASSING	236	244
Completed - Attempted	12-18	25-46
Yards per Pass Play	12.4	5.0
Sacked - Yards Lost	1-0	3-22
Had Intercepted	1	3
PUNTS - AVERAGE	6-257-42.8	4-119-29.8
RETURN YARDAGE	81	119
Punts - Return Yards	2-17	3-32
Kickoffs - Return Yards	4-52	4-87
Interceptions - Return Yards	3-12	1-0
PENALTIËS - YARDS	9-70	3-42
FUMBLES - LOST	1-0	3-1
RED-ZONE EFFICIENCY	2 for 2	0 for 4
GOAL-TO-GO EFFICIENCY	2 for 2	0 for 0
TIME OF POSSESSION	27:28	32:32

### INDIVIDUAL STATISTICS

RUSHING (Att-Yds-TD): Miami: J. Ajayi 19-51, K. Drake 5-16, D. Williams 3-0.
N.Y. Jets: B. Powell 16-84, M. Forte 4-21, R. Fitzpatrick 2-11, B. Petty 1-0.

PASSING (A-C-Y-TD-I): Miami: M. Moore 18-12-236-4-1.

N.Y. Jets: B. Petty 36-20-235-1-2, R. Fitzpatrick 10-5-31-0-1.

RECEIVING (Rec-Yds-TD): Miami: D. Sims 4-31-2, J. Landry 3-108-1, M. Gray 3-28, K. Stills 1-52-1, D. Parker 1-17.

N.Y. Jets: B. Powell 11-78, Q. Enunwa 5-64, R. Anderson 4-80-1, C. Peake 2-18, B. Marshall 1-16, M. Forte 1-7, A. Seferian-Jenkins 1-3.

SACKS (Sk-Yds): Miami: C. Wake 1-11, N. Hewitt 1-9, I. Abdul-Quddus 1-2.

N.Y. Jets: Jo. Jenkins 1-0.

INTERCEPTIONS (Int-Yds): Miami: T. Lippett 2-0, C. Wake 1-12.

N.Y. Jets: J. Burris 1-0.

FORCED FUMBLES: Miami: C. Wake 1.

N.Y. Jets: None.

FUMBLE RECOVERIES (No-Yds): Miami: N. Suh 1-0.

N.Y. Jets: None.

### **GAME 15**

MIAMI 34, BUFFALO 31 (OT) DEC. 24, 2016

Miami

NEW ERA FIELD ORCHARD PARK, N.Y.

34

In a game that featured big play after big play, the Dolphins outlasted the Buffalo Bills to continue their playoff push. Andrew Franks kicked a 27-yard field goal in the final minute of overtime and the Dolphins defeated the Bills 34-31 at New Era Field. The victory improved the Dolphins record to 10-5 and they clinched a playoff berth with a Kansas City victory over Denver the following day. The game-winning kick was set up by a 57-yard run by Jay Ajayi on the fourth possession of overtime. Ajayi ended up with 206 rushing yards, his second 200-yard game against Buffalo during the season. Buffalo had the ball first in overtime and drove to the Dolphins 17-yard line, but two runs lost 10 yards and former Dolphins kicker Dan Carpenter missed a 45-yard field goal attempt. The teams then traded punts before the Dolphins won it. The Dolphins forced overtime when Franks made a 55-yard field goal with 6 seconds left. The kick completed a drive that began with a 39-yard kickoff return by Kenyan Drake and featured a 17-yard completion from Matt Moore to Kenny Stills. Buffalo took a 31-28 lead with 1:20 left in regulation when quarterback Tyrod Taylor threw a 7-yard touchdown pass to former Dolphins tight end Charles Clay. This was a game of big plays by both teams, who combined for 1,083 total yards — the highest total in the NFL in 2016. Moore threw two touchdown passes, including a 56-yard connection with DeVante Parker, and rookie Kenyan Drake had a 45-yard touchdown run. Jay Ajayi (2-yard run) and Kenny Stills (6-yard reception) had the other touchdowns for the Dolphins. Stills' touchdown was set up by a 44-yard catch-and-run by running back Damien Williams.

Bullalo	0 / 14 10	0 3	<u>-</u>	
TEAM QTR TIME	PLAY DESCRIPTION	DRIVE INFO	MIA	BUF
Dolphins 1 6:24	J.Ajayi 2 yd. run (A.Franks kick)	9-72, 4:13	7	0
Dolphins 2 13:34	K.Drake 45 yd. run (A.Franks kick)	4-64, 1:55	14	0
Bills 2 5:06	S.Watkins 38 yd. pass from T.Taylor (D.Carpenter kick)	6-79, 2:45	14	7
Dolphins 3 12:05	D.Parker 56 yd. pass from M.Moore (A.Franks kick)	5-70, 2:55	21	7
Bills 3 6:46	L.McCoy 19 yd. run (D.Carpenter kick)	10-77, 5:19	21	14
Dolphins 3 3:14	K.Stills 6 yd. pass from M.Moore (A.Franks kick)	6-75, 3:32	28	14
Bills 3 1:12	C.Clay 18 yd. pass from T.Taylor (D.Carpenter kick)	4-78, 2:02	28	21
Bills 4 5:51	D.Carpenter 28 yd. Field Goal	11-54, 4:24	28	24
Bills 4 1:20	C.Clay 7 yd. pass from T.Taylor (D.Carpenter kick)	10-89, 2:40	28	31
Dolphins 4 0:06	A.Franks 55 yd. Field Goal	6-24, 1:14	31	31
Dolphins OT 0:47	A.Franks 27 yd. Field Goal	7-77, 3:13	34	31

### **ATT.** - 64,690

	DOLPHINS	BILLS
FIRST DOWNS	22	30
Rushing	12	14
Passing	10	15
Penalty	0	1
3rd-Down Efficiency	5 for 12	8 for 18
4th-Down Efficiency	0 for 0	1 for 2
TOTAL NET YARDS	494	589
Total Net Plays	68	90
Average Gain	7.3	6.5
NET YARDS RUSHING	261	272
Rushes	38	49
Yards per Rush	6.9	5.6
NET YARDS PASSING	233	317
Completed - Attempted	16-30	26-39
Yards per Pass Play	7.8	7.7
Sacked - Yards Lost	0-0	2-12
Had Intercepted	1	0
PUNTS - AVERAGE	5-207-41.4	4-169-42.3
RETURN YARDAGE	105	77
Punts - Return Yards	2-25	1-23
Kickoffs - Return Yards	2-80	3-54
Interceptions - Return Yards	0-0	1-0
PENALTIÉS - YARDS	2-15	5-35
FUMBLES - LOST	0-0	1-0
RED-ZONE EFFICIENCY	2 for 3	3 for 5
GOAL-TO-GO EFFICIENCY	2 for 3	1 for 1
TIME OF POSSESSION	33:40	40:33

RUSHING (Att-Yds-TD): Miami: J. Ajayi 32-206-1, K. Drake 4-56-1, J. Landry 1-0, M. Moore 1-(-1). Buffalo: L McCoy 24-128-1, M. Gillislee 11-91, T. Taylor 12-60, J. Felton 1-1, R. Bush 1-(-8).

PASSING (A-C-Y-TD-I): Miami: M. Moore 30-16-233-2-1.

Buffalo: T. Taylor 39-26-329-3-0.

RECEIVING (Rec-Yds-TD): Miami: D. Parker 4-85-1, K. Stills 3-35-1, J. Landry 3-29, D. Williams 2-51, D. Sims 2-10, M. Gray 1-20, J. Ajayi 1-3. Buffalo: C. Clay 8-85-2, S. Watkins 7-154-1, L. McCoy 5-17, R. Woods 3-43, J. Felton 2-14, M. Goodwin 1-16.

Buttalo: C. Clay 8-85-2, S. Watkins 7-154-1, L. McCoy 5-17, R. Woods 3-43, J. Felton 2-14, M. Goodwin 1-16. SACKS (Sk-Yds): Miami: C. Wake 1-12, J. Jones 1-0.

Buffalo: None.

INTERCEPTIONS (Int-Yds): Miami: None.

Buffalo: C. White 1-0.

FORCED FUMBLES: Miami: M. Thomas 1.

Buffalo: None

FUMBLE RECOVERIES (No-Yds): Miami: None.

Buffalo: None.

### **GAME 16**

NEW ENGLAND 35, MIAMI 14 JAN. 1, 2017 HARD ROCK STADIUM MIAMI GARDENS, FLA.

The Dolphins ended the regular season with a 35-14 loss against the New England Patriots, clinching a date with the Pittsburgh Steelers in the AFC Wild Card round the next weekend. The loss gave the Dolphins a final 10-6 record for the regular season and ensured they would have the No. 6 seed in the AFC playoffs. Pittsburgh came into the day already assured of having the No. 3 seed. Matt Moore, making his third start at quarterback in place of injured starter Ryan Tannehill, threw touchdown passes to Jarvis Landry and Kenny Stills to account for the Dolphins scoring. Tom Brady threw three touchdown passes for New England, including a 77-yard hook-up with Julian Edelman in the third quarter after the Dolphins had cut a 20-0 deficit to 20-14. The other touchdown passes went to tight end Martellus Bennett and wide receiver Michael Floyd. LeGarrette Blount scored on a 1-yard run with 5:33 left in regulation. The Dolphins had a chance to cut into the Patriots' 27-14 lead midway through the fourth quarter after getting a firstand-goal at the 6-yard line, but Damien Williams fumbled after making a short reception on second down and linebacker Shea McClellin returned the fumble 69 yards. Blount scored three plays later. The Dolphins fell behind 20-0 but built some momentum late in the first half when Landry scored his fourth touchdown of the season. The score capped a 10-play, 75-yard drive during which Moore was 7-for-7, including an 11yard completion to Williams on a third-and-4 from the New England 41-yard line. Landry scored with a great second effort after taking a big hit at the 1-yard line. After his momentum was pushed back a couple of yards, Landry fought his way into the end zone. New England had a chance to add to its lead on the final play of the first half, but Stephen Gostkowski was wide right on a 52-yard field goal attempt. The Dolphins scored again on the first drive of the second half when they marched 75 yards on 12 plays, the last being Moore's 25-yard touchdown pass to Stills down the middle.

New England	14	6	7	8	_	35
Miami	0	7	7	0		14
Now England	1.4	4	7	0		25

TEAM	QTR	TIME	PLAY DESCRIPTION	DRIVE INFO	NE	MIA
<b>Patriots</b>	1	7:28	M.Bennett 2 yd. pass from T.Brady (S.Gostkowski kick)	13-75, 7:32	7	0
<b>Patriots</b>	1	3:44	M.Floyd 14 yd. pass from T.Brady (S.Gostkowski kick	) 5-45, 1:59	14	0
<b>Patriots</b>	2	14:56	S.Gostkowski 40 yd. Field Goal	8-34, 2:58	17	0
<b>Patriots</b>	2	3:21	S.Gostkowski 26 yd. Field Goal	15-82, 8:19	20	0
Dolphins	2	0:28	J.Landry 8 yd. pass from M.Moore (A.Franks kick)	10-75, 2:53	20	7
Dolphins	3	8:39	K.Stills 25 yd. pass from M.Moore (A.Franks kick)	12-75, 6:21	20	14
Patriots	3	6:41	J.Edelman 77 yd. pass from T.Brady (S.Gostkowski kick)	3-80, 1:58	27	14
Patriots	4	5:33	L.Blount 1 yd. run (T.Brady-J.Edelman pass)	6-18, 3:02	35	14

### **ATT.** - 66,163

	PATRIOTS	DOLPHINS
FIRST DOWNS	22	16
Rushing	8	3
Passing	12	13
Penalty	2	0
3rd-Down Efficiency	7 for 12	7 for 12
4th-Down Efficiency	0 for 0	0 for 0
TOTAL NET YARDS	396	280
Total Net Plays	63	57
Average Gain	6.3	4.9
NET YARDS RUSHING	120	75
Rushes	29	23
Yards per Rush	4.1	3.3
NET YARDS PASSING	276	205

Completed - Attempted	25-34	24-34				
Yards per Pass Play	8.1	6.0				
Sacked - Yards Lost	0-0	0-0				
Had Intercepted	0	1				
PUNTS - AVERAGE	3-146-48.7	5-206-41.2				
RETURN YARDAGE	27	54				
Punts - Return Yards	1-0	2-14				
Kickoffs - Return Yards	2-27	2-40				
Interceptions - Return Yards	1-0	0-0				
PENALTIËS - YARDS	7-64	9-73				
FUMBLES - LOST	0-0	3-1				
RED-ZONE EFFICIENCY	3 for 4	1 for 2				
GOAL-TO-GO EFFICIENCY	2 for 3	0 for 1				
TIME OF POSSESSION	31:22	28:38				
INDIVIDUAL STATISTICS						

RUSHING (Att-Yds-TD): New England: L. Blount 14-51-1, D. Lewis 11-48, J. White 2-9, T. Brady 1-6, J. Edelman 1-6. Miami: J. Ajayi 16-59, K. Drake 4-10, D. Williams 2-5, J. Grant 1-1.

Miami: J. Ajayi 16-59, K. Drake 4-10, D. Williams 2-5, J. Grant 1-1. PASSING (A-C-Y-TD-I): New England: T. Brady 33-25-276-3-0, J. Garoppolo 1-0-0-0-0.

Miami: M. Moore 34-24-205-2-1.

RECEIVING (Rec-Yds-TD): New England: J. Edelman 8-151-1, C. Hogan 4-27, J. White 4-21, M. Floyd 3-36-1, M. Bennett 3-33-1, D. Lewis 2-4, M. Lengel 1-4.

Miami: J. Landry 9-76-1, D. Parker 5-45, K. Stills 4-41-1, D. Williams 3-23, J. Ajayi 3-20.

SACKS (Sk-Yds): New England: None.

Miami: None.

INTERCEPTIONS (Int-Yds): New England: L. Ryan 1-0.

Miami: None.

FORCED FUMBLES: New England: J. Jones 1, D. McCourty 1.

Miami: None.

FUMBLE RECOVERIES (No-Yds): New England: S. McClellin 1-69.

Miami: None.

# 2016-17 ROSTER MOVES

(Daily transactions from Aug. 27, 2016, through the postseason, plus off-season moves)

Date	Player/Coach	Transaction
Aug. 27	LB Akil Blount	Waived
Aug. 27	C/G Ruben Carter	Waived
Aug. 27	WR A.J. Cruz	Waived
Aug. 27	LS Ryan DiSalvo	Waived
Aug. 27	WR Matt Hazel	Waived
Aug. 27	TE Gabe Hughes	Waived
Aug. 27	K Marshall Koehn	Waived
Aug. 27	CB Al Louis-Jean	Waived
Aug. 27	G Vinston Painter	Waived
Aug. 27	WR Brandon Shippen	Waived
Aug. 27	CB Brandon Harris	Released
Aug. 29	DE Chris McCain	Traded (N.O.)
Aug. 30	DE Dion Jordan	Placed on Reserve/Non-Football Injury List
Aug. 30	LB Zach Vigil	Placed on Reserve/Non-Football Injury List
Sept. 3	LB James Burgess	Waived
Sept. 3	DT Deandre Coleman	Waived
Sept. 3	G Jamil Douglas	Waived
Sept. 3	TE Thomas Duarte	Waived
Sept. 3	QB Zac Dysert	Waived
Sept. 3	S Shamiel Gary	Waived
Sept. 3	LB Tyler Gray	Waived
Sept. 3	S A.J. Hendy	Waived
Sept. 3	T Ulrick John	Waived
Sept. 3	DT Chris Jones	Waived
Sept. 3	DE Cleyon Laing	Waived
Sept. 3	CB Rashaan Melvin	Waived
Sept. 3	CB Lafayette Pitts	Waived
Sept. 3	DE Cedric Reed	Waived
Sept. 3	WR Rashawn Scott	Waived
Sept. 3	DE Jordan Williams	Waived
Sept. 3	CB Chimdi Chekwa	Released
Sept. 3	LB James-Michael Johnson	Released
Sept. 3	TE Dominique Jones	Released
Sept. 3	RB Daniel Thomas	Released

Player/Coach Transaction Date Sept. 3 T Sam Young Released CB Chris Culliver Sept. 3 Placed on Reserve/Physically Unable To Perform List WR Justin Hunter Acquired from waivers (Ten.) Sept. 4 WR Griff Whalen Sept. 4 Sept. 4 LB James Burgess Signed to practice squad Signed to practice squad Sept. 4 G Jamil Douglas Sept. 4 TE Thomas Duarte Signed to practice squad S A.J. Hendy T Ulrick John Sept. 4 Signed to practice squad Sept. 4 Signed to practice squad DE Cleyon Laing Sept. 4 Signed to practice squad Sept. 4 CB Lafayette Pitts Signed to practice squad WR Rashawn Scott Signed to practice squad Sept. 4 Sept. 4 DE Jordan Williams Signed to practice squad Signed to practice squad Released from practice squad LB Brandon Watts Sept. 6 Sept. 13 LB James Burgess Sept. 13 LB Donald Butler Signed as FA Sept. 13 DT Earl Mitchell Placed on Reserve/Injured List Sept. 14 QB Brandon Doughty Waived Sept. 14 Sept. 15 Sept. 20 DT Chris Jones Signed as FA QB Brandon Doughty Signed to practice squad DE Jordan Williams Released from practice squad Sept. 20 DT Leon Orr Signed to practice squad Sept. 28 Sept. 29 WR Justin Hunter Waived G Jamil Douglas Signed to Active Roster from Practice Squad Sept. 30 G Jamil Douglas Waived Oct. 3 TE Dominique Jones Signed as FA Oct. 4 G Jamil Douglas Signed to practice squad Released off Practice Squad (Arizona) Oct. 8 T Ulrick John Acquired from waivers (Car.) Oct. 10 CB Bené Benwikere Oct. 10 LB Koa Misi Placed on Reserve/Injured List CB Chimdi Chekwa Oct. 11 Signed as FA T Sam Young Oct. 11 Signed as FA Oct. 11 RB Isaiah Pead Released G/T Billy Turner G Dallas Thomas Oct. 11 Waived Oct. 11 Oct. 11 Waived G Jamil Douglas C Jake Brendel Released from practice squad Oct. 11 Signed to practice squad Oct. 11 T Terry Poole Signed to practice squad DT Leon Orr Signed to Active Roster from Practice Squad Oct. 12 Oct. 12 RB Senorise Perry Signed to practice squad S Reshad Jones Placed on Reserve/Injured List Oct. 19 Oct. 19 DE Nick Williams Acquired from waivers (K.C.) Oct. 24 RB Arian Foster Placed on Reserve/Retired List Oct. 25 S Bacarri Rambo Signed as FA Oct. 26 DE Julius Warmsley Waived Oct. 31 Oct. 31 DE Julius Warmsley DE Cleyon Laing Signed to practice squad Released from practice squad TE Jordan Cameron Nov. 5 Placed on Reserve/Injured List Nov. 5 LB Zach Vigil Activated from Reserve/Non-Football Injury List Nov. 5 TE Thomas Duarte Signed to Active Roster from Practice Squad Nov. 7 DT Chris Jones Waived Nov. 7 CB Chimdi Chekwa Waived/Injured Nov. 7 CB Chris Culliver Activated from Reserve/Physically Unable to Perform List Nov. 7 CB Lafayette Pitts Signed to Active Roster from Practice Squad Nov. 8 CB Bené Benwikere Waived Nov. 8 RB Storm Johnson Signed to practice squad Nov. 9 CB Bené Benwikere Signed to practice squad Activated from Injured Reserve Nov. 10 DT Earl Mitchell Nov. 19 C Jake Brendel Signed to Active Roster from Practice Squad Nov. 19 CB Chris Culliver Waived Placed on Reserve/Suspended List Nov. 21 DE Jason Jones Nov. 21 T Bryce Harris Acquired from waivers (Jax.) Nov. 22 T Jesse Davis Signed to practice squad Nov. 30 DT Leon Orr Waived Dec. 1 WR Rashawn Scott Signed to Active Roster from Practice Squad Dec. 1 WR Da'Ron Brown Signed to practice squad Dec. 6 T Bryce Harris Waived DE Jason Jones QB T.J. Yates Dec. 7 Activated from Reserve/Suspended List Dec. 13 Signed as FA Dec. 13 C Mike Pouncev Placed on Reserve/Injured List Dec. 19 Signed as FA LB Trevor Reilly Dec. 19 Waived LB Zach Vigil

Player/Coach Transaction Date Dec. 28 S Isa Abdul-Quddus Placed on Reserve/Injured List Dec. 28 S A.J. Hendy Signed to Active Roster from Practice Squad Dec. 28 LB Lamin Barrow Signed to practice squad - 2017 -Jan. 10 LB Lamin Barrow Signed to futures contract Jan. 10 **CB** Daniel Davie Signed to futures contract Jan. 10 T Jesse Davis Signed to futures contract Jan. 10 QB Brandon Doughty Signed to futures contract Jan. 10 RB Storm Johnson Signed to futures contract Jan. 10 LB Deon Lacey Signed to futures contract Signed to futures contract Jan. 10 DE Arthur Miley Jan. 10 TE Chris Pantale Signed to futures contract Jan. 10 RB Senorise Perry Signed to futures contract Jan. 10 T Terry Poole Signed to futures contract Signed to futures contract Jan. 10 DE Julius Warmsley Jan. 10 LB Brandon Watts Signed to futures contract DT Lawrence Okoye Signed to futures contract Jan. 12 Jan. 12 Matt Burke Named Defensive Coordinator Jan. 19 Darren Rizzi Promoted to Associate Head Coach/Sp. Teams Coord. Jan. 19 Chris Kuper Promoted to Assistant Offensive Line Coach Named Assistant Head Coach/Linebackers Coach Jan. 19 Frank Bush Feb. 10 Named Offensive Quality Control Josh Grizzard Feb. 10 Andre Carter Named Assistant Defensive Line Coach Feb. 10 Chris Foerster Promoted to Run Game Coord./Offensive Line Coach Feb. 16 DE Mario Williams Released Feb. 16 DT Earl Mitchell Released Feb. 16 CB Ifo Ekpre-Olomu Waived Feb. 18 Feb. 21 DE Cameron Wake Signed Contract Extension LS Winston Chapman Signed as FA March 8 CB Lafayette Pitts C/G Anthony Steen Placed Exclusive Rights Tender March 8 Placed Exclusive Rights Tender March 8 LB Mike Hull Placed Exclusive Rights Tender March 8 TE Thomas Duarte Placed Exclusive Rights Tender March 8 WR Kenny Stills March 9 LB Kiko Álonso Placed First Round Restricted Free Agent Tender Placed Original Round Restricted Free Agents Tender Placed Original Round Restricted Free Agents Tender March 9 RB Damien Williams March 9 S Michael Thomas March 9 DE Nick Williams Restructured Contract March 9 TE Julius Thomas Acquired by Miami in Trade (Jax.) March 9 T Branden Albert Traded (Jax.) March 9 TE Anthony Fasano Signed as UFA (Ten.) Signed Contract Extension March 9 S Reshad Jones March 10 DE Andre Branch Re-Signed March 10 LS John Denney Re-Signed March 10 S Isa Abdul-Quddus March 10 LB Lawrence Timmons Waived/Failed Physical Signed as UFA (Pit.) March 10 S Nate Allen Signed as UFA (Oak.) March 10 DE William Hayes Acquired by Miami in Trade (LAR) March 10 C/G Ted Larsen Signed as UFA (Chi.) March 16 G/T Jermon Bushrod Re-Signed March 21 LB Kiko Alonso March 22 T Avery Young March 22 CB Daniel Davie Signed Contract Extension Signed as FA Waived/Non-Football Injury March 31 S T.J. McDonald Signed as UFA (LAR) Waived/Failed Physical March 31 DE Dion Jordan April 5 QB David Fales Signed as FA April 13 April 13 Signed Exclusive Rights Tender Signed Exclusive Rights Tender Signed Exclusive Rights Tender TE Thomas Duarte CB Lafayette Pitts April 17 LB Mike Hull C/G Anthony Steen April 17 Signed Exclusive Rights Tender April 17 S Michael Thomas Signed Restricted Free Agent Tender April 27 April 28 Selected in NFL draft - D1, '17 Selected in NFL draft - D2, '17 DE Charles Harris LB Raekwon McMillan Selected in NFL draft - D3, '17 April 28 April 29 CB Cordrea Tankersley G Isaac Asiata Selected in NFL draft - D5a, '17 April 29 Selected in NFL draft - D5b, '17 DT Davon Godchaux Selected in NFL draft - D6, '17 Selected in NFL draft - D7, '17 April 29 DT Vincent Taylor April 29 WR Isaiah Ford Team Exercises Fifth-Year Option
Signed as Undrafted College Free Agent May 1 T Ja'Wuan James LB Chase Allen May 5 May 5 P Matt Haack Signed as Undrafted College Free Agent

Date Player/Coach Transaction May 5 CB Larry Hope Signed as Undrafted College Free Agent May 5 WR Malcolm Lewis Signed as Undrafted College Free Agent May 5 DE Cameron Malveaux Signed as Undrafted College Free Agent May 5 DE Praise Martin-Oguike Signed as Undrafted College Free Agent Signed as Undrafted College Free Agent May 5 CB Torry McTyer Signed as Undrafted College Free Agent May 5 WR Drew Morgan WR Francis Owusu Signed as Undrafted College Free Agent May 5 Signed as Undrafted College Free Agent Signed as Undrafted College Free Agent May 5 May 5 DE Joby Saint Fleur RB De'Veon Smith Signed as Undrafted College Free Agent Signed as Undrafted College Free Agent May 5 T Eric Smith May 5 S Maurice Smith May 5 WR Damore'ea Stringfellow Signed as Undrafted College Free Agent Signed (D2, '17) Signed (D3, '17) May 5 LB Raekwon McMillan May 5 CB Cordrea Tankersley Signed (D5a, '17) Signed (D6, '17) Signed (D7, '17) May 5 G Isaac Asiata May 5 DT Vincent Taylor May 5 WR Isaiah Ford May 11 **RB** Damien Williams Signed Restricted Free Agent Tender May 16 May 24 Signed (D5b, '17) Signed (D1, '17) DT Davon Godchaux DE Charles Harris June 8 WR Mitch Mathews Signed as FA

# **DOLPHINS VS. THE NFL**

(Records include postseason games)

### MIAMI 9, ARIZONA 3

(formerly St. Louis, Phoenix)

11/27/72 - at Miami 31, St. Louis 10 Miami 55, at St. Louis 14 11/24/77 – at Miami 24, St. Louis 10 10/1/78 -Miami 20, at St. Louis 7 9/6/81 Miami 36, at St. Louis 28 9/30/84 at Miami 23, Phoenix 3 11/4/90 -9/8/96 Miami 38, at Arizona 10 at Miami 19, Arizona 16 9/19/99 11/7/04 - Arizona 24, at Miami 23 9/14/08 - at Arizona 31, Miami 10 9/30/12 - at Arizona 24, Miami 21 (ot) 12/11/16 - at Miami 26, Arizona 23

### MIAMI 8, ATLANTA 4

11/30/70 - Miami 20, at Atlanta 7 11/3/74 – at Miami 42, Atlanta 7 9/21/80 - Miami 20, at Atlanta 17 12/10/83 - at Miami 31, Atlanta 24 11/30/86 - Atlanta 20, at Miami 14 10/11/92 - at Miami 21, Atlanta 17 12/3/95 - at Miami 21, Atlanta 20 12/27/98 - at Atlanta 38, Miami 16 12/30/01 at Miami 21, Atlanta 14 11/6/05 -Atlanta 17, at Miami 10 9/13/09 at Atlanta 19, Miami 7 9/22/13 at Miami 27, Atlanta 23

### BALTIMORE 8, MIAMI 6

10/19/97 - Miami 24, at Baltimore 13 9/17/00 - at Miami 19, Baltimore 6 1/13/02 - \*Baltimore 20, at Miami 3 1/17/02 - at Miami 26, Baltimore 7 11/16/03 - at Miami 9, Baltimore 6 (ot) 1/2/05 - at Baltimore 30, Miami 23 12/16/07 - at Miami 22, Baltimore 16 (ot) 10/19/08 - Baltimore 27, at Miami 13 1/4/09 - \*Baltimore 27, at Miami 9 11/7/10 - at Baltimore 26, Miami 10 10/6/13 - Baltimore 26, at Miami 23 12/7/14 - Baltimore 28, at Miami 13 12/6/15 – at Miami 15, Baltimore 13 12/4/16 – at Baltimore 38, Miami 6

### MIAMI 60, BUFFALO 45 (1 tie)

at Buffalo 58, Miami 24 9/18/66 -11/6/66 Buffalo 29, at Miami 0 at Buffalo 35, Miami 13 11/5/67 11/26/67 at Miami 17, Buffalo 14 10/12/68 at Miami 14, Buffalo 14 (tie) 11/10/68 - Miami 21, at Buffalo 17 at Miami 24, Buffalo 6 10/26/69 -11/16/69 at Buffalo 28, Miami 3 10/18/70 – Miami 33, at Buffalo 14 at Miami 45, Buffalo 7 12/20/70 -Miami 29, at Buffalo 14 9/26/71 – at Miami 34, Buffalo 0 at Miami 24, Buffalo 23 11/7/71 – 10/22/72 -Miami 30, at Buffalo 16 11/5/72 at Miami 27, Buffalo 6 10/21/73 -Miami 17, at Buffalo 0 11/18/73 -9/22/74 -Miami 24, at Buffalo 16 11/17/74 – at Miami 35, Buffalo 28 10/26/75 -Miami 35, at Buffalo 30 12/7/75 – at Miami 31, Buffalo 21 Miami 30, at Buffalo 21 9/13/76 -12/5/76 – at Miami 45, Buffalo 27 9/18/77 – Miami 13, at Buffalo 0 at Miami 31, Buffalo 14 12/17/77 -9/17/78 – at Miami 31, Buffalo 24 11/12/78 -Miami 25, at Buffalo 24 Miami 9, at Buffalo 7 9/2/79 10/14/79 – at Miami 17, Buffalo 7 9/7/80 at Buffalo 17, Miami 7 10/19/80 at Miami 17, Buffalo 14 10/21/81 at Buffalo 31, Miami 21 12/19/81 at Miami 16, Buffalo 6 Miami 9, at Buffalo 7 at Miami 27, Buffalo 10 11/21/82 -12/27/82 -Miami 12, at Buffalo 0 9/4/83 10/9/83 -Buffalo 38, at Miami 35 (ot) 9/17/84 – Miami 21, at Buffalo 17 10/28/84 at Miami 38, Buffalo 7 11/24/85 -Miami 23, at Buffalo 14 12/22/85 at Miami 28, Buffalo 0

10/12/86 - at Miami 27, Buffalo 14 11/16/86 -Miami 34, at Buffalo 24 10/25/87 -Buffalo 34, at Miami 31 (ot) at Buffalo 27, Miami 0 11/29/87 at Buffalo 9, Miami 6 9/11/88 -Buffalo 31, at Miami 6 11/14/88 -Buffalo 27, at Miami 24 9/10/89 -10/29/89 at Buffalo 31, Miami 17 9/16/90 at Miami 30, Buffalo 7 at Buffalo 24, Miami 14 12/23/90 -1/12/91 -\*at Buffalo 44, Miami 34 9/1/91 at Buffalo 35, Miami 31 Buffalo 41, at Miami 27 11/18/91 -Miami 37, at Buffalo 10 10/4/92 -11/16/92 -Buffalo 26, at Miami 20 1/17/93 – 9/26/93 – \*\*Buffalo 29, at Miami 10 Miami 22, at Buffalo 13 Buffalo 47, at Miami 34 12/19/93 -10/9/94 at Buffalo 21, Miami 11 12/4/94 -Buffalo 42, at Miami 31 10/29/95 at Miami 23, Buffalo 6 12/17/95 – at Buffalo 23, Miami 20 12/30/95 -\*at Buffalo 37, Miami 22 10/13/96 -Miami 21, at Buffalo 7 at Miami 16, Buffalo 14 12/16/96 -11/2/97 at Buffalo 9, Miami 6 at Miami 30, Buffalo 13 11/17/97 -9/13/98 – at Miami 13, Buffalo 7 11/1/98 – at Buffalo 30, Miami 24 \*at Miami 24, Buffalo 17 1/2/99 10/4/99 – Buffalo 23, at Miami 18 11/14/99 at Buffalo 23, Miami 3 10/8/00 at Miami 22, Buffalo 13 12/3/00 – Miami 33, at Buffalo 6 11/25/01 -Miami 34, at Buffalo 27 at Miami 34, Buffalo 7 1/6/02 10/20/02 -Buffalo 23, at Miami 10 at Buffalo 38, Miami 21 12/1/02 -9/21/03 at Miami 17, Buffalo 7 Miami 20, at Buffalo 3 12/21/03 at Buffalo 20, Miami 13 10/17/04 -12/5/04 -Buffalo 42, at Miami 32 10/9/05 at Buffalo 20, Miami 14 at Miami 24, Buffalo 23 12/4/05 -9/17/06 -Buffalo 16, at Miami 6 12/17/06 at Buffalo 21, Miami 0 11/11/07 -Buffalo 13, at Miami 10 12/9/07 at Buffalo 38, Miami 17 at Miami 25, Buffalo 16 10/26/08 -12/7/08 – Miami 16, at Buffalo 3 (at Toronto) 10/4/09 at Miami 38, Buffalo 10 11/29/09 at Buffalo 31, Miami 14 9/12/10 -Miami 15, at Buffalo 10 12/19/10 -Buffalo 17, at Miami 14 11/20/11 at Miami 35, Buffalo 8 12/18/11 - Miami 30, at Buffalo 23 11/15/12 - at Buffalo 19, Miami 14 12/23/12 - at Miami 24, Buffalo 10 10/20/13 - Buffalo 23, at Miami 21 12/22/13 at Buffalo 19, Miami 0 at Buffalo 29, Miami 10 9/14/14 -11/13/14 at Miami 22, Buffalo 9 9/27/15 – Buffalo 41, at Miami 14 11/8/15 at Buffalo 33, Miami 17 10/23/16 at Miami 28, Buffalo 25

### MIAMI 4, CAROLINA 1

Miami 34, at Buffalo 31 (ot)

11/15/98 – Miami 13, at Carolina 9 11/4/01 – at Miami 23, Carolina 6 9/25/05 – at Miami 27, Carolina 24 11/19/09 – Miami 24, at Carolina 17 11/24/13 – Carolina 20, at Miami 16

12/24/16 -

### MIAMI 8, CHICAGO 4

11/29/71 at Miami 34, Chicago 3 11/2/75 - Miami 46, at Chicago 13 9/23/79 at Miami 31, Chicago 16 12/2/85 at Miami 38, Chicago 24 9/4/88 at Chicago 34, Miami 7 11/24/91 - Miami 16, at Chicago 13 (ot) 11/13/94 - Chicago 17, at Miami 14 10/27/97 - Chicago 36, at Miami 33 (ot) 12/9/02 - at Miami 27, Chicago 9 11/5/06 - Miami 31, at Chicago 13 11/18/10 - Chicago 16, at Miami 0 10/19/14 - Miami 27, at Chicago 14

### MIAMI 16, CINCINNATI 6

10/20/68 -Miami 24, at Cincinnati 22 Cincinnati 38, at Miami 21 11/17/68 at Cincinnati 27, Miami 21 9/14/69 -10/10/71 - Miami 23, at Cincinnati 13 12/23/73 - \*at Miami 34, Cincinnati 16 12/2/74 at Miami 24, Cincinnati 3 11/20/77 - at Cincinnati 23, Miami 17 10/9/78 - at Miami 21, Cincinnati 0 9/14/80 - at Miami 17, Cincinnati 16 11/28/83 - at Miami 38, Cincinnati 14 11/8/87 - Miami 20, at Cincinnati 14 10/15/89 – Miami 20, at Cincinnati 13 12/9/91 – at Miami 37, Cincinnati 13 10/2/94 – Miami 23, at Cincinnati 7 10/1/95 - Miami 26, at Cincinnati 23 10/1/00 - Miami 31, at Cincinnati 16 9/19/04 - at Cincinnati 16, Miami 13 12/30/07 - Cincinnati 38, at Miami 25 10/31/10 — Miami 22, at Cincinnati 14 10/7/12 — Miami 7, at Cincinnati 13 10/31/13 — at Miami 22, Cincinnati 20 (ot) 9/29/16 — at Cincinnati 22, Miami 7

### MIAMI 11, CLEVELAND 8

10/25/70 - Cleveland 28, at Miami 0 12/24/72 - \*at Miami 20, Cleveland 14 10/15/73 - Miami 17, at Cleveland 9 11/28/76 - at Cleveland 17, Miami 13 11/18/79 - at Cleveland 30, Miami 24 (ot) 1/4/86 - \*at Miami 24, Cleveland 21 11/10/86 - at Cleveland 26, Miami 16 12/12/88 - at Miami 38, Cleveland 31 10/8/89 - at Miami 13, Cleveland 10 (ot) 11/25/90 - Miami 30, at Cleveland 13 9/14/92 - Miami 27, at Cleveland 23 10/10/93 - Miami 24, at Cleveland 14 12/26/04 – at Miami 10, Cleveland 7 11/20/05 – at Cleveland 22, Miami 0 10/14/07 - at Cleveland 41, Miami 31 12/5/10 - Cleveland 13, at Miami 10 9/25/11 - at Cleveland 17, Miami 16 9/8/13 - Miami 23, at Cleveland 10 9/25/16 - at Miami 30, Cleveland 24 (ot)

### MIAMI 7, DALLAS 7

1/16/72 - \*\*\*Dallas 24, Miami 3 11/22/73 - Miami 14, at Dallas 7 10/25/81 - at Miami 23, Dallas 16 10/25/81 - at Dallas 28, Miami 27 12/17/84 - at Miami 20, at Dallas 14 11/19/89 - Miami 10, at Dallas 14 11/19/87 - Miami 10, at Dallas 14 10/27/96 - Dallas 29, at Miami 10 11/25/99 - at Dallas 20, Miami 0 11/27/03 – Miami 40, at Dallas 21 9/16/07 – Dallas 37, at Miami 20 11/24/11 – at Dallas 20, Miami 19 11/22/15 – Dallas 24, at Miami 14

### MIAMI 11, DENVER 6 (1 tie)

10/16/66 - at Miami 24. Denver 7 12/4/66 at Denver 17, Miami 7 at Miami 35, Denver 21 9/17/67 – at Denver 21, Miami 14 10/27/68 -12/7/69 at Miami 27. Denver 24 9/19/71 - Miami 10, at Denver 10 (tie) 12/20/75 - at Miami 14, Denver 13 9/29/85 - Miami 30, at Denver 26 12/21/98 - at Miami 31, Denver 21 1/9/99 – \*at Denver 38, Miami 3 9/13/99 - Miami 38, at Denver 21 12/2/01 - at Miami 21, Denver 10 10/13/02 - Miami 24, at Denver 22 12/12/04 - at Denver 20, Miami 17 9/11/05 at Miami 34. Denver 10 11/2/08 -Miami 26, at Denver 17 Denver 18, at Miami 15 (ot) 10/23/11 -11/23/14 - at Denver 39, Miami 36

### MIAMI 7, DETROIT 4

12/15/73 – at Miami 34, Detroit 7 12/9/79 – Miami 28, at Detroit 10 10/27/85 – at Detroit 31, Miami 21 9/15/91 – at Detroit 17, Miami 13 12/25/94 – at Miami 27, Detroit 20 12/7/97 – at Miami 33, Detroit 30 11/5/00 – Miami 23, at Detroit 8 9/8/02 – at Miami 49, Detroit 21 11/23/06 – Miami 27, at Detroit 10 12/26/10 – Detroit 34, at Miami 27 11/9/14 – at Detroit 20. Miami 17

### MIAMI 10, GREEN BAY 4

12/19/71 at Miami 27. Green Bay 6 10/5/75 -Miami 31, at Green Bay 7 10/28/79 at Miami 27, Green Bay 7 12/8/85 -Miami 34, at Green Bay 24 9/18/88 - at Miami 24, Green Bay 17 10/22/89 - at Miami 23, Green Bay 20 9/22/91 - at Miami 16, Green Bay 13 9/11/94 -Miami 24, at Green Bay 14 (at Mil.) at Green Bay 23, Miami 18 at Miami 28, Green Bay 20 9/14/97 -10/29/00 -11/4/02 at Green Bay 24, Miami 10 10/22/06 -Green Bay 34, at Miami 24 10/17/10 - Miami 23, at Green Bay 20 (ot) 10/12/14 - Green Bay 27, at Miami 24

### HOUSTON 7, MIAMI 1

9/7/03 - Houston 21, at Miami 20 10/1/06 - at Houston 17, Miami 15 10/7/07 - at Houston 22, Miami 19 10/12/08 - at Houston 29, Miami 28 12/27/09 - Houston 27, at Miami 20 9/18/11 - Houston 23, at Miami 13 9/9/12 - at Houston 30, Miami 10 10/25/15 - at Miami 44, Houston 26

### MIAMI 47, INDIANAPOLIS 26

(formerly Baltimore) 11/1/70 – at Baltimore 35, Miami 0 11/22/70 – at Miami 34, Baltimore 17 11/21/71 – at Miami 17, Baltimore 14 12/11/71 – at Baltimore 14, Miami 3

1/2/72 \*\*at Miami 21, Baltimore 0 10/29/72 -Miami 23, at Baltimore 0 12/16/72 at Miami 16, Baltimore 0 at Miami 44, Baltimore 0 11/11/73 -12/9/73 – at Baltimore 16, Miami 3 at Miami 17, Baltimore 7 10/27/74 -Miami 17, at Baltimore 16 12/8/74 -11/23/75 -Baltimore 33, at Miami 17 12/14/75 – at Baltimore 10, Miami 7 (ot) at Baltimore 28, Miami 14 10/10/76 -11/22/76 -Baltimore 17, at Miami 16 at Baltimore 45, Miami 28 10/9/77 -12/5/77 at Miami 17, Baltimore 6 9/10/78 -Miami 42, at Baltimore 0 at Miami 26, Baltimore 8 at Miami 19, Baltimore 0 10/29/78 -11/11/79 -11/25/79 -Miami 28, at Baltimore 24 Baltimore 30, at Miami 17 10/5/80 -12/14/80 -Miami 24, at Baltimore 14 9/27/81 – Miami 31, at Baltimore 28 at Miami 27, Baltimore 10 at Miami 24, Baltimore 20 11/1/81 -9/19/82 – 1/2/83 Miami 34, at Baltimore 7 Miami 21, at Baltimore 7 10/23/83 -11/20/83 at Miami 37, Baltimore 0 9/23/84 at Miami 44, Indianapolis 7 Miami 35, at Indianapolis 17 12/9/84 -9/15/85 at Miami 30, Indianapolis 13 11/17/85 -Miami 34, at Indianapolis 20 9/14/86 at Miami 30, Indianapolis 10 10/26/86 – Miami 17, at Indianapolis 13 9/20/87 -Miami 23, at Indianapolis 10 11/15/87 -Indianapolis 40, at Miami 21 9/25/88 at Indianapolis 15, Miami 13 Indianapolis 31, at Miami 28 at Miami 19, Indianapolis 13 12/4/88 -11/5/89 -12/17/89 at Indianapolis 42, Miami 13 10/28/90 -Miami 27, at Indianapolis 7 at Miami 23, Indianapolis 17 at Miami 17, Indianapolis 6 12/30/90 -9/8/91 Miami 10, at Indianapolis 6 11/3/91 10/25/92 -Indianapolis 31, at Miami 20 11/8/92 -Miami 28, at Indianapolis 0 Miami 24, at Indianapolis 20 9/5/93 10/24/93 at Miami 41, Indianapolis 27 11/6/94 – at Miami 22, Indianapolis 21 12/18/94 at Indianapolis 10, Miami 6 10/8/95 -Indianapolis 27, at Miami 24 (ot) 11/26/95 at Indianapolis 36, Miami 28 at Indianapolis 10, Miami 6 9/23/96 -11/10/96 at Miami 37, Indianapolis 13 8/31/97 – at Miami 16, Indianapolis 10 12/14/97 at Indianapolis 41, Miami 0 Miami 24, at Indianapolis 15 at Miami 27, Indianapolis 14 9/6/98 11/8/98 – 10/10/99 -Miami 34, at Indianapolis 31 12/5/99 -Indianapolis 37, at Miami 34 11/26/00 -Miami 17, at Indianapolis 14 12/17/00 -Indianapolis 20, at Miami 13 \*at Miami 23, Indianapolis 17 (ot) 12/30/00 -11/11/01 -Miami 27, at Indianapolis 24 12/10/01 at Miami 41, Indianapolis 6 9/15/02 -Miami 21, at Indianapolis 13 11/2/03 -Indianapolis 23, at Miami 17 12/31/06 at Indianapolis 27, Miami 22 Indianapolis 27, at Miami 23 9/21/09 -11/4/12 at Indianapolis 23, Miami 20 9/15/13 Miami 24, at Indianapolis 20 12/27/15 -Indianapolis 18, at Miami 12

### MIAMI 4. JACKSONVILLE 4

10/12/98 - at Jacksonville 28, Miami 21

1/15/00 - \*at Jacksonville 62, Miami 7 10/12/03 - Miami 24, at Jacksonville 10 12/3/06 - Jacksonville 24, at Miami 10 12/13/09 - Miami 14, at Jacksonville 10 12/16/12 - at Miami 24, Jacksonville 3 10/26/14 - Miami 27, at Jacksonville 13 9/20/15 - at Jacksonville 23, Miami 20

## **MIAMI 16, KANSAS CITY 13**

11/13/66 at Kansas City 34, Miami 16 12/11/66 -Kansas City 19, at Miami 18 9/24/67 -Kansas City 24, at Miami 0 at Kansas Čity 41, Miami 0 10/8/67 9/28/68 – Kansas City 48, at Miami 3 at Kansas City 17, Miami 10 \*Miami 27, at Kansas City 24 (20t) 10/19/69 – 12/25/71 -9/17/72 -Miami 20, at Kansas City 10 10/20/74 at Miami 9, Kansas City 3 Kansas City 20, at Miami 17(ot) 10/17/76 -Miami 17, at Kansas City 7 at Miami 14, Kansas City 6 12/13/81 -9/25/83 at Miami 31, Kansas City 0 at Miami 42, Kansas City 0 9/22/85 -10/11/87 -12/3/89 at Kansas City 26, Miami 21 12/24/89 -Kansas City 27, at Miami 24 \*at Miami 17, Kansas City 16 10/13/91 – 10/13/91 – at Kansas City 42, Miami 7 10/31/93 – at Miami 30, Kansas City 10 12/12/94 - at Miami 45, Kansas City 28 12/31/94 - \*at Miami 27, Kansas City 17 12/11/95 – at Miami 13, Kansas City 6 10/5/97 – at Miami 17, Kansas City 14 9/29/02 – at Kansas City 48, Miami 30 Kansas City 30, at Miami 20 10/21/05%-11/12/06 – at Miami 13, Kansas City 10 12/21/08 -Miami 38, at Kansas City 31 11/6/11 – Miami 31, at Kansas City 3 9/21/14 -Kansas City 34, at Miami 15

# MIAMI 17, L.A. CHARGERS 15

at San Diego 44, Miami 10

(formerly San Diego)

10/2/66 -

11/12/67 – at San Diego 24, Miami 0 at Miami 41, San Diego 24 12/10/67 -11/3/68 – at San Diego 34, Miami 28 10/11/69 – San Diego 21, at Miami 14 10/15/72 at Miami 24, San Diego 10 Miami 28, at San Diego 21 9/29/74 – 10/30/77 – San Diego 14, at Miami 13 Miami 28, at San Diego 21 10/15/78 -11/20/80 -San Diego 27, at Miami 24 (ot) \*San Diego 41, at Miami 38 (ot) 1/2/82 – 1/16/83 – \*at Miami 34, San Diego 13 at San Diego 34, Miami 28 (ot) 11/18/84 at San Diego 50, Miami 28 9/7/86 at Miami 31, San Diego 28 10/16/88 -12/15/91 at San Diego 38, Miami 30 \*at Miami 31, San Diego 0 1/10/93 at San Diego 45, Miami 20 12/27/93 -1/8/95 \* at San Diego 22, Miami 21 11/5/95 -Miami 24, at San Diego 14 at Miami 12, San Diego 9 12/19/99 -11/12/00 - Miami 17, at San Diego 7

11/24/02 – at Miami 30, San Diego 3 10/27/03 – Miami 26, at San Diego 10 (at Tempe, Ariz.)

10/2//03 – Miami 23, at San Diego 10 at 12 12/11/05 – Miami 23, at San Diego 21 10/5/08 – at Miami 17, San Diego 10 9/27/09 – at San Diego 23, Miami 13 10/2/11 – at San Diego 26, Miami 16 11/17/13 – at Miami 20, San Diego 16 11/2/14 – at Miami 37, San Diego 0 12/20/15 – at San Diego 30, Miami 14 11/13/16 – Miami 31, at San Diego 24

### MIAMI 11, L.A. RAMS 2

(formerly St. Louis)

10/31/71 — Miami 20, at Los Angeles 14
10/3/76 — Los Angeles 31, at Miami 28
11/9/80 — Miami 35, at Los Angeles 14
10/30/83 — at Miami 30, L.A. Rams 14
12/14/86 — Miami 37, at L.A. Rams 31 (ot)
9/20/92 — at Miami 26, L.A. Rams 10
12/24/95 — Miami 41, at St. Louis 22
10/18/98 — at Miami 14, St. Louis 2
10/14/04 — at Miami 31, St. Louis 10
10/24/04 — at Miami 31, St. Louis 14
11/30/08 — Miami 16, at St. Louis 12
10/14/12 — at Miami 17, St. Louis 14
11/20/16 — Miami 14, at Los Angeles 10

# MIAMI 8, MINNESOTA 4

10/1/72 - Miami 16, at Minnesota 14 1/13/74 - \*\*\*Miami 24, Minnesota 7 12/11/76 - Minnesota 29, at Miami 7 12/5/82 - at Miami 22, Minnesota 12 10/2/88 - at Miami 24, Minnesota 14 10/2/88 - at Minnesota 38, Miami 35 11/19/06 - at Minnesota 20, Miami 17 11/19/06 - at Miami 24, Minnesota 20 11/19/06 - Miami 14, at Minnesota 10 12/21/14 - at Miami 37, Minnesota 10

# MIAMI 53, NEW ENGLAND 50

(formerly Boston)

11/27/66 -Boston 20, at Miami 14 10/15/67 - at Boston 41, Miami 10 12/17/67 - at Miami 41, Boston 32 11/24/68 - Miami 34, at Boston 10 12/8/68 – at Miami 38, Boston 7 11/9/69 - Miami 17, at Boston 16 11/30/69 – Boston 38, at Miami 23 (at Tampa) 9/20/70 – at Boston 27, Miami 14 12/6/70 – at Miami 37, Boston 20 10/17/71 – at Miami 41, New England 3 12/5/71 at New England 34, Miami 13 11/12/72 at Miami 52, New England 0 Miami 37, at New England 21 at Miami 44, New England 23 12/3/72 – 9/30/73 – 10/28/73 – Miami 30, at New England 14 9/15/74 - at New England 34, Miami 24 12/15/74 - at Miami 34, New England 27 9/28/75 - Miami 22, at New England 14 12/1/75 at Miami 20, New England 7 9/19/76 at New England 30, Miami 14 10/31/76 at Miami 10, New England 3 11/13/77 - at Miami 17, New England 5 12/11/77 - at New England 14, Miami 10 10/22/78 at New England 33, Miami 24 12/18/78 at Miami 23, New England 3 10/21/79 - at New England 28, Miami 13 11/29/79 - at Miami 39, New England 24

10/12/80 - at New England 34, Miami 0

9/11/83 – at Miami 34, New England 24 11/13/83 – at New England 17, Miami 6

12/6/81

12/12/82 -

1/8/83 -

12/8/80 - at Miami 16, New England 13 (ot)

11/8/81 - Miami 30, at New England 27 (ot)

- at Miami 24, New England 14

at New England 3, Miami 0 \*at Miami 28, New England 13

Dolphins Vs. The NFL • 359

9/9/84 at Miami 28, New England 7 10/21/84 -Miami 44, at New England 24 at New England 17, Miami 13 11/3/85 -12/16/85 at Miami 30, New England 27 1/12/86 -\*\*New England 31, at Miami 14 10/5/86 at New England 34, Miami 7 12/22/86 -New England 34, at Miami 27 9/13/87 at New England 28, Miami 21 12/28/87 -New England 24, at Miami 10 11/6/88 at New England 21, Miami 10 11/20/88 -New England 6, at Miami 3 9/17/89 -Miami 24, at New England 10 12/10/89 at Miami 31, New England 10 Miami 27, at New England 24 at Miami 17, New England 10 9/9/90 10/18/90 -10/6/91 -Miami 20, at New England 10 11/10/91 - at Miami 30, New England 20 10/18/92\$- at Miami 38, New England 17 12/27/92 - Miami 16, at New England 13 (ot) 11/21/93 - at Miami 17, New England 13 1/2/94 at New England 33, Miami 27 (ot) 9/4/94 at Miami 39, New England 35 10/30/94 -Miami 23, at New England 3 9/10/95 -Miami 20, at New England 3 11/12/95 -New England 34, at Miami 17 9/1/96 at Miami 24, New England 10 at New England 42, Miami 23 at New England 27, Miami 24 11/3/96 -11/23/97 -12/22/97 -New England 14, at Miami 12 12/28/97 - \*at New England 17, Miami 3 10/25/98 - at Miami 12, New England 9 (ot) 11/23/98 at New England 26, Miami 23 10/17/99 -Miami 31, at New England 30 at Miami 27, New England 17 11/21/99 -9/24/00 at Miami 10, New England 3 12/24/00 -Miami 27, at New England 24 at Miami 30, New England 10 10/7/01 -12/22/01 at New England 20, Miami 13 at Miami 26, New England 13 10/6/02 at New England 27, Miami 24 (ot) 12/29/02 -10/19/03 -New England 19, at Miami 13 (ot) 12/7/03 - at New England 12, Miami 0 10/10/04 at New England 24, Miami 10 12/20/04 at Miami 29, New England 28 New England 23, at Miami 16 11/13/05 -1/1/06 Miami 28, at New England 26 10/8/06 at New England 20, Miami 10 12/10/06 at Miami 21, New England 0 10/21/07 -New England 49, at Miami 28 12/23/07 at New England 28, Miami 7 Miami 38, at New England 13 9/21/08 -11/23/08 -New England 48, at Miami 28 at New England 27, Miami 17 11/8/09 -12/6/09 at Miami 22, New England 21 10/4/10 -New England 41, at Miami 14 1/2/11 at New England 38, Miami 7 9/12/11 New England 38, at Miami 24 12/24/11 at New England 27, Miami 24 12/2/12 -New England 23, at Miami 16 12/30/12 at New England 28, Miami 0 10/27/13 at New England 27, Miami 17 12/15/13 at Miami 24, New England 20 9/7/14 at Miami 33, New England 20 12/14/14 at New England 41, Miami 13 10/29/15 at New England 36, Miami 7 1/3/16 at Miami 20, New England 10 9/18/16 at New England 31, Miami 24 1/1/17 New England 35, at Miami 14

# MIAMI 6, NEW ORLEANS 5

11/15/70 – at Miami 21, New Orleans 10 11/10/74 – Miami 21, at New Orleans 0 9/28/80 at Miami 21, New Orleans 16 10/2/83 at New Orleans 17, Miami 7 Miami 31, at New Orleans 27 12/7/86 -11/29/92 at New Orleans 24, Miami 13 10/15/95 - at New Orleans 33, Miami 30 11/29/98 at Miami 30, New Orleans 10 Miami 21, at New Orleans 6 (at Baton 10/30/05 -Rouge, La.) 10/25/09 -New Orleans 46, at Miami 34

### N.Y. GIANTS 6, MIAMI 2

at New Orleans 38, Miami 17

9/30/13 -

12/10/72 — Miami 23, at N.Y. Giants 13 9/23/90 — at N.Y. Giants 20, Miami 3 12/5/93 — N.Y. Giants 19, at Miami 14 12/8/96 — N.Y. Giants 17, at Miami 7 10/5/03 — Miami 23, at N.Y. Giants 10 10/28/07 — N.Y. Giants 13, at Miami 10 (at London,

England) 10/30/11 – at N.Y. Giants 20, Miami 17

12/14/15 - N.Y. Giants 31, at Miami 24

# N.Y. JETS 53, MIAMI 49 (1 tie)

9/9/66 N.Y. Jets 19, at Miami 14 at N.Y. Jets 30, Miami 13 11/20/66 at N.Y. Jets 29, Miami 7 10/1/67 10/22/67 -N.Y. Jets 33, at Miami 14 12/1/68 at N.Y. Jets 35, Miami 17 12/15/68 -N.Y. Jets 31, at Miami 7 11/2/69 at N.Y. Jets 34, Miami 31 12/14/69 -N.Y. Jets 27, at Miami 9 10/10/70 -Miami 20, at N.Y. Jets 6 12/13/70 at Miami 16, N.Y. Jets 10 10/3/71 -N Y. Jets 14, at Miami 10 10/24/71 -Miami 30, at N.Y. Jets 14 10/8/72 -Miami 27, at N.Y. Jets 17 at Miami 28, N.Y. Jets 24 11/19/72 -10/7/73 at Miami 31, N.Y. Jets 3 11/4/73 – Miami 24, at N.Y. Jets 14 10/7/74 – at Miami 21, N.Y. Jets 17 11/24/74 at N.Y Jets 17, Miami 14 10/19/75 – Miami 43, at N.Y. Jets 0 at Miami 27, N.Y. Jets 7 11/9/75 -9/26/76 at Miami 16, N.Y. Jets 0 11/7/76 – Miami 27, at N.Y. Jets 7 10/16/77 at Miami 21, N.Y. Jets 17 11/6/77 -Miami 14, at N.Y. Jets 10 at N.Y. Jets 33, Miami 20 9/3/78 N.Y. Jets 24, at Miami 13 at N.Y. Jets 33, Miami 27 11/26/78 -9/30/79 – 12/15/79 -N.Y. Jets 27, at Miami 24 10/27/80 at N.Y. Jets 17. Miami 14 12/20/80 -N.Y. Jets 24, at Miami 17 at Miami 28, N.Y. Jets 28 (tie) 10/4/81 -11/22/81 at N.Y. Jets 16, Miami 15 9/12/82 -Miami 45, at N Y Jets 28 at Miami 20, N.Y. Jets 19 12/18/82 -\*\*at Miami 14, N .Y. Jets 0 1/23/83 -10/16/83 -Miami 32, at N.Y. Jets 14 12/16/83 at Miami 34, N.Y. Jets 14 11/4/84 -Miami 31, at N.Y. Jets 17 11/26/84 at Miami 28, N.Y. Jets 17 10/14/85 at N.Y. Jets 23, Miami 7 11/10/85 at Miami 21, N.Y. Jets 17 at N.Y. Jets 51, Miami 45 (ot) 9/21/86 -11/24/86 at Miami 45, N.Y. Jets 3 at N.Y. Jets 37, Miami 31 (ot) 10/18/87 at Miami 37, N.Y. Jets 28 12/7/87 10/23/88 -N.Y. Jets 44, at Miami 30 11/27/88 at N.Y. Jets 38, Miami 34 9/24/89 N.Y. Jets 40, at Miami 33 11/12/89 – Miami 31, at N.Y. Jets 23 10/7/90 at Miami 20, N.Y. Jets 16

11/11/90 -Miami 17, at N.Y. Jets 3 9/29/91 at N.Y. Jets 41, Miami 23 12/22/91 -N.Y. Jets 23, at Miami 20 (ot) at N.Y. Jets 26. Miami 14 11/1/92 -12/20/92 at Miami 19, N.Y. Jets 17 N.Y. Jets 24, at Miami 14 9/12/93 -11/7/93 at N.Y. Jets 27, Miami 10 9/18/94 at Miami 28, N.Y. Jets 14 Miami 28, at N.Y. Jets 24 at Miami 52, N.Y. Jets 14 11/27/94 -9/3/95 10/22/95 at N.Y. Jets 17, Miami 16 9/15/96 at Miami 36, N.Y. Jets 27 12/22/96 -Miami 31, at N.Y. Jets 28 Miami 31, at N.Y. Jets 20 at Miami 24, N.Y. Jets 17 10/12/97 -11/9/97 – 10/4/98 at N.Y. Jets 20, Miami 9 12/13/98 -N.Y. Jets 21, at Miami 16 12/12/99 at N.Y. Jets 28, Miami 20 12/27/99 – N.Y. Jets 38, at Miami 31 10/23/00 at N.Y. Jets 40, Miami 37 (ot) 11/19/00 -N.Y. Jets 20, at Miami 3 at N.Y. Jets 21, Miami 17 10/14/01 -11/18/01 -N.Y. Jets 24, at Miami 0 at Miami 30, N.Y. Jets 3 9/22/02 at N.Y. Jets 13, Miami 10 11/10/02 -9/14/03 -Miami 21, at N.Y. Jets 10 12/28/03 at Miami 23, N.Y. Jets 21 10/3/04 -N.Y. Jets 17, at Miami 9 11/1/04 at N.Y. Jets 41, Miami 14 9/18/05 at N.Y. Jets 17, Miami 7 12/18/05 at Miami 24, N.Y. Jets 20 at N.Y. Jets 20, Miami 17 10/15/06 -12/25/06 -N.Y. Jets 13, at Miami 10 at N.Y. Jets 31, Miami 28 9/23/07 -N.Y. Jets 40, at Miami 13 12/2/07 9/7/08 N.Y. Jets 20, at Miami 14 12/28/08 -Miami 24, at N.Y. Jets 17 10/12/09 at Miami 31, N.Y. Jets 27 11/1/09 -Miami 30, at N.Y. Jets 25 9/26/10 -N.Y. Jets 31, at Miami 23 12/12/10 -Miami 10, at N.Y. Jets 6 at N.Y. Jets 24, Miami 6 10/17/11 at Miami 19, N.Y. Jets 17 1/1/12 9/23/12 -N.Y. Jets 23, at Miami 20 (ot) Miami 30, at N.Y. Jets 9 10/28/12 -Miami 23, at N.Y. Jets 3 12/1/13 -

N.Y. Jets 37, at Miami 24 10/4/15 -N.Y. Jets 27, at Miami 14 (at London, England) 11/29/15 at N.Y. Jets 38, Miami 20

11/6/16 at Miami 27, N.Y. Jets 23 Miami 34, at N.Y. Jets 13 12/17/16 -

12/29/13 -

12/1/14 –

12/28/14 -

9/2/66

# OAKLAND 19, MIAMI 17 (1 tie)

N.Y. Jets 20, at Miami 7

Miami 16, at N.Y. Jets 13

## (formerly Los Angeles)

Oakland 23, at Miami 14 at Oakland 21, Miami 10 10/9/66 11/19/67 – at Oakland 31, Miami 17 9/21/68 -Oakland 47, at Miami 21 at Oakland 20, Miami 17 9/20/69 10/4/69 at Miami 20, Oakland 20 (tie) at Miami 20, Oakland 13 \*at Oakland 21, Miami 14 10/3/70 -12/27/70 -9/23/73 at Oakland 12, Miami 7 (at Berkeley) 12/30/73 -\*\*at Miami 27, Oakland 10 \*at Oakland 28, Miami 26 12/21/74 -9/22/75 -Oakland 31, at Miami 21 12/10/78 at Miami 23, Oakland 6 at Oakland 13, Miami 3 10/8/79 -11/2/80 at Oakland 16, Miami 10 11/15/81 -Oakland 33, at Miami 17

9/19/83 - at L.A. Raiders 27, Miami 14 12/2/84 -L.A. Raiders 45, at Miami 34 10/19/86 -L.A. Raiders 30, at Miami 28 10/9/88 -Miami 24, at L.A. Raiders 14 11/19/90 -L.A. Raiders 13, at Miami 10 12/14/92 - at Miami 20, L.A. Raiders 7 at Miami 20, L.A. Raiders 17(ot) 10/16/94 at Oakland 17, Miami 7 12/1/96 -11/30/97 -Miami 34, at Oakland 16 12/6/98 -Miami 27, at Oakland 17 10/31/99 -Miami 16, at Oakland 9 \*at Oakland 27, Miami 0 1/6/01 9/23/01 at Miami 18, Oakland 15 12/15/02 at Miami 23, Oakland 17 11/27/05 -Miami 33, at Oakland 21 9/30/07 -Oakland 35, at Miami 17 11/16/08 at Miami 17, Oakland 15 11/28/10 -Miami 33, at Oakland 17 at Miami 34, Oakland 14 at Miami 35, Oakland 13 12/4/11 -9/16/12 9/28/14 Miami 38, at Oakland 14 (at London, England)

## MIAMI 8, PHILADELPHIA 6

at Philadelphia 24, Miami 17 11/8/70 – 10/12/75 at Miami 24, Philadelphia 16 9/24/78 at Philadelphia 17, Miami 3 11/30/81 - at Miami 13, Philadelphia 10 11/11/84 - at Miami 24, Philadelphia 23 12/13/87 - Miami 28, at Philadelphia 10 at Miami 23, Philadelphia 20 (ot) 12/9/90 -Miami 19, at Philadelphia 14 11/14/93 -10/20/96 at Philadelphia 35, Miami 28 10/24/99 at Miami 16, Philadelphia 13 12/15/03 -Philadelphia 34, at Miami 27 11/18/07 at Philadelphia 17, Miami 7 12/11/11 -Philadelphia 26, at Miami 10 11/15/15 - Miami 20, at Philadelphia 19

### PITTSBURGH 14, MIAMI 13

at Miami 24, Pittsburgh 21 11/14/71 -\*\*Miami 21, at Pittsburgh 17 at Miami 30, Pittsburgh 26 12/31/72 -12/3/73 -11/14/76 at Pittsburgh 14, Miami 3 12/30/79 -\*at Pittsburgh 34, Miami 14 11/30/80 at Pittsburgh 23, Miami 10 at Miami 30, Pittsburgh 10 9/10/81 -10/7/84 -Miami 31, at Pittsburgh 7 \*\*at Miami 45, Pittsburgh 28 1/6/85 10/6/85 at Miami 24, Pittsburgh 20 at Miami 35, Pittsburgh 24 11/1/87 -12/18/88 at Pittsburgh 40, Miami 24 Pittsburgh 34, at Miami 14 11/26/89 -9/30/90 -Miami 28, at Pittsburgh 6 12/13/93 - Pittsburgh 21, at Miami 20 11/20/94 at Pittsburgh 16, Miami 13 (ot) 9/18/95 – at Miami 23, Pittsburgh 10 11/25/96 - Pittsburgh 24, at Miami 17 9/20/98 at Miami 21, Pittsburgh 0 9/26/04 Pittsburgh 13, at Miami 3 9/7/06 at Pittsburgh 28, Miami 17 11/26/07 at Pittsburgh 3, Miami 0 1/3/10 Pittsburgh 30, at Miami 24 10/24/10 -Pittsburgh 23, at Miami 22 12/8/13 Miami 34, at Pittsburgh 28 10/16/16 at Miami 30, Pittsburgh 15 1/8/17 \*at Pittsburgh 30, Miami 12

## MIAMI 7, SAN FRANCISCO 6

9/16/73 at Miami 21, San Francisco 13 9/25/77 - Miami 19, at San Francisco 15 11/16/80 - at Miami 17, San Francisco 13 11/6/83 - Miami 20, at San Francisco 17 1/20/85 - \*\*\*San Francisco 38, Miami 16 9/28/86 - San Francisco 31, at Miami 16 12/6/92 – at San Francisco 27, Miami 3 11/20/95 - San Francisco 44, at Miami 20 12/16/01 – at San Francisco 21, Miami 0 11/28/04 – Miami 24, at San Francisco 17 12/14/08 - at Miami 14, San Francisco 9 12/9/12 - at San Francisco 27, Miami 13 11/27/16 - at Miami 31, San Francisco 24

## MIAMI 10, SEATTLE 5

10/23/77 - at Miami 31, Seattle 13 9/9/79 - at Miami 19, Seattle 10 12/31/83 -\*Seattle 27, at Miami 20 12/29/84 - \*at Miami 31, Seattle 10 10/4/87 – at Seattle 24, Miami 20 12/16/90 - at Miami 24, Seattle 17 9/27/92 - Miami 19, at Seattle 17 10/6/96 - Seattle 22, at Miami 15 1/9/00 - \*Miami 20, at Seattle 17 9/3/00 – at Miami 23, Seattle 0 10/28/01 – Miami 24, at Seattle 20 11/21/04 - at Seattle 24, Miami 17 11/9/08 - at Miami 21, Seattle 19 11/25/12 - at Miami 24, Seattle 21 9/11/16 - at Seattle 12, Miami 10

# MIAMI 5, TAMPA BAY 5

10/24/76 - Miami 23, at Tampa Bay 20 11/29/82 – at Tampa Bay 23, Miami 17 10/20/85 – at Miami 41, Tampa Bay 38 10/30/88 – Miami 17, at Tampa Bay 14 12/1/91 - at Miami 33, Tampa Bay 14 9/21/97 - at Tampa Bay 31, Miami 21 12/10/00 – Tampa Bay 16, at Miami 13 10/16/05 – at Tampa Bay 27, Miami 13 11/15/09 – at Miami 25, Tampa Bay 23 11/11/13 - at Tampa Bay 22, Miami 19

# MIAMI 19, TENNESSEE 17

(formerly Houston) 10/23/66 - Miami 20, at Houston 13 12/18/66 - at Miami 29, Houston 28 12/3/67 - at Houston 17, Miami 14 12/23/67 - Houston 41, at Miami 10 9/14/68 - Houston 24, at Miami 10 10/6/68 – Miami 24, at Houston 7 9/28/69 – at Houston 22, Miami 10 11/23/69 - Houston 32, at Miami 7

9/27/70 - Miami 20, at Houston 10 9/24/72 at Miami 34, Houston 13 11/16/75 at Houston 20, Miami 19 10/2/77 – at Miami 27, Houston 7 11/20/78 at Houston 35, Miami 30 12/24/78 -\*Houston 17, at Miami 9 11/5/79 – Houston 9, at Miami 6 9/20/81 -Miami 16, at Houston 10 12/4/83 - Miami 24, at Houston 17 10/14/84 at Miami 28, Houston 10 9/8/85 – at Houston 26, Miami 23 11/2/86 at Miami 28, Houston 7 10/1/89 – at Houston 39, Miami 7 10/20/91 - Houston 17, at Miami 13 11/22/92 at Miami 19, Houston 16 11/17/96 -Miami 23, at Houston 20 9/7/97 – at Miami 16, Tennessee 13 (ot) 11/7/99 – at Miami 17, Tennessee 0 9/9/01 – Miami 31, at Tennessee 23 at Tennessee 31, Miami 7 11/9/03 -9/11/04# - Tennessee 17, at Miami 7 12/24/05 – at Miami 24, Tennessee 10 9/24/06 – at Miami 13, Tennessee 10 12/20/09 at Tennessee 27, Miami 24 (ot) 11/14/10 at Miami 29, Tennessee 17 11/11/12 -Tennessee 37, at Miami 3 10/18/15 - Miami 38, at Tennessee 10 10/9/16 - Tennessee 30, at Miami 17

#### MIAMI 9, WASHINGTON 5

\*\*\* Miami 14, Washington 7 1/14/73 -10/13/74 at Washington 20, Miami 17 12/3/78 -Miami 16, at Washington 0 at Miami 13, Washington 10 10/18/81 -\*\*\* Washington 27, Miami 17 1/30/83 -9/2/84 Miami 35, at Washington 17 12/20/87 at Miami 23, Washington 21 12/2/90 at Washington 42, Miami 20 10/4/93 - at Miami 17, Washington 10 1/2/00 - at Washington 21, Miami 10 11/23/03 - at Miami 24, Washington 23 9/9/07 at Washington 16, Miami 13(ot) 11/13/11 - at Miami 20, Washington 9 9/13/15 - Miami 17, at Washington 10

\* AFC Playoff \*\* Ar C \*\*\*Super Bowl \*\* AFC Championship

- \$ Game originally scheduled for 9/7/92
- @ Game originally scheduled for 10/26/97 # - Game originally scheduled for 9/12/04
- % Game originally scheduled for 10/23/05

### RECORD ROOKIE RETURNERS

During the 2016 season, rookie running back Kenyan Drake scored on a 96-yard kickoff return against the N.Y. Jets and rookie wide receiver Jakeem Grant scored on a 74-yard punt return against the Tennessee Titans. It was the fifth time in Dolphins history that the team had returned a kickoff and punt return for a touchdown in the same season (2012, 1989, 1981 and 1970). It also marked just the second time in Dolphins history and fourth in NFL history (since the merger in 1970) that a team had returned a kickoff and punt for a touchdown in the same season by two different rookies. Tommy Vigorito (punt return) and Fulton Walker (kickoff return) accomplished the feat for the Dolphins in 1981. The others were Philadelphia in 2008 (DeSean Jackson and Quintin Demps) and Buffalo in 1973 (Bill Cahill and Wallace Francis).

# ALL-TIME DOLPHINS WON-LOST RECORDS

(includes postseason games)							
OPPONENT	w	L	Т	PCT.	PTS.	OPP.	LAST MTG.
Arizona	9	3	0	.750	326	200	2016
Atlanta	8	4	Ö	.667	250	223	2013
Baltimore	6	8	Ö	.429	215	283	2016
Buffalo	60	45	1	.571	2279	2080	2016
Carolina	4	1	0	.800	103	76	2013
Chicago	8	4	0	.667	304	208	2014
Cincinnati	16	6	Ō	.727	503	381	2016
Cleveland	11	8	0	.579	366	370	2016
Dallas	7	7	0	.500	251	289	2015
Denver	11	6	1	.639	406	355	2014
Detroit	7	4	0	.636	298	208	2014
Green Bay	10	4	0	.714	333	256	2014
Houston	1	7	0	.125	169	195	2015
Indianapolis	47	26	0	.644	1639	1248	2015
Jackson ville	4	4	0	.500	147	173	2015
Kansas City	16	13	0	.552	572	595	2014
Los Angelés Chargers	17	15	0	.531	751	704	2016
Los Angeles Rams	11	2	0	.846	319	228	2016
Minnesota	8	4	0	.667	254	219	2014
New England	53	50	0	.515	2199	2203	2016
New Orleans	6	5	0	.545	246	227	2013
New York Giants	2	6	0	.250	121	143	2015
New York Jets	49	53	1	.481	2251	2199	2016
Oakland	17	19	1	.473	749	745	2014
Philadelphia	8	6	0	.571	259	278	2015
Pittsburgh	13	14	0	.481	569	545	2016
San Francisco	7	6	0	.538	214	296	2016
Seattle	10	5	0	.667	318	253	2016
<u>T</u> ampa Bay	5	5	0	.500	222	228	2013
lennessee	19	17	0	.528	676	682	2016
Washington	9	5	0	.643	256	233	2015
TOTALS	459	362	4	.559	17,565	16,323	

	MIAM	I IN F	PRES	SEAS	ON		
OPPONENT	W	L	Т	PCT.	PTS.	OPP.	LAST MTG.
Arizona	1 7 3 2	0 8 0 3	0 0 1 0	1.000 .467 .875 .400	28 249 99 104	7 287 72 100	1978 2016 1987 2015
Chicago Cincinnati Cleveland Dallas	4 4 0 3	9 3 1 7	1 0 0 0	.321 .571 .000 .300	216 120 10 198	230 117 17 232	2015 1975 1986 2016
Denver  Detroit  Green Bay  Houston	6 6 4 1	5 1 5 1	0 0 0	.545 .857 .444 .500	240 180 139 41	222 134 141 27	1997 1999 2001 2013
Indianapolis Jacksonville Kansas City Los Angeles Chargers	2 6 3 1	2 4 1 3	0 0 1 0	.500 .600 .700 .250	67 206 84 62	61 183 67 91	1984 2013 2008 2001
Los Angeles Rams Minnesota New England New Orleans New York Giants	3 8 1 14 7	2 12 1 7	0 0 0 0	.600 .400 .500 .667 1.000	83 317 30 374 168	84 391 19 312 96	2014 2001 1969 2013 2016
New York Glants New York Jets Oakland Philadelphia	0 3 5	1 0 4	0 0 0	.000 1.000 .556	14 71 153	31 57 128	1966 1991 1990

OPPONENT	W	L	Т	PCT.	PTS.	OPP.	LAST MTG.
Pittsburgh	2	2	0	.500	53	54	2005
San Francisco	3	0	1	.875	82	65	1998
Seattle	1	0	0	1.000	24	7	1980
Tampa Bay	17	13	0	.507	480	454	2015
Tennessee	1	2	0	.333	30	53	2016
Washington	9	5	0	.643	307	238	2004
TOTALS	127	102	4	.554	4,229	3,977	

# **2016 DOLPHINS PRESEASON STATISTICS**

PRESEASON RESULTS (2-2) SCORE

27-10

DATE

Aua. 12

OPPONENT

at New York Giants

Sacked/Yards Lost .....

Gross Yards.....

Att./Completions .....

Completion Pct.....

Had Intercepted ..... PUNTS/AVERAGE.....

NET PUNTING AVG.

PENALTIES/YARDS.....

FUMBLES/BALL LOST .....

TOUCHDOWNS .....

Rushing .....

W/L

9/59

838

66.9

127/85

24/42 5

24/36.3

31/255

6/2

8

4

4

W

ATTENDANCE

9/54

797

68.9

106/73

19/45 7

19/37.8

29/253

12/4

9 7

2

73.575

,	at i to it out out its	_,	• • • • • • • • • • • • • • • • • • • •	, 0,0,0
Aug. 19	at Dallas	14-41	L	82,862
AUG. 25	ATLANTA (AT ORLANDO)	17-6	W	45,974
SEPT. 1	TENNESSEE	10-21	L	48,192
	TEAM	1 STATIS	STICS	
			DOLPHINS	OPPONENTS
TOTAL FIRS	ST DOWNS		68	71
Rushing .			21	24
			40	38
Penalty		7	9	
Third Dov	vn: Made/Att	24/57	10/44	
	vn Pct		42.1	22.7
Fourth Do	own: Made/Att		2/5	2/5
Fourth Do	own Pct		40.0	40.0
POSSESSIC	N AVG		30:53	29:07
TOTAL NET	Γ YARDS		1134	1230
Avg. Per	Game		283.5	307.5
Total Play	'S		250	227
Avg. Per l	Play		4.5	5.4
NET YARDS	S RUSHING		355	487
	Game		88.8	121.8
	nes		114	112
	S PASSING		779	743
Avg. Per (	Game			185.8
C   IA/	The state of the s		0.450	0 / - 1

Score By Quarters	1	2	3	4	ОТ	Total
DOLPHINS	0	45	16	7	0	68
OPPONENTS	31	30	17	Λ	Λ	78

		RUSHING	ì		
	NO.	YDS.	AVG.	LG	TD
Dan. Thomas Pead	32 15	104 99	3.3 6.6	10 45	1 0

Ajayi	18	49	2.7	16	0
Tannehill	4	38	9.5	22	0
D. Williams	20	35	1.8	13	2
Dysert	7	19	2.7	9	0
Drake	4	6	1.5	3	0
Foster	7	5	0.7	6	1
Moore	2	5	2.5	9	0
Douglas	1	0	0.0	0	0
Doughty	4	-5	-1.3	0	0
DOLPHINS	114	355	3.1	45	4
OPPONENTS	112	487	4.3	26	7

# **PASSING**

								SACK/	
	ATT.	COMP.	YDS.	PCT.	TD	INT.	LG	LOST	RATING
Tannehill	53	34	325	64.2	2	1	55	1/4	85.8
Dysert	31	20	202	64.5	1	1	21	0/0	80.3
Doughty	28	20	185	71.4	0	0	33	5/38	89.1
Moore	15	11	126	73.3	1	1	51t	3/17	92.6
DOLPHINS OPPONENTS	127 106	85 73	838 797	66.9 68.9	4 2	3 5	55 58	9/59 9/54	86.0 77.4

# RECEIVING

	NO.	YDS.	AVG.	LG	TD
Landry	9	74	8.2	16	0
Stills	8	124	15.5	55	2
Whalen	7	75	10.7	20	0
D. Jones	6	72	12.0	21	0
Carroo	6	40	6.7	9	0
Grant	5	73	14.6	24	0
Pead	5	41	8.2	30	0
D. Williams	5	18	3.6	10	0
Scott	4	37	9.3	13	0
Parker	4	24	6.0	11	0
Sims	4	23	5.8	9	0
Dan. Thomas	4	11	2.8	4	0
Hazel	3	65	21.7	51t	1
Cruz	3	28	9.3	19	0
Duarte	3	27	9.0	16t	1
M. Gray	2	30	15.0	21	0
Foster	2	20	10.0	16	0
Ajayi	2	12	6.0	6	0
Cameron	2	11	5.5	6	0
Drake	1	33	33.0	33	0
DOLPHINS	85	838	9.9	55	4
OPPONENTS	73	797	10.9	58	2

# INTERCEPTIONS

	NO.	YDS.	AVG.	LG	TD
B. McCain	2	35	17.5	27	0
Lippett	1	22	22.0	22	0
R. Jones	1	17	17.0	17	0
Hendy	1	4	4.0	4	0
DOLPHINS	5	78	15.6	27	0
OPPONENTS	3	19	6.3	19	0

# **PUNTING**

	NO.	YDS.	AVG.	NET	ТВ	IN 20	LG	BLK
Darr	24	1019	42.5	36.3	1	8	58	0
DOLPHINS OPPONENTS	24 19	1019 869	42.5 45.7	36.3 37.8	1 2	8 6	58 68	0

PUNT RETURNS								
	RET.	FC	YDS.	AVG.	LG	TD		
Grant	7	1	86	12.3	28	0		
Cruz	2	2	16	8.0	10	0		
Whalen	1	1	9	9.0	9	0		
DOLPHINS OPPONENTS	10 15	4 4	111 128	11.1 8.5	28 27	0		

1/			DE		10		-
K	ICK	( )I	 R.	- 11	IK	N	•

	NO.	YDS.	AVG.	LG	TD
Grant	4	102	25.5	30	0
Drake	2	45	22.5	23	0
D. Williams	1	15	15.0	15	0
Whalen	1	8	8.0	8	0
DOLPHINS	8	170	21.3	30	0
OPPONENTS	6	148	24.7	49	0

# **FIELD GOALS**

	1-19	20-29	30-39	40-49	50+	TOTALS
Franks	0/0	0/0	1/2	1/1	0/0	2/3
Koehn	0/0	1/1	0/0	1/1	0/0	2/2
DOLPHINS	0/0	1/1	1/2	2/2	0/0	4/5
OPPONENTS	0/0	2/2	1/1	0/0	2/2	5/5

# **SCORING**

	TOTAL	TDR	TDP	TDRt	PAT	FG	S	2-PT	TP
Franks	. 0	0	0	0	7/7	2/3	0	0	13
Stills	. 2	0	2	0	0/0	0/0	0	0	12
D. Williams	. 2	2	0	0	0/0	0/0	0	0	12
Koehn	. 0	0	0	0	1/1	2/2	0	0	7
Duarte	. 1	0	1	0	0/0	0/0	0	0	6
Foster	. 1	1	0	0	0/0	0/0	0	0	6
Hazel	. 1	0	1	0	0/0	0/0	0	0	6
Dan. Thomas	. 1	1	0	0	0/0	0/0	0	0	6
DOLPHINS	. 8	4	4	0	8/8	4/5	0	0	68
OPPONENTS	⊤₩	O-PC	INT (	ONVE	-RSIOI	\\\$ <sup>5/5</sup>	0	0	78

DOLPHINS 0/0, OPPONENTS 0/0

# **SACKS**

SACKS: Warmsley 3.0, Aikens 1.0, C. Jones 1.0, Laing 1.0, C. McCain 1.0, Reed 1.0, TEAM 1.0

**DOLPHINS 9.0, OPPONENTS 9.0** 

# **2016 PRESEASON DEFENSIVE STATISTICS**

PLAYER	SOLO	ASST.	TOTAL TACK.	SACKS/ YDS	TACKLES FOR LOSS	QB HITS	INTS/ YDS	PASS DEF.	FUM. FOR.	FUM. REC.
Hull	11	10	21	0.0/0.0	0	0	0/0	0	0	0
Gary	11	4	15	0.0/0.0	1	0	0/0	0	1	0
Hewitt	9	5	14	0.0/0.0	0	0	0/0	0	0	0
Paysinger	7	5	12	0.0/0.0	1	0	0/0	0	0	1
Laing	7	2	9	1.0/8.0	4	2	0/0	0	0	0
Aikens	6	2	8	1.0/5.0	0	0	0/0	0	1	0
M. Thoma	s 6	2	8	0.0/0.0	0	0	0/0	0	1	1
Burgess	6	2	8	0.0/0.0	1	0	0/0	0	0	0
Abdul-Que	ddus 6	2	8	0.0/0.0	0	0	0/0	0	0	0

PLAYER	SOLO	ASST.	TOTAL TACK.	SACKS/ YDS	TACKLES FOR LOSS	QB HITS	INTS/ YDS	PASS DEF.	FUM. FOR.	FUM. REC.
Alonso	6	2	8	0.0/0.0	0	1	0/0	0	0	0
Lippett	6	1	7	0.0/0.0	0	0	1/22	1	0	0
C. Jones	5	2	7	1.0/7.0	2	2	0/0	0	0	0
Warmsley	6	0	6	3.0/19.0	2	3	0/0	0	1	0
Lucas	5	1	6	0.0/0.0	0	1	0/0	0	0	0
Fede	4	2	6	0.0/0.0	1	1	0/0	0	0	0
J-M. Johns	son 5	0	5	0.0/0.0	0	0	0/0	1	0	0
Melvin	5	0	5	0.0/0.0	0	0	0/0	0	0	0
B. McCain	3	2	5	0.0/0.0	0	0	2/35	4	0	0
Hendy	3	2	5	0.0/0.0	0	0	1/4	2	0	0
Branch	3	2	5	0.0/0.0	1	1	0/0	1	0	0
Suh	3	2	5	0.0/0.0	1	0	0/0	0	0	0
Maxwell	4	0	4	0.0/0.0	0	0	0/0	1	0	0
Gray	4	0	4	0.0/0.0	1	0	0/0	0	0	0
Harris	3	1	4	0.0/0.0	0	0	0/0	1	0	0
Jenkins	3	1	4	0.0/0.0	0	0	0/0	0	0	0
Misi	3	1	4	0.0/0.0	0	0	0/0	0	0	0
R. Jones	2	2	4	0.0/0.0	0	0	1/17	1	0	0
C. McCain	3	0	3	1.0/1.0	2	1	0/0	0	0	0
Howard	3	0	3	0.0/0.0	0	0	0/0	0	0	0
Louis-Jean	1 2	1	3	0.0/0.0	0	0	0/0	0	0	0
Coleman	1	2	3	0.0/0.0	0	0	0/0	0	0	1
M.Williams	s 1	1	2	0.0/0.0	0	0	0/0	0	0	0
J. Williams	s 1	1	2	0.0/0.0	1	1	0/0	0	0	0
Reed	1	0	1	1.0/5.0	1	1	0/0	0	0	0
Pitts	1	0	1	0.0/0.0	0	0	0/0	1	0	0
Blount	0	1	1	0.0/0.0	0	0	0/0	0	0	0
Phillips	0	0	0	0.0/0.0	0	1	0/0	0	0	0
Wake	0	0	0	0.0/0.0	0	1	0/0	0	0	0

**NOTE:** Special teams and miscellaneous tackles not included above.

# 2016 PRESEASON SPECIAL TEAMS STATISTICS

PLAYER	SOLO	ASST.	TOTAL TACK.	FUM. FOR.	FUM. REC.	BLOCKED FG	BLOCKED PATs	BLOCKED PUNTS
			,	FOR.	REC.		- FAIS	
Hull	4	2	6	l l	0	Ü	0	0
Hendy	3	0	3	0	0	0	0	0
Burgess	0	2	2	0	0	0	0	0
M. Gray	2	0	2	0	0	0	0	0
DiSalvo	2	0	2	0	0	0	0	0
Gary	1	0	1	0	0	0	0	0
Lucas	0	1	1	0	0	0	0	0
Fede	0	1	1	0	0	0	0	0
J.M. Johnson	1	0	1	0	0	0	0	0
Melvin	0	1	1	0	0	0	0	0
B. McCain	0	1	1	0	0	0	0	0
T. Gray	1	0	1	0	0	0	0	0
B. Harris	0	1	1	0	0	0	0	0
Blount	0	1	1	0	0	0	0	0
Dan. Thomas	1	0	1	1	0	0	0	0
Scott	1	0	1	0	0	0	0	0
Duarte	1	0	1	0	0	0	0	0
Carroo	1	0	1	0	0	0	0	0
D. Jones	0	1	1	0	0	0	0	0
Koehn	0	1	1	0	0	0	0	0

# 2016 PRESEASON GAME SUMMARIES

### PRESEASON GAME 1

MIAMI 27, N.Y. GIANTS 10 AUG. 12, 2016 METLIFE STADIUM EAST RUTHERFORD, N.J.

The Dolphins scored 17 points in the second quarter off three takeaways and went on to defeat the Giants 27-10 for their first victory in a preseason opener since 2011. Defensive backs Bobby McCain and A.J. Hendy had interceptions, and linebacker Spencer Paysinger recovered a fumble after safety Walt Aikens knocked the ball loose from quarterback Ryan Nassib. After the Dolphins turned McCain's interception into a 49-yard field goal by Andrew Franks, Damien Williams scored on a 5-yard run and Matt Moore hit Matt Hazel with a 51-yard touchdown pass to turn a 10-0 deficit into a 17-10 halftime lead. Rookie kicker Marshall Koehn added a 28-yard field goal in the third quarter before Zac Dysert threw a 16yard touchdown pass to tight end Thomas Duarte on fourth-and-1 after defensive tackle Deandre Coleman recovered a Giants fumble. The Dolphins offense struggled at the outset as it failed to register a first down in the first five possessions, but things turned around after McCain's interception. The star on offense might well have been rookie wide receiver Jakeem Grant, who had four catches for 68 yards. Grant, who also had a 27-yard punt return, had 56 receiving yards on the Dolphins' field goal drive in the third quarter. The Dolphins had success with their running game in the second half, as Isaiah Pead gained 50 yards on 10 carries and Daniel Thomas had 40 yards, also on 10 rushing attempts. Tannehill and most of the offensive starters played two series. Tannehill completed 2-of-4 passes for 8 yards. One offensive player who got a lot of playing time was first-round pick Laremy Tunsil. He entered the game at left guard in the first quarter and played into the fourth quarter. The Dolphins got the benefit of some good fortune on the go-ahead touchdown, which came on a second-and-23 late in the second quarter. Moore's pass near the right sideline went off the hands of A.J. Cruz, who appeared to be the intended receiver. The ball went right to Hazel, who was running alone behind the Giants secondary after he had gone out of bounds but reestablished himself in bounds and he made the catch and waltzed into the end zone. The 17-point second quarter was the highest-scoring quarter for the Dolphins in a preseason game since Aug. 4, 2013 when they scored 17 points in the fourth quarter against the Dallas Cowboys. Hendy's interception also came off a tipped ball, as rookie cornerback Lafayette Pitts got his hands on a deep ball thrown by Nassib. Other highlights on defense included two sacks by Julius Warmsley, a sack by Chris McCain, a tackle for a loss by Terrence Fede, and good penetration on a couple of plays by defensive tackle Jordan Phillips.

Miami	0	17	3	7	_	27
N.Y. Giants	10	0	0	0	-	10

TEAM	QTR	TIME	PLAY DESCRIPTION	DRIVE INFO	MIA	NYG
Giants	1	10:14	R.Jennings 3 yd. run (J.Brown kick)	9-74, 4:46	0	7
Giants	1	0:29	J.Brown 20 yd. Field Goal	4-9, 1:28	0	10
Dolphins	2	4:48	A.Franks 49 yd. Field Goal	7-33, 3:16	3	10
Dolphins	2	3:13	D.Williams 5 yd. run (A.Franks kick)	1-5, 0:05	10	10
Dolphins	2	0:39	M.Hazel 51 yd. pass from M.Moore (A.Franks kick)	5-61, 1:01	17	10
Dolphins	3	1:39	M.Koehn 28 yd. Field Goal	13-63, 6:48	20	10
Dolphins	4	8:15	T.Duarte 16 yd. pass from Z.Dysert (M.Koehn kick)	4-25, 1:59	27	10

#### **ATT.** - 73,575

	DOLPHINS	GIANTS
FIRST DOWNS	14	13
Rushing	5	6
Passing	9	4
Penalty	0	3
3rd-Down Efficiency	6 for 16	2 for 12
4th-Down Efficiency	1 for 1	0 for 0
TOTAL NET YARDS	296	227
Total Net Plays	65	54
Average Gain	4.6	4.2
NET YARDS RUSHING	104	158
Rushes	32	32
Yards per Rush	3.3	4.9
NET YARDS PASSING	192	69
Completed - Attempted	20-29	9-18
Yards per Pass Play	5.8	3.1
Sacked - Yards Lost	4-20	4-18
Had Intercepted	1	2
PUNTS - AVERAGE	7-304-43.4	7-334-47.7
RETURN YARDAGE	143	108
Punts - Return Yards	5-70	4-32
Kickoffs - Return Yards	3-61	3-57
Interceptions - Return Yards	2-12	1-19

PENALTIES - YARDS	9-61	7-56
FUMBLES - LOST	2-0	6-2
RED-ZONE EFFICIENCY	2 for 3	1 for 2
GOAL-TO-GO EFFICIENCY	1 for 1	1 for 2
TIME OF POSSESSION	32:53	27:07

#### INDIVIDUAL STATISTICS

RUSHING (Att-Yds-TD): Miami: I. Pead 10-50, Dan. Thomas 10-40, D. Williams 7-13-1, J. Ajayi 2-6, B. Doughty 1-0, Z. Dysert 1-(-1), M. Moore 1-(-4).

N.Y. Giants: A. Williams 9-41, P. Perkins, 7-36, S. Vereen 1-19, B. Rainey 4-17, O. Darkwa 2-16, R. Nassib 3-12, R. Jennings 3-11-1, M. Coprich 2-6, L. Thomas 1-0.

PASSING (A-C-Y-TD-I): Miami: M. Moore 14-10-122-1-1, B. Doughty 9-7-66-0-0, R. Tannehill 4-2-8-0-0, Z. Dysert 2-1-16-1-0.

N.Y. Giants: R. Nassib 15-7-75-0-2, L. Thomas 3-2-12-0-0.

RECEIVING (Rec-Yds-TD): Miami: J. Grant 4-68, L. Carroo 3-18, D. Jones 2-25, A. Cruz 2-9, Dan. Thomas 2-7, M. Hazel 1-51-1, T. Duarte 1-16-1, D. Williams 1-10, K. Stills 1-7, D. Sims 1-3, J. Landry 1-1, I. Pead 1-(-3).

N.Y. Giants: G. Davis 2-21, S. Shepard 1-24, D. Harris 1-11, R. Lewis 1-9, J. Adams 1-7, S. Vereen 1-6, M. Coprich 1-5, P. Perkins 1-4.

SACKS (Sk-Yds): Miami: J. Warmsley 2-12, W. Aikens 1-5, C. McCain 1-1.

N.Y. Giants: O. Odighizuwa 2-10, S. Maponga 1-7, G. Milhouse 1-3.

INTERCEPTIONS (Int-Yds): Miami: B. McCain 1-8, A. Hendy 1-4.

N.Y. Giants: J. Casillas 1-19.

Miami

Dallas

#### PRESEASON GAME 2

DALLAS 41, MIAMI 14 AUG. 19, 2016

AT&T STADIUM ARLINGTON, TEXAS

14

41

The Dolphins' first-team offense got extended action against the Dallas Cowboys and showed positive signs in the second preseason game of the 2016 season. Ryan Tannehill and Kenny Stills connected on two touchdown passes in the second quarter, providing the Miami highlights in a 41-14 loss at AT&T Stadium. After failing to gain a first down in two drives in the preseason opener against the New York Giants, the first-team offense went three-and-out on its first possession before Tannehill hit Stills with a 55-yard pass on the first play of the next series. That drive ended with the Dolphins stopped on fourth down after they had a first-and-goal from the 4-yard line, but Tannehill got the offense going after that. The Dolphins first had a 75-yard drive that featured a key third-down completion to DeVante Parker, a couple of roughing the passer penalties against the Cowboys and a 13-yard touchdown from Stills. The Dolphins had another 75-yard drive the next time they had the ball and the drive culminated in a 4-yard pass to Stills on thirdand-goal, three plays after Tannehill threw a 22-yard pass to running back Isaiah Pead. That last drive came after the offensive starters asked Head Coach Adam Gase to leave them in the game. Tannehill finished the game 12-for-20 for 162 yards and the two touchdowns, and he also gained 16 yards on two rushing attempts. The two runs came on consecutive plays and both were called. Along with Parker, running back Arian Foster made his preseason debut after being kept out of the game against the Giants. Rookie firstround pick Laremy Tunsil and veteran Jermon Bushrod started at quard against the Cowboys after Dallas Thomas and Billy Turner got the call against the Giants. The defense also had a lot of new faces against Dallas, as Ndamukong Suh, Mario Williams, Reshad Jones, Jason Jones and Byron Maxwell all played after sitting out the preseason opener.

					_	
M	QTR	TIME	PLAY DESCRIPTION	DRIVE INFO	MIA	DAL
vboys	: 1	6:03	A.Morris 15 yd. run (D.Bailey kick)	6-72, 3:41	0	7
vboys	2	14:16	D.Bryant 28 yd. pass from D.Prescott (D.Bailey kick)	7-95, 3:39	0	14
phins	2	10:39	K.Stills 13 yd. pass from R.Tannehill (A.Franks kick)	9-75, 3:37	7	14
vboys	2	6:32	D.Prescott 20 yd. run (D.Bailey kick)	7-75, 4:07	7	21
phins	2	2:47	K.Stills 3 yd. pass from R.Tannehill (A.Franks kick)	11-75, 3:45	14	21
vboys	2	1:14	D.Bailey 51 yd. Field Goal	7-42, 1:33	14	24
vboys	2	0:19	D.Bailey 24 yd. Field Goal	4-0, 0:25	14	27
vboys	3	11:41	B.Butler 1 yd. pass from D.Prescott (D.Bailey kick)	2-59, 0:54	14	34
vboys	3	6:07	D.Prescott 1 yd. run (D.Bailey kick)	6-15, 2:51	14	41
֡	vboys vboys phins vboys phins vboys vboys vboys	vboys 1	wboys         1         6:03           wboys         2         14:16           phins         2         10:39           wboys         2         6:32           phins         2         2:47           wboys         2         1:14           wboys         3         11:41	vboys 1 6:03 A.Morris 15 yd. run (D.Bailey kick) vboys 2 14:16 D.Bryant 28 yd. pass from D.Prescott (D.Bailey kick) phins 2 10:39 K.Stills 13 yd. pass from R.Tannehill (A.Franks kick) vboys 2 6:32 D.Prescott 20 yd. run (D.Bailey kick) phins 2 2:47 K.Stills 3 yd. pass from R.Tannehill (A.Franks kick) vboys 2 1:14 D.Bailey 51 yd. Field Goal vboys 2 0:19 D.Bailey 24 yd. Field Goal vboys 3 11:41 B.Butler 1 yd. pass from D.Prescott (D.Bailey kick)	vboys         1         6:03         A.Morris 15 yd. run (D.Bailey kick)         6-72, 3:41           vboys         2         14:16         D.Bryant 28 yd. pass from D.Prescott (D.Bailey kick)         7-95, 3:39           phins         2         10:39         K.Stills 13 yd. pass from R.Tannehill (A.Franks kick)         9-75, 3:37           vboys         2         6:32         D.Prescott 20 yd. run (D.Bailey kick)         7-75, 4:07           phins         2         2:47         K.Stills 3 yd. pass from R.Tannehill (A.Franks kick)         11-75, 3:45           vboys         2         1:14         D.Bailey 51 yd. Field Goal         7-42, 1:33           vboys         3         11:41         B.Butler 1 yd. pass from D.Prescott (D.Bailey kick)         2-59, 0:54	vboys         1         6:03         A.Morris 15 yd. run (D.Bailey kick)         6-72, 3:41         0           vboys         2         14:16         D.Bryant 28 yd. pass from D.Prescott (D.Bailey kick)         7-95, 3:39         0           phins         2         10:39         K.Stills 13 yd. pass from R.Tannehill (A.Franks kick)         9-75, 3:37         7           vboys         2         6:32         D.Prescott 20 yd. run (D.Bailey kick)         7-75, 4:07         7           phins         2         2:47         K.Stills 3 yd. pass from R.Tannehill (A.Franks kick)         11-75, 3:45         14           vboys         2         1:14         D.Bailey 51 yd. Field Goal         7-42, 1:33         14           vboys         3         11:41         B.Butler 1 yd. pass from D.Prescott (D.Bailey kick)         2-59, 0:54         14

14

20

14

#### ATT. - 82.862

	DOLPHINS	COWBOYS
FIRST DOWNS	19	24
Rushing	4	9
Passing	11	13
Penalty	4	2
3rd-Down Efficiency	7 for 14	2 for 9
4th-Down Efficiency	0 for 2	1 for 1

TOTAL NET YARDS	314	433
Total Net Plays	62	58
Average Gain	5.1	7.5
NET YARDS RUSHING	120	170
Rushes	29	34
Yards per Rush	4.1	5.0
NET YARDS PASSING	194	263
Completed - Attempted	18-30	17-24
Yards per Pass Play	5.9	11.0
Sacked - Yards Lost	3-23	0-0
Had Intercepted	0	0
PUNTS - AVERAGE	5-200-40.0	4-166-41.5
RETURN YARDAGE	73	52
Punts - Return Yards	4-24	4-52
Kickoffs - Return Yards	2-49	0-0
Interceptions - Return Yards	0-0	0-0
PENALTIĖS - YARDS	10-79	12-113
FUMBLES - LOST	1-1	0-0
RED-ZONE EFFICIENCY	2 for 4	4 for 5
GOAL-TO-GO EFFICIENCY	1 for 2	2 for 3
TIME OF POSSESSION	30:09	29:51
THAT OF LOSSESSION	30.07	27.31

#### INDIVIDUAL STATISTICS

RUSHING (Att-Yds-TD): Miami: I. Pead 4-48, Dan. Thomas 7-30, J. Ajayi 6-19, R. Tannehill 2-16, M. Moore 1-9, D. Williams 4-2, Z. Dysert 2-2, B. Doughty 1-(-1), A. Foster 2-(-5).

Dallas: A. Morris 13-85-1, D. Jackson 14-43, D. Prescott 3-28-2, K. Smith 3-13, J. Showers 1-1.

PASSING (A-C-Y-TD-I): Miami: R. Tannehill 20-12-162-2-0, Z. Dysert 6-3-44-0-0, B. Doughty 3-2-7-0-0, M. Moore 1-1-4-0-0.

Dallas: D. Prescott 15-12-199-2-0, T. Romo 5-4-49-0-0, J. Showers 4-1-15-0-0.

RECEIVING (Rec-Yds-TD): Miami: J. Landry 4-33, K. Stills 3-71-2, D. Jones 2-36, D. Parker 2-16, M. Hazel 2-14, D. Sims 2-11, I. Pead 1-30, J. Cameron 1-5, D. Williams 1-1.

Dallas: B. Butler 3-74-1, D. Bryant 2-46-1, G. Swaim 2-29, J. Witten 2-24, C. Beasley 2-21, L. Whitehead 1-18, A. Morris 1-15, D. Jackson 1-15, T. Williams 1-12, G. Escobar 1-8, A. Jones 1-1.

SACKS (Sk-Yds): Miami: None.
Dallas: S. Jenkins 1-10, K. Wilber 1-9, T. Crawford 1-4.

INTERCEPTIONS (Int-Yds): Miami: None.

Dallas: None.

## **PRESEASON GAME 3**

MIAMI 17, ATLANTA 6 AUG. 25, 2016 CAMPING WORLD STADIUM ORLANDO, FLA.

Defensive end Cameron Wake wasted little time making his presence felt Thursday in his first game action since his Achilles injury of last October. Running back Arian Foster, also coming back from an Achilles injury, also made a big impact when the Dolphins beat the Atlanta Falcons at Camping World Stadium. The Dolphins' 17-6 victory gave them a 2-1 record heading into the preseason finale against the Tennessee Titans on Sept. 1 at Hard Rock Stadium. Wake played mostly in pass-rushing situations in his limited action against Atlanta, first entering the game on a third-and-7 on Atlanta's first drive of the game. Wake got pressure on quarterback Matt Ryan to force an incompletion. Foster had five rushing attempts for 10 yards and two receptions for 20 yards, and was the major player in the Dolphins' only touchdown drive of the first half. Foster turned a short reception into a 16-yard gain after he stiff-armed Falcons firstround pick Keanu Neal, a safety, in the open field. Foster later converted a fourth-and-3 from the Atlanta 5-yard line with a 4-yard reception before scoring on a 2-yard run thanks to some nice blocking from left tackle Branden Albert and rookie first-round pick Laremy Tunsil, who made his second consecutive start at left guard. Ryan Tannehill and the first-team offense played the entire first half. Tannehill completed 22-of-29 passes for 155 yards with no touchdowns and one interception, which came off a deflection at the line of scrimmage. The Dolphins ended the first half with 199 total yards. Damien Williams scored on a 2-yard touchdown run in the third quarter, six plays after safety Michael Thomas forced and recovered an Atlanta fumble. Marshall Koehn kicked a 45-yard field goal after a touchdown pass from Zac Dysert to tight end Dominique Jones was nullified by an offensive pass interference penalty. Kenny Stills and Jarvis Landry each had four receptions in the first half. Reshad Jones and Michael Thomas both came up with turnovers, while defensive tackle Julius Warmsley recorded his third sack of the preseason. Defensive end Cedric Reed had a sack late in the fourth quarter. The defense held Atlanta to a meager 116 total yards in the first half and only 1 of 6 on third-down conversions. It was a major improvement from six days earlier when the Dolphins gave up 300 total yards in the first half of the 41-14 loss at Dallas.

Atlanta	0	3	3	0	_	6
Miami	0	7	10	0	-	17

TEAM	QTR	TIME	PLAY DESCRIPTION	DRIVE INFO	ATL	MIA
Dolphins	2	13:51	A.Foster 2 yd. run (A.Franks kick)	12-48, 5:41	0	7
Falcons	2	1:52	S.Graham 39 yd. Field Goal	9-66, 2:08	3	7
Dolphins	3	11:17	D.Williams 2 yd. run (A.Franks kick)	6-54, 2:59	3	14
Falcons	3	7:15	S.Graham 53 yd. Field Goal	7-18, 4:02	6	14
Dolphins	3	1:09	M.Koehn 45 yd. Field Goal	12-48, 6:06	6	17

#### **ATT.** - 45,974

	FALCONS	DOLPHINS
FIRST DOWNS	14	24
Rushing	1	8
Passing	11	13
Penalty	2	3
3rd-Down Efficiency	3 for 14	7 for 14
4th-Down Efficiency	1 for 4	1 for 1
TOTAL NET YARDS	292	304
Total Net Plays	60	71
Average Gain	4.9	4.3
NET YARDS RUSHING	31	78
Rushes	15	31
Yards per Rush	2.1	2.5
NET YARDS PASSING	261	226
Completed - Attempted	29-43	29-40
Yards per Pass Play	5.8	5.7
Sacked - Yards Lost	2-12	0-0
Had Intercepted	1	1
PUNTS - AVERAGE	3-125-41.7	5-209-41.8
RETURN YARDAGE	108	49
Punts - Return Yards	3-17	1-17
Kickoffs - Return Yards	3-91	1-15
Interceptions - Return Yards	1-0	1-17
PENALTIÉS - YARDS	7-59	5-74
FUMBLES - LOST	4-1	1-0
RED-ZONE EFFICIENCY	0 for 1	2 for 4
GOAL-TO-GO EFFICIENCY	0 for 1	2 for 2
TIME OF POSSESSION	25:22	34:38

#### INDIVIDUAL STATISTICS

RUSHING (Att-Yds-TD): Atlanta: B. Wilds 3-11, D. Freeman 5-8, T. Coleman 3-6, C. Gray 2-6, M. Schaub 2-0. Miami: R. Tannehill 2-22, Z. Dysert 4-18, D. Williams 5-17-1, J. Ajayi 7-11, A. Foster 5-10-1, Dan. Thomas 5-3, I. Pead 1-1, B. Doughty 2-(-4).

Thomas 5-3, I. Pead 1-1, B. Doughty 2-(-4).

PASSING (A-C-Y-TD-I): Atlanta: M. Ryan 22-12-129-0-1, M. Schaub 11-10-109-0-0, S. Renfree 10-7-35-0-0.

Miami: R. Tannehill 29-20-155-0-1. Z. Dysert 7-6-57-0-0. B. Doughty 4-3-14-0-0.

Miami: R. Tannehill 29-20-155-0-1, Z. Dysert 7-6-57-0-0, B. Doughty 4-3-14-0-0. **RECEIVING (Rec-Yds-TD):** Atlanta: A. Hooper 5-50, A. Robinson 3-70, N. Williams 3-36, J. McKissic 3-16, J. Perkins 2-25, M. Sanu 2-19, J. Tamme 2-16, C. Gray 2-12, D. Freeman 2-10, D. Glidden 2-(-4), J. Jones 1-17, J. Hardy 1-11, T. Coleman 1-(-5).

Miami: K. Stills 4-46, J. Landry 4-40, I. Pead 3-14, G. Whalen 2-27, A. Foster 2-20, J. Ajayi 2-12, D. Jones 2-11, D. Parker 2-8, D. Williams 2-2, A. Cruz 1-19, D. Sims 1-9, J. Cameron 1-6, L. Carroo 1-5, J. Grant 1-5. Dan. Thomas 1-2.

SACKS (Sk-Yds): Atlanta: None.

Miami: J. Warmsley 1-7, C. Reed 1-5.

INTERCEPTIONS (Int-Yds): Atlanta: D. Trufant 1-0.

Miami: R. Jones 1-17.

### PRESEASON GAME 4

TENNESSEE 21, MIAMI 10 SEPT. 1, 2016 HARD ROCK STADIUM MIAMI GARDENS, FLA.

The Dolphins unveiled their renovated stadium, but the preseason finale against the Tennessee Titans wasn't one to remember. The Dolphins fell behind 14-0 in the first quarter and went on to lose 21-10 in the first game at the newly named Hard Rock Stadium. The Dolphins closed out the preseason with a 2-2 record. The Dolphins kept out all but five of the players listed on the first team on their depth chart, as well as rookie first-round pick Laremy Tunsil. The five first-team players who saw action against Tennessee were guards Billy Turner and Dallas Thomas, running back Jay Ajayi, cornerback Tony Lippett and safety Isa Abdul-Quddus. Rookie draft picks Kenyan Drake and Xavien Howard both made their preseason debut, with Drake returning the opening kickoff 22 yards. Drake had a 33-yard reception out of the backfield in the third quarter that set up a 39-yard field goal by Andrew Franks. Howard started at left cornerback for the Dolphins and was credited with three tackles. All of them came on consecutive plays in the second quarter. The Dolphins' only touchdown came on a 1-yard run by Daniel Thomas, who also forced a fumble with a big hit on special teams. Zac Dysert and rookie seventh-round pick Brandon Doughty split the

quarterback duties, with Dysert playing in the first half and Doughty in the second. Dysert completed 10of-16 passes for 85 yards with one interception. Doughty was 8-of-12 for 98 yards. Doughty made some nice throws, but regretted taking an 11-yard sack on a third-and-11 from the Tennessee 33-yard line early in the fourth quarter. Cornerbacks Tony Lippett and Bobby McCain each recorded an interception, giving the Dolphins a total of five in the preseason. McCain's interception was followed by a 22-yard completion from Dysert to tight end MarQueis Gray and Thomas' touchdown. It was McCain's second interception of the preseason. Defensive end Cleyon Laing had a sack and a tackle for loss on a running play.

		iviiami		- 0		<u> </u>	U	- 1	0	
TEAM	QTR	TIME	PLAY DESC	RIPTION				DRIVE INFO	TEN	MIA
Titans	1	13:37	D.Henry 1 yo	d. run (R.Suc	cop kick)			3-21, 1:09	7	0
Titans	1	1:11	A.Andrews 1	yd. run (A.I	Rosas kick)			7-75, 4:08	14	0
Dolphins	2	13:01	Dan.Thomas	1 yd. run (A	A.Franks kick)			2-22, 0:36	14	7
Titans	2	2:44	A.Andrews 4	l yd. run (A.I	Rosas kick)			10-89, 5:49	21	7
Dolphins	3	5:41	A.Franks 39	vd. Field Go	oal			12-59, 6:31	21	10

#### **ATT.** - 48,192

	TITANS	DOLPHINS
FIRST DOWNS	20	11
Rushing	8	4
Passing	10	7
Penalty	2	0
3rd-Down Efficiency	3 for 9	4 for 13
4th-Down Efficiency	0 for 0	0 for 1
TOTAL NET YARDS	278	220
Total Net Plays	55	52
Average Gain	5.1	4.2
NET YARDS RUSHING	128	53
Rushes	31	22
Yards per Rush	4.1	2.4
NET YARDS PASSING	150	167
Completed - Attempted	18-21	18-28
Yards per Pass Play	6.3	5.6
Sacked - Yards Lost	3-24	2-16
Had Intercepted	2	1
PUNTS - AVERAGE	5-244-48.8	7-306-43.7
RETURN YARDAGE	27	94
Punts - Return Yards	4-27	0-0
Kickoffs - Return Yards	0-0	2-45
Interceptions - Return Yards	1-0	2-49
PENALTIES - YARDS	3-25	7-41
FUMBLES - LOST	2-1	2-1
RED-ZONE EFFICIENCY	3 for 3	1 for 2
GOAL-TO-GO EFFICIENCY	3 for 3	1 for 1
TIME OF POSSESSION	34:08	25:52
TIME OF TOSSESSION	34.00	25.52

#### INDIVIDUAL STATISTICS

RUSHING (Att-Yds-TD): Tennessee: D. Henry 7-62-1, A. Andrews 9-32-2, B. Sankey 8-25, D. Fluellen 4-12, A. Tanney 3-(-3).

Miami: Dán. Thomas 10-31-1, J. Ajayi 3-13, K. Drake 4-6, D. Williams 4-3, J. Douglas 1-0.

PASSING (A-C-Y-TD-I): Tennessee: A. Tanney 20-17-168-0-2, M. Cassel 1-1-6-0-0.

Miami: Z. Dysert 16-10-85-0-1, B. Doughty 12-8-98-0-0.

RECEIVING (Rec-Yds-TD): Tennessee: T. McBride 5-67, J. Hunter 3-27, H. Douglas 2-21, P. Supernaw 1-19, J. Fowler 1-12, R. Matthews 1-6, D. Henry 1-6, B. Sankey 1-6, A. Andrews 1-5, D. Fluellen 1-4, A.

Miami: G. Whalen 5-48, R. Scott 4-37, M. Gray 2-30, L. Carroo 2-17, T. Duarte 2-11, K. Drake 1-33, D. Williams 1-5, Dan. Thomas 1-2.

SACKS (Sk-Yds): Tennessee: C. Riley 1-11, A. Wallace 1-5. Miami: TEAM 1-9, C. Laing 1-8, C. Jones 1-7.

INTERCEPTIONS (Int-Yds): Tennessee: K. Byard 1-0.

Miami: B. McCain 1-27, T. Lippett 1-22.

Tennessee

# ALL-TIME PRESEASON RESULTS

1966 (0-4)			
DATE	SITE	ATT.	SCORE
8/6	at San Diego	25,712	San Diego 38, Miami 10
8/12	at Miami	36,366	Kansas Čity 33, Miami 0
8/20	at Jacksonville	11,000	N.Y. Jets 31, Miami 14
8/24	at Memphis	18,442	Denver 28, Miami 16
1967 (2-3) DATE	SITE	ATT.	SCORE
7/29	at Akron	7,000	Miami 19, Denver 2
8/5	at Akron at Memphis	21,200	Miami 19, Denver 2 Miami 10, Buffalo 7
8/12	at Miami	35,871	San Diego 20, Miami 19
8/19	at Miami	50,822	Atlanta 27, Miami 17
9/2	at Charleston	11,214	New Orleans 20, Miami 17
1968 (2-2-1)			
DATE	SITE	ATT.	SCORE
8/11	at Rochester	12,000	Miami 28, Buffalo 28
8/17	at Miami	41,909	Miami 23, Philadelphia 7
8/23 8/31	at Jacksonville at Miami	15,003 63,202	Boston 19, Miami 17 Baltimore 22, Miami 13
9/7	at Miami	31,014	Miami 19, Atlanta 13
1969 (1-5)		= :/# : :	
DATE	SITE	ATT.	SCORE
8/2	at Tampa	32,932	Minnesota 45, Miami 10
8/9	at Miami	49,592	Chicago 16, Miami 10
8/16	at Miami	31,663	Philadelphia 14, Miami 10
8/23	at Cincinnati	24,127	Cincinnati 28, Miami 21
8/30	at Miami	52,680 10,700	Baltimore 23, Miami 10
9/6	at Birmingham	10,700	Miami 13, Boston 0
1970 (4-2) DATE	SITE	ATT.	SCORE
8/8	at Jacksonville	11.800	Miami 16, Pittsburgh 10
8/15	at Miami	56,739	Miami 20, Cincinnati 10
8/22	at Miami	52,812	Miami 17, San Francisco 7
8/29	at Miami	73,533	Miami 20, Baltimore 13
9/5	at Tampa	32,601	Washington 26, Miami 21
9/12	at Miami	43,714	Atlanta 20, Miami 17
1971 (2-3-1) DATE	SITE	ATT	SCORE
8/7	at Miami	ATT.	
8/7 8/13	at Miami at Miami	64,005 57,008	Cincinnati 27, Miami 10 Miami 17, San Francisco 17
8/21	at Milwaukee	46,464	Green Bay 10, Miami 7
8/28	at Miami	59,567	Miami 28, Detroit 24
9/4	at Miami	57,173	Miami 27, Washington 10
9/11	at Minnesota	45,880	Minnesota 24, Miami 0
1972 (3-3)			
DATE	SITE	ATT.	SCORE
8/5	at Detroit	53,194 73,525	Detroit 31, Miami 23
8/12 8/19	at Miami at Cincinnati	73,525 55,808	Green Bay 14, Miami 13 Miami 35, Cincinnati 17
8/25	at Miami	73,470	Miami 24, Atlanta 10
8/31	at Washington	52,098	Washington 27, Miami 24
9/10	at Miami	75,826	Miami 21, Minnesota 19
1973 (4-2-1)			
DATE	SITE	ATT.	SCORE
7/27	at Chicago	54,103	Miami 14, College All-Stars 3
8/4	at Miami	78,091	Miami 14, Cincinnati 13
8/11 8/18	at Miami at Miami	78,112 78,590	Miami 14, New Orleans 13 Miami 9, Chicago 9
8/24	at Miami	78,618	Miami 17, Cnicago 9 Miami 17, Los Angeles 14
8/31	at Minnesota	45,894	Minnesota 20, Miami 17
9/6	at Dallas	58,656	Dallas 26, Miami 23

1974 (4-2)			
DATE	SITE	ATT.	SCORE
8/3	at Cincinnati	37,925	Cincinnati 19, Miami 13
8/10 8/19	at Miami	55,073	Miami 45, New Orleans 20
8/24	at Miami at Los Angeles	67,963 64,663	Miami 21, Minnesota 9 Los Angeles 31, Miami 13
8/30	at Miami	54,666	Miami 21, Green Bay 10
9/7	at Chicago	55,093	Miami 30, Chicago 7
1975 (5-1)	G		
DATE	SITE	ATT.	SCORE
8/9	at Miami	55,567	Miami 7, Cincinnati 3
8/16	at Miami	52,923	Miami 20, Detroit 14
8/23	at New Orleans	59,646	Miami 20, New Orleans 10
9/1	at Minnesota	47,544	Minnesota 20, Miami 7
9/6 9/13	at Miami at Miami	51,861 52,835	Miami 21, Chicago 10 Miami 31, N.Y. Giants 13
	at Miaiiii	32,033	Midili 31, N.T. Gidits 13
1976 (6-0)	SITE	ATT.	SCORE
DATE			
7/31 8/8	at Miami at Detroit	50,469 53,036	Miami 16, Minnesota 3 Miami 30, Detroit 21
8/14	at Miami	51,869	Miami 24, Philadelphia 16
8/21	at Tampa Bay	67,466	Miami 28, Tampa Bay 21
8/28	at Houston	43,146	Miami 10, Houston 6
9/4	at New Orleans	63,950	Miami 20, New Orleans 7
1977 (4-2)			
DATE	SITE	ATT.	SCORE
8/6	at Tampa Bay	62,056	Miami 13, Tampa Bay 7
8/13	at Miami	43,282	Miami 27, Washington 15
8/20	at Dallas	57,482	Miami 20, Dallas 14
8/26	at Minnesota	47,678	Minnesota 33, Miami 7 New Orleans 17, Miami 10
9/3 9/11	at Miami at East Rutherford	38,235 51,561	Miami 27, N.Y. Giants 21
	at East Numeriora	31,301	Wildini 27, W.T. Glants 21
1978 (4-1) DATE	SITE	ATT.	SCORE
7/29	at Canton	18,355	Philadelphia 17, Miami 3
8/5	at Miami	45,068	Miami 28, St. Louis 7
8/12	at New Orleans	53,602	Miami 31, New Orleans 17
8/18	at Miami	52,851	Miami 30, Minnesota 22
8/25	at Tampa Bay	70,321	Miami 24, Tampa Bay 20
1979 (4-0)			
DATE	SITE	ATT.	SCORE
8/3	at Miami	46,130	Miami 14, New Orleans 7
8/11	at Tampa Bay	70,631	Miami 13, Tampa Bay 7
8/18 8/24	at Minnesota at Miami	47,696	Miami 21, Minnesota 10
	at iviiaiiii	47,951	Miami 14, Philadelphia 13
1980 (3-1) DATE	SITE	ATT.	SCORE
8/10	at Miami		
8/10	at Miami at Seattle	41,345 63,757	Miami 17, Detroit 7 Miami 24, Seattle 7
8/23	at Miami	41,986	Minnesota 17, Miami 10
8/29	at New Orleans	51,473	Miami 20, New Orleans 0
1981 (4-0)			
DATE	SITE	ATT.	SCORE
8/8	at Minnesota	47,596	Miami 20, Minnesota 6
8/15	at Miami	41,502	Miami 24, Denver 14
8/22	at Detroit	54,676	Miami 31, Detroit 27
8/28	at Miami	41,290	Miami 31, Kansas City 7
1982 (2-1-1)			
DATE	SITE	ATT.	SCORE
8/14	at Miami	45,681	Miami 24, Washington 7
	at Danuar		
8/21	at Denver	74,465	Denver 17, Miami 14
8/21 8/28 9/3	at Deriver at Kansas City at Miami	42,403 46,257	Miami 17, Klasas City 17 (OT) Miami 16, N Y. Giants 13

1983 (2-2)	CITE		COOR
DATE	SITE	ATT.	SCORE
8/6 8/13	at Dallas at Miami	46,826	Dallas 20, Miami 17
8/19	at Washington	38,735 54,750	New Orleans 19, Miami 17 Miami 38, Washington 7
8/26	at East Rutherford	58,732	Miami 24, N.Y. Giants 3
1984 (3-1)		,	•
DATE	SITE	ATT.	SCORE
8/4	at Miami	37,559	Miami 24, Indianapolis 3
8/11	at Minnesota	54,003	Miami 27, Minnesota 7
8/19	at Los Angeles	40,099	Miami 29, L.A.Raiders 23
8/24	at Tampa Bay	53,023	Tampa Bay 14, Miami 13
1985 (2-2)			
DATE	SITE	ATT.	SCORE
8/10 8/17	at Miami	41,129	Minnesota 16, Miami 13 (OT)
8/24	at Miami at Los Angeles	37,557 45,733	Miami 27, Buffalo 17 Miami 23, L.A. Raiders 17
8/30	at Atlanta	32,768	Atlanta 19, Miami 17
1986 (2-2)		/	
DATE	SITE	ATT.	SCORE
8/9	at Minnesota	52,865	Minnesota 30, Miami 16
8/15	at Miami	50,815	Cleveland 17, Miami 10
8/23	at Philadelphia	51,635	Miami 20, Philadelphia 15
8/29	at Miami	45,766	Miami 21, Tampa Bay 3
1987 (2-2) DATE	SITE	ATT.	SCORE
8/16	at Miami	63,451	Chicago 10, Miami 3
8/24	at Denver	74,288	Denver 31, Miami 28
8/29	at Philadelphia	38,728	Miami 35, Philadelphia 3
9/4	at Miami	66,236	Miami 34, Buffalo 20
1988 (2-3)			
DATE	SITE	ATT.	SCORE
7/31	at London	70,535	Miami 27, San Francisco 21
8/6	at Chicago	60,386	Chicago 20, Miami 17
8/13 8/19	at Miami at Miami	51,270	Washington 27, Miami 10
8/26	at Minnesota	49,795 51,463	Miami 16, Denver 13 (OT) Minnesota 24, Miami 17
	at Willingsota	31,100	Willingsota 21, Wilaini 17
1989 (0-4) DATE	SITE	ATT.	SCORE
8/14	at Miami	51,085	Chicago 28, Miami 20
8/19	at Jacksonville	56,712	Houston 26, Miami 10
8/25	at Washington	51,438	Washington 35, Miami 21
9/2	at Miami	41,748	Philadelphia 20, Miami 10
1990 (1-3)			
DATE	SITE	ATT.	SCORE
8/11	at Chicago	56,449	Chicago 10, Miami 6
8/18	at Philadelphia	52,404	Philadelphia 23, Miami 14
8/25 8/31	at Miami at Miami	44,897 44,689	Miami 17, Denver 16
	at iviiaiiii	44,689	Minnesota 20, Miami 17
1991 (3-2) DATE	SITE	ATT.	SCORE
7/26		49,939	
8/3	at Miami at Tokyo	51,122	Chicago 6, Miami 0 Miami 19, L.A. Raiders 17
8/10	at Tampa Bay	51.387	Miami 29, Tampa Bay 13
8/19	at Denver	72,555	Denver 21, Miami 13
8/24	at Miami	44,099	Miami 28, New Orleans 24
1992 (3-2)	SITE	ATT	SCORE
<b>DATE</b> 8/1	at Orlando	ATT. 63,100	SCORE Miami 22, Washington 21
8/7	at Orlando at Miami	50,803	Dallas 27, Miami 24
8/16	at Berlin	60,813	Miami 31, Denver 27
8/22	at Miami	42,136	Miami 22, Tampa Bay 7
8/27	at Baltimore	60,021	New Orleans 17, Miami 3

1993 (3-1)			
DATE	SITE	ATT.	SCORE
8/6	at Atlanta	51,798	Miami 28, Atlanta 27
8/14	at Miami	49,896	Miami 19, Washington 10
8/20	at Denver	59,393	Denver 34, Miami 24
8/28	at Miami	43,233	Miami 23, N.Y. Giants 17
1994 (3-2)			
DATE	SITE	ATT.	SCORE
7/30	at East Rutherford	61,720	Miami 20, N.Y. Giants 19
8/6 8/13	at Miami at Milwaukee	47,244	Miami 24, Pittsburgh 14
8/20	at Miami	52,759 51,242	Miami 31, Green Bay 24 Tampa Bay 29, Miami 14
8/26	at Minnesota	46,933	Minnesota 31, Miami 16
1995 (1-3)			
DATE	SITE	ATT.	SCORE
8/4	at Miami	51,745	Jacksonville 24, Miami 21
8/11	at Atlanta	42,579	Atlanta 37, Miami 0
8/19	at Miami	48,556	Miami 27, Washington 13
8/25	at Orlando	58,595	Tampa Bay 24, Miami 17
1996 (3-1)			•
DATE	SITE	ATT.	SCORE
8/3	at Miami	51,141	Miami 13, Tampa Bay 10
8/11	at Chicago	50,761	Chicago 24, Miami 21
8/19	at Miami	55,598	Miami 24, Minnesota 17
8/23	at Tampa Bay	40,137	Miami 19, Tampa Bay 7
1997 (3-2)			
DATE	SITE	ATT.	SCORE
7/26	at Green Bay	59,089	Green Bay 20, Miami 0
8/4	at Mexico City	104,629	Miami 38, Denver 19
8/10	at Miami	57,782	Miami 21, Chicago 14
8/16	at Tampa Bay	35,024	Tampa Bay 24, Miami 10
8/21	at Miami	57,400	Miami 28, Washington 7
1998 (4-0)	SITE	ΛTT	SCORE
DATE	SITE at Washington	ATT.	SCORE
<b>DATE</b> 8/8	at Washington	64,243	Miami 19, Washington 16
<b>DATE</b> 8/8 8/13	at Washington at Miami	64,243 59,184	Miami 19, Washington 16 Miami 14, Tampa Bay 13
<b>DATE</b> 8/8	at Washington	64,243	Miami 19, Washington 16
B/8 8/13 8/23 8/28	at Washington at Miami at San Francisco	64,243 59,184 53,214	Miami 19, Washington 16 Miami 14, Tampa Bay 13 Miami 21, San Francisco 20
8/8 8/13 8/23	at Washington at Miami at San Francisco	64,243 59,184 53,214	Miami 19, Washington 16 Miami 14, Tampa Bay 13 Miami 21, San Francisco 20
8/8 8/13 8/23 8/28 1999 (2-2) DATE	at Washington at Miami at San Francisco at Miami	64,243 59,184 53,214 61,915	Miami 19, Washington 16 Miami 14, Tampa Bay 13 Miami 21, San Francisco 20 Miami 21, Green Bay 7
8/8 8/13 8/23 8/28 1999 (2-2)	at Washington at Miami at San Francisco at Miami SITE at Miami	64,243 59,184 53,214 61,915 <b>ATT.</b> 59,972	Miami 19, Washington 16 Miami 14, Tampa Bay 13 Miami 21, San Francisco 20 Miami 21, Green Bay 7 SCORE New Orleans 26, Miami 14
8/8 8/13 8/23 8/28 1999 (2-2) DATE 8/13	at Washington at Miami at San Francisco at Miami	64,243 59,184 53,214 61,915	Miami 19, Washington 16 Miami 14, Tampa Bay 13 Miami 21, San Francisco 20 Miami 21, Green Bay 7
8/8 8/13 8/23 8/28 1999 (2-2) DATE 8/13 8/21	at Washington at Miami at San Francisco at Miami SITE at Miami at San Diego	64,243 59,184 53,214 61,915 <b>ATT.</b> 59,972 64,537	Miami 19, Washington 16 Miami 14, Tampa Bay 13 Miami 21, San Francisco 20 Miami 21, Green Bay 7  SCORE  New Orleans 26, Miami 14 Miami 13, San Diego 10
DATE  8/8 8/13 8/23 8/28  1999 (2-2) DATE  8/13 8/21 8/28	at Washington at Miami at San Francisco at Miami  SITE at Miami at San Diego at Miami	64,243 59,184 53,214 61,915 <b>ATT.</b> 59,972 64,537 61,066	Miami 19, Washington 16 Miami 14, Tampa Bay 13 Miami 21, San Francisco 20 Miami 21, Green Bay 7  SCORE  New Orleans 26, Miami 14 Miami 13, San Diego 10 Miami 31, Detroit 10
B/8 8/8 8/13 8/23 8/28 1999 (2-2) DATE 8/13 8/21 8/28 9/2	at Washington at Miami at San Francisco at Miami  SITE at Miami at San Diego at Miami	64,243 59,184 53,214 61,915 <b>ATT.</b> 59,972 64,537 61,066	Miami 19, Washington 16 Miami 14, Tampa Bay 13 Miami 21, San Francisco 20 Miami 21, Green Bay 7  SCORE  New Orleans 26, Miami 14 Miami 13, San Diego 10 Miami 31, Detroit 10
DATE 8/8 8/13 8/23 8/28 1999 (2-2) DATE 8/13 8/21 8/21 8/22 2000 (3-1)	at Washington at Miami at San Francisco at Miami  SITE  at Miami at San Diego at Miami at Green Bay	64,243 59,184 53,214 61,915 <b>ATT.</b> 59,972 64,537 61,066 59,810	Miami 19, Washington 16 Miami 14, Tampa Bay 13 Miami 21, San Francisco 20 Miami 21, Green Bay 7  SCORE  New Orleans 26, Miami 14 Miami 13, San Diego 10 Miami 31, Detroit 10 Green Bay 25, Miami 17
B/8 8/13 8/23 8/28 1999 (2-2) DATE 8/13 8/21 8/28 9/2 2000 (3-1) DATE 8/5 8/10	at Washington at Miami at San Francisco at Miami  SITE  at Miami at San Diego at Miami at Green Bay  SITE  at Pittsburgh at Miami	64,243 59,184 53,214 61,915 ATT. 59,972 64,537 61,066 59,810 ATT.	Miami 19, Washington 16 Miami 14, Tampa Bay 13 Miami 21, San Francisco 20 Miami 21, Green Bay 7  SCORE  New Orleans 26, Miami 14 Miami 13, San Diego 10 Miami 31, Detroit 10 Green Bay 25, Miami 17  SCORE  Pittsburgh 13, Miami 10 Miami 15, Tampa Bay 13
DATE  8/8 8/13 8/23 8/28  1999 (2-2) DATE  8/13 8/21 8/28 9/2 2000 (3-1) DATE  8/5 8/10 8/21	at Washington at Miami at San Francisco at Miami  SITE  at Miami at San Diego at Miami at Green Bay  SITE  at Pittsburgh at Miami at Miami at Miami	64,243 59,184 53,214 61,915 <b>ATT.</b> 59,972 64,537 61,066 59,810 <b>ATT.</b> 45,871 58,703 60,287	Miami 19, Washington 16 Miami 14, Tampa Bay 13 Miami 21, San Francisco 20 Miami 21, Green Bay 7  SCORE  New Orleans 26, Miami 14 Miami 13, San Diego 10 Miami 31, Detroit 10 Green Bay 25, Miami 17  SCORE  Pittsburgh 13, Miami 10 Miami 15, Tampa Bay 13 Miami 17, Green Bay 14
BATE  8/8 8/13 8/23 8/28  1999 (2-2) DATE  8/13 8/21 8/28 9/2  2000 (3-1) DATE  8/5 8/10 8/21 8/25	at Washington at Miami at San Francisco at Miami  SITE  at Miami at San Diego at Miami at Green Bay  SITE  at Pittsburgh at Miami	64,243 59,184 53,214 61,915 <b>ATT.</b> 59,972 64,537 61,066 59,810 <b>ATT.</b> 45,871 58,703	Miami 19, Washington 16 Miami 14, Tampa Bay 13 Miami 21, San Francisco 20 Miami 21, Green Bay 7  SCORE  New Orleans 26, Miami 14 Miami 13, San Diego 10 Miami 31, Detroit 10 Green Bay 25, Miami 17  SCORE  Pittsburgh 13, Miami 10 Miami 15, Tampa Bay 13
DATE 8/8 8/13 8/23 8/28 1999 (2-2) DATE 8/13 8/21 8/22 2000 (3-1) DATE 8/5 8/10 8/21 8/25 2001 (1-4)	at Washington at Miami at San Francisco at Miami  SITE  at Miami at San Diego at Miami at Green Bay  SITE  at Pittsburgh at Miami at Miami at Miami at New Orleans	64,243 59,184 53,214 61,915 ATT. 59,972 64,537 61,066 59,810 ATT. 45,871 58,703 60,287 46,955	Miami 19, Washington 16 Miami 14, Tampa Bay 13 Miami 21, San Francisco 20 Miami 21, Green Bay 7  SCORE  New Orleans 26, Miami 14 Miami 13, San Diego 10 Miami 31, Detroit 10 Green Bay 25, Miami 17  SCORE  Pittsburgh 13, Miami 10 Miami 15, Tampa Bay 13 Miami 17, Green Bay 14 Miami 22, New Orleans 17
DATE 8/8 8/13 8/23 8/28 1999 (2-2) DATE 8/13 8/21 8/22 2000 (3-1) DATE 8/5 8/10 8/21 8/25 2001 (1-4) DATE	at Washington at Miami at San Francisco at Miami  SITE  at Miami at San Diego at Miami at Green Bay  SITE  at Pittsburgh at Miami at Miami at New Orleans	64,243 59,184 53,214 61,915 ATT. 59,972 64,537 61,066 59,810 ATT. 45,871 58,703 60,287 46,955 ATT.	Miami 19, Washington 16 Miami 14, Tampa Bay 13 Miami 21, San Francisco 20 Miami 21, Green Bay 7  SCORE  New Orleans 26, Miami 14 Miami 13, San Diego 10 Miami 31, Detroit 10 Green Bay 25, Miami 17  SCORE  Pittsburgh 13, Miami 10 Miami 15, Tampa Bay 13 Miami 17, Green Bay 14 Miami 22, New Orleans 17  SCORE
DATE  8/8  8/13  8/28  1999 (2-2)  DATE  8/13  8/21  8/28  9/2  2000 (3-1)  DATE  8/5  8/10  8/21  8/25  2001 (1-4)  DATE  8/6	at Washington at Miami at San Francisco at Miami  SITE  at Miami at San Diego at Miami at Green Bay  SITE  at Pittsburgh at Miami at Miami at New Orleans  SITE  at Canton, Ohio	64,243 59,184 53,214 61,915  ATT. 59,972 64,537 61,066 59,810  ATT. 45,871 58,703 60,287 46,955  ATT. 22,736	Miami 19, Washington 16 Miami 14, Tampa Bay 13 Miami 21, San Francisco 20 Miami 21, Green Bay 7  SCORE  New Orleans 26, Miami 14 Miami 13, San Diego 10 Miami 31, Detroit 10 Green Bay 25, Miami 17  SCORE  Pittsburgh 13, Miami 10 Miami 15, Tampa Bay 13 Miami 17, Green Bay 14 Miami 22, New Orleans 17  SCORE  St. Louis 17, Miami 10
BATE  8/8 8/13 8/23 8/28  1999 (2-2) DATE  8/13 8/21 8/28 9/2  2000 (3-1) DATE  8/5 8/10 8/21 8/25  2001 (1-4) DATE  8/6 8/13	at Washington at Miami at San Francisco at Miami  SITE  at Miami at San Diego at Miami at Green Bay  SITE  at Pittsburgh at Miami at Miami at New Orleans  SITE  at Canton, Ohio at Tampa Bay	64,243 59,184 53,214 61,915  ATT. 59,972 64,537 61,066 59,810  ATT. 45,871 58,703 60,287 46,955  ATT. 22,736 65,308	Miami 19, Washington 16 Miami 14, Tampa Bay 13 Miami 21, San Francisco 20 Miami 21, Green Bay 7  SCORE  New Orleans 26, Miami 14 Miami 13, San Diego 10 Miami 31, Detroit 10 Green Bay 25, Miami 17  SCORE  Pittsburgh 13, Miami 10 Miami 15, Tampa Bay 13 Miami 17, Green Bay 14 Miami 22, New Orleans 17  SCORE  St. Louis 17, Miami 10 Miami 17, Tampa Bay 14
DATE 8/8 8/13 8/23 8/28 1999 (2-2) DATE 8/13 8/21 8/22 2000 (3-1) DATE 8/5 8/10 8/21 8/25 2001 (1-4) DATE 8/6 8/13 8/13 8/13 8/18	at Washington at Miami at San Francisco at Miami  SITE  at Miami at San Diego at Miami at Green Bay  SITE  at Pittsburgh at Miami at Miami at New Orleans  SITE  at Canton, Ohio at Tampa Bay at Miami	64,243 59,184 53,214 61,915  ATT. 59,972 64,537 61,066 59,810  ATT. 45,871 58,703 60,287 46,955  ATT. 22,736 65,308 58,854	Miami 19, Washington 16 Miami 14, Tampa Bay 13 Miami 21, San Francisco 20 Miami 21, Green Bay 7  SCORE  New Orleans 26, Miami 14 Miami 13, San Diego 10 Miami 31, Detroit 10 Green Bay 25, Miami 17  SCORE  Pittsburgh 13, Miami 10 Miami 15, Tampa Bay 13 Miami 17, Green Bay 14 Miami 22, New Orleans 17  SCORE  St. Louis 17, Miami 10 Miami 17, Tampa Bay 14 San Diego 23, Miami 20 (OT)
DATE 8/8 8/13 8/23 8/28 1999 (2-2) DATE 8/13 8/21 8/22 2000 (3-1) DATE 8/5 8/10 8/25 2001 (1-4) DATE 8/6 8/13 8/13 8/25	at Washington at Miami at San Francisco at Miami  SITE  at Miami at San Diego at Miami at Green Bay  SITE  at Pittsburgh at Miami at Miami at New Orleans  SITE  at Canton, Ohio at Tampa Bay at Miami at Green Bay	64,243 59,184 53,214 61,915  ATT. 59,972 64,537 61,066 59,810  ATT. 45,871 58,703 60,287 46,955  ATT. 22,736 65,308 58,854 59,547	Miami 19, Washington 16 Miami 14, Tampa Bay 13 Miami 21, San Francisco 20 Miami 21, Green Bay 7  SCORE  New Orleans 26, Miami 14 Miami 13, San Diego 10 Miami 31, Detroit 10 Green Bay 25, Miami 17  SCORE  Pittsburgh 13, Miami 10 Miami 15, Tampa Bay 13 Miami 17, Green Bay 14 Miami 22, New Orleans 17  SCORE  St. Louis 17, Miami 10 Miami 17, Tampa Bay 14 San Diego 23, Miami 20 (OT) Green Bay 17, Miami 12
DATE 8/8 8/13 8/23 8/28 1999 (2-2) DATE 8/13 8/21 8/22 2000 (3-1) DATE 8/5 8/10 8/25 2001 (1-4) DATE 8/6 8/13 8/18 8/25 8/18	at Washington at Miami at San Francisco at Miami  SITE  at Miami at San Diego at Miami at Green Bay  SITE  at Pittsburgh at Miami at Miami at New Orleans  SITE  at Canton, Ohio at Tampa Bay at Miami	64,243 59,184 53,214 61,915  ATT. 59,972 64,537 61,066 59,810  ATT. 45,871 58,703 60,287 46,955  ATT. 22,736 65,308 58,854	Miami 19, Washington 16 Miami 14, Tampa Bay 13 Miami 21, San Francisco 20 Miami 21, Green Bay 7  SCORE  New Orleans 26, Miami 14 Miami 13, San Diego 10 Miami 31, Detroit 10 Green Bay 25, Miami 17  SCORE  Pittsburgh 13, Miami 10 Miami 15, Tampa Bay 13 Miami 17, Green Bay 14 Miami 22, New Orleans 17  SCORE  St. Louis 17, Miami 10 Miami 17, Tampa Bay 14 San Diego 23, Miami 20 (OT)
DATE  8/8  8/13  8/28  1999 (2-2)  DATE  8/13  8/21  8/28  9/2  2000 (3-1)  DATE  8/5  8/10  8/25  2001 (1-4)  DATE  8/6  8/13  8/18  8/18  8/25  8/31  2002 (2-2)	at Washington at Miami at San Francisco at Miami  SITE  at Miami at San Diego at Miami at Green Bay  SITE  at Pittsburgh at Miami at Miami at New Orleans  SITE  at Canton, Ohio at Tampa Bay at Miami at Green Bay at Miami	64,243 59,184 53,214 61,915  ATT. 59,972 64,537 61,066 59,810  ATT. 45,871 58,703 60,287 46,955  ATT. 22,736 65,308 58,854 59,547 60,136	Miami 19, Washington 16 Miami 14, Tampa Bay 13 Miami 21, San Francisco 20 Miami 21, Green Bay 7  SCORE  New Orleans 26, Miami 14 Miami 13, San Diego 10 Miami 31, Detroit 10 Green Bay 25, Miami 17  SCORE  Pittsburgh 13, Miami 10 Miami 15, Tampa Bay 13 Miami 17, Green Bay 14 Miami 22, New Orleans 17  SCORE  St. Louis 17, Miami 10 Miami 17, Tampa Bay 14 San Diego 23, Miami 20 (OT) Green Bay 17, Miami 12 Minnesota 20, Miami 7
DATE  8/8 8/13 8/28 1999 (2-2) DATE  8/13 8/21 8/28 9/2 2000 (3-1) DATE  8/5 8/10 8/25 2001 (1-4) DATE  8/6 8/13 8/18 8/18 8/18 8/18 8/18 8/25 8/31 2002 (2-2) DATE	at Washington at Miami at San Francisco at Miami  SITE  at Miami at San Diego at Miami at Green Bay  SITE  at Pittsburgh at Miami at Miami at New Orleans  SITE  at Canton, Ohio at Tampa Bay at Miami at Green Bay at Miami at Green Bay	64,243 59,184 53,214 61,915  ATT. 59,972 64,537 61,066 59,810  ATT. 45,871 58,703 60,287 46,955  ATT. 22,736 65,308 58,854 59,547 60,136  ATT.	Miami 19, Washington 16 Miami 14, Tampa Bay 13 Miami 21, San Francisco 20 Miami 21, Green Bay 7  SCORE  New Orleans 26, Miami 14 Miami 13, San Diego 10 Miami 31, Detroit 10 Green Bay 25, Miami 17  SCORE  Pittsburgh 13, Miami 10 Miami 15, Tampa Bay 13 Miami 17, Green Bay 14 Miami 22, New Orleans 17  SCORE  St. Louis 17, Miami 10 Miami 17, Tampa Bay 14 San Diego 23, Miami 20 (OT) Green Bay 17, Miami 12 Minnesota 20, Miami 7
DATE  8/8 8/13 8/23 8/28 1999 (2-2) DATE  8/13 8/21 8/28 9/2 2000 (3-1) DATE  8/5 8/10 8/21 8/25 2001 (1-4) DATE  8/6 8/13 8/18 8/25 8/31 2002 (2-2) DATE  8/12	at Washington at Miami at San Francisco at Miami  SITE  at Miami at San Diego at Miami at Green Bay  SITE  at Pittsburgh at Miami at Miami at New Orleans  SITE  at Canton, Ohio at Tampa Bay at Miami at Green Bay at Miami	64,243 59,184 53,214 61,915  ATT. 59,972 64,537 61,066 59,810  ATT. 45,871 58,703 60,287 46,955  ATT. 22,736 65,308 58,854 59,547 60,136  ATT. 65,008	Miami 19, Washington 16 Miami 14, Tampa Bay 13 Miami 21, San Francisco 20 Miami 21, Green Bay 7  SCORE  New Orleans 26, Miami 14 Miami 13, San Diego 10 Miami 31, Detroit 10 Green Bay 25, Miami 17  SCORE  Pittsburgh 13, Miami 10 Miami 15, Tampa Bay 13 Miami 17, Green Bay 14 Miami 22, New Orleans 17  SCORE  St. Louis 17, Miami 10 Miami 17, Tampa Bay 14 San Diego 23, Miami 20 (OT) Green Bay 17, Miami 12 Minnesota 20, Miami 7  SCORE  Tampa Bay 14, Miami 10
DATE  8/8 8/13 8/28 1999 (2-2) DATE  8/13 8/21 8/28 9/2 2000 (3-1) DATE  8/5 8/10 8/25 2001 (1-4) DATE  8/6 8/13 8/18 8/18 8/18 8/18 8/18 8/25 8/31 2002 (2-2) DATE	at Washington at Miami at San Francisco at Miami  SITE  at Miami at San Diego at Miami at Green Bay  SITE  at Pittsburgh at Miami at Miami at New Orleans  SITE  at Canton, Ohio at Tampa Bay at Miami at Green Bay at Miami	64,243 59,184 53,214 61,915  ATT. 59,972 64,537 61,066 59,810  ATT. 45,871 58,703 60,287 46,955  ATT. 22,736 65,308 58,854 59,547 60,136  ATT.	Miami 19, Washington 16 Miami 14, Tampa Bay 13 Miami 21, San Francisco 20 Miami 21, Green Bay 7  SCORE  New Orleans 26, Miami 14 Miami 13, San Diego 10 Miami 31, Detroit 10 Green Bay 25, Miami 17  SCORE  Pittsburgh 13, Miami 10 Miami 15, Tampa Bay 13 Miami 17, Green Bay 14 Miami 22, New Orleans 17  SCORE  St. Louis 17, Miami 10 Miami 17, Tampa Bay 14 San Diego 23, Miami 20 (OT) Green Bay 17, Miami 12 Minnesota 20, Miami 7
DATE 8/8 8/13 8/23 8/28 1999 (2-2) DATE 8/13 8/21 8/21 8/22 2000 (3-1) DATE 8/5 8/10 8/21 8/25 2001 (1-4) DATE 8/6 8/18 8/25 8/31 2002 (2-2) DATE 8/12 8/12 8/12	at Washington at Miami at San Francisco at Miami  SITE  at Miami at San Diego at Miami at Green Bay  SITE  at Pittsburgh at Miami at New Orleans  SITE  at Canton, Ohio at Tampa Bay at Miami at Green Bay at Miami  SITE  at Carton Bay at Miami at Green Bay at Miami	64,243 59,184 53,214 61,915  ATT. 59,972 64,537 61,066 59,810  ATT. 45,871 58,703 60,287 46,955  ATT. 22,736 65,308 58,854 59,547 60,136  ATT. 65,008 56,930	Miami 19, Washington 16 Miami 14, Tampa Bay 13 Miami 21, San Francisco 20 Miami 21, Green Bay 7  SCORE  New Orleans 26, Miami 14 Miami 13, San Diego 10 Miami 31, Detroit 10 Green Bay 25, Miami 17  SCORE  Pittsburgh 13, Miami 10 Miami 15, Tampa Bay 13 Miami 17, Green Bay 14 Miami 22, New Orleans 17  SCORE  St. Louis 17, Miami 10 Miami 17, Tampa Bay 14 San Diego 23, Miami 20 (OT) Green Bay 17, Miami 12 Minnesota 20, Miami 7  SCORE  Tampa Bay 14, Miami 10 New Orleans 24, Miami 7

2003 (2-2)	CITE	ATT	CORE
DATE	SITE	ATT.	SCORE
8/8	at Miami	62,261 49.751	Tampa Bay 20, Miami 19
8/15 8/22	at Jacksonville at Miami	,	Jacksonville 27, Miami 23
8/28	at New Orleans	59,093 68,477	Miami 30, Atlanta 21 Miami 24, New Orleans 10
	at New Orleans	00,477	Ivilailii 24, New Offeatis 10
2004 (2-2) DATE	SITE	ATT.	SCORE
8/14	at Miami	67,978	Miami 16, Jacksonville 5
8/21	at Miami	72,112	Washington 17, Miami 0
8/28	at Tampa Bay	64,992	at Tampa Bay 17, Miami 10
9/3	at New Orleans	64,900	at Miami 20, New Orleans 19
2005 (1-4)			
DATE	SITE	ATT.	SCORE
8/8	at Canton, Ohio	22,292	Chicago 27, Miami 24
8/13	at Jacksonville	64,072	Jacksonville 27, Miami 17
8/20	at Pittsburgh	55,036	Pittsburgh 17, Miami 3
8/27	at Miami	67,892	Miami 17, Tampa Bay 14
9/1	at Miami	71,616	Atlanta 20, Miami 17
2006 (2-2)	CITE	ATT	CCORE
DATE	SITE	ATT.	SCORE
8/12	at Miami	67,979	Jacksonville 31, Miami 26
8/19	at Tampa Bay	65,140 71,477	Miami 13, Tampa Bay 10
8/24 8/31	at Carolina at Miami	71,477 72,003	Carolina 19, Miami 10 Miami 29, St. Louis 9
0/31	at Wildill	72,003	Wildilli 27, 3t. Louis 7
2007 (2-2)			
DATE	SITE	ATT.	SCORE
8/11	at Miami	71,399	Miami 18, Jacksonville 17
8/16	at Kansas City	70,217	Miami 11, Kansas City 10
8/25	at Miami	65,660	Tampa Bay 31, Miami 28
8/30	at New Orleans	68,926	New Orleans 7, Miami 0
2000 (2.4)			
2008 (3-1) DATE	SITE	ATT.	SCORE
8/9	at Miami	64,087	
8/16	at Macksonville	63,927	Tampa Bay 17, Miami 6 Miami 19, Jacksonville 14
8/23	at Miami	60,189	Miami 24, Kansas City 0
8/28	at New Orleans	70,008	Miami 14, New Orleans 10
		,	,
2009 (4-0)			
DATE	SITE	ATT.	SCORE
8/17	at Miami	60,637	Miami 12, Jacksonville 9
8/22	at Miami	56,638	Miami 27, Carolina 17
8/27	at Tampa Bay	63,386	Miami 10, Tampa Bay 6
9/3	at New Orleans	68,681	Miami 10, New Orleans 7
2010 (2-2)			
DATE	SITE	ATT.	SCORE
8/14	at Miami	59,108	Miami 10, Tampa Bay 7
8/21	at Jacksonville	62.044	Miami 27, Jacksonville 26
8/27	at Miami	59,144	Atlanta 16, Miami 6
9/1	at Dallas	71,805	Dallas 27, Miami 25
2011 (3-1)			
DATE	SITE	ATT.	SCORE
8/12	at Atlanta	67,038	Miami 28, Atlanta 23
8/19	at Miami	54,157	Miami 20, Carolina 10
0/27	at Tampa Bay	44,732	Tampa Bay 17, Miami 13
8/27		40 727	Miami 17 D-II 2
8/27 9/1	at Miami	40,727	Miami 17, Dallas 3
9/1		40,727	Miami 17, Dallas 3
9/1 <b>2012 (0-4)</b>	at Miami		
9/1 <b>2012 (0-4)</b> <b>DATE</b>	at Miami	ATT.	SCORE
9/1 <b>2012 (0-4)</b>	at Miami		
9/1 <b>2012 (0-4)</b> <b>DATE</b> 8/10	at Miami  SITE  at Miami	<b>ATT.</b> 46,330	SCORE Tampa Bay 20, Miami 7
9/1 <b>2012 (0-4)</b> <b>DATE</b> 8/10 8/17	at Miami  SITE  at Miami at Carolina	<b>ATT.</b> 46,330 68,595	SCORE Tampa Bay 20, Miami 7 Carolina 23, Miami 17

2013 (2-3)			
DATE	SITE	ATT.	SCORE
8/4	at Canton, Ohio	22,364	Dallas 24, Miami 20
8/9	at Jacksonville	59,135	Miami 27, Jacksonville 3
8/17	at Houston	71,401	Houston 24, Miami 17
8/24	at Miami	52,789	Tampa Bay 17, Miami 16
8/29	at Miami	43,019	Miami 24, New Orleans 21
2014 (3-1)			
DATE	SITE	ATT.	SCORE
8/8	at Atlanta	68,540	Atlanta 16, Miami 10
8/16	at Tampa Bay	50,555	Miami 20, Tampa Bay 14
8/23	at Miami	55,623	Miami 25, Dallas 20
8/28	at Miami	43,340	Miami 14, St. Louis 13
2015 (1-3)			
DATE	SITE	ATT.	SCORE
8/13	at Chicago	60,802	Chicago 27, Miami 10
8/22	at Carolina	70,323	Carolina 31, Miami 30
8/29	at Miami	60,661	Miami 13, Atlanta 9
9/3	at Miami	49,675	Tampa Bay 22, Miami 17
2016 (2-2)			
DATE	SITE	ATT.	SCORE
8/12	at East Rutherford	73,575	Miami 27, N.Y. Giants 10
8/19	at Dallas	82,862	Dallas 41, Miami 14
8/25	at Orlando	45,974	Miami 17, Atlanta 6
9/1	at Miami	48,192	Tennessee 21, Miami 10

# YEAR-BY-YEAR SCORES

● local TV blackout lifted (1973-2014) (MN) = Monday (TH) = Thursday (SN) = Sunday night (FR) = Friday (SA) = Saturday

1966:	Won 3, Lost 11			Head Coach: (	George Wilson
	Fourth (tied) - Eastern Divis	ion			
				DISTRIB	ACTUAL
9/2	OAKLAND (FR)	L	14-23	26,776	25,188
9/9	NEW YORK JETS (FR)	L	14-19	34,402	33,650
9/18	at Buffalo	L	24-58	37,546	37,176
10/2	at San Diego	L	10-44	26,451	26,444
10/9	at Oakland	L	10-21	30,787	28,863
10/16	DENVER	W	24-7	23,393	22,191
10/23	at Houston	W	20-13	23,173	21,999
11/6	BUFFALO	L	0-29	37,177	36,685
11/13	at Kansas City	L	16-34	34,063	33,733
11/20	at New York Jets	L	13-30	58,664	57,092
11/27	BOSTON	L	14-20	22,754	22,480
12/4	at Denver	L	7-17	32,592	32,116
12/11	KANSAS CITY	L	18-19	19,387	17,881
12/18	HOUSTON	W	29-28	20,045	19,274
				427,210	414,772
1967:	Won 4, Lost 10			Head Coach: (	George Wilson
	Fourth - Eastern Division			DISTRIB	ACTUAL
9/17	DENVER	W	35-21	29,381	29.072
9/24	KANSAS CITY	L	0-24	36,272	33,280
10/1	at New York Jets	Ĺ	7-29	61,240	59,433
10/1	at Kansas City	L	0-41	45,291	42,920
10/15	at Boston	Ī	10-41	23,955	17,859
10/13	NEW YORK JETS	L	14-33	30,049	28,392
11/5	at Buffalo	L	13-35	31,622	30,950
11/12		L	0-24	34,761	32,395
11/12	at San Diego at Oakland	L	17-31	,	,
11/19	BUFFALO	W	17-31 17-14	37,295	33,753
11/20	DUFFALO	VV	17-14	27,050	24,357

40.0			4447	04.075	00.070
12/3	at Houston	L	14-17	21,865	20,979
12/10	SAN DIEGO	W	41-24	23,032	23,007
12/17	BOSTON	W	41-32	25,969	22,079
12/23	HOUSTON (SA)	L	10-41	31,121	29,628
				458,903	428,104
					•
1968:	Won 5, Lost 8, Tied 1			Head Coach: (	George Wilson
	Third - Eastern Division				<b>3</b>
-	20000 21110.0			DISTRIB	ACTUAL
0/4.4	LIQUISTONI (SA)		40.04		
9/14	HOUSTON (SA)	L	10-24	40,067	38,097
9/21	OAKLAND (SA)	L	21-47	30,021	28,751
9/28	KANSAS CITY (SA)	L	3-48	28,501	27,732
10/6	at Houston	W	24-7	36,109	35,424
10/12	BUFFALO (SA)	T	14-14	28,653	28,559
10/20	at Cincinnati	W	24-22	25,936	25,076
10/27	at Denver	L	14-21	44,115	43,411
11/3	at San Diego	L	28-34	37,281	31,686
11/10	at Buffalo	W	21-17	28,759	28,399
					,
11/17	CINCINNATI	L	21-38	31,747	30,304
11/24	at Boston	W	34-10	18,305	13,646
12/1	at New York Jets	Ĺ	17-35	61,766	60,207
12/8	BOSTON	W	38-7	24,902	24,242
12/15	NEW YORK JETS	L	7-31	32,843	31,302
				469,005	446,836
				407,003	440,030
1969:	Won 3, Lost 10, Tied 1			Head Coach: (	George Wilson
	Fifth - Eastern Division				•
-				DISTRIB	ACTUAL
9/14	. 6::		21.27		
	at Cincinnati	L	21-27	25,335	24,487
9/20	at Oakland (SA)	L	17-20	50,277	48,477
9/28	at Houston	L	10-22	41.086	40,387
				,	
10/4	OAKLAND (SA)	Т	20-20	35,614	32,668
10/11	SAN DIEGO (SA)	L	14-21	34,585	33,073
10/19	at Kansas City	L	10-17	49,809	47,038
					,
10/26	BUFFALO	W	24-6	39,837	39,194
11/2	at New York Jets	L	31-34	61,761	60,793
11/9	at Boston	W	17-16	19,821	10,665
11/16	at Buffalo	L	3-28	32,868	32,344
11/23	HOUSTON	L	7-32	27,218	27,114
11/30	BOSTON (at Tampa)	L	23-38	32,121	27,179
				,	
12/7	DENVER	W	27-24	25,332	24,972
12/14	NEW YORK JETS	L	9-27	48,108	42,148
				523,772	490,539
				,	,
1970:	Won 10, Lost 4			Head Coa	ach: Don Shula
	Second - Eastern Division				
				DISTRIB	ACTUAL
9/20	at Boston	L	14-27	32,607	27,265
9/27	at Houston	W	20-10	39,840	38,779
				,	,
10/3	OAKLAND (SA)	W	20-13	57,140	54,412
10/10	at New York Jets (SA)	W	20-6	62,712	61,801
10/18	at Buffalo	W	33-14	41,312	40,820
10/25	CLEVELAND	L	0-28	75,313	70,872
11/1	at Baltimore	L	0-35	60,240	59,305
11/8	at Philadelphia	Ĺ	17-24	58,171	53,149
				,	,
11/15	NEW ORLEANS	W	21-10	42,866	41,557
11/22	BALTIMORE	W	34-17	67,699	63,362
11/30	at Atlanta (MN)	W	20-7	54,036	53,303
12/6	BOSTON	W	37-20	51,034	46,370
12/13	NEW YORK JETS	W	16-10	75,099	71,892
12/20	BUFFALO	W	45-7	70,990	64,957
	3 · · · · = = · · · · · · · · · · · · ·		,	789,059	747,844
	AMED	ICAN COM	NFERENCE PLAYOF		, 47,044
12/27	at Oakland	L	14-21		52,594
12/2/	at Oakland	L	14-21	54,401	52,594
1971:	Won 10, Lost 3, Tied 1			Head Coa	ach: Don Shula
	First - Eastern Division				= 0.1 011414
				DISTRIB	ACTUAL
9/19	at Denver	Т	10-10	51,228	50,499
	at Buffalo	Ŵ			,
9/26	at Dullai0	VV	29-14	45,139	44,626

10/3					
10/3	NEW YORK JETS	L	10-14	70,670	67,161
10/10					
10/10	at Cincinnati	W	23-13	60,099	59,090
10/17	NEW ENGLAND	W	41-3	58,822	56,222
10/24	at New York Jets	W	30-14	62,130	61,170
10/31	at Los Angeles	W	20-14	72,903	68,386
11/7	BUFFALO	W	34-0	61,016	57,748
11/14	PITTSBURGH	W	24-21	66,435	63,178
11/21	BALTIMORE	W	17-14	75,312	73,063
11/29	CHICAGO (MN)	W	34-3	75,312	73,071
12/5	at New England	L	13-34	61,457	60,110
12/11	at Baltimore (SA)	L	3-14	60,238	59,293
12/19	GREEN BAY	w	27-6	75,312	74,215
12/17	OKLLIN DAT	V V	27-0		
				896,073	867,832
	AME	RICAN CON	FERENCE PLAYOFF		
12/25	at Kansas City (SA)	W	27-24 (2 OT)	50,374	45,882
			ENCE CHAMPIONS		.0,002
4 (0 (7.0					70 (00
1/2/72	BALTIMORE	W	21-0	78,939	78,629
	SUPI	ER BOWL VI	AT NEW ORLEANS		
1/16/72	Dallas	L	3-24	81,023	80,591
1710772	Dallas	_	5-24	01,023	00,571
1972:	Won 14, Lost 0			Head Co	ach: Don Shula
1772.				rieda Co	acii. Doii Silala
	First - Eastern Division				
				DISTRIB	ACTUAL
9/17	at Kansas City	W	20-10	79,829	78,736
9/24	HOUSTON	W	34-13	77,821	75,069
					,
10/1	at Minnesota	W	16-14	47,900	45,766
10/8	at New York Jets	W	27-17	63,841	61,720
10/15	SAN DIEGO	W	24-10	80,010	78,212
10/22	BUFFALO	W	24-23	80,010	78,175
10/29	at Baltimore	W	23-0	60,000	59,303
11/5	at Buffalo	W	30-16	46,206	45,659
11/12	NEW ENGLAND	W	52-0	80,010	78,148
11/19	NEW YORK JETS	W	28-24	80,010	78,166
11/27	ST. LOUIS (MN)	W	31-10	80,010	78,190
12/3	at New England	W	37-21	60,999	60,144
12/10	at New York Giants	W	23-13	62,728	62,728
		W			
			16-0	80,010	78,202
12/16	BALTIMORE (SA)	V V			
12/16	DALITIVIONE (SA)	VV		979,384	958,218
12/16			FERENCE PLAYOFF	979,384	958,218
	AME	RICAN CON			
12/16	AME CLEVELAND	RICAN CON	20-14	78,916	<b>958,218</b> 78,196
12/24	AME	RICAN CON W AN CONFER	20-14 ENCE CHAMPIONSI	78,916 <b>HIP</b>	78,196
	AME CLEVELAND	RICAN CON	20-14	78,916	
12/24	AME CLEVELANDAMERIC at Pittsburgh	RICAN CON W AN CONFER W	20-14 ENCE CHAMPIONSI	78,916 <b>HIP</b>	78,196
12/24 12/31	CLEVELANDAMERIC at PittsburghSUP	RICAN CON W AN CONFER W ER BOWL VI	20-14 ENCE CHAMPIONSI 21-17 I AT LOS ANGELES	78,916 <b>HIP</b> 50,845	78,196 50,350
12/24	AME CLEVELANDAMERIC at Pittsburgh	RICAN CON W AN CONFER W	20-14 ENCE CHAMPIONSI 21-17	78,916 <b>HIP</b>	78,196
12/24 12/31 1/14/73	CLEVELANDAMERIC at PittsburghSUP Washington	RICAN CON W AN CONFER W ER BOWL VI	20-14 ENCE CHAMPIONSI 21-17 I AT LOS ANGELES	78,916 HIP 50,845 90,182	78,196 50,350 85,462
12/24 12/31	CLEVELANDAMERIC at PittsburghSUP Washington	RICAN CON W AN CONFER W ER BOWL VI	20-14 ENCE CHAMPIONSI 21-17 I AT LOS ANGELES	78,916 HIP 50,845 90,182	78,196 50,350
12/24 12/31 1/14/73	CLEVELANDAMERIC at PittsburghSUP Washington	RICAN CON W AN CONFER W ER BOWL VI	20-14 ENCE CHAMPIONSI 21-17 I AT LOS ANGELES	78,916 50,845 90,182 Head Co	78,196 50,350 85,462 ach: Don Shula
12/24 12/31 1/14/73 <b>1973:</b>	AMERIC at Pittsburgh SUP Washington Won 12, Lost 2 First - Eastern Division	RICAN CON W AN CONFER W ER BOWL VI	20-14 ENCE CHAMPIONSI 21-17 I AT LOS ANGELES	78,916 HIP 50,845 90,182 Head Co	78,196 50,350 85,462 each: Don Shula
12/24 12/31 1/14/73 <b>1973:</b>	CLEVELANDAMERIC at PittsburghSUP Washington	RICAN CON W AN CONFER W ER BOWL VI	20-14 ENCE CHAMPIONSI 21-17 I AT LOS ANGELES	78,916 50,845 90,182 Head Co	78,196 50,350 85,462 ach: Don Shula
12/24 12/31 1/14/73 1973:	AME CLEVELANDAMERIC at PittsburghSUP Washington Won 12, Lost 2 First - Eastern Division  SAN FRANCISCO	RICAN CON W AN CONFER W ER BOWL VI W	20-14 ENCE CHAMPIONSI 21-17 I AT LOS ANGELES 14-7	78,916 HIP 50,845 90,182 Head Co DISTRIB 78,768	78,196 50,350 85,462 each: Don Shula ACTUAL 68,275
12/24 12/31 1/14/73 1973: 	AME CLEVELANDAMERIC at PittsburghSUP WashingtonWon 12, Lost 2 First - Eastern Division SAN FRANCISCO at Oakland	RICAN CON W AN CONFER W ER BOWL VI W	20-14 ENCE CHAMPIONSI 21-17 I AT LOS ANGELES 14-7 21-13 7-12	78,916 HIP 50,845 90,182 Head Co DISTRIB 78,768 74,121	78,196 50,350 85,462 each: Don Shula ACTUAL 68,275 74,044
12/24 12/31 1/14/73 1973: 	AME CLEVELANDAMERIC at PittsburghSUP WashingtonWord 12, Lost 2 First - Eastern Division  SAN FRANCISCO	RICAN CON W AN CONFER W ER BOWL VI W  W L W	20-14 ENCE CHAMPIONSI 21-17 I AT LOS ANGELES 14-7 21-13 7-12 44-23	78,916 HIP 50,845 90,182 Head Co DISTRIB 78,768 74,121 78,830	78,196 50,350 85,462 each: Don Shula ACTUAL 68,275 74,044 62,508
12/24 12/31 1/14/73 1973: 	AME CLEVELAND AMERIC at Pittsburgh SUP Washington Won 12, Lost 2 First - Eastern Division  SAN FRANCISCO at Oakland NEW ENGLAND NEW YORK JETS	RICAN CON W AN CONFER W ER BOWL VI W U U W U W W	20-14 ENCE CHAMPIONSI 21-17 I AT LOS ANGELES 14-7 21-13 7-12 44-23 31-3	78,916 HIP 50,845 90,182 Head Co DISTRIB 78,768 74,121 78,830 78,821	78,196 50,350 85,462 each: Don Shula ACTUAL 68,275 74,044
12/24 12/31 1/14/73 1973: 	AME CLEVELANDAMERIC at PittsburghSUP WashingtonWord 12, Lost 2 First - Eastern Division  SAN FRANCISCO	RICAN CON W AN CONFER W ER BOWL VI W  W L W	20-14 ENCE CHAMPIONSI 21-17 I AT LOS ANGELES 14-7 21-13 7-12 44-23	78,916 HIP 50,845 90,182 Head Co DISTRIB 78,768 74,121 78,830	78,196 50,350 85,462 each: Don Shula ACTUAL 68,275 74,044 62,508
12/24 12/31 1/14/73 1973: 9/16 9/23 9/30 10/7 10/15	AME CLEVELANDAMERIC at Pittsburgh	RICAN CON W AN CONFER W ER BOWL VI W U U W U W W W	20-14 ENCE CHAMPIONSI 21-17 I AT LOS ANGELES 14-7 21-13 7-12 44-23 31-3 17-9	78,916 HIP 50,845 90,182 Head Co DISTRIB 78,768 74,121 78,830 78,821 78,424	78,196 50,350 85,462 each: Don Shula ACTUAL 68,275 74,044 62,508 63,850 72,070
12/24 12/31 1/14/73 1973: 9/16 9/23 9/30 10/7 10/15 10/21	AME CLEVELANDAMERIC at Pittsburgh	RICAN CON WAN CONFER WER BOWL VI W L W L W W W	20-14 ENCE CHAMPIONSI 21-17 I AT LOS ANGELES 14-7 21-13 7-12 44-23 31-3 17-9 27-6	78,916 HIP 50,845 90,182 Head Co DISTRIB 78,768 74,121 78,830 78,821 78,424 78,738	78,196 50,350 85,462 each: Don Shula ACTUAL 68,275 74,044 62,508 63,850 72,070 65,241
12/24 12/31 1/14/73 1973: 	AME CLEVELAND	RICAN CON W AN CONFER W ER BOWL VI W L W W W W W W W	20-14 ENCE CHAMPIONSI 21-17 I AT LOS ANGELES 14-7 21-13 7-12 44-23 31-3 17-9 27-6 30-14	78,916 HIP 50,845 90,182 Head Co DISTRIB 78,768 74,121 78,830 78,821 78,821 78,424 78,738 60,268	78,196 50,350 85,462 each: Don Shula ACTUAL 68,275 74,044 62,508 63,850 72,070 65,241 57,617
12/24 12/31 1/14/73 1973: 	AME CLEVELAND	RICAN CON W AN CONFER W ER BOWL VI W L W W W W W W W W W W	20-14 ENCE CHAMPIONSI 21-17 I AT LOS ANGELES 14-7  21-13 7-12 44-23 31-3 17-9 27-6 30-14 24-14	78,916 HIP 50,845 90,182 Head Co DISTRIB 78,768 74,121 78,830 78,821 78,424 78,738 60,268 61,462	78,196 50,350 85,462 each: Don Shula ACTUAL 68,275 74,044 62,508 63,850 72,070 65,241 57,617 57,591
12/24 12/31 1/14/73 1973: 	AME CLEVELAND	RICAN CON W AN CONFER W ER BOWL VI W L W W W W W W W	20-14 ENCE CHAMPIONSI 21-17 I AT LOS ANGELES 14-7 21-13 7-12 44-23 31-3 17-9 27-6 30-14	78,916 HIP 50,845 90,182 Head Co DISTRIB 78,768 74,121 78,830 78,821 78,821 78,424 78,738 60,268	78,196 50,350 85,462 each: Don Shula ACTUAL 68,275 74,044 62,508 63,850 72,070 65,241 57,617
12/24 12/31 1/14/73 1973:  9/16 9/23 9/30 10/7 10/15 10/21 10/28 11/4 11/11	AME CLEVELAND	RICAN CON W AN CONFER W ER BOWL VI W U W W W W W W W W W W W W	20-14 ENCE CHAMPIONSI 21-17 I AT LOS ANGELES 14-7  21-13 7-12 44-23 31-3 17-9 27-6 30-14 24-14 44-0	78,916 11P 50,845 90,182 Head Co DISTRIB 78,768 74,121 78,830 78,821 78,424 78,738 60,268 61,462 78,854	78,196 50,350 85,462 each: Don Shula ACTUAL 68,275 74,044 62,508 63,850 72,070 65,241 57,617 57,591 60,332
12/24 12/31 1/14/73 1973: 9/16 9/23 9/30 10/7 10/15 10/21 10/28 11/4 11/11	AME CLEVELAND	RICAN CON W AN CONFER W ER BOWL VI W L W W W W W W W W W W W W W W	20-14 ENCE CHAMPIONSI 21-17 I AT LOS ANGELES 14-7  21-13 7-12 44-23 31-3 17-9 27-6 30-14 24-14 44-0 17-0	78,916 HIP 50,845 90,182 Head Co DISTRIB 78,768 74,121 78,830 78,821 78,424 78,738 60,268 61,462 78,854 79,401	78,196 50,350 85,462 each: Don Shula ACTUAL 68,275 74,044 62,508 63,850 72,070 65,241 57,617 57,591 60,332 77,138
12/24 12/31 1/14/73 1973: 9/16 9/23 9/30 10/7 10/15 10/21 10/28 11/4 11/11 11/18 11/22	AME CLEVELAND	RICAN CON W AN CONFER W ER BOWL VI W  W U W W W W W W W W W W W W W W W W	20-14 ENCE CHAMPIONSI 21-17 I AT LOS ANGELES 14-7  21-13 7-12 44-23 31-3 17-9 27-6 30-14 24-14 44-0 17-0 14-7	78,916 50,845 90,182 Head Co DISTRIB 78,768 74,121 78,830 78,821 78,424 78,738 60,268 61,462 78,854 79,401 62,967	78,196 50,350 85,462 Pach: Don Shula ACTUAL 68,275 74,044 62,508 63,850 72,070 65,241 57,617 57,591 60,332 77,138 58,089
12/24 12/31 1/14/73 1973: 	AME CLEVELAND	RICAN CON W AN CONFER W ER BOWL VI W U W W W W W W W W W W W W W W W W W	20-14 ENCE CHAMPIONSI 21-17 I AT LOS ANGELES 14-7  21-13 7-12 44-23 31-3 17-9 27-6 30-14 24-14 44-0 17-0 14-7 30-26	78,916 78,916 79,182 Plead Co DISTRIB 78,768 74,121 78,830 78,821 78,424 78,738 60,268 61,462 78,854 79,401 62,967 78,922	78,196 50,350 85,462 each: Don Shula ACTUAL 68,275 74,044 62,508 63,850 72,070 65,241 57,617 57,591 60,332 77,138 58,089 68,901
12/24 12/31 1/14/73 1973: 9/16 9/23 9/30 10/7 10/15 10/21 10/28 11/4 11/11 11/18 11/22	AME CLEVELAND	RICAN CON W AN CONFER W ER BOWL VI W  W U W W W W W W W W W W W W W W W W	20-14 ENCE CHAMPIONSI 21-17 I AT LOS ANGELES 14-7  21-13 7-12 44-23 31-3 17-9 27-6 30-14 24-14 44-0 17-0 14-7	78,916 50,845 90,182 Head Co DISTRIB 78,768 74,121 78,830 78,821 78,424 78,738 60,268 61,462 78,854 79,401 62,967	78,196 50,350 85,462 Pach: Don Shula ACTUAL 68,275 74,044 62,508 63,850 72,070 65,241 57,617 57,591 60,332 77,138 58,089
12/24 12/31 1/14/73 1973:	AME CLEVELAND	RICAN CON W AN CONFER W ER BOWL VI W  W L W W W W W W W W W W W W W W W W	20-14 ENCE CHAMPIONSI 21-17 I AT LOS ANGELES 14-7  21-13 7-12 44-23 31-3 17-9 27-6 30-14 24-14 44-0 17-0 14-7 30-26 3-16	78,916  78,916  90,182  Head Co  DISTRIB 78,768 74,121 78,830 78,821 78,424 78,738 60,268 61,462 78,854 79,401 62,967 78,922 57,834	78,196 50,350 85,462 each: Don Shula ACTUAL 68,275 74,044 62,508 63,850 72,070 65,241 57,617 57,591 60,332 77,138 58,091 68,991 41,005
12/24 12/31 1/14/73 1973:	AME CLEVELAND	RICAN CON W AN CONFER W ER BOWL VI W U W W W W W W W W W W W W W W W W W	20-14 ENCE CHAMPIONSI 21-17 I AT LOS ANGELES 14-7  21-13 7-12 44-23 31-3 17-9 27-6 30-14 24-14 44-0 17-0 14-7 30-26	78,916  78,916  90,182  Head Co  DISTRIB  78,768  74,121  78,830  78,821  78,424  78,738  60,268  61,462  78,854  79,401  62,967  78,922  57,834  78,337	78,196 50,350 85,462 each: Don Shula ACTUAL 68,275 74,044 62,508 63,850 72,070 65,241 57,617 57,591 60,332 77,138 58,089 68,991 41,005 53,375
12/24 12/31 1/14/73 1973:	AME CLEVELAND	W L W W W W W W W W W W W W W W W W W W	20-14 ENCE CHAMPIONSI 21-17 I AT LOS ANGELES 14-7  21-13 7-12 44-23 31-3 17-9 27-6 30-14 24-14 44-0 17-0 14-7 30-26 3-16 34-7	78,916  78,916  90,182  Head Co  DISTRIB 78,768 74,121 78,830 78,821 78,424 78,738 60,268 61,462 78,854 79,401 62,967 78,922 57,834	78,196 50,350 85,462 each: Don Shula ACTUAL 68,275 74,044 62,508 63,850 72,070 65,241 57,617 57,591 60,332 77,138 58,091 68,991 41,005
12/24 12/31 1/14/73 1973: 9/16 9/23 9/30 10/7 10/15 10/21 10/28 11/4 11/11 11/18 11/22 12/3 12/9 12/15	AME CLEVELAND	RICAN CON W AN CONFER W ER BOWL VI W W U W W W W W W W W W W W W W W W W	20-14 ENCE CHAMPIONSI 21-17 I AT LOS ANGELES 14-7  21-13 7-12 44-23 31-3 17-9 27-6 30-14 24-14 44-0 17-0 14-7 30-26 3-16 34-7  FERENCE PLAYOFF	78,916  78,916  90,182  Head Co  DISTRIB 78,768 74,121 78,830 78,821 78,424 78,738 60,268 61,462 78,854 79,401 62,967 78,922 57,834 78,337 1,025,747	78,196 50,350 85,462 Pach: Don Shula ACTUAL 68,275 74,044 62,508 63,850 72,070 65,241 57,617 57,591 60,332 77,138 58,089 68,901 41,005 53,375 880,036
12/24 12/31 1/14/73 1973:	AME CLEVELAND	W L W W W W W W W W W W W W W W W W W W	20-14 ENCE CHAMPIONSI 21-17 I AT LOS ANGELES 14-7  21-13 7-12 44-23 31-3 17-9 27-6 30-14 24-14 44-0 17-0 14-7 30-26 3-16 34-7	78,916  78,916  90,182  Head Co  DISTRIB  78,768  74,121  78,830  78,821  78,424  78,738  60,268  61,462  78,854  79,401  62,967  78,922  57,834  78,337	78,196 50,350 85,462 each: Don Shula ACTUAL 68,275 74,044 62,508 63,850 72,070 65,241 57,617 57,591 60,332 77,138 58,089 68,991 41,005 53,375
12/24 12/31 1/14/73 1973: 9/16 9/23 9/30 10/7 10/15 10/21 10/28 11/4 11/11 11/18 11/22 12/3 12/9 12/15	AME CLEVELAND	RICAN CON W AN CONFER W ER BOWL VI W U W W W W W W W W W W W W W W W W W	20-14 ENCE CHAMPIONSI 21-17 I AT LOS ANGELES 14-7  21-13 7-12 44-23 31-3 17-9 27-6 30-14 24-14 44-0 17-0 14-7 30-26 3-16 34-7  FERENCE PLAYOFF 34-16	78,916 78,916 79,182 78,768 78,768 74,121 78,830 78,821 78,424 78,738 60,268 61,462 78,854 79,401 62,967 78,922 57,834 78,337 1,025,747	78,196 50,350 85,462 Pach: Don Shula ACTUAL 68,275 74,044 62,508 63,850 72,070 65,241 57,617 57,591 60,332 77,138 58,089 68,901 41,005 53,375 880,036
12/24 12/31 1/14/73 1973: 9/16 9/23 9/30 10/7 10/15 10/21 10/28 11/4 11/11 11/18 11/22 12/3 12/9 12/15	AME CLEVELAND	RICAN CON W AN CONFER W ER BOWL VI W W U W W W W W W W W W W W W W W W W	20-14 ENCE CHAMPIONSI 21-17 I AT LOS ANGELES 14-7  21-13 7-12 44-23 31-3 17-9 27-6 30-14 24-14 44-0 17-0 14-7 30-26 3-16 34-7  FERENCE PLAYOFF 34-16 ENCE CHAMPIONSI	78,916  78,916  90,182  Head Co  DISTRIB 78,768 74,121 78,830 78,821 78,424 78,738 60,268 61,462 78,854 79,401 62,967 78,922 57,834 78,337 1,025,747 78,928	78,196 50,350 85,462 each: Don Shula ACTUAL 68,275 74,044 62,508 63,850 72,070 65,241 57,617 57,591 60,332 77,138 58,091 41,005 53,375 880,036
12/24 12/31 1/14/73 1973: 9/16 9/23 9/30 10/7 10/15 10/21 10/28 11/4 11/11 11/18 11/22 12/3 12/9 12/15	AME CLEVELAND	RICAN CON W AN CONFER W ER BOWL VI W U W W W W W W W W W W W W W W W W W	20-14 ENCE CHAMPIONSI 21-17 I AT LOS ANGELES 14-7  21-13 7-12 44-23 31-3 17-9 27-6 30-14 24-14 44-0 17-0 14-7 30-26 3-16 34-7  FERENCE PLAYOFF 34-16 ENCE CHAMPIONSI 27-10	78,916 78,916 79,182 78,768 78,768 74,121 78,830 78,821 78,424 78,738 60,268 61,462 78,854 79,401 62,967 78,922 57,834 78,337 1,025,747	78,196 50,350 85,462 Pach: Don Shula ACTUAL 68,275 74,044 62,508 63,850 72,070 65,241 57,617 57,591 60,332 77,138 58,089 68,901 41,005 53,375 880,036
12/24 12/31 1/14/73 1973: 9/16 9/23 9/30 10/7 10/15 10/21 10/28 11/4 11/11 11/18 11/22 12/3 12/9 12/15	AME CLEVELAND	RICAN CON W AN CONFER W ER BOWL VI W W W W W W W W W W W W W W W W W W W	20-14 ENCE CHAMPIONSI 21-17 I AT LOS ANGELES 14-7  21-13 7-12 44-23 31-3 17-9 27-6 30-14 24-14 44-0 17-0 14-7 30-26 3-16 34-7  FERENCE PLAYOFF 34-16 ENCE CHAMPIONSI 27-10 VIII AT HOUSTON	78,916  78,916  90,182  Head Co  DISTRIB 78,768 74,121 78,830 78,821 78,424 78,738 60,268 61,462 78,854 79,401 62,967 78,922 57,834 78,337 1,025,747  78,928 HIP 79,325	78,196 50,350 85,462 Pach: Don Shula ACTUAL 68,275 74,044 62,508 63,850 72,070 65,241 57,617 57,591 60,332 77,138 58,089 68,901 41,005 53,375 880,036 75,770
12/24 12/31 1/14/73 1973: 9/16 9/23 9/30 10/7 10/15 10/21 10/28 11/4 11/11 11/18 11/22 12/3 12/9 12/15	AME CLEVELAND	RICAN CON W AN CONFER W ER BOWL VI W U W W W W W W W W W W W W W W W W W	20-14 ENCE CHAMPIONSI 21-17 I AT LOS ANGELES 14-7  21-13 7-12 44-23 31-3 17-9 27-6 30-14 24-14 44-0 17-0 14-7 30-26 3-16 34-7  FERENCE PLAYOFF 34-16 ENCE CHAMPIONSI 27-10	78,916  78,916  90,182  Head Co  DISTRIB 78,768 74,121 78,830 78,821 78,424 78,738 60,268 61,462 78,854 79,401 62,967 78,922 57,834 78,337 1,025,747 78,928	78,196 50,350 85,462 each: Don Shula ACTUAL 68,275 74,044 62,508 63,850 72,070 65,241 57,617 57,591 60,332 77,138 58,091 41,005 53,375 880,036

1974:	Won 11, Lost 3	Head Coach: Don Shula

	First - Eastern Division				
				DISTRIB	ACTUAL
9/15	at New England	L	24-34	55,006	54,193
9/22	at Buffalo	W	24-16	79,463	78,990
9/29	at San Diego	W	28-21	45,098	44,706
10/7	<ul> <li>NEW YORK JETS (MN)</li> </ul>	W	21-17	78,219	61,527
10/13	at Washington	L	17-20	54,395	54,395
10/20	KANSAS CITY	W	9-3	75,358	67,779
10/27	BALTIMORE	W	17-7	72,849	65,868
11/3	ATLANTA	W	42-7	74,935	64,399
11/10	at New Orleans	W	21-0	74,733	73,458
11/17	BUFFALO	W	35-28	78,771	69,313
11/24	at New York Jets	L	14-17	60,481	57,162
12/2	CINCINNATI (MN)	W	24-3	78,675	71,962
12/8	at Baltimore	W	17-16	40,911	34,420
12/15	NEW ENGLAND	W	34-27	78,611	56,920
				947,061	855,092
			FERENCE PLAYOFF		
12/21	at Oakland (SA)	L	26-28	53,023	52,817
1975:	Wan 10 Last 4			Hood Con	ich: Don Shula
19/5:	Won 10, Lost 4 Second - Eastern Division			пеац Соа	ich: Don Shula
	Second - Eastern Division			DISTRIB	ACTUAL
9/22	OAKLAND (MNI)	L	21 21		
	OAKLAND (MN)		21-31	78,805	78,744
9/28	at New England	W	22-14	61,279	60,602
10/5	at Green Bay	W	31-7	56,267	55,270
10/12	PHILADELPHIA	W	24-16	62,925	60,127
10/19	at New York Jets	W	43-0	60,471	47,191
10/26	at Buffalo	W	35-30	79,429	79,080
11/2	at Chicago	W	46-13	56,577	51,298
11/9	NEW YORK JETS	W	27-7	75,631	72,896
11/16	• at Houston	L	19-20	50,494	48,892
11/23	BALTIMORE	L	17-33	67,029	61,986
12/1	NEW ENGLAND (MN)	W	20-7	68,480	61,963
12/7	BUFFALO	W	31-21	78,701	74,573
12/14	at Baltimore	Ĺ	7-10 (OT)	59,808	59,398
12/20	DENVER (SA)	w	14-13	56,187	43,064
12/20	DE144 E1( (3) ()	**	1110	912,083	855,084
				·	•
1976:	Won 6, Lost 8			Head Coa	ich: Don Shula
	Third - Eastern Division			D. COTTO	
	- 66 1 11 11 11			DISTRIB	ACTUAL
9/13	at Buffalo (MN)	W	30-21	77,800	77,683
9/19	at New England	L	14-30	46,227	46,053
9/26	NEW YORK JETS	W	16-0	53,600	49,754
10/3	LOS ANGELES	L	28-31	65,314	60,753
10/10	at Baltimore	L	14-28	59,295	58,832
10/17	KANSAS CITY	L	17-20 (OT)	50,471	43,325
10/24	at Tampa Bay	W	23-20	63,016	59,155
10/31	NEW ENGLAND	W	10-3	57,984	52,863
11/7	at New York Jets	W	27-7	58,882	53,344
11/14	at Pittsburgh	Ĺ	3-14	49,813	48,945
11/22	BALTIMORE (MN)	Ĺ	16-17	68,372	62,104
11/28	at Cleveland				
		L	13-17	76,562	74,715
12/5	BUFFALO	W	45-27	51,423	43,475
12/11	MINNESOTA (SA)	L	7-29	52,945	46 543
				831,704	777,544
1977:	Won 10, Lost 4			Head Coa	ch: Don Shula
	Second - Eastern Division				
				DISTRIB	ACTUAL
9/18	at Buffalo	W	13-0	78,048	76,097
9/25	at San Francisco	W	19-15	45,560	40,503
10/2	HOUSTON	W	27-7	50,764	49,619
10/2					
	at Baltimore	L	28-45	57,829	57,005
10/16	NEW YORK JETS	W	21-17	45,048	43,446
10/23	SEATTLE	W	31-13	38,967	29,858
10/30	SAN DIEGO	L	13-14	47,525	40,670
10/30	37 11 4 15 12 00 111111111111111111111111111111	_		,	

11/6	at New York Jets	W	14-10	53,698	51,582
11/13	NEW ENGLAND	W	17-5	67,907	67,502
11/20	at Cincinnati	L	17-23	58,710	46,733
	• at St. Louis (TH)	W	55-14	50,855	
					50,269
12/5	■ BALTIMORE (MN)	W	17-6	74,216	68,977
12/11	at New England	L	10-14	61,279	61,064
12/17	BUFFALO (SA)	W	31-14	45,855	39,626
				776,261	722,951
				,,,,,,,,,,,,,,,,,,,,,,,,,,,,,,,,,,,,,,,	,,,
1978:	Won 11, Lost 5			Head Coa	ch: Don Shula
	Second - Eastern Division				2 0 0
	Second - Eastern Division			DICTRIR	ACTUAL
				DISTRIB	ACTUAL
9/3	at New York Jets	L	20-33	53,941	49,598
9/10	at Baltimore	W	42-0	47,658	46,426
9/17	BUFFALO	W	31-24	51,362	48,373
9/24	at Philadelphia	L	3-17	64,328	62,998
10/1	ST. LOUIS	W	24-10	47,650	43,882
10/9	CINCINNATI (MN)	W	21-0	57,481	54,729
10/15	at San Diego	W	28-21	51,426	50,637
				,	,
10/22	at New England	L	24-33	61,297	60,424
10/29	BALTIMORE	W	26-8	55,783	53,524
11/5	DALLAS	W	23-16	74,058	70,414
11/12	at Buffalo	W	25-24	50,110	48,623
				,	,
11/20	at Houston (MN)	L	30-35	51,189	50,290
11/26	NEW YORK JETS	L	13-24	53,900	49,255
		W		,	,
	at Washington		16-0	54,239	52,860
12/10	OAKLAND	W	23-6	73,889	73,003
12/18	NEW ENGLAND (MN)	W	23-3	73,945	72,071
12/10	INLW LINGLAIND (IVIIN)	V V	23-3	,	,
				922,256	887,107
		AFC WILD-C	ARD PLAYOFF		
12/24	HOUSTON	L	9-17	72,445	70,036
12/27	110031011	_	7-17	12,443	70,030
1979:	Won 10, Lost 6			Head Coa	ch: Don Shula
1777.				rieau coa	icii. Doii Jiiula
	First - Eastern Division				
				DISTRIB	ACTUAL
9/2	at Buffalo	\/\	9-7		
9/2	at Buffalo	W	9-7	70,841	69,441
9/2 9/9	at BuffaloSEATTLE	W W	9-7 19-10		
9/9	SEATTLE			70,841 60,045	69,441 56,233
9/9 9/16	SEATTLE  at Minnesota	W	19-10 27-12	70,841 60,045 47,748	69,441 56,233 44,187
9/9 9/16 9/23	SEATTLE  at Minnesota  CHICAGO	W W W	19-10 27-12 31-16	70,841 60,045 47,748 66,598	69,441 56,233 44,187 66,011
9/9 9/16	SEATTLE  at Minnesota	W	19-10 27-12	70,841 60,045 47,748 66,598	69,441 56,233 44,187 66,011
9/9 9/16 9/23 9/30	SEATTLE  at Minnesota CHICAGO at New York Jets	W W W L	19-10 27-12 31-16 27-33	70,841 60,045 47,748 66,598 59,595	69,441 56,233 44,187 66,011 51,496
9/9 9/16 9/23 9/30 10/8	SEATTLE  at Minnesota CHICAGO at New York Jets at Oakland (MN)	W W W L	19-10 27-12 31-16 27-33 3-13	70,841 60,045 47,748 66,598 59,595 53,419	69,441 56,233 44,187 66,011 51,496 52,419
9/9 9/16 9/23 9/30	SEATTLE  at Minnesota CHICAGO at New York Jets	W W W L	19-10 27-12 31-16 27-33	70,841 60,045 47,748 66,598 59,595	69,441 56,233 44,187 66,011 51,496
9/9 9/16 9/23 9/30 10/8 10/14	SEATTLE	W W L L	19-10 27-12 31-16 27-33 3-13 17-7	70,841 60,045 47,748 66,598 59,595 53,419 54,062	69,441 56,233 44,187 66,011 51,496 52,419 45,597
9/9 9/16 9/23 9/30 10/8 10/14 10/21	SEATTLE	W W W L L	19-10 27-12 31-16 27-33 3-13 17-7 13-28	70,841 60,045 47,748 66,598 59,595 53,419 54,062 61,297	69,441 56,233 44,187 66,011 51,496 52,419 45,597 61,096
9/9 9/16 9/23 9/30 10/8 10/14 10/21 10/28	SEATTLE	W W W L W	19-10 27-12 31-16 27-33 3-13 17-7 13-28 27-7	70,841 60,045 47,748 66,598 59,595 53,419 54,062 61,297 54,343	69,441 56,233 44,187 66,011 51,496 52,419 45,597 61,096 47,741
9/9 9/16 9/23 9/30 10/8 10/14 10/21	SEATTLE	W W W L L	19-10 27-12 31-16 27-33 3-13 17-7 13-28	70,841 60,045 47,748 66,598 59,595 53,419 54,062 61,297 54,343	69,441 56,233 44,187 66,011 51,496 52,419 45,597 61,096 47,741
9/9 9/16 9/23 9/30 10/8 10/14 10/21 10/28 11/5	SEATTLE	W W L L W L	19-10 27-12 31-16 27-33 3-13 17-7 13-28 27-7 6-9	70,841 60,045 47,748 66,598 59,595 53,419 54,062 61,297 54,343 73,900	69,441 56,233 44,187 66,011 51,496 52,419 45,597 61,096 47,741 70,273
9/9 9/16 9/23 9/30 10/8 10/14 10/21 10/28 11/5 11/11	SEATTLE  at Minnesota CHICAGO at New York Jets at Oakland (MN) BUFFALO at New England GREEN BAY HOUSTON (MN) BALTIMORE	W W W L W L W	19-10 27-12 31-16 27-33 3-13 17-7 13-28 27-7 6-9 19-0	70,841 60,045 47,748 66,598 59,595 53,419 54,062 61,297 54,343 73,900 56,884	69,441 56,233 44,187 66,011 51,496 52,419 45,597 61,096 47,741 70,273 50,193
9/9 9/16 9/23 9/30 10/8 10/14 10/21 10/28 11/5	SEATTLE	W W L L W L	19-10 27-12 31-16 27-33 3-13 17-7 13-28 27-7 6-9	70,841 60,045 47,748 66,598 59,595 53,419 54,062 61,297 54,343 73,900	69,441 56,233 44,187 66,011 51,496 52,419 45,597 61,096 47,741 70,273
9/9 9/16 9/23 9/30 10/8 10/14 10/21 10/28 11/5 11/11 11/18	SEATTLE  at Minnesota CHICAGO at New York Jets at Oakland (MN). BUFFALO  at New England GREEN BAY HOUSTON (MN) BALTIMORE at Cleveland	W W W L W L W L	19-10 27-12 31-16 27-33 3-13 17-7 13-28 27-7 6-9 19-0 24-30 (OT)	70,841 60,045 47,748 66,598 59,595 53,419 54,062 61,297 54,343 73,900 56,884 81,300	69,441 56,233 44,187 66,011 51,496 52,419 45,597 61,096 47,741 70,273 50,193 80,374
9/9 9/16 9/23 9/30 10/8 10/14 10/21 10/28 11/5 11/11 11/18 11/25	SEATTLE	W W L L W L W L W	19-10 27-12 31-16 27-33 3-13 17-7 13-28 27-7 6-9 19-0 24-30 (OT) 28-24	70,841 60,045 47,748 66,598 59,595 53,419 54,062 61,297 54,343 73,900 56,884 81,300 44,989	69,441 56,233 44,187 66,011 51,496 52,419 45,597 61,096 47,741 70,273 50,193 80,374 36,016
9/9 9/16 9/23 9/30 10/8 10/14 10/21 10/28 11/5 11/11 11/18 11/25 11/29	SEATTLE	W W W L W L W L W	19-10 27-12 31-16 27-33 3-13 17-7 13-28 27-7 6-9 19-0 24-30 (OT) 28-24 39-24	70,841 60,045 47,748 66,598 59,595 53,419 54,062 61,297 54,343 73,900 56,884 81,300 44,989 73,628	69,441 56,233 44,187 66,011 51,496 52,419 45,597 61,096 47,741 70,273 50,193 80,374 36,016 69,174
9/9 9/16 9/23 9/30 10/8 10/14 10/21 10/28 11/5 11/11 11/18 11/25	SEATTLE	W W L L W L W L W	19-10 27-12 31-16 27-33 3-13 17-7 13-28 27-7 6-9 19-0 24-30 (OT) 28-24	70,841 60,045 47,748 66,598 59,595 53,419 54,062 61,297 54,343 73,900 56,884 81,300 44,989 73,628	69,441 56,233 44,187 66,011 51,496 52,419 45,597 61,096 47,741 70,273 50,193 80,374 36,016 69,174
9/9 9/16 9/23 9/30 10/8 10/14 10/21 10/28 11/5 11/11 11/18 11/25 11/29 12/9	SEATTLE  at Minnesota CHICAGO at New York Jets at Oakland (MN) BUFFALO at New England GREEN BAY HOUSTON (MN) BALTIMORE at Cleveland at Baltimore NEW ENGLAND (TH) at Detroit	W W U L W L W L W W W W W	19-10 27-12 31-16 27-33 3-13 17-7 13-28 27-7 6-9 19-0 24-30 (OT) 28-24 39-24 28-10	70,841 60,045 47,748 66,598 59,595 53,419 54,062 61,297 54,343 73,900 56,884 81,300 44,989 73,628 79,073	69,441 56,233 44,187 66,011 51,496 52,419 45,597 61,096 47,741 70,273 50,193 80,374 36,016 69,174 78,087
9/9 9/16 9/23 9/30 10/8 10/14 10/21 10/28 11/5 11/11 11/18 11/25 11/29	SEATTLE	W W W L W L W L W	19-10 27-12 31-16 27-33 3-13 17-7 13-28 27-7 6-9 19-0 24-30 (OT) 28-24 39-24	70,841 60,045 47,748 66,598 59,595 53,419 54,062 61,297 54,343 73,900 56,884 81,300 44,989 73,628 79,073 58,620	69,441 56,233 44,187 66,011 51,496 52,419 45,597 61,096 47,741 70,273 50,193 80,374 36,016 69,174 78,087 49,915
9/9 9/16 9/23 9/30 10/8 10/14 10/21 10/28 11/5 11/11 11/18 11/25 11/29 12/9	SEATTLE  at Minnesota CHICAGO at New York Jets at Oakland (MN) BUFFALO at New England GREEN BAY HOUSTON (MN) BALTIMORE at Cleveland at Baltimore NEW ENGLAND (TH) at Detroit	W W U L W L W L W W W W W	19-10 27-12 31-16 27-33 3-13 17-7 13-28 27-7 6-9 19-0 24-30 (OT) 28-24 39-24 28-10	70,841 60,045 47,748 66,598 59,595 53,419 54,062 61,297 54,343 73,900 56,884 81,300 44,989 73,628 79,073	69,441 56,233 44,187 66,011 51,496 52,419 45,597 61,096 47,741 70,273 50,193 80,374 36,016 69,174 78,087
9/9 9/16 9/23 9/30 10/8 10/14 10/21 10/28 11/5 11/11 11/18 11/25 11/29 12/9	SEATTLE  at Minnesota CHICAGO at New York Jets at Oakland (MN). BUFFALO  at New England GREEN BAY HOUSTON (MN) BALTIMORE at Cleveland at Baltimore NEW ENGLAND (TH). at Detroit NEW YORK JETS (SA)	W W L L W L W L W W W L	19-10 27-12 31-16 27-33 3-13 17-7 13-28 27-7 6-9 19-0 24-30 (OT) 28-24 39-24 28-10	70,841 60,045 47,748 66,598 59,595 53,419 54,062 61,297 54,343 73,900 56,884 81,300 44,989 73,628 79,073 58,620	69,441 56,233 44,187 66,011 51,496 52,419 45,597 61,096 47,741 70,273 50,193 80,374 36,016 69,174 78,087 49,915
9/9 9/16 9/23 9/30 10/8 10/14 10/21 10/28 11/5 11/11 11/18 11/25 11/29 12/9 12/15	SEATTLE  at Minnesota CHICAGO at New York Jets at Oakland (MN). BUFFALO  at New England GREEN BAY HOUSTON (MN) BALTIMORE at Cleveland at Baltimore NEW ENGLAND (TH). at Detroit NEW YORK JETS (SA).	W W W L W L W L W L W C C C C C C C C C	19-10 27-12 31-16 27-33 3-13 17-7 13-28 27-7 6-9 19-0 24-30 (OT) 28-24 39-24 28-10 24-27	70,841 60,045 47,748 66,598 59,595 53,419 54,062 61,297 54,343 73,900 56,884 81,300 44,989 73,628 79,073 58,620 <b>996,342</b>	69,441 56,233 44,187 66,011 51,496 52,419 45,597 61,096 47,741 70,273 50,193 80,374 36,016 69,174 78,087 49,915 <b>930,253</b>
9/9 9/16 9/23 9/30 10/8 10/14 10/21 10/28 11/5 11/11 11/18 11/25 11/29 12/9 12/15	SEATTLE  at Minnesota CHICAGO at New York Jets at Oakland (MN). BUFFALO  at New England GREEN BAY HOUSTON (MN) BALTIMORE at Cleveland at Baltimore NEW ENGLAND (TH). at Detroit NEW YORK JETS (SA)	W W L L W L W L W W W L	19-10 27-12 31-16 27-33 3-13 17-7 13-28 27-7 6-9 19-0 24-30 (OT) 28-24 39-24 28-10 24-27	70,841 60,045 47,748 66,598 59,595 53,419 54,062 61,297 54,343 73,900 56,884 81,300 44,989 73,628 79,073 58,620	69,441 56,233 44,187 66,011 51,496 52,419 45,597 61,096 47,741 70,273 50,193 80,374 36,016 69,174 78,087 49,915
9/9 9/16 9/23 9/30 10/8 10/14 10/21 10/28 11/5 11/11 11/18 11/25 11/29 12/9 12/15	SEATTLE  at Minnesota CHICAGO at New York Jets at Oakland (MN). BUFFALO  at New England GREEN BAY HOUSTON (MN). BALTIMORE at Cleveland at Baltimore NEW ENGLAND (TH). at Detroit NEW YORK JETS (SA).	W W W L W L W L W L W C C C C C C C C C	19-10 27-12 31-16 27-33 3-13 17-7 13-28 27-7 6-9 19-0 24-30 (OT) 28-24 39-24 28-10 24-27	70,841 60,045 47,748 66,598 59,595 53,419 54,062 61,297 54,343 73,900 56,884 81,300 44,989 73,628 79,073 58,620 <b>996,342</b> 50,320	69,441 56,233 44,187 66,011 51,496 52,419 45,597 61,096 47,741 70,273 50,193 80,374 36,016 69,174 78,087 49,915 <b>930,253</b>
9/9 9/16 9/23 9/30 10/8 10/14 10/21 10/28 11/5 11/11 11/18 11/25 11/29 12/9 12/15	SEATTLE  at Minnesota CHICAGO at New York Jets at Oakland (MN) BUFFALO  at New England GREEN BAY HOUSTON (MN) BALTIMORE at Cleveland at Baltimore NEW ENGLAND (TH) at Detroit NEW YORK JETS (SA)  AME at Pittsburgh	W W W L W L W L W L W C C C C C C C C C	19-10 27-12 31-16 27-33 3-13 17-7 13-28 27-7 6-9 19-0 24-30 (OT) 28-24 39-24 28-10 24-27	70,841 60,045 47,748 66,598 59,595 53,419 54,062 61,297 54,343 73,900 56,884 81,300 44,989 73,628 79,073 58,620 <b>996,342</b> 50,320	69,441 56,233 44,187 66,011 51,496 52,419 45,597 61,096 47,741 70,273 50,193 80,374 36,016 69,174 78,087 49,915 <b>930,253</b>
9/9 9/16 9/23 9/30 10/8 10/14 10/21 10/28 11/5 11/11 11/18 11/25 11/29 12/9 12/15	SEATTLE  at Minnesota CHICAGO at New York Jets at Oakland (MN). BUFFALO  at New England GREEN BAY HOUSTON (MN). BALTIMORE at Cleveland at Baltimore NEW ENGLAND (TH). at Detroit NEW YORK JETS (SA).	W W W L W L W L W L W C C C C C C C C C	19-10 27-12 31-16 27-33 3-13 17-7 13-28 27-7 6-9 19-0 24-30 (OT) 28-24 39-24 28-10 24-27	70,841 60,045 47,748 66,598 59,595 53,419 54,062 61,297 54,343 73,900 56,884 81,300 44,989 73,628 79,073 58,620 <b>996,342</b> 50,320 <b>Head Coa</b>	69,441 56,233 44,187 66,011 51,496 52,419 45,597 61,096 47,741 70,273 50,193 80,374 36,016 69,174 78,087 49,915 930,253 50,214
9/9 9/16 9/23 9/30 10/8 10/14 10/21 10/28 11/5 11/11 11/18 11/25 11/29 12/9 12/15	SEATTLE  at Minnesota CHICAGO at New York Jets at Oakland (MN) BUFFALO  at New England GREEN BAY HOUSTON (MN) BALTIMORE at Cleveland at Baltimore NEW ENGLAND (TH) at Detroit NEW YORK JETS (SA)  AME at Pittsburgh	W W W L W L W L W L W C C C C C C C C C	19-10 27-12 31-16 27-33 3-13 17-7 13-28 27-7 6-9 19-0 24-30 (OT) 28-24 39-24 28-10 24-27	70,841 60,045 47,748 66,598 59,595 53,419 54,062 61,297 54,343 73,900 56,884 81,300 44,989 73,628 79,073 58,620 <b>996,342</b> 50,320	69,441 56,233 44,187 66,011 51,496 52,419 45,597 61,096 47,741 70,273 50,193 80,374 36,016 69,174 78,087 49,915 930,253 50,214
9/9 9/16 9/23 9/30 10/8 10/14 10/21 10/28 11/5 11/11 11/18 11/25 11/29 12/9 12/15 12/30 1980:	SEATTLE  at Minnesota CHICAGO at New York Jets at Oakland (MN) BUFFALO at New England GREEN BAY HOUSTON (MN) BALTIMORE at Cleveland at Baltimore NEW ENGLAND (TH) at Detroit NEW YORK JETS (SA)  AME at Pittsburgh	W W W L W L W L W L W C SRICAN CONF	19-10 27-12 31-16 27-33 3-13 17-7 13-28 27-7 6-9 19-0 24-30 (OT) 28-24 39-24 28-10 24-27	70,841 60,045 47,748 66,598 59,595 53,419 54,062 61,297 54,343 73,900 56,884 81,300 44,989 73,628 79,073 58,620 996,342  DISTRIB	69,441 56,233 44,187 66,011 51,496 52,419 45,597 61,096 47,741 70,273 50,193 80,374 36,016 69,174 78,087 49,915 930,253 50,214 ach: Don Shula
9/9 9/16 9/23 9/30 10/8 10/14 10/21 10/28 11/5 11/11 11/18 11/25 11/29 12/9 12/15 12/30 1980:	SEATTLE  at Minnesota CHICAGO at New York Jets at Oakland (MN). BUFFALO  at New England GREEN BAY. HOUSTON (MN). BALTIMORE at Cleveland at Baltimore NEW ENGLAND (TH) at Detroit NEW YORK JETS (SA)  AME at Pittsburgh  Won 8, Lost 8 Third - Eastern Division at Buffalo	W W W L L W L W L W L W C C RICAN CONI	19-10 27-12 31-16 27-33 3-13 17-7 13-28 27-7 6-9 19-0 24-30 (OT) 28-24 39-24 28-10 24-27 FERENCE PLAYOFF 14-34	70,841 60,045 47,748 66,598 59,595 53,419 54,062 61,297 54,343 73,900 56,884 81,300 44,989 73,628 79,073 58,620 996,342  DISTRIB 80,020	69,441 56,233 44,187 66,011 51,496 52,419 45,597 61,096 47,741 70,273 50,193 80,374 36,016 69,174 78,087 49,915 <b>930,253</b> 50,214 ach: Don Shula
9/9 9/16 9/23 9/30 10/8 10/14 10/21 10/28 11/5 11/11 11/18 11/25 11/29 12/9 12/15 12/30 1980:	SEATTLE  at Minnesota CHICAGO at New York Jets at Oakland (MN) BUFFALO at New England GREEN BAY HOUSTON (MN) BALTIMORE at Cleveland at Baltimore NEW ENGLAND (TH) at Detroit NEW YORK JETS (SA)  AME at Pittsburgh	W W W L W L W L W L W C SRICAN CONF	19-10 27-12 31-16 27-33 3-13 17-7 13-28 27-7 6-9 19-0 24-30 (OT) 28-24 39-24 28-10 24-27	70,841 60,045 47,748 66,598 59,595 53,419 54,062 61,297 54,343 73,900 56,884 81,300 44,989 73,628 79,073 58,620 996,342  DISTRIB	69,441 56,233 44,187 66,011 51,496 52,419 45,597 61,096 47,741 70,273 50,193 80,374 36,016 69,174 78,087 49,915 930,253 50,214 ach: Don Shula
9/9 9/16 9/23 9/30 10/8 10/14 10/21 10/28 11/5 11/11 11/18 11/25 11/29 12/9 12/15 12/30 1980:	SEATTLE  at Minnesota CHICAGO at New York Jets at Oakland (MN). BUFFALO  at New England GREEN BAY HOUSTON (MN). BALTIMORE at Cleveland at Baltimore NEW ENGLAND (TH). at Detroit NEW YORK JETS (SA).  AME at Pittsburgh.  Won 8, Lost 8 Third - Eastern Division  at Buffalo CINCINNATI	W W W L W L W L W C C C C C C C C C C C	19-10 27-12 31-16 27-33 3-13 17-7 13-28 27-7 6-9 19-0 24-30 (OT) 28-24 39-24 28-10 24-27 FERENCE PLAYOFF 14-34	70,841 60,045 47,748 66,598 59,595 53,419 54,062 61,297 54,343 73,900 56,884 81,300 44,989 73,628 79,073 58,620 996,342 50,320 Head Coal	69,441 56,233 44,187 66,011 51,496 52,419 45,597 61,096 47,741 70,273 50,193 80,374 36,016 69,174 78,087 49,915 930,253 50,214 ach: Don Shula
9/9 9/16 9/23 9/30 10/8 10/14 10/21 11/25 11/11 11/18 11/25 11/29 12/9 12/15 12/30 1980:	SEATTLE  at Minnesota CHICAGO at New York Jets at Oakland (MN) BUFFALO at New England GREEN BAY HOUSTON (MN) BALTIMORE at Cleveland at Baltimore NEW ENGLAND (TH) at Detroit NEW YORK JETS (SA)  AME at Pittsburgh Won 8, Lost 8 Third - Eastern Division at Buffalo CINCINNATI at Atlanta	W W W L W L W L W C RICAN CONF	19-10 27-12 31-16 27-33 3-13 17-7 13-28 27-7 6-9 19-0 24-30 (OT) 28-24 39-24 28-10 24-27 FERENCE PLAYOFF 14-34	70,841 60,045 47,748 66,598 59,595 53,419 54,062 61,297 54,343 73,900 56,884 81,300 44,989 73,628 79,073 58,620 996,342 50,320 Head Coa  DISTRIB 80,020 45,480 58,558	69,441 56,233 44,187 66,011 51,496 52,419 45,597 61,096 47,741 70,273 50,193 80,374 36,016 69,174 78,087 49,915 930,253 50,214 ach: Don Shula ACTUAL 79,598 38,322 55,479
9/9 9/16 9/23 9/30 10/8 10/14 10/21 10/28 11/5 11/11 11/18 11/25 11/29 12/9 12/9 12/15 12/30 1980: 9/7 9/14 9/21 9/28	SEATTLE  at Minnesota CHICAGO at New York Jets at Oakland (MN) BUFFALO at New England GREEN BAY HOUSTON (MN). BALTIMORE at Cleveland at Baltimore NEW ENGLAND (TH) at Detroit NEW YORK JETS (SA)  AME at Pittsburgh Won 8, Lost 8 Third - Eastern Division at Buffalo CINCINNATI at Atlanta NEW ORLEANS	W W W L W L W L W L W C SRICAN CONF	19-10 27-12 31-16 27-33 3-13 17-7 13-28 27-7 6-9 19-0 24-30 (OT) 28-24 39-24 28-10 24-27 FERENCE PLAYOFF 14-34	70,841 60,045 47,748 66,598 59,595 53,419 54,062 61,297 54,343 73,900 56,884 81,300 44,989 73,628 79,073 58,620 996,342  DISTRIB 80,020 45,480 58,558 46,599	69,441 56,233 44,187 66,011 51,496 52,419 45,597 61,096 47,741 70,273 50,193 80,374 36,016 69,174 78,087 49,915 930,253 50,214 ach: Don Shula ACTUAL 79,598 38,322 55,479 40,946
9/9 9/16 9/23 9/30 10/8 10/14 10/21 11/25 11/11 11/18 11/25 11/29 12/9 12/15 12/30 1980:	SEATTLE  at Minnesota CHICAGO at New York Jets at Oakland (MN) BUFFALO at New England GREEN BAY HOUSTON (MN) BALTIMORE at Cleveland at Baltimore NEW ENGLAND (TH) at Detroit NEW YORK JETS (SA)  AME at Pittsburgh Won 8, Lost 8 Third - Eastern Division at Buffalo CINCINNATI at Atlanta	W W W L W L W L W C RICAN CONF	19-10 27-12 31-16 27-33 3-13 17-7 13-28 27-7 6-9 19-0 24-30 (OT) 28-24 39-24 28-10 24-27 FERENCE PLAYOFF 14-34	70,841 60,045 47,748 66,598 59,595 53,419 54,062 61,297 54,343 73,900 56,884 81,300 44,989 73,628 79,073 58,620 996,342  DISTRIB 80,020 45,480 58,558 46,599	69,441 56,233 44,187 66,011 51,496 52,419 45,597 61,096 47,741 70,273 50,193 80,374 36,016 69,174 78,087 49,915 930,253 50,214 ach: Don Shula ACTUAL 79,598 38,322 55,479 40,946
9/9 9/16 9/23 9/30 10/8 10/14 10/21 10/28 11/5 11/11 11/18 11/25 11/29 12/9 12/15 12/30 1980: 9/7 9/14 9/21 9/28 10/5	SEATTLE  at Minnesota CHICAGO at New York Jets at Oakland (MN) BUFFALO  at New England GREEN BAY HOUSTON (MN) BALTIMORE at Cleveland at Baltimore NEW ENGLAND (TH) at Detroit NEW YORK JETS (SA)  AME at Pittsburgh  Won 8, Lost 8 Third - Eastern Division  at Buffalo CINCINNATI at Atlanta NEW ORLEANS BALTIMORE	W W W L W L W L W L W L W L W W L W W L W U L W W L W U L W W U L W U L W W U L W W U L W U L W W U L W W U L W W U L W W U L W W W L W W L W W W L W W W L W W W W L W	19-10 27-12 31-16 27-33 3-13 17-7 13-28 27-7 6-9 19-0 24-30 (OT) 28-24 39-24 28-10 24-27 FERENCE PLAYOFF 14-34	70,841 60,045 47,748 66,598 59,595 53,419 54,062 61,297 54,343 73,900 56,884 81,300 44,989 73,628 79,073 58,620 996,342  DISTRIB 80,020 45,480 58,558 46,599 53,838	69,441 56,233 44,187 66,011 51,496 52,419 45,597 61,096 47,741 70,273 50,193 80,374 36,016 69,174 78,087 49,915 930,253 50,214 ach: Don Shula ACTUAL 79,598 38,322 55,479 40,946 50,631
9/9 9/16 9/23 9/30 10/8 10/14 10/21 10/28 11/5 11/11 11/18 11/25 11/29 12/9 12/15 12/30 1980: 9/7 9/14 9/21	SEATTLE  at Minnesota CHICAGO at New York Jets at Oakland (MN). BUFFALO  at New England GREEN BAY HOUSTON (MN). BALTIMORE at Cleveland at Baltimore NEW ENGLAND (TH) at Detroit NEW YORK JETS (SA)  AME at Pittsburgh Won 8, Lost 8 Third - Eastern Division  at Buffalo CINCINNATI at Atlanta NEW ORLEANS BALTIMORE at New England	W W W L L W L W L W L W L W W L W W L W U L W W L L W L L W L L W L L L L	19-10 27-12 31-16 27-33 3-13 17-7 13-28 27-7 6-9 19-0 24-30 (OT) 28-24 39-24 28-10 24-27 FERENCE PLAYOFF 14-34	70,841 60,045 47,748 66,598 59,595 53,419 54,062 61,297 54,343 73,900 56,884 81,300 44,989 73,628 79,073 58,620 996,342 50,320 Head Coa DISTRIB 80,020 45,480 58,558 46,599 53,838 60,392	69,441 56,233 44,187 66,011 51,496 52,419 45,597 61,096 47,741 70,273 50,193 80,374 36,016 69,174 78,087 49,915 930,253 50,214 ach: Don Shula ACTUAL 79,598 38,322 55,479 40,946 50,631 60,377
9/9 9/16 9/23 9/30 10/8 10/14 10/21 10/28 11/5 11/11 11/18 11/25 11/29 12/9 12/15 12/30 1980: 9/7 9/14 9/21 9/28 10/5	SEATTLE  at Minnesota CHICAGO at New York Jets at Oakland (MN) BUFFALO  at New England GREEN BAY HOUSTON (MN) BALTIMORE at Cleveland at Baltimore NEW ENGLAND (TH) at Detroit NEW YORK JETS (SA)  AME at Pittsburgh  Won 8, Lost 8 Third - Eastern Division  at Buffalo CINCINNATI at Atlanta NEW ORLEANS BALTIMORE	W W W L W L W L W L W L W L W W L W W L W U L W W L W U L W W U L W U L W W U L W W U L W U L W W U L W W U L W W U L W W U L W W W L W W L W W W L W W W L W W W W L W	19-10 27-12 31-16 27-33 3-13 17-7 13-28 27-7 6-9 19-0 24-30 (OT) 28-24 39-24 28-10 24-27 FERENCE PLAYOFF 14-34	70,841 60,045 47,748 66,598 59,595 53,419 54,062 61,297 54,343 73,900 56,884 81,300 44,989 73,628 79,073 58,620 996,342  DISTRIB 80,020 45,480 58,558 46,599 53,838	69,441 56,233 44,187 66,011 51,496 52,419 45,597 61,096 47,741 70,273 50,193 80,374 36,016 69,174 78,087 49,915 930,253 50,214 ach: Don Shula ACTUAL 79,598 38,322 55,479 40,946 50,631
9/9 9/16 9/23 9/30 10/8 10/14 10/21 10/28 11/5 11/11 11/18 11/25 11/29 12/15 12/30 1980: 9/7 9/14 9/21 9/28 10/15 10/12 10/19	SEATTLE  at Minnesota CHICAGO at New York Jets at Oakland (MN) BUFFALO at New England GREEN BAY HOUSTON (MN) BALTIMORE at Cleveland at Baltimore NEW ENGLAND (TH) at Detroit NEW YORK JETS (SA)  AME at Pittsburgh Won 8, Lost 8 Third - Eastern Division  at Buffalo CINCINNATI at Atlanta NEW ORLEANS BALTIMORE at New England BUFFALO	W W W L L W L W L W W L W W L W W L W W L L W W W L W W W L W	19-10 27-12 31-16 27-33 3-13 17-7 13-28 27-7 6-9 19-0 24-30 (OT) 28-24 39-24 28-10 24-27 FERENCE PLAYOFF 14-34	70,841 60,045 47,748 66,598 59,595 53,419 54,062 61,297 54,343 73,900 56,884 81,300 44,989 73,628 79,073 58,620 996,342 50,320 Head Coa DISTRIB 80,020 45,480 58,558 46,599 53,838 60,392 49,499	69,441 56,233 44,187 66,011 51,496 52,419 45,597 61,096 47,741 70,273 50,193 80,374 36,016 69,174 78,087 49,915 930,253 50,214 ach: Don Shula  ACTUAL 79,598 38,322 55,479 40,946 50,631 60,377 41,636
9/9 9/16 9/23 9/30 10/8 10/14 10/21 10/28 11/5 11/11 11/18 11/25 11/29 12/9 12/15  12/30  1980:  9/7 9/14 9/21 9/28 10/5 10/12 10/19 10/27	SEATTLE  at Minnesota CHICAGO at New York Jets at Oakland (MN) BUFFALO at New England GREEN BAY HOUSTON (MN) BALTIMORE at Cleveland at Baltimore NEW ENGLAND (TH) at Detroit NEW YORK JETS (SA)  AME at Pittsburgh Won 8, Lost 8 Third - Eastern Division at Buffalo CINCINNATI at Atlanta NEW ORLEANS BALTIMORE at New England BUFFALO at New York Jets (MN)	W W W L W L W L W W L W W L W W L W L W	19-10 27-12 31-16 27-33 3-13 17-7 13-28 27-7 6-9 19-0 24-30 (OT) 28-24 28-10 24-27 FERENCE PLAYOFF 14-34	70,841 60,045 47,748 66,598 59,595 53,419 54,062 61,297 54,343 73,900 56,884 81,300 44,989 73,628 79,073 58,620 996,342 50,320 Head Coa DISTRIB 80,020 45,480 58,558 46,599 53,838 60,392 49,499 59,677	69,441 56,233 44,187 66,011 51,496 52,419 45,597 61,096 47,741 70,273 50,193 80,374 36,016 69,174 78,087 49,915 930,253 50,214 ach: Don Shula ACTUAL 79,598 38,322 55,479 40,946 50,631 60,377 41,636 53,046
9/9 9/16 9/23 9/30 10/8 10/14 10/21 10/28 11/5 11/11 11/18 11/25 11/29 12/9 12/15  12/30  1980:  9/7 9/14 9/21 9/28 10/5 10/12 10/19 10/27 11/2	SEATTLE at Minnesota CHICAGO at New York Jets at Oakland (MN) BUFFALO at New England GREEN BAY HOUSTON (MN) BALTIMORE at Cleveland at Baltimore NEW ENGLAND (TH) at Detroit NEW YORK JETS (SA)  AME at Pittsburgh  Won 8, Lost 8 Third - Eastern Division  at Buffalo CINCINNATI at Atlanta NEW ORLEANS BALTIMORE at New England BUFFALO at New York Jets (MN) at Oakland	W W W L W L W L W L W L W W L W U C C C C C C C C C C C C C C C C C C	19-10 27-12 31-16 27-33 3-13 17-7 13-28 27-7 6-9 19-0 24-30 (OT) 28-24 39-24 28-10 24-27 FERENCE PLAYOFF 14-34	70,841 60,045 47,748 66,598 59,595 53,419 54,062 61,297 54,343 73,900 56,884 81,300 44,989 73,628 79,073 58,620 996,342  DISTRIB 80,020 45,480 58,558 46,599 53,838 60,392 49,499 59,677 47,274	69,441 56,233 44,187 66,011 51,496 52,419 45,597 61,096 47,741 70,273 50,193 80,374 36,016 69,174 78,087 49,915 930,253 50,214 ach: Don Shula ACTUAL 79,598 38,322 55,479 40,946 50,631 60,377 41,636 53,046 46,378
9/9 9/16 9/23 9/30 10/8 10/14 10/21 10/28 11/5 11/11 11/18 11/25 11/29 12/9 12/15  12/30  1980:  9/7 9/14 9/21 9/28 10/5 10/12 10/19 10/27 11/2	SEATTLE at Minnesota CHICAGO at New York Jets at Oakland (MN) BUFFALO at New England GREEN BAY HOUSTON (MN) BALTIMORE at Cleveland at Baltimore NEW ENGLAND (TH) at Detroit NEW YORK JETS (SA)  AME at Pittsburgh  Won 8, Lost 8 Third - Eastern Division  at Buffalo CINCINNATI at Atlanta NEW ORLEANS BALTIMORE at New England BUFFALO at New York Jets (MN) at Oakland	W W W L W L W L W W L W W L W W L W L W	19-10 27-12 31-16 27-33 3-13 17-7 13-28 27-7 6-9 19-0 24-30 (OT) 28-24 28-10 24-27 FERENCE PLAYOFF 14-34	70,841 60,045 47,748 66,598 59,595 53,419 54,062 61,297 54,343 73,900 56,884 81,300 44,989 73,628 79,073 58,620 996,342  DISTRIB 80,020 45,480 58,558 46,599 53,838 60,392 49,499 59,677 47,274	69,441 56,233 44,187 66,011 51,496 52,419 45,597 61,096 47,741 70,273 50,193 80,374 36,016 69,174 78,087 49,915 930,253 50,214 ach: Don Shula ACTUAL 79,598 38,322 55,479 40,946 50,631 60,377 41,636 53,046 46,378
9/9 9/16 9/23 9/30 10/8 10/14 10/21 10/28 11/5 11/11 11/18 11/25 11/29 12/15  12/30  1980:  9/7 9/14 9/21 9/28 10/5 10/12 10/19 10/27 11/2 11/9	SEATTLE at Minnesota CHICAGO at New York Jets at Oakland (MN) BUFFALO at New England GREEN BAY HOUSTON (MN) BALTIMORE at Cleveland at Baltimore NEW ENGLAND (TH) at Detroit NEW YORK JETS (SA)  AME at Pittsburgh Won 8, Lost 8 Third - Eastern Division  at Buffalo CINCINNATI at Atlanta NEW ORLEANS BALTIMORE at New England BUFFALO at New England BUFFALO at New York Jets (MN) at Oakland at Los Angeles	W W W L W L W L W W L W W L W W L W L W	19-10 27-12 31-16 27-33 3-13 17-7 13-28 27-7 6-9 19-0 24-30 (OT) 28-24 39-24 28-10 24-27 FERENCE PLAYOFF 14-34	70,841 60,045 47,748 66,598 59,595 53,419 54,062 61,297 54,343 73,900 56,884 81,300 44,989 73,628 79,073 58,620 996,342  DISTRIB 80,020 45,480 58,558 46,599 53,838 60,392 49,499 59,677 47,274 67,751	69,441 56,233 44,187 66,011 51,496 52,419 45,597 61,096 47,741 70,273 50,193 80,374 36,016 69,174 78,087 49,915 930,253 50,214 ach: Don Shula ACTUAL 79,598 38,322 55,479 40,946 50,631 60,377 41,636 53,046 46,378 62,198
9/9 9/16 9/23 9/30 10/8 10/14 10/21 10/28 11/5 11/11 11/18 11/25 11/29 12/9 12/15  12/30  1980:  9/7 9/14 9/21 9/28 10/5 10/12 10/19 10/27 11/2	SEATTLE at Minnesota CHICAGO at New York Jets at Oakland (MN) BUFFALO at New England GREEN BAY HOUSTON (MN) BALTIMORE at Cleveland at Baltimore NEW ENGLAND (TH) at Detroit NEW YORK JETS (SA)  AME at Pittsburgh  Won 8, Lost 8 Third - Eastern Division  at Buffalo CINCINNATI at Atlanta NEW ORLEANS BALTIMORE at New England BUFFALO at New York Jets (MN) at Oakland	W W W L W L W L W L W L W W L W U C C C C C C C C C C C C C C C C C C	19-10 27-12 31-16 27-33 3-13 17-7 13-28 27-7 6-9 19-0 24-30 (OT) 28-24 39-24 28-10 24-27 FERENCE PLAYOFF 14-34	70,841 60,045 47,748 66,598 59,595 53,419 54,062 61,297 54,343 73,900 56,884 81,300 44,989 73,628 79,073 58,620 996,342  DISTRIB 80,020 45,480 58,558 46,599 53,838 60,392 49,499 59,677 47,274	69,441 56,233 44,187 66,011 51,496 52,419 45,597 61,096 47,741 70,273 50,193 80,374 36,016 69,174 78,087 49,915 930,253 50,214 ach: Don Shula ACTUAL 79,598 38,322 55,479 40,946 50,631 60,377 41,636 53,046 46,378

11/20 11/30 12/8 12/14 12/20	SAN DIEGO (TH)	L W W L	24-27 (OT) 10-23 16-13 (OT) 24-14 17-24	66,009 54,082 63,936 36,136 47,920 <b>887,390</b>	63,013 51,384 63,292 30,564 41,854 <b>823,853</b>
1981:	Won 11, Lost 4, Tied 1 First - Eastern Division			Head C	oach: Don Shula
				DISTRIB	ACTUAL
9/6	at St. Louis	W	20-7	50,923	50,351
9/10	PITTSBURGH (TH)	W	30-10	75,059	74,190
9/20 9/27	at Houstonat Baltimore	W	16-10 31-28	51,344 42,452	47,379 41,630
10/4	NEW YORK JETS	T	28-28 (OT)	69,631	68,723
	at Buffalo (MN)	Ĺ	21-31	79,275	78,576
10/18	WASHINGTON	W	13-10	51,710	47,367
10/25	at Dallas	L	27-28	65,066	64,221
11/1	BALTIMORE	W	27-10	50,473	46,061
	at New England	W	30-27 (OT)	61,297	60,436
11/15	OAKLAND	L	17-33	66,359	61,777
	at New York Jets	L	15-16	60,370	59,962
11/30 <b>1</b> 2/6	PHILADELPHIA (MN) NEW ENGLAND	W	13-10 24-14	73,916 54,326	67,797
12/0	at Kansas City	W	24-14 17-7	57,477	50,421 57,407
12/13	BUFFALO (SA)	W	16-6	73,629	72,956
, . ,	20.17.20 (67.4	••		983,307	949,254
	AMER	ICAN CON	NFERENCE PLAYOFF		•
	SAN DIEGO (SA)	L	38-41 (OT)	74,233	73,735
1982:	Won 7, Lost 2 Second - American Footbal	I Conferer	ice	Head C	oach: Don Shula
				DISTRIB	ACTUAL
9/12	at New York Jets	W	45-28	54,236	53,360
9/19	BALTIMORE	W	24-20	53,823	51,999
11/21 11/29	at Buffalo	W	9-7 17-23	54,475	52,945
11/29	at Tampa Bay (MN) MINNESOTA	L W	22-14	70,686 50,474	54,854 45,721
12/12	at New England	L	0-3	33,293	25,716
12/12	NEW YORK JETS (SA)	W	20-19	67,825	67,702
12/27	BUFFALO (MN)	W	27-10	75,051	73,924
1/2/83	at Baltimore	W	34-7	22,354	19,073
				482,217	445,294
	ost to Strike: at Green Bay (9/				ENGLAND
(10/17), a	t L.A. Raiders (10/31), SAN DIE				
1 (0 (0.2			NCE PLAYOFF (first ro		(0.040
1/8/83	NEW ENGLAND (SA)	W ONIEEDENI	28-13 CE PLAYOFF (second r	70,881	68,842
1/16/83	SAN DIEGO	W	34-13	73,772	71,383
17 10700			RENCE CHAMPIONSHI		7 1,000
1/23/83	NEW YORK JETS	W	14-0	74,918	67,396
		ER BOWL	XVII AT PASADENA	,	,
1/30/83	Washington	L	17-27		103,667
1983:	Won 12, Lost 4 First - Eastern Division			Head C	oach: Don Shula
				DISTRIB	ACTUAL
9/4	at Buffalo	W	12-0	80,020	78,715
9/11	NEW ENGLAND	W	34-24	62,309	59,343
9/19	at L.A. Raiders (MN)	L	14-27 14-6	60,696	57,796
9/25 10/2	KANSAS CITY at New Orleans	W L	7-17	55,125 71,081	50,785 66,489
10/2	BUFFALO	Ĺ	35-38 (OT)	62,716	59,948
10/16	at New York Jets	W	32-14	60,370	58,615
10/23	at Baltimore	W	21-7	45,768	32,343
10/30	L.A. RAMS	W	30-14	74,856	72,175
11/6	at San Francisco	W	20-17	61,047	57,832
11/13	at New England	L	6-17	61,150	60,771

11/20	BALTIMORE	۱۸/	27.0	EO 72/	E4 400
11/20		W	37-0	59,736	54,482
11/28	CINCINNATI (MN)	W	38-14	75,007	74,506
12/4	at Houston	W	24-17	50,365	39,434
12/10	ATLANTA (SA)	W	31-24	62,552	56,725
12/16	NEW YORK JÉTS (FR)	W	34-14	75,057	59,975
12/10	INLVV TORK JETJ (FR)	V V	34-14		
				1,017,855	939,934
	ΔΜ	FRICAN CONF	ERENCE PLAYOFF		
10/01				75 11/	71 000
12/31	SEATTLE (SA)	L	20-27	75,116	71,032
1984:	Won 14, Lost 2			Head Co	ach: Don Shula
	First - Eastern Division				
				DISTRIB	ACTUAL
9/2	at Washington	W	35-17	55,431	52,683
9/9	NEW ENGLAND	W	28-7	67,843	66,083
9/17	at Buffalo (MN)	W	21-17	66,317	65,455
9/23	INDIANAPOLIS	W	44-7	57,813	55,415
9/30	at St. Louis	W	36-28	,	46,991
				48,605	,
10/7	at Pittsburgh	W	31-7	59,103	59,103
10/14	HOUSTON	W	28-10	59,106	54,080
10/21	at New England	W	44-24	60,890	60,711
10/28	BUFFALO	W	38-7	61,897	58,824
11/4	at New York Jets	W	31-17		
				76,891	72,655
11/11	PHILADELPHIA	W	24-23	70,805	70,227
11/18	at San Diego	L	28-34 (OT)	60,234	53,041
11/26	NEW YORK JETS (MN)	W	28-17	75,002	74,884
12/2	L.A. RAIDERS	L	34-45	75,151	71,222
	at Indianapolis	W		60,695	
			35-17	,	60,411
12/17	DALLAS (MN)	W	28-21	75,105	74,139
				1,030,888	995,924
	4.54		EDENICE DI AVOEE	1,030,000	773,724
	AMI	ERICAN CONF	ERENCE PLAYOFF		
12/29	SEATTLE (SA)	W	31-10	74,291	73,469
			NCE CHAMPIONS		,
1/6/85	PITTSBURGH	W	45-28	76,029	76,029
	SU	PER ROWL XI	X AT PALO ALTO		
1/20/85	San Francisco	L	16-38		84,059
1/20/03	3411 1 Tarrel360	L	10-30		04,037
		L	10-30	Hand Ca	,
1985:	Won 12, Lost 4	_	10-30	Head Co	ach: Don Shula
		L	10-30	Head Co	,
	Won 12, Lost 4		10-30		ach: Don Shula
1985:	Won 12, Lost 4 First - Eastern Division			DISTRIB	ach: Don Shula
<b>1985:</b>	Won 12, Lost 4 First - Eastern Division at Houston	L	23-26	<b>DISTRIB</b> 50,157	ACTUAL 47,656
1985:	Won 12, Lost 4 First - Eastern Division			DISTRIB	ach: Don Shula
<b>1985:</b>	Won 12, Lost 4 First - Eastern Division at HoustonINDIANAPOLIS	L W	23-26 30-13	<b>DISTRIB</b> 50,157 57,772	ACTUAL 47,656 53,693
9/8 9/15 9/22	Won 12, Lost 4 First - Eastern Division  at Houston INDIANAPOLIS KANSAS CITY	L W W	23-26 30-13 31-0	<b>DISTRIB</b> 50,157 57,772 72,238	ACTUAL 47,656 53,693 69,791
9/8 9/15 9/22	Won 12, Lost 4 First - Eastern Division at HoustonINDIANAPOLIS	L W	23-26 30-13	<b>DISTRIB</b> 50,157 57,772	ACTUAL 47,656 53,693
9/8 9/15 9/22 9/29	Won 12, Lost 4 First - Eastern Division  at Houston INDIANAPOLIS KANSAS CITY	L W W	23-26 30-13 31-0 30-26	<b>DISTRIB</b> 50,157 57,772 72,238 75,100	ACTUAL 47,656 53,693 69,791 73,614
9/8 9/15 9/22 9/29 10/6	Won 12, Lost 4 First - Eastern Division  at Houston INDIANAPOLIS KANSAS CITY	L W W W	23-26 30-13 31-0 30-26 24-20	50,157 57,772 72,238 75,100 75,070	ACTUAL 47,656 53,693 69,791 73,614 72,820
9/8 9/15 9/22 9/29 10/6 10/14	Won 12, Lost 4 First - Eastern Division  at Houston INDIANAPOLIS KANSAS CITY	L W W W	23-26 30-13 31-0 30-26 24-20 7-23	DISTRIB 50,157 57,772 72,238 75,100 75,070 76,891	ACTUAL 47,656 53,693 69,791 73,614 72,820 73,807
9/8 9/15 9/22 9/29 10/6	Won 12, Lost 4 First - Eastern Division  at Houston INDIANAPOLIS KANSAS CITY	L W W W	23-26 30-13 31-0 30-26 24-20	50,157 57,772 72,238 75,100 75,070	ACTUAL 47,656 53,693 69,791 73,614 72,820
9/8 9/15 9/22 9/29 10/6 10/14 10/20	Won 12, Lost 4 First - Eastern Division  at Houston INDIANAPOLIS KANSAS CITY at Denver PITTSBURGH TAMPA BAY INDIANAPOLIS I	L W W W L	23-26 30-13 31-0 30-26 24-20 7-23 41-38	DISTRIB 50,157 57,772 72,238 75,100 75,070 76,891 62,987	ACTUAL 47,656 53,693 69,791 73,614 72,820 73,807 62,335
9/8 9/15 9/22 9/29 10/6 10/14 10/20 10/27	Won 12, Lost 4 First - Eastern Division  at Houston	L W W W L	23-26 30-13 31-0 30-26 24-20 7-23 41-38 21-31	50,157 50,157 57,772 72,238 75,100 75,070 76,891 62,987 80,638	ACTUAL 47,656 53,693 69,791 73,614 72,820 73,807 62,335 75,291
9/8 9/15 9/22 9/29 10/6 10/14 10/20 10/27 11/3	Won 12, Lost 4 First - Eastern Division  at Houston INDIANAPOLIS KANSAS CITY at Denver PITTSBURGH at New York Jets (MN) TAMPA BAY at Detroit at New England	L W W W L W	23-26 30-13 31-0 30-26 24-20 7-23 41-38 21-31 13-17	DISTRIB 50,157 57,772 72,238 75,100 75,070 76,891 62,987	ACTUAL 47,656 53,693 69,791 73,614 72,820 73,807 62,335
9/8 9/15 9/22 9/29 10/6 10/14 10/20 10/27 11/3	Won 12, Lost 4 First - Eastern Division  at Houston	L W W W L	23-26 30-13 31-0 30-26 24-20 7-23 41-38 21-31	50,157 50,157 57,772 72,238 75,100 75,070 76,891 62,987 80,638	ACTUAL 47,656 53,693 69,791 73,614 72,820 73,807 62,335 75,291
9/8 9/15 9/22 9/29 10/6 10/14 10/20 10/27 11/3 11/10	Won 12, Lost 4 First - Eastern Division  at Houston INDIANAPOLIS KANSAS CITY at Denver PITTSBURGH at New York Jets (MN) TAMPA BAY at Detroit at New England NEW YORK JETS	L W W W L W L	23-26 30-13 31-0 30-26 24-20 7-23 41-38 21-31 13-17 21-17	50,157 50,157 57,772 72,238 75,100 75,070 76,891 62,987 80,638 61,000 75,275	ACTUAL 47,656 53,693 69,791 73,614 72,820 73,807 62,335 75,291 58,811 73,695
9/8 9/15 9/22 9/29 10/6 10/14 10/20 10/27 11/3 11/10 11/17	Won 12, Lost 4 First - Eastern Division  at Houston INDIANAPOLIS KANSAS CITY	L W W W L W L	23-26 30-13 31-0 30-26 24-20 7-23 41-38 21-31 13-17 21-17 34-20	DISTRIB 50,157 57,772 72,238 75,100 75,070 76,891 62,987 80,638 61,000 75,275 60,656	ACTUAL 47,656 53,693 69,791 73,614 72,820 73,807 62,335 75,291 58,811 73,695 59,666
9/8 9/15 9/22 9/29 10/6 10/14 10/20 10/27 11/3 11/10 11/17 11/24	Won 12, Lost 4 First - Eastern Division  at Houston INDIANAPOLIS KANSAS CITY	L W W W L W L	23-26 30-13 31-0 30-26 24-20 7-23 41-38 21-31 13-17 21-17 34-20 23-14	50,157 50,157 57,772 72,238 75,100 75,070 76,891 62,987 80,638 61,000 75,275	ACTUAL 47,656 53,693 69,791 73,614 72,820 73,807 62,335 75,291 58,811 73,695
9/8 9/15 9/22 9/29 10/6 10/14 10/20 10/27 11/3 11/10 11/17 11/24	Won 12, Lost 4 First - Eastern Division  at Houston INDIANAPOLIS KANSAS CITY	L W W W L W L	23-26 30-13 31-0 30-26 24-20 7-23 41-38 21-31 13-17 21-17 34-20 23-14	DISTRIB 50,157 57,772 72,238 75,100 75,070 76,891 62,987 80,638 61,000 75,275 60,656 53,529	ACTUAL 47,656 53,693 69,791 73,614 72,820 73,807 62,335 75,291 58,811 73,695 59,666 50,474
9/8 9/15 9/22 9/29 10/6 10/14 10/20 10/27 11/3 11/10 11/17 11/124 12/2	Won 12, Lost 4 First - Eastern Division  at Houston INDIANAPOLIS KANSAS CITY  at Denver PITTSBURGH at New York Jets (MN) TAMPA BAY at Detroit at New England NEW YORK JETS at Indianapolis at Buffalo CHICAGO (MN)	L W W W L L L	23-26 30-13 31-0 30-26 24-20 7-23 41-38 21-31 13-17 21-17 34-20 23-14 38-24	DISTRIB 50,157 57,772 72,238 75,100 75,070 76,891 62,987 80,638 61,000 75,275 60,656 53,529 75,594	ACTUAL 47,656 53,693 69,791 73,614 72,820 73,807 62,335 75,291 58,811 73,695 59,666 50,474 75,594
9/8 9/15 9/22 9/29 10/6 10/14 10/20 10/27 11/3 11/10 11/17 11/24 12/2 12/8	Won 12, Lost 4 First - Eastern Division  at Houston INDIANAPOLIS KANSAS CITY at Denver PITTSBURGH at New York Jets (MN) TAMPA BAY at Detroit at New England NEW YORK JETS at Indianapolis at Buffalo CHICAGO (MN) at Green Bay	L W W W L L W	23-26 30-13 31-0 30-26 24-20 7-23 41-38 21-31 13-17 21-17 34-20 23-14 38-24 34-24	50,157 57,772 72,238 75,100 75,070 76,891 62,987 80,638 61,000 75,275 60,656 53,529 75,594 56,860	ACTUAL 47,656 53,693 69,791 73,614 72,820 73,807 62,335 75,291 58,811 73,695 59,666 50,474 75,594 52,671
9/8 9/15 9/22 9/29 10/6 10/14 10/20 10/27 11/3 11/10 11/17 11/24 12/2 12/8	Won 12, Lost 4 First - Eastern Division  at Houston INDIANAPOLIS KANSAS CITY  at Denver PITTSBURGH at New York Jets (MN) TAMPA BAY at Detroit at New England NEW YORK JETS at Indianapolis at Buffalo CHICAGO (MN)	L W W W L L L	23-26 30-13 31-0 30-26 24-20 7-23 41-38 21-31 13-17 21-17 34-20 23-14 38-24	DISTRIB 50,157 57,772 72,238 75,100 75,070 76,891 62,987 80,638 61,000 75,275 60,656 53,529 75,594	ACTUAL 47,656 53,693 69,791 73,614 72,820 73,807 62,335 75,291 58,811 73,695 59,666 50,474 75,594
9/8 9/15 9/22 9/29 10/6 10/14 10/20 10/27 11/3 11/10 11/17 11/24 12/2 12/8 12/16	Won 12, Lost 4 First - Eastern Division  at Houston INDIANAPOLIS KANSAS CITY at Denver PITTSBURGH at New York Jets (MN) TAMPA BAY at Detroit at New England NEW YORK JETS at Indianapolis at Buffalo CHICAGO (MN) at Green Bay NEW ENGLAND (MN)	L W W W L W L L W W	23-26 30-13 31-0 30-26 24-20 7-23 41-38 21-31 13-17 21-17 34-20 23-14 38-24 34-24 30-27	50,157 50,157 57,772 72,238 75,100 75,070 76,891 62,987 80,638 61,000 75,275 60,656 53,529 75,594 56,860 75,825	ACTUAL 47,656 53,693 69,791 73,614 72,820 73,807 62,335 75,291 58,811 73,695 59,666 50,474 75,594 52,671 69,489
9/8 9/15 9/22 9/29 10/6 10/14 10/20 10/27 11/3 11/10 11/17 11/24 12/2 12/8	Won 12, Lost 4 First - Eastern Division  at Houston INDIANAPOLIS KANSAS CITY at Denver PITTSBURGH at New York Jets (MN) TAMPA BAY at Detroit at New England NEW YORK JETS at Indianapolis at Buffalo CHICAGO (MN) at Green Bay	L W W W L L W	23-26 30-13 31-0 30-26 24-20 7-23 41-38 21-31 13-17 21-17 34-20 23-14 38-24 34-24	DISTRIB 50,157 57,772 72,238 75,100 75,070 76,891 62,987 80,638 61,000 75,275 60,656 53,529 75,594 56,860 75,825 65,686	ACTUAL 47,656 53,693 69,791 73,614 72,820 73,807 62,335 75,291 58,811 73,695 59,666 50,474 75,594 52,671 69,489 64,811
9/8 9/15 9/22 9/29 10/6 10/14 10/20 10/27 11/3 11/10 11/17 11/24 12/2 12/8 12/16	Won 12, Lost 4 First - Eastern Division  at Houston INDIANAPOLIS KANSAS CITY  at Denver PITTSBURGH at New York Jets (MN) TAMPA BAY at Detroit at New England NEW YORK JETS at Indianapolis at Buffalo CHICAGO (MN) at Green Bay NEW ENGLAND (MN) BUFFALO	L W W W L L L W W W W	23-26 30-13 31-0 30-26 24-20 7-23 41-38 21-31 13-17 21-17 34-20 23-14 38-24 34-24 30-27 28-0	50,157 50,157 57,772 72,238 75,100 75,070 76,891 62,987 80,638 61,000 75,275 60,656 53,529 75,594 56,860 75,825	ACTUAL 47,656 53,693 69,791 73,614 72,820 73,807 62,335 75,291 58,811 73,695 59,666 50,474 75,594 52,671 69,489
9/8 9/15 9/22 9/29 10/6 10/14 10/20 10/27 11/3 11/10 11/17 11/24 12/2 12/8 12/16	Won 12, Lost 4 First - Eastern Division  at Houston INDIANAPOLIS KANSAS CITY  at Denver PITTSBURGH at New York Jets (MN) TAMPA BAY at Detroit at New England NEW YORK JETS at Indianapolis at Buffalo CHICAGO (MN) at Green Bay NEW ENGLAND (MN) BUFFALO	L W W W L L L W W W W	23-26 30-13 31-0 30-26 24-20 7-23 41-38 21-31 13-17 21-17 34-20 23-14 38-24 34-24 30-27	DISTRIB 50,157 57,772 72,238 75,100 75,070 76,891 62,987 80,638 61,000 75,275 60,656 53,529 75,594 56,860 75,825 65,686	ACTUAL 47,656 53,693 69,791 73,614 72,820 73,807 62,335 75,291 58,811 73,695 59,666 50,474 75,594 52,671 69,489 64,811
9/8 9/15 9/22 9/29 10/6 10/14 10/20 10/27 11/3 11/10 11/17 11/24 12/2 12/8 12/16 12/22	Won 12, Lost 4 First - Eastern Division  at Houston INDIANAPOLIS KANSAS CITY  at Denver PITTSBURGH at New York Jets (MN) TAMPA BAY at Detroit at New England NEW YORK JETS at Indianapolis at Buffalo CHICAGO (MN) at Green Bay NEW ENGLAND (MN) BUFFALO	L W W W L L W W W W W W W W W W W W W W	23-26 30-13 31-0 30-26 24-20 7-23 41-38 21-31 13-17 21-17 34-20 23-14 38-24 34-24 30-27 28-0	DISTRIB 50,157 57,772 72,238 75,100 75,070 76,891 62,987 80,638 61,000 75,275 60,656 53,529 75,594 56,860 75,825 65,686 1,075,278	ACTUAL 47,656 53,693 69,791 73,614 72,820 73,807 62,335 75,291 58,811 73,695 59,666 50,474 75,594 52,671 69,489 64,811 1,034,218
9/8 9/15 9/22 9/29 10/6 10/14 10/20 10/27 11/3 11/10 11/17 11/24 12/2 12/8 12/16 12/22	Won 12, Lost 4 First - Eastern Division  at Houston INDIANAPOLIS KANSAS CITY at Denver PITTSBURGH at New York Jets (MN) TAMPA BAY at Detroit at New England NEW YORK JETS at Indianapolis at Buffalo CHICAGO (MN) at Green Bay NEW ENGLAND (MN) BUFFALO	L W W W L W L W W W W W W W W W W W W W	23-26 30-13 31-0 30-26 24-20 7-23 41-38 21-31 13-17 21-17 34-20 23-14 38-24 30-27 28-0	DISTRIB 50,157 57,772 72,238 75,100 75,070 76,891 62,987 80,638 61,000 75,275 60,656 53,529 75,594 56,860 75,825 65,686 1,075,278	ACTUAL 47,656 53,693 69,791 73,614 72,820 73,807 62,335 75,291 58,811 73,695 59,666 50,474 75,594 52,671 69,489 64,811
9/8 9/15 9/22 9/29 10/6 10/14 10/20 10/27 11/3 11/10 11/17 11/24 12/2 12/8 12/16 12/22	Won 12, Lost 4 First - Eastern Division  at Houston INDIANAPOLIS KANSAS CITY	L W W W L W L W W W W W W W W W W W W W	23-26 30-13 31-0 30-26 24-20 7-23 41-38 21-31 13-17 21-17 34-20 23-14 38-24 34-24 30-27 28-0 ERENCE PLAYOFF 24-21	DISTRIB 50,157 57,772 72,238 75,100 75,070 76,891 62,987 80,638 61,000 75,275 60,656 53,529 75,594 56,860 7,5,825 65,686 1,075,278 75,842	ACTUAL 47,656 53,693 69,791 73,614 72,820 73,807 62,335 75,291 58,811 73,695 59,666 50,474 75,594 52,671 69,489 64,811 1,034,218
9/8 9/15 9/22 9/29 10/6 10/14 10/20 10/27 11/3 11/10 11/17 11/24 12/2 12/8 12/16 12/22	Won 12, Lost 4 First - Eastern Division  at Houston INDIANAPOLIS KANSAS CITY	L W W W L W L W W W W W W W W W W W W W	23-26 30-13 31-0 30-26 24-20 7-23 41-38 21-31 13-17 21-17 34-20 23-14 38-24 30-27 28-0	DISTRIB 50,157 57,772 72,238 75,100 75,070 76,891 62,987 80,638 61,000 75,275 60,656 53,529 75,594 56,860 7,5,825 65,686 1,075,278 75,842	ACTUAL 47,656 53,693 69,791 73,614 72,820 73,807 62,335 75,291 58,811 73,695 59,666 50,474 75,594 52,671 69,489 64,811 1,034,218
9/8 9/15 9/22 9/29 10/6 10/14 10/20 10/27 11/3 11/10 11/17 11/24 12/2 12/8 12/16 12/22	Won 12, Lost 4 First - Eastern Division  at Houston INDIANAPOLIS KANSAS CITY at Denver PITTSBURGH at New York Jets (MN) TAMPA BAY at Detroit at New England NEW YORK JETS at Indianapolis at Buffalo CHICAGO (MN) at Green Bay NEW ENGLAND (MN) BUFFALO	L W W W L W L W W W W W W W W W W CAN CONFERE	23-26 30-13 31-0 30-26 24-20 7-23 41-38 21-31 13-17 21-17 34-20 23-14 38-24 34-24 30-27 28-0 ERENCE PLAYOFF 24-21	DISTRIB 50,157 57,772 72,238 75,100 75,070 76,891 62,987 80,638 61,000 75,275 60,656 53,529 75,594 56,860 75,825 65,686 1,075,278	ACTUAL 47,656 53,693 69,791 73,614 72,820 73,807 62,335 75,291 58,811 73,695 59,666 50,474 75,594 52,671 69,489 64,811 1,034,218
9/8 9/15 9/22 9/29 10/6 10/14 10/20 10/27 11/3 11/10 11/17 11/24 12/2 12/8 12/16 12/22	Won 12, Lost 4 First - Eastern Division  at Houston INDIANAPOLIS KANSAS CITY at Denver PITTSBURGH at New York Jets (MN) TAMPA BAY at Detroit at New England NEW YORK JETS at Indianapolis at Buffalo CHICAGO (MN) at Green Bay NEW ENGLAND (MN) BUFFALO AMI CLEVELAND (SA)  AMERIC NEW ENGLAND	L W W W L W L W W W W W W W W W W CAN CONFERE	23-26 30-13 31-0 30-26 24-20 7-23 41-38 21-31 13-17 21-17 34-20 23-14 38-24 34-24 30-27 28-0 ERENCE PLAYOFF 24-21	50,157 57,172 72,238 75,100 75,070 76,891 62,987 80,638 61,000 75,275 60,656 53,529 75,594 56,860 75,825 65,686 1,075,278	ACTUAL 47,656 53,693 69,791 73,614 72,820 73,807 62,335 75,291 58,811 73,695 59,666 50,474 75,594 52,671 69,489 64,811 1,034,218 75,128
9/8 9/15 9/22 9/29 10/6 10/14 10/20 10/27 11/3 11/10 11/17 11/24 12/2 12/8 12/16 12/22 1/4/86	Won 12, Lost 4 First - Eastern Division  at Houston INDIANAPOLIS KANSAS CITY  at Denver PITTSBURGH at New York Jets (MN) TAMPA BAY at Detroit at New England NEW YORK JETS at Indianapolis at Buffalo CHICAGO (MN) AT Green Bay NEW ENGLAND (MN) BUFFALO  AMI CLEVELAND (SA)  AMERIC NEW ENGLAND Won 8, Lost 8	L W W W L W L W W W W W W W W W W CAN CONFERE	23-26 30-13 31-0 30-26 24-20 7-23 41-38 21-31 13-17 21-17 34-20 23-14 38-24 34-24 30-27 28-0 ERENCE PLAYOFF 24-21	50,157 57,172 72,238 75,100 75,070 76,891 62,987 80,638 61,000 75,275 60,656 53,529 75,594 56,860 75,825 65,686 1,075,278	ACTUAL 47,656 53,693 69,791 73,614 72,820 73,807 62,335 75,291 58,811 73,695 59,666 50,474 75,594 52,671 69,489 64,811 1,034,218
9/8 9/15 9/22 9/29 10/6 10/14 10/20 10/27 11/3 11/10 11/17 11/24 12/2 12/8 12/16 12/22	Won 12, Lost 4 First - Eastern Division  at Houston INDIANAPOLIS KANSAS CITY at Denver PITTSBURGH at New York Jets (MN) TAMPA BAY at Detroit at New England NEW YORK JETS at Indianapolis at Buffalo CHICAGO (MN) at Green Bay NEW ENGLAND (MN) BUFFALO AMI CLEVELAND (SA)  AMERIC NEW ENGLAND	L W W W L W L W W W W W W W W W W CAN CONFERE	23-26 30-13 31-0 30-26 24-20 7-23 41-38 21-31 13-17 21-17 34-20 23-14 38-24 34-24 30-27 28-0 ERENCE PLAYOFF 24-21	50,157 57,172 72,238 75,100 75,070 76,891 62,987 80,638 61,000 75,275 60,656 53,529 75,594 56,860 75,825 65,686 1,075,278	ACTUAL 47,656 53,693 69,791 73,614 72,820 73,807 62,335 75,291 58,811 73,695 59,666 50,474 75,594 52,671 69,489 64,811 1,034,218 75,128
9/8 9/15 9/22 9/29 10/6 10/14 10/20 10/27 11/3 11/10 11/17 11/24 12/2 12/8 12/16 12/22	Won 12, Lost 4 First - Eastern Division  at Houston INDIANAPOLIS KANSAS CITY  at Denver PITTSBURGH at New York Jets (MN) TAMPA BAY at Detroit at New England NEW YORK JETS at Indianapolis at Buffalo CHICAGO (MN) AT Green Bay NEW ENGLAND (MN) BUFFALO  AMI CLEVELAND (SA)  AMERIC NEW ENGLAND Won 8, Lost 8	L W W W L W L W W W W W W W W W W CAN CONFERE	23-26 30-13 31-0 30-26 24-20 7-23 41-38 21-31 13-17 21-17 34-20 23-14 38-24 34-24 30-27 28-0 ERENCE PLAYOFF 24-21	DISTRIB 50,157 57,772 72,238 75,100 75,070 76,891 62,987 80,638 61,000 75,275 60,656 53,529 75,594 56,860 75,825 65,686 1,075,278  75,842 HIP 76,270 Head Co	ACTUAL 47,656 53,693 69,791 73,614 72,820 73,807 62,335 75,291 58,811 73,695 59,666 50,474 75,594 52,671 69,489 64,811 1,034,218 75,128 74,978 ach: Don Shula
9/8 9/15 9/22 9/29 10/6 10/14 10/20 10/27 11/3 11/10 11/17 11/24 12/2 12/8 12/16 12/22 1/4/86 1/12/86	Won 12, Lost 4 First - Eastern Division  at Houston INDIANAPOLIS KANSAS CITY at Denver PITTSBURGH at New York Jets (MN) TAMPA BAY at Detroit at New England NEW YORK JETS at Indianapolis at Buffalo CHICAGO (MN) at Green Bay NEW ENGLAND (MN) BUFFALO  AMI CLEVELAND (SA) NEW ENGLAND Won 8, Lost 8 Third - Eastern Division	L W W W L L W W W W W W W W CAN CONFERE	23-26 30-13 31-0 30-26 24-20 7-23 41-38 21-31 13-17 21-17 34-20 23-14 38-24 34-24 30-27 28-0 ERENCE PLAYOFF 24-21 ENCE CHAMPIONSH	DISTRIB 50,157 57,772 72,238 75,100 75,070 76,891 62,987 80,638 61,000 75,275 60,656 53,529 75,594 56,860 75,825 65,686 1,075,278 75,842 HIP 76,270 Head Co	ACTUAL 47,656 53,693 69,791 73,614 72,820 73,807 62,335 75,291 58,811 73,695 59,666 50,474 75,594 52,671 69,489 64,811 1,034,218 75,128 74,978 ach: Don Shula
9/8 9/15 9/22 9/29 10/6 10/14 10/20 10/27 11/3 11/10 11/17 11/24 12/2 12/8 12/16 12/22 1/4/86 1/12/86 1986:	Won 12, Lost 4 First - Eastern Division  at Houston INDIANAPOLIS KANSAS CITY  at Denver PITTSBURGH at New York Jets (MN) TAMPA BAY at Detroit at New England NEW YORK JETS at Indianapolis at Buffalo CHICAGO (MN) at Green Bay NEW ENGLAND (MN) BUFFALO AMI CLEVELAND (SA) AMERIC NEW ENGLAND WON 8, Lost 8 Third - Eastern Division  at San Diego	L W W W L L W W W W W W W CAN CONFERE	23-26 30-13 31-0 30-26 24-20 7-23 41-38 21-31 13-17 21-17 34-20 23-14 38-24 34-24 30-27 28-0 ERENCE PLAYOFF 24-21 ENCE CHAMPIONSH 14-31	50,157 RIB 50,157 757,772 72,238 75,100 75,070 76,891 62,987 80,638 61,000 75,275 60,656 53,529 75,594 56,860 75,825 65,686 1,075,278 75,842 HIP 76,270 Head Co	ACTUAL 47,656 53,693 69,791 73,614 72,820 73,807 62,335 75,291 58,811 73,695 59,666 50,474 75,594 52,671 69,489 64,811 1,034,218 75,128 74,978 ach: Don Shula
9/8 9/15 9/22 9/29 10/6 10/14 10/20 10/27 11/3 11/10 11/17 11/24 12/2 12/8 12/16 12/22 1/4/86 1/12/86	Won 12, Lost 4 First - Eastern Division  at Houston INDIANAPOLIS KANSAS CITY at Denver PITTSBURGH at New York Jets (MN) TAMPA BAY at Detroit at New England NEW YORK JETS at Indianapolis at Buffalo CHICAGO (MN) at Green Bay NEW ENGLAND (MN) BUFFALO  AMI CLEVELAND (SA) NEW ENGLAND Won 8, Lost 8 Third - Eastern Division	L W W W L L W W W W W W W W CAN CONFERE	23-26 30-13 31-0 30-26 24-20 7-23 41-38 21-31 13-17 21-17 34-20 23-14 38-24 34-24 30-27 28-0 ERENCE PLAYOFF 24-21 ENCE CHAMPIONSH	DISTRIB 50,157 57,772 72,238 75,100 75,070 76,891 62,987 80,638 61,000 75,275 60,656 53,529 75,594 56,860 75,825 65,686 1,075,278 75,842 HIP 76,270 Head Co	ACTUAL 47,656 53,693 69,791 73,614 72,820 73,807 62,335 75,291 58,811 73,695 59,666 50,474 75,594 52,671 69,489 64,811 1,034,218 75,128 74,978 ach: Don Shula
9/8 9/15 9/22 9/29 10/6 10/14 10/20 10/27 11/3 11/10 11/17 11/24 12/2 12/8 12/16 12/22 1/4/86 1/12/86 1/12/86 9/7 9/14	Won 12, Lost 4 First - Eastern Division  at Houston INDIANAPOLIS KANSAS CITY at Denver PITTSBURGH at New York Jets (MN) TAMPA BAY at Detroit at New England NEW YORK JETS at Indianapolis at Buffalo CHICAGO (MN) at Green Bay NEW ENGLAND (MN) BUFFALO  AMI CLEVELAND (SA)  NEW ENGLAND NEW ENGLAND Won 8, Lost 8 Third - Eastern Division  at San Diego INDIANAPOLIS	L W W W L W L W W W W W W CAN CONFERE	23-26 30-13 31-0 30-26 24-20 7-23 41-38 21-31 13-17 21-17 34-20 23-14 38-24 30-27 28-0 ERENCE PLAYOFF 24-21 ENCE CHAMPIONSH 14-31	50,157 RIB 50,157 57,772 72,238 75,100 75,070 76,891 62,987 80,638 61,000 75,275 60,656 53,529 75,594 56,860 75,825 65,686 1,075,278 75,842 HIP 76,270 Head Co DISTRIB 60,147 58,442	ACTUAL 47,656 53,693 69,791 73,614 72,820 73,807 62,335 75,291 58,811 73,695 59,666 50,474 75,594 52,671 69,489 64,811 1,034,218 75,128 74,978 ach: Don Shula  ACTUAL 57,726 51,848
9/8 9/15 9/22 9/29 10/6 10/14 10/20 10/27 11/3 11/10 11/17 11/24 12/2 12/8 12/16 12/22 1/4/86 1/12/86 1/986:	Won 12, Lost 4 First - Eastern Division  at Houston INDIANAPOLIS KANSAS CITY at Denver PITTSBURGH at New York Jets (MN) TAMPA BAY at Detroit at New England NEW YORK JETS at Indianapolis at Buffalo CHICAGO (MN) AT Green Bay NEW ENGLAND (MN) BUFFALO  AMBI CLEVELAND (SA) NEW ENGLAND	L W W W L W L W W W W W W W CAN CONFERE	23-26 30-13 31-0 30-26 24-20 7-23 41-38 21-31 13-17 21-17 34-20 23-14 38-24 34-24 30-27 28-0 ERENCE PLAYOFF 24-21 ENCE CHAMPIONSH 14-31	DISTRIB 50,157 57,772 72,238 75,100 75,070 76,891 62,987 80,638 61,000 75,275 60,656 53,529 75,594 56,860 75,825 65,686 1,075,278 75,842 HIP 76,270 Head Co DISTRIB 60,147 58,442 76,891	ACTUAL 47,656 53,693 69,791 73,614 72,820 73,807 62,335 75,291 58,811 73,695 59,666 50,474 75,594 52,671 69,489 64,811 1,034,218 75,128 74,978 ach: Don Shula  ACTUAL 57,726 51,848 71,025
9/8 9/15 9/22 9/29 10/6 10/14 10/20 10/27 11/3 11/10 11/17 11/24 12/2 12/8 12/16 12/22  1/4/86  1986:  9/7 9/14 9/21 9/28	Won 12, Lost 4 First - Eastern Division  at Houston	L W W W L W L W W W W W W CAN CONFERE	23-26 30-13 31-0 30-26 24-20 7-23 41-38 21-31 13-17 21-17 34-20 23-14 38-24 30-27 28-0 ERENCE PLAYOFF 24-21 ENCE CHAMPIONSH 14-31	50,157 RIB 50,157 57,772 72,238 75,100 75,070 76,891 62,987 80,638 61,000 75,275 60,656 53,529 75,594 56,860 75,825 65,686 1,075,278 75,842 HIP 76,270 Head Co DISTRIB 60,147 58,442	ACTUAL 47,656 53,693 69,791 73,614 72,820 73,807 62,335 75,291 58,811 73,695 59,666 50,474 75,594 52,671 69,489 64,811 1,034,218 75,128 74,978 ach: Don Shula  ACTUAL 57,726 51,848
9/8 9/15 9/22 9/29 10/6 10/14 10/20 10/27 11/3 11/10 11/17 11/24 12/2 12/8 12/16 12/22  1/4/86  1986:  9/7 9/14 9/21 9/28	Won 12, Lost 4 First - Eastern Division  at Houston	L W W W L L W W W W W W W CAN CONFERE	23-26 30-13 31-0 30-26 24-20 7-23 41-38 21-31 13-17 21-17 34-20 23-14 38-24 34-24 30-27 28-0 ERENCE PLAYOFF 24-21 ENCE CHAMPIONSH 14-31	50,157 RIB 50,157 57,772 72,238 75,100 75,070 76,891 62,987 80,638 61,000 75,275 60,656 53,529 75,594 56,860 75,825 65,686 1,075,278  75,842 HIP 76,270 Head Co  DISTRIB 60,147 58,442 76,891 74,730	ACTUAL 47,656 53,693 69,791 73,614 72,820 73,807 62,335 75,291 58,811 73,695 59,666 50,474 75,594 52,671 69,489 64,811 1,034,218 75,128 74,978 ach: Don Shula  ACTUAL 57,726 51,848 71,025 70,264
9/8 9/15 9/22 9/29 10/6 10/14 10/20 10/27 11/3 11/10 11/17 11/24 12/2 12/8 12/16 12/22  1/4/86  1/12/86  1/12/86  1/12/86  1/9/28 10/5	Won 12, Lost 4 First - Eastern Division  at Houston INDIANAPOLIS KANSAS CITY  at Denver PITTSBURGH at New York Jets (MN) TAMPA BAY  at New England NEW YORK JETS at Indianapolis at Buffalo CHICAGO (MN) BUFFALO  AMI CLEVELAND (SA)  Won 8, Lost 8 Third - Eastern Division  at New York Jets  at Nick San Diego INDIANAPOLIS at New York Jets  AMI AMERIC  NEW ENGLAND  AMI CLEVELAND  AMI CLEVELAND  AMI AMERIC  NEW ENGLAND  Won 8, Lost 8 Third - Eastern Division  at San Diego INDIANAPOLIS at New York Jets SAN FRANCISCO at New England	L W W W U L W W W W W W W W CAN CONFERE L L U L L L L L L L L L L L L L L L L	23-26 30-13 31-0 30-26 24-20 7-23 41-38 21-31 13-17 21-17 34-20 23-14 38-24 34-24 30-27 28-0 ERENCE PLAYOFF 24-21 ENCE CHAMPIONSH 14-31	DISTRIB 50,157 57,772 72,238 75,100 75,070 76,891 62,987 80,638 61,000 75,275 60,656 53,529 75,594 56,860 75,825 65,686 1,075,278 75,842 HIP 76,270 Head Co DISTRIB 60,147 58,442 76,891 74,730 61,000	ACTUAL 47,656 53,693 69,791 73,614 72,820 73,807 62,335 75,291 58,811 73,695 59,666 50,474 75,594 52,671 69,489 64,811 1,034,218 75,128 74,978 ach: Don Shula  ACTUAL 57,726 51,848 71,025 70,264 60,689
9/8 9/15 9/22 9/29 10/6 10/14 10/20 10/27 11/3 11/10 11/17 11/24 12/2 12/8 12/16 12/22  1/4/86  1986:  9/7 9/14 9/21 9/28	Won 12, Lost 4 First - Eastern Division  at Houston	L W W W L L W W W W W W W CAN CONFERE	23-26 30-13 31-0 30-26 24-20 7-23 41-38 21-31 13-17 21-17 34-20 23-14 38-24 34-24 30-27 28-0 ERENCE PLAYOFF 24-21 ENCE CHAMPIONSH 14-31	50,157 RIB 50,157 57,772 72,238 75,100 75,070 76,891 62,987 80,638 61,000 75,275 60,656 53,529 75,594 56,860 75,825 65,686 1,075,278  75,842 HIP 76,270 Head Co  DISTRIB 60,147 58,442 76,891 74,730	ACTUAL 47,656 53,693 69,791 73,614 72,820 73,807 62,335 75,291 58,811 73,695 59,666 50,474 75,594 52,671 69,489 64,811 1,034,218 75,128 74,978 ach: Don Shula  ACTUAL 57,726 51,848 71,025 70,264

10/10	A L A DAIDEDC		20.20	75 204	E2 421
10/19	L.A. RAIDERS	L	28-30	75,284	53,421
10/26	<ul><li>at Indianapolis</li></ul>	W	17-13	60,596	58,350
11/2	HOUSTON	W	28-7	56,321	43,804
11/10	<ul><li>at Cleveland (MN)</li></ul>	L	16-26	79,793	77,949
		W			
11/16	at Buffalo		34-24	80,290	76,474
11/24	<ul><li>NEW YORK JETS (MN)</li></ul>	W	45-3	76,254	70,206
11/30	ATLANTA	L	14-20	62,309	53,762
12/7	at New Orleans	W	31-27	69,136	64,761
12/14	• at L.A. Rams	W	37-31 (OT)	68,379	62,629
12/22	NEW ENGLAND (MN)	L	27-34	76,254	74,516
				1,094,915	996,891
1987:	Won 8, Lost 7			Head C	oach: Don Shula
	Third - Eastern Division				
				DISTRIB	ACTUAL
0/12	• at Nam Fauland		21-28		
9/13	at New England	L		60,864	54,642
9/20	at Indianapolis	W	23-10	58,704	57,524
10/4	• at Seattle	L	20-24	32,056	19,448
10/11	KANSAS CITY	W	42-0	43,875	25,867
10/18	at New York Jets	Ľ	31-37 (OT)	39,000	
				'	18,249
10/25	BUFFALO	L	31-34 (OT)	70,592	61,295
11/1	PITTSBURGH	W	35-24	72,028	52,578
11/8	at Cincinnati	W	20-14	59,931	53,840
11/15	INDIANAPOLIS	Ĺ		'	
			21-40	72,070	65,433
11/22	<ul> <li>at Dallas (SN)</li> </ul>	W	20-14	63,292	56,519
11/29	at Buffalo	L	0-27	72,350	68,055
12/7	<ul> <li>NEW YORK JETS (MN)</li> </ul>	W	37-28	72,672	62,592
12/13	at Philadelphia	W	28-10	65,746	63,841
12/20	<ul><li>WASHINGTON (SN)</li></ul>	W	23-21	72,743	65,715
12/28	<ul> <li>NEW ENGLAND (MN)</li> </ul>	L	10-24	72,630	61,192
	, , , , , , , , , , , , , , , , , , , ,			928,553	786,790
Gamal	ost to Strike: NEW YORK GIAN	TC (0/27)		720,555	700,770
Gaine L	LOST TO STIRE. NEW TORK GIAN	13 (7/2/)			
1988:	Won 6, Lost 10			Head C	oach: Don Shula
.,	Fifth - Eastern Division			i i caa o	ouciii Doii Silulu
	Filth - Eastern Division			DICTRIR	ACTUAL
				DISTRIB	ACTUAL
9/4	at Chicago	L	7-34	<b>DISTRIB</b> 66,496	<b>ACTUAL</b> 63,330
	at Chicago			66,496	63,330
9/11	at Chicago     at Buffalo	L	6-9	66,496 80,343	63,330 79,529
9/11 9/18	at Chicago  at Buffalo  GREEN BAY	L W	6-9 24-17	66,496 80,343 61,965	63,330 79,529 54,409
9/11 9/18 9/25	at Chicago at Buffalo	L W L	6-9 24-17 13-15	66,496 80,343 61,965 60,577	63,330 79,529 54,409 59,638
9/11 9/18 9/25 10/2	at Chicago  at Buffalo  GREEN BAY  at Indianapolis  MINNESOTA	L W L W	6-9 24-17 13-15 24-7	66,496 80,343 61,965 60,577 65,757	63,330 79,529 54,409 59,638 59,867
9/11 9/18 9/25	at Chicago at Buffalo	L W L	6-9 24-17 13-15	66,496 80,343 61,965 60,577	63,330 79,529 54,409 59,638
9/11 9/18 9/25 10/2 10/9	at Chicago at Buffalo GREEN BAY at Indianapolis MINNESOTA at L.A. Raiders	L W L W	6-9 24-17 13-15 24-7 24-14	66,496 80,343 61,965 60,577 65,757 55,178	63,330 79,529 54,409 59,638 59,867 50,751
9/11 9/18 9/25 10/2 10/9 10/16	at Chicago	L W L W W	6-9 24-17 13-15 24-7 24-14 31-28	66,496 80,343 61,965 60,577 65,757 55,178 64,623	63,330 79,529 54,409 59,638 59,867 50,751 58,972
9/11 9/18 9/25 10/2 10/9 10/16 10/23	at Chicago	L W L W W W	6-9 24-17 13-15 24-7 24-14 31-28 30-44	66,496 80,343 61,965 60,577 65,757 55,178 64,623 72,756	63,330 79,529 54,409 59,638 59,867 50,751 58,972 68,292
9/11 9/18 9/25 10/2 10/9 10/16 10/23 10/30	at Chicago	L W L W W L W	6-9 24-17 13-15 24-7 24-14 31-28 30-44 17-14	66,496 80,343 61,965 60,577 65,757 55,178 64,623 72,756 74,314	63,330 79,529 54,409 59,638 59,867 50,751 58,972 68,292 67,352
9/11 9/18 9/25 10/2 10/9 10/16 10/23	at Chicago	L W L W W W	6-9 24-17 13-15 24-7 24-14 31-28 30-44	66,496 80,343 61,965 60,577 65,757 55,178 64,623 72,756	63,330 79,529 54,409 59,638 59,867 50,751 58,972 68,292
9/11 9/18 9/25 10/2 10/9 10/16 10/23 10/30	at Chicago	L W L W W L W	6-9 24-17 13-15 24-7 24-14 31-28 30-44 17-14	66,496 80,343 61,965 60,577 65,757 55,178 64,623 72,756 74,314 60,945	63,330 79,529 54,409 59,638 59,867 50,751 58,972 68,292 67,352 60,840
9/11 9/18 9/25 10/2 10/9 10/16 10/23 10/30 11/6 11/14	at Chicago at Buffalo GREEN BAY at Indianapolis MINNESOTA at L.A. Raiders SAN DIEGO NEW YORK JETS at Tampa Bay at New England BUFFALO (MN)	L W L W W L W L	6-9 24-17 13-15 24-7 24-14 31-28 30-44 17-14 10-21 6-31	66,496 80,343 61,965 60,577 65,757 55,178 64,623 72,756 74,314 60,945 72,610	63,330 79,529 54,409 59,638 59,867 50,751 58,972 68,292 67,352 60,840 67,091
9/11 9/18 9/25 10/2 10/9 10/16 10/23 10/30 11/6 11/14 11/20	at Chicago at Buffalo GREEN BAY at Indianapolis MINNESOTA at L.A. Raiders SAN DIEGO NEW YORK JETS at Tampa Bay at New England BUFFALO (MN) NEW ENGLAND (SN)	L W L W W L L L	6-9 24-17 13-15 24-7 24-14 31-28 30-44 17-14 10-21 6-31 3-6	66,496 80,343 61,965 60,577 65,757 55,178 64,623 72,756 74,314 60,945 72,610 65,009	63,330 79,529 54,409 59,638 59,867 50,751 58,972 68,292 67,352 60,840 67,091 53,525
9/11 9/18 9/25 10/2 10/9 10/16 10/23 10/30 11/6 11/14 11/20 11/27	at Chicago	L W L W W L U L L	6-9 24-17 13-15 24-7 24-14 31-28 30-44 17-14 10-21 6-31 3-6 34-38	66,496 80,343 61,965 60,577 65,757 55,178 64,623 72,756 74,314 60,945 72,610 65,009 76,891	63,330 79,529 54,409 59,638 59,867 50,751 58,972 68,292 67,352 60,840 67,091 53,525 52,752
9/11 9/18 9/25 10/2 10/9 10/16 10/23 10/30 11/6 11/14 11/20 11/27	at Chicago at Buffalo GREEN BAY at Indianapolis MINNESOTA at L.A. Raiders SAN DIEGO NEW YORK JETS at Tampa Bay at New England BUFFALO (MN) NEW ENGLAND (SN) at New York Jets INDIANAPOLIS	L W L W W L U L L	6-9 24-17 13-15 24-7 24-14 31-28 30-44 17-14 10-21 6-31 3-6 34-38 28-31	66,496 80,343 61,965 60,577 65,757 55,178 64,623 72,756 74,314 60,945 72,610 65,009 76,891 61,613	63,330 79,529 54,409 59,638 59,867 50,751 58,972 68,292 67,352 60,840 67,091 53,525 52,752 45,236
9/11 9/18 9/25 10/2 10/9 10/16 10/23 10/30 11/6 11/14 11/20 11/27	at Chicago	L W L W W L U L L	6-9 24-17 13-15 24-7 24-14 31-28 30-44 17-14 10-21 6-31 3-6 34-38	66,496 80,343 61,965 60,577 65,757 55,178 64,623 72,756 74,314 60,945 72,610 65,009 76,891	63,330 79,529 54,409 59,638 59,867 50,751 58,972 68,292 67,352 60,840 67,091 53,525 52,752
9/11 9/18 9/25 10/2 10/9 10/16 10/23 10/30 11/6 11/14 11/20 11/27 12/4	at Chicago	L W L W W L L L L	6-9 24-17 13-15 24-7 24-14 31-28 30-44 17-14 10-21 6-31 3-6 34-38 28-31 38-31	66,496 80,343 61,965 60,577 65,757 55,178 64,623 72,756 74,314 60,945 72,610 65,009 76,891 61,613 71,518	63,330 79,529 54,409 59,638 59,867 50,751 58,972 68,292 67,352 60,840 67,091 53,525 52,752 45,236 61,884
9/11 9/18 9/25 10/2 10/9 10/16 10/23 10/30 11/6 11/14 11/20 11/27	at Chicago at Buffalo GREEN BAY at Indianapolis MINNESOTA at L.A. Raiders SAN DIEGO NEW YORK JETS at Tampa Bay at New England BUFFALO (MN) NEW ENGLAND (SN) at New York Jets INDIANAPOLIS	L W L W W L U L L	6-9 24-17 13-15 24-7 24-14 31-28 30-44 17-14 10-21 6-31 3-6 34-38 28-31	66,496 80,343 61,965 60,577 65,757 55,178 64,623 72,756 74,314 60,945 72,610 65,009 76,891 61,613 71,518 59,000	63,330 79,529 54,409 59,638 59,867 50,751 58,972 68,292 67,352 60,840 67,091 53,525 52,752 45,236 61,884 36,051
9/11 9/18 9/25 10/2 10/9 10/16 10/23 10/30 11/6 11/14 11/20 11/27 12/4	at Chicago	L W L W W L L L L	6-9 24-17 13-15 24-7 24-14 31-28 30-44 17-14 10-21 6-31 3-6 34-38 28-31 38-31	66,496 80,343 61,965 60,577 65,757 55,178 64,623 72,756 74,314 60,945 72,610 65,009 76,891 61,613 71,518	63,330 79,529 54,409 59,638 59,867 50,751 58,972 68,292 67,352 60,840 67,091 53,525 52,752 45,236 61,884
9/11 9/18 9/25 10/2 10/9 10/16 10/23 10/30 11/6 11/14 11/20 11/27 12/4	at Chicago	L W L W W L L L L	6-9 24-17 13-15 24-7 24-14 31-28 30-44 17-14 10-21 6-31 3-6 34-38 28-31 38-31	66,496 80,343 61,965 60,577 65,757 55,178 64,623 72,756 74,314 60,945 72,610 65,009 76,891 61,613 71,518 59,000 1,069,595	63,330 79,529 54,409 59,638 59,867 50,751 58,972 68,292 67,352 60,840 67,091 53,525 52,752 45,236 61,884 36,051
9/11 9/18 9/25 10/2 10/9 10/16 10/23 10/30 11/6 11/14 11/20 11/27 12/4 12/12	at Chicago at Buffalo GREEN BAY at Indianapolis MINNESOTA at L.A. Raiders SAN DIEGO NEW YORK JETS at Tampa Bay at New England BUFFALO (MN) NEW ENGLAND (SN) at New York Jets INDIANAPOLIS CLEVELAND (MN) at Pittsburgh  Won 8, Lost 8	L W L W W L L L L	6-9 24-17 13-15 24-7 24-14 31-28 30-44 17-14 10-21 6-31 3-6 34-38 28-31 38-31	66,496 80,343 61,965 60,577 65,757 55,178 64,623 72,756 74,314 60,945 72,610 65,009 76,891 61,613 71,518 59,000 1,069,595	63,330 79,529 54,409 59,638 59,867 50,751 58,972 68,292 67,352 60,840 67,091 53,525 52,752 45,236 61,884 36,051 <b>939,519</b>
9/11 9/18 9/25 10/2 10/9 10/16 10/23 10/30 11/6 11/14 11/20 11/27 12/4 12/12	at Chicago at Buffalo GREEN BAY at Indianapolis MINNESOTA at L.A. Raiders SAN DIEGO NEW YORK JETS at Tampa Bay at New England BUFFALO (MN) NEW ENGLAND (SN) at New York Jets INDIANAPOLIS CLEVELAND (MN) at Pittsburgh at Pittsburgh	L W L W W L L L L	6-9 24-17 13-15 24-7 24-14 31-28 30-44 17-14 10-21 6-31 3-6 34-38 28-31 38-31	66,496 80,343 61,965 60,577 65,757 55,178 64,623 72,756 74,314 60,945 72,610 65,009 76,891 61,613 71,518 59,000 1,069,595 Head Co	63,330 79,529 54,409 59,638 59,637 50,751 58,972 68,292 67,352 60,840 67,091 53,525 52,752 45,236 61,884 36,051 939,519 oach: Don Shula
9/11 9/18 9/25 10/2 10/9 10/16 10/23 10/30 11/6 11/14 11/20 11/27 12/4 12/12 12/18	at Chicago at Buffalo GREEN BAY at Indianapolis MINNESOTA at L.A. Raiders SAN DIEGO NEW YORK JETS at Tampa Bay at New England BUFFALO (MN) NEW ENGLAND (SN) at New York Jets INDIANAPOLIS CLEVELAND (MN) at Pittsburgh  Won 8, Lost 8 Third - Eastern Division	L W W W L U L L L	6-9 24-17 13-15 24-7 24-14 31-28 30-44 17-14 10-21 6-31 3-6 34-38 28-31 38-31 24-40	66,496 80,343 61,965 60,577 65,757 55,178 64,623 72,756 74,314 60,945 72,610 65,009 76,891 61,613 71,518 59,000 1,069,595 Head Co	63,330 79,529 54,409 59,638 59,867 50,751 58,972 68,292 67,352 60,840 67,091 53,525 52,752 45,236 61,884 36,051 939,519 oach: Don Shula
9/11 9/18 9/25 10/2 10/9 10/16 10/23 10/30 11/6 11/14 11/27 11/27 12/14 12/12 12/18	at Chicago at Buffalo GREEN BAY at Indianapolis MINNESOTA at L.A. Raiders SAN DIEGO NEW YORK JETS at Tampa Bay at New England BUFFALO (MN) NEW ENGLAND (SN) at New York Jets INDIANAPOLIS CLEVELAND (MN) at Pittsburgh  Won 8, Lost 8 Third - Eastern Division  BUFFALO	L W W W L L L L	6-9 24-17 13-15 24-7 24-14 31-28 30-44 17-14 10-21 6-31 3-6 34-38 28-31 38-31 24-40	66,496 80,343 61,965 60,577 65,757 55,178 64,623 72,756 74,314 60,945 72,610 65,009 76,891 61,613 71,518 59,000 1,069,595 Head Co	63,330 79,529 54,409 59,638 59,867 50,751 58,972 68,292 67,352 60,840 67,091 53,525 52,752 45,236 61,884 36,051 939,519 oach: Don Shula
9/11 9/18 9/25 10/2 10/9 10/16 10/23 10/30 11/6 11/14 11/20 11/27 12/4 12/12 12/18 1989:	at Chicago	L W W W L U L L L	6-9 24-17 13-15 24-7 24-14 31-28 30-44 17-14 10-21 6-31 3-6 34-38 28-31 38-31 24-40	66,496 80,343 61,965 60,577 65,757 55,178 64,623 72,756 74,314 60,945 72,610 65,009 76,891 61,613 71,518 59,000 1,069,595 Head Co	63,330 79,529 54,409 59,638 59,867 50,751 58,972 68,292 67,352 60,840 67,091 53,525 52,752 45,236 61,884 36,051 939,519 oach: Don Shula
9/11 9/18 9/25 10/2 10/9 10/16 10/23 10/30 11/6 11/14 11/27 11/27 12/14 12/12 12/18	at Chicago at Buffalo GREEN BAY at Indianapolis MINNESOTA at L.A. Raiders SAN DIEGO NEW YORK JETS at Tampa Bay at New England BUFFALO (MN) NEW ENGLAND (SN) at New York Jets INDIANAPOLIS CLEVELAND (MN) at Pittsburgh  Won 8, Lost 8 Third - Eastern Division  BUFFALO	L W W W L L L L	6-9 24-17 13-15 24-7 24-14 31-28 30-44 17-14 10-21 6-31 3-6 34-38 28-31 38-31 24-40	66,496 80,343 61,965 60,577 65,757 55,178 64,623 72,756 74,314 60,945 72,610 65,009 76,891 61,613 71,518 59,000 1,069,595 Head Co	63,330 79,529 54,409 59,638 59,867 50,751 58,972 68,292 67,352 60,840 67,091 53,525 52,752 45,236 61,884 36,051 939,519 oach: Don Shula
9/11 9/18 9/25 10/2 10/9 10/16 10/23 10/30 11/6 11/14 11/20 11/27 12/1 12/12 12/18 1989:	at Chicago	L W W W L L L L W	6-9 24-17 13-15 24-7 24-14 31-28 30-44 17-14 10-21 6-31 3-6 34-38 28-31 38-31 24-40	66,496 80,343 61,965 60,577 65,757 55,178 64,623 72,756 74,314 60,945 72,610 65,009 76,891 61,613 71,518 59,000 1,069,595 Head Co	63,330 79,529 54,409 59,638 59,867 50,751 58,972 68,292 67,352 60,840 67,091 53,525 52,752 45,236 61,884 36,051 939,519 oach: Don Shula ACTUAL 54,541 57,043 65,908
9/11 9/18 9/25 10/2 10/9 10/16 10/23 10/30 11/6 11/14 11/20 11/27 12/12 12/18 1989:	at Chicago	L W W W L L L L W L	6-9 24-17 13-15 24-7 24-14 31-28 30-44 17-14 10-21 6-31 3-6 34-38 28-31 38-31 24-40	66,496 80,343 61,965 60,577 65,757 55,178 64,623 72,756 74,314 60,945 72,610 65,009 76,891 61,613 71,518 59,000 1,069,595 Head Co	63,330 79,529 54,409 59,638 59,637 50,751 58,972 68,292 67,352 60,840 67,091 53,525 52,752 45,236 61,884 36,051 939,519 oach: Don Shula ACTUAL 54,541 57,043 65,908 53,326
9/11 9/18 9/28 10/2 10/9 10/16 10/23 10/30 11/6 11/14 11/20 11/27 12/4 12/12 12/18 1989:	at Chicago at Buffalo GREEN BAY at Indianapolis MINNESOTA at L.A. Raiders SAN DIEGO NEW YORK JETS at Tampa Bay at New England BUFFALO (MN) NEW ENGLAND (SN) at New York Jets INDIANAPOLIS CLEVELAND (MN) at Pittsburgh  Won 8, Lost 8 Third - Eastern Division  BUFFALO at New England NEW England RUFFALO at New England NEW YORK JETS at Houston CLEVELAND CLEVELAND	L	6-9 24-17 13-15 24-7 24-14 31-28 30-44 17-14 10-21 6-31 3-6 34-38 28-31 38-31 24-40  24-27 24-10 33-40 7-39 13-10 (OT)	66,496 80,343 61,965 60,577 65,757 55,178 64,623 72,756 74,314 60,945 72,610 65,009 76,891 61,613 71,518 59,000 1,069,595 Head Co	63,330 79,529 54,409 59,638 59,867 50,751 58,972 68,292 67,352 60,840 67,091 53,525 52,752 45,236 61,884 36,051 939,519 oach: Don Shula ACTUAL 54,541 57,043 65,908 53,326 58,444
9/11 9/18 9/25 10/2 10/9 10/16 10/23 10/30 11/6 11/14 11/20 11/27 12/4 12/12 12/18 1989:	at Chicago at Buffalo GREEN BAY at Indianapolis MINNESOTA at L.A. Raiders SAN DIEGO NEW YORK JETS at Tampa Bay at New England BUFFALO (MN) NEW ENGLAND (SN) at New York Jets INDIANAPOLIS CLEVELAND (MN) at Pittsburgh  Won 8, Lost 8 Third - Eastern Division  BUFFALO at New England NEW YORK JETS at Houston CLEVELAND at Cincinnati	L W L W L L L W L L W L L W W W W W W W	6-9 24-17 13-15 24-7 24-14 31-28 30-44 17-14 10-21 6-31 3-6 34-38 28-31 38-31 24-40  24-27 24-10 33-40 7-39 13-10 (OT) 20-13	66,496 80,343 61,965 60,577 65,757 55,178 64,623 72,756 74,314 60,945 72,610 65,009 76,891 61,613 71,518 59,000 1,069,595 Head Co	63,330 79,529 54,409 59,638 59,867 50,751 58,972 68,292 67,352 60,840 67,091 53,525 52,752 45,236 61,884 36,051 939,519 oach: Don Shula ACTUAL 54,541 57,043 65,908 53,326 58,444 58,184
9/11 9/18 9/28 10/2 10/9 10/16 10/23 10/30 11/6 11/14 11/20 11/27 12/4 12/12 12/18 1989:	at Chicago at Buffalo GREEN BAY at Indianapolis MINNESOTA at L.A. Raiders SAN DIEGO NEW YORK JETS at Tampa Bay at New England BUFFALO (MN) NEW ENGLAND (SN) at New York Jets INDIANAPOLIS CLEVELAND (MN) at Pittsburgh  Won 8, Lost 8 Third - Eastern Division  BUFFALO at New England NEW England RUFFALO at New England NEW YORK JETS at Houston CLEVELAND CLEVELAND	L	6-9 24-17 13-15 24-7 24-14 31-28 30-44 17-14 10-21 6-31 3-6 34-38 28-31 38-31 24-40  24-27 24-10 33-40 7-39 13-10 (OT)	66,496 80,343 61,965 60,577 65,757 55,178 64,623 72,756 74,314 60,945 72,610 65,009 76,891 61,613 71,518 59,000 1,069,595 Head Co	63,330 79,529 54,409 59,638 59,867 50,751 58,972 68,292 67,352 60,840 67,091 53,525 52,752 45,236 61,884 36,051 939,519 oach: Don Shula ACTUAL 54,541 57,043 65,908 53,326 58,444
9/11 9/18 9/25 10/2 10/9 10/16 10/23 10/30 11/6 11/14 11/20 11/27 12/4 12/12 12/18 1989:	at Chicago	L W L W W L L L L W L L W W W W W W W W	6-9 24-17 13-15 24-7 24-14 31-28 30-44 17-14 10-21 6-31 3-6 34-38 28-31 38-31 24-40  24-27 24-10 33-40 7-39 13-10 (OT) 20-13 23-20	66,496 80,343 61,965 60,577 65,757 55,178 64,623 72,756 74,314 60,945 72,610 65,009 76,891 61,613 71,518 59,000 1,069,595 Head Co DISTRIB 58,373 58,089 67,673 53,617 64,542 60,044 60,570	63,330 79,529 54,409 59,638 59,867 50,751 58,972 68,292 67,352 60,840 67,091 53,525 52,752 45,236 61,884 36,051 939,519 oach: Don Shula ACTUAL 54,541 57,043 65,908 53,326 58,184 58,184
9/11 9/18 9/25 10/2 10/9 10/16 10/23 10/30 11/6 11/14 11/20 11/27 12/12 12/18 1989: 	at Chicago	L	6-9 24-17 13-15 24-7 24-14 31-28 30-44 17-14 10-21 6-31 3-6 34-38 28-31 38-31 24-40  24-27 24-10 33-40 7-39 13-10 (OT) 20-13 23-20 17-31	66,496 80,343 61,965 60,577 65,757 55,178 64,623 72,756 74,314 60,945 72,610 65,009 76,891 61,613 71,518 59,000 1,069,595 Head Co  DISTRIB 58,373 58,089 67,673 53,617 64,542 60,044 60,570 80,422	63,330 79,529 54,409 59,638 59,867 50,751 58,972 68,292 67,352 60,840 67,091 53,525 52,752 45,236 61,884 36,051 939,519 oach: Don Shula ACTUAL 54,541 57,043 65,908 53,326 58,444 58,184 56,624 80,208
9/11 9/18 9/25 10/2 10/9 10/16 10/23 10/30 11/6 11/14 11/20 11/27 12/12 12/18 1989: 	at Chicago at Buffalo GREEN BAY at Indianapolis MINNESOTA at L.A. Raiders SAN DIEGO NEW YORK JETS at Tampa Bay at New England BUFFALO (MN) NEW ENGLAND (SN) at New York Jets INDIANAPOLIS CLEVELAND (MN) at Pittsburgh  Won 8, Lost 8 Third - Eastern Division  BUFFALO at New England NEW YORK JETS at Houston CLEVELAND at Cincinnati GREEN BAY at Buffalo INDIANAPOLIS  at Buffalo INDIANAPOLIS  at Buffalo INDIANAPOLIS	L	6-9 24-17 13-15 24-7 24-14 31-28 30-44 17-14 10-21 6-31 3-6 34-38 28-31 38-31 24-40  24-27 24-10 33-40 7-39 13-10 (OT) 20-13 23-20 17-31 19-13	66,496 80,343 61,965 60,577 65,757 55,178 64,623 72,756 74,314 60,945 72,610 65,009 76,891 61,613 71,518 59,000 1,069,595 Head Co  DISTRIB 58,373 58,089 67,673 53,617 64,542 60,044 60,570 80,422 57,916	63,330 79,529 54,409 59,638 59,867 50,751 58,972 68,292 67,352 60,840 67,091 53,525 52,752 45,236 61,884 36,051 939,519 oach: Don Shula  ACTUAL 54,541 57,043 65,908 53,326 58,444 58,184 56,624 80,208 52,680
9/11 9/18 9/25 10/2 10/9 10/16 10/23 10/30 11/6 11/14 11/20 11/27 12/4 12/12 12/18 1989: 9/10 9/17 9/24 10/1 10/8 10/15 10/22 10/29 11/5 11/12	at Chicago at Buffalo GREEN BAY at Indianapolis MINNESOTA at L.A. Raiders SAN DIEGO NEW YORK JETS at Tampa Bay at New England BUFFALO (MN) NEW ENGLAND (SN) at New York Jets INDIANAPOLIS CLEVELAND (MN) at Pittsburgh  Won 8, Lost 8 Third - Eastern Division  BUFFALO at New England NEW FALO at New England NEW YORK JETS at Houston CLEVELAND at Cincinnati GREEN BAY at Buffalo INDIANAPOLIS at New York Jets  at Buffalo INDIANAPOLIS at New York Jets	L	6-9 24-17 13-15 24-7 24-14 31-28 30-44 17-14 10-21 6-31 3-6 34-38 28-31 38-31 24-40  24-27 24-10 33-40 7-39 13-10 (OT) 20-13 23-20 17-31 19-13 31-23	66,496 80,343 61,965 60,577 65,757 55,178 64,623 72,756 74,314 60,945 72,610 65,009 76,891 61,613 71,518 59,000 1,069,595 Head Co  DISTRIB 58,373 58,089 67,673 53,617 64,542 60,044 60,570 80,422 57,916 76,891	63,330 79,529 54,409 59,638 59,867 50,751 58,972 68,292 67,352 60,840 67,091 53,525 52,752 45,236 61,884 36,051 939,519 each: Don Shula  ACTUAL 54,541 57,043 65,908 53,326 58,444 58,184 56,624 80,208 52,680 65,923
9/11 9/18 9/25 10/2 10/9 10/16 10/23 10/30 11/6 11/14 11/20 11/27 12/4 12/12 12/18 1989: 9/10 9/17 9/24 10/1 10/8 10/22 10/29 11/5 11/12 11/19	at Chicago at Buffalo GREEN BAY at Indianapolis MINNESOTA at L.A. Raiders SAN DIEGO NEW YORK JETS at Tampa Bay at New England BUFFALO (MN) NEW ENGLAND (SN) at New York Jets INDIANAPOLIS CLEVELAND (MN) at Pittsburgh  Won 8, Lost 8 Third - Eastern Division  BUFFALO at New England NEW YORK JETS at Houston CLEVELAND at Cincinnati GREEN BAY at Buffalo INDIANAPOLIS at New York Jets at Buffalo INDIANAPOLIS at New York Jets at New York Jets at New York Jets at New York Jets at Dallas	L	6-9 24-17 13-15 24-7 24-14 31-28 30-44 17-14 10-21 6-31 3-6 34-38 28-31 38-31 24-40  24-27 24-10 33-40 7-39 13-10 (OT) 20-13 23-20 17-31 19-13	66,496 80,343 61,965 60,577 65,757 55,178 64,623 72,756 74,314 60,945 72,610 65,009 76,891 61,613 71,518 59,000 1,069,595 Head Co  DISTRIB 58,373 58,089 67,673 53,617 64,542 60,044 60,570 80,422 57,916 76,891 58,738	63,330 79,529 54,409 59,638 59,867 50,751 58,972 68,292 67,352 60,840 67,091 53,525 52,752 45,236 61,884 36,051 939,519 oach: Don Shula ACTUAL 54,541 57,043 65,908 53,326 58,144 458,184 56,624 80,208 52,680 65,923 56,044
9/11 9/18 9/25 10/2 10/9 10/16 10/23 10/30 11/6 11/14 11/20 11/27 12/4 12/12 12/18 1989: 9/10 9/17 9/24 10/1 10/8 10/15 10/22 10/29 11/5 11/12	at Chicago at Buffalo GREEN BAY at Indianapolis MINNESOTA at L.A. Raiders SAN DIEGO NEW YORK JETS at Tampa Bay at New England BUFFALO (MN) NEW ENGLAND (SN) at New York Jets INDIANAPOLIS CLEVELAND (MN) at Pittsburgh  Won 8, Lost 8 Third - Eastern Division  BUFFALO at New England NEW FALO at New England NEW YORK JETS at Houston CLEVELAND at Cincinnati GREEN BAY at Buffalo INDIANAPOLIS at New York Jets  at Buffalo INDIANAPOLIS at New York Jets	L	6-9 24-17 13-15 24-7 24-14 31-28 30-44 17-14 10-21 6-31 3-6 34-38 28-31 38-31 24-40  24-27 24-10 33-40 7-39 13-10 (OT) 20-13 23-20 17-31 19-13 31-23	66,496 80,343 61,965 60,577 65,757 55,178 64,623 72,756 74,314 60,945 72,610 65,009 76,891 61,613 71,518 59,000 1,069,595 Head Co  DISTRIB 58,373 58,089 67,673 53,617 64,542 60,044 60,570 80,422 57,916 76,891	63,330 79,529 54,409 59,638 59,867 50,751 58,972 68,292 67,352 60,840 67,091 53,525 52,752 45,236 61,884 36,051 939,519 each: Don Shula  ACTUAL 54,541 57,043 65,908 53,326 58,444 58,184 56,624 80,208 52,680 65,923

12/3	at Kansas City	L	21-26	56,004	54,610
12/10	NEW ENGLAND (SN)	W	31-10	62,127	55,918
	at Indianapolis	L	13-42	60,643	55,665
12/24	KANSAS CITY	L	24-27	55,952	43,612
				996,903	928,666
1990:	Won 12, Lost 4 Second - Eastern Division			Head Co	ach: Don Shula
				DISTRIB	ACTUAL
9/9	at New England	W	27-24	45,628	45,305
9/16	BUFFALO at New York Giants	W	30-7	68,490 77,194	68,142
	at Pittsburgh	L W	3-20 28-6	77,186 59,000	76,483 54,691
10/7	NEW YORK JETS	W	20-16	71,835	69,678
10/18	NEW ENGLAND (TH)	W	17-10	65,017	62,630
	at Indianapolis	W	27-7	60,649	59,213
11/4	PHOENIX <sup>'</sup>	W	23-3	57,652	54,924
11/11	at New York Jets	W	17-3	76,891	68,362
	L.A. RAIDERS (MN)	L	10-13	72,393	70,553
11/25	at Cleveland	W	30-13	73,195	70,225
	at Washington	L	20-42	55,683	53,599
12/9 12/16	PHILADELPHIA (SN) SEATTLE	W	23-20 (OT)	71,904 61,843	67,034
	at Buffalo	VV L	24-17 14-24	80,433	57,851 80,235
12/23	INDIANAPOLIS	W	23-17	63,797	59,547
12/30	INDIAIVAI OLIS	**	25-17	1,061,596	1,018,472
	AMERICAN	CONFEREN	ICE FIRST ROUND PL		.,,
1/5/91	KANSAS CITY (SA)	W	17-16	73,067	67,276
1/12/91	AMERICAN  at Buffalo (SA)	I CONFERE	NCE DIVISIONAL PLA 34-44	<b>YOFF</b> 80,252	77,087
1991:	Won 8, Lost 8			Hoad Co	oach: Don Shula
1771.	Third - Eastern Division			Tieau Co	Jacii. Doii Silula
				DISTRIB	ACTUAL
	at Buffalo	L	31-35	80,368	80,252
9/8	INDIANAPOLIS	W	17-6	55,076	51,155
9/15 9/22	at DetroitGREEN BAY	L W	13-17 16-13	59,693 57,700	56,896
	at New York Jets	VV L	23-41	57,799 76,891	56,583 71,170
10/6	at New England	W	20-10	55,075	49,749
	at Kansas City	Ľ	7-42	77,865	76,021
10/20	HOUSTON	L	13-17	66,328	60,705
11/3	at Indianapolis	W	10-6	57,154	55,899
11/10	NEW ENGLAND (SN)	W	30-20	59,169	56,065
	BUFFALO (MN)	L	27-41	72,839	71,062
	at Chicago	W	16-13 (OT)	66,946	58,288
12/1	TAMPA BAY	W	33-14	59,393	51,036
12/9 12/15	CINCINNATI (MN)	W	37-13 30-38	64,844	60,616
	at San Diego NEW YORK JETS	L L	20-23 (OT)	53,140 72,487	47,731 69,636
12/22	THEW TORK SETS	_	20-23 (01)	1,035,067	972,864
1992:	Won 11, Lost 5			Head Co	oach: Don Shula
1772.	First - Eastern Division			11000	Jacii. Doi: Jilala
				DISTRIB	ACTUAL
9/14	at Cleveland (MN)	W	27-23	76,910	74,765
9/20	L.A. RAMS	W	26-10	59,892	55,945
	at Seattle	W	19-17	65,879	59,374
10/4 <b>1</b> 0/11	at BuffaloATLANTA	W	37-10 21-17	80,404 71,646	80,368 68,633
10/11	NEW ENGLAND	W	38-17	61,120	57,282
10/15	INDIANAPOLIS	L	20-31	62,515	61,117
	at New York Jets	Ĺ	14-26	76,891	69,313
11/8	at Indianapolis	W	28-0	61,046	59,892
	BUFFALO (MN)	L	20-26	72,460	70,629
	HOUSTON	W	19-16	72,009	63,597
	at New Orleans	L	13-24	68,591	68,591
12/6	at San Francisco	L	3-27	66,461	58,474
12/14	L.A. RAIDERS (MN)	W	20-7	72,220	67,098

40/00					
12/20	NEW YORK JETS (SN)	W	19-17	72,133	68,275
12/27		W			
12/2/	at New England	V V	16-13 (OT)	43,137	34,726
				1,083,314	1,018,079
			ICE DIVISIONAL PLA		
1/10/93	SAN DIEGO	W	31-0	72,625	71,224
		AN CONFER	ENCE CHAMPIONSH		
1/17/93	■ BUFFALO	L	10-29	72,996	72,703
4000	W 0 1 7			1116.	
1993:	Won 9, Lost 7			неаа Со	ach: Don Shula
	Second - Eastern Division				
				DISTRIB	ACTUAL
9/5	at Indianapolis	W	24-20	54,249	51,858
9/12	NEW YORK JETS	L	14-24	73,150	70,314
9/26	● at Buffalo	W	22-13	80,076	79,635
10/4	■ WASHINGTON (MN)	W	17-10	73,672	68,568
10/10	at Cleveland	W	24-14	78,512	78,138
10/24	INDIANAPOLIS (SN)	W	41-27	61,209	57,301
10/31	KANSAS CITY	W	30-10	73,886	67,765
	at New York Jets	L	10-27	77,289	71,306
	at Philadelphia	w	19-14	66,552	64,213
11/21	NEW ENGLAND	W	17-13	65,929	59,982
	at Dallas (TH)	W	16-14	60,198	60,198
	NEW YORK GIANTS	Ļ	14-19	74,444	72,161
	PITTSBURGH (MN)	L	20-21	73,882	70,232
	BUFFALO	L	34-47	74,504	71,597
12/27	at San Diego (MN)	L	20-45	63,349	60,311
1/2/94	at New England	L	27-33 (OT)	60,290	53,883
	-			1,111,191	1,057,462
1994:	Won 10, Lost 6			Head Co	ach: Don Shula
	First - Eastern Division				
				DISTRIB	ACTUAL
9/4	NEW ENGLAND	W	39-35	73,821	71,023
	at Green Bay (at Mil.)	W	24-14	56,051	55,011
9/18	NEW YORK JETS	W	28-14	73,925	68,977
9/25	at Minnesota	L	35-38	64,035	64,035
10/2	at Cincinnati (SN)	W	23-7	59,943	55,056
10/9	at Buffalo	L	11-21	79,583	79,491
	L.A. RAIDERS	W	20-17 (OT)	74,207	70,112
	at New England	W	23-3	60,292	59,167
11/6	INDIANAPOLIS	W	22-21	74,028	71,158
	CHICAGO	Ľ			64,871
	CITICAGO	_		74 340	
	at Dittaburah	1	14-17	74,340	
	at Pittsburgh	L	13-16 (OT)	59,148	59,148
11/27	at New York Jets	W	13-16 (OT) 28-24	59,148 77,716	59,148 75,606
11/27 12/4	at New York Jets BUFFALO (SN)	W L	13-16 (OT) 28-24 31-42	59,148 77,716 74,436	59,148 75,606 69,358
11/27 12/4 12/12	at New York Jets  BUFFALO (SN)  KANSAS CITY (MN)	W L W	13-16 (OT) 28-24 31-42 45-28	59,148 77,716 74,436 74,421	59,148 75,606 69,358 71,578
11/27 12/4 12/12 12/18	at New York Jets  BUFFALO (SN)  KANSAS CITY (MN)  at Indianapolis	W L W L	13-16 (OT) 28-24 31-42 45-28 6-10	59,148 77,716 74,436 74,421 60,714	59,148 75,606 69,358 71,578 58,867
11/27 12/4 12/12 12/18	at New York Jets  BUFFALO (SN)  KANSAS CITY (MN)	W L W	13-16 (OT) 28-24 31-42 45-28	59,148 77,716 74,436 74,421 60,714 74,302	59,148 75,606 69,358 71,578
11/27 12/4 12/12 12/18	at New York Jets  BUFFALO (SN)  KANSAS CITY (MN)  at Indianapolis  DETROIT (SN)	W L W L	13-16 (OT) 28-24 31-42 45-28 6-10 27-20	59,148 77,716 74,436 74,421 60,714 74,302 <b>1,110,962</b>	59,148 75,606 69,358 71,578 58,867
11/27 12/4 12/12 12/18	at New York Jets  BUFFALO (SN)  KANSAS CITY (MN)  at Indianapolis  DETROIT (SN)	W L W L	13-16 (OT) 28-24 31-42 45-28 6-10	59,148 77,716 74,436 74,421 60,714 74,302 <b>1,110,962</b>	59,148 75,606 69,358 71,578 58,867 70,980
11/27 12/4 12/12 12/18 12/25	at New York Jets  BUFFALO (SN)  KANSAS CITY (MN)  at Indianapolis  DETROIT (SN)  AMERICAN (MANSAS CITY (SA)	W L W L W	13-16 (OT) 28-24 31-42 45-28 6-10 27-20 CE FIRST-ROUND PLA 27-17	59,148 77,716 74,436 74,421 60,714 74,302 1,110,962 AYOFF 74,248	59,148 75,606 69,358 71,578 58,867 70,980
11/27 12/4 12/12 12/18 12/25	at New York Jets  BUFFALO (SN)  KANSAS CITY (MN)  at Indianapolis  DETROIT (SN)  AMERICAN (MANSAS CITY (SA)	W L W L W	13-16 (OT) 28-24 31-42 45-28 6-10 27-20 CE FIRST-ROUND PLA	59,148 77,716 74,436 74,421 60,714 74,302 1,110,962 AYOFF 74,248	59,148 75,606 69,358 71,578 58,867 70,980 <b>1,064,438</b>
11/27 12/4 12/12 12/18 12/25	at New York Jets  BUFFALO (SN)  KANSAS CITY (MN)  at Indianapolis  DETROIT (SN)  AMERICAN (MANSAS CITY (SA)	W L W L W	13-16 (OT) 28-24 31-42 45-28 6-10 27-20 CE FIRST-ROUND PLA 27-17	59,148 77,716 74,436 74,421 60,714 74,302 1,110,962 AYOFF 74,248	59,148 75,606 69,358 71,578 58,867 70,980 <b>1,064,438</b>
11/27 12/4 12/12 12/18 12/25 12/31 1/8/95	at New York Jets  BUFFALO (SN)  KANSAS CITY (MN)  at Indianapolis  DETROIT (SN)  AMERICAN ( KANSAS CITY (SA)  AMERICAN ( AMERICAN (  AMERICAN (  AMERICAN (  AMERICAN (   AMERICAN (	W L W L W CONFERENC W	13-16 (OT) 28-24 31-42 45-28 6-10 27-20 CE FIRST-ROUND PLA 27-17	59,148 77,716 74,436 74,421 60,714 74,302 1,110,962 AYOFF 74,248 YOFF 63,682	59,148 75,606 69,358 71,578 58,867 70,980 <b>1,064,438</b> 69,757
11/27 12/4 12/12 12/18 12/25	at New York Jets	W L W L W CONFERENC W	13-16 (OT) 28-24 31-42 45-28 6-10 27-20 CE FIRST-ROUND PLA 27-17	59,148 77,716 74,436 74,421 60,714 74,302 1,110,962 AYOFF 74,248 YOFF 63,682	59,148 75,606 69,358 71,578 58,867 70,980 <b>1,064,438</b>
11/27 12/4 12/12 12/18 12/25 12/31 1/8/95	at New York Jets  BUFFALO (SN)  KANSAS CITY (MN)  at Indianapolis  DETROIT (SN)  AMERICAN ( KANSAS CITY (SA)  AMERICAN ( AMERICAN (  AMERICAN (  AMERICAN (  AMERICAN (   AMERICAN (	W L W L W CONFERENC W	13-16 (OT) 28-24 31-42 45-28 6-10 27-20 CE FIRST-ROUND PLA 27-17	59,148 77,716 74,436 74,421 60,714 74,302 1,110,962 AYOFF 74,248 YOFF 63,682 Head Co	59,148 75,606 69,358 71,578 58,867 70,980 <b>1,064,438</b> 69,757 63,381 ach: Don Shula
11/27 12/4 12/12 12/18 12/25 12/31 1/8/95 1995:	at New York Jets	W L W W CONFERENC W CONFERENC L	13-16 (OT) 28-24 31-42 45-28 6-10 27-20 CE FIRST-ROUND PLA 27-17 ICE DIVISIONAL PLA 21-22	59,148 77,716 74,436 74,421 60,714 74,302 1,110,962 YYOFF 74,248 YOFF 63,682 Head Co	59,148 75,606 69,358 71,578 58,867 70,980 <b>1,064,438</b> 69,757 63,381 ach: Don Shula
11/27 12/4 12/12 12/18 12/25 12/31 1/8/95 1995:	at New York Jets  BUFFALO (SN)  KANSAS CITY (MN)  DETROIT (SN)  AMERICAN (SA)  KANSAS CITY (SA)  MERICAN (SA)  Won 9, Lost 7 Third - Eastern Division	W L W W CONFERENC W CONFERENC L	13-16 (OT) 28-24 31-42 45-28 6-10 27-20 CE FIRST-ROUND PLA 27-17 ICE DIVISIONAL PLA 21-22	59,148 77,716 74,436 74,421 60,714 74,302 1,110,962 NYOFF 74,248 YOFF 63,682 Head Co	59,148 75,606 69,358 71,578 58,867 70,980 <b>1,064,438</b> 69,757 63,381 ach: Don Shula
11/27 12/4 12/12 12/18 12/25 12/31 1/8/95 1995:	at New York Jets	W L W L W CONFERENCE W CONFERENCE L W W W	13-16 (OT) 28-24 31-42 45-28 6-10 27-20 CE FIRST-ROUND PLA 27-17 ICE DIVISIONAL PLA 21-22	59,148 77,716 74,436 74,421 60,714 74,302 1,110,962 NYOFF 74,248 YOFF 63,682 Head Co	59,148 75,606 69,358 71,578 58,867 70,980 <b>1,064,438</b> 69,757 63,381 ach: Don Shula ACTUAL 71,317 60,239
11/27 12/4 12/12 12/18 12/25 12/31 1/8/95 1995:	at New York Jets  BUFFALO (SN)  KANSAS CITY (MN)  at Indianapolis  DETROIT (SN)  AMERICAN (SA)  AMERICAN (SA)  AMERICAN (SA)	W L W L W CONFERENCE W CONFERENCE L W W W W W	13-16 (OT) 28-24 31-42 45-28 6-10 27-20 CE FIRST-ROUND PLA 27-17 ICE DIVISIONAL PLA 21-22	59,148 77,716 74,436 74,436 74,421 60,714 74,302 1,110,962 NYOFF 74,248 YOFF 63,682 Head Co DISTRIB 74,900 60,292 75,186	59,148 75,606 69,358 71,578 58,867 70,980 <b>1,064,438</b> 69,757 63,381 ach: Don Shula ACTUAL 71,317 60,239 72,874
11/27 12/4 12/12 12/18 12/25 12/31 1/8/95 1995: 	at New York Jets	W L W CONFERENC W CONFERENC U W W W W W W	13-16 (OT) 28-24 31-42 45-28 6-10 27-20 CE FIRST-ROUND PLA 27-17 ICE DIVISIONAL PLA 21-22 52-14 20-3 23-10 26-23	59,148 77,716 74,436 74,436 74,421 60,714 74,302 1,110,962 AYOFF 74,248 YOFF 63,682 Head Co DISTRIB 74,900 60,292 75,186 56,448	59,148 75,606 69,358 71,578 58,867 70,980 <b>1,064,438</b> 69,757 63,381 <b>ach: Don Shula</b> 71,317 60,239 72,874 52,671
11/27 12/4 12/12 12/18 12/25 12/31 1/8/95 1995: 	at New York Jets	W L W L W CONFERENCE W CONFERENCE L W W W W W	13-16 (OT) 28-24 31-42 45-28 6-10 27-20 CE FIRST-ROUND PLA 27-17 ICE DIVISIONAL PLA 21-22 52-14 20-3 23-10 26-23 24-27 (OT)	59,148 77,716 74,436 74,421 60,714 74,302 1,110,962 YOFF 74,248 YOFF 63,682 Head Co DISTRIB 74,900 60,292 75,186 56,448 75,181	59,148 75,606 69,358 71,578 58,867 70,980 <b>1,064,438</b> 69,757 63,381 <b>ach: Don Shula</b> 71,317 60,239 72,874 52,671 68,471
11/27 12/4 12/12 12/18 12/25 12/31 1/8/95 1995: 	at New York Jets	W L W CONFERENC W CONFERENC U W W W W W W	13-16 (OT) 28-24 31-42 45-28 6-10 27-20 CE FIRST-ROUND PLA 27-17 ICE DIVISIONAL PLA 21-22 52-14 20-3 23-10 26-23	59,148 77,716 74,436 74,436 74,421 60,714 74,302 1,110,962 AYOFF 74,248 YOFF 63,682 Head Co DISTRIB 74,900 60,292 75,186 56,448	59,148 75,606 69,358 71,578 58,867 70,980 <b>1,064,438</b> 69,757 63,381 <b>ach: Don Shula</b> 71,317 60,239 72,874 52,671
11/27 12/4 12/12 12/18 12/25 12/31 1/8/95 1995: 	at New York Jets	W L W L W W W W W W L L W W L L W W W W	13-16 (OT) 28-24 31-42 45-28 6-10 27-20 CE FIRST-ROUND PLA 27-17 ICE DIVISIONAL PLA 21-22 52-14 20-3 23-10 26-23 24-27 (OT)	59,148 77,716 74,436 74,421 60,714 74,302 1,110,962 YOFF 74,248 YOFF 63,682 Head Co DISTRIB 74,900 60,292 75,186 56,448 75,181	59,148 75,606 69,358 71,578 58,867 70,980 <b>1,064,438</b> 69,757 63,381 <b>ach: Don Shula</b> 71,317 60,239 72,874 52,671 68,471
11/27 12/4 12/12 12/18 12/25 12/31 1/8/95 1995: 	at New York Jets	W L W L W CONFERENC W CONFERENC L W W W W U L L	13-16 (OT) 28-24 31-42 45-28 6-10 27-20 CE FIRST-ROUND PLA 27-17 ICE DIVISIONAL PLA 21-22 52-14 20-3 23-10 26-23 24-27 (OT) 30-33	59,148 77,716 74,436 74,4421 60,714 74,302 1,110,962 AYOFF 74,248 YOFF 63,682 Head Co DISTRIB 74,900 60,292 75,186 56,448 75,181 64,529	59,148 75,606 69,358 71,578 58,867 70,980 <b>1,064,438</b> 69,757 63,381 <b>ach: Don Shula</b> ACTUAL 71,317 60,239 72,874 52,671 68,471 55,628
11/27 12/4 12/12 12/18 12/25 12/31 1/8/95 1995: 	at New York Jets	W L W CONFERENCE W CONFERENCE W W W W W W L L L	13-16 (OT) 28-24 31-42 45-28 6-10 27-20  CE FIRST-ROUND PLA 27-17 ICE DIVISIONAL PLA 21-22  52-14 20-3 23-10 26-23 24-27 (OT) 30-33 16-17 23-6	59,148 77,716 74,436 74,4421 60,714 74,302 1,110,962 NYOFF 74,248 YOFF 63,682 Head Co DISTRIB 74,900 60,292 75,186 56,448 75,181 64,529 77,716 75,224	59,148 75,606 69,358 71,578 58,867 70,980 <b>1,064,438</b> 69,757 63,381 <b>ach: Don Shula</b> 71,317 60,239 72,874 52,671 68,471 55,628 67,228 71,060
11/27 12/4 12/12 12/18 12/25 12/31 1/8/95 1995: 	at New York Jets	W L W CONFERENCE W W W W W L L L W W W W W W W W W W W	13-16 (OT) 28-24 31-42 45-28 6-10 27-20  CE FIRST-ROUND PLA 27-17 ICE DIVISIONAL PLA 21-22  52-14 20-3 23-10 26-23 24-27 (OT) 30-33 16-17 23-6 24-14	59,148 77,716 74,436 74,436 74,421 60,714 74,302 1,110,962 AYOFF 74,248 YOFF 63,682 Head Co DISTRIB 74,900 60,292 75,186 56,448 75,181 64,529 77,716 75,224 63,199	59,148 75,606 69,358 71,578 58,867 70,980 <b>1,064,438</b> 69,757 63,381 <b>ach: Don Shula</b> 71,317 60,239 72,874 52,671 68,471 55,628 67,228 71,060 61,996
11/27 12/4 12/12 12/18 12/25 12/31 1/8/95 1995: 	at New York Jets	W L W CONFERENC W CONFERENC L W W W W U L L L W W U L	13-16 (OT) 28-24 31-42 45-28 6-10 27-20  CE FIRST-ROUND PLA 27-17 ICE DIVISIONAL PLA 21-22  52-14 20-3 23-10 26-23 24-27 (OT) 30-33 16-17 23-6 24-14 17-34	59,148 77,716 74,436 74,436 74,421 60,714 74,302 1,110,962 AYOFF 74,248 YOFF 63,682 Head Co DISTRIB 74,900 60,292 75,186 56,448 75,181 64,529 77,716 75,224 63,199 75,378	59,148 75,606 69,358 71,578 58,867 70,980 1,064,438 69,757 63,381 ach: Don Shula ACTUAL 71,317 60,239 72,874 52,671 68,471 55,628 67,228 71,060 61,996 70,399
11/27 12/4 12/12 12/18 12/25 12/31 1/8/95 1995: 9/3 9/10 9/18 10/1 10/8 10/15 10/22 10/29 11/5 11/12 11/20	at New York Jets	W L W CONFERENCE W CONFERENCE U W W W W W U L L W W U L L L	13-16 (OT) 28-24 31-42 45-28 6-10 27-20  CE FIRST-ROUND PLA 27-17 ICE DIVISIONAL PLA 21-22  52-14 20-3 23-10 26-23 24-27 (OT) 30-33 16-17 23-6 24-14 17-34 20-44	59,148 77,716 74,436 74,436 74,421 60,714 74,302 1,110,962 NYOFF 74,248 YOFF 63,682 Head Co DISTRIB 74,900 60,292 75,186 56,448 75,181 64,529 77,716 75,224 63,199 75,378 75,557	59,148 75,606 69,358 71,578 58,867 70,980 <b>1,064,438</b> 69,757 63,381 <b>ach: Don Shula</b> 71,317 60,239 72,874 52,671 68,471 55,628 67,228 71,060 61,996 70,399 73,080
11/27 12/4 12/12 12/18 12/25 12/31 1/8/95 1995: 9/3 9/10 9/18 10/1 10/8 10/15 10/22 10/29 11/5 11/12	at New York Jets	W L W CONFERENC W CONFERENC L W W W U L L L W W U L	13-16 (OT) 28-24 31-42 45-28 6-10 27-20  CE FIRST-ROUND PLA 27-17 ICE DIVISIONAL PLA 21-22  52-14 20-3 23-10 26-23 24-27 (OT) 30-33 16-17 23-6 24-14 17-34	59,148 77,716 74,436 74,436 74,421 60,714 74,302 1,110,962 AYOFF 74,248 YOFF 63,682 Head Co DISTRIB 74,900 60,292 75,186 56,448 75,181 64,529 77,716 75,224 63,199 75,378	59,148 75,606 69,358 71,578 58,867 70,980 1,064,438 69,757 63,381 ach: Don Shula ACTUAL 71,317 60,239 72,874 52,671 68,471 55,628 67,228 71,060 61,996 70,399

12/3	• ATLANTA	W	21-20	75,217	63,395
12/11	KANSAS CITY (MN)	W	13-6	75,311	70,321
12/17	at Buffalo	L	20-23	79,703	79,531
12/24	• at St. Louis	W	41-22	65,728	63,876
				1,129,674	1,062,500
	AMERICAN O	ONEEDE	NCE FIRST-ROUND PL		1,002,000
40/00					70.400
12/30	• at Buffalo (SA)	L	22-37	79,671	73,103
1996:	Won 8, Lost 8			Hood Coach	Jimmy Johnson
1770.	-			neau Coacii.	Jillilly Jollison
	Fourth - Eastern Division				
				DISTRIB	ACTUAL
9/1	NEW ENGLAND	W	24-10	74,855	71,542
9/8	at Arizona (SN)	W	38-10	57,988	55,444
9/15	NEW YORK JETS	W	36-27	75,103	68,137
9/23	at Indianapolis (MN)	Ľ	6-10	61,393	60,891
10/6	• SEATTLE	L	15-22	75,224	59,539
10/13	at Buffalo	W	21-7	79,803	79,642
10/20	at Philadelphia	L	28-35	66,890	66,240
10/27	• DALLAS	L	10-29	75,651	75,283
11/3	<ul><li>at New England</li></ul>	L	23-42	60,292	58,942
11/10	INDIANAPOLIS	W	37-13	75,387	66,623
11/17	at Houston	W	23-20	48,890	47,358
				,	
11/25	PITTSBURGH (MN)	L	17-24	75,507	73,489
12/1	at Oakland	L	7-17	61,436	60,591
12/8	<ul> <li>NEW YORK GIANTS</li> </ul>	L	7-17	75,234	63,889
12/16	<ul> <li>BUFFALO (MN)</li> </ul>	W	16-14	75,388	67,016
12/22	at New York Jets	W	31-28	77,716	47,271
,		• • •	0.20	1,115,257	1,022,297
				1,113,237	1,022,277
1997:	Won 9, Lost 7			Head Coach:	Jimmy Johnson
	Second - Eastern Division				•
					PAID
8/31	INDIANAPOLIS	W	16-10		70,813
9/7	TENNESSEE	W			
			16-13 (OT)		64,439
9/14	at Green Bay	L	18-23		60,075
9/21	<ul><li>at Tampa Bay (SN)</li></ul>	L	21-31		73,314
10/5	KANSAS CITY	W	17-14		71,794
10/12	<ul><li>at New York Jets</li></ul>	W	31-20		75,601
10/19	at Baltimore	W	24-13		64,354
10/27	CHICAGO (MN)	Ľ	33-36 (OT)		73,156
11/2	at Buffalo	L	6-9		78,011
11/9	<ul><li>NEW YORK JETS</li></ul>	W	24-17		73,089
11/17	<ul> <li>BUFFALO (MN)</li> </ul>	W	30-13		74,155
11/23	● at New England	L	24-27		59,002
11/30	at Oakland	W	34-16		50,569
12/7	DETROIT (SN)	W	33-30		72,266
12/14	• at Indianapolis	L	0-41		61,282
12/22	NEW ENGLAND (MN)	L	12-14		74,379
					1,095,669
			NCE FIRST-ROUND PL	AYOFF	
12/28	at New England	L	3-17		60,041
1998:	Won 10, Lost 6			Head Coach:	Jimmy Johnson
1770.	Second - Eastern Division			ricua coacii.	onning connison
	Second - Lastern Division				PAID
9/6	at Indiananolis	W	24-15		65,087
	at Indianapolis				
9/13	BUFFALO	W	13-7		73,097
9/20	PITTSBURGH	W	21-0		73,948
10/4	<ul><li>at N.Y. Jets</li></ul>	L	9-20		75,257
10/12	<ul><li>at Jacksonville (MN)</li></ul>	L	21-28		74,051
10/18	ST. LOUIS	W	14-0		65,418
10/25	NEW ENGLAND	W	12-9 (OT)		73,973
	at Buffalo				
11/1		L	24-30		79,011
11/8	INDIANAPOLIS	W	27-14		73,400
11/15	at Carolina	W	13-9		67,887
11/23	<ul><li>at New England (MN)</li></ul>	L	23-26		58,729
11/29	NEW ORLEANS	W	30-10		73,216
12/6	at Oakland	W	27-17		61,254
12/13	N.Y. JETS (SN)	L	16-21		74,369
14/13	■ IV.I. JLIJ (JIV)	L	10-21		74,309

12/21 12/27	DENVER (MN)     at Atlanta	W L	31-21 16-38	74,363 69,754 <b>1,132,814</b>
1 /2 /00		CONFEREN W	CE FIRST-ROUND PLAYOFF 24-17	72 400
1/2/99	BUFFALO (SA)      AMERICAN		NCE DIVISIONAL PLAYOFF	72,698
1/9/99	• at Denver (SA)	L	3-38	75,729
1999:	Won 9, Lost 7 Third - Eastern Division		Head (	Coach: Jimmy Johnson
	Tilliu - Lasterii Division			PAID
9/13	at Denver (MN)	W	38-21	75,623
9/19	• ARIZONA	W	19-16	73,618
10/4	BUFFALO (MN)	L	18-23	74,073
10/10	at Indianapolis	W	34-31	56,810
10/17	at New England	W	31-30	60,006
10/24	PHILADELPHIA	W	16-13	73,975
10/31	at Oakland	W	16-9	61,556
11/7	TENNESSEE (SN)	W	17-0	74,109
11/14	at Buffalo	L W	3-23	72,810
11/21 11/25	NEW ENGLAND      at Dallas (TH)	VV L	27-17 0-20	74,295 64,328
12/5	INDIANAPOLIS	L	34-37	74,096
12/12	at New York Jets	Ĺ	20-28	78,246
12/12	SAN DIEGO	W	12-9	73,765
12/17	NEW YORK JETS (MN)	L	31-38	74,230
	at Washington	Ĺ	10-21	78,106
1/2/00	• at washington	_	10-21	1,139,646
	AMERICAN	CONFEREN	CE FIRST-ROUND PLAYOFF	.,,
1/9/00	at Seattle	W	20-17	66,170
			NCE DIVISIONAL PLAYOFF	
1/15/00	• at Jacksonville (SA)	L	7-62	75,173
2000:	Won 11, Lost 5		Head C	oach: Dave Wannstedt
	First - Eastern Division			DAID
9/3	• SEATTLE	W	23-0	<b>PAID</b> 72,949
9/10				
	at Minnesota	I	7-13	64 112
	at Minnesota      BALTIMORE (SN)	L W	7-13 19-6	64,112 73 464
9/17 9/24	BALTIMORE (SN)	W W	7-13 19-6 10-3	73,464
9/17		W	19-6	
9/17 9/24	BALTIMORE (SN)     NEW ENGLAND     at Cincinnati     BUFFALO	W W	19-6 10-3	73,464 73,344
9/17 9/24 10/1	BALTIMORE (SN)      NEW ENGLAND     at Cincinnati	W W W	19-6 10-3 31-16	73,464 73,344 61,535
9/17 9/24 10/1 10/8 10/23 10/29	BALTIMORE (SN)     NEW ENGLAND     at Cincinnati     BUFFALO     at New York Jets (MN)     GREEN BAY	W W W L W	19-6 10-3 31-16 22-13 37-40 (OT) 28-20	73,464 73,344 61,535 73,901 78,389 73,740
9/17 9/24 10/1 10/8 10/23 10/29 11/5	BALTIMORE (SN)     NEW ENGLAND     at Cincinnati     BUFFALO     at New York Jets (MN)     GREEN BAY     at Detroit	W W W L W	19-6 10-3 31-16 22-13 37-40 (OT) 28-20 23-8	73,464 73,344 61,535 73,901 78,389 73,740 77,813
9/17 9/24 10/1 10/8 10/23 10/29 11/5 11/12	BALTIMORE (SN)     NEW ENGLAND     at Cincinnati     BUFFALO     at New York Jets (MN)     GREEN BAY     at Detroit     at San Diego	W W W W L W	19-6 10-3 31-16 22-13 37-40 (OT) 28-20 23-8 17-7	73,464 73,344 61,535 73,901 78,389 73,740 77,813 56,896
9/17 9/24 10/1 10/8 10/23 10/29 11/5 11/12	BALTIMORE (SN)     NEW ENGLAND     at Cincinnati     BUFFALO     at New York Jets (MN)     GREEN BAY     at Detroit     at San Diego     NEW YORK JETS	W W W W L W W	19-6 10-3 31-16 22-13 37-40 (OT) 28-20 23-8 17-7 3-20	73,464 73,344 61,535 73,901 78,389 73,740 77,813 56,896 74,320
9/17 9/24 10/1 10/8 10/23 10/29 11/5 11/12 11/19	BALTIMORE (SN)     NEW ENGLAND     at Cincinnati     BUFFALO     at New York Jets (MN)     GREEN BAY     at Detroit     at San Diego     NEW YORK JETS     at Indianapolis	W W W L W W L	19-6 10-3 31-16 22-13 37-40 (OT) 28-20 23-8 17-7 3-20 17-14	73,464 73,344 61,535 73,901 78,389 73,740 77,813 56,896 74,320 56,935
9/17 9/24 10/1 10/8 10/23 10/29 11/5 11/12 11/19 11/26 12/3	BALTIMORE (SN) NEW ENGLAND at Cincinnati BUFFALO at New York Jets (MN) GREEN BAY at Detroit at San Diego NEW YORK JETS at Indianapolis at Buffalo	W W W L W W W W	19-6 10-3 31-16 22-13 37-40 (OT) 28-20 23-8 17-7 3-20 17-14 33-6	73,464 73,344 61,535 73,901 78,389 73,740 77,813 56,896 74,320 56,935 73,002
9/17 9/24 10/1 10/8 10/23 10/29 11/5 11/12 11/19 11/26 12/3 12/10	BALTIMORE (SN) NEW ENGLAND at Cincinnati BUFFALO at New York Jets (MN) GREEN BAY at Detroit at San Diego NEW YORK JETS at Indianapolis at Baffalo TAMPA BAY	W W W L W W L	19-6 10-3 31-16 22-13 37-40 (OT) 28-20 23-8 17-7 3-20 17-14 33-6 13-16	73,464 73,344 61,535 73,901 78,389 73,740 77,813 56,896 74,320 56,935 73,002 74,307
9/17 9/24 10/1 10/8 10/23 10/29 11/5 11/12 11/19 11/26 12/3 12/10 12/17	BALTIMORE (SN) NEW ENGLAND at Cincinnati BUFFALO at New York Jets (MN) GREEN BAY at Detroit at San Diego NEW YORK JETS at Indianapolis at Buffalo TAMPA BAY INDIANAPOLIS	W W W L W W L W	19-6 10-3 31-16 22-13 37-40 (OT) 28-20 23-8 17-7 3-20 17-14 33-6 13-16 13-20	73,464 73,344 61,535 73,901 78,389 73,740 77,813 56,896 74,320 56,935 73,002 74,307 73,884
9/17 9/24 10/1 10/8 10/23 10/29 11/5 11/12 11/19 11/26 12/3 12/10	BALTIMORE (SN) NEW ENGLAND at Cincinnati BUFFALO at New York Jets (MN) GREEN BAY at Detroit at San Diego NEW YORK JETS at Indianapolis at Baffalo TAMPA BAY	W W W L W W L	19-6 10-3 31-16 22-13 37-40 (OT) 28-20 23-8 17-7 3-20 17-14 33-6 13-16	73,464 73,344 61,535 73,901 78,389 73,740 77,813 56,896 74,320 56,935 73,002 74,307 73,884 60,292
9/17 9/24 10/1 10/8 10/23 10/29 11/5 11/12 11/19 11/26 12/3 12/10 12/17	BALTIMORE (SN) NEW ENGLAND at Cincinnati BUFFALO at New York Jets (MN) GREEN BAY at Detroit at San Diego NEW YORK JETS at Indianapolis at Buffalo TAMPA BAY INDIANAPOLIS at New England	W W W L W W L W W	19-6 10-3 31-16 22-13 37-40 (OT) 28-20 23-8 17-7 3-20 17-14 33-6 13-16 13-20	73,464 73,344 61,535 73,901 78,389 73,740 77,813 56,896 74,320 56,935 73,002 74,307 73,884
9/17 9/24 10/1 10/8 10/23 10/29 11/5 11/12 11/19 11/26 12/3 12/10 12/17	BALTIMORE (SN) NEW ENGLAND at Cincinnati BUFFALO at New York Jets (MN) GREEN BAY at Detroit at San Diego NEW YORK JETS at Indianapolis at Buffalo TAMPA BAY INDIANAPOLIS at New England	W W W L W W L W W	19-6 10-3 31-16 22-13 37-40 (OT) 28-20 23-8 17-7 3-20 17-14 33-6 13-16 13-20 27-24	73,464 73,344 61,535 73,901 78,389 73,740 77,813 56,896 74,320 56,935 73,002 74,307 73,884 60,292
9/17 9/24 10/1 10/8 10/23 10/29 11/5 11/12 11/19 11/26 12/3 12/10 12/17 12/24	BALTIMORE (SN)     NEW ENGLAND     at Cincinnati     BUFFALO     at New York Jets (MN)     GREEN BAY     at Detroit     at San Diego     NEW YORK JETS     at Indianapolis     at Buffalo     TAMPA BAY     INDIANAPOLIS     at New England      AMERICAN INDIANAPOLIS (SA)  AMERICAN AMERICAN	W W W L W W L W W CONFEREN W I CONFEREN	19-6 10-3 31-16 22-13 37-40 (OT) 28-20 23-8 17-7 3-20 17-14 33-6 13-16 13-20 27-24 CE FIRST-ROUND PLAYOFF 23-17 (OT)	73,464 73,344 61,535 73,901 78,389 73,740 77,813 56,896 74,320 56,935 73,002 74,307 73,884 60,292 1,118,883
9/17 9/24 10/1 10/8 10/23 10/29 11/5 11/12 11/19 11/26 12/3 12/10 12/17 12/24	BALTIMORE (SN) NEW ENGLAND at Cincinnati BUFFALO at New York Jets (MN) GREEN BAY at Detroit at San Diego NEW YORK JETS at Indianapolis at Buffalo TAMPA BAY INDIANAPOLIS at New England  AMERICAN INDIANAPOLIS (SA) AMERICAN at Oakland (SA)	W W W L W W L W W CONFEREN W I CONFEREN	19-6 10-3 31-16 22-13 37-40 (OT) 28-20 23-8 17-7 3-20 17-14 33-6 13-16 13-20 27-24 CE FIRST-ROUND PLAYOFF 23-17 (OT) NCE DIVISIONAL PLAYOFF 0-27	73,464 73,344 61,535 73,901 78,389 73,740 77,813 56,896 74,320 56,935 73,002 74,307 73,884 60,292 1,118,883 73,193
9/17 9/24 10/1 10/8 10/23 10/29 11/5 11/12 11/19 11/26 12/3 12/10 12/17 12/24	BALTIMORE (SN)     NEW ENGLAND     at Cincinnati     BUFFALO     at New York Jets (MN)     GREEN BAY     at Detroit     at San Diego     NEW YORK JETS     at Indianapolis     at Buffalo     TAMPA BAY     INDIANAPOLIS     at New England      AMERICAN INDIANAPOLIS (SA)  AMERICAN AMERICAN	W W W L W W L W W CONFEREN W I CONFEREN	19-6 10-3 31-16 22-13 37-40 (OT) 28-20 23-8 17-7 3-20 17-14 33-6 13-16 13-20 27-24 CE FIRST-ROUND PLAYOFF 23-17 (OT) NCE DIVISIONAL PLAYOFF 0-27	73,464 73,344 61,535 73,901 78,389 73,740 77,813 56,896 74,320 56,935 73,002 74,307 73,884 60,292 1,118,883 73,193 61,998
9/17 9/24 10/1 10/8 10/23 10/29 11/5 11/12 11/19 11/26 12/3 12/10 12/17 12/24 12/30 1/6/01 2001:	BALTIMORE (SN) NEW ENGLAND at Cincinnati BUFFALO at New York Jets (MN) GREEN BAY at Detroit at San Diego NEW YORK JETS at Indianapolis TAMPA BAY INDIANAPOLIS at New England AMERICAN INDIANAPOLIS (SA) AMERICAN AMERICAN at Oakland (SA) Won 11, Lost 5 Second - Eastern Division	W W W L W W L W L W CONFEREN W I CONFEREN	19-6 10-3 31-16 22-13 37-40 (OT) 28-20 23-8 17-7 3-20 17-14 33-6 13-16 13-20 27-24 CE FIRST-ROUND PLAYOFF 23-17 (OT) NCE DIVISIONAL PLAYOFF 0-27	73,464 73,344 61,535 73,901 78,389 73,740 77,813 56,896 74,320 56,935 73,002 74,307 73,884 60,292 1,118,883 73,193 61,998 Goach: Dave Wannstedt
9/17 9/24 10/1 10/8 10/23 10/29 11/5 11/12 11/19 11/26 12/3 12/10 12/17 12/24 12/30 1/6/01 2001:	BALTIMORE (SN) NEW ENGLAND at Cincinnati BUFFALO at New York Jets (MN) GREEN BAY at Detroit at San Diego NEW YORK JETS at Indianapolis at Buffalo TAMPA BAY INDIANAPOLIS at New England  AMERICAN INDIANAPOLIS (SA) AMERICAN at Oakland (SA) Won 11, Lost 5 Second - Eastern Division  at Tennessee (SN)	W W W L W W L W W CONFEREN W I CONFEREN L	19-6 10-3 31-16 22-13 37-40 (OT) 28-20 23-8 17-7 3-20 17-14 33-6 13-16 13-20 27-24 CE FIRST-ROUND PLAYOFF 23-17 (OT) NCE DIVISIONAL PLAYOFF 0-27  Head C	73,464 73,344 61,535 73,901 78,389 73,740 77,813 56,896 74,320 56,935 73,002 74,307 73,884 60,292 1,118,883 73,193 61,998 Eoach: Dave Wannstedt PAID 68,798
9/17 9/24 10/1 10/8 10/23 10/29 11/5 11/12 11/19 11/26 12/3 12/10 12/17 12/24 12/30 1/6/01 2001:	BALTIMORE (SN) NEW ENGLAND at Cincinnati	W W W L W W L W W CONFEREN W I CONFEREN L W W W	19-6 10-3 31-16 22-13 37-40 (OT) 28-20 23-8 17-7 3-20 17-14 33-6 13-16 13-20 27-24  CE FIRST-ROUND PLAYOFF 23-17 (OT) NCE DIVISIONAL PLAYOFF 0-27  Head C	73,464 73,344 61,535 73,901 78,389 73,740 77,813 56,896 74,320 56,935 73,002 74,307 73,884 60,292 1,118,883 73,193 61,998 Goach: Dave Wannstedt PAID 68,798 73,404
9/17 9/24 10/1 10/8 10/23 10/29 11/5 11/12 11/19 11/26 12/3 12/10 12/17 12/24 12/30 1/6/01 2001:	BALTIMORE (SN) NEW ENGLAND at Cincinnati BUFFALO at New York Jets (MN) GREEN BAY at Detroit AT San Diego NEW YORK JETS at Indianapolis at Buffalo TAMPA BAY INDIANAPOLIS at New England AMERICAN NEW YORK AMERICAN AMERICAN AMERICAN TAMPA BAY INDIANAPOLIS (SA) AMERICAN AMERICAN AT Oakland (SA) Won 11, Lost 5 Second - Eastern Division  at Tennessee (SN) OAKLAND at St. Louis	W W W U W W U U W W CONFEREN W I CONFEREN U W U U U U U U U U U U U U U U U U U	19-6 10-3 31-16 22-13 37-40 (OT) 28-20 23-8 17-7 3-20 17-14 33-6 13-16 13-20 27-24  CE FIRST-ROUND PLAYOFF 23-17 (OT) NCE DIVISIONAL PLAYOFF 0-27  Head C	73,464 73,344 61,535 73,901 78,389 73,740 77,813 56,896 74,320 56,935 73,002 74,307 73,884 60,292 1,118,883 73,193 61,998 6oach: Dave Wannstedt PAID 68,798 73,404 66,046
9/17 9/24 10/1 10/8 10/23 10/29 11/5 11/12 11/19 11/26 12/3 12/10 12/17 12/24 12/30 1/6/01 2001:	BALTIMORE (SN) NEW ENGLAND at Cincinnati BUFFALO at New York Jets (MN) GREEN BAY at Detroit at San Diego NEW YORK JETS at Indianapolis at Buffalo TAMPA BAY INDIANAPOLIS at New England AMERICAN INDIANAPOLIS (SA) AMERICAN ACTION AMERICAN ACTION AMERICAN AT Oakland (SA) Won 11, Lost 5 Second - Eastern Division  at Tennessee (SN) OAKLAND at St. Louis NEW ENGLAND	W W W U U W U U W CONFEREN W I CONFEREN U W W U U W W U U W W U U W W W U U W W W U W	19-6 10-3 31-16 22-13 37-40 (OT) 28-20 23-8 17-7 3-20 17-14 33-6 13-16 13-20 27-24  CE FIRST-ROUND PLAYOFF 23-17 (OT) NCE DIVISIONAL PLAYOFF 0-27  Head C	73,464 73,344 61,535 73,901 78,389 73,740 77,813 56,896 74,320 56,935 73,002 74,307 73,884 60,292 1,118,883 73,193 61,998 60,6046 66,046 73,024
9/17 9/24 10/1 10/8 10/23 10/29 11/5 11/12 11/19 11/26 12/3 12/10 12/17 12/24 12/30 1/6/01 2001: 9/9 9/23 9/30 10/7 10/14	BALTIMORE (SN) NEW ENGLAND at Cincinnati BUFFALO at New York Jets (MN) GREEN BAY at Detroit at San Diego NEW YORK JETS at Indianapolis at Buffalo TAMPA BAY INDIANAPOLIS at New England  AMERICAN NDIANAPOLIS (SA) Won 11, Lost 5 Second - Eastern Division  at St. Louis ANEW ENGLAND at New ENGLAND	W W W U W W U U W W CONFEREN W I CONFEREN U U U U U U U U U U U U U U U U U U U	19-6 10-3 31-16 22-13 37-40 (OT) 28-20 23-8 17-7 3-20 17-14 33-6 13-16 13-20 27-24  CE FIRST-ROUND PLAYOFF 23-17 (OT) NCE DIVISIONAL PLAYOFF 0-27  Head C  31-23 18-15 10-42 30-10 17-21	73,464 73,344 61,535 73,901 78,389 73,740 77,813 56,896 74,320 56,935 73,002 74,307 73,884 60,292 1,118,883 73,193 61,998 60,695 68,798 73,404 66,046 73,024 78,823
9/17 9/24 10/1 10/8 10/23 10/29 11/5 11/12 11/19 11/26 12/3 12/10 12/17 12/24 12/30 1/6/01 2001: 9/9 9/23 9/30 10/7 10/14 10/28	BALTIMORE (SN) NEW ENGLAND at Cincinnati BUFFALO at New York Jets (MN) GREEN BAY at Detroit at San Diego NEW YORK JETS at Indianapolis at Buffalo TAMPA BAY INDIANAPOLIS at New England  AMERICAN INDIANAPOLIS (SA) AMERICAN at Oakland (SA) Won 11, Lost 5 Second - Eastern Division  at Tennessee (SN) OAKLAND at St. Louis NEW ENGLAND at New York Jets at Seattle	W W W W L W W L W W CONFEREN W I CONFEREN L W W L W W L W W L W W L W W L W W L W W L	19-6 10-3 31-16 22-13 37-40 (OT) 28-20 23-8 17-7 3-20 17-14 33-6 13-16 13-20 27-24  CE FIRST-ROUND PLAYOFF 23-17 (OT) NCE DIVISIONAL PLAYOFF 0-27  Head C  31-23 18-15 10-42 30-10 17-21 24-20	73,464 73,344 61,535 73,901 78,389 73,740 77,813 56,896 74,320 56,935 73,002 74,307 73,884 60,292 1,118,883 73,193 61,998 6oach: Dave Wannstedt PAID 68,798 73,404 66,046 73,024 78,823 78,823 59,108
9/17 9/24 10/1 10/8 10/23 10/29 11/5 11/12 11/19 11/26 12/3 12/10 12/17 12/24 12/30 1/6/01 2001: 	BALTIMORE (SN) NEW ENGLAND at Cincinnati BUFFALO at New York Jets (MN) GREEN BAY at Detroit AT San Diego NEW YORK JETS at Indianapolis at Buffalo TAMPA BAY INDIANAPOLIS at New England AMERICAN NEW TORK AMERICAN AMERICAN AMERICAN TAMPA BAY INDIANAPOLIS (SA) AMERICAN AMERICAN AT Oakland (SA)  Won 11, Lost 5 Second - Eastern Division  at Tennessee (SN) AT Ensessee (SN) ANDIANAPOLIS AT TENNESSEE AMERICAN AMER	W W W W L W W L L W W CONFEREN W CONFEREN L W L W L W W L W W L W W W W W W W W	19-6 10-3 31-16 22-13 37-40 (OT) 28-20 23-8 17-7 3-20 17-14 33-6 13-16 13-20 27-24  CE FIRST-ROUND PLAYOFF 23-17 (OT) NCE DIVISIONAL PLAYOFF 0-27  Head C  31-23 18-15 10-42 30-10 17-21 24-20 23-6	73,464 73,344 61,535 73,901 78,389 73,740 77,813 56,896 74,320 56,935 73,002 74,307 73,884 60,292 1,118,883 73,193 61,998 60ach: Dave Wannstedt PAID 68,798 73,404 66,046 73,024 78,823 59,108 72,597
9/17 9/24 10/1 10/8 10/23 10/29 11/5 11/12 11/19 11/26 12/3 12/10 12/17 12/24 12/30 1/6/01 2001: 9/9 9/23 9/30 10/7 10/14 10/28	BALTIMORE (SN) NEW ENGLAND at Cincinnati BUFFALO at New York Jets (MN) GREEN BAY at Detroit at San Diego NEW YORK JETS at Indianapolis at Buffalo TAMPA BAY INDIANAPOLIS at New England  AMERICAN INDIANAPOLIS (SA) AMERICAN at Oakland (SA) Won 11, Lost 5 Second - Eastern Division  at Tennessee (SN) OAKLAND at St. Louis NEW ENGLAND at New York Jets at Seattle	W W W W L W W L W W CONFEREN W I CONFEREN L W W L W W L W W L W W L W W L W W L W W L	19-6 10-3 31-16 22-13 37-40 (OT) 28-20 23-8 17-7 3-20 17-14 33-6 13-16 13-20 27-24  CE FIRST-ROUND PLAYOFF 23-17 (OT) NCE DIVISIONAL PLAYOFF 0-27  Head C  31-23 18-15 10-42 30-10 17-21 24-20	73,464 73,344 61,535 73,901 78,389 73,740 77,813 56,896 74,320 56,935 73,002 74,307 73,884 60,292 1,118,883 73,193 61,998 6oach: Dave Wannstedt PAID 68,798 73,404 66,046 73,024 78,823 78,823 59,108

11/25	at Buffalo	W	34-27	73,063
		W	21-10	
	DENVER			73,938
12/10	INDIANAPOLIS (MN)	W	41-6	73,858
12/16	at San Francisco	L	0-21	68,223
	at New England (SA)	L	13-20	60,292
12/30	• ATLANTA	W	21-14	73,619
1/6/02	BUFFALO	W	34-7	73,428
170702	BOTTALO	**	34-7	
				1,118,883
	AMERICAN CC	NFEREN	ICE FIRST-ROUND PLAYOFF	
1/13/02	BALTIMORE	L	3-20	72,251
1/13/02	DALTINOKL	L	3-20	72,231
2002:	Won 9, Lost 7		Hoad C	oach: Dave Wannstedt
2002.			i lead C	oacii. Dave waiiiisteut
	Third - Eastern Division			
				PAID
9/8	DETROIT	W	49-21	72,216
		W		
			21-13	56,650
9/22	NEW YORK JETS	W	30-3	73,426
9/29	at Kansas City	L	30-48	78,178
	NEW ENGLAND	W	26-13	73,369
10/13	at Denver (SN)	W	24-22	75,941
10/20	BUFFALO	L	10-23	73,180
	at Green Bay (MN)	L	10-24	63,284
11/10	at New York Jets (SN)	L	10-13	78,920
	BALTIMORE	W	26-7	73,013
	SAN DIEGO	W	30-3	73,138
12/1	at Buffalo	L	21-38	73,287
	CHICAGO (MN)	W		
			27-9	73,609
12/15	OAKLAND	W	23-17	73,572
12/21	at Minnesota (SA)	L	17-20	64,285
12/29	at New England	L	24-27 (OT)	68,436
				1,144,504
2003:	Won 10, Lost 6		Head Co	oach: Dave Wannstedt
	Second - Eastern Division			
				PAID
0/7	LIGUISTON		00.04	
9/7	HOUSTON	L	20-21	73,010
9/14	at New York Jets	W	21-10	77,461
	BUFFALO (SN)	W	17-7	73,458
10/5	at New York Giants	W	23-10	78,863
	<ul> <li>a. facilitation of the</li> </ul>	W	24-10	// 427
10/12				66 43/
	at Jacksonville			66,437
10/19	NEW ENGLAND	L	13-19 (OT)	73,650
	NEW ENGLAND			73,650
10/19 10/27	NEW ENGLAND at San Diego (at Tempe) (MN)	L W	13-19 (OT) 26-10	73,650 73,014
10/19 10/27 11/2	NEW ENGLAND  at San Diego (at Tempe) (MN) INDIANAPOLIS	L W L	13-19 (OT) 26-10 17-23	73,650 73,014 73,258
10/19 10/27 11/2	NEW ENGLAND at San Diego (at Tempe) (MN)	L W	13-19 (OT) 26-10	73,650 73,014
10/19 10/27 11/2 11/9	NEW ENGLAND	L W L L	13-19 (OT) 26-10 17-23 7-31	73,650 73,014 73,258 68,809
10/19 10/27 11/2 11/9 11/16	NEW ENGLAND	L W L L	13-19 (OT) 26-10 17-23 7-31 9-6 (OT)	73,650 73,014 73,258 68,809 73,333
10/19 10/27 11/2 11/9 11/16 11/23	NEW ENGLAND	L W L L W	13-19 (OT) 26-10 17-23 7-31 9-6 (OT) 24-23	73,650 73,014 73,258 68,809 73,333 73,578
10/19 10/27 11/2 11/9 11/16 11/23	NEW ENGLAND	L W L L	13-19 (OT) 26-10 17-23 7-31 9-6 (OT)	73,650 73,014 73,258 68,809 73,333
10/19 10/27 11/2 11/9 11/16 11/23 11/27	NEW ENGLAND	L W L L W W	13-19 (OT) 26-10 17-23 7-31 9-6 (OT) 24-23 40-21	73,650 73,014 73,258 68,809 73,333 73,578 64,110
10/19 10/27 11/2 11/9 11/16 11/23 11/27 12/7	NEW ENGLAND	L W L W W W	13-19 (OT) 26-10 17-23 7-31 9-6 (OT) 24-23 40-21 0-12	73,650 73,014 73,258 68,809 73,333 73,578 64,110 68,436
10/19 10/27 11/2 11/9 11/16 11/23 11/27 12/7 12/15	NEW ENGLAND	L W L L W W	13-19 (OT) 26-10 17-23 7-31 9-6 (OT) 24-23 40-21 0-12 27-34	73,650 73,014 73,258 68,809 73,333 73,578 64,110 68,436 73,780
10/19 10/27 11/2 11/9 11/16 11/23 11/27 12/7 12/15	NEW ENGLAND	L W L W W W	13-19 (OT) 26-10 17-23 7-31 9-6 (OT) 24-23 40-21 0-12	73,650 73,014 73,258 68,809 73,333 73,578 64,110 68,436 73,780
10/19 10/27 11/2 11/9 11/16 11/23 11/27 12/7 12/15 12/21	NEW ENGLAND	L W L W W W L L	13-19 (OT) 26-10 17-23 7-31 9-6 (OT) 24-23 40-21 0-12 27-34 20-3	73,650 73,014 73,258 68,809 73,333 73,578 64,110 68,436 73,780 73,319
10/19 10/27 11/2 11/9 11/16 11/23 11/27 12/7 12/15 12/21	NEW ENGLAND	L W L W W W L L	13-19 (OT) 26-10 17-23 7-31 9-6 (OT) 24-23 40-21 0-12 27-34	73,650 73,014 73,258 68,809 73,333 73,578 64,110 68,436 73,780 73,319 73,720
10/19 10/27 11/2 11/9 11/16 11/23 11/27 12/7 12/15 12/21	NEW ENGLAND	L W L W W W L L	13-19 (OT) 26-10 17-23 7-31 9-6 (OT) 24-23 40-21 0-12 27-34 20-3	73,650 73,014 73,258 68,809 73,333 73,578 64,110 68,436 73,780 73,319
10/19 10/27 11/2 11/9 11/16 11/23 11/27 12/7 12/7 12/15 12/21 12/28	NEW ENGLAND	L W L W W W L L	13-19 (OT) 26-10 17-23 7-31 9-6 (OT) 24-23 40-21 0-12 27-34 20-3 23-21	73,650 73,014 73,258 68,809 73,333 73,578 64,110 68,436 73,780 73,319 73,720 <b>1,158,236</b>
10/19 10/27 11/2 11/9 11/16 11/23 11/27 12/7 12/15 12/21	NEW ENGLAND	L W L W W W L L	13-19 (OT) 26-10 17-23 7-31 9-6 (OT) 24-23 40-21 0-12 27-34 20-3	73,650 73,014 73,258 68,809 73,333 73,578 64,110 68,436 73,780 73,319 73,720 <b>1,158,236</b>
10/19 10/27 11/2 11/9 11/16 11/23 11/27 12/7 12/7 12/15 12/21 12/28	NEW ENGLAND	L W L W W W L L	13-19 (OT) 26-10 17-23 7-31 9-6 (OT) 24-23 40-21 0-12 27-34 20-3 23-21  Head Coaches: Dave V	73,650 73,014 73,258 68,809 73,333 73,578 64,110 68,436 73,780 73,319 73,720 <b>1,158,236</b>
10/19 10/27 11/2 11/9 11/16 11/23 11/27 12/7 12/7 12/15 12/21 12/28	NEW ENGLAND	L W L W W W L L	13-19 (OT) 26-10 17-23 7-31 9-6 (OT) 24-23 40-21 0-12 27-34 20-3 23-21  Head Coaches: Dave V	73,650 73,014 73,258 68,809 73,333 73,578 64,110 68,436 73,780 73,319 73,720 1,158,236  Vannstedt (Games 1-9) n Bates (Games 10-16)
10/19 10/27 11/2 11/9 11/16 11/23 11/27 12/7 12/15 12/21 12/28 2004:	NEW ENGLAND	L W L W W W L L W	13-19 (OT) 26-10 17-23 7-31 9-6 (OT) 24-23 40-21 0-12 27-34 20-3 23-21  Head Coaches: Dave V	73,650 73,014 73,253 68,809 73,333 73,578 64,110 68,436 73,780 73,319 73,720 1,158,236  Vannstedt (Games 1-9) n Bates (Games 10-16) PAID
10/19 10/27 11/2 11/9 11/16 11/23 11/27 12/7 12/15 12/21 12/28 2004:	NEW ENGLAND	L W L W W W L L W	13-19 (OT) 26-10 17-23 7-31 9-6 (OT) 24-23 40-21 0-12 27-34 20-3 23-21  Head Coaches: Dave V Jir	73,650 73,014 73,258 68,809 73,333 73,578 64,110 68,436 73,780 73,319 73,720 1,158,236  Vannstedt (Games 1-9) n Bates (Games 10-16) PAID 69,987
10/19 10/27 11/2 11/9 11/16 11/23 11/27 12/7 12/15 12/21 12/28 2004:	NEW ENGLAND	L W L W W W L L W	13-19 (OT) 26-10 17-23 7-31 9-6 (OT) 24-23 40-21 0-12 27-34 20-3 23-21  Head Coaches: Dave V	73,650 73,014 73,258 68,809 73,333 73,578 64,110 68,436 73,780 73,319 73,720 1,158,236  Vannstedt (Games 1-9) n Bates (Games 10-16) PAID 69,987
10/19 10/27 11/2 11/9 11/16 11/23 11/27 12/7 12/15 12/21 12/28 2004:	NEW ENGLAND	L W L W W W L L W	13-19 (OT) 26-10 17-23 7-31 9-6 (OT) 24-23 40-21 0-12 27-34 20-3 23-21  Head Coaches: Dave V Jin 7-17 13-16	73,650 73,014 73,258 68,809 73,333 73,578 64,110 68,436 73,780 73,319 73,720 1,158,236  Vannstedt (Games 1-9) n Bates (Games 10-16) PAID 69,987 65,705
10/19 10/27 11/2 11/9 11/16 11/23 11/27 12/7 12/15 12/21 12/28 2004:	NEW ENGLAND	L W L W W W L L W W	13-19 (OT) 26-10 17-23 7-31 9-6 (OT) 24-23 40-21 0-12 27-34 20-3 23-21  Head Coaches: Dave V Jin 7-17 13-16 3-13	73,650 73,014 73,258 68,809 73,333 73,578 64,110 68,436 73,780 73,319 73,720 1,158,236  Vannstedt (Games 1-9) n Bates (Games 10-16) PAID 69,987 65,705 72,225
10/19 10/27 11/2 11/9 11/16 11/23 11/27 12/7 12/7 12/15 12/21 12/28 2004: 	NEW ENGLAND	L W L W W W L L W W	13-19 (OT) 26-10 17-23 7-31 9-6 (OT) 24-23 40-21 0-12 27-34 20-3 23-21  Head Coaches: Dave V Jin 7-17 13-16 3-13 9-17	73,650 73,014 73,254 68,809 73,333 73,578 64,110 68,436 73,780 73,319 73,720 1,158,236 Vannstedt (Games 1-9) m Bates (Games 10-16) PAID 69,987 65,705 72,225 73,157
10/19 10/27 11/2 11/9 11/16 11/23 11/27 12/7 12/15 12/21 12/28 2004:	NEW ENGLAND	L W L W W W L L W W	13-19 (OT) 26-10 17-23 7-31 9-6 (OT) 24-23 40-21 0-12 27-34 20-3 23-21  Head Coaches: Dave V Jin 7-17 13-16 3-13 9-17	73,650 73,014 73,254 68,809 73,333 73,578 64,110 68,436 73,780 73,319 73,720 1,158,236 Vannstedt (Games 1-9) m Bates (Games 10-16) PAID 69,987 65,705 72,225 73,157
10/19 10/27 11/2 11/9 11/16 11/23 11/27 12/7 12/15 12/21 12/28 2004: 	NEW ENGLAND	L W L W W W L L W W	13-19 (OT) 26-10 17-23 7-31 9-6 (OT) 24-23 40-21 0-12 27-34 20-3 23-21  Head Coaches: Dave V Jin 7-17 13-16 3-13 9-17 10-24	73,650 73,014 73,258 68,809 73,333 73,578 64,110 68,436 73,780 73,319 73,720 1,158,236 Vannstedt (Games 19-1) Bates (Games 10-16) PAID 69,987 65,705 72,225 73,157 68,756
10/19 10/27 11/2 11/9 11/16 11/23 11/27 12/7 12/15 12/21 12/28 2004: 	NEW ENGLAND	L W L W W W L L W W	13-19 (OT) 26-10 17-23 7-31 9-6 (OT) 24-23 40-21 0-12 27-34 20-3 23-21  Head Coaches: Dave V Jin 7-17 13-16 3-13 9-17 10-24 13-20	73,650 73,014 73,258 68,809 73,333 73,578 64,110 68,436 73,780 73,319 73,720 1,158,236  Vannstedt (Games 1-9) n Bates (Games 10-16) PAID 69,987 65,705 72,225 73,157 68,756 72,714
10/19 10/27 11/2 11/9 11/16 11/23 11/27 12/7 12/15 12/21 12/28 2004: 	NEW ENGLAND	L W L W W W L L W W	13-19 (OT) 26-10 17-23 7-31 9-6 (OT) 24-23 40-21 0-12 27-34 20-3 23-21  Head Coaches: Dave V Jin 7-17 13-16 3-13 9-17 10-24	73,650 73,014 73,258 68,809 73,333 73,578 64,110 68,436 73,780 73,319 73,720 1,158,236 Vannstedt (Games 19-1) Bates (Games 10-16) PAID 69,987 65,705 72,225 73,157 68,756
10/19 10/27 11/2 11/9 11/16 11/23 11/27 12/7 12/7 12/15 12/21 12/28 2004: 9/11 9/19 9/26 10/3 10/10 10/17 10/24	NEW ENGLAND	L W L W W W L L W W	13-19 (OT) 26-10 17-23 7-31 9-6 (OT) 24-23 40-21 0-12 27-34 20-3 23-21  Head Coaches: Dave V Jin  7-17 13-16 3-13 9-17 10-24 13-20 31-14	73,650 73,014 73,258 68,809 73,333 73,578 64,110 68,436 73,780 73,319 73,720 1,158,236  Vannstedt (Games 1-9) n Bates (Games 10-16) 69,987 65,705 72,225 73,157 68,756 72,714 72,945
10/19 10/27 11/2 11/9 11/16 11/23 11/27 12/7 12/15 12/21 12/28 2004: 	NEW ENGLAND	L W L W W L L W W	13-19 (OT) 26-10 17-23 7-31 9-6 (OT) 24-23 40-21 0-12 27-34 20-3 23-21  Head Coaches: Dave V Jin 7-17 13-16 3-13 9-17 10-24 13-20 31-14 14-41	73,650 73,014 73,258 68,809 73,333 73,578 64,110 68,436 73,780 73,319 73,720 1,158,236  Vannstedt (Games 1-9) n Bates (Games 10-16) PAID 69,987 65,705 72,225 73,157 68,756 72,714 72,945 78,216
10/19 10/27 11/2 11/9 11/16 11/23 11/27 12/7 12/15 12/21 12/28 2004: 	NEW ENGLAND	L W L W W W W W	13-19 (OT) 26-10 17-23 7-31 9-6 (OT) 24-23 40-21 0-12 27-34 20-3 23-21  Head Coaches: Dave V Jin  7-17 13-16 3-13 9-17 10-24 13-20 31-14 14-41 23-24	73,650 73,014 73,258 68,809 73,333 73,578 64,110 68,436 73,780 73,319 73,720 1,158,236 Vannstedt (Games 19) n Bates (Games 10-16) PAID 69,987 65,705 72,225 73,157 68,756 72,714 72,945 78,216 72,612
10/19 10/27 11/2 11/9 11/16 11/23 11/27 12/7 12/15 12/21 12/28 2004: 	NEW ENGLAND	L W L W W L L W W	13-19 (OT) 26-10 17-23 7-31 9-6 (OT) 24-23 40-21 0-12 27-34 20-3 23-21  Head Coaches: Dave V Jin 7-17 13-16 3-13 9-17 10-24 13-20 31-14 14-41	73,650 73,014 73,258 68,809 73,333 73,578 64,110 68,436 73,780 73,319 73,720 1,158,236  Vannstedt (Games 1-9) n Bates (Games 10-16) PAID 69,987 65,705 72,225 73,157 68,756 72,714 72,945 78,216
10/19 10/27 11/2 11/9 11/16 11/23 11/27 12/7 12/15 12/21 12/28 2004: 2004: 9/11 9/19 9/26 10/3 10/10 10/17 10/24 11/1 11/7	NEW ENGLAND	L W W W W W W W L L L L L L L L L L L L	13-19 (OT) 26-10 17-23 7-31 9-6 (OT) 24-23 40-21 0-12 27-34 20-3 23-21  Head Coaches: Dave V Jin  7-17 13-16 3-13 9-17 10-24 13-20 31-14 14-41 23-24 17-24	73,650 73,014 73,258 68,809 73,333 73,578 64,110 68,436 73,780 73,319 73,720 1,158,236 Vannstedt (Games 1-9) n Bates (Games 10-16) PAID 69,987 65,705 72,225 73,157 68,756 72,714 72,945 78,216 72,612 66,644
10/19 10/27 11/2 11/9 11/16 11/23 11/27 12/7 12/15 12/21 12/28 2004: 9/11 9/19 9/26 10/3 10/10 10/17 10/24 11/1 11/7	NEW ENGLAND	L W U U U U U U U U U U U U U U U U U U	13-19 (OT) 26-10 17-23 7-31 9-6 (OT) 24-23 40-21 0-12 27-34 20-3 23-21  Head Coaches: Dave V Jin  7-17 13-16 3-13 9-17 10-24 13-20 31-14 14-41 23-24 17-24 24-17	73,650 73,014 73,258 68,809 73,333 73,578 64,110 68,436 73,780 73,319 73,720 1,158,236  Vannstedt (Games 1-9) n Bates (Games 10-16) PAID 69,987 65,705 72,225 73,157 68,756 72,714 72,945 78,216 72,612 66,644 66,156
10/19 10/27 11/2 11/9 11/16 11/23 11/27 12/7 12/7 12/15 12/21 12/28 2004: 	NEW ENGLAND		13-19 (OT) 26-10 17-23 7-31 9-6 (OT) 24-23 40-21 0-12 27-34 20-3 23-21  Head Coaches: Dave V Jin  7-17 13-16 3-13 9-17 10-24 13-20 31-14 14-41 23-24 17-24 24-17 32-42	73,650 73,014 73,258 68,809 73,333 73,578 64,110 68,436 73,780 73,319 73,720 1,158,236  Vannstedt (Games 1-9) n Bates (Games 10-16) 69,987 65,705 72,225 73,157 68,756 72,714 72,945 78,216 72,612 66,644 66,156 73,084
10/19 10/27 11/2 11/9 11/16 11/23 11/27 12/7 12/7 12/15 12/21 12/28 2004: 	NEW ENGLAND	L W U U U U U U U U U U U U U U U U U U	13-19 (OT) 26-10 17-23 7-31 9-6 (OT) 24-23 40-21 0-12 27-34 20-3 23-21  Head Coaches: Dave V Jin  7-17 13-16 3-13 9-17 10-24 13-20 31-14 14-41 23-24 17-24 24-17	73,650 73,014 73,258 68,809 73,333 73,578 64,110 68,436 73,780 73,319 73,720 1,158,236  Vannstedt (Games 1-9) n Bates (Games 10-16) PAID 69,987 65,705 72,225 73,157 68,756 72,714 72,945 78,216 72,612 66,644 66,156
10/19 10/27 11/2 11/9 11/16 11/23 11/27 12/15 12/21 12/28 2004: 	NEW ENGLAND		13-19 (OT) 26-10 17-23 7-31 9-6 (OT) 24-23 40-21 0-12 27-34 20-3 23-21  Head Coaches: Dave V Jin  7-17 13-16 3-13 9-17 10-24 13-20 31-14 14-41 23-24 17-24 24-17 32-42 17-20	73,650 73,014 73,258 68,809 73,333 73,578 64,110 68,436 73,780 73,319 73,720 1,158,236  Vannstedt (Games 19) n Bates (Games 10-16) PAID 69,987 65,705 72,225 73,157 68,756 72,714 72,945 78,216 72,612 66,644 66,156 73,084 75,027
10/19 10/27 11/2 11/9 11/16 11/23 11/27 12/15 12/21 12/28 2004: 	NEW ENGLAND		13-19 (OT) 26-10 17-23 7-31 9-6 (OT) 24-23 40-21 0-12 27-34 20-3 23-21  Head Coaches: Dave V Jin  7-17 13-16 3-13 9-17 10-24 13-20 31-14 14-41 23-24 17-24 24-17 32-42	73,650 73,014 73,258 68,809 73,333 73,578 64,110 68,436 73,780 73,319 73,720 1,158,236  Vannstedt (Games 1-9) n Bates (Games 10-16) 69,987 65,705 72,225 73,157 68,756 72,714 72,945 78,216 72,612 66,644 66,156 73,084

	CLEVELAND (SN)  at Baltimore	W L	10-7 23-30	73,169 69,843 <b>1,143,869</b>
2005:	Won 9, Lost 7 Second - Eastern Division			Head Coach: Nick Saban
9/18 9/25 10/9 10/16 10/21 10/30 11/6 11/13 11/20 11/27 12/4 12/11 12/18	■ DENVER ■ at New York Jets ■ CAROLINA ■ at Buffalo ■ at Tampa Bay ■ KANSAS CITY (FR) ■ at New Orleans ■ ATLANTA ■ NEW ENGLAND ■ at Cleveland ■ at Oakland ■ BUFFALO ■ at San Diego ■ NEW YORK JETS	W L W L L W L L W W W	34-10 7-17 27-24 14-20 13-27 20-30 21-6 10-17 16-23 0-22 33-21 24-23 23-21 24-23	PAID 72,324 77,918 72,288 72,160 65,168 68,350 61,643 72,187 73,405 72,773 49,097 72,051 65,026 72,650
	TENNESSEE (SA)     at New England	W	24-10 28-26	72,001 68,756 <b>1,107,797</b>
2006:	Won 6, Lost 10 Fourth - Eastern Division			Head Coach: Nick Saban
9/17 9/24 10/1 10/8 10/15 10/22 11/5 11/12 11/19 11/23 12/3 12/10 12/17 12/25	at Pittsburgh (TH)	L W L L W W W W L L	17-28 6-16 13-10 15-17 10-20 17-20 24-34 31-13 13-10 24-20 27-10 10-24 21-0 0-21 10-13 22-27	PAID 64,927 72,797 72,733 70,071 68,756 77,439 73,548 62,206 73,132 73,070 61,562 73,160 74,033 71,011 73,500 57,310 1,116,255
2007:	Won 1, Lost 15 Fourth - Eastern Division			Head Coach: Cam Cameron
9/16 9/23 9/30 10/7 10/14 10/21 10/28 11/11 11/18 11/26 12/2 12/9 12/16	at Washington		13-16 (OT) 20-37 28-31 17-35 19-22 31-41 28-49 10-13 10-13 7-17 0-3 13-40 17-38 22-16 (OT) 7-28 25-38	PAID 90,163 71,615 77,197 70,621 70,156 73,198 71,951 81,176 70,615 68,934 57,704 71,109 71,018 70,287 68,756 70,461 1,085,483

2008:	Won 11, Lost 5 First - Eastern Division		He	ad Coach: Tony Sparano
0.77	- NEW YORK 15TO		44.00	PAID
	NEW YORK JETS	L	14-20	65,859
,, , ,	at Arizona      at New England	L W	10-31	63,445
,, <u> </u>	at New England      SAN DIEGO	W	38-13 17-10	68,756 65,063
	at Houston	L	28-29	70,023
	BALTIMORE	Ĺ	13-27	64,972
	• BUFFALO	W	25-16	65,011
	at Denver	W	26-17	75,499
	• SEATTLE	W	21-19	64,862
11/16	OAKLAND	W	17-15	65,113
	<ul><li>NEW ENGLAND</li></ul>	L	28-48	67,146
	• at St. Louis	W	16-12	61,046
	<ul> <li>at Buffalo (Toronto, Canada)</li> </ul>	W	16-3	52,134
	SAN FRANCISCO	W	14-9	65,893
	● at Kansas City	W	38-31	73,689
12/28	● at New York Jets	W	24-17	79,454
	AMERICANIC	ONIEED	ENCE WILD CARD DI AVOEE	1,067,965
1/4/09	BALTIMORE	UNFER	ENCE WILD CARD PLAYOFF 9-27	74,240
2009:	Won 7, Lost 9 Third - Eastern Division		He	ad Coach: Tony Sparano
				PAID
	at Atlanta	L	7-19	67,606
	<ul><li>INDIANAPOLIS (MN)</li></ul>	L	23-27	66,227
	at San Diego	L	13-23	67,230
	BUFFALO	W	38-10	65,523
	NEW YORK JETS (MN)	W	31-27	69,767
	NEW ORLEANS	L	34-46	66,689
	at New York Jets	W	30-25	77,531
1 17 0	at New England	L	17-27 25-23	68,756
	TAMPA BAY      at Carolina (TH)	W	25-23 24-17	66,085
	at Buffalo   at Buffalo	L	14-31	73,475 70,155
	NEW ENGLAND	W	22-21	70,133
12/13	at Jacksonville	W	14-10	60,457
12/13	at Tennessee	L	24-27 (OT)	69,143
	HOUSTON	Ĺ	20-27	65,847
	PITTSBURGH	Ĺ	24-30	70,102
170710	• 11113501(011	_	2100	1,160,554
2010:	Won 7, Lost 9 Third - Eastern Division		He	ad Coach: Tony Sparano
				PAID
	at Buffalo	W	15-10	69,295
,, , ,	at Minnesota	W	14-10	63,846
	NEW YORK JETS (SN)	L	23-31	70,481
	NEW ENGLAND (MN)	L	14-41	69,090
	at Green Bay	W	23-20 (OT)	70,815
	PITTSBURGH      at Cincinnati	L W	22-23 22-14	69,867
				63,179
	at Baltimore      TENNESSEE	L W	10-26 29-17	71,305 65,585
	CHICAGO (TH)	L	0-16	68,752
11/18	at Oakland	W	33-17	48,946
	CLEVELAND	L	10-13	65,942
	at New York Jets	W	10-6	78,948
	BUFFALO	Ĺ	14-17	65,511
	DETROIT	Ĺ	27-34	66,731
	at New England	Ĺ	7-38	68,756
	J 2772	-		1,076,049
				.,,

2011:	Won 6, Lost 10 Third - Eastern Division			Tony Sparano (Games 1-13) Todd Bowles (Games 14-16)
9/18 9/25 10/2 10/17 10/23 10/30 11/6 11/13 11/20 11/24 12/4 12/11 12/18 12/24	NEW ENGLAND (MN) HOUSTON at Cleveland at San Diego at New York Jets (MN) DENVER at New York Giants at Kansas City WASHINGTON BUFFALO at Dallas (TH) OAKLAND PHILADELPHIA at Buffalo at New England (SA) NEW YORK JETS	L L L L W W W L W L W	24-38 13-23 16-17 16-26 6-24 15-18 (OT) 17-20 31-3 20-9 35-8 19-20 34-14 10-26 30-23 24-27 19-17	PAID 66,860 51,032 66,651 63,002 78,912 63,800 79,302 72,263 57,007 57,531 87,418 57,225 67,823 60,988 68,756 65,811 1,046,381
2012:	Won 7, Lost 9 Second - Eastern Division			Head Coach: Joe Philbin
9/16 9/23 9/30 10/7 10/14 10/28 11/4 11/11 11/15 11/25 12/2 12/9 12/16 12/23	at Houston OAKLAND NEW YORK JETS at Arizona at Cincinnati ST. LOUIS at New York Jets at Indianapolis TENNESSEE at Buffalo (TH) SEATTLE NEW ENGLAND at San Francisco JACKSONVILLE BUFFALO at New England	L W L W W L L L W W L L	10-30 35-13 20-23 (OT) 21-24 (OT) 17-13 17-14 30-9 20-23 3-37 14-19 24-21 16-23 13-27 24-3 24-10 0-28	PAID 71,566 54,245 60,102 60,183 61,162 52,983 79,088 66,479 60,165 69,118 51,295 72,114 69,732 53,667 54,462 68,756
2013:	Won 8, Lost 8 Third - Eastern Division			Head Coach: Joe Philbin
9/15 9/22 9/30 10/6 10/20 10/27 10/31 11/11 11/17 11/24 12/01 12/08 12/15 12/22	at Cleveland	W W U L L W L W L W L L L W L L L W L L L L	23-10 24-20 27-23 17-38 23-26 21-23 17-27 22-20 (OT) 19-22 20-16 16-20 23-3 34-28 24-20 0-19 7-20	PAID 71,513 65,406 70,660 73,118 68,342 60,592 68,756 52,388 64,448 60,256 60,156 76,957 52,489 71,863 54,305 70,296 1,041,545
2014:	Won 8, Lost 8 Third - Eastern Division			Head Coach: Joe Philbin
9/14	NEW ENGLAND  at Buffalo  Kansas City	W L L	33-20 10-29 15-34	PAID 70,630 69,954 70,313

9/28	at Oakland (London, Eng.)	W	38-14	83,436
	GREEN BAY	Ĺ	24-27	70,875
				,
	at Chicago	W	27-14	62,413
10/26	at Jacksonville	W	27-13	65,633
11/2	SAN DIEGO	W	37-0	70,222
	at Detroit	Ĺ	16-20	63,179
				,
11/13	BUFFALO (TH)	W	22-9	71,573
11/23	at Denver	L	36-39	76,987
12/1	at New York Jets (MN)	W	16-13	78,160
	BALTIMORE	L	13-28	70,244
12/14	at New England	L	13-41	68,756
12/21	MINNESOTA	W	37-35	66,203
12/28	NEW YORK JETS	L	24-37	70,220
12/20	INEW TORK SETS	_	24-37	
				1,128,798
2015:	Won 6, Lost 10		Head Coaches: Joe P	hilbin (Games 1 5)
2013.				
	Third - Eastern Division		Dan Cam	pbell (Games 6-16)
				PAID
9/13	at Washington	W	17-10	76,512
9/20	at Jacksonville	Ĺ	20-23	65,443
9/27	BUFFALO	L	14-41	64,869
10/4	NEW YORK JETS (London, Eng.)	L	14-27	83,986
10/18	at Tennessee	W	38-10	62,342
10/25	HOUSTON	W	44-26	65,251
10/29	at New England (TH)	L	7-36	66,829
11/8	at Buffalo	L	17-33	70,214
11/15	at Philadelphia	W	20-19	69,596
11/22	DALLAS	Ľ	14-24	65,115
11/29	at New York Jets	L	20-38	78,160
12/6	BALTIMORE	W	15-13	64,519
12/14	NEW YORK GIANTS (MN)	L	24-31	65,408
12/20	at San Diego	Ĺ	14-30	66,676
12/27	INDIANAPOLIS	L	12-18	65,482
1/3/16	NEW ENGLAND	W	20-10	62,918
				1,093,320
2016:	Won 10, Lost 6		Head	Coach: Adam Gase
	Second - Eastern Division			
				PAID
9/11	at Seattle	L	10-12	69,012
9/18	at New England	L	24-31	66,829
9/25	CLEVELAND	W	30-24 (OT)	65,176
9/29	at Cincinnati (TH)	L	7-22	60,834
10/9	TENNESSEE	Ĺ	17-30	64,425
				,
10/16	PITTSBURGH	W	30-15	65,351
10/23	BUFFALO	W	28-25	65,658
11/6	NEW YORK JETS	W	27-23	65,722
11/13	at San Diego	W	31-24	55,107
				,
11/20	at Los Angeles	W	14-10	83,483
11/27	SAN FRANCISCO	W	31-24	65,856
12/4	at Baltimore	L	6-38	70,916
12/11	ARIZONA	W	26-23	65,750
12/17	at New York Jets (SA)	W	34-13	78,160
12/24	at Buffalo (SA)	W	34-31 (OT)	64,690
1/1/17	NEW ENGLAND	L	14-35	66,163
				1,073,132
	AMERICAN FOOTBA	ALL CO	NFERENCE WILD CARD PLAYOFF	, ,
1/8/17	at Pittsburgh	L	12-30	62,726
., 0, 1,	ac	_	12 00	32,720

### 1966 FINAL STATISTICS (3-11)

DATE OPPONENT	SCORE \	N/L ATT.	Jackson	16	317	19.8	48	2	Joe 0 1 0 0 0 0 1 8
			Joe		116	8.9	67	1	Casares 0 1 0 0 0 0 0 6
9/2 OAKLAND 9/9 NEW YORK	14-23 I 14-19 I		Gilchrist		110	8.5	22	1	Cronin 0 1 0 0 0 0 0 6
9/18 at Buffalo	24-58 I		Roderick		156	14.2	64	1	Erlandson 0 0 1 0 0 0 0 6
10/2 at San Diego	10-44 I		Twilley		128	12.8	20	0	Gilchrist 0 1 0 0 0 0 6
10/9 at Oakland	10-21		Casares	8	45	5.6	20	1	Jaquess 0 0 1 0 0 0 0 6
10/16 DENVER		N 22,191	Cronin		83	11.9	25	1	Noonan 0 1 0 0 0 0 0 6
10/23 at Houston	20-13	N 21,999	Mingo		40 15	13.3 7.5	21 9	0	Roderick 0 1 0 0 0 0 6 6 Warren 0 0 1 0 0 0 6
11/6 BUFFALO	0-29 I	36,685	Moreau		14	7.0	9	0	Warren 0 0 1 0 0 0 0 6 Westmoreland 0 0 1 0 0 0 0 6
11/13 at Kansas City			Price Matthews	1	20	20.0	20	0	Wood 1 0 0 0 0 0 6
11/20 at New York	13-30 I		Chesser		4	4.0	4	ŏ	Wilson 0 0 0 0 0 0 1 2
11/27 BOSTON		22,480	DOLPHINS			13.3		16	DOLPHINS 5 16 5 23/2310/22 0 1 213
12/4 at Denver	7-17 I		OPPONENTS	198	2374 3281	16.6	89t :		OPPONENTS 15 25 4 38/4218/36 2 1 362
12/11 KANSAS CITY			OFFONENTS	170	3201	10.0	071	23	OFF CINEIN 13 13 23 4 30/4210/30 2 1 302
12/18 HOUSTON	29-28	N 19,274	INTERCEPTIONS	S NO.	YDS.	AVG.	LG 1	D D	FIELD GOALS 1-19 20-29 30-3940-4950+
TEAM STATISTICS	M	A. OPP.	West	8	62	7.8	27	0	Mingo 2/3 4/6 1/3 3/8 0/2
TOTAL FIRST DOWNS			Warren	5	198	39.6	70t	1	DOLPHINS 2/3 4/6 1/3 3/8 0/2
By Rushing			Westmoreland	4	104	26.0	42	1	OPPONENTS 3/4 7/12 4/8 3/9 1/3
By Passing			Erlandson	3	31	10.3	26t	1	OFF ONE NIS 3/4 7/12 4/0 3/7 1/3
By Penalty		2 14	Jaquess		27	9.0	27t	1	TWO-POINT CONVERSIONS
TOTAL NET YARDS			McDaniel		20	10.0	20	0	
Average Per Game	247.		McGeever		15	7.5	15	0	Joe 1, Wilson 1.
Total Plays	88		Faison		26	26.0	26	0	DOLPHINS 2-3, OPPONENTS 1-2
Average Per Play	3.		Neff		22	22.0	22	0	
NET YAŘĎS RUSHÍNG			Emanuel		14	14.0	14	0	USUAL STARTERS
Average Per Game	100.		Rudolph		3	3.0	3	0	OFFENSE
Total Rushes		4 416	DOLPHINS		522	16.8	70t	4	WR - Frank Jackson (7), *John Roderick (4),
NET YARDS PASSING			OPPONENTS	32	370	11.6	60t	1	Karl Noonan (3)
Average Per Game									LT – Maxie Williams (14)
Tackled/Yards Lost.	36/32	6 16/180	PUNTING	NO.	YDS.	AVG.	LG E	<u> </u>	LG – Ernie Park (11)
Gross Yards	23/	4 3281	Wilson	42	1772	42.1	63	1	C – Tom Goode (13)
Attempts/Completic			McDaniel		1222	38.2	54	0	RG – Billy Neighbors (10)
Completion Percent Had Intercepted		4 46.6	Chesser	7	233	33.3	39	0	RT – Norm Evans (12)
PUNTS/AVERAGE			DOLPHINS	82	3227	39.4	63	1	TE – Dave Kocourek (14) WR – Bo Roberson (8), Karl Noonan (4)
PENALTIES/YARDS	70/63	0 81/882	OPPONENTS	64	2809	43.9	70	0	QB – George Wilson, Jr. (7), Dick Wood (4)
FUMBLES/BALL LOST								_	RB – Joe Auer (14)
TOUCHDOWNS		6 44	PUNT RET.	NO.	YDS.	AVG.	LG 1	<u>D</u>	FB – Billy Joe (7), Cookie Gilchrist (5)
By Rushing		5 15	Neff	10	60	6.0	15	0	, .,,
By Passing	1	6 25	Auer	5	99	19.8	56	0	DEFENSE
By Returns		5 4	Matthews	4	38	9.5	19	0	LDE – Ed Cooke (13)
			Jackson	2	7	3.5	7	0	LDT – Tom Nomina (11)
Score By Quarters 1	2 3	4 Total	DOLPHINS	21	204	9.7	56	0	RDT – Rich Zecher (9)
<b>DOLPHINS</b> 39	64 24	86 - 213	OPPONENTS	40	412	10.3	72t	1	RDE – LaVerne Torczon (13)
OPPONENTS 64	131 83	84 – 362	KICKOFF RET.	NO.	YDS.	AVG.	LG 1	D	LLB – Tom Erlandson (14) MLB – *Frank Emanuel (11)
RUSHING NO.	YDS. AV	G. LG TD						_	RLB – Wahoo McDaniel (8), Jack Rudolph (4)
Auer 121	416 3.4		Auer	28	698	24.9	95t	1	LCB – Jimmy Warren (14)
Gilchrist 72	262 3.6		Neff		376	25.1	90	0	RCB – Dick Westmoreland (14)
Joe 71	232 3.3		Matthews		109	21.8	29	0	SS – Pete Jaquess (9)
Wilson 27	137 5.1		Hunter		84	16.8	29	0	FS – Willie West (14)
Casares 43	135 3.		Jaquess		77	15.4	23	0	AL R
Price 31	107 3.4		Jackson		105	26.3	34	0	* Indicates rookie
Chesser 16	74 4.6		Roderick		17	17.0	17	0	
Jackson	22 11.0		Branch		15	15.0	15	0	
Stofa 3	17 5.7	7 14 0	Bruggers		3	3.0	3	0	
Wood 5	6 1.2		Noonan	0	23	-	23	0	
Norton 3	2 0.6		DOLPHINS		1507	23.2	95t	1	
DOLPHINS 394	1410 3.6		OPPONENTS	46	939	43.9	96t	i	
OPPONENTS 416	1510 3.6							_	
DECENTAL	VDC		SCORING RU					TP	
	YDS. AV		Auer 4					54	
			Mingo (		0 23/2			53	
Kocourek 27	320 11.9		Jackson ( Kocourek (				0 0	12	
Kocourek 27 Roberson 26	519 20.0								
Kocourek 27 Roberson 26 Auer 22	519 20.0 263 12.0	27 4	Roberson 0		-		0 0		
Kocourek         27           Roberson         26           Auer         22           Noonan         17	519 20.0 263 12.0 224 13.2	27 4 2 35 1	Roberson (	2	0	0 0	0 0	12	C CCV/ICT DATING
Kocourek         27           Roberson         26           Auer         22           Noonan         17           PASSING	519 20.0 263 12.0 224 13.2 ATT.	27 4 2 35 1 COMP.	Roberson C	) 2 P(	O CT.	0 0 TD	0 0	12 INT	
Kocourek         27           Roberson         26           Auer         22           Noonan         17           PASSING           Wood	519 20.0 263 12.0 224 13.2 <b>ATT.</b> 230	27 4 2 35 1 COMP.	YDS. 993	P(	O CT.	0 0 TD 4	0 0	12   INT 14	71 20/207 30.5
Kocourek         27           Roberson         26           Auer         22           Noonan         17           PASSING           Wood         Wilson	519 20.0 263 12.0 224 13.2 ATT. 230 112	27 4 2 35 1 COMP. 83 46	YDS. 993 764	P( 34	O CT.	0 0 TD 4 5	0 0	12 INT 14 10	71 20/207 30.5 80t 11/77 42.4
Kocourek         27           Roberson         26           Auer         22           Noonan         17           PASSING           Wood            Wilson            Stofa	519 20.0 263 12.0 224 13.2 ATT. 230 112 57	27 4 2 35 1 COMP. 83 46 29	YDS. 993 764 425	90 2 P0 30 41 50	0 CT. 6.1 1.1 0.9	0 0 TD 4 5 4	0 0	12   INT 14 10 2	71 20/207 30.5 80t 11/77 42.4 2 48 3/29 84.3
Kocourek         27           Roberson         26           Auer         22           Noonan         17           PASSING           Wood         Wilson           Wilson         Stofa           Norton         Norton	519 20.0 263 12.0 224 13.2 ATT. 230 112 57 55	27 4 2 35 1 COMP. 83 46 29 21	YDS. 993 764 425 192	P( 36 4 50 31	0 CT. 6.1 1.1 0.9 8.2	0 0 TD 4 5 4 3	0 0	12 INT 14 10 2 6	71 20/207 30.5 80t 11/77 42.4 2 48 3/29 84.3 6 43 2/13 27.0
Kocourek         27           Roberson         26           Auer         22           Noonan         17           PASSING           Wood	519 20.0 263 12.0 224 13.2 ATT. 230 112 57	27 4 2 35 1 COMP. 83 46 29	YDS. 993 764 425	P( 36 44 50 33	0 CT. 6.1 1.1 0.9	0 0 TD 4 5 4	0 0	12   INT 14 10 2	71 20/207 30. 0 80t 11/77 42. 2 48 3/29 84. 5 43 2/13 27. 80t 36/326 39.

### 1967 FINAL STATISTICS (4-10)

DATE	OPPONENT	SCORE	W/L	ATT.
9/17	DENVER	35-21	W	29,072
9/24	KANSAS CITY	0-24	L	33,280
10/1	at New York	7-29	L	59,433
10/8	at Kansas City	0-41	L	42,920
10/15	at Boston	10-41	L	17,859
10/22	NEW YORK	14-33	L	28,392
11/5	at Buffalo	13-35	L	30,950
11/12	at San Diego	0-24	L	32,395
11/19	at Oakland	17-31	L	33,753
11/26	BUFFALO	17-14	W	24,357
12/3	at Houston	14-17	L	20,979
12/10	SAN DIEGO	41-24	W	23,007
12/17	BOSTON	41-32	W	22,079
12/23	HOUSTON	10-41	L	29,628
TEAM	STATISTICS		MIA.	OPP.
TOTAL	FIRST DOWN	S	212	269
By F	Rushing		65	106
Bý F	Passing		123	142
Bv F	Penalty		24	21
	_ NET YARDS		3659	4980
	rage Per Game		261.4	355.7
Tota	al Plays		847	843
Ave	rage Per Play		4.3	5.9
NET Y	ards rushíno	ì	1323	2145
	rage Per Game		94.5	153.2
Tota	al Rushes		326	466
	ARDS PASSING		2336	2835
Ave	rage Per Game		166.9	202.5
Tac	kled/Yards Lost	4	41/405	28/247
Gro	ss Yards		2741	3082
Atte	empts/Completi	ions4	80/229	349/188
Cor	npletion Percer	tage	47.7	53.8
Hac	Intercepted		28	28
	S/AVERAGE			52/41.1
	TIES/YARDS		53/490	59/691
	LES/BALL LOST		36/16	19/8
	HDOWNS		28	53
By F	Rushing		10	18
	Passing		16	31
By F	Returns		2	4

Score By Quarter	's 1	2	3	4	Total
DOLPHINS	27	75	52	65	- 219
OPPONENTS	86	122	101	98	- 407

RUSHING	NO.	YDS.	AVG.	LG	TD
Haynes	56	274	4.9	65t	2
Mitchell	83	269	3.2	22	3
Harper	41	197	4.8	37	1
Price	46	179	3.9	38	1
Griese	37	157	4.2	22	1
Auer	44	128	2.9	23	1
Seiple	3	58	19.3	34	0
Jackson	1	48	48.0	48	0
Norton	7	14	2.0	13	0
Chesser	2	3	1.5	2	0
Stofa	2	2	1.0	8t	1
Moreau	1	-2	-2.0	-2	0
Clancy	3	-4	-1.3	2	0
DOLPHINS OPPONENTS	326 466	1323 2145	4.1 4.6	65t 64	10 18

RECEIVING	NO.	YDS.	AVG.	LG	TD
Clancy	67	868	13.0	44	2
Moreau	34	410	12.1	43	3
Twilley	24	314	13.1	38	2
Auer	18	218	12.1	68t	
Mitchell	18	133	7.4	38	- 1
Haynes	16	100	6.3	22	(
Noonan	12	141	11.8	32	1
Harper	11	212	19.3	40	3
Carpenter	10	127	12.7	42	(
Jackson	9	122	13.6	26	1
Price	8	56 21	7.0	27	1
Seiple	1	19	21.0	21 19	(
Beier			19.0		(
DOLPHINS OPPONENTS	229 188	2741 3082	12.0 16.4	68t 51	16
OFF CINEIN 13	100	3002	10.4	31	3
INTERCEPTIONS	NO.	YDS.	AVG.	LG	TD
Westmoreland	10	127	12.7	29	1
Bramlett	4	35	8.8	22	(
Warren	4	22	5.5	17	(
Petrella	3	67	22.3	28	(
Erlandson	1	37	37.0	17	(
Neff	1	32	32.0	32	(
Emanuel	1	24	24.0	24	(
Bruggers	1	20	20.0	20	(
West	1	16	16.0	16	(
McDaniel	1	15	15.0	15 7	(
Beier		7	7.0		_
DOLPHINS OPPONENTS	28 28	402 395	14.4 14.1	37 55	1
OPPONENTS	20	393	14.1	55	٠
PUNTING	NO.	YDS.	AVG.	LG	BK
Seiple	70	2909	41.6	70	1
DOLPHINS	70	2909	41.6	70	1
OPPONENTS	52	2137	41.1	55	(
					_
PUNT RET.	NO.	YDS.	AVG.		TD
Auer	9	42	4.7	16	(
Haynes	6	37 34	6.2	20	(
Neff	6 4	15	5.7 3.8	15 8	(
Harper					
DOLPHINS	25	128	5.1	20	(
OPPONENTS	41	268	6.5	34	(
KICKOFF RET.	NO.	YDS.	AVG.	LG	TD
Haynes	22	444	20.2	51	(
Auer	21	441	21.0	47	Ċ
Neff	15	351	23.4	69	Ċ
Roderick	4	63	15.8	19	(
Carpenter	3	87	29.0	45	(
Mitchell	2	57	28.5	37	(
DOLPHINS	67	1443	21.5	69	(
OPPONENTS	46	1067	23.2	42	Ċ
SCORING Ru	Pa F	Rt PA	T FG	S 2	TF

10	YDS.	AVG.	LG	TD
10.				
67	868	13.0	44	2
34	410	12.1	43	3
24	314	13.1	38	2
18	218	12.1	68t	2
18	133	7.4	38	1
16	100	6.3	22	0
12	141	11.8	32	1
11	212	19.3	40	3
10	127	12.7	42	0
9	122	13.6	26	1
8	56 21	7.0	27	1
1	19	21.0 19.0	21 19	0
29 88	2741 3082	12.0 16.4	68t 51	16 31
10.	YDS.	AVG.	LG	TD
10	127	12.7	29	1
4	35	8.8	22	0
	22	5.5 22.3	17	
3	67		28	0
1	37	37.0 32.0	17	0
1	32 24	32.0 24.0	32 24	0
1	20	20.0	20	0
1	16	16.0	16	0
1	15	15.0	15	0
1	7	7.0	7	0
28	402	14.4	37	1
28	395	14.1	55	3
10	VDC	AVC	LG	BK
10.	YDS.	AVG.	70	
70	2909	41.6	_	_1_
70 52	2909 2137	41.6 41.1	70 55	1 0
32	213/	41.1	33	U
10.	YDS.	AVG.	LG	TD
9	42	4.7	16	0
6	37	6.2	20	0
6	34	5.7	15	0
4	15	3.8	8	0
25	128	5.1	20	0
41	268	6.5	34	0
10.	YDS.	AVG.	LG	TD
22	444	20.2	51	0
21	441	21.0	47	0
15	351	23.4	69	Ō
4	63	15.8	19	0
3	87	29.0	45	Ō
2	57	28.5	37	0
67	1443	21.5	69	0
υ,				
46	1067	23.2	42	0

Haynes Mingo Price Twilley Griese Noonan Stofa Warren Westmorelanc	10	0 0 1 2 0 1 1 0 0 0		27/2		1/d () () () () () () ()	3 3 3 3 3 3 3 3 3 3 3 3 3 3 3 3 3 3 3	0 0 0 0 0 0 0		12 12 12 12 6 6 6 6 6 6
OPPONENTS	18	31	4	47/5	50	14/20	6	0	0	407
FIELD GOAL	.S			20-2						
Lusteg Mingo		5/6		0/2 0/1		0/0		2/2		0/2
DOLPHINS		5/6	_	0/3		1/2		2/5		0/2
OPPONENT	S	5/7	7	3/5		3/6	3	3/6	5	0/2
TWO	)-PC	INI	C	ONV	Έ	RSIO	N:	S		
DOLPHINS (	)-1,	OPF	0	NEN	TS	0-3				
	US	UAL	S	TART	EF	RS				
WR – Jack C LT – Maxie V LG – Fred W C – Tom Goo RG – Billy Ne RT – Norm E TE – Doug N WR – Frank S QB – *Bob G RB – Jack Ha FB – Sam Pri	Villia oode ode eight vans lorea lacks iries irper	ms ( son (14) oors (14 au (* son e (10	(7), (14) (6), (6), Jo	Ken 4) Hov	var	d Tv	vill	еу	r (5)	)
LDE – Ed Co LDT – Ray Ja RDT – *John RDT – Tohn BLLB – Tom E MLB – Frank RLB – John E LCB – Jimmy RCB – Dick V SS – Willie W FS – Bob Ne	Rich ranc rlanc Ema Bram Wa Vest /est	(12) s (10 h (14 dson anue lett rren mor (6), l	sor 4) (6) (1) (1) (1)	), Jei 3), W 1) 4) nd (1	rry ah	00 Ň	Лc			
* II: D	1.:									

\* Indicates Rookie

PASSING	ATT.	COMP.	YDS.	PCT.	TD	INT.	LG	SCK/LST	RATING
Griese	331	166	2005	50.2	15	18	68t	25/240	61.6
Norton	133	53	596	39.8	1	9	32	15/156	28.2
Roberts	10	5	11	50.0	0	1	9	1/9	52.3
Seiple	2	2	61	100.0	0	0	42	0/0	118.8
Stofa	2	2	51	100.0	0	0	45	0/0	118.8
Clancy	1	1	17	100.0	0	0	17	0/0	118.8
Lusteg	1	0	0	0.0	0	0	0	0/0	39.6
DOLPHINS OPPONENTS	480 349	229 188	2741 3082	47.7 53.8	16 31	28 28	68t 51	41/405 28/247	52.4 79.9

Lusteg ..... 0 0 0 18/18 7/12 0 0 39

0

0

Harper ..... 1 3 Mitchell .... 3 1

Auer...... 1 2 0

Moreau .... 0 3 0 Clancy ..... 0 2 0

### **1968 FINAL STATISTICS (5-8-1)**

DATE	OPPONENT	SCORE	W/L	ATT.	Csonka
					Milton
9/14	HOUSTON	10-24	L	38,097	Mitchell
9/21	OAKLAND	21-47	L	28,751	Seiple
9/28	KANSAS CIT		L	27,732	Darnall
10/6	at Houston	24-7	W	35,424	DOLPHINS
	BUFFALO	14-14	T	28,559	OPPONENTS
10/20	at Cincinnati	24-22	W	25,076	OPPONENTS
0/27	at Denver	14-21	L	43,411	INITEDCEDTION
1/3	at San Diego		L	31,686	INTERCEPTIONS
11/10	at Buffalo	21-17	W	28,399	Anderson
1/17	CINCINNATI	21-38	L	30,304	West
11/24	at Boston	34-10	W	13,646	Warren
12/1	at New York	17-35	L	60,207	Bramlett
12/8	BOSTON	38-7	W	24,242	Emanuel
12/15	NEW YORK	7-31	L	31,302	Petrella
	CTATICTICS		B 41 A	000	Edmunds
	STATISTICS		MIA.	OPP.	Lamb
	FIRST DOWN		247	240	Westmoreland
	Rushing		78	116	DOLPHINS
	Passing		144	112	OPPONENTS
	Penalty		25	12	
	_ NET YARDS.		4106	4884	PUNTING
	rage Per Gam		293.3	348.9	Seiple
	al Plays		892	808	DOLPHINS
Ave	rage Per Play.		4.6	6.0	OPPONENTS
	ARDS RUSHÍN		1704	2172	JI ONLINIS
	rage Per Gam		121.7 417	193.7 445	PUNT RET.
	al Rushes ARDS PASSIN		2402	2712	Neff
	rage Per Gam		171.6	155.1	Milton
	kled/Yards Los				Tucker
				27/192	
Gro	ss Yards		2843	2904	Anderson
Gro Atte	ss Yards empts/Comple	42	2843 23/216	2904 342/179	Warren
Gro Atte Con	ss Yards empts/Comple npletion Perce	42 etions42 entage	2843 23/216 : 51.1	2904 342/179 52.3	Warren Washington
Gro Atte Con Had	ss Yards empts/Comple npletion Perce I Intercepted .	etions42 entage	2843 23/216 51.1 22	2904 342/179 52.3 22	Warren Washington Harper
Gro Atte Con Had	ss Yards empts/Comple npletion Perce I Intercepted . S/AVERAGE	entage7!	2843 23/216 51.1 22 5/40.6	2904 342/179 52.3	Warren Washington Harper DOLPHINS
Gro Atte Con Had UNTS ENAL	ss Yards empts/Comple npletion Perce I Intercepted .	etions42 entage 7!	2843 23/216 51.1 22 5/40.6	2904 342/179 52.3 22 55/43.6	Warren Washington Harper
Gro Atte Con Had UNTS ENAL UMBI	ss Yards empts/Comple npletion Perce I Intercepted S/AVERAGE _TIES/YARDS .	etions42 entage7! 4	2843 23/216 3 51.1 22 5/40.6 8/485 17/8 36	2904 342/179 52.3 22 55/43.6 70/655 28/18 45	Warren
Gro Atte Con Had UNTS ENAL JMBI OUC	ss Yards empts/Comple npletion Perce I Intercepted . S/AVERAGE TIES/YARDS . LES/BALL LOS	entage	2843 23/216 3 51.1 22 5/40.6 8/485 17/8	2904 342/179 52.3 22 55/43.6 70/655 28/18 45 19	Warren
Gro Atte Con Had UNTS ENAL UMBI OUCI By F	ss Yards empts/Comple npletion Perce I Intercepted . S/AVERAGE TIES/YARDS . LES/BALL LOS HDOWNS	ertions42 entage	2843 23/216 3 51.1 22 5/40.6 8/485 17/8 36	2904 342/179 52.3 22 55/43.6 70/655 28/18 45	Warren
Gro Atte Con Had UNTS ENAL UMBI OUC By F By F	ss Yards empts/Comple npletion Perce I Intercepted . S/AVERAGE TIES/YARDS . LES/BALL LOS HDOWNS Rushing	etions42 entage	2843 23/216 : 51.1 22 5/40.6 8/485 17/8 36 12	2904 342/179 52.3 22 55/43.6 70/655 28/18 45 19	Warren Washington Harper DOLPHINS OPPONENTS  KICKOFF RET. Milton Warren
Gro Atte Con Had UNTS ENAL UMBI OUCI By F By F	ss Yards empts/Comple ppletion Perce I Intercepted S/AVERAGE TIES/YARDS . LES/BALL LOS HDOWNS Rushing Passing	ertions4: entage	2843 23/216: 51.1 22 5/40.6 8/485 17/8 36 12 21 3	2904 342/179 52.3 22 55/43.6 70/655 28/18 45 19 23 3	Warren
Gro Atte Con Had UNTS ENAL UMBI OUCI By F By F	ss Yards empts/Comple ppletion Perce I Intercepted S/AVERAGE TIES/YARDS . LES/BALL LOS HDOWNS Rushing Passing	ertions4: entage	2843 23/216 51.1 22 5/40.6 8/485 17/8 36 12 21	2904 342/179 52.3 22 55/43.6 70/655 28/18 45 19 23	Warren
Gro Atte Con Had UNTS ENAL UMBI OUCI By F By F By F	ss Yards empts/Comple ppletion Perce I Intercepted S/AVERAGE TIES/YARDS . LES/BALL LOS HDOWNS Rushing Passing	tions4: entage	2843 23/216: 51.1 22 5/40.6 8/485 17/8 36 12 21 3	2904 342/179 52.3 22 55/43.6 70/655 28/18 45 19 23 3	Warren Washington Harper DOLPHINS OPPONENTS  KICKOFF RET. Milton Warren Anderson Neff. Tucker
Gro Atte Con Had UNTS ENAL UMBI OUCI By F By F By F	ss Yards empts/Comple ppletion Perce I Intercepted S/AVERAGE TIES/YARDS . LES/BALL LOS HDOWNS Rushing Passing Returns By Quarters	tions42 entage	2843 23/216: 51.1 22 5/40.6 8/485 17/8 36 12 21 3	2904 342/179 52.3 22 55/43.6 70/655 28/18 45 19 23 3	Warren Washington Harper DOLPHINS OPPONENTS  KICKOFF RET. Milton Warren Anderson Neff Tucker Urbanek
Gro Atte Con Had UNTS ENAL UMBI OUC By F By F	ss Yards  mpts/Comple npletion Perce I Intercepted 5/AVERAGE TIES/YARDS LES/BALL LOS Rushing Passing Returns  By Quarters HINS 4	tions42 entage	2843 23/216: 51.1 22 5/40.6 8/485 17/8 36 12 21 3	2904 342/179 52.3 22 55/43.6 70/655 28/18 45 19 23 3 Total – 276	Warren Washington Harper DOLPHINS OPPONENTS  KICKOFF RET. Milton Warren Anderson Neff Tucker Urbanek Kiick
Gro Atte Con Had PUNTS PENAL FUMBI OUCI By F By F By F Core COLPI DPPO	ss Yards	1 2 4 93 5 8 131 5	2843 23/216: 51.1 22 5/40.6 8/485 17/8 36 12 21 3	2904 342/179 52.3 22 55/43.6 70/655 28/18 45 19 23 3 Total – 276	Warren Washington Harper DOLPHINS OPPONENTS  KICKOFF RET. Milton Warren Anderson Neff Tucker Urbanek Kiick. Lamb
Groon Atter Con Had Had PUNTS PENAL FUMBICOUCL By F By F By F Core DOLPH DPPO	ss Yards	1 2 4 93 5 8 131 5	2843 23/216: 51.1 22 5/40.6 8/485 17/8 36 12 21 3 <b>3 4</b> 52 87 52 94 <b>AVG.</b>	2904 342/179 52.3 22 55/43.6 70/655 28/18 45 19 23 3 Total - 276 - 355	Warren Washington Harper DOLPHINS OPPONENTS  KICKOFF RET. Milton Warren Anderson Neff: Tucker Urbanek Kiick Lamb Price
Gro Attec Con Had PUNTS PENAL FUMBI FOUCI By F By F By F COOLPI OO	ss Yards  mpts/Comple  mpts/Comple  mpts/Comple  npletion Perce  I intercepted of  softwere ARGE  TIES/YARDS  LES/BALL LOS  HDOWNS  Rushing  Passing  Returns  By Quarters  HINS  NG  NO  NG  NO  NO  NO  NO  NO  NO  NO	1 2 4 93 5 8 131 5 . YDS.	2843 23/216 : 51.1 22 5/40.6 8/485 17/8 36 12 21 3 3 4 52 87 52 94 AVG. 3.8	2904 342/179 52.3 22 55/43.6 70/655 28/18 45 19 23 3  Total - 276 - 355  LG TD 25 4	Warren Washington Harper DOLPHINS OPPONENTS  KICKOFF RET. Milton Warren Anderson Neff Tucker Urbanek Kiick Lamb Price Harper
Gro Atte Con Had Con Had Con Had Con Had Con Con Had Could By F By F By F Core Core Con	ss Yards	1 2 4 93 5 8 131 5 . YDS.	2843 23/216: 51.1 22 5/40.6 8/485 17/8 36 12 21 3 <b>3 4</b> 52 94 <b>AVG.</b> 3.8 3.9	2904 342/179 52.3 22 55/43.6 70/655 28/18 45 19 23 3 Total - 276 - 355  LG TD 25 4 40 6	Warren Washington Harper DOLPHINS OPPONENTS  KICKOFF RET. Milton Warren Anderson Neff Tucker Urbanek Kick Lamb Price Harper Richardson Richardson
Gro Attec Con Had Had FENAL FUMBI FOUCI By F By F By F Gicore	ss Yards	7: 4 93 58 131 5 YDS. 621 3 540 2 230	2843 23/216 : 51.1 22 5/40.6 8/485 17/8 36 12 21 3 3 4 52 87 52 94 AVG. 3.8	2904 342/179 52.3 22 55/43.6 70/655 28/18 45 19 23 3  Total - 276 - 355  LG TD 25 4	Warren Washington Harper DOLPHINS OPPONENTS  KICKOFF RET. Milton Warren Anderson Neff. Tucker Urbanek Kiick Lamb Price Harper Richardson Woodson
Gro Atte Con Had Con Had	ss Yards	1 2 4 93 5 8 131 5 YDS. 6 621 3 540 176	2843 23/216: 51.1 22 5/40.6 8/485 17/8 36 12 21 3 3 4 52 87 52 94 AVG. 3.8 3.9 5.5 3.3	2904 342/179 52.3 22 55/43.6 70/655 28/18 45 19 23 3 Total - 276 - 355  LG TD 25	Warren Washington Harper DOLPHINS OPPONENTS  KICKOFF RET. Milton Warren Anderson. Neff. Tucker Urbanek. Kiick Lamb Price Harper Richardson Woodson. Cox
Gro Atte Con Had JNTS ENAL JMBI DUCI By F By F By F PPO USHI ick sonka sitche ilton	ss Yards	1 2 4 93 5 8 131 5 1 176 6 2 46	2843 23/216: 51.1 22 5/40.6 8/485 17/8 36 12 21 3 <b>3</b> <b>4</b> 52 87 52 94 <b>AVG.</b> 3.8 3.9 5.5	2904 342/179 52.3 22 55/43.6 70/655 28/18 45 19 23 3  Total  - 276 - 355  LG TD 25 4 40 6 35 1	Warren Washington Harper DOLPHINS OPPONENTS  KICKOFF RET. Milton Warren Anderson Neff. Tucker Urbanek Kiick Lamb Price Harper Richardson Woodson

Tucker .....

Norton.....

DOLPHINS ....

RECEIVING

Noonan .....

Kiick.....

Twilley .....

Moreáu .....

4

417

NO. YDS. AVG. LG TD

39

27 365

11 147 13.4 30 0

OPPONENTS 445 2172

33

9.0 9

> 4.9 76t 19

13.1

15.5 40 1

13.5

0 0.0 0 0

760

422 9.6 38 0

604

0

0

40 12

28 3

Csonka Milton Mitchell	11 9 8	118 143 190	10.7 15.9 23.8	65 38 48	1 1 3
Seiple Darnall	7 2	69 25	9.9 12.5	20 13	1
DOLPHINS OPPONENTS	216 179	2843 2904	13.2 16.2	65 80t	21 23
INTERCEPTIONS	NO.	YDS.	AVG.	LG	TD
Anderson	8	230	28.8	96t	1
West	4	102	25.5	32	0
Warren	2	27	13.5	18	0
Bramlett	2	14 8	7.0	14	0
Emanuel Petrella	1	4	4.0 4.0	4	0
Edmunds	1	1	1.0	1	0
Lamb	1	0	0.0	Ó	0
Westmoreland	1	0	0.0	0	0
DOLPHINS	22	386	17.5	96t	1
OPPONENTS	22	432	19.6	66t	3
PUNTING	NO.	YDS.	AVG.	LG	ВК
Seiple	75	3044	40.6	60	0
DOLPHINS	75	3044	40.6	60	0
OPPONENTS	55	2397	43.6	62	0
PUNT RET.	55 NO.	2397 YDS.	43.6 AVG.	62 LG	0 TD
PUNT RET.		<b>YDS.</b> 71			_
PUNT RET. Neff	NO. 8 6	YDS.	AVG.	20 26	TD 0 0
PUNT RET. Neff Milton Tucker	NO. 8 6 5	YDS. 71 55 40	8.9 9.2 8.0	20 26 15	TD 0 0 0
PUNT RET. Neff Milton Tucker Anderson	NO. 8 6 5 5	YDS. 71 55 40 18	8.9 9.2 8.0 3.6	20 26 15 10	TD 0 0 0 0 0
PUNT RET.  Neff	NO. 8 6 5 5 2	YDS. 71 55 40 18 -1	8.9 9.2 8.0 3.6 -0.5	20 26 15 10 0	TD 0 0 0 0 0 0 0
PUNT RET.  Neff	NO. 8 6 5 5 2	YDS.  71 55 40 18 -1 15	8.9 9.2 8.0 3.6 -0.5 15.0	20 26 15 10 0	TD 0 0 0 0 0 0 0 0 0
PUNT RET.  Neff	NO. 8 6 5 5 2 1 1	71 55 40 18 -1 15 7	8.9 9.2 8.0 3.6 -0.5 15.0 7.0	20 26 15 10 0 15 7	TD 0 0 0 0 0 0
PUNT RET.  Neff	NO. 8 6 5 5 2	YDS.  71 55 40 18 -1 15	8.9 9.2 8.0 3.6 -0.5 15.0	20 26 15 10 0	TD 0 0 0 0 0 0 0 0
PUNT RET.  Neff	NO. 8 6 5 5 2 1 1	7DS. 71 55 40 18 -1 15 7	8.9 9.2 8.0 3.6 -0.5 15.0 7.0	20 26 15 10 0 15 7	TD 0 0 0 0 0 0 0 0 0 0 0
PUNT RET.  Neff	NO. 8 6 5 2 1 1 28 28	YDS.  71 55 40 18 -1 15 7  205 250	8.9 9.2 8.0 3.6 -0.5 15.0 7.0 <b>7.3</b> <b>9.0</b>	20 26 15 10 0 15 7 <b>26</b> 48	TD 0 0 0 0 0 0 0 0 0 0 0 0 0 0 0 0 0 0 0
PUNT RET.  Neff	NO.  8 6 5 5 2 1 1 28 28 NO.	YDS.  71 55 40 18 -1 15 7 205 250  YDS.	8.9 9.2 8.0 3.6 -0.5 15.0 7.0 <b>7.3</b> <b>9.0</b>	20 26 15 10 0 15 7 26 48 LG	TD 0 0 0 0 0 0 0 0 0 0 0 TD
PUNT RET.  Neff	NO.  8 6 5 5 2 1 1 28 28 NO.  18 10 6	YDS.  71 55 40 18 -1 15 7 205 250  YDS.  408 227 106	8.9 9.2 8.0 3.6 -0.5 15.0 7.0 7.3 9.0 AVG. 22.7 22.7 17.7	20 26 15 10 0 15 7 <b>26</b> 48 <b>LG</b> 74 36 25	TD 0 0 0 0 0 0 0 0 0 0 0 0 0 0 0 0 0 0 0
PUNT RET.  Neff	NO.  8 6 5 2 1 1 28 28 NO.  18 10 6 5	YDS.  71 55 40 18 -1 15 7  205 250  YDS.  408 227 106 190	AVG. 8.9 9.2 8.0 3.6 -0.5 15.0 7.0 7.3 9.0  AVG. 22.7 17.7 38.0	20 26 15 10 0 15 7 <b>26</b> 48 <b>LG</b> 74 36 25 95	TD 0 0 0 0 0 0 0 0 0 0 0 0 0 0 0 0 0 0 0
PUNT RET. Neff	NO.  8 6 5 5 2 1 1 28 28 NO. 18 10 6 5 3	YDS.  71 55 40 18 -1 15 7  205 250  YDS.  408 227 106 190 54	AVG. 8.9 9.2 8.0 3.6 -0.5 15.0 7.0 7.3 9.0  AVG. 22.7 22.7 17.7 38.0 18.0	20 26 15 10 0 15 7 26 48 LG 74 36 25 95 25	TD 0 0 0 0 0 0 0 0 0 0 0 0 0 0 0 0 0 0 0
PUNT RET.  Neff	NO.  8 6 5 5 2 1 1 28 28 NO. 18 10 6 5 3 2	YDS.  71 55 40 18 -1 15 7  205 250  YDS.  408 227 106 190 54 15	8.9 9.2 8.0 3.6 -0.5 15.0 7.0 7.3 9.0 AVG. 22.7 22.7 17.7 38.0 18.0 7.5	20 26 15 10 0 15 7 26 48 LG 74 36 25 95 25 10	TD 0 0 0 0 0 0 0 0 0 0 0 0 0 0 0 0 0 0 0
PUNT RET.  Neff	NO.  8 6 5 5 2 1 1 28 28 NO. 18 10 6 5 3 2 1	YDS.  71 55 40 18 -1 15 7 205 250  YDS.  408 227 106 190 54 15 28	AVG. 8.9 9.2 8.0 3.6 -0.5 15.0 7.0 7.3 9.0  AVG. 22.7 17.7 38.0 7.5 28.0	LG 20 26 15 10 0 15 7 26 48 LG 74 36 25 95 25 10 28	TD 0 0 0 0 0 0 0 0 0 0 0 0 0 0 0 0 0 0 0
PUNT RET.  Neff. Milton Tucker Anderson. Warren Washington. Harper DOLPHINS OPPONENTS  KICKOFF RET. Milton Warren Anderson. Neff. Tucker Urbanek Kiick. Lamb	NO.  8 6 5 5 2 1 1 1 28 28 NO.  18 10 6 5 5 3 2 1 1 1	YDS.  71 55 40 18 8 -1 15 7 205 250  YDS.  408 227 106 190 54 15 28 24	AVG. 8.9 9.2 8.0 3.6 -0.5 15.0 7.0 7.3 9.0  AVG. 22.7 17.7 38.0 18.0 7.5 28.0 24.0	LG 20 26 15 10 0 15 7 26 48 LG 74 36 25 95 25 10 28 24	TD 0 0 0 0 0 0 0 0 0 0 0 0 0 0 0 0 0 0 0
PUNT RET.  Neff	NO.  8 6 5 5 2 1 1 28 28 NO. 18 10 6 5 3 2 1	YDS.  71 55 40 18 -1 15 7 205 250  YDS.  408 227 106 190 54 15 28	AVG. 8.9 9.2 8.0 3.6 -0.5 15.0 7.0 7.3 9.0  AVG. 22.7 17.7 38.0 7.5 28.0	LG 20 26 15 10 0 15 7 26 48 LG 74 36 25 95 25 10 28	TD 0 0 0 0 0 0 0 0 0 0 0 0 0 0 0 0 0 0 0

				1.0			0
	1		0	0.0		0	0
	C	)	41	-	4	41	0
DOLPHINS		) 1	134	22.7	9	95	0
ΓS	54	1	108	20.5	4	14	0
_	_	_			_	_	_
Ru	Pa	Rt	PAT	FG	S	2	TP
0	11	0	0	0	0	0	66
0	0	0	30/30	7/16	0	0	51
6	1	0	0	0	0	0	42
0	3	0	6/6	1/3	0	0	27
1	3	0	0	0	0	0	24
4	0	0	0	0	0	0	24
0	0	1	0	0	0	0	6
0	0	1	0	0	0	0	6
0	1	0	0	0	0	0	6
1	0	0	0	0	0	0	6
0	1	0	0	0	0	0	6
	Ru 0 0 6 0 1 4 0 0 0 1 1	Ru Pa 0 11 0 0 6 1 0 3 1 3 4 0 0 0 0 0 0 1 1 0	0 50 1 50 1 54 1 0 11 0 0 0 0 0 0 1 0 0 0 1 0 0 0 0 0 1 0	0 41 50 1134 50 1134 50 1134 50 1134 10	0 41	0 41  50 1134 22.7 5  S 54 1108 20.5 6  Ru Pa Rt PAT FG S  0 11 0 0 0 0 0  0 0 30/30 7/16 0  6 1 0 0 0 0  0 3 0 6/6 1/30  1 3 0 0 0 0  4 0 0 0 0 0  0 0 1 0 0 0  0 1 0 0 0  1 0 0 0 0	0 41 - 41 50 1134 22.7 95 [S 54 1108 20.5 44  Ru Pa Rt PAT FG S 2 0 11 0 0 0 0 0 0 0 0 30/30 7/16 0 0 6 1 0 0 0 0 0 0 0 1 3 0 6/6 1/3 0 1 3 0 6/6 1/3 0 1 3 0 6/6 1/3 0 0 0 0 1 0 0 0 0 0 0 0 1 0 0 0 0 0 0 1 0 0 0 0

Twilley West	0	0	0	_	_	0	_
DOLPHINS OPPONENTS			36/36 44/44				

FIELD GOALS	1-19	20-29	30-39	940-49	950+
Keyes	3/3	3/5	1/4	0/4	0/0
Moreau	0/1	1/1	0/1	0/0	0/0
DOLPHINS	3/4	4/6	1/5	0/4	0/0
OPPONENTS	3/3	5/7	2/6	0/4	2/3

#### TWO-POINT CONVERSIONS DOLPHINS 0-0, OPPONENTS 1-2

#### SACKS

Branch 11.0, Fernandez 4.0, Bramlett 2.0, Emanuel 2.0, Jacobs 2.0, Riley 2.0, Edmunds 1.0, Nomina 1.0, Richardson 1.0, Woodson 1.0.

#### DOLPHINS 27.0, OPPONENTS 52.0

#### STARTERS OFFENSE

WR - Karl Noonan (14)

- LT \*Doug Crusan (7), Maxie Williams (6), Norm Evans (1)
- LG Charlie Fowler (7), Maxie Williams (6), Billy Neighbors (1)
- C Tom Goode (14)
- RG Billy Neighbors (12), Charlie Fowler (2)
- RT Norm Evans (12), Maxie Williams (2) TE Doug Moreau (10), Larry Seiple (2), \*Jim Cox (1), \*Gene Milton (1)
- WR Howard Twilley (14)
- QB Bob Griese (13), Rick Norton (1)
- RB \*Jim Kiick (12), Stan Mitchell (2) FB - Larry Csonka (9), Jim Kiick (4), Stan

### Mitchell (1) **DEFENSE**

- LDE Jim Riley (8), \*Manny Fernandez (5),
- Fred Woodson (1) LDT - Tom Nomina (13), Ray Jacobs (1)
- RDT Ray Jacobs (10), John Richardson (3), Tom Nomina (1)
- RDE Mel Branch (7), \*Manny Fernandez (7) LLB - \*Randall Edmunds (14)
- MLB Frank Emanuel (12), Ray Jacobs (1), Wahoo McDaniel (1)
- RLB John Bramlett (10), Ed Weisacosky (2), Frank Emanuel (1), Bob Bruggers (1) LCB - Jimmy Warren (14)
- RCB Dick Westmoreland (9), Mack Lamb (4), \*Dick Anderson (1)
- SS Bob Petrella (5), \*Dick Anderson (4), Willie West (4), Dick Westmoreland (1)
- FS \*Dick Anderson (7), Willie West (5), Bob Petrella (2)
- \* Indicates Rookie

PASSING	ATT.	COMP.	YDS.	PCT.	TD	INT.	LG	SCK/LST	RATING
Griese	355	186	2473	52.4	21	16	50	43/372	75.7
Norton	41	17	254	41.5	0	4	65	7/58	32.9
Hammond	26	13	116	50.0	0	2	25	2/11	30.3
Kiick	1	0	0	0.0	0	0	0	0/0	39.6
DOLPHINS OPPONENTS	423 342	216 179	2843 2904	51.1 52.3	21 23	22 22	65 80t	52/441 27/192	67.5 76.7

## **1969 FINAL STATISTICS (3-10-1)**

DATE ODDONIENT COOL	DE 14//	I ATT	Twilley 10	158	15.8 33	1 I	FIELD COALS: 1.40.20.20.20.20.40.40E0.
DATE OPPONENT SCOR			Moreau 10		13.6 35	o l	FIELD GOALS 1-19 20-29 30-39 40-4950+
9/14 at Cincinnati 21- 9/20 at Oakland 17-		24,487	Mitchell 10		12.5 34	0	Kremser 4/4 4/4 5/9 0/5 0/0
9/20 at Oakland 17- 9/28 at Houston 10-		48,477 40,387	Morris 6	65	10.8 29	0	DOLPHINS 4/4 4/4 5/9 0/5 0/0
10/4 OAKLAND 20-		32,668	Boutwell 4	29	7.3 12	0	OPPONENTS9/10 5/9 7/10 3/5 0/2
10/11 SAN DIEGO 14-		33,073	Mertens 2	26	13.0 15	0	
10/19 at Kansas City 10-		47,038	Hines 2	23	11.5 22	0	TWO-POINT CONVERSIONS
10/26 BUFFALO 24		39,194	Pryor 2	-3	-1.5 0	0	DOLPHINS 0-1, OPPONENTS 1-4
11/2 at N.Y. Jets 31-		60,793	Darnall 1	13	13.0 13	0	
11/9 at Boston 17-		10,665	Anderson 1	8	8.0 8	0	SACKS
11/16 at Buffalo 3-2		32,344	DOLPHINS 201	2558	12.7 53t	12	Stanfill 8.0, Edmunds 5.0, Fernandez 4.0
11/23 HOUSTON 7-3	32 L	27,114	OPPONENTS 196		14.5 93t		Richardson 3.0, Riley 3.0, Buoniconti 2.0
11/30 Boston (at Tampa) 23-	38 L	27,179					Weisacosky 2.0, McCullers 1.0.
12/7 DENVER 27-		24,972	INTERCEPTIONS NO.	YDS.	AVG. LG	TD	
12/14 N.Y. JETS 9-2	27 L	42,148			20.4 51		DOLPHINS 28.0, OPPONENTS 53.0
					35.3 40		CTARTERS
TEAM STATISTICS	MIA.	OPP.	Anderson 3 Buoniconti 3		9.0 24		STARTERS
TOTAL FIRST DOWNS	. 224	206	Weisacosky 3	10	3.3 7		OFFENSE
By Rushing		66	Stanfill 2		16.0 17		WR - Jack Clancy (7), Gene Milton (6), Howard
By Passing		126					Twilley (1)
By Penalty	20	14		33 7	33.0 33 7.0 7		LT – Doug Ćrusan (14)
TOTAL NET YARDS		4126					LG - Maxie Williams (12), Larry Little (2)
Average Per Game		294.8	DOLPHINS 18		17.6 51		C – Tom Goode (14)
Total Plays		851	OPPONENTS 29	596	20.6 76	t 3	RG – Larry Little (8), Billy Neighbors (6)
Average Per Play	4.1	4.8					RT - Norm Evans (12), John Boynton (2)
NET YARDS RUSHING	1513	1489	PUNTING NO.	YDS.	AVG. LG	BK	TE - Larry Seiple (8), Doug Moreau (5), *Jim
Average Per Game		106.4	Seiple 80	3263	40.8 66	2	Mertens (1)
Total Rushes		422	Anderson 5		37.6 49	0	WR - Karl Noonan (13), Jimmy Hines (1)
NET YARDS PASSING		2637	DOLPHINS 85		40.6 66	<u> </u>	QB – Bob Griese (9), Rick Norton (5)
Average Per Game		188.4	OPPONENTS 80		40.6 60 44.1 61	0	RB – Jim Kiick (14)
Tackled/Yards Lost	53/481	28/208	OFFUNENTS 80	3320	44.1 01	١	FB - Larry Csonka (11), Stan Mitchell (3)
Gross Yards	2558	2845	DUNT DET NO	VDC	N/G 1.C	<del></del>	
Attempts/Completions	.424/201	404/196	PUNT RET. NO.	YDS.	AVG. LG		DEFENSE
Completion Percentage		48.5	Morris 25	172	6.9 38	0	LDE – Jim Riley (14)
Had Intercepted		18	Anderson 12	82	6.8 29	0	LDT – Manny Fernandez (13), *Bob Heinz (1)
PUNTS/AVERAGE		80/44.1	Beier 5	8	1.6 9	0	RDT – John Richardson (14)
PENALTIES/YARDS		66/840	Milton 1	4	4.0 4	0	RDE - *Bill Stanfill (13), *Norm McBride (1)
FUMBLES/BALL LOST		27/13	Twilley 1	0	0.0	0	LLB – Randall Edmunds (14)
TOUCHDOWNS		37	McCullers 1	0	0.0	0	MLB – Nick Buoniconti (13), Frank Emanuel (1)
By Rushing		9	DOLPHINS 45	266	5.9 38	0	RLB – Ed Weisacosky (14)
By Passing		25	OPPONENTS 30		4.3 22	ŏ	LCB – Jimmy Warren (13), *Lloyd Mumphord (1)
27 1 0000119		3	1				
By Returns	4						
By Returns	4		KICKOEE BET NO	ADc			RCB – *Lloyd Mumphord (8), Dick Westmorland (5), Bob Petrella (1)
	3 4		KICKOFF RET. NO.	YDS.	AVG. LG		RCB – *Lloyd Mumphord (8), Dick Westmorland (5), Bob Petrella (1) SS – Tom Beier (7), Bob Petrella (7)
Score By Quarters 1 2	3 4	Total	Morris 43	1136	<b>AVG. LG</b> 26.4 105t	1	RCB – *Lloyd Mumphord (8), Dick Westmorland (5), Bob Petrella (1)
Score By Quarters 1 2 DOLPHINS 60 79	<b>3 4</b> 33 61	<b>Total</b> - 233	Morris	1136 166	AVG. LG 26.4 105t 20.8 37	1 0	RCB – *Lloyd Mumphord (8), Dick Westmorland (5), Bob Petrella (1) SS – Tom Beier (7), Bob Petrella (7)
Score By Quarters 1 2	3 4	<b>Total</b> - 233	Morris	1136 166 58	AVG. LG 26.4 105t 20.8 37 14.5 17	0 0	RCB – *Lloyd Mumphord (8), Dick Westmorland (5), Bob Petrella (1) SS – Tom Beier (7), Bob Petrella (7)
Score By Quarters         1         2           DOLPHINS         60         79           OPPONENTS         71         97	3 4 33 61 59 105	Total - 233 - 332	Morris	1136 166 58 1	AVG. LG 26.4 105t 20.8 37 14.5 17 0.5 1	1 0 0 0	RCB – *Lloyd Mumphord (8), Dick Westmorland (5), Bob Petrella (1) SS – Tom Beier (7), Bob Petrella (7) FS – Dick Anderson (14)
Score By Quarters         1         2           DOLPHINS         60         79           OPPONENTS         71         97           RUSHING         NO.         YDS	3 4 33 61 59 105	Total - 233 - 332 LG TD	Morris 43 Milton 8 Beier 4 Mertens 2 Hines 1	1136 166 58 1 22	AVG. LG 26.4 105t 20.8 37 14.5 17 0.5 1 22.0 22	0 0 0 0	RCB – *Lloyd Mumphord (8), Dick Westmorland (5), Bob Petrella (1) SS – Tom Beier (7), Bob Petrella (7) FS – Dick Anderson (14)
Score By Quarters         1         2           DOLPHINS	3 4 33 61 59 105 . <b>AVG</b> .	Total - 233 - 332 LG TD 27 9	Morris         43           Milton         8           Beier         4           Mertens         2           Hines         1           Mumphord         1	1136 166 58 1 22 0	AVG. LG 26.4 105t 20.8 37 14.5 17 0.5 1 22.0 22 0.0 0	0 0 0 0 0	RCB – *Lloyd Mumphord (8), Dick Westmorland (5), Bob Petrella (1) SS – Tom Beier (7), Bob Petrella (7) FS – Dick Anderson (14)
Score By Quarters   1	3 4 33 61 59 105 . <b>AVG.</b> 5 3.2 5 4.3	Total - 233 - 332  LG TD 27 9 54t 2	Morris       43         Milton       8         Beier       4         Mertens       2         Hines       1         Mumphord       1         Warren       1	1136 166 58 1 22 0	AVG. LG 26.4 105t 20.8 37 14.5 17 0.5 1 22.0 22 0.0 0 0.0 0	0 0 0 0 0 0	RCB – *Lloyd Mumphord (8), Dick Westmorland (5), Bob Petrella (1) SS – Tom Beier (7), Bob Petrella (7) FS – Dick Anderson (14)
Score By Quarters         1         2           DOLPHINS	3 4 33 61 59 105 . <b>AVG.</b> 5 3.2 5 4.3 0 4.8	Total - 233 - 332  LG TD 27 9 54t 2 37 1	Morris	1136 166 58 1 22 0 0	AVG. LG 26.4 105t 20.8 37 14.5 17 0.5 1 22.0 22 0.0 0 0.0 0 23.1 105t	0 0 0 0 0 0 0	RCB – *Lloyd Mumphord (8), Dick Westmorland (5), Bob Petrella (1) SS – Tom Beier (7), Bob Petrella (7) FS – Dick Anderson (14)
Score By Quarters   1   2   DOLPHINS	3 4 33 61 59 105 . AVG. 5 3.2 6 4.3 0 4.8 2 4.9	Total - 233 - 332  LG TD 27 9 54t 2 37 1 22 0	Morris       43         Milton       8         Beier       4         Mertens       2         Hines       1         Mumphord       1         Warren       1	1136 166 58 1 22 0 0	AVG. LG 26.4 105t 20.8 37 14.5 17 0.5 1 22.0 22 0.0 0 0.0 0	0 0 0 0 0 0	RCB – *Lloyd Mumphord (8), Dick Westmorland (5), Bob Petrella (1) SS – Tom Beier (7), Bob Petrella (7) FS – Dick Anderson (14)
Score By Quarters   1	3 4 33 61 59 105 . AVG. 5 3.2 6 4.3 0 4.8 2 4.9 0 2.9	Total - 233 - 332  LG TD 27 9 54t 2 37 1 22 0 12 0	Morris	1136 166 58 1 22 0 0 1383 1073	AVG. LG 26.4 105t 20.8 37 14.5 17 0.5 1 22.0 22 0.0 0 0.0 0 23.1 105t 22.8 73	1 0 0 0 0 0 0 0 0 0 0 0 0 0 0 0 0 0 0 0	RCB – *Lloyd Mumphord (8), Dick Westmorland (5), Bob Petrella (1) SS – Tom Beier (7), Bob Petrella (7) FS – Dick Anderson (14)
Score By Quarters   1   2   DOLPHINS	3 4 33 61 59 105 . AVG. 5 3.2 6 4.3 0 4.8 2 4.9 0 2.9 2 8.9	Total - 233 - 332  LG TD 27 9 54t 2 37 1 22 0 12 0 27 0	Morris	1136 166 58 1 22 0 0	AVG. LG 26.4 105t 20.8 37 14.5 17 0.5 1 22.0 22 0.0 0 0.0 0 23.1 105t	1 0 0 0 0 0 0 0 0 0 0 0 0 0 0 0 0 0 0 0	RCB – *Lloyd Mumphord (8), Dick Westmorland (5), Bob Petrella (1) SS – Tom Beier (7), Bob Petrella (7) FS – Dick Anderson (14)
Score By Quarters   1	3 4 33 61 59 105 . AVG. 5 3.2 6 4.3 9 4.8 2 4.9 9 2.9 2 8.9 6 2.0	Total - 233 - 332  LG TD 27 9 54t 2 37 1 22 0 12 0 27 0 9 0	Morris	1136 166 58 1 22 0 0 0 1383 1073	AVG. LG 26.4 105t 20.8 37 14.5 17 0.5 1 22.0 22 0.0 0 0.0 0 23.1 105t 22.8 73	1 0 0 0 0 0 0 0 0 0 0 0 0 0 0 0 0 0 0 0	RCB – *Lloyd Mumphord (8), Dick Westmorland (5), Bob Petrella (1) SS – Tom Beier (7), Bob Petrella (7) FS – Dick Anderson (14)
Score By Quarters   1   2   DOLPHINS	3 4 33 61 59 105 . AVG. 6 3.2 6 4.3 9 4.9 9 2.9 2 8.9 6 2.0 7 7.0	Total - 233 - 332  LG TD 27 9 54t 2 37 1 22 0 12 0 27 0 9 0 7 0	Morris	1136 166 58 1 22 0 0 1383 1073 Rt PAT 0 26/27	AVG. LG 26.4 105t 20.8 37 14.5 17 0.5 1 22.0 22 0.0 0 0.0 0 23.1 105t 22.8 73  FG S 2	1 0 0 0 0 0 0 0 0 0 0 0 0 0 0 0 0 0 0 0	RCB – *Lloyd Mumphord (8), Dick Westmorland (5), Bob Petrella (1) SS – Tom Beier (7), Bob Petrella (7) FS – Dick Anderson (14)
Score By Quarters   1   2   DOLPHINS	3 4 33 61 59 105 . AVG. 6 3.2 6 4.3 9 4.8 9 2.9 2 8.9 2 2.9 7 7.0 6 6.0	Total - 233 - 332 LG TD 27 9 54t 2 37 1 22 0 12 0 27 0 9 0 7 0 6 0	Morris	1136 166 58 1 22 0 0 1383 1073 Rt PAT 0 26/27' 0 0	AVG. LG 26.4 105t 20.8 37 14.5 17 0.5 1 22.0 0.0 0 0.0 0 23.1 105t 22.8 73  FG S 2 13/22 0 0 0 0 0 0	1 0 0 0 0 0 0 0 0 0 0 0 0 0 0 0 0 0 0 0	RCB – *Lloyd Mumphord (8), Dick Westmorland (5), Bob Petrella (1) SS – Tom Beier (7), Bob Petrella (7) FS – Dick Anderson (14)
Score By Quarters   1	3 4 33 61 59 105 . AVG. 6 3.2 6 4.3 9 4.8 9 2.9 2 8.9 2 2.9 7 7.0 6 6.0	Total - 233 - 332  LG TD 27 9 54t 2 37 1 22 0 12 0 27 0 9 0 7 0	Morris	1136 166 58 1 22 0 0 1383 1073 Rt PAT 0 26/27' 0 0 0 0 0	AVG. LG 26.4 105t 20.8 37 14.5 17 0.5 1 22.0 02 0.0 0 0.0 0 23.1 105t 22.8 73 FG 5 2 13/22 0 0 0 0 0 0 0 0	1 0 0 0 0 0 0 0 0 0 0 0 0 0 0 0 0 0 0 0	RCB – *Lloyd Mumphord (8), Dick Westmorland (5), Bob Petrella (1) SS – Tom Beier (7), Bob Petrella (7) FS – Dick Anderson (14)
Score By Quarters   1	3 4 33 61 59 105 . AVG. 6 3.2 6 4.3 9 4.8 2 4.9 9 2.9 2 2.9 6 2.0 7 7.0 6 6.0 1 -11.0	Total - 233 - 332 LG TD 27 9 54t 2 37 1 22 0 12 0 27 0 9 0 7 0 6 0	Morris	1136 166 58 1 22 0 0 1383 1073 Rt PAT 0 26/27' 0 0 0 0 0 0	AVG. LG 26.4 105t 20.8 37 14.5 17 0.5 1 22.0 0.0 0 0.0 0 23.1 105t 22.8 73 FG S 2 13/22 0 0 0 0 0 0 0 0 0 0 0 0 0 0 0 0 0	1 0 0 0 0 0 0 0 0 0 0 0 0 0 0 0 0 0 0 0	RCB – *Lloyd Mumphord (8), Dick Westmorland (5), Bob Petrella (1) SS – Tom Beier (7), Bob Petrella (7) FS – Dick Anderson (14)
Score By Quarters   1   2   DOLPHINS	3 4 33 61 59 105 . AVG. 5 3.2 6 4.3 9 4.8 2 4.9 9 2.9 2 8.9 6 6.0 1 -11.0 8 3.8	Total - 233 - 332 LG TD 27 9 54t 2 37 1 22 0 12 0 27 0 9 0 7 0 6 0 -11 0	Morris	1136 166 58 1 22 0 0 1383 1073 Rt PAT 0 26/27' 0 0 0 0 0 0 0 0	AVG. LG 26.4 105t 20.8 37 14.5 17 0.5 1 22.0 22 0.0 0 0.0 0 23.1 105t 22.8 73  FG S 2 13/22 0	1 0 0 0 0 0 0 0 0 0 0 0 0 0 0 0 0 0 0 0	RCB – *Lloyd Mumphord (8), Dick Westmorland (5), Bob Petrella (1) SS – Tom Beier (7), Bob Petrella (7) FS – Dick Anderson (14)
Score By Quarters   1   2   DOLPHINS	3 4 33 61 59 105 . AVG. 5 3.2 6 4.3 9 4.8 2 4.9 9 2.9 2 8.9 6 6.0 1 -11.0 8 3.8	Total  - 233 - 332  LG TD  27 9 544 2 37 1 22 0 12 0 27 0 9 0 7 0 6 0 -11 0  544 12	Morris	1136 166 58 1 22 0 0 1383 1073 Rt PAT 0 26/27' 0 0 0 0 0 0 0 0 0 1	AVG. LG 26.4 105t 20.8 37 14.5 17 0.5 1 22.0 22 0.0 0.0 0 0.0 0 23.1 105t 22.8 73  FG S 2 13/22 0	1 0 0 0 0 0 0 0 0 0 0 0 0 0 0 0 0 0 0 0	RCB – *Lloyd Mumphord (8), Dick Westmorland (5), Bob Petrella (1) SS – Tom Beier (7), Bob Petrella (7) FS – Dick Anderson (14)
Score By Quarters   1   2   DOLPHINS	3 4 33 61 59 105 . AVG. 6 3.2 6 4.3 9 2.9 2 4.9 9 2.9 2 8.9 7 7.0 6 6.0 1 -11.0 8 3.8 9 3.5	Total - 233 - 332  LG TD 27 9 54t 2 37 1 22 0 12 0 27 0 9 0 7 0 6 0 -11 0 54t 12 80t 9	Morris	1136 166 58 1 22 0 0 1383 1073 Rt PAT 0 26/27' 0 0 0 0 0 0 0 0 0 0 0 0 0	AVG. LG 26.4 105t 20.8 37 14.5 17 0.5 1 22.0 22 0.0 0.0 0 0.0 0 23.1 105t 22.8 73  FG S 2 13/22 0	1 0 0 0 0 0 0 0 0 0 0 0 0 0 0 0 0 0 0 0	RCB – *Lloyd Mumphord (8), Dick Westmorland (5), Bob Petrella (1) SS – Tom Beier (7), Bob Petrella (7) FS – Dick Anderson (14)
Score By Quarters   1   2   DOLPHINS	3 4 33 61 59 105 . AVG. 6 3.2 6 4.3 9 2.9 2 4.9 9 2.9 2 8.9 7 7.0 6 6.0 1 -11.0 8 3.8 9 3.5 . AVG.	Total - 233 - 332  LG TD 27 9 54t 2 37 1 22 0 12 0 27 0 9 0 7 0 6 0 -11 0 54t 12 80t 9  LG TD	Morris	1136 166 58 1 22 0 0 1383 1073 Rt PAT 0 26/27' 0 0 0 0 0 0 0 0 0 0 0 0 0 0 0 0 0 0 0	AVG. LG 26.4 105t 26.4 105t 20.8 37 14.5 17 0.5 1 22.0 22 0.0 0 0.0 0 23.1 105t 22.8 73 FG 5 2 13/22 0	1 0 0 0 0 0 0 0 0 0 0 0 0 0 0 0 0 0 0 0	RCB – *Lloyd Mumphord (8), Dick Westmorland (5), Bob Petrella (1) SS – Tom Beier (7), Bob Petrella (7) FS – Dick Anderson (14)
Score By Quarters   1   2   DOLPHINS	3 4 33 61 59 105 . AVG. . AVG. . 4.8 2 4.9 2 8.9 6 2.0 7 6 6.0 1 -11.0 8 3.8 3.5 . AVG.	Total - 233 - 332  LG TD 27 9 54t 2 37 1 22 0 12 0 27 0 9 0 7 0 6 0 -11 0 54t 12 80t 9	Morris	1136 166 58 1 22 0 0 1383 1073 Rt PAT 0 26/27' 0 0 0 0 0 0 0 1 0 2 0 0 0 1 0	AVG. LG 20.8 37 14.5 17 0.5 1 0.5 1 0.0 0	TP 65 60 330 18 18 12 12 6 6 6	RCB – *Lloyd Mumphord (8), Dick Westmorland (5), Bob Petrella (1) SS – Tom Beier (7), Bob Petrella (7) FS – Dick Anderson (14)
Score By Quarters   1   2   DOLPHINS	3 4 33 61 59 105 . AVG. . 3.2 6 4.3 10 4.8 2 4.9 2 8.9 2 8.9 2 8.9 6 2.0 7 7.0 6 1-11.0 8 3.8 3.5 . AVG.	Total - 233 - 332  LG TD 27 9 54t 2 37 1 37 1 12 0 27 0 9 0 7 0 6 0 -11 0 54t 12 80t 9  LG TD 41t 5 53t 1	Morris	1136 166 58 1 22 0 0 1383 1073 Rt PAT 0 26/27' 0 0 0 0 0 0 0 0 0 0 0 0 0 0 0 0 0 0 0	AVG. LG 26.4 105t 20.8 37 14.5 17 0.5 1 22.0 0.0 0 0.0 0 0.0 0 0.0 0 0 0 0 0 0 0 0	TP 65 60 30 18 18 12 12 6 6 6 6	RCB – *Lloyd Mumphord (8), Dick Westmorland (5), Bob Petrella (1) SS – Tom Beier (7), Bob Petrella (7) FS – Dick Anderson (14)
Score By Quarters   1   2   2   DOLPHINS   60   79   79   71   77   77   77   77   77	3 4 33 61 59 105 . AVG. 5 3.2 6 4.3 0 4.8 2 2.9 2 8.9 2 2.0 7 7.0 6 6.0 1 -11.0 8 3.8 3.5 . AVG. 7 14.1 8 15.3 7 10.6	Total - 233 - 332  LG TD 27 9 54t 2 37 1 22 0 12 0 27 9 0 7 0 6 0 -11 0  54t 12 80t 9  LG TD 41t 5 53t 15 27 3	Morris	1136 166 58 1 22 0 0 1383 1073 Rt PAT 0 26/27' 0 0 0 0 0 0 0 0 0 0 0 0 0 0 0 0 0 0 0	AVG. LG  AVG. LG  20.8 37  14.5 17  0.0 0 0  22.0 22  0.0 0 0  23.1 105t  22.8 73  FG S 2  13/22 0 0  0 0 0  0 0 0  0 0 0  0 0 0  0 0 0  0 0 0  0 0 0  10 0 0  10 0 0  13/22 0 0	TP 65 60 30 18 12 12 6 6 6 6 233	RCB – *Lloyd Mumphord (8), Dick Westmorland (5), Bob Petrella (1) SS – Tom Beier (7), Bob Petrella (7) FS – Dick Anderson (14)
Score By Quarters   1   2   DOLPHINS	3 4 33 61 59 105 . AVG. . 3.2 . 4.8 2 4.9 0 2.9 2 8.9 7 7.0 6 1.0 1 -11.0 8 3.8 9 3.5 . AVG. 7 10.6 9 13.8	Total - 233 - 332  LG TD 27 9 54t 2 37 1 22 0 12 0 27 0 9 0 7 0 6 0 -11 0 54t 19 80t 9  LG TD 41t 5 53t 1 27 3 550 1	Morris	1136 166 58 1 22 0 0 1383 1073 Rt PAT 0 26/27' 0 0 0 0 0 0 0 0 0 0 0 0 0 0 0 0 0 0 0	AVG. LG 26.4 105t 20.8 37 14.5 17 0.5 1 22.0 0.0 0 0.0 0 0.0 0 0.0 0 0 0 0 0 0 0 0	TP 65 60 30 18 12 12 6 6 6 6 233	RCB – *Lloyd Mumphord (8), Dick Westmorland (5), Bob Petrella (1) SS – Tom Beier (7), Bob Petrella (7) FS – Dick Anderson (14)
Score By Quarters   1   2   DOLPHINS	3 4 33 61 59 105 . AVG. . 3.2 6 4.3 9 4.8 9 4.8 9 2.9 9 2.9 9 2.9 9 6 6.0 1 -11.0 7 7.0 6 6.0 1 -11.0 8 3.8 9 3.5 . AVG. 7 14.1 8 15.3 7 10.6 9 10.6	Total - 233 - 332  LG TD 27 9 54t 2 37 12 0 12 0 9 0 7 0 6 0 -11 0 54t 12 80t 9  LG TD 41t 5 53t 1 27 3 50 1 50 1	Morris	1136 166 58 1 22 0 0 1383 1073 Rt PAT 0 26/27 0 0 0 0 0 0 0 0 0 0 0 0 0 0 0 0 0 0 0	AVG. LG  AVG. LG  20.8 37  14.5 17  0.0 0 0  22.0 22  0.0 0 0  23.1 105t  22.8 73  FG S 2  13/22 0 0  0 0 0  0 0 0  0 0 0  0 0 0  0 0 0  0 0 0  0 0 0  10 0 0  10 0 0  13/22 0 0	TP 65 60 30 18 12 12 6 6 6 6 233	RCB – *Lloyd Mumphord (8), Dick Westmorland (5), Bob Petrella (1) SS – Tom Beier (7), Bob Petrella (7) FS – Dick Anderson (14)
Score By Quarters   1   2   DOLPHINS	3 4 33 61 59 105 . AVG. 6 3.2 6 4.3 9 4.8 2 4.9 2 8.9 6 2.0 7 7.0 6 6.0 1 -11.0 8 3.8 3.5 . AVG. 7 10.6 9 13.8 9 15.3 7 10.6 9 13.8 9 13.8 9 13.8 9 14.8	Total - 233 - 332  LG TD 27 9 54t 2 37 12 0 12 0 27 0 6 0 6 0 -11 0 54t 12 80t 9  LG TD 41t 5 53t 1 27 3 50t 1 49 0	Morris	1136 166 58 1 22 0 0 1383 1073 Rt PAT 0 26/27' 0 0 0 0 0 0 0 0 0 1 0 0 0 0 0 0 0 0 0 0	AVG. LG  AVG. 8 137  20.8 37  14.5 17  0.5 1  22.0 20  0.0 0  0.0 0  0.0 0  13/22 0  0 0  13/22 0  0 0  13/22 0  0 0  13/24 0  13/24 0  14.5 17  15.5 17  16.5 17  17	: 1 0 0 0 0 0 0 0 0 0 0 0 0 0 0 0 0 0 0	RCB – *Lloyd Mumphord (8), Dick Westmorland (5), Bob Petrella (1) SS – Tom Beier (7), Bob Petrella (7) FS – Dick Anderson (14) * Indicates Rookie
Score By Quarters   1   2   DOLPHINS	3 4 AVG.  AVG.  32 4.9  3.9  4.9  4.9  5.0  4.9  6.0  6.0  6.0  6.0  6.0  6.0  6.0  6	Total - 233 - 332  LG TD 27 9 54t 2 37 1 22 0 12 0 27 0 6 0 6 0 -11 0 54t 12 80t 9  LG TD 41t 5 53t 1 27 3 50 1 42 1 49 0  COMP.	Morris	1136 166 58 1 22 0 0 1383 1073 1073 Rt PAT 0 26/27' 0 0 0 0 0 0 0 0 0 0 1 0 0 0 0	AVG. LG 26.4 105.6 20.8 37 14.5 17 0.5 1 1 22.0 22 0.0 0 0 23.1 105t 22.8 73  FG S 2 13/22 0	: 1 0 0 0 0 0 0 0 0 0 0 0 0 0 0 0 0 0 0	RCB – *Lloyd Mumphord (8), Dick Westmorland (5), Bob Petrella (1) SS – Tom Beier (7), Bob Petrella (7) FS – Dick Anderson (14) * Indicates Rookie
Score By Quarters   1   2   DOLPHINS	3 4 4 8 5 9 105 6 3 2 2 4 9 10 5 6 10 5 9 10 5 6 10 5 9 10 5 6 10 5 10 6 10 6 10 6 10 6 10 6 10	Total - 233 - 332  LG TD 27 9 54t 2 37 12 0 12 0 27 0 6 0 6 0 -11 0 54t 12 80t 9  LG TD 41t 5 53t 1 27 3 50t 1 49 0	Morris	1136 166 58 1 22 0 0 1383 1073 Rt PAT 0 26/27' 0 0 0 0 0 0 0 0 0 0 0 0 0 0 0 4 26/27' 3 32/33:	AVG. LG 20.8 37 14.5 17 0.5 1 0.5 1 0.5 1 0.5 21 0.0 0 0 0 0 0 23.1 105t 22.8 73  FG 5 2 13/22 0	: 1 0 0 0 0 0 0 0 0 0 0 0 0 0 0 0 0 0 0	RCB - *Lloyd Mumphord (8), Dick Westmorland (5), Bob Petrella (1) SS - Tom Beier (7), Bob Petrella (7) FS - Dick Anderson (14)  * Indicates Rookie  T. LG SCK/LST RATING S 53t 33/289 56.9
Score By Quarters   1   2   DOLPHINS	3 4 AVG.  AVG.  33 61 AVG.  32 4.9 4.9 4.9 4.9 4.9 4.9 4.9 4.7 7.7 0.0 5.6 6.0 1.11.0 3.5 7.10.1 3.5 8.7 10.6 8.9 11.5 3.5 7.1 10.6 8.9 11.5 3.5 7.1 10.6 8.9 11.5 3.5 7.1 10.6 8.9 11.5 3.5 7.1 10.6 8.9 11.5 3.5 7.1 10.6 8.9 11.5 3.5 7.1 10.6 8.9 11.5 3.5 7.1 10.6 8.9 11.5 11.5 3.5 7.1 10.6 8.9 11.5 11.5 3.5 7.1 10.6 8.9 11.5 11.5 3.5 7.1 10.6 8.9 11.5 11.5 3.5 7.1 10.6 8.9 11.5 11.5 11.5 11.5 11.5 11.5 11.5 11	Total - 233 - 332  LG TD 27 9 54t 2 37 1 22 0 12 0 27 9 6 0 -11 0 54t 12 80t 9 LG TD 41t 5 53t 1 27 3 53t 1 42 1 49 0  COMP. 121 65	Morris	1136 166 58 1 22 0 0 1383 1073 1073 0 26/27' 0 0 0 0 0 0 0 0 0 0 0 0 0 0 0 0 0 0 0	AVG. LG 26.4 105t 20.8 37 14.5 17 0.5 1 22.0 0 0 0.0 0 0.0 0 23.1 105t 22.8 73  FG S 2 13/22 0	: 1 0 0 0 0 0 0 0 0 0 0 0 0 0 0 0 0 0 0	RCB - *Lloyd Mumphord (8), Dick Westmorland (5), Bob Petrella (1) SS - Tom Beier (7), Bob Petrella (7) FS - Dick Anderson (14)  * Indicates Rookie  I. LG SCK/LST RATING S 531 33/289 56.9 1 29 18/175 32.2
Score By Quarters   1   2   2   2   2   0   7   9   9	3 4 4 33 61 59 105 59 105 59 105 59 105 59 105 59 105 59 105 59 105 59 105 59 105 59 105 59 105 59 105 59 105 105 105 105 105 105 105 105 105 105	Total - 233 - 332  LG TD 27 9 54t 2 37 1 22 0 12 0 27 0 9 0 7 0 6 0 -11 0 54t 12 80t 9  LG TD 41t 5 53t 1 27 3 500 1 42 1 49 0  COMP.  121 655 14	Morris	1136 166 58 1 222 0 0 1383 1073 1073 Rt PAT 0 26/27 0 0 0 0 0 0 0 0 0 0 1 0 0 0 0	AVG. LG 20.8 37 14.5 17 0.5 1 122.0 22 0.0 0 0 0.5 1 1 22.8 73  FG S 2 3/22 0	1 0 0 0 0 0 0 0 0 0 0 0 0 0 0 0 0 0 0 0	RCB - *Lloyd Mumphord (8), Dick Westmorland (5), Bob Petrella (1) SS - Tom Beier (7), Bob Petrella (7) FS - Dick Anderson (14)  * Indicates Rookie  T. LG SCK/LST RATING 5 53t 33/289 56.9 1 29 18/175 32.2 2 42 2/17 43.0
Score By Quarters   1   2   DOLPHINS	3 4 AVG.  AVG.  33 61 AVG.  32 4.9 4.9 4.9 4.9 4.9 4.9 4.9 4.7 7.7 0.0 5.6 6.0 1.11.0 3.5 7.10.1 3.5 8.7 10.6 8.9 11.5 3.5 7.1 10.6 8.9 11.5 3.5 7.1 10.6 8.9 11.5 3.5 7.1 10.6 8.9 11.5 3.5 7.1 10.6 8.9 11.5 3.5 7.1 10.6 8.9 11.5 3.5 7.1 10.6 8.9 11.5 3.5 7.1 10.6 8.9 11.5 11.5 3.5 7.1 10.6 8.9 11.5 11.5 3.5 7.1 10.6 8.9 11.5 11.5 3.5 7.1 10.6 8.9 11.5 11.5 3.5 7.1 10.6 8.9 11.5 11.5 11.5 11.5 11.5 11.5 11.5 11	Total - 233 - 332  LG TD 27 9 54t 2 37 1 22 0 12 0 27 9 6 0 -11 0 54t 12 80t 9 LG TD 41t 5 53t 1 27 3 53t 1 42 1 49 0  COMP. 121 65	Morris	1136 166 58 1 22 0 0 1383 1073 1073 0 26/27' 0 0 0 0 0 0 0 0 0 0 0 0 0 0 0 0 0 0 0	AVG. LG 26.4 105t 20.8 37 14.5 17 0.5 1 22.0 0 0 0.0 0 0.0 0 23.1 105t 22.8 73  FG S 2 13/22 0	: 1 0 0 0 0 0 0 0 0 0 0 0 0 0 0 0 0 0 0	RCB - *Lloyd Mumphord (8), Dick Westmorland (5), Bob Petrella (1) SS - Tom Beier (7), Bob Petrella (7) FS - Dick Anderson (14)  * Indicates Rookie  T. LG SCK/LST RATING 5 53t 33/289 56.9 1 29 18/175 32.2 2 42 2/17 43.0

2077 2637

47.4 48.5

12 25

29 18

53t 93t

53/481

28/208

42.9

71.8

424 404

201 196

DOLPHINS .....

OPPONENTS ......

## 1970 FINAL STATISTICS (10-4)

DATE OPPONENT SCOR	E W/	L ATT.	Csonka	11	94	8.5	54	o	SACKS
		27,265	Noonan	10	186	18.6	51t	1	Stanfill 6.0, Fernandez 4.5, J. Richardson 2.5,
9/20 at Boston 14-27 9/27 at Houston 20-10		38,779	W. Richardson	7	67	9.6	27	1	
10/3 OAKLAND 20-13		54,412	Mitchell	6	85	14.2	36t		Riley 2.0, Anderson 1.0.
10/10 at N.Y. Jets 20-6	W	61,801	Seiple	2	14	7.0	7	0	DOLPHINS 16.0, OPPONENTS 36.0
10/18 at Buffalo 33-14		40,820	Mandich	1	3	3.0	3t	1	
10/25 CLEVELAND 0-28		70,872	DOLPHINS	159	2284	14.4	54	15	STARTERS
11/1 at Baltimore 0-35	Ĺ	59.305	OPPONENTS	234	2708	11.6	46	17	OFFENSE
11/8 at Philadelphia 17-24		53,149							WR - Paul Warfield (11), Karl Noonan (3)
11/15 NEW ORLEANS 21-10		41,557	INTERCEPTIONS	NO.	YDS.	AVG.	LG	TD	LT – Doug Crusan (14)
11/22 BALTIMORE 34-17		63,362	Anderson	8	191	23.9	86	0	LG - Maxie Williams (9), Bob Kuechenberg (5)
11/30 at Atlanta 20-7	W	53,303	Scott	5	112	22.4	47	0	C – Bob DeMarco (11), Carl Mauck (3)
12/6 BOSTON 37-20		46,370	Mumphord	5	35	7.0	32t	1	RG – Larry Little (14)
12/13 N.Y. JETS 16-10		71,892	Johnson	3	29	9.7	21	o l	RT – Norm Evans (14)
12/20 BUFFALO 45-7	W	64,957	Brown	1	32	32.0	32	ő	WR - Howard Twilley (13), Willie Richardson (1)
12/20 BOTTALO 43-7	**	04,737	Davis	1	15	15.0	15	ŏ	TE – Marv Fleming (14)
TEAM STATISTICS	MIA.	OPP.							QB – Bob Griese (14)
			DOLPHINS	23	414	18.0	86	1	RB – Jim Kiick (14)
TOTAL FIRST DOWNS		226	OPPONENTS	19	258	13.6	56t	1	FB – Larry Csonka (14)
By Rushing	106	82						<u> </u>	
By Passing		128	PUNTING	NO.	YDS.	AVG.	LG	BK	DEFENSE
By Penalty		16	Seiple	58	2392	41.2	67	0	LDE – Jim Riley (14)
TOTAL NET YARDS		4004	DOLPHINS	58	2392	41.2	67	0	LDT - Manny Fernandez (12), Frank Cornish
Average Per Game	288.5	286.0	OPPONENTS	63	2624	41.7	62	0	(1), Bob Heinz (1)
Total Plays	827	808	OFFOINEIN13	03	2024	41./	02	١	RDT – John Richardson (14)
Average Per Play		5.0	DUNT DET	NO	VDC	A\/C	10	<del>_</del>	RDE – Bill Stanfill (14)
NET YARDS RUSHING		1453	PUNT RET.	NO.	YDS.	AVG.	LG	_	LLB – Doug Swift (8), Ted Davis (6)
Average Per Game		103.8	Scott	27	290	10.7	77t		MLB – Nick Buoniconti (14)
Total Rushes		387	Morris	2	-1	-0.5	0	0	RLB – *Mike Kolen (14)
NET YARDS PASSING		2551	Anderson	1	6	6.0	6	0	LCB – *Curtis Johnson (14)
Average Per Game		182.2	DOLPHINS	30	295	9.8	77t	1	RCB – Lloyd Mumphord (14)
Tackled/Yards Lost		16/157	OPPONENTS	21	241	12.1	80t		SS – Dick Anderson (13), *Jake Scott (1)
Gross Yards		2708						_	FS - *Jake Scott (13), Dick Anderson (1)
Attempts/Completions			KICKOFF RET.	NO.	YDS.	AVG.	LG	TD	
Completion Percentage		58.0	Morris	28	812	29.0	96t	l	* Indicates Rookie
Had Intercepted	19	23	Ginn	5	59	11.8	26	o l	
PUNTS/AVERAGE	58/41.2	63/41.7	Scott	4	117	29.3	42	ŏ	
PENALTIES/YARDS		68/704	Mitchell	4	35	8.8	17	ŏΙ	
FUMBLES/BALL LOST	24/11	24/15	Seiple	2	5	2.5	3	οl	
TOUCHDOWNS	33	28	Mandich	2	0	0.0	0	ŏ	
By Rushing		8	Anderson	1	8	8.0	8	ŏ	
By Passing	15	17	Foley	1	0	0.0	0	ŏ	
By Returns	4	3	Brown	i	0	0.0	0	ŏ	
Score By Quarters 1 2	3 4	Total	DOLPHINS	48	1036	21.6	96t		
DOLPHINS 82 84	45 86	- 297	OPPONENTS	55	1142	20.8	99t	1	
<b>OPPONENTS</b> 35 85	45 63	- 228	SCORING	Ru Pa	Rt F	PAT F	G S	TP	
			Yepremian			/31 22/2		97	
RUSHING NO. YDS.	AVG.	LG TD				0	0 0	36	
Csonka 193 874	4.5	53 6	Warfield Csonka			0	0 0	36	
Kiick 191 658	3.4	56 6				0	0 0	36	
Morris 60 409	6.8	40 0	Kiick				0 0	30	
Griese 26 89	3.4	16 2	Twilley			0	0 0	12	
Mitchell 8 23	2.9	9 0	Griese Mumphord			0	0 0	12	
Seiple	10.5	24 0				0	0 0	6	
Warfield	6.5	16 0	Mandich Noonan			0	0 0	6	
Stofa	2.5	4 0	W. Richardson	0 1	•	0	0 0	6	
Pryor 2 0	0.0	0 0							
Ginn 5 -1	-0.2	8 0	Scott	0 0		0	0 0	6	
Noonan	-9.0	-9 0	Morris			0	0 0	6	
			Mitchell	0 1		0	0 0	6	
DOLPHINS 492 2082	4.2		Kremser	0 0		2/2 0/		2	
OPPONENTS 387 1453	3.8	26 8	DOLPHINS			33 22/3			
DECENTING NO 1/20	A1 /C	IC TO	OPPONENTS	8 17	327/	28 11/2	2 0	228	
RECEIVING NO. YDS.	AVG.	LG TD	FIELD COALS		0.00.00	20000	0		
Kiick 42 497	11.8	47 0	FIELD GOALS			30-394		50+	
Warfield 28 703	25.1	54 6	Yepremian	. 4/4	2/3	5/611		0/1	
Twilley 22 281	12.8	23t 5	Kremser	0/0	0/1	0/0	0/0	0/0	
Fleming	11.4	36 0	DOLPHINS		2/4	5/611/	/15	0/1	
Morris 12 149	12.4	50 0	OPPONENTS .		3/4	2/3		0/3	
			!						
	ATT.	COMP.	YDS.	PC		TD		IN	
Griese	245	142	2019	58		12		1	
Stofa	53	16	240	30		3			2 52t 5/45 49.3
Kiick	1	1	25	100	0.0	0			0 25 0/0 118.8

2284

2708

53.2 58.0

15 17

19 22

DOLPHINS .......
OPPONENTS .....

299

403

159 234

36/327 16/157

54 46

68.5 69.8

### **1971 FINAL STATISTICS (10-3-1)**

DATE	OPPONENT	SCORE	W/I	ATT.
9/19	at Denver	10-10	) T	50,499
9/26	at Buffalo	29-14		44,626
10/3	N.Y. JETS	10-14		67,161
10/10	at Cincinnati	23-13		59,090
10/17	NEW ENGLAN		W	56,222
10/24	at N.Y. Jets	30-14		61,170
10/31	at Los Angeles			68,386
11/7	BUFFALO	34-0	W	57,748
11/14	PITTSBURGH	24-21	W	63,178
11/21	BALTIMORE	17-14		73,063
11/29	CHICAGO	34-3	W	73,071
12/5	at New Englan			60,110
12/11	at Baltimore	3-14		59,293
12/19	GREEN BAY	27-6	W	74,215
TEAM	STATISTICS		MIA.	OPP.
TOTAL	FIRST DOWN	S	232	214
	Rushing		121	93
	Passing		94	111
Bý F	Penalty		17	10
TOTAL	Penalty _ NET YARDS		4412	3661
Ave	rage Per Game		315.1	261.5
	al Plays		803	791
	rage Per Play		5.4	4.7
	ards rushing		2429	1661
	rage Per Game		173.5	118.6
	al Rushes		486	403
	ARDS PASSING		1983	2000
	rage Per Game		141.6	142.9
	kled/Yards Lost			35/293
	ss Yards		2248	2293
	empts/Completi			
	npletion Percen		53.2	56.7
Hac	Intercepted		10	17
PUNIS	S/AVERAGE	5	2/40.1	72/40.7
renal	TIES/YARDS	6		64/561
LONG	LES/BALL LOST		22/13	38/14
	HDOWNS		33 11	21 10
	Rushing			
By I	Passing		20 2	10 1
ву і	Returns		2	I
Score	By Quarters 1	2	3 4	Total

DOLPHINS	81	76	79 79	-	315
OPPONENTS	65	23	44 42	-	174
RUSHING	NO.	YDS.	AVG.	LG	TD
Csonka	195	1051	5.4	28	7
Kiick	162	738	4.6	34	3
Morris	57	315	5.5	51	1
Warfield	9	115	12.8	39	0
Ginn	22	97	4.4	46	0
Griese	26	82	3.2	21	0
Leigh	5	15	3.0	7	0
Seiple	1	14	14.0	14	0
Cole	3	11	3.7	4	0
Mira	6	-9	-1.5	0	0
DOLPHINS	486	2429	4.9	51	11
OPPONENTS	403	1661	4.1	46	10

RECEIVING	NO.	YDS.	AVG.	LG	TD
Warfield	43	996	23.2	86t	11
Kiick	40	338	8.5	27	0
Twilley	23	349	15.2	41	4
Fleming	13	137	10.5	23	2
Csonka	13	113	8.7	25	1
Noonan	10	180	18.0	43	0
Stowe	5	68	13.6	21	1

Morris	5	16	3.2	11	0
Mandich	3	19	6.3	10	1
Seiple	1	32	32.0	32	0
DOLPHINS	156	2248	14.4	86t	20
OPPONENTS	206	2293	11.1	51	10
INTERCEPTIONS	NO.	YDS.	AVG.	LG	TD
Scott	7	34	4.9	21	0
Foley	4	14	3.5	18	0
Johnson	2	34	17.0	34	0
Anderson	2	33	16.5	33	0
Buoniconti	1	16	16.0	16	0
Swift	1	12	12.0	12	0
DOLPHINS	17	143	9.0	34	0
OPPONENTS	10	166	16.6	53t	1
PUNTING	NO.	YDS.	AVG.	LG	BK
Seiple	52	2087	40.1	73	1
DOLPHINS	52	2087	40.1	73	1
OPPONENTS	72	2935	40.4	58	0

PUNT RET.	NO.	YDS.	AVG.	LG	TD
Scott Anderson	33 8	318 114	9.6 14.3	31 47	0
DOLPHINS OPPONENTS	41 26	432 106	10.5 4.1	47 29	0
KICKOFF RET.	NO.	YDS.	AVG.	LG	TD
Morris	15 10 4 3	423 252 99	28.2 25.2 24.8	94t 35 31	1 0

806 25.2

59 1180 20.0

DOLPHINS ....

OPPONENTS

73 58 0

35 0

SCORING	Ru	Pa	Rt	PAT	FG	S	TP
Yepremian	0	0	0	33/33	28/40	0	117
Warfield	0	11	0	0	0	0	66
Csonka	7	1	0	0	0	0	48
Twilley	0	4	0	0	0	0	24
Kiick	3	0	0	0	0	0	18
Fleming	0	2	0	0	0	0	12
Morris	1	0	1	0	0	0	12
Johnson	0	0	1	0	0	0	6
Mandich	0	1	0	0	0	0	6
Stowe	0	1	0	0	0	0	6
DOLPHINS	11	20	2	33/33	28/40	0	315
OPPONENTS	10	10	1	21/21	9/21	0	174

FIELD GOALS	1-19	20-2	9 30-3	940-4	950+
Yepremian	7/7	8/8	6/11	7/12	0/2
DOLPHINS OPPONENTS					

### SACKS

Fernandez 8.0, Riley 7.5, Stanfill 6.5, Heinz 5.0, Cornish 2.0, Swift 2.0, Anderson 1.0, Buoniconti 1.0, Den Herder 1.0, Powell 1.0.

DOLPHINS 35.0, OPPONENTS 25.0

#### STARTERS OFFENSE

WR - Paul Warfield (14) LT - Doug Crusan (14) LG - Bob Kuechenberg (14)

C – Bob DeMarco (14) RG – Larry Little (14)

RT – Norm Evans (14) TE - Marv Fleming (13), Jim Mandich (1) WR – Howard Twilley (12), \*Otto Stowe (2) QB – Bob Griese (13), George Mira (1)

RB - Jim Kiick (11), Mercury Morris (3)

FB - Larry Csonka (14)

#### **DEFENSE**

LDE - Jim Riley (13), Bob Heinz (1) LDT – Manny Fernandez (14)

RDT – Bob Heinz (7), John Richardson (5), Frank Cornish (2)

RDE - Bob Stanfill (12), Bob Heinz (2) LLB - Doug Swift (14) MLB - Nick Buoniconti (14)

RLB - Mike Kolen (10), Jesse Powell (3), Bob Matheson (1)

LCB - Tim Foley (14) RCB - Curtis Johnson (10), Lloyd Mumphord (4) SS - Dick Anderson (14)

FS - Jake Scott (14) \* Indicates Rookie

PASSING ATT. COMP. YDS. PCT. TD INT. LG SCK/LST RATING 19 23/248 90.9 Griese..... 263 145 2089 55.1 9 86t Mira.... 51.9 159 43 30 36.7 2/17 DOLPHINS 2248 53.2 25/265 87.0 293 156 86t 20 10 OPPONENTS ..... 17 363 206 2293 56.8 10 51 35/293 65.4

# 1972 FINAL STATISTICS (14-0)

DATE OPPONENT SCORE W/L	ATT. Fleming	13	156	12.0	31	1	FIELD GOALS 1-19 20-29 30-39 40-4950+
	70.72/ Mandich	11	168	15.3	39	3	
	75,069 Csonka	5	48	9.6	14	0	
	45,766 Ginn	1	23	23.0	23	0	DOLPHINS 7/7 3/3 7/8 4/11 3/8
	61,720 DOLPHINS	144	2235	15.5	51t	17	OPPONENTS 3/3 2/4 3/3 1/4 0/2
	78,212 OPPONENTS	178	2029	11.4	82t	10	CACKC
	78.175						SACKS
	59,303 INTERCEPTIONS	NO.	YDS.	AVG.	LG	TD	Den Herder 10.5, Stanfill 10.0, Fernandez 5.0
	45,659 Scott	5	73	14.6	31	0	Matheson 2.5, Heinz 2.0, Buoniconti 1.0,
	78,148 Mumphord	4	50	12.5	28t	1	Dunaway 1.0, M. Moore 1.0, Swift 1.0.
	78,166 Anderson	3	34	11.3	22	0	DOLPHINS 34.0, OPPONENTS 21.0
	78,190 Foley	3	25	8.3	15	0	
	60,144 Johnson	3	20	6.7	13	0	STARTERS
	62,728 Swift	3	5	1.7	4	0	OFFENSE
12/16 BALTIMORE 16-0 W	78,202 Buoniconti	2	17	8.5	10	0	WR – Paul Warfield (11), Otto Stowe (3)
TEAM STATISTICS MIA.	OPP. Babb Den Herder	1	24 24	24.0 24.0	24 24	0	LT – Doug Crusan (10), Wayne Moore (4)
		1	14	14.0	14	0	LG – Bob Kuechenberg (14)
TOTAL FIRST DOWNS 291						_	C – Jim Langer (14)
By Rushing	76 DOLPHINS 96 OPPONENTS	26	286	11.0	31	1	RG – Larry Little (14) RT – Norm Evans (14)
,	96 OPPONENTS	12	249	20.8	43	2	TE – Mary Fleming (14)
By Penalty 19 TOTAL NET YARDS 5036	3297 PUNTING	NO.	YDS.	AVG.	16	R/	WR – Howard Twilley (11), Marlon Briscoe (3)
Average Per Game 359.1	225.5				LG_		QB – Earl Morrall (9), Bob Griese (5)
Total Plays 893	3eipie	36	1437	39.9	54	0	RB – Mercury Morris (11), Jim Kiick (3)
Average Per Play 5.6	4 2 Louinage	4	150 147	37.5 36.8	42 45	0	FB – Larry Csonka (14)
NET YARDS RUSHING 2960	1548 Anderson				_	_	, , , ,
Average Per Game 210.8	110.6 DOLPHINS	44	1734	39.4	54	0	DEFENSE
Total Rushes 613	389 OPPONENTS	63	2613	41.8	67	2	LDE – Vern Den Herder (14)
NET YARDS PASSING 2076	1749 <del></del>	NO	VDC	41/6	1.0	TD.	LDT – Manny Fernandez (14)
Average Per Game 148.3	124.9 <b>PUNT RET.</b>	NO.	YDS.	AVG.			RDT – Bob Heinz (8), Jim Dunaway (6)
	34/280 Leigh	22	210	9.5	27	0	RDE – Bill Stanfill (14)
Gross Yards	2029 Scott	13	100	7.7	15	0	LLB – Doug Swift (14)
Attempts/Completions259/144 3	E4.4	5	19	3.8	17	0	MLB – Nick Buoniconti (14) RLB – Mike Kolen (13), Bob Matheson (1)
Completion Percentage 55.6 Had Intercepted 12	DOLPHINS	40	329	8.2	27	0	LCB – Tim Foley (13), Curtis Johnson (1)
PUNTS/AVERAGE 44/39.4 6		17	67	3.9	13	0	RCB – Curtis Johnson (13), Tim Foley (1)
	70//50	NIO	VDC	41/6	1.0		SS – Jake Scott (13), Dick Anderson (1)
FUMBLES/BALL LOST 25/16	32/20 KICKOFF RET.	NO.	YDS.	AVG.	LG	TD	FS – Dick Anderson (13), Jake Scott (1)
TOUCHDOWNS 45	21 Morris	14	334	23.9	33	0	
By Rushing 26	8 Leigh	6	153 34	25.5	45 17	0	
By Passing 17	10 Matheson	2	25	17.0 25.0	25	0	
By Returns 2	Ginn Briscoe	1	0	0.0	0	0	
Score By Quarters 1 2 3 4							
	Total DOLPHINS  385 OPPONENTS	24 56	546 1283	22.8 22.9	45 39	0	
	- 385 - 171 ————	30	1203	22.7	37	U	
<b>OPPONENTS</b> 36 47 29 59	SCORING	Ru Pa	a Rt F	PAT F	G S	TP	
RUSHING NO. YDS. AVG. I	G TD Yepremian			45 24/3		115	
					0 0	72	
	45 6 Morris				0 0	36	
	26 5 Kiick				0 0	36	
	20 5 Briscoe		1 0		0 0	24	
	10 0 Mandich	0 3	3 0		0 0	18	
	31t 1 Twilley	0 3			0 0	18	
	21 0   Warfield				0 0	18	
Griese	5 1 Stowe				0 0	12	
Del Gaizo 1 0 0.0	0 0 Anderson				0 0	6	
	45 26 Fleming				0 0	6	
	40 0 Ginn		, ,		0 0	6	
	Griese				0 0	6	
RECEIVING NO. YDS. AVG. I	Morrall  G TD Mumphord				0 0	6	
						_	
	47 3 <b>DOLPHINS</b> 15 1 <b>OPPONENTS</b>			45 24/3			
	15 1 <b>OPPONENTS</b>	8 TC	J 318/	∠1 9/1	0 0	1/1	
,	51t 4						
Morris	34 0 49 2						

PASSING	ATT.	COMP.	YDS.	PCT.	TD	INT.	LG	SCK/LST	RATING
Morrall	150	83	1360	55.3	11	7	49	14/114	91.0
Griese	97	53	638	54.6	4	4	39	7/45	71.6
Del Gaizo	9	5	165	55.6	2	1	51t	0/0	100.5
Briscoe	3	3	72	100.0	0	0	26	0/0	118.8
DOLPHINS OPPONENTS	259 348	144 178	2235 2029	55.6 51.1	17 10	12 26	51t 82t	21/159 34/280	86.9 47.5

### 1973 FINAL STATISTICS (12-2)

16   SAN FRANCISCO   21-13   W   68,275   23   at Oakland   7-12   C   74,121   W   62,508   C   74,121   W   62,508   C   74,121   W   62,508   C   74,121   W   62,508   C   74,121   C   74,121   W   62,508   C   74,121   C	DATE	OPPON	ENT S	CORE		W/L	-	ATT.
23	9/16	SAN FRA	NCISCO	21-1	3	W	68.	275
100 NEW ENGLAND 44-23   W 62,508	9/23	at Oakla	nd	7-1	2	L		
175 at Cleveland   17-9   W 72,070	9/30	NEW EN	GLAND	44-2	23	W		
	10/7					W	63,	850
228 at New England   30-14   W   57,591	10/15	at Clevel	and	17-9	)	W	72,	070
	10/21						65,	241
171 BALTIMORE	10/28						57,	617
/18 at Buffalo       17-0       W 77,138         /22 at Dallas       14-7       W 58,089         //2 at Dallas       14-7       W 58,089         //2 at Dallas       14-7       W 58,089         //2 at Baltimore       3-16       L 41,005         //3 at Baltimore       3-16       L 41,005         //4 DETAL FIRST DOWNS       215       195         PTAL FIRST DOWNS       215       195         By Rushing       111       109         By Penalty       13       389         By Penalty       13       3284         TOTAL NET YARDS       4103       3281         Average Per Game       293.1       234         TOTAL Plays       776       876         Average Per Game       180.1       142.2         Total Plays       5.3       3.7         Average Per Game       180.1       142.2         Total Rushes       507       511         TYARDS PASSING       1582       1290         Average Per Game       113.0       92.1         Tackled/Yards Lost       13/93       45/314         Gross Yards       1675       1604         Attempts/Completions       256/13	11/4							
	11/11							
MISTATISTICS	12/3							
AM STATISTICS MIA. OPP STAL FIRST DOWNS 215 195 By Rushing 111 109 By Passing 91 78 By Penalty 13 8 Fried Down: Made/Att 67/175 86/231 TAL NET YARDS 4103 3281 Average Per Game 293.1 234 Average Per Game 180.1 142.2 TOTAL PILY ARDS USHING 2521 1991 Average Per Game 180.1 142.2 TOTAL Rushes 507 511 TI YARDS RUSHING 2521 1991 Average Per Game 180.1 142.2 TOTAL Rushes 507 511 TI TARDS PASSING 1582 1290 Average Per Game 113.0 92.1 TACKLED/AVERAGE 13/93 45/314 Gross Yards 1675 1604 Attempts/Completions 256/133 320/151 Completion Percentage 52.0 47.2 Had Intercepted 12 27 NTS/AVERAGE 48/42.3 76/384 AUTIES/YARDS 52/416 61/616 MBLES/BALL LOST 22/16 29/8 MUCHDOWNS 38 15 By Rushing 16 10 By Passing 17 5 By Returns 5 0 35 46 0 150  ISHING NO. YDS. AVG. LG TD ONE BY Quarters 1 2 3 4 OTTotal DIPHINS 19 50 35 46 0 150  ISHING NO. YDS. AVG. LG TD ONE 34 134 5.6 30 0 ISHING NO. YDS. AVG. LG TD ONE 34 134 5.6 30 0 ISHING 15 15 0 15 0 ISHING 15 25 25 0 ISHINS 507 2521 5.0 70t 16	12/9							
DTAL FIRST DOWNS	12/13	DETROI		34-7		VV	33,	3/3
DTAL FIRST DOWNS	ГΕΔΜ	STATIST	CS		М	ΙΔ	_	)PP
By Rushing 111 199 By Passing 91 78 By Passing 91 78 By Penalty 13 8 By Penalty 14103 282 Average Per Game 293.1 234.4 Total Plays 776 876 Average Per Jay 5.3 3.7 TYARDS RUSHING 2521 1991 Average Per Game 180.1 142.2 Total Rushes 507 511 TYARDS RUSHING 5251 1991 Average Per Game 1180.1 142.2 Total Rushes 507 511 TYARDS PASSING 1582 1290 Average Per Game 113.0 92.1 Tackled/Yards Lost. 13/93 45/314 Gross Yards 1675 1604 Attempts/Completions 256/133 320/151 Completion Percentage 52.0 47.2 Had Intercepted 12 12 NTS/AVERAGE 48/42.3 76/38.4 NALTIES/YARDS 52/416 61/616 By Rushing 16 10 By Rushing 17 59 By Returns 5 0  DIPHINS 106 117 53 67 0 343 PPONENTS 19 50 35 46 0 150  DIPHINS 107 19 50 35 46 0 150  DIPHINS 149 954 6.4 70t 10 ck 76 257 3.4 32 0 Ck 76 257 3.4 32 0 Ck 76 257 3.4 32 1 Ck 77 252 251 5.0 70t 16								
By Passing         91         78           By Penalty         13         38           By Penalty         13         33           By Penalty         13         384           Thrid Down: Made/Att.         67175         86/231           DTAL NET YARDS         4103         3281           Average Per Game         293.1         234.4           Total Plays         776         876           Average Per Play         5.3         3.7           TY PARDS RUSHING         2521         191           Average Per Game         180.1         142.2           Total Rushes         507         511           TY ARDS PASSING         1582         129           Average Per Game         113.0         92.1           Tackled/Yards Lost         13/93         45/314           Attempts/Completions         256/133         320/151           Completion Percentage         52.0         47.2           Had Intercepted         12         21           NIS/AVERAGE         48/42.3         76/38.4           MALTIES/YARDS         52/416         61/616           MBLES/BALL LOST         22/16         29/8           UCHDOWNS								
By Penalty								
Third Down: Made/Att 67/175 86/231 Third NET YARDS 4103 3281 Average Per Game 293.1 234, 4 Total Plays 776 Average Per Jay 53 3.7 TYARDS RUSHING 2521 1991 Average Per Game 180.1 142.2 Total Rushes 507								
JTAL NET YARDS.       4103       3281         Average Per Game       293.1       234.4         Total Plays       776       876         Average Per Play       5.3       3.7         TY YARDS RUSHING       2521       1994         Average Per Game       180.1       142.2         Total Rushes       507       511         TY YARDS PASSING       1582       1294         Average Per Game       113.0       45.731         Average Per Game       113.0       45.731         Actempts/Completions       256/133       320/151         Completion Percentage       52.0       47.2         Attempts/Completions       252/13       320/151         Completion Percentage       52.0       47.2         Had Intercepted       12       21         NIS/AVERAGE       48/42.3       76/38.4         MALTIES/YARDS       52/416       61/616         MBLES/BALL LOST       22/16       29/8         UCHDOWNS       38       15         By Ressing       17       5         By Returns       5       0         Ore By Quarters       1       2       3       4 OTTotal							86/	
Average Per Game 293.1 234.4 Total Plays 776 876 Average Per Play 5.3 3.7 TYARDS RUSHING 2521 1991 Average Per Game 180.1 142.2 Total Rushes 507 511 Total R								
Total Plays								
Average Per Play 5.3 3.7  TY YARDS RUSHING 2521 1991 Average Per Game 180.1 142.2  Total Rushes 507 511  TY ARDS PASSING 1582 1292  Average Per Game 113.0 92.1  Tackled/Yards Lost 13/93 45/314  Attempts/Completions 256/133 320/151  Completion Percentage 52.0 47.2  Attempts/Completions 256/133 320/151  Completion Percentage 52.0 47.2  Attal Intercepted 12 21  AVEXPERAGE 48/42.3 76/38.4  NALTIES/YARDS 52/416 61/616  MBLES/BALL LOST 22/16 29/8  NUCHDOWNS 38 15  By Rushing 16 10  By Passing 17 5  By Returns 50  ORD By Quarters 1 2 3 4 OTTotal  DLPHINS 106 117 53 67 0 343  PPONENTS 19 50 35 46 0 150  SHING NO. YDS. AVG. LG TD  onka 219 1003 4.6 25 5  ord 43 32 0 1.5  SHING NO. YDS. AVG. LG TD  onka 219 1003 4.6 25 5  ord 43 32 0 1.5  stringham 24 134 5.6 30 0 0  iese 13 20 1.5 21 0  orall 15 15.0 15 0  orall 15 15.0 15 0  orall 19 9.0 9  orall 19 9.0 9  orall 19 9.0 9  orall 19 9.0 9  DILPHINS 50 75251 5.0 70t 16								
TYARDS RUSHING 2521 1991 Average Per Game 180.1 142.2 Total Rushes 507 517 TYARDS PASSING 1582 1290 Average Per Game 113.0 92.1 Tackled/Yards Lost. 13/93 45/314 Gross Yards. 1675 1604 Attempts/Completions 256/133 320/151 Completion Percentage 52.0 47.2 Had Intercepted 12 7 NTS/AVERAGE 48/42.3 76/38.4 NALTIES/YARDS 52/416 61/616 By Passing 16 10 By Rushing 16 10 By Passing 17 5 By Returns 5 0 0 By Passing 17 5 By Returns 17 50 35 46 0 150 DIPHINS 106 117 53 67 0 343 PPONENTS 19 50 35 46 0 150 DIPHINS 107 103 4.6 25 5 Driss 149 954 6.4 70t 10 ck. 76 257 3.4 32 0 Ck. 76 257 3.4 32 0 Ck. 76 257 3.4 32 1 Ck. 76 257 3 C	Ave	rage Per	Play					3.7
Total Rushes 507 511  TYARDS PASSING 1582 1290  Average Per Game 113.0 92.1  Tackled/Yards Lost. 13/93 45/314  Attempts/Completions 256/133 320/151  Completion Percentage 52.0 47.2  Had Intercepted 12 7/13.3  NALTIES/YARDS 52/416 61/616  MBLES/BALL LOST 22/16 62/88  WICHDOWNS 38 15  By Rushing 16 61/0  By Passing 17 5  By Returns 50 35 46 0150  COPE By Quarters 1 2 3 4 OTTotal  DICHINS 106 117 53 67 0 343  PPONENTS 19 50 35 46 0150  SISHING NO. YDS. AVG. LG TD  Onka 219 1003 4.6 25 5  Ord STATES 14 6.1 34t 1  SISHING 14 34 6.1 34t 1  SIGNAM 15 15 15 0 15 0  Torrall 15 15.0 15 0  Torrall 1 9 9.0 9 0  Torrall 1 9 9.0 9 0  TORLINIS 500  SISHING 1 15 50 7 2521 5.0 70t 16	NET Y	ARDS RU	SHING		252	21	1	991
TYARDS PASSING   1582   1290   Average Per Game   113.0   92.1   Tackled/Yards Lost   13/93   45/314   Gross Yards   1675   1604   Attempts/Completions   256/133   320/151   Attempts/Completions   256/133   320/151   Attempts/Completions   256/133   320/151   Attempts/Completions   25/416   61/616   Attempts/Completions   52/416   61/616   Attempts/Park   5/61/61   Attempts/Par	Ave	rage Per	Game .		180	.1	14	12.2
Average Per Game								
Tackled/Yards Lost.     13/93     45/314       Gross Yards     1675     1604       Attempts/Completions     25/6133     320/151       Completion Percentage     52.0     47.2       Had Intercepted     12     2     76/38.4       NALTIES/YARDS     52/416     61/616       MBLES/BALL LOST     22/16     29/8       NUCHDOWNS     38     15       By Rushing     16     10       By Passing     17     5       By Returns     5     0       Ore By Quarters     1     2     3     4 OTTotal       DIPHINS     106     117     53     67     0     343       PPONENTS     19     50     35     46     0     150       ISHING     NO.     YDS.     AVG.     LG     TD       Jornis     149     954     6.4     70t     10       ck     76     257     3.4     32     0       ck     76     257     3.4     32     0       infield     1     15     15.0     15     0       orral     1     9     9.0     9     9       orral     1     9     9.0     9								
Gross Yards								
Completion Percentage         52.0         47.2           Had Intercepted         12         12           21 NTS/AVERAGE         48/42.3         76/38.4           NALTIES/YARDS         52/416         61/616           MBLES/BALL LOST         22/16         29/8           NUCHDOWNS         38         15           By Rushing         16         10           By Passing         17         5           By Returns         5         0           Ore By Quarters         1         2         3         4 OTTotal           DLPHINS         106         117         53         67         0         343           PPONENTS         19         50         35         46         0         150           SHING         NO.         YDS.         AVG.         LG         TD           Onka         219         1003         4.6         25         5           Sorris         149         954         6.4         70t         10           ck         76         257         3.4         32         0           ck         76         257         3.4         34         1           sigh								
Completion Percentage         52.0         47.2           Had Intercepted         12         12           21 NTS/AVERAGE         48/42.3         76/38.4           NALTIES/YARDS         52/416         61/616           MBLES/BALL LOST         22/16         29/8           NUCHDOWNS         38         15           By Rushing         16         10           By Passing         17         5           By Returns         5         0           Ore By Quarters         1         2         3         4 OTTotal           DLPHINS         106         117         53         67         0         343           PPONENTS         19         50         35         46         0         150           SHING         NO.         YDS.         AVG.         LG         TD           Onka         219         1003         4.6         25         5           Sorris         149         954         6.4         70t         10           ck         76         257         3.4         32         0           ck         76         257         3.4         34         1           sigh	Gro A++	ss rards.			16. 254/1	/5 22:1	ا ر∩دد	6U4 1E1
Had							201	131 17.2
NTS/AVERÁGE 48/42.3 76/38.4 NALTIES/YARDS 52/416 61/616 MBLES/BALL LOST 22/16 29/8 UCHDOWNS 38 15 By Rushing 16 10 By Passing 17 5 By Returns 5 0  OTHER BY Quarters 1 2 3 4 OTTOtal DLHHINS 106 117 53 67 0 343 PONENTS 19 50 35 46 0 150  SHING NO. YDS. AVG. LG TD Onka 219 1003 4.6 25 5 OTHIS 149 954 6.4 70t 10 Ck 76 257 3.4 32 0 Ck 76 257 3.4 52 0 Ck 76 257 3 Ck								
NALTIES/YARDS							76/3	
MBLES/BALL LOST 22/16 29/8  UCHDOWNS 38 15  By Rushing 16 10  By Passing 17 5  By Returns 50 0  OTHER YOUR STANDARD STAN	PENA	TIFS/YAF	RDS		52/4	16		
SHING   NO. YDS.   AVG. LG TD								
By Rushing 16 10 By Passing 17 5 By Returns 5 0  PORE BY Quarters 1 2 3 4 OTTotal  DUPHINS 10 10 117 53 67 0 343  PONENTS 19 50 35 46 0 150  SHING NO. YDS. AVG. LG TD  Onka 219 1003 4.6 25 5  Oris 149 954 6.4 70t 10  SCH. 76 257 3.4 32 0  Gh. 22 134 6.1 34t 1  STITINGHAM 24 134 5.6 30 0  STITINGHAM 24 134 5.6 30 0  STITINGHAM 24 134 5.6 30 0  STITINGHAM 25 15 21 0  STITINGHAM 26 15 50 15 0  STITINGHAM 27 15 15 0 15 0  STITINGHAM 27 25 21 5.0 70t 16							_	
By Passing by Passing by Returns         17         5           By Returns         17         5         0           Order By Quarters         1         2         3         4 OTTotal           DIPHINS         106         117         53         67         0         343           PONENTS         19         50         35         46         0         150           ISHING         NO.         YDS.         AVG.         LG TD           Somis         149         954         64         70t         10c           oph         76         257         3.4         32         0           ogh         76         257         3.4         32         0           uses         13         20         1.5         21         0           uffield         1         15         15.0         15         0           orrall         1         9         9         9         0           orrall         1         9         9.0         9         0           DILPHINS         507         2521         5.0         70t         16								
By Returns   5   0   0   0   0   0   0   0   0   0								
DEPHINS						5		0
DEPHINS		D., O	4	2	2	A 4	777	-4-1
PONENTS 19 50 35 46 0 150    SHING NO. YDS. AVG. LG TD   Onka								
SHING         NO.         YDS.         AVG.         LG TD           onka         219         1003         4.6         25         5           orris         149         954         6.4         70t         10           ck         76         257         3.4         32         0           gh         22         134         6.1         34t         1           sttingham         24         134         5.6         30         0           uffield         1         15         15.0         15         0           orrall         1         9         9.0         9         orrall           scoe         2         2.5         -2.5         2         0           DILPHINS         507         2521         5.0         70t         16								
onka     219     1003     4.6     25     5       orris     149     954     6.4     70t     10       ck     76     257     3.4     32     10       igh     22     134     6.1     34t     1       ittingham     24     134     5.6     30     0       iese     13     20     1.5     21     0       arfield     1     15     15.0     15     0       orrall     1     9     9.0     9     0       oscoe     2     -5     -2.5     2     0       DLPHINS     507     2521     5.0     70t     16	JPPO	NENTS	19	50	35	46	U	150
onka     219     1003     4.6     25     5       orris     149     954     6.4     70t     10       ck     76     257     3.4     32     10       igh     22     134     6.1     34t     1       ittingham     24     134     5.6     30     0       iese     13     20     1.5     21     0       arfield     1     15     15.0     15     0       orrall     1     9     9.0     9     0       oscoe     2     -5     -2.5     2     0       DLPHINS     507     2521     5.0     70t     16	oi ici ii	NG	NO	VDC	A1.	ic.	1.6	TD
orris								
ck.     76     257     3.4     32     0       gh.     22     134     6.1     34t     1       utingham.     24     134     5.6     30     0       esee.     13     20     1.5     21     0       uffield.     1     15     15.0     15     0       orrall.     1     9     9     9     0       oscoe     2     -5     -2.5     2     0       DLPHINS.     507     2521     5.0     70t     16								
igh								
vitingham     24     134     5.6     30     0       infield     1     15     15.0     15     0       nrall     1     15     15.0     15     0       orall     1     9     9.0     9     9       scoe     2     5-2.5     2     0       DILPHINS     507     2521     5.0     70t     16								
iese								
arfield								
orrall								
scoe 2 -5 -2.5 2 0 DLPHINS 507 2521 5.0 70t 16				1.5	15.	U	15	U
DLPHINS 507 2521 5.0 70t 16	Narfie				0		0	^
	Varfie Aorral	I	1	9		0		
	Varfie Morral Brisco	l e	1 2	9 -5	-2.	0 5	2	0
PPONENTS 511 1991 3.9 36 10	Varfie Morral Brisco DOLP	HINS	1 2 <b>507</b>	9 -5 <b>2521</b>	-2. <b>5</b> .	0 5 0	2 <b>70</b> t	16

Fleming Sellers Twilley Nottingham	3 2 2 1 133	22 54 30 16 <b>1675</b>	7.3 27.0 15.0 16.0	15 42 19 16 <b>53</b>	0 0 0 0
OPPONENTS	151	1604	10.6	42	5
INTERCEPTIONS	NO.	YDS.	AVG.	LG	TD
Anderson	8	163	20.4	38t	2
Scott Kolen	4	71 54	17.8 27.0	29 29	0
Foley	2	22	11.0	15	0
Johnson	2	19	9.5	17	Ō
Stuckey	1	4	4.0	4	0
Ball Swift	1	2	2.0	2	0
DOLPHINS	21	335	16.0	38t	
OPPONENTS	12	190	15.8	48	0
PUNTING	NO.	YDS.	AVG.	LG	BK
Seiple	48	2031	42.3	57	0
DOLPHINS	48	2031	42.3	57	0
OPPONENTS	76	2918	38.4	60	2
PUNT RET.	NO.	YDS.	AVG.	LG	TD
Scott	22	266	12.1	33	0
Leigh	9	64	7.1	26	0
Anderson	6	52	8.7	27	0
DOLPHINS OPPONENTS	37 28	382 182	10.3 6.5	33 27	0
KICKOFF RET.	NO.	YDS.	AVG.	LG	TD
Morris	11	242	22.0	29	0
Leigh	9	251	27.9	51	0
Scott Bannon	2	20 10	10.0 10.0	20 10	0
Seiple	1	0	0.0	0	0
DOLPHINS	24	523	21.8	51	0
OPPONENTS	56	1116	19.9	42	0
SCORING	Ru Pa	Rt F	PAT F	G S	TP
Yepremian	0 0	0 38/			113
Warfield	0 11	0	0	0 0	66
Morris Csonka	10 0 5 0	0	0	0 0	60 30
Mandich	0 4	Ö	0	0 0	24
Anderson	0 0	2	0	0 0	12
Briscoe	0 2	0	0	0 0	12 12
Foley Buoniconti	0 0	1	0	0 0	6
Leigh	1 0	0	0	0 0	6
Johnson	0 0	0	0	0 1	2
DOLPHINS OPPONENTS	16 17 10 5		38 25/ 15 15/		343 150
FIELD GOALS				40.40	
FIELD GOALS	1 10				
	1-19				_
Yepremian	5/5	8/10 <b>8/10</b>	6/9 6/9	5/9 <b>5/9</b>	1/4 1/4

#### **STARTERS OFFENSE** WR - Paul Warfield (14)

LT - Wayne Moore (12), Doug Crusan (2) LG - Bob Kuechenberg (13), Irv Goode (1) C - Jim Langer (14)

RG - Larry Little (13), \*Ed Newman (1)

RT - Norm Evans (14) TE - Marv Fleming (11), Jim Mandich (3)

WR - Marlin Briscoe (14) QB - Bob Griese (13), Earl Morrall (1)

RB - Mercury Morris (10), Jim Kiick (4) FB - Larry Csonka (14)

#### **DEFENSE**

LDE - Vern Den Herder (14) LDT - Manny Fernandez (13), Maulty Moore (1) RDT - Bob Heinz (13), Larry Woods (1)

RDE - Bill Stanfill (13), Bob Heinz (1)

LLB – Doug Swift (14)
MLB – Nick Buoniconti (13), Bob Matheson (1)
RLB – Mike Kolen (13), Bob Matheson (1) LCB - Tim Foley (10), Lloyd Mumphord (3), Curtis Johnson (1)

RCB - Curtis Johnson (13), Dick Anderson (1) SS – Jake Scott (13), Dick Anderson (1) FS – Dick Anderson (12), Tim Foley (1), Jake Scott (1)

\* Indicates Rookie

Leigh4	9 2.3	7 0							
PASSING	ATT.	COMP.	YDS.	PCT.	TD	INT.	LG	SCK/LST	RATING
Griese	218	116	1422	53.2	17	8	46	11/75	84.3
Morrall	38	17	253	44.7	0	4	53	2/18	27.5
DOLPHINS	256 320	133 151	1675 1604	52.0 47.2	17 5	12 21	53 42	13/93 45/314	72.3 40.2

Stanfill 18.5, Den Herder 10.0, Fernandez 6.5,

Matheson 3.0, Heinz 2.5, Ball 2.0, Buoniconti

1.0, M. Moore 1.0, Swift 0.5.

**DOLPHINS 45.0, OPPONENTS 13.0** 

YDS. AVG. LG TD

447 14.9

302 12.6 28t 4

22

27 208

514 17.7

51 12.8

7.7 22 0

3.1

45 11

9 0

36 0

RECEIVING NO.

Briscoe ......

Warfield.....

Kiick.....

Mandich ......

Csonka .....

Morris .....

# 1974 FINAL STATISTICS (11-3)

DATE	OPPON	ENT	SCORE	W/L	ATT.
9/15	at New I				54,913
9/22	at Buffal		24-1		78,990
9/29	at San D	ieao	28-2	1 W	44,706
10/7	N.Y. JET	S	21-1		61,527
10/13	at Wash		17-2		54,395
10/20	KANSAS		9-3	W	67,779
10/27	BALTIM	ORE	17-7	W	65,868
11/3	ATLANT		42-7	W	64,399
11/10	at New	Orleans		W	73,458
11/17	BUFFAL		35-2	8 W	69 313
11/24	at N.Y. J		14-1		57,162
12/2	CINCINI	NATI	24-3	W	71,962 34,420
12/8	at Baltin	nore	17-1	6 W	34,420
12/15	NEW EN	IGLAN	D 34-2	7 W	56,920
TEAM	STATIST	ICS		MIA.	OPP.
	L FIRST D		·	272	208
By I	Rushing .			134	83
	Passing			118	117
By I	Penalty			20	8
Thir	rd Down:	Made/	Att 9		73/188
	L NET YA			4275	3806
Ave	erage Per	Game		305.4	271.9
Tot	al Plays			884	807
Ave	erage Per	Play		4.8	4.7
	'ARDS RU			2191	1624
	erage Per			156.5	116.0
	al Rushes			570	404
	'ARDS PA			2084	2182
Ave	erage Per	Game		148.9	155.9
Tac	kled/Yard	ls Lost.	3		31/270
Gro	ss Yards			2313	2452
Atte	empts/Co npletion	mpleti	ons2	83/171	372/200
Cor	npletion	Percen <sup>*</sup>	tage	60.4	53.8
11-				00.4	
пас	d Intercep	oted		18	16
PUNT:	d Intercep S/AVERA	oted GE	6	18 5/38.6	16 70/39.2
PUNT: PENAI	d Intercep S/AVERA LTIES/YA	oted GE RDS	6	18 5/38.6 59/556	16 70/39.2 67/525
PUNTS PENAI FUMB	d Intercep S/AVERA LTIES/YA LES/BALI	oted GE RDS LOST	6	18 5/38.6 59/556 25/13	16 70/39.2 67/525 33/17
PUNTS PENAI FUMB TOUC	d Intercep S/AVERA LTIES/YA LES/BALI HDOWN	oted GE RDS LOST S	6	18 5/38.6 59/556 25/13 43	16 70/39.2 67/525 33/17 25
PUNTS PENAI FUMB TOUC By	d Intercep S/AVERA LTIES/YA LES/BALI HDOWN Rushing	oted GE RDS LOST S	6	18 5/38.6 59/556 25/13 43 25	16 70/39.2 67/525 33/17 25 7
PUNTS PENAI FUMB TOUC By I By I	d Intercep S/AVERA LTIES/YA LES/BALI HDOWN Rushing Passing	oted GE RDS LOST S	6	18 5/38.6 59/556 25/13 43 25 18	16 70/39.2 67/525 33/17 25 7 14
PUNTS PENAI FUMB TOUC By I By I	d Intercep S/AVERA LTIES/YA LES/BALI HDOWN Rushing	oted GE RDS LOST S	6	18 5/38.6 59/556 25/13 43 25	16 70/39.2 67/525 33/17 25 7
PUNTS PENAI FUMB TOUC By I By I	d Intercep S/AVERA LTIES/YA LES/BALL HDOWN Rushing Passing Returns	oted GE RDS LOST S	2	18 .5/38.6 .5/556 .25/13 .43 .25 .18 .0	16 70/39.2 67/525 33/17 25 7 14 4 OTTotal
PUNTS PENAI FUMB TOUC By I By I Score	d Intercep S/AVERAI LTIES/YA LES/BALI HDOWN Rushing Passing Returns	ters 1	<b>2</b> 98	18 5/38.6 69/556 25/13 43 25 18 0	16 70/39.2 67/525 33/17 25 7 14 4
PUNTS PENAI FUMB TOUC By I By I Score DOLP OPPO	d Interceps/AVERAL LTIES/YA LES/BALL HDOWN Rushing Passing Returns By Quar HINS NENTS .	ters 1 42	<b>2</b> 98 50	18 .5/38.6 .5/9/556 .25/13 .43 .25 .18 .0       	16 70/39.2 67/525 33/17 25 7 14 4 <b>OTTotal</b> 0 327 0 216
PUNTS PENAI FUMB TOUC By I By I Score DOLP OPPO	I Interceps/AVERAL LTIES/YA LES/BALL HDOWN Rushing Passing Returns By Quar HINS NENTS	ters 1 42 31	2 98 50 YDS.	18 15/38.6 19/556 25/13 43 25 18 0 3 4 76 111 157 78 AVG.	16 70/39.2 67/525 33/17 25 7 14 4 OTTotal 0 327 0 216
PUNTS PENAI FUMB TOUC By I By I Score DOLP OPPO	Interceps/AVERAL LTIES/YA LES/BALL HDOWN Rushing Passing Returns By Quar HINS NENTS ING a	ters 1 42 31 NO.	2 98 50 YDS.	18 18/3/38.6 19/556 25/13 43 25 18 0 3 4 76 111 157 78 AVG. 3.8	16 70/39.2 67/525 33/17 25 7 14 4 <b>OTTotal</b> 0 327 0 216 <b>LG TD</b> 24 9
PUNTS PENAI FUMB TOUC By I By I Score DOLP OPPO RUSHI Csonk Malon	I Interceps/AVERAL LES/BALL HDOWN Rushing Passing Returns By Quar HINS NENTS	ters 1 42 31 NO. 197 117	2 98 50 YDS. 749 479	18 .5/38.6 .5/9/556 .25/13 43 .25 .18 .0       	16 70/39.2 67/525 33/17 25 7 14 4 <b>OTTotal</b> 0 327 0 216 <b>LG TD</b> 24 9 23t 3
PUNTS PENAI FUMB TOUC By I By I Score DOLP OPPO RUSHI Csonk Malon Kiick	I Interceps/AVERALLTIES/YALLTIES/YALLTIES/YALLTIES/YALLTIES/YALLTIES/YALLTIES/YALLTIES/YALLTIES/YANTIES/YANTIES/YANTIES/YANTIES/YANTIES/YANTIES/YANTIES/YANTIES/YANTIES/YANTIES/YANTIES/YANTIES/YANTIES/YANTIES/YANTIES/YANTIES/YANTIES/YANTIE	ters 1 42 31  NO. 197 117 86	2 98 50 YDS. 749 479 274	18 .5/38.6 .5/9/556 .25/13 43 .25 .18 .0       	16 70/39.2 67/525 33/17 25 7 14 4 <b>OTTotal</b> 0 327 0 216 <b>LG TD</b> 24 9 23t 3 15 1
PUNTS PENAI FUMB TOUC By I By I Score DOLP OPPO RUSHI Csonk Malon Kiick Nottin	I Intercept S/AVERAL LES/BALL LES/BALL HDOWN Rushing Passing Returns By Quar HINS	ters 1  NO.  197 117 86 66	98 50 <b>YDS.</b> 749 479 274 273	18,5/38.6 59/556 25/13 43,25 18,0 0 3 4 76 111 57 78 AVG. 3.8 4.1 3.2 4.1	16 70/39.2 67/525 33/17 25 7 14 4 <b>OTTotal</b> 0 327 0 216 <b>LG TD</b> 24 9 23t 3 15 1 15 1 24 8
PUNTS PENAI FUMB TOUC By I By I Score DOLP OPPO RUSHI Csonk Malon Kiick Nottin Morris	I Intercept I Intercept I Intercept I Intercept I I I I I I I I I I I I I I I I I I I	ters 1  NO.  197 117 86 66 56	2 98 50 YDS. 749 479 274 273 214	18 5/38.6 69/556 25/13 43 25 18 0 3 4 76 111 57 78 AVG. 3.8 4.1 3.2 4.1 3.8	16 70/39.2 67/525 33/17 25 7 14 4 0 OTTotal 0 327 0 216 LG TD 24 9 23t 3 15 1 24 8 17t 1
PUNT: PENAI FUMB TOUC By I By I Score DOLP OPPO RUSHI Csonk Malon Kiick Nottin Morris Ginn	J Intercept S/AVERAL LES/BALL TIES/MA LES/BALL HDOWN Rushing Passing Returns By Quar HINS PNENTS ING  a	ters 1 42 31  NO. 197 117 86 66 56 26	2 98 50 YDS. 749 479 274 273 214 99	18 5/38.6 69/556 25/13 43 25 18 0 3 4 76 111 57 78 AVG. 3.8 4.1 3.8 3.8	16 70/39.2 67/525 33/17 25 7 14 4 OTTotal 0 327 0 216 LG TD 24 9 23t 3 15 1 24 8 17t 1 41t 2
PUNT: PENAI FUMB TOUC By   By   Score DOLP OPPO  RUSH  Csonk Malon Kiick Nottin Morris Ginn Griese	d Intercept S/AVERAL LTIES/MA LES/BALL HDOWN RASING Passing Passing Neturns NENTS . ING	ted degree for the state of the state	2 98 50 YDS. 749 479 274 273 214 99 66	18 5/38.6 5/38.6 5/35.5 59/556 25/13 43 25 18 0 3 47.6 111 57 78 AVG. 3.8 4.1 3.2 4.1 3.8 4.1	1670/39.2 67/525 33/17 25 25 7 14 4 4 OTTotal 0 327 0 216    LG TD 24 9 3 15 1 24 8 17t 1 24 11 2 2 2 1
PUNTS PENAI FUMB TOUC By I By I Score DOLP OPPO  RUSHI Csonk Malon Morriss Ginn Griese Brisco	J Intercept S/AVERAL LTIES/MA LES/BALL HDOWN Rushing Passing	ted	2 98 50 749 479 274 273 214 99 66 17	18 5/38.6 699/556 25/13 43 25 18 0 3 4 76 111 57 78 AVG. 3.8 4.1 3.2 4.1 3.8 3.8 4.1 17.0	1670/39.2 67/525 33/17 25 7 14 4 4 9 23t 3 15 1 124 8 17t 1 44t 2 22 1 17 0
PUNTS PENAL FUMB FUMB By I By I Score DOLP OPPO  RUSHI Malon Kiick Nottin Morins Griese Brisco N. Mo	I Intercept S/AVERAL LTIES/YAA LES/BALL HDOWN Rushing Passing Returns By Quar HINS	ters 1 42 31 40 47 49 41 41 42 31 42 31 42 31 43 43 43 43 44 45	2 98 50 YDS. 749 479 274 273 214 99 66 17 16	18 5/38.6 5/9/556 25/13 43 25 18 0 3 4 76 111 57 78 AVG. 3.8 4.1 3.8 3.8 4.1 17.0 5.3	16/39.2 67/39.2 67/525 33/17 25 7 14 4 0 327 0 216 LG TD 24 9 23t 3 15 1 24 8 17t 1 41t 2 22 1 41t 2 22 1 17 0 15 0
PUNT: PENAI FUMB TOUC By   By   By   Score DOLP OPPO  RUSH  Kiick Nottin Morris Grinese Brisco N. Mo Morral	I Intercept I Intercept I Intercept I Intercept I Intercept I I I I I I I I I I I I I I I I I I I	ters 1 NO. 197 117 86 66 56 26 16 1 3 1	2 98 50 749 479 274 273 214 99 66 17 16 11	18 5/38.6 59/556 25/13 43 255 18 0 3 4 76 111 57 78 AVG. 3.8 4.1 3.2 4.1 3.8 4.1 17.0 5.3 11.0	167/525 33/17 25 7 144 4 OTTotal 0 327 0 216 LG TD 24 9 23t 3 15 1 24 8 17t 1 41t 2 22 1 17 0 15 0
PUNT: PENAI FUND By I By I Score DOLP OPPO  RUSHI Csonk Malon Kiick Morris Griese Brisco. N. Mo Morra Strock DOLP	I Intercept I Intercept I Intercept I Intercept I Intercept I I I I I I I I I I I I I I I I I I I	ters 1 42 31 40 40 41 42 31 42 31 42 31 43 43 43 43 43 43 43 43 44 45	2 98 50 YDS. 749 479 274 273 214 99 66 17 16	18 5/38.6 5/9/556 25/13 43 25 18 0 3 4 76 111 57 78 AVG. 3.8 4.1 3.8 3.8 4.1 17.0 5.3	76/3/25 76/3/25 33/17 25 7 14 4 4 0 327 0 216 15 15 17 17 18 19 19 19 19 19 19 19 19 19 19 19 19 19
PUNT: PENAB FUNB FUNB FUNB FUNB FUNB FUNB FUNB FUN	I Interces, SAME AND	ted 42 31 49 31 40 31 45 47 47 31 47 31 48 31 48 31 48 31	2 98 50 YDS. 749 274 273 214 99 66 11 -7 2191 1624	188	16. 16. 16. 16. 16. 16. 16. 16. 16. 16.
PUNT: PENAB FUMB TOUC By   By   By   Score DOLP OPPO  RUSHI Kick Kottin Morrisi Gin Strock DOLP OPPO  RECEI	I Interces (SAVERAM LTIES/YA LES/BAL LTIES/YA LTI	ted	2 98 50 749 479 274 273 214 99 66 17 16 11 1-7 2191 1624 YDS.	18 8 99/556 25/13 43 25 18 8 076 111 76 111 77 78 11 1.0 1-7.0 3.8 4.0 AVG.	719. 279. 250. 250. 250. 250. 250. 250. 250. 250
PUNT: PENAB FUMB TOUC By   By   Score DOLPO POPPO  RUSH Griese Brick Malon Kiick Morrial Strock DOLP OPPO  RUSH Malon Morrial Strock DOLP OPPO  RECEI N. Mo	I Interces (SAVERA) (SAVERA) (SAVERA) (LTIES/YA (LES/BAL (LTIES/YA (LES/BAL	ters 1 42 31 42 31 42 31 42 31 45 46	2 98 50 1749 479 274 479 274 161 1-7 2191 1624 YDS. 605	188	166 70/39,2,2 33/177 255 33/177 144 4 4 4 4 4 4 4 4 4 4 4 1 2 5 4 1 1 1 1 1 1 1 1 1 1 1 1 1 1 1 1 1 1
PUNT: PENAB FUMB TOUC By   By   Score DOLPO POPPO  RUSH Griese Brick Malon Kiick Morrial Strock DOLP OPPO  RUSH Malon Morrial Strock DOLP OPPO  RECEI N. Mo	I Interces (SAVERAM LTIES/YA LES/BAL LTIES/YA LTI	ted	2 98 50 749 479 274 273 214 99 66 17 16 11 1-7 2191 1624 YDS.	18 8 99/556 25/13 43 25 18 8 076 111 76 111 77 78 11 1.0 1-7.0 3.8 4.0 AVG.	719. 279. 250. 250. 250. 250. 250. 250. 250. 250
PUNT: PENAI FUMB TOUC By   By   By   Score DOLP OPPO RUSHI Csonk Malon Kiick Griese Brisch Morrial Strock DOLP OPPO RECEI N. Mo	I Interces S/AVERA LTIES/YA LES/BAL LES/BAL LTIES/YA LES/BAL LTIES/YA LES/BAL LTIES/YA LTIES/	ters 1 42 31 42 31 42 31 42 31 45 46	2 98 50 17DS. 749 479 274 99 66 61 11 -7 2191 1624 YDS. 605 374	188	166 70/39,2,2 33/17 25 561 7 244 9 28 28 28 27 56 7 56 7 56 7 56 7 56 7 56 7 56 7 5

Warfield	27	536	19.9	54	2
Twilley	24	256	11.0	21	2
Kiick	18	155	8.6	19	1
Briscoe	11	132	12.0	20	1
Csonka	7	35	5.0	11	0
Baker	4	121	30.0	46t	2
Nottingham	3	40	13.3	20	0
Morris Malone	2	27 26	14.0 13.0	23 13	1
Ginn	2	3	1.5	3	0
Fleming	1	3	3.0	3t	1
DOLPHINS	171	2313	13.5	54	18
OPPONENTS	200	2452	12.6	89t	14
INTERCEPTIONS	8 8	YDS. 75	AVG. 9.4	<b>LG</b> 30	<u>TD</u>
Scott Buoniconti	2	29	14.5	16	0
Foley	2	-2	-1.0	0	0
Stuckey	1	21	21.0	21	0
Matheson	1	10	10.0	10	0
Kolen	1	3	3.0	3	Ö
Anderson	1	3	3.0	3	0
DOLPHINS OPPONENTS	16 18	139 320	8.7 17.8	30 40	0 1
PUNTING	NO.	YDS.	AVG.	LG	BK
Seiple	65	2511	38.6	60	0
DOLPHINS	65	2511	38.6	60	0
OPPONENTS	70	2743	39.2	63	2
PUNT RET.	NO.	YDS.	AVG.	LG	TD
Scott	31	346	11.2	30	0
N. Moore	9	136	15.1	42	0
	2				0
	3	9	3.0	6	0
Babb	2	9 29	3.0 14.5	6 20	Ō
Babb Stuckey	2 1	9 29 0	3.0 14.5 0.0	6 20 0	0
Babb Stuckey DOLPHINS	2	9 29	3.0 14.5	6 20	Ō
Anderson Babb Stuckey DOLPHINS OPPONENTS KICKOFF RET.	2 1 46 42 NO.	9 29 0 520 265 YDS.	3.0 14.5 0.0 11.3 6.3	6 20 0 42 23	0 0 0 0
Babb	2 1 46 42 NO. 22	9 29 0 <b>520</b> <b>265</b> <b>YDS.</b> 587	3.0 14.5 0.0 <b>11.3</b> <b>6.3</b> <b>AVG.</b> 26.7	6 20 0 <b>42</b> <b>23</b> <b>LG</b>	0 0 0 0
Babb	2 1 46 42 NO. 22 12	9 29 0 <b>520</b> <b>265</b> <b>YDS.</b> 587 235	3.0 14.5 0.0 <b>11.3</b> <b>6.3</b> <b>AVG.</b> 26.7 19.6	6 20 0 <b>42</b> 23 <b>LG</b> 40 30	0 0 0 0 0
Babb	2 1 46 42 NO. 22 12 6	9 29 0 <b>520</b> <b>265</b> <b>YDS.</b> 587 235 159	3.0 14.5 0.0 <b>11.3</b> <b>6.3</b> <b>AVG.</b> 26.7 19.6 26.5	6 20 0 <b>42</b> <b>23</b> <b>LG</b> 40 30 73	0 0 0 0 0 TD 0
Babb	2 1 46 42 NO. 22 12	9 29 0 <b>520</b> <b>265</b> <b>YDS.</b> 587 235	3.0 14.5 0.0 <b>11.3</b> <b>6.3</b> <b>AVG.</b> 26.7 19.6	6 20 0 <b>42</b> 23 <b>LG</b> 40 30	0 0 0 0 0
Babb	2 1 46 42 NO. 22 12 6 5	9 29 0 <b>520</b> <b>265</b> <b>YDS.</b> 587 235 159 65	3.0 14.5 0.0 11.3 6.3 AVG. 26.7 19.6 26.5 13.0	6 20 0 <b>42</b> <b>23</b> <b>LG</b> 40 30 73 25	0 0 0 0 0 TD 0 0
Babb	2 1 46 42 NO. 22 12 6 5 2 1 1	9 29 0 <b>520</b> <b>265</b> <b>YDS.</b> 587 235 159 65 50 22 0	3.0 14.5 0.0 11.3 6.3 AVG. 26.7 19.6 26.5 13.0 25.0 22.0 0.0	6 20 0 <b>42</b> 23 40 30 73 25 26 22 0	0 0 0 0 0 0 0 0 0 0
Babb	2 1 46 42 NO. 22 12 6 5 2 1	9 29 0 <b>520</b> <b>265</b> <b>YDS.</b> 587 235 159 65 50 22	3.0 14.5 0.0 11.3 6.3 AVG. 26.7 19.6 26.5 13.0 25.0 22.0	6 20 0 42 23 LG 40 30 73 25 26 22	0 0 0 0 0 TD 0 0 0
Babb Stuckey DOLPHINS OPPONENTS  KICKOFF RET. N. Moore Ginn Malone Matheson Leigh Baker Babb DOLPHINS OPPONENTS	2 1 46 42 NO. 22 12 6 5 2 1 1 1	9 29 0 <b>520</b> <b>265</b> <b>YDS.</b> 587 235 159 65 50 22 0 <b>1118</b> <b>1222</b>	3.0 14.5 0.0 11.3 6.3 AVG. 26.7 19.6 26.5 13.0 25.0 22.0 0.0	6 20 0 42 23 40 30 73 25 26 22 0	0 0 0 0 TD 0 0 0 0
Babb Stuckey	2 1 46 42 NO. 22 12 6 5 2 1 1 49 64 Ru Pa 0 0 0	9 29 0 0 520 265	3.0 14.5 0.0 11.3 6.3 AVG. 26.7 19.6 26.5 13.0 25.0 0.0 22.8 19.1	6 20 0 42 23 40 30 73 25 26 22 0 73 57	0 0 0 0 0 0 0 0 0 0 0 0 0 0 0 0 0 0 0
Babb Stuckey	2 1 46 42 NO. 22 12 6 5 2 1 1 1 49 64 Ru Pa 0 0 0 9 0 0 9 0	9 29 0 0 520 265	3.0 14.5 0.0 11.3 6.3 AVG. 26.7 19.6 26.5 13.0 25.0 22.0 0.0 22.8 19.1 PAT F1 43 8/1	6 20 0 42 23 40 30 73 25 26 22 0 73 57	0 0 0 0 0 0 0 0 0 0 0 0 0 0 0 0 0 0 0
Babb Stuckey	2 1 46 42 NO. 22 12 6 5 2 1 1 1 49 64 Ru Pa 0 ( 9 9 ( 8 8 ( ) 8 ) 8 ( ) 8 ( ) 8 ( ) 8 ( ) 9 ( ) 8 ( ) 8 ( ) 9 ( ) 8 ( ) 9 ( ) 8 ( ) 9 ( )	9 29 0 0 265 YDS. 587 235 159 65 50 22 0 1118 1222 a Rt F	3.0 14.5 0.0 11.3 6.3 AVG. 26.7 19.6 26.5 13.0 22.0 0.0 22.8 19.1 PAT F1 43 8/1 0	6 20 0 42 23 40 30 73 25 26 22 0 73 57	0 0 0 0 0 0 0 0 0 0 0 0 0 0 0 0 0 0 0
Babb Stuckey	2 1 46 42 12 6 5 2 1 1 1 49 64 8 0 0 0 8 0 0 8 0 0 0 0 0 0 0 0 0 0 0	9 29 0	3.0 14.5 0.0 11.3 6.3 AVG. 26.7 19.6 26.5 13.0 25.0 25.0 22.0 0.0 22.8 19.1 F/43 8/1 0 0	6 20 0 42 23 LG 40 30 73 25 26 22 0 73 57	0 0 0 0 0 0 0 0 0 0 0 0 0 0 0 0 0 0 0
Babb Stuckey DOLPHINS OPPONENTS KICKOFF RET. N. Moore Ginn Malone Matheson Leigh Babb DOLPHINS OPPONENTS SCORING Yepremian Csonka Nottingham Mandich Malone Mandich Malone	2 1 46 42 NO. 22 12 6 5 2 1 1 1 49 64 Ru Pa 0 0 0 0 0 0 0 0 0 0 0 0 0 0 0 0 0 0 0	9 29 0 0 520 265 <b>YDS.</b> 587 235 550 50 22 0 1118 1222 <b>PREVIOUS OF SET 1</b> 1 1 1 1 1 1 1 1 1 1 1 1 1 1 1 1 1 1	3.0 14.5 0.0 11.3 6.3 AVG. 26.7 19.6 25.0 22.0 0.0 22.8 19.1 P.1 24.43 8/1 0 0 0 0 0	6 20 0 42 23 40 30 73 25 26 22 0 73 57 5 5 0 0 0 0 0 0 0 0 0 0 0 0 0 0 0 0	0 0 0 0 0 0 0 0 0 0 0 0 0 0 0 0 0 0 0
Babb Stuckey DOLPHINS OPPONENTS  KICKOFF RET. N. Moore. Ginn Matheson Leigh Baker Babb DOLPHINS OPPONENTS  SCORING  Yepremian Csonka Nottingham Mandich Malone Mandich Malone Mandich Malone Mandich Malone	2 1 46 42 NO. 22 12 6 5 2 1 1 1 49 64 Ru Pa 0 0 0 0 0 0 0 0 0 0 0 0 0 0 0 0 0 0 0	9 29 0 0 520 265 520 235 159 65 50 0 22 0 0 1118 1222 a Rt	3.0 14.5 0.00 11.3 6.3 AVG. 26.7 19.6 26.5 13.0 25.0 0.0 22.8 19.1 AT F. 43 8/1 0 0 0 0 0 0	6 20 0 0 42 23 LG 40 30 73 25 26 22 0 0 55 0 0 0 0 0 0 0 0 0 0 0 0 0 0 0	0 0 0 0 0 0 0 0 0 0 0 0 0 0 0 0 0 0 0
Babb Stuckey	2 1 46 42 NO. 22 12 6 5 5 2 1 1 1 49 64 0 6 8 0 0 6 8 0 0 0 0 0 0 0 0 0 0 0 0 0	9 29 0 0 520 265 YDS. 587 7 235 50 0 22 0 0 0 0 0 0 0 0 0 0 0 0 0 0 0	3.0 14.5 0.0 11.3 6.3 AVG. 26.7 19.6 26.5 13.0 0.2 22.8 19.1 0 0 0 0 0 0 0 0	6 20 0 42 23 LG 40 300 73 25 26 22 0 0 5 5 0 0 0 0 0 0 0 0 0 0 0 0 0 0	0 0 0 0 0 0 0 0 0 0 0 0 0 0 0 0 0 0 0
Babb Stuckey	2 1 46 42 NO. 22 12 6 5 5 2 1 1 1 49 64 8 0 0 8 0 8 0 0 8 0 0 0 0 0 0 0 0 0 0	9 9 29 0 0 520 265 587 235 159 65 50 0 22 0 0 0 0 0 0 0 0 0 0 0 0 0 0 0	3.0 14.5 0.0 11.3 6.3 AVG. 26.7 19.6 26.5 13.0 0.0 22.8 19.1 0 0 0 0 0 0	6 20 0 0 0 0 0 0 0 0 0 0 0 0 0 0 0 0 0 0	0 0 0 0 0 0 0 0 0 0 0 0 0 0 0 0 0 0 0
Babb Stuckey DOLPHINS OPPONENTS  KICKOFF RET. N. Moore. Ginn Matheson Leigh Baker Babb DOLPHINS OPPONENTS  SCORING  Yepremian Csonka Nottingham Mandich Malone Morris Warfield Ginn N. Moore Stuckey Margield Ginn N. Moore	2 1 46 42 NO. 22 12 66 5 2 1 1 1 49 64 Ru Pa 64 3 1 1 1 0 2 2 0 0 2 0 0 2 0 0 2	9 29 9 29 9 29 9 29 9 10 11 11 18 12 12 12 12 12 12 12 12 12 12 12 12 12	3.0 14.5 0.0 11.3 6.3 AVG. 26.7 19.6 26.5 22.0 0.0 0.0 19.1 FAT FI 443 8/1 0 0 0 0 0 0	6 20 0 0 42 23	0 0 0 0 0 0 0 0 0 0 0 0 0 0 0 0 0 0 0
Babb Stuckey DOLPHINS OOPPONENTS  KICKOFF RET. N. Moore Malone Matheson Leigh Baker Babb DOLPHINS OOPPONENTS  SCORING Yepremian Csonka Nottingham Malone Malone Malone Morris Wwaffeld Ginn N. Moore Kiick Moore Kiick Moore	2 1 46 42 NO. 22 12 66 55 2 1 1 1 49 64 Ru Pa 64 3 C 2 2 C 2 2 C 2 1 1 1 1	9 9 29 9 0 0	3.0 14.5 0.0 11.3 6.3 AVG. 26.7 19.6 26.5 13.0 0.0 22.8 19.1 0 0 0 0 0 0	6 20 0 0 0 0 0 0 0 0 0 0 0 0 0 0 0 0 0 0	0 0 0 0 0 0 0 0 0 0 0 0 0 0 0 0 0 0 0
Babb Stuckey DOLPHINS OOPPONENTS  KICKOFF RET. N. Moore Malone Matheson Leigh Baker Babb DOLPHINS OOPPONENTS  SCORING Yepremian Csonka Nottingham Malone Malone Malone Morris Wwaffeld Ginn N. Moore Kiick Moore Kiick Moore	2 1 46 42 NO. 22 12 66 55 2 1 1 1 49 64 Ru Pa 64 3 C 2 2 C 2 2 C 2 1 1 1 1	9 29 9 29 9 0	3.0.0 14.5 0.0 11.3 6.3  AVG. 26.7 19.6 25.0 0.0 22.8 19.1  8 19.1  0 0 0 0 0 0 0 0 0 0	6 20 0 0 42 23	0 0 0 0 0 0 0 0 0 0 0 0 0 0 0 0 0 0 0
Babb Stuckey DOLPHINS OPPONENTS  KICKOFF RET. N. Moore	2 1 46 42 12 12 12 15 15 15 15 15 15 15 15 15 15 15 15 15	9 9 29 9 29 9 29 9 29 9 10 10 10 10 10 10 10 10 10 10 10 10 10	3.0.0 14.5 0.0 11.3 6.3  AVG. 26.7 19.6 26.5 13.0 0.0 22.8 19.1 40.0 0 0 0 0 0 0 0 0 0 0 0 0 0 0 0 0 0	6 20 0 0 0 0 0 0 0 0 0 0 0 0 0 0 0 0 0 0	TD 0 0 0 0 0 0 0 0 0 0 0 0 0 0 0 0 0 0 0
Babb Stuckey DOLPHINS OPPONENTS  KICKOFF RET. N. Moore Ginn Matheson Leigh Baker Babb DOLPHINS DOLPHINS OPPONENTS  SCORING Yepremian Csonka Nottingham Mandich Malone Matheson Leigh Babb Morris Warfield Ginn N. Moore Kiick Twilley Baker Babb	2 1 46 42 NO. 222 12 6 5 2 2 1 1 1 1 49 64 8	9 9 29 9 29 9 29 9 29 9 10 10 10 10 10 10 10 10 10 10 10 10 10	3.0.0 14.5 0.0 11.3 6.3  AVG. 26.7 19.6 22.6 13.0 22.8 19.1  AVAI 43 8/1 43 8/1 0 0 0 0 0 0 0 0 0 0 0 0 0 0 0 0 0 0	6 20 0 0 0 0 0 0 0 0 0 0 0 0 0 0 0 0 0 0	0 0 0 0 0 0 0 0 0 0 0 0 0 0 0 0 0 0 0

•	•				
Briscoe C		0	0	0 0	
Foley C DOLPHINS 25		043/			327
OPPONENTS 7			24 14		216
FIFI D COALC	4 40	20.00	200 20	10.40	250.
FIELD GOALS			30-39		
Yepremian  DOLPHINS	0/1	4/5 <b>4/5</b>	3/4	1/3	0/2
	0/0	7/9	2/5	5/6	0/2
	C A /	CIVC			
Stanfill 10.0, Den	SAC		) Eorr	ando:	* 3 U
Ball 3.0, Crowde	r 3.0,	, Mati	neson	3.0, ł	Coler
1.0, Reese 1.0.					
DOLPHINS 31.0,	OPP	ONEN	ITS 31	.0	
	STAR	TERS			
	OFF	ENSE			_
WR – Paul Warfiel LT – Bob Kuechei	d (9),	Howa	rd Twi	lley (5	)
Wayne Moor	пьегд e (3).	Tom	Wicker	t (3), l	os (3), Douc
Crusan (1)					
LG - Bob Kuecher		j (10),	Ed Ne	wman	(4)
C – Jim Langer (1: RG – Larry Little (1					
RT – Norm Evans	(14)				
TE – Jim Mandich	(10),	Marv	Flemir	ig (4)	
WR – *Nat Moore Howard Twi	illev (4	viariiri 4)	DIISCO	e (4),	
QB – Bob Griese	(13), E	Earl M	orrall (	1)	
RB – Jim Kiick (7), Morris (3)	*Ben	iny Ma	alone (	3), Me	rcury
FB – Larry Csonka	(11),	Don I	Vottine	ham	(2),
Jim Kiick (1)		41			
3rd WR – *Nat Mo	oore (	1)			
IDE V 5 :	DEFE	ENSE			
LDE – Vern Den F	terde:	r (14) - (12)	Mault	Moo	ro (2)
LDE – Vern Den H LDT – Manny Fern RDT – Bob Heinz	(13), I	Bill Sta	anfill (1	)	· (2)
NDL - DIII Starrilli	(13), 1	Doug	JAMIL (	1)	
LLB – Bob Mathes MLB – Nick Buoni	son (/	), Dou (13) I	ig Swit Mike K	t (/) olen (	1)
RLB – Mike Kolen	(13),	Bob N	∕lathes	on (1)	
LCB - Tim Foley (	10), L	loyd N	Литрŀ	ord (3	3),
Henry Stuc RCB – Curtis John	key (1 son (	l) 12\ Ti	m Fol	ov (1)	
Henry Stud			1 010	· j ('/ı	
SS – Dick Anderso	on (14	1)			
FS – Jake Scott (1	4)				
* Indicates Rookie	9				

PASSING	ATT.	COMP.	YDS.	PCT.	TD	INT.	LG	SCK/LST	RATING
Griese	253	152	1968	60.1	16	15	54	27/202	80.9
Morrall	27	17	301	63.0	2	3	46	3/16	86.1
N. Moore	1	1	31	100.0	0	0	31	0/0	118.8
Kiick	1	1	13	100.0	0	0	13	0/0	118.8
Briscoe	1	0	0	0.0	0	0	0	1/11	39.6
DOLPHINS OPPONENTS	283 372	171 200	2313 2452	60.4 53.8	18 14	18 16	54 89t	31/229 31/270	74.8 69.0

### 1975 FINAL STATISTICS (10-4)

DATE	OPPON	ENIT	SCORE	W/L	ATT.
9/22	OAKLAN		21-3		78,744
9/28	at New I				60,602
10/5	at Green		31-7	+ W	55,270
10/12	PHILADE				60,127
10/19	at N.Y. J		43-0	W	47,191
10/26	at Buffal		35-3		79,080
11/2	at Chica	ao	46-1		51,298
11/9	N.Y. JET		27-7	W	72,896
11/16	at Houst	on	19-2	0 L	48,892
11/23	BALTIMO		17-3	3 L	61,986
12/1	NEW EN	IGLANI		W	61,963
12/7	BUFFAL		31-2		74,573
12/14	at Baltim			0(OT) L	59,398
12/20	DENVER	1	14-1	3 W	43,064
TEAM	STATIST	ICS		MIA.	OPP.
	L FIRST D			266	224
	Rushing .			136	92
	Passing			108	113
Ву	Penalty			22	19
	L NET_YA			4509	3789
	rage Per			322.1	270.6
	al Plays			896	858
	rage Per ARDS RU			5.0	4.4
	rage Per			2500 178.6	1768 126.3
	rage Per al Rushes			594	443
	ARDS PA			2009	2021
	rage Per			143.5	144.4
	kled/Yarc				40/314
	ss Yards.			2196	2335
	empts/Co				375/200
	npletion			60.9	53.3
Had	Intercep	ted		17	21
	S/AVERA			5/38.6	72/40.0
PENA	LTIES/YAI	RDS		74/575	82/716
	LES/BALL			20/9	23/9
	HDOWN			46	27
	Rushing .			26	14
	Passing			19	9
Ву	Returns			1	4
	D., Ouer	ters 1	2	3 4	OTTotal
Score	by Quar				
	HINS			99 98	0 357
DOLP		44	116	99 98 45 73	0 357 3 222
DOLP	HINS NENTS	44	116		
DOLP OPPO RUSH	HINS NENTS	44 48	116 53	45 73	3 222

DOLPHINS	44	116	99 98	0 :	357
OPPONENTS	48	53	45 73	3 :	222
RUSHING	NO.	YDS.	AVG.	LG	TD
Morris	219	875	4.0	49	4
Nottingham	168	718	4.3	56	12
Bulaich	78	309	4.0	30	5
Malone	65	220	3.4	20	3
Solomon	4	87	21.8	35	0
Ginn	21	78	3.7	14	0
N. Moore	8	69	8.6	36	0
Griese	17	59	3.5	17	1
Strock	6	38	6.3	18	1
Morrall	4	33	8.3	16	0
Winfrey	3	10	3.3	5	0
Seiple	1	4	4.0	4	0
DOLPHINS	594	2500	4.2	56	26
OPPONENTS	443	1768	4.0	39	15
RECEIVING	NO.	YDS.	AVG.	LG	TD
N. Moore	40	705	17.6	79t	4
Bulaich	32	276	8.6	59t	5
Twilley	24	366	15.3	32	4
Solomon	22	339	15.4	58t	2
		20,		-00	-

Mandich	21	217	10.3	32t	4
Seiple	10	84	8.4	15	(
	9		7.3	18	(
Nottingham		66			
Tillman	5	60	12.0	16	(
Ginn	3	21	7.0	8	(
Malone	2	47	23.5	43	(
Morris	2	15	7.5	10	(
DOLPHINS	170	2196	12.9	79t	19
OPPONENTS	200	2335	11.7	62t	9
INTERCEPTIONS	S NO.	YDS.	AVG.	LG	TD
Scott	6	60	10.0	38	(
Johnson	4	41	10.3	17	Ċ
Babb	4	18	4.5	18	(
Matheson	3	32	10.7	22	Ċ
Rhone	2	2	1.0	2	(
Towle	1	16	16.0	16	(
Kolen	1	14	14.0	14	(
DOLPHINS	21	183	8.7	38	(
OPPONENTS	17	214	12.6	50	1
PUNTING	NO.	YDS.	AVG.	LG	BK
Seiple	65	2506	38.6	61	(
DOLPHINS	65	2506	38.6	61	(
OPPONENTS	72	2880	40.0	57	1
PUNT RET.	NO.	YDS.	AVG.	LG	TD
					1
Solomon	26	320	12.3		(
N. Moore	8	80	10.0	29	
Babb	7 1	95 10	13.6	46	(
Scott	1	4	10.0 4.0	10 4	(
Ginn					(
DOLPHINS OPPONENTS	43 34	509 373	11.8 11.0	50t 83t	
OPPONENTS	34	3/3	11.0	031	
KICKOFF RET.	NO.	YDS.	AVG.	LG	TD
Solomon	17	348	20.5	31	(
N. Moore	9	243	27.0	42	Ċ
Ginn	9	235	26.1	39	(
Nottingham	3	80	26.7	27	Ċ
	3				(
	1	25	25.0	25	Ų
Winfrey			25.0 18.0	25 18	(
Winfrey Malone	1	25	18.0		
Winfrey Malone  DOLPHINS	1 1 40	25 18	18.0 <b>23.7</b>	18 <b>42</b>	(
Winfrey Malone	1	25 18 <b>949</b>	18.0	18	(
Winfrey Malone  DOLPHINS	1 1 40 65	25 18 <b>949</b>	18.0 23.7 23.8	18 <b>42</b>	(

Mandich	2	21	217	10.3	32t	4
Seiple	1	0	84	8.4	15	0
Nottingham		9	66	7.3	18	0
Tillman		5 3	60	12.0		0
Ginn Malone		2	21 47	7.0	8 43	0
Morris		2	15	7.5	10	0
DOLPHINS	17		2196	12.9	79t	_
OPPONENTS	20		2335	11.7	62t	
INTERCEPTIONS	N	<b>)</b> .	YDS.	AVC	. LG	TD
Scott		6	60	10.0	38	0
Johnson		4	41	10.3	17	0
Babb		3	18	4.5	18	0
Matheson Rhone		2	32 2	10.7	22 2	0
Towle		1	16	16.0	16	0
Kolen		i	14	14.0		Ö
DOLPHINS	- 2	21	183	8.7	38	0
OPPONENTS	1	7	214	12.6	50	1
PUNTING	N	<b>D.</b>	YDS.	AVO	. LG	BK
Seiple		55	2506	38.6	61	0
DOLPHINS		5	2506	38.6	61	0
OPPONENTS		2	2880	40.0	57	1
PUNT RET.	N	_	YDS.	AVC		TD
Solomon	2	26	320	12		
N. Moore		8	80 95	10		0
Babb Scott		7	10	13. 10.		0
Ginn		i	4	4		0
DOLPHINS	_	13	509	11.		_
OPPONENTS		34	373	11.		
VICKOLL DET	NI/	_	VDC	A)//		TD
KICKOFF RET.	N		YDS.	AVC		TD
Solomon	1	7	348 243	20.5	31 42	0
N. Moore Ginn		9	235	26.1	39	0
Nottingham		3	80	26.7	27	0
Winfrey		1	25	25.0	25	Ö
Maloné		1	18	18.0	18	0
DOLPHINS	4	10	949	23.7	42	0
		5	949 1549	23.7 23.8	42 102t	-
DOLPHINS			1549			-
DOLPHINS OPPONENTS	<b>Ru</b> 0	5	1549	23.8 PAT	102t	TP 79
DOLPHINS OPPONENTS  SCORING  Yepremian Nottingham	<b>Ru</b> 0 12	<b>Pa</b> 0 0	1549 Rt I	23.8 PAT /46 13 0	102t FG S /16 0 0 0	TP 79 72
DOLPHINS OPPONENTS  SCORING  Yepremian Nottingham Bulaich	<b>Ru</b> 0 12 5	<b>Pa</b> 0 0 5	1549 Rt I 0 40 0 0	23.8 PAT /46 13 0 0	FG S /16 0 0 0 0 0	TP 79 72 60
DOLPHINS OPPONENTS  SCORING  Yepremian Nottingham Bulaich Mandich	Ru 0 12 5 0	<b>Pa</b> 0 0 5 4	1549 Rt I 0 40 0 0 0	23.8 PAT /46 13 0 0 0	FG S /16 0 0 0 0 0 0 0	TP 79 72 60 24
DOLPHINS OPPONENTS  SCORING  Yepremian Nottingham Bulaich Mandich N. Moore	Ru 0 12 5 0	Pa 0 0 5 4 4	1549 Rt I 0 40. 0 0 0 0	<b>PAT</b> /46 13 0 0 0 0	FG S /16 0 0 0 0 0 0 0 0 0	TP 79 72 60 24 24
DOLPHINS OPPONENTS  SCORING  Yepremian Nottingham Bulaich Mandich N. Moore Morris	Ru 0 12 5 0 0 4	Pa 0 0 5 4 4 0	1549 Rt 0 0 40 0 0 0 0	<b>PAT</b> /46 13 0 0 0 0 0 0	FG S /16 0 0 0 0 0 0 0 0 0 0 0	79 72 60 24 24 24
DOLPHINS OPPONENTS  SCORING  Yepremian Nottingham Bulaich Mandich Moore Morris Twilley	Ru 0 12 5 0 4 0	Pa 0 0 5 4 4 0 4	1549 Rt I 0 40. 0 0 0 0	<b>PAT</b> /46 13 0 0 0 0	FG S /16 0 0 0 0 0 0 0 0 0 0 0 0 0 0 0	TP 79 72 60 24 24 24 24 24
DOLPHINS OPPONENTS  SCORING Yepremian Nottingham Bulaich Mandich Moore Morris Twilley Malone	Ru 0 12 5 0 0 4	Pa 0 0 5 4 4 0 4 0	1549 Rt   0 400 0 0 0 0 0 0 0 0 0 0 0 0 0 0 0 0 0 0	<b>PAT</b> /46 13 0 0 0 0 0 0 0	FG S /16 0 0 0 0 0 0 0 0 0 0 0 0 0 0 0	79 72 60 24 24 24
DOLPHINS OPPONENTS  SCORING  Yepremian Nottingham Bulaich Mandich Morris Twilley Malone Solomon	Ru 0 12 5 0 0 4 0 3	Pa 0 0 5 4 4 0 4	1549 Rt I 0 40 0 0 0 0 0 0 0	23.8 PAT /46 13 0 0 0 0 0 0 0 0 0	FG S /16 0 0 0 0 0 0 0 0 0 0 0 0 0 0 0 0 0	TP 79 72 60 24 24 24 24 24 18
DOLPHINS OPPONENTS  SCORING Yepremian Nottingham Bulaich Mandich Moore Morris Twilley Malone	Ru 0 12 5 0 0 4 0 3 0 1 1	Pa 0 0 5 4 4 0 4 0 2 0 0	Rt 0 40.0 0 0 0 0 0 0 0 0 0 0 0 0 0 0 0 0	23.8 PAT /46 13 0 0 0 0 0 0 0 0 0 0 0 0 0 0 0 0 0 0 0	FG S /16 0 0 0 0 0 0 0 0 0 0 0 0 0 0 0 0 0 0 0	TP 79 72 60 24 24 24 18 18 6 6
DOLPHINS OPPONENTS  SCORING Yepremian Nottingham Natingham Mandich N. Moore Morris Morris Malone Solomon Griese Strock Reese	Ru 0 12 5 0 0 4 0 3 0 1	Pa 0 0 5 4 4 0 4 0 2 0	1549 Rt 0 0 40 0 0 0 0 0 0 0 1 0	23.8 PAT /46 13 0 0 0 0 0 0 0 0	FG S /16 0 0 0 0 0 0 0 0 0 0 0 0 0 0 0 0 0 0 0	79 72 60 24 24 24 24 18 18 6
DOLPHINS OPPONENTS  SCORING Yepremian Nottingham Bulaich Mandich Morris Twilley Malone Solomon Griese Strock Reese DOLPHINS	Ru 0 12 5 0 0 4 0 3 0 1 1 1 0	Pa 0 0 5 4 4 0 2 0 0 0 0 19	1549 Rt 0 0 0 0 0 0 0 0 0 0 0 0 0 0	23.8 PAT	FG S /16 0 0 0 0 0 0 0 0 0 0 0 0 0 0 0	TP 79 72 60 24 24 24 18 18 6 6 6 2
DOLPHINS OPPONENTS  SCORING Yepremian Nottingham Natingham Mandich N. Moore Morris Morris Malone Solomon Griese Strock Reese	Ru 0 12 5 0 0 4 0 3 0 1 1 1 0	Pa 0 0 5 4 4 0 4 0 2 0 0 0 0	1549 Rt 0 0 0 0 0 0 0 0 0 0 0 0 0 0	23.8 PAT /46 13 0 0 0 0 0 0 0 0 0 0 0 0 0 0 0 0 0 0 0	FG S /16 0 0 0 0 0 0 0 0 0 0 0 0 0 0 0	TP 79 72 60 24 24 24 24 18 18 6 6
DOLPHINS OPPONENTS  SCORING Yepremian Nottingham Bulaich Mandich Morris Twilley Malone Solomon Griese Strock Reese DOLPHINS	Ru 0 12 5 0 0 4 0 3 0 1 1 0 26 15	Pa 0 0 5 4 4 0 2 0 0 0 0 19	1549  Rt   0 400 0 0 0 0 0 0 0 0 0 0 0 0 0 0 0 0	23.8 PAT  //46 13  0  0  0  0  0  0  0  0  //46 13  //27 11	FG S /16 0 0 0 0 0 0 0 0 0 0 0 0 0 0 0	TP 79 72 60 24 24 24 18 18 6 6 2 357 222
DOLPHINS OPPONENTS  SCORING Yepremian. Nottingham Natingham Mandich N. Moore Mooris Milley Malone Solomon Griese Strock Reese DOLPHINS OPPONENTS	Ru 0 12 5 0 0 4 0 3 0 1 1 1 0 26 15	Pa 0 0 5 4 4 0 2 0 0 0 19 9	1549  Rt   0 400 0 0 0 0 0 0 0 0 0 0 0 0 0 0 0 0	23.8 PAT  //46 13  0  0  0  0  0  0  0  0  //46 13  //27 11	FG S /16 0 0 0 0 0 0 0 0 0 0 0 0 0 0 0	TP 79 72 60 24 24 24 18 18 6 6 2 357 222
DOLPHINS OPPONENTS  SCORING Yepremian Nottingham Nottingham Mandich N. Moore Morris Twilley Malone Solomon Griese Strock Reese DOLPHINS OPPONENTS  FIELD GOALS	Ru 0 12 5 0 0 4 0 3 0 1 1 0 0 26 15	Pa 0 0 5 4 4 0 2 0 0 0 19 9	1549 Rt I 0 40, 0 0 0 0 0 0 0 0 0 0 0 0 1 1 0 0 0 0	23.8 PAT	FG S /16 0 0 0 0 0 0 0 0 0 0 0 0 0 0 0 0 0 0 0	TP 79 72 60 24 24 24 24 18 18 6 6 2 357 222

SACKS	
Den Herder 11.0, Crowder 7.5, Reese	7.5
Stanfill 6.5, Matheson 2.0, Andrews	1.5
Johnson 1.0, Kolen 1.0, Rhone 1.0, Swift	1.0.

### DOLPHINS 40.0, OPPONENTS 23.0

#### STARTERS **OFFENSE**

WR - Nat Moore (14)

LT - Wayne Moore (14) LG – Bob Kuechenberg (14)

C - Jim Langer (14)

RG - Larry Little (14) RT – Norm Evans (13), \*Darryl Carlton (1) TE – Andre Tillman (8), Jim Mandich (6)

WR - Howard Twilley (8), \*Freddie Solomon (5), Jim McFarland (1)

QB - Bob Griese (10), Don Strock (3), Earl Morrall (1)

RB - Mercury Morris (14)

FB - Don Nottingham (13), Norm Bulaich (1)

#### **DEFENSE**

LDE - Vern Den Herder (14)

LDT - Randy Crowder (11), Manny Fernandez (3) RDT – Don Reese (11), Manny Fernandez (1) RDE – Bill Stanfill (8), \*Steve Towle (4), John

Andrews (2) LLB - Doug Swift (13), \*Steve Towle (1)

MLB - Mike Kolen (9), \*Steve Towle (4), \*Earnie Rhone (1)

RLB - Bob Matheson (13), \*Earnie Rhone (1)

LCB – Tim Foley (9), Jeris White (5) RCB – Curtis Johnson (14)

FS - Jake Scott (14)

SS - Charlie Babb (14) 4th LB - \*Earnie Rhone (2)

\* Indicates Rookie

PASSING	ATT.	COMP.	YDS.	PCT.	TD	INT.	LG	SCK/LST	RATING
Griese	191	118	1693	61.8	14	13	79t	16/131	86.6
Strock	45	26	230	57.8	2	2	25	3/29	67.9
Morrall	43	26	273	60.5	3	2	31	4/27	82.7
DOLPHINS OPPONENTS	279 375	170 200	2196 2335	60.9 53.3	19 9	17 21	79t 62t	23/187 40/314	82.9 57.1

OPPONENTS .. 0/0 3/5 4/6 4/10 0/0

### 1976 FINAL STATISTICS (6-8)

DATE	OPPONENT	SCORE	W/L	ATT.	
9/13 9/19 9/26 10/3 10/10 10/17 10/24 10/31 11/7 11/14 11/22 11/28 12/5 12/11	at Buffalo at New Englar N.Y. JETS LOS ANGELE: at Baltimore KANSAS CITY at Tampa Bay NEW ENGLA! at N.Y. Jets at Pittsburgh BALTIMORE	16-0 S 28-31 14-28 17-20(0 23-20	W L W L L OII) L W W W L L L	77,683 46,053 49,754 60,753 58,832 43,325 59,155 52,863 53,344 48,945 62,104 74,715 43,475 46,543	
TEAM	STATISTICS		MIA.	OPP.	1
By I By I By I By I TOTAI Ave Tot Ave Tot NET Y Ave Tac Gro Atte Cor Hac PUNTT PENAI FUMB TOUC By I By I	L FIRST DOWN Rushing Passing Penalty L NET YARDS rage Per Game al Plays rage Per Play ARDS RUSHIN rage Per Game al Rushes ARDS PASSING ARDS PASSING rage Per Game al Rushes ARDS PASSING Passing Rushing LES/BALL LOS HDOWNS Rushing Returns Returns	49 3 3 3 5 5 5 5 5 5 5 5 5 5 5 5 5 5 5 5	2604 5/193 3 55.8 15 38.2	268 125 131 12 5081 362.9 892 5.7 2411 172.2 2670 70193 2863 347/195 56.2 163/41.1 94/716 31/18 34 42 94/716	
Score	By Quarters	1 2 3	4 (	OTTotal	1
	HINS 27 NENTS 31			0 263 3 264	1

DOLPHINS	27	98	64 74	0 263
OPPONENTS	31	93	62 75	3 264
RUSHING	NO.	YDS.	AVG.	LG TD
Malone	186	797	4.3	31 4
Bulaich	122	540	4.4	35 4
Winfrey	52	205	3.9	13 1
Nottingham	63	185	2.9	13 3
Griese	23	108	4.7	26 0
Davis	31	160	5.2	57 1
N. Moore	4	36	9.0	21 0
Seiple	3	14	4.7	7 0
Solomon	4	60	15.0	59t 1
Strock	2	13	6.5	11 1
Heath	1	0	0.0	0 0
DOLPHINS	491	2118	4.3	59t 15
OPPONENTS	525	2411	4.6	75t 14
RECEIVING	NO.	YDS.	AVG.	LG TD
N. Moore	33	625	18.9	67t 4
Bulaich	28	151	5.4	25 0
Solomon	27	453	16.8	53t 2

ATT.

COMP

Harris	22	372	16.9	44	1
Mandich	22	260	11.8	31	4
Twilley	14	214	15.3	39	1
Tillman	13	130	10.0	16	1
Seiple	10	138	13.8	25	1
Malone	9	103	11.4	36	0
Winfrey	6 4	55	9.2	16	1
Nottingham Davis	2	33 8	8.3 4.0	29 6	0
McCreary	2	51	25.5	30	0
Holmes	1	11	11.0	11	0
DOLPHINS	193	2604	13.5	67t	15
OPPONENTS	195	2863	14.7	64	20
INTERCEPTION	S NO.	YDS.	AVG.	LG	TD
Ellis	2	40	20.0	40	0
Matheson	2	34	17.0	34	0
Babb White	2	20 4	10.0 2.0	20 4	0
Anderson	1	32	32.0	32	0
Johnson	i	14	14.0	14	0
Salter	1	0	0.0	0	0
DOLPHINS		144	13.1	40	0
OPPONENTS	15	128	8.5	33	0
PUNTING	NO.	YDS.	AVG.	LG	BK
PUNTING Seiple	NO. 62	YDS. 2366	<b>AVG.</b> 38.2	<b>LG</b> 56	<b>BK</b> 0
Seiple DOLPHINS	62 <b>62</b>	2366 <b>2366</b>	38.2 38.2	56 <b>56</b>	0
Seiple	62	2366	38.2	56	0
Seiple DOLPHINS	62 <b>62</b>	2366 <b>2366</b>	38.2 38.2	56 <b>56</b>	0
Seiple  DOLPHINS  OPPONENTS  PUNT RET.  Solomon	62 62 63 NO.	2366 2366 2593 YDS. 205	38.2 41.2 AVG.	56 56 56 LG	0 0 0 TD
Seiple  DOLPHINS  OPPONENTS  PUNT RET.  Solomon Harris	62 63 NO.	2366 2366 2593 YDS. 205 79	38.2 41.2 AVG. 15.8 8.7	56 56 56 LG 79t 16	0 0 0 TD : 1 0
DOLPHINS OPPONENTS  PUNT RET. Solomon Harris N. Moore	62 63 NO. 13 9	2366 2366 2593 YDS. 205 79 72	38.2 41.2 AVG. 15.8 8.7 9.0	56 56 56 LG 79t 16 23	0 0 0 TD : 1 0 0
Seiple	62 63 NO. 13 9 8 3	2366 2366 2593 YDS. 205 79	38.2 41.2 AVG. 15.8 8.7 9.0 12.7	56 56 56 LG 79t 16	0 0 0 TD : 1 0
Seiple DOLPHINS OPPONENTS PUNT RET. Solomon Harris N. Moore Babb Anderson	62 63 NO. 13 9 8 3 2	2366 2366 2593 YDS. 205 79 72 38	38.2 41.2 AVG. 15.8 8.7 9.0 12.7 10.5	56 56 56 LG 79t 16 23 25	0 0 0 TD 1 0 0 0
Seiple	62 63 NO. 13 9 8 3 2	2366 2593 YDS. 205 79 72 38 21	38.2 41.2 AVG. 15.8 8.7 9.0 12.7	56 56 56 16 23 25 11	0 0 0 TD 1 0 0 0
Seiple DOLPHINS OPPONENTS  PUNT RET. Solomon Harris N. Moore Babb Anderson DOLPHINS	62 63 NO. 13 9 8 3 2 35 34	2366 2593 YDS. 205 79 72 38 21 415	38.2 41.2 AVG. 15.8 8.7 9.0 12.7 10.5	56 56 56 79t 16 23 25 11 <b>79t</b>	0 0 0 TD 1 0 0 0 0
Seiple	62 62 63 NO. 13 9 8 3 2 35 34 NO.	2366 2366 2593 YDS. 205 79 72 38 21 415 272 YDS. 617	38.2 41.2 AVG. 15.8 8.7 9.0 12.7 10.5 11.9 8.0 AVG. 23.7	56 56 56 79t 16 23 25 11 79t 28 LG 47	0 0 0 1 1 0 0 0 0 0 0 0 0 0 0
Seiple  DOLPHINS OPPONENTS  PUNT RET. Solomon Harris N. Moore Babb Anderson DOLPHINS OPPONENTS  KICKOFF RET. Davis Harris	62 62 63 NO. 13 9 8 3 2 35 34 NO.	2366 2366 2593 YDS. 205 79 72 38 21 415 272 YDS. 617 559	38.2 41.2 AVG. 15.8 8.7 9.0 12.7 10.5 11.9 8.0 AVG. 23.7 32.9	56 56 56 79t 16 23 25 11 79t 28 LG 47 69	0 0 0 1 0 0 0 0 0 0 0 0 0 0 0 0 0
Seiple	62 63 NO. 13 9 8 3 2 35 34 NO.	2366 2366 2593 YDS. 205 79 72 38 21 415 272 YDS. 617 559 107	38.2 38.2 41.2 AVG. 15.8 8.7 9.0 12.7 10.5 11.9 8.0 AVG. 23.7 32.9 17.8	56 56 56 56 16 23 25 11 79t 28 LG 47 69 21	0 0 0 1 1 0 0 0 0 0 0 0 0 0 0 0 0 0
Seiple	62 63 NO. 13 9 8 3 2 35 34 NO.	2366 2366 2593 YDS. 205 79 72 38 21 415 272 YDS. 617 559 107 28	38.2 38.2 41.2 AVG. 15.8 8.7 9.0 12.7 10.5 11.9 8.0 AVG. 23.7 32.9 17.8 14.0	56 56 56 56 16 23 25 11 79t 28 LG 47 69 21 28	0 0 0 1 1 0 0 0 0 0 0 0 0 0 0 0 0 0
Seiple  DOLPHINS OPPONENTS  PUNT RET. Solomon Harris N. Moore Babb Anderson DOLPHINS OPPONENTS  KICKOFF RET. Davis Nottingham N. Moore Winfrey Winfrey	62 63 NO. 13 9 8 3 2 35 34 NO.	2366 2366 2593 YDS. 205 79 72 38 21 415 272 YDS. 617 559 107	38.2 38.2 41.2 AVG. 15.8 8.7 9.0 12.7 10.5 11.9 8.0 AVG. 23.7 32.9 17.8	56 56 56 56 16 23 25 11 79t 28 LG 47 69 21	0 0 0 1 1 0 0 0 0 0 0 0 0 0 0 0 0 0
Seiple	62 63 NO. 13 9 8 3 2 35 34 NO. 26 17 6 2 2	2366 2593 YDS. 205 79 72 38 21 415 272 YDS. 617 559 107 28 24	38.2 38.2 41.2 AVG. 15.8 8.7 9.0 12.7 10.5 11.9 8.0 AVG. 23.7 32.9 17.8 14.0 12.0	56 56 56 79t 16 23 25 11 79t 28 47 69 21 28 13	0 0 0 TD 0 0 0 0 0 0 0 TD 0 0 0 0 0
Seiple  DOLPHINS OPPONENTS  PUNT RET. Solomon Harris N. Moore Babb Anderson DOLPHINS OPPONENTS  KICKOFF RET. Davis Harris Nottingham N. Moore. Winfrey Solomon Tillman DOLPHINS DOLPHINS	62 63 NO. 13 9 8 3 2 35 34 NO. 26 17 6 2 2 1	2366 2593 YDS. 2055 79 72 38 21 415 272 YDS. 617 559 107 28 24 24 21 0	38.2 41.2 41.2 15.8 8.7 9.0 12.7 10.5 11.9 8.0 AVG. 23.7 32.9 17.8 14.0 12.0 0.0	56 56 56 79t 16 23 25 11 79t 28 47 69 21 28 13 12 0	0 0 0 0 0 0 0 0 0 0 0 0 0 0 0 0 0 0 0
Seiple  DOLPHINS OPPONENTS  PUNT RET.  Solomon Harris N. Moore Babb Anderson DOLPHINS OPPONENTS  WICKOFF RET. Davis Harris Nottingham N. Moore Winfrey Solomon Tillman	62 63 NO. 13 9 8 8 3 2 - 35 34 NO. 26 17 6 2 2 1 1	2366 2593 YDS. 205 79 72 38 21 415 272 YDS. 617 559 107 28 24 12 0	38.2 41.2 41.2 15.8 8.7 9.0 12.7 10.5 11.9 8.0 AVG. 23.7 32.9 17.8 14.0 12.0 12.0 0.0	56 56 56 79t 16 23 25 11 79t 28 47 69 21 28 13 12 0	0 0 0 0 1 1 0 0 0 0 0 0 0 0 0 0 0 0 0 0
Seiple  DOLPHINS OPPONENTS  PUNT RET. Solomon Harris N. Moore Babb Anderson DOLPHINS OPPONENTS  KICKOFF RET. Davis Harris Nottingham N. Moore. Winfrey Solomon Tillman DOLPHINS DOLPHINS	62 63 NO. 13 9 8 3 2 2 35 34 NO. 26 17 6 6 2 2 1 1 1 1 5 5 5 7	2366 2593 YDS. 205 79 72 38 821 415 272 YDS. 617 28 24 12 0	38.2 41.2 41.2 15.8 8.7 9.0 12.7 10.5 11.9 8.0 AVG. 23.7 32.9 17.8 14.0 12.0 0.0	56 56 56 79t 16 23 25 11 79t 28 LG 47 69 21 28 13 12 0	0 0 0 0 0 0 0 0 0 0 0 0 0 0 0 0 0 0 0

PUNTING	INC	<i>)</i>	נטז	). <i>F</i>	wG.		<u>U</u>	DI	. 1
Seiple	6	2	236	6 3	8.2	5	56	0	
DOLPHINS	6	2	236	6 3	3.2		6	0	1
OPPONENTS	6		259		1.2		6	0	
		_				_	_	_	.
PUNT RET.	NC	).	YDS	i. A	WG.	L	G	TD	
Solomon	1	3	20	5	15.8		791	1	
Harris		9	7	9	8.7		16	0	
N. Moore		8	7.	2	9.0		23	0	
Babb		3	3		12.7		25	0	
Anderson		2	2	1	10.5		11	0	
DOLPHINS	3	5	41	5	11.9	7	791	: 1	
OPPONENTS	3	4	27	2	8.0		28	0	
KICKOFF RET.	NC	_	YDS	. ,	VG.	_	G	TD	.
							17		1
Davis	2		61 55		3.7 2.9		59	0	
Harris Nottingham		6	10		2.9 7.8		21	0	
N. Moore		2	2		7.0 4.0		28	0	
Winfrey		2	2		2.0		13	0	
Solomon		1	1.		2.0		2	0	
Tillman		i			0.0		0	0	
DOLPHINS	5	5	134		4.5	-	9	0	1
OPPONENTS	5		123		1.6		19	0	
		_					_	_	.
SCORING	Ru	Pa	Rt	PAT	F	G	S	TP	.
Yepremian	0	0	0.2	9/31	16/2	23	0	77	
Bulaich	4	0	0	0		0	0	24	
Malone	4	0	0	0		0	0	24	
Mandich	0	4	0	0		0	0	24	
N. Moore	0	4	0	0		0	0	24	
Solomon	1	2	1	0		0	0	24	
Nottingham	3	0	0	0		0	0	18	
Winfrey Davis	1	1	0	0		0	0	12	
Harris	0	1	0	0		0	0	6	
Seiple	0	1	0	0		0	0	6	
Strock	1	0	0	0		0	0	6	
Tillman	0	1	0	0		0	0	6	
Twilley	0	1	Ö	0		Ö	0	6	
DOLPHINS		15	12	9/31	16/2	2	n	263	1
OPPONENTS		20		9/31 0/34				264 264	
				.,			_		-
YDS.		PC			TD				INT
2097		59.	.6		11				12

FIELD GOALS	1-19	9 20-29	30-39	940-4	950+
Yepremian	0/0	9/10	2/4	4/8	1/1
DOLPHINS OPPONENTS					
	SA	CKS			

Reese 4.0, Stanfill 4.0, Den Herder 3.0, Andrews 2.0, Crowder 2.0, Buoniconti 1.0, Heinz 1.0, Matheson 1.0, Towle 1.0, Babb 0.5, Gordon 0.5.

#### **DOLPHINS 20.0, OPPONENTS 37.0**

#### STARTERS **OFFENSE**

WR - Nat Moore (9), \*Duriel Harris (1), Freddie Solomon (1)

LT - Wayne Moore (14)

LG - Bob Kuechenberg (10), Ed Newman (4) C - Jim Langer (14)

RG - Larry Little (10), Ed Newman (4) RT - Darryl Carlton (8), Larry Little (4), Tom

Drougas (2) TE - Andre Tillman (14)

WR - Freddie Solomon (7), Howard Twilley (6), \*Duriel Harris (1)

QB - Bob Griese (13), Don Strock (1) RB - Benny Malone (12), Norm Bulaich (1),

\*Gary Davis (1) FB - Don Nottingham (8), Norm Bulaich (6) 2nd TE - Jim Mandich (3)

#### **DEFENSE**

LDE - Vern Den Herder (14)

LDT – Randy Crowder (14) RDT – Don Reese (7), Bob Heinz (4), John Andrews (1)

RDE - Bill Stanfill (7), John Andrews (4), Don Reese (2), Bob Heinz (1)

LLB - \*Larry Gordon (14) MLB - Steve Towle (12), Nick Buoniconti (2) RLB - Bob Matheson (11), Steve Towle (2),

John Andrews (1) LCB - Jerris White (14)

RCB - Curtis Johnson (9), Ken Ellis (3), Tim Foley (2)

SS - Charlie Babb (14)

LG

FS - Barry Hill (6), Bryant Salter (6), Ken Ellis (2) 4th LB - Nick Buoniconti (2)

\* Indicates Rookie

### 1977 FINAL STATISTICS (10-4)

	PPONE	JT S	CORE	W/L	Δ.	IT. No	ottingham	8	58	7.3	16	
		3				<del></del>   ,	Harris	7	29		11	
	Buffalo		13-0	W	76,0		andich	6	63	10.5	15	
	San Frai		19-15		40,5		alone	4	58	14.5	35	
	OUSTON		27-7	W	49,6	19 M	cCreary	2	10		9	
ŀ	Baltimo	e.	28-45		57,0	U3   Se	eiple	1	-1	-1.0	-1	
	. JETS		21-17		43,4	TO	OLPHINS	182	2264	12.4	73t	2
	ATTLE	_	31-13		29,8	<sup>30</sup>   ^	PPONENTS	226	2393		47	1
	DIEG		13-14		40,6	/ 0	FFONLINIS	220	2373	10.0	47	
	I.Y. Jet		14-10		51,5		TERCEPTIONS	NO	YDS.	AVG.	LG	Т
	W ENG			W	67,5	02   -		NO.				- 11
	Cincinna		17-23		46,7		hnson	4	35		19	
t	St. Louis	ŝ	55-14	1 W	50,2	69 Th	nomas	3	23	7.7	23	
3/	ALTIMOF	₹E	17-6	W	68,9	77 Fc	oley	3	17	5.7	17	
	New En	gland	10-14	1 L	61,0	64 G	ordon	1	27	27.0	27	
	JFFALO	•	31-14	1 W	39,6	26 Ba	abb	1	15	15.0	15	
						M	atheson	1	7	7.0	7	
ĺ	TATISTIC	5		MIA.	0		berson	1	0		0	
_	IRST DO			267			olk	1	0		Ö	
	shing			143			OLPHINS	15	124		27	
				107								
	ssing				- 1	9 0	PPONENTS	14	238	17.0	34	
	nalty			17	00/4	·   —	INITINIC	NC	VDC	A1/C		_
	Down: M				88/1	aa   =	JNTING	NO.	YDS.		LG	В
	IET YARI			4327	39		ichel	35	1338	38.2	61	
	ge Per G				284	1.4   Se	iple	22	801	36.4	54	
al F	Plays			866		01   5	OLPHINS	58	2139		61	
raç	ge Per Pl	ay		5.0		<sup>†.+</sup>	PPONENTS	67	2581		60	
AR	DS RUSH	IING		2366	17	47	I I OINENIS	0/	2301	30.3	00	
	ge Per G			169.0	124		JNT RET.	NO.	YDS.	AVG.	LG	Т
tal F	Rushes			519		0/   —						
	DS PASS			1961	22		olomon	32	285		39	
erag	ge Per G	ame		140.1	159	).5 D.	Anderson	4	3		3	
	d/Yards		3	6/303	20/1	60 Ba	abb	2	10		7	
	Yards			2264	23		avis	1	11	11.0	11	
em	pts/Com	pletion	ns3	11/182 4	114/2	26 T.	Anderson	1	6	6.0	6	5
mp	letion Pe	rcenta	ige	58.5			OLPHINS	40	315	7.9	39	7
Ιİn	ntercepte	d		14		15   0	PPONENTS	29	267		49	
S/A	AVERAGE		5	8/36.9	67/38	3.5	51121173	-/	201	,.2	4,	•
\LTI	ES/YARD	)S	5	9/432	82/6	44   KI	CKOFF RET.	NO.	YDS.	AVG.	LG	Т
BLES	S/BALL L	OST			37/	18 I <del>-</del>						- 11
CHD	OWNS			41			avis	14	414		73	
Rus	shing			18			olomon	10	273		90t	
				22		10 T.	Anderson	7	167		40	
v Pac	ssina			1		1 D.	Harris	4	91		24	
y Pas	ssing turns						ottingham	2	36		31	
/ Pas	turns					— I M			50	18.0	18	
/ Pas / Ret	turns			3 1/	)TTc	الا ا ادا	ccreary	1	30			
Pas Ret By	urns Quarte	rs 1	2		OTTo	<u> </u>	CCreary		30	30.0	18 30	
Pas Ret By	Quarte	rs 1	<b>2</b>	50 54	0 3	13	OLPHINS	38	30 <b>1011</b>	30.0 <b>26.6</b>	18 30 <b>90</b> t	
Pas Ret By	urns Quarte	rs 1	<b>2</b>			13	OLPHINS PPONENTS		30	30.0 <b>26.6</b>	18 30	:
Pas Ret By PHIN	Quarte NS	rs 1 86 52	2 113 6 48 3	50 54 33 64	0 3	13 97 01	OLPHINS PPONENTS	38 59	30 1011 1281	30.0 <b>26.6</b>	18 30 <b>90t</b> <b>32</b>	
y Pas y Ret re By LPHIN ONE	Quarte NS ENTS	86 52 NO.	2 113 6 48 3 YDS.	50 54 33 64 <b>AVG</b> .	0 3 0 1	13 DO 97 OI <u>FD</u> SC	OLPHINS PPONENTS CORING	38 59 Ru Pa	30 1011 1281 Rt	26.6 21.7	18 30 <b>90t</b> <b>32</b> <b>G</b> S	T
Pas Ret By PHIN ONE	Quarte NS ENTS	86 52 NO. 1	2 113 6 48 3 YDS. 615	50 54 33 64 <b>AVG.</b> 4.8	0 3 0 1 <b>LG</b> 66t	13 DO 97 OI 5 M	OLPHINS PPONENTS CORING oore	38 59 Ru Pa	30 1011 1281 Rt	30.0 26.6 21.7 PAT FO	18 30 <b>90t</b> <b>32</b> <b>G S</b> 0 0	
Pasy Ret Per By PHINO PH	Quarte NS ENTS	86 52 NO. 129	2 113 6 48 3 YDS. 615 533	60 54 33 64 <b>AVG.</b> 4.8 4.2	0 3 0 1 <b>LG</b> 3 66t 60t	13 OI SC M Ye	OLPHINS PPONENTS  CORING  oore	38 59 Ru Pa 1 12 0 0	30 1011 1281 Rt 0 0 37	30.0 26.6 21.7 PAT FO 0 7/41 10/2	90t 32 G S 0 0 22 0	T
Pas Ret PHINONE	v Quarte	86 52 NO. 1	2 113 6 48 3 YDS. 615	50 54 33 64 <b>AVG.</b> 4.8	0 3 0 1 <b>LG</b> 66t	13 OI SC 5 M 2 D. M	OLPHINS PPONENTS  CORING  oore epremian Harris	38 59 Ru Pa 1 12 0 0 0 5	30 1011 1281 Rt 0 0 37 0	26.6 21.7 PAT FO 0 7/41 10/2 0	18 30 90t 32 G S 0 0 22 0 0 0	1
re By PHINC One arris.	v Quarte	86 52 NO. 129	2 113 6 48 3 YDS. 615 533	60 54 33 64 <b>AVG.</b> 4.8 4.2	0 3 0 1 <b>LG</b> 3 66t 60t	13 OI	OLPHINS PPONENTS  CORING  oore epremian Harris alone	38 59 Ru Pa 1 12 0 0 0 5 5 0	30 1011 1281 Rt 0 0 37 0 0	30.0 26.6 21.7 PAT FO 0 7/41 10/2 0 0	90t 32 0 0 0 0 22 0 0 0 0 0	1
Pas Ret PHINONE	v Quarte NS ENTS	86 52 NO. 1 129 126 91	2 113 6 48 3 YDS. 615 533 417	AVG. 4.8 4.2 4.6	0 3 0 1 <b>LG</b> 3 66t 60t 77t	13 OI	PPONENTS  CORING  oore  perpermian  Harris  alone	38 59 Ru Pa 1 12 0 0 0 5 5 0 4 0	30 1011 1281 Rt 0 0 37 0 0 0	30.0 26.6 21.7 PAT FO 0 7/41 10/2 0 0 0	90t 32 G S 0 0 22 0 0 0 0 0 0 0	1
Pas Ret By PHINO IINO rris.	v Quarte NS ENTS  G N	86 52 NO.	2 113 6 48 3 <b>YDS.</b> 615 533 417 416	AVG. 4.8 4.2 4.6 4.6	0 3 0 1 <b>LG</b> 5 66t 60t 77t 29	13 OI	OLPHINS PPONENTS  CORING  oore Perremian Harris alone Ulaich Harris	38 59 1 12 0 0 0 5 5 0 4 0 4 0	30 1011 1281 Rt 0 0 37 0 0 0	26.6 21.7 PAT FO 0 7/41 10/2 0 0 0	90t 32 G S 0 0 22 0 0 0 0 0 0 0 0 0	1
Pas Ret By PHINONE IIINO rris. ch	v Quarte NS ENTS	86 52 NO. 129 126 91 91 44 14	2 113 6 48 3 YDS. 615 533 417 416 214 89	AVG. 4.8 4.2 4.6 4.6 4.9 6.4	0 3 0 1 <b>LG</b> 66t 60t 77t 29 13 24	13 OO	OLPHINS PPONENTS  CORING  oore Harris alone Harris Harris avis	38 59 Ru Pa 1 12 0 0 0 5 5 0 4 0 4 0 2 1	30 1011 1281 Rt 0 0 37 0 0 0 0	26.6 21.7 PAT FO 0 7/41 10/2 0 0 0 0	90t 32 0 0 0 0 0 0 0 0 0 0 0 0 0 0	I
Pas Ret PHINO ne	v Quarte NS ENTS	86 52 NO. 129 126 91 91 44 14 6	2 113 6 48 3 YDS. 615 533 417 416 214 89 43	AVG.  4.8 4.2 4.6 4.6 4.9 6.4 7.2	0 3 0 1 <b>LG</b> 5 66t 60t 77t 29 13 24 14	13 OO	OLPHINS PPONENTS  CORING  oore ppremian Harris alone laich Harris avis ottingham	38 59 Ru Pa 1 12 0 0 0 5 5 0 4 0 4 0 2 1 2 0	30 1011 1281 Rt 0 0 37 0 0 0 0 0	26.6 21.7 PAT F0 0 7/41 10/2 0 0 0 0 0 0	90t 32 0 0 0 0 0 0 0 0 0 0 0 0 0 0 0 0	T
Pas Ret PHINONE INC. Inc. Inc. Inc. Inc. Inc. Inc. Inc. Inc	r Quarte NS ENTS	86 52 NO. 129 126 91 44 14 6 16	2 113 6 48 3 YDS. 615 533 417 416 214 89 43 30	AVG. 4.8 4.2 4.6 4.6 4.9 6.4 7.2 1.9	0 3 0 1 66t 60t 77t 29 13 24 14 13	13 OO	OLPHINS PPONENTS  CORING  oore Harris alone Harris Harris avis	38 59 Ru Pa 1 12 0 0 0 5 5 0 4 0 4 0 2 1	30 1011 1281 Rt 0 0 37 0 0 0 0	26.6 21.7 PAT F0 0 7/41 10/2 0 0 0 0 0 0	90t 32 0 0 0 0 0 0 0 0 0 0 0 0 0 0	T
By HINO IE	r Quarte NS ENTS  G N	86 52 NO. 129 126 91 44 14 6 16 1	2 113 6 48 3 YDS. 615 533 417 416 214 89 43 30 11	AVG. 4.8 4.2 4.6 4.6 4.9 6.4 7.2 1.9 11.0	0 3 0 1 LG 66t 60t 77t 29 13 24 14 13 11	Doc    OLPHINS PPONENTS  CORING  oore premian Harris alone ulaich Harris visus bloom on limpham bloom on llman	38 59 Ru Pa 1 12 0 0 0 5 5 0 4 0 4 0 2 1 2 0	30 1011 1281 Rt 0 0 37 0 0 0 0 0	26.6 21.7 PAT F0 0 7/41 10/2 0 0 0 0 0 0 0	90t 32 0 0 0 0 0 0 0 0 0 0 0 0 0 0 0 0	1	
NC By NC NC NC NC NC NC NC NC NC NC NC NC NC	r Quarte NS G N am	86 52 NO. V129 126 91 44 14 6 16 1 1	2 113 6 48 3 YDS. 615 533 417 416 214 89 43 30 11 -2	AVG.  4.8 4.2 4.6 4.6 4.9 6.4 7.2 1.9 11.0 -2.0	0 3 0 1 66t 60t 77t 29 13 24 14 13 11 -2	Diagram   Diag	OLPHINS PPONENTS  CORING  oore premian Harris alone ulaich Harris visus bloom on limpham bloom on llman	38 59 1 12 0 0 0 0 5 5 0 4 0 4 0 2 1 2 0 0 1	30 1011 1281 0 0 37 0 0 0 0 0 0	26.6 21.7 PAT F0 0 7/41 10/2 0 0 0 0 0 0 0	18 30 90t 32 0 0 0 22 0 0 0 0 0 0 0 0 0 0 0 0 0 0	1
IS IN	r Quarte NS G N am	rs 1 86 52 NO. V 129 126 91 91 44 14 6 16 1 1	2 113 6 48 3 YDS. 615 533 417 416 214 89 43 30 11 -2	AVG.  4.8 4.2 4.6 4.6 4.9 6.4 7.2 1.9 11.0 -2.0	0 3 0 1 LG 1 66t 60t 77t 29 13 24 14 13 11 -2 77t	DO	OLPHINS PPONENTS  CORING  oore ppremian Harris alone ulaich Harris avis ottingham ollman cCreary	38 59 1 12 0 0 0 0 5 5 0 4 0 4 0 2 1 2 0 0 1 0 2	30 1011 1281 0 0 37 0 0 0 0 0 0 0	26.6 21.7 PAT F0 0 0 7/41 10/2 0 0 0 0 0 0 0 0	90t 32 G S 0 0 0 22 0 0 0 0 0 0 0 0 0 0 0 0 0 0	1
a a	Quarte S NTS  NTS  S  S  S  S  S  S  S	rs 1 86 52 NO. V 129 126 91 91 44 14 6 16 1 1	2 113 6 48 3 YDS. 615 533 417 416 214 89 43 30 11 -2	AVG.  4.8 4.2 4.6 4.6 4.9 6.4 7.2 1.9 11.0 -2.0	0 3 0 1 66t 60t 77t 29 13 24 14 13 11 -2	Document    OLPHINS PPONENTS  CORING OOR OOR Harris Jalone Jalone Harris Jalone Jalone Jalone Harris Jalone Coreary Jalone	38 59 Ru Pa 1 12 0 0 0 5 5 0 4 0 4 0 2 1 2 0 0 1 0 2 0 1 0 0	30 1011 1281 0 0 0 37 0 0 0 0 0 0 0 0 0 0	26.6 21.7 PAT F0 0 0 0 0 0 0 0 0 0 0 0 0 0 0 0 0 0 0	18 30 90t 32 S 0 0 0 0 0 0 0 0 0 0 0 0 0 0 0 0 0 0	1	
S L	Quarte S NTS  NMTS	86 52 NO. \(\frac{1}{29}\) 129 126 91 44 14 6 16 1 1 1 1 1 1 1 1 1 1 1 1 1 1	2 1113 6 48 3 YDS. 615 5333 417 416 214 89 43 30 11 -2 2366 1749	AVG.  4.8 4.2 4.6 4.6 4.9 6.4 7.2 1.9 11.0 -2.0 4.6 3.7	0 3 0 1 LG - 66t 60t 77t 29 13 24 14 13 11 -2 77t 64t	Diagram   Diag	OLPHINS PPONENTS  CORING  oore premian Harris alone laich Harris alone laich laich lolomon llman cCreary ichel OLPHINS	38 59 Ru Pa 1 12 0 0 0 5 5 0 4 0 4 0 2 1 2 0 0 1 0 2 0 1 0 0 18 22	30 1011 1281 Rt 0 0 37 0 0 0 0 0 0 0 0 0 0 0 0	26.6 21.7 PAT F0 0 7/41 10/2 0 0 0 0 0 0 0 0 0 0 0 0 0	90t 32 G S 0 0 0 0 22 0 0 0 0 0 0 0 0 0 0 0 0 0	T 7 6 3 3 2 2 2 1 1 1 1 1 1
a	Quarte S	86 52 129 126 91 14 44 14 1519 246 16 16 1 1 1 1 1 1 1 1 1 1 1 1 1 1 1 1	2 1113 6 48 3 YDS. 615 533 417 416 214 89 43 30 111 -2 2366 1749 YDS.	AVG.  4.8 4.2 4.6 4.9 6.4 7.2 1.9 11.0 -2.0 4.6 3.7  AVG.	0 3 0 1 LG - 66t 60t 77t 29 13 24 14 13 11 -2 77t 64t LG -	December 2   Dec	OLPHINS PPONENTS  CORING OOR OOR Harris Jalone Jalone Harris Jalone Jalone Jalone Harris Jalone Coreary Jalone	38 59 Ru Pa 1 12 0 0 0 5 5 0 4 0 4 0 2 1 2 0 0 1 0 2 0 1 0 0 18 22	30 1011 1281 Rt 0 0 37 0 0 0 0 0 0 0 0 0 0 0 0	26.6 21.7 PAT F0 0 0 0 0 0 0 0 0 0 0 0 0 0 0 0 0 0 0	90t 32 G S 0 0 0 0 22 0 0 0 0 0 0 0 0 0 0 0 0 0	31
	Quarte IS  NTS  NTS  NTS  NTS	86 52 129 126 91 144 14 6 1 1 1 519 2467 1	2 1113 6 48 3 417 5533 417 416 214 89 43 30 11 -2 2366 1749 YDS.	AVG.  4.8 4.2 4.6 4.6 4.9 6.4 7.2 1.9 11.0 -2.0 4.6 3.7  AVG.	0 3 0 1  LG 66t 60t 77t 29 13 24 14 13 11 -2 77t 64t  LG 73t	Diagram   Diag	OLPHINS PPONENTS  CORING  oore premian Harris alone laich Harris alone laich laich lolomon llman cCreary ichel OLPHINS	38 59 Ru Pa 1 12 0 0 0 5 5 0 4 0 4 0 2 1 2 0 0 1 0 2 0 1 0 0 18 22	30 1011 1281 0 0 37 0 0 0 0 0 0 0 0 0 0 0 0 0 0 1 1 0 0 0 1	26.6 21.7 PAT F0 0 7/41 10/2 0 0 0 0 0 0 0 0 0 0 0 0 0	90t 32 G S 0 0 0 22 0 0 0 0 0 0 0 0 0 0 0 0 0 0	31 19
	Quarte IS	86 52 NO.	2 1113 6 48 3 YYDS. 615 533 417 416 214 89 43 30 11 -2 2366 (1749 YYDS. 765 601	AVG.  4.8 4.2 4.6 4.9 6.4 7.2 1.9 11.0 -2.0 4.6 3.7  AVG.  14.7	0 3 0 1 LG 66t 60t 77t 29 13 24 14 13 11 -2 77t 64t LG 73t 47	DO   DO   DO   DO   DO   DO   DO   DO	OLPHINS PPONENTS  CORING OOPE popermian Harris Jaine Jaine Jaine John	38 59 Ru Pa 1 12 0 0 0 0 5 5 0 4 0 4 0 2 1 1 0 0 0 0 1 0	30 1011 1281 0 0 0 37 0 0 0 0 0 0 0 0 0 0 0 0 0 0 0 0 0 0 0	26.6 21.7  PAT FO O O O O O O O O O O O O O O O O O O	18 30 90t 32 0 0 0 0 0 0 0 0 0 0 0 0 0 0 0 0 0 0	31
2 N	Quarte IS	86 52 NO. 129 126 91 144 14 6 1519 2 1467 1 1 1 1 1 1 1 1 1 1 1 1 1 1 1 1 1 1 1	2 1113 6 48 3 7DS. 615 533 417 416 214 89 43 30 11 -2 2366 1749 7DS.	AVG.  AVG.  4.8  4.2  4.6  4.6  4.6  4.7.2  1.9  11.0  -2.0  4.6  3.7  AVG.  14.7  7.2	0 3 0 1 LG - 66t 60t 77t 29 13 24 14 13 11 -2 77t 64t LG - 73t 47 14	Doc    DUPHINS PPONENTS  CORING  OOR  OOR  Harris  Jalaich  Harris  Jalaich  Harris  Jolmon  Ottingham  CCreary  ichel  DUPHINS  PPONENTS  ELD GOALS  Eppermian	38 59 Ru Pa 1 12 0 0 0 0 5 5 0 4 0 4 0 2 1 0 0 0 1 0 0 18 22 12 10 1-15 0 0	30 1011 1281 0 0 0 37 0 0 0 0 0 0 0 0 0 0 0 0 0 0 0 0 0 0 0	PAT F0 0 7/41 10/2 0 0 0 0 0 0 0 0 0 0 0 0 1/42 10/2 2/23 12/2	18 30 90t 32 0 0 0 0 0 0 0 0 0 0 0 0 0 0 0 0 0 0	31 11 11 12 00	
y IN IE II	7 Quarte NS G N STATE OF THE STATE OF	86 52 NO. 129 126 91 144 6 6 1 1 1 1 1 1 1 1 1 1 1 1 1 1 1	2 1113 6 48 3 48 3 417 416 214 89 43 30 111 -2 2366 1749 YDS. 765 601 180 169	AVG.  4.8 4.2 4.6 4.6 4.6 4.7 1.9 11.0 -2.0 4.6 3.7  AVG. 14.7 7.2 10.0	0 3 0 1 LG 66t 60t 77t 29 13 24 14 13 11 -2 77t 64t LG 73t 47 14 37t	Display	OLPHINS PPONENTS  CORING OOPE Popremian Harris Jalone Jaliach Harris Jalone Jaliach Harris John John John John CCreary ichel OLPHINS PPONENTS  ELD GOALS	38 59 Ru Pa 1 12 0 0 0 0 5 5 0 4 4 0 2 1 2 0 0 1 0 2 1 0 0 1 18 2 2 1 2 0 0 1 0 0 0 1 0 0 0 1 0 0 1 0 0 0 1 0 0 0 1 0 0 0 1 0 0 0 0	30 1011 1281 0 0 37 0 0 0 0 0 0 0 0 0 1 1 0 0 0 0 1 21 20-2 3/4 3/4	70.0 26.6 21.7 PAT F6 0 0 0 0 0 0 0 0 0 0 0 0 0	18 30 90t 32 0 0 0 0 0 0 0 0 0 0 0 0 0 0 0 0 0 0	31 11 11 11 10 00
/ Pas / Ret / Ret / Ret / Ret / PHINO / Inne	r Quarte NS  G N  am  NS  NS  NS  NS  NS  NS	86 52 NO. 129 126 91 144 14 6 1519 2 1467 1 1 1 1 1 1 1 1 1 1 1 1 1 1 1 1 1 1 1	2 1113 6 48 3 7DS. 615 533 417 416 214 89 43 30 11 -2 2366 1749 7DS.	AVG.  AVG.  4.8  4.2  4.6  4.6  4.6  4.7.2  1.9  11.0  -2.0  4.6  3.7  AVG.  14.7  7.2	0 3 0 1 LG - 66t 60t 77t 29 13 24 14 13 11 -2 77t 64t LG - 73t 47 14	Display	DUPHINS PPONENTS  CORING  OOR  OOR  Harris  Jalaich  Harris  Jalaich  Harris  Jolmon  Ottingham  CCreary  ichel  DUPHINS  PPONENTS  ELD GOALS  Eppermian	38 59 Ru Pa 1 12 0 0 0 0 5 5 0 4 4 0 2 1 2 0 0 1 0 2 1 0 0 1 18 2 2 1 2 0 0 1 0 0 0 1 0 0 0 1 0 0 1 0 0 0 1 0 0 0 1 0 0 0 1 0 0 0 0	30 1011 1281 0 0 0 37 0 0 0 0 0 0 0 0 0 0 0 0 0 0 0 0 0 0 0	PAT F0 0 7/41 10/2 0 0 0 0 0 0 0 0 0 0 0 0 1/42 10/2 2/23 12/2	18 30 90t 32 0 0 0 0 0 0 0 0 0 0 0 0 0 0 0 0 0 0	31 11 11 12 00

SACKS Duhe 7.0, Baumhower 4.0, Bokamper 2.5, Gordon 2.0, Matheson 2.0, Den Herder 1.5, Babb 1.0.

#### DOLPHINS 20.0, OPPONENTS 36.0

#### STARTERS **OFFENSE**

WR - Nat Moore (14)

LT – Wayne Moore (14)

LG - Bob Kuechenberg (12), Ed Newman (2)

C - Jim Langer (14)

RG - Larry Little (13), Ed Newman (1) RT - Mike Current (14)

TE - Andre Tillman (14)

WR - Freddie Solomon (6), Duriel Harris (4)

QB - Bob Griese (14) RB - Benny Malone (8), Gary Davis (6)

FB - Norm Bulaich (7), \*Leroy Harris (5), Don

Nottingham (2) 2nd TE - Loaird McCreary (4)

#### **DEFENSE**

LDE - Vern Den Herder (11), Bob Heinz (3) NT - \*Bob Baumhower (14)

RDE - \*A.J. Duhe (14) LOLB - Kim Bokamper (14)

LILB - Steve Towle (7), Mike Kolen (5), Rusty

Chambers (2) RILB - Bob Matheson (9), Steve Towle (5)

ROLB – Larry Gordon (14) LCB – Norris Thomas (10), Tim Foley (4)

RCB - Curtis Johnson (14)

SS - Tim Foley (10), Dick Anderson (4) FS - Vern Roberson (9), Charlie Babb (4), Rick Volk (1)

\* Indicates Rookie

PASSING	ATT.	COMP.	YDS.	PCT.	TD	INT.	LG	SCK/LST	RATING
Griese	307	180	2252	58.6	22	13	73t	36/303	87.7
Strock	4	2	12	50.0	0	1	9	0/0	16.7
DOLPHINS	311	182	2264	58.5	22	14	73t	36/303	86.1
OPPONENTS	414	226	2393	54.6	10	15	47	20/160	64.6

## 1978 FINAL STATISTICS (11-5)

DATE OPPONENT SCORE W/L ATT.	D. Harris	45	654	14.5	63t	3	Harris 2 0 0 0 0 12
9/3 at N.Y. Jets 20-33 L 49,598	Tillman	31	398	12.8	33	3	McCreary 0 2 0 0 0 0 12
9/10 at Baltimore 42-0 W 46,426	L. Harris	25	211	8.4	57	0	Baumhower 0 0 1 0 0 0 6
9/17 BUFFALO 31-24 W 48,373	Davis	24	218	9.1	34	0	Den Herder 0 1 0 0 0 0 6 Malone 1 0 0 0 0 6
9/24 at Philadelphia 3-17 L 62,998	Williams Bulaich	18 16	192 92	10.7 5.8	42 22	0	Malone 1 0 0 0 0 0 6 Small 0 0 1 0 0 0 6
10/1 ST. LOUIS 24-10 W 43,882	Cefalo	6	145	24.2	43	3	Thomas 0 0 1 0 0 0 6
10/9 CINCINNATI 21-0 W 54,729	Braxton	4	47	11.8	19	0	Bokamper 0 0 0 0 0 1 2
10/15 at San Diego 28-21 W 50,637	Hardy	4	32	8.0	15	2	Duhe
10/22 at New England 24-33 L 60,424	McCreary	3	27	9.0	12	2	DOLPHINS 18 24 341/45 19/23 2 372
10/29 BALTIMORE 26-8 W 53,524	Rather	1	39	39.0	39	0	OPPONENTS 15 15 028/3014/21 1 254
11/5 DALLAS 23-16 W 70,414 11/12 at Buffalo 25-24 W 48,623	Den Herder	1	7	7.0	7t	1	011 01tE1113 10 10 020/00 14/E1 1204
11/20 at Houston 30-35 L 50,290	DOLPHINS	226	2707	12.0	63t	24	FIELD GOALS 1-19 20-29 30-3940-4950+
11/26 N.Y. JETS 13-24 L 49,255	OPPONENTS	256	3251	12.7	92t	15	Yepremian 0/0 4/5 10/11 5/7 0/0
12/3 at Washington 16-0 W 52,860						_	DOLPHINS 0/0 4/510/11 5/7 0/0
12/10 OAKLAND 23-6 W 73,003	INTERCEPTIONS	NO.	YDS.	AVG.	LG	TD_	OPPONENTS 1/1 4/6 6/8 3/6 0/0
12/18 NEW ENGLAND 23-3 W 72,071	Foley	6	12	2.0	8	0	OFFONEINTS 1/1 4/6 6/6 3/6 0/0
	Small	4	157	39.3	46t	1	SACKS
TEAM STATISTICS MIA. OPP.	Volk	4	42	10.5	24	0	
TOTAL FIRST DOWNS 270 298	Babb	3	61	20.3	36	0	Den Herder 9.0, Bokamper 8.0, Duhe 8.0, Gordon 4.5, Betters 4.0, Chambers 1.5,
By Rushing 119 120	Gordon	3	35	11.7	22	0	Baumhower 1.5, Matheson 1.5, Babb 1.0,
By Passing	Johnson	3	-2	-0.7	0	0	Barisich 1.0, Simpson 1.0.
By Penalty 16 22	Thomas	2	63	31.5	53t	1	
Third Down: Made/Att 98/215 88/205	Rhone	2	4 49	2.0 49.0	4 49	0	DOLPHINS 41.0, OPPONENTS 27.0
TOTAL NET YARDS 4835 5169	Chambers Cornelius	1	21	21.0	21	0	STARTERS
Average Per Game 302.2 323.1	Towle	1	14	14.0	14	0	
Total Plays	Bokamper	1	2	2.0	2	ŏ	OFFENSE
Average Per Play	Baumhower	1	0	0.0	0	0	WR – Nat Moore (15), *Jimmy Cefalo (1) LT – Wayne Moore (9), Bob Kuechenberg (7)
Average Per Game 147.9 141.3	DOLPHINS	32	458	14.3	53t	2	LG – Bob Kuechenberg (8), Ed Newman (8)
Total Rushes	OPPONENTS	18	224	12.4	33	0	C – Jim Langer (16)
NET YARDS PASSING 2469 2908	OI I OILLINIS			12.4	00	Ĭ	RG – Larry Little (15), Ed Newman (1)
Average Per Game 154.3 181.8	PUNTING	NO.	YDS.	AVG.	LG	BK	RT – Mike Current (15), Wayne Moore (1)
Tackled/Yards Lost 27/238 41/343	Roberts	81	3263	40.3	59	0	TE – Andre Tillman (16)
Gross Yards							WR - Duriel Harris (15)
Attempts/Completions379/226 437/256	DOLPHINS	81	3263	40.3	59	0	QB – Bob Griese (9), Don Strock (7)
Completion Percentage 59.6 58.6	OPPONENTS	74	2741	37.0	58	2	RB – Delvin Williams (15), Gary Davis (1)
Had Intercepted 18 32	PUNT RET.	NO.	YDS.	AVG.	LG	TD	FB – Leroy Harris (11), Norm Bulaich (3), Jim
PUNTS/AVERAGE81/40.3 74/37.0			232	8.3	26	0	Braxton (2)
PENALTIES/YARDS74/603 99/865	Cefalo Babb	28 9	57	6.3	14	0	2nd TE – Loaird McCreary (1)
FUMBLES/BALL LOST	Davis	2	36	18.0	25	ő	DEFENSE
By Rushing	Moore	1	11	11.0	11	ŏ	LDE – Vern Den Herder (16)
By Passing	Cornelius	1	5	5.0	5	ŏ	NT – Bob Baumhower (16)
By Returns	DOLPHINS	41	341	8.3	26	0	RDE – A.J. Duhe (10), *Doug Betters (6)
5) 1101011101111111111111111111111111111	OPPONENTS	42	303	7.2	34	ŏ	LOLB – Kim Bokamper (16)
Score By Quarters 1 2 3 4 OTTotal	00				٠.	٠ ا	LILB - Steve Towle (10), Rusty Chambers (6)
DOLPHINS 101 126 68 77 0 372	KICKOFF RET.	NO.	YDS.	AVG.	LG	TD	RILB – Rusty Chambers (9), Bob Matheson (3),
OPPONENTS 24 87 64 79 0 254	D. Harris	29	657	22.7	53	0	Steve Towle (3), Earnie Rhone (1)
	Davis	13	251	19.3	27	ŏ	ROLB – Larry Gordon (15), Earnie Rhone (1)
RUSHING NO. YDS. AVG. LG TD	Anderson	7	157	22.4	31	ŏ	LCB – Norris Thomas (16)
Williams 272 1258 4.6 58t 8	Cefalo	2	40	20.0	21	0	RCB – Curtis Johnson (12), *Gerald Small (4) SS – Tim Foley (16)
L. Harris 123 512 4.2 51 2	Hardy	2	27	13.5	15	0	FS – Rick Volk (13), Charlie Babb (3)
Davis	DOLPHINS	53	1132	21.4	53	0	. 5 . Mak Folk (10), Ghanne babb (5)
Bulaich 40 196 4.9 63 2	OPPONENTS	70	1459	20.8	39	0	* Indicates Rookie
Braxton 20 48 2.4 15 2							
Strock 10 23 2.3 12 0	SCORING	Ru Pa	Rt F	PAT FO	G S	TP_	
Malone 6 18 3.0 7 1 Griese 9 10 1.1 9 0	Yepremian	0 0	0 41	45 19/2	3 0	98	
	Moore	0 10			0 0	60	
Benjamin 1 -2 -2.0 -2 0 Moore 4 -3 -0.8 3 0	Williams				0 0	48	
Roberts 1 -7 -7.0 -7 0	Cefalo		-	-	0 0	18	
	Davis	3 0			0 0	18	
DOLPHINS 548 2366 4.3 65t 18 OPPONENTS 543 2261 4.2 81t 15	D. Harris	0 3			0 0	18	
OPPONENTS 543 2261 4.2 81t 15	Tillman					18	
RECEIVING NO. YDS. AVG. LG TD	Braxton				0 0	12	
	Bulaich Hardy				0 0		
	1 '				- 0	ا	
PASSING ATT. COMP.	YDS.	PC	T.	TD		IN.	T. LG SCK/LST RATING

235

135

379

437

8

Griese .....

Strock .....

Benjamin.....

Williams .....

DOLPHINS .....

OPPONENTS......

148

72

6

226 256 1791

825

2707

3251

0

63.0

53.3

75.0 0.0

59.6

58.6

11

12

0

24 15 6

0

18 32 63t

57

43

63t

92t

18/165

9/73

0/0

0/0

27/238 41/343 82.4

83.3 112.0

39.6

82.9

62.8

# 1979 FINAL STATISTICS (10-6)

DATE OPPONENT SCORE W/L ATT.	Harris	42	798	19.0	51	3	FIELD GOALS
9/2 at Buffalo 9-7 W 69,441	Davis	34	215	6.3	18	0	von Schamann
9/9 SEATTLE 19-10 W 56,233	Hardy	30	386	12.8	28	3	
9/16 at Minnesota 27-12 W 44,187	Williams	21	175	8.3	38	1	DOLPHINS
9/23 CHICAGO 31-16 W 66,011	Nathan	17	213	12.5	35	2	OPPONENTS
9/30 at N.Y. Jets 27-33 L 51,496	Csonka	16	75	4.7	18	1	
10/8 at Oakland 3-13 L 52,419	Cefalo	12	223	18.6	30	3	
10/14 BUFFALO 17-7 W 45,597	Bulaich	8	53	6.6	13	1	Den Herder 9.0,
10/21 at New England 13-28 L 61,096	Howell	3	23	7.7	11	0	Bokamper 4.5, C
10/28 GREEN BAY 27-7 W 47,741	Lee	2	14	7.0	10	0	1.5, Thomas 1.0
11/5 HOUSTON 6-9 L 70,273	Torrey	2	3	1.5	8	0	DOLPHINS 36.0
11/11 BALTIMORE 19-0 W 50,193	DOLPHINS	235	3018	12.8	53	20	202.1
11/18 at Cleveland 24-30(OT) L 80,374	OPPONENTS	230	3051	13.3	78t	17	
11/25 at Baltimore 28-24 W 36,016							l —
11/29 NEW ENGLAND 39-24 W 69,174	INTERCEPTIONS	NO.	YDS.	AVG.	LG	TD	W/D Domini I I I am
12/9 at Detroit 28-10 W 78,087	Colzie	5	86	17.2	56	0	WR – Duriel Hari
12/15 N.Y. JETS 24-27 L 49,915	Small	5	74	14.8	40	0	LT – Bob Kueche
12/13 14.11.32.13 24-27 2 47,713	Gordon	2	33	16.5	33	Ō	LG – Ed Newma
TEAM STATISTICS MIA. OPP.	Thomas	2	29	14.5	24	Ō	C – Jim Langer (
	Rhone	2	17	8.5	10	0	RG – Larry Little
TOTAL FIRST DOWNS 297 238	Foley	2	8	4.0	8	0	RT – Mike Curre
By Rushing 126 87	Matheson	1	28	28.0	28	0	TE – Bruce Hard
By Passing 140 135	Chambers	1	4	4.0	4	0	WR – Nat Moore
By Penalty	Babb	1	3	3.0	3	Ō	QB – Bob Griese
Third Down: Made/Att 99/205 96/213	Bokamper	1	3	3.0	3	Ö	RB – Delvin Willi
TOTAL NET YARDS 4950 4439	Towle	1	0	0.0	0	0	FB – Larry Csonl
Average Per Game 309.4 277.4	DOLPHINS	23	285	12.4	56	0	2nd TE – *Ronni
Total Plays 1006 938		22					
Average Per Play 4.9 4.7	OPPONENTS	22	382	17.4	58t	3	105 1/ 0
NET YARDS RUSHING 2187 1702	PUNTING	NO.	YDS.	AVG.	LG	BK	LDE – Vern Den
Average Per Game 136.7 106.4							NT – Bob Bauml
Total Rushes	Roberts	69	2772	40.2	68	1	RDE – Doug Bet
NET YARDS PASSING 2763 2737	von Schamann	1	31	31.0	31	0	LOLB – Kim Bok
Average Per Game 172.7 171.1	DOLPHINS	71	2803	39.5	68	1	LILB – Steve Tov
Tackled/Yards Lost 29/255 36/314	OPPONENTS	77	2919	37.9	60	0	RILB – Rusty Cha
Gross Yards							ROLB – Larry Go
Attempts/Completions416/235 418/230	PUNT RET.	NO.	YDS.	AVG.	LG	TD	LCB - Norris Tho
Completion Percentage 56.5 55.0	Nathan	28	306	10.9	86t	1	RCB – Gerald Sn
Had Intercepted 22 23	Kozlowski	3	21	7.0	11	0	SS – Tim Foley (
PUNTS/AVERAGE71/39.5 77/37.9	Cefalo	2	10	5.0	10	Ō	FS – Neal Colzie
PENALTIES/YARDS79/651 107/834	Babb	1	0	0.0	0	0	
FUMBLES/BALL LOST 27/15 29/15	DOLPHINS	34	337	9.9	86t	1	* Indicates Rook
TOUCHDOWNS 40 31	OPPONENTS	25	131	5.2	34	0	
By Rushing 19 9	OFF CINEIN 13	23	131	3.2	34	U	
By Passing 20 17	KICKOFF RET.	NO	YDS.	AVG.	LG	TD	
By Returns 1 5							
	Nathan	45	1016	22.6	43	0	
Score By Quarters 1 2 3 4 OTTotal	Kozlowski	4	85	21.2	22	0	
DOLPHINS 71 75 80 115 0 341	Davis	2	27	13.5	16	0	
	Bessillieu	0	20	-	20	0	
OPPONENTS 74 /1 8/ 69 6 75/ 1							
OPPONENTS 24 71 87 69 6 257	DOLPHINS	51	1148	22.5	43	0	1
			1148 1518	22.5 22.0	43 55	0	
RUSHING NO. YDS. AVG. LG TD	DOLPHINS OPPONENTS	51 69	1518	22.0	55	0	
RUSHING         NO.         YDS.         AVG.         LG TD           Csonka         220         837         3.8         22         12	DOLPHINS OPPONENTS	51	1518	22.0			
RUSHING         NO.         YDS.         AVG.         LG TD           Csonka         220         837         3.8         22         12           Williams         184         703         3.8         39         3	DOLPHINS OPPONENTS	51 69 Ru Pa	1518 Rt F	22.0	55 3 S	0	
RUSHING         NO.         YDS.         AVG.         LG TD           Csonka         220         837         3.8         22         12           Williams         184         703         3.8         39         3           Davis         98         383         3.9         42         1	DOLPHINS OPPONENTS SCORING von Schamann	51 69 Ru Pa	1518 Rt F	<b>22.0 AT FO</b> 40 21/2	55 3 S	0 TP	
RUSHING         NO.         YDS.         AVG.         LG TD           Csonka         220         837         3.8         22         12           Williams         184         703         3.8         39         3           Davis         98         383         3,9         42         1           Nathan         16         68         4.2         18         0	DOLPHINS OPPONENTS SCORING	51 69 Ru Pa 0 0 12 1	1518 Rt F	<b>22.0 2AT FO</b> 40 21/2	55 5 S 9 0	0 TP 99	
RUSHING         NO.         YDS.         AVG.         LG TD           Csonka         220         837         3.8         22         12           Williams         184         703         3.8         39         3           Davis         98         383         3.9         42         1           Nathan         16         68         4.2         18         0           Torrey         13         61         4.7         17         1	DOLPHINS OPPONENTS SCORING von Schamann Csonka Moore	51 69 Ru Pa 0 0 12 1 0 6	1518 Rt F 0 36/ 0	22.0 PAT FO 40 21/2 0 0	55 5 S 9 0 0 0	0 TP 99 78	
RUSHING         NO.         YDS.         AVG.         LG         TD           Csonka         220         837         3.8         22         12           Williams         184         703         3.8         39         3           Davis         98         383         3.9         42         1           Nathan         16         68         4.2         18         0           Torrey         13         61         4.7         17         1           Bulaich         9         37         4.1         9         2	DOLPHINS OPPONENTS SCORING von Schamann Csonka	51 69 Ru Pa 0 0 12 1 0 6 3 1	1518 Rt F 0 36/ 0 0	22.0 240 21/2 0 0 0	55 9 0 0 0 0 0	0 TP 99 78 36	
RUSHING         NO.         YDS.         AVG.         LG TD           Csonka         220         837         3.8         22         12           Williams         184         703         3.8         39         3           Davis         98         383         3.9         42         1           Nathan         16         68         4.2         18         0           Torrey         13         61         4.7         17         1         Bulaich         9         37         4.1         9         2           Griese         11         30         2.7         18         0	DOLPHINS OPPONENTS SCORING von Schamann Csonka Moore Williams	51 69 Ru Pa 0 0 12 1 0 6 3 1 0 3	1518 0 36/ 0 0	22.0 240 21/2 0 0 0 0 0	55 9 0 0 0 0 0 0 0	0 TP 99 78 36 24	
RUSHING         NO.         YDS.         AVG.         LG TD           Csonka         220         837         3.8         22         12           Williams         184         703         3.8         39         3           Davis         98         383         3.9         42         1           Nathan         16         68         4.2         18         0           Torrey         13         61         4.7         17         1           Bulaich         9         37         4.1         9         2           Griese         11         30         2.7         18         0           Moore         3         22         7.3         18         0	DOLPHINS OPPONENTS  SCORING  von Schamann Csonka Moore Williams Cefalo Hardy	51 69 Ru Pa 0 0 12 1 0 6 3 1 0 3 0 3	1518 0 36/ 0 0 0 0 0	22.0 240 21/2 0 0 0 0 0 0	55 9 0 0 0 0 0 0 0 0 0	0 TP 99 78 36 24 18	
RUSHING         NO.         YDS.         AVG.         LG         TD           Csonka         220         837         3.8         22         12           Williams         184         703         3.8         39         3           Davis         98         383         3.9         42         1           Nathan         16         68         4.2         18         0           Torrey         13         61         4.7         17         1           Bulaich         9         37         4.1         9         2           Griese         11         30         2.7         18         0           Moore         3         22         7.3         18         0           Harris         1         20         20.0         20         0	DOLPHINS OPPONENTS  SCORING  von Schamann Csonka Moore Williams Cefalo	51 69 Ru Pa 0 0 12 1 0 6 3 1 0 3 0 3 0 3	1518 0 36/ 0 0 0 0 0	22.0 PAT FO 40 21/2 0 0 0 0 0 0 0	55 9 0 0 0 0 0 0 0 0 0 0 0	0 TP 99 78 36 24 18 18	
RUSHING         NO.         YDS.         AVG.         LG TD           Csonka         220         837         3.8         22 12           Williams         184         703         3.8         39         3           Davis         98         383         3,9         42         18         0           Nathan         16         68         4.2         18         0           Torrey         13         61         4.7         17         1         1         Bulaich         9         37         4.1         9         2         2         6         6         6         4.2         18         0         0         0         0         0         1         3         2.7         18         0         0         0         1         3         2.7         7.3         18         0	DOLPHINS OPPONENTS  SCORING  von Schamann Csonka	51 69 Ru Pa 0 0 12 1 0 6 3 1 0 3 0 3 0 3 2 1	1518 Rt F 0 36/ 0 0 0 0 0 0	22.0 AT FO 40 21/2 0 0 0 0 0 0 0	55 9 0 0 0 0 0 0 0 0 0 0 0 0 0	99 78 36 24 18 18	
RUSHING         NO.         YDS.         AVG.         LG TD           Csonka         220         837         3.8         22         12           Williams         184         703         3.8         39         3           Davis         98         383         3.9         42         1           Nathan         16         68         4.2         18         0           Torrey         13         61         4.7         17         1           Bulaich         9         37         4.1         9         2           Griese         11         30         2.7         18         0           Moore         3         22         7.3         18         0           Harris         1         20         20.0         20         0           Howell         3         8         2.7         5         0           DOLPHINS         561         2187         3.9         42         19	DOLPHINS OPPONENTS  SCORING  von Schamann Csonka Moore Williams Cefalo Hardy Harris Bulaich Nathan Nathan	51 69 Ru Pa 0 0 12 1 0 6 3 1 0 3 0 3 0 3 2 1	1518 Rt F 0 36/0 0 0 0 0 0 0 0 1	22.0 AT FC 40 21/2 0 0 0 0 0 0 0 0	55 9 0 0 0 0 0 0 0 0 0 0 0 0 0 0 0	99 78 36 24 18 18 18	
RUSHING         NO.         YDS.         AVG.         LG TD           Csonka         220         837         3.8         22 12           Williams         184         703         3.8         39         3           Davis         98         383         3,9         42         18         0           Nathan         16         68         4.2         18         0           Torrey         13         61         4.7         17         1         1         Bulaich         9         37         4.1         9         2         2         6         6         6         4.2         18         0         0         0         0         0         1         3         2.7         18         0         0         0         1         3         2.7         7.3         18         0	DOLPHINS OPPONENTS SCORING von Schamann Csonka Moore Williams Cefalo Hardy Hardy Bulaich Nathan Davis	51 69 Ru Pa 0 0 12 1 0 6 3 1 0 3 0 3 0 3 2 1 0 2	1518 Rt F 0 36/0 0 0 0 0 0 0 0 0 0 1 0 0 0 0 0 0 0 0 0	22.0 AT F0 40 21/2 0 0 0 0 0 0 0 0 0	55 9 0 0 0 0 0 0 0 0 0 0 0 0 0 0 0	0 TP 99 78 36 24 18 18 18 18	
RUSHING         NO.         YDS.         AVG.         LG TD           Csonka         220         837         3.8         22         12           Williams         184         703         3.8         39         3           Davis         98         383         3.9         42         1           Nathan         16         68         4.2         18         0           Torrey         13         61         4.7         17         1         1         Bulaich         9         37         4.1         9         2         7         18         0         0         0         0         0         0         0         1         3         2         7         7.3         18         0         <	DOLPHINS OPPONENTS  SCORING von Schamann Csonka Moore Williams Cefalo Hardy Hardy Hardy Davis Nathan Davis Davis Torrey	51 69 Ru Pa 0 0 12 1 0 6 3 1 0 3 0 3 0 3 2 1 0 2 1 0	1518 Rt F 0 36/0 0 0 0 0 0 0 0 0 0 1 0 0 0 0 0 0 0 0 0	22.0 AT FC 40 21/2 0 0 0 0 0 0 0 0 0 0 0 0	55 9 0 0 0 0 0 0 0 0 0 0 0 0 0 0 0	99 78 36 24 18 18 18 18	
RUSHING         NO.         YDS.         AVG.         LG TD           Csonka         220         837         3.8         22         12           Williams         184         703         3.8         39         3           Davis         98         383         3.9         42         1           Nathan         16         68         4.2         18         0           Torrey         13         61         4.7         17         1           Bulaich         9         37         4.1         9         2           Griese         11         30         2.7         18         0           Moore         3         22         7.3         18         0           Harris         1         20         20.0         20         0           Howell         3         8         2.7         5         0           DOLPHINS         561         2187         3.9         42         19	DOLPHINS OPPONENTS  SCORING von Schamann Csonka Moore Williams. Cefalo Hardy Harris. Bulaich Nathan Davis Torrey Team	51 69 0 0 12 1 0 6 3 1 0 3 0 3 0 3 2 1 0 2 1 0 0 0	1518 Rt F 0 36/ 0 0 0 0 0 1 0 0 0	22.0 AT FC 40 21/2 0 0 0 0 0 0 0 0 0 0 0 0 0	55 3 S 9 0 0 0 0 0 0 0 0 0 0 0 0 0 0 0	7P 99 78 36 24 18 18 18 18 6 6	
RUSHING         NO.         YDS.         AVG.         LG TD           Csonka         220         837         3.8         22         12           Williams         184         703         3.8         39         3           Davis         98         383         3.9         42         1           Nathan         16         68         4.2         18         0           Torrey         13         61         4.7         17         1         1         Bulaich         9         37         4.1         9         2         7         18         0         0         0         0         0         0         0         1         3         2         7         7.3         18         0         <	DOLPHINS OPPONENTS  SCORING von Schamann Csonka Moore Williams. Cefalo Hardy Hardy Hardis. Bulaich Davis Torrey Team DOLPHINS	51 69 0 0 12 1 0 6 3 1 0 3 0 3 0 3 2 1 0 2 1 0 0 0 1 0 0	1518  Rt F 0 36/ 0 0 0 0 0 1 0 0 136/	22.0 AT FC 40 21/2 0 0 0 0 0 0 0 0 0 0 0 0 0	55 3 S 9 0	7P 99 78 36 24 18 18 18 18 18 2 341	
RUSHING         NO.         YDS.         AVG.         LG TD           Csonka         220         837         3.8         22         12           Williams         184         703         3.8         39         3           Davis         98         383         3.9         42         1           Nathan         16         68         4.2         18         0           Torrey         13         61         4.7         17         1           Bulaich         9         37         4.1         9         2           Griese         11         30         2.7         73         18         0           Haris         1         20         20.0         20         20         10           Howell         3         8         2.7         5         0           DOLPHINS         561         2187         3.9         42         19           OPPONENTS         484         1702         3.5         30         9	DOLPHINS OPPONENTS  SCORING von Schamann Csonka Moore Williams. Cefalo Hardy Harris. Bulaich Nathan Davis Torrey Team	51 69 0 0 12 1 0 6 3 1 0 3 0 3 0 3 2 1 0 2 1 0 0 0	1518  Rt F 0 36/ 0 0 0 0 0 1 0 0 136/	22.0 AT FC 40 21/2 0 0 0 0 0 0 0 0 0 0 0 0 0	55 3 S 9 0	7P 99 78 36 24 18 18 18 18 18 2 341	
RUSHING         NO.         YDS.         AVG.         LG TD           Csonka         220         837         3.8         22         12           Williams         184         703         3.8         39         3           Davis         98         383         3.9         42         1           Nathan         16         68         4.2         18         0           Torrey         13         61         4.7         17         1           Bulaich         9         37         4.1         9         2           Griese         11         30         2.7         73         18         0           Haris         1         20         20.0         20         20         10           Howell         3         8         2.7         5         0           DOLPHINS         561         2187         3.9         42         19           OPPONENTS         484         1702         3.5         30         9	DOLPHINS OPPONENTS  SCORING von Schamann Csonka Moore Williams. Cefalo Hardy Hardy Hardis. Bulaich Davis Torrey Team DOLPHINS	51 69 0 0 12 1 0 6 3 1 0 3 0 3 0 3 2 1 0 2 1 0 0 0 1 0 0	1518 Rt F 0 36/0 0 0 0 0 0 0 0 0 0 0 0 0 0 0 0 0 0 0	22.0 AT FC 40 21/2 0 0 0 0 0 0 0 0 0 0 0 0 0	55 3 S 9 0	0 TP 99 78 36 24 18 18 18 6 6 2 3341 257	it. LG

1-19 20-29 30-3940-4950+ 0/0 8/8 9/14 2/4 2/3 .. 0/0 8/8 9/14 2/4 2/3 .. 0/0 2/3 7/9 6/14 0/0

#### SACKS

0, Betters 8.0, Baumhower 6.5, Gordon 3.0, Duhe 2.0, Barisich 0, Towle 0.5.

.0, OPPONENTS 29.0

### STARTERS

#### **OFFENSE**

ırris (14), Jimmy Cefalo (2) henberg (16)

an (16)

(9), Mark Dennard (7)

e (14), Eric Laakso (2)

dy (14), \*Ronnie Lee (2)

re (14), Jimmy Cefalo (1) se (12), Don Strock (4)

lliams (13), Gary Davis (3) nka (16)

nie Lee (1)

#### DEFENSE

n Herder (16)

nhower (16) etters (14), A.J. Duhe (2)

kamper (13), Bob Matheson (3) wle (16)

nambers (16)

iordon (16)

nomas (16) Small (16)

(15), \*Mike Kozlowski (1)

ie (16)

kie

PASSING	ATT.	COMP.	YDS.	PCT.	TD	INT.	LG	SCK/LST	RATING
Griese	310	176	2160	56.8	14	16	51	26/221	72.0
Strock	100	56	830	56.0	6	6	53	2/22	78.3
Benjamin	4	3	28	75.0	0	0	17	1/10	93.8
Hardy	1	0	0	0.0	0	0	0	0/0	39.6
Williams	1	0	0	0.0	0	0	0	0/0	39.6
DOLPHINS OPPONENTS	416 418	235 230	3018 3051	56.5 55.0	20 17	22 23	53 78t	29/255 36/314	73.3 69.0

## 1980 FINAL STATISTICS (8-8)

RECEIVING NO. YDS. AVG. LG TD

DATE OPPONENT SCORE

DOLPHINS .....

OPPONENTS .....

492

505

267

290

W/L ATT.

DATE OPPONENT SCORE W/L ATT.	RECEIVING	NO.	YDS.	AVG.	LG	<u>u</u>	Bennett 0 1
9/7 at Buffalo 7-17 L 79,598	Nathan	57	588	10.3	61	5	Bessillieu 0 0
9/14 CINCINNATI 17-16 W 38,322	Moore	47	564	12.0	33	7	Cefalo 0 1
9/21 at Atlanta 20-17 W 55,479	Harris	33	583	17.7	54	2	Howell 1 0
9/28 NEW ORLEANS 21-16 W 40,946	Williams	31	207	6.7	19	0	
10/5 BALTIMORE 17-30 L 50,631	Giaquinto	24	192	8.0	25	1	DOLPHINS 9 21
10/12 at New England 0-34 L 60,377	Hardy	19	159	8.4	19	2	OPPONENTS 13 21
10/19 BUFFALO 17-14 W 41,636	Rose	13	149	11.5	50	0	
10/27 at N.Y. Jets 14-17 L 53,046	Robiskie	13	60	4.6	15	0	FIELD GOALS 1-19
11/2 at Oakland 10-16 L 46,378	Cefalo	11	199	18.1	52	1	von Schamann 0/0
11/9 at Los Angeles 35-14 W 62,198	Lee	7	83	11.9	41	2	DOLPHINS 0/0
11/16 SAN FRANCISCO17-13 W 45,135	Howell	5	38	7.6	13	0	OPPONENTS 0/0
11/20 SAN DIEGO 24-27(OT) L 63,013	Bailey	4	105	26.3	39	0	OTTORLINIS 0/0
11/30 at Pittsburgh 10-23 L 51,384	Bennett	3	26	8.7	19t	1	SAG
12/8 NEW ENGLAND 16-13(OT) W 63,292	DOLPHINS	267	2953	11.1	61	21	
12/14 at Baltimore 24-14 W 30,564	OPPONENTS	290	3439	11.9		21	Bokamper 5.5, Duhe
12/20 N.Y. JETS 17-24 L 41,854	OI I OILLINIS	2,0	0407	11.7	٠.	-	Betters 4.0, Gordon 3
	INTERCEPTIONS	NO.	YDS.	AVG.	LG '	rD	Herder 2.0, Rhone 1.0.
TEAM STATISTICS MIA. OPP.		7	46	6.6	22	0	DOLPHINS 27.0, OPP
TOTAL FIRST DOWNS 284 309	Small	5	17	3.4	15	0	
By Rushing 107 107	McNeal						STAR
By Passing	Bessillieu	4	13	3.3	12	0	OFFI
By Penalty	Taylor		55	18.3	44	0	WR - Nat Moore (16)
Third Down: Made/Att 90/232 115/239	Rhone	3	33	11.0	12	0	LT – Jon Giesler (10), C
TOTAL NET YARDS 4564 5224	Blackwood	3	0	0.0	0	0	Kuechenberg (3)
Average Per Game	Ortega	1	17	17.0	17	0	LG – Bob Kuechenberg
Total Plays 1015 1062	Gordon	1	11	11.0	11	0	C – Mark Dennard (16)
Average Per Play 4.5 4.9	Bokamper	1	6	6.0	6	0	RG – Ed Newman (13),
NET YARDS RUSHING 1876 2018	DOLPHINS	28	198	7.1	44	0	RT – Eric Laakso (16)
Average Per Game 117.3 126.1	OPPONENTS	26	386	14.8	71t	1	TE – Ronnie Lee (13)
Total Rushes						_	TE – Bruce Hardy (12)
NET YARDS PASSING 2688 3206	PUNTING	NO.	YDS.	AVG.	LG I	3K_	WR – Jimmy Cefalo (4)
Average Per Game 168.0 200.4	Roberts	77	3279	42.6	71	2	QB – *David Woodley (
Tackled/Yards Lost 31/265 27/233	DOLPHINS	79	3279	41.5	71	2	Strock (2)
Gross Yards	OPPONENTS	72	2684	37.3	69	1	RB - Delvin Williams (1
Attempts/Completions492/267 505/290	OFF CIVENTS	12	2004	37.3	07	'	FB - Steve Howell (8),
Completion Percentage 54.3 57.4	PUNT RET.	NO.	YDS.	AVG.	LG '	ΓD	Woody Bennett (3
Had Intercepted 26 28						_ ı	
PUNTS/AVERAGE79/41.5 72/37.3	Nathan	23	178	7.7	30	0	DEFI
PENALTIES/YARDS74/567 108/923	Giaquinto	7	35	5.0	15	0	LDE – Vern Den Herde
FUMBLES/BALL LOST 33/16 31/17	Bessillieu	1	0	0.0	0	0	NT – Bob Baumhower
TOUCHDOWNS	Blackwood	1	0	0.0	0	0	RDE – Doug Betters (1
By Rushing 9 13	DOLPHINS	32	213	6.7	30	0	LOLB – Kim Bokamper
By Passing	OPPONENTS	42	339	8.1	35	0	LILB – Rusty Chambers
By Returns 2 2							A.J. Duhe (2),
5) 1000110111111111111111111111111111111	KICKOFF RET.	NO.	YDS.	AVG.	LG :	ſD	RILB - A.J. Duhe (12), I
Score By Quarters 1 2 3 4 OTTotal	Bessillieu	40	890	22.3	87	0	ROLB - A.J. Duhe (1), I
DOLPHINS 47 65 37 114 3 266	Giaquinto	9	146	16.2	22	οl	Earnie Rhone (
	Nathan	5	102	20.4	31	0	LCB - *Don McNeal (1
<b>OPPONENTS</b> 54 100 65 83 3 305	Harris	5	89	17.8	22	ō I	RCB - Gerald Small (16
RUSHING NO. YDS. AVG. LG TD	Barnett	1	7	7.0	7	ŏ	SS - Glenn Blackwood
	Allen	1	0	0.0	0	0	Tim Foley (3)
Williams 187 671 3.6 65 2	DOLPHINS	61	1234	20.2	87	0	FS - Don Bessillieu (10)
Nathan 60 327 5.5 18 1	OPPONENTS	53	1210	22.8	52	0	
Robiskie 78 250 3.2 36 2	OFF CIVENTS	33	1210	22.0	32	١	* Indicates Rookie
Woodley 55 214 3.9 17 3	SCORING	Ru Pa	- P+ I	PAT FO	3 S	TP	
Howell 60 206 3.4 23 1						_	
Bennett	von Schamann	0 0		/32 14/2		74	
Giaquinto 5 16 3.2 5 0	Moore	0 7				42	
Testerman 1 5 5.0 5 0	Nathan	1 5				36	
Moore 1 3 3.0 3 0	Woodley	3 0				18	
Griese 1 0 0.0 0 0	Giaquinto	0 1				12	
Strock 1 -3 -3.0 -3 0	Hardy	0 2				12	
DOLPHINS 492 1876 3.8 65 9	Harris	0 2				12	
OPPONENTS 530 2018 3.8 53 13	Lee	0 2				12	
	Robiskie	2 0	0	0	0 0	12	
PASSING ATT. COMP	YDS.	PC	T.	TD		INT	in s
PASSING ATT. COMP.	YDS.	PC		TD 14		INT	
Woodley 327 176	1850	53	1.8	14		13	7 61
Woodley         327         176           Griese         100         61	1850 790	53 61	.0	14 6		1	7 61 4 54
Woodley	1850 790 313	53 61 48	3.8 .0 3.4	14 6 1		13	7 61 4 54 5 33
Woodley	1850 790 313 0	53 61 48	3.8 .0 3.4 3.0	14 6 1 0		1:	7 61 4 54 5 33 0 0
Woodley	1850 790 313	53 61 48 0	3.8 .0 3.4	14 6 1		11	7 61 4 54 5 33

54.3 57.4

2953

3439

Williams Bennett Bessillieu		0 1 0		0 0 0	0	0 0 0	6
Cefalo Howell	0			0	0	0	6
DOLPHINS	<u> </u>	_	<u> </u>	/32 14	_	_	
OPPONENTS				/36 18/			
FIELD GOALS	1-	-19	20-2	9 30-39	40-	49	50+
von Schamann	0	0	9/10	3/5	2/5	5	0/3
DOLPHINS OPPONENTS							0/3 0/1
		SAC	CKS				
Bokamper 5.5, Betters 4.0, Go Herder 2.0, Rho	ordo	n 3					
DOLPHINS 27.	0, O	PPO	MIEN	ITC 24	^		
DOLFTIINS 27.			JINEI	115 31	.0		
DOLF HINS 27.	S		TERS	115 31	.0		
DOLFTIINS 27.	_	ΓAR		115 31	.0		

rell (8), Terry Robiskie (5), nnett (3)

### DEFENSE

Herder (16) hower (16) tters (16) kamper (16) ambers (8), Ralph Ortega (6), e (12), Rusty Chambers (4), he (1), Larry Gordon (14), Rhone (1)

Neal (13), Ed Taylor (3) mall (16)

kwood (10), Don Bessillieu (3), (3) lieu (10), Glenn Blackwood (6)

61

61

26

28

SCK/LST

9/89

5/49

0/0

0/0

0/0

31/265

27/233

RATING 63.1

89.2

35.1

39.6

39.6

39.6

64.6

69.1

## **1981 FINAL STATISTICS (11-4-1)**

		I						
DATE OPPONENT SCORE W/	L ATT.	Nathan	50	452	9.0	31	3	Lee 0 1 0 0 0 0 6
		Vigorito	33	237	7.2	31t	: 2	Walker 0 0 1 0 0 0 6
		Cefalo	29	631	21.8	69t	: 3	Gordon 0 0 0 0 0 1 2
9/10 PITTSBURGH 30-10 W		Moore	26	452	17.4	52	2	DOLPHINS 18 18 337/39 24/31 1 345
9/20 at Houston 16-10 W		Rose	23	316	13.7	50	2	OPPONENTS 10 23 033/3314/21 0 275
9/27 at Baltimore 31-28 W		Hardy	15	174	11.6	21	ō	OFFOINEINTS TO 23 033/33 14/21 0 2/3
10/4 N.Y. JETS 28-28(OT) T	68,723	Lee	14	64	4.6	11	ĭl	
10/12 at Buffalo 21-31 L	78,576	Hill	12	73	6.1	16	il	FIELD GOALS 1-19 20-29 30-3940-4950+
10/18 WASHINGTON 13-10 W	47,367		7	38	5.4	16	il	von Schamann 0/0 9/9 11/12 4/10 0/0
10/25 at Dallas 27-28 L	64,221	Giaqunito						
11/1 BALTIMORE 27-10 W		Bennett	4	22	5.5	10	0	DOLPHINS 0/0 9/911/12 4/10 0/0
11/8 at New England 30-27(OT) W		Franklin	3	6	2.0	3t		OPPONENTS 0/0 4/6 5/5 5/8 0/2
		Howell	2	9	4.5	5	0	
11/15 OAKLAND 17-33 L	61,777	DOLPHINS	271	3385	12.5	60+	: 18	SACKS
11/22 at N.Y. Jets 15-16 L	59,962	OPPONENTS	297	3645	12.3		23	Paumhower On Rokamper 75 Duho 75
11/30 PHILADELPHIA 13-10 W		OFF CINEIN 13	271	3043	12.3	/01	. 23	Baumhower 9.0, Bokamper 7.5, Duhe 7.5,
12/6 NEW ENGLAND 24-14 W	50,421						<u> </u>	Rhone 6.0, Betters 5.0, Gordon 1.0, Den
12/13 at Kansas City 17-7 W	57,407	INTERCEPTIONS	NO.	YDS.	AVG.	LG	TD	Herder 1.0, G. Blackwood 1.0.
12/19 BUFFALO 16-6 W	72,956	G. Blackwood	4	124	31.0	39	0	DOLPHINS 38.0, OPPONENTS 30.0
	,	Kozlowski	3	37	12.3	29	ŏ	2021 11110 0010, 011 01121110 0010
TEAM STATISTICS MIA.	OPP.	Rhone	3	35	11.7	16	ŏ	STARTERS
TOTAL FIRST DOWNS 306	296	L. Blackwood	3	12	4.0	11	0	OFFENSE
By Rushing 123	124	Brudzinski	2	35	17.5	19	0	WR - Duriel Harris (10), Jimmy Cefalo (6)
By Passing 157	160	Duhe	1	11	11.0	11	0	LT – Jon Giesler (16)
By Penalty	12	Walker	1	0	0.0	0	0	LG – Bob Kuechenberg (9), Jeff Toews (7)
Third Down: Made/Att 86/225	81/214	Bessillieu	1	0	0.0	0	0	C – Mark Dennard (11), Dwight Stephenson (5)
TOTAL NET YARDS 5322	5363	DOLPHINS	18	254	14.1	39	<u> </u>	
								RG – Ed Newman (16)
Average Per Game 332.6	335.2	OPPONENTS	21	288	13.7	39	0	RT – Eric Laakso (16)
Total Plays 1063	1039						— I	TE – Ronnie Lee (16)
Average Per Play 5.0	5.2	PUNTING	NO.	YDS.	AVG.	LG	BK	WR – Nat Moore (11)
NET YARDS RUSHING 2173	2032	Orosz	83	3386	40.8	61	0	QB – David Woodley (15), Don Strock (1)
Average Per Game 135.8	127.0							RB - Tony Nathan (11), Eddie Hill (2), Steve
Total Rushes 535	492	DOLPHINS	83	3386	40.8	61	0	Howell (1), Tommy Vigorito (1)
NET YARDS PASSING 3149	3331	OPPONENTS	87	3565	41.0	59	0	FB – *Andra Franklin (11), Woody Bennett (3),
Average Per Game 196.8	208.2							Steve Howell (1), Eddie Hill (1)
Tackled/Yards Lost 30/236	38/314	PUNT RET.	NO.	YDS.	AVG.	LG	TD	
								2nd TE – Bruce Hardy (6)
Gross Yards	3645	Vigorito	36	379	10.5	87t		DEEENGE
Attempts/Completions498/271	509/297	Walker	5	50	10.0	17	0	DEFENSE
Completion Percentage 54.4	58.3	G. Blackwood	2	8	4.0	6	0	LDE – Doug Betters (15), Vern Den Herder (1)
Had Intercepted 21	18	Bessillieu	1	12	12.0	12	0	NT – Bob Baumhower (16)
PUNTS/AVERAGE83/40.8	87/41.0	Kozlowski	1	9	9.0	9	0	RDE - Vern Den Herder (13), Bill Barnett (2),
PENALTIES/YARDS71/541	104/886		45		10.2	87t		Kim Bokamper (1)
FUMBLES/BALL LOST 26/10	30/15	DOLPHINS		458				LOLB – Bob Brudzinski (16)
TOUCHDOWNS	33	OPPONENTS	45	286	6.4	22	0	LILB – A.J. Duhe (16)
	10							
	23	KICKOFF RET.	NO.	YDS.	AVG.	LG	TD	RILB – Earnie Rhone (16)
By Passing 18		Walker	38	932	24.5	90t	1 I	ROLB – Larry Gordon (16)
By Returns 3	0	Bessillieu	7	114	16.3	30	o l	LCB – Don McNeal (12), *Fulton Walker (2), Ed
			4	84				Taylor (2)
Score By Quarters 1 2 3 4	OTTotal	Vigorito			12.0	25	0	RCB – Gerald Small (16)
DOLPHINS 41 110 97 94	3 345	Kozlowski	1	40	40.0	40	0	SS – Glenn Blackwood (16)
OPPONENTS 72 92 30 81		Giaquinto	1	22	22.0	22	0	FS - Lyle Blackwood (10), Don Bessilleu (6)
OI : OI - LIVIUS /2 /2 30 0	0 213	Harris	1	20	20.0	20	0	, , , , , , , , , , , , , , , , , , , ,
DUCUING NO VDC 4VC	LC TD	Hill	1	20	20.0	20	0	* Indicates Rookie
RUSHING NO. YDS. AVG.	LG TD	Rose	1	5	5.0	5	0	maidres noone
Nathan 147 782 5.3	46 5	DOLPHINS	54	1228	22.7	90t		
Franklin 201 711 3.5	29 7							
Woodley 63 272 4.3	26 4	OPPONENTS	61	1218	20.0	41	0	
Hill	24 1			D				
	30t 1	SCORING	Ru Pa	Rt F	PAT F	G S	TP	
	12 0	von Schamann	0 0	0.37	/38 24/3	31 0	109	
		Nathan	5 3		0	0 0	48	
Giaqunito 3 31 10.3	20 0	Franklin			0	0 0	48	
Howell 5 21 4.2	9 0				0	0 0		
Orosz 1 13 13.0	13 0	Woodley						
Moore 1 3 3.0	3 0	Vigorito	1 2		0	0 0		
Strock 14 -26 -1.9	9 0	Cefalo	0 3		0	0 0		
DOLPHINS 535 2173 4.1	46 18	Moore			0	0 0	12	
		Harris	0 2	0	0	0 0	12	
OPPONENTS 492 2032 4.1	28 10	Hill		0	0	0 0	12	
DECEMBER NO VOC	10.70	Rose			0	0 0	12	
RECEIVING NO. YDS. AVG.	LG TD	Giaquinto			0	0 0	6	
Harris 53 911 17.2	55 2	Kozlowski			0	0 0	6	
		INOLIOVVSKI	0 0		0	J U	١	
PASSING ATT.	COMP.	YDS.	PC	T.	TD	,	IN	T. LG SCK/LST RATING
Woodley	191	2470	52		12		13	
Strock 130	79	901	60		12			5 67L 24/171 67.6 R 52 6/45 71.1

60.1

100.0

0.0

54.4 58.3

901

14

3385 3645

0

6

0

18 23

8

0

Ō

21 18

52

14

69t 76t

0

6/45

0/0

0.0

30/236

38/314

71.1

118.8

39.6

70.3

80.2

130

498

509

79

0

271 297

Strock .....

Hill .....

Nathan .....

DOLPHINS ......

### 1982 FINAL STATISTICS (7-2)

DATE	OPPONENT	SCORE	W/L	
9/12	at N.Y. Jets	45-28		53,360
9/19	BALTIMORE	24-20		51,999
9/21	at Buffalo	9-7	W	52,945
11/29	at Tampa Bay	17-23		54,854
12/5	MINNESOTA	22-14 nd 0-3		45,721
12/12 12/18	at New Englar N.Y. JETS	na U-3 20-19	L W	25,716 67,307
12/18	BUFFALO	27-10		73,924
1/2	at Baltimore	34-7	) VV W	19.073
1/2	at Daitimore	34-7	VV	17,073
TEAM	STATISTICS		MIA.	OPP.
TOTA	L FIRST DOWN	IS	165	147
By I	Rushing		84	77
By I	Passing		66	65
By I	Penalty		15	5
	d Down: Made			46/118
	irth Down: Mac		5/8	8/10
	L NET YARDS		2658	2312
	rage Per Game		295.3 582	256.8
I OT	al Plays rage Per Play		582 4.6	548 4.2
NET V	ARDS RUSHIN		1344	1285
	rage Per Game		149.3	142.8
	al Rushes		333	293
	ARDS PASSING		1314	1027
Ave	rage Per Game	2	146.0	114.1
Tac	kled/Yards Los	t	12/87	29/254
Gro	ss Yards		1401	1281
Atte	empts/Complet	tions2	38/129	226/119
Cor	npletion Perce	ntage	54.2	52.7
	d İntercepted		13	19
	S/AVERAGE			40/40.1
	LTIES/YARDS			57/461
	LES/BALL LOS		15/10	17/8
	HDOWNS		22 11	15 7
	Rushing Passing		8	7
By I	Returns		3	1
	By Quarters			OTTotal
	HINS 54 NENTS 26		54 37 10 37	0 198 0 131
JFFU	14E(413 20	, JU I	10 3/	0 131

RUSHING	NO.	YDS.	AVG.	LG	TD
Franklin	177	701	4.0	25	7
Nathan	66	233	3.5	15	1
Woodley	36	207	5.8	29	2
Vigorito	19	99	5.2	33	1
Hill	13	51	3.9	13	0
Diana	8	31	3.9	7	0
Bennett	9	15	1.7	5	0
Harris	1	13	13.0	13	0
Strock	3	-9	-3.0	0	0
DOLPHINS	333	1344	4.0	33	11
OPPONENTS	284	1285	4.5	62	7
RECEIVING	NO.	YDS.	AVG.	LG	TD
Vigorito	24	186	7.8	26	0
Harris	22	331	15.0	45	1
Cefalo	17	356	20.9	46	1
5					-

182

114 7.1 16 0

66

114

10.3 23

5.5 10 0

16

Rose .....

Nathan .....

Hardy .....

Moore ..... Hill .....

44 2

19 2

DOLPHINS	129	1401	10.9	46	8
Woodley	1	15	15.0	15t	1
Lee	2	6	3.0	5	0
Diana	2	21	10.5	13	0
Franklin	3	9	3.0	6	0

INTERCEPTIONS	NO.	YDS.	AVG.	LG	TD
McNeal	4	42	10.5	23	1
Walker	3	54	18.0	30	0
G. Blackwood	2	42	21.0	35t	1
L. Blackwood	2	41	20.5	21	0
Small	2	41	20.5	21	0
Kozlowski	1	36	36.0	36	0
Gordon	1	15	15.0	15	0
Brudzinski	1	5	5.0	5	0
Rhone	1	4	4.0	4	0
Bokamper	1	1	1.0	1	0
Duhe	1	0	0.0	0	0
DOLPHINS	19	281	14.8	36	2
OPPONENTS	13	96	7.4	51	0
PUNTING	NO.	YDS.	AVG.	LG	BK
Orosz	35	1353	38.7	61	0
DOLPHINS	35	1353	38.7	61	0
OPPONENTS	40	1605	40.1	61	0

vigorito	20	192	9.6	59t	- 1
G. Blackwood	2	2	1.0	2	0
DOLPHINS	22	194	8.8	59t	1
OPPONENTS	14	77	5.5	22	0
KICKOFF RET.	NO.	YDS.	AVG.	LG	TD
Walker	20	433	21.7	32	0
Heflin	2	49	24.5	31	0
Diana	1	15	15.0	15	0
Kozlowski	1	10	10.0	10	0
DOLPHINS	24	507	21.3	32	0
OPPONENTS	33	704	21.3	66	0

YDS.

AVG. LG TD

PUNT RET.

SCORING	Ru	Pa	Rt	PAT	FG	S	<u>TP</u>
von Schamann	0	0	0	21/22	15/20	0	66
Franklin	7	0	0	0	0	0	42
Woodley	2	1	0	0	0	0	18
Hardy	0	2	0	0	0	0	12
Rose	0	2	0	0	0	0	12
Vigorito	1	0	1	0	0	0	12
G. Blackwood	0	0	1	0	0	0	6
Cefalo	0	1	0	0	0	0	6
Harris	0	1	0	0	0	0	6
McNeal	0	0	1	0	0	0	6
Moore	0	1	0	0	0	0	6
Nathan	1	0	0	0	0	0	6
DOLPHINS	11	8			15/20		
OPPONENTS	7	7	1	14/15	9/15	0	131

FIELD GOALS	1-19	20-29	30-39	40-49	950+
von Schamann	0/0	8/9	4/5	3/5	0/1
DOLPHINS	0/0	8/9	4/5	3/5	0/1
OPPONENTS	0/1	2/3	3/6	3/4	1/1

#### SACKS

Brudzinski 4.5, Gordon 4.0, Betters 4.0, Bokamper 3.5, Duhe 3.0, Baumhower 2.0, G. Blackwood 2.0, Bowser 2.0, Rhone 2.0, L. Blackwood 1.0, Hester 1.0.

#### DOLPHINS 29.0, OPPONENTS 12.0

#### **STARTERS**

#### **OFFENSE**

WR - Jimmy Cefalo (9) LT - Jon Giesler (9)

LG - Bob Kuechenberg (9)

C - Dwight Stephenson (9) RG - Ed Newman (9)

RT - Eric Laakso (9)

TE - Ronnie Lee (5), Bruce Hardy (4)

WR - Duriel Harris (9)

QB – David Woodley (9) RB – Tony Nathan (7), Tom Vigorito (1)

FB - Andra Franklin (9)

2nd TE - Bruce Hardy (1)

#### DEFENSE

LDE - Doug Betters (7), Bill Barnett (1), Kim Bokamper (1) NT - Bob Baumhower (8)

RDE - Kim Bokamper (6), Bill Barnett (3) LOLB – Bob Brudzinski (9)

LILB - A.J. Duhe (9) RILB - Earnie Rhone (9)

ROLB - Larry Gordon (9) LCB - Don McNeal (9)

RCB - Gerald Small (9)

SS - Glenn Blackwood (9) FS - Lyle Blackwood (9)

PASSING COMP. YDS. PCT. TD INT. LG SCK/LST RATING ATT. 1080 Woodley..... 54.7 5 8 46 63.5 Strock ..... 54.5 55 30 306 2 5 43 2/5 44 8 Nathan ..... 15 50.0 0 15 0/0 114.6 Hill ..... 0 0 0.0 0 0 0 0/0 39.6 Ō 0 0 0.0 0 0 0/0 39.6 Jensen ..... DOLPHINS ..... 60.8 238 129 1401 54.2 8 13 12/77 46 OPPONENTS ...... 19 52.7 29/243 44.9 226 119 1281 53

# 1983 FINAL STATISTICS (12-4)

Overstreet	0 0 0 12 0 0 0 12 0 0 0 0 2 0 0 0 6 0 0 0 6 0 0 0 6 0 0 0 6 0 0 0 5 2 9/15 0 250 0-3940-4950+ 5/8 3/6 2/5 6/8 3/6 2/5 6/8 3/6 2/5
Mathan	0 0 0 12 0 0 0 12 0 0 0 0 6 0 0 0 1 2 318/27 0 389 2 9/15 0 250 0-3940-4950+ 5/8 3/6 2/5 6/8 3/6 2/5
9/12 at LA. Raiders 14-27 L 57,796 9/25 KANSAS CITY 14-6 W 50,785 10/2 at New Orleans 7-17 L 66,489 10/9 BUFFALO 35-38 OI) L 59,948 10/9 BUFFALO 35-38 OI) L 59,948 10/16 at N.Y. Jets 32-14 W 58,615 10/23 at Baltimore 21-7 W 32,343 10/30 LA. RAMS 30-14 W 72,175 11/6 at San Francisco 20-17 W 57,832 11/13 at New England 6-17 L 60,771 11/20 BALTIMORE 37-0 W 54,482 11/12 BALTIMORE 37-0 W 54,482 11/12 BALTIMORE 37-0 W 54,482 11/12 BALTIMORE 37-0 W 54,482 11/16 At San Francisco 20-17 W 57,832 11/13 at New England 6-17 L 60,771 11/20 BALTIMORE 37-0 W 54,482 11/12 BALTIMORE 37-0 W 54,482 11/18 CINCINNATI 38-14 W 74,506 12/4 at Houston 24-17 W 39,434 12/10 ATLANTA 31-24 W 56,725 12/16 N.Y. JETS 34-14 W 59,975  TEAM STATISTICS MIA. OPP. TOTAL FIRST DOWNS 314 288 By Rushing 132 122 By Passing 131 19 Third Down: Made/Att. 79/211 78/204 FOURTH DOWN: Made/Att. 79/211 78/204 FOURTH DOWN: Made/Att. 79/211 78/204 FOURTH DOWN: Made/Att. 9/14 5/10 TOTAL NET YARDS 5195 5139 Average Per Game 324-7 321.2 Total Plays 103 992 Average Per Game 134.4 127.3 Total Rushes 568 460 NEX YARDS PASSING 3045 3002 Average Per Game 190.3 187.6 Tackled/Yards Lost. 23/190 49/363 Gross Yards 528 90/40.8 Corponents 207 3189 42.5 64 1 1 DOLPHINS 75 3189 42.	0 0 0 6 0 0 0 6 1 0 0 1 2 318/27 0 389 2 9/15 0 250 0-3940-4950+ 5/8 3/6 2/5 6/8 3/6 2/5 6/8 3/6 2/5
Moore	0 0 0 6 0 0 1 2 318/27 0 389 2 9/15 0 250 0-3940-4950+ 0-3940-4950+ 5/8 3/6 2/5 5/8 3/6 2/5 5/8 0/0
NAINSAY   11   14-0   W   30/05	0 0 1 2 318/27 0 389 2 9/15 0 250 0-3940-4950+ 5/8 3/6 2/5 6/8 3/6 2/5 6/8 3/6 0/0
Hardy	3 18/27 0 389 2 9/15 0 250 0-3940-4950+ 5/8 3/6 2/5 6/8 3/6 2/5 8/5 2/5 0/0
Harris	2 9/15 0 250 0-3940-4950+ 5/8 3/6 2/5 6/8 3/6 2/5 8/5 2/5 0/0
Overstreet	2 9/15 0 250 0-3940-4950+ 5/8 3/6 2/5 6/8 3/6 2/5 8/5 2/5 0/0
Clayton   Clay	0-3940-4950+ 5/8 3/6 2/5 6/8 3/6 2/5 8/5 2/5 0/0
September   Sept	5/8 3/6 2/5 5/8 3/6 2/5 8/5 2/5 0/0
11/13 at New England 6-17	5/8 3/6 2/5 5/8 3/6 2/5 8/5 2/5 0/0
11/20 BALTIMORE   37-0   W 54,482   W 74,506   11/26 CINCINNATI   38-14   W 74,506   12/4 at Houston   24-17   W 39,434   12/10 ATLANTA   31-24   W 55,725   12/16 N.Y. JETS   34-14   W 59,975   13/16 N.Y. JETS   34-14   N.Y. JETS   34-14   N.Y. JETS   34-14   N.Y. JETS   34-14   N.Y. JETS   34-14   N.Y. JETS   34-14   N.Y. JETS   34-14   N.Y. JETS   34-14   N.Y. JETS   34-14   N.Y. JETS   34-14   N.Y. JETS   34-14   N.Y. JETS   N.Y. JET	5/8 3/6 2/5 8/5 2/5 0/0
11/28 CINCINNATI   38-14   W 74-506	3/5 2/5 0/0
12/4 at Houston	
12/10 ATLANTA   31-24   W   56,725   12/16 N.Y. JETS   34-14   W   59,975   12/16 N.Y. JETS   34-14   M   56 0   12.0   29 0   M   56 0   12.0   28 0   M   56 0   12.0   28 0   M   56 0   12.0   29 0   M   56 0   12.0   28 0   M   56 0   12.0   28 0   M   56 0   12.0   29 0   M   56 0   12.0   M   57 0   M	
TEAM STATISTICS   MIA. OPP.	
TEAM STATISTICS   MIA.   OPP.	
Small	
By Rushing	
By Rushing 132 122 By Passing 151 147 By Penalty 31 197 Third Down: Made/Att 79/211 78/204 Fourth Down: Made/Att 9/14 5/10 TOTAL NET YARDS 5195 5139 Average Per Game 324.7 321.2 Total Plays 1033 992 Average Per Play 5.0 5.2 NET YARDS RUSHING 2150 2037 Average Per Game 134.4 127.3 Total Rushes 568 460 NET YARDS PASSING 3045 3002 Average Per Game 190.3 187.6 Tackled/Yards Lost 23/190 49/363 Gross Yards 3235 3365 Attempts/Completions 4/2/254 480/277 Completion Percentage 57.5 57.7 Had Intercepted 11 26 PUNTIS/AVERAGE 57/42.5 9/04/08 PENALTIES/YARDS 64/567 95/836	0, Hester 1.0,
By Passing	
By Penalty	23.0
Third Down: Made/Att.   79/211   78/204   Rhone     1   15   15.0   15   0	
Courth Down: Made/Att. 9/14 5/10	
Valker	
Average Per Game   324.7   321.2   Total Plays	arris (4)
Total Plays	,
Average Per Glam	ff Toews (1)
Average Per Game 134.4 127.3 Total Rushes 568 460 NET YARDS PASSING 3045 3002 Average Per Game 190.3 187.6 Tackled/Yards Lost. 23/190 49/363 Gross Yards 3235 3365 Attempts/Completions 42/254 480/277 Completion Percentage 57.5 57.7 Had Intercepted 11 26 PUNTS/AVERAGE 57/42.5 9/040.8 PENALTIES/YARDS 64/567 95/836  PUNTER NO. YDS. AVG. LG TD Clayton 41 392 9.6 60t 1 Clayton 41 392 9.6 60t 1 WR – Nat Moore (15) WR – Dan Johnson (16) WR – Nat Moore (15) WR – Nat Moore (15) Cleveland Green (1) WR – Nat Moore (15) RB – Tony Nathan (12) FB – Andra Franklin (12), Wood 2nd TE – Bruce Hardy (8) PENALTIES/YARDS 64/567 95/836	
Total Rushes	
NET YARDS PASSING   3045   3002   Average Per Game   190.3   187.6     DOLPHINS   75   3189   42.5   64   1     TE - Dan Johnson (16)   WR - Nat Moore (15)   Gross Yards   3235   3365   Attempts/Completions   342/224   480/277   Completion Percentage   57.5   57.7   Had Intercepted   11   26   PUNTS/AVE/RGG   57.42.5   90/40.8   PENALTIES/YARDS   64/567   95/836   Volume   57.82   57.8	er (1),
Average Per Game	
Tackled/Yards Lost. 23/190 49/363 Gross Yards	
Gross Yards	
Attempts/Completions442/254 480/277 Completion Percentage 57.5 57.7 Had Intercepted	ວodley (5), Don
Completion Percentage . 57.5 57.7 Clayton	
Had Intercepted	D (2)
PENALTIES/YARDS 64/567 95/836 Vicepts 1 62 60 11 0 DEFENSE	y Bennett (2)
PENALTIES/YARDS	
TOLICHDOWNS 48 32 Hetlin 1 19 19.0 19 0 NT - Rob Baumphower (16)	
By Rushing 16 11 G. Blackwood 1 10 10.0 10 0 DT *Mile Charles (2)	
By Passing	
By Returns	
OPPONENTS 32 229 7.2 24 0 LILB – A.J. Duhe (15)	
Score By Quarters 1 2 3 4 OTTotal RILB – Earnie Rhone (13), Rode	I Thomas (2),
DOLPHINS 56 135 91 107 0 389 KICKOFF RET. NO. YDS. AVG. LG TD *Mark Brown (1)	
<b>OPPONENTS</b> 62 68 44 73 3 250 Walker 36 962 26.7 78 0 ROLB – Charles Bowser (16)	
Kozlowski 4 50 12.5 23 0 LCB – William Judson (16)	
RUSHING NO. YDS. AVG. LG TD Nathan	anktord (1)
Franklin	
Nathan 151 685 4.5 40 3 Clayton 1 25 25.0 25 0 FS – Lyle Blackwood (16)	
Overstreet 85 392 4.6 44 1 Bennett 1 0 0.0 0 0	
Bennett 49 197 4.0 25 2 DOLPHINS 47 1085 23.1 78 0 * Indicates Rookie	
Woodley 19 78 4.1 15 0 OPPONENTS 54 1024 19.0 40 0	
Marino	
Hill 2 12 6.0 10 0 SCORING Ru PaRt PAT FG S TP	
Clayton 2 9 4.5 9 0 von Schamann 0 0 0 45/48 18/27 0 99	
Hardy	
Harris	
Strock 6 -16 -2.7 -2 0   Moore 0 6 0 0 0 36	
DOLPHINS 568 2150 3.8 44 16 Johnson 0 4 0 0 0 0 24	
OPPONENTS 460 2037 4.4 55 11 Nathan 3 1 0 0 0 0 24	
Rose	
Overstreet 1 2 0 0 0 18	
PASSING ATT. COMP. YDS. PCT. TD INT. LG SCK/LST	RATING

2210 528

403

46

48

3235

3365

58.4

48.3

65.4

75.0

100.0

57.5 57.7 6 4

0

Ō

11 26 64t

47

22

48t

85t

80t

3

4

0

28 19 96.0 59.6

106.5

112.5

158.3

91.2 70.0

10/80 10/80

3/30

0/0

0/0

23/190

49/363

296 89

52

442

480

43

34

3

254 277

Marino.....

Woodley.....

Nathan .....

Clayton.....

OPPONENTS ......

DOLPHINS ..

### 1984 FINAL STATISTICS (14-2)

DATE	OPPON	ENT :	SCORE		. ATT.
9/2	at Washi		35-1	7 W	52,683
9/9	NEW EN			W	66,083
9/17	at Buffal		21-1		65,455
9/23	INDIANA		44-7	W	55,415
9/30	at St. Lo		36-2		46,991
10/7	at Pittsb		31-7	W	59,103
10/14	HOUST		28-1		54,080
10/21	at New I				60,711
10/28	BUFFAL		38-7		58,824
11/4	at N.Y. J		31-1		72,655
11/11	PHILADE		24-2		70,227
11/18	at San D N.Y. JET	iego		4(OT) L	53,041
11/26	N.Y. JET	S	28-1		74,884
12/2	L.A. RAII		34-4		/1,222
12/9	at Indian	apolis	35-1	7 W	60,411
12/17	DALLAS		28-2	1 W	74,139
	STATIST			MIA.	OPP.
	L FIRST D			387	314
By I	Rushing .			115	130
By I	Passing			243	172
By I	Penalty			29	12
	d Down:			103/200	87/218
Fou	irth Down	: Made	/Att	6/11	17/21
TOTA	L NET YA	.RDS		6936	5420
Ave	rage Per al Plays rage Per	Game .		433.5	338.8
Tot	al Plays			1070	1051
Ave	rage Per	Play		6.5	5.2
NET Y	ards ru	SHING		1918	2155
	rage Per			119.9	134.7
	al Rushes			483	458
NET Y	ARDS PA	SSING.		5018	3265
	rage Per			313.6	204.1
	kled/Yarc				42/339
Gro	ss Yards.			5146	3604
Atte	empts/Co	mpletic	ons!	72/367	551/310
Cor	noletion	Percent	age	64.2	56.3
Hac	Intercep	ted		18	24
PUNT:	S/AVERA LTIES/YAI	GE		51/44.7	83/41.9
PENA	TIES/VAI	RDS		67/527	93/772
	LIILJ/IA				
<b>FUMB</b>	LES/BALL	LUS1.		26/10	23/12
FUMB TOUC	LES/BALL HDOWN	S		70	23/12 39
FUMB TOUC By I	LES/BALL HDOWN Rushing .	S		70 18	23/12 39 16
FUMB TOUC By I By I	LES/BALL HDOWN: Rushing Passing	S		70 18 49	23/12 39
FUMB TOUC By I By I	LES/BALL HDOWN Rushing .	S		70 18	23/12 39 16
FUMB TOUC By I By I	LES/BALL HDOWN: Rushing Passing Returns By Quar	S ters 1		70 18 49 3	23/12 39 16 22
By By Score	LES/BALL HDOWN Rushing Passing Returns By Quart HINS	ters 1	<b>2</b> 170 1	70 18 49 3 <b>3 4</b> 50 135	23/12 39 16 22 1 OTTotal 0 513
FUMB TOUC By I By I Score DOLP OPPO	LES/BALL HDOWN: Rushing Passing Returns By Quart HINS NENTS	ters 1 58 52	<b>2</b> 170 1	70 18 49 3 <b>3 4</b> 50 135 62 97	23/12 39 16 22 1 <b>OTTotal</b> 0 513 6 298
FUMB TOUC By I By I Score DOLP OPPO	LES/BALL HDOWN' Rushing Passing Returns By Quart HINS NENTS	ters 1 58 52	2 170 1 81 YDS.	70 18 49 3 <b>3 4</b> 50 135 62 97 <b>AVG.</b>	23/12 39 16 22 1 OTTotal 0 513 6 298 LG TD
FUMB TOUC By I By I Score DOLP OPPO RUSHI Benne	LES/BALL HDOWN Rushing . Passing Returns By Quart HINS NENTS ING	ters 1 58 52 NO.	2 170 1 81 YDS.	70 18 49 3 <b>3 4</b> 50 135 62 97 <b>AVG.</b> 4.2	23/12 39 16 22 1 OTTotal 0 513 6 298 LG TD 19 7
Score DOLP OPPO RUSHI Benne Nathai	LES/BALL HDOWN Rushing . Passing Returns  By Quart HINS NENTS  ING  tt  n	ters 1 58 52 NO. 144 118	2 170 1 81 YDS. 606 558	70 18 49 3 <b>3 4</b> 50 135 62 97 <b>AVG.</b> 4.2 4.7	23/12 39 16 22 1 0 513 6 298 LG TD 19 7 22 1
FUMB TOUC By I By I Score DOLP OPPO RUSHI Benne Natha Carter	LES/BALL HDOWN Rushing . Passing Returns  By Quart HINS NENTS  ING	ss ters 1 58 52 NO. 144 118 100	2 170 1 81 YDS. 606 558 495	70 18 49 3 <b>3 4</b> 50 135 62 97 <b>AVG.</b> 4.2 4.7 5.0	23/12 39 16 22 1 0 513 6 298 LG TD 19 7 22 1 35 1
Score DOLP OPPO RUSHI Benne Nathal Carter P. Joh	LES/BALL HDOWN Rushing Passing Returns By Quar HINS NENTS ING	ss ters 1 58 52 NO. 144 118 100 68	2 170 1 81 YDS. 606 558 495 159	70 18 49 3 <b>3 4</b> 50 135 62 97 <b>AVG.</b> 4.2 4.7 5.0 2.3	23/12 39 16 22 1 OTTotal 0 513 6 298 LG TD 19 7 22 1 35 1 9 9
Score DOLP OPPO RUSHI Benne Natha Carter P. Joh	LES/BALL HDOWN' Rushing Passing Returns By Quar HINS NENTS ING tt nson in	ters 1 58 52 NO. 144 118 100 68 20	2 170 1 81 YDS. 606 558 495 159 74	70 18 49 3 <b>3 4</b> 50 135 62 97 <b>AVG.</b> 4.2 4.7 5.0 2.3 3.7	23/12 39 16 22 1 OTTotal 0 513 6 298 LG TD 19 7 22 1 9 9 18 0
Score DOLP OPPO RUSHI Benne Natha Carter P. Joh Frankli Clayto	LES/BALL HDOWN Rushing Passing Returns  By Quart HINS NENTS  ING  tt  n  nson  n	NO. 144 118 100 68 20 3	2 170 1 81 YDS. 606 558 495 159 74 35	70 18 49 3 3 4 50 135 62 97 AVG. 4.2 4.7 5.0 2.3 3.7 11.7	23/12 39 16 22 1 0 513 6 298 LG TD 19 7 22 1 35 1 9 9 18 0 30 0
Score DOLP OPPO RUSHI Benne Natha Carter P. Joh Frankli Clayto	LES/BALL HDOWN Rushing Passing Returns By Quar HINS NENTS ING tt n	NO. 144 118 100 68 20 3 1	2 170 1 81 YDS. 606 558 495 159 74 35 3	70 18 49 3 <b>3 4</b> 50 135 62 97 <b>AVG.</b> 4.2 4.7 5.0 2.3 3.7 11.7 3.0	23/12 39 16 22 1 OTTotal 0 513 6 298 LG TD 19 7 22 1 35 1 9 9 18 0 30 0 3 0
FUMB TOUC By   By   Score DOLP OPPO RUSH  Benne Nathal Carter P. Joh Frankli Clayto Moore Strock	LES/BALL HDOWN Rushing Passing Returns By Quar HINS NENTS ING tt n n	NO. 144 118 100 68 20 3 1 2	2 170 1 81 YDS. 606 558 495 159 74 35 3 -5	70 18 49 3 <b>3 4</b> 50 135 62 97 <b>AVG.</b> 4.2 4.7 5.0 2.3 3.7 11.7 3.0 -2.5	23/12 39 16 22 1 OTTotal 0 513 6 298 LG TD 19 7 7 222 1 35 1 9 9 18 0 30 0 3 0 0 0
FUMB TOUC By   By   Score DOLP OPPO RUSH  Benne Nathal Carter P. Joh Frankli Clayto Moore Strock	LES/BALL HDOWN Rushing Passing Returns By Quar HINS NENTS ING tt n	NO. 144 118 100 68 20 3 1	2 170 1 81 YDS. 606 558 495 159 74 35 3	70 18 49 3 <b>3 4</b> 50 135 62 97 <b>AVG.</b> 4.2 4.7 5.0 2.3 3.7 11.7 3.0	23/12 39 16 22 1 OTTotal 0 513 6 298 LG TD 19 7 22 1 35 1 9 9 18 0 30 0 3 0 0 0 10 0
FUMB TOUC By By By Score DOLP OPPO RUSHI Benne Natha Carterer P. Joh Frankli Moore Strock Marino DOLP	LES/BALL HDOWN Rushing Passing Returns  By Quar HINS  NENTS  ING  Itt  n  nson  in  hin  HINS  HINS	NO. 144 118 100 68 20 3 1 2 27	2 170 1 81 YDS. 606 558 495 159 74 35 3 -5 -7	70 18 49 3 3 4 50 135 62 97 AVG. 4.2 4.7 5.0 2.3 3.7 11.7 3.0 -2.5 -0.3 4.0	23/12 39 16 22 1 0 513 6 298 LG TD 19 7 22 1 35 1 9 9 18 0 30 0 3 0 0 0 0 0 0 0 10 0
FUMB TOUC By   By   By   Score DOLP OPPO  RUSH  Benha Carter P. Joh Frankl Clayto Moore Strock Marin DOLP OPPO	LES/BALL HDOWN Rushing Passing Passing By Quari HINS NENTS ING tt n n HINS NENTS HINS NENTS	NO. 144 118 100 68 20 3 1 2 27	2 170 1 81 YDS. 606 558 495 159 74 35 3 3 -5 -7	70 18 49 3 3 4 50 135 62 97 AVG. 4.2 4.7 5.0 2.3 3.7 11.7 3.0 -2.5 -0.3 4.0 4.7	23/12 39 166 22 1 0 513 6 298 LG TD 19 7 22 1 35 1 9 9 18 0 30 0 3 0 3 0 0 0 0 0 10 0 35 18 52t 16
FUMB TOUC By I By I Score DOLP OPPO  RUSHI Benne Natha Carter P. Joh Frankl Clayto Moore Strock Marinc DOLP OPPO	LES/BALL HDOWN Rushing Passing Passing By Quari HINS NENTS ING tt n ING tt hin n HINS NENTS NENTS VING	NO. 144 118 100 68 20 3 1 2 27 484 458	2 170 1 81 YDS. 606 558 495 159 74 35 3 -5 -7 1918 2155 YDS.	70 18 49 3 3 4 50 135 62 97  AVG. 4.2 4.7 5.0 2.3 3.7 11.7 3.0 -2.5 -0.3 4.7  AVG.	23/12 39 166 22 1 0 513 6 298 LG TD 19 7 22 1 35 1 9 9 18 0 30 0 30 0 30 0 30 0 30 0 35 18 52t 16 LG TD
FUMB TOUC By I By I Score DOLP OPPO  RUSHI Benne Natha Carter P. Joh Frankl Clayto Moore Strock Marinc DOLP OPPO	LES/BALL HDOWN Rushing Passing Passing By Quari HINS NENTS ING tt n n HINS NENTS HINS NENTS	NO. 144 118 100 68 20 3 1 2 27	2 170 1 81 YDS. 606 558 495 159 74 35 3 3 -5 -7	70 18 49 3 3 4 50 135 62 97 AVG. 4.2 4.7 5.0 2.3 3.7 11.7 3.0 -2.5 -0.3 4.0 4.7	23/12 39 166 22 1 0 513 6 298 LG TD 19 7 22 1 35 1 9 9 18 0 30 0 3 0 3 0 0 0 0 0 10 0 35 18 52t 16

Duper						
Nathan         61         579         9,5         24         2           Moore         43         573         31.3         37t         6           D. Johnson         34         426         12.5         42         3           Hardy         28         257         9.2         19t         5         Cefalo         18         185         10.3         25t         2         2         Rose         12         195         16.3         34t         2         2         2         Rose         12         195         16.3         34t         2         0         1         Bennett         6         44         7.3         20         1         DEDHINS         367         5146         14.0         80t         49         POPONENTS         310         3604         11.6         76t         22         Interceptions         No         YDS.         AVG.         LG         TD         Interceptions         No         YDS.         AVG.         LG         TD         Aud         1         10         10         18         10         10         10         10         10         10         10         10         10         10         10         10	Dupor	71	1204	10 /	Ω∩+	Ω
Moore						
D. Johnson						
Hardy						
Cefa   Cefa						
Jensen						
Rose						
Carter         8         53         6.6         15         0           Bennett         6         44         7.3         20         1           DOLPHINS         367         5146         14.0         80t         49           OPPONENTS         310         3604         11.6         76t         22           INTERCEPTIONS NO.         YDS.         AVG.         LG         TD           G. Blackwood         6         169         28.2         50         0           Judson         4         121         30.3         40         1           McNeal         3         41         13.7         30         1           L. Blackwood         3         25         8.3         22         0           Lankford         3         25         8.3         22         0           Lankford         3         25         8.3         22         0           Duhe         1         7         7.0         7         0           Sowell         1         7         7.0         7         0           Brudzinski         1         0         0.0         0         0           O						
Bennett						
DOLPHINS   367   5146   14.0   80t   49   OPPONENTS   310   3604   11.6   76t   22   INTERCEPTIONS NO.   YDS.   AVG.   LG   TD   G. Blackwood   4   121   30.3   40   1   13.7   30   1   1   13.7   30   1   1   13.7   30   1   1   13.7   30   1   1   13.7   30   1   1   13.7   30   1   1   13.7   30   1   1   1   13.7   30   1   1   1   1   1   1   1   1   1		-				-
New Properties   No.   Propert					_	10
NTERCEPTIONS NO. YDS. AVG. LG TD						
G. Blackwood	00	0.0			, , ,	
Judson	INTERCEPTIONS	NO.	YDS.	AVG.	LG	TD
McNeal	G. Blackwood	6	169	28.2	50	0
L. Blackwood.   3		4			40	1
Lankford	McNeal					1
B. Brown						0
Cozlowski		-				-
Duhe   1						
The state of the learn of the						
Brudzinski						-
DOLPHINS   24   478   19.9   86t   2   2   2   2   2   377   2   2   9   7 t   1   2   2   2   2   3   1   2   3   2   3   3   3   3   3   3   3						
PUNTING NO. YDS. AVG. LG BK Roby		1	0	0.0	0	0
PUNTING NO. YDS. AVG. LG BK Roby						
Roby						
DOLPHINS   S1   2281   44.7   69   0						
DOLPHINS   S1   2281   44.7   69   0   OPPONENTS   83   3476   41.9   89   0	OPPONENTS	18	377	20.9	97t	1
PUNT RET.         NO.         YDS.         AVG.         LG         TD           Walker         21         169         8.0         33         0           Clayton         8         79         9.9         14         0           Heflin         6         76         12.7         37         0           Kozlowski         5         41         8.2         20         0           DOLPHINS         40         365         9.1         37         0           OPPONENTS         17         138         8.1         32         0           KICKOFF RET.         NO.         YDS.         AVG.         LG         TD           Walker         29         617         21.3         41         0           Heflin         9         130         14.4         26         0           Kozlowski         2         23         11.5         12         0           Clayton         2         15         7.5         14         0           Hill         1         14         14.0         14         0           Duhe         1         0         0         0	OPPONENTS PUNTING	18 NO.	377 YDS.	20.9 AVG.	97t	BK
Walker         21         169         8.0         33         0           Clayton         8         79         9.9         14         0           Heflin         6         76         12.7         37         0           Kozlowski         5         41         8.2         20         0           DOLPHINS         40         365         9.1         37         0           OPPONENTS         17         138         8.1         32         0           KICKOFF RET.         NO.         YDS.         AVG.         LG         TD           Walker         29         617         21.3         41         0         Heflin         9         130         14.4         26         0           Kozlowski         2         23         11.5         12         0           Clayton         2         15         7.5         14         0           Hill         1         1         14         14.0         14         0           Duhe         1         0         0         0         0	PUNTING Roby	18 NO. 51	377 YDS. 2281	20.9 AVG. 44.7	97t LG 69	<b>BK</b> 0
Walker         21         169         8.0         33         0           Clayton         8         79         9.9         14         0           Heflin         6         76         12.7         37         0           Kozlowski         5         41         8.2         20         0           DOLPHINS         40         365         9.1         37         0           OPPONENTS         17         138         8.1         32         0           KICKOFF RET.         NO.         YDS.         AVG.         LG         TD           Walker         29         617         21.3         41         0         Heflin         9         130         14.4         26         0           Kozlowski         2         23         11.5         12         0           Clayton         2         15         7.5         14         0           Hill         1         1         14         14.0         14         0           Duhe         1         0         0         0         0	PUNTING Roby DOLPHINS	18 NO. 51	377 YDS. 2281 2281	20.9 AVG. 44.7 44.7	97t LG 69	8K 0
Clayton         8         79         9.9         14         0           Heffin         6         76         12.7         37         0           Kozlowski         5         41         8.2         20         0           DOLPHINS         40         365         9.1         37         0           RICKOFF RET.         NO.         YDS.         AVG.         LG         TD           Walker         29         617         21.3         41         0           Heflin         9         130         21.4         26         0           Kozlowski         2         23         11.5         12         0           Clayton         2         15         7.5         14         0           Hill         1         14         14.0         14         0           Duhe         1         0         0         0         0	PUNTING Roby DOLPHINS OPPONENTS	NO. 51 51 83	377 YDS. 2281 2281 3476	AVG. 44.7 44.7 41.9	97t LG 69 69 89	0 0 0
Heffin	PUNTING Roby DOLPHINS OPPONENTS PUNT RET.	NO. 51 51 83 NO.	377 YDS. 2281 2281 3476 YDS.	AVG. 44.7 44.7 41.9 AVG.	97t LG 69 69 89 LG	1 BK 0 0 0 TD
Kozlowski         5         41         8.2         20         0           DOLPHINS         40         365         9.1         37         0           OPPONENTS         17         138         8.1         32         0           KICKOFF RET.         NO.         YDS.         AWG.         LG         TD           Walker         29         617         21.3         41         0           Heflin         9         130         14.4         26         0           Kozlowski         2         23         11.5         12         0           Clayton         2         15         7.5         14         0           Hill         1         14         14.0         14         0           Duhe         1         0         0         0         0	PUNTING Roby DOLPHINS OPPONENTS PUNT RET. Walker	NO. 51 83 NO. 21	377 YDS. 2281 2281 3476 YDS.	AVG. 44.7 44.7 41.9 AVG. 8.0	97t LG 69 69 89 LG 33	BK 0 0 0 TD 0
DOLPHINS   40   365   9.1   37   0   0   0   0   0   0   0   0   0	PUNTING Roby  DOLPHINS OPPONENTS  PUNT RET.  Walker Clayton	NO. 51 83 NO. 21 8	377 YDS. 2281 2281 3476 YDS. 169 79	AVG. 44.7 41.9 AVG. 8.0 9.9	97t LG 69 89 LG 33 14	BK 0 0 0 TD 0 0
OPPONENTS         17         138         8.1         32         0           KICKOFF RET.         NO.         YDS.         AVG.         LG         TD           Walker.         29         617         21.3         41         0           Helfin.         9         130         14.4         26         0           Kozlowski         2         23         11.5         12         0           Clayton         2         15         7.5         14         0           Hill         1         14         14.0         14         0           Duhe         1         0         0         0         0	PUNTING Roby  DOLPHINS OPPONENTS  PUNT RET.  Walker Clayton Heflin	18 NO. 51 51 83 NO. 21 8 6	377 YDS. 2281 2281 3476 YDS. 169 79 76	AVG. 44.7 44.7 41.9 AVG. 8.0 9.9 12.7	97t LG 69 89 LG 33 14 37	0 0 0 TD 0 0
KICKOFF RET.         NO.         YDS.         AVG.         LG         TD           Walker	PUNTING Roby  DOLPHINS OPPONENTS  PUNT RET.  Walker Clayton Heflin	18 NO. 51 51 83 NO. 21 8 6	377 YDS. 2281 2281 3476 YDS. 169 79 76	20.9 AVG. 44.7 41.9 AVG. 8.0 9.9 12.7 8.2	97t LG 69 89 LG 33 14 37	0 0 0 TD 0 0
Walker         29         617         21.3         41         0           Heflin         9         130         14.4         26         0           Kozlowski         2         23         11.5         12         0           Clayton         2         15         7.5         14         0           Hill         1         14         14         0         0         0           Duhe         1         0         0.0         0         0         0	PUNTING Roby  DOLPHINS  OPPONENTS  PUNT RET.  Walker  Clayton  Heflin  Kozlowski	18 NO. 51 51 83 NO. 21 8 6 5 40	377 YDS. 2281 2281 3476 YDS. 169 79 76 41 365	20.9 AVG. 44.7 41.9 AVG. 8.0 9.9 12.7 8.2	97t LG 69 89 LG 33 14 37 20	BK 0 0 0 0 0 0 0 0 0 0 0 0 0 0 0 0 0 0 0
Walker         29         617         21.3         41         0           Heflin         9         130         14.4         26         0           Kozlowski         2         23         11.5         12         0           Clayton         2         15         7.5         14         0           Hill         1         14         14         0         0         0           Duhe         1         0         0.0         0         0         0	PUNTING Roby DOLPHINS OPPONENTS PUNT RET. Walker Clayton Heflin Kozlowski DOLPHINS	18 NO. 51 51 83 NO. 21 8 6 5 40	377 YDS. 2281 2281 3476 YDS. 169 79 76 41 365	20.9 AVG. 44.7 41.9 AVG. 8.0 9.9 12.7 8.2 9.1	97t LG 69 89 LG 33 14 37 20	BK 0 0 0 0 0 0 0 0 0 0 0 0 0 0 0 0 0 0 0
Heflin	PUNTING Roby  DOLPHINS OPPONENTS  PUNT RET.  Walker Clayton Heflin Kozlowski DOLPHINS OPPONENTS	NO. 51 51 83 NO. 21 8 6 5 40 17	377 YDS. 2281 2281 3476 YDS. 169 79 76 41 365 138	AVG. 44.7 41.9 AVG. 8.0 9.9 12.7 8.2 9.1 8.1	97t LG 69 89 LG 33 14 37 20 37 32	BK 0 0 0 0 0 0 0 0 0 0 0 0 0 0 0 0 0 0 0
Kozlowski       2       23       11.5       12       0         Clayton       2       15       7.5       14       0         Hill       1       14       14.0       14       0         Duhe       1       0       0.0       0       0	PUNTING Roby DOLPHINS OPPONENTS PUNT RET. Walker Clayton Heflin Kozlowski DOLPHINS OPPONENTS KICKOFF RET.	NO. 51 83 NO. 21 8 6 5 40 17 NO.	377 YDS. 2281 2281 3476 YDS. 169 79 76 41 365 138 YDS.	AVG. 44.7 41.9 AVG. 8.0 9.9 12.7 8.2 9.1 8.1 AVG.	97tt LG 69 69 89 LG 33 14 37 20 37 32 LG	BK 0 0 0 0 0 0 0 0 0 0 0 TD
Clayton 2 15 7.5 14 0 Hill 1 14 14.0 14 0 Duhe 1 0 0.0 0 0	PUNTING Roby	NO. 51 83 NO. 21 8 6 5 40 17 NO. 29	377 YDS. 2281 2281 3476 YDS. 169 79 76 41 365 138 YDS. 617	AVG. 44.7 44.7 41.9 AVG. 8.0 9.9 12.7 8.2 9.1 8.1 AVG. 21.3	97tt LG 69 89 LG 33 14 37 20 37 32 LG 41	BK 0 0 0 0 0 0 0 0 0 0 0 0 0 0 0 0 0 0 0
Hill	PUNTING Roby DOLPHINS OPPONENTS  PUNT RET. Walker Clayton Heflin Kozlowski DOLPHINS OPPONENTS  KICKOFF RET. Walker Walker	18 NO. 51 51 83 NO. 21 8 6 5 5 40 17 NO. 29 9	377 YDS. 2281 2281 3476 YDS. 169 79 76 41 365 138 YDS. 617 130	20.9 AVG. 44.7 41.9 AVG. 8.0 9.9 12.7 8.2 9.1 8.1 AVG. 21.3 14.4	97tt LG 69 69 89 LG 33 14 37 20 37 32 LG 41 26	BK 0 0 0 0 0 0 0 0 0 0 0 0 0 0 0 0 0 0 0
Duhe 1 0 0.0 0 0	PUNTING Roby	18 NO. 51 51 83 NO. 21 8 6 5 40 17 NO. 29 9 2	377 YDS. 2281 2281 3476 YDS. 169 79 76 41 365 138 YDS. 617 130 23	20.9 AVG. 44.7 41.9 AVG. 8.0 9.9 12.7 8.2 9.1 8.1 AVG. 21.3 14.4 11.5	97tt LG 69 69 89 LG 33 14 37 20 37 32 LG 41 26 12	BK 0 0 0 0 0 0 0 0 0 0 0 0 0 0 0 0 0 0 0
	PUNTING Roby	18 NO. 51 51 83 NO. 21 8 6 5 40 17 NO. 29 9 2 2	377 YDS. 2281 2281 3476 YDS. 169 79 76 41 365 138 YDS. 617 130 23 15	20.9 AVG. 44.7 41.9 AVG. 8.0 9.9 12.7 8.2 9.1 8.1 AVG. 21.3 14.4 11.5 7.5	97tt LG 69 69 89 LG 33 14 37 20 37 32 LG 41 26 12 14	BK 0 0 0 0 0 0 0 0 0 0 0 0 0 0 0 0 0 0 0
	PUNTING Roby	18 NO. 51 83 NO. 21 8 6 5 40 17 NO. 29 9 2 2 1	377 YDS. 2281 3476 YDS. 169 79 76 41 365 138 YDS. 617 130 23 315 14	20.9 AVG. 44.7 41.9 AVG. 8.0 9.9 12.7 8.2 9.1 8.1 AVG. 21.3 14.4 11.5 7.5 14.0	97t LG 69 69 89 LG 33 14 37 20 37 32 LG 41 26 12 14 14	BK 0 0 0 0 0 0 0 0 0 0 0 0 0 0 0 0 0 0 0

Duhe		1		0 0	0.0	0	0
DOLPHINS		14				41	0
OPPONENTS	6	66	13	60 20	).6	12	0
SCORING	Ru	Pa	Rt	PAT	FG	S	TP
Clayton	0	18	0	0	0	0	108
v. Schamann	0	0	0	66/70	9/19	0	93
P. Johnson	9	0	0	0	0	0	54
Bennett	7	1	0	0	0	0	48
Duper	0	8	0	0	0	0	48
Moore	0	6	0	0	0	0	36
Hardy	0	5	0	0	0	0	30
D. Johnson	0	3	0	0	0	0	18
Nathan	1	2	0	0	0	0	18
Cefalo	0	2	0	0	0	0	12
Jensen	0	2	0	0	0	0	12
Rose	0	2	0	0	0	0	12
Baumhower	0	0	1	0	0	0	6
Carter	1	0	0	0	0	0	6
VDC		D.C.	_		TD		

Judson McNeal		0	0	0	
DOLPHINS OPPONENTS					

FIELD GOALS	1-19	20-29	30-39	940-49	950+
von Schamann	0/0	7/7	2/5	0/4	0/3
DOLPHINS	0/0	7/7	2/5	0/4	0/3
OPPONENTS	0/0	0/1	4/4	4/9	1/3

#### SACKS

Betters 14.0, Bowser 9.0, Bokamper 4.0, Charles 3.0, Barnett 2.0, Baumhower 2.0, Brudzinski 2.0, Bensen 1.0, Brophy 1.0, M. Brown 1.0, Duhe 1.0, Lankford 1.0, Rhone 1.0.

#### **DOLPHINS 42.0, OPPONENTS 14.0**

STARTERS	
OFFENSE	

WR – Mark Duper (16)

LT – Jon Giesler (16) LG – Roy Foster (16)

C – Dwight Stephenson (16) RG – Ed Newman (16)

RT – Cleveland Green (12), Eric Laakso (4)

TE – Dan Johnson (16) WR – Mark Clayton (15), Nat Moore (1)

QB – Dan Marino (16) RB – Tony Nathan (12), Jim Jensen (2), \*Joe

Carter (2) FB – Woody Bennett (9), Andra Franklin (2) 2nd TE – Bruce Hardy (5)

#### DEFENSE

LDE – Doug Betters (16) NT – Bob Baumhower (15), Bill Barnett (1) RDE – Kim Bokamper (10), Mike Charles (6) LOLB – Bob Brudzinski (16)

LILB – A.J. Duhe (9), \*Jay Brophy (5), Earnie Rhone (2)

RILB – Mark Brown (9), Earnie Rhone (7) ROLB – Charles Bowser (15), Rodell Thomas (1) LCB – Don McNeal (10), Paul Lankford (6)

RCB – William Judson (16) SS – Glenn Blackwood (16) FS – Lyle Blackwood (16)

\* Indicates Rookie

PASSING	ATT.	COMP.	YDS.	PCT.	TD	INT.	LG	SCK/LST	RATING
Marino	564	362	5084	64.2	48	17	80t	13/120	108.9
Strock	6	4	27	66.7	0	0	12	0/0	76.4
Jensen	1	1	35	100.0	1	0	35t	1/8	158.3
Clayton	1	0	0	0.0	0	0	0	0/0	39.6
DOLPHINS	572	367	5146	64.2	49 22	18	80t	14/128	108.5
OPPONENTS	551	310	3604	56.3	22	24	76t	42/339	71.3

## 1985 FINAL STATISTICS (12-4)

DATE OPPONENT SCORE	W/L ATT.	Hardy	39	409	10.5	31	4	Heflin 0 1 0 0 0 6
9/8 at Houston 23-26	L 47.656	Duper	35	650	18.6	67t	3	Jensen 0 1 0 0 0 6
		Rose	19	306	16.1	42	4	Judson 0 0 1 0 0 0 6
9/15 INDIANAPOLIS 30-13		Johnson	13	192	14.8	61t	3	DOLPHINS 19 31 250/52 22/27 0 428
9/22 KANSAS CITY 31-0 9/29 at Denver 30-26	W 69,791 W 73,614	Davenport	13	74	5.7	17t	2	OPPONENTS 15 21 235/38 19/28 0 320
10/6 PITTSBURGH 24-20	W 72,820	Bennett	10	101	10.1	27	1	011 01421413 13 21 230/00 17/20 0 020
10/14 at N.Y. Jets 7-23	L 73,807	Hampton	8	56	7.0	15	0	FIFI D COALC 4 40 00 00 00 00 40 40 00
		Heflin	6	98	16.3	46t	1	FIELD GOALS 1-19 20-29 30-3940-4950+
	W 62,335 L 75,291	Harris	3	24	8.0	11	0	Reveiz 0/0 8/9 5/5 9/10 0/3
10/27 at Detroit 21-31		Carter	2	4	2.0	4	0	DOLPHINS 0/0 8/9 5/5 9/10 0/3
11/3 at New England 13-17 11/10 N.Y. JETS 21-17	L 58,811 W 73,965	Vigorito	1	9	9.0	9	0	OPPONENTS 2/2 5/5 7/9 4/10 1/2
11/10 N.Y. JETS 21-17 11/17 at Indianapolis 34-20	W 59,666	Jensen	1	4	4.0	4t	1	
11/24 at Buffalo 23-14	W 50,474	DOLPHINS	343	4278	12.5	73	31	SACKS
12/2 CHICAGO 38-24	W 75,594	OPPONENTS	257	3789	14.7	80t	21	Charles 7.0, Betters 6.5, M. Moore 5.5, H.
12/8 at Green Bay 34-24	W 52,671							Green 5.0, Brudzinski 3.0, Bokamper 2.5,
12/16 NEW ENGLAND 30-27	W 69,489	INTERCEPTIONS	NO.	YDS.	AVG.	LG	TD	Bowser 2.5, Baumhower 2.0, G. Blackwood
12/22 BUFFALO 28-0	W 64,811	G. Blackwood	6	36	6.0	17	0	1.0, Brophy 1.0, M. Brown 1.0, Little 1.0.
12/22 30:17/20 20 0	0.,0	Judson	4	88	22.0	61t	1	
TEAM STATISTICS N	IIA. OPP.	Lankford	4	10	2.5	6	οl	DOLPHINS 38.0, OPPONENTS 19.0
	61 314	B. Brown	2	40	20.0	26	ŏ l	CTARTERS
	16 135	Brophy	1	41	41.0	41	ŏΙ	STARTERS
		H. Green	1	28	28.0	28	ŏ	OFFENSE
	18 160 27 19	Shipp	1	7	7.0	7	o l	WR – Mark Duper (8), Nat Moore (7), Jim
		Brudzinski	1	6	6.0	6	ŏ	Jensen (1)
Third Down: Made/Att 88/1	93 88/216	M. Brown	1	5	5.0	5	ŏ	LT – Jon Giesler (13), Ronnie Lee (1),
Fourth Down: Made/Att 8/		Moyer	1	4	4.0	4	ő	Cleveland Green (1), *Jeff Dellenbach (1)
TOTAL NET YARDS 58		L. Blackwood	i	0	0.0	0	ŏ	LG – Roy Foster (16)
Average Per Game 365							1	C – Dwight Stephenson (16)
Total Plays		DOLPHINS	23	265	11.5	61t		RG – Ronnie Lee (6), Steve Clark (5), Jeff
	i.6 5.6 29 2256	OPPONENTS	21	100	4.8	40	0	Toews (5)
NET YARDS RUSHING 17 Average Per Game 108	27 2236 3.1 141.0	DUNTING	NO	VDC	AVC	16	DV	RT – Cleveland Green (10), Ronnie Lee (6)
	44 509	PUNTING	NO.	YDS.	AVG.	LG	_	TE – Bruce Hardy (16)
NET YARDS PASSING 41		Roby	59	2576	43.7	63	0	WR – Mark Clayton (16)
Average Per Game 25		DOLPHINS	59	2576	43.7	63	0	QB – Dan Marino (16)
Tackled/Yards Lost 19/1		OPPONENTS	73	2972	40.7	67	1	RB – Tony Nathan (15), *Lorenzo Hampton (1)
Gross Yards 42								FB – Woody Bennett (13), *Ron Davenport (1)
Attempts/Completions576/		PUNT RET.	NO.	YDS.	AVG.	LG	TD	2nd TE – Dan Johnson (1), Joe Rose (1)
Completion Percentage 5	9.5 52.8							
	21 23	Vigorito	22	197	9.0	21	0	DEFENSE
Had Intercepted	27 72/40 7	Kozlowski	7	65	9.3	17	0	LDE – Doug Betters (14), Mack Moore (2)
PENALTIES/YARDS77/6	37 112/854	Lockett	5	23	4.6	8	0	NT – Mike Charles (15), Bill Barnett (1)
FUMBLES/BALL LOST 31/		G. Blackwood	3	20	6.7	18	0	RDE – Kim Bokamper (12), *George Little (3),
	52 38	Clayton	2	14	7.0	11	0	Mike Charles (1)
By Rushing	19 15	DOLPHINS	39	319	8.2	21	0	LOLB – Bob Brudzinski (13), Robin Sendlein (3)
	31 21	OPPONENTS	27	371	13.7	70t	1	LILB – Jackie Shipp (10), Jay Brophy (6)
By Returns	2 2							RILB – Mark Brown (15), Jackie Shipp (1)
2) 1101011101111111111111111111111111111		KICKOFF RET.	NO.	YDS.	AVG.	LG	TD	ROLB – Hugh Green (11), Sanders Shiver (3),
Score By Quarters 1 2 3	4 OTTotal	Hampton	45	1020	22.7	46	0	Charles Bowser (2)
	109 0 428	Carter	4	82	20.5	25	ŏ	LCB – Paul Lankford (15), Robert Sowell (1) RCB – William Judson (16)
	109 0 428	L. Blackwood	2	32	16.0	17	ŏ	SS – Glenn Blackwood (14), Mike Kozlowski (2)
OFF CINEIN 13 44 76 76	102 0 320	Hardy	1	11	11.0	11	0	FS – Bud Brown (16)
RUSHING NO. YDS. A	G. LG TD	Kozlowski	Ö	32	-		_	rs - bud brown (10)
		DOLPHINS	52	1177	22.6	46	0	* Indicates Rookie
Nathan 143 667 4		OPPONENTS	63	1359	21.6	50	0	maicates Rookie
Davenport 98 370 3		OFFONENTS	03	1337	21.0	30	١	
Hampton 105 369 3		SCORING	Ru Pa	D+ F	PAT F	G S	TP	
Bennett 54 256 4							_	
Carter 14 76 5		Reveiz			/52 22/2		116	
		Davenport			0	0 0	78	
N. Moore 1 11 11		I NI Maara	0 7		0	0 0	42	
Clayton 1 10 10	0 10 0	N. Moore						
Clayton	0 10 0 0 -3 0	Nathan	5 1		0	0 0	36	
Clayton       1       10       10         Strock       2       -6       -3         Marino       26       -24       -0	0 10 0 0 -3 0 9 2 0	Nathan Clayton	5 1 0 4	0	0	0 0	24	
Clayton	0 10 0 0 -3 0 9 2 0	Nathan Clayton Rose	5 1 0 4 0 4	0	0	0 0	24 24	
Clayton	0 10 0 0 -3 0 9 2 0 9 33 19	Nathan Clayton Rose Hardy	5 1 0 4 0 4 0 4	0 0	0 0	0 0 0 0 0 0	24 24 24	
Clayton     1     10     10       Strock     2     -6     -3       Marino     26     -24     -0       DOLPHINS     444     1729     3	0 10 0 0 -3 0 9 2 0 9 33 19	Nathan Clayton Rose Hardy Duper	5 1 0 4 0 4 0 4 0 3	0 0 0	0 0 0 0	0 0 0 0 0 0 0 0	24 24 24 18	
Clayton     1     10     10       Strock     2     -6     -3       Marino     26     -24     -0       DOLPHINS     444     1729     3       OPPONENTS     509     2256     4	0 10 0 0 -3 0 9 2 0 9 33 19	Nathan Clayton Rose Hardy Duper Hampton	5 1 0 4 0 4 0 3 3 0	0 0 0	0 0 0 0	0 0 0 0 0 0 0 0 0 0	24 24 24 18 18	
Clayton     1     1     0     10       Strock     2     6     -3       Marino     26     -24     -0       DOLPHINS     444     1729     3       OPPONENTS     509     2256     4       RECEIVING     NO.     YDS.     AV	0 10 0 0 -3 0 9 2 0 9 33 19 4 32 15	Nathan	5 1 0 4 0 4 0 3 3 0 0 3	0 0 0 0 0 0 0 0	0 0 0 0 0	0 0 0 0 0 0 0 0 0 0 0 0	24 24 24 18 18	
Clayton     1     10     10       Strock     2     -6     -3       Marino     26     -24     -0       DOLPHINS     444     1729     3       OPPONENTS     509     2256     4       RECEIVING     NO.     YDS.     Al       Nathan     72     651     9	0 10 0 0 -3 0 9 2 0 9 33 19 4 32 15 (G. LG TD 0 73 1	Nathan Clayton Rose Hardy Duper Hampton Johnson Bennett	5 1 0 4 0 4 0 3 3 0 0 3 0 1	0 0 0 0 0 0 0 0 0 0	0 0 0 0 0	0 0 0 0 0 0 0 0 0 0 0 0	24 24 24 18 18 18	
Clayton     1     10     10       Strock     2     -6     -3       Marino     26     -24     -0       DOLPHINS     444     1729     3       OPPONENTS     509     2256     4       RECEIVING     NO.     YDS.     AN       Nathan     72     651     9       Clayton     70     996     14	0 10 0 0 -3 0 9 2 0 9 33 19 4 32 15 (G. LG TD 0 73 1 2 45 4	Nathan	5 1 0 4 0 4 0 3 3 0 0 3 0 1	0 0 0 0 0 0 0 0 0 0	0 0 0 0 0	0 0 0 0 0 0 0 0 0 0 0 0	24 24 24 18 18	
Clayton     1     10     10       Strock     2     -6     -3       Marino     26     -24     -0       DOLPHINS     444     1729     3       OPPONENTS     509     2256     4       RECEIVING     NO.     YDS.     Al       Nathan     72     651     9	0 10 0 0 -3 0 9 2 0 9 33 19 4 32 15 7G. LG TD 0 73 1 2 45 4	Nathan Clayton Rose Hardy Duper Hampton Johnson Bennett	5 1 0 4 0 4 0 3 3 0 0 3 0 1	0 0 0 0 0 0 0 0 0 0	0 0 0 0 0	0 0 0 0 0 0 0 0 0 0 0 0	24 24 24 18 18 18	
Clayton     1     10     10       Strock     2     -6     -3       Marino     26     -24     -0       DOLPHINS     444     1729     3       OPPONENTS     509     2256     4       RECEIVING     NO.     YDS.     Al       Nathan     72     651     9       Clayton     70     996     14       N.     Moore     51     701     13	0 10 0 0 -3 0 9 2 0 9 33 19 4 32 15 (G. LG TD 0 73 1 2 45 4 7 69t 7	Nathan Clayton Rose Hardy Duper Hampton Johnson Bennett Brudzinski	5 1 0 4 0 4 0 3 3 0 0 3 0 1 0 0	0 0 0 0 0 0 0 0 0 0 0 0 0 0 0 0 0 0 0 0	0 0 0 0 0 0	0 0 0 0 0 0 0 0 0 0 0 0 0 0	24 24 24 18 18 18 6 6	I IG SCK/IST RATING
Clayton         1         10         10           Strock         2         -6         -3           Marino         26         -24         -0           DOLPHINS         444         1729         3           OPPONENTS         509         2256         4           RECEIVING         NO.         YDS.         AY           Nathan         72         651         9           Clayton         70         996         14           N. Moore         51         701         13           PASSING         ATT.	0 10 0 0 -3 0 9 2 0 9 3 19 4 32 15 (G. LG TD 0 73 1 2 45 4 7 69t 7	Nathan Clayton Rose Hardy Duper Hampton Johnson Bennett Brudzinski  YDS.	5 1 0 4 0 4 0 3 3 0 0 3 0 1 0 0	0 0 0 0 0 0 0 0 0 0 0 1 0	0 0 0 0 0 0 0	0 0 0 0 0 0 0 0 0 0 0 0 0 0	24 24 18 18 18 6 6	
Clayton         1         1         0         10           Strock         2         6         -3           Marino         26         -24         -0           DOLPHINS         444         1729         3           OPPONENTS         509         2256         4           RECEIVING         NO.         YDS.         AV           Nathan         72         651         99         14           N. Moore         51         701         13           PASSING         ATT.           Marino         567         567	0 10 0 0 -3 0 9 2 0 9 33 19 4 32 15 (G. LG TD 0 73 1 2 45 4 7 69t 7	Nathan Clayton Rose Hardy Duper Hampton Johnson Bennett Brudzinski  YDS. 4137	5 1 0 4 0 4 0 3 3 0 0 3 0 1 0 0	0 0 0 0 0 0 0 0 0 0 0 0 0 0 0 0 0 0 0	0 0 0 0 0 0 0 0	0 0 0 0 0 0 0 0 0 0 0 0 0	24 24 24 18 18 18 6 6	1 73 18/157 84.1
Clayton         1         10 <td< td=""><td>0 10 0 0 -3 0 9 2 0 9 33 19 4 32 15 (G. LG TD 0 73 1 2 45 4 7 69t 7</td><td>Nathan Clayton Rose Hardy Duper Hampton Johnson Bennett Brudzinski  YDS. 4137 141</td><td>5 1 0 4 0 4 0 3 3 0 0 3 0 1 0 0</td><td>0 0 0 0 0 0 0 0 0 1 0 0 0 1 0 0 0 1 0</td><td>0 0 0 0 0 0 0 0 0</td><td>0 0 0 0 0 0 0 0 0 0 0 0</td><td>24 24 18 18 18 6 6</td><td>1 73 18/157 84.1 0 67t 0/0 154.7</td></td<>	0 10 0 0 -3 0 9 2 0 9 33 19 4 32 15 (G. LG TD 0 73 1 2 45 4 7 69t 7	Nathan Clayton Rose Hardy Duper Hampton Johnson Bennett Brudzinski  YDS. 4137 141	5 1 0 4 0 4 0 3 3 0 0 3 0 1 0 0	0 0 0 0 0 0 0 0 0 1 0 0 0 1 0 0 0 1 0	0 0 0 0 0 0 0 0 0	0 0 0 0 0 0 0 0 0 0 0 0	24 24 18 18 18 6 6	1 73 18/157 84.1 0 67t 0/0 154.7
Clayton         1         10         10           Strock         2         -6         -2           Marino         26         -24         -0           DOLPHINS         444         1729         3           OPPONENTS         509         2256         4           RECEIVING         NO.         YDS.         Al           Nathan         72         651         9           Clayton         70         996         14           N. Moore         51         701         13           PASSING         ATT.           Marino         567         567           Strock         9         Clayton         0	0 10 0 0 -3 0 9 2 0 9 33 19 4 32 15 CG. LG TD 0 73 1 7 69t 7 COMP.	Nathan Clayton Rose Hardy Duper Hampton Johnson Bennett Brudzinski  YDS. 4137 141 0	5 1 0 4 0 4 0 3 3 0 0 3 0 1 0 0	0 0 0 0 0 0 0 0 0 1 0 0 1 0 0 1 0 0 1 0 0 1 0 0 1 0 0 0 0 1 0	0 0 0 0 0 0 0 0 0 0 0 0	0 0 0 0 0 0 0 0 0 0 0 0	24 24 18 18 18 6 6 6	73 18/157 84.1 0 67t 0/0 154.7 0 0 1/7 –
Clayton         1         10 <td< td=""><td>0 10 0 0 -3 0 9 2 0 9 33 19 4 32 15 G. LG TD 0 73 1 2 45 4 7 69t 7 COMP.</td><td>Nathan Clayton Rose Hardy Duper Hampton Johnson Bennett Brudzinski  YDS. 4137 141 0 4278</td><td>5 1 0 4 0 4 0 3 3 0 0 3 0 1 0 0 59 777 0</td><td>T. (2.8)</td><td>0 0 0 0 0 0 0 0 0 0 0 0 0 0 0 0 0 0 0</td><td>0 0 0 0 0 0 0 0 0 0 0 0</td><td>24 24 18 18 18 6 6 6</td><td>73 18/157 84.1 0 67t 0/0 154.7 0 0 1/7 – 73 19/164 85.6</td></td<>	0 10 0 0 -3 0 9 2 0 9 33 19 4 32 15 G. LG TD 0 73 1 2 45 4 7 69t 7 COMP.	Nathan Clayton Rose Hardy Duper Hampton Johnson Bennett Brudzinski  YDS. 4137 141 0 4278	5 1 0 4 0 4 0 3 3 0 0 3 0 1 0 0 59 777 0	T. (2.8)	0 0 0 0 0 0 0 0 0 0 0 0 0 0 0 0 0 0 0	0 0 0 0 0 0 0 0 0 0 0 0	24 24 18 18 18 6 6 6	73 18/157 84.1 0 67t 0/0 154.7 0 0 1/7 – 73 19/164 85.6
Clayton         1         10         10           Strock         2         -6         -24           Marino         26         -24         -0           DOLPHINS         444         1729         3           OPPONENTS         509         2256         4           RECEIVING         NO.         YDS.         Al           Nathan         72         651         9           Clayton         70         996         14           N. Moore         51         701         13           PASSING         ATT.           Marino         567         567           Strock         9         Clayton         0	0 10 0 0 -3 0 9 2 0 9 33 19 4 32 15 CG. LG TD 0 73 1 7 69t 7 COMP.	Nathan Clayton Rose Hardy Duper Hampton Johnson Bennett Brudzinski  YDS. 4137 141 0	5 1 0 4 0 4 0 3 3 0 0 3 0 1 0 0	T. (2.8)	0 0 0 0 0 0 0 0 0 0 0 0	0 0 0 0 0 0 0 0 0 0 0 0	24 24 18 18 18 6 6 6	73 18/157 84.1 0 67t 0/0 154.7 0 0 1/7 – 73 19/164 85.6

# 1986 FINAL STATISTICS (8-8)

an Diego an Diego AlanAPOI Alan Alan Alan Alan Alan Alan Alan Alan	CO and sissis sis sis sis sis sis sis sis sis	tt 9	) ((OT)   1   1   1   1   1   1   1   1   1	1 1 1 7 7 1 1 1 1 3 3 3 3 7 7	51,; 71,; 70,; 60,; 49,; 53,; 77,; 76,; 76,; 76,; 76,; 10, 60, 37, 10, 11, 11, 11, 11, 11, 11, 11, 11, 11	467 421 350 804 949 474 206 762 761 629 516 <b>DPP.</b> 337 144 177 16 209 /18 058 557 22.3
IANAPOLY I,Y, Jets IFRANCIS: IFRANCI	CO and sis sis sis sis sis sis sis sis sis si	45-51 7-34 27-14 28-30 28-7 116-26 45-3 34-24 45-3 14-20 7337-31 27-34	((OT)   1   1   1   1   1   1   1   1   1	L L W L W W W L W W W L W W W L W W W L W W W L W W W L W W W L W W W L W W W L W W W W L W W W W L W	51,; 71,; 70,; 60,; 49,; 53,; 77,; 76,; 76,; 76,; 76,; 10, 60, 37, 10, 11, 11, 11, 11, 11, 11, 11, 11, 11	848 025 264 689 467 421 350 804 9474 206 2761 629 516 209 /18 050 78.1 058 74.2 16.2 16.2 16.2 16.2 16.2 16.2 16.2 16
I.Y. Jets I FRANCIS I FRANCIS I FRANCIS I EWE Engla: FALO RAIDERS I Glanapol USTON I Eleveland uffalo USTON I Eleveland uffalo USTON I Eleveland uffalo USTON I ELEVELAN USTON I ELEVELAN I I STICS ST DOWI Ing Ing I Gran I YARDS I YARDS I YARDS I Per Gam I Per Play I S RUSHIN I PER Gam I PER GAM I S RUSHIN I PER GAM I S RUSHIN I PER GAM I F P	CO and sis sis sis sis sis sis sis sis sis si	116-31 7-34 227-14 228-30 228-7 116-26 334-24 445-3 314-20 331-27 337-31 227-34	MIJ 355 177 31 (OT) 14 357 884 250 177 8/19 2/10 6.3 1544 96.6 4779	L W L W W L W W L W W L W W L W W L W W L W W L W W L W W W L W W W L W	71, 70, 60, 49, 53, 58, 77, 76, 76, 77, 70, 53, 64, 62, 74, 10 60, 37, 10 24, 15, 12, 22	025 264 689 467 421 350 804 949 474 629 516 050 18.1 058 762 93 17 18 18 18 18 18 18 18 18 18 18 18 18 18
I FRANCIS I EWE Engla FFALO RAIDERS dianapol USTON Cleveland uffalo JETS ANTA JETS ANTA JEW Orleas V ENGLA TISTICS ST DOWI Ing MAT TYARDS PER Gam PR PR PR JES RU PR PR JES PER JES PER JES JES JES JES JES JES JES JES JES JES	CO ind ind individual control	116-31 7-34 227-14 228-30 228-7 116-26 334-24 445-3 314-20 331-27 337-31 227-34	MIJ 355 177 31 (OT) 14 357 884 250 177 8/19 2/10 6.3 1544 96.6 4779	L W L W W L W W L W W L W W L W W L W W L W W L W W L W W W L W W W L W	70,: 60,: 49,: 53,: 58,: 43,: 77,: 76,: 70,: 53,: 62,: 74,: 10 60 37,10 24 15; 31 22	264 689 467 421 350 804 949 474 206 762 761 629 516 <b>DPP.</b> 18.1 18.5 18.5 18.5 18.5 18.5 18.5 18.5
lew Engla FALO FALO ISTON Cleiveland uffalo JETS ANTA Lew Orlea A. Rams W ENGLA  TISTICS ST DOWL ing mg T YARDS Per Gam Pys PR Play S RUSHIN Per Gam P F Gam P F Gam P F Gam P F G Gam P F G G G G G G G G G G G G G G G G G G	NNS	7-34 227-14 28-30 17-13 28-7 16-26 45-3 31-27 337-31 27-34 45-3 45-	##	L W L W W L W W L W W L W W L W W L W W L W W L W W L W W L W W L W W L W W L W W L W W W L W	60,49,53,758,343,77,76,70,753,64,74,106,60,371,106,50,371,106,50,3	689 467 421 350 804 949 474 206 762 761 629 516 <b>DPP.</b> 18.1 16.5 19.5 19.5 19.5 19.5 19.5 19.5 19.5 19
FALO RAIDERS Idianapol USTON Cleveland uffalo JETS ANTA Lew Orlea A. Rams V ENGLA  TISTICS ST DOWI ing T YARDS. F Per Gam ays Per Play, S RUSHIN Per Gam P F Gam P F Gam P F G Gam P F G G G G G G G G G G G G G G G G G G	NNS	227-14 228-30 17-13 228-7 116-26 445-3 114-20 331-27 337-31 227-34 45-3 4	MIJ 35'84'19'2'2'10'0'10'10'10'10'10'10'10'10'10'10'10'1	W L W W L W W L W W L W W L W W L W W L W W L W W L W W L W W L W W L W W L W W L W W L W W W L W W W L W	49,, 53,, 58,, 77,, 76,, 70,, 53,, 64,, 62,, 74,, 10 60, 37, 10 24 15 15	467 421 350 804 949 474 206 762 761 629 516 <b>DPP.</b> 337 144 177 16 209 /18 058 557 22.3 268
RAIDERS Idianapol USTON Cleveland uffalo . JETS ANTA lew Orlea .A. Rams V ENGLA TISTICS ST DOWI ing Ty Yard Ty Yard Sy Yard Sy RUSHIN Per Gam Per Play, S RUSHIN Per Gam Per Ga	ND 2	228-30 117-13 228-7 116-26 334-24 45-3 114-20 7337-31 227-34	MIJ 35' 84' 2500 2500 6324' 395.3 1011' 6.3 1548' 96.6 34' 4779'	W W W L W W L W W L W W L W W L W W L W W L W W L W W L W W L W W L W W L W W L W W W L W	53,, 58,, 77,, 76,, 70,, 53,, 64,, 74,, 10 60, 37, 10 24 15 1, 31, 22	421 350 804 949 474 206 762 761 629 516 <b>DPP.</b> 149 150 150 150 150 150 150 150 150 150 150
ndianapol USTON (leveland uffalo . JETS ANTA lew Orlea .A. Rams V ENGLA TISTICS ST DOWI ing bwn: Mad Down: Mad Down: Mad Per Play. S RUSHIN Per Gam	is NND :	117-13 116-26 116-26 145-3 14-20 137-31 127-34 14-20 14-20 15-20 16-2	MIJ 355 1011 6.3 1544 250 177 2/10 6.3 1544 4779	W W L W W L W W L L W W L L W W L L W W L L W W L L W W L L W W L L W W L L W W L L W W W L W	58,74,176,776,776,776,776,776,776,776,776,776	350 804 949 474 206 762 761 629 516 <b>DPP.</b> 337 144 177 16 209 /18 050 '8.1 058 5.7 493 55.8 55.7 22.3 268
USTON Cleveland Ustron JETS ANTA Jew Orlea A. Rams V ENGLA  TISTICS ST DOWI ing Jey White Jey Jey Jey Jey Jey Jey Jey Jey Jey Je	ND :	228-7 116-26 445-3 114-20 331-27 337-31 27-34 4 4 5 114-20	MIL 355 84 250 177 2/10 632 295 1011 6.3 1548 4779	W L W W L W W L L W W L L W W L L W W L L W W L L W W L L W W L L W W L L W W L L W W L W W L W	43,; 77,; 76,; 70,; 53,; 64,; 74,; 10 6(37,10 15 15 15 22	804 949 474 206 762 761 629 516 <b>DPP.</b> 337 144 177 16 209 /18 050 8.1 058 5.7 493 i5.8 557 22.3 268
Develand uffalo . JETS ANTA lew Orlea .A. Rams W ENGLA	NNS	116-26 334-24 45-3 114-20 331-27 337-31 227-34 4 4 5 114-20 114-2	MIJ 35' 84 250 17' 88/19' 2/10 6324 395.3 1545 96.6 349 4779	L W W L W W L L L L L L L L L L L L L L	77, 76, 770, 53, 64, 62, 74, 10 60 37 10 24 15 12	949 474 206 762 761 629 516 <b>DPP.</b> 337 144 177 16 209 9/18 058 5.7 493 55.8 55.7 22.3 268
uffalo JETS ANTA Lew Orlea A. Rams V ENGLA  TISTICS ST DOWI ling	ND ::  NNS  e/Attt	334-24 45-3 114-20 331-27 337-31 227-34 4 4 1 1 1 1 1 1 1 1 1 1 1 1 1 1 1 1 1	MIL 357 84 250 17 2/10 632 2/10 632 1545 96.6 349 4779	W W L W W L L L L L L L L L L L L L L L	76,70,753,64,62,74,100,600,600,600,600,600,600,600,600,600	474 206 762 761 629 516 <b>DPP.</b> 337 144 177 16 209 /18 050 '8.1 058 5.7 493 55.8 55.7 22.3 268
JETS ANTA  lew Orlea A. Rams V ENGLA  TISTICS  ST DOWI ing lty Down: Mad Down: Mad Down: Ma T YARDS, Per Gam ays Per Play. S RUSHIN Per Gam	NS	45-3 114-20 331-27-337-31 227-34	MI/OT) 1 (OT) 1	W W W W L 11 11 11 11 13 13 13 13 13 13 13 13 13	70,; 53,; 64,; 62,; 74,; 10 60 37,10 10 24 15; 33,22	206 762 761 629 516 <b>DPP.</b> 337 144 177 16 209 /18 050 '8.1 058 5.7 493 (5.8 557 22.3 268
lew Orlea A. Rams V ENGLA  TISTICS ST DOWI ing .	NS	114-20 331-27 337-31 227-34	MI/OT) \ \ \ \ \ \ \ \ \ \ \ \ \ \ \ \ \ \ \	A	70,; 53,; 64,; 62,; 74,; 10 60 37,10 10 24 15; 33,22	206 762 761 629 516 <b>DPP.</b> 337 144 177 16 209 /18 050 '8.1 058 5.7 493 (5.8 557 22.3 268
lew Orlea A. Rams V ENGLA  TISTICS ST DOWI ing .	NS	114-20 331-27 337-31 227-34	MIJ 35° 84 250° 17, 18/19° 2/10 6324 395.3 1011 6.3 1545 96.6 349 4779	W W L 1 1 1 1 1 1 1 1 1 1 3 3 5 5 6 5 9 9	86/2 74, 10 60 37 10 24 15 33 22	761 629 516 <b>DPP.</b> 337 144 177 16 209 /18 050 '8.1 058 5.7 493 55.8 55.7 22.3 268
lew Orlea A. Rams V ENGLA  TISTICS ST DOWI ing .	ND :	331-27-34 227-34 337-31 27-34 4 4 5 7 8 8 8 8 8 8 8 8 8 8 8 8 8 8 8 8 8 8	MIJ 35° 84 250° 17, 18/19° 2/10 6324 395.3 1011 6.3 1545 96.6 349 4779	W W L 1 1 1 1 1 1 1 1 1 1 3 3 5 5 6 5 9 9	86/2 74, 10 60 37 10 24 15 33 22	761 629 516 <b>DPP.</b> 337 144 177 16 209 /18 050 '8.1 058 5.7 493 55.8 55.7 22.3 268
A. Rams V ENGLA  TISTICS  ST DOWI in grown: Mad Down: Mad Down: Mad Down: Mad Down: Mad Start YARDS. Per Gam and Start YARDS. Per Gam and Start YARDS. S RUSHIII.	NND :	337-31 227-34	MIJ 35° 84 250 17 18/19 2/10 632 395.3 1011 6.3 1544 96.6 349 4779	A	86/2 74, 86/2 10 60 377 10 24 15 15 22 22	629 516 DPP. 337 144 177 16 209 //18 050 58.1 058 5.7 493 65.8 55.8 55.8 268
TISTICS ST DOWI ing bwn: Mad Down: Mad Down: Ma T YARDS. Per Play. S RUSHIN Per Gam	NND :	27-34 	MIJ 35° 84 250° 17 8/19° 2/10 6324 395.3 101° 6.3 1545 96.6 349 4779	A. I I I I I I I I I I I I I I I I I I I	74, 86/2 10 60 377 10 24 155 15 22	516 DPP. 337 144 177 16 209 //18 058 5.7 493 55.8 55.8 55.7 22.3 22.8
ST DOWI ing	e/Att de/A ie iG ie	tt 9	35° 82' 250' 17' 8/19' 2/10' 632' 395.3' 101' 6.3' 96.6' 349' 4779'	1 1 1 7 7 1 1 1 1 3 3 3 3 7 7	86/2 10 60 37 10 24 15 15	337 144 177 16 209 /18 050 '8.1 058 5.7 493 55.8 55.8 22.3
ST DOWI ing	e/Att de/A ie iG ie	tt 9	35° 82' 250' 17' 8/19' 2/10' 632' 395.3' 101' 6.3' 96.6' 349' 4779'	1 1 1 7 7 1 1 1 1 3 3 3 3 7 7	86/2 10 60 37 10 24 15 15	337 144 177 16 209 /18 050 '8.1 058 5.7 493 55.8 55.8 22.3
ing	e/Att de/A ie iG ie	tt 9	84 250 17 8/191 2/10 6324 395.3 1011 6.3 1545 96.6 349	11 77 11 11 13 13 13 13 15 15 17	86/2 10 60 37 10 24 15 15 22	144 177 16 209 /18 050 '8.1 058 5.7 493 55.8 55.8 22.3
ngnglty	e/Att de/A ie IG G	tt9	250 17 2/10 632 395.3 1011 6.3 1545 96.6 4779	) 77 11 13 13 13 13 13 14 14 17 17 17 17 17 17 17 17 17 17 17 17 17	86/2 10 60 377 10 24 15 15 13	177 16 209 /18 050 '8.1 058 5.7 493 55.8 55.8 22.3
Ity	e/Att de/A ie IG G	tt 9	178/191 2/10 6324 395.3 1011 6.3 1545 96.6 349	7	86/3 10 60 37 10 24 15 15 31 22	16 209 /18 050 '8.1 058 5.7 493 55.8 540 557 22.3 268
Down: Ma T YARDS: Per Gam ays Per Play: S RUSHIN Per Gam	IG G	tt	2/10 6324 395.3 1011 6.3 1545 96.6 349 4779	) 1 3 1 8 5 9	10 60 37 10 24 15  3!	209 /18 050 '8.1 058 5.7 493 55.8 55.8 22.3
Down: Ma T YARDS: Per Gam ays Per Play: S RUSHIN Per Gam	IG G	tt	2/10 6324 395.3 1011 6.3 1545 96.6 349 4779	) 1 3 1 8 5 9	10 60 37 10 24 15  3!	/18 050 '8.1 058 5.7 493 55.8 540 557 22.3 268
T YARDS: Per Gam ays Per Play: S RUSHIN Per Gam	IG G		6324 395.3 1011 6.3 1545 96.6 349	1 3 5 5 5 5 9 9	60 37 10 24 15 15 3!	050 '8.1 058 5.7 493 55.8 540 557 22.3 268
Per Gam ays Per Play. S RUSHIN Per Gam	IG G		395.3 1011 6.3 1545 96.6 349 4779	3 3 5 5 5 7 9 9	37 10 24 15 15 13 22	78.1 058 5.7 493 65.8 540 557 22.3 268
ys Per Play S RUSHIN Per Gam	IG e G		1011 6.3 1545 96.6 349 4779	3	10 24 15 15 31 22	058 5.7 493 55.8 540 557 22.3 268
Per Play S RUSHIN Per Gam	IG e G e		6.3 1545 96.6 349 4779	3	24 15 ! 3! 22	5.7 493 5.8 540 557 22.3 268
Per Play S RUSHIN Per Gam	IG e G e		1545 96.6 349 4779	5	15 3! 22	493 55.8 540 557 22.3 268
S RUSHÍN Per Gam	IG Ie G Ie st		1545 96.6 349 4779	5	15 3! 22	493 55.8 540 557 22.3 268
Per Gam	G G e st		96.6 349 4779	9	15 3! 22	55.8 540 557 22.3 268
shes	G ie		349 4779	7	3! 22	540 557 22.3 268
0.04.00	ie st		4779	7	3! 22	557 22.3 268
DVCCIVI	ie st				22	2.3 268
5 PASSIN	st		298.7			268
Per Gam					33/	
Yards Lo:						
ards			4898			
s/Comple						
tion Perce	entag	e	60.8		5	9.8
ercepted.			23	3		13
ERÄGE		5	6/44	2 6	64/4	1.4
S/YARDS .		7	2/609	7	82/	596
BALL LOS	T		37/14	1		/14
WNS			56		02	47
			,			23
ing						
ng			46			22
ns			1			2
	1	2	3	_	OTTO	
5 4				00		430
ITS 10	1 12	27 5	58 1	13	6 4	405
NO		OS.	AVC		_	TD
186		330	4.5		54t	9
			4.2		35	0
75	7 2	203	7.5		20	0
75	5 1	162	4.5		16	0
75		33				0
75 27						0
75 27 36	1					0
75 27 36						
75 27 36 2	3					0
75 27 36 2	3					0
75 27 36 2 3 3	1	-3				0
75 27 36 2 3 1	]   	-3 -8	-4.0		-10	0
75 27 36 2 3 1	]   	-3 -8				9
	27 36	27 2 36 1 2 4 3	27 203 36 162 2 33 4 18 3 6 1 0	27 203 7.5 36 162 4.5 2 33 16.5 4 18 4.5 3 6 2.0 1 0 0.0 12 -3 -0.3	27 203 7.5 36 162 4.5 23 31 16.5 4 18 4.5 3 6 2.0 1 0 0.0 12 -3 -0.3 2 -8 -4.0	

RECEIVING	NO.	YDS.	AVG.	LG	TD
	67	1313	19.6	85t	11
Duper Hampton	61	446	7.3	19	3
Clayton	60	1150	19.2	68t	10
Hardy	54	430	8.0	18t	5
Nathan	48	457	9.5	23t	2
N. Moore	38	431	11.3	38t	7
Davenport	20	177	8.9	27	1
Johnson	19	170	8.9	20	4
Pruitt	15	235	15.7	27	2
Jensen	5 4	50 33	10.0	20t 13	1
Bennett	1	33 6	8.3 6.0	6	0
DOLPHINS	392		12.5	85t	_
OPPONENTS	392 290	4898 3825	13.2	65t	46 22
OFFONENTS	270	3023	13.2	ost	22
INTERCEPTIONS	NO.	YDS.	AVG.	LG	TD
Rose	2	63	31.5	36	0
McNeal	2	46	23.0	29	0
G. Blackwood	2	10	5.0	7	0
Judson	2	0	0.0	0	0
L. Blackwood	1	14	14.0	14	0
Offerdahl	1	14	14.0	14	0
B. Brown Charles	1	3	3.0 2.0	3	0
Kozlowski	1	0	0.0	0	0
DOLPHINS	13	152	11.7	36	0
OPPONENTS	23	221	9.6	70t	1
					_
PUNTING	NO.	YDS.	AVG.	LG	BK
Roby	56	2476	44.2	73	0
DOLPHINS	56	2476	44.2	73	0
OPPONENTS	64	2648	41.4	64	0
PUNT RET.	NO.	YDS.	AVG.		TD
Ellis	24	149	<b>AVG</b> . 6.2	17	0
Ellis Pruitt	24 11	149 150	<b>AVG</b> . 6.2 13.6	17 71t	0
Ellis Pruitt G. Blackwood	24 11 1	149 150 0	6.2 13.6 0.0	17 71t 0	0 1 0
Ellis Pruitt G. Blackwood L. Blackwood	24 11 1	149 150 0 0	6.2 13.6 0.0 0.0	17 71t 0 0	0 1 0 0
Ellis Pruitt G. Blackwood L. Blackwood Clayton	24 11 1	149 150 0	6.2 13.6 0.0 0.0 0.0	17 71t 0	0 1 0
Pruitt	24 11 1 1	149 150 0 0	6.2 13.6 0.0 0.0	17 71t 0 0 0	0 1 0 0
Pruitt	24 11 1 1 1	149 150 0 0 0 0 0 -2	6.2 13.6 0.0 0.0 0.0 0.0 -2.0	17 71t 0 0 0	0 1 0 0 0
Ellis	24 11 1 1 1 1	149 150 0 0 0	6.2 13.6 0.0 0.0 0.0 0.0	17 71t 0 0 0 0 -2	0 1 0 0 0 0
Ellis	24 11 1 1 1 1 1 40 23	149 150 0 0 0 0 -2 297 200	AVG. 6.2 13.6 0.0 0.0 0.0 0.0 7.4 8.7	17 71t 0 0 0 0 -2 <b>71t</b> 34	0 1 0 0 0 0 0
Ellis	24 11 1 1 1 1 1 40 23	149 150 0 0 0 0 -2 <b>297</b> <b>200</b> YDS.	AVG. 6.2 13.6 0.0 0.0 0.0 0.0 7.4 8.7	17 71t 0 0 0 0 -2 71t 34	0 1 0 0 0 0 0 0
Ellis	24 11 1 1 1 1 1 40 23 NO.	149 150 0 0 0 -2 297 200 YDS.	AVG. 6.2 13.6 0.0 0.0 0.0 0.0 7.4 8.7  AVG. 21.6	17 71t 0 0 0 0 -2 <b>71t</b> <b>34</b> <b>LG</b>	0 1 0 0 0 0 0 0 0 0 TD
Ellis	24 11 1 1 1 1 1 40 23 NO.	149 150 0 0 0 -2 297 200 YDS. 541 285	AVG. 6.2 13.6 0.0 0.0 0.0 0.0 7.4 8.7  AVG. 21.6 17.8	17 71t 0 0 0 0 -2 <b>71t</b> <b>34</b> <b>LG</b>	0 1 0 0 0 0 0 0 0 <b>TD</b>
Ellis Pruitt G. Blackwood L. Blackwood L. Blackwood Thompson N. Moore DOLPHINS OPPONENTS  KICKOFF RET. Ellis Davenport Hampton	24 11 1 1 1 1 40 23 NO. 25 16 9	149 150 0 0 0 -2 297 200 YDS. 541 285 182	AVG. 6.2 13.6 0.0 0.0 0.0 0.0 -2.0 7.4 8.7  AVG. 21.6 17.8 20.2	17 71t 0 0 0 0 -2 <b>71t 34</b> <b>LG</b> 41 37 25	0 1 0 0 0 0 0 0 0 0 0 0 0 0
Ellis Pruitt G. Blackwood L. Blackwood L. Blackwood . Clayton	24 11 1 1 1 1 40 23 NO. 25 16 9	149 150 0 0 0 -2 297 200 YDS. 541 285 182 133	AVG. 6.2 13.6 0.0 0.0 0.0 -2.0 7.4 8.7  AVG. 21.6 17.8 20.2 14.8	17 71t 0 0 0 0 -2 <b>71t</b> <b>34</b> <b>LG</b> 41 37 25 22	0 1 0 0 0 0 0 0 0 0 0 0 0 0 0 0 0 0
Ellis Pruitt G. Blackwood L. Blackwood L. Blackwood L. Blackwood N. Blackwood N. Moore DOLPHINS OPPONENTS KICKOFF RET. Ellis Davenport Hampton Carter Hardy	24 11 1 1 1 1 40 23 NO. 25 16 9 9	149 150 0 0 0 0 -2 297 200 YDS. 541 285 182 133 39	AVG. 6.2 13.6 0.0 0.0 0.0 0.0 -2.0 7.4 8.7  AVG. 21.6 17.8 20.2 14.8 13.0	17 71t 0 0 0 0 -2 <b>71t</b> <b>34</b> <b>LG</b> 41 37 25 22 16	0 1 0 0 0 0 0 0 0 0 0 0 0 0 0 0 0 0 0 0
Ellis Pruitt G. Blackwood L. Blackwood L. Blackwood . Clayton	24 11 1 1 1 1 40 23 NO. 25 16 9	149 150 0 0 0 -2 297 200 YDS. 541 285 182 133	AVG. 6.2 13.6 0.0 0.0 0.0 -2.0 7.4 8.7  AVG. 21.6 17.8 20.2 14.8	17 71t 0 0 0 0 -2 <b>71t</b> <b>34</b> <b>LG</b> 41 37 25 22	0 1 0 0 0 0 0 0 0 0 0 0 0 0 0 0 0 0
Ellis Pruitt	24 11 1 1 1 1 40 23 NO. 25 16 9 9 3 1	149 150 0 0 0 0 -2 297 200 YDS. 541 285 182 133 39 5	AVG. 6.2 13.6 0.0 0.0 0.0 0.0 7.4 8.7  AVG. 21.6 17.8 20.2 14.8 13.0 5.0	17 71t 0 0 0 0 -2 <b>71t</b> <b>34</b> <b>LG</b> 41 37 25 22 16 5	0 1 0 0 0 0 0 0 0 0 0 0 0 0 0 0 0 0 0 0
Ellis Pruitt G. Blackwood Blackwood Blackwood Clayton Thompson N. Moore DOLPHINS OPPONENTS  KICKOFF RET. Ellis Davenport Hampton Carter Lee Lee Lee Lee	24 11 1 1 1 1 40 23 NO. 25 16 9 9 3 1 1	149 150 0 0 0 0 -2 297 200 YDS. 541 285 182 133 39 5 0	AVG. 6.2 13.6 0.0 0.0 0.0 0.0 7.4 8.7  AVG. 21.6 17.8 20.2 14.8 13.0 5.0 0.0	17 71t 0 0 0 0 -2 71t 34 LG 41 37 25 22 16 5 0	0 1 0 0 0 0 0 0 0 0 0 0 0 0 0 0 0 0 0 0
Ellis Pruitt G. Blackwood L. Blackwood L. Blackwood L. Blackwood N. Blackwood L. Blackwood L. Blackwood L. Blackwood L. Blackwood N. Moore N. Moore OPPONENTS KICKOFF RET. Ellis Davenport Hampton Carter Hardy L. Lee Johnson Toth	24 11 1 1 1 1 40 23 NO. 25 16 9 9 3 1 1 1	149 150 0 0 0 0 -2 297 200 YDS. 541 285 182 133 39 5 0	AVG. 6.2 13.6 0.0 0.0 0.0 0.0 7.4 8.7  AVG. 21.6 17.8 20.2 14.8 13.0 0.0 0.0 0.0	17 71t 0 0 0 0 -2 71t 34 LG 41 37 25 22 16 5 0	0 1 0 0 0 0 0 0 0 0 0 0 0 0 0 0 0 0 0 0
Ellis Pruitt G. Blackwood L. Blackwood L. Blackwood L. Blackwood N. Blackwood L. Blackwood L. Blackwood L. Blackwood L. Blackwood L. Blackwood N. Moore DOLPHINS OPPONENTS  KICKOFF RET. Ellis Davenport Hampton Carter Hampton L. Lee Johnson Toth DOLPHINS OPPONENTS	24 11 1 1 1 1 1 40 23 NO. 25 16 9 9 9 3 3 1 1 1 1 1 1 6 5 5 5 5 5 5 7	149 150 0 0 0 -2 297 200 YDS. 541 285 182 2133 39 5 0 0 0	AVG. 6.2 13.6 0.0 0.0 0.0 0.0 7.4 8.7  AVG. 21.6 17.8 20.2 14.8 5.0 0.0 0.0 18.2 18.8	17 71t 0 0 0 0 -2 71t 34  LG 41 37 25 22 16 5 0 0	0 1 0 0 0 0 0 0 0 0 0 0 0 0 0 0 0 0 0 0
Ellis Pruitt G. Blackwood L. Blackwood L. Blackwood L. Blackwood N. Blackwood L. Blackwood L. Blackwood L. Blackwood L. Blackwood L. Blackwood N. Moore N. M	24 11 1 1 1 1 1 40 23 NO. 25 16 9 9 3 3 1 1 1 1 1 5 5 5 8 8 8 8 8 8 8 8 8 8 8 8	149 150 0 0 0 0 2 297 200 285 182 133 39 5 0 0 0 1185 997	AVG. 6.2 13.6 0.0 0.0 0.0 0.0 7.4 8.7 AVG. 21.6 17.8 20.2 14.8 13.0 0.0 0.0 0.0 0.0 18.2 18.8	17 71t 0 0 0 -2 71t 34 LG 41 37 25 22 16 5 0 0 41 40	1 0 0 0 0 0 0 0 0 0 0 0 0 0 0 0 0 0 0 0
Ellis Pruitt	24 11 1 1 1 1 1 1 1 1 1 1 1 1 1 1 1 1 1	149 150 0 0 0 0 2 297 200 285 182 133 39 5 0 0 1185 997	AVG. 6.2 13.6 0.0 0.0 0.0 0.0 7.4 8.7 AVG. 21.6 20.2 14.8 13.0 0.0 0.0 0.0 18.2 18.8 AT F 555 14/2	17 71t 0 0 0 0 -2 71t 34 LG 41 37 25 22 16 5 0 0 0 41 40 CG S 22 0	0 1 0 0 0 0 0 0 1 0 0 0 0 0 0 0 0 0 0 0
Ellis Pruitt G. Blackwood L. Blackwood L. Blackwood L. Blackwood L. Blackwood N. Blackwood L. Blackwood L. Blackwood L. Blackwood L. Blackwood N. Blackwood N. Moore OPPONENTS KICKOFF RET. Ellis Davenport Hampton Carter Hardy L. Lee Johnson Toth DOLPHINS OPPONENTS SCORING Reveiz Hampton	24 11 1 1 1 1 40 23 NO. 25 16 9 9 9 3 3 1 1 1 1 1 1 6 5 5 8 8 8 8 8 8 8 8 8 8 8 8 8 8 8 8 8	149 150 0 0 0 0 22 297 200 YDS. 541 285 182 133 39 5 0 0 0 1185 997	AVG. 6.2 13.6 0.0 0.0 0.0 0.0 0.0 7.4 8.7  AVG. 21.6 17.8 20.2 14.8 5.0 0.0 0.0 18.2 18.8  AXI F 0 0	17 71t 0 0 0 0 -2 71t 34 LG 41 37 25 22 16 5 0 0 0 41 40 G S 22 0 0 0 0	0 1 0 0 0 0 0 0 1 0 0 0 0 0 0 0 0 0 0 0
Ellis Pruitt G. Blackwood L. Blackwood L. Blackwood L. Blackwood N. Blackwood L. Blackwood L. Blackwood L. Blackwood L. Blackwood L. Blackwood N. Moore DOLPHINS OPPONENTS  KICKOFF RET. Ellis Davenport Hampton Carter Hampton L. Lee Johnson Totth DOLPHINS OPPONENTS  SCORING Reveiz Hampton Dupper	24 11 1 1 1 1 1 1 1 1 1 1 1 1 1 1 1 1 1	149 150 0 0 0 0 2 297 200 285 182 133 39 5 0 0 1185 997	AVG. 6.2 13.6 0.0 0.0 0.0 0.0 7.4 8.7 AVG. 21.6 20.2 14.8 13.0 0.0 0.0 0.0 18.2 18.8 AT F 555 14/2	17 71t 0 0 0 0 -2 71t 34 LG 41 37 25 22 16 5 0 0 0 41 40 CG S 22 0	0 1 0 0 0 0 0 0 1 0 0 0 0 0 0 0 0 0 0 0
Ellis Pruitt G. Blackwood L. Blackwood N. Moore DOLPHINS DOPPONENTS  KICKOFF RET. Ellis Davenport Hampton Carter Hardy L. Lee Johnson Toth DOLPHINS OPPONENTS  SCORING Reveiz Hampton Duper Clayton Clayton Clayton Colayton  24 11 1 1 1 1 1 1 1 1 23 NO. 25 16 9 9 9 3 3 1 1 1 1 1 1 6 5 5 8 8 8 8 8 8 8 8 8 8 8 8 8 8 8 8 8	149 150 0 0 0 22 297 200 541 285 182 133 39 5 0 0 0 1185 997	AVG. 6.2 13.6 0.0 0.0 0.0 0.0 7.4 8.7  AVG. 21.6 17.8 13.0 0.0 0.0 18.2 18.8  AT F 55 14/2 0 0	17 71t 0 0 0 0 0 -2 71t 34 LG 41 37 25 0 0 0 0 0 0 0 0 0 0 0 0 0 0	0 1 0 0 0 0 0 0 0 0 0 0 0 0 0 0 0 0 0 0	
Ellis Pruitt G. Blackwood L. Blackwood L. Blackwood L. Blackwood L. Blackwood N. Moore DOLPHINS OPPONENTS  KICKOFF RET. Ellis Davenport Hampton Carter Hardy L. Lee Johnson	24 11 1 1 1 1 1 1 1 1 23 NO. 25 16 9 9 9 9 3 3 1 1 1 1 1 1 6 5 5 3 8 8 8 9 9 9 1 1 1 1 1 1 1 1 1 1 1 1 1 1	149 150 0 0 0 0 2 297 200 541 285 182 133 399 5 0 0 0 1185 997 Rt F	AVG. 6.22 13.6 0.0 0.0 0.0 0.0 7.4 8.7 AVG. 17.8 20.2 14.8 13.0 0.0 0.0 18.2 18.8	17 71t 0 0 0 0 0 -2 71t 34 LG 41 37 25 22 16 5 0 0 0 41 40 G S 22 0 0 0 0 0 0 0 0 0 0 0 0 0 0 0 0 0	1 0 0 0 0 0 0 0 0 0 0 0 0 0 0 0 0 0 0 0
Ellis Pruitt G. Blackwood L. Blackwood N. Moore N. Moore DOLPHINS DOPONENTS  KICKOFF RET. Ellis Davenport Hampton Carter Hardy L. Lee Johnson Toth DOLPHINS OPPONENTS  SCORING Reveiz Hampton Duper Clayton N. Moore Hardy Johnson N. Moore Hardy Johnson	24 11 1 1 1 1 1 40 23 NO. 25 16 9 9 9 3 3 1 1 1 1 1 0 0 0 0 0 1 0 1 0 0 1 0	149 150 0 0 0 0 2 297 200 YDS. 541 285 182 0 0 0 1185 997 Rt F 0 52/ 0 0 0 0 0 0 72 2 97 200 0 0 0 0 0 0 0 0 0 0 0 0 0 0 0 0 0	AVG. 6.2 13.6 0.0 0.0 0.0 0.0 7.4 8.7 AVG. 21.6 21.6 0.0 0.0 0.0 18.2 18.8 AT F 555 14/2 0 0 0 0 0 0 0	17 71t 0 0 0 0 -2 71t 34  LG 41 37 25 22 16 5 0 0 41 40  G S 22 0 0 0 0 0 0 0 0 0 0 0 0 0 0 0 0 0 0	0 1 0 0 0 0 0 0 0 0 0 0 0 0 0 0 0 0 0 0
Ellis Pruitt G. Blackwood L. Blackwood L. Blackwood L. Blackwood L. Blackwood N. Moore DOLPHINS OPPONENTS  KICKOFF RET. Ellis Davenport Hampton Carter Hardy L. Lee Johnson	24 11 1 1 1 1 1 1 1 1 23 NO. 25 16 9 9 9 9 3 3 1 1 1 1 1 1 6 5 5 3 8 8 8 9 9 9 1 1 1 1 1 1 1 1 1 1 1 1 1 1	149 150 0 0 0 0 2 297 200 541 285 182 133 399 5 0 0 0 1185 997 Rt F	AVG. 6.22 13.6 0.0 0.0 0.0 0.0 7.4 8.7 AVG. 17.8 20.2 14.8 13.0 0.0 0.0 18.2 18.8	17 71t 0 0 0 0 0 -2 71t 34 LG 41 37 25 22 16 5 0 0 0 41 40 G S 22 0 0 0 0 0 0 0 0 0 0 0 0 0 0 0 0 0	1 0 0 0 0 0 0 0 0 0 0 0 0 0 0 0 0 0 0 0

_		,				
Nathan Davenpor Jensen  DOLPHIN OPPONE	rt 0 0 <b>IS 9</b>	1 1 46		0 0 0 755 14	0 0 /22	0 12 0 6 0 6 <b>0 430</b> <b>0 405</b>
Reveiz  DOLPHII  OPPONE	DALS 		<b>20-2</b> 9 5/5 <b>5/5</b>	4/6 4/6 2/14		1/2 1/2
M. Browr 4.0, J. F 2.0, Rob Baumhov Sochia 1.	oster 3.0 inson 2. ver 1.0, 0.	0, Bru 0, Tu M. N	I.O, H udzins urner Ioore	ski 2.0 2.0, 1.0,	, Off Ship Smit	, Little erdah p 1.0 h 1.0
———		STAR		IN IS I	7.0	
WR – Mai LT – Jon Delle LG – Roy C – Dwig RG – Ron Del RT – Greç TE – Bruc WR – Mai QB – Dar RB – Lore FB – Woc 2nd TE –	Giesler (7 enbach (4 Foster (1 ht Stephenie Lee (1 llenbach g Koch (1 ee Hardy rk Clayto n Marino ody Benn Dan Joh	7), Cle 1) 6) enson 9), La (2) 6) (16) n (14) (16) ipton ett (1	(16) rry Le , Nat (16) 4), Ro (1)	e (5), . Moore	Jeff e (1)	
LCB – Par (4) RCB – Wi SS – Gler (4),	J. Turner Baumho Brudz ckie Ship Dhn Offer Mark Brov David Fry ul Lankfo , Don Mo Iliam Jud In Blackw Bud Bro Brown (1	(15), ower ( rinski p (14) rdahl vn (11 re (2) rd (11 Neal lson ( vood	Doug 12), N (16) , *Lar (15), N ), Rey (1) 16) (10), L	flike C ry Koli Andy H gh Gre yna Th yle Bli J Lanki	harle ic (2) Hend een (3 omps ackwi	el (1) 3), son

PASSING	ATT.	COMP.	YDS.	PCT.	TD	INT.	LG	SCK/LST	RATING
Marino	623	378	4746	60.7	44	23	85t	17/119	92.5
Strock	20	14	152	70.0	2	0	21	0/0	125.4
Jensen	2	0	0	0.0	0	0	0	0/0	39.6
DOLPHINS OPPONENTS	645 485	392 290	4898 3825	60.8 59.8	46 22	23 13	85t 65t	17/119 33/268	93.3 88.7

### 1987 FINAL STATISTICS (8-7)

27 249 10.4 9.2

29

Hardy .

Davenport ......

Pruitt.....

DATE OPPONENT

9/13 at New England

SCORE

21-28

W/L ATT.

54,642

	-1:-	22.11	0 W	57,524	Pruitt				3/	3	Davenport
9/20 at Indianap 10/4 at Seattle	IOIIS	23-10		19,448	Jensen	26	221	8.5	20	1	Hardy
10/4 at seattle 10/11 KANSAS C	ITV	42-0		25,867	Hampton	23	223	9.7	24	0	Da. Johnso
					Tagliaferri	12	117	9.8	27	0	Mackey
10/18 at N.Y. Jets 10/25 BUFFALO	5	31-3		18,249	Nathan	10	77	7.7	14	0	Banks
		31-3		61,295	Douglas	9	92	10.2	17	1	Douglas
11/1 PITTSBURG		35-2		52,578	Sampleton	8	64	8.0	19	0	Hampton .
11/8 at Cincinna	iti	20-1		53,840	Chavis	7	108	15.4	27	0	Hobley
11/15 INDIANAPO	OLIS	21-4		65,433	Lewis		53	8.8	22	1	Hooper
11/22 at Dallas		20-1	4 W	56,519	Konecny		26	4.3	10	0	Isom
11/29 at Buffalo		0-2	7 L	68,055		5	70	14.0	20	Ö	Jensen
12/7 N.Y. JETS		37-2	8 W	62,592	Reilly		35	8.8		2	
12/13 at Philadelp	ahia	28-1		63,841	Da. Johnson				22		Lewis
					W. Bennett		18	4.5	6	0	Marino
12/20 WASHING		23-2		65,715	Caterbone	2	46	23.0	30	0	W. Smith
12/28 NEW ENGI	LAND	10-2	4 L	61,192	W. Smith	2	13	6.5	8	1	Tagliaferri .
					R. Scott	2	7	3.5	5	0	Tiffin
EAM STATISTICS			MIA.	OPP.	Isom	1	11	11.0	11	ō	
OTAL FIRST DOW	/NIC		331	314	Banks	1	10	10.0	10t		DOLPHINS
			109	115	T. Brown	1	6	6.0	6	Ó	OPPONEN
By Rushing							5				FIELD CO.
By Passing			197	176	Farmer	1		5.0	5	0	FIELD GOA
By Penalty			25	23	DOLPHINS	338	3977	11.8	59t	29	Reveiz
Third Down: Ma	de/Att		96/202	94/208	OPPONENTS	295	3430	11.6	55	21	Beecher
Fourth Down: M	lade/At	tt	9/18	5/13							
OTAL NET YARDS			5538	5445	INITEDCEDITIONS	NO	VDC	A\/C	-10	TD	Tiffin
Average Per Ga			369.2	363.0	INTERCEPTIONS	NO.	YDS.	AVG.	LG	TD	DOLPHINS
Total Dlaw	c		1005	1013	Lankford	3	44	14.7	44	0	OPPONEN
Total Plays					Blackwood	3	17	5.7	17	Ō	J. 1 OIVE
Average Per Pla			5.5	5.4	Randle	2	16	8.0	11	Ö	1
IET YARDS RUSHI	NG		1662	2198	Hooper	2	11	5.5	11	0	1 =
Average Per Ga	me		110.8	146.5							Turner 4.0, 9
Total Rushes			408	498	Judson	2	11	5.5	10	0	1.5, Offerda
NET YARDS PASSII			3876	3247	Hobley	2	7	3.5	7	0	1.0, Graf 1.0
Average Per Ga			258.4	216.5	Sowell	1	29	29.0	29	0	DOLPHINS
Tackled/Yards L				21/183	B. Brown	1	0	0.0	0	0	DOLPHINS
			3977		DOLPHINS	16	135	8.4	44	0	
Gross Yards				3430	DOLFHINS						
Attempts/Comp	letions		584/338	494/295	OPPONENTS	20	298	14.9	68	2	
Completion Pen				59.7							WR - Mark
Had Intercepted			20	16	PUNTING	NO.	YDS.	AVG.	LG	BK	
UNTS/AVERAGE			63/38.5	71/38.8	Roby	32	1371	42.8	77	0	Pruitt
ENALTIES/YARDS			76/634	103/850		7	274	39.1	51	1	LT – Jon Gie
UMBLES/BALL LC	)ST		37/17	32/16	Hayes	,					LG – Roy F
OUCHDOWNS			47	42	Gore	14	502	35.9	60	0	C – Dwight
			16	18	Strock	9	277	30.8	44	0	Ours (3
By Rushing					DOLPHINS	63	2424	38.5	77	1	RG - Tom
By Passing			29	21	OPPONENTS	71	2753	38.8	73	Ó	RT – Ronnie
By Returns			2	3	OI I OINEINI 3	/ 1	2/33	50.0	/3	U	Greg I
					DUNT DET	NO	VDC	A\/C		TD	TE – Bruce
core By Quarters	1	2	3 4	OT Total	PUNT RET.	NO.	YDS.	AVG.	LG	TD	WR – Mark
					Schwedes	24	203	8.5	31	0	
OLPHINS			89 83	0 362	Caterbone	9	78	8.7	21	Ö	Chav
OPPONENTS			61 97	9 335		,	8	0.7			QB – Dan I
	. 63	105	01 //	7 333		2		4.0			RB – Lorenz
	. 63	105	01 //	7 333	B. Brown	2		4.0	8	0	
RUSHING					Blackwood	1	1	1.0	1	0	Scott
	NO.	YDS.	AVG.	LG TD							
tradford	<b>NO</b> .	<b>YDS</b> . 619	AVG. 4.3	<b>LG TD</b> 51 6	Blackwood Hooper	1 1	1	1.0 0.0	1 0	0	FB – Wood
tradford lampton	NO. 145 75	YDS. 619 289	4.3 3.9	LG TD 51 6 34 1	Blackwood Hooper DOLPHINS	1 1 37	1 0 <b>209</b>	1.0 0.0 <b>7.8</b>	1 0 <b>31</b>	0	FB – Wood Claren
tradford lampton	<b>NO</b> .	<b>YDS</b> . 619	AVG. 4.3	<b>LG TD</b> 51 6	Blackwood Hooper	1 1	1	1.0 0.0	1 0	0	FB – Wood
tradford lampton	NO. 145 75	YDS. 619 289	4.3 3.9	LG TD 51 6 34 1	Blackwood Hooper  DOLPHINS  OPPONENTS	1 1 37 26	209 141	1.0 0.0 7.8 5.4	1 0 31 15	0 0 0	FB – Wood Claren
tradford	NO. 145 75 47	YDS. 619 289 199	4.3 3.9 4.2	LG TD 51 6 34 1 24 3	Blackwood Hooper DOLPHINS	1 1 37	1 0 <b>209</b>	1.0 0.0 <b>7.8</b>	1 0 <b>31</b>	0	FB – Wood Claren 2nd TE – D
tradford	NO. 145 75 47 32 25	YDS. 619 289 199 114 102	4.3 3.9 4.2 3.6 4.1	LG TD 51 6 34 1 24 3 27 1 18 0	Blackwood Hooper  DOLPHINS  OPPONENTS  KICKOFF RET.	1 1 37 26 NO.	1 0 209 141 YDS.	1.0 0.0 7.8 5.4 AVG.	1 0 31 15 LG	0 0 0 0 TD	FB – Wood Claren 2nd TE – D LDE – T.J.
tradford	NO. 145 75 47 32 25 17	YDS. 619 289 199 114 102 98	4.3 3.9 4.2 3.6 4.1 5.8	51 6 34 1 24 3 27 1 18 0 17 2	Blackwood Hooper  DOLPHINS OPPONENTS  KICKOFF RET. Hampton	1 37 26 NO.	1 0 209 141 YDS.	1.0 0.0 7.8 5.4 AVG.	1 0 31 15 LG	0 0 0 0 TD	FB – Wood Claren 2nd TE – D LDE – T.J. NT – Brian
tradford	NO. 145 75 47 32 25 17 10	YDS. 619 289 199 114 102 98 55	4.3 3.9 4.2 3.6 4.1 5.8 5.5	51 6 34 1 24 3 27 1 18 0 17 2 13 0	Blackwood Hooper  DOLPHINS OPPONENTS  KICKOFF RET. Hampton Stradford	1 37 26 NO.	1 0 209 141 YDS. 304 258	1.0 0.0 7.8 5.4 AVG. 19.0 18.4	1 0 31 15 LG 32 32	0 0 0 0 TD	FB – Wood Claren 2nd TE – D LDE – T.J. NT – Brian RDE – *Joh
tradford	NO. 145 75 47 32 25 17 10 6	YDS. 619 289 199 114 102 98 55 46	AVG. 4.3 3.9 4.2 3.6 4.1 5.8 5.5 7.7	LG TD  51 6 34 1 24 3 27 1 18 0 17 2 13 0 19 0	Blackwood Hooper  DOLPHINS OPPONENTS  KICKOFF RET. Hampton Stradford Schwedes	1 37 26 NO. 16 14 9	1 0 209 141 YDS. 304 258 177	1.0 0.0 7.8 5.4 AVG. 19.0 18.4 19.7	1 0 31 15 LG 32 32 32 34	0 0 0 0 TD	FB – Wood Claren 2nd TE – D LDE – T.J. NT – Brian
tradford	NO. 145 75 47 32 25 17 10 6 13	YDS. 619 289 199 114 102 98 55 46 45	AVG.  4.3 3.9 4.2 3.6 4.1 5.8 5.5 7.7 3.5	LG TD  51 6 34 1 24 3 27 1 18 0 17 2 13 0 19 0 7 1	Blackwood Hooper DOLPHINS OPPONENTS  KICKOFF RET. Hampton Stradford Schwedes Hardy	1 37 26 NO. 16 14 9 5	1 0 209 141 YDS. 304 258 177 62	1.0 0.0 7.8 5.4 AVG. 19.0 18.4 19.7 12.4	1 0 31 15 LG 32 32 34 18	0 0 0 0 TD 0 0	FB – Wood Claren 2nd TE – D LDE – T.J. NT – Brian RDE – *Joh LOLB – Bol
tradford	NO. 145 75 47 32 25 17 10 6 13 9	YDS. 619 289 199 114 102 98 55 46 45 41	4.3 3.9 4.2 3.6 4.1 5.8 5.5 7.7 3.5 4.6	51 6 34 1 24 3 27 1 18 0 17 2 13 0 19 0 7 1 8 1	Blackwood Hooper DOLPHINS OPPONENTS KICKOFF RET. Hampton Stradford Schwedes Hardy Farmer	1 1 37 26 NO. 16 14 9 5 3	1 0 209 141 YDS. 304 258 177 62 56	1.0 0.0 7.8 5.4 AVG. 19.0 18.4 19.7 12.4 18.7	1 0 31 15 LG 32 32 34 18 23	0 0 0 0 TD 0 0	FB – Wood Claren 2nd TE – D LDE – T.J. NT – Brian RDE – *Joh LOLB – Bob
Stradford	NO. 145 75 47 32 25 17 10 6 13	YDS. 619 289 199 114 102 98 55 46 45	AVG.  4.3 3.9 4.2 3.6 4.1 5.8 5.5 7.7 3.5	LG TD  51 6 34 1 24 3 27 1 18 0 17 2 13 0 19 0 7 1	Blackwood Hooper DOLPHINS OPPONENTS  KICKOFF RET. Hampton Stradford Schwedes Hardy	1 1 37 26 NO. 16 14 9 5 3 2	1 0 209 141 YDS. 304 258 177 62	1.0 0.0 7.8 5.4 AVG. 19.0 18.4 19.7 12.4	1 0 31 15 LG 32 32 34 18	0 0 0 0 TD 0 0 0	FB – Wood Claren 2nd TE – D LDE – T.J. The Brian RDE – *Joh LOLB – Boh LILB – Jack
tradford	NO. 145 75 47 32 25 17 10 6 13 9	YDS. 619 289 199 114 102 98 55 46 45 41	4.3 3.9 4.2 3.6 4.1 5.8 5.5 7.7 3.5 4.6	51 6 34 1 24 3 27 1 18 0 17 2 13 0 19 0 7 1 8 1	Blackwood Hooper DOLPHINS OPPONENTS KICKOFF RET. Hampton Stradford Schwedes Hardy Farmer	1 1 37 26 NO. 16 14 9 5 3	1 0 209 141 YDS. 304 258 177 62 56	1.0 0.0 7.8 5.4 AVG. 19.0 18.4 19.7 12.4 18.7	1 0 31 15 LG 32 32 34 18 23	0 0 0 0 TD 0 0	FB – Wood Claren 2nd TE – D LDE – T.J. NT – Brian RDE – *Joh LOLB – Bol Fov LILB – Jack RILB – Johr
tradford	NO.  145 75 47 32 25 17 10 6 13 9 4 4	98 55 46 45 41 20 18	AVG.  4.3 3.9 4.2 3.6 4.1 5.8 5.5 7.7 3.5 4.6 5.0 4.5	LG TD  51 6 34 1 24 3 27 1 18 0 17 2 13 0 19 0 7 1 8 1 8 0 9 0	Blackwood	1 1 37 26 NO. 16 14 9 5 3 2 2	1 0 209 141 YDS. 304 258 177 62 56 49 13	1.0 0.0 7.8 5.4 AVG. 19.0 18.4 19.7 12.4 18.7 24.5 6.5	1 0 31 15 LG 32 32 34 18 23 26	0 0 0 0 0 0 0 0 0 0	FB – Wood Claren 2nd TE – D LDE – T.J. NT – Brian RDE – *Joh Fot LILB – Jack RILB – Johr
Stradford	NO.  145 75 47 32 25 17 10 6 13 9 4 4 3	YDS. 619 289 199 114 102 98 55 46 45 41 20 18 10	AVG.  4.3 3.9 4.2 3.6 4.1 5.8 5.5 7.7 3.5 4.6 5.0 4.5 3.3	LG TD 51 6 34 1 24 3 27 1 18 0 17 2 13 0 19 0 7 1 8 1 8 0 9 0 9 0	Blackwood Hooper DOLPHINS OPPONENTS  KICKOFF RET. Hampton Stradford Schwedes Hardy Farmer Roth Da Johnson R. Scott	1 1 37 26 NO. 16 14 9 5 3 2 2 1	1 0 209 141 YDS. 304 258 177 62 56 49 13 22	1.0 0.0 7.8 5.4 19.0 18.4 19.7 12.4 18.7 24.5 6.5 22.0	1 0 31 15 32 32 34 18 23 26 10 22	0 0 0 0 0 0 0 0 0 0	FB – Wood Claren 2nd TE – D LDE – T.J. : NT – Brian RDE – *Joh LOLB – Bot LILB – Jack RILB – Johr ROLB – Ma
Stradford	NO.  145 75 47 32 25 17 10 6 13 9 4 4 3 2	YDS. 619 289 199 114 102 98 55 46 45 41 20 18 10 8	AVG.  4.3 3.9 4.2 3.6 4.1 5.8 5.5 7.7 3.5 4.6 5.0 4.5 3.3 4.0	LG TD  51 6 34 1 24 3 27 1 18 0 17 2 13 0 7 1 8 1 8 0 9 0 9 0 4 0	Blackwood Hooper DOLPHINS OPPONENTS  KICKOFF RET. Hampton Stradford Schwedes Hardy Farmer Roth Da Johnson R. Scott Isom	1 1 37 26 NO. 16 14 9 5 3 2 2 1 1	1 0 209 141 YDS. 304 258 177 62 56 49 13 22 11	1.0 0.0 7.8 5.4 19.0 18.4 19.7 12.4 18.7 24.5 6.5 22.0 11.0	1 0 31 15 32 32 34 18 23 26 10 22 11	0 0 0 0 0 0 0 0 0 0 0	FB – Wood Claren 2nd TE – D LDE – T.J. NT – Brian RDE – *Joh LOLB – Bot LILB – Jack RILB – Johr Pid, ROLB – Ma Bru
itradford	NO.  145 75 47 32 25 17 10 6 13 9 4 4 3 2 3	YDS. 619 289 199 114 102 98 555 46 45 41 20 18 10 8 3	AVG. 4.3 3.9 4.2 3.6 4.1 5.8 5.5 7.7 3.5 4.6 5.0 4.5 3.3 4.0 1.0	LG TD 51 6 34 1 24 3 27 1 18 0 17 2 13 0 19 0 7 1 8 1 8 0 9 0 9 0 4 0 3 0	Blackwood Hooper DOLPHINS OPPONENTS  KICKOFF RET. Hampton Stradford Schwedes Hardy Farmer Roth Da. Johnson R. Scott Isom Lewis	1 1 37 26 NO. 16 14 9 5 3 2 2 1	1 0 209 141 YDS. 304 258 177 62 56 49 13 22	1.0 0.0 7.8 5.4 19.0 18.4 19.7 12.4 18.7 24.5 6.5 22.0 11.0 0.0	1 0 31 15 32 32 34 18 23 26 10 22	0 0 0 0 0 0 0 0 0 0 0 0	FB – Wood Claren 2nd TE – D LDE – T.J. NT – Brian RDE – *Joh LOLB – Bot LILB – Jack RILB – Johr Pid, ROLB – Ma Bru
itradford	NO.  145 75 47 32 25 17 10 6 13 9 4 4 3 2 3 1	YDS. 619 289 199 114 102 98 55 46 45 41 20 18 10 8 3	AVG. 4.3 3.9 4.2 3.6 4.1 5.8 5.5 7.7 3.5 4.6 5.0 4.5 3.3 4.0 0.0	LG TD 51 6 1 24 3 27 1 18 0 177 2 13 0 19 0 7 7 1 8 1 8 0 9 0 4 0 3 0 0 0	Blackwood Hooper DOLPHINS OPPONENTS  KICKOFF RET. Hampton Stradford Schwedes Hardy Farmer Roth Da. Johnson R. Scott Isom Lewis	1 1 37 26 NO. 16 14 9 5 3 2 2 1 1	1 0 209 141 YDS. 304 258 177 62 56 49 13 22 11 0	1.0 0.0 7.8 5.4 19.0 18.4 19.7 12.4 18.7 24.5 6.5 22.0 11.0 0.0	1 0 31 15 32 32 34 18 23 26 10 22 11 0	0 0 0 0 0 0 0 0 0 0 0	FB – Wood Claren 2nd TE – D LDE – T.J. NT – Brian RDE – *Joh LOLB – Bob For LILB – Jack RILB – Johr Pid ROLB – Ma LCB – Paul
tradford	NO.  145 75 47 32 25 17 10 6 13 9 4 4 3 2 3	YDS. 619 289 199 114 102 98 555 46 45 41 20 18 10 8 3	AVG. 4.3 3.9 4.2 3.6 4.1 5.8 5.5 7.7 3.5 4.6 5.0 4.5 3.3 4.0 1.0	LG TD 51 6 34 1 24 3 27 1 18 0 17 2 13 0 19 0 7 1 8 1 8 0 9 0 9 0 4 0 3 0	Blackwood Hooper DOLPHINS. OPPONENTS  KICKOFF RET. Hampton Stradford Schwedes Hardy Farmer Roth Da_Johnson Lewis Lewis DOLPHINS	1 1 37 26 NO. 16 14 9 5 3 2 2 1 1 1	1 0 209 141 YDS. 304 258 177 62 56 49 13 22 11 0	1.0 0.0 7.8 5.4 19.0 18.4 19.7 12.4 18.7 24.5 6.5 22.0 11.0 0.0	1 0 31 15 LG 32 32 34 18 23 26 10 22 21 11 0	0 0 0 0 0 0 0 0 0 0 0 0 0 0	FB – Wood Claren 2nd TE – D LDE – T.J. NT – Brian RDE = *Joh Foo LILB – Jack RILB – Johr Pid ROLB – Ma Bru LCB – Paul
tradford ampton Scott avenport Scott avenport Lennett alackey aliackey aliev onecay agliaferri om athan ampton and aliev onecay aliev onecay aliev onecay aliev onecay aliev onecay aliev one	NO.  145 75 47 32 25 17 10 6 13 9 4 4 3 2 3 1 12	YDS. 619 289 199 114 102 98 55 46 45 41 20 18 10 8 3 0 -5	AVG. 4.3 3.9 4.2 3.6 4.1 5.8 5.5 7.7 3.5 4.6 5.0 4.5 3.3 4.0 0.0 -0.4	LG TD  51 6 34 1 24 3 27 1 18 0 177 2 13 0 19 0 7 7 1 8 1 8 0 9 0 4 0 3 0 0 0 5t 1	Blackwood Hooper DOLPHINS OPPONENTS  KICKOFF RET. Hampton Stradford Schwedes Hardy Farmer Roth Da. Johnson R. Scott Isom Lewis	1 1 37 26 NO. 16 14 9 5 3 2 2 1 1	1 0 209 141 YDS. 304 258 177 62 56 49 13 22 11 0	1.0 0.0 7.8 5.4 19.0 18.4 19.7 12.4 18.7 24.5 6.5 22.0 11.0 0.0	1 0 31 15 32 32 34 18 23 26 10 22 11 0	0 0 0 0 0 0 0 0 0 0 0 0	FB – Wood Claren 2nd TE – D LDE – T.J. NT – Brian RDE – * Joh Fo LILB – Jahr Pid, ROLB – Ma Bru LCB – Paul LCB – Paul
radford ampton Scott avenue av	NO.  145 75 47 32 25 17 10 6 13 9 4 4 3 2 3 1 12	YDS. 619 289 199 114 102 98 555 46 45 41 20 18 10 8 3 0 -5	AVG. 4.3 3.9 4.2 3.6 4.1 5.8 5.5 7.7 3.5 4.6 5.0 4.5 3.3 4.0 0.0 -0.4	LG TD  51 6 34 1 24 3 27 1 18 0 17 2 13 0 7 1 8 1 9 0 9 0 9 0 9 0 4 0 3 0 0 0 5 t 1  51 16	Blackwood Hooper DOLPHINS. OPPONENTS  KICKOFF RET. Hampton Stradford Schwedes Hardy Farmer Roth Da. Johnson R. Scott Isom Lewis. DOLPHINS OPPONENTS	1 1 37 26 NO. 16 14 9 5 3 2 2 2 1 1 1 1 5	1 0 209 141 YDS. 304 258 177 62 56 49 13 22 11 0	1.0 0.0 7.8 5.4 AVG. 19.0 18.4 19.7 24.5 6.5 22.0 11.0 0.0	1 0 31 15 LG 32 32 34 18 23 26 10 22 11 0 0 34 47	0 0 0 0 0 0 0 0 0 0 0 0 0 0 0	FB – Wood Claren 2nd TE – D LDE – T.J.* NT – Brian RDE – *Joh LOLB – Bob Fov LILB – Jack RILB – Johr ROLB – Ma Bru LCB – Paul LCB – Paul RCB – Willi RCB – Willi RCB – Willi RCB – Willi RCS – Willi Swai
tradford ampton Scott Scott awarpoor Bennett lackey alley onecny agliaferri om and	NO.  145 75 47 32 25 17 10 6 13 9 4 4 3 2 3 1 12	YDS. 619 289 199 114 102 98 55 46 45 41 20 18 10 8 3 0 -5	AVG. 4.3 3.9 4.2 3.6 4.1 5.8 5.5 7.7 3.5 4.6 5.0 4.5 3.3 4.0 0.0 -0.4	LG TD  51 6 34 1 24 3 27 1 18 0 177 2 13 0 19 0 7 7 1 8 1 8 0 9 0 4 0 3 0 0 0 5t 1	Blackwood Hooper DOLPHINS. OPPONENTS  KICKOFF RET. Hampton Stradford Schwedes Hardy Farmer Roth Da_Johnson Lewis Lewis DOLPHINS	1 1 37 26 NO. 16 14 9 5 3 2 2 1 1 1	1 0 209 141 YDS. 304 258 177 62 56 49 13 22 11 0	1.0 0.0 7.8 5.4 19.0 18.4 19.7 12.4 18.7 24.5 6.5 22.0 11.0 0.0	1 0 31 15 LG 32 32 34 18 23 26 10 22 11 0	0 0 0 0 0 0 0 0 0 0 0 0 0 0	FB – Wood Claren 2nd TE – D LDE – T.J. NT – Brian RDE – "Joh LOLB – Boh LILB – Joh Pid ROLB – Ma Bru LCB – Paul LCB – Paul Swaii SS – Glenn
tradford ampton Scott	NO.  145 75 47 32 25 17 10 6 13 9 4 4 3 2 3 1 12	YDS. 619 289 199 114 102 98 555 46 45 41 20 18 10 8 3 0 -5	AVG. 4.3 3.9 4.2 3.6 4.1 5.8 5.5 7.7 3.5 4.6 5.0 4.5 3.3 4.0 0.0 -0.4	LG TD  51 6 34 1 24 3 27 1 18 0 17 2 13 0 7 1 8 1 9 0 9 0 9 0 9 0 4 0 3 0 0 0 5 t 1  51 16	Blackwood Hooper DOLPHINS OPPONENTS  KICKOFF RET. Hampton Stradford Schoder Schoder Schoder Schoder Band .	1 1 37 26 NO. 16 14 9 5 3 2 2 1 1 1 1 5 67	10 209 141 YDS. 304 258 177 62 56 49 13 22 11 10 952 1222	1.0 0.0 7.8 5.4 AVG. 19.0 18.4 19.7 12.4 18.7 24.5 6.5 22.0 11.0 0.0	1 0 31 15 LG 32 32 32 34 18 23 26 10 22 11 0 0 34 47	0 0 0 0 0 0 0 0 0 0 0 0 0 0 0 0 0 0 0	FB – Wood Claren 2nd TE – D LDE – T.J.* NT – Brian RDE – *Joh LOLB – Bob Fov LILB – Jack RILB – Johr ROLB – Ma Bru LCB – Paul LCB – Paul RCB – Willi RCB – Willi RCB – Willi RCB – Willi RCS – Willi Swai
tradford diampton Scott diampton Scott diampton Scott diampton Scott diampton diampt	NO.  145 75 47 32 25 17 10 6 13 9 4 4 3 2 3 1 12  408 498	YDS. 619 289 199 114 102 98 55 46 45 41 20 18 10 8 3 0 -5	AVG. 4.3 3.9 4.2 3.6 4.1 5.8 5.5 7.7 3.5 4.6 5.0 4.5 3.3 4.0 1.0 0.0 -0.4 4.1 4.4	LG TD  314 1 24 3 27 1 18 0 17 2 13 0 19 0 7 1 8 0 9 0 4 0 3 0 0 0 5t 1  16 31 18	Blackwood Hooper DOLPHINS OPPONENTS  KICKOFF RET. Hampton Stradford Schwedes Hardy Farmer Roth Da. Johnson R. Scott Isom Lewis DOLPHINS OPPONENTS  SCORING Reveiz	1 1 37 26 NO. 16 14 9 5 3 2 2 1 1 1 1 5 <b>6</b> 7	10 209 141 YDS. 304 258 177 62 56 49 13 22 21 11 0 952 1222 a Rt F	1.0 0.0 7.8 5.4 19.0 18.4 19.7 12.4 18.7 24.5 6.5 22.0 0.0 11.0 0.0 17.6 18.2 PAT FC /30 9/1	1 0 31 15 LG 32 32 34 18 23 26 10 0 22 11 0 0 34 47 G S	0 0 0 0 0 0 0 0 0 0 0 0 0 0 0 0 0 0 0	FB – Wood Claren 2nd TE – D  LDE – T.J. NT – Brian RDE – * Joh LOLB – Bot LILB – Jack RILB – Johr Pid ROLB – Bu LCB – Paul LCB – RU RCB – Willi SS – Glenn Deme
tradford	NO.  145 75 47 32 25 17 10 6 13 9 4 4 4 3 2 3 1 12 408 498 NO.	YDS. 619 289 199 114 102 98 555 46 45 41 20 0 5 1662 2198  YDS.	AVG. 4.3 3.9 4.2 3.6 4.1 5.8 5.5 7.7 3.5 4.6 5.0 4.5 3.3 4.0 0.0 -0.4 4.1 4.4 AVG.	51 6 34 1 24 3 27 1 18 0 17 2 13 0 19 0 7 1 8 1 8 0 9 0 9 0 9 0 4 0 3 0 0 0 5 t 1 5 1 16 31 18	Blackwood Hooper DOLPHINS OPPONENTS  KICKOFF RET. Hampton Stradford Schoder Stradford Schoder Stradford Schoder Stradford Stradford Stradford Stradford Stradford Stradford Stradford Stradford Stradford Band Da Johnson R . Scott Scoring DOLPHINS OPPONENTS SCORING Reveiz Duper Duper	1 1 37 26 NO. 16 14 9 5 3 2 2 2 1 1 1 1 5 67	10 209 141 YDS. 304 258 177 62 56 49 13 22 11 0 952 1222	1.0 0.0 7.8 5.4 19.0 18.4 19.7 12.4 18.7 24.5 6.5 22.0 11.0 0.0 17.6 18.2 PAT FC	1 0 31 15 15 32 32 34 18 23 26 10 0 0 0 0 0	0 0 0 0 0 0 0 0 0 0 0 0 0 0 0 0 0 0 0	FB - Wood Claten 2nd TE - D LDE - T.J. NT - Brian RDE - *Joh LOLB - Boh Fick ROLB - Jack RILB - Joh ROLB - Mal ROLB - Walli SS - Glenn Deme FS - Bud B
tradford	NO.  145 75 47 32 25 17 10 6 13 9 4 4 3 2 3 1 12  408 498	YDS. 619 289 199 114 102 98 55 46 45 41 20 18 10 8 3 0 -5	AVG. 4.3 3.9 4.2 3.6 4.1 5.8 5.5 7.7 3.5 4.6 5.0 4.5 3.3 4.0 1.0 0.0 -0.4 4.1 4.4	LG TD  314 1 24 3 27 1 18 0 17 2 13 0 19 0 7 1 8 0 9 0 4 0 3 0 0 0 5t 1  16 31 18	Blackwood Hooper DOLPHINS OPPONENTS  KICKOFF RET. Hampton Stradford Schwedes Hardy Farmer Roth Da .Johnson R. Scott Isom Lewis DOLPHINS OPPONENTS  SCORING Reveiz Duper Clayton	1 1 37 26 NO. 16 14 9 5 3 2 2 2 1 1 1 1 5 <b>8</b> <b>8</b> <b>8</b> <b>9</b> <b>9</b> <b>9</b> <b>9</b> <b>9</b> <b>9</b> <b>9</b> <b>9</b> <b>9</b> <b>9</b>	10 209 141 YDS. 304 258 177 62 56 49 13 22 11 0 952 1222 3 Rt F	1.0 0.0 7.8 5.4 19.0 18.4 19.7 12.4 18.7 24.5 6.5 22.0 0.0 11.0 0.0 17.6 18.2 PAT FC 730 9/1 0	1 0 0 31 15 LG 32 32 34 18 32 26 10 22 11 0 0 34 47 G S 11 0 0 0 0 0 0 0	0 0 0 0 0 0 0 0 0 0 0 0 0 0 0 0 0 0 0	FB - Wood Claren 2nd TE - D LDE - T.J. NT - Brian RDE - *Joh LOLB - 806 LOLB - 506 RILB - Johr Pridr ROLB - Miss Swain SS - Glenn Deme FS - Bud B Holble
tradford	NO.  145 75 47 32 25 17 10 6 13 9 4 4 4 3 2 2 3 1 12 408 498 NO.	YDS. 619 289 199 114 102 98 8 46 45 41 10 0 18 8 3 0 5 -5 4662 2198  YDS.	AVG. 4.3 3.9 4.2 3.6 4.1 5.8 5.5 7.7 3.5 4.6 5.0 4.5 3.3 4.0 0.0 0.0 4.1 4.4 4.4  AVG. 9.5	51 6 34 1 24 3 27 1 18 0 177 2 13 0 19 0 7 1 8 1 9 0 9 0 9 0 9 0 4 0 3 0 0 0 5t 16 51 16 51 18 LG TD	Blackwood Hooper DOLPHINS. OPPONENTS  KICKOFF RET. Hampton Stradford Schwedes Hardy Farmer Roth Da. Johnson R. Scott Isom Lewis DOLPHINS  SCORING Reveiz Duper Clayton Stradford	1 1 1 37 26 NO. 16 14 9 9 5 3 2 2 2 1 1 1 1 54 67 Ru Pa 0 0 0 8 8 0 7 7 6 1 1 6 1 1	10 209 141 YDS. 304 258 177 62 56 49 13 22 11 0 952 1222 a Rt F	1.0 0.0 7.8 5.4 AVG. 19.0 18.4 19.7 12.4 18.7 24.5 6.5 22.0 11.0 0.0 17.6 18.2 PAT FG (/30 9/1 0 0 0	1 0 31 15 LG 32 32 34 18 23 26 10 22 11 0 0 34 47 47 G 5 5	0 0 0 0 0 0 0 0 0 0 0 0 0 0 0 0 0 0 0	FB - Wood Claten 2nd TE - D LDE - T.J. NT - Brian RDE - *Joh LOLB - Boh Fick ROLB - Jack RILB - Joh ROLB - Mal ROLB - Walli SS - Glenn Deme FS - Bud B
radford	NO.  145 75 47 32 25 17 10 6 13 9 4 4 3 1 12 408 498 NO. 48 46	YDS. 619 289 199 114 102 98 46 45 41 10 0 -5 1662 2198  YDS.	AVG. 4.3 3.9 4.2 3.6 4.1 5.8 5.5 7.7 3.5 4.6 5.0 4.5 3.3 4.0 0.0 0.0 4.1 4.4  AVG. 9.5	51 6 34 1 1 24 3 1 1 1 1 1 1 1 1 1 1 1 1 1 1 1 1 1 1	Blackwood Hooper DOLPHINS OPPONENTS  KICKOFF RET. Hampton Stradford Schwedes Hardy Farmer Roth Da .Johnson R. Scott Isom Lewis DOLPHINS OPPONENTS  SCORING Reveiz Duper Clayton	1 1 1 37 26 NO. 16 14 9 9 5 3 2 2 2 1 1 1 1 54 67 Ru Pa 0 0 0 8 8 0 7 7 6 1 1 6 1 1	10 209 141 YDS. 304 258 177 62 56 49 13 22 11 0 952 1222 a Rt F	1.0 0.0 7.8 5.4 AVG. 19.0 18.4 19.7 12.4 18.7 24.5 6.5 22.0 11.0 0.0 17.6 18.2 PAT FG (/30 9/1 0 0 0	1 0 0 31 15 LG 32 32 34 18 32 26 10 22 11 0 0 34 47 G S 11 0 0 0 0 0 0 0	0 0 0 0 0 0 0 0 0 0 0 0 0 0 0 0 0 0 0	FB - Wood Claren 2nd TE - D LDE - T.J. NT - Brian RDE - *Joh LOLB - 806 LOLB - 506 For LILB - Jack RILB - Joh ROLB - MB Bru LCS - Paul Thor RCB - Willi Swai SS Glenn Deme FS - Bud B Paul L
adford mpton Scott	NO.  145 75 47 32 25 17 10 6 13 9 4 4 4 3 2 2 3 1 12 408 498 NO.	YDS. 619 289 199 114 102 98 8 46 45 41 10 0 18 8 3 0 5 -5 4662 2198  YDS.	AVG. 4.3 3.9 4.2 3.6 4.1 5.8 5.5 7.7 3.5 4.6 5.0 4.5 3.3 4.0 0.0 0.0 4.1 4.4 4.4  AVG. 9.5	51 6 34 1 24 3 27 1 18 0 177 2 13 0 19 0 7 1 8 1 9 0 9 0 9 0 9 0 4 0 3 0 0 0 5t 16 51 16 51 18 LG TD	Blackwood Hooper DOLPHINS. OPPONENTS  KICKOFF RET. Hampton Stradford Schwedes Hardy Farmer Roth Da. Johnson R. Scott Isom Lewis DOLPHINS  SCORING Reveiz Duper Clayton Stradford	1 1 1 37 26 NO. 16 14 9 9 5 3 2 2 2 1 1 1 1 54 67 Ru Pa 0 0 0 8 8 0 7 7 6 1 1 6 1 1	10 209 141 YDS. 304 258 177 62 56 49 13 22 11 0 952 1222 a Rt F	1.0 0.0 7.8 5.4 AVG. 19.0 18.4 19.7 12.4 18.7 24.5 6.5 22.0 11.0 0.0 17.6 18.2 PAT FG (/30 9/1 0 0 0	1 0 31 15 LG 32 32 34 18 23 26 10 22 11 0 0 34 47 47 G 5 5	0 0 0 0 0 0 0 0 0 0 0 0 0 0 0 0 0 0 0	FB - Wood Claren 2nd TE - D  LDE - T. J.: NT - Brian RDE - *Joh LOUB - 806 For LUB - Jack RIB - Joh ROB - Mil Br. LCB - Paul Thon RCB - Will Swa SS - Glenn Deme FS - Bud B Paul L
radford support source	NO.  145 75 47 32 25 17 10 6 13 9 4 4 3 1 12 408 498 NO. 48 46	YDS. 619 289 199 114 102 98 55 46 45 41 20 0 -5 1662 2198  YDS.	AVG. 4.3 3.9 4.2 3.6 4.1 5.8 5.5 7.7 3.5 4.6 5.0 4.5 3.3 4.0 0.0 -0.4 4.1 4.4  AVG. 9.5 16.9 18.1	51 6 34 1 24 3 27 1 18 0 17 2 13 0 17 1 8 0 7 1 8 0 9 0 4 0 0 0 0 0 5 t 1 51 16 31 18  LG TD 34 7 59t 8	Blackwood Hooper DOLPHINS OPPONENTS  KICKOFF RET. Hampton Stradford Schwedes Hardy Farmer Roth Da. Johnson R. Scott Isom Lewis DOLPHINS OPPONENTS  SCORING Reveiz Duper Clayton Stradford Beecher	1 1 1 37 26 NO. 16 14 9 5 5 3 2 2 1 1 1 1 5 4 67 Ru Pa 0 0 0 8 8 0 7 7 6 1 1 0 0 0 0	1 0 209 141 YDS. 304 258 1777 62 56 49 13 22 11 0 952 1222 a R Rt F 0 0 28/0 0 0 0 0 12/0 0 12/0	1.0 0.0 7.8 5.4 AVG. 19.0 18.4 19.7 12.4 18.7 24.5 6.5 22.0 11.0 0.0 17.6 18.2 PAT FC (30 9/1 0 0 0 0 0 0 0 1 0 0 0 0 0 0 0 0 0 0 0 0 0 0 0 0 0 0 0	1 0 31 15 LG 32 32 34 18 23 26 10 22 11 0 0 34 47 47 G 5 5	0 0 0 0 0 0 0 0 0 0 0 0 0 0 0 0 0 0 0	FB - Wood Claren 2nd TE - D  LDE - T. J.' NT - Brian RDE - *Joh LOUB - Bol RILB - Joh RILB - Joh RILB - Joh RILB - Joh ROB - MB R LCB - Paul Thor Swa SS - Glenn FS - Bud B Hobb Paul 1 * Indicates
radford	NO.  145 75 47 32 25 17 10 6 13 9 4 4 4 3 2 3 1 12 408 498 NO.  48 46 33	YDS. 619 289 199 114 102 98 55 46 45 41 20 0 -5 1662 2198  YDS.	AVG. 4.3 3.9 4.2 4.1 5.8 6.4 6.1 6.0 6.0 6.0 6.0 6.0 6.0 6.0 6.0 6.0 6.0	COMP.   COMP.   COMP.   COMP.   COMP.   Comp	Blackwood Hooper DOLPHINS. OPPONENTS.  KICKOFF RET. Hampton Stradford Schwedes Hardy Farmer Roth Da. Johnson R. Scott Isom Lewis DOLPHINS. OPPONENTS.  SCORING Reveiz Duper Clayton Stradford Beecher	1 1 1 37 7 26 NO. 16 14 9 9 5 3 2 2 2 1 1 1 1 54 67 67 Ru Pa 8 0 0 0 8 8 0 7 7 6 1 1 0 0 0	1 0 209 141 YDS. 304 258 177 62 56 49 952 1222 11 0 0 0 0 0 0 0 12/	1.0 0.0 7.8 5.4 4 19.7 19.0 18.4 19.7 24.5 22.0 0.0 11.0 0.0 0 0 0 0 0 0 0 0 17.2 3/	1 0 31 15 LG 32 32 34 18 23 26 10 22 11 0 0 34 47 47 G 5 5	0 0 0 0 0 0 0 0 0 0 0 0 0 0 0 0 0 0 0	FB - Wood Claren 2nd TE - D LDE - T.J. NT - Brian RDE - *Joh LOB - 806 For LIB - Jack RIB - Joh RCB - Willi Sc Glen Deme FS - Bud B Hoble Paul L *Indicates
tradford	NO.  145 75 47 32 25 17 10 6 13 9 4 4 4 3 2 3 1 12 408 498  NO.  48 46 33	YDS. 619 289 199 114 102 98 55 46 45 41 20 0 -5 1662 2198  YDS.	AVG. 4.3 3.9 4.2 4.3 3.6 4.1 5.8 5.5 7.7 7.3 5.5 4.6 5.0 0.0 0.0 0.0 4.1 4.4 4.4 4.4 AVG. AVG. AATT. 4444	51 6 34 1 24 3 27 1 18 0 17 2 13 0 17 2 13 0 9 0 4 0 9 0 4 0 0 0 5t 1 51 16 31 18 LG TD 59t 8	Blackwood Hooper DOLPHINS OPPONENTS  KICKOFF RET. Hampton Stradford Schwedes Hardy Farmer Roth Da Johnson R. Scott Isom Lewis DOLPHINS OPPONENTS  SCORING Reveiz Duper Cleyton Stradford Beecher  YDS. 3245	1 1 1 37 26 NO. 16 14 9 9 5 3 2 2 2 1 1 1 1 1 54 667 Ru Pa 0 0 0 0 8 8 6 1 0 0 0 7 7 6 1 0 0 0 0 7 6 59	1 0 0 209 141 YDS. 304 258 177 62 56 49 13 22 1122 1222 a Rt	1.0 0.0 0.0 7.8 5.4 MVG. 19.0 18.4 18.7 12.4 18.7 22.0 0.0 17.6 18.2 PAT FG 0.0 0 0 0 0 0 0 0 0 0 0 0 0 0 0 0 0 0	1 0 31 15 LG 32 32 34 18 23 26 10 22 11 0 0 34 47 47 G 5 5	0 0 0 0 0 0 0 0 0 0 0 0 0 0 0 0 0 0 0	FB - Wood Claren 2nd TE - D LDE - T.J.: NT - Brian RDE - *Joh LOUB - Böld Fo ULB - Jack RILB - John LCB - Paul ROLB - MT. Swain Swain Swain Brown Deme FS - Bud B Hoble Paul L* Indicates NT.
tradford lampton Scott	NO.  145 75 47 32 25 17 10 6 13 9 4 4 4 3 2 2 3 1 12 408 498  NO.  48 46 33	YDS. 619 289 199 114 102 98 55 46 45 41 20 0 -5 1662 2198  YDS.	AVG. 4.3 3.9 4.2 4.1 5.8 6.4 6.1 6.0 6.0 6.0 6.0 6.0 6.0 6.0 6.0 6.0 6.0	COMP.   COMP.   COMP.   COMP.   COMP.   Comp	Blackwood Hooper DOLPHINS. OPPONENTS.  KICKOFF RET. Hampton Stradford Schwedes Hardy Farmer Roth Da. Johnson R. Scott Isom Lewis DOLPHINS. OPPONENTS.  SCORING Reveiz Duper Clayton Stradford Beecher	1 1 1 7 26 NO. 16 14 9 9 5 2 2 2 1 1 1 5 6 6 7 NO. Ru Pa 6 6 1 1 0 0 0 0 8 7 S 5 5 5 5 5 2	1 0 0 209 141 YDS. 304 258 177 62 56 49 13 22 1122 1222 a Rt	1.0 0.0 7.8 5.4 4 19.7 19.0 18.4 19.7 24.5 22.0 0.0 11.0 0.0 0 0 0 0 0 0 0 0 17.2 3/	1 0 31 15 LG 32 32 34 18 23 26 10 0 0 0 0 0 0 0 0 0 0 0 0 0 0 0 0 0 0	0 0 0 0 0 0 0 0 0 0 0 0 0 0 0 0 0 0 0	FB - Wood Claren 2nd TE - D LDE - T.J. NT - Brian RDE - *Joh LOB - 806 For LIB - Jack RIB - Joh RCB - Willi Sc Glen Deme FS - Bud B Hoble Paul L *Indicates

Pruitt. R. Scott. Davenport. Hardy. Da. Johnson. Mackey. Banks. Douglas. Hampton. Hobley. Hooper. Isom Jensen. Lewis. Marino. W. Smith. Tagliaferir. Tiffin.	0 3 1 0 0 2 0 0 1 0 0 1 0 0 1	3 0 1 2 2 0 0 1 1 0 0 0 0 1 1 0 0 0 0 0 0	0 0 0 0 0 0 0 0 0 0 0 0 0 0 0 0 0 0 0 0	0 0 0 0 0 0 0 0 0 0 0 0 0 0 0 0 0 0 0	0 0 0 0 0 0 0 0 0 0 0 0 0 0 0 0 0 0 0	000000000000000000000000000000000000000	18 18 12 12 12 12 6 6 6 6 6 6 6 6 6 6 6 6 6 6
DOLPHINS OPPONENTS	16 18	29 21	2	44/47 41/47	12/16 14/22	0	362 335
FIELD GOALS	1	I-19	20-	29 30	-39 40-	49	50+
Reveiz		1/1	2/	2 2	/2 4/	6	0/0
Beecher Tiffin		1/1 0/0	0/	-		_	0/0
DOLPHINS OPPONENTS		2/2 0/0	2/ 7/	,			0/0 1/2

3.5, Bosa 3.0, Readon 2.0, Lambrecht i, M. Brown 1.0, Brudzinski 1.0, Frye cott 1.0, Wimberly 0.5.

#### OPPONENTS 13.0

#### STARTERS OFFENSE

er (11), \*Leland Douglas (2), James Dameon Reilly (1) 9), Jeff Dellenbach (3), \*Scott Kehoe (3)

12), Jeff Wiska (3) nenson (9), Jeff Dellenbach (3), Greg

12), Jim Gilmore (2), Louis Oubre (1) (9), Bill Bealles (3), \*Mark Dennis (2),

(12), Lawrence Sampleton (3) on (12), Mike Caterbone (1), \*Eddie

o (12), Kyle Mackey (3) npton (6), \*Troy Stradford (5), \*Ronald ohn Tagliaferri (1)

nett (11), Ron Davenport (1),

iley (1), Rickey Isom (1) ewis (3)

#### DEFENSE

(12), Derek Wimberly (3) a (12), \*Mike Lambrecht (3) ta (12), Charles Bennett (3) dzinski (7), \*Rick Graf (5), Dennis

pp (12), \*Victor Morris (3) rdahl (9), Mark Brown (3), \*Tim

(3), Duke Schamel (3), Bob ki (1), David Frye (1), Hugh Green (1) ord (11), Robert Sowell (3), Reyna

dson (12), Trell Hooper (2), John

wood (8), Liffort Hobley (4), Johnson (2), Tate Randle (1)

8), Lyle Blackwood (2), Liffort Trell Hooper (1), Donovan Rose (1), rd (1)

PASSING	ATT.	COMP.	YDS.	PCT.	TD	INT.	LG	SCK/LST	RATING
Marino	444	263	3245	59.2	26	13	59t	9/77	89.2
Mackey	109	57	604	52.3	3	5	30	4/24	58.8
Strock	23	13	114	56.5	0	1	26	0/0	51.7
Stankavage	7	4	8	57.1	0	1	8	0/0	22.6
Stradford	1	1	6	100.0	0	0	6	0/0	91.7
DOLPHINS	584	338	3977	57.9	29	20	59t	13/101	81.0
OPPONENTS	494	295	3430	59.7	21	16	55	21/183	81.5

### 1988 FINAL STATISTICS (6-10)

	OPPON	ENT	SCOR		Ĺ.	ATT.
9/4	at Chica	go	7-3	34 L	63	,330
9/11	at Buffal	0	6-9	) L		,520
9/18	GREEN		24-1			,409
9/25	at Indian	apolis	13-1	15 L	59	,638
10/2	MINNES	ÓΤΑ	24-7	7 W	59	.867
10/9	at L.A. R	aiders	24-1	14 W	50	,751 ,972 ,292
10/16	SAN DIE	GO	31-2	28 W	58	,972
10/23	N.Y. JET	S	30-4	14 L	68	,292
10/30	at Tamp at New I	a Bay	17-1	14 W	67	,352
11/6	at New 8	Englán	d 10-2	21 L	60	,840
11/14	BUFFAL	0	6-3	31 L	67	,091
11/20	NEW EN	<b>IGLAN</b>	D 3-6	5 L	53	,526
11/27	at N.Y. J	ets	34-3	38 L	52	,752
12/4	INDIANA	APOLIS	3 28-3		45	,526 ,752 ,236
12/12	CLEVELA		38-3		61	,884
12/18	at Pittsb	urgh	24-4	10 L	36	,051
TEAM	STATIST	ICS		MIA.		OPP.
TOTAL	FIRST D	OWN		321		359
By F	Rushing .			77		155
By F	assing			218		173
By F	Penalty			26		31
Thir	d Down:	Made	/Att		101/	
Fou	rth Down	: Mad	e/Att	7/16		5/13
	NET YA			5721		781
Ave	rage Per	Game		357.6		61.3
Fota	al Plays	ni		963	1	072
Ave	rage Per	Play		5.9		5.4
NET Y	ARDS RU	SHING	i	1205		2506
	rage Per			75.3	1.	56.6
	al Rushes			335		557
	ARDS PA			4516		275
Ave	rage Per	Game		282.3 7/41	24	04.7
Tac	kled/Yarc	is Lost		4557		167
Gro	ss Yards.			455/	401	442
Atte	empts/Co npletion	mpieti	ons	021/303	491/	Z70
Шол	Interior	tercer	lage	23		16
Hac		neu				
PLINITO	Intercep	GE.			58/	/11 R
PUNTS	S/AVERA	3E		64/43.0		41.8
PUNTS PENAL	S/AVERÁ LTIES/YAI	GE RDS		64/43.0 99/845	103/	734
PUNTS PENAL FUMB	S/AVERAG _TIES/YAI LES/BALL	GE RDS LOST		64/43.0 99/845 26/12	103/	734
PUNTS PENAL FUMB TOUC	S/AVERAG TIES/YAI LES/BALL HDOWN	GE RDS LOST S		64/43.0 99/845 26/12 41	103/	734 1/15 45
PUNTS PENAL FUMB TOUC By F	S/AVERA LTIES/YAI LES/BALL HDOWN: Rushing	GE RDS LOST S		64/43.0 99/845 26/12 41 11	103/	734 1/15 45 22
PUNTS PENAL FUMB TOUC By F By F	S/AVERAG TIES/YAI LES/BALL HDOWN	GE RDS LOST S		64/43.0 99/845 26/12 41	103/	734 1/15 45
PUNTS PENAI FUMB TOUC By F By F	S/AVERAG _TIES/YAI LES/BALL HDOWN: Rushing Passing Returns	GE RDS LOST S		64/43.0 99/845 26/12 41 11 29	103/	7734 1/15 45 22 19 4
PUNTS PENAI FUMB TOUC By F By F By F	S/AVERAG TIES/YAI LES/BALL HDOWN: Rushing Passing Returns	GE RDS LOST S ters 1		64/43.0 99/845 26/12 41 11 29 1	103/ 3'	7734 1/15 45 22 19 4
PUNTS PENAL FUMB TOUC By F By F By F Score	S/AVERAG _TIES/YAI LES/BALL HDOWN: Rushing Passing Returns	GE RDS LOST S ters 1	2	64/43.0 99/845 26/12 41 11 29 1	103/ 3* OTT	7734 1/15 45 22 19 4
PUNTS PENAI FUMB TOUC By F By F By F OPPO	S/AVERAGE LTIES/YAI LES/BALL HDOWN Rushing Passing Returns By Quari HINS NENTS	GE RDS LOST S ters 1	<b>2</b> 97	64/43.0 99/845 26/12 41 11 29 1 3 4 88 62 69 101	103/ 3* OTT	7734 1/15 45 22 19 4 otal 319 380
PUNTS PENAI FUMB TOUC By F By F By F OPPO RUSHI Hampi	S/AVERAGE TIES/YAI LES/BALL HDOWN Rushing Passing Returns By Quart HINS NENTS NG	GE RDS LOST S ters 1 72 51 NO.	2 97 159 YDS.	64/43.0 99/845 26/12 41 11 29 1 3 4 88 62 69 101 AVG.	103/ 3* OTT 2 0 1 0	734 1/15 45 22 19 4 otal 319 380
PUNTS PENAI FUMB TOUC By F By F By F OPPO RUSHI Hampi	S/AVERAGE TIES/YAI LES/BALL HDOWN Rushing Passing Returns By Quari HINS NENTS NG	GE RDS LOST S ters 1 72 51 NO. 117 95	2 97 159 YDS. 414 335	64/43.0 99/845 26/12 41 11 29 1 3 4 88 62 69 101 AVG. 3.5 3.5	103/ 3* OTT 2 0 1 0 LG 33 18	7734 1/15 45 22 19 4 319 380 TD 9 2
PUNTS PENAI FUMB TOUC By F By F By F COPPO RUSHI Hampi Stradfo	S/AVERAGE TIES/YAI LES/BALL HDOWN Rushing Passing Returns By Quart HINS NENTS NG	GE RDS LOST S ters 1 72 51 NO. 117 95 55	2 97 159 YDS. 414 335 273	64/43.0 99/845 26/12 41 11 29 1 3 4 88 62 69 101 AVG.	103/ 3* OTT 2 0 1 0	7734 1/15 45 22 19 4 319 380 TD 9 2 0
PUNTS PENAI FUMB TOUC By F By F By F OPPO RUSHI Hampi Stradfc Daven	S/AVERAGE AND AND AND AND AND AND AND AND AND AND	GE RDS LOST S ters 1 72 51 NO. 117 95 55 31	2 97 159 YDS. 414 335 273 115	64/43.0 99/845 26/12 41 11 29 1 3 4 88 62 69 101 AVG. 3.5 3.5 5.0 3.7	103/3 3 18 64 12	7734 1/15 45 22 19 4 <b>Total</b> 319 380 <b>TD</b> 9 2 0 0
PUNTS PENAI FUMB TOUC By I By I By I OPPO RUSHI Hampi Stradfo Daven Benne Jenser	S/AVERAL TIES/YAL LES/BALL HDOWN Rushing Passing Returns By Quar HINS NENTS NG ton tt	GE RDS LOST S ters 1 72 51 NO. 117 95 55 31 10	2 97 159 YDS. 414 335 273 115 68	64/43.0 99/845 26/12 41 111 29 1 3 <b>4</b> 88 62 69 101 <b>AVG.</b> 3.5 3.5 5.0 3.7 6.8	103/ <sub>3</sub> 3 18 64 12 23	7734 1/15 45 22 19 4 <b>Total</b> 319 380 <b>TD</b> 9 2 0 0
PUNTS PENAI FUMB TOUC By I By I By I OPPO RUSHI Hampi Stradfo Daven Benne Jenser Cribbs	S/AVERAL TIES/YAL LES/BALL HDOWN Rushing Passing Returns By Quari HINS NENTS NG ton tord port	GE RDS LOST S  ters 1 72 51  NO. 117 95 55 31 10 5	97 159 YDS. 414 335 273 115 68 21	64/43.0 99/845 26/12 41 11 29 1 3 4 88 62 69 101 AVG. 3.5 3.5 3.5 5.0 3.7 6.8 4.2	103/ 3 2 0 1 0 LG 33 18 64 12 23 11	7344 1/15 45 22 19 4 <b>TD</b> 9 2 0 0 0
PUNTS PENAL FUMB TOUC By I By I By I By I By I By I By I By I	KAVERAL TIES/YAL LES/BALL HDOWN Rushing Passing Returns Returns  By Quar HINS NENTS  NG ton port  I I I I I I I I I I I I I I I I I I	GE	2 97 159 YDS. 414 335 273 115 68 21 4	64/43.0 99/845 26/12 41 111 29 1 3 <b>4</b> 88 62 69 101 <b>AVG.</b> 3.5 3.5 5.0 3.7 6.8	0T1 2 0 1 0 LG 33 18 64 12 23 11 4	7344 1/15 45 22 19 4 319 380 TD 9 2 0 0 0 0
PUNTS PENAL FUMB TOUC By I By I By I By I By I By I By I By I	S/AVERAL TIES/YAL LES/BALL HDOWN Rushing Passing Returns By Quari HINS NENTS NG ton tord port	GE GE GE GE LOST LOST TO	97 159 YDS. 414 335 273 115 68 21	64/43.0 99/845 26/12 41 11 29 1 3 <b>4</b> 88 62 69 101 <b>AVG.</b> 3.5 5.0 3.7 6.8 4.2 4.0 -8.0	103/3 3 18 64 12 23 11 4 -8	7344 1/15 45 22 19 4 <b>TD</b> 9 2 0 0 0
PUNTS PENAI FUMB TOUC By I By I By I Score DOLPI OPPO  RUSHI Hampi Stradft Daven Jenser Cribbs Clayto Edmur	KAVERAL TIES/YAL LES/BALL HDOWN Rushing Passing Returns Returns  By Quar HINS NENTS  NG ton port  I I I I I I I I I I I I I I I I I I	GE	2 97 159 YDS. 414 335 273 115 68 21 4	64/43.0 99/845 26/12 411 111 29 1 3 4 88 62 69 101 AVG. 3.5 3.5 5.0 3.7 6.8 4.2 4.0	0T1 2 0 1 0 LG 33 18 64 12 23 11 4	7344 1/15 45 22 19 4 319 380 TD 9 2 0 0 0 0
PUNTS PENAB FUMB TOUC By I By I By I COPPO  Score  DOLPI  Stradfa Daven Benne Jenser Cribbs Clayto Edmur Marinc  DOLPI  D	S/AVERAL TIES/YAI LES/BAIL HDOWN Rushing Passing Returns By Quari HINS NENTS NO Tord Port No Tord No T	GE	2 97 159 YDS. 414 335 273 115 68 21 4 -8 -17	64/43.0 99/845 26/12 41 11 29 1 3 4 88 62 69 101 AVG. 3.5 3.5 5.0 3.7 6.8 4.2 4.0 -0.9 3.6	0TT 2 0 1 0 LG 33 18 64 12 23 11 4 -8 6	7344 1/15 45 22 19 4 Total 319 380 TD 9 2 0 0 0 0 0 0 0
PUNTS PENAB FUMB TOUC By I By I By I COPPO  Score  DOLPI  Stradfa Daven Benne Jenser Cribbs Clayto Edmur Marinc  DOLPI  D	S/AVERAL TIES/YAI LES/BALL HDOWN Rushing Passing Returns By Quar HINS NENTS NG ton ttt n	GE	2 97 159 YDS. 414 335 273 115 68 21 4 -8 -17	64/43.0 99/845 26/12 41 11 29 1 3 <b>4</b> 88 62 69 101 <b>AVG.</b> 3.5 3.5 5.0 3.7 6.8 4.2 4.0 -8.0 -0.9	0TT 2 0 1 0 LG 33 18 64 12 23 11 4 -8 6	7344 1/15 45 22 19 4 5otal 319 380 TD 9 2 0 0 0 0 0
PUNTS PENAB FUMB TOUC By I By I By I COPPO  Score  DOLPI  Stradfa Daven Benne Jenser Cribbs Clayto Edmur Marinc  DOLPI  D	S/AVERAL TIES/YAI LES/BAIL HDOWN Rushing - Passing - Passing - Returns  By Quar HINS  NG ton  port  tt  n  hlins  n  n  NHINS  NENTS	GE	2 97 159 YDS. 414 335 273 115 68 21 4 -8 -17 1205 2506 YDS.	64/43.0 99/845 26/12 41 111 299 1 3 4 88 66 69 100 AVG. 3.5 5.0 0 3.7 6.8 4.2 4.0 0.9 9 3.6 4.5	103/3 3 1 1 1 1 1 1 1 1 1 1 1 1 1 1 1 1 1	7344 1/15 45 22 19 4 7 7 7 8 7 9 2 0 0 0 0 0 0 0 0 1 1 2 2 7
PUNTTYPENAL FUMB TOUC By F By F Score DOLPI OPPO  RUSHI Hampi Daven Benne Jenser Cribbs Clayto Edmurd Marinc DOLPI OPPO	S/AVERAL TIES/YAI LES/BAIL HDOWN Rushing - Passing - Passing - Returns  By Quar HINS  NG ton  port  tt  n  hlins  n  n  NHINS  NENTS	GERDS 1. CONTROL OF THE CO	2 97 159 YDS. 414 335 273 2115 68 21 4 -8 -17 1205 2506 YDS.	64/43.0 99/845 <sup>2</sup> 26/12 41 111 299 1 3 4 88 62 68 100 AVG. 3.5 5.0 3.7 5.0 3.5 5.0 3.7 4.0 4.0 9.0 9.0 9.0 9.0 9.0 9.0 9.0 9.0 9.0 9	103/3 3 18 64 12 23 11 4 -8 6 64 44 LG	7344 1/15 45 22 19 4 0 0 0 0 0 0 0 0 0 11 22
PUNTT PENABL TOUC By I By I By I Score DOLPI OPPO RUSHI Daven Benne Jenser Cribbs Clayto Edmur Marinc DOLPI OPPO	//AVERA/ //A	GERDS LOST S 72 51 72 51 NO. 117 55 335 1 20 335 557 NO. 86 86 86 88 88	2 97 159 YDS. 414 335 273 3115 68 21 4 8 -8 -17 1205 2506 YDS.	64/43.0 999/845 26/12 41 111 29 1 3 4 88 66 9 101 AVG. 3.5 3.5 5.0 0 8.0 0 -0.9 4.5 AVG. 13.1 11.2	103/3 3 18 64 12 23 11 4 4 -8 6 64 44 LG 45t 31	7344 1/15 45 22 19 4 TD TD 0 0 0 0 0 0 0 11 22 TD
PUNTT PENABL TOUC By I By I By I Score DOLPI OPPO RUSHI Daven Benne Jenser Cribbs Clayto Edmur Marinc DOLPI OPPO	//AVERA. //A	GERDS 1. CONTROL OF THE CO	2 97 159 YDS. 414 335 273 2115 68 21 4 -8 -17 1205 2506 YDS.	64/43.0 99/845 <sup>2</sup> 26/12 41 111 299 1 3 4 88 62 68 100 AVG. 3.5 5.0 3.7 5.0 3.5 5.0 3.7 4.0 4.0 9.0 9.0 9.0 9.0 9.0 9.0 9.0 9.0 9.0 9	103/3 3 18 64 12 23 11 4 -8 6 64 44 LG	7344 1/15 45 22 19 4 0 0 0 0 0 0 0 0 0 11 22
PUNTT PENABL TOUC By I By I By I Score DOLPI OPPO RUSHI Daven Benne Jenser Cribbs Clayto Edmur Marinc DOLPI OPPO	//AVERAL TITES/YAL TITES/Y	GERDS LOST S 72 51 72 51 NO. 117 55 335 1 20 335 557 NO. 86 86 86 88 88	2 97 159 YDS. 414 335 273 315 68 21 4 -8 -17 1205 2506 YDS. 1129 652 426	64/43.0 999/845 26/12 41 111 29 1 3 4 88 66 9 101 AVG. 3.5 3.5 5.0 0 8.0 0 -0.9 4.5 AVG. 13.1 11.2	OTTI 2 0 1 0 2 33 18 64 12 23 11 4 -8 6 6 45 45 31 36	7344 1/15 45 22 19 4 TD TD 0 0 0 0 0 0 0 11 22 TD

Dunas	39	626	16.1	56	1
Duper Edmunds	33	575	17.4	80t	
Davenport	30	282	9.4	27	0
Banks	23	430	18.7	55	2
Hampton Schwedes	23 6	204 130	8.9 21.7	39t 42	3
Hardy	4	46	11.5	19	0
Pruitt	2	38	19.0	19	0
Bennett	2	16	8.0	12	0
DOLPHINS	363	3 <b>4557</b>	3.0 <b>12.6</b>	3	0 <b>29</b>
OPPONENTS	298	3442	11.6	80t 47	19
INTERCEPTION	SNO.	YDS.	AVG.	LG	TD
Williams	4	62	15.5	23	0
Judson	4	57	14.3	52	0
M. Brown Offerdahl	2	13 2	6.5 1.0	13 2	0
Thomas	1	48	48.0	48	0
McNeal	1	23	23.0	23	0
Graf Lankford	1	14 0	14.0 0.0	14	0
DOLPHINS	16	219	13.7	52	0
OPPONENTS	23	399	17.3	78t	4
PUNTING	NO.	YDS.	AVG.	LG	ВК
Roby	64	2754	43.0	64	0
DOLPHINS	64 58	2754 2427	43.0	64 66	0
OPPONENTS	30	2421	41.8	00	
PUNT RET.	NO.	YDS.	AVG.	LG	TD
Schwedes Williams	24 3	230 29	9.6 9.7	36 14	0
DOLPHINS	27	259	9.6	36	0
OPPONENTS	35	318	9.1	31	0
KICKOFF RET.	NO.	YDS.	AVG.	LG	TD
Cribbs	41	863	21.0	44	0
Hampton	9	216 159	24.0 19.9	37 27	0
Williams Schwedes	3	49	16.3	25	0
Davenport	2	41	20.5	21	0
Edmunds Hardy	1	20 17	20.0 17.0	20 17	0
DOLPHINS	65	1365	21.0	44	0
OPPONENTS	53	1109	20.9	57	0
SCORING	Ru Pa	Rt F	PAT F	G S	TP
Clayton	0 14		0	0 0	84
Hampton Reveiz	9 3		0 /32 8/1	0 0 2 0	72 55
Jensen	0 5	0 31/	0	0 0	30
Edmunds	0 3	0	0	0 0	18
Franklin	0 0		6/7 4/1		18
Stradford Banks	2 1 0 2	0	0	0 0	18 12
Duper	0 1	0	Ö	0 0	6
Hobley	0 0	1	0	0 0	6
DOLPHINS OPPONENTS	11 29 22 19		'41 12/2 '45 22/2		319 380
FIELD GOALS	1-19		30-394		
Reveiz		4/4		1/2	0/2

SACKS Turner 5.0, Sochia 4.5, Cline 4.0, Kumerow 3.0, Green 2.5, Bosa 2.0, Graf 1.0, Lankford 1.0, M. Brown 0.5, Offerdahl 0.5. DOLPHINS 24.0, OPPONENTS 7.0 STARTERS **OFFENSE** WR - Mark Duper (13), Fred Banks (2), Scott Schwedes (1) LT – Jon Giesler (9), Mark Dennis (7), LG – Roy Foster (15), Harry Galbreath (1) C - Jeff Dellenbach (16) RG - Harry Galbreath (12), Tom Toth (4) RT - Ronnie Lee (16) TE – \*Ferrell Edmunds (14), Bruce Hardy (2) WR – Mark Clayton (16) QB - Dan Marino (16) RB - Lorenzo Hampton (10), Troy Stradford (6) FB - Woody Bennett (7), Ron Davenport (5), Jim Jensen (4) DEFENSE LDE - T.J. Turner (16) NT - Brian Sochia (16) RDE - Jackie Cline (9), John Bosa (6), Jeff Cross (1) LOLB - Rick Graf (16) LILB - Mark Brown (12), Jackie Shipp (4) ROLB - Hugh Green (16) RILB - John Offerdahl (16) LCB – Paul Lankford (10), Don McNeal (3), Reyna Thompson (2), \*Rodney Thomas (1) RCB - William Judson (16) SS - Liffort Hobley (13), Bud Brown (3) FS - \*Jarvis Williams (16) \* Indicates Rookie

PASSING	ATT.	COMP.	YDS.	PCT.	TD	INT.	LG	SCK/LST	RATING
Marino	606	354	4434	58.4	28	23	80t	6/31	80.8
Jaworski	14	9	123	64.3	1	0	22	1/10	116.1
Stradford	1	0	0	0.0	0	0	0	0/0	39.6
DOLPHINS OPPONENTS	621 491	363 298	4557 3442	58.5 60.7	29 19	23 16	80t 47	7/41 24/167	81.5 81.2

DOLPHINS ...... 0/0 5/6 5/8 1/3 OPPONENTS .. 0/0 6/610/11 4/7

1/2 2/4 0/1 1/4

1/6 2/4

Franklin ..... 0/0

### 1989 FINAL STATISTICS (8-8)

NO VDS AVG LG TD

DECEIVING

DATE	OPPON	ENT	SCOR	E W/	L ATT.
9/10	BUFFALO	С	24-2	27 L	54,541
9/17	at New E				
9/24	N.Y. JET		33-4		
10/1	at Houst		7-3		65,908 53,326
10/1	CLEVEL/			10(OT) W	
10/8	at Cincin				
			20-1		
10/22	GREEN I		23-2		
10/29	at Buffal		17-3		80,208
11/5	INDIANA				
11/12	at N.Y. J	ets	31-2		
11/19	at Dallas		17-1	14 W	56,044
11/26	<b>PITTSBU</b>	RGH	14-3	34 L	59,936
12/3	at Kansa	s City	21-2	26 L	54,610
12/10	NEW EN				
12/17	at Indian		13-4		55,665
12/24	KANSAS		24-2		43,612
. 2, 27		J111	2-1-2		70,012
TEAM	STATIST	CS		MIA.	OPP
TOTAL	FIRST D	OWN:	ŝ	311	337
By F	Rushing .			88	139
By F	Passing			202	180
	Penalty			21	18
	d Down:				67/194
Fou	rth Down	: Mad	e/Att.	7/14	8/21
	NET YA			5546	5696
Δνα	rage Per	Game		346.6	356.0
	al Plays			1011	1045
				5.5	
	rage Per				5.5
	ARDS RU			1330	2153
	rage Per			83.1	134.6
lota	al Rushes			400	493
	ARDS PA			4216	3543
	rage Per			263.5	221.4
	kled/Yard			10/86	39/268
Gro	ss Yards.			4302	3811
	empts/Co			601/331	513/315
Cor	npletion I	Percen	tage	55.1	61.4
Hac	Intercep	ted .		25	15
	S/AVERAC				62/39.0
	TIES/YAF				106/831
	LES/BALL			30/16	19/8
	HDOWN:			39	43
				10	19
	Rushing .				21
	Passing			26	
By I	Returns			3	3
-					
Score	By Quart	ters 1	2	3 4	OTTotal
	By Quart		<b>2</b>		OTTotal
DOLP	By Quart HINS NENTS	78	96 128	<b>3 4</b> 73 81 77 117	3 331
DOLP OPPO	HINS NENTS	78 57	96 128	73 81 77 117	3 331 0 379
DOLPI OPPO RUSHI	HINS NENTS NG	78 57	96 128 YDS.	73 81 77 117 <b>AVG.</b>	3 331 0 379
DOLPI OPPO RUSHI Smith.	HINS NENTS NG	78 57 <b>NO</b> . 200	96 128 <b>YDS.</b> 659	73 81 77 117 <b>AVG.</b> 3.3	3 331 0 379 <b>LG TD</b> 25 6
DOLPI OPPO RUSHI Smith. Stradfo	NENTS NG	78 57 <b>NO</b> . 200 66	96 128 <b>YDS.</b> 659 240	73 81 77 117 <b>AVG.</b> 3.3 3.6	3 331 0 379 LG TD 25 6 13 1
DOLPI OPPO RUSHI Smith. Stradfo	HINS NENTS NG	78 57 <b>NO</b> . 200 66 57	96 128 <b>YDS.</b> 659 240 201	73 81 77 117 <b>AVG.</b> 3.3 3.6 3.5	3 331 0 379 LG TD 25 6 13 1 14 0
DOLPI OPPO RUSHI Smith . Stradfo Logan	NENTS NG	78 57 <b>NO</b> . 200 66	96 128 <b>YDS.</b> 659 240	73 81 77 117 <b>AVG.</b> 3.3 3.6	3 331 0 379 LG TD 25 6 13 1
RUSHI Smith. Stradfo Logan Daven	NENTS NG	78 57 <b>NO</b> . 200 66 57	96 128 <b>YDS.</b> 659 240 201	73 81 77 117 <b>AVG.</b> 3.3 3.6 3.5	3 331 0 379 LG TD 25 6 13 1 14 0
RUSHI Smith. Stradfo Logan Daven Jenser	NG mord	78 57 <b>NO</b> . 200 66 57 14	96 128 <b>YDS.</b> 659 240 201 56	73 81 77 117 <b>AVG.</b> 3.3 3.6 3.5 4.0	3 331 0 379 LG TD 25 6 13 1 14 0 9 1
DOLPI OPPO RUSHI Smith . Stradfo Logan Daven Jenser Hampi	NG  ord	78 57 NO. 200 66 57 14 8	96 128 <b>YDS.</b> 659 240 201 56 50	73 81 77 117 <b>AVG.</b> 3.3 3.6 3.5 4.0 6.3	3 331 0 379 <b>LG TD</b> 25 6 13 1 14 0 9 1 14 0

RECEIVING	NO.	YDS.	AVG.	LG	<u>TD</u>
Clayton	64	1011	15.8	78t	9
Jensen	61	557	9.1	20	6
Duper	49	717	14.6	41	1
Edmunds	32	382	11.9	30	3
Banks	30	520	17.3	61	1
Stradford	25	233	9.3	32	0
A. Brown	24	410	17.1	48t	5
T. Brown	13	117	9.0	23	0
Hampton	8	25 174	3.1	12	0
Schwedes	7		24.9	65t 34	1
Smith	7 5	81 34	11.6 6.8	34 11	0
Logan	3	34 19	6.3	9	0
Davenport Kinchen	1	12	12.0	12	0
Faaola	1	8	8.0	8	0
Hardy	i	2	2.0	2	0
DOLPHINS	331	4302	13.0	78t	26
OPPONENTS	315	3811	12.1	63t	21
INTERCEPTION	SNO.	YDS.	AVG.	LG	TD
Oliver	4	32	8.0	23	0
McNeal	3	-6	-2.0	0	0
Williams	2	43	21.5	24	0
Judson	2	31	15.5	28	0
Thomas	2	4	2.0	4	0
Hobley	1	22	22.0	22	0
Lankford	1	0	0.0	0	0
DOLPHINS	15	126	8.4	28	0
OPPONENTS	25	335	13.4	48	1
PUNTING	NO.	YDS.	AVG.	LG	BK
Roby	58	2458	42.4	58	1
DOLPHINS	59	2458	41.7	58	1
OPPONENTS	62	2416	39.0	63	1
PUNT RET.	62 NO.	2416 YDS.	39.0 AVG.	63 LG	1 TD
PUNT RET.	NO.	YDS. 210 129	AVG.	LG	TD
PUNT RET. Schwedes	<b>NO.</b>	<b>YDS.</b> 210	AVG.	<b>LG</b> 70t	<b>TD</b>
PUNT RET. Schwedes Stradford	NO. 18 14	YDS. 210 129	AVG. 11.7 9.2	<b>LG</b> 70t 19	TD 1 0
PUNT RET. Schwedes Stradford Gibson	NO. 18 14 1	YDS. 210 129 -1	AVG. 11.7 9.2 -1.0	<b>LG</b> 70t 19 -1	1 0 0
PUNT RET. Schwedes Stradford Gibson DOLPHINS	NO. 18 14 1	YDS. 210 129 -1 338	AVG. 11.7 9.2 -1.0 10.2	70t 19 -1 <b>70t</b>	1 0 0 1
PUNT RET. Schwedes Stradford Gibson DOLPHINS OPPONENTS KICKOFF RET.	NO. 18 14 1 33 26	YDS. 210 129 -1 338 256 YDS.	AVG. 11.7 9.2 -1.0 10.2 9.8 AVG.	70t 19 -1 70t 18	1 0 0 1 0
PUNT RET. Schwedes Stradford Gibson DOLPHINS OPPONENTS	NO.  18 14 1 33 26 NO.	YDS. 210 129 -1 338 256	AVG. 11.7 9.2 -1.0 10.2 9.8	70t 19 -1 70t 18 LG	1 0 0 1 0 TD
PUNT RET. Schwedes Stradford Gibson DOLPHINS OPPONENTS KICKOFF RET. Logan	NO.  18 14 1 33 26 NO.	YDS. 210 129 -1 338 256 YDS. 613	AVG. 11.7 9.2 -1.0 10.2 9.8 AVG. 25.5	70t 19 -1 70t 18 LG	1 0 0 1 0 TD 1 0 0 0 0 0 0 0 0 0 0 0 0 0 0 0 0 0 0
PUNT RET. Schwedes Stradford Gibson DOLPHINS OPPONENTS KICKOFF RET. Logan Hampton Reaves Schwedes	NO.  18 14 1 33 26  NO.  24 17 6 3	YDS. 210 129 -1 338 256 YDS. 613 303 84 24	AVG. 11.7 9.2 -1.0 10.2 9.8  AVG. 25.5 17.8 14.0 8.0	70t 19 -1 70t 18 LG 97t 34 22 13	TD 1 0 0 TD 1 0 0 0 0 0 0
PUNT RET. Schwedes Stradford Gibson DOLPHINS OPPONENTS KICKOFF RET. Logan Hampton Reaves Schwedes Faaola	NO.  18 14 1 33 26  NO.  24 17 6 3 2	YDS. 210 129 -1 338 256 YDS. 613 303 84 24 30	AVG. 11.7 9.2 -1.0 10.2 9.8  AVG. 25.5 17.8 14.0 8.0 15.0	70t 19 -1 70t 18 LG 97t 34 22 13 17	TD 1 0 0 TD 1 0 0 0 0 0 0 0 0 0 0 0 0
PUNT RET. Schwedes Stradford Gibson DOLPHINS OPPONENTS KICKOFF RET. Logan Hampton Reaves Schwedes Faaola Kinchen	NO.  18 14 1 33 26  NO.  24 17 6 3 2 2	YDS. 210 129 -1 338 256 YDS. 613 303 84 24 30 26	AVG. 11.7 9.2 -1.0 10.2 9.8 AVG. 25.5 17.8 14.0 8.0 15.0 13.0	70t 19 -1 70t 18 LG 97t 34 22 13 17	TD 1 0 0 TD 1 0 0 0 0 0 0 0 0 0 0 0
PUNT RET. Schwedes	NO.  18 14 1 33 26  NO.  24 17 6 3 2 2 2 2	YDS. 210 129 -1 338 256 YDS. 613 303 84 24 30 26 9	AVG. 11.7 9.2 -1.0 10.2 9.8  AVG. 25.5 17.8 14.0 8.0 15.0 13.0 4.5	LG 70t 19 -1 70t 18 LG 97t 34 22 13 17 17 9	TD 0 0 1 0 0 0 0 0 0 0 0 0 0 0 0
PUNT RET. Schwedes Stradford Gibson DOLPHINS OPPONENTS KICKOFF RET. Logan Hampton Reaves Schwedes Faaola Kinchen A. Brown Williams	NO.  18 14 1 33 26  NO.  24 17 6 3 2 2 2 1	YDS. 210 129 -1 338 256 YDS. 613 303 84 24 30 26 9 21	AVG. 11.7 9.2 -1.0 10.2 9.8  AVG. 25.5 17.8 14.0 8.0 15.0 13.0 4.5 21.0	LG 70t 19 -1 70t 18 LG 97t 34 22 13 17 17 9 21	TD 0 0 TD 1 0 0 0 0 0 0 0 0 0 0 0
PUNT RET. Schwedes Stradford Gibson DOLPHINS OPPONENTS  KICKOFF RET. Logan Hampton Reaves Schwedes Faaola Kinchen A Brown Williams Davenport	NO.  18 14 1 33 26  NO.  24 17 6 3 2 2 2 1 1	YDS. 210 129 -1 338 256  YDS. 613 303 84 24 30 26 9 21 19	AVG. 11.7 9.2 -1.0 10.2 9.8  AVG. 25.5 17.8 14.0 8.0 15.0 13.0 4.5 21.0 19.0	LG 70t 19 -1 70t 18 LG 97t 34 22 13 17 17 9 21 19	TD 1 0 0 TD 1 0 0 0 0 0 0 0 0 0 0 0 0 0 0 0 0 0 0
PUNT RET. Schwedes	NO. 18 14 1 1 33 26 NO. 24 17 6 3 2 2 2 1 1 1	YDS. 210 129 -1 338 256  YDS. 613 303 84 24 30 26 9 21 19 10	AVG. 11.7 9.2 -1.0 10.2 9.8 AVG. 25.5 17.8 14.0 8.0 15.0 13.0 4.5 21.0 19.0 10.2	LG 70t 19 -1 70t 18 LG 97t 34 22 13 17 17 9 21 19 10	TD 1 0 0 TD 1 0 0 0 0 0 0 0 0 0 0 0 0 0 0 0 0 0 0
PUNT RET. Schwedes Stradford Gibson DOLPHINS OPPONENTS KICKOFF RET. Logan Hampton Reaves Schwedes Faaola Kinchen A. Brown Williams Davenport Ahrens Goode	NO.  18 14 1 33 26  NO.  24 17 6 3 2 2 2 1 1 1 1	YDS. 210 129 -1 338 256  YDS. 613 303 84 24 30 26 9 21 19 10 8	AVG. 11.7 9.2 -1.0 10.2 9.8  AVG. 25.5 17.8 14.0 8.0 15.0 13.0 4.5 21.0 19.0 10.0 8.0	LG 70t 19 -1 70t 18 LG 97t 34 22 13 17 17 9 21 10 8	TD 1 0 0 TD 1 0 0 0 0 0 0 0 0 0 0 0 0 0 0 0 0 0 0
PUNT RET. Schwedes Stradford Gibson DOLPHINS OPPONENTS  KICKOFF RET. Logan Hampton Reaves Schwedes Faaola Kinchen A. Brown Williams Davenport Ahrens Goode Brudzinski	NO.  18 14 1 33 26  NO.  24 17 6 3 2 2 2 1 1 1 1 1	YDS. 210 129 -1 338 256  YDS. 613 303 84 24 30 26 9 21 19 10 8 6	AVG. 11.7 9.2 -1.0 10.2 9.8  AVG. 25.5 17.8 14.0 8.0 15.0 13.0 4.5 21.0 19.0 10.0 8.0 6.0	LG 70t 19 -1 70t 18 LG 97t 34 22 13 17 17 9 21 19 10 8 6	TD 1 0 0 TD 1 0 0 0 0 0 0 0 0 0 0 0 0 0 0 0 0 0 0
PUNT RET. Schwedes Stradford Gibson DOLPHINS OPPONENTS KICKOFF RET. Logan Hampton Reaves Schwedes Faaola Kinchen A. Brown Williams Davenport Ahrens Goode	NO.  18 14 1 33 26  NO.  24 17 6 3 2 2 2 1 1 1 1	YDS. 210 129 -1 338 256  YDS. 613 303 84 24 30 26 9 21 19 10 8	AVG. 11.7 9.2 -1.0 10.2 9.8  AVG. 25.5 17.8 14.0 8.0 15.0 13.0 4.5 21.0 19.0 10.0 8.0	LG 70t 19 -1 70t 18 LG 97t 34 22 13 17 17 9 21 10 8	TD 1 0 0 TD 1 0 0 0 0 0 0 0 0 0 0 0 0 0 0 0 0 0 0
PUNT RET. Schwedes Stradford Gibson DOLPHINS OPPONENTS  KICKOFF RET. Logan Hampton Reaves Schwedes Faaola Kinchen A. Brown Williams Davenport Ahrens Goode Brudzinski DOLPHINS	NO.  18 14 1 33 26  NO.  24 17 6 3 2 2 2 1 1 1 1 61 63	YDS. 210 129 -1 338 256 YDS. 613 303 84 24 24 9 9 11 19 10 8 6 1153 1215	AVG. 11.7 9.2 -1.0 10.2 9.8 AVG. 25.5 17.8 8.0 15.0 13.0 4.5 21.0 19.0 10.0 8.0 6.0 18.9	Tot 19 -1 70t 18 LG 97t 34 22 13 17 17 9 21 10 8 6 97t 40	TD 1 0 0 1 0 0 0 0 0 0 0 0 0 0 0 0 0 1 1 0
PUNT RET. Schwedes Stradford Gibson DOLPHINS OPPONENTS  KICKOFF RET. Logan Hampton Reaves Schwedes Faaola Kinchen A. Brown Williams Davenport Ahrens Goode Brudzinski DOLPHINS OPPONENTS  SCORING	NO.  18 14 1 33 26  NO.  24 17 6 3 2 2 2 1 1 1 1 61 63  Ru Pa	YDS. 210 129 -1 338 256  YDS. 613 303 84 24 300 26 9 21 19 10 8 6 1153 1215	AVG. 11.7 9.2 -1.0 10.2 9.8 AVG. 25.5 17.8 14.0 8.0 4.5 21.0 19.0 8.0 6.0 18.9 19.3	LG 70t 19 -1 70t 18 LG 97t 34 222 13 17 17 9 21 19 10 8 6 97t 40	TD 1 0 0 TD 1 0 0 0 0 0 0 0 0 0 0 TD 0 TP
PUNT RET. Schwedes Stradford Gibson OPPONENTS KICKOFF RET. Logan Hampton Reaves Schwedes Faaola Kinchen A. Brown Williams Davenport Ahrens Goode Brudzinski OPPONENTS SCORING Stoyanovich	NO.  18 14 1 33 26  NO.  24 17 6 3 2 2 2 1 1 1 1 61 63  Ru Pa	YDS. 210 129 -1 338 256 256 613 303 84 24 30 26 9 21 19 10 8 6 1153 1215	AVG. 11.7 9.2 -1.0 10.2 9.8 AVG. 25.5 17.8 14.0 8.0 4.5 21.0 19.0 8.0 6.0 18.9 19.3	LG 70t 19 -1 70t 18 LG 97t 34 222 13 17 17 9 21 19 10 8 6 97t 40	TD 1 0 0 TD 1 0 0 0 0 0 0 0 0 0 0 0 0 0 0 0 0 0 0
PUNT RET. Schwedes Stradford Gibson DOLPHINS OPPONENTS  KICKOFF RET. Logan Hampton Reaves Schwedes Faaola Kinchen A Brown Williams Davenport Ahrens Goode Brudzinski DOLPHINS OPPONENTS  SCORING Stoyanovich Clayton	NO.  18 14 1 33 26 NO.  24 17 6 3 2 2 2 1 1 1 6 1 63 Ru Pa	YDS. 210 1299 -1 3388 256  YDS. 613 303 844 244 303 266 9 21 119 10 8 6 6 1153 1215	AVG. 11.7 9.2 -1.0 10.2 9.8  AVG. 25.5 17.8 8.0 15.0 13.0 15.0 19.0 10.0 6.0 18.9 19.3  AT F(39) 19/2	LG 70t 19 -1 70t 18 LG 97t 34 22 13 17 17 9 21 19 10 8 6 97t 40	TD 1 0 0 TD 0 0 0 0 0 0 0 0 0 0 0 0 0 0 0 0
PUNT RET. Schwedes Stradford Gibson DOLPHINS PopPONENTS KICKOFF RET. Logan Hampton Reaves Schwedes Faaola Kinchen A Brown Williams Davenport Ahrens Goode Brudzinski DOLPHINS DOPPONENTS SCORING Stoyanovich Clayton Jensen Smith Smith	NO.  18 14 1 33 26  NO.  24 17 6 3 2 2 2 1 1 1 1 61 63  Ru Pa 0 0 0 0 0 6 6 6 0 0 6 6 6 0	YDS. 210 129 -1 338 256  YDS. 613 303 84 24 24 30 26 6 9 1153 1215	AVG. 11.7 9.2 -1.0 10.2 9.8 AVG. 25.5 17.8 8.0 15.0 13.0 13.0 19.0 8.0 6.0 19.0 19.0 19.0 19.0 19.0 19.0 19.0 19	LG 70t 19 -1 70t 18  LG 97t 34 42 21 13 17 17 9 10 8 6 97t 40 6 6 0 0 0 0 0 0	TD 1 0 0 TD 1 0 0 0 0 0 0 0 0 0 0 0 0 0 0 0 0 0 0
PUNT RET. Schwedes Stradford Gibson DOLPHINS OPPONENTS  KICKOFF RET. Logan Hampton Reaves Schwedes Faaola Kinchen A. Brown Williams Douenport Ahrens Goode Brudzinski DOLPHINS OPPONENTS  SCORING Stoyanovich Clayton Jensen Smith Jensen Smith A. Brown	NO.  18 14 1 1 33 26  NO.  24 17 6 3 2 2 2 1 1 1 1 61 63  Ru Pa 0 0 0 9 0 6 6 0 0 0 0 5	YDS. 210 129 -1 338 256 YDS. 613 303 84 4 30 26 6 9 21 1153 1215 RRt F 0 38/0 0 0 0 0 0 0 0 0 0	AVG. 11.7 9.2 -1.0 10.2 9.8 AVG. 25.5 15.0 13.0 4.5 19.0 10.0 10.0 10.0 10.0 10.0 10.0 10.0	LG 70t 19 -1 70t 18 LG 97t 34 22 13 17 17 9 21 10 8 6 97t 40 0 0 0 0 0 0 0 0 0 0 0 0	TD 1 0 0 TD 1 0 0 0 0 0 0 0 0 0 0 0 0 0 0 0 0 0 0
PUNT RET. Schwedes Stradford Gibson DOLPHINS PopPONENTS KICKOFF RET. Logan Hampton Reaves Schwedes Faaola Kinchen A Brown Williams Davenport Ahrens Goode Brudzinski DOLPHINS DOPPONENTS SCORING Stoyanovich Clayton Jensen Smith Smith	NO.  18 14 1 33 26  NO.  24 17 6 3 2 2 2 1 1 1 1 61 63  Ru Pa 0 0 0 0 0 6 6 6 0 0 6 6 6 0	YDS. 210 129 -1 338 256 YDS. 613 303 84 4 30 26 6 9 21 1153 1215 RRt F 0 38/0 0 0 0 0 0 0 0 0 0	AVG. 25.5 17.8 0 15.0 10.0 15.0 16.0 17.0 17.0 17.0 17.0 17.0 17.0 17.0 17	LG   70t   19	TD 1 0 0 TD 1 0 0 0 0 0 0 0 0 0 0 0 0 0 0 0 0 0 0

DOLPHINS OPPONENTS				8/39 19 2/43 25			
Team	0	0	0	0	0	1	2
Stradford	1	0	0	0	0	0	6
Duper	0	1	0	0	0	0	6
Davenport	1	0	0	0	0	0	6
Banks	0	1	0	0	0	0	6
Schwedes	0	1	1	0	0	0	12
Marino	2	0	0	0	0	0	12
Logan	0	0	2	0	0	0	12

FIELD GOALS	1-19	20-29	30-39	40-4	950+
Stoyanovich	1/1	8/8	5/6	4/8	1/3
DOLPHINS OPPONENTS			5/6 0/12		1/3 1/3

#### SACKS

Cross 10.0, Green 7.5, Sochia 5.0, Bosa 2.0, Kumerow 2.0, Offerdahl 1.5, Ahrens 1.0, Cline 1.0, Frye 1.0, Graf 1.0, Hobley 1.0, Junior 1.0, Krauss 1.0, Lankford 1.0, Thomas 1.0, Williams 1.0. TEAM 1.0.

DOLPHINS 39.0, OPPONENTS 10.0

#### STARTERS OFFENSE

WR - Mark Duper (14), Fred Banks (2) LT - Jeff Dellenbach (15), Louis Cheek (1)

LG - Roy Foster (16)

C - \*Jeff Ulhenhake (15), Jeff Dellenbach (1)

RG - Harry Galbreath (14), Tom Toth (2) RT - Ronnie Lee (15), Mark Dennis (1)

TE - Ferrell Edmunds (16)

WR - Mark Clayton (15), Fred Banks (1)

QB – Dan Marino (16)

RB - \*Sammie Smith (12), Troy Stradford (4) FB - Tom Brown (7), Marc Logan (4), Ron

Davenport (3), Jim Jensen (1), Nuu Faaola (1)

### DEFENSE

LDE - T.J. Turner (11), John Bosa (3), Jackie Cline (2) NT - Brian Sochia (16)

RDE - Jeff Cross (16)

LOLB – E.J. Junior (12), Rick Graf (4) LILB – John Offerdahl (8), David Ahrens (8)

RILB - Barry Krauss (12), Greg Clark (4) ROLB – Hugh Green (16) LCB – Paul Lankford (16)

RCB - William Judson (14), Rodney Thomas (2)

SS – Jarvis Williams (16)

FS – \*Louis Oliver (13), Liffort Hobley (3)

\* Indicates Rookie

PASSING	ATT.	COMP.	YDS.	PCT.	TD	INT.	LG	SCK/LST	RATING
Marino	550	308	3997	56.0	24	22	78t	10/86	76.9
Secules	50	22	286	44.0	1	3	44t	0/0	44.3
Jensen	1	1	19	100.0	1	0	19t	0/0	158.3
DOLPHINS OPPONENTS	601 513	331 315	4302 3811	55.1 61.4	26 21	25 15	78t 63t	10/86 39/268	74.9 85.7

T. Brown ......

Faaola .....

Clayton .....

Roby .....

Marino.....

DOLPHINS .... 400 1330 OPPONENTS 493 2153

13 26 2.0

10 5.0 5 0

9 3.0 11 0

0.0 0 0

-0.5

2 2 25 10

4.4 33 19

2

### 1990 FINAL STATISTICS (12-4)

	OPPONE	ENT	SCORE	- W/	L ATT.
9/9	at New E	nglan	d 27-2		45,305
9/16	BUFFALO	) <sup>-</sup>	30-7	' W	68,142
9/23	at N.Y. G	iiants	3-2	20 L	76,483
9/30	at Pittsbu	urah	28-6		54,691
10/7	N.Y. JET		20-1	6 W	69,678
10/18	NEW EN				
10/28	at Indian		27-7		
11/4	PHOENIX		23-3		
11/11	at N.Y. J				
			17-3		
11/19	L.A. RAID		10-1		70,553 70,225
11/25	at Clevel		30-1		/0,225
12/2	at Washii		20-4		53,599
12/9	PHILADE	LPHIA	23-2	20(OT) W	67,034
12/16	SEATTLE		24-1	7 W	57,851
12/23	at Buffalo	)	14-2		80,235
12/30	INDIANA	APOLIS	23-1	7 W	59,547
TEAM	STATISTI	CS		MIA.	OPP.
	FIRST D		- <del></del>	303	268
	Rushing			90	110
By I	assing			190	145
Dy 1	assiriy			23	145
by r	enalty				
	d Down:				79/207
	rth Down			10/13	7/18
	NET YA			5047	4547
	rage Per			315.4	284.2
Tota	al Plays			975	968
Ave	rage Per	Play		5.2	4.7
NET Y	ARDS RUS	SHÍNG	i	1535	1831
	rage Per			95.9	114.4
	al Rushes			420	461
	ARDS PA			3512	2716
Avo	man Por				
Ave	rage Per	Game		219.5	169.8
Tacl	kled/Yard	Game s Lost.		219.5 16/99	169.8 45/348
Tacl Gro	kled/Yard ss Yards	Game s Lost.		219.5 16/99 3611	169.8 45/348 3064
Tacl Gro Atte	kled/Yard ss Yards empts/Co	Game s Lost. mpleti	ons	219.5 16/99 3611 539/310	169.8 45/348 3064 462/257
Gro Atte Con	kled/Yard ss Yards empts/Co npletion F	Game s Lost. mpleti Percen	ons	219.5 16/99 3611 539/310 57.5	169.8 45/348 3064 462/257 55.6
Tacl Gro Atte Con Had	kled/Yard ss Yards empts/Co npletion F I Intercep	Game s Lost. mpleti Percen ted	ons tage	219.5 16/99 3611 539/310 57.5 12	169.8 45/348 3064 462/257 55.6 19
Tacl Gro Atte Con Had PUNTS	kled/Yard ss Yards empts/Co npletion F I Intercep S/AVERAC	Game s Lost. mpleti Percen ted	ons tage	219.5 16/99 3611 539/310 57.5 12 72/42.0	169.8 45/348 3064 462/257 55.6 19 75/40.0
Tacl Gro Atte Con Had PUNTS PENAI	kled/Yard ss Yards empts/Con npletion F I Intercep S/AVERAC TIFS/YAR	Game s Lost. mpleti Percen ted GE	ons tage	219.5 16/99 3611 539/310 57.5 12 72/42.0	169.8 45/348 3064 462/257 55.6 19 75/40.0 95/759
Tacl Gro Atte Con Had PUNTS PENAI	kled/Yard ss Yards empts/Con npletion F I Intercep S/AVERAC TIFS/YAR	Game s Lost. mpleti Percen ted GE	ons tage	219.5 16/99 3611 539/310 57.5 12 72/42.0	169.8 45/348 3064 462/257 55.6 19 75/40.0
Tacl Gro Atte Con Had PUNTS PENAI	kled/Yard ss Yards empts/Con npletion F I Intercep S/AVERAC TIFS/YAR	Game s Lost. mpleti Percen ted GE	ons tage	219.5 16/99 3611 539/310 57.5 12 72/42.0 64/486 33/15	169.8 45/348 3064 462/257 55.6 19 75/40.0 95/759
Tack Gro Atte Con Had PUNTS PENAL FUMBI TOUCI	kled/Yard ss Yards empts/Con npletion F I Intercep S/AVERAC .TIES/YAF LES/BALL HDOWNS	Game s Lost. mpleti Percen ted SE RDS LOST	ons	219.5 16/99 3611 539/310 57.5 12 72/42.0 64/486 33/15 39	169.8 45/348 3064 462/257 55.6 19 75/40.0 95/759 23/8
Tacl Gro Atte Con Had PUNTS PENAL FUMBI TOUCI By F	kled/Yard ss Yards empts/Coi npletion F I Intercep S/AVERAC _TIES/YAF LES/BALL HDOWNS Rushing	Game s Lost. mpleti Percen ted SE LOST	onstage	219.5 16/99 3611 539/310 57.5 12 72/42.0 64/486 33/15 39 13	169.8 45/348 3064 462/257 55.6 19 75/40.0 95/759 23/8 26 11
Tacl Gro Atte Con Had PUNTS PENAL FUMBI TOUCI By F By F	kled/Yard ss Yards empts/Con npletion F I Intercep S/AVERAC .TIES/YAF LES/BALL HDOWNS	Game s Lost. mpleti Percen ted SE LOST	onstage	219.5 16/99 3611 539/310 57.5 12 72/42.0 64/486 33/15 39	169.8 45/348 3064 462/257 55.6 19 75/40.0 95/759 23/8 26
Tacl Gro Atte Con Had PUNTS PENAL FUMBI TOUCI By F By F	kled/Yard ss Yards empts/Coi npletion F I Intercep 6/AVERAC TIES/YAF LES/BALL HDOWNS Rushing Passing Returns	Game s Lost Percen ted SE LOST	ons! tage	219.5 16/99 3611 539/310 57.5 12 72/42.0 64/486 33/15 39 13 21 5	169.8 45/348 3064 462/257 55.6 19 75/40.0 95/759 23/8 26 11 14
Tacl Gro Atte Con Had PUNTS PENAL FUMBI TOUCI By F By F By F	kled/Yard ss Yards empts/Coi npletion F I Intercep S/AVERAC TIES/YAF LES/BALL HDOWNS Rushing Returns By Quart HINS	Game s Lost. mpleti Percen ted	onstage	219.5 16/99 3611 539/310 57.5 12 72/42.0 64/486 33/15 39 13 21 5	169.8 45/348 3064 462/257 55.6 19 75/40.0 95/759 23/8 26 11 14 1 0TTotal
Tacl Gro Atte Con Had PUNTS PENAL FUMBI TOUCI By F By F By F	kled/Yard ss Yards empts/Coi npletion F I Intercep S/AVERAC TIES/YAF LES/BALL HDOWNS Rushing Passing Returns By Quart	Game s Lost. mpleti Percen ted	onstage	219.5 16/99 3611 539/310 57.5 12 72/42.0 64/486 33/15 39 13 21 5	169.8 45/348 3064 462/257 55.6 19 75/40.0 95/759 23/8 26 11 14 1 0TTotal
Tack Gro Atte Con Had PUNTS PENAL FUMBI TOUCI By F By F By F	kled/Yard ss Yards syards mpts/Coin npletion F I Intercep I Intercep I Intercep Kayen LES/BALL HDOWNS Rushing Passing Returns By Quart HINS NENTS	Game s Lost. mpleti Percen ted	ons tage 2	219.5 16/99 3611 539/310 57.5 12 72/42.0 64/486 33/15 39 13 21 5	169.8 45/348 3064 462/257 55.6 19 75/40.0 95/759 23/8 26 11 14 1 0TTotal
Tacl Gro Atte Con Had PUNTS PENAL FUMBI TOUCI By F By F By F Score DOLPI OPPO	kled/Yard ss Yards syards mpts/Coin npletion F I Intercep I Intercep I Intercep Kayen LES/BALL HDOWNS Rushing Passing Returns By Quart HINS NENTS	Game s Lostmpletic Percented	ons tage 2 113 108	219.5 16/99 3611 539/310 57.5 12 72/42.0 64/486 33/15 39 13 21 5 3 4 77 83 39 65	169.8 45/348 45/348 462/257 55.6 19 75/40.0 95/759 23/8 26 11 14 1 OTTotal 3 336 0 242 LG TD
Tacl Gro Attec Con Hadd PUNTS PENAL FUMB TOUC By F By F By F By F Score DOLPI OPPO	kled/Yard ss Yards ss Yards ss Yards ss Yards fil Intercep	Game s Lost. mpleti Percen ted 60 60 30 NO.	ons tage 2 113 108 YDS.	219.5 16/99 3611 5339/310 57.5 12 72/42.0 64/486 33/15 39 13 21 5 77 83 39 65 AVG.	169.8 45/348 3064 462/257 55.6 19 75/40.0 95/759 23/8 26 11 14 1 0TTotal 3 336 0 242 LG TD
Tacl Gro Attec Com Had PUNTS FUNBL FUNBL TOUC By F By F By F OPPO OPPO	kled/Yard ss Yards sy Yards https://www.ssy klender kl	Game s Lost.  mpleti ercen ted 60 30  NO. 226 79	2 113 108 YDS. 831 317	219.5 16/99 3611 539/310 57.5 12 72/42.0 64/486 33/15 39 13 21 5 <b>3 4</b> 77 83 39 65 <b>AVG.</b>	169.8 45/348 3054 462/257 55.6 19 75/40.0 95/759 23/8 26 11 14 1  OTTotal 3 336 0 242  LG TD 33 8 17 2
Tacl Gro Attec Com Had PUNTS PENAL FOULCI By F By F By F DOLPI OPPO	kled/Yard ss Yards sempts/County pletion F I Intercep S/AVERAC TIES/YAR LES/BALL HDOWNS Rushing Passing Returns By Quart HIS NENTS NG	Game s Lost.  mpleti Percen GE	2 113 108 YDS. 831 317 138	219.5 16/99 36/11 359/310 57.5 12 72/42.0 64/486 33/15 39 13 21 5 <b>3 4</b> 77 83 39 65 <b>AVG.</b> 3.7	169.8 45/348 3064 462/257 55.6 19 75/40.0 95/759 23/8 26 11 14 1  OTTotal 3 3 36 0 242  LG TD 33 8 17 22 15 1
Tacl Groo Attee Con HUNTS PENAL FUMB TOUCL By F By F By F Score DOLPI OPPO RUSHI Logan Stradfc Paige:	kled/Yard ss Yards sempts/Coinpletion F I Intercep	Game s Lost.  mpleti Percen Percen GE  LOST S  100 NO. 226 79 37 32	2 113 108 YDS. 831 1317 138 95	219.5 16/99 3611 539/310 57.5 12 72/42.0 64/486 33/15 39 13 21 5 <b>3 4</b> 77 83 39 65 <b>AVG.</b> 3.7 4.0 3.0	169.8 45/348 3064 462/257 55.6 19 75/40.0 95/759 23/8 26 11 14 1  OTTotal 3 336 0 242  LG TD 33 8 17 2 15 1 11 12
Tacl Groon Attention Had PUNTS PENAL FUMBI TOUCI By F By F By F By F Core DOLPI OPPO RUSHI Smith . Logan Higgs.	kled/Yard ss Yards sy Yards sy Yards li Intercep sh/AVERAC TIES/YAR LES/BALL HDOWNS Rushing Passing Returns  By Quart HINS NENTS  NG	Game s Lost.  mpleti Percented 66 10 60 30  NO. 226 79 37 32 10	2 113 108 YDS. 831 317 138 95 67	219.5 16/99 3611 597,310 57.5 12 72/42.0 64/486 33/15 39 13 21 5 3 4 77 83 39 65 AVG. 3.7 4.0 3.7 3.0 6.7	169.8 45/348 3064 462/257 55.6 19 75/40.0 95/759 23/8 26 11 14 1 OTTotal 3 3386 0 242 LG TD 33 88 17 2 15 1 11 2 27 0
Tacl Gro Attet Con HUNTS PENAL FUMBI TOUC By F By F By F By F By F Penal Core Penal Pe	kled/Yard ss Yards sy Yards sy Yards lintercep lintercep K/AVERAC TIES/YAF LES/BALL HDOWNS Rushing Passing Returns By Quart HINS NENTS NG  s sy	Game s Lost.  Percented 60  Ref. 60  Ref. 79  37  32  10  8	2 113 108 YDS. 831 317 138 95 67 34	219.5 16/99 3611 539/310 57.5 7.5 72/42.0 64/486 33/15 39 65 39 65 AVG. 3.7 3.7 3.0 6.7 4.0	169.8 45/348 3064 462/257 55.6 19 75/40.0 95/759 23/8 26 11 14 1  OTTotal 33 336 0 242  LG TD 33 8 17 22 15 1 11 2 27 0 17 0
Tacl Groon Atter Com Hadd PUNTSPENAL By F By F By F By F By F By F By F By F	kled/Yard ss Yards ss Yards ss Yards ss Yards ss Yards lintercep (ATES/YAF LES/BALL HDOWNS Rushing Passing Returns By Quart HINS NENTS NG ord	Game s Lost	2 113 108 YDS. 831 317 138 95 67 34 29	219.5 16/99 3611 539/310 57.5 12 72/42.0 33/15 39 13 21 5 39 65 39 65 39 65 39 65 39 65 39 65 39 65 39 65 39 65 39 65 39 65 39 13 39 65 39 65 39 65 49 49 49 49 49 49 49 49 49 49 49 49 49	169.8 45/348 3064 462/257 55.6 199 75/40.0 95/759 23/8 26 11 14 4 1  OTTotal 33 38 17 2 15 1 11 2 27 0 17 0 17 0
Tacl Gro Attec Con Had PUNTS PENAL FUMBI By F By F By F Score DOLPI OPPO PRUSHI Smith. Logan Stradfo Paige. Higgs. Secule	kled/Yard ss Yards ss Yards ss Yards ss Yards ss Yards ss Yards lintercep filintercep fili	Game s Lost	2 113 108 YDS. 831 317 138 95 67 34 29 14	219.5 16/99 3611 1539/310 157.5 12 72/42.0 64/486 33/15 57 39 13 21 15 5 5 5 6 6 7 6 7 6 7 6 7 6 7 6 7 6 7 6	169.8 45/348 462/257 55.6 19 95/759 23/88 11 1 4 1 1 2 2 7 0 15 0 15 0 15 0 15 0 15 0 15 0 15 0
Tacl Gror Attec Con Had PUNTS PENAL FENAL FENAL FOUC By F By F By F By F By F By F By F By F	kled/Yard ss Yards ss Yards ss Yards ss Yards ss Yards splettin Fi I Intercep //AVERAC LTIES/YAFL LES/BALL HDOWNS Rushing Passing Returns By Quart HINS NENTS NG sc cd sc	Game s Lost	2 113 108 YDS. 831 317 138 95 67 34 29	219.5 16/99 3611 539/310 57.5 12 72/42.0 64/486 33/15 5 3 3 4 77 83 339 65 AVG. 3.7 3.0 6.7 4.0 6.7 4.8 8.0	169.8 45/348 45/3484 462/257 55.6 19 75/40.0 95/759 23/8 26 11 1 1 1 2 27 0.0 242 LG TD 15 0.0 55 0.0 58 8 0
Tacl Gro Attee Gro Had PUNTST FENMB FENMB FOUCI By F By F By F By F By F By F By F By F	kled/Yards ss Yards mpts/Co npletion F I Intercep S/AVERAC TIES/YAF LES/BALL HDOWNS Rushing Passing NENTS NENTS NO NG S S S S S S S S S S S S S S S S S S	Game s Lost	2 113 108 YDS. 831 317 138 95 67 34 29 14	219.5 16/99 3611 1539/310 157.5 12 72/42.0 64/486 33/15 57 39 13 21 15 5 5 5 6 6 7 6 7 6 7 6 7 6 7 6 7 6 7 6	169.8 45/348 462/257 55.6 19 95/759 23/88 11 1 4 1 1 2 2 7 0 15 0 15 0 15 0 15 0 15 0 15 0 15 0
Tacl Gro Attee Gro Had PUNTST FENMB FENMB FOUCI By F By F By F By F By F By F By F By F	kled/Yards ss Yards mpts/Co npletion F I Intercep S/AVERAC TIES/YAF LES/BALL HDOWNS Rushing Passing NENTS NENTS NO NG S S S S S S S S S S S S S S S S S S	Game s Lost	2 113 108 YDS. 831 317 138 95 67 34 29 14 8 6	219.5 16/99 3611 57.5 12 72/42.0 33/15 33/15 39 13 21 5 5 3 4 40 3.7 4.0 3.7 4.0 3.7 4.0 3.7 4.0 3.7 4.0 3.7 4.0 3.7 4.0 3.7 4.0 3.7 4.0 4.0 4.0 4.0 4.0 4.0 4.0 4.0 4.0 4.0	149/84 45/348 3064 462/257 55.66 19 95/759 23/8 266 11 14 1 1 1 2 27 0 0 15 0 0 0 5 0 0 0 5 0 0 0 5 0 0 0 5 0 0 0 5 0 0 0 5 0 0 0 5 0 0 0 5 0 0 0 5 0 0 0 5 0 0 0 5 0 0 0 5 0 0 0 5 0
Tacl Gro Attee Con Had PUNTS PENAL FENAL FOUCI By F By F By F By F Core DOLPI OPPO RUSHI Smith. Logan Stradfo Paiges. Secuel Martini Martini Jenser Banks.	kled/Arat ss Yards. ss Yards. ss Yards. ss Yards. ss Yards. li Intercepe you will be you w	Game s Lost.  mpleti Percen ted  RDS  NO. 226 79 37 32 10 8 16 5 1 4 1	2 113 108 YDS. 831 317 317 318 95 67 34 29 14 8 6 6 3	219.5 16/99 3611 539/310 57.5 12 72/42.0 3 33/15 339 65 3 4 4 3 33/15 339 65 3 7 4 3 3 1.8 8 8.0 1.5 3 3.0	149/84 45/348 3064 462/2575 55.6. 19 75/40.0 95/759 23/8 266 111 14 1 1 1 2 2 2 15 15 2 15 5 0 0 8 8 0 0 2 0 0 8 0 2 0 0 3 3 0 8
Tacl Groot Attee Con Hace PUNTST PENAL FUMBI TOUCI By F By F By F Score DOLPI OPPO RUSHI Kardic Faige. Higgs. Secule Limbri Martin Martin Jenser Banks. Edmur	kled/Yard ss Yards ss Yards s Yards i Interceppe//AVERAC ITES/YAR HDOWN SVERH HDO	Game s Lost	2 113 108 YDS. 831 317 138 67 34 29 14 8 6 6 3 3	219.5 5 16/99 3611 539/310 57.5 12 72/42.0 64/486 33/15 3 4 777 83 39 65  AVG. 3.7 4.0 6.7 3.0 6.7 3.0 6.7 3.0 6.7 3.0 6.7 3.0 6.7 3.0 6.7 3.0 6.7 6.7 6.7 6.7 6.7 6.7 6.7 6.7 6.7 6.7	149/84 45/348 3064 462/257 55.6 19 75/40.0 59 75/759 23/8 266 11 14 14 15 15 12 27 0 15 15 12 27 0 15 0 0 2 0 0 2 0 0 2 0 0 2 0 0 2 0 0 7-7 0 0 0 -7 0 0 0 -7 0 0
Tacl Groot Attee Con Had PUNTST PENAL FUMB TOUCI By F By F By F Score DOLPI OPPO RUSHI Smith. Logan Higgs. Secule Limbri Martin Jenser Banks. Edmur DOLPI	kled/Arat ss Yards. ss Yards. ss Yards. ss Yards. ss Yards. li Intercepe you will be you w	Game s Lost.  mpleti Percen ted  RDS  NO. 226 79 37 32 10 8 16 5 1 4 1	2 113 108 YDS. 831 317 317 318 95 67 34 29 14 8 6 6 3	219.5 16/99 3611 539/310 57.5 12 72/42.0 3 33/15 339 65 3 4 4 3 33/15 339 65 3 7 4 3 3 1.8 8 8.0 1.5 3 3.0	149/84 45/348 3064 462/2575 55.6. 19 75/40.0 95/759 23/8 266 111 14 1 1 1 2 2 2 15 15 2 15 5 0 0 8 8 0 0 2 0 0 8 0 2 0 0 3 3 0 8

DECENTIAL	110	VDC	11/6		
RECEIVING	NO.	YDS.	AVG.	LG	TD
Duper	52 44	810 365	15.6 8.3	69t 18	5 1
Jensen Paige	35	247	7.1	17t	4
Clayton	32	406	12.7	43	3
Edmunds	31	446	14.4	35	1
Stradford	30	257	8.6	23	0
Martin	29	388	13.4	45	2
Pruitt Banks	13 13	235 131	18.1 10.1	35t 23	3
Smith	11	134	12.2	23 53t	1
Logan	7	54	7.7	12	ò
Schwedes	6	66	11.0	19	1
Limbrick	4	23	5.8	9	0
A. Brown	3	49	16.3	24	0
DOLPHINS	310	3611	11.6	69t	21
OPPONENTS	257	3064	11.9	64t	14
INTERCEPTION	SNO.	YDS.	AVG.	LG	TD
Oliver	5	87	17.4	35	0
Williams	5	82	16.4	42t	1
McKyer	4	40	10.0	21	0
Glenn Offerdahl	2	31	15.5	31t	1
Hobley	1	28 15	28.0 15.0	28 15	0
Kumerow	1	5	5.0	5	0
DOLPHINS	19	288	15.2	42t	2
OPPONENTS	12	184	15.3	73	0
PUNTING	NO.	YDS.	AVG.	LG	BK
Roby	72	3022	42.0	62	0
DOLPHINS	72	3022	42.0	62	0
OPPONENTS	75	3001	40.0	63	1
PUNT RET.	NO.	YDS.	AVG.	LG	TD
Martin		140	5.4	35	0
	26				0
Schwedes	26 9	89	9.9	23	U
Schwedes Stradford	9	89 4	1.3	4	0
Schwedes Stradford Williams	9 3 1	89 4 0	1.3 0.0	4	0
Schwedes Stradford Williams  DOLPHINS	9 3 1	89 4 0 <b>233</b>	1.3 0.0 <b>6.0</b>	4 0 <b>35</b>	0
Schwedes Stradford Williams	9 3 1	89 4 0	1.3 0.0	4	0
Schwedes Stradford Williams  DOLPHINS	9 3 1	89 4 0 <b>233</b>	1.3 0.0 <b>6.0</b>	4 0 <b>35</b>	0
Schwedes Stradford Williams  DOLPHINS OPPONENTS	9 3 1 <b>39</b> <b>40</b> <b>NO</b> .	89 4 0 233 397	1.3 0.0 <b>6.0</b> <b>9.9</b>	4 0 35 36 LG 35	0 0 0
Schwedes Stradford Williams DOLPHINS OPPONENTS KICKOFF RET. Logan Higgs	9 3 1 <b>39</b> <b>40</b> <b>NO.</b> 20 10	89 4 0 <b>233</b> <b>397</b> <b>YDS.</b> 367 210	1.3 0.0 6.0 9.9 AVG. 18.4 21.0	4 0 35 36 LG 35 30	0 0 0 0 0
Schwedes Stradford Williams DOLPHINS OPPONENTS  KICKOFF RET. Logan Higgs Stradford	9 3 1 <b>39</b> <b>40</b> <b>NO.</b> 20 10 3	89 4 0 <b>233</b> <b>397</b> <b>YDS.</b> 367 210 56	1.3 0.0 6.0 9.9 AVG. 18.4 21.0 18.7	4 0 35 36 LG 35 30 21	0 0 0 0 0 TD
Schwedes Stradford Williams DOLPHINS OPPONENTS  KICKOFF RET. Logan Higgs Stradford Schwedes	9 3 1 <b>39</b> <b>40</b> <b>NO.</b> 20 10 3 2	89 4 0 233 397 YDS. 367 210 56 52	1.3 0.0 6.0 9.9 AVG. 18.4 21.0 18.7 26.0	35 36 LG 35 30 21 30	0 0 0 0 TD 0 0
Schwedes Stradford	9 3 1 <b>39</b> <b>40</b> <b>NO.</b> 20 10 3	89 4 0 <b>233</b> <b>397</b> <b>YDS.</b> 367 210 56	1.3 0.0 6.0 9.9 AVG. 18.4 21.0 18.7	4 0 35 36 LG 35 30 21	0 0 0 0 0 TD
Schwedes Stradford	9 3 1 <b>39</b> <b>40</b> <b>NO.</b> 20 10 3 2 2	89 4 0 233 397 YDS. 367 210 56 52 30	1.3 0.0 6.0 9.9 AVG. 18.4 21.0 18.7 26.0 15.0	35 36 LG 35 30 21 30 30	0 0 0 0 0 TD 0 0
Schwedes Stradford Williams DOLPHINS OPPONENTS  KICKOFF RET. Logan Higgs Stradford Schwedes Collins Adams. Paige Kinchen	9 31 39 40 NO. 20 10 3 2 2 2 2 1 1	89 4 0 233 397 YDS. 367 210 56 52 30 16 18 16	1.3 0.0 <b>6.0</b> <b>9.9</b> <b>AVG.</b> 18.4 21.0 18.7 26.0 15.0 8.0 18.0 16.0	35 36 35 30 21 30 30 10 18 16	0 0 0 0 0 0 0 0 0 0 0
Schwedes Stradford	9 31 39 40 NO. 20 10 3 2 2 2 1 1 1	89 4 0 233 397 YDS. 367 210 56 52 30 16 18 16 9	1.3 0.0 6.0 9.9 AVG. 18.4 21.0 18.7 26.0 15.0 8.0 16.0 9.0	4 0 35 36 35 30 21 30 30 10 18 16 9	0 0 0 0 0 TD 0 0 0 0
Schwedes Stradford Williams DOLPHINS OPPONENTS  KICKOFF RET. Logan Higgs Stradford. Schwedes Collins Addams Paige Kinchen Sims. Graf	9 3 1 39 40 NO. 20 10 3 2 2 2 1 1 1 1	233 397 YDS. 367 210 56 52 30 16 18 16 9	1.3 0.0 6.0 9.9 AVG. 18.4 21.0 18.7 26.0 15.0 8.0 16.0 9.0 6.0	4 0 35 36 LG 35 30 21 30 30 10 18 16 9	0 0 0 0 0 0 0 0 0 0 0 0 0 0
Schwedes Stradford Williams DOLPHINS OPPONENTS  KICKOFF RET. Logan Higgs Stradford Schwedes Collins Adams Paige Kinchen Sims Graf DOLPHINS	9 3 1 39 40 NO. 20 10 3 2 2 2 1 1 1 1 1	89 4 0 233 397 YDS. 367 210 56 52 30 16 18 16 9 6	1.3 0.0 <b>6.0</b> <b>9.9</b> 18.4 21.0 18.7 26.0 15.0 8.0 16.0 9.0 6.0	4 0 35 36 LG 35 30 21 30 30 10 18 16 9 6	0 0 0 0 0 0 0 0 0 0 0 0 0 0 0 0 0 0 0
Schwedes Stradford Williams DOLPHINS OPPONENTS  KICKOFF RET. Logan Higgs Stradford. Schwedes Collins Addams Paige Kinchen Sims. Graf	9 3 1 39 40 NO. 20 10 3 2 2 2 1 1 1 1	233 397 YDS. 367 210 56 52 30 16 18 16 9	1.3 0.0 6.0 9.9 AVG. 18.4 21.0 18.7 26.0 15.0 8.0 16.0 9.0 6.0	4 0 35 36 LG 35 30 21 30 30 10 18 16 9	0 0 0 0 0 0 0 0 0 0 0 0 0 0
Schwedes Stradford Williams DOLPHINS OPPONENTS  KICKOFF RET. Logan Higgs Stradford Schwedes Collins Adams Paige Kinchen Sims Graf DOLPHINS	9 3 1 39 40 NO. 20 10 3 2 2 2 2 1 1 1 1 1 1 1 1 1 1 1 1 1 1 1	89 4 0 233 397 YDS. 367 210 56 52 30 16 18 16 9 6	1.3 0.0 <b>6.0</b> <b>9.9</b> 18.4 21.0 18.7 26.0 15.0 8.0 16.0 9.0 6.0	35 36 35 30 21 30 30 10 18 16 9 6	0 0 0 0 0 0 0 0 0 0 0 0 0 0 0 0 0 0 0
Schwedes Stradford Williams DOLPHINS OPPONENTS  KICKOFF RET. Logan Higgs Stradford Schwedes Collins Adams Paige Kinchen Sims Graf DOLPHINS OPPONENTS  SCORING Stoyanovich	9 3 1 39 40 NO. 20 10 3 3 2 2 2 2 1 1 1 1 1 1 1 1 1 1 1 1 1 1	889 4 0 233 397 YDS. 367 210 56 52 30 16 18 16 9 0 18 19 10 10 10 10 10 10 10 10 10 10	1.3 0.0 6.0 9.9 18.4 21.0 18.7 26.0 15.0 8.0 16.0 9.0 6.0 18.1 20.6 24T F	4 0 0 35 36 LG 35 30 21 30 10 18 16 9 6 S 38 G S	0 0 0 0 0 0 0 0 0 0 0 0 0 0 0 0 0 0 0
Schwedes Stradford Williams DOLPHINS OPPONENTS  KICKOFF RET. Logan Higgs. Stradford Schwedes Collins Adams Paige Kinchen Sims Graf DOLPHINS OPPONENTS  SCORING Stoyanovich Smith	9 31 1 39 40 NO. 20 10 3 3 2 2 2 2 1 1 1 1 1 1 1 4 3 5 3 8 8 8 8 8 8 8 8 8 8 8 8 8 8 8 8 8	899 4 0 0 2333 3977 YDS. 3677 2100 566 522 330 166 188 166 9 9 6 7800 1092 Fig. 1 0 37/0 0 0 0 0 0 0 0 0 0 0 0 0 0 0 0 0 0 0	1.3 0.0 6.0 9.9 AVG. 18.4 21.0 15.0 8.0 9.0 6.0 18.1 20.6 AT F 37 21/2	4 0 35 36 LG 35 30 21 30 30 10 18 16 9 6 35 38 G S 25 0 0 0	0 0 0 0 0 0 0 0 0 0 0 0 0 0 0 0 0 0 0
Schwedes Stradford Williams DOLPHINS OPPONENTS  KICKOFF RET. Logan Higgs Stradford Schwedes Collins Adams Paige Kinchen Sims Graf DOLPHINS OPPONENTS  SCORING  Stoyanovich Smith Paige	9 3 1 39 40 NO. 20 10 3 2 2 2 2 1 1 1 1 1 1 4 3 5 3 8 8 8 8 8 8 8 8 8 8 8 8 8 8 8 8 8	89 4 0 233 397 YDS. 367 210 56 52 30 16 18 16 780 1092 1 Rt F 0 0 0	1.3 0.0 6.0 9.9 AVG. 18.4 21.0 18.7 26.0 18.0 16.0 9.0 16.0 12.0 16.0 16.0 0 0 0 0 0 0 0 0 0 0 0 0 0 0 0 0 0 0	4 0 35 36 LG 35 30 21 30 30 10 18 16 9 6 35 38 G S 25 0 0 0 0 0 0	0 0 0 0 0 0 0 0 0 0 0 0 0 0 0 0 0 0 0
Schwedes Stradford	9 31 1 39 40 20 10 3 3 2 2 2 2 1 1 1 1 1 1 1 1 1 1 1 1 1 1	89 4 0 0 233 397 YDS. 367 210 56 52 30 16 18 16 9 6 780 1092 Rt F 0 0 37/0 0 0 0 0	1.3 0.0 6.0 9.9 AVG. 18.4 21.0 15.0 8.0 9.0 6.0 18.1 20.6 AT F 0 0 0	35 36 LG 35 30 21 30 30 30 10 18 16 9 6 35 38 G S 0 0 0 0 0 0 0 0 0	0 0 0 0 0 0 0 0 0 0 0 0 0 0 0 0 0 0 0
Schwedes Stradford Williams  DOLPHINS OPPONENTS  KICKOFF RET. Logan Higgs Stradford Schwedes Collins Adams Paige Kinchen Sims OPPONENTS  CORING  Stoyanovich Smith Paige Duper Clayton	9 3 1 39 40 NO. 20 10 3 2 2 2 2 1 1 1 1 1 1 4 3 5 3 8 8 8 8 8 8 8 8 8 8 8 8 8 8 8 8 8	889 4 4 4 233 397 YDS. 367 210 56 52 300 16 18 18 16 6 780 1092	1.3 0.0 6.0 9.9 AVG. 18.4 21.0 18.7 26.0 18.0 16.0 9.0 16.0 12.0 16.0 16.0 0 0 0 0 0 0 0 0 0 0 0 0 0 0 0 0 0 0	4 0 35 36 LG 35 30 21 30 30 10 18 16 9 6 35 38 G S 25 0 0 0 0 0 0	0 0 0 0 0 0 0 0 0 0 0 0 0 0 0 0 0 0 0
Schwedes Stradford	9 3 1 1 39 40 NO. 20 110 3 3 2 2 2 1 1 1 1 1 1 43 53 Ru Pe 1 2 4 4 0 5 0 0 3 3 0 2 2 0 0	889 4 4 0 0 233 397 YDS. 367 210 56 52 30 16 18 16 9 6 1092 Rt F 0 37/0 0 10 0 10 0 10 0 10 0 10 0 10 0 10 0	1.3 0.0 6.0 9.9 9.9 21.0 18.7 26.0 15.0 18.0 16.0 6.0 18.1 20.6 20.6	35 36 LG 35 30 30 10 18 16 9 6 35 38 SG \$ \$ 0 0 0 0 0 0 0 0 0 0 0 0 0 0 0 0 0	0 0 0 0 0 0 0 0 0 0 0 0 0 0 0 0 0 0 0
Schwedes Stradford Williams DOLPHINS OPPONENTS  KICKOFF RET. Logan Higgs Stradford Schwedes Collins Adams. Paige Minchen Sims Graf. DOLPHINS OPPONENTS  SCORING  Stoyanovich Smith Paige Duper Clayton Pritt	9 3 3 1 3 9 40 NO. 20 10 3 3 2 2 2 2 1 1 1 1 1 43 553 Ru Pa 0 0 0 8 1 2 4 4 0 5 5 3 0 3 3 0 3 3 0 3 3 0 3 3	889 4 4 0 0 233 397 YDS. 367 210 56 52 30 16 18 16 9 6 1092 Rt F 0 37/0 0 10 0 10 0 10 0 10 0 10 0 10 0 10 0	1.3 0.0 6.0 9.9 18.4 21.0 15.0 8.0 16.0 9.0 0 18.1 20.6	35 36 35 30 21 30 30 10 18 16 9 6 35 38 G S 0 0 0 0 0 0 0 0 0 0 0 0 0 0 0 0 0 0	0 0 0 0 0 0 0 0 0 0 0 0 0 0 0 0 0 0 0

Edmunds		0 1 0 1 0 537 126	0 0 0 0 0 0 0 0 0 0 0 0 0 0 0 0 0 0 0	0 ( 0 ( 0 ( 0 ( 0 ( 0 ( 0 ( 725 1)	336 242
DOLPHINS		7/8	6/7	4/5	2/3
OPPONENTS	1/1	6/6	4/9	7/8	2/5
Cross 11.5, Jur Hobley 3.0, Oc 2.0, Lee 1.5, J.1 1.0, Offerdahl Turner 1.0.	nior 6.0 glesby B. Brov 1.0,	2.5, G n 1.0, Oliver	reen 2. Glenn 1.0, S	.0, Wi 1.0, C Sochia	lliams Odom
DOLPHINS 45.	.0, OPI	PONE	NTS 16	0.0	
		RTERS			
WR – Mark Dup LT – *Richmond LG – *Keith Sin C – Jeff Ulhenh RG – Harry Gal RT – Mark Den E – Ferrell Edi WR – Mark Clay Banks (1) QB – Dan Mark RB – Sammie S FB – Tony Paig Jensen (1)	per (15) d Webb ns (13), nake (10) breath nis (16) munds yton (10) mith (1 e (13),	(16) Roy F (3) (16) (16) (16) (16) (3), Tor (6) Garret	Jensen oster (3 ny Mart t Limbr	3) in (5),	
LDE – T.J. Turm Wilson () NT – Shawn Le RDE – Jeff Cro LOLB – David () LILB – John Off RILB – Cliff Od ROLB – Hugh () LCB – Tim McK RCB – J.B. Bro SS – Jarvis Will FS – Louis Oliw * Indicates Roo	ner (12) 2) e (10), ss (16) Griggs ferdahl om (16) Green ( Eyer (16) wn (16) iams (1	*Alfred (16) (16) 16)	Sochia		

PASSING	ATT.	COMP.	YDS.	PCT.	TD	INT.	LG	SCK/LST	RATING
Marino	531	306	3563	57.6	21	11	69t	15/90	82.6
Secules	7	3	17	42.9	0	1	8	1/9	10.7
Jensen	1	1	31	100.0	0	0	31	0/0	118.8
DOLPHINS OPPONENTS	539 462	310 257	3611 3064	57.5 55.6	21 14	12 19	69t 64t	16/99 45/348	81.6 69.0

## 1991 FINAL STATISTICS (8-8)

						_
DATE OPPONI	ENT S	CORE	W/L	. /	ATT.	Baty
9/1 at Buffalo		31-3		80,	252	S. S Edn
9/8 INDIANA		17-6			155	Higg
9/15 at Detroi		13-1			896	Ban
9/22 GREEN E 9/29 at N.Y. J		16-1 23-4		71	583 170	Crav
10/6 at New E	naland			49,		Mille
10/13 at Kansa:	s City	7-4	2 L	76,		Prui Hen
10/20 HOUSTO	N ·	13-1	7 L	60,		Sim
11/3 at Indian	apolis	10-6	W		899	DO
11/10 NEW EN 11/18 BUFFALO	GLAINL 7	30-2 27-4		71,	065 062	OPF
11/24 at Chicag			3(OT) W	58,	288	
12/1 TAMPA Ì		33-1			036	INT
12/9 CINCINN		37-1		60,	616	Oliv
12/15 at San D		30-3		47,	731	Har
12/22 N.Y. JET	5	20-2	3(OT) L	69,	636	Lee
TEAM STATISTI	CS		MIA.		PP.	Reid
TOTAL FIRST D			312		327	J. W
By Rushing .			91		133	Odd
By Passing			205		177	DO
By Penalty			16	100/	17	OPF
Third Down: Fourth Down				103/2	210 /10	DIIN
TOTAL NET YA			5241		406	PUN Rob
Average Per	Game .				7.6	Stoy
Total Plays			970		019	DO
Average Per	Play		5.4		5.3	OPF
NET YARDS RU			1352 84.5		301 3.8	011
Average Per Total Rushes			379		.s.o 199	PUN
NET YARDS PA			3889		105	Mille
Average Per	Game .		243.1	19	4.1	Mar
Tackled/Yard	s Lost		28/188	35/2		Juni
Gross Yards.			4077	300	353	DO
Attempts/Co Completion F	mpietic	ons ane	58.1	400/. A	1 9	OPF
Had Intercep	ted		14		12	VIC.
Had Intercep PUNTS/AVERAC	3Ε		57/44.8	65/3	9.8	KIC
PENALTIES/YAF FUMBLES/BALL	RDS		62/516	91/6	584	Crav Log
FUMBLES/BALL	LOST.		23/14	1	9/9 40	Paic
TOUCHDOWNS By Rushing .			8		17	Hill.
By Passing			26		18	Hen
By Returns			1		5	J. W
					<del>.</del>	Dell
Score By Quart		2		OTTo		DO
DOLPHINS OPPONENTS			51 115 75 106		343 349	l
						SCC
RUSHING		YDS.	AVG.	LG		Stoy
Higgs S. Smith	231 83	905 297	3.9 3.6	24 18	4 1	Dup
Craver	20	58	2.9	7t	1	Hig
Marino	27	32	1.2	11	1	Edn
Secules	4	30	7.5	12	1	Jen: Mar
Paige	10	25	2.5	6	0	Bau
Logan	4	5	1.3	2	0	Ban
DOLPHINS OPPONENTS		1352 2301	3.6	24 63t	8 17	Baty
OFF CINEIN 13	477	23U I	4.6	υJί	17	Crav Klin
RECEIVING	NO.	YDS.	AVG.	LG	TD	Mar
						Paig
Duper Clayton	70 70	1085 1053	15.5 15.0	43t 43t	5 12	S. S
Paige	57	469	8.2	26	1	Sec
Martin	27	434	16.1	54	2	DO
Jensen	21	183	8.7	19	2	OPF
PASSING		,	ATT.	CC	MP.	
			E 40			

Baty	00	0/0	40.5	20	
S. Smith	20 14	269 95	13.5 6.8	30 12	1
Edmunds	11	118	10.7	22	2
Higgs Banks	11 9	80 119	7.3 13.2	13 25	0
Craver	8	67	8.4	25	Ó
Miller	4	49	12.3	15	0
Pruitt Henry	2	30 17	15.0 8.5	24 9	0
Sims	1	9	9.0	9	0
DOLPHINS	327	4077	12.5	54	26
OPPONENTS	300	3353	11.2	54t	18
INTERCEPTIONS		YDS.	AVG.	LG	TD
Oliver Harden	5 2	80 39	16.0 19.5	37 22	0
Lee	1	14	14.0	14	0
Reichenbach	1	2	2.0	2	0
Brown J. Williams	1	0	0.0	0	0
Odom	1	0	0.0	0	0
DOLPHINS	12	135	11.3	37	0
OPPONENTS	14	217	15.5	83t	2
PUNTING	NO.	YDS.	AVG.	LG	BK
Roby	54 2	2466 85	45.7 42.5	64 49	1
Stoyanovich  DOLPHINS	56	2551	44.8	64	1
OPPONENTS	65	2588	39.8	61	2
PUNT RET.	NO.	YDS.	AVG.	LG	TD
Miller	28	248	8.9	32	0
Martin	1	10	10.0	10	0
Junior	30	0	0.0	0	0
DOLPHINS OPPONENTS	30	258 332	8.6 11.1	32 39	0
KICKOFF RET.	110		AVG.	LG	TD
	N()	YDS			
	NO. 32	YDS. 615	19.2	49	0
Craver Logan	32 12	615 191	19.2 15.9	49 31	0
Craver Logan Paige	32 12 2	615 191 31	15.9 15.5	49 31 16	0 0
Craver	32 12 2 1	615 191 31 33 13	15.9 15.5 33.0 13.0	49 31 16 33	0 0 0 0
Craver	32 12 2 1 1	615 191 31 33 13 7	15.9 15.5 33.0 13.0 7.0	49 31 16 33 13 7	0 0 0 0 0
Craver	32 12 2 1 1 1	615 191 31 33 13 7 0	15.9 15.5 33.0 13.0 7.0 0.0	49 31 16 33	0 0 0 0 0 0
Craver	32 12 2 1 1	615 191 31 33 13 7	15.9 15.5 33.0 13.0 7.0	49 31 16 33 13 7 0	0 0 0 0 0
Craver	32 12 2 1 1 1 1 50 66	615 191 31 33 13 7 0 890 1270	15.9 15.5 33.0 13.0 7.0 0.0	49 31 16 33 13 7 0 49 39	0 0 0 0 0 0 0
Craver Logan	32 12 2 1 1 1 1 50 66 Ru Pa	615 191 31 33 13 7 0 <b>890</b> 1270	15.9 15.5 33.0 13.0 7.0 0.0 <b>17.8</b> <b>19.2</b> <b>PAT F</b> (29 31/3	49 31 16 33 13 7 0 49 39	0 0 0 0 0 0 0 0 0 <b>TP</b>
Craver Logan Paige Mills Paige Mills Paige Mills Paige Mills Paige Mills Paige	32 12 2 1 1 1 50 66 Ru Pa	615 191 31 33 13 7 0 890 1270 Rt F	15.9 15.5 33.0 13.0 7.0 0.0 17.8 19.2 PAT FO (29 31/3 0	49 31 16 33 13 7 0 49 39 G S	0 0 0 0 0 0 0 0 0 <b>TP</b>
Craver	32 12 2 1 1 1 1 50 66 Ru Pa	615 191 31 33 13 7 0 890 1270 Rt F	15.9 15.5 33.0 13.0 7.0 0.0 <b>17.8</b> <b>19.2</b> <b>PAT F</b> (29 31/3	49 31 16 33 13 7 0 49 39	0 0 0 0 0 0 0 0 0 <b>TP</b>
Craver	32 12 2 1 1 1 1 50 66 Ru Pa 0 0 0 12 0 5 4 0 0 2	615 191 31 33 13 7 0 890 1270 1270	15.9 15.5 33.0 13.0 7.0 0.0 17.8 19.2 PAT FI (29 31/3 0 0 0	49 31 16 33 13 7 0 49 39 G S	0 0 0 0 0 0 0 0 0 0 0 0 0 0 0 0 7 121 72 30 24 12
Craver	32 12 2 1 1 1 1 50 66 Ru Pa 0 0 0 12 0 5 4 0 0 2 0 2	615 191 31 33 13 7 0 890 1270 1270	15.9 15.5 33.0 13.0 7.0 0.0 17.8 19.2 PAT F/ (29 31/3 0 0 0 0 0	49 31 16 33 13 7 0 49 39 G S	0 0 0 0 0 0 0 0 0 0 0 0 0 0 0 0 0 0 0
Craver	32 12 2 1 1 1 1 1 50 666 Ru Pa 0 0 0 12 0 15 4 0 0 0 2 0 0 2 0 0 0 0 0 0 0 0 0 0 0 0	615 191 31 33 13 7 0 890 1270 1270 1 Rt F	15.9 15.5 33.0 13.0 7.0 0.0 17.8 19.2 PAT F1 (29 31/3 0 0 0 0 0 0 0 0 0 0 0 0 0 0 0 0 0 0 0	49 31 16 33 13 7 0 49 39 G S 67 0 0 0 0 0 0 0 0 0 0 0 0 0 0 0 0 0 0	0 0 0 0 0 0 0 0 0 0 0 0 0 0 0 0 0 0 0
Craver	32 12 2 1 1 1 1 50 66 Ru Pa 0 0 0 12 0 5 4 0 0 2 0 0 2 0 2 0 0 2 0 0 0	615 191 31 33 13 7 0 890 1270 RRt F 0 0 28, 0 0 0 0 0 0 0 0 0 0 0 0 0 0 0 0 0 0 0	15.9 15.5 33.0 13.0 7.0 0.0 17.8 19.2 PAT F6 (29 31/3 0 0 0 0 0 0 0 0 0 0 0 0 0 0 0 0 0 0 0	49 31 16 33 13 7 0 49 39 G S 67 0 0 0 0 0 0 0 0 0 0 0 0 0 0 0 0 0 0	0 0 0 0 0 0 0 0 0 0 0 0 0 0 0 0 0 0 0
Craver	32 12 2 1 1 1 1 1 50 666 Ru Pa 0 0 0 12 0 15 4 0 0 0 2 0 0 2 0 0 0 0 0 0 0 0 0 0 0 0	615 191 31 33 13 7 0 890 1270 Rt F 0 280 0 0 0 0 0 0 0 0 0 0 0 0 0 0 0 0 0	15.9 15.5 33.0 13.0 7.0 0.0 17.8 19.2 PAT F1 (29 31/3 0 0 0 0 0 0 0 0 0 0 0 0 0 0 0 0 0 0 0	49 31 16 33 13 7 0 49 39 G S 67 0 0 0 0 0 0 0 0 0 0 0 0 0 0 0 0 0 0	0 0 0 0 0 0 0 0 0 0 0 0 0 0 0 0 0 0 0
Craver	32 12 2 1 1 1 1 1 1 50 66 66 8	615 191 31 33 33 7 7 0 890 1270 Rt Ft 5 0 28/0 0 0 0 0 0 0 0 0 0 0 0 0 0 0 0 0 0 0	15.9 15.5 33.0 7.0 0.0 17.8 19.2 PAT F: (29 31/3 0 0 0 0 0 0 0 0 0 0 0 0 0	49 31 16 33 13 7 0 49 39 6 S 67 00 00 00 00 00 00 00 00 00 00 00 00 00	0 0 0 0 0 0 0 0 0 0 0 0 0 0 0 0 0 0 0
Craver	32 12 2 1 1 1 1 1 50 666 80 0 12 0 0 0 12 0 0 0 1 1 1 1 1 1 1 1 1	615 191 31 33 33 13 7 0 890 1270 1270 0 0 0 0 0 0 0 0 0 0 0 0 0 0 0 0 0 0	15.9 15.5 33.0 13.0 7.0 0.0 17.8 19.2 PAT F1 (29 31/3 0 0 0 0 0 0 0 0 0 0 0 0 0 0 0 0 0 0 0	49 31 16 33 13 7 0 49 39 6 S 67 0 0 0 0 0 0 0 0 0 0 0 0 0 0	0 0 0 0 0 0 0 0 0 0 0 0 0 0 0 0 0 0 0
Craver	32 12 2 1 1 1 1 1 1 1 50 66    Ru Pa 66    Ru Pa 0 0 0 12 0 0 2 0 0 0 1 1 0 0 1 1 0 0 1 1 1 0 0 0 1 1 1 0 0 0 1 1 1 0 0 0 1 1 1 0 0 0 1 1 1 0 0 0 1 1 1 0 0 0 1 1 1 0 0 0 1 1 1 0 0 0 1 1 0 0 1 1 0 0 0 1 1 0 0 0 1 1 0 0 0 1 1 0 0 0 1 1 0 0 0 1 1 1 0 0 0 0 1 1 1 0 0 0 0 1 1 0 0 0 0 1 1 0 0 0 0 1 1 0 0 0 0 1 1 0 0 0 0 1 1 0 0 0 0 1 1 0 0 0 0 1 1 0 0 0 0 1 1 0 0 0 0 1 1 0 0 0 0 1 1 0 0 0 0 1 1 0 0 0 0 1 1 0 0 0 0 1 1 0 0 0 0 1 1 0 0 0 0 1 1 0 0 0 0 1 1 0 0 0 0 0 1 1 0 0 0 0 0 0 1 1 0 0 0 0 0 0 0 1 1 0	615 191 31 33 33 13 37 0 890 1270 Rt F 0 28 0 0 0 0 0 0 0 0 0 0 0 0 0 0 0 0 0	15.9 15.9 15.5 13.0 0.0 17.8 19.2  PAT F1 0 0 0 0 0 0 0 0 0 0 0 0 0 0 0 0 0 0 0	49 31 16 33 13 7 0 49 39 6 S 67 O 0 O 0 O 0 O 0 O 0 O 0 O 0 O 0 O 0 O 0	0 0 0 0 0 0 0 0 0 0 0 0 0 0 0 0 0 0 0
Craver Logan Paige Hill Henry Dellenbach DOLPHINS DOPPONENTS  SCORING Stoyanovich Clayton Duper Higgs Edmunds Jensen Martin Baumann Banks Baty Craver Klingbeil Marino Paige S. Smith Secules S. Smith Secules	32 12 2 1 1 1 1 50 666 Ru Pa 0 0 0 12 0 5 4 0 0 0 0 2 0 0 0 2 0 0 0 1 1 1 1 1 1 1 1 1 1 1 1 1 1 1 1 1	615 191 31 33 7 0 890 1270 Rt F 0 0 0 0 0 0 0 0 0 0 0 0 0 0 0 0 0 0 0	15.9 15.5 15.9 15.5 15.9 15.5 13.0 7.0 0.0 17.8 19.2 20 0 0 0 0 0 0 0 0 0 0 0 0 0 0 0 0 0	49 31 16 33 13 7 0 49 39 G S 67 0 0 0 0 0 0 0 0 0 0 0 0 0 0 0 0 0 0	0 0 0 0 0 0 0 0 0 0 0 0 0 0 0 0 0 0 0
Craver	32 12 2 1 1 1 1 1 1 1 50 66    Ru Pa 66    Ru Pa 0 0 0 12 0 0 2 0 0 0 1 1 0 0 1 1 0 0 1 1 1 0 0 0 1 1 1 0 0 0 1 1 1 0 0 0 1 1 1 0 0 0 1 1 1 0 0 0 1 1 1 0 0 0 1 1 1 0 0 0 1 1 1 0 0 0 1 1 0 0 1 1 0 0 0 1 1 0 0 0 1 1 0 0 0 1 1 0 0 0 1 1 0 0 0 1 1 1 0 0 0 0 1 1 1 0 0 0 0 1 1 0 0 0 0 1 1 0 0 0 0 1 1 0 0 0 0 1 1 0 0 0 0 1 1 0 0 0 0 1 1 0 0 0 0 1 1 0 0 0 0 1 1 0 0 0 0 1 1 0 0 0 0 1 1 0 0 0 0 1 1 0 0 0 0 1 1 0 0 0 0 1 1 0 0 0 0 1 1 0 0 0 0 1 1 0 0 0 0 1 1 0 0 0 0 0 1 1 0 0 0 0 0 0 1 1 0 0 0 0 0 0 0 1 1 0	615 191 31 33 7 0 0 890 0 1270 0 0 0 0 0 0 0 0 0 0 0 0 0 0 0 0 0 0	15.9 15.9 15.5 13.0 0.0 17.8 19.2  PAT F1 0 0 0 0 0 0 0 0 0 0 0 0 0 0 0 0 0 0 0	49 31 16 33 13 7 0 49 39 6 S 67 0 0 0 0 0 0 0 0 0 0 0 0 0 0 0 0 0 0	0 0 0 0 0 0 0 0 0 0 0 0 0 0 0 0 0 0 0

YDS.

3970

4077

3353

90 17 PCT.

57.9

61.5

100.0

58.1

61.9

TD

25

0

26

18

INT.

13

0

14 12

FIELD GOALS Stoyanovich	2/2	8/8 1	<b>9 30-3</b> 11/12		9 <b>50+</b> 3/5
Baumann	0/0	1/1	0/0		0/0
DOLPHINS OPPONENTS		9/91 9/11		8/11 6/9	
	SA	CKS			
Cross 7.0, Griggs Turner 4.0, B. Co 1.0, H. Green 1 TEAM 1.0. DOLPHINS 35.0,	x 2.0 .0, F	, Offer Harden	dahl 1 1.0,	.5, Ga Odom	rdne
		RTERS			
		ENSE			
LG – Keith Sims ( C – Jeff Uhlenhak RG – Harry Galbr RT – Mark Dennis TE – Greg Baty (E WR – Mark Clayto QB – Dan Maring RB – Mark Higgs FB – Tony Paige I	ce (10 eath (16) 3), Fe on (16) (16) (10),	)), Bert (16) rrell Ec 6)	Weid	ner (6) Is (8)	
		ENSE			
LDE – Alfred Ogl- NT – Chuck Kling T. J. Turner Lee (2) RDE – Jeff Cross	beiÍ ( (4), E	(4), Alfr	ed O	glesby	

<sup>\*</sup> Indicates Rookie

RATING

85.8

75.8

118.8

85.7

84.5

SCK/LST

27/182

28/188

35/348

1/6

0/0

LG

54

17

17

54 54t

549

13

563

485

318

327

300

8

Marino .....

Secules .....

Jensen .....

DOLPHINS .....

OPPONENTS .....

# 1992 FINAL STATISTICS (11-5)

	SCORE W/L	L ATT.	Paige	48	399	8.3	30	1 I	FIELD GOALS	1-19 20-29 30-3	3010-1050
			Duper	44	762	17.3	62t	7			
9/14 at Cleveland 9/20 L.A. RAMS	27-23 W 26-10 W	74,765 55.945	Clayton	43	619	14.4	44t	3	Stoyanovich	0/0 9/9 14/16	
9/27 at Seattle	19-17 W		Martin	33	553	16.8	55t	2	DOLPHINS		
10/4 at Buffalo	37-10 W		Banks	22	319	14.5	39t	3	OPPONENTS	2/2 8/8 4/5	3/8 2/3
10/11 ATLANTA	21-17 W		Higgs	16	142	8.9	21	0		SACKS	
10/18 NEW ENGLAN	ID 38-17 W		Edmunds Saxon	10 5	91 41	9.1 8.2	15 14	1 0	0 110 0 1		
10/25 INDIANAPOLIS	S 20-31 L	61,117	Clark	3	59	19.7	45	ő	Cox 14.0, Colema		
11/1 at N.Y. Jets	14-26 L	69,313	M. Williams	3	43	14.3	18	ő	Hobley 2.0, Offer		r 1.5, Bragg
11/8 at Indianapolis			Baty	3	19	6.3	12	1	1.0, Hollier 1.0, K		
11/16 BUFFALO	20-26 L	70,629	DOLPHINS	332	4148	12.5		24	DOLPHINS 36.0,	OPPONENTS 2	28.0
11/22 HOUSTON	19-16 W		OPPONENTS	294	3266	11.1		16		STARTERS	
11/29 at New Orleans 12/6 at San Francisc		68,591	OFFOREIGNS	2/4	3200		00	.			
12/6 at San Francisc 12/14 L.A. RAIDERS	20-7 W	58,474 67,098	INTERCEPTIONS	NO.	YDS.	AVG.	LG .	TD	WD 14 1 D	OFFENSE	
12/20 N.Y. JETS	19-17 W		Oliver	5	200	40.0	103t	1	WR – Mark Dupe		
12/27 at New England			Brown	4	119	29.8	48	i	LT – Richmond W LG – Keith Sims (		
2/2/ at New England	a 10 15(01) **	04,720	V. Jackson	3	63	21.0	30t	il	C – Jeff Uhlenhak		dnor (2)
EAM STATISTICS	MIA.	OPP.	Vincent	2	47	23.5	32	o l	RG – Harry Galbr		arier (3)
OTAL FIRST DOWNS		273	J. Williams	2	29	14.5	25	0	RT – Jeff Dellenb		nnis (8)
		92	Alexander	1	0	0.0	0	0	TE – Keith Jackso	n (11) Ferrell Fo	lmunds (5)
By Rushing	101	168	Cox	1	Ō	0.0	Ō	0	WR – Mark Clayto	on (13) Tony Ma	rtin (3)
By Passing By Penalty		13	DOLPHINS	18	458	25.4	103t	3	QB – Dan Marino		(0)
Third Down: Made/		88/217	OPPONENTS	17	446		103t	4	RB – Mark Higgs		nphrev (1)
Fourth Down: Made		7/20	O CIVELVIS	.,	770	20.2	.021	7		, .,, ,	r) (1)
OTAL NET YARDS	5500	4583	PUNTING	NO.	YDS.	AVG.	LG I	3K		DEFENSE	
Average Per Game		286.4						_	LDE - Jeff Cross		(4), T. J.
Total Plays		976	Roby	35	1443	41.2	60	0		*Marco Colema	
Average Per Play	5.5	4.7	Prokop	24 2	891 90	37.1 45.0	56 48	0	NT - Chuck Kling		
NET YARDS RUSHING	i 1525	1600	Stoyanovich						Turner (1)		
Average Per Game	95.3	100.0	DOLPHINS	61	2424	39.7	60	0	RDE – *Marco Co		cross (7),
Total Rushes	407	428	OPPONENTS	74	2971	40.1	59	1	Chuck Klir		
NET YARDS PASSING	3975	2983	DUNT DET	NO	VDC	A\/C	10.	_	LOLB – David Gri	iggs (9), *Marco	Coleman (7
Average Per Game	248.8	186.4	PUNT RET.	NO.	YDS.	AVG.		ĪD_	LILB – John Grim	sley (11), Bryan (	Cox (1),
Tackled/Yards Lost.	28/173	36/283	Miller	24	175	7.3	19	0		ollier (1), Mark Sa	
Gross Yards	4148	3266	Vincent	5	16	3.2	6	0	RILB – John Offer		
Attempts/Completi	ons563/332	512/294	Martin	1	0	0.0	0	0		(1), Mark Sande	er (1)
Completion Percen		57.4	J. Williams	1	0	0.0	0	0	ROLB – Bryan Co		(O) I D
Had Intercepted		18	DOLPHINS	31	191	6.2	19	0	LCB - *Troy Vince	ent (11), Chris Gi	een (2), J.B
UNTS/AVERAGE	61/39./	/4/40.1	OPPONENTS	33	382	11.6	84t	1		Kerry Glenn (1),	vestee
PENALTIES/YARDS	86/656	89/679						_	Jackson (1		
FUMBLES/BALL LOST	31/1/	25/14	KICKOFF RET.	NO.	YDS.	AVG.	LG .	ſD.	RCB – J.B. Brown Vestee Ja		ander (1),
TOUCHDOWNS		32 9	M. Williams	19	328	17.3	28	0	SS – Jarvis Williar		ablay (5)
By Rushing			Parmalee	14	289	20.6	32	0	*Troy Vince		Juley (J),
By Passing	24	16 7	Craver	8	174	21.8	44	0	FS – Louis Oliver		
By Returns		/	Paige	2	29	14.5	19	0	5th DB – Vestee .		
-			Humphrey	1	18	18.0	18	0			v Vincent (2
											y Vincent (2
Score By Quarters 1		OTTotal	DOLPHINS	44	838	19.0	44	<u> </u>	J.D DIO	wn (1)	y Vincent (2
Score By Quarters 1	85 87 90	3 340	DOLPHINS OPPONENTS				44 82			wn (1)	y Vincent (2
Score By Quarters 1		3 340	OPPONENTS	65	1380	21.2	82	0	* Indicates Rookie	wn (1)	y Vincent (2
OOLPHINS 75 DPPONENTS 49	85 87 90 80 71 81	3 340 0 281	OPPONENTS		1380	21.2	82	0		wn (1)	y Vincent (2
Score By Quarters 1 DOLPHINS 75 DPPONENTS 49	85 87 90	3 340	OPPONENTS SCORING	65 Ru Pa	1380 a Rt P	21.2 PAT F	82 G S	0		wn (1)	y Vincent (2
COOR By Quarters 1 DOLPHINS	85 87 90 80 71 81	3 340 0 281	OPPONENTS  SCORING Stoyanovich	<b>65 Ru Pa</b> 0 0	1380 a Rt P	21.2	<b>82</b> <b>G S</b> 37 0 1	0 0 TP		wn (1)	y Vincent (2
core By Quarters 1 DOLPHINS	85 87 90 80 71 81 YDS. AVG.	3 340 0 281 <b>LG TD</b> 23 7 21 1	SCORING Stoyanovich Duper	65 Ru Pa 0 0 0 7	1380 Rt P	21.2 PAT F /36 30/	<b>82 G S 37</b> 0 1	0 0 TP 24		wn (1)	y Vincent (2
500   500	85 87 90 80 71 81 YDS. AVG. 915 3.6	3 340 0 281 <b>LG TD</b> 23 7	SCORING Stoyanovich Duper Higgs	65 Ru Pa 0 0 0 7 7 0	1380 a Rt P 0 0 34/ 0 0	21.2 PAT F '36 30/	82 G S 37 0 1 0 0 0 0	0 0 TP 24 42		wn (1)	y Vincent (2
Topic	85 87 90 80 71 81 <b>YDS. AVG.</b> 915 3.6 471 4.6	3 340 0 281 <b>LG TD</b> 23 7 21 1	SCORING Stoyanovich Duper Higgs K. Jackson	65 Ru Pa 0 0 0 7 7 0 0 5	1380 a Rt P 0 0 34/ 0 0 0 0	21.2 PAT F (36 30/10 0	82 G S 37 0 1 0 0 0 0	0 0 TP 24 42 42		wn (1)	y Vincent (2
COOPENS Quarters 1 COLPHINS	85 87 90 80 71 81 YDS. AVG. 915 3.6 471 4.6 66 3.3	3 340 0 281 <b>LG TD</b> 23 7 21 1 12 0	SCORING Stoyanovich Duper Higgs K. Jackson Banks	65 Ru Pa 0 0 0 7 7 0 0 5 0 3	1380 a Rt P 0 0 34/ 0 0 0 0 0 0 0 0	21.2 PAT F /36 30/ 0 0 0	82 G S 37 0 1 0 0 0 0 0 0	0 0 TP 24 42 42 42 30		wn (1)	y Vincent (2
Score By Quarters         1           DOLPHINS         75           DPPONENTS         49           RUSHING         NO.           diggs         256           drumphrey         102           darino         20           2armalee         6           alige         7	85 87 90 80 71 81 YDS. AVG. 915 3.6 471 4.6 66 3.3 38 6.3 11 1.6 10 1.3	3 340 0 281 <b>LG TD</b> 23 7 21 1 12 0 20 0	SCORING Stoyanovich Duper Higgs K. Jackson	65 Ru Pa 0 0 0 7 7 0 0 5 0 3 0 3 1 1	1380 a Rt P 0 0 34/ 0 0 0 0 0 0 0 0 0 0	21.2 PAT F /36 30/2 0 0 0 0	82 37 0 1 0 0 0 0 0 0 0 0	0 0 TP 24 42 42 42 30 18		wn (1)	y Vincent (2
Score By Quarters 1           DOLPHINS	85 87 90 80 71 81 YDS. AVG. 915 3.6 471 4.6 66 3.3 38 6.3 11 1.6 10 1.3 9 3.0	3 340 0 281 <b>LG TD</b> 23 7 21 1 12 0 20 0 6 1 8 0 8 0	SCORING Stoyanovich Duper Higgs K. Jackson Banks Clayton	65 Ru Pa 0 0 0 7 7 0 0 5 0 3 0 3 1 1 0 2	1380 a Rt P 0 0 34/ 0 0 0 0 0 0 0 0 0 0 0 0 0 0 0	21.2 PAT F (36 30/0 0 0 0 0 0 0 0	82 G S 37 0 1 0 0 0 0 0 0 0 0 0 0 0 0 0 0	0 0 TP 24 42 42 42 30 18 18		wn (1)	y Vincent (2
Core By Quarters 1 DOLPHINS	85 87 90 80 71 81 YDS. AVG. 915 3.6 471 4.6 66 3.3 38 6.3 11 1.6 10 1.3 9 3.0 7 1.8	3 340 0 281 LG TD 23 7 21 1 12 0 20 0 6 1 8 0 8 0 4 0	SCORING Stoyanovich Duper Higgs K. Jackson Banks Clayton Humphrey Martin Paige	65 Ru Pa 0 0 0 7 7 0 0 5 0 3 0 3 1 1 0 2 1 1	1380 a Rt F 0 0 34/ 0 0 0 0 0 0 0 0 0 0 0 0 0 0	21.2 PAT F 36 30/0 0 0 0 0 0 0 0	82 G S 37 0 1 0 0 0 0 0 0 0 0 0 0 0 0 0 0	0 0 TP 24 42 42 42 30 18 18 12 12 12		wn (1)	y Vincent (2
Score By Quarters   1	85 87 90 80 71 81 YDS. AVG. 915 3.6 471 4.6 66 3.3 38 6.3 11 1.6 10 1.3 9 3.0	3 340 0 281 <b>LG TD</b> 23 7 21 1 12 0 20 0 6 1 8 0 8 0	SCORING Stoyanovich Duper Higgs K. Jackson Banks. Clayton Humphrey Martin Paige Baty	65 Ru Pa 0 0 0 7 7 0 0 5 0 3 0 3 1 1 0 2 1 1 0 1	1380 a Rt P 0 0 34/ 0 0 0 0 0 0 0 0 0 0 0 0	21.2 PAT F 36 30/0 0 0 0 0 0 0 0 0	82 G S 37 0 1 0 0 0 0 0 0 0 0 0 0 0 0 0 0	0 0 TP 24 42 42 42 30 18 18 12 12 12 6		wn (1)	y Vincent (2
CORE BY Quarters 1 COLPHINS 75 COLPHINS 49 CUSHING NO. Liggs 256 Lumphrey 102 Aarino 20 armalee 6 aige 7 Littchell 8 Lraver 3 axon 4 lartin 1	85 87 90 80 71 81 YDS. AVG. 915 3.6 471 4.6 66 3.3 38 6.3 11 1.6 10 1.3 9 3.0 7 1.8	3 340 0 281 LG TD 23 7 21 1 12 0 20 0 6 1 8 0 8 0 4 0	SCORING Stoyanovich Duper Higgs K. Jackson. Banks Clayton Humphrey Martin Paige Baty Baty Brown	65 Ru Pa 0 0 0 7 7 0 0 5 0 3 1 1 0 2 1 1 0 1 0 0	1380  a Rt F  0 0 34/ 0 0  0 0  0 0  0 0  0 0  0 0  1 0  0 1	21.2 PAT F (36 30/2) 0 0 0 0 0 0 0 0 0 0 0 0 0 0 0 0 0 0 0	82 G S 37 0 1 0 0 0 0 0 0 0 0 0 0 0 0 0 0	0 0 1TP 24 42 42 30 118 118 112 112 6 6		wn (1)	y Vincent (2
Core By Quarters 1 DOLPHINS 75 DPPONENTS 49  USHING NO. diggs 256 dumphrey 102 darino 20 darmalee 6 daige 7 ditchell 8 davan 4 Aartin 1 DOLPHINS 407	85 87 90 80 71 81 YDS. AVG. 915 3.6 471 4.6 66 3.3 38 6.3 11 1.6 10 1.3 9 3.0 7 1.8 -2 -2.0	3 340 0 281 LG TD 23 7 21 1 12 0 20 0 6 1 8 0 8 0 4 0 -2 0	SCORING Stoyanovich Duper Higgs. K. Jackson Banks Clayton Humphrey Martin Paige Baty Baty Baty Edmunds	65 Ru Pa 0 0 0 7 7 0 0 5 0 3 1 1 0 2 1 1 0 1 0 0 0 1	1380  a Rt F  0 0 34/ 0 0  0 0  0 0  0 0  0 0  0 1  0 1  0 1	21.2 PAT F (36 30/) 0 0 0 0 0 0 0 0 0 0 0 0 0 0 0 0 0 0	82 G S 37 0 1 0 0 0 0 0 0 0 0 0 0 0 0 0 0	0 0 TP 24 42 42 30 18 118 112 112 6 6		wn (1)	y Vincent (2
Core By Quarters 1 DOLPHINS	85 87 90 80 71 81 YDS. AVG. 915 3.6 471 4.6 66 3.3 38 6.3 11 1.6 10 1.3 9 3.0 7 1.8 -2 -2.0	3 340 0 281 LG TD 23 7 21 1 12 0 20 0 6 1 8 0 8 0 4 0 -2 0 23 9	SCORING Stoyanovich Duper Higgs K. Jackson Banks. Clayton Humphrey Martin Paige Baty Brown Edmunds V. Jackson	65 Ru Pa 0 0 0 7 7 0 0 5 0 3 1 1 0 2 1 1 0 0 0 0 0 0 0 0 0 0 0 0 0 0	1380 a Rt F 0 0 34/ 0 0 0 0 0 0 0 0 0 0 0 0 0 0 0	21.2 PAT F 36 30/0 0 0 0 0 0 0 0 0 0 0 0 0 0	82 G S 0 1 0	0 0 TP 24 42 42 30 18 112 112 112 6 6 6 6		wn (1)	y Vincent (2
Score By Quarters   1	85 87 90 80 71 81 YDS. AVG. 915 3.6 471 4.6 66 3.3 38 6.3 11 1.6 10 1.3 9 3.0 7 1.8 -2 -2.0 1525 3.7 1600 3.7	3 340 0 281 LG TD 23 7 21 1 12 0 20 0 6 1 8 0 8 0 4 0 -2 0 9	SCORING Stoyanovich Duper Higgs K. Jackson Banks Clayton Humphrey Martin Paige Bary Brown Edmunds V. Jackson Oliver	65  Ru Pa  0 0 0 7 7 0 0 5 0 3 0 3 1 1 0 2 1 1 0 1 0 0 0 1 0 0 0 0	1380  a Rt F  0 0 34/ 0 0  0 0  0 0  0 0  0 0  0 1  0 0  1 1  0 0  1 1  0 1	21.2 PAT F 36 30/0 0 0 0 0 0 0 0 0 0 0 0 0 0 0 0 0 0 0	82 G S 37 0 1 0 0 0 0 0 0 0 0 0 0 0 0 0 0	0 0 1TP 24 442 442 330 118 112 112 112 6 6 6 6 6		wn (1)	y Vincent (2
CORE BY Quarters 1 DOLPHINS 75 DPPONENTS 49  RUSHING NO. liggs 256 tlumphrey 102 darino 20 darmalee 6 daige 7 littchell 8 Laver 3 axon 4 dartin 1 DOLPHINS 407 DPPONENTS 428	85 87 90 80 71 81 YDS. AVG. 915 3.6 471 4.6 66 3.3 38 6.3 11 1.6 10 1.3 9 3.0 7 1.8 -2 -2.0 1525 3.7 1600 3.7	3 340 0 281 LG TD 23 7 21 1 12 0 20 0 6 1 8 0 8 0 4 0 -2 0 9 40 9	SCORING Stoyanovich Duper Higgs K. Jackson Banks. Clayton Humphrey Martin Paige Baty Brown Edmunds V. Jackson	65  Ru Pa  0 0 0 7 7 0 0 5 0 3 0 3 1 1 0 2 1 1 0 1 0 0 0 1 0 0 0 0 9 24	1380  a Rt	21.2 PAT F (36 30/10) 0 0 0 0 0 0 0 0 0 0 0 0 0	82 G S 37 0 1 0 0 0 0 0 0 0 0 0 0 0 0 0 0	TP 224 442 442 442 112 112 6 6 6 6 6 6 6 6 6 4 40		wn (1)	y Vincent (2
Score By Quarters   1	85 87 90 80 71 81 YDS. AVG. 915 3.6 471 4.6 66 3.3 38 6.3 11 1.6 10 1.3 9 3.0 7 1.8 -2 -2.0 1525 3.7 1600 3.7	3 340 0 281 LG TD 23 7 21 1 12 0 20 0 6 1 8 0 8 0 4 0 -2 0 9	SCORING Stoyanovich Duper Higgs K. Jackson Banks Clayton Humphrey Martin Paige Bary Brown Edmunds V. Jackson Oliver	65  Ru Pa  0 0 0 7 7 0 0 5 0 3 0 3 1 1 0 2 1 1 0 0 0 1 0 0 0 0 9 24	1380  a Rt	21.2 PAT F 36 30/0 0 0 0 0 0 0 0 0 0 0 0 0 0 0 0 0 0 0	82 G S 37 0 1 0 0 0 0 0 0 0 0 0 0 0 0 0 0	TP 224 442 442 442 112 112 6 6 6 6 6 6 6 6 6 4 40		wn (1)	y Vincent (2
Score By Quarters   1	85 87 90 80 71 81 YDS. AVG. 915 3.6 471 4.6 66 3.3 38 6.3 11 1.6 10 1.3 9 3.0 7 1.8 -2 -2.0 1525 3.7 1600 3.7 YDS. AVG.	3 340 0 281 LG TD 23 7 21 1 12 0 20 0 6 1 8 0 4 0 -2 0 23 9 40 9 LG TD 42 5	SCORING Stoyanovich Duper Higgs K. Jackson Banks Clayton Humphrey Martin Paige Baty Brown Edmunds V. Jackson Oliver DOLPHINS OPPONENTS	65    Ru   Pa     0   0     7   7   0     0   5     0   3     1   1     0   2     1   1     0   0     0   0     0   0     9   24     9   16	1380  a Rt P 0 0 34/ 0 0 0 0 0 0 0 0 0 0 0 0 0 0 0 1 0 0 0 1 0 0 1 0 1	21.2 PAT F 336 30/ 0 0 0 0 0 0 0 0 0 0 0 0 0 0 0 0 0 0	82 G S 37 0 1 0	TP 24 42 42 33 30 318 118 112 112 6 6 6 6 6 6 6 6 40 81	* Indicates Rookie	e	
Score By Quarters   1	85 87 90 80 71 81 YDS. AVG. 915 3.6 471 4.6 66 3.3 38 6.3 11 1.6 10 1.3 9 3.0 7 1.8 -2 -2.0 1525 3.7 1600 3.7 YDS. AVG. 507 9.4 594 12.4	3 340 0 281 LG TD 23 7 21 1 12 0 20 0 6 1 8 0 8 0 4 0 -2 0 23 9 40 9 LG TD 26 1 42 5	SCORING Stoyanovich Duper Higgs. K. Jackson Banks Clayton Humphrey Martin Paige Baty Brown Edmunds V. Jackson Oliver DOLPHINS OPPONENTS	Ru Pa 0 0 0 7 7 0 0 5 3 0 3 1 1 1 0 2 1 1 1 0 0 0 0 0 9 24 9 16	1380  Rt F 0 0 34/ 0 0 0 0 0 0 0 0 0 0 0 0 0 1 0 0 0 1 1 334/ 6 730/	21.2 PAT F (36 30/) 0 0 0 0 0 0 0 0 0 0 0 TE	82 G S 37 0 1 0	TTP 244 42 42 42 330 318 118 112 112 112 6 6 6 6 6 6 6 6 6 6 6 6 6 6	* Indicates Rookie	SCK/LST	RATING
Score By Quarters   1	85 87 90 80 71 81 YDS. AVG. 915 3.6 471 4.6 66 3.3 38 6.3 11 1.6 10 1.3 9 3.0 7 1.8 -2 -2.0 1525 3.7 1600 3.7 YDS. AVG. 507 9.4 594 12.4	3 340 0 281 LG TD 23 7 21 1 12 0 20 0 6 1 8 0 8 0 4 0 9 22 23 9 40 9 LG TD 26 1 42 5	SCORING Stoyanovich Duper Higgs K. Jackson Banks Clayton Humphrey Martin Paige Baty Brown Edmunds V. Jackson Oliver DOLPHINS OPPONENTS  YDS. 4116	Ru Pa 0 0 0 0 7 7 0 0 0 5 0 3 1 1 1 0 2 1 1 0 0 0 0 1 0 0 0 9 24 9 16	1380  Rt F 0 0 34/ 0 0 34/ 0 0 0 0 0 0 0 0 0 0 0 0 0 0 0 0 0 0 0	21.2  PAT F (36 30/0 0 0 0 0 0 0 0 0 0 0 0 0 0 0 0 0 0	82 G S 37 0 1 0	TP   24   42   42   42   330   18   18   12   12   12   6   6   6   6   6   6   6   6   6	* Indicates Rookie	SCK/LST 28/173	RATING 85.1
Score By Quarters   1	85 87 90 80 71 81 YDS. AVG. 915 3.6 471 4.6 66 3.3 38 6.3 11 1.6 10 1.3 9 3.0 7 1.8 -2 -2.0 1525 3.7 1600 3.7 YDS. AVG. 507 9.4 594 12.4	3 340 0 281 LG TD 23 7 221 1 12 0 20 0 6 1 8 0 8 0 4 0 -2 0 23 9 40 9 40 9 LG TD 26 1 42 5	SCORING Stoyanovich Duper Higgs K. Jackson Banks Clayton Humphrey Martin Paige Baty Brown Edmunds V. Jackson OIlver DOLPHINS OPPONENTS  YDS. 4116 32	Ru Pa 0 0 0 7 7 7 0 5 0 3 1 1 1 0 2 1 1 1 0 0 0 0 1 0 0 0 9 24 9 16	1380  RRt F 0 0 34/ 0 0 34/ 0 0 0 0 0 0 0 0 0 0 0 0 0 0 0 0 0 0 0	21.2 PAT F (36 30/ 0 0 0 0 0 0 0 0 0 0 0 0 0 0 0 0 0 0 0	82 G S 37 0 1 0	TP 244 42 42 42 42 112 12 6 6 6 6 6 6 6 40 81 181 181 181 181 181 181 181 181 181	* Indicates Rookie	SCK/LST 28/173 0/0	RATING 85.1 4.2
Score By Quarters   1	85 87 90 80 71 81 YDS. AVG. 915 3.6 471 4.6 66 3.3 38 6.3 11 1.6 10 1.3 9 3.0 7 1.8 -2 -2.0 1525 3.7 1600 3.7 YDS. AVG. 507 9.4 594 12.4	3 340 0 281 LG TD 23 7 21 1 12 0 20 0 6 1 8 0 8 0 4 0 9 22 23 9 40 9 LG TD 26 1 42 5	SCORING Stoyanovich Duper Higgs K. Jackson Banks Clayton Humphrey Martin Paige Baty Brown Edmunds V. Jackson Oliver DOLPHINS OPPONENTS  YDS. 4116	Ru Pa 0 0 0 7 7 7 0 5 0 3 1 1 1 0 2 1 1 1 0 0 0 0 1 0 0 0 9 24 9 16	1380 PR F F O 0 34/10 O 0 0 0 0 0 0 0 0 0 0 0 0 0 0 0 0 0 0	21.2  PAT F (36 30/0 0 0 0 0 0 0 0 0 0 0 0 0 0 0 0 0 0	82 G S 37 0 1 0	TP   24   42   42   42   330   18   18   12   12   12   6   6   6   6   6   6   6   6   6	* Indicates Rookie  * Indicates Rookie  * LG  62t  18  0	SCK/LST 28/173	RATING 85.1

### 1993 FINAL STATISTICS (9-7)

DATE OPPONENT SCORE	W/L ATT.	RECEIVING	NO.	YDS.	AVG.	LG	TD
9/5 at Indianapolis 24-20	W 51,858	Kirby	75	874	11.7	47	3
9/12 N.Y. JETS 14-24	L 70,314	Fryar	64	1010	15.8	65t	5
9/26 at Buffalo 22-13	W 79,635	Byars	61	613	10.0	27	3
10/4 WASHINGTON 17-10	W 68,568	Ingram	44	707	16.1	77t	6
10/10 at Cleveland 24-14	W 78,138	K. Jackson	39	613	15.7	57t	6
10/24 INDIANAPOLIS 41-27 10/31 KANSAS CITY 30-10	W 57,301 W 67,765	Martin	20 19	347 197	17.4	80t 18	3
10/31 KANSAS CITY 30-10 11/7 at N.Y. Jets 10-27	W 67,765 L 71,306	McDuffie Higgs	10	72	10.4 7.2	15	0
11/14 at Philadelphia 19-14	W 64,213	Baty	5	78	15.6	32	1
11/21 NEW ENGLAND 17-13	W 59,982	Miller	2	15	7.5	8	Ö
11/25 at Dallas 16-14	W 60,198	Banks	1	26	26.0	26	0
12/5 N.Y. GIANTS 14-19	L 72,161	M. Williams	1	11	11.0	11	0
12/13 PITTSBURGH 20-21	L 70,232	Parmalee	1	1	1.0	1	0
12/19 BUFFALO 34-47	L 71,597	DOLPHINS	342	4564	13.3	80t	27
12/27 at San Diego 20-45 1/2 at New England 27-33(O	L 60,311 (T) L 53,883	OPPONENTS	350	3682	10.5	54	26
	MIA. OPP.	INTERCEPTIONS		YDS.	AVG.	LG	TD
		Brown	5	43	8.6	29	0
	309 332	Oliver	2	60	30.0	56t	1
By Rushing	85 103 207 205	Vincent	2	29 0	14.5 0.0	23	0
By Passing By Penalty	17 24	Cox	1	26	26.0	26	0
Third Down: Made/Att100		Hobley	1	17	17.0	17	Ö
Fourth Down: Made/Att 8	/17 3/10	DOLPHINS	13	175	13.5	56t	1
	812 5150 3.3 321.9	OPPONENTS	18	329	18.3	97t	2
	030 1061	PUNTING	NO.	YDS.	AVG.	LG	BK
Average Per Play	5.6 4.9						
	459 1665	Hatcher	58	2304	39.7	56	0
	91.2 104.1 419 460	DOLPHINS	58	2304	39.7	56	0 1
100011001100	419 460 353 3485	OPPONENTS	76	3135	41.3	60	- 1
Average Per Game 27		PUNT RET.	NO.	YDS.	AVG.	LG	TD
Tackled/Yards Lost 30/2		McDuffie	28	317	11.3	72t	2
Gross Yards 4!	564 3682	Vincent	0	9	- 11.5	9	0
Attempts/Completions581	/342 572/350	DOLPHINS	28	326	11.6	72t	
	8.9 61.2	OPPONENTS	32	359	11.2	64t	1
Had Intercepted PUNTS/AVERAGE58/	18 13 39.7 76/41.3					•	
PENALTIES/YARDS81/		KICKOFF RET.	NO.	YDS.	AVG.	LG	TD
FUMBLES/BALL LOST 32		McDuffie	32	755	23.6	48	0
TOUCHDOWNS	40 43	M. Williams	8	180	22.5	39	0
By Rushing	10 12	Kirby	4	85	21.3	26	0
By Passing	27 26	Miller	2	22	11.0	16	0
By Returns	3 5	Fryar	1	10	10.0	10	0
Score By Quarters 1 2 3	4 OTTotal	Baty Saxon	1	7 7	7.0 7.0	7 7	0
DOLPHINS 100 76 85	88 0 349	Vincent	0	2	7.0	2	0
OPPONENTS 56 126 71	92 6 351	DOLPHINS	49	1068	21.8	48	0
		OPPONENTS	62	1239	20.0	40	0
	VG. LG TD	SCORING	Ru Pa	Rt F	AT F	G S	TP
	3.7 31 3 3.3 20 3	Stoyanovich	0 0		37 24/3		109
	3.3 20 3 4.2 77t 3	Byars	3 3		0	0 0	36
	4.2 32 0	Ingram	0 6	0	Ō	0 0	36
	4.0 12 0	K. Jackson	0 6	0	0	0 0	36
Saxon 5 13 2	2.6 9 0	Kirby	3 3		0	0 0	36
Martin 1 6 6	6.0 6 0	Fryar	0 5		0	0 0	30
	0.5 0 0	Higgs	3 0		0	0 0	18
	1.0 -1 0	Martin McDuffie	0 3		0		18 12
	12 2 2						
Fryar 3 -4 -	1.3 2 0					0 0	6
Fryar	0.4 4t 1	Baty	0 1	0	0		6
Fryar	0.4 4t 1 4.0 -4 0	Baty Marino	0 1	0	0	0 0	
Fryar	0.4 4t 1	Baty	0 1 1 0 0 0	0 0 1	0	0 0 0 0 0 0	6

FIELD GOALS 1-19 20-29 30-3940-4950+ Stoyanovich ..... 2/2 9/10 7/11 4/7 2/2 DOLPHINS ..... 2/2 9/10 7/11 4/7 OPPONENTS .. 0/0 3/4 8/11 5/10 1/2

#### SACKS

Cross 10.5, Coleman 5.5, Cox 5.0, Hunter 3.0, Veasey 2.0, Klingbeil 1.5, Alexander 1.0,

DOLPHINS 29.0, OPPONENTS 30.0

### STARTERS

#### OFFENSE

WR - Irving Fryar (16) LT - Richmond Webb (16)

LG - Keith Sims (16)

C - Jeff Dellenbach (11), Jeff Uhlenhake (5) RG - Bert Weidner (11), Jeff Dellenbach (5)

RT - Ron Heller (16)

TE - Keith Jackson (15), Greg Baty (1) WR - Mark Ingram (16)

QB - Scott Mitchell (7), Dan Marino (5), Steve

DeBerg (4) RB - Mark Higgs (8), \*Terry Kirby (8)

FB - Keith Byars (16)

#### **DEFENSE**

LDE - Jeff Cross (16) DT - Larry Webster (9), Mike Golic (7)

NT - Chuck Klingbeil (16)

RDE - Marco Coleman (15), Jeff Hunter (1)

LLB - John Grimsley (9), Dwight Hollier (3), Liffort Hobley (2) MLB – John Offerdahl (8), Dwight Hollier (7),

Cliff Odom (1)

RLB - Bryan Cox (16)

LCB - Troy Vincent (13), Darrell Malone (1), Vestee Jackson (1), Frankie Smith (1) RCB - J.B. Brown (16)

SS – Jarvis Williams (14), Vestee Jackson (2) FS - Louis Oliver (11), Stephen Braggs (5) 5th DB - Vestee Jackson (2)

\* Indicates Rookie

PASSING	ATT.	COMP.	YDS.	PCT.	TD	INT.	LG	SCK/LST	RATING
Mitchell	233	133	1773	57.1	12	8	77t	7/49	84.2
DeBerg	188	113	1521	60.1	6	7	47	15/116	81.0
Marino	150	91	1218	60.7	8	3	80t	7/42	95.9
Pederson	8	4	41	50.0	0	0	12	1/4	65.1
Byars	2	1	11	50.0	1	0	11t	0/0	106.3
DOLPHINS OPPONENTS	581 572	342 350	4564 3682	58.9 61.2	27 26	18 13	80t 54	30/211 29/197	86.4 85.6

# 1994 FINAL STATISTICS (10-6)

DATE OPPON	ENT	SCORE	W/I		ATT.	Byars
9/4 NEW EN					023	Ingram
9/11 at Green	Rav	24-14	W		011	McDuffie
9/18 N.Y. JET		28-14			977	Parmalee
9/25 at Minne		35-38		64	035	Saxon Craver
10/2 at Cincin		23-7	W		056	Craver
10/9 at Buffal		11-21		79	491	M. Williams
10/16 L.A. RAII		20-17		70	491 112	Kirby
10/30 at New I			(U.) W	59.	167	Miller
11/6 INDIANA				71	167 158	Spikes
11/13 CHICAG		14-17		64	871	R. Williams
11/20 at Pittsb		13-16			148	Gary
11/27 at N.Y. J		28-24			606	Baty
12/4 BUFFAL		31-42		69	358	DOLPHINS
12/12 KANSAS		45-28		71.	358 578	OPPONENTS
12/18 at Indian		6-10		58	867	
12/25 DETROI		27-20		70	867 980	INTERCEPTIONS
12/23 DETROI		2, 20	, ,,	, 0,	700	Vincent
TEAM STATIST	ics		MIA.	-	OPP.	Brown
						Atkins
TOTAL FIRST D			344		305	
By Rushing .			109		85	Stewart
By Passing			220		195	Braxton
By Penalty			15	_	25	Beavers
Third Down:	Made/	Att1	01/219	76/		Hollier
Fourth Down	ı: Made	Att	17/25		/22	Veasey
total net ya	RDS		6078		224	Cross
Average Per	Game		379.9		6.5	Malone
Total Plays			1078	1	000	Oliver
Average Per	Play		5.6		5.2	DOLPHINS
NET YARDS RU	SHING		1658	1	430	OPPONENTS
Average Per	Game		103.6	8	19.4	
Total Rushes			433		394	PUNTING
NET YARDS PA	SSING		4420	3	794	Arnold
Average Per	Game		276.3	23	7.1	Kidd
Tackled/Yard	ls Lost.	1	8/113	29/	160	
Gross Yards.			4533	3	954	DOLPHINS
Attempts/Co	mpletio	ons6	27/392	577/	334	OPPONENTS
Completion	Percent	age	62.5	5	7.9	
Had Intercep			18		23	PUNT RET.
PUNTS/AVERA	GE	6	0/40.2	68/4	1.7	McDuffie
PENALTIES/YAI	RDS	9	2/747	82/	653	Miller
FUMBLES/BALL	LOST		28/14	2	9/9	DOLPHINS
TOUCHDOWN			45		42	OPPONENTS
By Rushing .			13		14	OFFONENTS
By Passing			31		23	KICKOFF RET.
By Returns			1		5	
,						McDuffie
Score By Quar	ters 1	2	3 4	OTT	otal	Spikes
DOLPHINS		135 10			389	R. Williams
OPPONENTS	85		37 100		309 327	M. Williams
OI I OINEINIS	03	J2 (	,, 100	J .	JZ1	Parmalee
		\/D.C	11/6			Braxton
RUSHING	NO.	YDS.	AVG.	LG	_	Miller
Parmalee	216	868	4.0	47t	6	Saxon
Spikes	70	312	4.5	40	2	Baty
Kirby	60	233	3.9	30	2	Ingram
Higgs	19	68	3.6	21	0	DOLPHINS
Byars	19	64	3.4	12	2	OPPONENTS
Craver	6	43	7.2	19	0	3
McDuffie	5	32	6.4	12	Ö	SCORING RU
Kosar	1	17	17.0	17	0	
Saxon	8	16	2.0	7	0	Stoyanovich (
Gary	7	11	1.6	4	0	Fryar (
	22	-6	-0.3	10	1	K. Jackson
Marino						Parmalee 6
DOLPHINS	433	1658	3.8	47t		Byars 2
OPPONENTS	394	1430	3.6	45t	14	Ingram (
						McDuffie (
RECEIVING	NO.	YDS.	AVG.	LG	TD	Kirby 2
Fryar	73	1270	17.4	54t	7	Spikes 2
K. Jackson	59	673	11.4	35	7	Baty
						1
				_		
PASSING		Α	TT.	CC	MP.	YDS.

Byars	49	418	8.5	34	5
Ingram	44	506	11.5	64t	6
McDuffie	37 34	488 249	13.2	30 22	3
Parmalee Saxon	27	151	7.3 5.6	25	1
Craver	24	237	9.9	28	0
M. Williams	15	221	14.7	29	0
Kirby	14	154	11.0	26	0
Miller	6	94	15.7	27	1
Spikes R. Williams	4	16 26	4.0 13.0	9 17	0
Gary	2	19	9.5	11	0
Baty	2	11	5.5	8	1
DOLPHINS	392	4533	11.6	64t	31
OPPONENTS	334	3954	11.8	83t	23
INTERCEPTIONS	NO.	YDS.	AVG.	LG	TD
Vincent	5	113	22.6	58t	1
Brown	3	82	27.3	38	0
Atkins	3	24	8.0	18	0
Stewart	3	11 3	3.7 1.5	11 3	0
Braxton Beavers	2	0	0.0	0	0
Hollier	1	36	36.0	36	0
Veasey	1	7	7.0	7	0
Cross	1	0	0.0	0	0
Malone	1	0	0.0	0	0
Oliver	23	276	0.0 <b>12.0</b>	76t	1
DOLPHINS OPPONENTS	18	190	10.6	28t	1
PUNTING	NO.	YDS.	AVG.	LG	BK
Arnold	46	1810	39.3	53	0
Kidd	14	602	43.0	58	0
DOLPHINS	60	2412	40.2	58	0
OPPONENTS	60 68	2412 2834	40.2 41.7	58 64	0
				64	
PUNT RET. McDuffie	68 NO.	2834 YDS. 228	<b>AVG</b> . 7.1	64 LG 26	0 TD 0
PUNT RET. McDuffie Miller	80 NO. 32 1	2834 YDS. 228 13	<b>AVG</b> . 7.1 13.0	26 13	0 TD 0 0
PUNT RET.  McDuffie  Miller  DOLPHINS	80 NO. 32 1 33	2834 YDS. 228 13 241	41.7 AVG. 7.1 13.0 7.3	26 13 26	0 TD 0 0
PUNT RET.  McDuffie  Miller  DOLPHINS  OPPONENTS	80 NO. 32 1 33 32	2834 YDS. 228 13 241 324	41.7 AVG. 7.1 13.0 7.3 10.1	26 13 26 75t	0 TD 0 0 0
PUNT RET.  McDuffie Miller DOLPHINS OPPONENTS  KICKOFF RET.	88 NO. 32 1 33 32 NO.	2834 YDS. 228 13 241 324 YDS.	AVG. 7.1 13.0 7.3 10.1 AVG.	26 13 26 75t	0 TD 0 0 0 1
PUNT RET.  McDuffie  Miller  DOLPHINS  OPPONENTS  KICKOFF RET.  McDuffie	88 NO. 32 1 33 32 NO.	YDS. 228 13 241 324 YDS. 767	AVG. 7.1 13.0 7.3 10.1 AVG. 21.3	26 13 26 75t LG	0 TD 0 0 0 1 TD
PUNT RET.  McDuffie Miller OPPONENTS  KICKOFF RET. McDuffie Spikes	88 NO. 32 1 33 32 NO. 36 19	YDS. 228 13 241 324 YDS. 767 434	AVG. 7.1 13.0 7.3 10.1 AVG. 21.3 22.8	26 13 26 75t LG 46 34	0 TD 0 0 0 1 TD
PUNT RET.  McDuffie  Miller  DOLPHINS  OPPONENTS  KICKOFF RET.  McDuffie	88 NO. 32 1 33 32 NO.	YDS. 228 13 241 324 YDS. 767	AVG. 7.1 13.0 7.3 10.1 AVG. 21.3 22.8 12.5	26 13 26 75t LG	0 TD 0 0 0 1 TD
PUNT RET.  McDuffie  McDuffie  DOLPHINS  OPPONENTS  KICKOFF RET.  McDuffie  Spikes  R. Williams	NO. 32 1 33 32 NO. 36 19 2 2 2 2	2834 YDS. 228 13 241 324 YDS. 767 434 25 9 0	AVG. 7.1 13.0 7.3 10.1  AVG. 21.3 22.8 12.5 4.5 0.0	26 13 26 75t LG 46 34 15 9 0	0 TD 0 0 1 TD 0 0 0
PUNT RET. McDuffie Miller DOLPHINS OPPONENTS  KICKOFF RET. McDuffie McJuffie R. Williams M. Williams Braxton	NO. 32 1 33 32 NO. 36 19 2 2 2 1	2834 YDS. 228 13 241 324 YDS. 767 434 25 9 0 34	AVG. 7.1 13.0 7.3 10.1  AVG. 21.3 22.8 12.5 4.5 0.0 34.0	26 13 26 75t LG 46 34 15 9 0 34	0 TD 0 0 0 1 TD 0 0 0 0 0 0 0 0 0 0 0 0 0
PUNT RET.  McDuffie Miller DOLPHINS OPPONENTS  KICKOFF RET. McDuffie Spikes R. Williams R. Williams Parmalee Braxton Miller	NO. 32 1 33 32 NO. 36 19 2 2 2 1 1	2834 YDS. 228 13 241 324 YDS. 767 434 25 9 0 34 13	AVG. 7.1 13.0 7.3 10.1  AVG. 21.3 22.8 12.5 4.5 0.0 34.0 13.0	26 13 26 75t LG 46 34 15 9 0 34 13	0 TD 0 0 0 1 TD 0 0 0 0 0 0 0 0 0 0 0 0 0
PUNT RET. McDuffie	NO. 32 1 33 32 NO. 36 19 2 2 2 2 1 1 1	YDS.  228 13 241 324 YDS.  767 434 25 9 0 34 13 12	AVG. 7.1 13.0 7.3 10.1  AVG. 21.3 22.8 12.5 4.5 0.0 34.0 13.0 12.0	26 13 26 75t LG 46 34 15 9 0 34 13 12	0 TD 0 0 0 1 TD 0 0 0 0 0 0 0 0 0 0 0 0 0
PUNT RET.  McDuffie	NO. 32 1 33 32 NO. 36 19 2 2 2 1 1	2834 YDS. 228 13 241 324 YDS. 767 434 25 9 0 34 13	AVG. 7.1 13.0 7.3 10.1  AVG. 21.3 22.8 12.5 4.5 0.0 34.0 13.0	26 13 26 75t LG 46 34 15 9 0 34 13	0 TD 0 0 0 1 TD 0 0 0 0 0 0 0 0 0 0 0 0 0
PUNT RET.  McDuffie	88 NO. 32 1 1 33 32 NO. 36 19 2 2 2 2 1 1 1 1 1 1 1 1 1	2834 YDS. 228 13 241 324 YDS. 767 434 25 9 0 34 13 12 0	AVG. 7.1 13.0 7.3 10.1  AVG. 21.3 22.8 12.5 4.5 0.0 34.0 13.0 12.0 0.0 0.0	64 LG 26 13 26 75t LG 46 34 15 9 0 34 13 12 0	0 TD 0 0 1 TD 0 0 0 0 0 0 0 0 0 0 0 0 0
PUNT RET.  McDuffie	NO. 32 1 33 32 NO. 36 19 2 2 2 1 1 1 1 1	2834 YDS. 228 13 241 324 YDS. 767 434 25 9 0 34 13 12 0 0	AVG. 7.1 13.0 7.3 10.1  AVG. 21.3 22.8 12.5 4.5 0.0 34.0 13.0 12.0 0.0	64 LG 26 75t LG 46 34 15 9 0 34 13 12 0 0	0 TD 0 0 1 TD 0 0 0 0 0 0 0 0 0 0 0 0 0 0 0 0 0 0
PUNT RET.  McDuffie	88 NO. 32 1 33 32 NO. 36 19 2 2 2 2 1 1 1 1 1 1 66 74	YDS. 228 13 241 324 YDS. 767 434 25 9 0 34 13 12 0 0	41.7 AVG. 7.1 13.0 10.1 AVG. 21.3 22.8 12.5 0.0 34.0 12.0 0.0 0.0 19.6 20.9	64 LG 26 13 26 75t LG 46 34 15 9 0 34 13 12 0 0	0 TD 0 0 1 TD 0 0 0 0 0 0 0 0 0 0 0 0 0 0 0 0 0 0
PUNT RET.  McDuffie	NO. 32 1 33 32 NO. 36 19 2 2 2 1 1 1 1 66 74 Pa	2834  YDS. 228 13 241 324  YDS. 767 434 255 9 0 0 1294 1549  Rt PA 0 0 35/35	41.7  AVG. 7.1 13.0 7.3 10.1  AVG. 21.3 22.8 12.5 0.0 34.0 13.0 0.0 19.6 20.9	LG 26 13 26 75t LG 46 34 15 9 0 0 34 13 12 0 0 0 5 2 0 0 0	0 TD 0 0 1 1 TD 0 0 0 0 0 0 0 0 0 0 0 0 7 1 0 0 0 0 0 0
PUNT RET.  McDuffie	NO. 32 1 33 32 NO. 36 19 2 2 2 1 1 1 1 66 74 Pa 0 7	2834  YDS. 228 13 241 324  YDS. 767 434 25 9 0 0 34 13 12 0 1294 1549  Rt PA  Rt PA  Rt SPA  R	41.7  AVG. 7.1 13.0 7.3 10.1  AVG. 21.3 22.8 12.5 4.5 0.0 12.0 0.0 0.0 19.6 20.9	64 LG 26 13 26 75t LG 46 34 15 9 0 0 46 93t S 2 0 0 0 0 0 0 0 0 0 0 0 0 0	0 TD 0 0 1 TD 0 0 0 0 0 0 0 0 0 0 0 0 0 0 0 0 0 0
PUNT RET.  McDuffie	88 NO. 32 1 33 32 NO. 36 19 2 2 2 1 1 1 1 1 1 1 1 1 1 1 1 1 1 1	2834  YDS. 228 13 241 324  YDS. 767 434 13 12 0 0 1294 1549  Rt PAP 0 0 35/35	41.7  AVG. 7.1 13.0 7.3 10.1  AVG. 21.3 22.8 12.5 4.5 0.0 0.0 0.0 12.0 0.0 0.0 0.0 19.6 20.9  FG FG 524/31 0.0 0.0 0.0 0.0 0.0 0.0 0.0 0.0 0.0 0.	LG 26 13 26 75t LG 46 34 15 9 0 0 46 93t 5 2 0 0 0 2 0 1	TD 0 0 1 TD 0 0 0 0 0 0 0 0 0 0 0 0 0 0 0 0 0 0
PUNT RET.  McDuffie	88 NO. 32 1 33 32 NO. 36 19 2 2 2 2 1 1 1 1 1 1 1 1 1 1 1 1 1 1	2834  YDS. 228 13 241 324  YDS. 767 4344 255 9 0 34 113 12 0 0 1294 1549  Rt PAN 0 35/38 0 ( () 0 0 ( () 0 0 ( ()	41.7  AVG. 7.1  13.0  7.3  10.1  AVG. 21.3  22.8  12.5  4.5  0.0  34.0  12.0  0.0  0.0  19.6  20.9  FG  624/31  0  0  0  0  0  0	LG 26 13 26 75t LG 46 34 15 9 9 0 34 13 12 0 0 0 0 0 0 0 0 0 1 0 0 1	0 TD 0 0 1 TD 0 0 0 0 0 0 0 0 0 0 0 0 0
PUNT RET.  McDuffie	88 NO. 32 1 33 32 NO. 366 19 2 2 2 2 1 1 1 1 6 6 74 Pa 0 7 7 7 1 5	2834  YDS.  228 13 241 324  YDS. 767 434 434 25 9 0 0 1294 1549  Rt PAS	41.7  AVG. 7.1 13.0 7.3 10.1  AVG. 21.3 22.8 12.5 4.5 0.0 0.0 0.0 12.0 0.0 0.0 0.0 19.6 20.9  FG FG 524/31 0.0 0.0 0.0 0.0 0.0 0.0 0.0 0.0 0.0 0.	LG 26 13 26 75t LG 46 34 15 9 0 0 46 93t 5 2 0 0 0 2 0 1	TD 0 0 1 TD 0 0 0 0 0 0 0 0 0 0 0 0 0 0 0 0 0 0
PUNT RET.  McDuffie	88 NO. 32 1 33 32 NO. 36 19 2 2 2 1 1 1 1 1 1 1 1 Pa 0 7 7 7 1 5 6 6 3	2834  YDS.  228 13 241 324  YDS.  767 7434 434 25 9 9 1294 1549  1294 0 0 0 0 0 0 0 0 0 0 0 0 0 0 0 0 0 0 0	41.7  AVG. 7.1 13.0 7.3 10.1  AVG. 21.3 22.8 4.5 0.0 0.0 12.0 0.0 0.0 19.6 20.9  FG 624/31 0 0 0 0 0 0 0 0 0 0 0 0 0 0 0 0 0	LG 26 13 26 75t LG 46 34 13 12 0 0 0 0 1 0 0 1 0 0 0 0 0 0 0 0 0 0	0 TD 0 0 0 1 TD 0 0 0 0 0 0 0 0 0 0 0 0 0 0 0 0 0 0
PUNT RET.  McDuffie	88 NO. 322 1 1 33 32 NO. 366 199 2 2 2 2 2 1 1 1 1 1 1 1 1 1 1 1 1 1	2834  YDS.  228 13 241 327  YDS.  767 434 25 9 0 0 1294 1549  Rt PA 0 0 0 0 0 0 0 0 0 0 0 0 0 0 0 0 0 0 0	41.7  AVG. 7.1 13.0  7.3 10.1  AVG. 21.3 22.8 12.5 4.5 0.0 34.0 12.0 0.0 0.0 12.0 0.0 0.0 19.6 624/31 0 0 0 0 0 0 0 0 0 0 0 0 0 0 0 0 0 0 0	LG 26 75t LG 46 34 13 12 0 0 0 0 0 0 0 0 0 0 0 0 0 0 0 0 0 0	0 TD 0 0 1 TD 0 0 0 0 0 0 0 0 0 0 0 0 0
PUNT RET.  McDuffie	88 NO. 32 1 33 32 NO. 36 19 2 2 2 1 1 1 1 1 1 1 1 Pa 0 7 7 7 1 5 6 6 3	2834  YDS.  228 13 241 324  YDS.  767 434 255 9 0 34 13 12 0 0 1549  RR PA 0 0 3 5 3 5 0 0 0 0 0 0 0 0 0 0 0 0 0 0	41.7  AVG. 7.1 13.0 7.3 10.1  AVG. 21.3 22.8 4.5 0.0 0.0 12.0 0.0 0.0 19.6 20.9  FG 624/31 0 0 0 0 0 0 0 0 0 0 0 0 0 0 0 0 0	LG 26 13 26 75t LG 46 34 13 12 0 0 0 0 1 0 0 1 0 0 0 0 0 0 0 0 0 0	0 TD 0 0 0 1 TD 0 0 0 0 0 0 0 0 0 0 0 0 0 0 0 0 0 0

Vincent 0 0 1 0 0 0 0 0 0 0 0 0 0 0 0 0 0	) 6 ) 6 I 2
Vincent 0 0 1 0 0 0 0 0 0 0 0 0 0 0 0 0 0	) 6
Craver 0 0 0 0 0 0 0 0 0 0 0 0 0 0 0 0	1 2
DOLPHINS 13 31 1 35/35 24/310 ! OPPONENTS14 23 5 40/40 11/180	
	389
	351
FIELD GOALS 1-19 20-29 30-3940-4	
Stoyanovich 1/1 8/8 6/10 8/10 DOLPHINS 1/1 8/8 6/10 8/10	1/2
OOLPHINS 1/1 8/8 6/10 8/10 OPPONENTS 3/3 1/1 3/4 4/8	0/2
TWO-POINT CONVERSIONS	
Fryar 2, Craver 1, K. Jackson 1, Kirby 1, Pan 1	male
DOLPHINS 6-10, OPPONENTS 1-2	
SACKS	
Cross 9.5, Coleman 6.0, Bowens 3.0, Co Veasey 2.5, Singleton 2.0, Atkins 1.0, 1.0, TEAM 1.0.	x 3.0 Smith
DOLPHINS 29.0, OPPONENTS 18.0	
STARTERS	
WR – Irving Fryar (16) LT – Richmond Webb (16) LG – Keith Sims (16) C – Jeff Dellenbach (16) RG – Bert Weidner (14), Chris Gray (2) RT – Ron Heller (16) TE – Keith Jackson (16) WR – Mark Ingram (13), O.J. McDuffie (3) QB – Dan Marino (16) RB – Bernie Parmalee (10), Terry Kirb Mark Higgs (1), Irving Spikes (1) FB – Keith Byars (9), James Saxon (7)	
DE – Jeff Cross (10), Larry Webster (6) T – *Tim Bowens (15), Craig Veasey (1) T – Chuck Klingbeil (15), Larry Webster DE – Marco Coleman (16) B – Chris Singleton (11), *Aubrey Beav (4), Dwight Hollier (1) ILB – Bryan Cox (13), Chuck Bullough (1 IB – *Bubrey Beavers (10), Bryan Cox (5 Dwight Hollier (2), *Sean Hill (1) B – Troy Vincent (12), Darrell Malone ( Muhammad Oliver (2) CB – J.B. Brown (16) S – Michael Stewart (16) S – Gene Atkins (15), Chris Green (1)	ers ) 3),

PASSING	ATT.	COMP.	YDS.	PCT.	TD	INT.	LG	SCK/LST	RATING
Marino	615	385	4453	62.6	30	17	64t	18/113	89.2
Kosar	12	7	80	58.3	1	1	22	0/0	71.5
DOLPHINS	627	392	4533	62.5	31	18	64t	18/113	88.8
OPPONENTS	577	334	3954	57.9	23	23	83t	29/160	75.6

### 1995 FINAL STATISTICS (9-7)

DATE OPPON	FNIT	SCORE	W/L		ATT.	McDuffie		62	819	13.2	48	8
						Byars		51	362	7.1	26	2
9/3 N.Y. JET 9/10 at New I		52-14 d 20-3	+ VV W		,317	Green		43	499	11.6	31t	3
9/18 PITTSBU		23-10			,874	Parmalee		39	345	8.8	35	1
10/1 at Cincir		26-23			,671	Clark		37	525	14.2	42t	2
10/8 INDIAN					,471	R. Hill		12	260	21.7	58	0
10/15 at New (					,628	Spikes		5	18	3.6	13	1
10/22 at N.Y. J		16-17			,228	R. Williams.		3	28 17	9.3	13 15	0
10/29 BUFFAL		23-6	W		,060	M. Williams		1		8.5		0
11/5 at San D	iego	24-14	1 W		,996	Wilson		1	3	3.0	3	0
11/12 NEW EN		D 17-34	1 L	70	,399	Marino			-6	-6.0	-6	
11/20 SAN FRA		0 20-44	L L	73	3,080	DOLPHINS		384	4398	11.5	67t	
11/26 at Indiar	napolis	28-36	5 L		,414	OPPONEN <sup>*</sup>	TS	327	3756	11.5	50t	30
12/3 ATLANT		21-20			,395	IN ITED CEDTIO	ONIC	NIO	VDC	41/6	1.0	TD
12/11 KANSAS		13-6	W		,321	INTERCEPTION			YDS.	AVG.		TD
12/17 at Buffal		20-23			,531	Vincent		5	95	19.0	69t	
12/24 at St. Lo	uis	41-22	2 W	63	,876	Brown		2	20	10.0	20	0
	100					Jackson		1	23	23.0	23	0
TEAM STATIST			MIA.		OPP.	Cox		1	12	12.0	12	0
TOTAL FIRST D	OWNS	·	345		309	Beavers		1	8	8.0	8	0
By Rushing .			98		93	Singleton		1	3	3.0	3	0
By Passing			225		192	Atkins		1	0	0.0	0	0
By Penalty			22		24	Buckley		1	0	0.0	0	0
Third Down:					/199	Stewart		1	0	0.0	0	0
Fourth Dowr					5/32	DOLPHINS		14	161	11.5	69t	
TOTAL NET YA			5716		5244	OPPONEN <sup>*</sup>	TS	20	210	10.5	45	0
Average Per Total Plays			357.3 1034		27.8 1000	PUNTING		NO.	YDS.	AVG.	LG	BK
Average Per			5.5		5.2							
NET YARDS RU			1506	1	1675	Kidd		57	2433	42.7	56	0
Average Per	Game		94.1		04.7	DOLPHINS		57	2433	42.7	56	0
Total Rushes	Gairie		413		415	OPPONEN'	TS	59	2420	41.0	61	0
NET YARDS PA			4210	1	3569							
Average Per					23.1	PUNT RET.		NO.	YDS.	AVG.	LG	TD
Tackled/Yard					/187	McDuffie		24	163	6.8	24	0
Gross Yards			4398		3756	DOLPHINS		24	163	6.8	24	0
Attempts/Co	mpletio	ons5	92/384	556	/327	OPPONEN'		35	265	7.6	27	0
Completion			64.9		58.8	00		-		,		•
Had Intercep			20		14	KICKOFF R	ET.	NO.	YDS.	AVG.	LG	TD
PUNTS/AVERA	GE	5	7/42.7	59/	41.0	McDuffie		23	564	24.5	47	0
PENALTIES/YA	RDS	1	10/907		/739	Spikes		18	378	21.0	55	0
FUMBLES/BALL				3	0/16	R. Hill		12	287	23.9	33	0
TOUCHDOWN			46		38	R. Williams.		2	207	10.0	12	0
By Rushing			16		7	S. Hill		1	38	38.0	38	0
By Passing			28		30	Dar Dar		1	22	22.0	22	0
By Returns			2		1	Buckley		1	16	16.0	16	0
			• •		1	Milner		1	13	13.0	13	0
Score By Quar		2			Total	DOLPHINS		59	1338	22.7	55	0
DOLPHINS OPPONENTS .			93 106 95 85	0	398 332	OPPONEN'		85	1782	21.0	62	0
OFF CINEINIS.	++	105 7	75 05	3	332		_	_	D. D.			-
RUSHING	NO.	YDS.	AVG.	LG	TD	SCORING	Ru		Rt PA		S 2	TP
Parmalee	236	878	3.7	40	9	Stoyanovich		0	0 37/3		0 0	118
	108	414	3.8	38	4	Parmalee	9	1		0 0	0 0	60
Kirby Spikes	32	126	3.9	171		McDuffie	0	8		0 0	0 1	50
Byars	15	44	2.9	15	1	Fryar	0	8		0 0	0 0	48
Kosar	7	19	2.7	14	1	Kirby	4	3		0 0	0 0	42
Marino	11	14	1.3	12	Ó	Green	0	3		0 0	0 1	20
McDuffie	3	6	2.0	11	0	Byars	1	2		0 0	0 0	18
	1	5	5.0	5	0	Clark	0	2		0 0	0 0	12
			3.6	_	_	Spikes	1	1		0 0	0 0	12
		1506		40 44		Johnson	0	0		0 0	0 0	6
DOLPHINS	413				7	Kosar	- 1	U		. ()		6
OOLPHINS	413 415	1675	4.0	44		Vincent	Ω	0	-			6
DOLPHINS OPPONENTS			4.0 AVG.	LG	TD	Vincent	0 16	0 28	1	0 0	0 0	6 <b>398</b>
DOLPHINS OPPONENTS RECEIVING	415 NO.	1675 YDS.	AVG.	LG		DOLPHINS OPPONENT	16	0 28 30	2 37/3	0 0 7 27/34	0 0	6 398 332
Wilson  DOLPHINS  OPPONENTS  RECEIVING  Kirby	415 NO.	<b>YDS</b> . 618	<b>AVG.</b> 9.4	<b>LG</b>	3	DOLPHINS	16	28	2 37/3	0 0	0 0	398
DOLPHINS OPPONENTS RECEIVING	415 NO.	1675 YDS.	AVG.	LG	3	DOLPHINS	16	28	2 37/3	0 0 7 27/34	0 0	398
DOLPHINS OPPONENTS RECEIVING Kirby	415 NO.	<b>YDS</b> . 618	<b>AVG.</b> 9.4	<b>LG</b>	3	DOLPHINS	16	28	2 37/3	0 0 7 27/34	0 0	398

FIELD GOALS	1-19	20-29 30-39	740-49	950+
Stoyanovich	1/1	7/9 11/12	6/7	2/5
DOLPHINS OPPONENTS				2/5 2/4

### TWO-POINT CONVERSIONS Green 1, McDuffie 1

#### **DOLPHINS 2-9, OPPONENTS 1-5**

#### SACKS

Cox 7.5, Coleman 6.5, Cross 6.0, T. Armstrong 4.5, Bowens 2.0, Emtman 1.0, Singleton 1.0,

#### DOLPHINS 29.0, OPPONENTS 29.0

### STARTERS

#### **OFFENSE**

- WR Irving Fryar (16) LT - Richmond Webb (16) LG - Keith Sims (16)
- C Tim Ruddy (16)
- RG Chris Gray (10), Tom McHale (4), \*Andrew Greene (1), Bert Weidner (1) RT – \*Billy Milner (9), Ron Heller (7)
- TE Eric Green (14), Ronnie Williams (2) WR - O.J. McDuffie (16)
- QB Dan Marino (14), Bernie Kosar (2) RB – Bernie Parmalee (12), Terry Kirby (4)

- LDE Jeff Cross (16)
- DT Tim Bowens (16)

FB - Keith Byars (16)

- NT Chuck Klingbell (15), Steve Emtman (1) RDE - Marco Coleman (16)
- LLB Chris Singleton (15), Aubrey Beavers (1) MLB - Bryan Cox (16)
- RLB Dwight Hollier (14) LCB Troy Vincent (16)
- RCB J.B. Brown (12), Terrell Buckley (4)
- SS Michael Stewart (16)
- FS Gene Atkins (11), Louis Oliver (5)
- 5th DB Calvin Jackson (1), Frankie Smith (1)

<sup>\*</sup> Indicates Rookie

PASSING RATING ATT. COMP. YDS. PCT. TD INT. LG SCK/LST 22/153 Marino ..... 482 309 24 90.8 3668 64.1 15 67t Kosar ..... 108 74 699 68.5 3 5 31t 6/28 76.1 Kirby..... 31 100.0 0 31t 0/0 158.3 Ō McGwire.... 0 0 0.0 0 0 1/7 39.6 DOLPHINS ..... 29/188 88.8 384 4398 64.9 67t 592 28 20 OPPONENTS ...... 14 556 327 3756 58.8 30 50t 29/187 86.7

### 1996 FINAL STATISTICS (8-8)

DATE OPPONENT SCORE	W/L	ATT.	RECEIVING	NO.	YDS.	AVG.	LG	TD
9/1 NEW ENGLAND 24-10	W	71,542	McDuffie	74	918	12.4	36	8
9/8 at Arizona 38-10	W	55,444	Barnett	36	562	15.6	66	3
9/15 N.Y. JETS 36-27	W	68,137	Pritchett	33	354	10.7	74t	2
9/23 at Indianapolis 6-10	L	60,891	Drayton	26	320	12.3	51	0
10/6 SEATTLE 15-22	L	59,939	Abdul-Jabbar	23	139	6.0	23	0
10/13 at Buffalo 21-7	W	79,642	R. Hill	21	409	19.5	61	4
10/20 at Philadelphia 28-35	L	66,240	Parmalee	21	189	9.0	17	0
10/27 DALLAS 10-29	L	75,283	McPhail	20	282	14.1	52	0
11/3 at New England 23-42	L	58,942	L. Thomas	10	166	16.6	34	1
11/10 INDIANAPOLIS 37-13	W	66,623	Miller	9	116	12.9	22	0
11/17 at Houston 23-20 11/25 PITTSBURGH 17-24	W	47,358	Spikes	8 7	81 152	10.1	19 43	1
12/1 at Oakland 7-17	Ļ	73,489 50,591	Jordan	5	40	21.7 8.0	16	0
12/8 N.Y. GIANTS 7-17	L	63,889	Byars Carolan	4	48	12.0	21	1
12/16 BUFFALO 16-14	W	67,016	R. Wilson	2	5	2.5	3t	1
12/22 at N.Y. Jets 31-28	W	47,271	Wainright	1	2	2.0	2t	1
			DOLPHINS	300	3783	12.6	74t	22
TEAM STATISTICS	MIA.	OPP.	OPPONENTS	337	3888	11.5	84t	29
TOTAL FIRST DOWNS 2	294	306	00		0000		•	
By Rushing	92	91	INTERCEPTIONS	NO.	YDS.	AVG.	LG	TD
By Passing1	173	191	Buckley	6	164	27.3	91t	1
By Penalty	29	24	Oliver	3	110	36.7	60	Ö
Third Down: Made/Att 89/2		65/193	Jackson	3	82	27.3	61t	1
	/19	11/24	Z. Thomas	3	64	21.3	27	1
	165	5191	Wooden	2	15	7.5	15	0
Average Per Game		324.4	J.B. Brown	1	29	29.0	29	0
	000	987 1536	Hollier	1	11	11.0	11	0
NET YARDS RUSHING 16 Average Per Game	522	96.0	S. Hill	1	0	0.0	0	0
	160	411	DOLPHINS	20	475	23.8	91t	3
	543	3655	OPPONENTS	11	256	23.3	100t	1
Average Per Game		228.4						
Tackled/Yards Lost 36/2	240	37/233	PUNTING	NO.	YDS.	AVG.	LG	BK
	783	3888	Kidd	78	3611	46.3	63	0
Attempts/Completions504/	300 5	39/337	DOLPHINS	78	3611	46.3	63	0
Completion Percentage 5	9.5	62.5	OPPONENTS	75	3283	43.8	80	2
Had Intercepted	11	20						_
PUNTS/AVERAGE 78/4			PUNT RET.	NO.	YDS.	AVG.	LG	TD
PENALTIES/YARDS111/		98/786	McDuffie	22	212	9.6	19	0
FUMBLES/BALL LOST 31/		29/16	Buckley	3	24	8.0	13	0
TOUCHDOWNS	41 14	41 10	Miller	1	15	15.0	15	0
By Rushing By Passing	22	29	DOLPHINS	26	251	9.7	19	0
By Returns	5	2	OPPONENTS	48	368	7.7	26	Ö
								_
Score By Quarters 1 2 3	4 (	OTTotal	KICKOFF RET.	NO.	YDS.	AVG.	LG	TD
DOLPHINS 57 120 84	78	0 339	Spikes	28	681	24.3	59	0
<b>OPPONENTS</b> 72 89 71	93	0 325	McPhail	15	335	22.3	40	0
			Dar Dar	7	132	18.9	25	0
RUSHING NO. YDS. A	VG.	LG TD	Jordan	4	81	20.3	22	0
	3.6	29 11	R. Hill	2	4	2.0	4	0
	3.6	49 3	Buckley	1	48	48.0	48	0
	3.2	17 0	Z. Thomas	1	17	17.0	17	0
	1.7	10 0	R. Wilson	1	12	12.0	12	0
Pritchett 7 27 3	3.9	16 0	Wainright	1	10	10.0	10	0
Izzo 1 26 26	0.6	26 0	DOLPHINS	60	1320	22.0	59	0
Erickson 11 16 1	1.5	12 0	OPPONENTS	48	1058	22.0	54	0
	3.5	7 0	SCORING Ru	Pa I	Rt PA	T FG	S 2	TP
	5.0	6 0						
	3.0	3 0	Nedney 0	0	0 36/3		0 0	89
	0.0	0 0	Abdul-Jabbar11 McDuffie 0	0		0 0		66
	).3	7 0	McDuffie 0 R. Hill 0	4		0 0		48 24
	1.5	49 14	Spikes 3	1			0 0	24
OPPONENTS 411 1536 3	3.7	49t 10	Barnett 0	3	-		0 0	18
			Pritchett 0	2		0 0		12

Buckley	0	0	1	(	)	0	0	0	6
Carolan	0	1	0	(	)	Ō	Ō	Ō	6
S. Hill	0	0	1	(	)	0	0	0	6
Jackson	0	0	1	(	)	0	0	0	6
Miller	0	0	1	(	)	0	0	0	6
L. Thomas	0	1	0	(	)	0	0	0	6
Z. Thomas	0	0	1	(		0	0	0	6
Wainright	0	1	0	(		0	0	0	6
R. Wilson	0	1	0	(		0	0	0	6
Drayton	0	0	0	(	)	0	0	1	2
DOLPHINS	14	22	5	35/36	518/	29	0	1	339
OPPONENTS	10	29	2	38/39	713/	17	0	1	325
FIELD GOA	LS	1-1	9	20-29	30-	39	40-	49	50+
Nedney		1/1		7/7	7/1	1	3/8	3	0/2
DOLPHINS		1/1		7/7	7/11	1	3/8	3	0/2
OPPONENT	S	1/1		5/6	5/5	5	2/	5	0/0

TWO-POINT CONVERSIONS
Drayton 1
DOLPHINS 1-5, OPPONENTS 1-2

SACKS Armstrong 12.0, Stubbs 9.0, Bowens 3.0, Burton 3.0, Emtman 2.0, Z. Thomas 2.0, Jackson 1.5, Bailey 1.0, Gardener 1.0, S. Hill 1.0, Hollier 1.0, Hand 0.5

#### DOLPHINS 37.0, OPPONENTS 36.0

### STARTERS

#### **OFFENSE**

WR - Fred Barnett (7), Randal Hill (5), Lamar Thomas (3), Scott Miller (1)

LT - Richmond Webb (16) LG - Keith Sims (15), \*Jeff Buckey (1)

C - Tim Ruddy (16)

RG – Chris Gray (11), Everett McIver (5) RT – James Brown (16)

TE - Troy Drayton (10), Keith Byars (4), Brett Carolan (2)

WR - O.J. McDuffie (16)

QB – Dan Marino (13), Craig Erickson (3) RB – \*Karim Abdul-Jabbar (14), \*Jerris McPhail (1), Irving Spikes (1)

FB - \*Stanley Pritchett (16)

LDE - Trace Armstrong (9), \*Shane Burton (6), Daniel Stubbs (1)

LDT – \*Daryl Gardener (12), Steve Emtman (4) RDT -Tim Bowens (16)

RDE - Daniel Stubbs (14), \*Shane Burton (2)

LLB - Dwight Hollier (15) MLB - \*Zach Thomas (16)

RLB - Chris Singleton (13), \*Anthony Harris (3)

LCB - Terrell Buckley (16) RCB - Calvin Jackson (15), Sean Hill (1)

SS - Louis Oliver (12), \*Shawn Wooden (4) FS - \*Shawn Wooden (7), Gene Atkins (5), Sean Hill (4)

5th DB - J.B. Brown (1)

\* Indicates Rookie

PASSING	ATT.	COMP.	YDS.	PCT.	TD	INT.	LG	SCK/LST	RATING
Marino	373	221	2795	59.2	17	9	74t	18/131	87.8
Erickson	99	55	780	55.6	4	2	61	11/72	86.3
Kosar	32	24	208	75.0	1	0	20	6/34	102.1
Abdul-Jabbar	0	0	0	0.0	0	0	0	1/3	0.0
DOLPHINS OPPONENTS	504 539	300 337	3783 3888	59.5 62.5	22 29	11 20	74t 84t	36/240 37/233	88.4 86.7

### 1997 FINAL STATISTICS (9-7)

	OPPON	ENT	SCORE	W/	ATT.
8/31	INDIAN	APOLIS	16-1	0 W	70,813
9/7	TENNES	SEE	16-1	3(OT) W	64,439
9/14	at Green	Bay	18-2		60,075
9/21	at Tamp		21-3		73,314
10/5	KANSAS	CITY	17-1		71,794
10/12	at N.Y. J		31-2		75,601
10/12	at Baltin		24-1		4 A DE A
					64,354
10/27	CHICAG			6(OT) L	73,156
11/2	at Buffal		6-9		78,011
11/9	N.Y. JET		24-1		73,809
11/17	BUFFAL		30-1	3 W	74,155
11/23	at New I	England	24-2		59,002
11/30	at Oakla	nd	34-1	6 W	50,569 72,266
12/7	DETROI	T	33-3	0 W	72,266
12/14	at Indian	apolis	0-4	1 L	61,282
12/22	NEW EN		) 12-1	4 L	74,379
TEAM	STATIST	ICS		MIA.	OPP.
	FIRST D			311	299
By F	Rushing .			87	106
Bv F	assing			199	176
By F	enalty			25	17
	d Down:				92/215
				37.8	42.8
Fou	d Down rth Dowr	· Made	-/Δtt	13/23	7/18
TOTAI	NET YA	made	,,,,,,,,,,,,,,,,,,,,,,,,,,,,,,,,,,,,,,,	5135	5364
	rage Per			320.9	335.3
	al Plays			1028	1004
	ARDS RU			1343	1813
Ave	rage Per	Game		83.9	113.3
	al Rushes			430	443
	ards pa			3792	3551
Ave	rage Per	Game		237.0	221.9
Tac	kled/Yard	ls Lost.		22/153	31/231
Gro	ss Yards.			3945	3782
					3/02
	empts/Co	mpleti	ons57		530/329
	empts/Co			6/332	530/329
Cor	npletion	Percent	age	6/332 57.6	530/329 62.1
Cor	npletion I Intercer	Percent	age	76/332 57.6 12	530/329 62.1 10
Cor	npletion I Intercer	Percent	age	76/332 57.6 12	530/329 62.1 10 63/42.5
Cor Had PUNTS PENAL	npletion I Intercep S/AVERA _TIES/YA	Percent oted GE RDS	age	76/332 57.6 12 58/43.6 93/783	530/329 62.1 10 63/42.5 92/892
Cor Had PUNTS PENAL FUMB	npletion I Intercep S/AVERA LTIES/YA LES/BALI	Percent oted GE RDS LOST	age 	76/332 57.6 12 58/43.6 93/783 22/8	530/329 62.1 10 63/42.5 92/892 31/17
Cor Had PUNTS PENAL FUMB TOUC	npletion I Intercep S/AVERA LTIES/YA LES/BALI HDOWN	Percent oted GE RDS LOST S	age	76/332 57.6 12 68/43.6 93/783 22/8 37	530/329 62.1 10 63/42.5 92/892 31/17 36
Cor Had PUNTS PENAI FUMB TOUC By F	npletion I Intercep S/AVERA TIES/YA LES/BALI HDOWN Rushing	Percent oted GE RDS LOST S	age	76/332 57.6 12 58/43.6 93/783 22/8 37 18	530/329 62.1 10 63/42.5 92/892 31/17 36 9
Cor Had PUNTS PENAL FUMB TOUC By F By F	npletion I Intercep S/AVERA TIES/YA LES/BALI HDOWN Rushing Passing	Percent oted GE RDS LOST S	age	6/332 57.6 12 68/43.6 73/783 22/8 37 18 16	530/329 62.1 10 63/42.5 92/892 31/17 36 9 23
Cor Had PUNTS PENAL FUMB TOUC By F By F	npletion I Intercep S/AVERA TIES/YA LES/BALI HDOWN Rushing	Percent oted GE RDS LOST S	age	76/332 57.6 12 58/43.6 93/783 22/8 37 18	530/329 62.1 10 63/42.5 92/892 31/17 36 9
Cor Hac PUNTS PENAI FUMB TOUC By F By F By F	npletion I Intercep S/AVERA TIES/YA LES/BALI HDOWN Rushing Passing Returns	Percent oted GE RDS LOST S	2	76/332 57.6 12 98/43.6 93/783 22/8 37 18 16 3	530/329 62.1 10 63/42.5 92/892 31/17 36 9 23 4
Cor Hac PUNTS PENAI FUMB TOUC By F By F Score	npletion I Intercept S/AVERA ATTES/YA LES/BALL HDOWN Rushing Passing Returns By Quar HINS	Percent oted GE RDS LOST S ters 1	2 103	76/332 57.6 12 98/43.6 93/783 22/8 37 18 16 3 3 49 117	530/329 62.1 10 63/42.5 92/892 31/17 36 9 23 4 OTTotal 3 339
Cor Hac PUNTS PENAI FUMB TOUC By F By F Score	npletion I Intercep S/AVERA TIES/YA LES/BALI HDOWN Rushing Passing Returns	Percent oted GE RDS LOST S ters 1	2 103	76/332 57.6 12 98/43.6 93/783 22/8 37 18 16 3	530/329 62.1 10 63/42.5 92/892 31/17 36 9 23 4
Cor Hace PUNTS PENAI FUMB TOUC By F By F Score	npletion I Intercept S/AVERAL TIES/YA LES/BALL HDOWN Rushing Passing Returns By Quar HINS NENTS .	Percent oted GE RDS LOST S ters 1	2 103	76/332 57.6 12 98/43.6 93/783 22/8 37 18 16 3 3 49 117	530/329 62.1 10 63/42.5 92/892 31/17 36 9 23 4 OTTotal 3 339
Cor Hac PUNTS PENAI FUMB TOUC By I By I Score DOLPI OPPO	npletion I Intercep I/AVERA ITES/YA LES/BALL HDOWN Rushing Passing Returns By Quar HINS NENTS NG	Percent oted GE RDS LOST S tters 1 67 43	2 103 135 YDS.	76/332 57.6 12 98/43.6 93/783 22/8 37 18 16 3 <b>3</b> <b>4</b> 49 117 51 95	530/329 62.1 10 63/42.5 92/892 31/17 36 9 23 4 OTTotal 3 339 3 327 LG TD
Cor Hac PUNTS PENAI FUMB TOUC By I By I Score DOLPI OPPO	npletion I Intercep I/AVERA ITES/YA LES/BALL HDOWN Rushing Passing Returns By Quar HINS NENTS  NG Jabbar	Percent Percent Steel GE GE LOST S LOST S 67 43 NO. 283	2 103 135 YDS. 892	76/332 57.6 12 98/43.6 93/783 22/8 37 18 16 3 3 449 117 51 95 AVG.	530/329 62.1 10 63/42.5 92/892 31/17 36 9 23 4 OTTotal 3 339 3 327 LG TD 22 15
Cor Hac PUNTS PENAI FUMB TOUC By I By I Score DOLP OPPO RUSHI Abdul- Spikes	npletion I Intercept S/AVERAL TIES/YA LIES/BALI HDOWN Rushing Passing Returns By Quar HINS NENTS NG Jabbar	Percent Percent Steel GE GE LOST S LOST S 67 43 NO. 283 63	2 103 135 YDS. 892 180	76/332 57.6 12 28/43.6 22/8 37 18 16 3 <b>3 4</b> 49 117 51 95 <b>AVG.</b> 3.2 2.9	530/329 62.1 10 63/42.5 92/892 31/17 36 9 23 4 OTTotal 3 339 3 327 LG TD 22 15 14 2
Cor Hac PUNTS PENAI FUMB TOUC By I By I Score DOLPI OPPO RUSHI Abdul- Spikes McPha	npletion I Intercept S/AVERAL TIES/YA LES/BALI HDOWN Rushing Passing Returns By Quar HINS NENTS NG	Percent Percen	2 103 135 YDS. 892 180 146	76/332 57.6 12 98/43.6 973/783 22/8 37 18 16 3 3 449 117 51 95 AVG. 3.2 2.9 8.6	530/329 62.1 10 63/42.5 92/892 31/17 36 9 23 4 OTTotal 3 339 3 327 LG TD 22 15 14 2 71t 1
Cor Hac PUNTS PENAI FUMB TOUC By I By I Score DOLPI OPPO RUSHI Abdul- Spikes McPha Parma	npletion I Intercept S/AVERAL TITES/YA LES/BALL HDOWN Rushing Passing Returns By Quar HINS NENTS  NG Jabbar	Percent Percen	2 103 135 YDS. 892 180 146 59	76/332 57.6 57.6 12.88/43.6 93/783 22/8 37 18 16 3 3 449 117 51 95 AVG. 3.2 2.9 8.6 3.3	530/329 62.1 10 63/42.5 92/892 31/17 36 9 23 4 OTTotal 3 339 3 327 LG TD 22 15 14 2 71t 1 12 0
Cor Hace PUNTS PENAI FUMB TOUC By I By I Score DOLPI OPPO RUSHI Abdul- Spikes McPha Parma Phillips	npletion I Intercept So/AVERA TIES/YA LES/BALL HDOWN Rushing Passing Returns By Quar HINS NENTS NG Jabbar iil	Percent Percen	2 103 135 YDS. 892 180 146 59 44	76/332 57.6 12 68/43.6 673/783 22/8 37 18 16 3 3 449 117 51 95 AVG. 3.2 2.9 8.6 3.3 2.4	530/329 62.1 10 63/42.5 92/892 31/17 36 9 23 4 OTTotal 3 339 3 327 LG TD 22 15 14 2 71t 1 12 0 8 0
Cor Hace PUNTS PENAI FUMB By I By I By I By I By I By I By I By	npletion I Intercep S/AVERAL TIES/YA LES/BALL HDOWN Rushing Passing Returns By Quar HINS NG Jabbar Jabbar Lee	Percent Percen	2 103 135 YDS. 892 180 146 59 44 12	76/332 57.6 12 88/43.6 93/783 22/8 37 18 16 3 3 49 117 51 95 AVG. 3.2 2.9 8.6 3.3 2.4 4.0	530/329 62.1 100 63/42.5 92/892 31/17 36 9 23 4  OTTotal 3 3397 3 327  LG TD 22 15 14 2 2 71t 1 12 0 8 0 16 0
Cor Hace PUNTS PENAL FENAL FOUC By I By I Score DOLPI OPPO RUSHI Abdul- Spikes McPha Parma Parma Parma Foucher	npletion I Intercept So/AVERAL ITIES/YA LES/BALL HDOWN Rushing Passing Neturns NENTS NG Jabbar iil Jabbar	Percent ted GE 67 43 43 43 43 43 43 43 43 4	2 103 135 YDS. 892 180 146 59 44 12 8	76/332 57.6 12 98/43.6 93/783 22/8 37 18 16 3 3 4 49 117 51 95 AVG. 3.2 2.9 8.6 3.3 2.4 4.0 2.0	530/329 62.1 100 63/42.5 92/892 31/17 36 9 9 23 4 OTTotal 3 3397 LG TD 22 15 14 2 71t 1 12 0 8 0 16 0 9
Cor Hacc PUNTS PENAL FENAL FOUC By I By I Score DOLPI OPPO RUSHI Abdul- Spikes McPharma Prillips Jordar Ericksc Pritche	npletion I Intercept I Interce	Percent ted GE	2 103 135 YDS. 892 180 146 59 44 12 8	76/332 57.6 12 88/43.6 93/783 22/8 37 18 16 3 3 49 117 51 95 AVG. 3.2 2.9 8.6 3.3 2.4 4.0	530/329 62.1 10 63/42.5 92/892 31/17 36 9 23 4  OTTotal 3 339 3 327  LG TD 22 15 14 2 71t 1 12 0 8 0 16 0 4 0 4 0
Cor Hacc PUNTS PENAL FENAL FOUC By I By I Score DOLPI OPPO RUSHI Abdul- Spikes McPharma Prillips Jordar Ericksc Pritche	npletion I Intercept So/AVERAL ITIES/YA LES/BALL HDOWN Rushing Passing Neturns NENTS NG Jabbar iil Jabbar	Percent ted GE 67 43 43 43 43 43 43 43 43 4	2 103 135 YDS. 892 180 146 59 44 112 8 7	76/332 57.6 12 98/43.6 93/783 22/8 37 18 16 3 3 4 49 117 51 95 AVG. 3.2 2.9 8.6 3.3 2.4 4.0 2.0	530/329 62.1 10 63/42.5 92/892 31/1/7 36 9 23 4  OTTotal 3 339 3 327  LG TD 22 15 14 2 71t 1 12 0 8 0 4 0 4 0 4 0 4 0 4 0
Cor Hace PUNTAI FUMB TOUC By I By I By I By I By I By I By I By I	npletion I Intercept I Interce	Percent ted GE	2 103 135 YDS. 892 180 146 59 44 12 8	16/332 57.6 12 18/43.6 193/783 22/8 377 18 16 3 3 449 117 51 95 AVG. 3.2 2.9 8.6 3.3 2.4 4.0 2.0 2.3	530/329 62.1 100 63/42.5 92/892 31/17 36 9 23 4  OTTotal 3 339 3 327  LG TD 22 15 14 2 71t 1 12 0 8 0 16 0 4 0 4 0
Cor Hace PUNTS PENAI FUMB TOUC By I By I Score DOLPI OPPO RUSHI Jordar Fricksc Fricksc Nealy.	npletion I Intercept I Interce	Percent ted	2 103 135 YDS. 892 180 146 59 44 112 8 7	57.6 12 12 18/43.6 12/88/43.6 33/783 22/8 37 18 16 3 3 3 449 9 117 95 4VG. 3.2 2.9 8.6 3.3 3.2 2.9 8.6 3.3 4.0 2.0 4.0 2.0 4.0 2.0 4.0 4.0 2.0 4.0 4.0 4.0 4.0 4.0 4.0 4.0 4.0 4.0 4	530/329 62.1 10 63/42.5 92/892 31/1/7 36 9 23 4  OTTotal 3 339 3 327  LG TD 22 15 14 2 71t 1 12 0 8 0 4 0 4 0 4 0 4 0 4 0

RECEIVING	NO.	YDS.	AVG.	LG	TD
McDuffie	76	943	12.4	55	1
Drayton	39	558	14.3	30t	4
McPhail Abdul-Jabbar	34 29	262 261	7.7 9.0	19 36t	1
L. Thomas	28	402	14.4	26	2
Parmalee	28	301	10.8	29	1
Jordan	27	471	17.4	44t	3
Perriman	19	309	16.3	26	1
Barnett	17	166	9.8	20	1
Perry	11 7	45 85	4.1 12.1	10 21	1
Manning Spikes	7	70	10.0	24	0
Pritchett	5	35	7.0	17	0
Potts	3	27	9.0	13	0
Phillips	1	6	6.0	6	0
Dotson	1	4	4.0	4	0
DOLPHINS OPPONENTS	332 329	3945 3782	11.9 11.5	55 70	16 23
INTERCEPTIONS	NO.	YDS.	AVG.	LG	TD
Buckley	4	26	6.5	12	0
Teague	2	25	12.5	23	0
Wooden	2	10	5.0	10	0
Madison	1	21	21.0	21	0
Z. Thomas	1	10	10.0	10	0
DOLPHINS	10	92	9.2	23	0
OPPONENTS	12	307	25.6	100t	-4
PUNTING	NO.	YDS.	AVG.	LG	BK
Kidd	52	2247	43.2	58	0
Richardson	11	480	43.6	54	0
Mare	5	235	47.0	53	0
DOLPHINS OPPONENTS	68 63	2962 2679	43.6 42.5	58 65	0
				03	
PUNT RET.	NO.	YDS.	AVG.	LG	TD
Jordan	26	273	10.5	38	0
Buckley	4	58 4	14.5 2.0	26 3	0
McDuffie				_	0
DOLPHINS OPPONENTS	32 43	335 323	10.5 7.5	38 25	0
KICKOFF RET.	NO.	YDS.	AVG.	LG	TD
Spikes	24	565	23.5	48	0
McPhail	15	314	20.9	39	0
C. Harris	11	224	20.4	34	0
Ismail	8	166	20.8	27	0
Potts	1	16	16.0	16	0
Perry Jordan	1	7 6	7.0 6.0	7 6	0
A. Harris	1	0	0.0	0	0
Hollier	i	0	0.0	0	0
DOLPHINS	63	1298	20.6	48	0
OPPONENTS	53	1018	19.2	40	0
SCORING Ru	Pa	Rt PA	T FG	S 2	TP
Mare 0	0		328/36		117
Abdul-Jabbar15	1	0 0/		0 0	96
Drayton 0 Jordan 0	4	0 0/		0 0	24 18
Jordan 0 McDuffie 0		1 0/		0 0	18
McPhail 1		0 0/		0 0	12
Spikes 2	0	0 0/	0 0/0	0 0	12
L. Thomas 0		0 0/		0 0	12
Barnett 0	1	0 0/		0 0	6
Bowens 0	0	1 0/	0 0/0	0 0	6

			30/332 30/322				
10	14	2 :	2/222	0/24	^	0.3	20
0	1	0	0/0	0/0	0	0	6
1	0	0	0/0	0/0	0	0	6
0	0	1	0/0	0/0	0	0	6
	1 0 0	1 0 0 1 0 1	1 0 0 0 1 0 0 1 0	1 0 0 0/0 0 1 0 0/0 0 1 0 0/0	1 0 0 0/0 0/0 0 1 0 0/0 0/0 0 1 0 0/0 0/0	1 0 0 0/0 0/0 0 0 1 0 0/0 0/0 0 0 1 0 0/0 0/0 0	0 0 1 0/0 0/0 0 0 1 0 0 0/0 0/0 0 0 0 1 0 0/0 0/0 0 0 0 1 0 0/0 0/0 0 0 18 16 3 33/3328/36 0 0 3

FIELD GOALS	1-19	20-29 30-39	940-49	950+
Mare	2/2	14/15 8/10	3/6	1/3
DOLPHINS OPPONENTS				1/3 1/3

#### TWO-POINT CONVERSIONS **DOLPHINS 0-4, OPPONENTS 2-4**

Armstrong 5.5, Bowens 5.0, Rodgers 5.0, Taylor 5.0, Burton 4.0, Wilson 2.0, Gardener 1.5, A. Harris 1.0, Stubbs 1.0, Jackson 0.5, Z. Thomas 0.5.

#### DOLPHINS 31.0, OPPONENTS 22.0

### STARTERS

#### OFFENSE

WR - O.J. McDuffie (16) LT - Richmond Webb (16)

LG – Jeff Buckey (12), Keith Sims (4) C – Tim Ruddy (15), John Bock (1)

RG – Everett McIver (14), John Bock (2)

RT - James Brown (16)

TE - Troy Drayton (15)

WR - Lamar Thomas (6), Fred Barnett (5), Brett Perriman (5)

QB – Dan Marino (16)

RB - Karim Abdul Jabbar (14), Jerris McPhail

(1), Irving Spikes (1)

FB - Stanley Pritchett (5), Bernie Parmalee (4), Dewayne Dotson (2), Roosevelt Potts (1) 3rd WR – Charles Jordan (1) 2nd TE – Ed Perry (4)

LDE - Trace Armstrong (16) LDT - Tim Bowens (16)

RDT - Daryl Gardener (16)

RDE - \*Jason Taylor (11), Shane Burton (4), Dunstan Anderson (1)

LLB – Anthony Harris (14), Dwight Hollier (2)
MLB – Zach Thomas (15), Dwight Hollier (1)
RLB – \*Derrick Rodgers (14), Anthony Harris (2)

LCB – Terrell Buckley (15), Calvin Jackson (1) RCB – Calvin Jackson (11), \*Sam Madison (3),

Terrell Buckley (1), Tim Jacobs (1)

SS – Shawn Wooden (15), Corey Harris (1)
FS – Corey Harris (6), George Teague (6),

\* Indicates Rookie

Calvin Jackson (4)

PASSING	ATT.	COMP.	YDS.	PCT.	TD	INT.	LG	SCK/LST	RATING
Marino	548	319	3780	58.2	16	11	55	20/132	80.7
Erickson	28	13	165	46.4	0	1	27	2/21	50.4
DOLPHINS	576	332	3945	57.6	16	12	55	22/153	79.2
OPPONENTS	530	329	3782	62.1	23	10	70	31/231	90.1

3.1 71t 18

4.1 43t 9

DOLPHINS .... 430 1343 OPPONENTS 443 1813

### 1998 FINAL STATISTICS (10-6)

	OFFOR	ENT	SCORE		
9/6	at Indian		24-1		60,587
9/13	BUFFALO		13-7	W	73,097
9/20	PITTSBU		21-0	W	73,948
10/4	at N.Y. J		9-2		13,231
10/12	at Jackso		21-2		74,051
10/18	ST. LOU		14-0	W	65,418
10/25	NEW EN			(OT) W	73,973
11/1	at Buffal		24-3		79,011
11/8	INDIANA				73,400
11/15	at Caroli		13-9 d 23-2	W	67,887
11/23	at New E				58,729
11/29 12/6	NEW OF at Oakla		27-1		73,216
12/13	N.Y. JET		16-2		61,254 74,369
12/21	DENVER	,	31-2		74,307
12/27	at Atlant		16-3		74,363 69,754
			10-3	0 L	07,734
	STATIST			MIA.	OPP.
	FIRST D			269	257
By F	Rushing .			73	75
	Passing			176	148
By I	enalty			20	34
	d Down:			31/226	70/213
Thir	d Down B	Efficien	cy	35.8	32.9
FOU	rth Down	: Made	9/Att	6/12	6/11
	NET YA			4930	4435
Ave	rage Per	Game		308.1 1028	277.2 944
JOE	al Plays ARDS RU	CLUNIC		1535	1511
	rage Per			95.9	94.4
	al Rushes			458	395
	ARDS PA			3395	2924
	rage Per			212.2	182.8
	kled/Yard				45/270
Gro					
Gro Atte	ss Yards.			3582	3194
Atte	ss Yards . empts/Co	mpletion	ons5	3582 346/316	3194 504/252
Atte Cor	ss Yards . empts/Co npletion I	mpletion Percent	5 ons5 tage	3582 546/316 57.9	3194
Atte Cor Hac	ss Yards . empts/Co npletion I I Intercep	mpletion Percent	ons5 tage	3582 546/316 57.9 16	3194 504/252 50.0
Atte Cor Hac PUNTS PENAL	ss Yards. empts/Co npletion I I Intercep S/AVERAC _TIES/YAI	mpletion Percent Sted GE	ons5 tage	3582 546/316 57.9 16 97/41.9	3194 504/252 50.0 29 88/45.3 97/875
Atte Cor Hac PUNTS PENAI FUMB	ss Yards. empts/Co npletion I I Intercep S/AVERAC _TIES/YAI LES/BALL	mpletion Percent sted GE RDS	ons5 tage	3582 546/316 57.9 16 97/41.9 06/864 25/12	3194 504/252 50.0 29 88/45.3 97/875 25/7
Atte Cor Hac PUNTS PENAI FUMB TOUC	ss Yards. empts/Co npletion I I Intercep S/AVERAC _TIES/YAI LES/BALL HDOWN!	mpletion Percent oted GE RDS LOST S	ons5 tage	3582 546/316 57.9 16 97/41.9 06/864 25/12 37	3194 504/252 50.0 29 88/45.3 97/875 25/7 28
Atte Cor Hac PUNTS PENAL FUMB TOUC By F	ss Yards. empts/Co npletion I I Intercep S/AVERAC _TIES/YAI LES/BALL HDOWN! Rushing .	mpletion Percent oted GE RDS LOST S	ons5 tage	3582 546/316 57.9 16 97/41.9 06/864 25/12 37 10	3194 504/252 50.0 29 88/45.3 97/875 25/7 28 6
Atte Cor Hac PUNTS PENAI FUMB TOUC By F By F	ss Yards. empts/Co npletion I I Intercep S/AVERAC TIES/YAI LES/BALL HDOWN! Rushing	mpletion Percent oted GE RDS LOST S	ons5 tage1	3582 546/316 57.9 16 97/41.9 06/864 25/12 37 10 23	3194 504/252 50.0 29 88/45.3 97/875 25/7 28 6
Atte Cor Hac PUNTS PENAI FUMB TOUC By F By F	ss Yards. empts/Co npletion I I Intercep S/AVERAC _TIES/YAI LES/BALL HDOWN! Rushing .	mpletion Percent oted GE RDS LOST S	ons5 tage1	3582 546/316 57.9 16 97/41.9 06/864 25/12 37 10	3194 504/252 50.0 29 88/45.3 97/875 25/7 28 6
Atte Cor Hac PUNTS PENAI FUMB TOUC By I By I	ss Yards. empts/Co npletion I I Intercep S/AVERAC TIES/YAI LES/BALL HDOWN! Rushing	mpletic Percent sted GE RDS LOST S	ons5 tage1	3582 646/316 57.9 16 97/41.9 06/864 25/12 37 10 23 4	3194 504/252 50.0 29 88/45.3 97/875 25/7 28 6
Atte Cor Hac PUNTS PENAI FUMB TOUC By I By I Score	ss Yards empts/Co npletion I I Intercep S/AVERAC .TIES/YAI LES/BALL HDOWN! Rushing Returns By Quart HINS	mpletic Percent sted GE RDS LOST S ters 1	ons5 tage 1	3582 646/316 57.9 16 97/41.9 06/864 25/12 37 10 23 4 3 4 61 88	3194 504/252 50.0 29 88/45.3 97/875 25/7 28 6 17 5 OTTotal
Atte Cor Hac PUNTS PENAI FUMB TOUC By I By I Score	ss Yards empts/Co npletion I I Intercep 6/AVERAC .TIES/YAI LES/BALL HDOWN! Rushing Returns By Quart	mpletic Percent sted GE RDS LOST S ters 1	ons5 tage 1	3582 646/316 57.9 16 97/41.9 06/864 25/12 37 10 23 4	3194 504/252 50.0 29 88/45.3 97/875 25/7 28 6 17 5
Atte Cor Hac PUNTS PENAL FUMB TOUC By F By F By F Score	ss Yards. empts/Co npletion I Intercep fo/AVERAC TIES/YAI LES/BALL HDOWN: Rushing Passing Returns By Quarl HINS NENTS	mpletic Percent sted GE RDS LOST S ters 1	ons5 tage 1	3582 646/316 57.9 16 97/41.9 06/864 25/12 37 10 23 4 3 4 61 88	3194 504/252 50.0 29 88/45.3 97/875 25/7 28 6 17 5 OTTotal
Atte Cor Hac PUNTS PENAI FUMB TOUC By I By I Score DOLPI OPPO	ss Yards. empts/Co npletion I Intercep fo/AVERAC TIES/YAI LES/BALL HDOWN: Rushing Passing Returns By Quarl HINS NENTS	mpletic Percent oted GE RDS LOST S ters 1 54	2 115 70	3582 646/316 57.9 16 97/41.9 06/864 25/12 37 10 23 4 61 88 44 100	3194 504/252 50.0 29 88/45.3 97/875 25/7 28 6 17 5 <b>OTTotal</b> 3 321 0 265
Atte Cor Hac PUNTS PENAI FUMB TOUC By I By I Score DOLPI OPPO	ss Yards. smpts/Co mpletion I I Intercep S/AVERAC TIES/YAI LES/BALL HDOWN! Rushing Passing Returns By Quart HINS NENTS NG Jabbar	mpletic Percent oted GE RDS LOST S ters 1 54 51	2 115 70 YDS.	3582 346/316 57.9 97/41.9 06/864 25/12 37 10 23 4 61 88 44 100 AVG. 3.6	3194 504/252 50.0 29 88/45.3 97/875 25/7 28 6 17 5 <b>OTTotal</b> 3 321 0 265 <b>LG TD</b>
Atte Cor Hac PUNTS PENAI FUMB TOUC By I By I Score DOLPI OPPO	ss Yards. sempts/Co npletion I I Intercep for Averaca LTIES/YAI LES/BALL HDOWN: Rushing Passing Returns By Quart HINS NENTS	mpletic Percent sted GE RDS LOST S ters 1 54 51	2 115 70 YDS.	3582 646/316 57.9 16 97/41.9 06/864 25/12 37 10 23 4 61 88 44 100 AVG.	3194 504/252 50.0 29 88/45.3 97/875 25/7 28 6 17 5  OTTotal 3 321 0 265  LG TD 45 6
Atte Cor Hace PUNTS PENAI FUMB TOUC By I By I By I By I Core DOLPI OPPO RUSHI Abdul- Avery Parma	ss Yards. sempts/Co mpletion I I Intercep S/AVERAC TIES/YAI LES/BALL HDOWN! Rushing Passing By Quart HINS NENTS NG Jabbar	mpletic Percent sted GE RDS LOST S ters 1 54 51 NO. 270 143	2 115 70 YDS. 960 503	3582 346/316 57.9 1697/41.9 06/864 25/12 37 10 23 4 3 4 61 88 44 100 AVG. 3.6 3.5	3194 504/252 50.0 299 88/45.3 97/875 25/7 28 6 177 5 OTTotal 3 321 0 265 LG TD 45 6 44 2
Attec Corr Hacc PUNTS PENAI FUMB TOUC By I By I By I Score DOLPI OPPO RUSHI Abdul- Avery. Parma Pritche	ss Yards. smpts/Co mpletion I I Intercep S/AVERAG TIES/YAL LES/BALL HDOWN: Rushing Passing Returns By Quarl HINS NENTS NG	mpletic Percenting 3E 3GE	2 115 70 YDS. 960 503 20	3582 346/316 57.9 16 97/41.9 06/864 25/12 37 10 23 4 61 88 44 100 AVG. 3.6 3.5 2.5	3194 504/252 50.0 29 88/45.3 97/875 25/7 28 6 17 5 OTTotal 3 321 0 265 LG TD 45 6 44 2 10 0
Attechnical Attech	ss Yards. smpts/Co mpletion I I Intercep bi/AVERAC TIES/YAI LES/BALL HDOWN! Rushing Passing Returns By Quarl HINS NENTS NG Jabbar ett	mpletic Percenting 3E 3GE	2 115 70 YDS. 960 503 20 19	3582 346/316 57.9 16 97/41.9 06/864 25/12 37 10 23 4 61 88 44 100 AVG. 3.6 3.5 2.5 3.2	3194 504/252 50.0 29 88/45.3 97/875 25/7 28 6 177 5  OTTotal 3 3211 0 265  LG TD 45 6 44 2 2 10 0 11 1 4 0 5 0
Attec Cor PUNTS: PENAI FUMB TOUC By I By I Score DOLPI OPPO RUSHI Abdul- Avery. Parma Moore McDul	ss Yards. smpts/Co mpletion I I Intercep S/AVERA TIES/YAI LES/BALL HDOWN! Rushing Passing Returns  By Quart HINS NENTS  NG  Jabbar	mpletic Percent ted 51 54 51 54 51 86 66 .	2 115 70 YDS. 960 503 20 19 12	3582 346/316 57.9 16 97/41.9 06/864 25/12 37 10 23 4 3 4 61 88 44 100 AVG. 3.6 3.5 2.5 3.2 3.0	3194 504/252 50.0 29 88/45.3 97/875 257 27 28 6 17 5  OTTotal 3 321 0 265  LG TD 45 6 44 2 10 0 11 1 4 0
Attec Cor PUNTS PENAI FUMB TOUC By I By I Score DOLPI OPPO RUSHI Abdul- Avery. Parma McDul Lusk	ss Yards. smpts/Co npletion I I Intercep S/AVERA LES/BALL HDOWN: Rushing Passing Passing By Quart HINS NENTS  NG Jabbar lee ifie	mpletid Percent 1 sted 54 LOST S 54 51 NO. 270 143 8 6 4 3	2 115 70 YDS. 960 503 20 19 12 11	3582 346/316 57.9 16 97/41.9 06/864 25/12 37 10 23 4 3 4 61 88 44 100 AVG. 3.6 3.5 2.5 3.2 3.0 3.7	3194 504/252 50.0 29 88/45.3 97/875 25/7 28 6 177 5  OTTotal 3 3211 0 265  LG TD 45 6 44 2 2 10 0 11 1 4 0 5 0
Attec Cor PUNTS PENAI FUMB TOUC By I By I Score DOLPI OPPO RUSHI Abdul- Avery. Parma McDul Lusk	ss Yards. smpts/Co impletion I i Intercep //AVERA LES/BALL HDOWN: Rushing . Passing Returns By Quart HINS NENTS NG Jabbar lee ffie n	mpletitie Percent tited 54 51 51	2 115 70 YDS. 960 503 20 19 12	3582 57.9 16 97/41.9 06/864 25/12 37 10 23 4 3.6 61 88 44 100 AVG. 3.5 2.5 3.2 3.7 7.0	3194 504/252 50.0 29 88/45.3 97/875 25/7 28 6 17 5  OTTotal 3 321 0 265  LG TD 45 6 44 2 10 0 0 11 1 1 4 0 0 5 0 7
Attec Coro Hace PUNTS PENAL FUMB TOUCC By fi By fi By fi Score DOLPI OPPO RUSHI Abdul- Avery. McDul McDul Lusk Doxzo Marinc	ss Yards. ss Yards. phylician Hills. ss Yards.	mpletitive description of the control of the contro	2 115 70 YDS. 960 503 200 119 12 111 7 6 6 -3 1535	35882 646/316 57.9 916. 97/41.9 06/864 25/12 37 10 23 3 4 4 100 AVG. 3.6 444 100 AVG. 3.6 5.2.5 3.2 3.0 3.7 7.0 3.0 3.0 4.0.1 3.4	311945 504/252 50.0 29 88/45.3 25/7 25/7 28 6 17 5  OTTotal 3 321 45 64 44 2 11 1 1 4 0 11 1 1 4 0 7 0 3 3 0 10 11 45 10 11 1 45 10
Attec Coro Hace PUNTS PENAL FUMB TOUCC By fi By fi By fi Score DOLPI OPPO RUSHI Abdul- Avery. McDul McDul Lusk Doxzo Marinc	ss Yards. ss Yards. sympts/Co npletion I Intercep S/AVERAC TIES/YAR LES/BALL HDOWN! Rushing Passing Returns NENTS  NENTS	mpletitive description of the control of the contro	2 115 70 YDS. 960 503 20 19 12 11 7 6 -3	35882 646/3166 57.9 9 16 97/41.9 16 97/41.9 37 10 23 34 4 100 4 25/12 37 10 23 3.6 3.5 2.5 3.2 3.0 3.7 7.0 0 3.0 0-0.1	3194 504/252 50.0 29 88/45.3 97/875 25/7 28 6 17 5  OTTotal 3 321 0 265  LG TD 45 6 44 2 10 0 11 1 4 0 7 0 3 0 10 1
Attec Coro Hace PUNTS PENAL FUMB TOUC By I By I Score DOLPI OPPO RUSHI Lusk Doxzo Marinc DOLPI OPPO	ss Yards. ss Yards. ss Yards. financial Intercept financial Interc	mpletiting miles and miles are set of the miles and miles are set of the	2 115 70 YDS. 960 503 20 11 7 6 -3 1535 1511 YDS.	35882 646/316 57.9 916. 97/41.9 06/864 25/12 37 10 23 3 4 4 100 AVG. 3.6 444 100 AVG. 3.6 5.2.5 3.2 3.0 3.7 7.0 3.0 3.0 4.0.1 3.4	3194 504/252 88/45,3 97/875 25/7 288/45,3 97/875 25/7 288 6 17 7 5 OTTotal 3 321 0 265  LG TD 11 1 4 0 0 11 1 4 0 0 7 0 0 3 0 0 10 1 45 10 77 6 LG TD
Attec Coro Hac PUNTS PENAI FUMB By I By I By I By I By I By I By I By	ss Yards. ss Yards. ss Yards. physical	mpletiting miles and miles are set of the miles and miles are set of the	2 115 70 YDS. 960 19 12 11 7 7 6 3 1535 1511 YDS. 1050	3582 (46/316 57.9 16/6/316 57.9 16/6/316 57.9 16/6/316 57.9 16/6/316 57.9 10 23 37 10 23 37 10 23 3.5 2.5 3.0 3.5 2.5 3.2 3.0 3.7 7.0 3.0 4.1 3.8 AVG.	31945 504/252 29,88/45.3 97/875 25/7/ 28,86/53 3 321 0 265  LG TD 45 10 11 11 1 4 0 0 5 0 0 3 0 0 77t 6 61t 7
Atternation Attention Atte	ss Yards. ss Yards. ss Yards. sy Yards. li Intercep (AVERACHER) AVERACHER AVERACHER AVERACHER AVERACHER AVERACHER AVERACHER AVERACHER AVERACHER AVERACH AVERAC	mpletiting miles in the state of the state o	2 115 70 YDS. 960 503 200 19 12 11 7 6 6 -3 1535 1511 YDS. 1050 713	3582 46/316 57.9 16/6 77.9 16/6 77.9 16/6 77.9 16/6 77.9 16/6 77.9 16/6 77.9 16/6 77.9 16/6 77.0	31945 504/252 29,88/45.3 97/875 25/7/ 28,86/53 3 321 0 265  LG TD 45 10 11 11 1 4 0 0 5 0 0 3 0 0 77t 6 61t 7
Attechnology Attention Att	ss Yards. ss Yards. ss Yards. physical	mpletiting miles and miles are set of the miles and miles are set of the	2 115 70 YDS. 960 19 12 11 7 7 6 3 1535 1511 YDS. 1050	3582 (46/316 57.9 16/6/316 57.9 16/6/316 57.9 16/6/316 57.9 16/6/316 57.9 10 23 37 10 23 37 10 23 3.5 2.5 3.0 3.5 2.5 3.2 3.0 3.7 7.0 3.0 4.1 3.8 AVG.	31945 504/252 29,88/45.3 97/875 25/7/ 28,86/53 3 321 0 265  LG TD 45 10 11 11 1 4 0 0 5 0 0 3 0 0 77t 6 61t 7
Attec Corr Hach PUNTSPENAI FUMB By I By I By I Score DOLPI OPPO RUSHI Abdul- Lusk DOLPI OPPO RECEI McDul Gadsd	ss Yards. ss Yards. ss Yards. sy Yards. li Intercep (AVERACHER) AVERACHER AVERACHER AVERACHER AVERACHER AVERACHER AVERACHER AVERACHER AVERACHER AVERACH AVERAC	mpletiting miles in the miles i	2 115 70 YDS. 960 503 200 19 12 11 7 6 6 -3 1535 1511 YDS. 1050 713	3582 46/316 57.9 16/6 77.9 16/6 77.9 16/6 77.9 16/6 77.9 16/6 77.9 16/6 77.9 16/6 77.9 16/6 77.0	31945 504/252 29,88/45.3 97/875 25/7/ 28,86/53 3 321 0 265  LG TD 45 10 11 11 1 4 0 0 5 0 0 3 0 0 77t 6 61t 7

I VAL	<b>y</b> 1				
Drayton	30	334	11.1	35	3
Perry	25	255	10.2	46	0
Parmalee	21	221	10.5	23	0
Abdul-Jabbar	21	102	4.9	18	0
Pritchett	17	97	5.7	24	0
Avery	10	67	6.7	19t	1
Jacquet	8	122 17	15.3	29 9	0
Jordan	1	1/	8.5	1	0
Moore			1.0		
DOLPHINS	316	3582	11.3	61t	23
OPPONENTS	252	3194	12.7	62t	17
INTERCEPTIONS	NO	YDS.	AVG.	LG	TD
					TD
Buckley	8	157	19.6	61	1
Madison	8	114	14.3	35	0
Walker	4	12	3.0	7	0
Z. Thomas	3	21	7.0	17t	2
Jones	2	14 1	7.0 0.5	14t 1	1
Surtain	1	0	0.5	0	0
Wilson	1	-1	-1.0	-1	0
Gardener					_
DOLPHINS	29	318	11.0	61	4
OPPONENTS	16	365	22.8	87	2
PUNTING	NO.	YDS.	AVG	LG	BK
	93			57	
Wilmsmeyer		3949	42.5		1
Mare	3	115	38.3	43	0
DOLPHINS	97	4064	41.9	57	1
OPPONENTS	88	3986	45.3	73	0
PUNT RET.	NO.	YDS.	AVG.	LG	TD
Buckley	29	354	12.2	35	0
				35 39	0
McDuffie	12	141	11.8		
Jordan	5	47	9.4	24	0
Jordan  DOLPHINS	5 <b>46</b>	47 <b>542</b>	9.4 <b>11.8</b>	24 <b>39</b>	0
Jordan	5	47	9.4	24	0
DOLPHINS OPPONENTS	46 43	542 339	9.4 11.8 7.9	39 40	0 0
DOLPHINS OPPONENTS KICKOFF RET.	5 46 43 NO.	47 542 339 YDS.	9.4 11.8 7.9 AVG.	39 40 LG	0 0 0 TD
DOLPHINS OPPONENTS KICKOFF RET. Avery	5 46 43 NO. 43	47 542 339 YDS. 1085	9.4 11.8 7.9 AVG. 25.2	39 40 LG 55	0 0 0 TD
DOLPHINS OPPONENTS KICKOFF RET. Avery Marion	5 46 43 NO. 43 6	47 542 339 YDS. 1085 109	9.4 11.8 7.9 AVG. 25.2 18.2	24 39 40 LG 55 28	0 0 0 TD 0
DOLPHINS OPPONENTS  KICKOFF RET. Avery Marion Jacquet	5 46 43 NO. 43 6 4	47 542 339 YDS. 1085 109 103	9.4 11.8 7.9 AVG. 25.2 18.2 25.8	24 39 40 LG 55 28 37	0 0 0 TD 0 0
DOLPHINS  OPPONENTS  KICKOFF RET.  Avery  Jacquet  DOLPHINS	5 46 43 NO. 43 6 4 53	47 542 339 YDS. 1085 109 103 1297	9.4 11.8 7.9 AVG. 25.2 18.2 25.8 24.5	24 39 40 LG 55 28 37 55	0 0 0 TD 0 0 0
DOLPHINS OPPONENTS  KICKOFF RET. Avery Marion Jacquet	5 46 43 NO. 43 6 4	47 542 339 YDS. 1085 109 103	9.4 11.8 7.9 AVG. 25.2 18.2 25.8	24 39 40 LG 55 28 37 55 95t	0 0 0 TD 0 0
DOLPHINS  OPPONENTS  KICKOFF RET.  Avery  Jacquet  DOLPHINS	5 46 43 NO. 43 6 4 53 56	47 542 339 YDS. 1085 109 103 1297	9.4 11.8 7.9 AVG. 25.2 18.2 25.8 24.5 21.9	24 39 40 LG 55 28 37 55	0 0 0 TD 0 0 0 1 TP
DOLPHINS OPPONENTS  KICKOFF RET. Avery Marion Jacquet DOLPHINS OPPONENTS	5 46 43 NO. 43 6 4 53 56 Pa 0	47 542 339 YDS. 1085 109 103 1297 1227 Rt PA	9.4 11.8 7.9 AVG. 25.2 18.2 25.8 24.5 21.9	24 39 40 LG 55 28 37 55 95t	0 0 0 TD 0 0 0
Jordan	5 46 43 NO. 43 6 4 53 56 Pa 0 7	47 542 339 YDS. 1085 109 103 1297 1227 Rt PA 0 33/3 0	9.4 11.8 7.9 AVG. 25.2 18.2 25.8 24.5 21.9 T FG 422/27 0 0	24 39 40 55 28 37 55 95t S 2 0 0 0 0	0 0 0 0 0 0 0 0 1 TP 99 42
DOLPHINS  Avery  Marion  DOLPHINS  OPPONENTS  SCORING Ru  Mare  Gadsden  McDuffli  McDuffli	5 46 43 NO. 43 6 4 53 56 Pa 0 7 7	47 542 339 YDS. 1085 109 103 1297 1227 Rt PA 0 33/3 0	9,4 11.8 7.9 AVG. 25.2 18.2 25.8 24.5 21.9 T FG 422/27 0 0 0	24 39 40 55 28 37 55 95t \$\frac{2}{0} 0 0 0 0 0 0 0 0	0 0 0 0 0 0 0 0 1 TP 99 42 42 42
Jordan	5 46 43 NO. 43 6 4 53 56 Pa 0 7 7 7 0	47 542 339 YDS. 1085 109 103 1297 1227 Rt PA 0 33/3 0 0	9.4 11.8 7.9 AVG. 25.2 18.2 25.8 24.5 21.9 T FG 422/27 0 0 0 0 0 0	24 39 40 LG 55 28 37 55 95t S 2 0 0 0 0 0 0 0 0 0 0	0 0 0 0 0 0 0 0 1 TP 99 42 42 36
Jordan	5 46 43 NO. 43 6 4 53 56 Pa 0 7 7 7 0 5	47 542 339 YDS. 1085 109 103 1297 1227 Rt PA 0 33/3 0 0 0	9.4 11.8 7.9 AVG. 25.2 18.2 25.8 24.5 21.9 T FG 422/27 0 0 0 0 0 0 0 0	24 39 40 55 28 37 55 95t 8 2 0 0 0 0 0 0 0 0 0 0 0 0	0 0 0 0 0 0 0 0 1 TP 99 42 42 36 30
Jordan	5 46 43 NO. 43 6 4 53 56 Pa 0 7 7 7 0 5 1	47 542 339 YDS. 1085 109 103 1297 1227 Rt PA 0 33/3 0 0 0 0	9.4 11.8 7.9 AVG. 25.2 18.2 25.8 24.5 21.9 I FG 422/27 0 0 0 0 0 0 0 0 0 0 0 0	24 39 40 LG 55 28 37 55 95t S 2 0 0 0 0 0 0 0 0 0 0 0 0 0 0	0 0 0 0 0 0 0 0 1 TP 99 42 42 36 30 18
Jordan	5 46 43 NO. 43 6 4 53 56 Pa 0 7 7 7 0 5 1 1 3	47 542 339 YDS. 1085 109 103 1297 1227 Rt PA 0 33/3 0 0 0 0 0	9.4 11.8 7.9 AVG. 25.2 18.2 25.8 24.5 21.9 T FG 422/27 0 0 0 0 0 0 0 0 0 0 0 0 0 0	24 39 40 LG 55 28 37 55 95t S 2 0 0 0 0 0 0 0 0 0 0 0 0 0 0 0	0 0 0 0 0 0 0 0 1 1 7P 99 42 42 36 30 18 18
Jordan	5 46 43 NO. 43 6 4 53 56 Pa 0 7 7 7 0 5 1 1 3 0	47 542 339 YDS. 1085 109 103 1297 1227 Rt PA 0 33/3 0 0 0 0 0 0	9.4 11.8 7.9 AVG. 25.2 18.2 25.8 24.5 21.9 T FG 422/27 0 0 0 0 0 0 0 0 0 0 0 0 0 0 0	24 39 40 55 28 37 55 95t \$ 2 0 0 0 0 0 0 0 0 0 0 0 0 0 0 0	0 0 0 0 0 0 0 0 1 1 7P 99 42 42 36 30 18 18 18 12
Jordan	5 46 43 NO. 43 6 4 53 56 Pa 0 7 7 7 0 0 5 1 1 3 0 0 0 0 0 0 0 0 0 0 0 0 0 0 0 0 0	47 542 339 YDS. 1085 109 103 1297 1227 Rt PA 0 33/3 0 0 0 0 0 0 1 1	9.4 11.8 7.9 AVG. 25.2 18.2 25.8 24.5 21.9 T FG 00 0 0 00 0 0 00 0 0 00 0 0 00 0 0 00 0 0	24 39 40 55 28 37 55 95t 0	0 0 0 0 0 0 0 0 1 TP 99 42 42 36 30 18 18 12 6
Jordan	5 46 43 NO. 43 6 4 53 56 Pa 0 7 7 7 0 0 5 1 1 3 0 0 0 0 0 0 0 0 0 0 0 0 0 0 0 0 0	47 542 339 YDS. 1085 109 103 1297 1227 Rt PA 0 33/3 0 0 0 0 0 0 1 1 1 1 1 1 1 1 1 1 1 1 1	9.4 11.8 7.9  AVG. 25.2 18.2 25.8 24.5 21.9  T FG 422/27 0 0 0 0 0 0 0 0 0 0 0 0 0 0 0 0 0 0 0	24 39 40 55 28 37 55 95t S 2 0	0 0 0 0 0 0 0 0 1 TP 99 42 42 36 30 18 18 12 6 6
Jordan	54443 NO. 43364 53356 Pa 0 7 7 7 0 5 1 1 3 0 0 0 0 0 0 0 0	47 542 339 YDS. 1085 109 103 1297 1227 Rt PA 0 33/3 0 0 0 0 0 0 0 1 0 0 0 0 0 0 0 0 0 0 0 0 0	9.4 11.8 7.9  AVG. 25.2 18.2 25.8 24.5 21.9  F G 422/27 0	24 39 40 55 28 37 55 95t \$ 2 0	0 0 0 0 0 0 0 0 1 1 7P 99 42 42 36 30 18 18 12 6 6 6
Jordan	5 46 43 NO. 43 6 4 53 56 Pa 0 7 7 7 0 5 1 3 0 0 0 0 0 0 0 0 0 0 0 0 0 0 0 0 0 0	47 542 339 YDS. 1085 109 103 1297 1227 Rt PA 0 33/3 0 0 0 0 0 0 0 2 1 1 0 0 0 0	9.4 11.8 7.9 25.2 18.2 25.8 24.5 21.9 7 FG 422/27 0	24 39 40 55 28 37 55 95t \$ 2 0	0 0 0 0 0 0 0 0 1 TP 99 42 42 36 30 18 18 12 6 6 6
Jordan	5 46 43 NO. 43 6 4 53 56 Pa 0 7 7 7 0 5 1 1 3 0 0 0 0 0 0 0 0 0 0 0 0 0 0 0 0 0	47 542 339 YDS. 1085 109 103 1297 1227 Rt PA 0 33/3 0 0 0 0 0 0 0 0 0 4 33/3	9.4 11.8 7.9  AVG. 25.2 18.2 25.8 24.5 21.9  1 FG 422/27 0 0 0 0 0 0 0 0 0 0 0 0 0 0 0 0 0 0 0	24 39 40 55 28 37 55 95t \$ 2 0 0 0 0 0 0 0 0 0 0 0 0 0 0 0 0 0 0 0	0 0 0 0 0 0 0 0 1 TP 99 42 42 36 30 18 18 12 6 6 6 6
Jordan	5 46 43 NO. 43 6 4 53 56 Pa 0 7 7 7 0 5 1 3 0 0 0 0 0 0 0 0 0 0 0 0 0 0 0 0 0 0	47 542 339 YDS. 1085 109 103 1297 1227 Rt PA 0 33/3 0 0 0 0 0 0 0 0 0 4 33/3	9.4 11.8 7.9 25.2 18.2 25.8 24.5 21.9 7 FG 422/27 0	24 39 40 55 28 37 55 95t \$ 2 0 0 0 0 0 0 0 0 0 0 0 0 0 0 0 0 0 0 0	0 0 0 0 0 0 0 0 1 TP 99 42 42 36 30 18 18 12 6 6 6
DOLPHINS	5 46 43 NO. 43 6 4 53 56 Pa 0 7 7 7 0 0 0 0 0 0 0 0 0 0 0 0 0 0 0	47 542 339 YDS. 1085 109 103 1297 1227 Rt PA 0 33/3 0 0 0 0 0 0 0 2 1 1 0 0 4 33/3 5 24/2	9.4 11.8 7.9  AVG. 25.2 18.2 25.8 24.5 21.9  T FG 00 0 0 0 0 0 0 0 0 0 0 0 0 0 0 0 0 0 0	24 39 40 55 28 37 55 95t \$\frac{2}{3} \tag{9} \tag{1} \tag{2}	0 0 0 0 0 0 0 0 1 1 TP 99 42 42 36 6 6 6 6 6 321 265
Jordan	546 43 NO. 43 6 4 53 56 Pa 0 7 7 7 0 0 5 1 3 0 0 0 0 0 0 23 17 1-1	47 542 339 YDS. 1085 109 103 1297 1227 Rt PA 0 33/3 0 0 0 0 0 0 4 33/3 5 24/2	9.4 11.8 7.9 AVG. 25.2 18.2 25.8 24.5 21.9  F G 422/27 0	24 39 40 LG 55 28 37 55 95t \$ 2 0	0 0 0 0 0 0 0 0 1 TP 99 42 42 36 6 6 6 6 6 6 5 5 5 5 5 5 5 5
Jordan	546 43 NO. 43 6 4 53 56 Pa 0 7 7 7 0 0 5 1 3 0 0 0 0 0 0 23 17 1-1 1-1 . 0/00	47 542 339 YDS. 1085 109 103 1297 1227 Rt PA 0 33/3 0 0 0 0 0 0 0 2 1 1 1 0 0 0 0 4 4 33/3 5 24/2	9.4 11.8 7.9 AVG. 25.2 18.2 25.8 24.5 21.9  F G 422/27 0	24 39 40 LG 55 28 37 55 95t 0 0 0 0 0 0 0 0 0 0 0 0 0 0 0	0 0 0 0 0 0 0 0 1 TP 99 42 42 36 30 18 12 6 6 6 6 6 6 7 20 5 5 5 5 7 7 7 7 8 7 8 7 8 7 8 7 8 7 8 7
Jordan	5 46 43 NO. 43 6 4 53 56 Pa 0 7 7 7 0 0 0 0 0 0 0 0 0 0 0 0 0 0 0	47 542 339 YDS. 1085 1095 1097 1227 1227 Rt PA 0 33/3 0 0 0 0 0 0 0 0 0 0 0 4 33/3 5 24/2 9 20-25 112/13 112/13	9.4 11.8 7.9 AVG. 25.2 18.2 25.8 24.5 21.9  I FG 422/27 0	24 39 40 LG 55 28 37 55 95t 0	0 0 0 0 0 0 0 1 1 TP 99 42 42 36 30 18 11 26 6 6 6 6 6 6 7 0 0 0 0 0 0 0 0 0 0 0 0
Jordan	5 46 43 NO. 43 6 4 53 56 Pa 0 7 7 7 0 0 0 0 0 0 0 0 0 0 0 0 0 0 0	47 542 339 YDS. 1085 1095 1097 1227 1227 Rt PA 0 33/3 0 0 0 0 0 0 0 0 0 0 0 4 33/3 5 24/2 9 20-25 112/13 112/13	9.4 11.8 7.9 AVG. 25.2 18.2 25.8 24.5 21.9  I FG 422/27 0	24 39 40 LG 55 28 37 55 95t 0 0 0 0 0 0 0 0 0 0 0 0 0 0 0	0 0 0 0 0 0 0 0 1 TP 99 42 42 36 30 18 12 6 6 6 6 6 6 7 20 5 5 5 5 7 7 7 7 7 8 7 8 7 8 7 8 7 8 7 8
Jordan  DOLPHINS  OPPONENTS  KICKOFF RET.  Avery  Jacquet  Jacquet  DOLPHINS  OPPONENTS  SCORING Ru  Mare  OGadsden  O Gadsden  O Adoul  Jabbar 6  L. Thomas  O Avery  2 Dayton  O Z. Thomas  Buckley  O Buckley  O DOLPHINS  DOLPHINS  OPPONENTS 6	5 46 43 NO. 43 6 4 53 56 Pa 0 7 7 7 0 0 0 0 0 0 0 0 0 0 0 0 0 0 0	47 542 339 YDS. 1085 1095 1097 1227 1227 Rt PA 0 33/3 0 0 0 0 0 0 0 0 0 0 0 4 33/3 5 24/2 9 20-25 112/13 112/13	9.4 11.8 7.9 AVG. 25.2 25.8 24.5 21.9 T FG 422/27 0	24 39 40 55 28 37 55 5 2 0 0 0 0 0 0 0 0 0 0 0	0 0 0 0 0 0 0 1 1 TP 99 42 42 36 30 18 18 12 6 6 6 6 6 6 7 0 0 0 0 0 0 0 0 0 0 0 0 0

SACKS
Armstrong 10.5, Taylor 9.0, Bromell 8.0, Jones 5.0, Rodgers 2.5, Burton 2.0, Mixon 2.0, Z Thomas 2.0, Gardener 1.0, Jackson 1.0
Madison 1.0, TEAM 1.0.

#### **DOLPHINS 45.0, OPPONENTS 24.0**

#### **STARTERS**

**OFFENSE** WR - Oronde Gadsden (12), Lamar Thomas (2)

LT – Richmond Webb (9), Brent Smith (7) LG - Mark Dixon (10), John Bock (6) C - Tim Ruddy (16)

RG - Kevin Donnalley (14), Mike Sheldon (2) RT - James Brown (16)

TE – Troy Drayton (15), Ed Perry (1) WR – O.J. McDuffie (16)

QB - Dan Marino (16) RB - Karim Abdul-Jabbar (15), Ron Moore (1)

TB – Stanley Pritchett (12) 2nd TE – Ed Perry (4), Hendrick Lusk (1), Frank Wainright (1)

#### **DEFENSE**

LDE - \*Kenny Mixon (16) LDT – Tim Bowens (16)

RDT – Daryl Gardener (16) RDE – Jason Taylor (15), Daniel Stubbs (1)

LLB - Derrick Rodgers (16) MLB - Zach Thomas (16)

RLB - Robert Jones (16)

LCB - Terrell Buckley (16)

RCB – Sam Madison (16) SS – Calvin Jackson (15), Shawn Wooden (1)

FS - Brock Marion (16)

\* Indicates Rookie

PASSING	ATT.	COMP.	YDS.	PCT.	TD	INT.	LG	SCK/LST	RATING
Marino	537	310	3497	57.7	23	15	61t	23/178	80.0
Huard	9	6	85	66.7	0	1	24	1/9	57.4
DOLPHINS OPPONENTS	546	316	3582	57.9	23	16	61t	24/187	79.5
	504	252	3194	50.0	17	29	62t	45/270	57.4

DOLPHINS 0-3, OPPONENTS 2-4

### 1999 FINAL STATISTICS (9-7)

9/19		OPPON	ENT	SCORE		W/L		ATT.
10/4 BUFFALO	9/13							
10/4 BUFFALO	9/19			19-1	6	W	73	,618
10/17 at New Erigland   31-30	10/4	BUFFAL	0	18-2	23	L	74	,073
10/17 at New Erigland   31-30   W   60,006   10/24 PHILADELPHIA   16-13   W   73,975   10/31 at Oakland   16-9   W   61,556   11/71 TENNESSEE   17-0   W   74,109   11/71 TENNESSEE   17-0   W   74,109   11/72 TENNESSEE   17-0   W   74,295   11/25 at Dallas   0-20   C   43,228   11/25 at Dallas   0-20   C   43,228   11/25 INDIANAPOLIS   34-37   L   74,096   12/17 SAN DIEGO   12-9   W   73,765   12/17 SAN DIEG	10/10	at Indian	apolis	34-3	31	W		
10/24 PHILADELPHIA         16-13         W 73,975           10/31 at Oakland         16-9         W 61,556           10/31 at Oakland         16-9         W 74,109           11/71 TENNESSEE         17-0         W 74,109           11/14 at Buffalo         3-23         L 72,810           11/25 at Dallas         0-20         L 64,328           11/25 at Dallas         0-20         L 64,328           12/15 INDIANAPOLIS         34-37         L 74,096           12/19 SAN DIEGO         12-9         W 73,765           12/27 N.Y. JETS         31-38         L 74,230           1/2 at Washington         10-21         L 78,106           TEAM STATISTICS         MIA         OPP           TOTAL FIRST DOWNS         287         252           By Rushing         81         79           By Passing         188         145           By Penalty         18         28           Third Down Efficiency         33.9         28.8           Third Down Efficiency         33.9         28.8           Third Down Made/Att         80/23         40/24           Average Per Game         308.6         275.3           TOTAL NET YARDS         4938	10/17							
10/31 at Oakland       16-9       W 61,556         11/7 TENNESSE       17-0       W 74,109         11/14 at Buffalo       3-23       L 72,810         11/12 NEW ENGLAND       27-17       W 74,109         11/25 at Dallas       -20       L 64,328         11/25 INDIANAPOLIS       34-37       L 74,096         12/19 SAN DIEGO       12-9       W 73,765         12/17 N.Y. Jets       20-28       L 74,230         12/17 N.Y. JETS       31-38       L 74,230         12/27 N.Y. JETS       31-38       L 74,230         17/2 at Washington       10-21       L 78,106         TEAM STATISTICS       MIA. OPP.         TOTAL FIRST DOWNS       287       252         By Rushing       81       79         By Passing       188       145         By Penalty       18       18         Third Down: Made/Att.       80/14       8/16         TOTAL NET YARDS       4938       4404         Average Per Game       308.6       275-33         TOTAL NET YARDS RUSHING       1453       1476         Average Per Game       90.8       92.3         Average Per Game       217.8       183         <								
11/7 TENNESSEE         17-0         W 74,109           11/1/14 at Buffalo         3-23         L 72,810           11/21 NEW ENGLAND         27-17         W 74,295           11/25 INDIANAPOLIS         3-33         L 74,295           11/25 SINDIANAPOLIS         3-37         L 74,295           12/19 SAN DIEGO         12-9         W 73,765           12/17 SAN DIEGO         12-9         W 73,765           12/27 N.Y.JETS         31-38         L 74,230           1/22 at Washington         10-21         L 78,106           TEAM STATISTICS         MIA         OPP           TOTAL FIRST DOWNIS         287         252           By Rushing         81         79           By Passing         188         145           By Passing         33.9         28.8           Fourth Down: Made/Att         80/23         60/28           Third Down Efficiency         33.9         28.8 <t< td=""><td></td><td></td><td></td><td></td><td></td><td></td><td>41</td><td>,7/3</td></t<>							41	,7/3
11/14 at Buffalo							74	100
11/21 NEW ENGLAND 27-17       W 74,295         11/25 at Dallas       -20       L 64,328         12/15 INDIANAPOLIS       34-37       L 74,096         12/12 at N.Y. Jets       20-28       L 78,246         12/19 SAN DIEGO       12-9       W 73,756         12/27 N.Y. JETS       31-38       L 74,230         1/2 at Washington       10-21       L 78,106         TEAM STATISTICS       MIA. OPP.         TOTAL FIRST DOWNS       287       252         By Rushing       81       79         By Passing       188       145         By Penalty       18       26         Third Down: Made/Att.       80/236       60/208         Third Down: Made/Att.       80/14       8/16         Fourth Down: Made/Att.       80/14       8/16         TOTAL NET YARDS       4938       4404         Average Per Game       308.6       275-3         TOTAL NET YARDS RUSHING       1453       1476         Average Per Game       90.8       92.3         Average Per Game       90.8       92.3         Average Per Game       37/25       39/240         Gross Yards       37/25       39/240								
11/25 at Dallas     0-20     L     64,328       12/5 INDIANAPOLIS     34-37     74,096       12/12 at NY. Jets     20-28     L     78,246       12/17 SAN DIEGO     12-9     W     73,765       12/27 NY. JETS     31-38     L     78,206       12/27 NY. JETS     31-38     L     78,106       TEAM STATISTICS     MIA.     OPP.       TOTAL FIRST DOWNS     287     252       By Rushing     81     79       By Pensing     18     145       By Penalty     18     28       Third Down: Made/Att     80/236     60/208       Fourth Down: Made/Att     80/14     8/14       Morrian     4938     4404       Average Per Game     308.6     275.3       Total Plays     1071     936       NET YARDS RUSHING     1453     1476       Average Per Game     90.8     92.3       Total Rushes     445     413       NET YARDS PASSING     3485     2928       NET YARDS PASSING     37/251     39/240       Gross Yards     37/251     39/240       Gross Yards     373     318       PUNTS/AVERAGE     81/41     85/41       BY Passing							/2	,810
12/5 INDIANAPOLIS         34-37         L         74,096           12/12 at N.Y. Jets         20-28         L         78,246           12/19 SAN DIEGO         12-9         W         73,765           12/27 N.Y. JETS         31-38         L         74,230           1/2 at Washington         10-21         L         78,106           TEAM STATISTICS         MIA         OPP           TOTAL FIRST DOWNS         287         252           By Rushing         81         79           By Passing         188         145           By Penalty         18         248           Third Down: Made/Att.         80/236         60/208           Third Down: Made/Att.         8/14         8/16           Fourth Down: Made/Att.         8/14         8/16           Fourth Down: Made/Att.         8/14         8/16           Total Plays         1071         936           NET YARDS RUSHING         1453         1476           Average Per Game         90.8         92.3           Total Plays         1071         936           NET YARDS RASSING         3485         2928           Average Per Game         90.8         92.3								
12/12 at N.Y. Jets         20-28         L         78,246           12/19 SAN DIEGO         12-9         W         73,765           12/27 N.Y. JETS         31-38         L         74,230           1/2 at Washington         10-21         L         78,106           TEAM STATISTICS         MIA.         OPP.           TOTAL FIRST DOWNS         287         252           By Rushing         18         179           By Passing         188         145           By Penalty         18         28           Third Down Made/Att         80/23         60/23           Fourth Down: Made/Att         80/14         81/4           By Passing         18         28           Fourth Down: Made/Att         80/14         81/4           By Passing         18         28           Fourth Down: Made/Att         80/14         81/4           Mayer         4938         4404           Average Per Game         30.8         275.3           Total Rush         10/1         936           NET YARDS PASSING         3485         2928           Average Per Game         217.8         183.0           Total Rushes         445 </td <td></td> <td>at Dallas</td> <td></td> <td>0-2</td> <td>20</td> <td>L</td> <td>64</td> <td>,328</td>		at Dallas		0-2	20	L	64	,328
12/19 SAN DIEGO   12-9   W 73,765   12/27 N.Y. JETS   31-38   74,230   12/21   Why. Fig. 10-21   L 78,106   TEAM STATISTICS   MIA. OPP.   TOTAL FIRST DOWNS   287   252   By Rushing   81   79   By Passing   188   145   By Penalty   18   28   Third Down: Made/Att.   80/236   60/208   Third Down: Made/Att.   80/236   70/208   70/	12/5	INDIANA	APOLIS	34-3	37	L	74	,096
12/19 SAN DIEGO         12-9         W 73,765           12/27 N.Y. JETS         31-38         L 74,230           17/2 at Washington         10-21         L 78,106           TEAM STATISTICS         MIA.         OPP.           TOTAL FIRST DOWNS         287         252           By Rushing         81         79           By Pessing         188         145           By Penalty         18         28           Third Down Made/Att         80/236         60/208           Third Down Made/Att         80/236         60/208           Third Down Made/Att         80/14         8/16           TOTAL NET YARDS         4938         4404           Average Per Game         308.6         275.3           Total Plays         1071         936           NET YARDS RUSHING         1453         1476           Average Per Game         90.8         92.3           Total Rushes         445         413           NET YARDS RASSING         3485         2928           Average Per Game         217.8         183.0           Tackled/Yards Lost         37/251         39/240           Gross Yards         3736         3168	12/12	at N.Y. J	ets	20-2	28		78	,246
12/27 N.Y. JETS   31-38	12/19	SAN DIE	GO	12-9	)	W	73	.765
TEAM STATISTICS		NY JET	S	31-3	88	1		
TEAM STATISTICS	1/2							
TOTAL FIRST DOWNS								-
By Rushing				~			- (	
By Passing         188         145           by Penalty         188         145           by Penalty         18         60/208           Third Down Made/Att         80/236         60/208           Third Down Efficiency         33,9         28.8           Fourth Down: Made/Att         8/14         8/16           Fourth Down: Made/Att         4938         4404           Average Per Game         308.6         275.3           NET YARDS RUSHING         1453         1476           Average Per Game         90.8         92.3           Average Per Game         217.8         183.0           Total Rushes         445         413           NET YARDS PASSING         3485         2928           Average Per Game         217.8         183.0           Average Per Game         217.8         183.0           Gross Yards         37251         397240           Gross Yards         3736         3168           Attempts/Completions         589/329         484725           Completion Percentage         55.9         52.9           Had Intercepted         21         18           EVINTS/AVERAGE         81/41.0         85/41.1 </td <td></td> <td></td> <td></td> <td></td> <td></td> <td></td> <td></td> <td></td>								
By Penalty         18         28           Third Down: Made/Att.         80/236         60/208           Third Down: Made/Att.         80/14         80/236           Fourth Down: Made/Att.         80/14         80/14           TOTAL NET YARDS         4404         4938           Awerage Per Game         308.6         275.3           Total Plays         1071         936           NET YARDS RUSHING         1453         1476           Average Per Game         90.8         92.3           Total Rushes         445         413           NET YARDS PASSING         3485         292.3           Average Per Game         217.8         183.0           Tackled/Yards Lost         37/251         397.240           Gross Yards         3736         3146           Attempts/Completions         589/329         484/256           Completion Percentage         55.9         52.9           Hell Altercepted         21         18           PUNTS/AVERAGE         81/41.0         85/41.1           PENALTIES/YARDS         111/936         80/708           FUMBLES/BALL LOST         23/13         19/10           TOUCHDOWNS         30         35								
Third Down: Made/Att. 80/236 60/208 Third Down Efficiency. 33.9 28.8 Fourth Down: Made/Att. 8/14 8/16 TOTAL NET YARDS. 4938 4404 Average Per Game. 308.6 275.3 Total Plays. 1071 936 NET YARDS RUSHING 1453 1476 Average Per Game. 90.8 92.3 Total Rushes. 445 413 NET YARDS RASSING. 3485 2928 Average Per Game. 217.8 183.0 Tackled/Yards Lost 37/251 39/240 Gross Yards. 37/251 39/240 Gross Yards. 37/251 39/240 Gross Yards. 37/251 39/240 Gross Yards. 37/251 39/240 Average Per Game. 217.8 183.0 Tackled/Yards Lost. 37/251 39/240 Average Per Game. 217.8 183.0 Tackled/Yards Lost. 37/251 39/240 Habitation State 11/19 36/19 37/260 Completion Percentage. 55.9 52.9 Had Intercepted. 21 18 PUNTS/AVERAGE. 81/41.0 85/41.1 PENALTIES/YARDS. 111/936 80/708 BY Bushing. 8 6 BY Bushing. 8 6 BY Passing. 20 19 BY Returns. 20 10  Score By Quarters 1 2 3 4 OTTotal DOLPHINS. 50 106 58 112 0 326 OPPONENTS. 73 83 75 105 0 336  RUSHING NO. YDS. AVG. LG TD Johnson. 164 558 3.4 34 4 Collins. 131 414 3.2 25t 2 DOLPHINS. 50 106 58 112 0 326 OPPONENTS. 73 83 75 105 0 336  RUSHING NO. YDS. AVG. LG TD Johnson. 164 558 3.4 34 4 Collins. 131 414 3.2 25t 2 DOLPHINS. 50 106 58 112 0 326 OPPONENTS 28 98 3.5 20 0 Abdul-Jabbar 28 98 3.5 20 0 Abdul-Jabbar 28 99 3.4 12 1 Konrad. 9 16 1.8 5 0 Jacquet 1 4 4.0 4 0 Zolak 2 -2 -1.0 -1 0 Marino. 6 6 6 -1.0 0 0 Marino. 6 6 6 -1.0 0 0 DOLPHINS. 445 1453 3.3 34 8								
Third Down: Made/Att. 80/236 60/208 Third Down Efficiency. 33.9 28.8 Fourth Down: Made/Att. 8/14 8/16 TOTAL NET YARDS. 4938 4404 Average Per Game. 308.6 275.3 Total Plays. 1071 936 NET YARDS RUSHING 1453 1476 Average Per Game. 90.8 92.3 Total Rushes. 445 413 NET YARDS RASSING. 3485 2928 Average Per Game. 217.8 183.0 Tackled/Yards Lost 37/251 39/240 Gross Yards. 37/251 39/240 Gross Yards. 37/251 39/240 Gross Yards. 37/251 39/240 Gross Yards. 37/251 39/240 Average Per Game. 217.8 183.0 Tackled/Yards Lost. 37/251 39/240 Average Per Game. 217.8 183.0 Tackled/Yards Lost. 37/251 39/240 Habitation State 11/19 36/19 37/260 Completion Percentage. 55.9 52.9 Had Intercepted. 21 18 PUNTS/AVERAGE. 81/41.0 85/41.1 PENALTIES/YARDS. 111/936 80/708 BY Bushing. 8 6 BY Bushing. 8 6 BY Passing. 20 19 BY Returns. 20 10  Score By Quarters 1 2 3 4 OTTotal DOLPHINS. 50 106 58 112 0 326 OPPONENTS. 73 83 75 105 0 336  RUSHING NO. YDS. AVG. LG TD Johnson. 164 558 3.4 34 4 Collins. 131 414 3.2 25t 2 DOLPHINS. 50 106 58 112 0 326 OPPONENTS. 73 83 75 105 0 336  RUSHING NO. YDS. AVG. LG TD Johnson. 164 558 3.4 34 4 Collins. 131 414 3.2 25t 2 DOLPHINS. 50 106 58 112 0 326 OPPONENTS 28 98 3.5 20 0 Abdul-Jabbar 28 98 3.5 20 0 Abdul-Jabbar 28 99 3.4 12 1 Konrad. 9 16 1.8 5 0 Jacquet 1 4 4.0 4 0 Zolak 2 -2 -1.0 -1 0 Marino. 6 6 6 -1.0 0 0 Marino. 6 6 6 -1.0 0 0 DOLPHINS. 445 1453 3.3 34 8	By F	enalty						28
Third Down Efficiency	Thir	d Down:	Made/	/Att	80/23	36	60/	208
FOURT DOWN: Made/Att. 8/14 8/16 TOTAL NET YARDS 4938 4404 Awerage Per Game 308.6 275.3 Total Plays 1071 936 NET YARDS RUSHING 1453 1476 Awerage Per Game 90.8 92.3 Total Rushes 445 413 NET YARDS PASSING 3485 2928 Average Per Game 217.8 183.0 Tackled/Yards Lost 37/251 397/240 Gross Yards 37/251 397/240 Gross Yards 37/35 397/240 Gross Yards 37/36 3136 Attempts/Completions 589/329 484/256 Completion Percentage 55.9 52.9 Had Intercepted 21 18 PUNTS/AVERAGE 81/41.0 85/41.1 PENALTIES/YARDS 111/936 80/708 FUMBLES/BALL LOST 23/13 19/10 TOUCHDOWNS 30 35 By Rushing 8 6 By Passing 20 19 By Returns 20 19 By Returns 20 326 OPPONENTS 73 83 75 105 0 336  RUSHING 40 YDS. AVG. LG TD Johnson 164 558 3.4 34 4 Collins 131 414 3.2 25t 2 Pritchett 47 158 3.4 25 1 Huard 28 124 4.4 25 0 Denson 28 98 3.5 20 0 Abdul-Jabbar 28 98 3.5 20 0 Abdul-Jabbar 28 99 3.4 12 1 Konrad 9 16 1.8 5 0 Jacquet 1 4 4.0 4 Colak 2 -2 1.0 -1 0 Martin 1 6 6 1.0 0 0 Martin 45 1453 3.3 34 8								
TOTAL NET YARDS					8/	14	8	3/16
Average Per Game								
Total Plays								
NET YARDŚ RUSHING 1453 1476 Average Per Game 90.8 92.3 Total Rushes 445 413 NET YARDS PASSING 3485 2928 Average Per Game 217.8 1833 Tackled/Yards Lost 37/251 39/240 Gross Yards 37/251 39/240 Gross Yards 58/329 484/256 Completion Percentage 55.9 52.9 Had Intercepted 21 18 PUNTS/AVERAGE 81/41.0 85/41.1 PENALTIES/YARDS 111/936 80/708 PUNTS/AVERAGE 31/41.0 85/41.1 PENALTIES/YARDS 111/936 80/708 PUMBLES/BALL LOST 23/13 19/10 TOUCHDOWNS 30 35 By Rushing 8 6 By Passing 20 110 By Returns 2 10  Score By Quarters 1 2 3 4 OTTotal DOLPHINS 50 106 58 112 0 326 OPPONENTS 73 83 75 105 0 336  RUSHING NO. YDS. AVG. LG TD Johnson 164 558 3.4 34 4 Collins 311 414 3.2 25 1 DOLPHINS 131 414 3.2 25 2 PUNDS 134 144 3.4 25 0 Denson 28 98 3.5 20 0 Denson 28 98 3.5 20 0 Denson 9 16 1.8 5 0 Jacquet 1 4 4.0 4 0 Zolak 2 -2 1.0 -1 0 Marino 6 -6 1.0 0 0 Marino 6 -6 1.0 0 0 DOLPHINS 445 1453 3.3 34 8							4	
Average Per Game 90.8 92.3 Total Rushes 445 413 NET YARDS PASSING 3485 2928 Average Per Game 217.8 183.0 Tackled/Yards Lost 37/251 39/240 Gross Yards 37/251 39/240 Gross Yards 37/251 39/240 Gross Yards 37/251 39/240 Gross Yards 37/251 39/240 Gross Yards 37/251 39/240 Gross Yards 37/251 39/240 Gross Yards 37/251 39/240 Had Intercepted 21 18 PENJTS/AVERGE 81/410. 85/411 PENJTS/AVERGE 81/410. 85/411 PENJTS/AVERGE 81/410. 85/411 PENJTS/AVERGE 81/410. 85/411 PENJTS/AVERGE 81/410. 85/41 PENJTS/AVERGE 81/410. 81/41 PENJTS/AVERGE 81/41							4	
Total Rushes								
NET YARDS PASSING			Game					
Average Per Game 217.8 183.0 Tackled/Yards Lost 37/251 39/240 Gross Yards 37/251 39/240 Attempts/Completions 589/329 484/256 Completion Percentage 55.9 52.9 Had Intercepted 21 18 PUNTS/AVERAGE 51.41.0 85/41.1 PENALTIES/YARDS 111/936 80/708 FUMBLES/BALL LOST 20/313 19/10 TOUCHDOWNS 30 35 By Rushing 8 6 By Passing 20 19 By Returns 20 10  Score By Quarters 1 2 3 4 OTTotal DOLPHINS 50 106 58 112 0 326 OPPONENTS 73 83 75 105 0 336  RUSHING NO. YDS. AVG. LG TD Johnson 164 558 3.4 34 4 Collins 131 414 3.2 25t 2 Pritchett 47 158 3.4 25 1 Huard 28 124 4.4 25 0 Denson 28 98 3.5 20 0 Abdul-Jabbar 28 98 3.5 20 0 Abdul-Jabbar 28 98 3.5 20 Abdul-Jabbar 28 97 3.4 12 1 Konrad 9 16 1.8 5 0 Jacquet 1 4 4.0 4 0 Zolak 2 -2 1.0 -1 0 Marino 6 6 1.0 0 0 Marino 6 6 6 1.0 0 0 Marino 6 6 6 1.0 0 0 DOLPHINS 445 1453 3.3 34 8								
Tackled/Vards Lost	Iota	al Rushes			4	45		413
Gross Vards	NET Y	ards pa	SSING		348	45 35	2	413 2928
Attempts/Completions. 589/329 484/256 Completion Percentage 55.9 52.9 Had Intercepted	NET Y Ave	ARDS PA rage Per	SSING Game		348 217	45 35 .8	2	413 2928
Attempts/Completions. 589/329 484/256 Completion Percentage 55.9 52.9 Had Intercepted	NET Y Ave	ARDS PA rage Per	SSING Game		348 217	45 35 .8	2	413 2928 83.0
Completion Percentage   S5,9   S2,9     Had Intercepted   21   18     PUNTS/AVERAGE   81/41.0     PENALTIES/YARDS   111/936     BOYTON   30   35     By Rushing   8   6     By Passing   20   19     By Returns   2   3   4 OTTotal     DOLPHINS   50   106   58   112   0   326     OPPONENTS   73   83   75   105   0   336     RUSHING   NO. YDS   AVG   LG TD     Johnson   164   558   3.4   34   4     Collins   131   414   3.2   25t   2     Thirthett   47   158   3.4   25   1     Huard   28   124   4.4   25   0     Denson   28   98   3.5   20   0     Abdul-Jabbar   28   95   3.4   12   1     Konrad   9   16   1.8   5   0     Jacquet   1   4   4.0   4   0     Zolak   2   -2   1.0   -1   0     Marino   6   6   6   0   0     DOLPHINS   445   1453   3.3   34   8     BOYTON   11/978   11/978   14/978   14/978   14/978   14/978     August   1   4   4   6   0   0     DOLPHINS   445   1453   3.3   34   8	NET Y. Ave Tac Gro	ARDS PA rage Per kled/Yarc ss Yards.	SSING Game Is Lost		348 217 37/25 37/25	45 35 .8 51 36	2 18 39/	413 2928 83.0 /240
Had intercepted	NET Y. Ave Tac Gro	ARDS PA rage Per kled/Yarc ss Yards.	SSING Game Is Lost		348 217 37/25 37/25	45 35 .8 51 36	2 18 39/ 3	413 2928 83.0 /240 8168
PUNTS/AVERAGE	NET Y Ave Tac Gro Atte	ARDS PA rage Per kled/Yarc ss Yards . mpts/Coi	SSING Game Is Lost mpletion	ons!	348 217 37/25 37/25 589/3	45 35 .8 51 36 329	2 18 39/ 3 484/	413 2928 83.0 /240 8168 /256
PENALTIES/YARDS	NET Y. Ave Tac Gro Atte Cor	ARDS PA rage Per kled/Yard ss Yards . mpts/Con npletion	SSING Game Is Lost mpletic Percen	ons!	348 217 37/25 373 589/3	45 35 .8 51 36 329	2 18 39/ 3 484/	413 2928 83.0 /240 8168 /256 52.9
FUMBLES/BALL LOST         23/13         19/10           TOUCHDOWNS         30         35           By Rushing         8         6           By Passing         20         19           By Returns         2         10           Score By Quarters         1         2         3         4 OTTotal           DOLPHINS         50         106         58         112         0         326           OPPONENTS         73         83         75         105         0         336           RUSHING         NO.         YDS.         AVG.         LG         TD           Johnson         164         558         3.4         34         4           Collins         131         414         3.2         25         1           Huard         28         124         4.4         25         0           Denson         28         95         3.4         12         1           Konrad         9         16         1.8         5         0           Jacquet         1         4         4.0         4         0         2           Jacquet         1         4         4.0	NET Y. Ave Tac Gro Atte Cor Hac	ARDS PA rage Per kled/Yard ss Yards. mpts/Coi npletion	SSING Game Is Lost mpletic Percen	ons!	348 217 37/25 37/25 589/3	45 .8 .8 51 36 329 .9	2 18 39/ 3 484/	413 2928 83.0 /240 8168 /256 52.9
TOUCHOUNNS   30   35	NET Y. Ave Tack Gro Atte Cor Hack PUNTS	ARDS PA rage Per kled/Yards ss Yards. mpts/Con npletion I Intercep 6/AVERAGE	SSING Game Is Lost mpletic Percen oted	ons! tage	348 217 37/25 37/3 589/3 55 81/41	45 .8 .8 51 .8 .9 .9 .9	2 18 39/ 3 484/ !	413 2928 83.0 /240 8168 /256 52.9 18 41.1
By Rushing 8 6 By Passing 20 19 By Returns 2 10  Score By Quarters 1 2 3 4 OTTotal  DOLPHINS 50 106 58 112 0 326  OPPONENTS 73 83 75 105 0 336  RUSHING NO. YDS. AVG. LG TD  Johnson 164 558 3.4 34 4 Collins 131 414 3.2 25t 2 Pritchett 47 158 3.4 25 1 Huard 28 124 4.4 25 0 Denson 28 98 3.5 20 0 Denson 9 16 1.8 5 0 Jacquet 1 4 4.0 4 0 Zolak 2 -2 -1.0 -1 0 Marino 6 -6 -1.0 0 0 Martin 1 -6 -6.0 -6 0 DOLPHINS 445 1453 3.3 34 8	NET Y. Ave Tac Gro Atte Cor Hac PUNTS PENAI	ARDS PA rage Per kled/Yard ss Yards. mpts/Con npletion I Intercep S/AVERAG TIES/YAI	SSING Game Is Lost mpletic Percen oted GE RDS	ons! tage	44 348 217 37/25 373 589/3 55 81/41	45 .8 .8 .51 .8 .9 .9 .9 .9	2 18 39/ 3 484/ ! 85/4 80/	413 2928 83.0 7240 8168 7256 52.9 18 41.1 7708
By Passing         20         19           By Returns         20         19           Score By Quarters         1         2         3         4 OTTotal           DOLPHINS         50         106         58         112         0         326           OPPONENTS         73         83         75         105         0         336           RUSHING         NO.         YDS.         AVG.         LG         TD           Johnson         164         558         3.4         34         4           Collins         131         414         3.2         25t         2           Pritchett         47         158         3.4         25         1           Huard         28         124         4.4         25         0           Denson         28         95         3.4         12         1           Konrad         9         16         1.8         5         0           Jacquet         1         4         4.0         4         0         4           Zolak         2         -2         1.0         -1         0         0           Maérino         6         <	NET Y. Ave Tac Gro Atte Cor Hac PUNTS PENAL	ARDS PA rage Per kled/Yard ss Yards . mpts/Con npletion I Intercep S/AVERAG .TIES/YAI LES/BALL	SSING Game Is Lost mpletic Percen oted GE LOST	ons! tage	348 217 37/25 37; 589/3 55 81/41 111/9 23/	45 .8 .8 .51 .36 .9 .9 .1 .0 .36	2 18 39/ 3 484/ ! 85/4 80/	413 2928 83.0 /240 8168 /256 52.9 18 41.1 /708
By Returns	NET Y. Ave Tac Gro Atte Cor Hac PUNTS PENAL FUMB TOUC	ARDS PA rage Per kled/Yards ss Yards . mpts/Con npletion I I Intercep S/AVERA LTIES/YAL LES/BALL HDOWN	SSING Game Is Lost Impletion Percent SE LOST S	ons! tage	348 217 37/25 37; 589/3 55 81/41 111/9 23/	45 .8 .8 .51 .8 .9 .9 .9 .9 .9 .9 .9 .9 .9 .9 .9 .9	2 18 39/ 3 484/ ! 85/4 80/	413 2928 83.0 /240 8168 /256 52.9 18 41.1 /708 9/10 35
Score By Quarters   2   3   4 OTTotal	NET Y. Ave Tac Gro Atte Cor Hac PUNTS PENAL FUMB TOUC By F	ARDS PA rage Per kled/Yarc ss Yards . mpts/Con npletion   I Intercep 6/AVERA LTIES/YAL LES/BALL HDOWN Rushing .	SSING Game Is Lost Impletion Percented GE RDS LOST S	tage	348 217 37/25 37/25 589/3 55 281/41 111/9 23/	45 .8 .51 .8 .9 .9 .9 .9 .1.0 .23 .8 .8 .8 .8 .8 .8 .8 .8 .8 .8 .8 .8 .8	2 18 39/ 3 484/ ! 85/4 80/	413 2928 83.0 /240 8168 /256 52.9 18 41.1 /708 9/10 35
DOLPHINS	NET Y. Ave Tac Gro Atte Cor Hac PUNTS PENAL FUMB TOUC By F By F	ARDS PA rage Per kled/Yarcs ss Yards mpts/Con npletion   I Intercep S/AVERAG TIES/YAI LES/BALL HDOWN Rushing Passing	SSING Game Is Lost mpletic Percen oted GE RDS LOST	ons! tage	348 217 37/25 37/25 589/3 55 281/41 111/9 23/	45 .8 .8 .51 .36 .329 .9 .9 .9 .10 .36 .13 .8 .8 .8	2 18 39/ 3 484/ ! 85/4 80/	413 2928 83.0 /240 8168 /256 52.9 18 41.1 /708 9/10 35 6
DOLPHINS	NET Y. Ave Tac Gro Atte Cor Hac PUNTS PENAL FUMB TOUC By F By F	ARDS PA rage Per kled/Yarcs ss Yards mpts/Con npletion   I Intercep S/AVERAG TIES/YAI LES/BALL HDOWN Rushing Passing	SSING Game Is Lost mpletic Percen oted GE RDS LOST	ons! tage	348 217 37/25 37/25 589/3 55 281/41 111/9 23/	45 .8 .8 .51 .36 .329 .9 .9 .9 .10 .36 .13 .8 .8 .8	2 18 39/ 3 484/ ! 85/4 80/	413 2928 83.0 /240 8168 /256 52.9 18 41.1 /708 9/10 35 6
RUSHING         NO.         YDS.         AVG.         LG TD           Johnson	NET Y. Ave Tac Gro Atte Cor Hac PUNTS PENAL FUMB TOUC By F By F	ARDS PA rage Per kled/Yarcs ss Yards. mpts/Coin pletion il Intercep S/AVERAC TIES/YAL LES/BALL HDOWN Rushing Passing Returns	SSING Game Is Lost mpletic Percen ted GE  LOST S	tage	44 348 217 37/2! 37/3 55589/3 55 81/41 1111/9 23/	45 .8 .8 .51 .8 .9 .9 .9 .9 .9 .9 .9 .9 .9 .8 .9 .8 .9 .8 .9 .9 .9 .9 .9 .9 .9 .9 .9 .9 .9 .9 .9	2 18 39/ 3 484/ 5 85/ 80/ 19	413 2928 83.0 /240 8168 /256 52.9 18 41.1 /708 9/10 35 6 19
Johnson         164         558         3.4         34         4           Collins         131         414         3.2         25t         2           Pritchett         47         158         3.4         25         2           Huard         28         124         4.4         25         0           Denson         28         98         3.5         20         0           Abdul-Jabba         28         95         3.4         12         1           Konrad         9         16         1.8         5         0           Jacquet         1         4         4.0         4         0           Zolak         2         -2         -1.0         -1         0           Marino         6         -6         -1.0         0         0           Martin         1         -6         -6.0         -6         0         0           DDLPHINS         445         1453         3.3         34         8	NET Y. Ave Tad Gro Atte Cor Hac PUNTS PENAL FUMB TOUC By I By I By I	ARDS PA rage Per kled/Yarcs ss Yards. mpts/Coin poletion in Intercep Interc	SSING Game Is Lost In pletic Percen Is Edit In pletic Percen Is LOST S LOST S LOST S LOST	tage	44 348 2177 37/25 373 5589/3 55 81/41 1111/9 23/	45 .8 .51 .8 .51 .9 .9 .9 .9 .1 .0 .0 .36 .13 .8 .0 .2 .0 .2 .0 .2 .0 .2 .0 .0 .0 .0 .0 .0 .0 .0 .0 .0 .0 .0 .0	2 18 39/ 3 484/ ! 85/4 80/ 19	413 928 83.0 (240 6168 (256 52.9 18 41.1 (708 9/10 35 6 19 10
Johnson         164         558         3.4         34         4           Collins         131         414         3.2         25t         2           Pritchett         47         158         3.4         25         2           Huard         28         124         4.4         25         0           Denson         28         98         3.5         20         0           Abdul-Jabba         28         95         3.4         12         1           Konrad         9         16         1.8         5         0           Jacquet         1         4         4.0         4         0           Zolak         2         -2         -1.0         -1         0           Marino         6         -6         -1.0         0         0           Martin         1         -6         -6.0         -6         0         0           DDLPHINS         445         1453         3.3         34         8	NET Y. Ave Tad Gro Atte Cor Hac PUNTS PENAL FUMB TOUC By I By I By I	ARDS PA rage Per kled/Yarcs ss Yards mpts/Coi npletion   Intercep S/AVERAG TIES/YAL LES/BALL HDOWN Rushing Returns By Quart HINS	SSING Game Is Lost In pletic Percen Sted In LOST S In LOST S In So	2 106	44 348 217 37/25 37/3 5589/3 55 81/41 111/9 23/	45 .85 .85 .51 .86 .92 .9 .9 .9 .10 .83 .8 .8 .8 .9 .20 .20 .20 .20 .20 .20 .20 .20 .20 .20	2 18 39/ 3 484/ 5 85/4 80/ 15	413 2928 83.0 (240 6168 (256 52.9 18 41.1 (708 9/10 35 6 19 10
Collins     131     414     3.2     25t     2       Pritchett     47     158     3.4     25     1       Huard     28     124     4.4     25     0       Denson     28     98     3.5     20     0       Abdul-Jabbar     28     95     3.4     12     1       Konrad     9     16     1.8     5     0       Jacquet     1     4     4.0     4     0       Zolak     2     -2     -1.0     -1     0       Marino     6     -6     -6     0     0     0       Martin     1     -6     6.0     -6     0     0       DOLPHINS     445     1453     3.3     34     8	NET Y. Ave Taci Groo Atte Cor Hacc Hacc By F By F By F By F Core DOLPI OPPO	ARDS PA rage Per kled/Yarc ss Yards mpts/Coo npletion Intercep 6/AVERA TIES/YAI ES/BALL HDOWN Rushing Passing Returns By Quar HINS NENTS	SSING Game Is Lost Impletion Percented Impletion Is Lost Impletion Is Lost Impletion Is Lost Impletion Is Imp	2 106 83	44 348 217 37/25 373 5589/3 558 1111/9 23/2 3 58 75	45 35 .8 51 .8 61 .9 .9 21 .0 .0 36 13 8 20 2	2 18 39/ 3 484/ ! 85/4 80/ 19	413 2928 83.0 (240 8168 (256 52.9 18 41.1 (708 9/10 35 6 19 10
Pritchett     47     158     3.4     25     1       Huard     28     124     4.4     25     0       Denson     28     98     3.5     20     0       Abdul-Jabbar     28     95     3.4     12     1       Konrad     9     16     1.8     5     0       Jacquet     1     4     4.0     4     0     4       Zolak     2     -2     -1.0     -1     0     0       Marino     6     -6     -1.0     0     0       Martin     1     -6     -6     0     -6       DOLPHINS     445     1453     3.3     34     8	NET Y. Ave Taci Gro Atte Corr Hace PUNTS PENAI FUMB TOUC By I By I By I By I RUSHI	ARDS PA rage Per cled Yards ss Yards. mpts/Con ppletion in Intercep s/AVERAC TIES/YAI TES/YAI TES/TES/YAI TES/TES/YAI TES/TES/TES/TES/TES/TES/TES/TES/TES/TES/	SSING Game is Lost mpletic step in the ste	2 106 83 YDS.	44 348 217 37/25 373 5589/3 55 81/41 1111/9 23/ 3 58 75	45 335 .8 51 336 329 .9 21 .0 236 13 30 8 20 2	2 18 39/ 3 484/ 85/4 80/ 15	413 2928 833.0 /240 1168 /256 52.9 18 41.1 /708 8/10 35 6 19 10
Huard         28         124         4,4         25         0           Denson         28         98         3,5         20         0           Abdul-Jabbar         28         95         3,4         12         1           Konrad         9         16         1,8         5         0           Jacquet         1         4         4,0         4         0         4           Zolak         2         -2         -1,0         -1         0         0           Marino         6         -6         -1,0         0         0           Martin         1         -6         -6,0         -6         0           DOLPHINS         445         1453         3,3         34         8	NET Y. Ave Taci Gro Atte Corr Hace PUNTS PENAI FUMB TOUC By I By I By I COPPO RUSHI Johnson	ARDS PA rage Per kiled/Yarc ss Yards. mpts/Con pletion   Intercep ki/AVERA LTIES/YAI LES/BALL HOWN Rushing . Passing Returns By Quar HINS NENTS NG on	SSING Game is Lost minimum size of the siz	2 106 83 YDS.	44 348 217 37/25 373 5589/3 55 23/41 1111/9 23/7 3 58 75 AV	45 335 .8 51 336 329 .9 21 .0 236 113 30 8 20 2	2 11 39/ 3484/ ! 85/4 80/ 15 0 0	413 2928 833.0 (240 1168 (256 197 10 35 6 19 10 <b>TD</b>
Denson         28         98         3.5         20         0           Abdul-Jabbar         28         95         3.4         12         1           Konrad         9         16         1.8         5         0           Jacquet         1         4         4.0         4         0           Zolak         2         -2         -1.0         -1         0           Marino         6         -6         -1.0         0         0           Martin         1         -6         -6.0         -6         0           DOLPHINS         445         1453         3.3         34         8	NET Y. Avec Taci Groo Attee Corn Hace PUNTS PENAL FUMB TOUC By F By F By F DOLPP OPPO RUSHI Johnsc Collins	ARDS PA rage Per kledy/Yarc ss Yards. mpts/Coi ppletion   Intercep- 6/AVERA LTIES/YAL LES/BAL LHDOWN Rushing Passing Returns By Quar HINS NENTS NG	SSING Game is Lost Sister in Sister	2 106 83 YDS. 558 414	44 348 217 37/25 37/3 5589/3 55 81/41 1111/9 23/7 3 58 75 AV 3.	45 335 .8 51 36 329 .9 21 .0 236 13 30 8 20 2 2 112 105	2 11 39/ 3484/ ! 85/4 80/ 15 0 0 0 LG 34 25t	413 2928 833.0 (240 1168 (256 197 10 35 6 19 10 <b>TD</b> 4
Abdul-Jabbar 28 95 3.4 12 1 Konrad 9 16 1.8 5 0 Jacquet 1 4 4.0 4 0 Zolak 2 -2 -1.0 -1 0 Marino 6 -6 -1.0 0 0 Marino 1 -6 -6.0 -6 0 DOLPHINS 445 1453 3.3 34 8	NET Y. Average	ARDS PA rage Per kiled/Yarc ss Yards. mpts/Con ppletion in lintercep 6/AVERA LTIES/YAL LES/BALL HDOWN Rushing Passing Returns NENTS	SSING Game ls Lost mpletic Percen sted 73 Fig. 164 131 47	2 106 83 YDS. 558 414 158	44 348 217 37/25 37,5589/3 555 81/41 1111/9 23// 3 55 81/41 3111/9 4 3 3 3 3 3 3 3 3 3 3 3 3 3 3 3 3 3 3	45 335 .8 51 36 329 .9 21 .0 236 13 30 8 20 2 2 112 112 105 176 176 176 176 176 176 176 176	2 18 39/ 3 484/ 85/4 80/ 19 0 0 LG 34 25t 25	413 1928 83.0 (240 1168 (256 52.9 18 41.1 (708 9/10 35 6 19 10 <b>ootal</b> 326 336 <b>TD</b>
Konrad     9     16     1.8     5     0       Jacquet     1     4     4.0     4     0       Zolak     2     -2     -1.0     -1     0       Marino     6     -6     -1.0     0     -6     0       Martin     1     -6     -6.0     -6     0       DOLPHINS     445     1453     3.3     34     8	NET Y. Avea Avea Avea Groo Atte Cor Hace PUNTS PENAI FTUNUC By F By F By F COPPO  RUSHI Johnsc Pritche Huard	ARDS PA rage Per kledr/Yarcr ss Yards mpts/Con mpts/Con Intercep //AVERA //TIES/YAI ES/BALL HDOWN Rushing Passing Returns By Quar HINS NENTS NG on	SSING Game ls Lost mpletic percent sted 50 mpletic for some s	2 106 83 YDS. 558 414 158 124	44 348 217 37/25 37:5589/3 555 81/41 1111/9 23/ 3 3 5 5 8 7 5 8 7 5 8 7 5 8 7 5 8 7 5 8 7 8 7	45 335 .8 51 336 329 .9 .9 .9 .9 .9 .9 .9 .9 .9	2 18 39/ 3 484/ 85/4 80/ 15 0 0 0 LG 34 25t 25 25	413 1928 83.0 (240 6168 (256 52.9 18 41.1 (708 9/10 35 6 19 10 <b>Total</b> 326 336 <b>TD</b>
Jacquet     1     4     4.0     4     0       Zolak     2     -2     -1.0     -1     0       Marino     6     -6     -1.0     0     0       Martin     1     -6     -6.0     -6     0       DOLPHINS     445     1453     3.3     34     8	NET Y. Average	ARDS PA rage Per kided/Yarcs ss Yards mpts/Coin pletion I Intercep ki/AVERA LES/BALL HDOWN Rushing Passing Passing Passing NENTS NENTS NENTS NENTS  NG On  n	SSING Game ls Lost mpletic Percented For Single	2 106 83 YDS. 558 414 158 124 98	44 348 217 37/29 37/3 55 81/41 1111/9 23/7 5 5 8 7 5 8 7 5 8 7 5 8 7 5 8 7 5 8 7 8 7	45 35 36 36 37 38 39 30 30 30 30 4 4 4 4 4 4 4 4 4 4 4 5 6 6 7 8 8 8 8 8 8 8 8 8 8 8 8 8	2 11 39/ 3484/ 85/4 80/ 19 0 0 0 LG 34 25t 25 25 20	413 1928 83.0 (240 168 1256 552.9 18 41.1 (708 89/10 35 6 19 10 <b>otal</b> 326 336 <b>TD</b> 4 2
Zolak     2     -2     -1.0     -1     0       Marino     6     -6     -1.0     0     0       Martin     1     -6     -6.0     -6     0       DOLPHINS     445     1453     3.3     34     8	NET Y. Average	ARDS PA ARDS PA ARDS PA ARDS PA SIS Yards ARDS PA ARDS	SSING Game ls Lost mpletic game ls Lost mpletic game ls Lost mpletic game ls Lost ls ls ls ls ls ls ls ls ls ls ls ls ls	2 106 83 YDS. 558 414 158 124 98	44 348 217 37/25 373 555 81/41 1111/9 23/2 3 3 3 4 3.3 3.3	45 35 .8 51 36 329 .9 21 .0 236 13 8 20 2 2 4 4 4 4 4 5 4	2 11 39/ 3484/ 85/4 80/ 19 0 0 0 LG 25t 25 25 20 12	413 1928 83.0 (240 1168 1256 52.9 18 41.1 708 87/10 35 6 19 10 TD 4 2 2 1 1 0 0 1
Zolak     2     -2     -1.0     -1     0       Marino     6     -6     -1.0     0     0       Martin     1     -6     -6.0     -6     0       DOLPHINS     445     1453     3.3     34     8	NET Y. Average	ARDS PA ARDS PA ARDS PA ARDS PA SIS Yards ARDS PA ARDS	SSING Game ls Lost mpletic ls Lost mpletic ls Lost mpletic ls Lost mpletic ls Lost ls	2 106 83 77DS. 558 414 98 95 16	44 348 217 37/2! 5589/3 5589/3 558 81/41 1111/9 23/: 3 3 3 4. 3. 3. 4. 3. 3.	45 35 .8 51 36 329 .9 21 .0 236 13 8 20 2 2 4 4 4 4 4 5 4 4 4 4 4 8 8 8 8 8 8 8 8 8 8 8 8 8	2 11 39/ 3484/ 85/4 80/ 15 0 0 0 LG 34 25t 25 25 20 12 5	413 1928 83.0 (240 1168 1256 52.9 18 41.1 326 336 19 10 10 10 10 10 10 10 10 10 10 10 10 10
Marino     6     -6     -1.0     0     0       Martin     1     -6     -6.0     -6     0       DOLPHINS     445     1453     3.3     34     8	NET Y. Average	ARDS PA ARDS P	SSING Game ls Lost mpletic ls Lost mpletic ls Lost mpletic ls Lost mpletic ls Lost ls	2 106 83 77DS. 558 414 98 95 16	44 348 217 37/2! 5589/3 5589/3 558 81/41 1111/9 23/: 3 3 3 4. 3. 3. 4. 3. 3.	45 35 .8 51 36 329 .9 21 .0 236 13 8 20 2 2 4 4 4 4 4 5 4 4 4 4 4 8 8 8 8 8 8 8 8 8 8 8 8 8	2 11 39/ 3484/ 85/4 80/ 15 0 0 0 LG 34 25t 25 25 20 12 5	413 1928 83.0 (240 1168 1256 52.9 18 41.1 326 336 19 10 10 10 10 10 10 10 10 10 10 10 10 10
Martin	NET Y. Average	ARDS PA  ARD	SSING Game is Lost mapletic feet steed Game is Lost feet steed Game is Lost feet steed Game is Lost feet steed The steed feet feet feet feet feet feet feet	2 106 83 YDS. 558 414 158 95 16 4	44 348 217 37/2! 35789/3 5589/3 5589/3 5589/3 5881/41 1111/9 23// 3 3 3 3 3 4 4 3 3 4 4 4	45 335 .8 551 336 329 .9 221 .0 236 13 30 8 20 2 2 4 4 4 4 5 4 4 4 8 8 8 8 9 9 9 9 9 9 9 9 9 9 9 9 9	2 11 39/ 3484/ 85/4 80/ 15 0 0 0 LG 34 25t 25 25 20 12 5 4	413 1928 8228 82240 1168 1256 52.9 18 41.1 1708 9/10 35 6 19 10 10 10 10 10 10 10 10 10 10 10 10 10
DOLPHINS 445 1453 3.3 34 8	NET Y. Average	ARDS PA  rage Per rag	SSING Game Is Lost Is	2 106 83 YDS. 558 414 158 124 98 95 16 4 4-2	44 348 2177 37/25 5589/3 555 55 81/41 1111/9 23/7 3 3 3 3 4 3 3 4 4 4 4 1-1.	45 35 .8 .8 .6 .9 .9 .9 .9 .9 .9 .0 .0 .0 .0 .0 .0 .0 .0 .0 .0	2 18 39/ 3 484/ 85/ 80/ 15 0 0 0 LG 25t 25t 25 25 20 12 5 4 -1	413 1928 882240 1168 12240 1168 1256 52.99 18 17708 9/10 35 6 19 10 10 10 10 10 10 10 10 10 10 10 10 10
	NET Y. Average	ARDS PA Trage Per rage	SSING Game Is Lost State Is Lost State Is Lost State Is Lost I	2 106 83 YDS. 558 414 98 95 16 4 4 -2 -6	348 2177 37/25 37/35 37/35 381/41 1111/9 23/ 3 3 3 3 3 4 4 3 3 3 1 4 4 1 1-1 1-1	45 35 .8 51 36 329 .9 21 .0 236 113 30 8 20 2 2 4 4 4 4 4 4 4 5 4 4 6 6 6 7 8 8 8 9 9 9 9 9 9 9 9 9 9 9 9 9	2 18 39/ 3 484/ 85/4 80/ 19 0 0 0 LG 34 25t 25 25 20 12 5 4 -1 0	413 4928 8168 7256 5168 7708 9710 356 19 10 10 10 10 10 10 10 10 10 10
OPPONENTS 413 1476 3.6 43 6	NET Y. Aver Tack Gro Atte Corn Hac PUNTS PENAI FUMB TOUC By I By I By I By I Colling Colling Pritche Huard Denso Addul Konrac Jacque Zaque	ARDS PA ARDS P	SSING Game Is Lost Is	2 106 83 YDS. 558 414 158 95 16 4 4 -2 -6 -6	348 2177 37/25 37/25 37/25 37/25 381/41 1111/9 23// 3 3 3 3 4 3 3 3 4 4 3 3 3 1 4 4 1 1 1 1	45 35 .8 51 36 329 .9 21 .0 236 113 8 20 2 2 1105 (G. 4 2 4 4 4 4 4 4 4 4 8 8 8 8 9 9 9 9 9 9 9 9 9 9 9 9 9	2 11 39/ 3 484/ 85/4 80/ 19 0 0 0 19 25t 25 20 12 5 4 -1 0 -6	413 1928 1928 1928 19240 19168 19256 1935 100 100 100 100 100 100 100 10

RECEIVING	NO.	YDS.	AVG.	LG	TD
	NO. 67	1037		69t	5
Martin Gadsden	48	803	15.5 16.7	69t	6
McDuffie	43	516	12.0	34	2
Pritchett	43	312	7.3 7.4	30	4
Konrad	34	251	7.4	25	1
Drayton	32	299	9.3	26	1
Green	18	234	13.0	27	0
Johnson Goodwin	15 8	100 55	6.7 6.9	17 14	0
Collins	6	32	5.3	12	0
Denson	4	28	7.0	10	0
Abdul-Jabbar	4	25	6.3	14	0
Perry	3	8	2.7	5	1
McKenzie	2	18 18	9.0	13	0
Jacquet Huard	1	18	18.0 0.0	18 0	0
DOLPHINS	329	3736	11.4	69t	20
OPPONENTS	256	3168	12.4	68t	19
INTERCEPTIONS	NO.	YDS.	AVG.	LG	TD
Madison	7	164	23.4	42	1
Buckley	3	3	1.0	18	0
Marion	2	30	15.0	28	0
Surtain Wilson	2	28 13	14.0 13.0	28 13	0
Rodgers	1	5	5.0	5	0
Taylor	i	0	0.0	0	0
Z. Thomas	1	0	0.0	0	0
DOLPHINS	18	243	13.5	42	1
OPPONENTS	21	567	27.0	98t	7
PUNTING	NO.	YDS.	AVG.	LG	BK
Hutton	73	2978	40.8	63	0
Bartholomew	7	308	44.0	51	0
Mare	1	36	36.0	36	0
DOLPHINS	81	3322	41.0	63	0
OPPONENTS	85	3495	41.1	57	0
PUNT RET.	NO.	YDS.	AVG.	LG	TD
Jacquet	28	351	12.5	45	0
Buckley McDuffie	8 7	13 62	1.6 8.9	8 21	0
Preston	1	6	6.0	6	0
DOLPHINS	44	432	9.8	45	0
OPPONENTS	42	424	10.1	43	0
KICKOFF RET.	NO.	YDS.	AVG.	LG	TD
Marion	62	1524	24.6	93	0
Wilson	3	50	16.7	23	0
Avery	2	55	27.5	33	0
Johnson	2	26	13.0	19	0
Jacquet McDuffie	1	26	26.0	26	0
Z. Thomas	1	17 15	17.0 15.0	17 15	0
DOLPHINS	72	1713	23.8	93	
OPPONENTS	58	1282	22.1	93 97t	1
SCORING Ru	Pa	Rt PAT	FG	5 2	TP
Mare 0	0	0 27/27	39/46	0 0	144
Gadsden 0	6	0 0/0	0/0	0 0	36
Martin 0	5	0 0/0		0 0	30
Pritchett 1	4	0 0/0		0 0	30
Johnson 4 Collins 2	0	0 0/0		0 0	24 12
McDuffie 0	2	0 0/0		0.0	12
Madison 0	0	1 0/0		1 0	8

Abdul-Jabbar	1	0	0	0/0	0/	0 0	0	6
Drayton	0	1	0	0/0	0/	0 0	0	6
Konrad	0	1	0	0/0	0/	0 0	0	6
Perry	0	1	0	0/0	0/	0 0	0	6
Taylor	0	0	1	0/0	0/	0 0	0	6
DOLPHINS	8	20	2	27/27	39/4	6 1	33	26
<b>OPPONENTS</b>	6	19		33/35				
OPPONENTS	6							
OPPONENTS FIELD GOAL	6 S	19	10		31/4	0 0	03	36
	_	19	10 19	33/35	31/4	0 0	0 3 495	36
FIELD GOAL	_	19	10 19	33/35	31/4 30-39 7/17	0 0 940-4 9/14	03 495	36

#### TWO-POINT CONVERSIONS

DOLPHINS 0-3, OPPONENTS 0-0

#### SACKS

Owens 8.5, Armstrong 7.5, Bromell 5.0, Gardener 5.0, Wilson 3.0, Taylor 2.5, Surtain 2.0, Bowens 1.5, Buckley 1.0, Jackson 1.0, Marion 1.0, Z. Thomas 1.0.

DOLPHINS 39.0, OPPONENTS 37.0

#### STARTERS **OFFENSE**

WR - Tony Martin (13) LT - Richmond Webb (14), Brent Smith (2)

LG - Mark Dixon (13), Kevin Gogan (3) C - Tim Ruddy (16)

RG - Kevin Donnalley (9), Kevin Gogan (7)

RT – James Brown (14), Brent Smith (2) TE – Troy Drayton (13), Hunter Goodwin (2)

WR – O.J. McDuffie (10), Oronde Gadsden (6)

QB - Dan Marino (11), Damon Huard (5) RB - Cecil Collins (6), \*J.J. Johnson (4), Karim Abdul-Jabbar (3), Stanley Pritchett (2),

Autry Denson (1) FB - \*Rob Konrad (9), Stanley Pritchett (5) 3rd WR - Oronde Gadsden (1), Yatil Green (1)

2nd TE - Hunter Goodwin (3), Ed Perry (1)

#### **DEFENSE**

LDE - Rich Owens (12), Trace Armstrong (2), Kenny Mixon (2)

LDT - Tim Bowens (15), Rich Owens (1) RDT - Daryl Gardener (15), Lorenzo Bromell (1)

RDE - Jason Taylor (15), Rich Owens (1) LLB – Derrick Rodgers (15)

MLB – Zach Thomas (16)

RLB - Robert Jones (15)

LCB - Terrell Buckley (11), Patrick Surtain (5)

RCB - Sam Madison (16)

SS - Calvin Jackson (10), Shawn Wooden (6) FS – Brock Marion (16)

5th DB - Patrick Surtain (1) 6th DB - Jerry Wilson (1)

\* Indicates Rookie

PASSING	ATT.	COMP.	YDS.	PCT.	TD	INT.	LG	SCK/LST	RATING
Marino	369	204	2448	55.3	12	17	62	9/66	67.4
Huard	216	125	1288	57.9	8	4	69t	28/185	79.8
Zolak	4	0	0	0.0	0	0	0	0/0	39.6
DOLPHINS OPPONENTS	589 484	329 256	3736 3168	55.9 52.9	20 19	21 18	69t 68t	37/251 39/240	71.5 71.0

## 2000 FINAL STATISTICS (11-5)

DATE	OPPONI	ENT :	SCORE	W/L		ATT.
9/3	SEATTLE		23-0	W	72,	949
9/10	at Minne		7-13		64,	112
9/17	BALTIMO		19-6	W	73,	
9/24	NEW EN			W	73,	344
10/1	at Cincin		31-16		61,	
10/8	BUFFALO		22-13		73,	
10/23	at N.Y. J			(OT) L	78,	
10/29	GREEN E		28-20		73,	740
11/5	at Detroi		23-8	W	77, 56,	813
11/12	at San D		17-7	W	56,	396
11/19	N.Y. JET		3-20			320
11/26	at Indian		17-14		56,	
12/3	at Buffalo		33-6	W	73,	
12/10	TAMPA I		13-16		74,	
12/17	INDIANA		13-20		73,	
12/24	at New E	ngland	27-24	W	60,	292
	STATISTI			MIA.		PP.
	_ FIRST D			251	- 2	289
	Rushing .			104		92
	assing			122		156
	Penalty			25		41
Thir	d Down:	Made/	4tt7		70/2	
Thir	d Down E	tticien	су	35.0		3.2
Fou	rth Down	: Made	/Att	4/6		/15
	NET YA			4461		536
	rage Per			278.8		9.8
lota	al Plays			945		995
	ARDS RU			1894		736
Ave	rage Per	Game .		118.4		8.5
JOE	al Řushes ARDS PA	CCINIC		496		417
				2567 160.4		700
Tac	rage Per kled/Yard	c Loct	າ		48/2	
	ss Yards.			2720		170
Λ++2	onnte/Co	mplatio	ne 1		530/2	
Cor	empts/Co npletion f	Parcant	200	57.7		3.2
Hac	Intercep	tad	uge	17	_	28
PLINIT	Merceρ S/ΔVFRΔ0	3F	9	2/42 1	87/4	
PENAI	TIFS/YAF	RDS	1	15/920	86/	
FUMB	S/AVERAC TIES/YAF LES/BALL	LOST		12/9		/13
TOUC	HDOWNS	5		34		23
By F	Rushing .			16		9
	assing			15		13
	Returns			3		1
	By Quart			3 4 0 57	0TTc	323
	NENTS		57	9 107		226
RUSHI	NG	NO.	YDS.	AVG.	LG	TD
	th	309	1139	3.7	68t	14
	r	54	267	4.9	30	1
	on	50	168	3.4	16	1
	mas	28	136	4.9	25	ò
	n	31	108	3.5	12	Ö
		1	39	39.0	39	0
	E	15	39	2.6	5	Ö
Sheph	erd	4	3	0.8	14	Ō
Emanu	ıel	3	-2	-0.7	0	0
McDuf	fie	1	-3	-3.0	-3	0
	HINS NENTS	496 417	1894 1736	3.8 4.2	68t 45	16 9
RECEI		NO.	YDS.	AVG.	LG	TD
						_
Gadsd	en	56	786	14.0	61	6
Gadsd		56		14.0 TT.		6 MP.

Shepherd	35	446	12.7	46t	4
L. Smith	31	201	6.5	28	2
Martin	26	393	15.1	44	0
T. Thomas	16	117	7.3 10.2	15	1
McDuffie	14	143		24	0
Denson Konrad	14 14	105 83	7.5 5.9	28 18	0
Weaver	10	179	17.9	41	0
Johnson	10	61	6.1	11	Ö
Emanuel	7	132	18.9	53t	1
Goodwin	6	36	6.0	9t	1
Ogden	2	24 14	12.0	12 13	0
DOLPHINS	243	2720	7.0 <b>11.2</b>	61	15
OPPONENTS	282	3170	11.2	59	13
INTERCEPTIONS	NO.	YDS.	AVG.	LG	TD
Walker	7	80	11.4	31	0
Madison	5	80	16.0	34	0
Marion	5	72	14.4	24	0
Surtain	5	55	11.0	43	0
Wilson Jeffries	1	19 3	19.0 3.0	19 3	0
Taylor	1	2	2.0	2	0
Bowens	1	0	0.0	0	Ö
Shaw	1	0	0.0	0	0
Z. Thomas	1	0	0.0	0	0
DOLPHINS OPPONENTS	28 17	311 102	11.1	43 32	0 1
OPPONENTS		102	6.0	32	_'
PUNTING	NO.	YDS.	AVG.	LG	BK
Turk	92	3870	42.1	70	0
DOLPHINS OPPONENTS	92 87	3870 3532	42.1 40.6	70 65	0
PUNT RET.	NO.	YDS.	AVG.	LG	TD
PUNT RET.	<b>NO</b> .	YDS. 323	<b>AVG</b> .	LG 81t	<b>TD</b>
PUNT RET. Ogden Shepherd	NO. 19 15	YDS. 323 164	AVG. 17.0 10.9	81t 32	<b>TD</b> 1 0
PUNT RET. Ogden Shepherd Kelly	<b>NO</b> .	YDS. 323	<b>AVG</b> .	LG 81t	<b>TD</b> 1 0 0
PUNT RET. Ogden Shepherd	NO. 19 15 5	YDS. 323 164 31	AVG. 17.0 10.9	81t 32	<b>TD</b> 1 0
PUNT RET. Ogden Shepherd Kelly McDuffie	NO. 19 15 5 0	YDS. 323 164 31 0	17.0 10.9 6.2	81t 32 10	1 0 0 0
PUNT RET. Ogden Shepherd Kelly McDuffie DOLPHINS	NO. 19 15 5 0	YDS. 323 164 31 0 518	17.0 10.9 6.2 –	81t 32 10 -	1 0 0 0
PUNT RET. Ogden Shepherd Kelly McDuffie DOLPHINS OPPONENTS KICKOFF RET. Denson	NO. 19 15 5 0 39 36 NO.	YDS. 323 164 31 0 518 258 YDS.	AVG. 17.0 10.9 6.2 - 13.3 7.2 AVG. 24.8	81t 32 10 - 81t 40 LG	TD 1 0 0 0 1 0 TD 0
PUNT RET. Ogden Shepherd Kelly McDuffie DOI.PHINS OPPONENTS  KICKOFF RET. Denson Marion	NO. 19 15 5 0 39 36 NO. 20 22	YDS. 323 164 31 0 518 258 YDS. 495 513	AVG. 17.0 10.9 6.2 - 13.3 7.2 AVG. 24.8 23.3	81t 32 10 - 81t 40 LG 56 47	TD  1 0 0 0 1 0 TD  TD 0
PUNT RET. Ogden Shepherd Kelly McDuffie DOLPHINS OPPONENTS  KICKOFF RET. Denson Williams	NO. 19 15 5 0 39 36 NO. 20 22 3	YDS. 323 164 31 0 518 258 YDS. 495 513 64	AVG. 17.0 10.9 6.2 - 13.3 7.2 AVG. 24.8 23.3 21.3	81t 32 10 - 81t 40 LG 56 47 24	TD  1 0 0 0 1 0 TD  0 0 0 0 0 0 0 0 0 0 0 0 0 0 0 0 0
PUNT RET. Ogden	NO. 19 15 5 0 39 36 NO. 20 22 3 2	YDS. 323 164 31 0 518 258  YDS. 495 513 64 26	AVG. 17.0 10.9 6.2 - 13.3 7.2  AVG. 24.8 23.3 21.3 13.0	81t 32 10 - 81t 40 LG 56 47 24 26	TD 1 0 0 0 TD 0 0 0 0 0 0 0 0 0 0 0 0 0 0 0
PUNT RET. Ogden Shepherd Kelly McDuffie DOLPHINS OPPONENTS KICKOFF RET. Denson Warion Williams Johnson. Goodwin	NO. 19 15 5 0 39 36 NO. 20 22 3	YDS. 323 164 31 0 518 258 YDS. 495 513 64 26 6	AVG. 17.0 10.9 6.2 - 13.3 7.2  AVG. 24.8 23.3 21.3 13.0 3.0	81t 32 10 - 81t 40 LG 56 47 24	TD  1 0 0 0 1 0 TD  0 0 0 0 0 0 0 0 0 0 0 0 0 0 0 0 0
PUNT RET. Ogden	NO. 19 15 5 0 39 36 NO. 20 22 3 2 2 1 1	YDS.  323 164 31 0 518 258  YDS.  495 513 64 266 6 15 14	AVG. 17.0 10.9 6.2 - 13.3 7.2  AVG. 24.8 23.3 21.3 13.0 3.0 15.0 14.0	81t 32 10 - 81t 40 LG 56 47 24 26 6	TD 1 0 0 0 0 0 0 0 0 0 0 0 0 0 0 0 0 0 0
PUNT RET. Ogden Shepherd Kelly McDuffie DOLPHINS OPPONENTS KICKOFF RET. Denson Marion Williams Johnson Goodwin Weaver Shepherd DOLPHINS	NO. 19 15 5 0 39 36 NO. 20 22 3 2 2 1 1 51	YDS.  323 164 31 0 518 258  YDS.  495 513 64 26 6 15 14	AVG. 17.0 10.9 6.2 - 13.3 7.2  AVG. 24.8 23.3 21.3 13.0 3.0 15.0 14.0 22.2	81t 32 10 - 81t 40 LG 56 47 24 26 6 15 14	TD 1 0 0 0 0 0 0 0 0 0 0 0 0 0 0 0 0 0 0
PUNT RET. Ogden Shepherd Kelly McDuffie DOLPHINS OPPONENTS  KICKOFF RET. Denson Marion Williams. Johnson Goodwin Weaver Shepherd DOLPHINS OPPONENTS	NO. 19 15 5 0 39 36 NO. 20 22 3 2 2 1 1 51 68	YDS. 323 164 31 0 518 258  YDS. 495 513 64 26 6 15 14 1133 1260	AVG. 17.0 10.9 6.2 - 13.3 7.2  AVG. 24.8 23.3 21.3 13.0 3.0 15.0 14.0 22.2 18.5	LG 81t 32 10 - 81t 40 LG 56 47 24 26 6 6 15 14 56 37	TD 1 0 0 0 0 0 0 0 0 0 0 0 0 0 0 0 0 0 0
PUNT RET. Ogden Shepherd Kelly McDuffie DOLPHINS OPPONENTS KICKOFF RET. Denson Warion Williams Johnson Goodwin Weaver Shepherd DOLPHINS SCORING Ru	NO. 19 15 5 0 39 36 NO. 20 22 2 1 1 51 68 Pa I	YDS.  323 164 31 0 518 258  YDS.  495 513 64 26 6 15 14 1133 1260  Rt PA	AVG. 17.0 10.9 6.2 - 13.3 7.2  AVG. 24.8 23.3 21.3 13.0 3.0 15.0 14.0 22.2 18.5	LG 81t 32 10 - 81t 40 LG 56 47 24 26 6 15 14 56 37	TD
PUNT RET. Ogden Shepherd Kelly McDuffie. DOLPHINS OPPONENTS  KICKOFF RET. Denson Warion Williams Johnson Goodwin Weaver Shepherd DOLPHINS OPPONENTS  SCORING Ru Mare	NO. 19 15 5 0 39 36 NO. 20 22 2 1 1 51 68 Pa I	YDS.  323 164 31 0 518 258  YDS.  495 513 64 26 6 15 14 1133 1260  Rt PA	AVG. 17.0 10.9 6.2 - 13.3 7.2  AVG. 24.8 23.3 21.3 13.0 15.0 14.0 22.2 18.5  I FG 4 28/31	LG 81t 32 10 - 81t 40 LG 56 47 24 26 6 6 15 14 56 37 S 2 0 0	TD 0 0 0 0 0 0 0 0 0 0 0 0 TP 117
PUNT RET. Ogden	NO. 19 15 5 0 39 36 NO. 20 22 1 1 51 68 Pa I	YDS. 323 164 31 258  YDS. 495 513 64 26 6 15 14 1133 1260  Rt. PA Rt. PA 0 0 33/30 0 0/	AVG. 17.0 10.9 6.2 - 13.3 7.2  AVG. 24.8 23.3 21.3 13.0 3.0 15.0 15.0 22.2 18.5  F G 4 28/31 0 0/0	LG 81t 32 10 - 81t 40 LG 56 47 24 26 6 15 14 56 37	TD 0 0 0 TD 0 0 0 0 0 0 TP 117 96
PUNT RET. Ogden	NO. 19 15 5 0 39 36 NO. 20 22 2 1 1 51 68 Pa I	YDS. 323 164 31 258  YDS. 495 513 64 26 6 15 14 1133 1260  RR PA 0 33/30 0 0/	AVG. 17.0 10.9 6.2 - 13.3 7.2  AVG. 24.8 23.3 21.3 3.0 15.0 14.0 22.2 18.5  F FG 0 0/0 0 0/0	LG 81t 32 10 - 81t 40 LG 56 47 24 26 6 15 14 56 37 S 2 0 0 0 0 0 0	TD 0 0 0 0 0 0 0 0 0 0 0 0 TP 117
PUNT RET. Ogden	NO. 19 15 5 0 39 36 NO. 20 2 2 1 1 5 51 68 Pa I 0 2 6 6 4 1 1	YDS. 323 3164 31 0 518 258  YDS. 495 513 64 26 6 15 14 1133 1260  Rt PA 0 33/3/3 0 0//0 0 0//0 0 0 0//0 0 0 0//0	AVG. 17.0 10.9 6.2 13.3 7.2 4VG. 24.8 23.3 13.0 15.0 15.0 14.0 22.2 18.5 F FG 4 28/31 0 0 0/0 0 0/0 0 0/0 0 0/0	LG 81t 32 10 - 81t 40 LG 56 47 24 26 6 6 15 14 56 37 5 8 2 0 0 0 0 0 0 0 0 0 0 0 0 0 0 0 0 0 0	TD 0 0 0 0 0 0 0 0 0 0 0 0 0 0 0 0 0 0 0
PUNT RET. Ogden Shepherd Kelly McDuffie DOLPHINS OPPONENTS  KICKOFF RET. Denson Williams Johnson Goodwin Weaver Shepherd DOLPHINS OPPONENTS  SCORING Ru Mare 0 L. Smith 14 Gadsden 0 Shepherd 0 Shepherd 0 L. Smith 14 Fielder 16 Gadsden 0 Shepherd 0 Fielder 17 Fielder 18 Fielder 18 Fielder 19 Fielder 19 Fielder 19 Fielder 19 Fielder 19 Fielder 10 Fielder 10 Fielder 10 Fielder 11 Fielder 11 Fielder 11 Fielder 11 Fielder 11 Fielder 11 Fielder 11 Fielder 12 Fielder 11 Fielder 11 Fielder 12 Fielder 11 Fielder 11 Fielder 12 Fielder 12 Fielder 12 Fielder 13 Fielder 14 Fielder 15 Fielder 16 Fielder 16 Fielder 17 Fielder 17 Fielder 18 Fielder 1	NO. 19 15 5 0 39 36 NO. 20 22 1 1 51 68 Pa I 0 2 6 4 1 0	YDS. 323 164 31 0 518 258  YDS. 495 513 64 26 6 15 14 1133 1260 0 0 0 0 0 0 0 0 0 0 0 0 0 0 0 0 0 0	AVG. 17.0 10.9 6.2 13.3 7.2  AVG. 24.8 23.3 21.3 13.0 15.0 14.0 22.2 18.5  T FG 0 0/0 0 0/0 0 0/0 0 0/0 0 0/0	LG 81t 32 10 - 81t 40 LG 56 47 24 26 6 15 14 55 37 56 37 50 0 0 0 0 0 0 0 0 0 0 0 0 0 0 0 0 0 0	TD 0 0 0 0 0 0 0 0 0 0 0 TP 117 96 6 6
PUNT RET. Ogden	NO. 19 15 5 0 39 36 NO. 20 22 2 1 1 51 68 Pa I 0 2 6 4 1 0 1	YDS. 323 164 31 0 0 518 258  YDS. 495 513 64 26 6 15 14 1133 1260  Rt PA 0 33/3 0 0/0 0 0/0 0 0/0 0 0 0/0 0 0 0/0	AVG. 17.0 10.9 6.2 13.3 7.2 24.8 23.3 21.3 13.0 14.0 22.2 18.5 F FG 4 28.071 0 0/0 0 0/0 0 0/0 0 0/0 0 0/0 0 0/0	LG 81t 32 10 - 81t 40 LG 56 47 24 26 6 6 15 14 56 37 S 2 0 0 0 0 0 0 0 0 0 0 0 0 0 0 0	TD 0 0 0 0 0 0 0 0 0 0 0 0 0 0 0 0 0 0 0
PUNT RET. Ogden	NO. 199 15 5 0 0 399 366 NO. 20 22 2 2 1 1 1 688 Pa I 0 2 6 6 4 1 1 0 1 0 0	YDS. 323 164 31 0518 258  YDS. 495 513 64 266 6 15 14 1133 1260  RR PART PART 0 0 33/3/3 0 0 0/0/0 0 0 0/0 0 0 0/0 0 0 0/0 0 0 0/0 0 0 0/0 0 0 0/0 0 0 0/0 0 0 0/0 0 0 0/0 0 0 0/0	AVG. 17.0 10.9 6.2 13.3 7.2 13.3 7.2 24.8 23.3 21.3 3.0 15.0 14.0 22.2 18.5 1 FG 4 28/31 0 0/0 0 0/0 0 0/0 0 0/0 0 0/0 0 0/0 0 0/0 0 0/0 0 0/0 0 0/0	LG 81t 32 10 - 81t 40 LG 56 47 24 26 6 6 15 11 14 56 37 56 0 0 0 0 0 0 0 0 0 0 0 0 0 0 0	TD  1 0 0 0 1 0 TD 0 0 0 0 0 0 0 0 TP 117 96 36 244 66 66 66
PUNT RET.  Ogden	NO. 19 15 5 0 39 36 NO. 20 22 2 1 1 1 68 Pa I 0 0 1 0 0 0	YDS. 323 164 31 0 518 258  YDS. 495 513 64 6 6 1133 1260  Rt. PA 0 33/3 0 0/0 0 0/0 0 0/0 0 0/0 0 0/0 1 0/0	AVG.  17.0 10.9 6.2 - 13.3 7.2  AVG. 24.8 23.3 13.0 15.0 15.0 0 0/	LG 81t 32 10 - 81t 40 LG 56 47 24 26 6 15 11 14 56 37 S 2 0 0 0 0 0 0 0 0 0 0 0 0 0 0 0 0 0 0	TD 1 0 0 0 0 0 0 0 0 0 0 0 0 0 0 0 0 0 0
PUNT RET. Ogden	NO. 199 15 5 0 0 399 366 NO. 20 22 2 2 1 1 1 688 Pa I 0 2 6 6 4 1 1 0 1 0 0	YDS. 323 164 31 0518 258  YDS. 495 513 64 266 6 15 14 1133 1260  RR PART PART 0 0 33/3/3 0 0 0/0/0 0 0 0/0 0 0 0/0 0 0 0/0 0 0 0/0 0 0 0/0 0 0 0/0 0 0 0/0 0 0 0/0 0 0 0/0 0 0 0/0	AVG.  24.8 23.3 21.3 3.0 15.0 0 0/0 0 0/0 0 0/0 0 0/0 0 0/0 0 0/0 0 0/0 0 0/0 0 0/0 0 0/0	LG 81t 32 10 - 81t 40 LG 56 47 24 26 6 6 15 11 14 56 37 56 0 0 0 0 0 0 0 0 0 0 0 0 0 0 0	TD  1 0 0 0 1 0 TD 0 0 0 0 0 0 0 0 TP 117 96 36 244 66 66 66
PUNT RET. Ogden	NO. 19 15 5 0 39 36 NO. 20 22 2 1 1 51 68 Pa I 0 1 0 0 0	YDS. 323 164 31 0 518 258  YDS. 495 513 64 26 6 15 1133 1260 0 0 0 0 0 0 0 0 0 0 0 0 0 0 0 0 0 0	AVG. 17.0 10.9 6.2 13.3 7.2 13.3 7.2 24.8 23.3 13.0 14.0 22.2 18.5 FG 0 0/0	LG 81t 40   81t 40   56   47   24   26   6   15   14   56   37   \$ 2   0    0    0    0    0    0    0	TD 1 0 0 0 0 0 0 0 0 0 0 0 0 0 0 0 0 0 0

	<u> </u>
	Haley 0 0 0 0/0 0/0 1 0 2 DOLPHINS 16 15 3 33/34 28/31 1 0 323
	OPPONENTS9 13 1 20/20 22/300 1 226
Ē	FIELD GOALS 1-19 20-29 30-3940-4950+
M	are 0/0 7/8 9/10 12/13 0/0
	DOLPHINS 0/0 7/8 9/10 12/13 0/0
(	OPPONENTS 0/0 4/410/12 7/9 1/5
	TWO-POINT CONVERSIONS
ı	DOLPHINS 0-0, OPPONENTS 1-3
	SACKS
	Armstrong 16.5, Taylor 14.5, Bowens 2.5,
	Gardener 2.5, Mixon 2.5, Bromell 2.0, Walker 2.0, Haley 1.5, Z. Thomas 1.5, Surtain 1.0,
	Owens 0.5, Rodgers 0.5, Wilson 0.5.
	DOLPHINS 48.0, OPPONENTS 28.0
	STARTERS
	OFFENSE
١	NR – Oronde Gadsden (16) _T – Richmond Webb (14), Brent Smith (2)
	G – Mark Dixon (15), John Bock (1)
C	C – Tim Ruddy (16)
R	G – Kevin Donnalley (16)
	RT – *Todd Wade (16) 'E – Hunter Goodwin (16)
W	R - Leslie Shepherd (11), Tony Martin (5)
Q	B – Jay Fiedler (15), Damon Huard (1)
1	RB – Lamar Smith (15), J.J. Johnson (1) FB – Rob Konrad (14), Deon Dyer (1)
	Brd WR – O.J. McDuffie (1)
	DEFENSE
L	DE – Kenny Mixon (13), Rich Owens (3)
L	DT – Tim Bowens (15), Jermaine Haley (1) DT – Daryl Gardener (10), Jermaine Haley
r	(3), Kenny Mixon (3)
	RDE – Jason Taylor (16)
	LLB – Derrick Rodgers (14) MLB – Zach Thomas (11), Robert Jones (2),
	Scott Galyon (1)
	RLB – Robert Jones (14), Twan Russell (2)
	LCB – Patrick Surtain (16)
1	RCB – Sam Madison (16) SS – Brian Walker (16)
	FS – Brock Marion (16)
	5th DB – Terrance Shaw (3), Jerry Wilson (1)
	* Indicates Rookie
	maidated noone

PASSING	ATT.	COMP.	YDS.	PCT.	TD	INT.	LG	SCK/LST	RATING
Fiedler	357	204	2402	57.1	14	14	61	23/129	74.5
Huard	63	39	318	61.9	1	3	29	4/22	60.2
L. Smith	1	0	0	0.00	0	0	0	0/0	39.6
T. Thomas	0	0	0	0.00	0	0	0	1/2	
DOLPHINS	421	243	2720	57.7	15	17	61	28/153	72.2
OPPONENTS	530	282	3170	53.2	13	28	59	48/270	57.5

### 2001 FINAL STATISTICS (11-5)

DATE OPPON	IENT 9	SCORE	W/L	. A	IT.	Chambers	48	883	18.4	74t	7
9/9 at Tenne		31-23		68,7	_	L. Smith	30		7.8	65t	2
9/23 OAKLAN		18-15		73,4		Minor		263	9.1	29	1
9/30 at St. Lo		10-42		66,0		Ward		209	10.0	20	0
10/7 NEW EN				73,0		Weaver		215	11.9	27	2
10/14 at N.Y.		17-21		78,8		Ogden			12.2	18	1
10/28 at Seattl		24-20		59,1		Konrad		52	10.4	17 9	1
11/4 CAROLI	NA	23-6	W	72,5	97	Goodwin		27	6.8	7	0
11/11 at Indian	napolis	27-24	W	57,1		J. Johnson		21	5.3		0
11/18 N.Y. JET		0-24	L	74,2		DOLPHINS		3335	12.1	74t	
11/25 at Buffal		34-27		73,0		OPPONENTS	262	3059	11.7	80t	22
12/2 DENVER	7	21-10	W	73,9							
12/10 INDIAN	APOLIS	41-6	W			INTERCEPTION	NS NO.	YDS.	AVG.	LG	TD
12/16 at San F	rancisco		L	68,2		Marion	5	227	45.4	100t	2
12/22 at New	England	13-20	L	60,2	292	Surtain	3	74	24.7	41	1
12/30 ATLANT	ΤΑ	21-14	W	73,6	19	Thomas		51	25.5	34t	1
1/6 BUFFAL	.0	34-7	W	73,4	128	Madison	2		0.0	0	0
						Mixon		56	56.0	56t	1
TEAM STATIST	ICS		MIA.	0	PP.	J. Taylor	1	4	4.0	4	0
TOTAL FIRST D	OWNIS		263	2	283	Freeman		0	0.0	0	0
By Rushing			95		97	Galyon	1	0	0.0	0	0
By Passing			154		48	Walker	1	0	0.0	0	0
By Penalty			14		38	DOLPHINS		412	24.2	100t	5
Third Down:	Made//	۸++ ۵۱		70/2		OPPONENTS			13.4	63t	
Third Down	Efficiend	τι υ Σγ	41.4		4.8						
Fourth Dowr	n: Made	Ætt	9/14		/15	PUNTING	NO.	YDS.	AVG	. LG	BK
TOTAL NET YA			4821		808	Turk	81	3321	41.0	77	0
Average Per			301.3	288		DOLPHINS		3321	41.0	77	0
Total Plays			953		57	OPPONENTS			44.1	73	ō
NET YARDS RU			1664		79						
Average Per			104.0	11		PUNT RET.	NO.	YDS.	AVG	. LG	TD
Total Rushes			473		153	Ogden	32	377	11.8	48	0
NET YARDS PA			3157		329	Ward		88	9.8	18	0
Average Per				176		Madison		6	6.0	6	0
Tackled/Yard				37/2		Cousin		0	0.0	0	0
Gross Yards			3335		)59	Chambers		0	-	_	0
Attempts/Co	mpietic	ons43	60.7		6.1	DOLPHINS		471	11.0	48	0
Completion	rercent	age	19	30	17	OPPONENTS			4.5	23	
				0//4		OLIGINE	, 50	130	7.5		
Had Intercep	otea GE	81	1//11 0		T. 1						0
PUNTS/AVERA	GE	81	1/41.0	86/44	23	KICKOFF RE	T NO	YDS	ΔVG		
PUNTS/AVERA PENALTIES/YA	GE RDS	81 10	07/914	82/6		KICKOFF RE			AVG.	LG	TD
PUNTS/AVERÁ PENALTIES/YA FUMBLES/BALI	GE RDS L LOST .	10	07/914 26/19	82/6 27/	/11	Chambers	36	811	22.5	<b>LG</b>	TD 0
PUNTS/AVERÁ PENALTIES/YA FUMBLES/BALI TOUCHDOWN	GE RDS L LOST . IS	10	07/914 26/19 41	82/6 27/	/11 35	Chambers Marion	36	811 371	22.5 1.8	<b>LG</b> 47 55	<b>TD</b> 0 0
PUNTS/AVERÁ PENALTIES/YA FUMBLES/BALI TOUCHDOWN By Rushing	GE RDS L LOST . IS	10	07/914 26/19 41 14	82/6 27/	/11 35 9	Chambers Marion Dyer	36 17	811 371 24	22.5 1.8 12.0	47 55 14	TD 0 0 0
PUNTS/AVERÁ PENALTIES/YA FUMBLES/BALI TOUCHDOWN By Rushing By Passing	GE RDS L LOST . IS	10	07/914 26/19 41 14 20	82/6 27/	/11 35 9 22	Chambers Marion Dyer J. Johnson	36 17 2	811 371 24 16	22.5 1.8 12.0 16.0	47 55 14 16	TD 0 0 0 0 0
PUNTS/AVERÁ PENALTIES/YA FUMBLES/BALI TOUCHDOWN By Rushing	GE RDS L LOST . IS	10	07/914 26/19 41 14	82/6 27/	/11 35 9	Chambers Marion Dyer J. Johnson E. Perry	36 17 2 1	811 371 24 16 0	22.5 1.8 12.0 16.0 0.0	47 55 14 16 0	TD 0 0 0 0 0 0
PUNTS/AVERA PENALTIES/YA FUMBLES/BALI TOUCHDOWN By Rushing By Passing By Returns	GE RDS L LOST . IS	81	07/914 26/19 41 14 20 7	82/6 27/	/11 35 9 22 4	Chambers Marion Dyer J. Johnson E. Perry DOLPHINS	36 17 2 1 1	811 371 24 16 0	22.5 1.8 12.0 16.0 0.0 <b>22.2</b>	LG 47 55 14 16 0	TD 0 0 0 0
PUNTS/AVERA PENALTIES/YA FUMBLES/BALI TOUCHDOWN By Rushing By Passing By Returns	GE RDS L LOST . S	81	07/914 26/19 41 14 20 7	82/6 27/	/11 35 9 22 4	Chambers Marion Dyer J. Johnson E. Perry DOLPHINS OPPONENTS	36 17 2 1 51	811 371 24 16 0 1133 1260	22.5 1.8 12.0 16.0 0.0 22.2 18.5	47 55 14 16 0 <b>56</b> 37	TD 0 0 0 0 0
PUNTS/AVERA PENALTIES/YA FUMBLES/BALI TOUCHDOWN By Rushing By Passing By Returns	GE RDS L LOST . IS ters 1 65	81 10 2	07/914 26/19 41 14 20 7	82/6 27/	711 35 9 22 4 <b>Ital</b>	Chambers Marion Dyer J. Johnson E. Perry DOLPHINS OPPONENTS	36 17 2 1 1 51 68	811 371 24 16 0 1133 1260	22.5 1.8 12.0 16.0 0.0 22.2 18.5	LG 47 55 14 16 0 56 37	TD 0 0 0 0 0 0
PUNTS/AVERA PENALTIES/YAL FUMBLES/BALI TOUCHDOWN By Rushing By Passing By Returns Score By Quar DOLPHINS	GE RDS L LOST . IS ters 1 65	81 10 2	07/914 26/19 41 14 20 7 3 40	82/6 27/ OTTo 0 3	711 35 9 22 4 <b>Ital</b>	Chambers	36 17 2 1 1 51 68 Ru Pa 0 0	811 371 24 16 0 <b>1133</b> <b>1260</b> <b>Rt PA</b> 0 39/4	22.5 1.8 12.0 16.0 0.0 22.2 18.5 I FG	LG 47 55 14 16 0 <b>56</b> 37 <b>S 2</b> 0 0	TD 0 0 0 0 0 0 TP 96
PUNTS/AVERA PENALTIES/YAL FUMBLES/BALI TOUCHDOWN By Rushing By Passing By Returns Score By Quar DOLPHINS	GE RDS L LOST . IS ters 1 65	81 10 2	07/914 26/19 41 14 20 7 3 40	82/6 27/ OTTo 0 3	711 35 9 22 4 <b>tal</b> 844	Chambers Marion Dyer J. Johnson E. Perry DOLPHINS OPPONENTS SCORING F Mare L. Smith	36 17 2 1 1 51 6 68 Ru Pa 0 0 6 2	811 371 24 16 0 1133 1260 Rt PA 0 39/4 0 0/	22.5 1.8 12.0 16.0 0.0 22.2 18.5 T FG 0 19/21 0 0/0	LG 47 55 14 16 0 <b>56</b> 37 <b>S 2</b> 0 0 0 0	TD 0 0 0 0 0 0 0 TP 96 48
PUNTS/AVERA PENALTIES/YA FUMBLES/BALI TOUCHDOWN By Rushing By Passing By Returns  Score By Quar DOLPHINS OPPONENTS.	GE RDS L LOST. S ters 1 65 58 NO.	2 110 2 91 8	07/914 26/19 41 14 20 7 3 40 7 142 6 55 AVG.	82/6 27/ OTTo 0 3 0 2	711 35 9 22 4 <b>tal</b> 844 290	Chambers	36 17 2 1 1 51 68 Ru Pa 0 0 6 2 0 7	811 371 24 16 0 1133 1260 Rt PA 0 39/4 0 0/ 0 0/	22.5 1.8 12.0 16.0 0.0 <b>22.2</b> 18.5 T FG 0 19/21 0 0/0 0 0/0	LG 47 55 14 16 0 <b>56</b> 37 <b>S 2</b> 0 0 0 0 0 0	TD 0 0 0 0 0 0 0 0 TP 96 48 42
PUNTS/AVERA PENALTIES/YA PENALTIES/YA FUMBLES/BALI TOUCHDOWN By Rushing By Passing By Returns Score By Quar DOLPHINS OPPONENTS RUSHING L. Smith	GE	2 110 2 91 8 YDS.	07/914 26/19 41 14 20 7 3 40 17 142 16 55 AVG.	82/6 27/ OTTo 0 3 0 2 LG 1 25	711 35 9 22 4 <b>tal</b> 844 290 <b>TD</b>	Chambers Marion Dyer J Johnson E Perry DOLPHINS OPPONENTS  SCORING F Mare L Smith Chambers Fiedler	36 17 2 1 1 51 68 Ru Pa 0 0 6 2 0 7 4 0	811 371 24 16 0 1133 1260 Rt PA 0 39/4 0 0/ 0 0/ 0 0/	22.5 1.8 12.0 16.0 0.0 22.2 18.5 T FG 0 19/21 0 0/0 0 0/0 0 0/0	LG 47 55 14 16 0 56 37 S 2 0 0 0 0 0 0 0 0 0 0	TD 0 0 0 0 0 0 0 TP 96 48 42 24
PUNTS/AVERA PENALTIES/YA FUMBLES/BALI TOUCHDOWN By Rushing By Passing By Returns Score By Quar DOLPHINS OPPONENTS RUSHING L. Smith Fiedler	GE	2 110 2 91 8 YDS. 968 321	07/914 26/19 41 14 20 7 3 47 142 16 55 AVG. 3.1 4.4	82/6 27/ OTTo 0 3 0 2 LG 1 25 26	711 35 9 22 4 344 290 TD 6 4	Chambers Marion Dyer Johnson E. Perry DOLPHINS OPPONENTS  SCORING F Mare L. Smith Chambers Fiedler Minor	36 17 2 1 1 51 6 68 Ru Pa 0 0 6 2 0 7 4 0 2 1	811 371 24 16 0 1133 1260 Rt PA 0 39/4 0 0/ 0 0/ 0 0/ 1 0/	22.5 1.8 12.0 16.0 0.0 <b>22.2</b> 18.5 T FG 0 19/21 0 0/0 0 0/0 0 0/0 0 0/0	LG 47 55 14 16 0 56 37 S 2 0 0 0 0 0 0 0 0 0 0 0 0 0 0	TD 0 0 0 0 0 0 TP 96 48 42 24 24
PUNTS/AVERA PENALTIES/YA FUMBLES/BALI TOUCHDOWN By Rushing By Passing By Returns  Score By Quar DOLPHINS OPPONENTS  RUSHING L. Smith Fiedler Minor	GE RDS L LOST S	2 110 2 91 8 YDS. 968 321 281	07/914 26/19 41 14 20 7 3 40 17 142 16 55 AVG. 3.1 4.4 4.8	82/6 27/ 0 3 0 2 LG 1 25 26 56t	711 35 9 22 4 344 290 TD 6 4 2	Chambers Marion Dyer Johnson E. Perry DOLPHINS OPPONENTS SCORING F Mare L. Smith Chambers Fiedler Minor McKnight	36 17 2 1 1 51 6 68  Ru Pa 0 0 6 2 0 7 4 0 2 1 0 3	811 371 24 16 0 1133 1260 Rt PA 0 39/4 0 0/0 0 0/0 1 0/0 0 0/0	22.5 1.8 12.0 16.0 0.0 22.2 18.5 T FG 0 19/21 0 0/0 0 0/0 0 0/0 0 0/0 0 0/0	LG 47 55 14 16 0 56 37 S 2 0 0 0 0 0 0 0 0 0 0 0 0 0 0 0	TD 0 0 0 0 0 0 0 TP 96 48 42 24 22 24 20
PUNTS/AVERA PENALTIES/YA FUMBLES/BALI TOUCHDOWN By Rushing By Passing By Returns  Score By Quar DOLPHINS OPPONENTS  RUSHING L. Smith Fiedler Minor McKnight	GE RDS L LOST. IS ters 1 65 58 NO. 313 73 59 6	2 110 2 91 8 YDS. 968 321 281 39	07/914 26/19 41 14 20 7 3 40 27 142 66 55 AVG. 3.1 4.4 4.8 6.5	82/6 27/ OTTo 0 3 0 2 LG 1 25 26	711 35 9 22 4 24 344 290 TD 6 4 2	Chambers Marion Dyer Johnson E. Perry DOLPHINS OPPONENTS SCORING F. Mare L. Smith Chambers Fiedler Minor McKnight Gadsden Gadsden Gadsden Cadsden	36 17 2 1 51 51 68 8u Pa 0 0 6 2 0 7 4 0 2 1 0 3 0 3	811 371 24 16 0 1133 1260 Rt PA 0 39/4 0 0/ 0 0/ 0 0/ 0 0/ 0 0/ 0 0/ 0 0/ 0	22.5 1.8 12.0 16.0 0.0 22.2 18.5 T FG 0 19/21 0 0/0 0 0/0 0 0/0 0 0/0 0 0/0 0 0/0	LG 47 55 14 16 0 0 0 0 0 0 0 0 0 0 0 0 0 0 0 0 0 0	TD 0 0 0 0 0 0 0 TP 96 48 42 24 20 18
PUNTS/AVERA FUMBLES/BALI TOUCHDOWN By Rushing By Passing By Returns  Score By Quar DOLPHINS OPPONENTS.  RUSHING L. Smith Fiedler Minor McKnight J. Johnson	GERDSL LOSTS	2 110 2 91 8 YDS. 968 321 281 39 22	07/914 26/19 41 14 20 7 3 40 47 142 66 55 AVG. 3.1 4.4 4.8 6.5 4.4	82/6 27/ 0 3 0 2 LG 1 25 26 56t 18 9	711 35 9 22 4 24 290 TD 6 4 2 0 0	Chambers Marion	36 17 2 1 51 51 68 0 0 0 6 2 0 7 4 0 2 1 0 3 0 3 1 1	811 371 24 16 0 1133 1260 Rt PA 0 39/4 0 0/ 0 0/ 0 0/ 0 0/ 0 0/ 0 0/ 0 0/ 0	22.5 1.8 12.0 16.0 0.0 22.2 18.5 T FG 0 19/21 0 0/0 0 0/0 0 0/0 0 0/0 0 0/0 0 0/0 0 0/0	LG 47 55 14 16 0 56 37 S 2 0 0 0 0 0 0 0 0 0 0 0 0 0 0 0	TD 0 0 0 0 0 0 0 0 0 0 0 0 0 0 0 0 0 0 0
PUNTS/AVERA PENALTIES/YA FUMBLES/BALI TOUCHDOWN By Rushing By Passing By Returns  Score By Quar DOLPHINS OPPONENTS  RUSHING L. Smith Fiedler Minor McKnight J. Johnson Konrad	GE RDS L LOST S S	2 110 2 91 8 YDS. 968 321 281 39 22 22	07/914 26/19 41 14 20 7 3 41 47 142 66 55 AVG. 3.1 4.4 4.8 6.5 4.4 4.4	82/6 27/ 0 3 0 2 LG 1 25 26 56t 18 9 18t	711 35 9 22 4 4 4 4 290 TD 6 4 2 0 0 1	Chambers Marion Perry Johnson E. Perry OPPONENTS SCORING F. Mare L. Smith Chambers Fiedler Miknor McKnight Gadsden Konrad Marion Marion	36 17 2 1 51 51 6 68  Ru Pa 0 0 0 6 2 0 7 4 0 0 2 1 0 3 0 3 1 1 0 0	811 371 24 16 0 1133 1260 Rt PA 0 39/4 0 0/ 0 0 0 0/ 0 0 0/ 0 0 0 0 0/ 0 0 0 0 0/ 0 0 0 0 0/ 0 0 0 0 0 0 0 0 0 0 0 0 0 0 0 0 0 0 0	22.5 1.8 12.0 16.0 0.0 22.2 18.5 T FG 0 19/21 0 0/0 0 0	LG 47 55 14 16 0 56 37 S 2 0 0 0 0 0 0 0 0 0 0 0 0 0 0 0	TD 0 0 0 0 0 0 0 0 0 0 0 0 0 0 0 0 0 0 0
PUNTS/AVERA PENALTIES/YA FUMBLES/BALI TOUCHDOWN By Rushing By Passing By Returns  Score By Quar DOLPHINS OPPONENTS  RUSHING L. Smith Fiedler Minor McKnight J. Johnson Konrad Ward	GE	2 110 2 91 8 YDS. 968 321 281 39 22 22 21	07/914 26/19 41 14 20 7 3 40 67 142 66 55 AVG. 3.1 4.4 4.8 6.5 4.4 4.4 10.5	0TTo 0 3 0 2 LG 1 25 26 56t 18 9 18t 16	711 35 9 22 4 344 290 TD 6 4 2 0 0 1 0	Chambers Marion Dyer Johnson E. Perry DOLPHINS OPPONENTS SCORING F. Mare L. Smith Chambers Fiedler Minor McKnight Gadsden Konrad Konrad Marion Weaver Weaver	36 17 2 1 51 51 68 Ru Pa 0 0 0 6 2 0 7 4 0 0 2 1 1 0 3 3 1 1 0 0 0 2	811 371 24 16 0 1133 1260 Rt PA 0 39/4 0 0/ 0 0 0/ 0 0 0/ 0	22.5 1.8 12.0 16.0 0.0  22.2 18.5  T FG 0 19/21 0 0/0 0 0/0 0 0/0 0 0/0 0 0/0 0 0/0 0 0/0 0 0/0 0 0/0 0 0/0 0 0/0 0 0/0 0 0/0 0 0/0 0 0/0 0 0/0 0 0/0	LG 47 55 14 16 0 56 37 S 2 0	TD 0 0 0 0 0 0 0 0 0 0 0 0 0 0 0 0 0 0 0
PUNTS/AVERA FUNBLES/PA	GE	2 110 2 91 8 YDS. 968 321 281 39 22 22 21 6	07/914 26/19 41 14 20 7 3 4/7 14/2 66 55 AVG. 3.1 4.4 4.8 6.5 4.4 4.4 10.5 0.8	0TTo 0 3 0 2 LG 1 25 26 56t 18 9 18t 16 3	711 35 9 22 4 4 444 990 TD 6 4 2 0 0 0 1	Chambers	36 17 2 1 1 51 6 68  Ru Pa 0 0 0 6 2 0 7 4 0 2 1 0 3 0 3 1 1 0 0 0 2 1 0	811 371 24 16 0 1133 1260 Rt PA 0 39/4 0 0/ 0 0	22.5 1.8 12.0 16.0 0.0  22.2 18.5  T FG 0 19/21 0 0/0 0 0/0 0 0/0 0 0/0 0 0/0 0 0/0 0 0/0 0 0/0 0 0/0 0 0/0 0 0/0 0 0/0 0 0/0 0 0/0 0 0/0 0 0/0 0 0/0 0 0/0	LG 47 55 14 16 0 56 37 S 2 0 0 0 0 0 0 0 0 0 0 0 0 0 0 0 0 0 0	TD 0 0 0 0 0 0 0 0 0 0 0 0 0 0 0 0 0 0 0
PUNTS/AVERA PENALTIES/YA FUMBLES/BALI TOUCHDOWN By Rushing By Passing By Returns  Score By Quar DOLPHINS OPPONENTS  RUSHING L. Smith Fiedler Minor McKnight J. Johnson Konrad Ward ULCas Ware Ware	GERDSL LOSTS	2 110 2 91 8 YDS. 968 321 281 39 22 22 21 6 -5	07/914 26/19 41 14 20 7 3 4.7 142 16 55 AVG. 3.1 4.4 4.8 6.5 4.4 4.8 6.5 4.4 4.8 6.5 4.4 4.8 6.5 4.4 4.8 6.5 4.4 4.8 6.5 4.6 6.5 6.5 6.5 6.5 6.5 6.5 6.5 6.5 6.5 6	82/6 27// 0 3 0 2 LG 1 25 26 56t 18 9 18t 16 3 -5	/11 35 9 22 4 4 444 490 <b>TD</b> 6 4 2 0 0 1 0 1	Chambers Marion Johnson E. Perry Johnson E. Perry OPPONENTS SCORING F. Mare L. Smith Chambers Fiedler Miknor McKnight Gadsden Konrad Weaver Lucas Mixon Wiscon Wiscon Wiscon Wiscon Mixon	36 17 2 1 1 51 6 68 Ru Pa 0 0 0 6 2 0 7 4 0 2 1 0 3 0 3 1 1 0 0 0 2 1 0 0 0 0 0	811 371 24 16 0 1133 1260 Rt PA 0 39/4 0 0 0/ 0 0/ 0 0 0/ 1 0 0/ 0 0 0/ 1 0 0/ 0 0 0/ 1 0 0/ 0 0 0/ 1 0 0/ 0 0 0/ 1 0 0/ 0 0 0/ 1 0 0/ 0 0 0/ 1 0 0/ 0 0 0/ 1 0 0/ 0 0 0/ 1 0 0/ 0 0 0/ 1 0 0/ 0 0 0/ 1 0 0/ 0 0 0/ 1 0 0/ 0 0 0/ 1 0 0/ 0 0 0/ 0 0 0/ 0 0 0/ 1 0 0/ 0 0 0/ 0 0 0/ 0 0 0/ 1 0 0 0/ 0	22.5 1.8 12.0 16.0 0.0 22.2 18.5  T FG 0 19/21 0 0/0	LG 47 55 14 16 0 56 37 S 2 0 0 0 0 0 0 0 0 0 0 0 0 0 0 0 0 0 0	TD 0 0 0 0 0 0 0 TP 96 48 42 24 22 12 12 6 6 6
PUNTS/AVERA PENALTIES/YA FUMBLES/BALI TOUCHDOWN By Rushing By Passing By Returns  Score By Quar DOLPHINS OPPONENTS  RUSHING L. Smith Fiedler Minor McKnight J. Johnson Konrad Ward Ward Uucas Mare Chambers	GE	2 1110 2 91 8 YDS. 968 321 281 39 22 22 21 6 6 -5 -11	77/914 26/19 41 14 20 7 3 44 6.55 AVG. 3.1 4.4 4.8 6.5 4.4 4.4 10.5 0.8 -5.0 -11.0	82/6 27// 0 3 0 2 LG 1 25 26 56t 18 9 18t 16 3 -5 -11	/11 35 9 222 4 <b>ttal</b> 844 890 <b>TD</b> 6 4 2 0 0 1 1 0 0	Chambers Marion Dyer Johnson E. Perry DOLPHINS OPPONENTS SCORING F. Mare L. Smith Chambers Fiedler Minor McKnight Gadsden Konrad Konrad Warion Weaver Lucas Mixon Ogden Ogden	368 Pa Pa Pa Pa Pa Pa Pa Pa Pa Pa Pa Pa Pa	811 371 24 16 0 1133 1260 Rt PA 0 39/4 0 0 0/ 0 0	22.5 1.8 12.0 0.0 16.0 0.0 17.0 18.5 17 FG 17.0 19.0 19.0 19.0 19.0 19.0 19.0 19.0 19	LG 47 55 14 16 0 0 0 0 0 0 0 0 0 0 0 0 0 0 0 0 0 0	TD 0 0 0 0 0 0 0 TP 96 48 42 24 22 12 12 6 6 6 6
PUNTS/AVERA FUMBLES/PA FUMBLES/BALI TOUCHDOWN By Rushing By Passing By Returns  Score By Quar DOLPHINS OPPONENTS  RUSHING L Smith Fiedler Minor McKnight J Johnson Konrad Ward Lucas Mare DOLPHINS DOLPHINS DOLPHINS DOLPHINS	GE	2 110 2 91 8 YDS. YDS. 22 22 21 6 5-5 -11	77/914 26/19 41 14 20 7 3 4 17/7 1422 6 55 AVG. 3.1 4.4 4.8 10.5 4.4 4.4 10.5 0.5 0.5 0.5 0.5 0.5 0.5 0.5	82/6 27// 0 3 0 2 25 26 56t 16 3 -5 -11	/11 35 9 22 4 <b>tal</b> 444 490 <b>TD</b> 6 4 2 0 0 0 1 0 0 0 1	Chambers Marion	36% Pa Pa Pa Pa Pa Pa Pa Pa Pa Pa Pa Pa Pa	811 371 24 16 0 1133 1260 Rt PA 0 39/4 0 0/ 0 0	22.5 1.8 12.0 0.0 0.0 0.0 22.2 18.5  T FG 0/0 0/0 0/0 0/0 0/0 0/0 0/0 0/0 0/0 0/	LG 47 555 144 166 0 0 0 0 0 0 0 0 0 0 0 0 0 0 0 0 0 0	TD 0 0 0 0 0 0 0 0 0 0 0 0 0 0 0 0 0 0 0
PUNTS/AVERA PENALTIES/YA FUMBLES/BALI TOUCHDOWN By Rushing By Passing By Returns  Score By Quar DOLPHINS OPPONENTS  RUSHING L. Smith Fiedler Minor McKnight J. Johnson Konrad Ward Ward Uucas Mare Chambers	GE	2 1110 2 91 8 YDS. 968 321 281 39 22 22 21 6 6 -5 -11	77/914 26/19 41 14 20 7 3 44 6.55 AVG. 3.1 4.4 4.8 6.5 4.4 4.4 10.5 0.8 -5.0 -11.0	82/6 27// 0 3 0 2 LG 1 25 26 56t 18 9 18t 16 3 -5 -11	/11 35 9 222 4 <b>ttal</b> 844 890 <b>TD</b> 6 4 2 0 0 1 1 0 0	Chambers Marion Dyer Johnson E. Perry DOLPHINS OPPONENTS SCORING Mare L. Smith Chambers Fiedler Minor McKnight Gadsden Konrad Weaver Lucas Wixon Ogden Surtain J. Taylor Taylor Taylor	364 177 22 1 1 51 51 688 0 0 0 0 0 0 0 0 0 0 0 0 0 0 0 0 0 0 0	811 371 24 16 0 1133 1260 Rt PA 0 39/4 0 0/ 0 0 0/ 0 0 0/ 0 0 0/ 0 0 0/ 0 0 0/ 0 0 0/ 1 0 0/ 0 0 0/ 1 0 0/ 0 0 0/ 1 0 0/ 0 0 0/ 1 0 0/ 0 0 0/ 1 0 0/ 1 0 0/ 0 0 0/ 1 0 0/ 1 0 0/ 1 0 0/ 0 0 0/ 1 0 0/ 0 0 0/ 1 0 0/ 1 0 0/ 1 0 0/ 0 0 0/ 1 0 0/	22.5 1.8 12.0 16.0 0.0 22.2 18.5  FG 0/00 0/00 0/00 0/00 0/00 0/00 0/00	56 37 55 0 0 0 0 0 0	TD 0 0 0 0 0 0 0 0 0 0 0 0 0 0 0 0 0 0 0
PUNTS/AVERA FUMBLES/PA FUMBLES/BALI TOUCHDOWN By Rushing By Passing By Returns  Score By Quar DOLPHINS OPPONENTS  RUSHING L Smith Fiedler Minor McKnight J Johnson Konrad Ward Lucas Mare DOLPHINS DOLPHINS DOLPHINS DOLPHINS	GE	2 110 2 91 8 YDS. YDS. 22 22 21 6 5-5 -11	77/914 26/19 41 14 20 7 3 4 17/7 1422 6 55 AVG. 3.1 4.4 4.8 10.5 4.4 4.4 10.5 0.5 0.5 0.5 0.5 0.5 0.5 0.5	82/6 27/ 0 3 0 2 LG 1 25 26 56t 18 9 18t 16 3 -5 -11 56t 44	/11 35 9 22 4 <b>tal</b> 444 490 <b>TD</b> 6 4 2 0 0 0 1 0 0 0 1	Chambers Marion	36% Pa Pa Pa Pa Pa Pa Pa Pa Pa Pa Pa Pa Pa	811 371 244 16 0 0 1133 1260    Rt PA PA PA PA PA PA PA PA PA PA PA PA PA	22.5 1.8 12.0 16.0 0.0 22.2 18.5  FG 0/00 0/00 0/00 0/00 0/00 0/00 0/00	56 37 56 37 56 0 0 0 0 0 0 0 0 0 0 0 0 0 0 0 0 0 0	TD 0 0 0 0 0 0 0 0 0 0 0 0 0 0 0 0 0 0 0
PUNTS/AVERA FUMBLES/BALI TOUCHDOWN By Rushing By Passing. By Returns  Score By Quar DOLPHINS OPPONENTS.  RUSHING L. Smith Fiedler Minor McKnight J. Johnson Konrad Ward Lucas Mare Chambers DOLPHINS	GE	2 110 2 91 8 YDS. 968 321 281 6 6 -5 -11 1664 1779	77/914 26/19 41 14 20 7 3 4/7 142 6 55 AVG. 3.1 4.4 4.8 6.5 4.4 4.4 4.4 9.5 0.8 -5.0 -11.0 3.5 3.5	82/6 27/ 0 3 0 2 LG 1 25 26 56t 18 9 18t 16 3 -5 -11 56t 44	/11 /35 /9 /22 /4 /4 /4 /9 /9 /10 /10 /10 /10 /10 /10 /10 /10 /10 /10	Chambers Marion	366 177 22 11 511 516 688u Pa 0 0 0 0 6 2 2 1 0 3 3 0 3 3 1 1 0 0 0 0 2 2 1 0 0 0 0 0 0 1 0 0 0 0 0 0 0 0 0 0 0 0	811 371 1 244 166 0 0 1133 1260	22.5 1.8 12.0 0.0 0.0 22.2 18.5  T FG 0.00 0.0 0.0 0.0 0.0 0.0 0.0 0.0 0.0 0	LG 47 555 14 16 0 0 0 0 0 0 0 0 0 0 0 0 0 0 0 0 0 0	TD 0 0 0 0 0 0 0 0 0 0 0 0 0 0 0 0 0 0 0
PUNTS/AVERA FUMBLES/BALI TOUCHDOWN By Rushing By Passing By Returns  Score By Quar DOLPHINS OPPONENTS  RUSHING L Smith Minor McKnight J Johnson Konrad Ward Lucas Mare DOLPHINS DOLPHINS DOLPHINS  DOLPHINS  RESHING  L Smith  Minor  McKnight  J Johnson  Konrad  Mare  DOLPHINS  DOLPHINS  RESHING  RESHING  DOLPHINS  RESHING  RESHING  RESHING  RESHING	GERDSLOSTS	2 110 2 190 8 968 YDS. 968 321 222 221 6 6 -5 -11 - 1664 17779 YDS.	7/914 26/19 41 14 20 7 3 41 7 14/7 14/2 6 55 44/4 4.8 10.5 4.4 4.4 10.5 3.1 3.1 4.4 4.3 10.3 3.9 4.7 4.7 4.7 4.7 4.7 4.7 4.7 4.7 4.7 4.7	82/6 27/ 0 3 0 2 LG 1 25 26 56t 18 9 18t 16 3 -5 -11 56t 44 LG 1	/11 /35 /9 /22 /4 /*******************************	Chambers Marion	366 177 22 11 511 516 688u Pa 0 0 0 0 6 2 2 1 0 3 3 0 3 3 1 1 0 0 0 0 2 2 1 0 0 0 0 0 0 1 0 0 0 0 0 0 0 0 0 0 0 0	811 371 1 244 166 0 0 1133 1260	22.5 1.8 12.0 0.0 16.0 0.0 16.0 17.0 17.0 17.0 17.0 17.0 17.0 17.0 17	LG 47 555 14 16 0 0 0 0 0 0 0 0 0 0 0 0 0 0 0 0 0 0	TD 0 0 0 0 0 0 0 0 0 0 0 0 0 0 0 0 0 0 0
PUNTS/AVERA PENALTIES/YA FUMBLES/BALI TOUCHDOWN By Rushing By Passing By Returns  Score By Quar DOLPHINS OPPONENTS.  RUSHING L. Smith. Fiedler. Minor McKnight J. Johnson Konrad Ward Lucas Mare Chambers DOLPHINS OPPONENTS  RECEIVING McKnight	GERDSLOSTS6558655865586558655884	2 110 2 91 8 22 281 39 222 281 39 222 21 6 -5 -11 -1664 1779 2705.	77/914 26/19 41 14 20/19 7 7 3 447 7 1422 7 7 1422 8 6.5 3.1 4.4 8 6.5 4.4 10.5 0.8 -5.0 11.0 3.5 3.9 AVG. 12.4	82/6 27/ 0 3 0 2 LG 1 25 26 56t 18 9 18t 16 3 -5 -11 56t 44 LG 1	711 35 9 22 4 144 1990 1D 6 4 2 0 0 0 1 1 0 0 1 1 9 1 1 1 1 1 1 1 1 1 1	Chambers Marion	366 177 22 11 511 516 688u Pa 0 0 0 0 6 2 2 1 0 3 3 0 3 3 1 1 0 0 0 0 2 2 1 0 0 0 0 0 0 1 0 0 0 0 0 0 0 0 0 0 0 0	811 371 1 244 166 0 0 1133 1260	22.5 1.8 12.0 0.0 16.0 0.0 16.0 17.0 17.0 17.0 17.0 17.0 17.0 17.0 17	LG 47 555 14 16 0 0 0 0 0 0 0 0 0 0 0 0 0 0 0 0 0 0	TD 0 0 0 0 0 0 0 0 0 0 0 0 0 0 0 0 0 0 0

CI I	40	000	10.4	74.	-
Chambers	48	883	18.4	74t	7
L. Smith	30	234	7.8	65t	2
Minor	29	263	9.1	29	1
Ward	21	209	10.0	20	0
Weaver	18	215	11.9	27	2
Ogden	6	73	12.2	18	1
Konrad	5	52	10.4	17	1
Goodwin	4	27	6.8	9	0
J. Johnson	4 21		5.3	7	0
DOLPHINS	275	3335	12.1	74t	20
OPPONENTS	262	3059	11.7	80t	22
INTERCEPTIONS	NO.	YDS.	AVG.	LG	TD
	5	227	45.4	100t	2
Marion	3	74		41	1
Surtain			24.7		
Thomas	2	51	25.5	34t	1
Madison	2	0	0.0	0	0
Mixon	1	56	56.0	56t	1
J. Taylor	1	4	4.0	4	0
Freeman	1	0	0.0	0	0
Galyon	1	0	0.0	0	0
Walker	1	Ö	0.0	0	0
DOLPHINS	17	412	24.2	100t	5
OPPONENTS	17	254	13.4	63t	3
OFF CINEIN 13	17	234	13.4	031	3
PUNTING	NO.	YDS.	AVG	. LG	ВК
	_				
Turk	81	3321	41.0	77	0
DOLPHINS	81	3321	41.0	77	0
OPPONENTS	86	3789	444	73	0
OPPONENTS	00	3/07	44.1	/3	U
PUNT RET.	NO.	YDS.	AVG		TD
PUNT RET.					
PUNT RET.	NO.	YDS. 377	AVG.	. <b>LG</b>	<b>TD</b>
PUNT RET. Ogden	NO. 32 9	YDS. 377 88	11.8 9.8	48 18	<b>TD</b> 0 0
PUNT RET. Ogden Ward Madison	NO. 32 9 1	YDS. 377 88 6	11.8 9.8 6.0	48 18 6	<b>TD</b> 0 0 0
PUNT RET. Ogden Ward Madison Cousin	NO. 32 9 1	YDS. 377 88 6 0	11.8 9.8 6.0 0.0	48 18 6 0	TD 0 0 0 0 0
PUNT RET. Ogden Ward Madison Cousin Chambers	NO. 32 9 1 1 0	YDS. 377 88 6 0	11.8 9.8 6.0 0.0	48 18 6 0	TD 0 0 0 0 0 0 0
PUNT RET. Ogden Ward Madison Cousin Chambers DOLPHINS	NO. 32 9 1 1 0	YDS. 377 88 6 0 0	11.8 9.8 6.0 0.0 -	. LG 48 18 6 0 -	TD 0 0 0 0 0 0 0 0
PUNT RET. Ogden Ward Madison Cousin Chambers	NO. 32 9 1 1 0	YDS. 377 88 6 0	11.8 9.8 6.0 0.0	48 18 6 0	TD 0 0 0 0 0 0 0
PUNT RET. Ogden Ward Madison Cousin Chambers DOLPHINS OPPONENTS	NO. 32 9 1 1 0 43 30	YDS. 377 88 6 0 0 471 136	AVG 11.8 9.8 6.0 0.0 - 11.0 4.5	. LG 48 18 6 0 - 48 23	TD 0 0 0 0 0 0 0
PUNT RET. Ogden Ward Madison Cousin Chambers DOLPHINS	NO. 32 9 1 1 0 43 30 NO.	YDS. 377 88 6 0 0 471 136 YDS.	AVG. 11.8 9.8 6.0 0.0 - 11.0 4.5	. LG 48 18 6 0 - 48 23	TD 0 0 0 0 0 0 TD
PUNT RET. Ogden Ward Madison Cousin Chambers DOLPHINS OPPONENTS	NO. 32 9 1 1 0 43 30	YDS. 377 88 6 0 0 471 136	AVG 11.8 9.8 6.0 0.0 - 11.0 4.5	. LG 48 18 6 0 - 48 23 LG 47	TD 0 0 0 0 0 0 0
PUNT RET. Ogden	NO. 32 9 1 1 0 43 30 NO.	YDS. 377 88 6 0 0 471 136 YDS.	AVG. 11.8 9.8 6.0 0.0 - 11.0 4.5	. LG 48 18 6 0 - 48 23	TD 0 0 0 0 0 0 TD
PUNT RET. Ogden Ward Madison Cousin Chambers DOLPHINS OPPONENTS  KICKOFF RET. Chambers Marion	NO. 32 9 1 1 0 43 30 NO.	YDS. 377 88 6 0 0 471 136 YDS. 811	11.8 9.8 6.0 0.0 - 11.0 4.5 AVG.	. LG 48 18 6 0 - 48 23 LG 47	TD 0 0 0 0 0 0 0 0 0 0 0 0 0 0 0 0 0 0 0
PUNT RET. Ogden	NO. 32 9 1 1 0 43 30 NO. 36 17 2	YDS.  377 88 6 0 0 471 136  YDS.  811 371 24	AVG.  11.8 9.8 6.0 0.0 - 11.0 4.5  AVG.  22.5 1.8 12.0	. LG 48 18 6 0 - 48 23 LG 47 55 14	TD 0 0 0 0 0 0 0 0 0 0 0 0 0 0 0 0 0 0 0
PUNT RET. Ogden. Ward	NO. 32 9 1 1 0 43 30 NO. 36 17 2 1	YDS.  377 88 6 0 0 471 136  YDS.  811 371 24 16	AVG.  11.8 9.8 6.0 0.0 - 11.0 4.5  AVG.  22.5 1.8 12.0 16.0	. LG 48 18 6 0 - 48 23 LG 47 55 14 16	TD 0 0 0 0 0 0 0 0 0 0 0 0 0 0 0 0 0 0 0
PUNT RET. Ogden	NO. 32 9 1 1 0 43 30 NO. 36 17 2 1 1	YDS.  377 88 6 0 0 471 136  YDS.  811 371 24 16 0	AVG.  11.8 9.8 6.0 0.0 - 11.0 4.5  AVG.  22.5 1.8 12.0 16.0 0.0	. LG 48 18 6 0 - 48 23 LG 47 55 14 16 0	TD 0 0 0 0 0 0 0 0 0 0 0 0 0 0 0 0 0 0 0
PUNT RET. Ogden	NO. 32 9 1 1 0 43 30 NO. 36 17 2 1 1 51	YDS.  377 88 6 0 0 471 136  YDS. 811 371 24 16 0 1133	AVG.  11.8 9.8 6.0 0.0 11.0 4.5  AVG.  22.5 1.8 12.0 16.0 0.0 22.2	. LG 48 18 6 0 - 48 23 LG 47 55 14 16 0 56	TD 0 0 0 0 0 0 0 0 0 0 0 0 0 0 0 0 0 0 0
PUNT RET. Ogden	NO. 32 9 1 1 0 43 30 NO. 36 17 2 1 1	YDS.  377 88 6 0 0 471 136  YDS.  811 371 24 16 0	AVG.  11.8 9.8 6.0 0.0 - 11.0 4.5  AVG.  22.5 1.8 12.0 16.0 0.0	. LG 48 18 6 0 - 48 23 LG 47 55 14 16 0	TD 0 0 0 0 0 0 0 0 0 0 0 0 0 0 0 0 0 0 0
PUNT RET. Ogden	NO. 32 9 1 1 0 43 30 NO. 36 17 2 1 1 1 51 68	YDS.  377 88 6 0 0 471 136  YDS.  811 371 24 16 0 1133 1260	AVG.  11.8 9.8 6.0 0.0 - 11.0 4.5  AVG. 22.5 1.8 12.0 16.0 0.0 22.2 18.5	LG 48 48 6 0 0 - 48 23 LG 47 55 14 16 0 56 37	TD 0 0 0 0 0 0 0 0 0 0 0 0 0 0 0 0 0 0 0
PUNT RET.  Ogden	NO. 32 9 1 1 0 43 30 NO. 36 17 2 1 1 51 68	YDS.  377 88 6 0 0 471 136  YDS. 811 371 24 16 0 1133 1260  Rt PA	AVG.  11.8 9.8 6.0 0.0 - 11.0 4.5  AVG.  22.5 1.8 12.0 16.0 0.0 22.2 18.5	LG 48 18 6 0 48 23 LG 47 55 14 16 0 56 37 S 2	TD 0 0 0 0 0 0 0 0 0 0 0 TP
PUNT RET. Ogden. Ward	NO. 32 9 1 1 0 0 43 30 NO. 36 17 2 1 1 51 68 Pa 0	YDS.  377 88 6 0 0 471 136  YDS. 811 371 24 16 0 1133 1260  Rt PA 0 39/44	AVG.  11.8 9.8 6.0 0.0 - 11.0 4.5  AVG. 22.5 1.8 12.0 0.0 22.2 18.5  F G 0 19/21	LG 48 18 6 0 48 23 LG 47 55 14 16 0 56 37 S 2 0 0 0	TD 0 0 0 0 0 0 0 0 0 0 0 0 0 0 0 0 0 0 0
PUNT RET. Ogden	NO. 32 9 1 1 0 0 43 30 NO. 36 177 2 1 1 1 688 Pa 0 2	YDS.  377 88 6 0 0 471 136  YDS. 811 371 24 16 0 1133 1260  Rt PA 0 39/44 0 0 0/	AVG. 11.8 9.8 6.0 0.0 - 11.0 4.5  AVG. 22.5 1.8 12.0 16.0 0.0 22.2 18.5	48 18 6 0 48 23 LG 47 555 14 16 0 0 56 37 S 2 0 0 0 0 0	TD 0 0 0 0 0 0 0 0 0 0 0 0 0 0 0 0 0 0 0
PUNT RET.  Ogden	NO. 32 9 1 1 0 0 43 30 NO. 36 17 2 1 1 51 68 Pa 0 2 7	YDS.  377 88 6 0 0 471 136  YDS. 811 371 24 16 0 1133 1260  Rt PA 0 39/44 0 0 0// 0 0 0//	AVG. 11.8 9.8 6.0 0.0 - 11.0 4.5  AVG. 22.5 1.8 12.0 0.0 22.2 18.5  F FG 0 19/21 0 0 0/0 0 0 0/0 0 0/0	LG 48 23 LG 47 55 14 16 0 56 37 S 2 0 0 0 0 0 0 0 0 0 0	TD 0 0 0 0 0 0 0 0 0 0 0 0 0 0 0 0 0 0 0
PUNT RET. Ogden Ward	NO. 32 9 1 1 0 43 30  NO. 36 17 2 1 1 51 68  Pa 0 2 7 0	YDS.  377 88 6 0 0 1 471 136  YDS. 811 371 24 16 0 1133 1260  Rt PA 0 39/4/4 0 0 0// 0 0 0 0/ 0 0 0 0 0/	AVG. 11.8 9.8 6.0 0.0 11.0 4.5  AVG. 22.5 1.8 12.0 16.0 0.0 22.2 18.5  F FG 0 19/211	LG 48 18 6 0 0 48 23 LG 47 16 0 0 56 37 S 2 0 0 0 0 0 0 0 0 0 0 0 0 0 0 0 0 0 0	TD 0 0 0 0 0 0 0 0 0 0 0 0 0 0 0 0 0 0 0
PUNT RET. Ogden	NO. 32 9 1 1 0 43 30 NO. 36 17 2 1 1 51 68 Pa 0 2 7 0 1	YDS.  377 88 6 0 0 471 136  YDS. 811 371 24 16 0 1133 1260  Rt PA 0 39/44 0 0 0// 0 0 0//	AVG. 11.8 9.8 6.0 0.0 11.0 4.5  AVG. 22.5 1.8 12.0 16.0 0.0 22.2 18.5  F FG 0 19/211	LG 48 23 LG 47 55 14 16 0 56 37 S 2 0 0 0 0 0 0 0 0 0 0	TD 0 0 0 0 0 0 0 0 0 0 0 0 0 0 0 0 0 0 0
PUNT RET. Ogden	NO. 32 9 1 1 0 43 30  NO. 36 17 2 1 1 51 68  Pa 0 2 7 0	YDS.  377 88 6 0 0 1 471 136  YDS. 811 371 24 16 0 1133 1260  Rt PA 0 39/4/4 0 0 0// 0 0 0 0/ 0 0 0 0 0/	AVG 11.8 9.8 6.0 0.0 11.0 4.5 AVG. 22.5 1.8 12.0 0.0 0.0 22.2 18.5 T FG 0 19/21 0 0 0/0 0 0 0 0/0 0 0 0/0 0 0/0 0/0 0/	LG 48 18 6 0 0 48 23 LG 47 16 0 0 56 37 S 2 0 0 0 0 0 0 0 0 0 0 0 0 0 0 0 0 0 0	TD 0 0 0 0 0 0 0 0 0 0 0 0 0 0 0 0 0 0 0
PUNT RET. Ogden	NO. 32 9 1 1 0 43 30 NO. 36 17 2 1 1 51 68 Pa 0 2 7 0 1	YDS.  377 88 6 0 0 471 136  YDS.  811 16 0 1133 1260  Rt. PA' 0 39/44 0 0 0//00 0 0//01 1 0 0//01	AVG.  11.8 9.8 6.0 0.0 11.0 4.5  AVG. 22.5 1.8 12.0 0.0 22.2 18.5  F G 0 19/21 0 0/0 0 0/0 0 0/0 0 0/0 0 0/0 0 0/0 0 0/0 0 0/0		TD 0 0 0 0 0 0 0 0 0 0 0 0 0 0 0 0 0 0 0
PUNT RET.  Ogden. Ward	NO. 32 9 1 1 0 43 30 NO. 36 17 2 1 1 51 68 Pa 0 2 7 0 1 3 3 3	YDS.  377 88 6 0 0 471 136  YDS.  811 371 24 16 0 1133 1260  Rt PA 0 0 39/4/4 0 0 0/0 0 0 0/0 0 0 0/0 0 0 0/0 0 0 0/0 0 0 0/0 0 0 0/0 0 0 0/0 0 0 0/0 0 0 0/0	AVG 11.8 9.8 6.0 0.0 - 11.0 4.5  AVG. 22.5 1.8 12.0 0.0 0.0 22.2 18.5 F FG 0 19/210 0 0/0 0 0/0 0 0/0 0 0/0 0 0/0 0 0/0 0 0/0 0 0/0		TD 0 0 0 0 0 0 0 0 0 0 0 0 0 0 0 0 0 0 0
PUNT RET. Ogden	NO. 32 9 1 1 0 43 30 NO. 36 17 2 1 1 51 68 Pa 0 2 7 0 1 3	YDS.  377 88 6 0 0 471 136  YDS. 811 371 124 16 10 1133 1260  Rt PA 0 39/44 0 0 0 0 0 0 0 0 0 0 0 0 0 0 0 0 0 0 0	AVG. 11.8 9.8 9.8 6.0 0.0 -1 11.0 4.5  AVG. 22.5 1.8 12.0 0.0 22.2 18.5  F FG 0 19/21 0 0/0 0 0/0 0 0/0 0 0/0 0 0/0 0 0/0 0 0/0	LG 48 18 6 0 0 - 48 23 LG 47 555 14 16 0 0 56 37 S 2 0 0 0 0 0 0 0 0 0 0 0 0 0 0 0 0 0 0	TD 0 0 0 0 0 0 0 0 0 0 0 0 0 0 0 0 0 0 0

FIELD GOALS	1-19	20-29	30-39	940-49	950+		
Mare	1/1	8/8	8/8	2/4	0/0		
DOLPHINS OPPONENTS		8/8 5/6	8/8 4/5	2/4 6/9	0/0 1/2		
TWO-POINT CONVERSIONS							

#### **DOLPHINS 1-1, OPPONENTS 0-1**

J. Taylor 8.5, Bromell 6.5, Gardener 4.0, T. Bowens 3.0, Thomas 3.0, Cousin 2.0, Mixon 2.0, Greenwood 1.5, D. Bowens LG 1.0, D. Bowens 1.0, Freeman 1.0, Galyon 1.0, Rodgers 1.0, Surtain 1.0, Grant 0.5, Haley 0.5, Ogunleye 0.5

SACKS

#### DOLPHINS 37.0, OPPONENTS 27.0

#### STARTERS

#### OFFENSE

WR - James McKnight (15), Dedric Ward (1) LT – Spencer Folau (15), Marcus Spriggs (1)

LG – Mark Dixon (10), Heath Irwin (6) C – Tim Ruddy (15), Heath Irwin (1) RG - Todd Perry (16)

RT - Todd Wade (15), Harry Swayne (1)

TE – Hunter Goodwin (11), Jed Weaver (2) WR – Oronde Gadsden (14), \*Chris Chambers (2) QB - Jay Fiedler (16)

RB - Lamar Smith (16) FB - Rob Konrad (9) 3rd WR - \*Chris Chambers (5) 2nd TE - Jed Weaver (5)

#### DEFENSE

LDE - Kenny Mixon (15), Lorenzo Bromell (1) LDT - Tim Bowens (15), Jermaine Haley (1)

RDT - Daryl Gardener (8), Jermaine Haley (4), Ernest Grant (3), Kenny Mixon (1) RDE - Jason Taylor (16)

LLB - Derrick Rodgers (14), Scott Galyon (2) MLB - Zach Thomas (15), Tommy Hendricks (1) RLB - Morlon Greenwood (12), Twan Russell (2)

LCB - Patrick Surtain (16) RCB - Sam Madison (13), \*Jamar Fletcher (2), Terry Cousin (1)

SS - Brian Walker (13), Arturo Freeman (3) FS - Brock Marion (15), Arturo Freeman (1) 5th DB - Terry Cousin (2)

PASSING	ATT.	COMP.	YDS.	PCT.	TD	INT.	LG	SCK/LST	RATING
Fiedler	450	273	3290	60.7	20	19	74t	27/178	80.3
Lucas	3	2	45	66.7	0	0	28	0/0	109.7
DOLPHINS OPPONENTS	453 467	275 262	3335 3059	60.7 56.1	20 22	19 17	74t 80t	27/178 37/230	80.6 76.7

<sup>\*</sup> Indicates Rookie

# 2002 FINAL STATISTICS (9-7)

DATE OPPON	ENT	SCORE	W/L	. /	ATT.		RECEIVING		NO.	ΥĽ	S.	AVG.	LG	TD
9/8 DETROIT	Γ	49-2	1 W		216		Chambers		52	7	34	14.1	59t	3
9/15 at Indian		21-1		56,	650		R. Williams		47		63	7.7	52	1
9/22 N.Y. JET		30-3	W		426		McMichael		39		85	12.4	45	4
9/29 at Kansa		30-4			178		Konrad		34		33	6.9	19	3
10/6 NEW EN					369		McKnight		29		28	18.2	77	2
10/13 at Denve 10/20 BUFFALO		24-2 10-2			941 180		Ward Edwards		19 18		72 26	9.1 7.0	22 14	0
11/4 at Green		10-2			284		Gadsden		16		20 28	14.3	29	0
11/10 at N.Y. J		10-2			920		Carter		8		66	8.3	15	1
11/17 BALTIMO		26-7			013		Weaver		6		75	12.5	25	3
11/24 SAN DIE		30-3		73	138		Clark		2		42	21.0	26	0
12/1 at Buffal		21-3			287		Baker		1		17	17.0	17	0
12/9 CHICAG		27-9			609		DOLPHINS		271	30		11.3	77	18
12/15 OAKLAN		23-1	7 W		572		OPPONENT		294	34		11.7	73t	
12/21 at Minne	sota	17-2	0 L		285		0110112111		_,-	04	-/	11.7	, 00	
12/29 at New E		d 24-2	7(OT) L	68,	436		INTERCEPTIO	ONS	NO.	ΥĽ	S.	AVG.	LG	TD
TEAM STATIST	CS		MIA.	(	OPP.		Surtain		6		79	13.2	40t	1
TOTAL FIRST D		·	318		285		Marion		5		99	19.8	62	0
By Rushing .			139		86		Madison		3		15	5.0	15	0
By Passing			155		162		Fletcher		2		30	15.0	30	0
By Penalty			24		37		Rodgers		2		28	14.0	21	0
Third Down:				68/			Thomas		1		7 0	7.0	7 0	0
Third Down 8	Efficien	су	38.2		33.8		Haley Wooden		1		0	0.0	0	0
Fourth Down	: Made	e/Att	3/10		/13		Wooden DOLPHINS		21	2	58	12.3	62	1
Fourth Down			30.0		80.8		OPPONENT		15		36 19	21.3	89t	2
POSSESSION A TOTAL NET YA			31:24 5392		3:36 656		OI I OIVEIV		13		''	21.5	071	
Average Per					71.0		PUNTING		NO.	YE		AVG.	LG	BK
Total Plays			1010		974		Royals		69	27		40.2	56	0
Average Per	Play		5.3		4.8		DOLPHINS		69	27		40.2	56	0
NET YARDS RU	SHING		2502		554		OPPONENT	ΓS	80	34	32	42.9	65	0
Average Per			156.4		77.1						_			
Total Rushes			530		407		PUNT RET.		NO.	YE	)5.	AVG.	LG	TD
NET YARDS PA			2890	-	102		Ward		16	1	69	10.6	34	0
Average Per					3.9		Johnson		8		69	8.6	13	0
Tackled/Yard				47/		Ι.	Baker		7		55	7.9	21	0
Gross Yards.					429		DOLPHINS		31	2	93	9.5	34	0
Attempts/Co Completion I					294 56.5		OPPONENT	ΓS	39	2	73	7.0	43	0
Had Intercep			15	3	21	.					_			
PUNTS/AVERAC	3F	6		80/4			KICKOFF R	ET.	NO.	YE	S.	AVG.	LG	TD
NET PUNTING	AVERA	GE6	9/34.5 8				Minor		46	10		23.3	66	0
PENALTIES/YAF	RDS	1	03/859	106/	826		Johnson		12		30	27.5	49	0
FUMBLES/BALL					3/9		Konrad		2		33	16.5	18	0
TOUCHDOWN!	S		44		31		Weaver		2		23	11.5	18	0
By Rushing .			24		9		Fletcher		1		0	0.0	0	0
By Passing			18		20		McKnight		0		26	-	26	0
By Returns			2		2		DOLPHINS OPPONENT	 TS	63 69	14 15		23.5 22.3	66 56	0
Score By Quart	ters 1	2		ОТТ	otal		CODING	Ru	Do	Rt	PAT	FG	S 2	TP
DOLPHINS			69 85		378		SCORING Mare	0	<b>Pa</b> 0			3 24/31		114
OPPONENTS	35	98	66 99	3 :	301		R. Williams	16	1	0 4	2/43 0/0			102
DITCHING	NC	VDC	۸۱/۲	1.0	TD		McMichael	0	4	0	0/0		0 0	24
RUSHING	NO.	YDS.	AVG.	LG	TD		Chambers	0	3	0	0/0		0 0	18
R. Williams	383	1853	4.8	63t	16		Fiedler	3	Ō	0	0/0		0 0	18
Minor	44	180	4.1	23	2		Konrad	0	3	0	0/0		0 0	18
Lucas	36	126	3.5	17	2		Weaver	0	3	0	0/0		0 0	18
Edwards	20	107	5.4	19	1		Edwards	1	1	0	0/0		0 0	12
Fiedler	28 6	99 78	3.5	12 45	3		Lucas	2	0	0	0/0		0 0	12
Chambers	6 7	78 58	13.0 8.3	45 19	0		McKnight	0	2	0	0/0		0 0	12
McKnight McMichael	1	58 8	8.0	19	0		Minor	2	0	0	0/0		0 0	12
Konrad	3	2	0.7	2	0		Carter	0	1	0	0/0		0 0	6
Rosenfels	2	-9	-4.5	-2	0		Gamble	0	0	1	0/0		0 0	6
					_		Surtain	0	0	1	0/0		0 0	6
DOLPHINS	530	2502	4.7	63t	24 9		DOLPHINS		18			3 24/31		
OPPONENTS	407	1554	3.8	38	7		OPPONENT	5 9	20	2 2	7/27	7 28/30	0 0	301

	J	ЦД	ШК	<i>-</i>	Ш
RECEIVING	NO.	YDS.	AVG.	LG	TD
Chambers	52	734	14.1	59t	3
R. Williams	47	363	7.7	52	1
McMichael	39	485	12.4	45	4
Konrad	34	233	6.9	19	3
McKnight Ward	29 19	528 172	18.2 9.1	77 22	2
Edwards	18	126	7.0	14	1
Gadsden	16	228	14.3	29	0
Carter	8	66	8.3	15	1
Weaver	6	75 42	12.5	25	3
Clark Baker	2	42 17	21.0 17.0	26 17	0
DOLPHINS	271	3069	11.3	77	18
OPPONENTS	294	3429	11.7	73t	20
INTERCEPTIONS	NO	YDS.	AVG.	1.G	TD
Surtain	NO. 6	79	13.2	<b>LG</b> 40t	<u>טו</u> 1
Marion	5	99	19.8	62	0
Madison	3	15	5.0	15	Ō
Fletcher	2	30	15.0	30	0
Rodgers	2	28	14.0	21	0
Thomas Haley	1	7 0	7.0 0.0	7	0
Wooden	1	0	0.0	0	0
DOLPHINS	21	258	12.3	62	1
OPPONENTS	15	319	21.3	89t	2
PUNTING	NO.	YDS.	AVG.	LG	ВК
Royals	69	2772	40.2	56	0
DOLPHINS	69	2772	40.2	56	0
DOLPHINS OPPONENTS PUNT RET.	69 80 NO.	2772 3432 YDS.	40.2 42.9 AVG.	56 65 LG	0 0 TD
OPPONENTS  PUNT RET.  Ward	69 80 NO.	2772 3432 YDS.	40.2 42.9 AVG.	56 65 LG 34	0 0 TD 0
PUNT RET. WardJohnson	69 80 NO.	2772 3432 YDS. 169 69	40.2 42.9 AVG. 10.6 8.6	56 65 LG 34 13	0 0 TD 0 0
OPPONENTS  PUNT RET.  Ward	69 80 NO.	2772 3432 YDS.	40.2 42.9 AVG. 10.6 8.6 7.9	56 65 LG 34	0 0 TD 0
PUNT RET. Ward Johnson Baker	80 NO. 16 8 7	2772 3432 YDS. 169 69 55	40.2 42.9 AVG. 10.6 8.6	56 65 LG 34 13 21	0 0 TD 0 0
PUNT RET. Ward	80 NO. 16 8 7 31 39	2772 3432 YDS. 169 69 55 293 273	40.2 42.9 AVG. 10.6 8.6 7.9 9.5 7.0	56 65 LG 34 13 21 34 43	0 0 TD 0 0 0
DOLPHINS OPPONENTS  PUNT RET. Ward Johnson Baker DOLPHINS OPPONENTS  KICKOFF RET.	80 NO. 16 8 7 31 39 NO.	2772 3432 YDS. 169 69 55 293 273 YDS.	40.2 42.9 AVG. 10.6 8.6 7.9 9.5 7.0 AVG.	56 65 LG 34 13 21 34 43 LG	0 0 TD 0 0 0 0
DOLPHINS OPPONENTS  PUNT RET. Ward Johnson Baker DOLPHINS OPPONENTS  KICKOFF RET. Minor Johnson Johnson	80 NO. 16 8 7 31 39	2772 3432 YDS. 169 69 55 293 273	40.2 42.9 AVG. 10.6 8.6 7.9 9.5 7.0	56 65 LG 34 13 21 34 43	0 0 TD 0 0 0
DOLPHINS OPPONENTS  PUNT RET. Ward Johnson Baker DOLPHINS OPPONENTS  KICKOFF RET. Minor Johnson Johnson	80 NO. 16 8 7 31 39 NO. 46 12 2	2772 3432 YDS. 169 55 293 273 YDS. 1071 330 33	40.2 42.9 10.6 8.6 7.9 9.5 7.0 AVG. 23.3 27.5 16.5	56 65 LG 34 13 21 34 43 LG 66 49 18	0 0 0 0 0 0 0 0 0 0
DOLPHINS OPPONENTS  PUNT RET. Ward Johnson Baker DOLPHINS OPPONENTS  KICKOFF RET. Minor Johnson Konrad Weaver	80 NO. 16 8 7 31 39 NO. 46 12 2 2	YDS. 169 69 55 293 273 YDS. 1071 330 33 23	40.2 42.9 10.6 8.6 7.9 9.5 7.0 AVG. 23.3 27.5 16.5 11.5	56 65 LG 34 13 21 34 43 LG 66 49 18 18	0 0 0 0 0 0 0 0 0 0 0
DOLPHINS OPPONENTS  PUNT RET. Ward Johnson Baker DOLPHINS OPPONENTS  KICKOFF RET. Minor Minor Konrad Weaver Fletcher	80 NO. 16 8 7 31 39 NO. 46 12 2 2 1	2772 3432 YDS. 169 69 55 293 273 YDS. 1071 330 33 23 0	40.2 42.9 10.6 8.6 7.9 9.5 7.0 AVG. 23.3 27.5 16.5	56 65 34 13 21 34 43 LG 66 49 18 18 0	0 0 0 0 0 0 0 0 0 0 0 0 0 0
DOLPHINS OPPONENTS  PUNT RET. Ward Johnson Baker DOLPHINS OPPONENTS  KICKOFF RET. Minor Johnson Konrad Weaver	80 NO. 16 8 7 31 39 NO. 46 12 2 2	YDS. 169 69 55 293 273 YDS. 1071 330 33 23	40.2 42.9 10.6 8.6 7.9 9.5 7.0 AVG. 23.3 27.5 16.5 11.5	56 65 LG 34 13 21 34 43 LG 66 49 18 18	0 0 0 0 0 0 0 0 0 0 0
DOLPHINS OPPONENTS  PUNT RET. Ward Johnson Baker DOLPHINS OPPONENTS  KICKOFF RET. Minor Johnson Konrad Weaver Fletcher MCKnight	80 NO. 16 8 7 31 39 NO. 46 12 2 2 2 1 0	YDS. 169 69 55 293 273 YDS. 1071 330 33 23 0 26	40.2 42.9 10.6 8.6 7.9 9.5 7.0 AVG. 23.3 27.5 16.5 11.5 0.0	56 65 34 13 21 34 43 LG 66 49 18 18 0 26	0 0 0 0 0 0 0 0 0 0 0 0 0 0 0 0 0 0 0
DOLPHINS OPPONENTS  PUNT RET. Ward Johnson Baker DOLPHINS OPPONENTS  KICKOFF RET. Minor Johnson Weaver Fletcher McKnight DOLPHINS	80 NO. 16 8 7 31 39 NO. 46 12 2 2 1 0 63 69	2772 3432 YDS. 169 69 55 293 273 YDS. 1071 330 33 23 0 26	40.2 42.9 10.6 8.6 7.9 9.5 7.0 AVG. 23.3 27.5 16.5 11.5 0.0 	56 65 LG 34 13 21 34 43 LG 66 49 18 18 0 26 66	0 0 0 0 0 0 0 0 0 0 0 0 0 0 0 0 0 0 0
DOLPHINS OPPONENTS  PUNT RET. Ward Johnson Baker DOLPHINS OPPONENTS  KICKOFF RET. Minor Minor McKnight DOLPHINS OPPONENTS  SCORING Ru Mare Mare	80 NO. 16 8 7 31 39 NO. 46 12 2 2 1 0 63 69 Pa	YDS. 169 55 293 273  YDS. 1071 330 33 23 0 26 1483 1540  Rt PA 0 42/4	40.2 42.9 10.6 8.6 7.9 9.5 7.0 4VG. 23.3 27.5 16.5 10.0 - 23.5 22.3 1 FG	56 65 34 13 21 34 43 LG 66 49 18 18 0 26 66 56	TD 0 0 0 0 0 0 0 0 0 0 TP 114
DOLPHINS OPPONENTS  PUNT RET. Ward Johnson Baker DOLPHINS OPPONENTS  KICKOFF RET. Minor Johnson Johnson McAnight DOLPHINS OPPONENTS  SCORING Ru Mare Mare Mare	80 NO. 16 8 7 31 39 NO. 46 12 2 2 2 1 0 63 69 Pa 0 1	2772 3432 169 69 55 293 273 YDS. 1071 330 0 26 1483 1540 Rt PA 0 42/4 0 0 0//	40.2 42.9 10.6 8.6 7.9 9.5 7.0 23.3 27.5 16.5 11.5 0.0 - 23.5 22.3 1 FG 2 S S S S S S S S S S S S S S S S S S S	56 65 34 13 21 34 43 LG 66 49 18 18 0 26 56 56	TD 0 0 0 0 0 0 0 0 0 0 0 TP 1114 102
DOLPHINS OPPONENTS  PUNT RET. Ward Johnson Baker DOLPHINS Johnson	89 80 16 8 7 31 39 NO. 46 12 2 2 2 1 0 0 63 69 Pa 0 1 4	2772 3432 YDS. 169 69 55 293 273 YDS. 1071 330 0 26 1483 1540 Rt PA	40.2 42.9 10.6 8.6 7.9 9.5 7.0 AVG. 23.3 27.5 16.5 22.3 1 FG 23.5 22.3 7 FG 0 0 0/0 0 0/0	56 65 34 13 21 34 43 LG 66 49 18 18 0 26 66 56 5 5	TD 0 0 0 0 0 0 0 0 0 0 0 0 0 0 0 0 0 0 0
DOLPHINS OPPONENTS  PUNT RET. Ward Johnson Baker PUNT RET. Ward Johnson Baker  POPONENTS  KICKOFF RET. Minor Minor McKnight DOLPHINS OPPONENTS  SCORING Ru Mare Mare McKnight OPPONENTS  CORING Ru Mare McKnight OPPONENTS  CORING Ru Mare OPPONENTS	NO. 16 8 7 31 39 NO. 46 62 2 2 1 0 63 69 Pa 0 1 4 3	2772 3432 YDS. 169 69 55 293 273 YDS. 1071 330 0 26 1483 1540 8t PA 0 42/4 0 0/0 0 0/0	40.2 42.9 10.6 8.6 7.9 9.5 7.0 23.3 27.5 11.5 0.0 	56 65 34 13 21 34 43 LG 66 49 18 18 0 26 66 56 5 5 2	TD 0 0 0 0 0 0 0 0 0 0 0 0 0 0 0 0 0 0 0
DOLPHINS OPPONENTS  PUNT RET. Ward Johnson Baker DOLPHINS OPPONENTS  KICKOFF RET. Minor Johnson Konrad Weaver Johnson Konrad Weaver Johnson Konrad Weaver OPPONENTS  SCORING Ru Mare MAR Mare OPPONENTS  CORING Ru Mare DolPHINS OPPONENTS	89 80 16 8 7 31 39 80 12 2 2 2 1 0 0 63 69 Pa 0 1 4 4 3 9 0 1 1 1 1 1 1 1 1 1 1 1 1 1 1 1 1 1 1	2772 3432 YDS. 169 69 55 293 273 YDS. 1071 330 0 26 1483 1540 Rt PA	40.2 42.9 10.6 8.6 7.9 9.5 7.0 AVG. 23.3 27.5 11.5 0.0 - 23.5 22.3 T FG 0.0 0.0 0.0 0.0 0.0 0.0 0.0 0.	56 65 34 13 21 34 43 LG 66 49 18 18 0 26 66 56 5 5	TD 0 0 0 0 0 0 0 0 0 0 0 0 0 0 0 0 0 0 0
DOLPHINS OPPONENTS  PUNT RET. Ward Johnson Baker POLPHINS OPPONENTS  KICKOFF RET. Minor Minor McKnight DOLPHINS OPPONENTS  SCORING Ru Mare McKnight OPPONENTS  SCORING Ru Mare OPPONENTS  SCORING Ru Mare OPPONENTS  SCORING Ru Mare OPPONENTS  SCORING Ru Mare OPPONENTS  SCORING Ru Mare OPPONENTS  SCORING Ru Mare OPPONENTS  SCORING Ru Mare OPPONENTS  SCORING Ru Mare OPPONENTS  SCORING Ru Mare OPPONENTS  SCORING Ru Mare OPPONENTS  SCORING Ru Mare OPPONENTS	80 NO. 166 8 7 31 39 NO. 46 12 2 2 2 1 0 63 69 Pa 0 1 4 3 3 3 3 3 3 3 3 3 3 3 3 3 3 3 3 3 3	2772 3432  YDS. 169 69 55 293 273  YDS. 1071 330 0 26 1483 1540  Rt PA 0 42/4 0 0/0 0 0/0 0 0/0 0 0/0 0 0 0/0	40.2 42.9 10.6 8.6 7.9 9.5 7.0 AVG. 23.3 1.5 0.0 - 23.5 22.3 1 FG 0.0 0 0/0 0 0 0 0/0 0 0 0 0 0/0 0 0 0 0 0/0 0 0 0 0/0 0 0 0 0 0/0 0 0 0/0 0 0 0 0/0 0 0 0 0/0 0 0 0 0/0 0 0 0/0 0 0 0 0 0/0 0 0 0 0 0 0 0 0 0 0/0 0 0 0 0 0 0 0 0 0 0 0 0 0 0 0 0 0 0 0	56 65 34 13 21 34 43 18 0 26 66 49 18 18 0 26 56 56 5 0 0 0 0 0 0 0 0 0 0 0 0 0 0 0	TD 0 0 0 0 0 0 0 0 0 0 0 0 0 0 0 0 0 0 0
DOLPHINS OPPONENTS  PUNT RET. Ward Johnson Baker DOLPHINS Johnson Johnson KICKOFF RET. Minor Johnson Konrad Weaver Johnson Konrad Johnson Konrad Johnson Konrad Johnson Johnson Konrad Johnson Johnson Johnson Konrad Johnson	80 NO. 166 8 7 31 39 NO. 46 12 2 2 2 1 0 63 69 Pa 0 1 4 4 3 0 1 1 1 1 1 1 1 1 1 1 1 1 1	2772 3432  YDS. 169 69 55 293 273  YDS. 1071 330 0 0 1483 1540 0 0 0 0 0 0 0 0 0 0 0 0 0 0 0 0 0 0	40.2 42.9 10.6 8.6 7.9 9.5 7.0 AVG. 23.3 27.5 16.5 11.5 0.0 - - 23.5 16.5 3 24/31 7 FG 0 0 0 0 0 0 0 0 0 0 0 0 0 0 0 0 0 0 0	56 65 34 13 21 34 43 18 0 26 56 56 5 2 0 0 0 0 0 0 0 0 0 0 0 0 0 0 0 0 0 0	TD 0 0 0 0 0 0 0 0 0 0 0 0 0 0 0 0 0 0 0
DOLPHINS OPPONENTS  PUNT RET.  Ward Johnson Baker OPPONENTS  KICKOFF RET. Minor Johnson Johnson Johnson Johnson Veaver Fletcher McKnight OPPONENTS  SCORING Ru Mare OPPONENTS  SCORING Ru Mare OPPONENTS  SCORING Ru Mare OPPONENTS  OPPONENTS  CORING Ru Mare OPPONENTS  CORING Ru Mare OPPONENTS  CORING Ru Mare OPPONENTS  CORING Ru Mare OPPONENTS  CORING Ru Mare OPPONENTS  CORING Ru Mare OCHAMBERS OCHAMB	NO. 168 87 31 39 NO. 466 122 2 1 1 0 0 63 69 Pa 0 1 4 4 3 3 0 3 3 3 1 1 0	2772 3432  YDS. 169 69 55 293 273  YDS. 1071 330 0 26 1483 1540  Rt PA 0 42/4 0 0/0	40.2 42.9 10.6 8.6 7.9 9.5 7.0 AVG. 23.3 27.5 11.5 0.0 - 23.5 22.3 7 FG 0.0 0.0 0.0 0.0 0.0 0.0 0.0 0.	56 65 LG 34 13 21 34 43 LG 66 49 18 0 26 66 56 S 2 0 0 0 0 0 0 0 0 0 0 0 0 0 0 0 0 0 0 0	TD 0 0 0 0 0 0 0 0 0 0 0 0 0 0 0 0 0 0 0
DOLPHINS OPPONENTS  PUNT RET. Ward Johnson Baker DOLPHINS Johnson Johnson Johnson Johnson KICKOFF RET. Minor Johnson Johnson Korrad Johnson Johnson Korrad Johnson Joh	80 NO. 166 8 7 31 39 NO. 46 12 2 2 2 1 0 63 69 Pa 0 1 4 4 3 0 1 1 1 1 1 1 1 1 1 1 1 1 1	2772 3432  YDS. 169 69 55 293 273  YDS. 1071 330 0 0 1483 1540 0 0 0 0 0 0 0 0 0 0 0 0 0 0 0 0 0 0	40.2 42.9 AVG. 10.6 8.6 8.6 7.9 9.5 7.0 23.3 27.5 10.0 0.0 0.0 0.0 0.0 0.0 0.0 0.	56 65 34 13 21 34 43 18 0 26 56 56 5 2 0 0 0 0 0 0 0 0 0 0 0 0 0 0 0 0 0 0	TD 0 0 0 0 0 0 0 0 0 0 0 0 0 0 0 0 0 0 0

.5 (7-7)
FIELD GOALS 1-19 20-29 30-3940-4950
Mare 0/0 13/14 2/3 7/11 2
DOLPHINS 0/0 13/14 2/3 7/11 2 OPPONENTS 0/0 9/9 8/8 6/8 5
TWO-POINT CONVERSIONS
DOLPHINS 0-1, OPPONENTS 2-4
SACKS
Taylor 18.5, Ogunleye 9.5, J. Williams 6 Burnett 4.0, D. Bowens 1.5, Chester 1 Freeman 1.5, Surtain 1.5, Greenwood 1 McGarrahan 1.0, Haley 0.5, Thomas 0.5.
DOLPHINS 47.0, OPPONENTS 25.0
STARTERS
OFFENSE
WR – James McKnight (8), Oronde Gadsder (6), Cris Carter (1), Dedric Ward (1) LT – Mark Dixon (12), Marcus Spriggs (4) LG – Jamie Nails (14), *Seth McKinney (2) C – Tim Ruddy (16) RG – Todd Perry (16) RT – Todd Wade (16) TE – *Randy McMichael (16) WR – Chris Chambers (15), James McKnight (10) WR – Say Fiedler (10), Ray Lucas (6) RB – Ricky Williams (16) FB – Rob Konrad (12) 2nd TE – Jed Weaver (4)
 DEFENSE
LDE – Adewale Ogunleye (16) LDT – Tim Bowens (16)
RDT – Larry Chester (16)
RDE – Jason Taylor (16) LLB – Derrick Rodgers (15)
MLB – Zach Thomas (16) RLB – Morlon Greenwood (14)
LCB – Patrick Surtain (14), Jamar Fletcher (2)
RCB – Sam Madison (16) SS – Arturo Freeman (16)
FS – Brock Marion (16)
5th DB – Jamar Fletcher (2) 6th DB – Shawn Wooden (1)
* Indicates Rookie

PASSING	ATT.	COMP.	YDS.	PCT.	TD	INT.	LG	SCK/LST	RATING
Fiedler	292	179	2024	61.3	14	9	59t	13/89	85.2
Lucas	160	92	1045	57.5	4	6	77	12/90	69.9
Rosenfels	3	0	0	0.0	0	0	0	0/0	39.6
DOLPHINS	455	271	3069	59.6	18	15	77	25/179	79.3
OPPONENTS	520	294	3429	56.5	20	21	73t	47/327	72.7

# 2003 FINAL STATISTICS (10-6)

RECEIVING NO. YDS. AVG. LG TD

DAT	E	OPPONENT	S	CORE		W/I	_ ATT
9/7		HOUSTON		20-2	1	L	73,010
9/14		at N.Y. Jets		21-1	0	W	77,461
9/21		BUFFALO		17-7		W	73,458
10/5		at N.Y. Giants		23-1		W	78,863
10/1		at Jacksonville		24-1		W	66,437
10/1		NEW ENGLAN	۷D	13-1			73,650
10/2		at San Diego		26-1		W	73,014
11/2		INDIANAPÕLI	S	17-2		L	73,258
11/9		at Tennessee		7-3		L	68,809
11/1		BALTIMORE			(TO)	W	73,333
11/2		WASHINGTO	N	24-2		W	73,578
11/2		at Dallas		40-2		W	64,110
12/7		at New Englar		0-1		L	68,436
12/1		PHILADELPHI	Д	27-3	4	L	73,780
12/2		at Buffalo		20-3		W	73,319
12/2	8	N.Y. JETS		23-2	1	W	73,720
		STATISTICS			N	IIA.	OPF
TOT	Α	L FIRST DOWN	IS .			66	283
		Rushing				99	82
B	y	Passing				45	171
B <sub>2</sub>	у	Penalty				22	30
		rd Down: Made					81/222
		rd Down Efficie				2.7	36.5
		irth Down: Mac			5/		2/12
		ırth Down Effic				0.0	16.7
		ESSION AVERA			29:		30:11
		L NET YARDS			46		4787
		erage Per Game			288		299.2
- 10	ot	al Plays				68	1014
ΑΑ	٧Ć	geragé Per Play				1.8	4.7
		ARDS RUSHIN			18		1452
		erage Per Game			113		90.8
		al Rushes				87	441
		ARDS PASSING			27		3335
A	ve	erage Per Game	e		174		208.4
		ked/Yards Lost					44/253
		oss Yards			30		3588 529/319
A	III	empts/Complet mpletion Perce	IIOI	154	13U/	237 7.1	60.3
		Intercepted				19	22
DIIN	a(	S/AVERAGE					80/41.2
		UNTING AVER					80/36.1
		LTIES/YARDS					98/766
		LES/BALL LOS			26/		26/14
TOI	10	HDOWNS				35	26/14
		Rushing				33 14	11
R.	y	Passing	•••••			17	12
B	v	Returns				4	3
	_						
C		D O	1	2	2		OTT-4-

Score By Quarters	1	2	3	40	ΓTotal
DOLPHINS 6 OPPONENTS 4					

RUSHING	NO.	YDS.	AVG.	LG	TD
R. Williams	392	1372	3.5	45	9
Minor	41	193	4.7	26	1
Fiedler	34	88	2.6	14	3
McKnight	2	75	37.5	68t	1
Chambers	4	30	7.5	12	0
Turk	3	30	10.0	23	0
Konrad	4	17	4.3	11	0
Griese	5	15	3.0	9	0
Rosenfels	1	-1	-1.0	-1	0
O. Ayanbadejo	1	-2	-2.0	-2	0
DOLPHINS	487	1817	3.7	68t	14
OPPONENTS	441	1452	3.3	28	11

Chambers R. Williams McMichael Thompson McKnight Konrad O. Ayanbadejo Lee Gadsden Minor Newson	64 50 49 26 23 16 12 7 4 4	963 351 598 359 285 166 53 110 48 13	15.0 7.0 12.2 13.8 12.4 10.4 4.4 15.7 12.0 3.3 27.5	57t 59 46 31 80t 25 12 25 23 12 37	11 2 0 2 0 1 0 0
DOLPHINS OPPONENTS	257 319	3001 3588	11.7 11.2	80t 82t	17 12
INTERCEPTIONS	NO.	YDS.	AVG.	LG	TD
Surtain	7 3 3 3 3 2 1 22 19	59 98 82 21 3 75 0	8.4 32.7 27.3 7.0 1.0 37.5 0.0 <b>15.4</b> <b>10.2</b>	32 70 36 19 3 74t 0 <b>74t</b> 54t	0 0 1 0 0 1 0
Surtain	7 3 3 3 3 2 1	59 98 82 21 3 75 0	32.7 27.3 7.0 1.0 37.5 0.0	32 70 36 19 3 74t 0	0 0 1 0 0 1 0

OPPONENTS	80	3294	41.2	64	0
PUNT RET.	NO.	YDS.	AVG.	LG	TD
Rogers	21	186	8.9	48	0
Simmons	8	100	12.5	32	0
Buckley	1	2	2.0	2	0
Newson	1	0	0.0	0	0
DOLPHINS	31	288	9.3	48	0
OPPONENTS	29	185	6.4	26	0
VICKOLL DET	NO	VDC	A)/C	1.0	TD

16 643

84 3274 39.0

Royals

DOLPHINS ..

40.2

KICKOFF REI.	NO.	וטס.	AVG.	LG	<u> </u>
Minor	34	727	21.4	49	0
Rogers	19	383	20.2	33	0
Simmons	3	64	21.3	34	0
Lee	1	0	0.0	0	0
McKnight	0	28	-	28	0
DOLPHINS	57	1202	21.1	49	0
OPPONENTS	47	1010	21 5	73	Λ

SCORING Ru Pa Rt PAT FG S 2 TP

300111110	Itu	·u	111	174		•		
Mare	0	0	0	33/34	22/29	0	0	99
Chambers	0	11	0	0/0	0/0	0	0	66
R. Williams	9	1	0	0/0	0/0	0	0	60
Fiedler	3	0	0	0/0	0/0	0	0	18
McKnight	1	2	0	0/0	0/0	0	0	18
McMichael	0	2	1	0/0	0/0	0	0	18
Taylor	0	0	1	0/0	0/0	1	0	8
Buckley	0	0	1	0/0	0/0	0	0	6
Lee	0	1	0	0/0	0/0	0	0	6
Madison	0	0	1	0/0	0/0	0	0	6
Minor	1	0	0	0/0	0/0	0	0	6
DOLPHINS	14	17	4	33/34	22/29	1	03	311
<b>OPPONENT</b>	S11	12	3	23/23	26/31	2	02	261

FIELD GOALS	1-19	20-29	30-39	40-49	950+
Mare	0/0	9/9	3/6	6/8	4/6
DOLPHINS OPPONENTS					

### TWO-POINT CONVERSIONS

#### **DOLPHINS 0-1, OPPONENTS 0-2**

Ogunleye 15.0, Taylor 13.0, Seau 3.0, Zgonina 3.0, J. Williams 2.5, T. Bowens 2.0, Burnett 2.0, D. Bowens 1.0, Freeman 1.0, Thomas 1.0, Greenwood 0.5.

### **DOLPHINS 44.0, OPPONENTS 31.0**

### STARTERS

OFFENSE WR - Chris Chambers (16)

LT - \*Wade Smith (16)

LG – Jamie Nails (15), Seth McKinney (1) C – Tim Ruddy (14), Seth McKinney (2) RG – Todd Perry (15), Greg Jerman (1) RT – Todd Wade (16)

TE - Randy McMichael (16)

WR – Derrius Thompson (12), James McKnight (1) QB – Jay Fiedler (11), Brian Griese (5)

FB - Rob Konrad (12), Obafemi Ayanbadejo (2) RB – Ricky Williams (16) 2nd TE – \*Donald Lee (5)

0

LDE – Adewale Ogunleye (16) LDT – Tim Bowens (13), Jeff Zgonina (2), Dario Romero (1)

RDT - Larry Chester (15), Jeff Zgonina (1)

RDE - Jason Taylor (16)

LLB – Junior Seau (15), Tommy Hendricks (1) MLB – Zach Thomas (15), Tommy Hendricks (1)

RLB - Morlon Greenwood (11)

LCB - Patrick Surtain (15), Terrell Buckley (1) RCB - Sam Madison (16)

SS – Sammy Knight (16)

FS - Brock Marion (16) 5th DB - Terrell Buckley (4), Trent Gamble (1)

PASSING	ATT.	COMP.	YDS.	PCT.	TD	INT.	LG	SCK/LST	RATING
Fiedler	314	179	2138	57.0	11	13	59	19/126	72.4
Griese	130	74	813	56.9	5	6	80t	12/83	69.2
Rosenfels	6	4	50	66.7	1	0	21t	0/0	131.9
DOLPHINS	450	257	3001	57.1	17	19	80t	31/209	72.5
OPPONENTS	529	319	3588	60.3	12	22	82t	44/253	70.8

<sup>\*</sup> Indicates Rookie

# 2004 FINAL STATISTICS (4-12)

DATE	OPPONE	NT S	CORE	W/L	ATT.
7/11	TENNES:	SEE	7-17	L	69,987
/19	at Cincini	nati	13-16	L	65,705
9/26	PITTSBUI		3-13		72,225
10/3	NEW YO				73,157
10/10					
	at New E				68,756
10/17	at Buffalo		13-20		72,714
10/24	ST. LOUI	S	31-14	W	72,945
11/1	at New Y	ork Jets	14-41	L	78,216
11/7	ARIZON/		23-24		72,612
11/21	at Seattle		17-24		66,644
11/28			24 17	W	// 15/
	at San Fr				66,156
12/5	BUFFALC		32-42		73,084
12/12	at Denve		17-20		75,027
12/20	NEW EN	GLAND	29-28	8 W	73,629
12/26	CLEVELA	ND.	10-7	W	73,169
1/2	at Baltim		23-30		69,843
1/2	at Daitiiii	uie	23-30		07,043
ГЕАМ	STATISTI	CS		MIA.	OPP
ΓΟΤΑΙ	FIRST D	SNWC		267	281
By F	Rushing			71	107
	assing			165	139
By I	enalty			31	35
Th:	d Daws: !				
Inir	d Down: I	viade/A	ιιί δ		72/223
	d Down E			34.5	32.3
	rth Down:			8/16	8/11
	rth Down			50.0	72.7
POSSE	SSION A	VERAG	E	28:20	31:40
TOTAI	NET YAR	RDS		4404	4894
	rage Per (			275.3	305.9
Tat	al Plays	Janie		1022	1009
A	ai i iays	Dlavi			
	rage Per I			4.3	4.9
	ARDS_RUS			1339	2302
Ave	rage Per (	Game		83.7	143.9
	al Rushes			384	539
	ARDS PAS			3065	2592
				191.6	162.0
	rage Per (				
Sac	ked/Yards	Lost	5	2/326	36/223
Gro	ss Yards			3391	2815
Atte	ss Yards empts/Cor	mpletio	ns58	36/309 4	434/244
Cor	npletion F	ercenta	iae	52.7	56.2
Han	Intercent	ted	J	26	
ידואו וכ	I Intercept S/AVERAC	::Ca		2//15 1	N2//11 0
UIVI	HAVERAC	۱Ľ		7/41.3 l	02/41.0
	UNTING A				
	_TIES/YAR				
<b>EUMB</b>	LES/BALL	LOST		42/16	22/10
	HDOWNS			31	42
	hing			10	12
					20
	sing			19	
Keti	urns			2	10
core	By Quart	ers 1	2	3 40	OTTotal
	HINS			4 103	0 275
	NENTS			14 103	0 2/5
JFFU	INCINIO	. /7	ל סט	J 72	0 334
RUSHI	NG	NO.	YDS.	AVG.	LG TD
		132	523	4.0	35t 6
		109	388		34 3
				3.6	
		46	141	3.1	53 0
Chamb	oers	9	76	8.4	24 0
Gordo	n	35	64	1.8	11 0
	r	12	59	4.9	26 0
		19	53	2.8	15 0
UISEV					
Conrac	b	2 14	18 13	9.0 0.9	15 0 7t 1

18 9.0 15 7t 0

13 9 0.9

2.3 3 0

3.0 3 0

4

Konrad ..... Feeley ..... 14

King.....

Turk .....

1

Booker	1	-8	-8.0	-8	0
DOLPHINS OPPONENTS	384 539	1339 2302	3.5 4.3	53 62	10 12
RECEIVING	NO.	YDS.	AVG.	LG	TD
McMichael	73	791	10.8	42t	4
Chambers	69	898	13.0	76t	7
Booker	50	638	12.8	45	1
Thompson	23	359	15.6	36	4
Morris	22	124	5.6	24	0
Gilmore	15 13	206	13.7	37	1
Lee	13	110 75	8.5 5.8	15t 20	1
Minor Gordon	13	74	5.7	20	0
Konrad	8	69	8.6	20t	1
Martin	4	15	3.8	7	ò
Henry	3	12	4.0	7	Ō
Bellamy	1	8	8.0	8	0
King	1	8	8.0	8	0
Easlick	1	4	4.0	4	0
DOLPHINS	309	3391	11.0	76t	19
OPPONENTS	244	2815	11.5	69t	20
INTERCEPTIONS		YDS.	AVG.	LG	TD
Freeman	4	59	14.8	47	0
Knight	4	32	8.0	32	0
Surtain	4	2	0.5	2	0
Ayanbadejo	1	2	2.0	2	0
J. Williams	1	0 -3	0.0	0 -3	0
Taylor  DOLPHINS	15	92	-3.0	47	0
OPPONENTS			6.1		-
OFF CINEIN 13	26	464	17.8	66t	8
PUNTING	NO.	YDS.	AVG.	LG	BK
PUNTING Turk	NO. 98	YDS. 4088	<b>AVG</b> . 41.7	<b>LG</b> 67	<b>BK</b>
PUNTING Turk	NO. 98 1	YDS. 4088 19	<b>AVG.</b> 41.7 19.0	<b>LG</b> 67 19	<b>BK</b> 0 0
PUNTING Turk	NO. 98	YDS. 4088	<b>AVG</b> . 41.7	<b>LG</b> 67	<b>BK</b>
PUNTING Turk Mare DOLPHINS	NO. 98 1	YDS. 4088 19 4107	41.7 19.0 41.5	67 19 67 63	0 0 0
PUNTING Turk Mare DOLPHINS OPPONENTS PUNT RET.	98 1 99 102	YDS. 4088 19 4107 4177	41.7 19.0 41.5 41.0	67 19 67 63	0 0 0 0
PUNTING Turk	98 1 99 102 NO.	YDS. 4088 19 4107 4177 YDS.	41.7 19.0 41.5 41.0	67 19 67 63	0 0 0 0
PUNTING Turk	98 1 99 102 NO.	YDS. 4088 19 4107 4177 YDS. 464	41.7 19.0 41.5 41.0 AVG.	LG 67 19 67 63 LG	0 0 0 0 0
PUNTING Turk Mare DOLPHINS OPPONENTS  PUNT RET. Welker Brightful Gilmore DOLPHINS	NO.  98 1 99 102  NO.  43 9 0 52	YDS. 4088 19 4107 4177 YDS. 464 89 11	AVG. 41.7 19.0 41.5 41.0 AVG. 10.8 9.9 -	LG 67 19 67 63 LG 71 36 11 71	0 0 0 0 TD 0 0
PUNTING Turk	NO.  98 1 99 102  NO.  43 9 0	YDS. 4088 19 4107 4177 YDS. 464 89 11	AVG. 41.7 19.0 41.5 41.0 AVG. 10.8 9.9 - 10.8 5.7	LG 67 19 67 63 LG 71 36 11	BK 0 0 0 0 TD 0 0 0 0
PUNTING Turk	NO.  98 1 99 102  NO.  43 9 0 52 45  NO.	YDS. 4088 19 4107 4177 YDS. 464 89 11 564 258 YDS.	AVG. 41.7 19.0 41.5 41.0 AVG. 10.8 9.9 - 10.8 5.7 AVG.	LG 67 19 67 63 LG 71 36 11 71 24	BK 0 0 0 0 0 0 0 0 0 0 0 0 0 0 0 0 0 0 0
PUNTING Turk Mare DOLPHINS OPPONENTS PUNT RET. Welker Brightful Gilmore DOLPHINS OPPONENTS KICKOFF RET. Welker Welker	NO. 98 1 99 102 NO. 43 9 0 52 45 NO.	YDS. 4088 19 4107 4177 YDS. 464 89 11 564 258 YDS.	AVG. 41.7 19.0 41.5 41.0 AVG. 10.8 9.9 - 10.8 5.7 AVG. 23.0	LG 67 19 67 63 LG 71 36 11 71 24 LG	BK   0   0   0   0   0   0   0   0   0
PUNTING Turk Mare DOLPHINS OPPONENTS PUNT RET. Welker Brightful Gilmore DOLPHINS OPPONENTS KICKOFF RET. Welker Brightful	NO. 98 1 99 102 NO. 43 9 0 52 45 NO. 57 5	YDS. 4088 19 4107 4177  YDS. 464 89 11 564 258  YDS. 1313 126	AVG. 41.7 19.0 41.5 41.0 AVG. 10.8 9.9 - 10.8 5.7 AVG. 23.0 25.2	LG 67 19 67 63 LG 71 36 11 71 24 LG 95t 32	BK 0 0 0 0 0 0 0 0 0 0 0 0 0 0 0 0 0 0 0
PUNTING Turk	NO. 98 1 1 102 NO. 43 9 0 52 45 NO. 57 5 5	YDS. 4088 19 4107 4177  YDS. 464 89 11 564 258  YDS. 1313 126 114	AVG. 41.7 19.0 41.5 41.0 AVG. 10.8 9.9 - 10.8 5.7 AVG. 23.0 25.2 22.8	LG 67 19 67 63 LG 71 36 11 71 24 LG 95t 32 53	BK   0   0   0   0   0   0   0   0   0
PUNTING Turk Mare	NO. 98 1 99 102 NO. 43 9 0 52 45 NO. 57 5 1	YDS. 4088 19 4107 4177  YDS. 464 89 11 564 258  YDS. 1313 126 114 27	AVG. 41.7 19.0 41.5 41.0 AVG. 10.8 9.9 - 10.8 5.7 AVG. 23.0 25.2 22.8 27.0	LG 67 19 67 63 LG 11 71 24 LG 95t 32 53 27	BK 0 0 0 0 0 0 0 0 0 0 0 0 0 0 0 0 0 0 0
PUNTING Turk Mare DOLPHINS OPPONENTS PUNT RET. Welker Brightful Gilmore DOLPHINS OPPONENTS KICKOFF RET. Welker Brightful Gilmore Morris Poole	NO. 98 1 99 102 NO. 43 9 0 52 45 NO. 57 5 1 1	YDS. 4088 19 4107 4177  YDS. 464 89 11 564 258  YDS. 1313 126 114 27 22	AVG. 41.7 19.0 41.5 41.0 AVG. 10.8 9.9 - 10.8 5.7 AVG. 23.0 25.2 22.8 27.0 22.0	LG 67 19 67 63 LG 71 36 11 71 24 LG 95t 32 53 27 22	BK 0 0 0 0 0 0 0 0 0 0 0 0 0 0 0 0 0 0 0
PUNTING Turk Mare DOLPHINS PUNT RET. Welker Brightful Gilmore DOLPHINS OPPONENTS KICKOFF RET. Welker Brightful Gilmore Morris Poole Myrick	NO. 98 1 1 99 102 NO. 43 9 0 52 45 NO. 57 5 5 1 1 1 1 1	YDS. 4088 19 4107 4177 YDS. 464 89 11 564 258 YDS. 1313 126 114 27 22 58	AVG. 41.7 19.0 41.5 41.0 AVG. 10.8 9.9 - 10.8 5.7 AVG. 23.0 25.2 22.8 27.0 22.0 58.0	LG 67 19 67 63 LG 71 36 11 71 24 LG 95t 32 27 22 58	BK 0 0 0 0 0 0 0 0 0 0 0 0 0 0 0 0 0 0 0
PUNTING Turk Mare DOLPHINS OPPONENTS PUNT RET. Welker Brightful Gilmore DOLPHINS OPPONENTS KICKOFF RET. Welker Brightful Gilmore Morris Poole	NO. 98 1 99 102 NO. 43 9 0 52 45 NO. 57 5 1 1	YDS. 4088 19 4107 4177  YDS. 464 89 11 564 258  YDS. 1313 126 114 27 22	AVG. 41.7 19.0 41.5 41.0 AVG. 10.8 9.9 - 10.8 5.7 AVG. 23.0 25.2 22.8 27.0 22.0	LG 67 19 67 63 LG 71 36 11 71 24 LG 95t 32 53 27 22	BK 0 0 0 0 0 0 0 0 0 0 0 0 0 0 0 0 0 0 0
PUNTING Turk Mare	NO. 98 1 99 102 NO. 43 9 0 52 45 NO. 57 5 1 1 70 51	YDS. 4088 4107 4177 YDS. 464 89 11 564 258 YDS. 1313 126 114 27 22 58 1660	AVG. 41.7 19.0 41.5 41.0 10.8 9.9 - 10.8 5.7 AVG. 23.0 25.2 22.8 27.0 22.0 58.0 21.8	LG 67 19 67 63 LG 71 36 11 71 24 LG 95t 32 27 22 58 95t	BK 0 0 0 0 0 0 0 0 0 0 0 0 0 0 0 0 0 0 0
PUNTING Turk Mare DOLPHINS OPPONENTS PUNT RET. Welker Brightful Gilmore DOLPHINS OPPONENTS KICKOFF RET. Welker Brightful Gilmore Wyrick Wyrick DOLPHINS OPPONENTS SCORING Ru	98 1 1 99 99 102 NO. 43 9 0 52 45 NO. 57 5 5 1 1 700 51 Pa I 0	YDS. 4088 19 4107 4177  YDS. 464 89 11 564 258  YDS. 1313 126 114 27 22 58 1660 11114	AVG. 41.5 41.0 AVG. 10.8 9.9 - 10.8 5.7 AVG. 23.0 25.2 22.8 27.0 23.7 21.8	LG 67 19 67 63 LG 71 36 11 71 24 LG 95t 32 53 27 22 58 95t 104t 5	BK 0 0 0 0 0 0 0 0 0 0 0 0 0 0 0 0 0 0 0
PUNTING Turk Mare DOLPHINS OPPONENTS  PUNT RET. Welker Brightful Gilmore DOLPHINS OPPONENTS  KICKOFF RET. Welker Brightful Gilmore Morris Poole Myrick DOLPHINS OPPONENTS  SCORING Ru Mare Mare	98 1 99 102 NO. 43 9 0 52 45 NO. 57 5 5 1 1 1 70 51 Pa I 0 7	YDS. 4088 19 4107 4177 YDS. 464 89 11 564 258 126 114 27 58 1660 11114 Rt PAX 0 18/18 0 0 0/0	AVG. 41.7 19.0 41.5 41.0 AVG. 10.8 9.9 - 10.8 5.7 AVG. 23.0 22.0 22.0 22.0 22.0 23.7 21.8 F G	LG 67 19 63 LG 71 36 11 71 24 LG 95t 32 53 27 22 58 95t 104:	BK 0 0 0 0 0 0 0 0 0 0 0 0 0 0 0 0 0 0 0
PUNTING Turk Mare	NO. 98 1 99 102 NO. 43 9 0 52 45 NO. 57 55 1 1 70 70 7 7	YDS. 4088 19 4107 4177  YDS. 464 89 11 564 258  YDS. 1313 126 114 27 22 58 1660 1114 RR PA 0 18/18 0 0 0 0/0	AVG. 10.8 9.9 - 10.8 5.7 AVG. 23.0 23.0 23.7 21.8 F FG 3 12/16 0 0/00	LG 67 199 67 63 111 71 24 LG 95t 32 53 27 22 58 95t 104 5 2 7 100 100 100 100 100 100 100 100 100 1	BK   0   0   0   0   0   0   0   0   0
PUNTING Turk Mare DOLPHINS Welker Brightful Gilmore DOLPHINS OPPONENTS  KICKOFF RET. Welker Brightful Gilmore Morris POPONENTS  SCORING RU Mare Morris OPPONENTS	NO. 98 1 99 102 NO. 43 9 0 52 45 NO. 57 5 1 1 0 7 0 4	YDS. 4088 19 4107 4177 YDS. 464 258 1114 27 22 58 1660 11114 Rt PA 0 0 18/18 0 0 0/00 0 0 0/00 0 0 0/00 11 11 11 11 11 11 11 11 11 11 11 11 1	41.7 19.0 41.5 41.0 10.8 9.9 10.8 5.7 23.0 25.2 22.0 22.0 22.0 22.0 22.0 22.0 22	LG 67 19 67 63 LG 71 36 11 24 LG 95t 32 27 22 58 95t 104; S 2 0 0 0 0 1	BK 0 0 0 0 0 0 0 0 0 0 0 0 0 0 0 0 0 0 0
PUNTING Turk Mare	NO. 98 1 99 102 NO. 43 9 0 52 45 NO. 57 5 1 1 1 0 7 0 4	YDS. 4088 19 4107 4177  YDS. 464 89 11 564 258  YDS. 1313 126 114 27 22 58 1660 1114 RR PA 0 18/18 0 0 0 0/0	AVG. 10.8 9.9 10.8 5.7 AVG. 23.0 25.2 22.8 27.0 22.0 23.7 21.8 3 12/16 0 0/0 0 0/0 0 0/0	LG 67 199 67 63 111 71 24 LG 95t 32 53 27 22 58 95t 104 5 2 7 100 100 100 100 100 100 100 100 100 1	BK   0   0   0   0   0   0   0   0   0

Booker	1	-8	-8.0	-8	0	Booker 0 1 0 0/0 0/0 0 0 6
DOLPHINS	384	1339	3.5	53	10	Feeley 1 0 0 0/0 0/0 0 6
<b>OPPONENTS</b>	539	2302	4.3	62	12	Gilmore 0 1 0 0/0 0/0 0 0 6
						Konrad 0 1 0 0/0 0/0 0 0 6
RECEIVING	NO.	YDS.	AVG.	LG	TD	Lee 0 1 0 0/0 0/0 0 0 6 Pope 0 0 1 0/0 0/0 0 0 6
McMichael	73	791	10.8	42t	4	Knight 0 0 0 0/0 0/0 1 0 2
Chambers	69	898	13.0	76t	7	DOLPHINS 10 19 2 26/27 19/23 1 2275
Booker Thompson	50 23	638 359	12.8 15.6	45 36	1	OPPONENTS12 20 10 42/42 20/28 0 0354
Morris	22	124	5.6	24	0	
Gilmore	15	206	13.7	37	1	FIELD GOALS 1-19 20-29 30-3940-4950+
Lee	13	110	8.5	15t	1	Mare 0/0 1/2 6/7 3/4 2/3
Minor	13	75	5.8	20	0	Bryant 0/0 1/1 0/0 2/2 0/0
Gordon	13	74	5.7	20	0	Gramatica 0/0 2/2 1/1 0/0 0/0
Konrad Martin	8	69 15	8.6 3.8	20t 7	1	Welker 0/0 1/1 0/0 0/0 0/0
Henry	3	12	4.0	7	0	DOLPHINS 0/0 5/6 7/8 5/6 2/3 OPPONENTS 2/2 5/5 4/7 6/11 3/3
Bellamy	1	8	8.0	8	0	OFFONEINTS 2/2 5/5 4/7 6/11 5/3
King	1	8	8.0	8	0	TWO-POINT CONVERSIONS
Easlick	1	4	4.0	4	0	Chambers 1, McMichael 1.
DOLPHINS	309	3391	11.0	76t		DOLPHINS 2-4, OPPONENTS 0-0
OPPONENTS	244	2815	11.5	69t	20	DOLITINGS 2-4, OTT ONLINES 0-0
INTERCEPTIONS	NO.	YDS.	AVG.	LG	TD	SACKS
Freeman	4	59	14.8	47	0	Taylor 9.5, D. Bowens 7.0, Zgonina 5.0,
Knight	4	32	8.0	32	0	Taylor 9.5, D. Bowens 7.0, Zgonina 5.0, Romero 3.5, Pope 2.0, Thomas 2.0, J. Williams
Surtain	4	2	0.5	2	0	2.0, Ahanotu TM 1.0, Edwards TM 1.0, Poole
Ayanbadejo	1	2	2.0	2	0	1.0, Seau 1.0, Surtain 1.0.
J. Williams	1	0	0.0	0	0	DOLPHINS 36.0, OPPONENTS 52.0
Taylor	1	-3	-3.0	-3	0	- CTA DTEDS
DOLPHINS OPPONENTS	15 26	92 464	6.1 17.8	47 66t	0 : 8	STARTERS
OFFONENTS	20	404	17.0	001	. 0	OFFENSE
						WR - Marty Booker (15) Bryan Gilmore (1)
PUNTING	NO.	YDS.	AVG.	LG	BK	WR – Marty Booker (15), Bryan Gilmore (1) LT – Damion McIntosh (14), Wade Smith (2)
Turk	98	4088	41.7	67	0	LT – Damion McIntosh (14), Wade Smith (2) LG – Jeno James (14), *Rex Hadnot (2)
Turk Mare	98 1	4088 19	41.7 19.0	67 19	0	LT – Damion McIntosh (14), Wade Smith (2) LG – Jeno James (14), *Rex Hadnot (2) C – Seth McKinney (16)
Turk Mare DOLPHINS	98 1 <b>99</b>	4088 19 <b>4107</b>	41.7 19.0 <b>41.5</b>	67 19 <b>67</b>	0 0	LT – Damion McIntosh (14), Wade Smith (2) LG – Jeno James (14), *Rex Hadnot (2) C – Seth McKinney (16)
Turk Mare	98 1	4088 19	41.7 19.0	67 19	0	LT – Damion McIntosh (14), Wade Smith (2) LG – Jeno James (14), *Rex Hadnot (2) C – Seth McKinney (16) RG – Taylor Whitley (11), *Rex Hadnot (5) RT – John St. Clair (14), *Vernon Carey (2)
Turk Mare DOLPHINS	98 1 <b>99</b>	4088 19 <b>4107</b>	41.7 19.0 <b>41.5</b>	67 19 <b>67</b>	0 0	LT – Damion McIntosh (14), Wade Smith (2) LG – Jeno James (14), *Rex Hadnot (2) C – Seth McKinney (16) RG – Taylor Whitley (11), *Rex Hadnot (5) RT – John St. Clair (14), *Vernon Carey (2) TE – Randy McMichael (16) WR – Chris Chambers (15), Bryan Gilmore (1)
Turk Mare DOLPHINS OPPONENTS PUNT RET.	98 1 99 102	4088 19 <b>4107</b> <b>4177</b>	41.7 19.0 41.5 41.0	67 19 <b>67</b> <b>63</b>	0 0 0	LT – Damion McIntosh (14), Wade Smith (2) LG – Jeno James (14), *Rex Hadnot (2) C – Seth McKinney (16) RG – Taylor Whitley (11), *Rex Hadnot (5) RT – John St. Clair (14), *Vernon Carey (2) TE – Randy McMichael (16) WR – Chris Chambers (15), Bryan Gilmore (1) QB – A.J. Feeley (8), Jay Fiedler (7), Sage
Turk Mare DOLPHINS OPPONENTS  PUNT RET. Welker Brightful	98 1 99 102 NO. 43 9	4088 19 4107 4177 YDS. 464 89	41.7 19.0 41.5 41.0	67 19 67 63 LG 71 36	0 0 0 0 TD	LT – Damion McIntosh (14), Wade Smith (2) LG – Jeno James (14), *Rex Hadnot (2) C – Seth McKinney (16) RG – Taylor Whitley (11), *Rex Hadnot (5) RT – John St. Clair (14), *Vermon Carey (2) TE – Randy McMichael (16) WR – Chris Chambers (15), Bryan Gilmore (1) QB – A.J. Feeley (8), Jay Fiedler (7), Sage Rosenfels (1)
Turk Mare DOLPHINS OPPONENTS  PUNT RET. Welker Brightful Gilmore	98 1 99 102 NO. 43 9 0	4088 19 4107 4177 YDS. 464 89 11	41.7 19.0 41.5 41.0 AVG. 10.8 9.9	67 19 <b>67</b> <b>63</b> <b>LG</b> 71 36 11	0 0 0 0 TD	LT – Damion McIntosh (14), Wade Smith (2) LG – Jeno James (14), *Rex Hadnot (2) C – Seth McKinney (16) RG – Taylor Whitley (11), *Rex Hadnot (5) RT – John St. Clair (14), *Vernon Carey (2) TE – Randy McMichael (16) WR – Chris Chambers (15), Bryan Gilmore (1) CB – A.J. Feeley (8), Jay Fiedler (7), Sage Rosenfels (1) RB – Sammy Morris (8), Travis Minor (4),
Turk Mare  DOLPHINS  OPPONENTS  PUNT RET.  Welker  Brightful  Gilmore  DOLPHINS	98 1 99 102 NO. 43 9 0	4088 19 4107 4177 YDS. 464 89 11	41.7 19.0 41.5 41.0 AVG. 10.8 9.9 -	67 19 67 63 LG 71 36 11	0 0 0 0 TD 0 0	LT – Damion McIntosh (14), Wade Smith (2) LG – Jeno James (14), *Rex Hadnot (2) C – Seth McKinney (16) RG – Taylor Whitley (11), *Rex Hadnot (5) RT – John St. Clair (14), *Vermon Carey (2) TE – Randy McMichael (16) WR – Chris Chambers (15), Bryan Gilmore (1) QB – A.J. Feeley (8), Jay Fiedler (7), Sage Rosenfels (1)
Turk Mare DOLPHINS OPPONENTS  PUNT RET. Welker Brightful Gilmore	98 1 99 102 NO. 43 9 0	4088 19 4107 4177 YDS. 464 89 11	41.7 19.0 41.5 41.0 AVG. 10.8 9.9	67 19 <b>67</b> <b>63</b> <b>LG</b> 71 36 11	0 0 0 0 TD	LT – Damion McIntosh (14), Wade Smith (2) LG – Jeno James (14), *Rex Hadnot (2) C – Seth McKinney (16) RG – Taylor Whitley (11), *Rex Hadnot (5) RT – John St. Clair (14), *Vemon Carey (2) TE – Randy McMichael (16) WR – Chris Chambers (15), Bryan Gilmore (1) CB – A.J. Feeley (8), Jay Fiedler (7), Sage Rosenfels (1) RB – Sammy Morris (8), Travis Minor (4), Lamar Gordon (2), Leonard Henry (2) FB – *Doug Easlick (1), Rob Konrad (1), Jamar Martin (1)
Turk Mare	98 1 99 102 NO. 43 9 0 52 45	4088 19 4107 4177 YDS. 464 89 11	41.7 19.0 41.5 41.0 AVG. 10.8 9.9 -	67 19 67 63 LG 71 36 11	0 0 0 0 TD 0 0	LT – Damion McIntosh (14), Wade Smith (2) LG – Jeno James (14), *Rex Hadnot (2) C – Seth McKinney (16) RG – Taylor Whitley (11), *Rex Hadnot (5) RT – John St. Clair (14), *Vernon Carey (2) TE – Randy McMichael (16) WR – Chris Chambers (15), Bryan Gilmore (1) QB – A.J. Feeley (8), Jay Fiedler (7), Sage Rosenfels (1) RB – Sammy Morris (8), Travis Minor (4), Lamar Gordon (2), Leonard Henry (2) FB – *Doug Easlick (1), Rob Konrad (1), Jamar Martin (1) 3RD WR – Derrius Thompson (3)
Turk Mare DOLPHINS OPPONENTS PUNT RET. Welker Brightful Gilmore DOLPHINS OPPONENTS KICKOFF RET.	98 1 99 102 NO. 43 9 0 52 45	4088 19 4107 4177 YDS. 464 89 11 564 258	41.7 19.0 41.5 41.0 AVG. 10.8 9.9 - 10.8 5.7	67 19 67 63 LG 71 36 11 71 24	0 0 0 0 TD 0 0 0	LT – Damion McIntosh (14), Wade Smith (2) LG – Jeno James (14), *Rex Hadnot (2) C – Seth McKinney (16) RG – Taylor Whitley (11), *Rex Hadnot (5) RT – John St. Clair (14), *Vemon Carey (2) TE – Randy McMichael (16) WR – Chris Chambers (15), Bryan Gilmore (1) CB – A.J. Feeley (8), Jay Fiedler (7), Sage Rosenfels (1) RB – Sammy Morris (8), Travis Minor (4), Lamar Gordon (2), Leonard Henry (2) FB – *Doug Easlick (1), Rob Konrad (1), Jamar Martin (1)
Turk Mare	98 1 99 102 NO. 43 9 0 52 45 NO. 57 57	4088 19 4107 4177 YDS. 464 89 11 564 258 YDS.	41.7 19.0 41.5 41.0 AVG. 10.8 9.9 - 10.8 5.7 AVG. 23.0 25.2	67 19 67 63 LG 71 36 11 71 24 LG 95t 32	0 0 0 0 TD 0 0 0	LT – Damion McIntosh (14), Wade Smith (2) LG – Jeno James (14), *Rex Hadnot (2) C – Seth McKinney (16) RG – Taylor Whitley (11), *Rex Hadnot (5) RT – John St. Clair (14), *Vernon Carey (2) TE – Randy McMichael (16) WR – Chris Chambers (15), Bryan Gilmore (1) QB – A.J. Feeley (8), Jay Fiedler (7), Sage Rosenfels (1) RB – Sammy Morris (8), Travis Minor (4), Lamar Gordon (2), Leonard Henry (2) FB – *Doug Easlick (1), Rob Konrad (1), Jamar Martin (1) 3RD WR – Derrius Thompson (3)
Turk Mare OPPONENTS Welker OPPONENTS Welker OPPONENTS Welker OPPONENTS KICKOFF RET. Welker Brightful Gilmore Dolphins SICKOFF RET. Welker Gilmore OFPONENTS Gilmore OFFONENTS SIGNET Welker OFFONENTS OFFONENTS Welker OFFONENTS O	98 1 99 102 NO. 43 9 0 52 45 NO. 57 5 5	4088 19 4107 4177 YDS. 464 89 11 564 258 YDS. 1313 126 114	41.7 19.0 41.5 41.0 AVG. 10.8 9.9 - 10.8 5.7 AVG. 23.0 25.2 22.8	67 19 67 63 LG 71 36 11 71 24 LG 95t 32 53	0 0 0 0 TD 0 0 0 0 TD	LT – Damion McIntosh (14), Wade Smith (2) LG – Jeno James (14), *Rex Hadnot (2) C – Seth McKinney (16) RG – Taylor Whitley (11), *Rex Hadnot (5) RT – John St. Clair (14), *Vermon Carey (2) TE – Randy McMichael (16) WR – Chris Chambers (15), Bryan Gilmore (1) QB – A.J. Feeley (8), Jay Fiedler (7), Sage Rosenfels (1) RB – Sammy Morris (8), Travis Minor (4), Lamar Gordon (2), Leonard Henry (2) FB – *Doug Easlick (1), Rob Konrad (1), Jamar Martin (1) 3RD WR – Derrius Thompson (3) 2ND TE – Donald Lee (10)  **DEFENSE** LDE – David Bowens (15), Jay Williams (1)
Turk Mare DOLPHINS OPPONENTS  PUNT RET. Welker Brightful Gilmore DOLPHINS OPPONENTS  KICKOFF RET. Welker Brightful Gilmore Morris Worris OPPONENTS	98 1 99 102 NO. 43 9 0 52 45 NO. 57 5 5 1	4088 19 4107 4177 YDS. 464 89 11 564 258 YDS. 1313 126 114 27	41.7 19.0 41.5 41.0 AVG. 10.8 9.9 - 10.8 5.7 AVG. 23.0 25.2 22.8 27.0	67 19 67 63 LG 71 36 11 71 24 LG 95t 32 53 27	0 0 0 0 0 0 0 0 0 0 0 0 0 0 0	LT – Damion McIntosh (14), Wade Smith (2) LG – Jeno James (14), *Rex Hadnot (2) C – Seth McKinney (16) RG – Taylor Whitley (11), *Rex Hadnot (5) RT – John St. Clair (14), *Vernon Carey (2) TE – Randy McMichael (16) WR – Chris Chambers (15), Bryan Gilmore (1) OB – A.J. Feeley (8), Jay Fiedler (7), Sage Rosenfels (1) RB – Sammy Morris (8), Travis Minor (4), Lamar Gordon (2), Leonard Henry (2) FB – *Doug Easlick (1), Rob Konrad (1), Jamar Martin (1) 3RD WR – Derrius Thompson (3) 2ND TE – Donald Lee (10)  DEFENSE LDE – David Bowens (15), Jay Williams (1) LDT – Bryan Robinson (10), Jeff Zgonina (4),
Turk Mare DOLPHINS OPPONENTS  PUNT RET. Welker Brightful Gilmore DOLPHINS OPPONENTS  KICKOFF RET. Welker Brightful Gilmore Morris Poole Poole	98 1 99 102 NO. 43 9 0 52 45 NO. 57 5 5 1 1	4088 19 4107 4177 YDS. 464 89 11 564 258 YDS. 1313 126 114 27 22	41.7 19.0 41.5 41.0 AVG. 10.8 9.9 - 10.8 5.7 AVG. 23.0 25.2 22.8 27.0 22.0	67 19 67 63 LG 71 36 11 71 24 LG 95t 32 53 27 22	0 0 0 0 0 0 0 0 0 0 0 0 0 0 0	LT – Damion McIntosh (14), Wade Smith (2) LG – Jeno James (14), *Rex Hadnot (2) C – Seth McKinney (16) RG – Taylor Whitley (11), *Rex Hadnot (5) RT – John St. Clair (14), *Vermon Carey (2) TE – Randy McMichael (16) WR – Chris Chambers (15), Bryan Gilmore (1) QB – A.J. Feeley (8), Jay Fiedler (7), Sage Rosenfels (1) RB – Sammy Morris (8), Travis Minor (4), Lamar Gordon (2), Leonard Henry (2) FB – *Doug Easlick (1), Rob Konrad (1), Jamar Martin (1) 3RD WR – Derrius Thompson (3) 2ND TE – Donald Lee (10)  DEFENSE LDE – David Bowens (15), Jay Williams (1) LDT – Bryan Robinson (10), Jeff Zgonina (4), Tim Bowens (2)
Turk Mare DOLPHINS OPPONENTS  PUNT RET. Welker Brightful Gilmore DOLPHINS OPPONENTS  KICKOFF RET. Welker Brightful Gilmore Welker Brightful Gilmore Welker Brightful Gilmore Morris Poole Wyrick Wyrick Wyrick	98 1 99 102 NO. 43 9 0 52 45 NO. 57 5 5 1 1 1	4088 19 4107 4177 YDS. 464 89 11 564 258 YDS. 1313 126 114 27 22 58	41.7 19.0 41.5 41.0 10.8 9.9 - 10.8 5.7 AVG. 23.0 25.2 22.8 27.0 22.0 58.0	67 19 67 63 LG 71 36 11 71 24 LG 95t 32 53 27 22 58	0 0 0 0 0 0 0 0 0 0 0 0 0 0 0 0 0	LT – Damion McIntosh (14), Wade Smith (2) LG – Jeno James (14), *Rex Hadnot (2) C – Seth McKinney (16) RG – Taylor Whitley (11), *Rex Hadnot (5) RT – John St. Clair (14), *Vemon Carey (2) TE – Randy McMichael (16) WR – Chris Chambers (15), Bryan Gilmore (1) CB – A.J. Feeley (8), Jay Fiedler (7), Sage Rosenfels (1) RB – Sammy Morris (8), Travis Minor (4), Lamar Gordon (2), Leonard Henry (2) FB – 'Doug Easlick (1), Rob Konrad (1), Jamar Martin (1) 3RD WR – Derrius Thompson (3) 2ND TE – Donald Lee (10)  DEFENSE LDE – David Bowens (15), Jay Williams (1) LDT – Bryan Robinson (10), Jeff Zgonina (4), Tim Bowens (2) RDT – Jeff Zgonina (10), Bryan Robinson (3),
Turk Mare DOLPHINS OPPONENTS  PUNT RET. Welker Brightful Gilmore DOLPHINS OPPONENTS  KICKOFF RET. Welker Brightful Gilmore Morris Poole Poole	98 1 99 102 NO. 43 9 0 52 45 NO. 57 5 5 1 1	4088 19 4107 4177 YDS. 464 89 11 564 258 YDS. 1313 126 114 27 22	41.7 19.0 41.5 41.0 AVG. 10.8 9.9 - 10.8 5.7 AVG. 23.0 25.2 22.8 27.0 22.0	67 19 67 63 LG 71 36 11 71 24 LG 95t 32 53 27 22	0 0 0 0 0 0 0 0 0 0 0 0 0 0 0 0 0 0 0	LT – Damion McIntosh (14), Wade Smith (2) LG – Jeno James (14), *Rex Hadnot (2) C – Seth McKinney (16) RG – Taylor Whitley (11), *Rex Hadnot (5) RT – John St. Clair (14), *Vernon Carey (2) TE – Randy McMichael (16) WR – Chris Chambers (15), Bryan Gilmore (1) QB – A.J. Feeley (8), Jay Fiedler (7), Sage Rosenfels (1) RB – Sammy Morris (8), Travis Minor (4), Lamar Gordon (2), Leonard Henry (2) FB – *Doug Easlick (1), Rob Konrad (1), Jamar Martin (1) 3RD WR – Derrius Thompson (3) 2ND TE – Donald Lee (10)  **DEFENSE** LDE – David Bowens (15), Jay Williams (1) LDT – Bryan Robinson (10), Jeff Zgonina (4), Tim Bowens (2)
Turk Mare DOLPHINS OPPONENTS  PUNT RET. Welker Brightful Gilmore DOLPHINS OPPONENTS  KICKOFF RET. Welker Brightful Gilmore Morris Poole Wyrick DOLPHINS OPPONENTS	98 1 99 102 NO. 43 9 0 52 45 NO. 57 5 5 1 1 1 70 51	4088 19 4107 4177 YDS. 464 89 11 564 258 YDS. 1313 126 114 27 22 58 1660 1114	41.7 19.0 41.5 41.0 AVG. 10.8 9.9 - - 10.8 5.7 AVG. 23.0 25.2 22.8 27.0 22.0 58.0 23.7 21.8	67 19 67 63 LG 71 36 11 71 24 LG 95t 32 27 53 27 22 58 95t 104	0 0 0 0 0 0 0 0 0 0 0 0 0 0 0 0 0 0 0	LT – Damion McIntosh (14), Wade Smith (2) LG – Jeno James (14), *Rex Hadnot (2) C – Seth McKinney (16) RG – Taylor Whitley (11), *Rex Hadnot (5) RT – John St. Clair (14), *Vemon Carey (2) TE – Randy McMichael (16) WR – Chris Chambers (15), Bryan Gilmore (1) CB – A.J. Feeley (8), Jay Fiedler (7), Sage Rosenfels (1) RB – Sammy Morris (8), Travis Minor (4), Lamar Gordon (2), Leonard Henry (2) FB – 'Doug Easlick (1), Rob Konrad (1), Jamar Martin (1) 3RD WR – Derrius Thompson (3) 2ND TE – Donald Lee (10)  DEFENSE LDE – David Bowens (15), Jay Williams (1) LDT – Bryan Robinson (10), Jeff Zgonina (4), Tim Bowens (2) RDT – Jeff Zgonina (10), Bryan Robinson (3), Larry Chester (2), Dario Romero (1) RDE – Jason Taylor (16) LIB – Morlon Greenwood (8), Junior Seau (8)
Turk Mare DOLPHINS OPPONENTS  PUNT RET. Welker Brightful Gilmore DOLPHINS OPPONENTS  KICKOFF RET. Welker Brightful Gilmore Morris Poole Wyrick DOLPHINS OPPONENTS  SCORING Ru	98 1 99 102 NO. 43 9 0 52 45 NO. 57 5 5 5 1 1 1 70 751	4088 19 4107 4177 YDS. 464 89 11 564 258 YDS. 1313 126 114 2 58 1660 1114	41.7 19.0 41.5 41.0 10.8 9.9 - 10.8 5.7 AVG. 23.0 25.2 22.8 27.0 22.0 58.0 21.8	67 19 67 63 LG 71 36 11 71 24 LG 95t 32 53 27 22 58 95t 104	0 0 0 0 0 0 0 0 0 0 0 0 0 0 0 0 0 0 0	LT – Damion McIntosh (14), Wade Smith (2) LG – Jeno James (14), *Rex Hadnot (2) C – Seth McKinney (16) RG – Taylor Whitley (11), *Rex Hadnot (5) RT – John St. Clair (14), *Vernon Carey (2) TE – Randy McMichael (16) WR – Chris Chambers (15), Bryan Gilmore (1) QB – A.J. Feeley (8), Jay Fiedler (7), Sage Rosenfels (1) RB – Sammy Morris (8), Travis Minor (4), Lamar Gordon (2), Leonard Henry (2) FB – *Doug Easlick (1), Rob Konrad (1), Jamar Martin (1) 3RD WR – Derrius Thompson (3) 2ND TE – Donald Lee (10)  DEFENSE LDE – David Bowens (15), Jay Williams (1) LDT – Bryan Robinson (10), Jeff Zgonina (4), Tim Bowens (2) RDT – Jeff Zgonina (10), Bryan Robinson (3), Larry Chester (2), Dario Romero (1) RDE – Jason Taylor (16) LLB – Morlon Greenwood (8), Junior Seau (8) MLB – Zach Thomas (13), *Derrick Pope (3)
Turk Mare OPPONENTS  PUNT RET. Welker OPPONENTS  PUNT RET. Welker OPPONENTS  KICKOFF RET. Welker OPPONENTS  KICKOFF RET. Welker OPPONENTS  KICKOFF RET. Welker OPPONENTS  KICKOFF RET. Welker OPPONENTS  KICKOFF RET. Welker OPPONENTS  KICKOFF RET. Welker OPPONENTS  KICKOFF RET. Welker OPPONENTS  KICKOFF RET. Welker OPPONENTS  KICKOFF RET. Welker OPPONENTS  SCORING RUMMARE OPPONENTS	98 1 99 102 NO. 43 9 0 52 45 NO. 57 5 5 5 1 1 1 7 0 51	4088 19 41077 4177 YDS. 464 89 111 564 258 YDS. 1313 126 114 27 22 58 1660 11114	41.7 19.0 41.5 41.0 AVG. 10.8 9.9 - 10.8 5.7 AVG. 23.0 22.2 22.8 27.0 22.0 23.7 21.8	67 19 67 63 71 36 11 71 24 LG 95t 32 53 27 22 25 58 95t 104	0 0 0 0 0 0 0 0 0 0 0 0 0 0 0 0 0 0 0	LT – Damion McIntosh (14), Wade Smith (2) LG – Jeno James (14), *Rex Hadnot (2) C – Seth McKinney (16) RG – Taylor Whitley (11), *Rex Hadnot (5) RT – John St. Clair (14), *Vermon Carey (2) TE – Randy McMichael (16) WR – Chris Chambers (15), Bryan Gilmore (1) QB – A.J. Feeley (8), Jay Fiedler (7), Sage Roserfels (1) RB – Sammy Morris (8), Travis Minor (4), Lamar Gordon (2), Leonard Henry (2) FB – *Doug Easlick (1), Rob Konrad (1), Jamar Martin (1) 3RD WR – Derrius Thompson (3) 2ND TE – Donald Lee (10)  **DEFENSE** LDE – David Bowens (15), Jay Williams (1) LDT – Bryan Robinson (10), Jeff Zgonina (4), Tim Bowens (2) RDT – Jeff Zgonina (10), Bryan Robinson (3), Larry Chester (2), Dario Romero (1) RDE – Jason Taylor (16) LIB – Morlon Greenwood (8), Junior Seau (8) MLB – Zach Thomas (13), **Derrick Pope (3) RLB – Morlon Greenwood (7), Eddie Moore (3),
Turk Mare DOLPHINS OPPONENTS  PUNT RET. Welker Brightful Gilmore OPPONENTS  KICKOFF RET. Welker Brightful Gilmore Morris Poole Wyrick DOLPHINS OPPONENTS  SCORING RU Mare OPPONENTS	98 1 99 102 NO. 43 9 0 52 45 NO. 57 5 5 1 1 1 70 51	4088 19 4107 4177 YDS. 464 89 111 564 258 YDS. 1313 126 114 27 22 58 1660 1114 Rt PA 0 18/11 0 0 0/16/11	41.7 19.0 41.5 41.0 10.8 9.9 -1 10.8 5.7 AVG. 23.0 22.0 22.0 22.0 22.0 22.0 22.0 23.7 21.8	67 19 67 63 71 36 11 71 24 LG 95t 32 53 27 22 58 95t 104 S 2 0 0 0 1	0 0 0 0 0 0 0 0 0 0 0 0 0 0 0 0 0 0 0	LT – Damion McIntosh (14), Wade Smith (2) LG – Jeno James (14), *Rex Hadnot (2) C – Seth McKinney (16) RG – Taylor Whitley (11), *Rex Hadnot (5) RT – John St. Clair (14), *Vernon Carey (2) TE – Randy McMichael (16) WR – Chris Chambers (15), Bryan Gilmore (1) CB – A.J. Feeley (8), Jay Fiedler (7), Sage Rosenfels (1) RB – Sammy Morris (8), Travis Minor (4), Lamar Gordon (2), Leonard Henry (2) FB – *Doug Easlick (1), Rob Konrad (1), Jamar Martin (1) 3RD WR – Derrius Thompson (3) 2ND TE – Donald Lee (10)  DEFENSE LDE – David Bowens (15), Jay Williams (1) LDT – Bryan Robinson (10), Jeff Zgonina (4), Tim Bowens (2) RDT – Jeff Zgonina (10), Bryan Robinson (3), Larry Chester (2), Dario Romero (1) RDE – Jason Taylor (16) LLB – Morlon Greenwood (8), Junior Seau (8) MLB – Zach Thomas (13), *Derrick Pope (3) RLB – Morlon Greenwood (7), Eddie Moore (3), Brendan Ayanbadejo (2)
Turk Mare DOLPHINS OPPONENTS  PUNT RET. Welker Brightful Gilmore DOLPHINS OPPONENTS  KICKOFF RET. Welker Brightful Gilmore Worker Brightful Gilmore OPPONENTS  KICKOFF RET. Welker OPPONENTS  SCORING RU	98 1 99 102 NO. 43 9 0 52 45 NO. 57 5 5 1 1 1 70 51	4088 19 41077 4177 4177 464 89 111 564 258 1126 114 27 22 58 1660 11114 14 70 0 18/11 0 0 0 0/0	41.7 19.0 41.5 41.0 AVG. 10.8 9.9 - 10.8 5.7 AVG. 23.0 25.2 22.8 22.8 22.0 22.0 23.7 21.8 5.7	67 19 67 63 71 36 11 71 24 LG 95t 32 27 22 58 95t 104 S 2 0 0 0 0 1 0 0	0 0 0 0 0 0 0 0 0 0 0 0 0 0 0 0 0 0 0	LT – Damion McIntosh (14), Wade Smith (2) LG – Jeno James (14), *Rex Hadnot (2) C – Seth McKinney (16) RG – Taylor Whitley (11), *Rex Hadnot (5) RT – John St. Clair (14), *Vemon Carey (2) TE – Randy McMichael (16) WR – Chris Chambers (15), Bryan Gilmore (1) QB – A.J. Feeley (8), Jay Fiedler (7), Sage Rosenfels (1) RB – Sammy Morris (8), Travis Minor (4), Lamar Gordon (2), Leonard Henry (2) FB – *Doug Easlick (1), Rob Konrad (1), Jamar Martin (1) 3RD WR – Derrius Thompson (3) 2ND TE – Donald Lee (10)  **DEFENSE** LDE – David Bowens (15), Jay Williams (1) LDT – Bryan Robinson (10), Jeff Zgonina (4), Tim Bowens (2) RDT – Jeff Zgonina (10), Bryan Robinson (3), Larry Chester (2), Dario Romero (1) RDE – Jason Taylor (16) LIB – Morlon Greenwood (8), Junior Seau (8) MIB – Zach Thomas (13), *Derrick Pope (3) RLB – Morlon Greenwood (7), Eddie Moore (3), Brendan Ayanbadejo (2) LCB – Patrick Surtain (15), *Will Poole (1)
Turk Mare DOLPHINS OPPONENTS  PUNT RET. Welker Brightful Gilmore DOLPHINS OPPONENTS  KICKOFF RET. Welker Brightful Gilmore Morris OPPONENTS  SCORING RU Mare OPPONENTS  SCORING RU Mare OPPONENTS  Chambers 6  McMichael 7	98 1 99 102 NO. 43 9 0 52 45 NO. 57 5 5 1 1 1 7 0 5 1 1 1 1 7 1 1 1 1 1 1 1 1 1 1 1 1 1 1	4088 19 4107 4177 YDS. 464 89 111 564 258 YDS. 1313 126 114 27 22 58 1660 1114 Rt PA 0 18/11 0 0 0/16/11	41.7 19.0 41.5 41.0 10.8 9.9 - 10.8 5.7 AVG. 23.0 25.2 22.0 22.0 22.0 22.0 23.7 21.8	67 19 67 63 71 36 11 71 24 LG 95t 32 53 27 22 58 95t 104 S 2 0 0 0 1	0 0 0 0 0 0 0 0 0 0 0 0 0 0 0 0 0 0 0	LT – Damion McIntosh (14), Wade Smith (2) LG – Jeno James (14), *Rex Hadnot (2) C – Seth McKinney (16) RG – Taylor Whitley (11), *Rex Hadnot (5) RT – John St. Clair (14), *Vernon Carey (2) TE – Randy McMichael (16) WR – Chris Chambers (15), Bryan Gilmore (1) CB – A.J. Feeley (8), Jay Fiedler (7), Sage Rosenfels (1) RB – Sammy Morris (8), Travis Minor (4), Lamar Gordon (2), Leonard Henry (2) FB – *Doug Easlick (1), Rob Konrad (1), Jamar Martin (1) 3RD WR – Derrius Thompson (3) 2ND TE – Donald Lee (10)  DEFENSE LDE – David Bowens (15), Jay Williams (1) LDT – Bryan Robinson (10), Jeff Zgonina (4), Tim Bowens (2) RDT – Jeff Zgonina (10), Bryan Robinson (3), Larry Chester (2), Dario Romero (1) RDE – Jason Taylor (16) LLB – Morlon Greenwood (8), Junior Seau (8) MLB – Zach Thomas (13), *Derrick Pope (3) RLB – Morlon Greenwood (7), Eddie Moore (3), Brendan Ayanbadejo (2)
Turk Mare DOLPHINS OPPONENTS  PUNT RET. Welker Brightful Gilmore DOLPHINS OPPONENTS  KICKOFF RET. Welker Brightful Gilmore Wyrick DOLPHINS OPPONENTS  SCORING RU Wyrick DOLPHINS OPPONENTS  SCORING RU Mare OPPONENTS GEORING Mare OPPONENTS GEORING Mare OPPONENTS GEORING Mare OPPONENTS GEORING GEORING GEORING GEORING Mare OPPONENTS GEORING	98 1 99 102 NO. 43 9 0 52 45 NO. 57 55 1 1 1 70 51 Pa I	4088 19 4107 4177 4177 4177 4564 258 464 258 705. 1313 1266 1114 27 22 258 1660 11114 70 0 18/1114 10 0 0 0 0/0 0 0 0 0 0 0 0 0 0 0 0 0 0 0	41.7 19.0 41.5 41.0 10.8 9.9 - 10.8 5.7 AVG. 23.0 225.2 22.8 27.0 25.0 23.7 21.8 F FG 0.0 0.0 0.0 0.0 0.0 0.0 0.0 0.0 0.0 0.	67 19 67 63 11 71 24 24 95t 32 27 22 58 95t 104 5 2 0 0 0 0 1 0 0 0 0 0 0	0 0 0 0 0 0 0 0 0 0 0 0 0 0 0 0 0 0 0	LT – Damion McIntosh (14), Wade Smith (2) LG – Jeno James (14), *Rex Hadnot (2) C – Seth McKinney (16) RG – Taylor Whitley (11), *Rex Hadnot (5) RT – John St. Clair (14), *Vemon Carey (2) TE – Randy McMichael (16) WR – Chris Chambers (15), Bryan Gilmore (1) QB – A.J. Feeley (8), Jay Fiedler (7), Sage Rosenfels (1) RB – Sammy Morris (8), Travis Minor (4), Lamar Gordon (2), Leonard Henry (2) FB – *Doug Easlick (1), Rob Konrad (1), Jamar Martin (1) 3RD WR – Derrius Thompson (3) 2ND TE – Donald Lee (10)  DEFENSE LDE – David Bowens (15), Jay Williams (1) LDT – Bryan Robinson (10), Jeff Zgonina (4), Tim Bowens (2) RDT – Jeff Zgonina (10), Bryan Robinson (3), Larry Chester (2), Dario Romero (1) RDE – Jason Taylor (16) LIB – Morlon Greenwood (7), Eddie Moore (3), Brendan Ayanbadejo (2) LCB – Patrick Surtain (15), *Will Poole (1) RCB – Sam Madison (16) SS – Sammy Knight (16) FS – Antuan Edwards (9), Arturo Freeman (7)
Turk Mare OPPONENTS  PUNT RET. Welker Brightful Gilmore DOLPHINS OPPONENTS  KICKOFF RET. Welker Gilmore OPPONENTS  KICKOFF RET. Welker Brightful Gilmore OPPONENTS  SCORING RUMPINS OPPONENTS  SCORING RUMPINS OPPONENTS  Mare OPPONENTS  Mare OPPONENTS ON Morris OPPONENTS  Morris OPPONENTS ON Morris OPPONENTS  SCORING RUMPINS OPPONENTS ON MORRIS OPPONENTS ON MORRIS OPPONENTS OP	98 1 99 102 NO. 43 9 0 52 45 NO. 57 5 5 5 1 1 1 7 0 0 7 7 0 0 7	4088 199 4107 4177 YDS. 464 89 111 564 258 258 126 114 27 22 58 1660 11114 0 0 0/0 0 0 0/0 0 0 0/0 0 0 0/0 0 0 0 0/0	41.7 19.0 41.5 41.0 8.8 9.9 - 10.8 5.7 AVG. 23.0 22.2 22.8 23.0 22.7 0 22.0 23.7 23.7 21.8 F FG 0 0/0 0 0/0 0 0/0 0 0/0 0 0/0 7 3/3	67 19 67 63 11 71 24 16 95t 32 72 22 58 95t 104 5 2 0 0 0 0 1 0 0 0 0 0 0 0 0 0	0 0 0 0 0 0 0 0 0 0 0 0 0 0 0 0 0 0 0	LT - Damion McIntosh (14), Wade Smith (2) LG - Jeno James (14), *Rex Hadnot (2) C - Seth McKinney (16) RG - Taylor Whitley (11), *Rex Hadnot (5) RT - John St. Clair (14), *Vernon Carey (2) TE - Randy McMichael (16) WR - Chris Chambers (15), Bryan Gilmore (1) QB - A.J. Feeley (8), Jay Fiedler (7), Sage Rosenfels (1) RB - Sammy Morris (8), Travis Minor (4), Lamar Gordon (2), Leonard Henry (2) FB - "Doug Easlick (1), Rob Konrad (1), Jamar Martin (1) 3RD WR - Derrius Thompson (3) 2ND TE - Donald Lee (10)  DEFENSE LDE - David Bowens (15), Jay Williams (1) LDT - Bryan Robinson (10), Jeff Zgonina (4), Tim Bowens (2) RDT - Jeff Zgonina (10), Bryan Robinson (3), Larry Chester (2), Dario Romero (1) RDE - Jason Taylor (16) LB - Morlon Greenwood (8), Junior Seau (8) MLB - Zach Thomas (13), *Derrick Pope (3) RLB - Morlon Greenwood (8), Junior Seau (8) Brendan Ayanbadejo (2) LCB - Patrick Surtain (15), *Will Poole (1) RCB - Samm Madison (16) SS - Sammy Knight (16)
Turk Mare DOLPHINS OPPONENTS  PUNT RET. Welker Brightful Gilmore DOLPHINS OPPONENTS  KICKOFF RET. Welker Brightful Gilmore Wyrick DOLPHINS OPPONENTS  SCORING RU Wyrick DOLPHINS OPPONENTS  SCORING RU Mare OPPONENTS GEORING Mare OPPONENTS GEORING Mare OPPONENTS GEORING Mare OPPONENTS GEORING GEORING GEORING GEORING Mare OPPONENTS GEORING	98 1 99 102 NO. 43 9 0 52 45 NO. 57 5 5 5 1 1 1 7 0 7 0 7 0 7 0 0 4 3 9 9 1 1 1 1 1 1 1 1 1 1 1 1 1 1 1 1 1	4088 19 4107 4177 4177 4177 4564 258 464 258 705. 1313 1266 1114 27 22 258 1660 11114 70 0 18/1114 10 0 0 0 0/0 0 0 0 0 0 0 0 0 0 0 0 0 0 0	41.7 19.0 41.5 41.0 10.8 9.9 - 10.8 5.7 AVG. 23.0 225.2 22.8 27.0 21.8 1 [F G] 5 3 12/16 3 1 2/16 3 1 0/0 0 0 0 0/0 0 0 0 0	67 19 67 63 LG 71 36 11 71 24 LG 95t 32 27 22 25 8 95t 104 0 0 0 0 0 0 0 0 0 0 0 0 0 0 0	0 0 0 0 0 0 0 0 0 0 0 0 0 0 0 0 0 0 0	LT – Damion McIntosh (14), Wade Smith (2) LG – Jeno James (14), *Rex Hadnot (2) C – Seth McKinney (16) RG – Taylor Whitley (11), *Rex Hadnot (5) RT – John St. Clair (14), *Vernon Carey (2) TE – Randy McMichael (16) WR – Chris Chambers (15), Bryan Gilmore (1) QB – A.J. Feeley (8), Jay Fiedler (7), Sage Rosenfels (1) RB – Sammy Morris (8), Travis Minor (4), Lamar Gordon (2), Leonard Henry (2) FB – *Doug Easlick (1), Rob Konrad (1), Jamar Martin (1) 3RD WR – Derrius Thompson (3) 2ND TE – Donald Lee (10)  DEFENSE LDE – David Bowens (15), Jay Williams (1) LDT – Bryan Robinson (10), Jeff Zgonina (4), Tim Bowens (2) RDT – Jeff Zgonina (10), Bryan Robinson (3), Larry Chester (2), Dario Romero (1) RDE – Jason Taylor (16) LIB – Morlon Greenwood (8), Junior Seau (8) MLB – Zach Thomas (13), *Derrick Pope (3) RLB – Morlon Greenwood (7), Eddie Moore (3), Brendan Ayanbadejo (2) LCB – Patrick Surtain (15), *Will Poole (1) RCB – Sam Madison (16) SS – Sammy Knight (16) FS – Antuan Edwards (9), Arturo Freeman (7)

onina (10),	Bryan	Robinson (3),	
Chester (2),	Dario	Romero (1)	

PASSING	ATT.	COMP.	YDS.	PCT.	TD	INT.	LG	SCK/LST	RATING
Feeley	356	191	1893	53.7	11	15	38	23/136	61.7
Fiedler	190	101	1186	53.2	7	8	71t	25/165	67.1
Rosenfels	39	16	264	41.0	1	3	76t	3/16	41.0
Booker	1	1	48	100.0	0	0	48	0/0	118.8
Morris	0	0	0	-	0	0	0	1/9	-
DOLPHINS OPPONENTS	586 434	309 244	3391 2815	52.7 56.2	19 20	26 15	76t 69t	52/326 36/223	62.5 76.9

## 2005 FINAL STATISTICS (9-7)

DATE	OPPONENT	SCORE	W/L	ATT.
9/11	DENVER	34-10	) W	72,324
9/18	at New York J	lets 7-17		77,918
9/25	CAROLINA	27-24		72,288
10/9	at Buffalo	14-20		72,160
10/16	at Tampa Bay			65,168
10/21	KANSAS CITY			68,350
10/30	at New Orlea		W	61,643
11/6	ATLANTA	10-17		72,187
11/13	NEW ENGLA			73,405
11/20 11/27	at Cleveland	0-22 33-21		72,773
12/4	at Oakland BUFFALO	24-23		49,097 72,051
12/4	at San Diego	23-21		65,026
12/18	N.Y. JETS	24-20		72,650
12/24	TENNESSEE	24-10		72,001
1/1	at New Engla			68,756
		110 20 20		
	STATISTICS	10	MIA.	OPP.
	L FIRST DOWN		274	319
	hing		93	94
	sing		159	183
	alty		22	42
	d Down: Made			95/236
	d Down Efficie		35.1	40.3
	irth Down: Mad		6/15	8/19
	irth Down Effic		40.0	42.1
PU551	ESSION AVERA L NET YARDS	\GE	27:25	32:35
			5198 324.9	5078
	rage Per Gam		1026	317.4 1078
100	al Plays			
AVE	rage Per Play		5.1	4.7
	ARDS RUSHÍN		1898	1771
	rage Per Gam		118.6	110.7
	al Rushes		444	480
	ARDS PASSIN		3300	3307
	rage Per Gam		206.3	206.7
	ked/Yards Lost			49/375
	ss Yards		3458	3682
	empts/Comple			549/323
	npletion Perce		52.3	58.8
	Intercepted .		16	14
PUNI:	S/AVERÅGE . UNTING AVER		9/43.1	92/43.0 92/37.0
INE I P	UNTING AVER	AUE0	7/37.0	
FLIMP	LTIES/YARDS LES/BALL LOS	132 T	71055	105/827
	HDOWNS		31/14	35/17 35
			34 11	35 11
	hing			
	sing		22 1	23
	urns			
Score	By Quarters	1 2	3 4	OTTotal

Score By Quarter	2	3	4 (	OTTotal	
DOLPHINS	44	78	57	139	0 318
OPPONENTS	94	67	71	85	0 317

RUSHING	NO.	YDS.	AVG.	LG	<u>TD</u>
Brown	207	907	4.4	65t	4
Williams	168	743	4.4	35	6
Chambers	12	92	7.7	61	0
Frerotte	27	61	2.3	14	0
Morris	16	58	3.6	9t	1
Minor	5	17	3.4	9	0
Rosenfels	6	15	2.5	12	0
Welker	1	5	5.0	5	0
Evans	1	0	0.0	0	0
D. Jones	1	0	0.0	0	0
DOLPHINS	444	1898	4.3	65t	11
OPPONENTS	480	1771	3.7	75t	11

RECEIVING	NO.	YDS.	AVG.	LG	TD
Chambers	82	1118	13.6	77t	11
McMichael	60	582	9.7	30t	5
Booker	39	686	17.6	60t	3
Brown	32	232	7.3	38	1
Welker	29	434	15.0	47	0
Williams	17	93	5.5	19	0
Diamond	8	54	6.8	18	0
Morris	8	54	6.8	18	0
Gilmore	5	105	21.0	44t	1
Boston	4	80	20.0	54	0
Evans	4	17	4.3	5	0
Holmes	1	2	2.0	2	0
Heller	1	1	1.0	1t	1
Minor	1	0	0.0	0	0
DOLPHINS	291	3458	11.9	77t	22
OPPONENTS	323	3682	11.4	60t	23

INTERCEPTIONS	NO.	YDS.	AVG.	LG	TD
Schulters	4	78	19.5	37	0
Tillman	3	38	12.7	22	Ö
Madison	2	11	5.5	11	0
Howard	1	5	5.0	5	0
Daniels	1	4	4.0	4	0
Bell	1	0	0.0	0	0
Spragan	1	0	0.0	0	0
Z. Thomas	1	0	0.0	0	0
DOLPHINS	14	136	9.7	37	0
OPPONENTS	16	127	7.9	33	0
PUNTING	NO.	YDS.	AVG.	LG	ВК
D. Jones	88	3827	43.5	63	0
Mare	1	8	8.0	8	0

PUNT RET.	NO.	YDS.	AVG.	LG	TD
Welker	43	390	9.1	47	(
DOLPHINS	43	390	9.1	47	(
OPPONENTS	46	227	4.9	37	(

89 3835 43.1

92 3957 43.0

0

DOLPHINS ..

OPPONENTS

KICKOFF RET.	NO.	YDS.	AVG.	LG	<u> 10</u>
Welker	61	1379	22.6	46	0
Gilmore	3	84	28.0	29	0
Minor	2	22	11.0	19	0
Bowens	1	5	5.0	5	0
Heller	1	11	11.0	11	0
DOLPHINS OPPONENTS	68 56	1501 1425	22.1 25.4	46 65	0

SCORING	Ru	Pa	Rt	PAI	FG	<u>১</u>	2	<u> 12</u>
Mare	0	0	0	33/33	25/30	0	0	108
Chambers	0	11	0	0/0	0/0	0	0	66
Williams	6	0	0	0/0	0/0	0	0	36
Brown	4	1	0	0/0	0/0	0	0	30
McMichael	0	5	0	0/0	0/0	0	0	30
Booker	0	3	0	0/0	0/0	0	0	18
Taylor	0	0	1	0/0	0/0	1	0	8
Gilmore	0	1	0	0/0	0/0	0	0	6
Heller	0	1	0	0/0	0/0	0	0	6
Morris	1	0	0	0/0	0/0	0	0	6
Carter	0	0	0	0/0	0/0	1	0	2
Howard	0	0	0	0/0	0/0	1	0	2

DOLPHINS 11 22 1 33/33 25/30 3 0 318 OPPONENTS11 23 1 31/32 24/24 1 1 317

FIELD GOALS	1-19	20-2	9 30-39	940-49	950+
Mare	0/0	9/10	9/12	6/6	1/2
DOLPHINS					
OPPONENTS	0/0	7/7	7/7	7/7	3/3

### TWO-POINT CONVERSIONS

#### CVCK

DOLPHINS 0-1, OPPONENTS 1-3

Taylor 12, Bowens 6, Carter 6, Holliday 5, Bell 3, Howard 2, T. Jones 2, Schulters 2, Z. Thomas 2, Traylor 2, Zgonina 2, Roth 1, Seau 1, Spragan 1, Wright 1, Team 1.

### **DOLPHINS 49.0, OPPONENTS 26.0**

### STARTERS

OFFENSE WR – Chris Chambers (16)

LT – Damion McIntosh (16) LG – Jeno James (16)

C – Seth McKinney (13), Rex Hadnot (3) RG – Rex Hadnot (13), Alonzo Ephraim (3) RT – Vernon Carey (14), Stockar McDougle (2)

TE – Randy McMichael (16)

WR – Marty Booker (12), Bryan Gilmore, (1) QB – Gus Frerotte (15), Sage Rosenfels (1)

RB – \*Ronnie Brown (13), Ricky Williams (3) FB – Darian Barnes (6), Heath Evans (2), Sammy Morris (2), \*Ronnie Brown (1)

2nd TE – Lorenzo Diamond (7) 3rd WR – Wes Welker (1)

#### DEFENS

LDE – Kevin Carter (16) LDT – Keith Traylor (13), Jeff Zgonina (3)

RDT - Vonnie Holliday (16)

RDE – Jason Taylor (16)
LLB – \*Channing Crowder (11), Derrick Pope (2)

MLB – Zach Thomas (14), \*Channing Crowder (2) RLB – Donnie Spragan (9), Junior Seau (5) LCB – \*Travis Daniels (14), Reggie Howard (2) SS – Travares Tillman (10), Tebucky Jones (6)

FS – Lance Schulters (16) 5th DB – Reggie Howard (4)

6th DB – Eddie Jackson (1)

\* Indicates Rookie

PASSING	ATT.	COMP.	YDS.	PCT.	TD	INT.	LG	SCK/LST	RATING
Frerotte	494	257	2996	52.0	18	13	60t	26/158	71.9
Rosenfels	61	34	462	55.7	4	3	77t	0/0	81.5
Booker	1	0	0	0.00	0	0	0	0/0	39.6
DOLPHINS OPPONENTS	556 549	291 323	3458 3682	52.3 58.8	22 23	16 14	77t 60t	26/158 49/375	72.8 82.4

# 2006 FINAL STATISTICS (6-10)

9/7 at Pittsburgh 17-28 L 64,9 9/17 BUFFALO 6-16 L 72,7 9/18 BUFFALO 6-16 L 72,7 10/1 at Houston 15-17 L 70,0 10/8 at New England 10-20 L 68,7 10/15 at New York Jets 17-20 L 77,4 10/22 GREEN BAY 24-34 L 73,5 11/5 at Chicago 31-13 W 62,2 11/12 KANSAS CITY 13-10 W 73,1 11/19 MINNESOTA 24-20 W 73,0 11/19 MINNESOTA 24-20 W 73,1 11/19 MINNESOTA 24-20 W 73,1 11/19 MINNESOTA 24-20 W 73,1 11/19 MINNESOTA 24-20 W 73,2 11/23 at Detroit 27-10 W 61,5 12/3 JACKSONVILLE 10-24 L 73,1 12/31 JACKSONVILLE 10-24 L 73,1 12/10 NEW ENGLAND 21-0 W 74,6 12/17 at Buffalo 0-21 L 71,0 12/25 NEW YORK JETS 10-13 L 73,5 12/31 at Indianapolis 22-27 L 57,3 12/31 at Indianapolis 22-27 L 57,3 12/31 at Indianapolis 82 Passing 82 Passing 82 Passing 82 Passing 180 1 Penalty 84 74 19 3rd Down: Made/Att 88/234 89/2 3rd Down: Made/Att 88/234 89/2 3rd Down: Efficiency 50.0 5 0.0 56 0.
9/24 TENNESSEE 13-10 W 72/7 10/1 at Houston 15-17 L 70,0 10/8 at New England 10-20 L 68,7 10/15 at New York Jets 17-20 L 77,6 10/12 GREEN BAY 24-34 L 73,5 11/5 at Chicago 31-13 W 62,2 11/12 KANSAS CITY 13-10 W 73,1 11/19 MINNESOTA 24-20 W 73,0 11/23 at Detroit 27-10 W 61,5 12/3 JACKSONVILLE 10-24 L 73,1 12/10 NEW ENGLAND 21-0 W 74,0 12/17 at Buffalo 0-21 L 71,0 12/17 at Buffalo 0-21 L 71,0 12/17 at Buffalo 0-21 L 73,5 12/31 at Indianapolis 22-27 L 57,3 12/31 at Indianapolis 22-27 L 57,3 12/31 at Indianapolis 22-27 L 57,3 12/31 at Indianapolis 23-27 L 73,3 12/31 at Indianapolis 23-27 L 73,3 13/25 NEW YORK JETS 10-13 L 73,5 12/31 at Indianapolis 24-27 L 73,4 12/10 NEW ENGLAND 21-0 W 74,0 12/17 at 8uffalo 0-21 L 71,0 12/25 NEW YORK JETS 10-13 L 73,5 12/31 at Indianapolis 24-27 L 73,3 12/31 at Indianapolis 24-27 L 73,3 12/31 at Indianapolis 24-27 L 73,3 12/31 at Indianapolis 24-27 L 73,3 12/31 at Indianapolis 24-27 L 73,3 12/31 at Indianapolis 24-27 L 74,4 14 Down: Made/Att . 88/234 89/2 15 Ath Down: Made/Att . 88/234 89/2 16 Ath Down: Made/Att . 88/234 89/2 17 Ath Down Efficiency 37,6 34 18 Ath Down: Made/Att . 88/234 89/2 18 Ath D
10/1 at Houston
10/8         at New England         10-20         L         68,7           10/15         at New York Jest 17-20         L         77,4           10/22         GREEN BAY         24-34         L         77,5           11/5         at Chicago         31-13         W         62,2           11/12         KANSAS CITY         13-10         W         73,1           11/19         MINNESOTA         24-20         W         73,2           11/23         at Detroit         27-10         W         74,2           12/3         JACKSONWILLE         10-24         L         73,2           12/17         at Buffalo         0-21         L         77,0           12/17         at Buffalo         0-21         L         77,0           12/25         NEW YORK JETS         10-13         L         73,5           12/21         at Indianapolis         22-27         L         57,3           TEAM STATISTICS         MIA.         O           TOTAL FIRST DOWNS         281         2           Rushing         82         2           Passing         180         1           Penalty         19         3-1
10/15 at New York Jets 17-20         L         77,4           10/22 GREEN BAY         24-34         L         73,5           11/5 at Chicago         31-13         W         62,2           11/12 KANSAS CITY         13-10         W         73,2           11/19 MINNESOTA         24-20         W         73,0           11/23 at Detroit         27-10         W         61,5           12/3 JACKSONULLE         10-24         L         73,1           12/10 NEW ENGLAND         21-0         W         74,0           12/17 at Buffalo         0-21         L         71,0           12/25 NEW YORK JETS         10-13         L         73,5           12/31 at Indianapolis         22-27         L         57,3           TEAM STATISTICS         MIA.         O         O           TOTAL FIRST DOWNS         281         2           Rushing         82         2           Passing         180         1           19 ard Down: Made/Att         8/23         89/2           3rd Down: Made/Att         8/23         89/2           4th Down: Made/Att         7/14         9/4           4th Down: Made/Att         7/14         9/4
11/5 at Chicago         31-13         W 622           11/12 KANSAS CITY         13-10         W 73,1           11/19 MINNESOTA         24-20         W 73,0           11/23 at Detroit         27-10         W 61,5           12/3 JACKSONVILLE         10-24         L 73,2           12/10 NEW ENGLAND         21-0         W 74,0           12/17 at Buffalo         0-21         L 71,5           12/25 NEW YORK JETS         10-13         L 73,5           12/21 at Indianapolis         22-27         L 57,3           TEAM STATISTICS         MIA.         O           TOTAL FIRST DOWNS         281         2           Rushing         82         Passing         180         1           Penalty         19         3rd Down: Made/Att         88/234         89/2           3rd Down: Made/Att         88/234         89/2         3rd         49/2         4           4th Down: Made/Att         7/14         9         4         4         4         4           4th Down: Made/Att         7/14         9         4         4         4         4         4         4         4         4         4         4         4         4         4
11/5 at Chicago         31-13         W 622           11/12 KANSAS CITY         13-10         W 73,1           11/19 MINNESOTA         24-20         W 73,0           11/23 at Detroit         27-10         W 61,5           12/3 JACKSONVILLE         10-24         L 73,2           12/10 NEW ENGLAND         21-0         W 74,0           12/17 at Buffalo         0-21         L 71,5           12/275 NEW YORK JETS         10-13         L 73,5           12/271 at Indianapolis         22-27         L 57,3           TEAM STATISTICS         MIA.         O           TOTAL FIRST DOWNS         281         2           Rushing         82         Passing         180         1           Penalty         19         3rd Down: Made/Att         88/234         89/2           3rd Down: Made/Att         88/234         89/2         3rd         49/2           4th Down: Made/Att         7/14         9         44         40         44         41         40         44         40         44         41         41         41         41         41         41         41         41         41         41         41         41         47         41
11/12 KANSAS CITY 13-10 W 73,1 11/19 MINNESOTA 24-20 W 73,0 11/23 at Detroit 27-10 W 61,5 12/3 JACKSONVILLE 10-24 L 73,1 12/10 NEW ENGLAND 21-0 W 74,0 12/17 at Buffalo 0-21 L 71,0 12/17 at Buffalo 0-21 L 73,5 12/25 NEW YORK JETS 10-13 L 73,5 12/25 NEW YORK JETS 10-13 L 73,5 12/27 at Indianapolis 22-27 L 57,3  TEAM STATISTICS MIA. O TOTAL FIRST DOWNS 281 2 Rushing 82 Passing 180 1 Penalty 19 3rd Down: Made/Att 88/234 89/2 3rd Down: Made/Att 88/334 89/2 3rd Down Efficiency 37,6 33 4th Down: Made/Att 88/334 89/2 3rd Down Efficiency 37,6 34 4th Down: Made/Att 7/14 9/4 4th Down Efficiency 30,0 5 POSSESSION AVG 30:01 29/ TOTAL NET YARDS 4960 46 Average Per Game 310.0 28/ Total Plays 1034 48/0 Average Per Flay 4,8 8/0 Average Per Game 104,6 10/ Total Rushes 402 4 NET YARDS PASSING 3287 30 Average Per Game 205,4 18/ Sacked/Yards Lost 41/290 47/2 Completion Percentage 57,9 5/ Had Intercepted 19 PUNTS/AVERAGE 86/42.3 9/1/4 NET PUNTING AVERAGE 86/35.7 91/3/4
11/19 MINNESOTA   24-20   W 33,0     11/23 at Detroit   27-10   W 61,5     12/3 JACKSONVILLE   10-24   L 73,1     12/10 NEW ENGLAND 21-0   W 74,0     12/15 NEW YORK JETS   10-13   L 73,5     12/31 at Indianapolis   22-27   L 57,3     13/32 at Indianapolis   22-27   L 57,3     13/32 at Indianapolis   22-27   L 57,3     13/32 at Indianapolis   22-27   L 57,3     28/32 at Indianapolis   28-23   28-23     3rd Down: Made/Att   88/234   89/2     3rd Down: Made/Att   88/234   89/2     3rd Down: Made/Att   7/14   4th Down: Made/Att   7/14   4th Down: Made/Att   7/14   4th Down: Made/Att   7/14   4th Down: Made/Att   7/14   4th Down: Made/Att   7/14   4th Down: Made/Att   7/14   4th Down: Made/Att   7/14   4th Down: Efficiency   50.0   50
11/23 at Detroit         27-10         W 61,5           12/3 JACKSONVILLE         10-24         L 73,1           12/10 NEW ENGLAND 21-0         W 74,0           12/17 at Buffalo         0-21         L 71,2           12/25 NEW YORK JETS         10-13         L 35,5           12/25 NEW YORK JETS         10-13         L 35,5           12/31 at Indianapolis         22-27         L 57,3           TEAM STATISTICS         MIA.         O           TOTAL FIRST DOWNS         281         2           Rushing         82         2           Passing         180         1           Penalty         19         37.6           3rd Down: Made/Att         88/234         89/234           4th Down: Made/Att         7/14         49/4           4th Down: Made/Att         7/14         49/4           4th Down: Made/Att         7/14         49/4           Abrown: Made/Att         30:01         28/7           OFOSSESSION AVG         30:01         28/7           TOTAL NET YARDS         4960         46           Average Per Game         310.0         28/7           Average Per Jay         4.8         40           Average P
12/3       JACKSONVILLE       10-24       L       73,1         12/10       NEW PIGLAND       21-0       W       74,0         12/17       at Buffalo       0-21       L       71,0         12/25       NEW YORK JETS 10-13       L       73,5         12/31       at Indianapolis       22-27       L       57,3         TEAM STATISTICS       MIA.       O       O       50       52         Rushing       82       Pessing       180       1       1       9       31       281       22       22       1       2       1       32       89/2       2       4       89/23       89/2       89/2       48/2       89/2       3       6       33       33        4       48/2       34       89/2       33       6       33       33       4       48/2       37/4       4       89/2       33       6       43       33       4       40       4
12/10 NEW ENGLAND 21-0
12/17 at Buffalo         0-21         L         71,0           12/25 NEW YORK JETS 10-13         L         73,5           12/26 NEW YORK JETS 10-13         L         73,5           12/21 at Indianapolis         22-27         L         57,3           TEAM STATISTICS         MIA.         O         O           TOTAL FIRST DOWNS         281         2         Rushing         82         Penalty         19         34         89/23         89/2         37.6         38         31         31         48/2         37.6         38         31         32         37.6         30         30         31         48         89/2         37.6         38         31         48         89/2         37.6         38         48         89/2         37.6         38         31         40         30         <
12/25 NEW YORK LETS 10-13         L         73,5           12/31 at Indianapolis         22-27         L         57,3           TEAM STATISTICS         MIA.         O           TOTAL FIRST DOWNS         281         2           Rushing         82         2           Passing         180         1           Penalty         19         3rd Down: Made/Att         88/234           3rd Down Efficiency         37.6         31           3rd Down: Made/Att         7/14         9           4th Down: Efficiency         50.0         5           POSSESSION AVG         30.01         29           TOTAL NET YARDS         4960         46           Average Per Game         310.0         28           TOtal Plays         1034         4           Average Per Game         10.0         28           TOTAL NET YARDS RUSHING         1673         16           Average Per Game         10.0         28           TOTAL RUSHS         402         4           NET YARDS RUSHING         3287         30           Average Per Game         205.4         18           Sacked/Yards Lost         41/290         47 <t< td=""></t<>
TEAM STATISTICS         MIA.         O           TOTAL FIRST DOWNS         281         2           Rushing         82         92           Passing         180         1           Penalty         19         31           3rd Down Efficiency         37.6         38           4th Down: Made/Att         7/14         97           4th Down: Efficiency         30.0         5           POSSESSION AVG         30:01         29           TOTAL NET YARDS         4960         4           Average Per Game         310.0         28           TOTAL NET YARDS         1034         10           Average Per Play         4.8         0           Average Per Play         4.8         10           Average Per Game         104.6         10           Total Rushes         402         4           NET YARDS PASSING         3287         30           Average Per Game         205.4         18           Sacked/Yards Lost         41/290         47/2           Gross Yards         3577         32           Attempts/Completions         591/342         497/2           Completion Percentage         57.9
TEAM STATISTICS         MIA.         O           TOTAL FIRST DOWNS         281         2           Rushing         82         92           Passing         180         1           Penalty         19         31           3rd Down Efficiency         37.6         38           4th Down: Made/Att         7/14         97           4th Down: Efficiency         30.0         5           POSSESSION AVG         30:01         29           TOTAL NET YARDS         4960         4           Average Per Game         310.0         28           TOTAL NET YARDS         1034         10           Average Per Play         4.8         0           Average Per Play         4.8         10           Average Per Game         104.6         10           Total Rushes         402         4           NET YARDS PASSING         3287         30           Average Per Game         205.4         18           Sacked/Yards Lost         41/290         47/2           Gross Yards         3577         32           Attempts/Completions         591/342         497/2           Completion Percentage         57.9
TOTAL FIRST DOWNS 281 2 Rushing 82 Passing 180 1 Penalty 19 3rd Down: Made/Att 88/234 89/2 3rd Down Efficiency 37.6 33 4th Down: Made/Att 7/14 9/ 4th Down: Made/Att 7/14 9/ 4th Down: Made/Att 7/14 9/ 4th Down: Made/Att 7/14 9/ 50SESSION AVG 30:01 29/ TOTAL NET YARDS 4940 46 Average Per Game 310.0 28/ TOTAL NET YARDS 4940 46 Average Per Flay 4.8 AVET YARDS RUSHING 1673 16 Average Per Game 104.6 10/ Total Rushes 402 4 NET YARDS PASSING 3287 3287 Average Per Game 205.4 18/ Sacked/Yards Lost 41/290 47/2 Gross Yards 3577 32 Attempts/Completions 591/342 497/2 Completion Percentage 57.9 54 Had Intercepted 19 PUNTS/AVERAGE 86/42.3 91/4 NET PUNTING AVERAGE 86/42.3 91/4 NET PUNTING AVERAGE 86/42.3 97/9
Rushing
Passing         180         1           Penalty         19         3rd Down: Made/Att         88/234         89/2           3rd Down Efficiency         37.6         33         34         89/2           4th Down: Made/Att         7/14         9/4           4th Down Efficiency         50.0         56           POSSESSION AVIG         30:01         29:           TOTAL NET YARDS         4960         46           Average Per Game         310.0         28*           Total Plays         1034         10           Average Per Flay         4.8         4           NET YARDS RUSHING         1673         16           Average Per Game         104.6         10           Total Rushes         402         4           NET YARDS PASSING         3287         30           Average Per Game         205.4         18           Sacked/Yards Lost         41/290         47/2           Gross Yards         3577         32           Attempts/Completions         591/342         497/2           Completion Percentage         57.9         5           Had Intercepted         19         9           PUNTS/AVERAGE <t< td=""></t<>
Penalty         19           3rd Down: Made/Att         88/234         89/23           3rd Down Efficiency         37.6         33           4th Down: Made/Att         7/14         9/           4th Down: Made/Att         7/14         9/           4th Down: Efficiency         50.0         56           POSSESSION AVG         30:01         29           TOTAL NET YARDS         4960         46           Average Per Game         310.0         288           Total Plays         1034         10           NET YARDS RUSHING         1673         16           Average Per Game         104.6         10           Total Rushes         402         4           NET YARDS PASSING         3287         3287           3 Average Per Game         205.4         18           Sacked/Yards Lost         41/290         47/2           Gross Yards         3577         357           Attempts/Completions         591/342         497/2           Completion Percentage         57.9         5           Had Intercepted         19         9           PUNTS/AVERAGE         86/42.3         91/4           NET PUNTING AVERAGE
3rd Down: Made/Att. 88/234 89/2 3rd Down Efficiency 37.6 33 4th Down: Made/Att 7/14 9/ 4th Down Efficiency 50.0 5 POSSESSION AVG 30:01 29; TOTAL NET YARDS 4960 46 Average Per Game 310.0 28; TOTAL NET YARDS 1034 10 Average Per Play. 4.8 10 Average Per Play. 4.8 10 Average Per Game 104.6 10 Total Rushes 402 4 NET YARDS RUSHING 1673 16 Average Per Game 205.4 18; Sacked/Yards Lost 41/290 47/2 Gross Yards 3577 32 Gross Yards 3577 95 Had Intercepted 19 PUNTS/AVERAGE 86/42.3 91/4 NET PUNTING AVERAGE 86/42.3 97/91
4th Down: Made/Att 7/14 9/ 4th Down: Made/Att 7/14 9/ 4th Down Efficiency 50.0 5/ POSSESSION AVG 30:01 29; TOTAL NET YARDS 4960 46/ Average Per Game 310.0 28; Total Plays 1034 10 Average Per Play 4.8 10 Average Per Play 4.8 10 Average Per Play 4.8 10 Average Per Game 104.6 10 Total Rushes 402 4 NET YARDS RASSING 3287 30 Average Per Game 205.4 18; Sacked/Yards Lost 41/290 47/2 Gross Yards 3577 32 Attempts/Completions 591/342 497/2 Completion Percentage 57.9 5/ Had Intercepted 19 PUNTS/AVERAGE 86/42.3 91/4* NET PUNTING AVERAGE 86/35.7 91/3 NET PUNTING AVERAGE 86/35.7 91/3 NET PUNTING AVERAGE 86/35.7 91/3
4th Down: Made/Att 7/14 9/ 4th Down: Made/Att 7/14 9/ 4th Down Efficiency 50.0 5/ POSSESSION AVG 30:01 29; TOTAL NET YARDS 4960 46/ Average Per Game 310.0 28; Total Plays 1034 10 Average Per Play 4.8 10 Average Per Play 4.8 10 Average Per Play 4.8 10 Average Per Game 104.6 10 Total Rushes 402 4 NET YARDS RASSING 3287 30 Average Per Game 205.4 18; Sacked/Yards Lost 41/290 47/2 Gross Yards 3577 32 Attempts/Completions 591/342 497/2 Completion Percentage 57.9 5/ Had Intercepted 19 PUNTS/AVERAGE 86/42.3 91/4* NET PUNTING AVERAGE 86/35.7 91/3 NET PUNTING AVERAGE 86/35.7 91/3 NET PUNTING AVERAGE 86/35.7 91/3
POSSESSION AVG 30:01 29:  TOTAL NET YARDS 4960 44  Average Per Game 310.0 28:  Total Plays 1034 10  Average Per Play 4.8 10  Average Per Play 4.8 10  Average Per Game 100.6 10:  Total Rushes 402 4  NET YARDS RUSHING 1673 16  Average Per Game 205.4 18:  Sacked/Yards Lost 41/290 47/2  Gross Yards 3577 32  Attempts/Completions 591/342 497/2  Completion Percentage 57.9 14  Had Intercepted 19  PUNTS/AVERAGE 86/42.3 91/4  NET PUNTING AVERAGE 86/35.7 91/3  NET PUNTING AVERAGE 86/35.7 91/3  PENALTIES/AVERS
Average Per Game 310.0 28' Total Plays 1034 10 Average Per Play 4.8 A NET YARDS RUSHING 1673 16' Average Per Game 104.6 10' Total Rushes 402 4 NET YARDS PASSING 3287 30 Average Per Game 205.4 18: Sacked/Yards Lost 41/290 47/2 Gross Yards 3577 327 Completion Percentage 57.9 54 Had Intercepted 19 PUNTS/AVERAGE 86/42.3 91/4' NET PUNTING AVERAGE 86/35.7 91/3' NET PUNALTIES/YARDS 90/789 91/7
Average Per Game 310.0 28' Total Plays 1034 10 Average Per Play 4.8 A NET YARDS RUSHING 1673 16' Average Per Game 104.6 10' Total Rushes 402 4 NET YARDS PASSING 3287 30 Average Per Game 205.4 18: Sacked/Yards Lost 41/290 47/2 Gross Yards 3577 327 Completion Percentage 57.9 54 Had Intercepted 19 PUNTS/AVERAGE 86/42.3 91/4' NET PUNTING AVERAGE 86/35.7 91/3' NET PUNALTIES/YARDS 90/789 91/7
Total Plays
Average Per Play
NET YARDS RUSHING 1673 16 Average Per Game 104.6 16 Total Rushes 402 4 NET YARDS PASSING 3287 30 Average Per Game 205.4 18 Sacked/Yards Lost 41/290 47/2 Gross Yards 3577 32 Attempts/Completions .591/342 497/2 Completion Percentage 57.9 143 Had Intercepted 19 PUNTS/AVERAGE 86/42.3 91/4 NET PUNTING AVERAGE .86/35.7 91/3 NET PUNTING AVERAGE .86/35.7 91/3 NET PENALTIES/YARDS 90/789 91/7
Average Per Game
Total Rushes
NET YARDS PASSING         3287         30           Average Per Game         205.4         18.           Sacked/Yards Lost         41/290         47/2           Gross Yards         3577         32           Attempts/Completions         .591/342         497/2           Completion Percentage         57.9         50           Had Intercepted         19         PUNTS/AVERAGE         86/42.3         91/4           NTS/AVERAGE         86/10         90/789         91/7           PENALTIES/YARDS         90/789         91/7
Average Per Game 205.4 18: Sacked/Yards Lost
Sacked/Yards Lost         .41/290         47/2           Gross Yards         .3577         .3577         .3571         .342         497/2           Attempts/Completions         .591/342         497/2         .279         .5         .5         .4         .4         .4         .9
Gross Yards
Attempts/Completions591/342 497/2 Completion Percentage57.9 56 Had Intercepted
Completion Percentage 57.9 50 Had Intercepted
Had Intercepted
NET PUNTING AVERAGE86/35.7 91/36 PENALTIES/YARDS90/789 91/7
PENALTIES/YARDS90/789 91/7
PENALTIES/YARDS90/789 91/7
FUMBLES/BALL LOST 19/6 35/
TOUCHDOWNS 26
Rushing
Passing
Score By Quarters 1 2 3 4 OTTo
DOLPHINS 33 73 53 101 0 2
<b>OPPONENTS</b> 32 85 59 107 0 2
RUSHING NO. YDS. AVG. LG
Brown 241 1008 4.2 47
Morris 92 400 4.3 55
Chambers 8 95 11.9 39
Minor 19 74 3.9 9
Suggs 6 26 4.3 7
Harrington 19 24 1.3 7
Culpepper 10 20 2.0 7
Culpepper 10 20 2.0 7 Booker 3 19 6.3 18
Culpepper         10         20         2.0         7           Booker         3         19         6.3         18           Lemon         3         7         2.3         6
Culpepper         10         20         2.0         7           Booker         3         19         6.3         18           Lemon         3         7         2.3         6           Jones         1         0         0.0         0
Culpepper         10         20         2.0         7           Booker         3         19         6.3         18           Lemon         3         7         2.3         6

V (L )	•			-	١
RECEIVING	NO.	YDS.	AVG.	LG	TD
Welker	67	687	10.3	38	1
McMichael	62	640	10.3	24	3
Chambers	59 55	677	11.5	46	4
Booker Brown	33	747 276	13.6 8.4	52 24	6
Hagan	33 21	276	10.5	24	1
Morris	21	162	7.7	44	Ċ
Peelle	16	116	7.7 7.3 7.3	25	1
Barnes	3	22	7.3	13	(
Minor	3	2	0.7	4	(
Russell	2	14	7.0	9	(
Suggs	0	13		13	(
DOLPHINS	342	3577	10.5	52	16
OPPONENTS	279	3275	11.7	87t	22
INTERCEPTIONS	NO.	YDS.	AVG.	LG	TD
Taylor	2	71	35.5	51t	2
Hill	2	33	16.5	21	(
W. Allen	1	11	11.0	11	(
J. Allen	1	7	7.0	7	(
Daniels Thomas	1	-2 -4	-2.0 -4.0	-2 -4	(
DOLPHINS	8	116	14.5	51t	-2
OPPONENTS	19	207	10.9	42t	2
PUNTING	NO.	YDS.	AVG.	LG	BK
Jones	85	3640	42.8	64	1
DOLPHINS	86	3640	42.3	64	1
OPPONENTS	91	3785	41.6	62	0
PUNT RET.	NO.	YDS.	AVG.	LG	TD
Welker	41	378	9.2	47	0
DOLPHINS	41	378	9.2	47	C
OPPONENTS	49	367	7.5	28	C
KICKOFF RET.	NO.	YDS.	AVG.	LG	TD
Welker	48	1064	22.2	46	(
Bowens	2	21	10.5	11	(
Minor	2 <b>52</b>	17	8.5	17 <b>46</b>	0
DOLPHINS OPPONENTS	40	1102 981	21.2 24.5	40 51	0
CCODING D.	D-	D+ D4	T FC	c 2	TE
Mare 0	<b>Pa</b> 0	0 22/2	T FG 2 26/36	<b>S 2</b> 0 0	TF 100
Booker 0	6	0 0/		0 2	40
Brown 5	0	0 0/		0 0	30
Chambers 0	4	0 0/		0 0	24
McMichael 0	3	0 0/		0 0	18
Taylor 0	0	2 0/		0 0	12
Culpepper 1 Hagan 0	0	0 0/		0 0	6
Hagan 0 Hill 0	0	1 0/		0 0	6
Morris 1	0	0 0/		0 0	6
Peelle 0	1	0 0/		0 0	6
Welker 0	1	0 0/	0 /0	0 0	6
DOLPHINS 7 OPPONENTS 7	16 22	3 22/2 2 31/3			260 283
FIELD GOALS	1-1		30-394		
Mare		10/10		/12	1/6
DOLPHINS OPPONENTS .		10/10		/12 5/7	1/6
OPPONENTS .	. 1/1	3/31	4/12	J/ /	1/4

AI	l I J	Ш		3 (0-10)
YDS.	AVG.	LG	TD	SACKS
687	10.3	38	1	Taylor 13.5, Holliday 7, Carter 5.5, Bowens 5
640	10.3	24	3	Traylor 4, Roth 3.5, Thomas 3, Bell 2, Spragar
677	11.5	46	4	1.5, W. Allen 1, Crowder 1.
747	13.6	52	6	DOLPHINS 47.0, OPPONENTS 41.0
276 221	8.4 10.5	24 24	0	
162	7.7	44	0	STARTERS
116	7.3	25	1	OFFENSE
22	7.3	13	0	WR – Chris Chambers (16)
2	0.7	4	0	LT – Damion McIntosh (11), L.J. Shelton (5) LG – Jeno James (9), Kendyl Jacox (7)
14	7.0	9 13	0	C – Rex Hadnot (16)
13 <b>3577</b>	10.5	52	16	RG - L.J. Shelton (11), Bennie Anderson (2),
3275	11.7	87t		Damion McIntosh (2), Kendyl Jacox (1)
3273	11.7	0/1	22	RT – Vernon Carey (16)
YDS.	AVG.	LG	TD	TE – Randy McMichael (16)
71	35.5	51t	2	WR – Marty Booker (13), Wes Welker (1) QB – Joey Harrington (11), Daunte Culpepper
33	16.5	21	0	(4), Cleo Lemon (1)
11	11.0	11	0	RB – Ronnie Brown (12), Sammy Morris (4)
7	7.0	7	0	FB – Darian Barnes (6)
-2 -4	-2.0	-2 -4	0	3rd WR – Wes Welker (1)
116	-4.0 <b>14.5</b>	51t		2nd TE – Justin Peelle (10), Jason Rader (1)
207	10.9	42t		DEFENSE
				LDE – Kevin Carter (16)
YDS.	AVG.	LG	BK	NT – Keith Traylor (14), Jeff Zgonina (2)
3640	42.8	64	_1_	DT – Vonnie Holliday (16)
3640	42.3	64	1	OE – Jason Taylor (16)
3785	41.6	62	0	LLB – Channing Crowder (14) MLB – Zach Thomas (16)
YDS.	AVG.	LG	TD	RLB – Donnie Spragan (9)
378	9.2	47	0	LCB – Will Allen (15), Travis Daniels (1)
378	9.2	47	0	RCB – André Goodman (13), Travis Daniels (3
367	7.5	28	Ö	SS – Yeremiah Bell (10), Travares Tillman (6)
				FS – Renaldo Hill (16) 5th DB – Travis Daniels (2), Michael Lehan (2),
YDS.	AVG.	LG	TD	Yeremiah Bell (1), André Goodman (1)
1064	22.2	46	0	Travares Tillman (1)
21 17	10.5 8.5	11 17	0	6th DB – Eddie Jackson (2)
1102	21.2	46	0	
981	24.5	51	Ō	
D.4*	F FC	c ^	TD	
PA		S 2	<u>TP</u>	
	2 26/36		100 40	
0/0			30	
0/0			24	
0/0		0 0	18	
0/0			12	
0/0			6	
0/0			6 6	
0/0			6	
0/0			6	
0/0	0/0	0 0	6	
	2 26/36		260	
31/3	1 22/25	0	283	
				1

PASSING	ATT.	COMP.	YDS.	PCT.	TD	INT.	LG	SCK/LST	RATING
Harrington	388	223	2236	57.5	12	15	48	15/116	68.2
Culpepper	134	81	929	60.4	2	3	52	21/150	77.0
Lemon	68	38	412	55.9	2	1	38	5/24	77.6
Brown	1	0	0	0.0	0	0	0	0/0	39.6
DOLPHINS OPPONENTS	591 279	342 279	3577 3275	57.9 56.1	16 22	19 8	52 87t	41/290 47/268	71.2 84.4

TWO-POINT CONVERSIONS

DOLPHINS 2-4, OPPONENTS 0-0

# 2007 FINAL STATISTICS (1-15)

D. 175 ODDOLUTE 17			DECENTAL C		\/D.C	41/0		-	Chatman 1 0 0 0/0 0/0 0 6
DATE OPPONENT		V/L ATT.	RECEIVING	NO.	YDS.	AVG.		TD	Cobbs 1 0 0 0/0 0/0 0 0 6
9/9 at Washington			M. Booker	50	556	11.1	26	1	Lehan 0 0 1 0/0 0/0 0 0 6
9/16 DALLAS		L 71,615	Brown	39	389	10.0	43	1	Taylor 0 0 1 0/0 0/0 0 0 6
9/23 at N.Y. Jets		L 77,197	Ginn, Jr	34	420	12.4	54	2	DOLPHINS 14 12 3 26/26 21/230 2 267
9/30 OAKLAND		L 70,621	Martin	34	303	8.9	28	2	OPPONENTS 18 28 4 49/49 28/33 1 1 437
10/7 at Houston		L 70,156	Chambers	31	415	13.4	28	0	
10/14 at Cleveland		L 73,198	Hagan	29	373	12.9	22t	2	FIELD GOALS 1-19 20-29 30-3940-4950+
10/21 NEW ENGLAN		L 71,951	Peelle	29	228	7.9	35	2	Feely 0/0 7/7 6/6 7/9 1/1
10/28 N.Y. GIANTS		L 81,176	L. Booker	28	237	8.5	22	0	DOLPHINS 0/0 7/7 6/6 7/9 1/1
11/11 BUFFALO		L 70,615	Chatman	27	161	6.0	22	0	OPPONENTS 1/1 10/11 7/7 6/9 4/5
11/18 at Philadelphia		L 68,934	Camarillo	8	160	20.0	64t	2	OFF CINEINTS 1/1 10/11 7/7 0/7 4/3
11/26 at Pittsburgh		L 57,704	Gado	4	47	11.8	35	0	TWO-POINT CONVERSIONS
12/2 N.Y. JETS		L 71,109	Cobbs	2	20	10.0	11	0	
12/9 at Buffalo		L 71,018	Mauia	2	5	2.5	5	0	Brown 1, Hagan 1.
12/16 BALTIMORE	22-16(OT)		Halterman		7	7.0	7	0	DOLPHINS 2-2, OPPONENTS 1-1
12/23 at New Englar		L 68,756	Hadnot DOLPHINS	0	-2	10.4	-2	0	
12/30 CINCINNATI		L 70,461	OPPONENTS	318 242	3319 3186	10.4 13.2	70t	12	SACKS
TEAM STATISTICS	MI	A. OPP.	OFFONENTS	242	3100	13.2	700	20	Taylor 11, Porter 5.5, Roth 3, W. Allen 2,
TOTAL FIRST DOWN	S 28	3 318	INTERCEPTIONS	NO	YDS.	AVG.	IG	TD	Holliday 2, Moses 1.5, R. Wright 1.5, Lehan 1,
Rushing			l '					_	Thomas 1, Traylor 1, Crowder 0.5
Passing			J. Allen	3	15	5.0	13	0	DOLPHINS 30.0, OPPONENTS 42.0
Penalty			Goodman	2	23	11.5	18	0	
3rd Down: Made/A		8 98/208	Porter	2	19	9.5	14	0	STARTERS
3rd Down Percent			Pope	2	0	0.0	0	0	OFFENSE
4th Down: Made/A			Taylor	1	36	36.0	36t		
4th Down Percenta	age 59.	1 60.0	Daniels	1	29 24	29.0 24.0	29 24	0	WR – Marty Booker (15), Derek Hagan (1) LT – Vernon Carey (16)
POSSESSION AVERA	.ĞE 29:0	5 30:55	Hill	1			14	0	
TOTAL NET YARDS			W. Allen	1	14	14.0	14	0	LG – Chris Liwienski (14), Cory Lekkerkerker (2)
Average Per Game	287.	5 342.2	DOLPHINS	14		0.0	36t	0 1	C – *Samson Satele (16)
Total Plays	98	9 983			160	11.4 14.5			RG – Rex Hadnot (16)
Average Per Play	4.	7 5.6	OPPONENTS	16	232	14.5	36	0	RT – L.J. Shelton (16)
NET YARDS RUSHING			PUNTING	NO.	YDS.	AVG.	IG	BK	TE – David Martin (15), Justin Peelle (1)
Average Per Game	98.	1 153.5							WR – *Ted Ginn, Jr. (8), Chris Chambers (5)
Total Rushes	38		Fields	77	3327	43.2	61	0	QB – Cleo Lemon (7), Trent Green (5), *John
NET YARDS PASSING	303	1 3019	DOLPHINS	77	3327	43.2	61	0	Beck (4)
Avg Per Game	189.	4 188.7	OPPONENTS	62	2682	43.3	64	0	RB – Ronnie Brown (7), Jesse Chatman (6),
Sacked/Yards Lost	42/28	8 30/16/	DULLE DET		\/D.C	11/0		-	Samkon Gado (2), *Lorenzo Booker (1)
Gross Yards	331	9 3186	PUNT RET.	NO.	YDS.	AVG.	LG	TD	FB – *Reagan Mauia (9)
Attempts/Complet			Ginn, Jr	24	230	9.6	87t	1_	3rd WR – *Ted Ginn, Jr. (1)
Completion Percer			DOLPHINS	24	230	9.6	87t	: 1	2nd TE – Justin Peelle (9)
Had Intercepted			OPPONENTS	39	387	9.9	49	0	Zila i E Sustii i celle (7)
PUNTS/AVERAGE									DEFENSE
NET PUNTING AVER			KICKOFF RET.	NO.	YDS.	AVG.	LG	TD	LDE – Matt Roth (9), Vonnie Holliday (5), Joey
PENALTIES/YARDS			Ginn, Jr	63	1433	22.7	52	0	Porter (2)
FUMBLES/BALL LOS			Cobbs	5	44	8.8	11	Ō	NT – Keith Traylor (14), *Quentin Moses (1),
TOUCHDOWNS	2		M. Booker	2	3	1.5	3	Ö	Steve Fifita (1)
Rushing			Chatman	2	31	15.5	21	0	DT – Vonnie Holliday (7), Rodrique Wright (9)
Passing			Hagan	2	25	12.5	14	0	DE – Jason Taylor (16)
Returns		3 4	Fifita	1	0	0.0	0	Ö	LB – Channing Crowder (10), Donnie Spragan
Score By Quarters 1	1 2 3	4 OTTotal	Mauia	1	4	4.0	4	Ö	(3), Derrick Pope (1)
			Mruczkowski	1	9	9.0	9	0	LB – Derrick Pope (8), Zach Thomas (5),
DOLPHINS 32		84 6 267	Peelle	1	0	0.0	0	0	Donnie Spragan (2), Joey Porter (1)
OPPONENTS 110	146 52 1	26 3 437	Camarillo	0	3		3	0	LB – Joey Porter (12)
RUSHING NO.	YDS. AV	G. LG TD	DOLPHINS	78	1552	19.9	52	0	CB – Will Allen (16)
Brown 119	602 5.1		OPPONENTS	50	1292	25.8	98t	2	CB – Michael Lehan (13), Travis Daniels (3)
	515 4.0								S - Cameron Worrell (7), Lance Schulters (4),
Chatman 128 L. Booker 28	125 4.0		SCORING Ru	Pa F	Rt PA	T FG	S 2	TP	Donovin Darius (2), Yeremiah Bell (1),
Gado 35	104 3.0		Feely 0	0	0 26/2	6 21/23	0 0	89	Travares Tillman (1), Travis Daniels (1)
Lemon 31	104 3.0		Brown 4		0 0/				S – Jason Allen (9), Renaldo Hill (7)
Cobbs 15	47 3.1		Lemon 4		0 0/				5th DB - André Goodman (4), Michael Lehan (1)
Green 7	32 4.6		Gado 3		0 0/				6th DB – Travis Daniels (1)
R. Williams 6	15 2.5	6 0	Ginn, Jr 0		1 0/				I
Beck 9	12 1.3		Hagan 0		0 0/				* Indicates Rookie
M. Booker 2	12 6.0		Camarillo 0		0 0/				
Mauia 4	5 1.3		Martin 0		0 0/		0 0		
Ginn, Jr 4	3 0.8		Peelle 0		0 0/	0 /0	0 0	12	
Chambers 1	-5 -5.0		Beck 1	0	0 0/	0 /0	0 0	6	
			M. Booker 0	1	0 0/	0 /0	0 0	6	
DOLPHINS 389 OPPONENTS 544	1569 4.0 2456 4.5		1						
	2430 4.5	371 10	1						I
DACCING 344		COMP		DC.		TD		INI	T IC CCV/ICT DATING

PASSING	ATT.	COMP.	YDS.	PCT.	TD	INT.	LG	SCK/LST	RATING
Lemon	309	173	1773	56.0	6	6	64t	25/166	71.0
Green	141	85	987	60.3	5	7	43	7/53	72.6
Beck	107	60	559	56.1	1	3	22t	10/69	62.0
M. Booker	1	0	0	0.0	0	0	0	0/0	39.6
DOLPHINS OPPONENTS	558 409	318 242	3319 3186	57.0 59.2	12 28	16 14	64t 70t	42/288 30/167	69.6 92.4

## 2008 FINAL STATISTICS (11-5)

	OPPON					_
	NEW YC				65,85	
9/14	at Arizor		10-3		63,44	5
9/21	at New I	England	38-1	3 W	68,75	
10/5	SAN DIE	GÖ	17-1	0 W	65,06	
	at Houst	on	28-2	9 L	70,02	3
10/19	BALTIM	ORE	13-2	7 L	64,97	2
10/26	BUFFAL	0	25-1	6 W	65,01	1
11/2	at Denve	er	26-1	7 W	75,49	9
11/9	SEATTLI		21-1	9 W	64.86	2
11/16	OAKLAN	VD.	17-1	5 W	65,11 67,14	3
	NEW EN				67 14	6
11/30	at St. Lo	nie	16-1		61,04	6
	Buffalo (				52,13	1
	SAN FRA				65,89	2
12/21		a City	38-3		73,68	
12/21	at Nams	is City				
12/28	at New `	fork Je	ts 24-1	7 W	79,45	4
	STATIST			MIA.	OP	_
	FIRST D			308	290	
	Rushing .			111	90	
By F	Passing .			184	173	5
By F	Penalty . d Down:			13	27	
Thir	d Down:	Made/	4tt	/1/192	79/20	
Thir	d Down rth Dowr	Efficien	су	37.0 10/15	37.	R
Fou	rth Dowr	ı: Made	/Att	10/15	11/1	7
Fou	rth Dowr	r Efficie	ncv	66.7	57.	9
POSSE	SSION A	AVERAC	iE	31:03	28:5	7
TOTAL	SSION A	RDS		5529	526	
Ave	erage Per tal Plays	r Game		345.6	329.	
Tot	al Plays .			965	97	9
Ave	erage Pe	r Play		5.7 1897	5.4	4
NET Y	ARĎS RU	ISHIŃG		1897	162	
Ave	erage Per ARDS RU erage Per	Game		118.6	101.	
Lot	al Rushe	S		448	38	
NET Y	ards pa	SSING		3632	364	
Ave	rage Per ked/Yard	Game		227.0	227.	
Sacl	ked/Yard	s lost		26/129	40/21	
Gro	ss Yards	0 2001	•••••••••••••••••••••••••••••••••••••••	3761	386	
Λtte	empts/Co	mnlatio	ne /	191/330		
Con	nnetion	Percent	ane	67.2	58.	1
Had	npletion Intercep S/AVERA	tad	uge	7	1	
DIINITO	/ AVEDA	7.EU		1//30	61/46.	
NIET D	UNTING	Λ\/EDΛ	/ GE	25.5	39.	
DENIAL	TIECAA	MVLIVA	UL	33.3	86/61	
FEINAL	LIES/TA	EUN		10/4	27/1	
TOUGH	TIES/YA LES/BALI HDOWN	LUSI		10/0		2
TOUC:	HDOWN	5		40		2
	5 L. '			4.0	- 7	2
By F	Rushing .			18	1	2 3 1
By F By F	Rushing . Passing .			18 20	18	2 3 1 8
By F By F By F	Rushing . Passing . Returns .			18 20 2	1	2 3 1 8 4
By F By F By F Score	Rushing . Passing . Returns . <b>By Quar</b>	ters 1	2	18 20 2	OT Tota	2 3 1 8 4
By F By F Score	Rushing . Passing . Returns .	ters 1	<b>2</b> 113	18 20 2	1	2 3 1 8 4 
By F By F Score DOLPI OPPO	Rushing . Passing . Returns . By Quar HINS NENTS .	ters 1 85 62	<b>2</b> 113 102	18 20 2 3 4 65 82 91 62	OTTota 0 345 0 31	2 3 1 8 4 
Score DOLPI OPPO RUSHI	Rushing . Passing . Returns . By Quar HINS NENTS .	ters 1 85 62 NO.	2 113 102 YDS.	18 20 2 <b>3 4</b> 65 82 91 62 <b>AVG.</b>	OTTota 0 34: 0 31: LG TE	2 3 1 8 4 1 5 7
Score DOLPI OPPO RUSHI	Rushing Passing Returns By Quar HINS NENTS NG	ters 1 85 62 NO.	2 113 102 <b>YDS.</b> 916	18 20 2 3 4 65 82 91 62 AVG. 4.3	OTTota 0 34! 0 31: LG TE 62t 10	2 3 1 8 4 4 5 7
Score DOLPI OPPO RUSHI Brown Willian	Rushing . Passing . Returns . By Quar HINS NENTS . NG	ters 1 85 62 NO. 214 160	2 113 102 YDS. 916 659	18 20 2 3 4 65 82 91 62 AVG. 4.3 4.1	OTTota 0 344 0 311  LG TE 62t 10 51t	2 3 1 1 8 4 4 7 7 0 4
By F By F Score DOLPI OPPO RUSHI Brown William Cobbs	Rushing Passing Returns By Quar HINS NENTS NG	ters 1 85 62 NO. 214 160 12	2 113 102 YDS. 916 659 88	18 20 2 3 4 65 82 91 62 4.3 4.1 7.3	OTTota 0 344 0 31 LG TE 62t 10 51t	2 3 1 8 4 4 5 7 7
By F By F Score DOLPI OPPO RUSHI Brown Willian Cobbs Polite	Rushing Passing Returns By Quar HINS NENTS NG	NO. 214 160 12 23	2 113 102 YDS. 916 659 88 85	18 20 2 3 4 65 82 91 62 AVG. 4.3 4.1 7.3 3.7	OTTota 0 344 0 31 LG TE 62t 10 51t 44 14	2 3 1 8 4 4 1 5 7 7
Score DOLPI OPPO RUSHI Brown William Cobbs Polite Ginn,	Rushing . Passing . Returns . By Quar HINS NENTS .  NG	NO. 214 160 12 23 5	2 113 102 YDS. 916 659 88 85 73	18 20 2 3 4 65 82 91 62 AVG. 4.3 4.1 7.3 3.7 14.6	OTTota  0 344 0 31  LG TE 62t 10 51t 44 14 40t 3	2 3 1 1 8 4 4 1 5 7 7 0 4 1 1 0 0 2 2
By F By F By F Score DOLPI OPPO RUSHI Brown William Cobbs Polite Ginn, Pennin	Rushing . Passing . Returns . By Quar HINS NENTS .  NG Jr	NO. 214 160 12 23 5 30	2 113 102 YDS. 916 659 88 85 73 62	18 20 2 3 4 65 82 91 62 AVG. 4.3 4.1 7.3 3.7 14.6 2.1	OTTota  0 34! 0 31:  LG TE 62t 10 51t 44 14 40t 16	2 3 1 1 8 4 1 5 7 7 0 4 1 1 0 1 1
Score DOLPI OPPO RUSHI Brown William Cobbs Polite Ginn, Pennin Bess	Rushing . Passing . Returns . By Quar HINS NENTS .  NG	NO. 214 160 12 23 5 30 1	2 113 102 YDS. 916 659 88 85 73 62 13	18 20 2 3 4 65 82 91 62 AVG. 4.3 4.1 7.3 3.7 14.6 2.1 13.0	OTTota  0 34! 0 31:  LG TE  62t 10  51t 44 14 14 40t 16 13	2 3 1 8 4 1 5 7 0 4 1 1 0 2 1 0 0
By F By F By F Score DOLPI OPPO RUSHI Brown William Cobbs Polite Ginn, Pennin Bess . Camar	Rushing . Passing . Returns . Returns . Ry Quar HINS NENTS .  NG  Jr Jgton	NO. 214 160 12 23 5 30 1 2	7DS. 916 659 88 85 73 62 13 1	18 20 2 3 4 65 82 91 62 AVG. 4.3 4.1 7.3 3.7 14.6 2.1 13.0 0.5	OTTota  0 34! 0 31:  LG TE  62t 10  51t 44 14 (40t 16 13 (6)	2 3 1 1 8 4 1 1 5 7 7 0 4 1 1 0 0 0 0 0 0 0 0 0 0 0 0 0 0 0 0
By F By F By F Score DOLPI OPPO RUSHI Brown William Cobbs Polite Ginn, Pennin Bess . Camar	Rushing . Passing . Returns . Returns . Ry Quar HINS NENTS .  NG  Jr Jgton	NO. 214 160 12 23 5 30 1	2 113 102 YDS. 916 659 88 85 73 62 13	18 20 2 3 4 65 82 91 62 AVG. 4.3 4.1 7.3 3.7 14.6 2.1 13.0	OTTota  0 34! 0 31:  LG TE  62t 10  51t 44 14 (40t 16 13 (6)	2 3 1 8 4 1 5 7 0 4 1 1 0 2 1 0 0
By F By F By F Score DOLPI OPPO RUSHI Brown William Cobbs Polite Ginn, Pennin Bess . Camar Fields	Rushing Passing Returns By Quar HINS NG Jr ligton HINS HINS	NO. 214 160 12 23 5 30 1 2 1 448	713 102 YDS. 916 659 88 85 73 62 13 1 0	18 20 2 3 4 65 82 91 62 4.3 4.1 7.3 3.7 14.6 2.1 13.0 0.5 0.0 4.2	OTTota  0 344  0 31  LG TE  62t 10  51t 44  40t 16  13 6 0  0 1  62t 18	2 3 3 1 1 8 4 1 5 7 7 0 4 1 0 0 0 1 0 0 0 0 0 0 0 0 0 0 0 0 0
By F By F By F Score DOLPI OPPO RUSHI Brown William Cobbs Polite Ginn, Pennin Bess . Camar Fields	Rushing Passing Returns By Quar HINS NENTS  NG  Jr Jr iillo	ters 1 85 62 NO. 214 160 12 23 5 30 1 2	705. 916 659 88 85 73 62 13 1	18 20 2 3 4 65 82 91 62 4.3 4.1 7.3 3.7 14.6 2.1 13.0 0.5 0.0	OTTota  0 344 0 31  LG TE 62t 10 51t 44 14 40t 16 13 6 6	2 3 3 1 1 8 4 1 5 7 7 0 4 1 0 0 0 1 0 0 0 0 0 0 0 0 0 0 0 0 0
By F By F By F Score DOLPI OPPO RUSHI Brown William Cobbs Polite Ginn, Pennin Bess Camar Fields DOLPI OPPO	Rushing Passing Returns By Quar HINS	NO. 214 160 12 23 5 30 1 2 1 448	713 102 YDS. 916 659 88 85 73 62 13 1 0	18 20 2 3 4 65 82 91 62 4.3 4.1 7.3 3.7 14.6 2.1 13.0 0.5 0.0 4.2	OTTota  0 344  0 31  LG TE  62t 10  51t 44  40t 16  13 6 0  0 1  62t 18	2 3 3 1 8 4 4 1 5 7 7 7 7 7 9 9 9 9 9 9 9 9 9 9 9 9 9 9
By F By F By F Score DOLPI OPPO RUSHI Brown Willian Cobbs Polite Ginn, , Pennin Cobs Cass - Cass - Cass - DOLPI OPPO	Rushing Passing Returns By Quar HINS	NO. 214 160 12 23 5 30 1 2 1 448 388	2 113 102 YDS. 916 659 88 85 73 62 13 1 0	18 20 2 3 4 4 5 82 91 62 4.3 4.1 7.3 3.7 14.6 2.1 13.0 0.5 0.0 4.2 4.2	OTTota  0 344 0 31  LG TE 62t 10 51t 44 14 14 0 16 13 6 0 0 62t 18 33 1	2 3 3 1 8 4 4 1 5 7 7 7 7 7 9 9 9 9 9 9 9 9 9 9 9 9 9 9
By F By F By F Score DOLPI OPPO RUSHI Brown Willian Cobbs Polite Ginn, , Pennin Cobs Cass - Cass - Cass - DOLPI OPPO	Rushing Passing Returns Return	ters 1 85 62  NO. 214 160 12 23 5 30 1 2 1 448 388	2 113 102 YDS. 916 659 88 85 73 62 13 1 0 1897 1620 YDS.	18 20 2 3 4 65 82 91 62 4.3 4.1 13.0 0.5 0.0 4.2 4.2 AVG.	OTTotal 0 344 0 31  LG TE 62t 10 144 44 40t :: 16 62t 11 33 1  LG TE	2 3 1 8 4 1 5 7 0 4 1 1 0 0 0 0 0 0 0 0 0 0 0 0 0 0 0 0

MAL		יי	4	ν.	L~	, 1	1
Bess		54 34 33 31 29 19 6 3 3 3 2 2 0	37	554 454 254 450 219 275 24 51 30 25 22 3 -3	10.3 13.4 7.7 14.5 7.6 14.5 4.0 17.0 10.0 8.3 11.0 1.5	37 24 39 61t 47 80t 9 20 14 15 19t 2t -3	1 2 0 0 0 0 1 1 1 1 0
INTERCEPTIO	NS		YI	<b>DS.</b> 53	AVG. 10.6	<b>LG</b> 55	TD 0
Goodman W. Allen		5 3		62	20.7	32	
Hill		3		34	11.3	17	0
Ayodele		2		29	14.5	17	0
Merling Starks		1		25 8	25.0 8.0	25t 8	t 1
J. Allen		1		2	2.0	2	0
Culver		1		1	1.0	1	0
DOLPHINS		18	_	0	0.0	0 7 55	<u>0</u>
OPPONENT:	s	7		30	18.6	44	t 2
PUNTING		NO.	ΥI	DS.	AVG	. LG	BK
Fields		74		249	43.9	71	0
DOLPHINS OPPONENTS	 S	74 61		49 48	43.9 46.7	71 67	0 1
PUNT RET.		NO.	ΥI	DS.	AVG	. LG	TD
Bess		21 7	2	231 54	11.0 7.7	27	0
Ginn, Jr DOLPHINS		28		285	7.7	15 <b>27</b>	<del>-</del> 0
OPPONENT	S	37		85	13.1	93	
KICKOFF RE	T.	NO.	ΥI	OS.	AVG.	LG	TD
Ginn, Jr		32		557	20.5	41	0
Bess		14		311	22.2	32	0
Cobbs London		8	Ì	189 28	23.6 14.0	60 17	0
Fasano		1		0	0.0	0	0
Jones		1		0	0.0	0	0
Ndukwe Ryan		1		14 14	14.0 14.0	14 14	0
DOLPHINS	 C	60		213	20.2	60	0
OPPONENTS		68	16	55	24.3	95	0
OPPONENTS SCORING	Ru	68 Pa	16 Rt	55 PAT	24.3 FG	95 S 2	0 TP
OPPONENTS  SCORING  Carpenter	<b>Ru</b> 0	<b>Pa</b> 0	16 Rt	PAT 10/40	24.3 FG 21/25	95 S 2	0 TP 103
OPPONENTS  SCORING  Carpenter  Brown	<b>Ru</b> 0 10	68 Pa 0 0	16 Rt 0 4	PAT 10/40 0/0	24.3 FG 21/25 0 0/0	95 S 2	0 TP 103 60
SCORING Carpenter Brown Fasano Williams	0 10 0 4	0 0 0 7 1	0 4 0 0 0 0	PAT 10/40 0/0 0/0	24.3 FG 0 21/25 0 0/0 0 0/0 0 0/0	95 S 2 0 0 0 0 0 0	0 103 60 42 30
SCORING Carpenter Brown Fasano Williams Ginn	0 10 0 4 2	0 0 0 7 1	0 4 0 0 0 0	PAT 40/40 0/0 0/0 0/0 0/0	24.3 FG 0 21/25 0 0/0 0 0/0 0 0/0 0 0/0	95 S 2 0 0 0 0 0 0 0 0	0 TP 103 60 42 30 24
SCORING Carpenter Brown Fasano Ginn Cobbs	0 10 0 4 2	0 0 7 1 2 2	0 4 0 0 0 0 0 0	PAT 10/40 0/0 0/0 0/0 0/0	24.3 FG 21/25 0 0/0 0 0/0 0 0/0 0 0/0 0 0/0	95 S 2 0 0 0 0 0 0 0 0 0 0 0	0 TP 103 60 42 30 24 18
DOLPHINS OPPONENT: SCORING Carpenter Brown Fasano Williams Ginn Cobbs Camarillo	0 10 0 4 2	0 0 7 1 2 2 3 2	0 4 0 0 0 0	PAT 40/40 0/0 0/0 0/0 0/0	24.3 FG 21/25 0 0/0 0 0/0 0 0/0 0 0/0 0 0/0 0 0/0	95 S 2 0 0 0 0 0 0 0 0 0 0 0 0 0 0	0 103 60 42 30 24 18 18 12
SCORING  SCORING  Carpenter  Brown  Fasano  Williams  Ginn  Cobbs  Camarillo  W. Allen	Ru 0 10 0 4 2 1 0 0	0 0 7 1 2 2 3 2	16 Rt 0 4 0 0 0 0 0 0 0 0 1	PAT 10/40 0/0 0/0 0/0 0/0 0/0 0/0 0/0	24.3 F FG 21/25 0 0/0 0 0/0 0 0/0 0 0/0 0 0/0 0 0/0 0 0/0 0 0/0	95 S 2 0 0 0 0 0 0 0 0 0 0 0 0 0 0 0	0 103 60 42 30 24 18 18 12 6
DOLPHINS OPPONENT: SCORING Carpenter Brown Fasano Williams Cobbs Martin Camarillo W. Allen Bess	Ru 0 10 0 4 2 1 0 0 0	0 0 7 1 2 2 3 2 0 1	16 Rt 0 4 0 0 0 0 0 0 0 0 1 0	PAT 40/40 0/0 0/0 0/0 0/0 0/0 0/0 0	24.3 FG 21/25 0 0/0 0 0/0 0 0/0 0 0/0 0 0/0 0 0/0 0 0/0 0 0/0 0 0/0	95 S 2 0 0 0 0 0 0	0 103 60 42 30 24 18 18 12 6
DOLPHINS OPPONENT:  SCORING  Carpenter Brown Fasano Williams Ginn Cobbs Camarillo W. Allen Bess Cramer	Ru 0 10 0 4 2 1 0 0	0 0 7 1 2 2 3 2	16 Rt 0 4 0 0 0 0 0 0 0 0 1	PAT 10/40 0/0 0/0 0/0 0/0 0/0 0/0 0/0	24.3  FG 21/25 0 0/0 0 0/0 0 0/0 0 0/0 0 0/0 0 0/0 0 0/0 0 0/0 0 0/0 0 0/0 0 0/0	95 S 2 0	0 TP 103 60 42 30 24 18 18 18 12 6 6
DOLPHINS OPPONENTS  SCORING Carpenter Brown Fasano Williams Ginn Cobbs Martin Camarillo W. Allen Bess Cramer Haynos Merling Merling	Ru 0 10 0 4 2 1 0 0 0 0 0 0 0 0 0	68 0 0 7 1 2 2 3 2 0 1 1 1 0	16 Rt 0 4 0 0 0 0 0 0 0 0 0 1 0 0 0 1	PAI 40/40 0/0 0/0 0/0 0/0 0/0 0/0 0/0 0/0 0	24.3  FG 0 21/25 0 0/0 0 0/0 0 0/0 0 0/0 0 0/0 0 0/0 0 0/0 0 0/0 0 0/0 0 0/0 0 0/0 0 0/0 0 0/0 0 0/0 0 0/0 0 0/0	95 S 2 0 0 0 0 0 0 0 0 0 0 0 0 0 0 0 0 0 0 0	0 103 60 42 30 24 18 18 18 12 6 6 6 6 6 6 6 6 6 6 6 6 6 6 6 6 6 6
DOLPHINS OPPONENT:  SCORING  Carpenter Brown Fasano Williams Ginn Cobbs Camarillo W. Allen Bess Cramer Haynos	Ru 0 10 0 4 2 1 0 0 0 0 0	68 Pa 0 0 7 1 2 2 3 2 0 1 1 1	16 Rt 0 4 0 0 0 0 0 0 0 0 0 0 0 0 0 0 0 0 0 0	PA1 40/40 0/0 0/0 0/0 0/0 0/0 0/0 0/0 0/0 0	24.3  FG 0 21/25 0 0/0 0 0/0 0 0/0 0 0/0 0 0/0 0 0/0 0 0/0 0 0/0 0 0/0 0 0/0 0 0/0 0 0/0 0 0/0 0 0/0 0 0/0 0 0/0 0 0/0	95 S 2 6 0 0 0 0 0 0 0 0 0 0 0 0 0 0 0	0 103 103 60 42 30 24 18 18 12 6 6 6 6 6 6 6 6

FIELD GOALS	1-19	20-2	9 30-39 40-4	950+
Carpenter	0/0	4/4	7/7 9/13	1/1
DOLPHINS	0/0	4/4	7/7 9/13	1/1
OPPONENTS	1/1	9/9	10/11 7/9	2/2

### TWO-POINT CONVERSIONS DOLPHINS 0/0, OPPONENTS 1/5

Porter 17.5, Roth 5.0, Holliday 3.5, Jones 3.0, Starks 3.0, Anderson 2.5, Langford 2.0, Merling 1.0, W. Allen 1.0, Bell 1.0, Torbor 0.5

### DOLPHINS 40.0, OPPONENTS 26.0

### STARTERS OFFENSE

WR - Ted Ginn, Jr. (13), Brandon London (1) LT – \*Jake Long (16) LG – Justin Smiley (12), Andy Alleman (4)

C - Samson Satele (16)

RG - Ikechuku Ndukwe (15), Donald Thomas (1)

RT - Vernon Carey (16)

TE - Anthony Fasano (16) WR - Greg Camarillo (11), \*Davone Bess (5)

QB – Chad Pennington (16)

RB - Ronnie Brown (13), Ricky Williams (3) FB - Lousaka Polite (5), Patrick Cobbs (2), Casey Cramer (2)

3rd WR - \*Davone Bess (1)

### 2nd TE - David Martin (7)

DEFENSE LE - \*Kendall Langford (13), Randy Starks (1) NT - Jason Ferguson (13), Charlie Anderson

(1), \*Phillip Merling (1), Randy Starks (1) RT – Vonnie Holliday (1), Randy Starks (1) RE - Vonnie Holliday (14), \*Phillip Merling (1),

Randy Starks (1) SLB - Matt Roth (14), Quentin Moses (1) ILB - Channing Crowder (13), Reggie Torbor (1)

ILB - Akin Ayodele (13) WLB – Joey Porter (16) LCB – Will Allen (16)

RCB - André Goodman (16)

FS - Chris Crocker (2), Renaldo Hill (14) SS - Yeremiah Bell (16)

5th DB - Michael Lehan (2), Jason Allen (1), Renaldo Hill (1), Nate Jones (1) 6th DB - Jason Allen (1)

\* Indicates Rookie

PASSING	ATT.	COMP.	YDS.	PCT.	TD	INT.	LG	SCK/LST	RATING
Pennington	476	321	3653	67.4	19	7	80t	24/121	97.4
Henne	12	7	67	58.3	0	0	19	0/0	74.0
Brown	3	2	41	66.7	1	0	19t	1/8	149.3
Williams	0	0	0	0	0	0	-	1/0	_
DOLPHINS OPPONENTS	491 551	330 320	3761 3862	67.2 58.1	20 18	7 18	80t 79t	26/129 40/218	97.6 77.0

0\_ Λ

Λ DOLPHINS 18 20 2 40/40 21/251 0345 OPPONENTS11 18 4 28/28 29/321 0 317

# 2009 FINAL STATISTICS (7-9)

DATE OPPONENT SCORE W/L	ATT. RE	CEIVING	NO.	YDS.	AVG.	LG T	D	FIELD GOALS 1-19 20-29 30-3940-4950+
9/13 at Atlanta 7-19 L 6	67,606 Be	ss	76	758	10.0	34t	2	Carpenter 0/0 9/9 7/8 8/9 1/2
9/21 INDIANAPOLIS 23-27 L 6	66,227 Ca	marillo	50	552	11.0	29	0	DOLPHINS 0/ 0 9/9 7/8 8/9 1/2
9/27 at San Diego 13-23 L 6	67,230 Gi	nn, Jr	38	454	11.9	53t	1	OPPONENTS 0/ 0 11/11 7/8 9/14 6/6
		Williams	35	264	7.5	59	2	
		rtlinesano	31 31	506 339	16.3 10.9	67 27	3 2	TWO-POINT CONVERSIONS
		liard	20	158	7.9	18	2	R. Williams 1
		ynos	19	162	8.5	21	2	DOLPHINS 1-3, OPPONENTS 2-5
11/15 TAMPA BAY 25-23 W 6	66,085 Br	own	14	98	7.0	27	0	CACKE
11/19 at Carolina 24-17 W 7	73,475 Po	lite	11	51	4.6	10	0	SACKS
	70,155 Sp	erry	3	31	10.3	13	1	Porter 9.0, Starks 7.0, Taylor 7.0, Wake 5.5,
	70,102 <u>Cc</u>	bbs	3	23	7.7	10	0	Langford 2.5, Merling 2.5, Anderson 2.0, Bell
		OLPHINS	331	3396	10.3		15	<ol> <li>McDaniel 1.5, Crowder 1.0, N. Jones 1.0, Moses 1.0, Torbor 1.0, Wilson 1.0, Baker 0.5.</li> </ol>
	65,847	PPONENTS	281	3996	14.2	81t 2	23	
		TERCEPTIONS	NO.	YDS.	AVG.	LG T	rD	DOLPHINS 44.0, OPPONENTS 34.0
TEAM STATISTICS MIA.		Davis	4	64	16.0	26	1	STARTERS
TOTAL FIRST DOWNS 333			3	48	16.0	29	οl	OFFENSE
Rushing 129	88 W	Allen	2	27	13.5	21	0	WR – Ted Ginn, Jr. (12), *Brian Hartline (2)
Passing 188	184 N.	Jones	2	0	0.0	0	0	LT – Jake Long (16)
Penalty	25 Cu	lver	1	23	23.0	23	0	LG – Justin Smiley (12), Nate Garner (4)
	59/198 Cr	owder	1	2	2.0	2	0	C – Jake Grove (10), Joe Berger (6)
3rd Down Percentage 49.0	34.8 Ta	ylor	1	0	0.0	0	0	RG – Donald Thomas (12), Nate Garner (4)
4th Down: Made/Att 13/18	8/15 To	rbor	1	0	0.0	0	0	RT – Vernon Carey (16)
4th Down Percentage 72.2		DLPHINS	15	164	10.9	29	1	TE – Anthony Fasano (14), Joey Haynos (2)
POSSESSION AVERAGE 31:54	20.00	PPONENTS	19	261	13.7	54t	3	WR – Greg Ćamarillo (16) QB – Chad Henne (13), Chad Pennington (3)
TOTAL NET YARDS 5401	5589 <del>p</del> I	INTING	NO.	YDS.	AVG.	LG E	- K	QB – Chad Henne (13), Chad Pennington (3)
Average Per Game 337.6	347.3						_	RB – Ronnie Brown (9), Ricky Williams (7)
Total Plays		elds	75	3472	46.3	66	0	FB – Lousaka Polite (9)
NET YARDS RUSHING 2231		OLPHINS	75	3472	46.3	66	0	3rd WR – Davone Bess (2)
Avg. Per Game	114.7 <b>OI</b>	PPONENTS	67	2953	44.1	66	0	2nd TE – Joey Haynos (6), Korry Sperry (1)
Total Rushes 509 NET YARDS PASSING 3170		INT DET	NO	VDC	A\/C	IC T	<u>-</u>	DEFENSE
Average Per Game 198.1	23/1 6	INT RET.	NO.	YDS.	AVG.	LG T	- 1	LE – Kendall Langford (14), Cameron Wake (1)
Sacked/Yards Lost 34/226 4	14/242 BE	ss	28	209	7.5	22	0	NT – Jason Ferguson (9), Paul Soliai (4)
Gross Yards	2007	nn, Jr	5	28	5.6	12	0	DT – Paul Soliai (1)
	20/201	DLPHINS	33	237	7.2	22	0	RE – Randy Starks (16)
Completion Percentage 60.7	57.5	PPONENTS	43	369	8.6	31	0	SLB – Jason Taylor (15), Philip Merling (1)
Had Intercepted 19	10 -	CKOLL BLI	NO	VDC	AVC	10 1	_	ILB - Channing Crowder (13), Reggie Torbor (2)
	//44.1 1 —	CKOFF RET.		YDS.	AVG.		ĪD	ILB – Akin Ayodele (15)
NET PUNTING AVERAGE75/39.8 67		nn, Jr	52	1296	24.9	101t		WLB - Joey Porter (14), Charlie Anderson (1)
		bbs	16	361	22.6	39	0	LCB - *Vontae Davis (9), Will Allen (6), Jason
FUMBLES/BALL LOST 27/10	1770	Hartline	3	36	12.0	18	0	Allen (1)
TOUCHDOWNS41	n.	lite	2	24 13	12.0	12 13	0	RCB – *Sean Smith (16)
		rger	1	9	13.0 9.0	9	0	FS – Gibril Wilson (14), *Chris Clemons (2)
Rushing 22								
Passing 15	23 To	rbor					2	SS – Yeremiah Bell (15)
	-3 DO	DLPHINS	75	1739	23.2	101t		5th DB – Nate Jones (5)
Passing 15 Returns 4	-3 DO	PPONENTS						
Passing Returns     15 4       Score By Quarters 1     2     3     4 OT       DOLPHINS     57     106     81     116     6	3 OI TTotal 0 360 SC	DLPHINS	75 71	1739 1557	23.2 21.9	101t	0	5th DB – Nate Jones (5)
Passing Returns     15 4       Score By Quarters 1     2     3     4 OT       DOLPHINS     57     106     81     116     6	3 DO OI TTotal 0 360 SO 3 390 Ca	PPONENTS  CORING Ru  rpenter 0	75 71 Pa F	1739 1557 Rt PA	23.2 21.9 T FG 8 25/28	101t 87 S 2 1	0 <u>TP</u> 12	5th DB – Nate Jones (5) 6th DB – Tyrone Culver (2)
Passing Returns         15 4           Score By Quarters 1         2         3         4 OT           DOLPHINS         57         106         81         116         6           OPPONENTS         68         101         78         140         3	3 DO OI TTotal 0 360 SC 3 390 Ca	PPONENTS  CORING Ru  rpenter 0  Williams 11	75 71 Pa F 0 2	1739 1557 Rt PA 0 37/3 0 0/0	23.2 21.9 T FG 8 25/28 0 0/0	101t 87 S 2 1 0 0 1 8	0 TP 12 80	5th DB – Nate Jones (5) 6th DB – Tyrone Culver (2)
Passing Returns         4           Score By Quarters         1         2         3         4 OT           DOLPHINS         57         106         81         116         0           OPPONENTS         68         101         78         140         3           RUSHING         NO.         YDS.         AVG.         LU	3   DO   OI   TTotal   0   360   SC   SC   Ca   SC   Ca   Bri	CORING Ru rpenter 0 Williams 11 own 8	75 71 Pa F 0 2 0	1739 1557 Rt PA 0 37/3 0 0/0 0 0/0	23.2 21.9 T FG 8 25/28 0 0/0 0 0/0	101t 87 S 2 1 0 0 1 0 1 8	0 TP 12 80 48	5th DB – Nate Jones (5) 6th DB – Tyrone Culver (2)
Passing   15   15	3 DO OI OI OI OI OI OI OI OI OI OI OI OI OI	CORING Ru rpenter 0 Williams 11 bwn 8 Hartline 1	75 71 Pa F 0 2 0 3	1739 1557 Rt PA 0 37/3 0 0/0 0 0/0 0 0/0	23.2 21.9 T FG 8 25/28 0 0/0 0 0/0 0 0/0	101t 87 S 2 1 0 0 1 0 0 4 0 0 2	0 TP 12 80 48 24	5th DB – Nate Jones (5) 6th DB – Tyrone Culver (2)
Passing   15   15	3 DO OI OI OI OI OI OI OI OI OI OI OI OI OI	CORING Ru rpenter 0 Williams 11 own 8 Hartline 1 nn, Jr 0	75 71 Pa F 0 2 0 3 1	1739 1557 Rt PA 0 37/3 0 0/0 0 0/0 0 0/0 2 0/0	23.2 21.9 T FG 8 25/28 0 0/0 0 0/0 0 0/0 0 0/0	101t 87 S 2 1 0 0 1 8 0 0 4 0 0 2	0 TP 12 80 48 24 18	5th DB – Nate Jones (5) 6th DB – Tyrone Culver (2)
Passing   15	3 DO OI OI OI OI OI OI OI OI OI OI OI OI OI	PONENTS  CORING Ru rpenter 0 Williams 11 bwn 8 Hartline 1 nn, Jr 0 liard 1	75 71 Pa F 0 2 0 3 1 2	1739 1557 Rt PA 0 37/3 0 0/0 0 0/0 0 0/0 2 0/0 0 0/0	23.2 21.9 T FG 8 25/28 0 0/0 0 0/0 0 0/0 0 0/0 0 0/0 0 0/0	101t 87 S 2 1 0 0 1 0 0 1 0 0 2 0 0 2	0 TP 12 80 48 24 18	5th DB – Nate Jones (5) 6th DB – Tyrone Culver (2)
Passing   15   15   15   15   15   15   15   1	TTotal 0 360 3 390 Ca G TD 88t 11 8. 15 8 Gi 13 0 Hi 18 1 Be	PONENTS  CORING Ru  Irpenter 0  Williams 11  Sown 8  Hartline 1  Inn, Jr 0  liard 1  ss 0	75 71 Pa F 0 2 0 3 1 2 2	1739 1557 Rt PA 0 37/3 0 0// 0 0// 0 0// 2 0// 0 0// 0 0// 0 0// 0 0// 0 0// 0 0// 0 0// 0 0//	23.2 21.9 T FG 8 25/28 0 0/0 0 0/0	101t 87 S 2 1 0 0 1 8 0 0 4 0 0 2 0 0 0	0 TP 12 80 48 24 18 18 118	5th DB – Nate Jones (5) 6th DB – Tyrone Culver (2)
Passing Returns	3   DO	PONENTS  CORING Ru rpenter 0 Williams 11 bwn 8 Hartline 1 nn, Jr 0 liard 1	75 71 Pa F 0 2 0 3 1 2 2 2	1739 1557 Rt PA 0 37/3 0 0/0 0 0/0 0 0/0 2 0/0 0 0/0	23.2 21.9 I FG 8 25/28 0 0/0 0 0/0 0 0/0 0 0/0 0 0/0 0 0/0 0 0/0 0 0/0 0 0/0 0 0/0	101t 87 S 2 1 0 0 1 8 0 0 4 0 0 2 0 0 0 0 0 0	0 TP 12 80 48 24 18	5th DB – Nate Jones (5) 6th DB – Tyrone Culver (2)
Passing   15   4	TTotal 0 360 SC a 3 390 Ca G TD Br 185 8 Gi 11 Bc 186 1 Be 186 1 Be 22 0 Hz 24 99 0 V.	ORING Ru repenter 0 Williams 11 bwn 8 Hartline 1 nn, Jr 0 liard 1 ss 0 sano 0	75 71 Pa F 0 2 0 3 1 2 2 2 2 2	1739 1557 Rt PA 0 37/3 0 0// 0 0/// 0 0// 0 0//	23.2 21.9 T FG 8 25/28 0 0/0 0 0 0/0 0 0/0 0 0/0 0 0/0 0 0/0 0 0/0 0 0/0 0 0/0 0 0/0 0	101t 87 S 2 1 0 0 1 8 0 0 0 2 0 0 0 0 0 0 0 0 0 0 0 0	0 TP 12 80 48 24 18 18 112 12	5th DB – Nate Jones (5) 6th DB – Tyrone Culver (2)
Passing Returns	TTotal 0 360 3 390 G TD 88t 11 8.55 8 Gi 188 1 Be 188 1 Be 183 0 Hi 183 0 Fa 122 0 Ha 199 0 V.	DIPHINS   PONENTS   CORING   Ru   rpenter   0   Williams   11   20   Milliams   1   11   20   Milliams   1   11   20   Milliams   1   11   20   Milliams   1   20   Milliams   1   20   Milliams   1   20   Milliams   2	75 71 Pa F 0 2 0 3 1 2 2 2 2 2 0 0	1739 1557 0 37/3: 0 0/0 0 0/0 0 0/0 2 0/0 0 0 0 0/0 0 0 0 0	23.2 21.9 T FG 8 25/28 0 0/0 0 0 0/0 0 0/0 0 0/0 0 0/0 0 0/0 0 0/0 0 0/0 0 0/0 0 0/0 0	101t 87 S 2 1 0 0 1 8 0 0 0 0	0 TP 12 80 48 24 18 18 12 12 12	5th DB – Nate Jones (5) 6th DB – Tyrone Culver (2)
Passing   15   4	TTotal 0 360 0 SC 3 390 Ca GTD Br S8t 11 B. 15 5 8 Gi 13 0 Hi 88 1 Be 13 0 Fa 22 0 Ha 19 0 V. 12 1 He 16t 1 Sp	CORING   Ru   PPONENTS   PONENTS   75 71 Pa F 0 2 0 3 1 2 2 2 2 2 0 0	1739 1557 Rt PA 0 37/3 0 0/0 0 0/0 0 0/0 2 0/0 2 0/0 0	23.2 21.9 T FG 8 25/28 0 0/0 0 0 0/0 0 0/0 0 0/0 0 0/0 0 0/0 0 0/0 0 0/0 0 0/0 0 0/0 0	101t 87 S 2 1 0 0 1 8 0 0 0 0	0 TP 12 80 48 24 18 18 112 112 12 6	5th DB – Nate Jones (5) 6th DB – Tyrone Culver (2)	
Passing   15   7   7   7   7   7   7   7   7   7	TTotal 0 360 0 SC 3 390 Ca G TD 8h 11 8	DIPHINS   PPONENTS   PPONENTS   Ru   rpenter   0   Williams   11   11   11   11   11   11   11	75 71 Pa F 0 2 0 3 1 2 2 2 2 2 0 0 1	1739 1557 1557 0 37/3 0 0/0 0 0/0 0 0/0 0 0/0 0 0/0 0 0/0 1 0/0 1 0/0 1 0/0 1 0/0	23.2 21.9 T FG 8 25/28 0 0/0 0 0 0 0 0 0 0 0 0 0 0 0 0 0 0 0 0 0 0	101t 87 S 2 1 0 0 1 8 0 0 0 0 8 0 0 0 0 8 0 0 0 0 8 0 0 0 0 8 0 0 0 0 0 0 8 0 0 0 0 0 0 0 8 0 0 0 0 0 0 0 0 0 8 0 0 0 0 0 0 0 0 0 0 0 0 0 0 0 0 0 0 0	0 TP 12 80 48 24 18 11 12 12 6 6 6 6	5th DB – Nate Jones (5) 6th DB – Tyrone Culver (2)
Passing Returns	TTotal 0 360 3 390 Ca GTD Br Br Bs Bs Bs Bs Bs Bs Bs Bs Bs Bs Bs Bs Bs	DIPHINS   PONENTS   Ru   PONENTS	75 71 Pa F 0 2 0 3 1 2 2 2 2 2 0 0 1 0 1	1739 1557 Rt PA 0 37/33 0 0/0 0 0/0 0 0/0 0 0/0 0 0/0 0 0/0 0 0/0 0 0/0 0 0/0 1 0/0 0 0/0 4 37/3	23.2 21.9 T FG 8 25/28 0 0/0 0	101t 87 S 2 1 0 0 1 8 0 0 0 8 0	0 TP 12 80 48 24 18 18 12 12 12 6 6 6 6	5th DB – Nate Jones (5) 6th DB – Tyrone Culver (2)
Passing   15   4	TTotal 0 3600 SC 7D 8r 18	DIPHINS   PPONENTS   PPONENTS   Ru   rpenter   0   Williams   11   11   11   11   11   11   11	75 71 Pa F 0 2 0 3 1 2 2 2 2 2 0 0 1 0 1	1739 1557 Rt PA 0 37/33 0 0/0 0 0/0 0 0/0 0 0/0 0 0/0 0 0/0 0 0/0 0 0/0 0 0/0 1 0/0 0 0/0 4 37/3	23.2 21.9 T FG 8 25/28 0 0/0 0 0 0/0 0 0 0/0 0 0 0/0 0 0 0/0 0 0 0 0/0 0 0 0/0 0 0 0 0 0 0 0 0 0 0 0 0 0 0 0 0 0 0 0	101t 87 S 2 1 0 0 1 8 0 0 0 8 0	0 TP 12 80 48 24 18 18 12 12 12 6 6 6 6	5th DB – Nate Jones (5) 6th DB – Tyrone Culver (2)
Passing   15   15   15   15   15   16   16   16	TTotal 0 360 3 390 Ca G TD 88t 11 81, 15 8 Gi 33 0 Hi 183 0 Hi 183 0 Hi 183 0 Hi 184 0 Fa 197 0 V 197 1 He 161 1 0 Oi 1 0 Oi	DIPHINS   PONENTS   Ru   PONENTS	75 71 Pa F 0 2 0 3 1 2 2 2 2 2 0 0 1 0 1	1739 1557 Rt PA 0 37/33 0 0/0 0 0/0 0 0/0 0 0/0 0 0/0 0 0/0 0 0/0 0 0/0 0 0/0 1 0/0 0 0/0 4 37/3	23.2 21.9 T FG 8 25/28 0 0/0 0	101t 87 S 2 1 0 0 1 8 0 0 0 8 0	0 TP 12 80 48 24 18 18 12 12 12 6 6 6 6	5th DB – Nate Jones (5) 6th DB – Tyrone Culver (2)
Passing Returns	TTotal 0 3600 SC 7D 8r 18	DIPHINS   PONENTS   Ru   PONENTS	75 71 Pa F 0 2 0 3 1 2 2 2 2 2 0 0 1 0 1	1739 1557 Rt PA 0 37/33 0 0/0 0 0/0 0 0/0 0 0/0 0 0/0 0 0/0 0 0/0 0 0/0 0 0/0 1 0/0 0 0/0 4 37/3	23.2 21.9 T FG 8 25/28 0 0/0 0	101t 87 S 2 1 0 0 1 8 0 0 0 8 0	0 TP 12 80 48 24 18 18 12 12 12 6 6 6 6	5th DB – Nate Jones (5) 6th DB – Tyrone Culver (2)
Passing Returns	TTotal 0 360 3 390 Ca G TD 8h Br 8i5 8 Bi 8i3 0 Hi 8i3 0 Hi 8i3 0 Ha 9i9 0 V. 12 1 He 11 0 Ta 11 0 Ta 25 0 Ta 26 0 Ta 26 0 Ta 27 0 Ta 28 22 0 Ta 28 22 0 Ta 29 0 Ta 20	DEPHINS   PONENTS	75 71 Pa F 0 2 0 3 1 2 2 2 2 2 0 0 1 0 1 1 0 1 1 1 1 1 1 1	1739 1557 Rt PA 0 37/33 0 0 0/0 0 0 0/0 0 0 0/0 0 0 0/0 0 0 0/0 0 0 0/0 1 0/0 0 0 0/0 1 0 0/0 1 0 0/0 1 1 0/0 0 0 0/0 1 1 0/0 0 0 0/0 1 1 0/0 0 0 0/0 1 1 0/0 0 0 0/0 1 1 0/0 0 0 0/0 1 1 0/0 0 0 0 0	23.2 21.9 T FG 8 25/28 0 0/0 0 0 0/0 0 0 0/0 0 0 0/0 0 0 0 0 0 0 0 0 0 0 0 0 0 0 0 0 0 0 0	101t 87 S 2 1 0 0 1 8 0 0 0 8 0	0 TP 12 80 48 48 18 11 12 12 12 6 6 6 6 6 6 6 6 6 6 6 6 6	5th DB – Nate Jones (5) 6th DB – Tyrone Culver (2)  * Indicates Rookie  T. LG SCK/LST RATING
Passing Returns	TTotal O 3600 SC 7D Br 8Br 11 SS 8 Gi 18 1 B. SS 8 Gi 18 1 B. SS 8 Gi 18 1 B. SS 8 Gi 18 1 B. SS 8 Gi 18 1 B. SS 8 Gi 18 1 B. SS 8 Gi 18 1 B. SS 8 Gi 18 1 B. SS 8 Gi 18 1 B. SS 8 Gi 18 1 B. SS 8 Gi 18 1 B. SS 9 Gi 18 22 Gi 18 1 C. SS 9 Gi	DIPHINS   PONENTS	75 71 Pa F 0 2 0 3 1 1 2 2 2 2 2 0 0 0 1 1 0 0 1 1 1 1 1 1	1739 1557 Rt PAA 0 0 37/33 0 0 0/0 0 0 0/0 0 0 0/0 0 0 0/0 0 0 0/0 0 0 0/0 0 0 0/0 1 1 0/0 1 3 7/3 3 3 35/3	23.2 21.9 F G 8 25/28 0 0/0 0 0 0 0/0 0 0 0 0/0 0 0 0 0 0/0 0 0 0 0 0/0 0 0 0 0 0 0/0 0 0 0 0 0 0 0 0 0 0 0 0 0 0 0 0 0 0 0	101t 87 S 2 1 0 0 1 8 0 0 0 8 0	0 TP 12 12 80 48 48 18 11 12 12 12 16 6 6 6 6 6 6 6 6 6 6 6 6 6	5th DB – Nate Jones (5) 6th DB – Tyrone Culver (2)  * Indicates Rookie  T. LG SCK/LST RATING 4 67 26/176 75.2
Passing Returns	TTotal 0 360 3 390 Ca G TD Br Bst 11 15 8 Gi 33 0 Hi 15 8 B Gi 33 0 Hi 15 8 B Gi 13 0 Hi 15 8 Gi 13 0 Hi 16 5 0 Oi 1 0 Oi 158t 22 150 16  COMP.  274 51	VDP-INS   VDP-INS   VDP-INS   VDP-INS   VDP-INS   VDP-INS   VDP-INS   VDP-INS   VDP-INS   VDS	75 71 Pa F 0 2 0 3 1 1 2 2 2 2 2 0 0 1 1 0 1 1 1 1 1 1 1 1	1739 1557  Rt PA 0 37/3 0 0 0/0 0 0/0 0 0/0 0 0/0 0 0/0 1 0/0 0 0/0 1 0/0 1 0/0 1 1 0/	23.2 21.9 T FG 8 25/28 8 25/28 0 0/0 0 0/0	101t 87 S 2 1 0 0 1 8 0 0 0 8 0	0   TFP   12   80   48   824   18   18   11   12   12   12   6   6   6   6   6   6   6   6   6	5th DB – Nate Jones (5) 6th DB – Tyrone Culver (2)  * Indicates Rookie  T. LG SCK/LST RATING 4 67 26/176 75.2 2 21 6/32 76.0
Passing Returns	TTotal O 3600 SC 7D Br 8Br 11 SS 8 Gi 18 1 B. SS 8 Gi 18 1 B. SS 8 Gi 18 1 B. SS 8 Gi 18 1 B. SS 8 Gi 18 1 B. SS 8 Gi 18 1 B. SS 8 Gi 18 1 B. SS 8 Gi 18 1 B. SS 8 Gi 18 1 B. SS 8 Gi 18 1 B. SS 8 Gi 18 1 B. SS 9 Gi 18 22 Gi 18 1 C. SS 9 Gi	DIPHINS   PONENTS	75 71 Pa F 0 2 0 3 1 1 2 2 2 2 2 0 0 0 1 1 0 0 1 1 1 1 1 1	1739 1557  Rt PA 0 37/3 0 0/0 0 0/0 0 0/0 0 0/0 0 0/0 0 0/0 1 0/0 0 0/0 1 1 0/0 0 1 0/0 1 1 0/0 0 1 0/	23.2 21.9 F G 8 25/28 0 0/0 0 0 0 0/0 0 0 0 0/0 0 0 0 0 0/0 0 0 0 0 0/0 0 0 0 0 0 0/0 0 0 0 0 0 0 0 0 0 0 0 0 0 0 0 0 0 0 0	101t 87 S 2 1 0 0 1 8 0 0 0 8 0	0   TPP   12   12   18   18   18   12   12   16   6   6   6   6   6   6   6   6	5th DB – Nate Jones (5) 6th DB – Tyrone Culver (2)  * Indicates Rookie  T. LG SCK/LST RATING 4 67 26/176 75.2

83 22 0

3396

3996

0.0

60.7

0

0

15

23

0

331

19

67

81t

0/0

34/226

44/242

0.0

73.3

86.9

545

R. Williams .....

DOLPHINS ......
OPPONENTS .....

## 2010 FINAL STATISTICS (7-9)

DATE	OPPONENT	SCORE	W/I	ATT.
9/12	at Buffalo	15-10	) W	69,295
9/19	at Minnesota	14-10		63,846
9/26	NEW YORK J			70,481
10/4	<b>NEW ENGLA</b>	ND 14-41	L	69,090
10/17	at Green Bay	23-20	(TO)	70,815
10/24	PITTSBURGH	22-23	L	69,867
10/31	at Cincinnati	22-14	l W	63,179
11/7	at Baltimore	10-26	. L	71,305
11/14	TENNESSEE	29-17	' W	65,585
11/18	CHICAGO	0-16	. L	68,752
11/28	at Oakland	33-17	' W	48,946
12/5	CLEVELAND	10-13	} L	65,942
12/12	at New York J		W	78,948
12/19	BUFFALO	14-17		65,511
12/26	DETROIT	27-34		66,731
1/2/11	at New Engla	nd 7-38	3 L	68,756
TEAM	STATISTICS		MIA.	OPP.
	FIRST DOWN	IS	264	300
Rus	hing		91	84
	sing		189	166
	alty		20	14
3rd	Down: Made/	Att 9	2/230	84/226
3rd	Down Pct		40.0	37.2
4th	Down: Made/A	∆tt	3/10	8/22
4th	Down Pct		30.0	36.4
POSSE	SSION AVERA	GE	30:42	29:18
TOTAL	NET YARDS		5170	4949
Ave	rage Per Game	e	323.1	309.3
	al Plays		1040	988
Ave	rage Per Play		5.0	5.0
	ards Rushín		1643	1601
Avg	Per Game		102.7	100.1
	al Rushes		445	447
	ards passing		3527	3348
Avg	Per Game		220.4	209.3
	ked/Yards Lost			39/225
	ss Yards		3755	3573
Att.	/Completions	5	57/335	502/288
Cor	npletion Pct		60.1	57.4
Hac	l Intercepted		21	11
PUNTS	S/AVERÄGE	7	5/44.9	77/42.3
NET P	UNTING AVG.	7	5/37.8	77/37.2
	TIES/YARDS			85/730
	LES/BALL LOS		24/10	21/8
	HDOWNS		26	36
	hing		8	8
	sing		17	22
Keti	urns		1	6
Score	By Quarters	1 2	3 4	OTTotal
DOLP	HINS 70	72 (	0 68	3 273

Score By Quart	ters 1	2	3 4	OTT	otal
<b>DOLPHINS</b> 70 <b>OPPONENTS</b> 68		72 89	60 68 97 79		273 333
RUSHING	NO.	YDS.	AVG.	LG	TD
R. Brown	200	734	3.7	51	5
Williams	159	673	4.2	45t	2
Thigpen	13	73	5.6	12	0
Polite	26	62	2.4	4t	1
Henne	35	52	1.5	10	0
Hartline	2	27	13.5	30	0
Moore	1	16	16.0	16	0
Curtis	1	6	6.0	6	0
Marshall	2	3	1.5	4	0
Cobbs	4	0	0.0	4	0
Bess	2	-3	-1.5	0	0
DOLPHINS OPPONENTS	445 447	1643 1601	3.7 3.6	51 30	8

RECEIVING	NO.	YDS.	AVG.	LG	TD
Marshall	86	1014	11.8	46	3
Bess	79	820	10.4	29	5
Hartline	43	615	14.3	54	1
Fasano	39	528	13.5	31	4
R. Brown	33	242	7.3	24	0
Williams	19	141	7.4	28t	1
Polite	12	61	5.1	14	0
Cobbs	8	91	11.4	29t	2
Moore	6	128	21.3	57t	1
Wallace	6	62	10.3	19	0
Shuler	2	44	22.0	28	0
Curtis	1	6	6.0	6	0
Hilliard	1	3	3.0	3	0
DOLPHINS	335	3755	11.2	57t	17
OPPONENTS	288	3573	12.4	86t	22
INTERCEPTIONS	NO.	YDS.	AVG.	LG	TD

INTERCEPTIONS	NO.	YDS.	AVG.	LG	טו
Allen	3	17	5.7	17	0
Sapp	2	9	4.5	9	0
Bell	1	21	21.0	21	0
S. Smith	1	18	18.0	18	0
Carroll	1	1	1.0	1	0
Clemons	1	0	0.0	0	0
V. Davis	1	0	0.0	0	0
Jones	1	0	0.0	0	0
DOLPHINS	11	66	6.0	21	0
OPPONENTS	21	201	9.6	51t	2
PUNTING	NO.	YDS.	AVG.	LG	ВК
Fields	73	3369	46.2	69	2
DOLPHINS	75	3369	44.9	69	2
OPPONENTS	77	3255	42.3	61	0
PUNT RET.	NO.	YDS.	AVG.	LG	TD
Bess	25	284	11.4	47	0
C. Smith	2	9	4.5	6	0
Amaya	1	0	0.0	0	0
DOLPHINS	28	293	10.5	47	0
OPPONENTS	43	454	10.6	94t	1
KICKOFF RET.	NO.	YDS.	AVG.	LG	TD
Carroll	27	655	24.3	46	0
Cobbs	23	448	19.5	40	0
C. Smith	3	52	17.3	19	0
Polite	2	10	5.0	10	0
Moore	1	34	34.0	34	0
Marshall	0	0	-	-	0
DOLPHINS	56	1199	21.4	46	0
OPPONENTS	53	1303	24.6	103	t 2
SCORING Ru				S 2	
	_	0 05 10	F 20/44	0 0	445

OPPONENTS	21	201	9.6	51t	2
PUNTING	NO.	YDS.	AVG.	LG	BK
Fields	73		46.2	69	2
DOLPHINS	75		44.9	69	2
OPPONENTS	77	3255	42.3	61	0
PUNT RET.	NO.	YDS.	AVG.	LG	TD
Bess	25	284	11.4	47	0
C. Smith	2	9	4.5	6	0
Amaya	1	0	0.0	0	0
DOLPHINS OPPONENTS	28 43	293 454	10.5 10.6	47 94t	0
OPPONENTS	43	454	10.0	941	1
KICKOFF RET.	NO.	YDS.	AVG.	LG	TD
Carroll	27	655	24.3	46	0
Cobbs	23		19.5	40	0
C. Smith	3	52	17.3	19	0
Polite Moore	2	10 34	5.0 34.0	10 34	0
			34.0		
Marchall	Λ	Λ	_	_	Λ
Marshall DOLPHINS	0 <b>56</b>	1199	21.4	- 46	0
Marshall DOLPHINS OPPONENTS	56 53		21.4 24.6		0
DOLPHINS	56 53	1199	24.6	46	0
DOLPHINS OPPONENTS  SCORING Ru	56 53 Pa	1199 1303 Rt PA	24.6	46 103 S 2	0 t 2
DOLPHINS OPPONENTS  SCORING Ru  D. Carpenter 0  Bess 0	56 53 Pa 0 5	1199 1303 Rt PA	<b>24.6 T FG</b> 5 30/41	46 103 S 2 0 0	0 t 2
DOLPHINS OPPONENTS  SCORING Ru  D. Carpenter 0  Bess 0  R. Brown 5	56 53 Pa 0 5 0	1199 1303 Rt PA 0 25/2 0 0/ 0 0/	24.6 T FG 5 30/41 0 0/0 0 0/0	46 103 S 2 0 0 0 0 0 0	0 t 2 TP 115 30 30
DOLPHINS OPPONENTS  SCORING Ru  D. Carpenter 0 Bess 0 R. Brown 5 Fasano 0	56 53 Pa 0 5 0 4	1199 1303 Rt PA 0 25/2 0 0/ 0 0/ 0 0/ 0 0/	24.6 T FG 5 30/41 0 0/0 0 0/0 0 0/0	\$ 2 0 0 0 0 0 0 0 0 0 0	0 t 2 TP 115 30 30 24
DOLPHINS OPPONENTS  SCORING Ru  D. Carpenter 0 Bess	56 53 Pa 0 5 0 4 3	1199 1303 Rt PA 0 25/2 0 0/ 0 0/ 0 0/ 0 0/ 0 0/	24.6 T FG 5 30/41 0 0/0 0 0/0 0 0/0 0 0/0 0 0/0	46 103 S 2 0 0 0 0 0 0 0 0 0 0 0 0	0 t 2 TP 115 30 30 24 18
DOLPHINS OPPONENTS  SCORING Ru D. Carpenter 0 Bess 0 R. Brown 5 Fasano 0 Marshall 0 Williams 2	56 53 Pa 0 5 0 4 3 1	1199 1303 Rt PA 0 25/2 0 0/ 0 0/ 0 0/ 0 0/ 0 0/ 0 0/	24.6 T FG 5 30/41 0 0/0 0 0/0 0 0/0 0 0/0 0 0/0 0 0/0	\$ 2 0 0 0 0 0 0 0 0 0 0 0 0 0 0	0 t 2 TP 115 30 30 24 18 18
DOLPHINS OPPONENTS   SCORING Ru	56 53 Pa 0 5 0 4 3 1 2	1199 1303 Rt PA 0 25/2 0 0/ 0 0/ 0 0/ 0 0/ 0 0/ 0 0/ 0 0/ 0	24.6 T FG 5 30/41 0 0/0 0 0/0 0 0/0 0 0/0 0 0/0 0 0/0 0 0/0	\$ 2 0 0 0 0 0 0 0 0 0 0 0 0 0 0	TP 115 30 30 24 18 18 12
DOLPHINS OPPONENTS  SCORING Ru  D. Carpenter 0 Bess 0 R. Brown 5 Fasano 0 Marshall 0 Williams 2 Cobbs 0 Hartline 0	56 53 Pa 0 5 0 4 3 1 2	1199 1303 Rt PA 0 25/2 0 0/ 0 0/ 0 0/ 0 0/ 0 0/ 0 0/ 0 0/ 0	24.6 T FG 5 30/41 0 0/0 0 0/0 0 0/0 0 0/0 0 0/0 0 0/0 0 0/0 0 0/0 0 0/0	\$ 2 0 0 0 0 0 0 0 0 0 0 0 0 0 0	0 t 2 TP 115 30 30 24 18 18
DOLPHINS OPPONENTS   SCORING   Ru	56 53 Pa 0 5 0 4 3 1 2 1 0	1199 1303 Rt PA 0 25/2 0 0/ 0 0/ 0 0/ 0 0/ 0 0/ 0 0/ 0 0/ 0	24.6  T FG 5 30/41 0 0/0 0 0/0 0 0/0 0 0/0 0 0/0 0 0/0 0 0/0 0 0/0 0 0/0 0 0/0 0 0/0 0 0/0	46 103 S 2 0 0 0 0 0 0 0 0 0 0 0 0 0 0 0 0 0 0 0	TP 115 30 30 24 18 18 12 6 6
DOLPHINS	56 53 Pa 0 5 0 4 3 1 2 1 0 1 0	1199 1303 Rt PA 0 25/2 0 0/ 0 0/ 0 0/ 0 0/ 0 0/ 0 0/ 0 0/ 0	24.6  T FG 5 30/41 0 0/0 0 0/0 0 0/0 0 0/0 0 0/0 0 0/0 0 0/0 0 0/0 0 0/0 0 0/0 0 0/0 0 0/0 0 0/0	46 103 S 2 0 0 0 0 0 0 0 0 0 0 0 0 0 0 0	TP 115 30 30 24 18 18 12 6 6
DOLPHINS OPPONENTS   SCORING	56 53 Pa 0 5 0 4 3 1 2 1 0 1 0 1	1199 1303 Rt PA 0 25/2 0 0/ 0 0/ 0 0/ 0 0/ 0 0/ 0 0/ 0 0/ 0	24.6  T FG 5 30/41 0 0/0 0 0/0 0 0/0 0 0/0 0 0/0 0 0/0 0 0/0 0 0/0 0 0/0 0 0/0 5 30/41	46 103 S 2 0 0 0 0 0 0 0 0 0 0 0 0 0 0 0	TP 115 30 30 24 18 18 12 6 6 6 6
DOLPHINS OPPONENTS  SCORING Ru D. Carpenter 0 Ress	56 53 Pa 0 5 0 4 3 1 2 1 0 1 0 1	1199 1303 Rt PA 0 25/2 0 0/ 0 0/ 0 0/ 0 0/ 0 0/ 0 0/ 0 0/ 0	24.6  T FG 5 30/41 0 0/0 0 0/0 0 0/0 0 0/0 0 0/0 0 0/0 0 0/0 0 0/0 0 0/0 0 0/0 0 0/0 0 0/0 0 0/0	46 103 S 2 0 0 0 0 0 0 0 0 0 0 0 0 0 0 0	TP 115 30 30 24 18 18 12 6 6
DOLPHINS OPPONENTS   SCORING	56 53 Pa 0 5 0 4 3 1 2 1 0 1 0 1	1199 1303 Rt PA 0 25/2 0 0/ 0 0/ 0 0/ 0 0/ 0 0/ 0 0/ 0 0/ 0	24.6  T FG 5 30/41 0 0/0 0 0/0 0 0/0 0 0/0 0 0/0 0 0/0 0 0/0 0 0/0 0 0/0 0 0/0 5 30/41	46 103 S 2 0 0 0 0 0 0 0 0 0 0 0 0 0 0 0	TP 115 30 30 24 18 18 12 6 6 6 6

FIELD GOALS	1-19	20-29	30-3	940-49	750+
Carpenter	1/1	9/9	5/5	11/18	4/8
DOLPHINS OPPONENTS				11/18 5/6	

### TWO-POINT CONVERSIONS

None DOLPHINS 0-1, OPPONENTS 0-0

### **SACKS**

Wake 14.0, Misi 4.5, Dansby 3.0, Langford 3.0, Starks 3.0, McDaniel 2.5, Soliai 2.0, Bell 1.5, Clemons 1.5, Dobbins 1.0, Jones 1.0, Moses 1.0, Team 1.0

### **DOLPHINS 39.0, OPPONENTS 38.0**

### STARTERS

### OFFENSE

WR - Brandon Marshall (14), Davone Bess (2) LT - Jake Long (16)

LG - Richie Incognito (15), Pat McQuistan (1)

C - Joe Berger (14), Richie Incognito (1), Cory Procter (1)

RG - \*John Jerry (10), Pat McQuistan (6) RT - Vernon Carey (12), Lydon Murtha (3), Pat

McQuistan (1) TE - Anthony Fasano (14), Lydon Murtha (1),

\*Mickey Shuler (1)
WR – Brian Hartline (11), Davone Bess (5)

QB - Chad Henne (14), Chad Pennington (1), Tyler Thigpen (1)

RB - Ronnie Brown (16)

FB – Lousaka Polite (11), Patrick Cobbs (1)

3rd WR - Davone Bess (1)

2nd TE - \*Jeron Mastrud (2), \*Mickey Shuler (1)

### **DEFENSE**

LE – Kendall Langford (16) NT – Paul Soliai (14), Tony McDaniel (1), Randy Starks (1)

RE - Randy Starks (15), \*Jared Odrick (1) SLB - \*Koa Misi (11)

ILB - Channing Crowder (11), Tim Dobbins (3),

Bobby Carpenter (2) ILB – Karlos Dansby (13), Tim Dobbins (3)

WLB - Cameron Wake (16)

LCB - Vontae Davis (15), Benny Sapp (1) RCB - Sean Smith (8), Jason Allen (7), \*Nolan Carroll (1)

FS – Chris Clemons (14), \*Reshad Jones (2) SS – Yeremiah Bell (16)

5th DB - Benny Sapp (5)

\* Indicates Rookie

PASSING	ATT.	COMP.	YDS.	PCT.	TD	INT.	LG	SCK/LST	RATING
Henne	490	301	3301	61.4	15	19	57t	30/178	75.4
Thigpen	62	33	435	53.2	2	2	35	8/50	73.0
R. Brown	2	0	0	0.0	0	0	00	0/0	39.6
Pennington	2	1	19	50.0	0	0	19	0/0	83.3
Marshall	1	0	0	0	0	0	00	0/0	39.6
DOLPHINS OPPONENTS	557 502	335 288	3755 3573	60.1 57.4	17 22	21 11	57t 86t	38/228 39/225	74.8 85.0

## 2011 FINAL STATISTICS (6-10)

DATE	OPPONENT S	CORE	W/	
9/12	NEW ENGLAND	24-38	3 L	66,860
9/18	HOUSTON	13-23	3 L	51,032
9/25	at Cleveland	16-17		66,651
10/2	at San Diego	16-26	5 L	63,002
10/17	at N.Y. Jets	6-24	l L	78,912
10/23	DENVER	15-18	3(OT) L	63,800
10/30	at N.Y. Giants	17-20		79,302
11/6	at Kansas City	31-3	W	72,263
11/13	WASHINGTON	20-9	W	
11/20	BUFFALO	35-8	W	57,531
11/24	at Dallas	19-20		87,418
12/4	OAKLAND	34-14		57,225
12/11	PHILADELPHIA	10-26		67,823
12/18	at Buffalo	30-23		60,988
12/10				
	at New England			68,756
1/1/12	N.Y. JETS	19-17	VV	65,811
	STATISTICS		MIA.	OPP.
TOTAL	L FIRST DOWNS		287	310
Rus	hing		89	88
Pass	sing		166	198
Pen	alty		32	24
3rd	Down: Made/Att	t 6	9/207	74/219
3rd	Down Percentag	e	33.3	33.8
	Down: Made/Att		6/16	7/14
4th	Down Percentag	e	37.5	50.0
POSSE	ESSION AVERAG	E	30:23	29:37
TOTAL	L NET YARDS		5078	5522
Ave	rage Per Game .		317.4	345.1
	al Plays		990	1043
Λνο	rage Per Play		5.1	5.3
NET V	ARDS RUSHING		1987	1530
	rage Per Game .		124.2	95.6
	al Rushes		469	412
NICT V	ARDS PASSING.		3091	3992
	rage Per Game .		193.2	249.5
	ked/Yards Lost			41/241
Gro	ss Yards		3425	4233
Atte	empts/Completio	ns4		590/350
	npletion Percent		59.7	59.3
	Intercepted		13	16
		7		95/45.4
NET P	UNTING AVG	7	8/41.1	95/38.6
PENAL	LTIES/YARDS	8		112/975
	LES/BALL LOST.		28/12	17/3
	HDOWNS		33	33
Rus	hing		11	8
	sing		20	24
	urns		2	1
Score	By Quarters 1	2	3 4	OTTotal
	-, ====::			

DOLPHINS 84 OPPONENTS 53		86 87	91 68 50 120		
RUSHING	NO.	YDS.	AVG.	LG 1	ΓD
Bush	216	1086	5.0	76t	6
Thomas	165	581	3.5	28	0
Henne	15	112	7.5	20	1
Slaton	17	64	3.8	28	1
Mat. Moore	32	65	2.0	16	2
Hilliard	16	41	2.6	4	1
Marshall	1	13	13.0	13	0
Bess	2	9	4.5	5	0
Hartline	1	9	9.0	9	0
Gates	1	4	4.0	4	0
L. Johnson	1	2	2.0	2	0
Losman	2	1	0.5	1	0
DOLPHINS OPPONENTS	469 412	1987 1530	4.2 3.7	76t 1 24t	11

RECEIVING	NO.	YDS.	AVG.	LG	TD
Marshall	81	1214	15.0	65t	6
Bess	51	537	10.5	41	3
Bush	43	296	6.9	34	1
Hartline	35	549	15.7	41	1
Fasano	32	451	14.1	35t	5
Clay	16	233	14.6	46	3
Thomas	12	72	6.0	12	1
Hilliard	5	49	9.8	18	0
Slaton Gates	2	-3 19	-1.5 9.5	-1 11	0
Mastrud	1	8	8.0	18	0
DOLPHINS	280	3425	12.2	65t	20
OPPONENTS	350	4233	12.1	99t	24
INTERCEPTIONS		YDS.	AVG.	LG	TD
Davis	4	60	15.0	28	0
Starks	2	21	10.5	18	0
Smith	2	.7	3.5	17	0
Mitchell	1	55 39	55.0	55 39	0
Odrick	1	34	39.0 34.0	39 34t	1
Burnett Bell	1	20	20.0	34t 20	0
Dansby	1	14	14.0	14	0
Wilson	1	5	5.0	15	0
R. Jones	i	1	1.0	11	0
Carroll	1	0	0.0	10	0
DOLPHINS	16	256	16.0	55	1
OPPONENTS	13	224	17.2	100	t 1
PUNTING	NO.	YDS.	AVG.	LG	ВК
Fields	78	3810	48.8	70	0
DOLPHINS	78	3810	48.8	70	0
	95	4313	45.4	69	2
OPPONENTS					
OPPONENTS PUNT RET.	95	4313 YDS. 442	45.4	69	2
PUNT RET. Bess	95 NO.	4313 YDS. 442	45.4 AVG.	69 LG	Z TD
PUNT RET.  Bess Bush Gates	95 NO.	4313 YDS. 442 52 32	45.4 AVG. 11.9 8.7 10.7	69 LG 25 16 17	<b>TD</b> 0
PUNT RET. Bess Bush Gates DOLPHINS	95 NO. 37 6 3 46	4313 YDS. 442 52 32 526	45.4 AVG. 11.9 8.7 10.7 11.4	25 16 17 25	7D 0 0 0
PUNT RET. Bess Bush Gates DOLPHINS	95 NO. 37 6 3	4313 YDS. 442 52 32	45.4 AVG. 11.9 8.7 10.7	69 LG 25 16 17	7D 0 0 0
PUNT RET.  Bess	95 NO. 37 6 3 46	4313 YDS. 442 52 32 526	45.4 AVG. 11.9 8.7 10.7 11.4	25 16 17 25	7D 0 0 0
PUNT RET.  Bess	95 NO. 37 6 3 46 47	4313 YDS. 442 52 32 526 463	45.4 AVG. 11.9 8.7 10.7 11.4 9.9	25 16 17 25 45	7D 0 0 0 0
PUNT RET. Bess	95 NO. 37 6 3 46 47 NO.	4313 YDS. 442 52 32 526 463 YDS.	45.4 AVG. 11.9 8.7 10.7 11.4 9.9 AVG.	25 16 17 25 45 LG	2 TD 0 0 0 0 TD
OPPONENTS  PUNT RET. Bess	95 NO. 37 6 3 46 47 NO. 34 3 1	4313 YDS. 442 52 32 526 463 YDS. 843 85 0	45.4 AVG. 11.9 8.7 10.7 11.4 9.9 AVG. 24.8 28.3 0.0	25 16 17 25 45 LG 77 42 0	7D 0 0 0 0 0 0 0 0
PUNT RET.  Bess	95 NO. 37 6 3 46 47 NO. 34 3 1	4313 YDS. 442 52 32 526 463 YDS. 843 85 0 14	45.4 AVG. 11.9 8.7 10.7 11.4 9.9 AVG. 24.8 28.3 0.0 14.0	25 16 17 25 45 LG 77 42 0 14	2 TD 0 0 0 0 TD 0
OPPONENTS PUNT RET. Bess	95 NO. 37 6 3 46 47 NO. 34 3 1 1 39	4313 YDS. 442 52 32 526 463 YDS. 843 85 0 14 942	AVG. 11.9 8.7 10.7 11.4 9.9 AVG. 24.8 28.3 0.0 14.0 24.2	69 25 16 17 25 45 LG 77 42 0 14	2 TD 0 0 0 0 0 TD 0 0 0
OPPONENTS PUNT RET. Bess	95 NO. 37 6 3 46 47 NO. 34 3 1	4313 YDS. 442 52 32 526 463 YDS. 843 85 0 14	45.4 AVG. 11.9 8.7 10.7 11.4 9.9 AVG. 24.8 28.3 0.0 14.0	25 16 17 25 45 LG 77 42 0 14	2 TD 0 0 0 0 TD 0
PUNT RET. Bess	95 NO. 37 6 3 46 47 NO. 34 3 1 1 1 39 41	4313 YDS. 442 52 32 526 463 YDS. 843 85 0 14 942	45.4 AVG. 11.9 8.7 10.7 11.4 9.9 AVG. 24.8 28.3 0.0 14.0 24.2 22.9	69 25 16 17 25 45 LG 77 42 0 14	2 TD 0 0 0 0 0 TD 0 0 0
OPPONENTS PUNT RET. Bess	95 NO. 37 6 3 46 47 NO. 34 3 1 1 1 2 9 41 Pa	4313 YDS. 442 52 32 526 463 YDS. 843 85 0 14 942 937 Rt PA 0 26/2	45.4 AVG. 11.9 8.7 10.7 11.4 9.9 AVG. 24.8 28.3 0.0 14.0 24.2 22.9 T FG 6 29/34	69 LG 25 16 17 25 45 LG 77 42 0 14 77 54	2 TD 0 0 0 0 0 0 0 0 0 0 0 0 0 0 0 0 0 0
OPPONENTS PUNT RET. Bess Bush Gates DOLPHINS OPPONENTS KICKOFF RET. Gates Slaton Bess Hilliard DOLPHINS OPPONENTS SCORING Ru Carpenter 0 Bush 6	95 NO. 37 6 33 46 47 NO. 34 1 1 39 41 Pa 0 1	4313 YDS. 442 52 32 526 463 YDS. 843 85 0 14 942 937 Rt PA 0 26/2 0 0/	45.4  AVG.  11.9 8.7 10.7 11.4 9.9  AVG.  24.8 28.3 0.0 14.0 24.2 22.9  T FG 6 29/34 0 0/0	69 LG 25 16 17 25 45 LG 77 42 0 14 77 54 S 2 0 0 0 0 0 0 0 0 0 0 0 0 0	2 TD 0 0 0 0 0 0 0 0 0 0 0 0 0 0 0 0 0 0
OPPONENTS  PUNT RET.  Bess	95 NO. 37 6 33 46 47 NO. 34 3 1 1 1 1 Pa 0 1 6	4313 YDS. 442 52 32 526 463 YDS. 843 85 0 14 942 937 Rt PA 0 26/2 0 0 0/ 0 0 0/	45.4  AVG. 11.9 8.7 10.7 11.4 9.9  AVG. 24.8 28.3 0.0 14.0 24.2 22.9  T FG 6 29/34 0 0/0 0 0/0	69 LG 25 16 17 25 45 LG 77 42 0 14 77 54 S 2 0 0 0 0 0 0 0 0 0 0 0 0 0	2 TD 0 0 0 0 0 0 0 0 0 0 0 0 0 0 0 0 0 0
OPPONENTS PUNT RET. Bess	95 NO. 37 6 3 46 47 NO. 34 3 1 1 1 Pa 0 1 6 5	4313  YDS.  442 52 32 526 463  YDS.  843 85 0 114 942 937  Rt PA 0 26/2 0 0/ 0 0/ 0 0/ 0 0/	AVG.  24.8 28.3 0.0 14.0 24.2 22.9  T FG 6 29/34 0 0/0 0 0/0 0 0/0	69 LG 25 16 17 25 45 LG 77 42 0 14 77 54 S 2 0 0 0 0 0 0 0 0 0 0 0 0 0	2 TD 0 0 0 0 0 0 0 0 0 0 0 0 0 0 0 0 0 0
PUNT RET. Bess	95 NO. 37 6 3 46 47 NO. 34 3 1 1 1 Pa 0 1 6 5 3	4313 YDS. 442 52 526 463  YDS. 843 845 0 144 942 937  Rt PA 0 26/22 0 0 0/ 0 0 0/ 0 0 0/ 0 0 0/	45.4 AVG. 11.9 8.7 10.7 11.4 9.9 AVG. 24.8 28.3 0.0 14.0 24.2 22.9 T FG 6 29/34 0 0/0 0 0/0 0 0/0 0 0/0	69 LG 25 16 17 25 45 LG 77 42 0 14 77 54 S 2 0 0 0 0 0 0 0 0 0 0 0 0 0	TD 0 0 0 0 0 0 0 0 0 0 0 0 0 0 0 0 0 0 0
PUNT RET. Bess	95 NO. 37 6 3 46 47 NO. 34 31 1 1 1 9 41 Pa 0 1 6 5 3 3 3 4 6 6 7 8 9 9 1 1 1 1 1 1 1 1 1 1 1 1 1	4313 4313 4313 4313 442 442 52 32 526 463 47DS. 843 85 0 14 942 937  Rt PA 0 0 0/0 0 0/0 0 0 0 0/0 0 0/0 0 0 0 0/0 0 0/0 0 0 0 0/0 0 0/0 0 0 0 0/0 0 0/0 0 0 0 0/0 0 0/0 0 0 0 0/0 0 0/0 0 0 0 0	45.4 AVG. 11.9 8.7 10.7 11.4 9.9  AVG. 24.8 28.3 0.0 14.0 24.2 22.9  T FG 0 0/0 0 0/0 0 0/0 0 0/0 0 0/0 0 0/0 0 0/0 0 0/0	69 LG 25 16 17 25 45 LG 77 42 0 14 77 54 S 2 0 0 0 0 0 0 0 0 0 0 0 0 0	TD 0 0 0 0 0 0 0 0 0 0 0 0 0 0 1 1 1 3 3 6 3 0 1 8 1 8 1 8
OPPONENTS PUNT RET. Bess Bass Gates DOLPHINS OPPONENTS KICKOFF RET. Gates Slaton Bess DOLPHINS OPPONENTS Carpenter OPPONENTS	95 NO. 37 6 33 46 47 NO. 34 31 1 1 1 9 41 Pa 0 1 6 5 3 3 3 0 1 1 6 6 6 7 8 9 9 9 1 1 1 1 1 1 1 1 1 1 1 1 1	4313 YDS. 442 52 32 526 463 YDS. 843 85 0 14 942 937 Rt PA Rt PA 0 0 0/0 0 0	45.4  AVG. 11.9 8.7 10.7 11.4 9.9  AVG. 24.8 28.3 0.0 14.0 14.0 24.2 22.9  T FG 6 29/3440 0 0 0/0 0 0/0 0 0/0 0 0/0 0 0/0 6 4/5	69 LG 25 16 17 25 45 LG 77 42 0 14 77 54 5 2 0 0 0 0 0 0 0 0 0 0 0 0 0	TD 0 0 0 0 0 0 0 0 0 0 0 0 0 0 0 0 0 0 0
OPPONENTS  PUNT RET.  Bess. Bush	95 NO. 37 6 3 46 47 NO. 34 39 41 Pa 0 1 6 5 3 3 0 0 0 0 0 0 0 0 0 0 0 0 0	4313  YDS.  442 52 32 526 463  YDS.  843 85 0 14 942 937  Rt PA 0 26/22 0 0 0/ 0 0 0/ 0 0 0/ 0 0 0/ 0 0 0/ 0 0 0/ 1 0/	45.4  AVG. 11.9 8.7 10.7 11.4 9.9  AVG. 24.8 28.3 0.0 14.0 24.2 22.9  FG 6 29/34 0 0/0 0 0	69 LG 25 16 17 25 45 LG 77 42 0 14 77 54 S 2 0 0 0 0 0 0 0 0 0 0 0 0 0	TD 0 0 0 0 0 0 0 0 0 0 0 0 0 0 0 0 0 0 0
DESTINATION	95 NO. 37 6 3 46 47 NO. 34 39 41 Pa 0 1 6 5 3 3 0 0 0 0 0 0 0 0 0 0 0 0 0	4313  YDS. 442 52 32 526 463  YDS. 843 85 0 14 942 942 937  Rt PA 0 0 0 0 0 0 0 0 0 0 0 0 0 0 0 0 0 0 0	45.4  AVG. 11.9 8.7 10.7 11.4 9.9  AVG. 24.8 28.3 0.0 14.0 0 0.00 0 0 0 0 0 0 0 0 0 0 0 0 0 0 0	69 LG 25 16 17 25 45 LG 77 42 0 14 77 54 S 2 0 0 0 0 0 0 0 0 0 0 0 0 0	TD 0 0 0 0 0 0 0 0 0 0 0 0 0 0 0 0 0 0 0
PUNT RET. Bess. Bush OPPONENTS  BOTOLOPHINS OPPONENTS  SCORING Ru Carpenter Bush Marshall OBess OBess OBess OBess OBess OPPONENTS  Carpenter OPPONENTS  Carp	95 NO. 37 63 46 47 NO. 344 3 3 1 1 1 6 5 3 3 3 0 0 0 0 0 0	4313  YDS.  442 52 32 526 463  YDS.  843 85 0 14 942 937  Rt PA 0 26/22 0 0 0/	45.4  AVG. 11.9 8.7 10.7 11.4 9.9  AVG. 24.8 28.3 0.0 14.0 24.2 22.9  T FG 6 29/344 0 0 0/0	69 LG 25 16 17 25 45 LG 77 42 0 14 77 54 S 2 0 0 0 0 0 0 0 0 0 0 0 0 0	TD 0 0 0 0 0 0 0 0 0 0 0 1 1 1 3 4 2 3 6 3 0 1 8 1 8 1 8 1 2 1 2 6 6
DESTINATION	95 NO. 37 6 3 46 47 NO. 34 39 41 Pa 0 1 6 5 3 3 0 0 0 0 0 0 0 0 0 0 0 0 0	4313  YDS. 442 52 32 526 463  YDS. 843 85 0 14 942 942 937  Rt PA 0 0 0 0 0 0 0 0 0 0 0 0 0 0 0 0 0 0 0	45.4  AVG. 11.9 8.7 10.7 11.4 9.9  AVG. 24.8 28.3 0.0 24.2 22.9  FG 6 29/344 0 0/0	69 LG 25 16 17 25 45 LG 77 42 0 14 77 54 S 2 0 0 0 0 0 0 0 0 0 0 0 0 0	TD 0 0 0 0 0 0 0 0 0 0 0 0 0 0 0 0 0 0 0

FIELD GOALS	1-1	9 20-29	30-3	940-49	750+
Carpenter	0/0	10/11	6/7	11/12	2/4
Graham	0/0	4/4	0/0	0/1	0/0
DOLPHINS					
OPPONENTS	1/1	11/11	8/9	5/6	2/4

### TWO-POINT CONVERSIONS

DOLPHINS 0-1, OPPONENTS 1-2

### SACKS

Wake 8.5, Taylor 7, Odrick 6, Starks 4.5, Burnett 2.5, McDaniel 2.5, Bell 2, Dansby 2, R. Jones 2, Culver 1, Davis 1, Misi 1, Mitchell 1.

DOLPHINS 41.0, OPPONENTS 52.0

### STARTERS

### OFFENSE

WR - Brandon Marshall (16) LT - Jake Long (14), John Jerry (2)

LG - Richie Incognito (15), Nate Garner (1) C – \*Mike Pouncey (16)

RG - Vernon Carey (15), John Jerry (1)

RT - Mark Colombo (16) TE - Anthony Fasano (15), \*Will Yeatman (1)

WR - Brian Hartline (11), Bess (4)

QB - Matt Moore (12), Chad Henne (4) RB - Reggie Bush (15), Daniel Thomas (1)

FB - Charles Clay (8), Lex Hilliard (4), Daniel Thomas (1) 2nd TE - Jeron Mastrud (3), \*Will Yeatman (1)

LE - Kendall Langford (12), Jared Odrick (3), Philip Merling (1) NT – Paul Soliai (12), Jared Odrick (3), Tony

McDaniel (1) RE – Randy Starks (15), Jared Odrick (1) SLB – Koa Misi (9), Cameron Wake (2), Jason

Taylor (2)

ILB - Kevin Burnett (16)

ILB - Karlos Dansby (16)

WLB - Cameron Wake (12)

LCB - Vontae Davis (12), Nolan Carroll (3), \*Jimmy Wilson (1)

RCB - Sean Smith (16)

FS - Reshad Jones (12), Tyrone Culver (4) SS - Yeremiah Bell (16)

5th DB - Will Allen (6), Benny Sapp (1)

\* Indicates Rookie

PASSING	ATT.	COMP.	YDS.	PCT.	TD	INT.	LG	SCK/LST	RATING
Mat. Moore	347	210	2497	60.5	16	9	65t	36/229	87.1
Henne	112	64	868	57.1	4	4	41	11/67	79.0
Losman	10	6	60	60.0	0	0	25	5/38	77.1
DOLPHINS	469	280	3425	59.7	20	13	65t	52/334	84.9
OPPONENTS	590	350	4233	59.3	24	16	99t	41/241	83.7

Slaton ..... 1 0 0 0/0 0/0 0 6 Thomas .... 0 1 0 0/0 0/0 0 0 6

DOLPHINS 11 20 2 32/32 33/39 0 0 329 OPPONENTS 8 24 1 31/31 26/33 2 1 313

# 2012 FINAL STATISTICS (7-9)

9/9 9/16	OPPON	ENT :	SCORE	W/L	ATT.
9/16	at Houst	ton	10-3	0 L	71,566
	OAKLAN		35-1	3 W	54,245
9/23	NEW YO			3(OT) L	60,102
9/30	at Arizor			4(OT) L	60,183
					00,103
10/7	at Cincir		17-1	3 W	61,162 52,983
10/14	ST. LOU	IS	17-1	4 W	52,983
10/28	at New '	York Jet	ts 30-9	W	79,088
11/4	at Indian		20-2		44 170
11/11			3-3	7 L	66,479 60,165
	TENNES				00,100
11/15	at Buffal	0	14-1		69,118
11/25	SEATTLI	E	24-2	1 W	51.295
12/2	NEW EN	JGI ANI	16-2	3 L	72,114
12/9	at San F				69,732
12/16	JACKSC			W	53,667
12/23	BUFFAL		24-1		54,462
12/30	at New I	England	0-2	8 L	68,756
TEAM	STATIST	ICS		MIA.	OPP.
	_ FIRST D			288	320
Rus	hing			93	79
Pas	sing			158	215
	alty			37	26
	Down: N				87/238
310	DOWII. IV	iaue/At	/	27.7	
ard	Down Pe	ercentac	je	37.7	36.6
4th	Down: N	iade/At	t	5/15	12/17
4th	Down Pe	ercentag	je	33.3	70.6
POSSE	SSION A	AVERAĞ	E	28:32	31:28
TOTAL	NFT YA	RDS		4984	5708
Λνο	rage Per	Gama		311.5	356.8
T-+	I DI	Gairie		981	
IOU	al Plays .				1073
Ave	rage Pe	r Play		5.1	5.3
	ards ru			1802	1734
Ave	rage Per	Game		112.6	108.4
Tota	al Rushes			440	431
NIET V	ARDS PA	CCINIC		3182	3974
A	D	(33)  10		198.9	
Ave	rage Per	Game			248.4
Sac	ked/Yard	s Lost .			42/242
Gro	ss Yards			3425	4216
	empts/Co			04/293	600/353
C	npletion	Parcent	200	58.1	58.8
	l latara	. +l	age	12	10
Cor		).eu		13	10
Hac	Intercep		/		0//4//
Hac PUNTS	S/AVERA				86/44.4
Hac PUNTS NET P	S/AVERA UNTING	<b>AVERA</b>	GE7	6/40.7	86/39.4
Hac PUNTS NET P PENAL	S/AVERA UNTING LTIES/YA	AVERA RDS	GE7	6/40.7	86/39.4
Hac PUNTS NET P PENAL	S/AVERA UNTING LTIES/YA	AVERA RDS	GE7	6/40.7 32/724 1	86/39.4 21/1045
Hac PUNTS NET P PENAL	S/AVERA UNTING LTIES/YA	AVERA RDS	GE7	6/40.7 32/724 1 25/13	86/39.4 21/1045 23/6
PUNTS NET P PENAL FUMB TOUC	S/AVERÁ UNTING _TIES/YA LES/BALI HDOWN	AVERA RDS L LOST S	GE7 8	6/40.7 32/724 1 25/13 31	86/39.4 21/1045 23/6 32
Hac PUNTS NET P PENAL FUMB TOUC Rus	S/AVERA UNTING _TIES/YA LES/BALI HDOWN hing	AVERA RDS L LOST S	GE7 8	6/40.7 32/724 1 25/13 31 15	86/39.4 21/1045 23/6 32 10
Hac PUNTS NET P PENAI FUMB TOUC Rus Pass	S/AVERA UNTING TIES/YA LES/BALL HDOWN hing	AVERA RDS L LOST S	GE7	6/40.7 32/724 1 25/13 31 15 13	86/39.4 21/1045 23/6 32 10 18
PUNTS NET P PENAL FUMB TOUC Rus Pass	S/AVERA UNTING TIES/YA LES/BALL HDOWN hing	AVERA RDS L LOST S	GE7	6/40.7 32/724 1 25/13 31 15	86/39.4 21/1045 23/6 32 10
PUNTS NET P PENAI FUMB TOUC Rus Pass Retr	S/AVERA UNTING TIES/YA LES/BALI HDOWN hing sing urns	AVERA RDS L LOST S ters 1	GE7	32/724 1 25/13 31 15 13 3	86/39.4 21/1045 23/6 32 10 18 4
PUNTS NET P PENAI FUMB TOUC Rus Pass Retr  Score	S/AVERA UNTING TIES/YA LES/BALI HDOWN hing sing urns By Quar HINS	AVERA RDS L LOST S ters 1 50	GE7	32/724 1 25/13 31 15 13 3 3 4	86/39.4 21/1045 23/6 32 10 18 4 OTTotal 0 288
PUNTS NET P PENAL FUMB TOUC Rus Pass Retri Score DOLPI OPPO	S/AVERA UNTING LTIES/YA LES/BALL HDOWN hing LIES HDOWN HING LIES HING LIES HINS LIES HINS LIES HINS LIES HINS LIES LIES LIES LIES LIES LIES LIES LIE	AVERA RDS L LOST S ters 1 50 70	GE 8	76/40.7 782/724 1 782/724 1 75/13 71 71 71 76/48 71 76/48	86/39.4 21/1045 23/6 32 10 18 4 OTTotal 0 288 6 317
PUNTS NET P PENAL FUMB TOUC Rus Pass Retr  Score DOLP OPPO RUSHI	S/AVERA UNTING .TIES/YA LES/BALL HDOWN hing sing urns By Quar HINS NENTS .	AVERA RDS L LOST S ters 1 50 70 NO.	ge	32/724 1 25/13 31 15 13 3 3 4 71 76 48 101 AVG.	86/39.4 21/1045 23/6 32 10 18 4 <b>OTTotal</b> 0 288 6 317 <b>LG TD</b>
PUNTS NET P PENAL FUMB TOUC Rus Pass Retr  Score DOLP OPPO RUSHI Bush	S/AVERA UNTING .TIES/YA LES/BALL HDOWN hing sing By Quar HINS NENTS .	AVERA RDS LOST S	GE7  2  91 92  YDS. 986	6/40.7 32/724 1 25/13 31 15 13 3 <b>3</b> <b>4</b> 71 76 48 101 <b>AVG.</b>	86/39.4 21/1045 23/6 32 10 18 4 <b>OTTotal</b> 0 288 6 317 <b>LG TD</b>
PUNTS NET P PENAI FUMB TOUC Rus Pass Retr DOLPI OPPO RUSHI Bush	S/AVERA UNTING LTIES/YA LES/BALL HDOWN hing sing LIES/BALL HDOWN HINS LIES HINS LIES NG LIES/YA LES/BALL HOOWN HOOWN HOOWN HOON HOOWN  AVERA RDS L LOST S	91 92 9 YDS. 986 325	6/40.7 82/724 1 25/13 31 15 13 3 <b>3</b> <b>4</b> 71 76 48 101 <b>AVG.</b> 4.3 3.6	86/39.4 21/1045 23/6 32 10 18 4 OTTotal 0 288 6 317 LG TD 65t 6 20 4	
PUNTS NET P PENAI FUMB TOUC Rus Pass Retr DOLPI OPPO RUSHI Bush Thoma	S/AVERA UNTING UNTING UNTING LTIES/YA LES/BALL HDOWN hing sing urns HINS NENTS NG	AVERA RDS L LOST S	GE7	6/40.7 32/724 1 25/13 31 15 13 3 <b>3</b> <b>4</b> 71 76 48 101 <b>AVG.</b>	86/39.4 21/1045 23/6 32 10 18 4 <b>OTTotal</b> 0 288 6 317 <b>LG TD</b>
PUNTS NET P PENAI FUMB TOUC Rus Pass Retr DOLPI OPPO RUSHI Bush Thoma	S/AVERA UNTING UNTING UNTING LTIES/YA LES/BALL HDOWN hing sing urns HINS NENTS NG	AVERA RDS L LOST S	91 92 9 YDS. 986 325	3 4 71 76 82/724 1 25/13 31 15 13 3 3 4 71 76 48 101 AVG. 4.3 3.6 4.9	86/39.4 21/1045 23/6 32 10 18 4 0TTotal 0 288 6 317 LG TD 65t 6 20 4 28 1
PUNTS NET P PENAL FUMB TOUC Rus Pass Retri Score DOLPI OPPO RUSHI Bush Thoma L. Mille Tannel	S/AVERÁ UNTING .TIES/YA LES/BALI HDOWN hing sing By Quar HINS NENTS .  NG	AVERA RDS L LOST S 50 70 NO. 227 91 51 49	GE7	3 4 71 76 82/724 1 25/13 31 15 13 3 3 4 71 76 48 101 AVG. 4.3 3.6 4.9 4.3	86/39.4 21/1045 23/6 32 10 18 4 OTTotal 0 288 6 317 LG TD 65t 6 20 4 28 1 31 2
Hack PUNTS NET P PENAL FTOUC Russ Retr Score DOLPI OPPO RUSHI Bush . T. Mille Tannel . L. Mille Tannel . L. Mille	6/AVERA UNTING LTIES/YA LES/BALL HDOWN hing LIFE HDOWN HINS LIFE NENTS NENTS HINS HINS HINS HINS HINS HINS HINS HIN	AVERA RDS LOST S	91 92 7DS. 986 325 250 211 13	32/724 1 25/13 31 15 13 3 3 <b>3</b> <b>4</b> 71 76 48 101 <b>AVG.</b> 4.3 3.6 4.9 4.3 1.0	86/39.4 21/1045 23/6 32 10 18 4 OTTotal 0 288 6 317 LG TD 65t 6 20 4 28 1 31 2 4 2
Hack PUNTS NET P PENAL FUNDC Russ Retr Score DOLPI OPPO RUSHI Elane Mar. M	6/AVERA UNTING LTIES/YA LES/BALL HDOWN hing sing urns By Quar HINS NENTS NG Moore Moore	AVERA RDS LOST S	91 92 97 92 986 325 250 211 13 9	76/40.7 32/724 1 25/13 31 15 13 3 3 4 71 76 48 101 AVG. 4.3 3.6 4.9 4.3 1.0 9.0	86/39.4 21/1045 23/6 32 10 18 4 OTTotal 0 288 6 317 LG TD 65t 6 20 4 28 1 31 2 4 2 9 0
Hace PUNTS NET P P PENAL FUMB TOUC Russ Pass Retromped P P P P P P P P P P P P P P P P P P P	S/AVERA UNTING LTIES/YA LES/BALL HDOWN hing sing urns By Quar HINS NENTS NG	AVERA RDS LOST S	GE7	6/40.7 82/724 1 25/13 31 15 13 3 3 4 71 76 48 101 AVG. 4.3 3.6 4.9 4.3 1.0 9.0 8.0	86/39.4 21/1045 23/6 32 10 18 4 OTTotal 0 288 6 317 LG TD 65t 6 20 4 28 1 31 2 4 2 9 0 8 0
Hace PUNTS NET P P PENAL FUMB TOUC Russ Pass Retromped P P P P P P P P P P P P P P P P P P P	6/AVERA UNTING LTIES/YA LES/BALL HDOWN hing sing urns By Quar HINS NENTS NG Moore Moore	AVERA RDS LOST S	91 92 97 92 986 325 250 211 13 9	76/40.7 32/724 1 25/13 31 15 13 3 3 4 71 76 48 101 AVG. 4.3 3.6 4.9 4.3 1.0 9.0	86/39.4 21/1045 23/6 32 10 18 4 OTTotal 0 288 6 317 LG TD 65t 6 20 4 28 1 31 2 4 2 9 0
Hack PUNTS NET P P PENAL FUMB TOUC Russ Pass Retr Score DOLPI OPPO PRUSHI Bush . Thoma L. Millel Lane Thigpe Clemo	S/AVERA UNTING LTIES/YA LES/BALL HDOWN hing sing urms WE Quar HINS NENTS NG  floore en ns	AVERA RDS L LOST S	GE7 91 92 92 986 325 250 211 13 98 8	3 4 71 76 48 101 AVG. 4.3 3.0 3.0 4.0 4.3 1.0 9.0 8.0 3.0	86/39.4 21/1045 23/6 32 10 18 4 OTTotal 0 288 6 317 LG TD 65t 6 20 4 28 1 31 2 9 0 8 0 3 0
Hace PUNTS NET P P PENAL FUMB TOUC Russ Retropole P P P P P P P P P P P P P P P P P P P	S/AVERÁ UNTING LTIES/YA LES/BALL HDOWN hing urns By Quar HINS NENTS NG  Moore en nins	AVERA RDS L LOST S 50 70 NO. 227 91 51 49 13 1 1 1	GE7	3 4 771 76 48 101 AVG. 4.3 3.0 9.0 8.0 3.0 0.0	86/39.4 21/1045 23/6 31/0 10 18 4 OTTotal 0 288 6 317 LG TD 65t 6 20 4 28 1 31 2 9 0 8 0 3 0 0 0
Hace PUNTS NET P P PENAL FUMB TOUC Russ Retropole P P P P P P P P P P P P P P P P P P P	6/AVERÁ UNTING UNTING LTIES/MA LES/BALL HDOWN hing Sing LUTIS BY Quar HINS NENTS NENTS NG  floore In Moore M	AVERA RDS LOST S 50 70 NO. 227 91 13 1 1 1 1 5 5	ge	6/40.7 32/724 1 25/13 31 15 13 3 3 4 71 76 48 101 AVG. 4.3 3.6 4.9 4.3 1.0 9.0 8.0 0.0 -0.6	86/39.4 21/1045 23/6 32 10 18 4 0 288 6 317 6 5t 6 20 4 28 1 31 2 4 28 1 31 2 4 2 9 9 0 8 0 0 0 0 1
Hace PUNTS NET P P PENAL FUMB TOUC Russ Retropole P P P P P P P P P P P P P P P P P P P	S/AVERÁ UNTING LTIES/YA LES/BALL HDOWN hing urns By Quar HINS NENTS NG  Moore en nins	AVERA RDS L LOST S 50 70 NO. 227 91 51 49 13 1 1 1	GE7	3 4 771 76 48 101 AVG. 4.3 3.0 9.0 8.0 3.0 0.0	86/39.4 21/1045 23/6 31/0 10 18 4 OTTotal 0 288 6 317 LG TD 65t 6 20 4 28 1 31 2 9 0 8 0 3 0 0 0

	J		Ш	ו כ	1
RECEIVING	NO.	YDS.	AVG.	LG	TD
Hartline	74	1083	14.6	80t	1
Bess	61	778	12.8	39	1
Fasano	41	332	8.1	22	5
Bush	35	292	8.3	25	2
Clay Thomas	18 15	212 156	11.8 10.4	31t 32	2
Matthews	11	151	13.7	30	0
Lane	11	79	7.2	24	1
Mar. Moore	6	116	19.3	37	1
Binns	6	67	11.2	21	0
L. Miller Gaffney	6 4	45 68	7.5 17.0	12 30	0
Armstrong	3	12	4.0	9	0
Naanee	1	19	19.0	19	Ö
Thigpen	1	15	15.0	15	0
DOLPHINS	293	3425	11.7	80t	13
OPPONENTS	353	4216	11.9	66	18
INTERCEPTIONS	S NO.	YDS.	AVG.	LG	TD
R. Jones	4	28	7.0	15	0
Smith	2	31	15.5	31	Ō
Clemons	2	29	14.5	29	0
Marshall	1	7 4	7.0 4.0	7 4	0
DOLPHINS	10	99	9.9	31	0
OPPONENTS	13	198	15.2	49t	2
PUNTING	NO.	YDS.	AVG.	LG	BK
Fields	74	3715	50.2	67	0
Carpenter	1	29 35	29.0 35.0	29 35	0
Kaeding DOLPHINS	76	3779	49.7	67	0
OPPONENTS	86	3815	44.4	71	1
PUNT RET.	NO.	YDS.	AVG.	LG	TD
Thigpen	26 4	316	12.2	72t 11	1
R. Jones	1	30 0	7.5 0.0	0	0
DOLPHINS	31	346	11.2	72t	1
OPPONENTS	43	484	11.3	79t	1
KICKOFF RET.	NO.	YDS.	AVG.	LG	TD
	38	1040	27.4	96t	1
Thigpen Lane	2	42	21.0	24	Ó
DOLPHINS	40	1082	27.1	96t	1
OPPONENTS	35	868	24.8	98t	1
SCORING Ru	ı Pa	Rt PA	T FG	S 2	TP
Carpenter 0		0 26/2		0 0	92
Bush 6		0 0/0		0 0	48
Fasano 0	-	0 0/0		0 1	32
Thomas 4		0 0/0		0 0	24
Lane 2 Clav 0		0 0/0		0 1	20
Clay 0 Tannehill 2		0 0/0		0 0	12 12
Thigpen 0		2 0/0		0 0	12
Bess 0		0 0/0		0 0	6
Hartline 0		0 0/0	0/0	0 0	6
Kaeding 0		0 3/3		0 0	6
L. Miller 1	-	0 0/0		0 0	6
Mar. Moore 0 Vernon 0		1 0/0		0 0	6
DOLPHINS 15			9 23/30		288
OPPONENTS10			31/40		317

	IA	W.	ו כ	I	J3 (7- <del>9</del> )
١.	YDS.	AVG.		TD	FIELD GOALS 1-19 20-29 30-39 40-49 50-
4	1083	14.6	80t	1	Carpenter 0/0 3/3 9/9 8/10 2/5
1 1	778 332	12.8 8.1	39 22	1 5	Kaeding 0/0 0/0 0/0 1/3 0/0
5	292	8.3	25	2	DOLPHINS 0/0 3/3 9/9 9/13 2/5
	212	11.8	31t	2	OPPONENTS 2/2 6/6 13/15 9/12 1/5
B 5	156	10.4	32	0	TWO-POINT CONVERSIONS
1	151	13.7	30	0	Fasano 1, Lane 1.
1	79 116	7.2 19.3	24 37	1	DOLPHINS 2-2, OPPONENTS 1-2
5	67	11.2	21	Ó	
5	45	7.5	12	Ō	SACKS
1	68	17.0	30	0	Wake 15, Odrick 5, Starks 4.5, Misi 3.5, Verno
3	12	4.0	9	0	3.5, Burnett 2.5, Wilson 2, Soliai 1.5, Carroll 1
1	19 15	19.0 15.0	19 15	0	Dansby 1, R. Jones 1, McCann 1, McDaniel 0.5
	3425	11.7	80t		DOLPHINS 42.0, OPPONENTS 37.0
	4216	11.9	66	18	STARTERS
					OFFENSE
	YDS.	AVG.	LG	TD	WR – Brian Hartline (15), Legadu Naanee (1)
4	28	7.0	15	0	LT – Jake Long (12), *Jonathan Martin (4)
2	31 29	15.5 14.5	31 29	0	LG – Richie Incognito (16)
1	7	7.0	7	0	C – Mike Pouncey (16)
i	4	4.0	4	Ö	RG – John Jerry (16) RT – *Jonathan Martin (12), Nate Garner (4)
)	99	9.9	31	0	TE – Anthony Fasano (16)
3	198	15.2	49t	2	WR - Davone Bess (13), Marlon Moore (2),
١.	YDS.	AVG.	LG	BK	*Rishard Matthews (1)
1	3715	50.2	67	0	QB – *Ryan Tannehill (16) RB – Reggie Bush (16)
1	29	29.0	29	0	FB – Charles Clay (9), Javorskie Lane (5)
1	35	35.0	35	0	*Lamar Miller (1)
	3779	49.7	67	0	2nd TE – Jeron Mastrud (1)
5	3815	44.4	71	1	DEFENCE
_	VDC	AVC	1.0	TD	DEFENSE LE – Jared Odrick (12), Randy Starks (4)
	YDS.	AVG.		TD_	DT – Randy Starks (12), Paul Soliai (4)
5 4	316 30	12.2 7.5	72t 11	1	DT – Paul Soliai (12), Cameron Wake (4)
1	0	0.0	0	0	RE – Cameron Wake (12)
1	346	11.2	72t	1	LOLB – Kevin Burnett (16)
3	484	11.3	79t	1	ILB – Karlos Dansby (16) ROLB – Koa Misi (14), Jason Trusnik (2)
_	VD¢	AV/C	LG	TD	LCB – Sean Smith (14), 38301 1143111K (2)
	YDS.	AVG.			RCB - Nolan Carroll (10), Richard Marshall (4)
3	1040 42	27.4 21.0	96t 24	1	Dimitri Patterson (2)
2	1082	27.1	96t	1	SS – Chris Clemons (16)
5	868	24.8	98t	1	FS – Reshad Jones (16) 5th DB – Jimmy Wilson (4)
-		T FC			
Rt			S 2	TP	* Indicates Rookie
		6 22/27		92	
0				48 32	
0				24	
Ċ				20	
0				12	
0				12	
2				12 6	
(	J U/I	0 0/0	UU	0	

PASSING	ATT.	COMP.	YDS.	PCT.	TD	INT.	LG	SCK/LST	RATING
Tannehill	484	282	3294	58.3	12	13	80t	35/234	76.1
Mat. Moore	19	11	131	57.9	1	0	37	2/9	96.6
Fields	1	0	0	0.0	0	0	0-	0/0	39.6
DOLPHINS	504	293	3425	58.1	13	13	80t	37/243	76.7
OPPONENTS	600	353	4216	58.8	18	10	66	42/242	83.4

# 2013 FINAL STATISTICS (8-8)

DATE	OPPON	ENT	SCORE	W	/L	ATT.
9/8	at Clevel		23-1			,513
9/15	at Indian		24-2			,406
9/22	ATLANT		27-2	3 V		,400
9/30	at New (			3 V 8 L	72	112
10/6	BALTIMO	THEALIS	23-2	6 L	13	,118 ,342 ,592 ,756
10/6	BUFFALO		21-2		40	502
					00	J7Z
10/27	at New E	ngland	17-2	7 L		
10/31	CINCINI			0(OT) V	V 52	,388
11/11	at Tamp		19-2	2 L	64	<b>44</b> X
11/17	SAN DIE		20-1		v 60,	256
11/24	CAROLII		16-2		60,	,156
12/1	at N.Y. J		23-3	V	/ /6	95/
12/8	at Pittsb		34-2		V 52	489
12/15	NEW EN				V 71,	863
12/22	at Buffal		0-1 7-2	9 L	54	,305
12/29	N.Y. JET	S	7-2	0 L	70	,489 ,863 ,305 ,296
TFΔM	STATIST	CS		MIA		OPP.
	FIRST D		:	278	. '	327
				61		114
Rus Pa-	hing			205		192
ras	sing			12		21
ren	alty		Λ++	12	01	
Inir	d Ďown: d Down f	iviade/.	AII	10/21/		238
I nir	a Down I	ercent	age	33.0		38.2
Fou	rth Down	: Made	ATTS	3/12		3/15
LOCC.	rth Down	rercei	ntage	25.0		53.3
russt	SSION A	PDC		28:27	3	1:33
	NET YA			5007		750
	rage Per			312.9		59.4
l ota	al Plays			1001	1	106
Ave	rage Per	Play		5.0		5.2
NET Y	ARDS_RU	SHING		1440		998
Ave	rage Per	Game		90.0		24.9
Tota	al Řushes			349		484
	ARDS PA			3567		752
	rage Per			222.9		34.5
Sac	ked/Yards	s Lost		58/399		272
Gro	ss Yards.			3966	4	024
Atte	empts/Co	mpletion	one I	94/357	580/	
Cor	npletion I	Percent	tage	60.1	!	59.3
Hac	Intercep S/AVERAC	ted		19		18
PUNTS	S/AVERA	3E		35/48.8	78/	43.7
NET P	UNTING	AVG	8	35/42.4		38.7
PENAI	TIES/YAF	RDS		70/598		748
FUMB	LES/BALL	LOST		16/7		14/6
TOUC	HDOWN:	S		34		33
	hing			8		14
Pas	sing			24		17
	urns			2		2
Reti					LOTT	
	D., O				1OTT	
Score	By Quart		117		7 2	
Score DOLP	By Quart HINS NENTS	43	117 92	88 6 88 8		317 335
Score DOLP OPPO	HINS NENTS	43 67	117 92	88 6 88 8	8 0	317 335
Score DOLP OPPO RUSHI	HINS NENTS NG	43 67 <b>NO</b> .	117 92 <b>YDS</b> .	88 6 88 8 <b>AVG</b> .	8 0 . <b>LG</b>	317
Score DOLPI OPPO RUSHI Miller.	HINS NENTS NG	43 67 <b>NO</b> .	117 92 <b>YDS.</b> 709	88 6 88 8 <b>AVG</b> 4.0	8 0 LG 49	317 335 <b>TD</b> 2
Score DOLPI OPPO RUSHI Miller. Dan. T	NENTS NG	43 67 <b>NO</b> . 177 109	117 92 <b>YDS.</b> 709 406	88 6 88 8 <b>AVG</b> 4.0 3.7	8 0 LG 49 55	317 335 <b>TD</b> 2 4
Score DOLPI OPPO RUSHI Miller. Dan. T	NENTS NG homas	43 67 <b>NO</b> . 177 109 40	117 92 <b>YDS.</b> 709 406 238	88 6 88 8 <b>AVG</b> 4.0 3.7 6.0	8 0 LG 49 55 48	317 335 <b>TD</b> 2 4 1
Score DOLPI OPPO RUSHI Miller. Dan. T Tannel Wallac	NG homashille	43 67 <b>NO.</b> 177 109 40 3	117 92 <b>YDS.</b> 709 406 238 33	88 6 88 8 AVG 4.0 3.7 6.0 11.0	8 0 LG 49 55 48 13	317 335 <b>TD</b> 2 4 1 0
Score DOLPI OPPO RUSHI Miller. Dan. T Tannel Wallac Gillisle	NENTS NG hille	43 67 <b>NO</b> . 177 109 40 3 6	117 92 <b>YDS.</b> 709 406 238 33 21	88 6 88 8 4.0 3.7 6.0 11.0 3.5	8 0 . <b>LG</b> 49 55 48 13 6	317 335 <b>TD</b> 2 4 1 0 0
Score DOLPI OPPO RUSHI Miller. Dan. T Tannel Wallac Gillisle Thigpe	NENTS NG homas hille	43 67 <b>NO.</b> 177 109 40 3 6 6	117 92 <b>YDS.</b> 709 406 238 33 21 18	88 6 88 8 4.0 3.7 6.0 11.0 3.5 3.0	8 0 . <b>LG</b> 49 55 48 13 6 9	317 335 <b>TD</b> 2 4 1 0 0
Score DOLPI OPPO RUSHI Miller. Dan. T Tannel Wallac Gillisle Thigpe Clay	NENTS NG homas hille	43 67 <b>NO</b> . 177 109 40 3 6 6	117 92 YDS. 709 406 238 33 21 18 15	88 6 88 8 4.0 3.7 6.0 11.0 3.5 3.0 2.1	8 0 49 55 48 13 6 9	317 335 <b>TD</b> 2 4 1 0 0 0
Score DOLPI OPPO RUSHI Miller Dan. T Tannel Wallac Gillisle Thigpe Clay Fields.	HINS NENTS NG	43 67 <b>NO.</b> 177 109 40 3 6 6	117 92 <b>YDS.</b> 709 406 238 33 21 18	88 6 88 8 4.0 3.7 6.0 11.0 3.5 3.0	8 0 . <b>LG</b> 49 55 48 13 6 9	317 335 <b>TD</b> 2 4 1 0 0
Score DOLPI OPPO RUSHI Miller. Dan. T Tannel Wallac Gillisle Thigpe Clay Fields. DOLPI	HINS NENTS NG homas hill e e HINS	43 67 NO. 177 109 40 3 6 6 7 1	117 92 YDS. 709 406 238 33 21 18 15 0	AVG. 4.0 3.7 6.0 11.0 3.5 3.0 2.1 0.0	8 0 49 55 48 13 6 9 13 0	317 335 TD 2 4 1 0 0 0 0 1 0
Score DOLPI OPPO RUSHI Miller . Dan . T Tannel Wallac Gillisle Thigpe Clay Fields. DOLPI OPPO	HINS NENTS  NG  homas hill e e e e HINS NENTS	43 67 NO. 177 109 40 3 6 6 7 1 1	117 92 YDS. 709 406 238 33 21 18 15 0	88 6 88 8 4.0 3.7 6.0 11.0 3.5 3.0 2.1 0.0 4.1 4.1	8 0 . LG 49 55 48 13 6 9 13 0 <b>55</b> 51	317 335 TD 2 4 1 0 0 0 0 1 0 8 14
Score DOLPI OPPO RUSHI Miller. Dan. T Tannel Wallac Gillisle Thigpe Clay Fields. DOLPI OPPO	HINS NENTS  NG  homas hill e e en NENTS NENTS	43 67 NO. 177 109 40 3 6 6 7 1 349 484 NO.	117 92 YDS. 709 406 238 33 21 18 15 0 1440 1998 YDS.	88 6 88 8 4.0 3.7 6.0 11.0 3.5 3.0 2.1 0.0 4.1 4.1	8 0 LG 49 55 48 13 6 9 13 0 55 51	317 335 TD 2 4 1 0 0 0 0 1 0 0 8 14
Score DOLPO OPPO RUSHI Miller. Dan. T Tannel Wallac Gillisle Thigpe Clay DOLPI OPPO RECEI Hartlin	HINS NENTS  NG  homas hill e e e e HINS NENTS	43 67 NO. 177 109 40 3 6 6 7 1 1	117 92 YDS. 709 406 238 33 21 18 15 0	88 6 88 8 4.0 3.7 6.0 11.0 3.5 3.0 2.1 0.0 4.1 4.1	8 0 . LG 49 55 48 13 6 9 13 0 <b>55</b> 51	317 335 TD 2 4 1 0 0 0 0 1 0 8 14

Clay	69 41 30 26 15 8 7	759 448 326 170 63 97	11.0 10.9 10.9 6.5 4.2 12.1	67 29 46 22 16 50 14	6 2 3 0 2 1 0
Egnew Mar. Moore	6	69 56 32	9.9 9.3	13	0
DOLPHINS OPPONENTS	357 344	3966 4024	5.3 11.1 11.7	67 67	24 17
INTERCEPTIONS	NO.	YDS.	AVG.	LG	TD
Grimes	4	102	25.5	94t	1
Patterson Carroll	4	7 24	1.8 8.0	3 24	0
Ellerbe	2	25	12.5	16	0
Wilson	2	21	10.5	23	0
R. Jones	1	25	25.0	25t	1
Clemons	1	0	0.0	0	0
M. Thomas  DOLPHINS	18	204	0.0 11.3	94t	<u>0</u>
OPPONENTS	19	165	8.7	29	2
PUNTING	NO.	YDS.	AVG.	LG	BK
Fields	85	4150	48.8	74	0
DOLPHINS	85	4150	48.8	74	0
OPPONENTS	78	3406	43.7	72	1
PUNT RET.	NO.	YDS.	AVG.	LG	TD
	34	YDS. 264	7.8	34	0
Thigpen DOLPHINS	34 <b>34</b>	YDS. 264 264	7.8 <b>7.8</b>	34 <b>34</b>	0
	34	YDS. 264	7.8 7.8 9.7	34	0
Thigpen DOLPHINS OPPONENTS KICKOFF RET.	34 34 42 NO.	YDS. 264 264 407 YDS.	7.8 7.8 9.7 AVG.	34 34 52 LG	0 0 0 TD
ThigpenOPPONENTS  KICKOFF RET. Thigpen	34 42 NO. 39	YDS. 264 264 407 YDS. 878	7.8 7.8 9.7 AVG.	34 34 52 LG	0 0 0 TD
Thigpen DOLPHINS OPPONENTS  KICKOFF RET. Thigpen Clay	34 42 NO. 39 2	YDS. 264 264 407 YDS. 878 23	7.8 7.8 9.7 AVG. 22.5 11.5	34 34 52 LG 50 15	0 0 0 TD 0
ThigpenOPPONENTS  KICKOFF RET. Thigpen	34 42 NO. 39	YDS. 264 264 407 YDS. 878	7.8 7.8 9.7 AVG. 22.5 11.5 0.0 21.5	34 34 52 LG	0 0 0 TD
Thigpen DOLPHINS OPPONENTS  KICKOFF RET. Thigpen Clay Spitler	34 42 NO. 39 2 1	YDS. 264 264 407 YDS. 878 23 0	7.8 7.8 9.7 AVG. 22.5 11.5 0.0	34 52 LG 50 15 0	0 0 0 TD 0 0
Thigpen DOLPHINS OPPONENTS  KICKOFF RET. Thigpen Clay Spitler DOLPHINS	34 42 NO. 39 2 1 42 36	YDS. 264 264 407 YDS. 878 23 0	7.8 9.7 AVG. 22.5 11.5 0.0 21.5 22.9	34 52 LG 50 15 0	0 0 0 TD 0 0 0
Thigpen	34 42 NO. 39 2 1 42 36	YDS.  264 264 407  YDS.  878 23 0 901 826  Rt PA 0 33/3	7.8 7.8 9.7 AVG. 22.5 11.5 0.0 21.5 22.9 T FG 3 26/34	34 34 52 LG 50 15 0 50 47 S 2	0 0 0 0 0 0 0 0 0
Thigpen DOLPHINS OPPONENTS  KICKOFF RET. Thigpen Clay Spitler DOLPHINS OPPONENTS  SCORING Ru Sturgis 1	34 42 NO. 39 2 1 42 36 Pa	YDS.  264 264 407  YDS.  878 23 0 901 826  Rt PA 0 33/3/3 0 0/0	7.8 9.7 AVG. 22.5 11.5 0.0 21.5 22.9 T FG 3 26/34 0 0/0	34 34 52 LG 50 15 0 50 47 S 2 0 0 0 0 0 0	0 0 0 0 0 0 0 0 0 0 0 TP 1111 42
Thigpen	34 42 NO. 39 2 1 42 36 Pa	YDS.  264 407  YDS.  878 23 0 901 826  Rt PA 0 33/3. 0 0/ 0 0/ 0 0/	7.8 9.7 AVG. 22.5 11.5 0.0 21.5 22.9 T FG 3 26/34 0 0/0 0 0/0	34 34 52 LG 50 15 0 50 47 \$ 2 0 0 0 0 0 0 0 0 0	0 0 0 0 0 0 0 0 0 0 0 TP 1111 42 36
Thigpen	34 34 42 NO. 39 2 1 42 36 Pa 0 6 2 5	YDS.  264 407  YDS.  878 23 0 901 826  Rt PA 0 33/3 0 0/0 0 0/0 0 0/0	7.8 7.8 9.7 AVG. 22.5 11.5 0.0 21.5 22.9 T FG 3 26/34 0 0/0 0 0/0 0 0/0 0 0/0	34 34 52 LG 50 15 0 50 47 S 2 0 0 0 0 0 0 0 0 0 0	0 0 0 0 0 0 0 0 0 0 0 TP 1111 42 36 30
Thigpen	34 34 42 NO. 39 2 1 42 36 Pa 0 6 2 5 4	YDS.  264 407  YDS.  878 23 0 901 826  Rt PA 0 33/3. 0 0/ 0 0/ 0 0/	7.8 7.8 9.7 AVG. 22.5 11.5 0.0 21.5 22.9 T FG 3 26/34 0 0/0 0 0/0 0 0/0 0 0/0 0 0/0	34 34 52 LG 50 15 0 50 47 \$ 2 0 0 0 0 0 0 0 0 0	0 0 0 0 0 0 0 0 0 0 0 TP 1111 42 36
Thigpen	34 42 NO. 39 2 1 42 36 Pa 0 6 2 5 4 3 3 2	YDS.  264 264 407  YDS.  878 23 0 901 826  Rt PA 0 33/3 0 0// 0 0// 0 0 0// 0 0 0// 0 0 0// 0 0 0// 0 0 0//	7.8 7.8 9.7  AVG. 22.5 11.5 0.0 21.5 22.9  T FG 0 0/0 0 0/0 0 0/0 0 0/0 0 0/0 0 0/0 0 0/0 0 0/0	34 52 LG 50 15 0 50 47 S 2 0 0 0 0 0 0 0 0 0 0 0 0	0 0 0 0 0 0 0 0 0 0 0 1111 42 36 30 24 18 12
Thigpen	34 42 NO. 39 2 1 42 36 Pa 0 6 2 5 4 3 3 2 0	YDS.  264 264 407  YDS.  878 23 0 901 826  Rt PA 0 33/3 0 0/0 0 0/0 0 0/0 0 0 0/0 0 0 0/0 0 0 0/0 0 0 0/0 0 0 0/0 0 0 0/0	7.8 9.7 AVG. 22.5 11.5 0.0 21.5 22.9 J FG 3 26/34 0 0/0 0 0/0	34 52 LG 50 15 0 50 47 S 2 0	0 0 0 0 0 0 0 0 0 0 0 1111 422 366 300 244 1812 12
Thigpen	34 42 NO. 39 2 1 42 36 Pa 0 6 2 5 4 3 2 0 0 0	YDS.  264 264 407  YDS.  878 23 0 901 826  826  0 0 0// 0 0 0// 0 0 0// 0 0 0// 0 0 0// 1 0 0//	7.8 7.8 9.7 AVG. 22.5 11.5 0.0 21.5 22.9 T FG 0 0/0 0	34 52 LG 50 15 0 47 S 2 0 0 0 0 0 0 0 0 0 0 0 0 0 0 0 0 0 0	0 0 0 0 0 0 0 0 0 0 0 1111 422 363 3024 1812 126
Thigpen	34 34 42 NO. 39 2 1 42 36 0 6 2 5 4 4 3 2 0 0 6 2 5 4 4 3 6 6 6 6 7 8 9 9 9 9 9 9 9 9 9 9 9 9 9	YDS.  264 407  YDS.  878 23 0 901 826  901 0 0 0 0 0 0 0 0 0 0 0 0 0 0 0 0 0	7.8 9.7 AVG. 22.5 11.5 0.0 21.5 22.9 T FG 0.0 0.0 0.0 0.0 0.0 0.0 0.0 0.0 0.0 0.	34 34 52 LG 50 15 0 50 47 S 2 0	0 0 0 0 0 0 0 0 0 0 0 1111 42 36 30 24 18 12 12 6 6
Thigpen	34 42 NO. 39 2 1 42 36 Pa 0 6 2 5 4 3 2 0 0 0	YDS.  264 264 407  YDS.  878 23 0 901 826  826  0 0 0// 0 0 0// 0 0 0// 0 0 0// 0 0 0// 1 0 0//	7.8 9.7 AVG. 22.5 0.0 21.5 22.9 7 FG 3 26/344 0 0/0 0 0	34 52 LG 50 15 0 47 S 2 0 0 0 0 0 0 0 0 0 0 0 0 0 0 0 0 0 0	0 0 0 0 0 0 0 0 0 0 0 1111 422 363 3024 1812 126

Shelby 2.5, Carroll 2, Jordan 2, Misi 2, R. Jones 1.5, Ellerbe 1, Patterson 1, Soliai 1, Wheeler 0.5.

### **DOLPHINS 42.0, OPPONENTS 58.0**

### STARTERS OFFENSE

WR - Brian Hartline (15)

- LT Bryant McKinnie (10), Jonathan Martin (6) LG - Richie Incognito (8), Sam Brenner (4),
- Nate Garner (4) C Mike Pouncey (14), Nate Garner (2)
- RG John Jerry (16)
- RT Tyson Clabo (15), Jonathon Martin (1) TE Charles Clay (15), Dion Sims (1)
- WR Mike Wallace (16)
- QB Ryan Tannehill (16)
- RB Lamar Miller (15), Daniel Thomas (1) WR - Rishard Matthews (5), Brandon Gibson (3)
- 2nd TE Michael Egnew (5), Dion Sims (3) 3rd TE - Dion Sims (1)

### **DEFENSE**

- LE Cameron Wake (15), Derrick Shelby (1) DT - Randy Starks (13), Jared Odrick (3)
- DT Paul Soliai (15), Randy Starks (1) RE Olivier Vernon (15), Jared Odrick (1)
- LOLB Philip Wheeler (16)
- ILB Dannell Ellerbe (15), Jason Trusnik (1)
- ROLB Koa Misi (12), Jason Trusnik (1) CB - Brent Grimes (16)
- CB Nolan Carroll (12), Dimitri Patterson (4)
- SS Chris Clemons (16)
- FS Reshad Jones (16)
- 5th DB Jimmy Wilson (3)
- \* Indicates Rookie

PASSING	ATT.	COMP.	YDS.	PCT.	TD	INT.	LG	SCK/LST	RATING
Tannehill	588	355	3913	60.4	24	17	67	58/399	81.7
Mat. Moore	6	2	53	33.3	0	2	50	0/0	27.1
DOLPHINS	594	357	3966	60.1	24	19	67	58/399	80.1
OPPONENTS	580	344	4024	59.3	17	18	67	42/272	77.3

Thigpen.... 0 1 0 0/0 0/0 0 6 0 0 0

DOLPHINS 8 24 2 33/33 26/34 1 0317 OPPONENTS14 17 2 33/33 34/40 1 0335 FIELD GOALS 1-19 20-29 30-3940-4950+ Sturgis ...... 1/1 4/4 10/12 8/10 DOLPHINS ..... 1/1 4/4 10/12 8/10 3/7 OPPONENTS .. 0/0 14/14 10/13 5/7 5/6 TWO-POINT CONVERSIONS DOLPHINS 0-1, OPPONENTS 0-0 SACKS Vernon 11.5, Wake 8.5, Odrick 4.5, Starks 4,

0/0 0/0 1 0

## 2014 FINAL STATISTICS (8-8)

DATE	OPPONE	ENT	SCORE	W/L	. ATT.
9/7	NEW EN	GLANI	D 33-20	) W	70,630
9/14	at Buffalo		10-29		40 OE 4
					70,734
9/21	KANSAS		15-34		69,954 70,313
9/28	at Oaklar	nd	38-14	1 W	83,436
10/12	GREEN E		24-27	7 L	70,875
10/19			27-14		42 /12
	at Chicag				62,413
10/26	at Jackso		27-13		65,633
11/02	SAN DIE	GO	37-0	W	70,222
11/09	at Detroi	t	16-20	) L	63,179
11/13	BUFFALO		22-9	W	71,573
11/23	at Denve		36-39		76,987
12/01	at New Y	ork Je	ts 16-13	3 W	78,160
12/07	BALTIMO	)RE	13-28	3 L	70,244
12/14	at New E			ĺ	68,756
					00,730
12/21	MINNES		37-35		66,203
12/28	NEW YO	RK JE	ΓS 24-37	7 L	70,220
TEAM	STATISTI	CS		MIA.	OPP
	L FIRST D			361	309
	hing			99	99
				226	194
Pen	alty			36	16
Thir	d Down:	Made/	Att8	0/200	98/223
Thir	d Down F	Percent	age	40.0	43.9
Fac	rth Dan-	الممالا ،	./Λ++ <u>-</u>	7/19	
FOU	rth Down	. iviade	HIIS		13/22
Fou	ırth Down	Percei	ntage	36.8	59.1
POSSE	ESSION A	VG		30:08	29:52
TOTA	L NET YA	RDS		5601	5494
۸	rage Per	Game		350.1	343.4
Tot	al Plays			1040	1029
Ave	rage Per	Plav		5.4	5.3
NET V	ARDS RU	SHING		1872	1937
				117.0	121.1
AVE	rage Per	Game			
lot	al Rushes			399	453
NET Y	ARDS PAS	SSING		3729	3557
	rage Per			233.1	222.3
				//227	
	ked/Yards				39/211
Gro	ss Yards			4066	3768
Atte	empts/Co	mpletio	ons5	95/394	537/338
Cor	npletion F	Parcant	200	66.2	62.9
COI	i pietion i	. I	age	12	14
пас	Intercep	tea		12	
PUNT:	S/AVERÁC	3E	5	9/45.6	61/42.5
NET P	UNTING A	AVG	5	9/38.6	61/38.2
	LTIES/YAF				105/920
	LEC/DALL	LOCT		27/11	19/11
LUIVIB	LE3/BALL	LOSI			17/11
TOLLS	1100111111				
	LES/BALL HDOWNS			42	
	HDOWNS			42 12	
Rus	hing			12	13
Rus Pas					13 27
Rus Pas Ret	hing sing urns			12 27 3	13 27 2
Rus Pas Ret Score	hing sing urns By Quart	ers 1	2	12 27 3	13 27 2 <b>OT Total</b>
Rus Pas Ret Score	hing sing urns	ers 1	<b>2</b>	12 27 3	13 27 2 <b>OT Total</b> 0 388
Rus Pas Ret Score DOLP OPPO	hingsing sing urns By Quart HINS NENTS	ers 1 53 74	2 108 13 84 8	12 27 3 <b>3 4</b> 9 37 90 35 130	13 27 2 <b>OTTotal</b> 0 388 0 373
Rus Pas Ret Score DOLP OPPO	hingsing sing By Quart HINS NENTS	ers 1 53 74	2 108 13 84 8 YDS.	12 27 3 <b>3 4</b> 0 37 90 35 130 <b>AVG</b> .	13 27 2 OTTotal 0 388 0 373 LG TD
Rus Pas Ret Score DOLP OPPO RUSHI	hingsing By Quart HINS NENTS	ers 1 53 74 NO.	2 108 13 84 8 YDS. 1099	12 27 3 3 3 4 9 37 90 35 130 AVG. 5.1	0 388 0 373 <b>LG TD</b> 97t 8
Rus Pas Ret Score DOLP OPPO RUSHI Miller Tanne	hing sing By Quart HINS NENTS ING	ners 1 53 74 NO. 216 56	2 108 13 84 8 YDS. 1099 311	12 27 3 3 3 40 37 90 35 130 AVG. 5.1 5.6	13 27 2 2 OTTotal 0 388 0 373 LG TD 97t 8 40 1
Rus Pas Ret Score DOLP OPPO RUSHI Miller Tanne	hingsing By Quart HINS NENTS	ers 1 53 74 NO.	2 108 13 84 8 YDS. 1099	12 27 3 3 3 4 9 37 90 35 130 AVG. 5.1	13 27 2 <b>OTTotal</b> 0 388 0 373 <b>LG TD</b> 97t 8
Rus Pas Ret Score DOLP OPPO RUSHI Miller Tanne Dan. T	By Quart HINS NENTS hill	NO. 216 56 44	2 108 13 84 8 YDS. 1099 311 168	12 27 3 3 40 37 90 35 130 AVG. 5.1 5.6 3.8	13 27 2 2 OTTotal 0 388 0 373 LG TD 97t 8 40 1 15 2
Rus Pas Ret Score DOLP OPPO RUSHI Miller Tanne Dan. T Moren	hing sing By Quart HINS NENTS  ING hill homas	n. 53 74 NO. 216 56 44 31	2 108 13 84 8 YDS. 1099 311 168 148	12 27 3 3 3 40 37 90 35 130 AVG. 5.1 5.6 3.8 4.8	13 27 2 2 OTTotal 0 388 0 373 LG TD 97t 8 40 1 15 2 15 1
Rus Pas Ret Score DOLP OPPO RUSHI Miller Tanne Dan. T Moren Damie	hing  By Quart  HINS  NENTS  hill  homas  v Williams	ners 1 53 74 NO. 216 56 44 31 36	2 108 13 84 8 YDS. 1099 311 168 148 122	12 27 3 3 487 90 35 130 AVG. 5.1 5.6 3.8 4.8 3.4	13 27 2 2 OTTotal 0 388 0 373 LG TD 97t 8 40 1 15 2 15 1 19 0
Rus Pas Ret Score DOLP OPPO RUSHI Miller Tanne Dan. T Moren Damie M. Wa	hing sing By Quart HINS NENTS in hill hill i. o Williams	NO. 216 56 44 31 36 4	2 108 13 84 8 YDS. 1099 311 168 148 122 16	12 27 3 3 487 90 35 130 AVG. 5.1 5.6 3.8 4.8 3.4 4.0	13 27 2 2 OTTotal 0 388 0 373 LG TD 97t 8 40 1 15 2 15 1 19 0 12 0
Rus Pas Ret Score DOLP OPPO RUSHI Miller Tanne Dan. T Moren Damie M. Wa	hing  By Quart  HINS  NENTS  hill  homas  v Williams	ners 1 53 74 NO. 216 56 44 31 36	2 108 13 84 8 YDS. 1099 311 168 148 122	12 27 3 3 487 90 35 130 AVG. 5.1 5.6 3.8 4.8 3.4	13 27 2 2 OTTotal 0 388 0 373 LG TD 97t 8 40 1 15 2 15 1 19 0
Rus Pas Ret Score DOLP OPPO RUSHI Miller. Tanne Dan. T Moren Damie M. Wa L. Jam	hing sing By Quart HINS NENTS ING hill o o o us williams	NO. 216 56 44 31 36 4 3	2 108 13 84 8 YDS. 1099 311 168 148 122 16 9	12 27 3 3 44 87 90 85 130 5.1 5.6 3.8 4.8 3.4 4.0 3.0	13 27 2 2 0 388 0 373 LG TD 97t 8 40 1 15 2 15 1 15 1 19 0 12 0 5 0
Rus Pas Ret Score DOLP OPPO Miller. Tanne Dan. T Moren Damie M. Wa L. Jam Matthe	hing  By Quart HINS NENTS  ING  hill  thomas  Williams allace ess	ers 1 53 74 NO. 216 56 44 31 36 4 3	2 108 13 84 8 YDS. 1099 311 168 148 122 16 9	12 27 3 3 44 37 90 35 130 5.1 5.6 3.8 4.8 3.4 4.0 3.0 3.0	13 27 2 0 388 0 373 LG TD 97t 8 40 1 15 2 15 1 19 0 12 0 3 0
Rus Pas Ret Score DOLP OPPO RUSHI Miller. Tanne Dan. T Moren Damie M. Wa L. Jam Matthe Darkw	hing  By Quart HINS  NENTS  ING  hill  homas  Williams es  es  a	ners 1 53 74 NO. 216 56 44 31 36 4 3 1	2 108 13 84 8 YDS. 1099 311 168 148 122 16 9 3 2	12 27 3 3 44 37 90 85 130 AVG. 5.1 5.6 3.8 4.8 4.0 3.0 3.0 0.5	13 27 2 2 OTTotal 0 388 0 373 LG TD 97t 8 40 1 15 2 15 1 19 0 12 0 5 0 7 0
Rus Pas Ret  Score  DOLPO  POPPO  RUSHI  Miller. Tanne  Danie Tanne  Danie M. Wa  L. Jam  Matthu  Darkw  Moore	hing	NO. 216 56 44 31 36 4 3 1 4 2	2 108 13 84 8 YDS. 1099 311 168 148 122 16 9 3 2 -2	12 27 3 3 44 87 90 85 130 AVG. 5.1 5.6 3.8 4.8 3.4 4.0 3.0 0.5 -1.0	13 27 2 2 OTTotal 0 388 0 373 LG TD 97t 8 40 1 15 2 15 1 19 0 12 0 5 0 7 0 -1 0
Rus Pas Ret  Score  DOLPO  POPPO  RUSHI  Miller. Tanne  Danie Tanne  Danie M. Wa  L. Jam  Matthu  Darkw  Moore	hing	ners 1 53 74 NO. 216 56 44 31 36 4 3 1	2 108 13 84 8 YDS. 1099 311 168 148 122 16 9 3 2	12 27 3 3 44 87 90 85 130 AVG. 5.1 5.6 3.8 4.8 3.4 4.0 3.0 0.5 -1.0	13 27 2 2 OTTotal 0 388 0 373 LG TD 97t 8 40 1 15 2 15 1 19 0 12 0 5 0 7 0 -1 0
Rush Pas Ret DOLP OPPO RUSH Miller. Tann. T Dan. T Dan. E Dan. T Dan. S Matthe Darkw Moore Darkw Moore Darkw Moore Darkw Moore Dark Darkw Moore Darkw Moore Darkw Moore Darkw Moore Darkw Moore Darkw Moore Darkw Moore Darkw Moore Darkw Moore Darkw Moore Darkw Moore Darkw Moore	hing	NO. 216 544 31 1 3 36 4 3 1 4 2 2 2	2 108 13 84 8 YDS. 1099 311 168 148 122 16 9 3 2 -2 -4	12 27 3 <b>3 4</b> 1 87 90 35 130 <b>AVG.</b> 5.1 5.6 3.8 4.8 3.4 4.0 3.0 0.5 -1.0 -2.0	0 388 0 373  LG TD 97t 8 40 1 15 2 15 19 0 12 0 5 0 3 0 7 0 4 0
Rush Pas Ret Score DOLP OPPO RUSH Miller. Tanne T Dan. T Dan. T Dan. d Morer Dan. d Dan. d Da	hing	NO. 216 56 44 31 36 4 3 1 4 2	2 108 13 84 8 YDS. 1099 311 168 148 122 16 9 3 2 -2	12 27 3 3 44 87 90 85 130 AVG. 5.1 5.6 3.8 4.8 3.4 4.0 3.0 0.5 -1.0	13 27 2 OTTotal 0 388 0 373 LG TD 97t 8 40 1 15 2 15 1 19 0 12 0 5 0 3 0 7 0 -1 0

RECEIVING	NO.	YDS.	AVG.	LG	TD
Landry	84	758	9.0	25	5
M. Wallace	67	862	12.9	50	10
Clay	58	605	10.4	41	3
Hartline	39	474	12.2	35	2
Miller	38	275	7.2	20	1
Gibson	29	295	10.2	40	1
Sims	24	284	11.8	38	2
Damie. Williams		187	8.9	32	1
Dan. Thomas Matthews	13 12	121 135	9.3 11.3	25 23	0
Darkwa	3	31	10.3	17	0
Hoskins	3	21	7.0	14	0
Damia, Williams		14	14.0	14	0
Moreno	, 1	8	8.0	8	0
Tannehill	1	-4	-4.0	0	Ö
DOLPHINS	394	4066	10.3	50	27
OPPONENTS	338	3768	11.1	74t	27
IN ITED CERTICS: 12	NO	V/P.0	41/0		TE
INTERCEPTIONS		YDS.	AVG.	LG	TD
Grimes	5	80	16.0	32	1
R. Jones	3	62 81	20.7	50 81t	0
Delmas	1	43	81.0 43.0	43	0
Aikens J. Wilson	1	31	31.0	31	0
Shelby	1	2	2.0	2	0
Stanford	1	0	0.0	0	0
Trusnik	i	0	0.0	0	0
DOLPHINS	14	299	21.4	81t	2
OPPONENTS	12	252	21.0	70	0
PUNTING	NO.	YDS.	AVG.	LG	BK
Fields	58	2688	46.3	60	1
DOLPHINS	59	2688	45.6	60	1
OPPONENTS	61	2593	42.5	64	3
		\/D.C	11/0		
PUNT RET.	NO.	YDS.	AVG.		TD_
Landry	25	204	8.2	32	0
DOLPHINS	25	204	8.2	32	0
OPPONENTS	36	349	9.7	47	0
KICKOFF RET.	NO.	YDS.	AVG.	LG	TD
Landry	34	954	28.1	74	0
Damie. Williams	5	102	20.4	26	Ō
Fede	1	13	13.0	13	0
Garner	1	13	13.0	13	0
DOLPHINS	41	1082	26.4	74	0
OPPONENTS	46	1237	26.9	102t	1
SCORING Ru	Pa	Rt PA	T FG	S 2	TP
Sturgis 0	0	0 41/4			128
M. Wallace 0	10	0 0/		0 0	60
Miller 8	1	0 0/		0 0	54
Landry 0	5	0 0/		0 0	30
Clay 0	3	0 0/	0 0/0	0 0	18
D. Thomas 2	0	0 0/		0 1	14
Hartline 0	2	0 0/	0 /0	0 0	12

OPPONENT	rs	46	1	237	26.9	10	2t	1
SCORING	Ru	Pa	Rt	PAT	FG	S	2	TP
Sturgis	0	0	0	41/41	29/37	0	0	128
M. Wallace	0	10	0	0/0	0/0	0	0	60
Miller	8	1	0	0/0	0/0	0	0	54
Landry	0	5	0	0/0	0/0	0	0	30
Clay	0	3	0	0/0	0/0	0	0	18
D. Thomas	2	0	0	0/0	0/0	0	1	14
Hartline	0	2	0	0/0	0/0	0	0	12
Matthews	0	2	0	0/0	0/0	0	0	12
Sims	0	2	0	0/0	0/0	0	0	12
Delmas	0	0	1	0/0	0/0	0	0	6
Finnegan	0	0	1	0/0	0/0	0	0	6
Gibson	0	1	0	0/0	0/0	0	0	6
Grimes	0	0	1	0/0	0/0	0	0	6
Moreno	1	0	0	0/0	0/0	0	0	6
Tannehill	1	0	0	0/0	0/0	0	0	6
Damie. Willian	ns O	1	0	0/0	0/0	0	0	6
Fede	0	0	0	0/0	0/0	1	0	2
DOLPHINS		27		41/41				388
OPPONENT:	513	27	2	39/39	26/34	10	2	373

FIELD GOALS	1-1	9 20-2	9 30-3	940-4	950+
Sturgis	1/1	12/12	7/8	6/10	3/6
DOLPHINS OPPONENTS					3/6 1/1

# TWO-POINT CONVERSIONS Dan. Thomas 1.

### SACKS

DOLPHINS 1-1, OPPONENTS 2-3

Wake 11.5, Vernon 6.5, Starks 4.5, Jenkins 3.5, Shelby 3, Mitchell 2, Delmas 1, Fede 1, Freeny 1, R. Jones 1, Jordan 1, McCain 1, Misi 1, Odrick 1

### DOLPHINS 39.0, OPPONENTS 46.0

	STARTERS
	OFFENSE
)	Drian Hartina (14)

WR - Brian Hartline (16)

- LT Branden Albert (9), \*Ja"Wuan James (7) LG – Daryn Colledge (13), Dallas Thomas (2), Shelley Smith (1)
- C Samson Satele (16) RG – Mike Pouncey (12), Shelley Smith (2), Dallas Thomas (2)
- RT \*Ja'Wuan James (9), Dallas Thomas (5), Jason Fox (2)
- TE Charles Clay (14), Dion Sims (1)
- WR Mike Wallace (16)
- QB Ryan Tannehill (16) RB – Lamar Miller (16)
- WR \*Jarvis Landry (11), Brandon Gibson (4)
- WR Brandon Gibson (1) 2nd TE – Dion Sims (1)

#### DEFENSE

- LE Cameron Wake (16)
- DT Randy Starks (15), Earl Mitchell (2) DT – Jared Odrick (16), Earl Mitchell (2)
- RE Olivier Vernon (16)
- LB Philip Wheeler (4), Jason Trusnik (1), Dion Jordan (1)
- LB Koa Misi (11), Jason Trusnik (4), Kelvin Sheppard (1)
- LB Jelani Jenkins (14), Dannell Ellerbe (1), Jason Trusnik (1)
- CB Brent Grimes (16)
- CB Cortland Finnegan (12), Jamar Taylor (2), R.J Stanford (1), Jimmy Wilson (1)
- S Louis Delmas (12), Jimmy Wilson (3), Michael Thomas (1)
   S – Reshad Jones (12), Jimmy Wilson (4)
- 5th DB Jimmy Wilson (5), Jamar Taylor (1), Michael Thomas (1)
- \* Indicates Rookie

PASSING	ATT.	COMP.	YDS.	PCT.	TD	INT.	LG	SCK/LST	RATING
Tannehill	590	392	4045	66.4	27	12	50	46/337	92.8
Mat. Moore	4	2	21	50.0	0	0	14	0/0	65.6
M. Wallace	1	0	0	-	0	0	-	0/0	39.6
DOLPHINS	595	394	4066	66.2	27	12	50	46/337	92.5
OPPONENTS	537	338	3768	62.9	27	14	74t	39/211	89.7

# 2015 FINAL STATISTICS (6-10)

DATE OPPON	ENT	SCORE		ATT.
9/13 at Washi	ngton	17-10		76,512
9/20 at Jackso		20-23	3 L	65,443
9/27 BUFFALO		14-4		64,869
10/04 NEW YC	RK JE			83,896
10/18 at Tenne		38-10		62,342
10/25 HOUSTO		44-2		65,251
10/29 at New E	England	d 7-3		66,829
11/8 at Buffal		17-33		70,214
11/15 at Philad	elphia	20-19		69,596 65,115
11/22 DALLAS		14-2	4 L	65,115
11/29 at New \				78,160
12/06 BALTIMO		15-13		64,519
12/14 NEW YOR				65,408
12/20 at San D	iego	14-30		66,676
12/27 INDIANA				65,482
1/3/16 NEW EN	IGLANI	D 20-10	) W	62,918
TEAM STATIST	CS		MIA.	OPP.
TOTAL FIRST D	OWNS		291	351
			72	112
Passing			194	203
Penalty			25	36
Third Down:				96/221
Third Down F	'ercent	age	30.7	43.4
Fourth Down	: Made	/Atts	8/22	4/12
Fourth Down	rercer	itage	36.4	33.3
POSSESSION A	NG		27:22 5307	32:28 6019
TOTAL NET YA Average Per	KD5		331.7	376.2
Total Plays			977	1075
Average Per	Play		5.4	5.6
NET YARDS RU	SHING		1496	2019
Average Per			93.5	126.2
Total Rushes			344	502
NET YARDS PA	SSING		3811	4000
Average Per			238.2	250.0
Sacked/Yards	Lost	4	15/420	31/225
Gross Yards.			4231	4225
Gross Yards . Attempts/Co	mpletio	ons5	88/365	542/350
Completion I	Percent	age	62.1	64.6
Had Intercep	ted		12	13
PUNTS/AVERA	عز	9	2/47.6	77/45.7
NET PUNTING	AVG	9	2/39.7	77/38.6
PENALTIES/YAF	KDS	13		21/1005
FUMBLES/BALL TOUCHDOWN:	LUSI		23/7 39	12/3 46
			39 11	46 13
Rushing			24	31
Passing Returns			4	2
Score By Quart		113	<b>3 4</b> 0	0 310
OPPONENTS			55 101	0 310
RUSHING	NO.	YDS.	AVG.	LG TD
Miller	194	872	4.5	85t 8
Ajayi	49	187	3.8	24 1
Tannehill	32	141	4.4	28 1
Gray	31	122	3.9	16 0
Landry	18	113	6.3	22t 1
D. Williams	16	59	3.7	19 0
Matthews	1	4	4.0	4 0
M. Moore	3	-2	-0.7	0 0
DOLPHINS	344	1496	4.3	85t 11
OPPONENTS	502	2019	4.0	53 13

Cameron Stills	35 27	386 440	11.0 16.3	29 47t	3
Parker D. Williams	26 21	494 142	19.0 6.8	49 23	3
Jennings	19	208	10.9	31	1
Sims	18	127	7.1	22	1
Ajayi Gray	7	90 72	12.9 12.0	20 25	0
Stoneburner	5	47	9.4	13	2
Tannehill	1	9	9.0	9	0
DOLPHINS OPPONENTS	365 350	4231 4225	11.6 12.1	54t 84t	24 31
INTERCEPTIONS		YDS.	AVG.	LG	TD
R. Jones	5	104	20.8	42	2
Grimes Bowman	4	20 38	5.0 38.0	17 38	0
Shelby	1	22	22.0	22t	1
Hewitt Br. McCain	1	0	0.0	0	0
DOLPHINS	13	184	14.2	42	3
OPPONENTS	12	176	14.7	43t	2
PUNTING	NO.	YDS.	AVG.	LG	BK
Darr	92	4380	47.6	70	0
DOLPHINS OPPONENTS	92 77	4380 3520	47.6 45.7	70 67	0 1
PUNT RET.	NO.	YDS.	AVG.		TD
Landry	36	356	9.9	69t	1
Grimes	4	59	14.8	28	0
Matthews DOLPHINS	41	9 <b>424</b>	9.0	9 <b>69</b> t	0 1
OPPONENTS	50	526	10.3	58	0
				•••	•
KICKOFF RET.			AVG.	LG	TD
KICKOFF RET.  D. Williams	<b>NO.</b> 21	<b>YDS.</b> 457	<b>AVG.</b> 21.8	<b>LG</b> 37	<b>TD</b> 0
KICKOFF RET.  D. Williams Landry	NO. 21 13	YDS. 457 321	AVG. 21.8 24.7	<b>LG</b> 37 50	<b>TD</b> 0 0
D. Williams Landry L. James Jones	NO. 21 13 2 2	YDS. 457 321 54 43	21.8 24.7 27.0 21.5	37 50 29 25	TD 0 0 0 0
D. Williams Landry L. James Jones Mostert	NO. 21 13 2 2 2	YDS. 457 321 54 43 57	21.8 24.7 27.0 21.5 28.5	29 25 32	TD 0 0 0 0
L. James	NO. 21 13 2 2	YDS. 457 321 54 43	21.8 24.7 27.0 21.5	37 50 29 25	TD 0 0 0 0
KICKOFF RET.  D. Williams Landry L. James Jones Mostert Ajayi Sheppard Vigil	NO. 21 13 2 2 2 1 1 1 1 1	YDS. 457 321 54 43 57 20 0 6	21.8 24.7 27.0 21.5 28.5 20.0 0.0 6.0	37 50 29 25 32 20 0 6	TD 0 0 0 0 0 0 0 0 0 0 0
KICKOFF RET.  D. Williams Landry L James Jones Mostert Ajayi Sheppard	NO. 21 13 2 2 2 1 1	YDS. 457 321 54 43 57 20 0	21.8 24.7 27.0 21.5 28.5 20.0 0.0	37 50 29 25 32 20 0	TD 0 0 0 0 0 0
KICKOFF RET.  D. Williams Landry Landry Jones Mostert Ajayi Sheppard Vigil  DOLPHINS	NO. 21 13 2 2 2 1 1 1 43 23	YDS.  457 321 54 43 57 20 0 6	21.8 24.7 27.0 21.5 28.5 20.0 0.0 6.0 22.3 22.1	29 25 32 20 0 6	TD 0 0 0 0 0 0 0 0 0 0 0 0 0 0 0 0 0 0 0
CICKOFF RET.  D. Williams Landry L. James Jones Mostert Ajayi Mostert OPPONENTS  SCORING Ru Franks D Williams Franks D Williams Franks D Williams Franks D Williams Franks D Williams Franks D Williams Franks D Williams Franks D Williams Franks D Williams Franks D Williams Franks D Williams Franks D Williams Franks D Williams Franks D Williams Franks D Williams Franks D Williams Franks D Williams Franks D Williams Franks Fra	NO. 21 13 2 2 2 1 1 1 43 23 Pa	YDS.  457 321 54 43 57 20 0 6  958 508  Rt PA 0 33/3/8	21.8 24.7 27.0 21.5 28.5 20.0 0.0 6.0 22.3 22.1	LG 37 50 29 25 32 20 0 6 50 41 S 2	TD 0 0 0 0 0 0 0 0 0 TP 72
KICKOFF RET.  D. Williams Landry L James Jones Mostert Ajayi Sheppard Vigil DOLPHINS OPPONENTS  SCORING Ru Franks 0 0 Miller	NO. 21 13 2 2 2 1 1 1 43 23 Pa 0 2	YDS.  457 321 54 43 57 20 6 958 508  Rt PA 0 33/3/6 0 0/0	21.8 24.7 27.0 21.5 28.5 20.0 0.0 6.0 22.3 22.1  F FG 5 13/16 0 0/0	LG 37 50 29 25 32 20 0 6 50 41 S 2 0 0 0 0	TD 0 0 0 0 0 0 0 0 0 0 TP 72 60
KICKOFF RET.  D. Williams Landry L James Jones Mostert Ajayi Sheppard Vigil DOLPHINS OPPONENTS  SCORING Ru Franks 0	NO. 21 13 2 2 2 1 1 1 43 23 Pa	YDS.  457 321 54 43 57 20 0 6  958 508  Rt PA 0 33/3/8	21.8 24.7 27.0 21.5 28.5 20.0 0.0 6.0 22.3 22.1  F FG 6 13/16 0 0/0 0 0/0	LG 37 50 29 25 32 20 0 6 50 41 S 2	TD 0 0 0 0 0 0 0 0 0 0 TP 72 60 38
KICKOFF RET.  D. Williams Landry L James Jones Mostert Ajayi Sheppard Vigil DOLPHINS OPPONENTS  SCORING Ru Franks 0 0 Miller Blandry 1 Matthews 0 Cameron 0	NO. 21 13 2 2 2 1 1 1 1 1 1 1 1 1 1 1 1 1 1	YDS.  457 321 54 43 57 20 0 6  958 508  Rt PA 0 33/36 0 0/0 1 0/0 0 0/0 0 0/0	21.8 24.7 27.0 21.5 28.5 20.0 0.0 6.0 22.3 22.1 FG 13/16 0 0/0 0 0/0 0 0/0 0 0/0	LG 37 50 29 25 32 20 0 6 50 41 S 2 0 0 0 0 0 1 0 0 0	TD 0 0 0 0 0 0 0 0 0 0 TP 72 60 38 24 18
KICKOFF RET.  D. Williams Landry L James Jones Mostert Ajayi Sheppard Vigil DOLPHINS OPPONENTS  SCORING Ru Franks 0 Miller 8 Landry Matthews 0 Cameron 0 Carreron 0	NO. 21 13 2 2 2 2 1 1 1 1 43 23 Pa 0 2 4 4 4 3 3 3	YDS.  457 321 54 43 57 20 0 6 958 508  Rt PA 0 33/36 0 0// 1 0// 0 0 0// 0 0 0// 0 0 0//	21.8 24.7 27.0 21.5 28.5 20.0 0.0 6.0 22.3 22.1 FG 6 13/16 0 0/0 0 0/0 0 0/0 0 0/0 0 0/0	LG 37 50 29 25 32 20 0 6 50 41 S 2 0 0 0 0 0 1 0 0 0 0 0 0 0 0 0 0	TD 0 0 0 0 0 0 0 0 0 0 TP 72 60 38 24 18 18
KICKOFF RET.  D. Williams Landry L James Jones Mostert Ajapi Sheppard Vigil OPPONENTS  SCORING Ru Franks Miller Matthews Cameron Cameron OParker Stills OParker Jones Jones	NO. 21 13 2 2 2 1 1 1 43 23  Pa 0 2 4 4 3 3 3 0	YDS.  457 321 54 43 57 20 0 6 958 508  Rt PA 0 33/36 0 0/6 0 0/6 0 0 0/6 0 0 0/6 0 0 0/6 2 0 0/6	AVG. 21.8 24.7 27.0 21.5 28.5 20.0 0.0 6.0 22.3 22.1 FG 6 13/166 0 0/0	<b>LG</b> 37 50 29 25 32 20 0 6 <b>50</b> 41 <b>S</b> 2 0 0 0 1 0 0 0 0 0 0 0 0 0 0 0 0 0 0 0	TD 0 0 0 0 0 0 0 0 0 0 0 TP 72 60 38 24 18 18 18 18
KICKOFF RET.  D. Williams Landry L James Jones Mostert Ajayi Sheppard Vigil OPPONENTS  SCORING Ru Franks Miller Hatthews Adathews Cameron Adathews Stills OStills OStills OStills OStoneburner OSTILLS OST	NO. 21 13 2 2 2 1 1 1 43 23  Pa 0 2 4 4 3 3 3 0 2	YDS. 457 321 54 43 57 20 6 958 508  Rt PA 0 33/3/6 0 0// 1 0// 0 0 0// 0 0 0// 0 0 0// 0 0 0// 0 0 0// 0 0 0// 0 0 0// 0 0 0// 0 0 0// 0 0 0// 0 0 0//	AVG. 21.8 24.7 27.0 21.5 28.5 20.0 0.0 6.0 6.0 22.3 22.1  FG 0.0 0.0 0.0 0.0 0.0 0.0 0.0 0.0 0.0 0.	50 0 0 0 0 0 0 0 0 0 0 0 0 0 0 0 0 0 0	TD 0 0 0 0 0 0 0 0 0 0 0 0 0 0 0 0 0 0 0
DATE   Content	NO. 21 13 2 2 2 1 1 1 43 23  Pa 0 2 4 4 3 3 3 0	YDS.  457 321 54 43 57 20 0 6 958 508  Rt PA 0 33/36 0 0/6 0 0/6 0 0 0/6 0 0 0/6 0 0 0/6 2 0 0/6	AVG. 21.8 24.7 27.0 21.5 28.5 20.0 0.0 6.0 6.0 22.3 22.1  F FG 5 13/16/60 0 0/0	<b>LG</b> 37 50 29 25 32 20 0 6 <b>50</b> 41 <b>S</b> 2 0 0 0 1 0 0 0 0 0 0 0 0 0 0 0 0 0 0 0	TD 0 0 0 0 0 0 0 0 0 0 0 TP 72 60 38 24 18 18 18 18
KICKOFF RET.  D. Williams Landry L James Jones Ajayi Sheppard Vigil  POPONENTS  SCORING Ru  Franks Miller Hatthews Adathews Cameron Adathews Stoneburner Ajayi Jennings O Stoneburner Ajayi 1 Jennings O Shelby O Williams O Shelby O Stills O Stoneburner Ajayi Jennings O Shelby O Shelby O Shelby	NO. 21 13 2 2 2 1 1 1 43 23  Pa 0 2 4 4 3 3 3 0 0 2 0 1 0	YDS. 457 321 54 43 57 20 0 6 958 508  Rt PA 0 0 33/3/30 0 0 0/0/0 0 0 0/0 0 0/0 0 0 0/0 0 0 0/0 0 0 0/0 0 0 0/0 0 0 0/0 0 0 0/0 1 0 0 0 0/0 1 0 0 0 0 0 0 0 0 0 0 0 0 0 0 0 0 0 0	AVG. 21.8 24.7 27.0 21.5 20.0 0.0 6.0 22.3 22.1 FG 6 13/166 0.0 0.0 0.0 0.0 0.0 0.0 0.0 0.0 0.0 0	S 2 0 0 0 41 50 0 0 0 0 0	TD 0 0 0 0 0 0 0 0 0 0 0 0 0 0 0 0 0 0 0
KICKOFF RET.  D. Williams Landry L James Jones Mostert Ajayi Sheppard OPPONENTS  SCORING Ru Franks Matthews Matthews Danes OPPONENTS  SCORING Ru Franks OPPONENTS  SCORING Ru Jahyi Jahyi Jahyi Jahyi Jennings OPPONENTS  Scoring Ru Jennings OPPONENTS  SCORING Ru Jennings OPPONENTS  SCORING Ru Jennings OPPONENTS  SCORING Ru Jennings OPPONENTS  SCORING Ru Jennings OPPONENTS  SCORING Ru Jennings OPPONENTS  SCORING Ru Jennings OPPONENTS  SCORING Ru Jennings OPPONENTS  SCORING Ru Jennings OPPONENTS	NO. 21 13 2 2 2 1 1 1 43 23  Pa 0 2 4 4 3 3 3 0 2 0 1 1 0 1	YDS. 457 321 54 433 57 20 0 0 6 958 508  Rt PA 0 0 0 0 0 0 0 0 0 0 0 0 0 0 0 0 0 0 0	AVG. 21.8 24.7 27.0 21.5 20.0 0.0 6.0 22.3 22.1 FG 6 13/166 5 13/166 0 0/0 0/0 0/0 0/0 0/0 0/0 0/0 0/0 0/0	50 0 0 0 0 0 0 0 0 0 0 0 0 0 0 0 0 0 0	TD 0 0 0 0 0 0 0 0 0 0 0 0 0 0 0 0 0 0 0
CARREST	NO. 21 13 2 2 2 1 1 1 43 23  Pa 0 2 4 4 3 3 3 0 0 2 0 1 0	YDS. 457 321 54 43 57 20 0 6 958 508  Rt PA 0 0 33/3/30 0 0 0/0/0 0 0 0/0 0 0/0 0 0 0/0 0 0 0/0 0 0 0/0 0 0 0/0 0 0 0/0 0 0 0/0 1 0 0 0 0/0 1 0 0 0 0 0 0 0 0 0 0 0 0 0 0 0 0 0 0	AVG. 21.8 24.7 27.0 0.0 0.0 0.0 0.0 0.0 0.0 0.0 0.0 0.0	S 2 0 0 6 50 41 0	TD 0 0 0 0 0 0 0 0 0 0 0 0 0 0 0 0 0 0 0
Number   N	NO. 21 13 2 2 2 1 1 1 43 23  Pa 0 2 4 4 3 3 3 0 2 0 1 0 1 1 24	YDS. 457 321 54 433 57 20 0 6 958 508  Rt PA 0 33/3/3/0 0 0/0 0 0 0 0/0 0 0 0 0/0 0 0 0 0/0 0 0 0 0/0 0 0 0 0/0 0 0 0 0/0 0 0 0 0	AVG. 21.8 24.7 27.0 21.5 28.5 20.0 0.0 22.3 22.1  F FG 5 13/161 0 0/0 0	LG 37 50 29 25 32 20 0 6 50 41 5 2 0 0 0 0 0 0 0 0 0 0 0 0 0	TD 0 0 0 0 0 0 0 0 0 0 TP 72 60 38 24 18 18 18 12 12 8 6 6 6 6 6 6 310
CARREST	Pa  0 2 4 4 3 3 3 0 0 1 0 1 1 0 1	YDS.	AVG. 21.8 24.7 27.0 21.5 28.5 20.0 0.0 22.3 22.1  F FG 5 13/161 0 0/0 0	LG 37 50 29 25 32 20 6 6 50 41 5 2 0 0 0 0 0 0 0 0 0 0 0 0 0 0 0 0 0 0	TD 0 0 0 0 0 0 0 0 0 0 0 0 0 0 0 0 0 0 0

CONVERSIONS
ONENTS 0-1
CKS
uh 6, Shelby 3.5, Jones 2 McCain 1, D. Moore 1.
PPONENTS 45.0
RTERS
ENSE
Greg Jennings (5) 4), Jason Fox (2) 6) 5, *Jamil Douglas (2) *Jamil Douglas (4) Wuan James (7) (16) s (11), DeVante Parker (4

### 2nd TE - Dion Sims (4), Jake Stoneburner (1) **DEFENSE**

- LE Derrick Shelby (8), Cameron Wake (7) DT Ndamukong Suh (16) DT Earl Mitchell (12), \*Jordan Phillips (4)

WR – Jarvis Landry (14), Matt Hazel (1)

- RE Olivier Vernon (16)

- LB Koa Misi (13), Zach Vigil (2) LB Kelvin Sheppard (13), Jelani Jenkins (1) LB Jelani Jenkins (12), Neville Hewitt (2) CB Brent Grimes (15), Brice McCain (1)
- CB Brice McCain (10), Jamar Taylor (5),
- \*Bobby McCain (1) S Michael Thomas (13), Walt Aikens (3)
- S Reshad Jones (16)
- 5th DB Bobby McCain (3), Walt Aikens (2), Shamiel Gary (1), Jamar Taylor (1)

PASSING	ATT.	COMP.	YDS.	PCT.	TD	INT.	LG	SCK/LST	RATING
Tannehill	586	363	4208	61.9	24	12	54t	45/420	88.7
Mat. Moore	1	1	14	100.0	0	0	14	0/0	118.8
Landry	1	1	9	100.0	0	0	9	0/0	104.2
DOLPHINS	588	365	4231	62.1	24	12	54t	45/420	88.9
OPPONENTS	542	350	4225	64.6	31	13	84t	31/225	97.4

Franks ...... 1/1 3/3 4/4 4/6

DOLPHINS ...... 1/1 3/3 4/4 4/6 1/2 OPPONENTS .. 0/0 5/5 9/10 4/9 3/5

1/2

AVG. LG TD

50t 4

54t

RECEIVING NO. YDS.

Landry ...... 110 1157 10.5

<sup>\*</sup> Indicates Rookie

# 2016 FINAL STATISTICS (10-6)

DATE OPPONENT SCORE W/L ATT.		TWO-POINT CONVERSIONS
9/11 at Seattle 10-12 L 69,012		Quantity 1.
9/18 at New England 24-31 L 66,829		DOLPHINS 1-2, OPPONENTS 5-5
9/25 CLEVELAND 30-24(OT) W 65,176	D. Williams 23 249 10.8 58	3
9/29 at Cincinnati 7-22 L 60,834 10/9 TENNESSEE 17-30 L 64,425		DEFENSIVE TWO-POINT CONVERSIONS
10/16 PITTSBURGH 30-15 W 65,351		Aikens 1.
10/23 BUFFALO 28-25 W 65,658		DOLPHINS 1, OPPONENTS 0
11/6 N.Y. JETS 27-23 W 65,722		n
11/13 at San Diego 31-24 W 55,107		1 SACKS
11/20 at Los Angeles 14-10 W 83,483 11/27 SAN FRANCISCO 31-24 W 65,856		<ul><li>Wake 11.5, Branch 5.5, Suh 5, J. Jones 3.5, M.</li></ul>
12/4 at Baltimore 6-38 L 70,916	DOLPHINS 316 3716 11.8 74t 2	
12/11 ARIZONA 26-23 W 65,750	OPPONENTS 368 4101 11.1 77t 3	McCain 1, M. Thomas 1, R. Jones 0.5, Phillips 0.5, TEAM 1.
12/17 at N.Y. Jets 34-13 W 78,160 12/24 at Buffalo 34-31(OT) W 64,690	INTERCEPTIONS NO. YDS. AVG. LG T	
1/1/17 NEW ENGLAND 14-35 L 66,163		0
		1 STARTERS
TEAM STATISTICS MIA. OPP.		0 OFFENSE
TOTAL FIRST DOWNS 278 349		0 WR - Kenny Stills (16)
Rushing 90 109		LI - Dianden Albert (12), "Laterny Turish (2),
Passing	Rambo	0 I.G = *Laremy Tunsil (12) Kraig Urbik (2) D
Penalty		Thomas (1) Billy Turner (1)
3rd Down Pct 36.7 36.2		C - Anthony Steen (7) Mike Pouncey (5) Kraig
4th Down: Made/Att 0/4 9/16		Urbik (4)
4th Down Pct 0.0 56.3		1 RG - Jermon Bushrou (10)
POSSESSION AVG		TE Dian Cime (11) Jardan Comeron (2)
TOTAL NET YARDS 5324 6122 Avg. Per Game 332.8 382.6	PUNTING NO. YDS. AVG. LG B	Domingue Jones (2)
Total Plays		WR – Jarvis Landry (16)
Avg. Per Play 5.8 5.6		QB – Ryan Tannehill (13), Matt Moore (3)
NET YARDS RUSHING 1824 2247	OPPONENTS 74 3095 41.8 62	RB – Jay Ajayi (12), Arian Foster (2), *Kenyan
Avg. Per Game	PUNT RET. NO. YDS. AVG. LG T	Drake (1) WR – DeVante Parker (8), *Leonte Carroo (1)
Total Rushes	Grant	1 4th WR – *Leonte Carroo (1)
Avg. Per Game	Landry	2nd TE – MarQueis Gray (7)
Sacked/Yards Lost30/216 33/226	DOLPHINS 36 328 9.1 74t	1   '''
Gross Yards	OPPONENTS 37 300 8.1 30	0 DEFENSE
Att./Completions477/316 591/368	KICKOFF RET. NO. YDS. AVG. LG T	DE – Andre Branch (11), Jason Jones (5) DT – Ndamukong Suh (16)
Completion Pct		DT – Ndambkong 3dir (10) DT – Jordan Phillips (11), Earl Mitchell (5)
PUNTS/AVERAGE90/44.3 74/41.8		DE – Cameron Wake (11), Mario Williams (5)
NET PUNTING AVG90/39.9 74/37.4		LB – Donald Butler (5), Jelani Jenkins (5),
PENALTIES/YARDS125/1141 109/919		O Spencer Paysinger (3), Koa Misi (2)
FUMBLES/BALL LOST 26/8 24/9		LB – Kiko Alonso (15), Mike Hull (1)
TOUCHDOWNS	OPPONENTS 31 632 20.4 44	LB – Neville Hewitt (5), Jelani Jenkins (2) CB – Tony Lippett (13), Byron Maxwell (3)
Passing	SCORING Ru Pa Rt PAT FG S 2 T	CB – Byron Maxwell (10), *Xavien Howard (6)
Returns 4 1	Franks 0 0 0 41/42 16/21 0 0 8	S – Reshad Jones (6), Michael Thomas (6),
	Stills 0 9 0 0/0 0/0 0 0 5	, Bacarri Kambo (4)
Score By Quarters 1 2 3 4 OTTotal	Ajayi 8 0 0 0/0 0/0 0 0 4	8 5 - Isa Abdul-Quddus (15), Bacarri Rambo (1) 5th DR - Robby McCain (8) Michael Thomas (2)
<b>DOLPHINS</b> 41 101 111 101 9 363 <b>OPPONENTS</b> 110 95 58 117 0 380	D. Williams 3 3 0 0/0 0/0 0 0 3	6
	Landry 0 4 0 0/0 0/0 0 1 2 Parker 0 4 0 0/0 0/0 0 0 2	
RUSHING NO. YDS. AVG. LG TD	Sims 0 4 0 0/0 0/0 0 0 2	
Ajayi 260 1272 4.9 62t 8	Drake 2 0 1 0/0 0/0 0 0 1	8
Drake		8
Tannehill		6
Foster		6
Pead		6
Landry 5 17 3.4 13 0	D. Jones 0 1 0 0/0 0/0 0 0	6
Grant		6
Darr	DOLPHINS 14 27 4 41/42 16/21 0 2 36 OPPONENTS12 30 1 34/38 26/35 0 5 38	
DOLPHINS 405 1824 4.5 62t 14		_
DOLI 1 1113 TOO 1027 T.J 021 14	TITLD COALC 4 40 20 20 20 20 40 40 F0	· · · ·

PASSING	ATT.	COMP.	YDS.	PCT.	TD	INT.	LG	SCK/LST	RATING
Tannehill	389	261	2995	67.1	19	12	74t	29/216	93.5
Moore	87	55	721	63.2	8	3	66t	1/0	105.6
Landry	1	0	0	0.0	0	0	0	0/0	39.6
DOLPHINS	477	316	3716	66.2	27	15	74t	30/216	95.5
OPPONENTS	591	368	4101	62.3	30	16	77t	33/226	88.5

FIELD GOALS 1-19 20-29 30-39 40-49 50+ 

DOLPHINS .... 405 1824 4.5 62t 14 OPPONENTS 464 2247 4.8 60t 12

RECEIVING NO. YDS. AVG. LG TD Landry ...... 94 1136 12.1 71 4

### **DOLPHINS INDIVIDUAL RECORDS**

The following individual records relate solely to service with the Miami Dolphins. They include National Football League regular-season statistics only – with the exception of those single-game records marked by "\*" or "\*\*."

\* Playoff game \*

\*\*Super Bowl

1966-77: 14 games 1978-81: 16 games 1982: 9 games 1983-86: 16 games 1987: 15 games 1988-2016: 16 games

### SERVICE

### MOST SEASONS

- 17 Dan Marino (1983-99)
- 15 Bob Kuechenberg (1970-84)
- 14 Bob Griese (1967-80)
- 14 Don Strock (1974-87)
- 13 Nat Moore (1974-86)
- 13 Jason Taylor (1997-2007, 2009, 2011)
- 12 Larry Little (1969-80)
- 12 Ed Newman (1973-84)
- 12 Bruce Hardy (1978-89) 12 Jim Jensen (1981-92)
- 12 Zach Thomas (1996-2007)
- 12 John Denney (2005-16)

### MOST GAMES PLAYED

- 242 Dan Marino (1983-99)
- 204 Jason Taylor (1997-2007, 2009, 2011)
- 196 Bob Kuechenberg (1970-84)
- 192 John Denney (2005-16)
- 183 Nat Moore (1974-86)
- 168 Zach Thomas (1996-2007)
- 167 Ed Newman (1973-85)
- 166 Vern Den Herder (1971-82)
- 164 Jim Jensen (1981-92)
- 164 Richmond Webb (1990-00)
- 163 Don Strock (1974-87)
- 161 Bob Griese (1967-80)
- 159 Larry Little (1969-80)
- 157 Tim Bowens (1994-04)
- 156 Tim Ruddy (1994-03)
- 155 Olindo Mare (1997-2006)
- 151 Bruce Hardy (1978-89)

### MOST CONSECUTIVE GAMES PLAYED

- 192 John Denney (1st in 2005 through 16th in 2016 current)
- 130 Jason Taylor (15th in 1999 through 16th in 2007)
- 128 Jim Langer (10th in 1970 through 9th in 1979)
- 128 Brandon Fields (1st in 2007 through 16th in 2014 - current)
- 127 Garo Yepremian (2nd in 1970 through 16th in 1978)
- 125 Bob Baumhower (1st in 1977 through 14th in 1984)

- 118 Richmond Webb (3rd in 1991 through 8th in 1998)
- 116 Olindo Mare (1st in 1997 through 4th in 2004)
- 107 Dwight Stephenson (1st in 1980 through 2nd in 1987)
- 104 Jeff Cross (1st in 1988 through 8th in 1994)
- 104 Tim Bowens (1st in 1994 through 8th in 2000)
- 104 Vernon Carey (4th in 2004 through 12th in 2010)

### MOST STARTS

- 240 Dan Marino (1983-99)
- 186 Jason Taylor (1997-2007, 2009, 2011)
- 176 Bob Kuechenberg (1970-84)
- 168 Zach Thomas (1996-2007)
- 162 Richmond Webb (1990-2000)
- 155 Tim Bowens (1994-04)
- 152 Bob Griese (1967-80)
- 152 Larry Little (1969-80)
- 144 Vern Den Herder (1971-82)
- 140 Tim Ruddy (1994-2003)

### MOST CONSECUTIVE STARTS

- 130 Jason Taylor (15th in 1999 through 16th in 2007)
- 118 Richmond Webb (3rd in 1991 through 8th in 1998)
- 109 Jim Langer (1st in 1972 through 9th in 1979)
- 95 Dan Marino (6th in 1987 through 5th in 1993)
- 92 Tim Bowens (3rd in 1994 through 14th in 1999)
- 91 Norm Evans (3rd in 1969 through 9th in 1975)
- 87 Dick Anderson (12th in 1968 through 14th in 1974)
- 87 Vernon Carey (7th in 2005 through 12th in 2010)
- 86 Bob Baumhower (1st in 1977 through 8th in 1982)
- Jake Scott (1st in 1970 through 14th in 1975)Vern Den Herder (1st in 1972 through
  - 11 Vern Den Herder (1st in 1972 through 11th in 1977)
- 81 Jeff Cross (16th in 1988 through 16th in 1993)
- 81 Keith Sims (11th in 1991 through 11th in 1996)
- 80 Randy McMichael (1st in 2002 through 16th in 2006)

### MOST PRO BOWLS

- 9 Dan Marino (1983-87, 1991-92, 1994-95)
- 7 Richmond Webb (1990-96)
- 7 Zach Thomas (1999-2003, 2005-06)
- 6 Bob Griese (1970-71, 1973-74, 1977-78)
- 6 Jim Langer (1973-78)
- 6 Bob Kuechenberg (1974-75, 1977-78, 1982-83)
- 6 Jason Taylor (2000, 2002, 2004-07)
- 5 Larry Csonka (1970-74)

- 5 Paul Warfield (1970-74)
- 5 Jake Scott (1971-75)
- 5 Bob Baumhower (1979, 1981-84)
- 5 Dwight Stephenson (1983-87)
- 5 John Offerdahl (1986-90)
- 5 Mark Clayton (1984-86, 1988, 1991)
- 5 Cameron Wake (2010, 2012-14, 2016)

### MOST CONSECUTIVE PRO BOWLS

- 7 Richmond Webb (1990-96)
- 6 Jim Langer (1973-78)
- 5 Larry Csonka (1970-74)
- 5 Paul Warfield (1970-74)
- 5 Jake Scott (1971-75)
- 5 Dan Marino (1983-87)
- 5 Dwight Stephenson (1983-87)
- 5 John Offerdahl (1986-90)
- 5 Zach Thomas (1999-2003)

### MOST PRO BOWL STARTS

- 7 Dan Marino (1983-86, 1992, 1994-95)
- 5 Jim Langer (1973-77)
- 5 Jason Taylor (2000, 2002, 2004-06)
- 4 Dwight Stephenson (1983-86)
- 4 John Offerdahl (1986, 1988-90)
- 4 Richmond Webb (1992-95)
- 4 Cameron Wake (2010, 2012, 2014, 2016)
- 3 Larry Little (1972-74)
- 3 Jake Scott (1972-73, 1975)
- 3 Bob Baumhower (1979, 1981, 1983)
- 3 Sam Madison (1999-2001)
- 3 Zach Thomas (1999, 2002, 2006)
- 3 Jake Long (2009-11)

### MOST CONSECUTIVE PRO BOWL STARTS

- 5 Jim Langer (1973-77)
- 4 Dwight Štephenson (1983-86)
- 4 Dan Marino (1983-86)
- 4 Richmond Webb (1992-95)
- 3 Larry Little (1972-74)
- 3 John Offerdahl (1988-90)
- 3 Sam Madison (1999-2001)
- 3 Jason Taylor (2004-06)
- 3 Jake Long (2009-11)

### SCORING

### MOST POINTS

### Career

- 1,048 Olindo Mare (1997-06), 313 XPs, 245 FGs
- 830 Garo Yepremian (1970-78), 335 XPs, 165 FGs
- 774 Pete Stoyanovich (1989-95), 246 XPs, 176 FGs
- 540 Uwe von Schamann (1979-84), 237 XPs, 101 FGs
- 535 Dan Carpenter (2008-12), 154 XPs, 127 FGs

### Season

- 144 Olindo Mare (1999), 27 XPs, 39 FGs
- 128 Caleb Sturgis (2014), 41 XPs, 29 FGs
- 124 Pete Stoyanovich (1992), 34 XPs, 30 FGs 121 Pete Stoyanovich (1991), 28 XPs, 31 FGs
- 118 Pete Stoyanovich (1995), 37 XPs, 27 FGs

### 118 Pete Stoyanovich (1995), 37 APS, 2

### Game

24 Paul Warfield (12/15/73 vs. Detroit), 4 TDs

- 24 Mark Ingram (11/27/94 at N.Y. Jets), 4 TDs
- 24 Ronnie Brown (9/21/08 at New England), 4 TDs

### MOST POINTS BY A ROOKIE

### Season

- 116 Fuad Reveiz (1985), 50 XPs, 22 FGs
- 111 Caleb Sturgis (2013), 33 XPs, 26 FGs
- 103 Dan Carpenter (2008), 40 XPs, 21 FGs

### MOST CONSECUTIVE GAMES SCORING POINTS

121 Garo Yepremian (8th in 1970 through 16th in 1978)

### MOST TOUCHDOWNS

### Career

- 82 Mark Clayton (1983-92), 81 pass, 1 ret.
- 75 Nat Moore (1974-86), 74 pass, 1 run
- 59 Mark Duper (1982-92), 59 pass
- 57 Larry Csonka (1968-74, 1979), 53 run, 4 pass
- 54 Ricky Williams (2002-03, 2005, 2007-10), 48 run, 6 pass

### Season

- 18 Mark Clayton (1984), 18 pass
- 17 Ricky Williams (2002), 16 run, 1 pass
- 16 Karim Abdul-Jabbar (1997), 15 run, 1 pass
- 16 Lamar Smith (2000), 14 run, 2 pass
- 14 Mark Clayton (1988), 14 pass

### Game

- 4 Paul Warfield (12/15/73 vs. Detroit), 4 pass
- 4 Mark Ingram (11/27/94 at N.Y. Jets), 4 pass
- 4 Ronnie Brown (9/21/08 at New England), 4 run

### MOST TOUCHDOWNS BY A ROOKIE Season

- 13 Ron Davenport (1985), 11 run, 2 pass
  - 11 Karim Abdul-Jabbar (1996), 11 run
  - 8 Andra Franklin (1981), 7 run, 1 pass
  - 7 Larry Csonka (1968), 6 run, 1 pass
  - 7 Troy Stradford (1987), 6 run, 1 pass
  - 7 Chris Chambers (2001), 7 pass

### Game

- 3 Ronald Scott (10/11/87 vs. Kansas City), 3 run
- 3 Troy Stradford (12/7/87 vs. N.Y. Jets), 3 run
- 3 Sammie Smith (12/10/89 vs. New England), 3 run

## MOST CONSECUTIVE GAMES SCORING A TOUCHDOWN

- 6 Paul Warfield (4th through 9th in 1971)
  - 6 Mark Clayton (13th through 16th in 1988 and 2nd through 3rd in 1989)
  - 6 Ricky Williams (16th in 2002 and 1st through 5th in 2003)

### MOST FIELD GOALS

### Career

- 245 Olindo Mare (1997-06), 303 att.
- 176 Pete Stoyanovich (1989-95), 222 att.
- 165 Garo Yepremian (1970-78), 242 att.
- 127 Dan Carpenter (2008-12), 155 att.
- 101 Uwe von Schamann (1979-84), 149 att.

### Season

- 39 Olindo Mare (1999), 46 att.
- 31 Pete Stoyanovich (1991), 37 att.
- 30 Pete Stoyanovich (1992), 37 att.
- 30 Dan Carpenter (2010), 41 att.
- 29 Dan Carpenter (2011), 34 att.
- 29 Caleb Sturgis (2014), 37 att.

### Game

- 6 Olindo Mare (10/17/99 at New England),
- 5 Garo Yepremian (9/26/71 at Buffalo), 6 att.
- 5 Olindo Mare (12/31/06 at Indianapolis), 5 att.
- 5 Dan Carpenter (10/24/10 vs. Pittsburgh), 5 att.
- 5 Dan Carpenter (10/31/10 at Cincinnati), 5 att
- 4 23 times (last Caleb Sturgis, 9/7/14 vs. New England, 4 att.)

### MOST FIELD GOALS BY A ROOKIE Season

- 26 Caleb Sturgis (2013), 34 att.
  - 22 Fuad Reveiz (1985), 27 att.
  - 21 Uwe von Schamann (1979), 29 att.
- 21 Dan Carpenter (2008), 25 att.

### Game

- 4 Dan Carpenter (11/2/08 at Denver), 4 att.
- 3 14 times (last Caleb Sturgis, 12/1/13 at N.Y. Jets)

### MOST CONSECUTIVE GAMES SCORING A FIELD GOAL

- 20 Garo Yepremian (10th in 1970 through 1st in 1972)
- 20 Olindo Mare (7th in 1998 through 10th in 1999)

### MOST CONSECUTIVE FIELD GOALS

- 19 Olindo Mare (3rd through 7th in 1999)
- 17 Dan Carpenter (2nd through 12th in 2009)
- 16 Garo Yepremian (8th through 16th in
- 16 Olindo Mare (7th through 16th in 2000)

### HIGHEST FIELD GOAL PERCENTAGE Career (minimum 50 att.)

- 81.9 Dan Carpenter (2008-12), 127 of 155
- 80.1 Olindo Mare (1997-06), 245 of 303
- 79.3 Pete Stoyanovich (1989-95), 176 of 222
- 77.5 Caleb Sturgis (2013-14), 55 of 71
- 73.6 Fuad Reveiz (1985-88), 53 of 72

### Season (minimum 15 att.)

- 91.3 Jay Feely (2007), 21 of 23
- 90.5 Olindo Mare (2001), 19 of 21
- 90.3 Olindo Mare (2000), 28 of 31
- 89.3 Dan Carpenter (2009), 25 of 28
- 85.3 Dan Carpenter (2011), 29 of 34

### LONGEST FIELD GOALS

- 60 Dan Carpenter (12/5/10 vs. Cleveland)
- 59 Pete Stoyanovich (11/12/89 at N.Y. Jets)
- \*58 Pete Stoyanovich (1/5/91 vs. Kansas City)
- 58 Dan Carpenter (1/1/12 vs. N.Y. Jets)
- 55 Andrew Franks (12/24/16 at Buffalo)

### LONGEST FIELD GOALS BY ROOKIE

- 59 Pete Stoyanovich (11/12/89 at N.Y. Jets)
- 54 Caleb Sturgis (9/15/13 at Indianapolis)
- 53 Uwe von Schamann (10/21/79 at New England)
- 53 Andrew Franks (10/25/15 vs. Houston)
- 52 Caleb Sturgis (10/27/13 at New England)

### MOST POINTS AFTER TOUCHDOWN Career

- 335 Garo Yepremian (1970-78), 351 att.
- 313 Olindo Mare (1997-06), 318 att.
- 246 Pete Stoyanovich (1989-95), 250 att.

### Season

- 66 Uwe von Schamann (1984), 70 att.
- 52 Fuad Reveiz (1986), 55 att.
- 50 Fuad Reveiz (1985), 52 att.

### Game

- 7 Garo Yepremian (11/12/72 vs. New England), 7 att.
- 7 Garo Yepremian (11/24/77 at St. Louis), 8 att.
- 7 Pete Stoyanovich (9/3/95 vs. N.Y. Jets), 7 att.
- 7 Olindo Mare (9/8/02 vs. Detroit), 7 att.

### MOST POINTS AFTER TOUCHDOWN BY ROOKIE Season

- 50 Fuad Reveiz (1985), 52 att.
- 40 Dan Carpenter (2008), 40 att.
- 38 Pete Stoyanovich (1989), 39 att.

### MOST CONSECUTIVE POINTS AFTER TOUCHDOWN

- 110 Garo Yepremian (7th in 1972 to 2nd in 1975)
- 110 Pete Stoyanovich (16th in 1992 to 16th in 1995)

### HIGHEST POINT AFTER TOUCHDOWN PCT. Career (minimum 150 att.)

- 99.4 Dan Carpenter (2008-12), 154 of 155
- 98.43 Olindo Mare (1997-06), 313 of 318
- 98.40 Pete Stoyanovich (1989-95), 246 of 250
  - 95.3 Fuad Reveiz (1985-88), 161 of 169
- 95.2 Garo Yepremian (1970-78), 335 of 352

### MOST TWO-POINT CONVERSIONS

### Career

- 2 Irving Fryar (1993-95), 2 pass
- 2 Marty Booker (2004-07), 2 pass
- 2 Jarvis Landry (2014-16), 2 pass

### Season

- 2 Irving Fryar (1994), 2 pass
  - 2 Marty Booker (2006), 2 pass

### RUSHING

### MOST RUSHING YARDS

#### Career

- 6,737 Larry Csonka (1968-74, 1979), 1,506 att.
- 6,436 Ricky Williams (2002-03, 2005, 2007-10), 1,509 att.
- 4,815 Ronnie Brown (2005-10), 1,128 att.
- 3,877 Mercury Morris (1969-75), 754 att.
- 3,644 Jim Kiick (1968-74), 997 att.

### Season

- 1,853 Ricky Williams (2002), 4.8 per carry
- 1,372 Ricky Williams (2003), 3.5 per carry
- 1,272 Jay Ajayi (2016), 4.9 per carry
- 1,258 Delvin Williams (1978), 4.6 per carry
- 1,139 Lamar Smith (2000), 3.7 per carry 1,121 Ricky Williams (2009), 4.7 per carry
- 1,117 Larry Csonka (1972), 5.2 per carry
- 1,116 Karim Abdul-Jabbar (1996), 3.6 per carry
- 1,099 Lamar Miller (2014), 5.1 per carry
- 1,086 Reggie Bush (2011), 5.0 per carry 1,051 Larry Csonka (1971), 5.4 per carry
- 1,008 Ronnie Brown (2006), 4.2 per carry
- 1,003 Larry Csonka (1973), 4.6 per carry
- 1,000 Mercury Morris (1972), 5.3 per carry

### Game

- 228 Ricky Williams (12/1/02 at Buffalo), 27 att.
- 216 Ricky Williams (12/9/02 vs. Chicago), 31 att.
- 214 Jay Ajayi (10/23/16 vs. Buffalo), 28 att.
- \*209 Lamar Smith (12/30/00 vs. Indianapolis),
- 206 Jay Ajayi (12/24/16 at Buffalo), 32 att.
- 204 Jay Ajayi (10/16/16 vs. Pittsburgh), 25 att.
- 203 Reggie Bush (12/18/11 at Buffalo), 25 att.

### MOST RUSHING YARDS BY ROOKIE

### Season

- 1,116 Karim Abdul-Jabbar (1996), 3.6 per carry
  - 907 Ronnie Brown (2005), 4.4 per carry
  - 711 Andra Franklin (1981), 3.5 per carry 659 Sammie Smith (1989), 3.3 per carry
  - 621 Jim Kiick (1968), 3.8 per carry

### Game

- 169 Troy Stradford (11/22/87 at Dallas), 17 att.
- 152 Karim Abdul-Jabbar (12/22/96 at N.Y. Jets), 30 att.
- 140 Leroy Harris (12/5/77 vs. Baltimore), 17 att.
- 132 Ronnie Brown (9/25/05 vs. Carolina),
- 124 Karim Abdul-Jabbar (9/15/96 vs. N.Y. Jets), 23 att.

### MOST RUSHING ATTEMPTS

### Career

- 1,509 Ricky Williams (2002-03, 2005, 2007-10)
- 1,506 Larry Csonka (1968-74, 1979)
- 1,128 Ronnie Brown (2005-10)
  - 997 Jim Kiick (1968-74)
  - 888 Karim Abdul-Jabbar (1996-99)

### Season

- 392 Ricky Williams (2003)
- 383 Ricky Williams (2002)
- 313 Lamar Smith (2001)
- 309 Lamar Smith (2000)
- 307 Karim Abdul-Jabbar (1996)

#### Game

- 42 Ricky Williams (9/21/03 vs. Buffalo), 153
- \*40 Lamar Smith (12/30/00 vs. Indianapolis), 209 yards
- 36 Ricky Williams (10/6/02 vs. New England), 105 yards
- 36 Ricky Williams (11/16/03 vs. Baltimore), 105 yards
- 34 Ricky Williams (9/14/03 at N.Y. Jets), 125 yards)

- \*\*33 Larry Csonka (1/13/74 vs. Minnesota), 145 yards
  - 33 Karim Abdul-Jabbar (9/20/98 vs. Pittsburgh), 108 yards

### MOST RUSHING ATTEMPTS BY ROOKIE

### Season

- 307 Karim Abdul-Jabbar (1996)
- 207 Ronnie Brown (2005)
- 201 Andra Franklin (1981)
- 200 Sammie Smith (1989) 165 Jim Kiick (1968)
  - 165 Daniel Thomas (2011)

### Game

- 31 J.J. Johnson (11/21/99 vs. New England), 106 yards
- 30 Troy Stradford (12/7/87 vs. N.Y. Jets), 120 yards
- 30 Karim Abdul-Jabbar (12/22/96 at N.Y. Jets), 152 yards
- 29 Karim Abdul-Jabbar (11/3/96 at New England), 104 yards
- 27 Karim Abdul-Jabbar (12/16/96 vs. Buffalo), 76 yards

### MOST RUSHING TOUCHDOWNS

### Career

- 53 Larry Csonka (1968-74, 1979)
- 48 Ricky Williams (2002-03, 2005, 2007-10)
- 36 Ronnie Brown (2005-10)
- 33 Karim Abdul-Jabbar (1996-99)
- 29 Mercury Morris (1969-75)

### Season 16 Ricky Williams (2002)

- 15 Karim Abdul-Jabbar (1997)
- 14 Lamar Smith (2000)
- 12 Mercury Morris (1972)
- 12 Don Nottingham (1975)
- 12 Larry Csonka (1979)

### Game

- 4 Ronnie Brown (9/21/08 at New England), 2,15,5,62
- 3 Jim Kiick (12/20/70 vs. Buffalo), 4,2,2
- 3 Mercury Morris (11/12/72 vs. New England), 4,4,6
- 3 Mercury Morris (9/30/73 vs. New England), 24,70,35
- \*3 Larry Csonka (12/30/73 vs. Oakland), 11,2, 2
- 3 Don Nottingham (11/3/74 vs. Atlanta),
- 3 Don Nottingham (10/5/75 at Green Bay), 11,1,11
- 3 Don Nottingham (10/26/75 at Buffalo),
- 3 Larry Csonka (9/23/79 vs. Chicago), 12,9,1
- 3 Larry Csonka (11/29/79 vs. New England), 1,1,1
- 3 Ronald Scott (10/11/87 vs. Kansas City), 2,4,3
- 3 Troy Stradford (12/7/87 vs. N.Y. Jets), 1,1,1
- 3 Sammie Smith (12/10/89 vs. New England), 1,7,2
- 3 Bernie Parmalee (12/25/94 vs. Detroit),

- 3 Karim Abdul-Jabbar (10/19/97 at Baltimore), 5,5,6
- 3 Karim Abdul-Jabbar (11/23/97 at New England), 1,1,1
- 3 Ricky Williams (10/25/09 vs. New Oreans), 4,68,4

### MOST RUSHING TOUCHDOWNS BY A ROOKIE Season

- 11 Ron Davenport (1985)
- 11 Karim Abdul-Jabbar (1996)
- 7 Andra Franklin (1981)
- 6 Larry Csonka (1968)
- 6 Troy Stradford (1987)
- 6 Sammie Smith (1989)

### Game

- 3 Ronald Scott (10/11/87 vs. Kansas City)
- 3 Troy Stradford (12/7/87 vs. N.Y. Jets)
- 3 Sammie Smith (12/10/89 vs. New England)

### MOST CONSECUTIVE GAMES WITH A **RUSHING TOUCHDOWN**

- 5 Mercury Morris (6th through 10th in 1972)
- 5 Don Nottingham (2nd through 6th in 1975)
- 5 Pete Johnson (8th through 12th in 1984)
- 5 Karim Abdul-Jabbar (10th through 14th in 1997)

### HIGHEST RUSHING AVERAGE Career (minimum 300 att.)

- 5.1 Mercury Morris (1969-75), 754 att.
- 4.8 Tony Nathan (1979-87), 732 att.
- 4.72 Jay Ajayi (2015-16), 309 att.
- 4.67 Reggie Bush (2011-12), 443 att.
- 4.6 Lamar Miller (2012-15), 638 att.

### Season (minimum 100 attempts)

- 6.4 Mercury Morris (1973), 149/954 vards
- 5.4 Larry Csonka (1971), 195/1,051 yards
- 5.3 Mercury Morris (1972), 190/1,000 yards
- 5.3 Tony Nathan (1981), 147/782 yards
- 5.2 Larry Csonka (1972), 213/1,117 yards

### Game (minimum 10 attempts)

- 13.1 Mercury Morris (9/30/73 vs. New England) 15/197
- 12.6 Abner Haynes (9/17/67 vs. Denver),
- 12.6 Delvin Williams (11/9/80 at Los Angeles), 12/151

### MOST 100-YARD RUSHING GAMES Career

- 24 Ricky Williams (2002-03, 2005, 2007-10)
- 15 Larry Csonka (1968-74, 1979)
- 15 Ronnie Brown (2005-10)
- 10 Mercury Morris (1969-75)
- 9 Karim Ábdul-Jabbar (1996-99)

#### Season

- 10 Ricky Williams (2002)
  - 7 Ricky Williams (2003)
  - 5 Delvin Williams (1978)
  - 5 Reggie Bush (2011)
  - 4 Larry Csonka (1972)
  - 4 Karim Abdul-Jabbar (1996)
  - 4 Lamar Smith (2000)
  - 4 Ronnie Brown (2006)
  - 4 Ronnie Brown (2007)

- 4 Ricky Williams (2009)
- 4 Jay Ajayi (2016)

### MOST 100-YARD RUSHING GAMES BY A **ROOKIE**

- 4 Karim Abdul-Jabbar (1996)
- 3 Benny Malone (1974)
- 3 Troy Stradford (1987)
- 2 Jim Kiick (1968)
- 2 Leroy Harris (1977)
- 2 Ronnie Brown (2005)

### MOST CONSECUTIVE 100-YARD RUSHING **GAMES**

- 5 Ricky Williams (10th through 14th in 2002)
- 4 Ronnie Brown (3rd through 6th in 2007)
- 4 Reggie Bush (12th though 15th in 2011) 3 Ricky Williams (1st through 3rd in 2002)
- 3 Ricky Williams (10th through 12th in 2003)
- 3 Ricky Williams (9th through 11th in 2009)
- 3 Jay Ajayi (6th through 8th in 2016)
- 2 Larry Csonka (11th through 12th in 1970)
- 2 Benny Malone (7th through 8th in 1974)
- 2 Don Nottingham (2nd through 3rd in 1975)
- 2 Mercury Morris (5th through 6th in 1975)
- 2 Benny Malone (7th through 8th in 1976)
- 2 Benny Malone (4th through 5th in 1977)
- 2 Andra Franklin (5th through 6th in 1982)
- 2 Mark Higgs (1st through 2nd in 1991)
- 2 Bernie Parmalee (7th through 8th in 1994)
- 2 Ricky Williams (2nd through 3rd in 2003)
- 2 Ricky Williams (14th through 15th in 2003)
- 2 Ricky Williams (15th through 16th in 2005)
- 2 Ronnie Brown (15th through 16th in 2006)
- 2 Ronnie Brown (3rd through 4th in 2008) 2 Lamar Miller (5th through 6th in 2015)

### LONGEST RUNS FROM SCRIMMAGE

- 97t Lamar Miller (12/28/14 vs. N.Y. Jets)
- 85t Lamar Miller (10/25/15 vs. Houston)
- 77t Leroy Harris (12/5/77 vs. Baltimore)
- 77t Keith Byars (11/25/93 at Dallas)
- 76t Reggie Bush (12/18/11 at Buffalo)
- 71t Jerris McPhail (10/27/97 vs. Chicago) 70t Mercury Morris (9/30/73 vs. New England)
- 70 Mercury Morris (10/15/73 at Cleveland)
- 68t Lamar Smith (10/23/00 at N.Y. Jets)
- 68t James McKnight (10/5/03 at N.Y. Giants)
- 68t Ricky Williams (10/25/09 vs. New Orleans)
- 66t Benny Malone (10/9/77 at Baltimore)
- 65t Abner Haynes (9/17/67 vs. Denver)
- 65t Gary Davis (9/17/78 vs. Buffalo)
- 65t Ronnie Brown (10/21/05 vs. Kansas City) 65 Delvin Williams (11/9/80 at Los Angeles)
- 65t Reggie Bush (9/16/12 vs. Oakland)
- 64 Ron Davenport (12/18/88 at Pittsburgh)
- 63 Norm Bulaich (9/10/78 at Baltimore)
- 63t Ricky Williams (12/9/02 vs. Chicago) 62t Ronnie Brown (9/21/08 at New England)
- 62t Jay Ajayi (10/16/16 vs. Pittsburgh)
- 61 Chris Chambers (9/11/05 vs. Denver) 60t Gary Davis (12/17/77 vs. Buffalo)
- 60 Ronnie Brown (9/30/07 vs. Oakland)

### **PASSING**

### MOST YARDS PASSING

### Career

61,361 Dan Marino (1983-99)

25,092 Bob Griese (1967-80)

18,455 Ryan Tannehill (2012-16)

11,040 Jay Fiedler (2000-04)

7,114 Chad Henne (2008-11)

### Season

5,084 Dan Marino (1984)

4,746 Dan Marino (1986)

4,453 Dan Marino (1994)

4,434 Dan Marino (1988)

4,208 Ryan Tannehill (2015)

521 Dan Marino (10/23/88 vs. N.Y. Jets), 35 of 60

473 Dan Marino (9/4/94 vs. New England), 23 of 42

470 Dan Marino (12/2/84 vs. LA. Raiders), 35 of 57 450 Dan Marino (10/1/95 at Cincinnati),

33 of 48 448 Dan Marino (9/21/86 at N.Y. Jets), 30 of 50

### MOST YARDS PASSING BY ROOKIE

### Season

3,294 Ryan Tannehill (2012)

2,210 Dan Marino (1983)

2,005 Bob Griese (1967)

### Game

431 Ryan Tannehill (9/30/12 at Arizona), 26 of 41

322 Dan Marino (10/9/83 vs. Buffalo), 19 of 29 307 John Stofa (12/18/66 vs. Houston),

22 of 38

### MOST PASS ATTEMPTS

### Career

8,358 Dan Marino (1983-99)

3,429 Bob Griese (1967-80)

2,637 Ryan Tannehill (2012-16)

1,603 Jay Fiedler (2000-04)

1,065 Chad Henne (2008-11)

### Season

623 Dan Marino (1986), 378 completions 615 Dan Marino (1994), 385 completions 606 Dan Marino (1988), 354 completions

590 Ryan Tannehill (2014), 392 completions

588 Ryan Tannehill (2013), 355 completions

### Game

\*64 Dan Marino (12/30/95 at Buffalo), 33 completions

62 Joey Harrington (10/22/06 vs. Green Bay), 33 completions

60 Dan Marino (10/23/88 vs. N.Y. Jets), 35 completions

60 Dan Marino (11/23/97 at New England), 38 completions

58 Ryan Tannehill (11/29/15 at N.Y. Jets), 33 completions

### MOST PASS ATTEMPTS BY ROOKIE

#### Season

484 Ryan Tannehill (2012), 282 completions

331 Bob Griese (1967), 166 completions

327 David Woodley (1980), 176 completions

### Game

42 David Woodley (10/27/80 at N.Y. Jets), 22 completions

41 Bob Griese (12/23/67 vs. Houston), 16 completions

41 David Woodley (12/20/80 vs. N.Y. Jets), 20 completions

41 Ryan Tannehill (9/30/12 at Arizona), 26 completions

### MOST PASS COMPLETIONS

#### Career

4,967 Dan Marino (1983-99)

1,926 Bob Griese (1967-80)

1,653 Ryan Tannehill (2012-16)

936 Jay Fiedler (2000-04)

### 646 Chad Henne (2008-11) Season

392 Ryan Tannehill (2014), 590 att.

385 Dan Marino (1994), 615 att.

378 Dan Marino (1986), 623 att.

363 Ryan Tannehill (2015), 586 att.

### 362 Dan Marino (1984), 564 att. Game

### 39 Dan Marino (11/16/86 at Buffalo), 54 att

38 Dan Marino (11/23/97 at New England), 60 att.

35 Dan Marino (12/2/84 vs. L.A. Raiders), 57 att.

35 Dan Marino (10/23/88 vs. N.Y. Jets), 60 att.

35 Dan Marino (12/3/95 vs. Atlanta), 50 att

35 Chad Henne (12/27/09 vs. Houston),

35 Rvan Tannehill (12/21/14 vs. Minnesota).

### MOST PASS COMPLETIONS BY A ROOKIE Season

282 Ryan Tannehill (2012), 484 att.

176 David Woodley (1980), 327 att.

173 Dan Marino (1983), 296 att.

### Game

26 Ryan Tannehill (9/30/12 at Arizona), 41 att.

25 Dan Marino (10/30/83 vs. L.A. Rams), 38 att.

23 John Beck (12/2/07 vs. N.Y. Jets),

23 Ryan Tannehill (11/11/12 vs. Tennessee), 39 att.

### MOST CONSECUTIVE PASS COMPLETIONS

25 Ryan Tannehill (10/18/15 at Tennessee through 10/25/15 vs. Houston)

17 Chad Pennington (12/7/08 at Buffalo through 12/14/08 vs. San Francisco)

- 15 Dan Marino (11/8/92 at Indianapolis through 11/16/92 vs. Buffalo)
- 15 Ryan Tannehill (10/12/14 vs. Green Bay through 10/19/14 at Chicago)

### MOST TOUCHDOWN PASSES

- Career
  - 420 Dan Marino (1983-99)
  - 192 Bob Griese (1967-80)
  - 106 Ryan Tannehill (2012-16)
  - 66 Jay Fiedler (2000-04)
  - 39 Don Strock (1974-87)

### Season

- 48 Dan Marino (1984) of 362 completions
- 44 Dan Marino (1986) of 378 completions
- 30 Dan Marino (1985) of 336 completions
- 30 Dan Marino (1994) of 385 completions
- 28 Dan Marino (1988) of 354 completions

#### Game

- 6 Bob Griese (11/24/77 at St. Louis)
- 6 Dan Marino (9/21/86 at N.Y. Jets)
- 5 Dan Marino (9/2/84 at Washington)
- 5 Dan Marino (12/8/85 at Green Bay)5 Dan Marino (12/14/86 at L.A. Rams)
- 5 Dan Marino (12/14/86 at L.A. Rams, 5 Dan Marino (11/27/88 at N.Y. Jets)
- 5 Dan Marino (9/4/94 vs. New England)
- 4 22 times (last Matt Moore, 12/17/16 at N.Y. Jets)

### MOST TOUCHDOWN PASSES BY A ROOKIE Season

- 20 Dan Marino (1983) of 173 completions
- 15 Bob Griese (1967) of 166 completions
- 14 David Woodley (1980) of 176 completions

### Game

- 4 John Stofa (12/18/66 vs. Houston)
- 3 Bob Griese (12/17/67 vs. New England)
- 3 David Woodley (11/9/80 at L.A. Rams)
- 3 David Woodley (12/14/80 at Baltimore)
- 3 Dan Marino (10/9/83 vs. Buffalo)
- 3 Dan Marino (10/16/83 at N.Y. Jets)
- 3 Dan Marino (11/28/83 vs. Cincinnati)

### MOST CONSECUTIVE GAMES WITH A TOUCHDOWN PASS

30 Dan Marino (10th in 1985 through 2nd in 1987 and 6th through 10th in 1987)

### MOST PASSES HAD INTERCEPTED Career

- 252 Dan Marino (1983-99)
- 172 Bob Griese (1967-80)
- 66 Ryan Tannehill (2012-16)
- 63 Jay Fiedler (2000-04)
- 42 David Woodley (1980-83)

### Season

- 23 Dan Marino (1986), 623 att.
- 23 Dan Marino (1988), 606 att.
- 22 Dan Marino (1989), 550 att.
- 21 Dan Marino (1985), 567 att.
- 19 Jay Fiedler (2001), 450 att.
- 19 Chad Henne (2010), 490 att.

### Game

- 5 Bob Griese (12/23/67 vs. Houston), 41 att
- 5 Rick Norton (11/23/69 vs. Houston), 26 att.

- 5 David Woodley (10/25/81 at Dallas), 37 att.
- 5 Kyle Mackey (10/18/87 at N.Y. Jets), 55 att.
- 5 Dan Marino (10/23/88 vs. N.Y Jets), 60 att.
- 5 Dan Marino (11/25/99 at Dallas), 36 att.
- 5 A.J. Feeley (12/5/04 vs. Buffalo), 51 att.

### MOST PASSES HAD INTERCEPTED AS A ROOKIE Season

- 18 Bob Griese (1967), 331 att.
- 17 David Woodley (1980), 327 att.
- 13 Ryan Tannehill (2012), 484 att.

### Game

- 5 Bob Griese (12/23/67 vs. Houston), 41 att.
- 3 Rick Norton (9/18/66 at Buffalo), 10 att.
- 3 Bob Griese (11/26/67 vs. Buffalo), 33 att.
- 3 David Woodley (9/28/80 vs. New Orleans), 15 att.
- 3 John Beck (12/2/07 vs. N.Y. Jets), 39 att.
- 3 Ryan Tannehill (9/9/12 at Houston), 36 att.
- 3 Ryan Tannehill (11/11/12 vs. Tennessee), 39 att.

### MOST CONSECUTIVE GAMES WITH NO PASSES INTERCEPTED

- 5 Jay Fiedler (8th through 11th, 13th in 2000 missed 12th in 2000)
- 4 Bob Griese (5th through 8th in 1971)
- 4 Dan Marino (4th through 7th in 1997)
- 4 Ray Lucas (9th through 12th in 2002)
- 4 Ryan Tannehill (5th through 8th in 2012) 4 Ryan Tannehill (12th through 15th in 2012)
- 4 Ryan Tannehill (6th through 9th in 2016)

### MOST CONSECUTIVE PASSES WITH NONE INTERCEPTED

- 160 Ryan Tannehill (15th in 2014 through 3rd in 2015)
- 156 Dan Marino (3rd through 8th in 1997)
- 140 Bob Griese (11th through 16th in 2012)
- 133 Cleo Lemon (13th through 16th in 2007)

### LOWEST INTERCEPTION RATE

### Career (minimum 250 attempts)

- 1.63 Chad Pennington (2008-10), 9 of 552 att.
- 1.86 Cleo Lemon (2005-07), 7 of 377 att.
- 2.50 Ryan Tannehill (2012-16), 66 of 2,637 att.
- 2.63 Gus Frerotte (2005), 13 of 494 att.
- 2.78 Damon Huard (1997-00), 8 of 288 att.

### Season (minimum 150 attempts)

- 1.47 Chad Pennington (2008), 7 of 476 att.
- 1.85 Damon Huard (1999), 4 of 216 att.
- 1.94 Cleo Lemon (2007), 6 of 309 att.
- 2.00 Dan Marino (1993), 3 of 150 atempts
- 2.01 Dan Marino (1997), 11 of 548 att.

### HIGHEST COMPLETION PERCENTAGE

### Career (minimum 150 completions)

- 67.6 Chad Pennington (2008-10), 373 of 552
- 62.7 Ryan Tannehill (2012-16), 1,653 of 2,637 att
- 60.7 Chad Henne (2008-11), 646 of 1,065 att.
- 60.6 Matt Moore (2011-16), 281 of 464 att.
- 59.4 Dan Marino (1983-99), 4,967 of 8,358 att.

### Season (minimum 75 completions)

- 67.4 Chad Pennington (2008), 321 of 476 att.
- 67.1 Ryan Tannehill (2016), 261 of 389 att.
- 66.4 Ryan Tannehill (2014), 392 of 590 att. 64.2 Dan Marino (1984), 362 of 564 att. 64.1 Dan Marino (1995), 309 of 482 att.

### Game (minimum 12 completions)

- 94.7 Ryan Tannehill (10/25/15 vs. Houston), 18 of 19 att.
- 92.3 Bob Griese (12/18/78 vs. New England), 12 of 13 att.
- 85.0 Chad Pennington (9/21/08 at New England), 17 of 20 att.
- \*84.2 David Woodley (1/8/83 vs. New England), 16 of 19 att.
- 82.4 Earl Morrall (12/1/75 vs. New England), 14 of 17 att.

### HIGHEST COMPLETION PERCENTAGE BY A ROOKIE

### Season (minimum 75 completions)

- 58.5 Dan Marino (1983), 173 of 296 att.
- 58.3 Ryan Tannehill (2012), 282 of 484 att.
- 53.8 David Woodley (1980), 176 of 327 att.

### Game (minimum 12 completions)

- 81.0 Bob Griese (10/22/67 vs. N.Y. Jets), 17 of 21 att.
- 78.6 Ryan Tannehill (12/6/12 vs. Jacksonville), 22 of 28 att.
- 72.4 Ryan Tannehill (10/14/12 vs. St. Louis), 21 of 29 att.

### HIGHEST PASSER RATING

### Career (minimum 250 attempts)

- 94.5 Chad Pennington (2008-10)
- 88.8 Matt Moore (2011-16)
- 86.5 Ryan Tannehill (2012-16)
- 86.4 Dan Marino (1983-99)
- 77.1 Bob Griese (1967-80)

### Season (minimum 150 attempts)

- 108.9 Dan Marino (1984)
- 97.4 Chad Pennington (2008)
- 96.0 Dan Marino (1983)
- 95.9 Dan Marino (1993)
- 93.5 Ryan Tannehill (2016)

### HIGHEST PASSER RATING BY A ROOKIE Season (minimum 150 attempts)

- 96.0 Dan Marino (1983)
- 76.1 Rvan Tannehill (2012)
- 63.1 David Woodley (1980)

### HIGHEST PASS YARDS PER ATTEMPT Career (minimum 250 attempts)

- 8.22 Earl Morrall (1972-76), 284/2,335 yards
  - 7.41 Matt Moore (2011-16), 464/3,437 yards

- 7.40 Chad Pennington (2008-10), 552/4,085 yards
- 7.34 Dan Marino (1983-99), 8,358/61,361 yards
- 7.32 Bob Griese (1967-80), 3,429/25,092 yards

### Season (minimum 150 attempts)

- 9.07 Earl Morrall (1972), 150/1,360
- 9.01 Dan Marino (1984), 564/5,084
- 8.86 Bob Griese (1975), 191/1,693
- 8.24 Bob Griese (1970), 245/2,019
- 8.12 Dan Marino (1993), 150/1,218

### Game (minimum 20 attempts)

- \*13.16 Dan Marino (1/6/85 vs. Pittsburgh), 32/421 12.52 Earl Morrall (12/15/74 vs. New England), 23/288
- 11.95 Jay Fiedler (11/27/03 at Dallas), 20/239
- 11.92 Dan Marino (9/30/84 at St. Louis), 36/429
- 11.43 Dan Marino (11/20/83 vs. Baltimore),

### MOST 300-YARD PASSING GAMES Career

- 63 Dan Marino (1983-99)
- 16 Ryan Tannehill (2012-16)
- 7 Chad Henne (2008-11)
- 3 Bob Griese (1967-80)
- 3 Jay Fiedler (2000-04)
- 2 David Woodley (1980-83)
- Steve DeBerg (1993)
- Chad Pennington (2008-10)
- John Stofa (1966-67, 1969-70)
- Don Strock (1974-87) 1
- Scott Mitchell (1990-93)
- 1 Bernie Kosar (1994-96)
- 1 A.J. Feeley (2004)
- 1 Gus Frerotte (2005)
- 1 Joey Harrington (2006)
- 1 Trent Green (2007)
- 1 Cleo Lemon (2007)

### Season

- 9 Dan Marino (1984)
- 6 Dan Marino (1985)
- 6 Dan Marino (1986)
- 6 Dan Marino (1988)
- 6 Ryan Tannehill (2015)

### MOST CONSECUTIVE 300-YARD PASSING **GAMES**

- 3 Dan Marino (14th through 16th in 1984)
- 3 Dan Marino (13th through 15th in 1988)
- 3 Dan Marino (11th through 13th in 1994)
- 3 Dan Marino (14th through 16th in 1998)

### LONGEST PASS PLAYS

- 86t Bob Griese to Paul Warfield (11/14/71 vs. Pittsburgh)
- 85t Dan Marino to Mark Duper (11/20/83 vs. Baltimore)
- 85t Dan Marino to Mark Duper (11/2/86 vs. Houston)
- 80t George Wilson, Jr. to Bo Roberson (10/23/66 at Houston)
- 80t Dan Marino to Mark Duper (9/23/84 vs. Indianapolis)
- 80t Dan Marino to Ferrell Edmunds (11/27/88 at N.Y. Jets)
- 80t Dan Marino to Tony Martin (10/4/93 vs. Washington)

- 80t Brian Griese to James McKnight (11/23/03 vs. Washington)
- 80t Chad Pennington to Patrick Cobbs (10/12/08 at Houston)
- 80t Ryan Tannehill to Brian Hartline (9/30/12 at Arizona)
- 79t Bob Griese to Nat Moore (11/2/75 at Chicago)
- 78t Dan Marino to Mark Clayton (11/12/89 at N.Y. Jets)
- 77t Scott Mitchell to Mark Ingram (10/31/93 vs. Kansas City)
- 77 Ray Lucas to James McKnight (11/24/02 vs. San Diego)
- 77t Sage Rosenfels to Chris Chambers (10/21/05 vs. Kansas City)
- 77t Sage Rosenfels to Chris Chambers (1/2/05 at Baltimore)
- \*\*76t David Woodley to Jimmy Cefalo (1/30/83 vs. Washington)
- \*75t Bob Griese to Paul Warfield (1/2/72 vs. Baltimore)

### PASS RECEIVING

### MOST RECEPTIONS

### Career

- 550 Mark Clayton (1983-92)
- 511 Mark Duper (1982-92)
- 510 Nat Moore (1974-86)
- 415 O.J. McDuffie (1993-00) 405 Chris Chambers (2001-07)

#### Season

- 110 Jarvis Landry (2015), 1,157 yards
- 94 Jarvis Landry (2016), 1,136 yards
- 90 O.J. McDuffie (1998), 1,050 yards
- 86 Mark Clayton (1988), 1,129 yards

### 86 Brandon Marshall (2010), 1,014 yards

- 15 Chris Chambers (12/4/05 vs. Buffalo), 238 yards
- 13 Jarvis Landry (11/29/15 at N.Y. Jets), 165 yards
- 12 Jim Jensen (11/6/88 at New England), 110 yards
- 12 Brian Hartline (9/30/12 at Arizona), 253 yards
- \*11 O.J. McDuffie (12/30/95 at Buffalo), 154 yards
- 11 O.J. McDuffie (12/13/98 vs. N.Y. Jets), 105 yards
- 11 Greg Ćamarillo (11/2/08 at Denver), 111 yards
- 11 Ted Ginn, Jr. (9/21/09 vs. Indianapolis), 108 yards
- 11 Brandon Marshall (12/19/10 vs. Buffalo), 106 yards
- 11 Rishard Matthews (11/11/13 at Tampa Bay), 120 yards
- 11 Jarvis Landry (12/14/15 vs. N.Y. Giants), 99 yards
- 11 Jarvis Landry (12/4/16 at Baltimore), 87
- \*11 Jarvis Landry (1/8/17 at Pittsburgh), 102 yards
- 10 Duriel Harris (10/28/79 vs. Green Bay), 180 yards

- 10 Tony Nathan (9/29/85 at Denver), 120 yards
- \*\*10 Tony Nathan (1/20/85 vs. San Francisco), 83 yards
  - 10 Tony Nathan (12/8/85 at Green Bay), 86 yards
- \*10 Tony Nathan (1/4/86 vs. Cleveland), 101 yards
- 10 Tony Nathan (9/28/86 vs. San Francisco), 101 yards
- 10 Ron Davenport (12/7/87 vs. N.Y. Jets), 72 yards
- 10 Mark Clayton (10/23/88 vs. N.Y. Jets), 153 yards
- 10 Keith Byars (9/25/94 at Minnesota), 79 yards
- 10 Tony Martin (10/10/99 at Indianapolis), 166 yards
- 10 Rob Konrad (1/2/00 at Washington), 68 yards
- 10 Davone Bess (12/6/09 vs. New England), 117 yards
- 10 Brandon Marshall (9/26/10 vs. N.Y. Jets), 166 yards
- 10 Brandon Marshall (10/17/10 at Green Bay), 127 yards
- 10 Brandon Marshall (12/26/10 vs. Detroit), 102 yards
- 10 Jarvis Landry (11/18/15 at Buffalo), 67 yards
- 10 Jarvis Landry (9/18/16 at New England), 135 yards

### MOST RECEPTIONS BY A ROOKIE Season

- 84 Jarvis Landry (2014), 758 yards
- 75 Terry Kirby (1993), 874 yards
- 67 Jack Clancy (1967), 868 yards
- 54 Davone Bess (2008), 554 yards

### Game

- 10 Rob Konrad (1/2/00 at Washington), 68 yards
- 9 Terry Kirby (12/19/93 vs. Buffalo), 148 yards
- 9 Davone Bess (12/7/08 vs. Buffalo at Toronto), 74 yards

### MOST CONSECUTIVE GAMES WITH A RECEPTION

- 92 Mark Clayton (6th in 1986 through 16th in 1992 - missed 13th in 1986, 1st in 1989, 1st in 1990, 10th through 14th in 1990 and 1st through 3rd in 1992)
- 74 O.J. McDuffie (3rd in 1995 through 15th in 1999, missed 11th through 13th and 16th in 1999)
- 60 Chris Chambers (1st in 2003 through 13th in 2006 missed 4th in 2004)
- 61 Davone Bess (1st in 2008 through 13th in 2011)
- 47 Jarvis Landry (2nd in 2014 through 16th in 2016 current)

### MOST RECEIVING YARDS

### Career

8,869 Mark Duper (1982-92), 17.4 per catch 8,643 Mark Clayton (1983-92), 15.7 per catch

- 7,546 Nat Moore (1974-86), 14.8 per catch
- 5,688 Chris Chambers (2001-07), 14.0 per catch
- 5,074 O.J. McDuffie (1993-00), 12.2 per catch

### Season

- 1,389 Mark Clayton (1984), 73 receptions
- 1,313 Mark Duper (1986), 67 receptions
- 1,306 Mark Duper (1984), 71 receptions 1,270 Irving Fryar (1994), 73 receptions
- 1,214 Brandon Marshall (2011), 81 receptions
- 1,157 Jarvis Landry (2015), 110 receptions
- 1,150 Mark Clayton (1986), 60 receptions
- 1,136 Jarvis Landry (2016), 94 receptions
- 1.129 Mark Clayton (1988), 86 receptions
- 1,118 Chris Chambers (2005), 82 receptions
- 1,085 Mark Duper (1991), 70 receptions
- 1,083 Brian Hartline (2012), 74 receptions
- 1,053 Mark Clayton (1991), 70 receptions 1,050 O.J. McDuffie (1998), 90 receptions
- 1,037 Tony Martin (1999), 67 receptions
- 1,016 Brian Hartline (2013), 76 receptions
- 1,014 Brandon Marshall (2010), 86 receptions
- 1,011 Mark Clayton (1989), 64 receptions
- 1,010 Irving Fryar (1993), 64 receptions 1,003 Mark Duper (1983), 51 receptions

### Game

- 253 Brian Hartline (9/30/12 at Arizona), 12 receptions
- 238 Chris Chambers (12/4/05 vs. Buffalo), 15 receptions
- 217 Mark Duper (11/10/85 vs. N.Y. Jets), 8 receptions
- 211 Irving Fryar (9/4/94 vs. New England), 5 receptions
- 210 Nat Moore (10/4/81 vs. N.Y. Jets), 7 receptions

### MOST RECEIVING YARDS BY A ROOKIE

- 883 Chris Chambers (2001), 48 receptions
- 874 Terry Kirby (1993), 75 receptions
- 868 Jack Clancy (1967), 67 receptions

### Game

- 148 Terry Kirby (12/19/93 vs. Buffalo), 9 receptions
- 126 Jack Clancy (12/3/67 at Houston), 7 receptions
- 124 Chris Chambers (12/22/01 at New England), 7 receptions

### MOST RECEIVING TOUCHDOWNS Career

- 81 Mark Clayton (1983-92), 550 receptions
- 74 Nat Moore (1974-86), 510 receptions
- 59 Mark Duper (1982-92), 511 receptions
- 43 Chris Chambers (2001-07), 405 receptions
- 33 Paul Warfield (1970-74), 156 receptions

### Season

- 18 Mark Clayton (1984), 73 receptions
- 14 Mark Clayton (1988), 86 receptions
- 12 Nat Moore (1977), 52 receptions
- 12 Mark Clayton (1991), 70 receptions
- 11 Karl Noonan (1968), 58 receptions
- 11 Paul Warfield (1971), 43 receptions 11 Paul Warfield (1973), 29 receptions
- 11 Mark Duper (1986), 67 receptions

- 11 Chris Chambers (2003), 64 receptions
- 11 Chris Chambers (2005), 82 receptions

### Game

- 4 Paul Warfield (12/15/73 vs. Detroit), 21,7,16,4
- 4 Mark Ingram (11/27/94 at N.Y. Jets), 10,17,28,8
- 3 Paul Warfield (11/14/71 vs. Pittsburgh), 12.86.60
- 3 Nat Moore (11/24/77 at St. Louis), 4,9,28
- 3 Mark Clayton (12/17/84 vs. Dallas), 41,39,63
- 3 Mark Duper (12/14/86 at L.A. Rams), 69,5,20
- 3 Mark Duper (12/20/87 vs. Washington), 26,59,6
- 3 Irving Fryar (9/4/94 vs. New England), 54,50,35
- 3 O.J. McDuffie (11/29/98 vs. New Orleans), 22,7,9
- 3 Lamar Thomas (12/21/98 vs. Denver), 9,56,17
- 3 Chris Chambers (11/27/03 at Dallas), 39,6,35

### MOST RECEIVING TOUCHDOWNS BY A ROOKIE Season

- 7 Chris Chambers (2001), 48 receptions
- 5 Andre Brown (1989), 24 receptions
- 5 Jarvis Landry (2014), 84 receptions
- 4 Randy McMichael (2002), 39 receptions 3 Jack Harper (1967),11 receptions
- 3 Jimmy Cefalo (1978), 6 receptions
- 3 Ferrell Edmunds (1988), 33 receptions
- 3 Terry Kirby (1993), 75 receptions
- 3 Brian Hartline (2009), 31 receptions
- 3 Charles Clay (2011), 16 receptions

### MOST CONSECUTIVE GAMES WITH A RECEIVING TOUCHDOWN

- 6 Paul Warfield (4th through 9th in 1971)
- 6 Mark Clayton (13th through 16th in 1988 and 2nd through 3rd in 1989)

### HIGHEST RECEIVING AVERAGE Career (minimum 100 receptions)

- 21.5 Paul Warfield (1970-74),156 receptions
- 17.4 Mark Duper (1982-92), 511 receptions
- 16.9 Duriel Harris (1976-83, 1985), 269
- receptions 16.0 Irving Fryar (1993-95), 199 receptions Season (minimum 24 receptions)
  - 25.1 Paul Warfield (1970), 28/703 yards
  - 23.2 Paul Warfield (1971), 43/996 yards
  - 21.8 Jimmy Cefalo (1981), 29/631 yards

  - 20.9 Paul Warfield (1972), 29/606 yards 20.0 Bo Roberson (1966), 26/519 yards

### Game (minimum three receptions)

- 52.7 Paul Warfield (11/14/71 vs. Pittsburgh)
- 46.0 Patrick Cobbs (10/12/08 at Houston),
- 42.7 Chris Chambers (10/24/04 vs. St. Louis),

- 42.2 Irving Fryar (9/4/94 vs. New England), 5/211
- 41.3 Nat Moore (10/10/76 at Baltimore), 3/124

## HIGHEST RECEIVING AVERAGE BY A ROOKIE Season (minimum 24 receptions)

- 19.0 DeVante Parker (2015), 26/494 yards
- 18.4 Chris Chambers (2001), 48/883 yards
- 17.4 Ferrell Edmunds (1988), 33/575 yards

### Game (minimum three receptions)

- 37.7 Chris Chambers (11/11/01 at Indianapolis), 3/113
- 31.3 Brian Hartline (10/25/09 vs. New Orleans), 3/94
- 30.3 Mel Baker (12/15/74 vs. New England), 4/121

### MOST 100-YARD RECEIVING GAMES Career

- 28 Mark Duper (1982-92)
- 22 Mark Clayton (1983-92)
- 17 Chris Chambers (2001-07)
- 12 Nat Moore (1974-86)
- 10 Paul Warfield (1970-74)
- 10 Duriel Harris (1976-83, 1985)
- 10 Irving Fryar (1993-95)

### Season

- 8 Mark Duper (1986)
- 6 Mark Clayton (1984)
- 6 Irving Fryar (1994)
- 5 Mark Clayton (1989)
- 5 Tony Martin (1999)
- 5 Brandon Marshall (2011)
- 4 Paul Warfield (1971)
- 4 Duriel Harris (1979)
- 4 Mark Duper (1984)
- 4 Chris Chambers (2004)
- 4 Brandon Marshall (2010)
- 4 Mike Wallace (2013)
- 4 Jarvis Landry (2016)

### MOST 100-YARD RECEIVING GAMES BY A ROOKIE

- 3 Jack Clancy (1967)
- 3 Chris Chambers (2001)
- 2 Terry Kirby (1993)
- 1 Mel Baker (1974)
- 1 Duriel Harris (1976)
- 1 Ferrell Edmunds (1988)
- 1 Andre Brown (1989)
- 1 DeVante Parker (2015)

### MOST CONSECUTIVE 100-YARD RECEIVING GAMES

- 4 Irving Fryar (10th through 13th in 1994)
- 3 Mark Clayton (14th through 16th in 1984)
- 3 Mark Duper (3rd through 5th in 1986)
- 3 Chris Chambers (11th through 13th in 2005)

### TOTAL YARDS FROM SCRIMMAGE

(rushing/receiving)

### Career

8,859 Mark Duper (1982-92), -10/8,869

8,751 Mark Clayton (1983-92), 108/8,643

- 7,867 Ricky Williams (2002-03, 2005, 2007-10), 6,436/1431
- 7,795 Nat Moore (1974-86), 249/7,546
- 7,425 Larry Csonka (1968-74, 1979), 6,737/688

### Season

- 2,216 Ricky Williams (2002), 1,853/363
- 1,723 Ricky Williams (2003), 1,372/351
- 1,450 Delvin Williams (1978), 1,258/192
- 1,424 Mark Clayton (1984), 35/1,389 1,423 Jay Ajayi (2016), 1,272/151

#### Game

- 253 Brian Hartline (9/30/12 at Arizona), 0/253
- 252 Troy Stradford (11/22/87 at Dallas), 169/83
- 238 Chris Chambers (12/4/05 vs. Buffalo), 0/238
- 236 Lamar Miller (10/25/15 vs. Houston), 175/61
- 235 Ricky Williams (12/1/02 at Buffalo), 228/7

### By Rookie, Season

- 1,264 Terry Kirby (1993), 390/874
- 1,255 Karim Abdul-Jabbar (1996), 1,116/139
- 1,139 Ronnie Brown (2005), 907/232

### **COMBINED YARDAGE**

(rushing/receiving/returns)

### Career

- 9,276 Mark Clayton (1983-92), 108/8,643/525
- 8,950 Nat Moore (1974-86), 248/7,547/1,155
- 8,859 Mark Duper (1982-92), -10/8,869/0
- 8,752 Tony Nathan (1979-87), 3,543/3,592/1,617
- 8,353 O.J. McDuffie (1993-01), 49/5,074/3,230 **Season**

### 2,216 Ricky Williams (2002), 1,853/363/0

- 2.208 Wes Welker (2005), 5/434/1,769
- 2,129 Wes Welker (2006), 0/687/1,442
- 2,086 Ted Ginn, Jr. (2007) 3/420/1,663
- 1,947 Jarvis Landry (2015) 113/1,157/677

### Game

- 302 Mercury Morris (11/1/70 at Baltimore), 8-89/3-68/6-145
- 299 Ted Ginn, Jr. (11/1/09 at N.Y. Jets), 0-0, 0-0, 6-299
- 297 Wes Welker (10/16/05 at Tampa Bay), 0-0/3-97/10-200
- \*280 O.J. McDuffie (12/30/95 at Buffalo), 1-9/11-154/6-117
- 258 Wes Welker (10/21/05 vs. Kansas City), 0-0/2-41/9-217
- 258 Jarvis Landry (10/4/15 vs. N.Y. Jets at London), 2-29/4-40/8-189

### By Rookie, Season

- 2,086 Ted Ginn, Jr. (2007) 3/420/1,663
- 1,912 Jarvis Landry (2014) -4/758/1,158
- 1,777 Wes Welker (2004), 0/0/1,777
- 1,683 Chris Chambers (2001), -11/883/811

### **PUNTING**

### MOST PUNTS

### Career

- 633 Larry Seiple (1967-77), 25,347 yards
- 594 Brandon Fields (2007-14), 27,780 yards
- 555 Reggie Roby (1983-92), 24,036 yards

- 339 Matt Turk (2000-01, 2003-04), 13,910 yards
- 227 George Roberts (1978-80), 9,314 yards

### Season

- 98 Matt Turk (2004), 41.7 average
- 93 Klaus Wilmsmeyer (1998), 42.5 average
- 92 Matt Turk (2000), 42.1 average
- 92 Matt Darr (2015), 47.6 average
- 90 Matt Darr (2016), 44.3 average

### Game

- 11 Matt Turk (12/7/03 at New England), 406 yards
- 10 George Wilson, Jr. (9/9/66 vs. N.Y. Jets), 483 yards
- 10 George Roberts (10/12/80 at New England), 445 yards
- 10 Klaus Wilmsmeyer (9/20/98 vs. Pittsburgh), 458 yards
- 10 Matt Turk (9/19/04 at Cincinnati), 400 yards
- 10 Donnie Jones (12/25/06 vs. N.Y. Jets), 427 yards
- 10 Brandon Fields (12/23/07 at New England), 446 yards
- 10 Brandon Fields (12/12/10 at N.Y. Jets), 564 yards
- 10 Brandon Fields (12/22/13 at Buffalo), 501 yards
- 10 Matt Darr (11/20/16 at Los Angeles), 453 yards

### HIGHEST GROSS PUNTING AVERAGE Career (minimum 120 punts)

- 46.8 Brandon Fields (2007-14), 594 punts
- 46.0 Matt Darr (2015-16), 182 punts
- 44.2 John Kidd (1994-97), 201 punts
- 43.3 Reggie Roby (1983-92), 555 punts
- 43.2 Donnie Jones (2005-06), 173 punts

### Season (minimum 40 punts)

- 50.2 Brandon Fields (2012), 74 punts
- 48.9 Brandon Fields (2011), 78 punts
- 48.8 Brandon Fields (2013), 85 punts
- 47.6 Matt Darr (2015), 92 punts
- 46.3 Brandon Fields (2014), 58 punts

### Game (minimum 4 punts)

- 58.8 Brandon Fields (9/23/12 vs. N.Y. Jets), 4-235 yards
- 58.5 Reggie Roby (9/28/86 vs. San Francisco), 4-234 yards
   58.2 Matt Darr (10/29/15 at New England), 6-
- 349 yards
  56 4 Brandon Fields (12/12/10 at N.Y. lets)
- 56.4 Brandon Fields (12/12/10 at N.Y. Jets), 10-564 yards
- 55.5 Brandon Fields (12/4/11 vs. Oakland), 4-222 yards

### HIGHEST NET PUNTING AVERAGE

### Career (since 1976, minimum 120 punts)

- 39.8 Matt Darr (2015-16), 182 punts
- 39.2 Brandon Fields (2007-14), 594 punts
- 37.5 Donnie Jones (2005-06), 173 punts
- 36.9 John Kidd (1994-97), 201 punts

### Season (since 1982, minimum 40 punts)

- 42.4 Brandon Fields (2013), 85 punts
- 41.2 Brandon Fields (2012), 74 punts

- 41.1 Brandon Fields (2011), 78 punts
- 39.9 Matt Darr (2016), 90 punts
- 39.8 Brandon Fields (2009), 75 punts

### LONGEST PUNTS

- 77 Reggie Roby (11/29/87 at Buffalo), net 77
- 77 Matt Turk (11/25/01 at Buffalo), touchback
- 74 Brandon Fields (12/22/13 at Buffalo), net 74
- 73 Larry Seiple (11/14/71 vs. Pittsburgh), touchback
- 73 Reggie Roby (9/28/86 vs. San Francisco), touchback
- 73 Reggie Roby (10/5/86 at New England), net 73

### MOST INSIDE-THE-20

### Season (since 1982)

- 33 Brandon Fields (2013), 85 punts
- 32 Brandon Fields (2011), 78 punts
- 32 Matt Darr (2016), 90 punts
- 31 Donnie Jones (2005), 88 punts
- 31 Brandon Fields (2010), 73 punts

### **PUNT RETURNS**

### MOST PUNT RETURNS

### Career

- 127 Jake Scott (1970-75)
  - 127 O.J. McDuffie (1993-00)
  - 127 Wes Welker (2004-06)
  - 115 Davone Bess (2008-12)
  - 79 Tom Vigorito (1981-85)

### Season

- 43 Wes Welker (2004), 10.8 average
- 43 Wes Welker (2005), 9.1 average
- 41 Mark Clayton (1983), 9.6 average
- 41 Wes Welker (2006), 9.2 average
- 37 Davone Bess (2011), 11.9 average

### Game

- 7 Mercury Morris (10/19/69 at Kansas City), 17.6 average
- 7 Lamont Brightful (9/19/04 at Cincinnati), 11.1 average
- 7 Marcus Thigpen (11/24/13 vs. Carolina), 10.1 average

### MOST PUNT RETURN YARDS

### Career

- 1,330 Jake Scott (1970-75)
- 1,232 Wes Welker (2004-06)
- 1,196 Davone Bess (2008-12)
- 1,127 O.J. McDuffie (1993-00) 830 Tom Vigorito (1981-85)

### Season

- 464 Wes Welker (2004), 10.8 average
- 442 Davone Bess (2011), 11.9 average
- 392 Mark Clayton (1983), 9.6 average
- 390 Wes Welker (2005), 9.1 average
- 379 Tom Vigorito (1981), 10.5 average

#### ameد

- 123 Mercury Morris (10/19/69 at Kansas City), 7 returns
- 114 O.J. McDuffie (12/13/93 vs. Pittsburgh), 5 returns

106 James Pruitt (9/14/86 vs. Indianapolis), 2 returns

### MOST PUNT RETURN TOUCHDOWNS Career

2 Freddie Solomon (1975-77)

2 Tom Vigorito (1981-85) 2 O.J. McDuffie (1993-00)

Season

2 O.J. McDuffie (1993)

### LONGEST PUNT RETURNS

87t Tom Vigorito (9/10/81 vs. Pittsburgh)

87t Ted Ginn, Jr. (11/18/07 at Philadelphia) 86t Tony Nathan (10/14/79 vs. Buffalo)

81t Jeff Ogden (10/29/00 vs. Green Bay)

79t Freddie Solomon (12/5/76 vs. Buffalo)

77t Jake Scott (11/22/70 vs. Baltimore) 74t Jakeem Grant (10/9/16 vs. Tennessee)

72t O.J. McDuffie (12/13/93 vs. Pittsburgh)

72t Marcus Thigpen (9/9/12 at Houston)

71t James Pruitt (9/14/86 vs. Indianapolis)

71t O.J. McDuffie (10/24/93 vs. Indianapolis)

71t Wes Welker (12/20/04 vs. New England) 70t Scott Schwedes (12/17/89 at Indianapolis)

### HIGHEST PUNT RETURN AVERAGE Career (minimum 50 returns)

13.7 Jeff Ogden (2000-01), 51 returns

11.4 Freddie Solomon (1975-77), 71 returns

10.51 Tom Vigorito (1981-85), 79 returns 10.47 Jake Scott (1970-75), 127 returns

10.4 Davone Bess (2008-12), 115 returns

### Season (minimum 15 returns)

17.0 Jeff Ogden (2000), 19 returns

12.5 Nate Jacquet (1999), 28 returns

12.3 Freddie Solomon (1975), 26 returns

12.21 Terrell Buckley (1998), 29 returns

12.15 Marcus Thigpen (2012), 26 returns

### Game (minimum 3 returns)

33.0 Ted Ginn Jr. (11/18/07 at Philadelphia), 3-99 yards

26.3 Tom Vigorito (9/12/82 at N.Y. Jets) 3-79

26.3 Wes Welker (9/7/06 at Pittsburgh), 3-79

22.8 O.J. McDuffie (12/13/93 vs. Pittsburgh), 5-114 yards

22.3 Jarvis Landry (10/4/15 vs. N.Y. Jets at London), 3-67 yards

### MOST FAIR CATCHES

#### Career

91 O.J. McDuffie (1993-01)

85 Davone Bess (2008-12)

64 Wes Welker (2004-06)

55 Jake Scott (1970-75)

50 Jarvis Landry (2014-16)

### Season

29 Wes Welker (2006)

24 O.J. McDuffie (1996)

24 Davone Bess (2011)

23 Wes Welker (2005)

22 O.J. McDuffie (1993)

### Game

6 Jake Scott (12/20/70 vs. Buffalo)

### KICKOFF RETURNS

### MOST KICKOFF RETURNS

### Career

166 Wes Welker (2004-06)

147 Ted Ginn, Jr. (2007-09)

123 Fulton Walker (1981-85)

111 Mercury Morris (1969-75)

107 Brock Marion (1998-03)

### Season

63 Ted Ginn, Jr. (2007), 22.7 average

62 Brock Marion (1999), 24.6 average

61 Wes Welker (2005), 22.6 average 57 Wes Welker (2004), 23.0 average

52 Ted Ginn, Jr. (2009), 24.9 average

Game

8 Joe Cribbs (12/18/88 at Pittsburgh), 21.1 average

\*8 Marc Logan (1/12/91 at Buffalo), 17.3 average

8 Ted Ginn, Jr. (12/2/07 vs. N.Y. Jets), 24.8 average

8 Ted Ginn, Jr. (11/23/08 vs. New England), 19.3 average

### MOST KICKOFF RETURN YARDS

#### Career

3,756 Wes Welker (2004-06)

3,386 Ted Ginn, Jr. (2007-09)

2,947 Mercury Morris (1969-75)

2,944 Fulton Walker (1981-85)

2,517 Brock Marion (1998-03)

### Season

1,524 Brock Marion (1999), 24.6 average

1,433 Ted Ginn, Jr. (2007), 22.7 average

1,379 Wes Welker (2005), 22.6 average

1,313 Wes Welker (2004), 23.0 average

1,296 Ted Ginn, Jr. (2009), 24.9 average

### Game

299 Ted Ginn, Jr. (11/1/09 at N.Y. Jets), long 101t

215 Travis Minor (10/13/02 at Denver), long 66

210 Wes Welker (1/2/05 at Baltimore), long 95t

205 Albert Johnson (9/29/02 at Kansas City),

long 49 204 Gene Milton (9/21/68 vs. Oakland), long 73

### MOST KICKOFF RETURN TOUCHDOWNS

### Career

Mercury Morris (1969-75)

2 Ted Ginn, Jr. (2007-09)

### Season

2 Ted Ginn, Jr. (2009)

### Game

2 Ted Ginn, Jr. (11/1/09 at N.Y. Jets), 100, 101 yards

### LONGEST KICKOFF RETURNS

105t Mercury Morris (9/14/69 at Cincinnati)

101t Ted Ginn, Jr. (11/1/09 at N.Y. Jets)

100t Ted Ginn, Jr. (11/1/09 at N.Y. Jets)

\*\*98t Fulton Walker (1/30/83 vs. Washington)

97t Marc Logan (10/1/89 at Houston)

96t Mercury Morris (12/6/70 vs. Boston)

- 96t Marcus Thigpen (11/15/12 at Buffalo)
- 96t Kenyan Drake (11/6/16 vs. N.Y.Jets)
- 95t Joe Auer (9/2/66 vs. Oakland)
- 95t Bobby Neff (9/14/68 vs. Houston)
- 95t Wes Welker (1/2/05 at Baltimore)

### HIGHEST KICKOFF RETURN AVERAGE Career (minimum 50 returns)

- 26.5 Mercury Morris (1969-75), 111 returns
- 25.3 Duriel Harris (1976-83, 1985), 56 returns
- 24.8 Marcus Thigpen (2012-13), 77 returns 23.9 Fulton Walker (1981-85), 123 returns

### Season (minimum 14 returns)

- 32.9 Duriel Harris (1976), 17 returns, 559 yards 29.6 Gary Davis (1977), 14 returns, 414 yards
- 29.0 Mercury Morris (1970), 28 returns, 812 yards

### Game (minimum 3 returns)

- 49.8 Ted Ginn, Jr. (11/1/09 at N.Y. Jets), 6-299
- 47.7 Fulton Walker (10/16/83 at N.Y. Jets), 3-143 \*\*47.5 Fulton Walker (1/30/83 vs. Washington),
  - 4-190 46.7 Joe Auer (9/2/66 vs. Oakland), 3-140
  - 46.0 Marc Logan (10/1/89 at Houston), 3-138

### **INTERCEPTIONS**

### MOST INTERCEPTIONS

### Career

- 35 Jake Scott (1970-75)
- 34 Dick Anderson (1968-77)
- 31 Sam Madison (1997-05)
- 29 Glenn Blackwood (1979-87)
- 29 Patrick Surtain (1998-04)

### Season

- 10 Dick Westmoreland (1967),127 yards
- 8 Willie West (1966), 62 yards
- 8 Dick Anderson (1968), 230 yards
- 8 Dick Anderson (1970), 191 yards
- 8 Dick Anderson (1973), 163 yards
- 8 Jake Scott (1974), 75 yards
- 8 Terrell Buckley (1998), 157 yards
- 8 Sam Madison (1998), 114 yards

#### Game

- 4 Dick Anderson (12/3/73 vs. Pittsburgh), 121 yards
- 3 Willie West (10/23/66 at Houston), 49 yards
- 3 Dick Westmoreland (11/26/67 vs. Buffalo), 43 yards
- 3 Charlie Babb (9/22/75 vs. Oakland), 18 yards
- 3 Curtis Johnson (10/19/75 vs. N.Y. Jets), 25 yards
- 3 Larry Gordon (12/10/78 vs. Oakland), 35 yards
- \*3 A.J. Duhe (1/23/83 vs. N.Y. Jets), 36 yards
- 3 William Judson (10/16/83 at N.Y. Jets), 23 yards
- 3 Louis Óliver (10/4/92 at Buffalo), 170 yards
- 3 Sam Madison (11/7/99 vs. Tennessee), 101 yards

### MOST INTERCEPTIONS BY A ROOKIE

### Season

- 8 Dick Anderson (1968), 230 yards
- 5 Lloyd Mumphord (1969), 102 yards
- 5 Jake Scott (1970), 112 yards
- 5 Don McNeal (1980), 17 yards

### Game

- 2 Dick Anderson (11/24/68 at Boston), 109 yards
- 2 Lloyd Mumphord (12/7/69 vs. Denver), 0 yards
- 2 Curtis Johnson (10/3/70 vs. Oakland), 26 yards
- 2 Gerald Small (12/10/78 vs. Oakland), 85 yards
- 2 Don McNeal (10/12/80 at New England), 2 yards
- 2 Jarvis Williams (10/9/88 at L.A. Raiders), 23 yards

### MOST CONSECUTIVE GAMES WITH AN INTERCEPTION

5 Dick Westmoreland (9th through 13th in 1967)

### MOST INTERCEPTION RETURN YARDS

### Career

- 792 Dick Anderson (1968-77), 23.3 average 569 Louis Oliver (1989-93, 1995-96),
  - 69 Louis Oliver (1989-93, 1995-96), 23.7 average
  - 487 Sam Madison (1997-05), 15.7 average
  - 431 Brock Marion (1998-03), 21.6 average
- 425 Jake Scott (1970-75), 12.1 average
- 425 Terrell Buckley (1995-99, 2003), 17.7 average

### Season

- 230 Dick Anderson (1968), 8 for 28.8 average 227 Brock Marion (2001), 5 for 45.4 average
- 200 Louis Oliver (1992), 5 for 40.0 average
- 198 Jimmy Warren (1966), 5 for 39.6 average
- 191 Dick Anderson (1970), 8 for 23.9 average

### Game

- 170 Louis Oliver (10/4/92 at Buffalo), 3 interceptions
- 121 Dick Anderson (12/3/73 vs. Pittsburgh), 4 interceptions
- 107 Dick Anderson (11/24/68 at Boston), 2 interceptions
- 101 Sam Madison (11/7/99 vs. Tennessee), 3 interceptions
- 100 Brock Marion (1/6/02 vs. Buffalo), 1 interception

### LONGEST INTERCEPTION RETURNS

- 103t Louis Oliver (10/4/92 at Buffalo), Jim Kelly
- 100t Brock Marion (1/6/02 vs. Buffalo), Travis Brown
- 96t Dick Anderson (11/24/68 at Boston), Tom Sherman
- 94t Brent Grimes (10/31/13 vs. Cincinnati), Andy Dalton
- 91t Terrell Buckley (10/13/96 at Buffalo), Jim Kelly
- 86t Dick Anderson (12/20/70 vs. Buffalo), Dennis Shaw

- 86t William Judson (60t), Mike Kozlowski (26, lateral), (9/9/84 vs. New England), Steve Grogan
- 81t Louis Delmas (10/26/14 at Jacksonville), Blake Bortles
- 76t Troy Vincent (58t), Gene Atkins (18, lateral), (12/12/94 vs. Kansas City), Steve Bono
- 74t Terrell Buckley (12/21/03 at Buffalo), Drew Bledsoe
- 70t Jimmy Warren (11/13/66 at Kansas City), Len Dawson
- Sammy Knight (11/27/03 at Dallas), Quincy Carter

### INTERCEPTIONS RETURNED FOR TOUCHDOWNS Career

- 4 Zach Thomas (1996-2007)
- 3 Dick Anderson (1968-77)
- 3 Terrell Buckley (1995-99, 2003)
- 3 Jason Taylor (1997-2007, 2009, 2011)
- 3 Reshad Jones (2010-16)

### Season

- 2 Bill Stanfill (1969), 15,17 yards
- 2 Dick Anderson (1973), 27,38 yards
- 2 Mike Kozlowski (1983), 35,38 yards
- 2 Zach Thomas (1998), 17,1 yards
- 2 Brock Marion (2001), 26,100 yards
- 2 Jason Taylor (2006), 20,51 yards 2 Reshad Jones (2015), 30,23 yards

#### Game

- 2 Dick Anderson (12/3/73 vs. Pittsburgh)
- 2 Mike Kozlowski (12/16/83 vs. N.Y. Jets)

### SACKS

### MOST SACKS

- Jason Taylor (1997-2007, 2009, 2011)
- 81½ Cameron Wake (2009-16)
- 69½ Bill Stanfill (1969-76)
- 65½ Doug Betters (1978-87)
- 65 Vern Den Herder (1971-82)

### Season

- 18½ Bill Stanfill (1973)
- 18½ Jason Taylor (2002)
- 17½ Joey Porter (2008)
- 16½ Trace Armstrong (2000)
- 16 Doug Betters (1983)

### Game

- 5 Bill Stanfill (10/7/73 vs. N.Y. Jets)
- Vern Den Herder (10/21/73 vs. Buffalo)
- 5 Bill Stanfill (11/17/74 vs. Buffalo)
- 4½ Cameron Wake (9/30/12 at Arizona) 4 Vern Den Herder (9/22/74 at Buffalo)
- 4 Vern Den Herder (11/11/79 vs. Baltimore)
- 4 Doug Betters (9/4/83 at Buffalo)
- E.J. Junior (10/6/91 at New England)
- Joey Porter (9/21/08 at New England)
- Cameron Wake (10/18/15 at Tennessee)

### MOST SACKS BY A ROOKIE

### Season

- 8 Bill Stanfill (1969)
- 8 Lorenzo Bromell (1998)
- 7 A.J. Duhe (1977)
- Marco Coleman (1992)

- Derrick Rodgers (1997)
- 5 Jason Taylor (1997)

### Game

- 3 A.J. Duhe (11/6/77 at N.Y. Jets)
- 3 Marco Coleman (10/25/92 vs. Indianapolis)
- 2 Bill Stanfill (10/26/69 vs. Buffalo) 2
- Bob Baumhower (11/20/77 at Cincinnati) 2 A.J. Duhe (12/11/77 at New England)
- 2 Doug Betters (10/29/78 vs. Baltimore)
- 2 Charles Bowser (1/2/83 at Baltimore)
- 2 John Bosa (12/17/87 vs. N.Y. Jets)
- 2 Marco Coleman (11/1/92 at N.Y. Jets) 2 Shane Burton (12/1/96 at Oakland)
- 2 Derrick Rodgers (10/12/97 at N.Y. Jets)
- Lorenzo Bromell (9/13/98 vs. Buffalo)
- 2 Lorenzo Bromell (11/29/98 vs. New
- Orleans)
- 2 Olivier Vernon (10/14/12 vs. St. Louis)

### **FUMBLES**

### MOST FUMBLES

#### Career

- 110 Dan Marino (1983-99)
  - 52 Bob Griese (1967-80)
  - 46 Ryan Tannehill (2012-16)
  - 34 Tony Nathan (1979-87)
  - 31 Mercury Morris (1969-75)

### Season

- 14 Matt Moore (2011)
- 13 Gus Frerotte (2005)
- 10 Dan Marino (1988)
- 10 A.J. Feeley (2004)
- 10 Ryan Tannehill (2015)

### Game

- 4 Craig Erickson (10/6/96 vs. Seattle)
- 4 Cleo Lemon (12/9/07 at Buffalo)
- 3 11 times (last: Ryan Tannehill, 12/11/16 vs. Arizona)

### MOST FUMBLES BY A ROOKIE

### Season

- 9 Ryan Tannehill (2012)
- 8 Tony Nathan (1979)
- 7 Scott Schwedes (1987)
- 7 John Beck (2007)
- 7 Jarvis Landry (2014)

### Game

- 3 Rick Norton (9/9/66 vs. N.Y. Jets)
- 3 Scott Schwedes (12/13/87 at Philadelphia)
- 3 John Beck (12/2/07 vs. N.Y. Jets)
- 3 Jamil Douglas (11/29/15 at N.Y. Jets)

### MOST OWN FUMBLE RECOVERIES

### Career

- 42 Dan Marino (1983-99)
- 23 Bob Griese (1967-80)
- 16 Ryan Tannehill (2012-16)

### Season

- 7 Dan Marino (1988)
- 6 Bob Griese (1971)
- 5 Ryan Tannehill (2015)

#### Game

- 3 Rick Norton (11/9/69 at Boston)
- 3 Craig Erickson (10/6/96 vs. Seattle)
- 3 Lamont Brightful (9/19/04 at Cincinnati)
- 3 Cleo Lemon (12/9/07 at Buffalo)

3 Ryan Tannehill (11/29/15 at N.Y. Jets)

### MOST OPPONENT FUMBLE RECOVERIES Career

- 27 Jason Taylor (1997-2007, 2009, 2011)
- 16 Bob Baumhower (1977-86)
- 15 Dick Anderson (1968-77)
- 14 Vern Den Herder (1971-82)
- 13 Glenn Blackwood (1979-87)

### Season

- 5 Dick Anderson (1972)
- 5 Bud Brown (1985)
- 4 12 times (last Kiko Alonso, 2016)

### Game

- 2 Tom Nomina (11/13/66 at Kansas City), 0 yards
- 2 Art Powell (10/18/70 at Buffalo), 0 yards
- 2 Jim Riley (11/7/76 vs. Buffalo), 0 yards
- 2 Jeris White (11/28/76 at Cleveland), 0 yards
- 2 Bob Baumhower (12/11/77 at New England), 0 yards
- 2 Tim Foley (11/29/79 vs. New England), 2 yards
- 2 Glenn Blackwood (10/19/80 vs. Buffalo), 0 yards
- 2 Doug Betters (11/6/83 at San Francisco), 0 yards
- 2 Bud Brown (9/8/85 vs Houston), 6 yards
- 2 Bryan Cox (10/31/93 vs. Kansas City), 1 yard
- 2 Jason Taylor (10/7/01 vs. New England), 1 yard, 1 TD
- 2 Reshad Jones (12/23/12 vs. Buffalo), 24 yards

### **FUMBLE RETURNS FOR TOUCHDOWNS**

- 85t Jason Taylor (9/11/05 vs. Denver), Jake Plummer
- 59t Trell Hooper (10/11/87 vs. Kansas City), Robert Parker
- 55t Liffort Hobley (10/11/87 vs. Kansas City), Chris Smith
- 50t Cortland Finnegan (9/28/14 at Oakland in London), Matt McGloin
- 48t Renaldo Hill (11/19/06 vs. Minnesota), Chester Taylor
- 48t Jason Taylor (11/1/09 at N.Y. Jets), Shonn Greene
- 44t Don Bessillieu (10/19/80 vs. Buffalo), Joe Cribbs
- 43t Michael Lehan (12/2/07 vs. N.Y. Jets), Kellen Clemens
- 37t Pat Johnson (12/24/95 at St. Louis), Todd Kinchen
- 35t Dick Anderson (10/15/72 vs. San Diego), Mike Garrett
- 34t Jason Taylor (11/27/03 at Dallas), Quincy Carter
- 29t Jason Taylor (10/1/00 at Cincinnati), Akili Smith
- 25t Mike Kozlowski (12/6/81 vs. New England), Sam Cunningham
- 22t Terrell Buckley (10/27/97 vs. Chicago), Ricky Proehl
- 21t Bob Baumhower (10/7/84 at Pittsburgh), Mark Malone

- 20t Sam Madison (10/8/00 vs. Buffalo), Sammy Morris
- 19t Liffort Hobley (10/9/88 at L.A. Raiders), Vance Mueller
- 15t Jimmy Warren off lateral from Bob Neff, (12/17/67 vs. Boston), Jim Nance
- 13t Nick Buoniconti (9/30/73 vs. New England), John Tarver
- 13t Bob Baumhower (10/9/78 vs. Cincinnati), Dave Turner
- 13t Brian Sochia (12/30/90 vs. Indianapolis), Jeff George
- 10t Willie West (10/6/68 at Houston), Bob Davis
- 10t Sean Hill (9/1/96 vs. New England), Louis Oliver
  - 7t Bob Brudzinski (10/27/85 at Detroit), Eric Hipple
  - 4t O.J. McDuffie (10/12/97 at N.Y. Jets), Charles Jordan
  - 4t Jason Taylor (9/13/99 at Denver), Brian Griese
  - 2t Randy McMichael (10/12/03 at Jacksonville), Obafemi Ayanbadejo
  - 1t Cliff Odom (10/28/90 at Indianapolis), Jack Trudeau
  - 1t Jason Taylor (10/7/01 vs. New England), Tom Brady
- 1t Derrick Pope (11/28/04 at San Francisco), Tim Rattay
- Ot Chuck Klingbeil (9/22/91 vs. Green Bay), Don Majkowski
- Ot Scott Miller (9/1/96 vs. New England), Stanley Pritchett
- Ot Tim Bowens (11/30/97 at Oakland), Jeff George
- Ot Travis Minor (10/28/01 at Seattle), Jay Fiedler
- Ot Trent Gamble (9/8/02 vs. Detroit), Chris Cash
- Ot Koa Misi (9/19/10 at Minnesota), Brett

### FUMBLE RETURNS FOR TOUCHDOWNS Career

- 6 Jason Taylor (1997-2007, 2009, 2011)
- 2 Bob Baumhower (1977-86)
- 2 Liffort Hobley (1987-93)

### **TAKEAWAYS**

(interceptions/fumble recoveries)

### MOST TAKEAWAYS

### Career

- 51 Dick Anderson (1968-77), 34 INTs, 17 FRs
- 42 Jake Scott (1970-75), 35 INTs, 7 FRs
- 41 Glenn Blackwood (1979-87), 29 INTs, 12 FRs
- 35 Sam Madison (1997-05), 31 INTs, 4 FRs
- 35 Jason Taylor (1997-2007, 2009, 2011), 8 INTs, 27 FRs

### Season

- 11 Dick Anderson (1970), 8 INTs, 3 FRs
- 11 Jake Scott (1974), 8 INTs, 3 FRs
- 10 Dick Westmoreland (1967), 10 INTs
- 9 Dick Anderson (1968), 8 INTs, 1 FR

- 9 Dick Anderson (1972), 3 INTs, 6 FRs
- 9 Terrell Buckley (1998), 8 INTs, 1 FR

### Game

- 4 Dick Anderson (12/3/73 vs. Pittsburgh), 4 INTs
- 4 Jeris White (11/26/76 at Cleveland), 2 INTs, 2 FRs

### MOST TAKEAWAYS BY ROOKIE

### Season

- 9 Dick Anderson (1968), 8 INTs, 1 FR
- 7 Lloyd Mumphord (1969), 5 INTs, 2 FRs
- 7 Curtis Johnson (1970), 3 INTs, 4 FRs
- 7 Jarvis Williams (1988), 4 INTs, 3 FRs

### Game

3 Lloyd Mumphord (12/7/69 vs. Denver), 2 INTs, 1 FR

### **BLOCKED KICKS**

### MOST BLOCKED KICKS

### Career

- 9 Curtis Johnson (1970-78), 6 FGs, 2 Punts, 1 PAT
- 8 Lloyd Mumphord (1969-74), 7 FGs, 1 Punt
- 5 Vern Den Herder (1971-82), 4 FGs, 1 Punt
- 5 William Judson (1982-89), 3 FGs, 2 Punts
- 5 Jeff Cross (1988-95), 3 FGs, 1 Punt, 1 PAT

### Season

- 4 Wahoo McDaniel (1966), 1 FG, 3 PATs
- 3 Frank Cornish (1970), 2 FGs, 1 PAT
- 3 Curtis Johnson (1972), 1 FG, 2 Punts
- 3 Shane Burton (1998), 3 FGs

### MOST BLOCKED FIELD GOALS

### Career

- 7 Lloyd Mumphord (1969-74)
- 6 Curtis Johnson (1970-78)
- 4 Vern Den Herder (1971-82)
- 4 Bob Baumhower (1977-86)

### Season

3 Shane Burton (1998)

### **BLOCKED FIELD GOAL RETURNS FOR TD**

- 51t Lloyd Mumphord (12/6/70 vs. Boston), Gino Capelletti
- 47t Curtis Johnson (12/19/71 vs. Green Bay), Tim Webster

### LONGEST SHORT FIELD GOAL RETURNS

50 Jake Scott (12/6/70 vs. Boston), Gino Capelletti

### MOST BLOCKED PUNTS

### Career

- 3 Tim Foley (1970-80)
- 3 Jimmy Wilson (2011-14)
- 2 Curtis Johnson (1970-78)
- 2 William Judson (1982-89)
- 2 Marc Logan (1989-91)

### Season

- 2 Curtis Johnson (1972)
- 2 Tim Foley (1973)
- 2 Marc Logan (1991)

### **BLOCKED PUNT RETURNS FOR A TD**

- 19t Mark Higgs (10/18/90 vs. New England), Brian Hansen
- 11t Walt Aikens (12/17/16 at N.Y. Jets), Lachlan Edwards
- 8t Tim Foley (11/11/73 vs. Baltimore), David Lee
- \*5t Charlie Babb (12/24/72 vs. Cleveland), Don Cockroft
- 5t Tim Foley (11/11/73 vs. Baltimore), David Lee
- Ot Lex Hilliard (11/20/11 vs. Buffalo), Brian Moorman
- Ot Olivier Vernon (10/28/12 at N.Y. Jets), Robert Malone

### MOST BLOCKED POINTS AFTER TOUCHDOWNS

#### Career

- 3 Wahoo McDaniel (1966-68)
- 3 Doug Betters (1978-87)

### DEFENSIVE 2-POINT CONVERSIONS

### Career

1 Walt Aikens (12/11/16 vs. Arizona), returned blocked PAT (Jordan Phillips)

### LIGHTS, CAMERA, HARD ROCK STADIUM

Hard Rock Stadium has not only been host to championship sporting events, the venue has also served as a backdrop to some of the most popular films of the past 30 years. Those motion pictures shot at the stadium include *Ace Ventura: Pet Detective*, which starred Jim Carrey and Courteney Cox and featured Dolphins great Dan Marino as himself; *Marley and Me*, starring Owen Wilson and Jennifer Aniston; the Oliver Stone-directed *Any Given Sunday* starring Al Pacino, Jamie Foxx and Dennis Quaid, and *Rock of Ages*, in which the scene filmed at the stadium included actors Tom Cruise, Julianna Hough, Russell Brand and Alec Baldwin.

Hard Rock Stadium served as a backdrop to an episode of the television show Seinfeld titled The Label Maker in which Jerry and Newman attend Super Bowl XXIX. Additionally, parts of the opening of the HBO television series Arli\$\$ were shot on the field during a Dolphins game. Hard Rock Stadium also played a role in episodes of television shows Man Caves, with former NFL defensive tackle Tony Siragusa and Designing Spaces, the Big Game Bubba Burgers edition.

Commercials for products such as Pepsi, Bud Light, Omega Watches, Just for Men, Margaritaville products, Gatorade, Papa Johns and Equinox, were also filmed at the stadium.

### **TEAM RECORDS**

- \* Playoff Game \*\* Super Bowl
- # Record includes game on 11/30/69 played at Tampa's Tampa Stadium and games on 10/28/07 and 10/4/15 played at London's Wembley Stadium that were designated as home games
- ^ Record includes game on 9/28/14 played at London's Wembley Stadium that was designated as a road game.

### **CHAMPIONSHIPS**

### SUPER BOWL:

2 1972, 1973

### AMERICAN FOOTBALL CONFERENCE:

5 1971, 1972, 1973, 1982, 1984

### AFC EASTERN DIVISION:

13 1971, 1972, 1973, 1974, 1979, 1981, 1983, 1984, 1985, 1992, 1994, 2000, 2008

### PLAYOFF BERTHS:

23 1970, 1971, 1972, 1973, 1974, 1978, 1979, 1981, 1982, 1983, 1984, 1985, 1990, 1992, 1994, 1995, 1997, 1998, 1999, 2000, 2001, 2008, 2016

### **GAMES**

REGULAR-SEASON RECORD: 439-341-4 (.563)

PLAYOFF RECORD: 20-21 (.488) OVERALL RECORD: 459-362-4 (.559)

HOME REGULAR-SEASON RECORD: 249-139-3 (.641)#

ORANGE BOWL REGULAR-SEASON

RECORD: 110-38-3 (.738)
HARD ROCK STADIUM REGULAR-SEASON

**RECORD:** 139-99 (.584)

HOME PLAYOFF RECORD: 15-7 (.682) ORANGE BOWL PLAYOFF RECORD: 10-4 (.714) HARD ROCK STADIUM PLAYOFF RECORD: 5-3

(.625)

HOME OVERALL RECORD: 264-146-3 (.643)# ORANGE BOWL OVERALL RECORD: 120-42-3 (.736) HARD ROCK STADIUM OVERALL RECORD:

144-104 (.581)

ROAD REGULAR-SEASON RECORD: 190-202-1 (.485)

ROAD PLAYOFF RECORD: 5-14 (.263)

ROAD OVERALL RECORD: 195-216-1 (.475)^ MOST WINS IN A SEASON:

17 in 1972 (14 regular season, 3 playoffs) 16 in 1984 (14 regular season, 2 playoffs)

### BEST SEASON WINNING PERCENTAGE:

1.000 in 1972 (14-0 regular season, 3-0 playoffs) **FEWEST WINS IN A SEASON:** 1 in 2007

LOWEST SEASON WINNING PERCENTAGE: .063 in 2007 (1-15)

### CONSECUTIVES

### MOST WINS:

18 1st in 1972 through 1st in 1973

### MOST REGULAR-SEASON WINS:

- 16 14th in 1971 through 1st in 1973
- 16 12th in 1983 through 11th in 1984

### MOST HOME WINS:

31 10/17/71 through 12/15/74

### MOST REGULAR-SEASON HOME WINS:

7 10/17/71 through 12/15/74

### MOST ROAD WINS:

9 9/17/72 through 1/14/73

### MOST REGULAR-SEASON ROAD WINS:

7 9/17/72 through 12/10/72

7 12/4/83 through 11/4/84

### MOST WINS IN A SERIES:

20 vs. Buffalo, 1970-79

### MOST PRESEASON WINS:

11 5th in 1975 through 3rd in 1977

### MOST LOSSES:

16 14th in 2006 through 13th in 2007

### MOST REGULAR-SEASON LOSSES:

16 14th in 2006 through 13th in 2007

### MOST HOME LOSSES:

7 12/25/06 through 12/2/07

' 11/18/10 through 10/23/11

### MOST ROAD LOSSES:

11 12/17/06 through 9/14/08

### MOST LOSSES IN A SERIES:

8 vs. N.Y. Jets, 1966-69

8 vs. N.Y. Jets, 1998-2001

### MOST PRESEASON LOSSES:

7 5th in 1988 through 2nd in 1990

### **SCORING**

### MOST POINTS SCORED

Season 513 1984

Game 55 11/24/77 at St. Louis

### **FEWEST POINTS SCORED**

Season 198 1982, 9 games

213 1966

Game 0 20 times, last 12/22/13 at

### MOST POINTS ALLOWED

Season 437 2007

407 1967

Game \*62 1/15/00 at Jacksonville

58 9/18/66 at Buffalo

51 9/21/86 at N.Y. Jets

50 9/7/86 at San Diego

### **FEWEST POINTS ALLOWED**

Season 131 1982, 9 games

150 1973, 14 games

Game 0 26 times, last 11/2/14 vs.

San Diego

### MOST POINTS, BOTH TEAMS

Game 96 at N.Y. Jets 51, Miami 45, ot (9/21/86)

81 Buffalo 47, at Miami 34 Game 2 10/11/87 vs. Kansas City (12/19/93) 2 9/1/96 vs. New England 80 New Orleans 46, Miami 34 **Blocked Punt Return** (10/25/09) 2 1973 Season 2 11/11/73 vs. Baltimore Game **FEWEST POINTS, BOTH TEAMS** Game 3 at New England 3, Miami 0 FEWEST TOUCHDOWNS SCORED BY (12/12/82)Rushing 5 1966 8 1982 (9 games) 3 at Pittsburgh 3, Miami 0 Passing (11/26/07)12 1969 9 New England 6, at Miami 3 12 2007 (11/20/88) MOST TOUCHDOWNS ALLOWED BY MOST DECISIVE WIN Rushing 52 52-0 vs. New England Game Season 23 1986 (11/12/72)Game 5 9/4/88 at Chicago 44 44-0 vs. Baltimore (11/11/73) Passing 43 43-0 at N.Y. Jets (10/19/75) 31 1967, 2015 Season 42 42-0 at Baltimore (9/10/78) Game 6 10/21/07 vs. New England 42 45-3 vs. N.Y. Jets (11/24/86) Interception 42 42-0 vs. Kansas City (10/11/87) Season 8 2004 Game 2 12/18/88 at Pittsburgh MOST DECISIVE LOSS 2 11/23/97 at New England \*55 62-7 at Jacksonville (1/15/00) Game 2 10/17/99 at New England 45 48-3 vs. Kansas City (9/28/68) 2 11/18/01 vs. N.Y. Jets 41 41-0 at Kansas City (10/8/67) 10/25/09 vs. New Orleans 41 41-0 at Indianapolis (12/14/97) Kickoff Return 2 1994, 2007, 2010 MOST TOUCHDOWNS SCORED Punt Return 2 2008 70 1984 Season Fumble Return 3 1974 8 11/24/77 at St. Louis Game 2 1991, 1992, 1993, 1998, 1999, 2007 **FEWEST TOUCHDOWNS SCORED** Blocked FG 26 1966, 2006, 2010 Return 1 1979, 1989, 2010, 2014 MOST TOUCHDOWNS ALLOWED FEWEST TOUCHDOWNS ALLOWED BY 53 1967 Season 6 1998, 1999 Rushing 8 9/18/66 at Buffalo Game \*8 1/15/00 at Jacksonville Passing 5 1973 **FEWEST TOUCHDOWNS ALLOWED** MOST POINTS AFTER TOUCHDOWN SCORED Season 66 1984 Season 15 1973 7 11/12/72 vs. New England Game MOST TOUCHDOWNS SCORED BY 7 11/24/77 at St. Louis Rushing 7 9/3/95 vs. N.Y. Jets Season 26 1972, 1975 7 9/8/02 vs. Detroit Game 11 times, last 9/16/13 vs. MOST POINTS AFTER TOUCHDOWN Oakland SCORED, OPPONENT Passing 49 2007 Season Season 49 1984 \*8 1/15/00 at Jacksonville Game 6 11/24/77 at St. Louis Game 9/18/66 at Buffalo 6 9/21/86 at N.Y. Jets 7 10/21/07 vs. New England Interception Season 5 2001 MOST FIELD GOALS SCORED 4 1966, 1998 Season 39 1999 Game 2 12/3/73 vs. Pittsburgh Game 6 10/17/99 at New England 2 9/12/82 at N.Y. Jets MOST FIELD GOALS SCORED, OPPONENT 2 12/16/83 vs. N.Y. Jets Season 34 2013 12/6/98 at Oakland 5 9/28/69 at Houston Game 2 10/26/14 at Jacksonville 5 9/25/88 at Indianapolis Kickoff Return \*5 1/17/93 vs. Buffalo Season 2 2009 10/13/02 at Denver Game 2 11/1/09 at N.Y. Jets 9/7/03 vs. Houston 2 1993 Punt Return 10/7/07 at Houston Fumble Return 5 9/14/14 at Buffalo Season 3 1997 5 9/29/16 at Cincinnati 2 1987, 1990, 1996, 2000, 2001, 2003

		1	04 40/4/04 5 5 5
	TIES SCORED 3 2005		21 12/4/94 vs. Buffalo 21 10/5/10 vs. New England
Season	3 2014	4th -	30 10/23/00 at N.Y. Jets
	2 1978	701	28 10/2/66 at San Diego
Game	1 24 times, last 12/21/14 vs.		28 12/15/91 at San Diego
	Minnesota	SCORE BY	QUARTERS, BOTH TEAMS
MOST SAFE	TIES SCORED, OPPONENT	1st -	35 12/5/04 vs. Buffalo
Season	4 2015		Miami 21, Buffalo 14
Game	1 31 times, last 12/27/15 vs.		27 9/28/68 vs. Kansas City
	Indianapolis		Kansas City 24, Miami 3
MOST TWO	POINT CONVERSION ATTEMPTS	2nd –	42 9/21/86 at N.Y. Jets
Season	10 1994		N.Y. Jets 28, Miami 14 35 9/3/95 vs. N.Y. Jets
Game	4 at Indianapolis, 11/26/95		Miami 21, N.Y. Jets 14
MOST TWO	-POINT CONVERSION ATTEMPTS,		35 10/21/07 vs. New England
OPPONE			New England 28, Miami 7
Season	5 1995, 2009, 2016	3rd –	37 11/1/09 at N.Y. Jets
Game	2 Five times, last 11/1/09 at		Miami 21, N.Y. Jets 16
	N.Y. Jets		29 9/4/94 vs. New England
MOST TWO	-POINT CONVERSIONS		Miami 15, New England 14
Season	6 1994		28 12/10/67 vs. San Diego
Game	2 at Indianapolis, 11/26/95		Miami 14, San Diego 14 28 12/19/93 vs. Buffalo
MOST TWO-	POINT CONVERSIONS, OPPONENT		Buffalo 21, Miami 7
Season	5 2016		28 11/27/94 at N.Y. Jets
Game	1 27 times, last 1/1/17 vs. New		Miami 14, N.Y. Jets 14
	England		28 12/18/13 at Pittsburgh
SCORE BY	QUARTERS, DOLPHINS		Miami 14, Pittsburgh 14
1st –	21 12/20/70 vs. Buffalo		28 12/24/16 at Buffalo Miami 14, Buffalo 14
	21 10/2/77 vs. Houston	4th -	41 12/21/14 vs. Minnesota
	21 12/5/04 vs. Buffalo	701	Miami 23, Minnesota 18
2nd –	21 10/25/15 vs. Houston 28 12/17/67 vs. Boston		39 10/10/99 at Indianapolis
ZIIG -	24 10/23/77 vs. Seattle		Miami 25, Indianapolis 14
	24 10/29/78 vs. Baltimore		37 10/23/00 at N.Y. Jets
	24 11/20/83 vs. Baltimore		N.Y. Jets 30, Miami 7
	24 10/9/88 at L.A. Raiders	1	ISECUTIVE QUARTERS HELD
0.1	24 12/1/91 vs. Tampa Bay		BY DOLPHINS
3rd –	21 11/3/74 vs. Atlanta 21 9/12/82 at N.Y. Jets	13 19	73, 3rd $\Omega$ in 8th through 3rd $\Omega$ in 11th
	21 9/12/82 at N.Y. Jets 21 9/2/84 at Washington	1	ISECUTIVE QUARTERS HELD
	21 10/11/87 vs. Kansas City		BY OPPONENT
	21 11/12/89 at N.Y. Jets	11 19	70, 1st $\Omega$ in 6th through 3rd $\Omega$ in 8th
	21 10/18/92 vs. New England		HALVES, DOLPHINS
	21 12/12/94 vs. Kansas Čity	1st –	41 10/25/15 vs. Houston
	21 9/3/95 vs. N.Y. Jets		35 12/17/67 vs. Boston 31 12/20/70 vs. Buffalo
	21 10/29/00 vs. Green Bay 21 11/1/09 at New York Jets		31 12/20/70 vs. Βυπαίο 31 12/2/85 vs. Chicago
	21 12/4/11 vs. Oakland		31 12/7/86 at New Orleans
	21 12/17/16 at N.Y. Jets	2nd –	31 9/22/85 vs. Kansas City
4th –	25 10/10/99 at Indianapolis		31 12/12/94 vs. Kansas City
	24 11/25/01 at Buffalo		31 9/3/95 vs. N.Y. Jets
	23 12/21/14 vs. Minnesota	SCORE BY	HALVES, OPPONENT
SCORE BY	QUARTERS, OPPONENT	1st –	48 9/18/66 at Buffalo
1st –	24 9/28/68 vs. Kansas City	2nd –	38 10/2/66 at San Diego
	*24 1/2/82 vs. San Diego		36 10/25/09 vs. New Orleans
	*24 1/15/00 at Jacksonville		HALVES, BOTH TEAMS
2nd –	24 12/9/07 at Buffalo 31 12/14/97 at Indianapolis	1st –	58 9/18/66 at Buffalo
u -	28 9/21/86 at N.Y. Jets		Buffalo 48, Miami 10
	28 10/21/07 vs. New England		52 9/21/86 at N.Y. Jets N.Y. Jets 31, Miami 21
3rd –	24 12/14/14 at New England		52 12/21/08 at Kansas City
	21 12/19/93 vs. Buffalo		Kansas City 28, Miami 24
		I .	21, 20,

52 10/9/83 vs. Buffalo Miami 28, Buffalo 24

### TIME OF POSSESSION (SINCE 1977)

### HIGHEST TIME OF POSSESSION

Season 32:38 1979

Game 45:07 9/21/09 vs. Indianapolis 43:39 12/7/87 vs. N.Y. Jets 41:55 12/16/96 vs. Buffalo

### LOWEST TIME OF POSSESSION

Season 27:02 1988

Game 14:28 9/4/88 at Chicago 16:32 10/1/89 at Houston 18:02 10/27/96 vs. Dallas

### HIGHEST TIME OF POSSESSION ALLOWED

Season 32:58 1988

Game 46:29 10/4/81 vs. N.Y. Jets (OT) 45:32 9/4/88 at Chicago

44:53 10/27/97 vs. Chicago (OT)

### LOWEST TIME OF POSSESSION ALLOWED

Season 27:22 1979

Game 14:53 9/21/09 vs. Indianapolis 16:21 12/7/87 vs. N.Y. Jets

# 18:05 12/16/96 vs. Buffalo SCORING DRIVES

### LONGEST SCORING DRIVES

By Plays 21 1/1/12 vs. N.Y. Jets (TD, 94 yards, 12:29)

18 11/11/07 vs. Buffalo (TD, 80 yards, 9:45)

18 9/14/08 at Arizona (TD, 89 yards, 7:04)

18 12/27/09 vs. Houston (FG, 61 yards, 4:18)

17 five times (last: 11/6/94 vs. Indianapolis (FG, 68 yards, 9:15)

By Yards 99 9/10/78 at Baltimore (TD, 7 plays, 3:53)

99 9/24/89 vs. N.Y. Jets (TD, 7 plays, 1:27)

97 12/15/02 vs. Oakland (TD, 13 plays, 7:53)

97 12/28/14 vs. N.Y. Jets (TD, 1 play, 0:14)

97 10/18/15 at Tennessee (TD, 9 plays, 5:30)

By Time of Possession

12:29 1/1/12 vs. N.Y. Jets (TD, 21 plays, 94)

10:30 10/16/94 vs. L.A. Raiders (FG, 10 plays, 65 yards) 10:16 12/10/01 vs. Indianapolis

(TD, 15 plays, 78 yards) 10:09 11/9/09 at New England (TD,

16 plays, 66 yards) 10:01 10/27/74 vs. Baltimore (FG, 16 plays, 73 yards)

### LONGEST SCORING DRIVES, OPPONENTS

By Plays 20 11/24/97 at Chicago (FG, 77 yards, 11:07)

19 Seven times, last: 12/22/13 at Buffalo (FG, 92 yards, 9:16)

By Yards 99 12/11/76 vs. Minnesota (TD, 16 plays, 9:07)

99 10/27/80 at N.Y. Jets (TD, 17 plays, 9:22)

99 9/30/01 at St. Louis (TD, 11 plays, 5:36)

99 9/12/11 vs. New England (TD, 1 play, 0:13)

99 12/11/16 vs. Arizona (TD, 12 plays, 6:43)

By Time of Possession

12:45 12/14/75 at Baltimore (FG, 17 plays, 82 yards) 11:07 11/24/91 at Chicago (FG, 20

plays, 77 yards)

11:05 12/16/01 at San Francisco (TD, 17 plays, 98 yards)

### FIRST DOWNS

### MOST FIRST DOWNS

Season 387 1984

Game 36 12/21/14 vs. Minnesota 34 11/24/77 at St. Louis

34 12/12/88 vs. Cleveland

### FEWEST FIRST DOWNS

Season 200 1966

Game 6 11/14/99 at Buffalo

6 12/12/10 at N.Y. Jets

6 12/22/13 at Buffalo

### MOST FIRST DOWNS ALLOWED

Season 359 1988

Game 39 11/27/88 at N.Y. Jets \*34 1/2/82 vs. San Diego

34 11/18/84 at San Diego

### FEWEST FIRST DOWNS ALLOWED

Season 147 1982 (9 games) 186 1972

Game 4 11/11/73 vs. Baltimore

5 9/2/79 at Buffalo 7 9/24/72 vs. Houston

7 9/24/72 vs. Houston 7 10/28/90 at Indianapolis

### MOST FIRST DOWNS, BOTH TEAMS

Season 701 1984

Game \*59 1/2/82 vs. San Diego 59 10/9/83 vs. Buffalo

59 11/27/88 at N.Y. Jets

### **FEWEST FIRST DOWNS, BOTH TEAMS**

Season 312 1982 (9 games)

Game 15 11/9/69 at Boston

20 12/12/10 at N.Y. Jets

21 Three times, last 11/11/73 vs. Baltimore

### MOST FIRST DOWNS BY

Rushing

Season 170 1972

19 11/24/77 at St. Louis Penalty 8 1973, 1974 Passing Season 250 1986 Season **TOTAL NET YARDS** Game 26 12/12/88 vs. Cleveland 24 9/15/85 vs. Indianapolis MOST NET YARDS GAINED 24 9/21/86 at N.Y. Jets Season 6.936 1984 24 11/16/86 at Buffalo 584 10/23/88 vs. N.Y. Jets Game 24 9/24/89 vs. N.Y. Jets \*569 1/6/85 vs. Pittsburgh Penalty 552 9/30/84 at St. Louis Season 37 2012 552 10/21/84 at New England Game 7 11/8/15 at Buffalo 6 12/4/66 at Denver FEWEST NET YARDS GAINED 6 11/26/67 vs. Buffalo Season 2,658 1982 (9 games) 6 9/8/96 at Arizona 3,458 1966 6 12/21/14 vs. Minnesota Game 88 10/12/80 at New England 101 11/14/99 at Buffalo **FEWEST FIRST DOWNS BY** 103 12/22/13 at Buffalo Rushing Season 61 2013 MOST NET YARDS ALLOWED Game 0 10/15/67 at Boston Season 6,122 2016 \*0 1/15/00 at Jacksonville 622 9/12/11 vs. New England Game \*0 1/6/01 at Oakland 597 11/27/88 at N.Y. Jets 0 9/19/04 at Cincinnati 593 10/3/76 vs. Los Angeles 0 10/6/13 vs. Baltimore **FEWEST NET YARDS ALLOWED** 0 9/20/15 at Jacksonville Season 2,312 1982 (9 games) 3,281 1973 Game 76 10/21/73 vs. Buffalo 0 11/24/15 at N.Y. Jets **Passing** Season 91 1973 117 10/17/71 vs. New England 118 10/16/66 vs. Denver Game 1 9/4/83 at Buffalo Penalty 118 9/21/03 vs. Buffalo Season 12 2013 13 1973 MOST NET YARDS GAINED, BOTH TEAMS 13 2008 Season 12,374 1986 1.110 9/12/11 vs. New England Game MOST FIRST DOWNS ALLOWED BY 1.083 12/24/16 at Buffalo Rushing 1.066 9/21/86 at N.Y. Jets Season 155 1988 \*\*24 1/30/83 vs. Washington FEWEST NET YARDS GAINED, BOTH TEAMS Game \*18 12/30/95 at Buffalo Season 4,970 1982 (9 games) 6,076 1973 17 Three times, last 1988 335 10/16/66 vs. Denver **Passing** Game 215 2012 Season RUSHING Game 23 11/27/88 at N.Y. Jets 22 11/4/12 at Indianapolis MOST RUSHING YARDS Penalty Season 2,960 1972 Season 42 2005 Game 315 11/11/73 vs. Baltimore 7 10/9/83 vs. Buffalo Game 304 12/3/72 at New England 7 10/23/00 at N.Y. Jets (OT) 302 10/24/71 at N.Y. Jets 7 11/13/16 at San Diego 302 11/7/71 vs. Buffalo FEWEST FIRST DOWNS ALLOWED BY 301 9/30/73 vs. New England Rushing FEWEST RUSHING YARDS 66 1969 Season Season 1,205 1988 0 12/20/70 vs. Buffalo Game Game 2 11/11/13 at Tampa Bay 0 10/13/74 at Washington 7 11/19/06 vs. Minnesota \*0 1/9/00 at Seattle 12 11/29/15 at N.Y. Jets 0 9/14/03 at N.Y. Jets 14 11/19/90 vs. L.A. Raiders 0 11/23/06 at Detroit \*14 1/9/99 at Denver 0 11/2/08 at Denver 14 12/23/13 at Buffalo 0 10/4/09 vs. Buffalo 0 9/30/12 at Arizona MOST RUSHING YARDS ALLOWED Passing Season 2,506 1988 Season 78 1973 \*341 12/30/95 at Buffalo Game Game 0 12/8/68 vs. Boston 305 12/18/88 at Pittsburgh

19 10/29/72 at Baltimore

1 11/5/79 vs. Houston

Game

299 9/30/07 vs. Oakland

1 12/12/82 at New England

456 9/4/94 vs. New England FEWEST RUSHING YARDS ALLOWED Season 1,285 1982 (9 games) 446 9/24/89 vs. N.Y. Jets 1,430 1994 FEWEST NET YARDS PASSING 14 11/2/08 at Denver Game Season 1,314 1982 (9 games) 16 9/2/66 vs. Oakland 1,582 1973 16 11/28/10 at Oakland 22 11/23/69 vs. Houston Game MOST RUSHING YARDS, BOTH TEAMS Season 4,627 1978 Game 533 12/24/16 at Buffalo \*26 12/30/73 vs. Oakland 26 9/4/83 at Buffalo 508 11/7/71 vs. Buffalo MOST NET YARDS PASSING ALLOWED 487 12/5/76 vs. Buffalo Season 4,000 2015 FEWEST RUSHING YARDS, BOTH TEAMS 516 9/12/11 vs. New Engand Game Season 2,629 1982 (9 games) 449 9/21/86 at N.Y. Jets 67 9/8/13 at Cleveland 427 10/1/67 at N.Y. Jets Game 74 11/23/98 at New England FEWEST NET YARDS PASSING ALLOWED 79 12/19/99 vs. San Diego Season 1,027 1982 (9 games) 1,290 1973 MOST RUSHING ATTEMPTS 613 1972 Game 1 10/21/73 vs. Buffalo Season 58 10/5/75 at Green Bay 11 11/5/79 vs. Houston Game 56 9/12/82 at N.Y. Jets 13 12/12/82 at New England 55 11/24/77 at St. Louis MOST NET YARDS PASSING, BOTH TEAMS Season 8,336 1986 Game 884 9/21/86 at N.Y. Jets FEWEST RUSHING ATTEMPTS 326 1967 Season \*8 1/8/95 at San Diego Game FEWEST NET YARDS PASSING, BOTH TEAMS \*\*9 1/20/85 vs. San Francisco Season 2,341 1982 (9 games) 9 9/7/86 at San Diego 2.872 1973 9 11/29/15 at N.Y. Jets 72 12/12/82 at New England Game 10 9/4/88 at Chicago MOST GROSS YARDS PASSING 10 12/2/90 at Washington Season 5,146 1984 MOST RUSHING ATTEMPTS, OPPONENT 521 10/23/88 vs. N.Y. Jets Game 557 1988 \*59 1/12/86 vs. New England Season 473 9/4/94 vs. New England Game 470 12/2/84 vs. L.A. Raiders 54 9/4/88 at Chicago FEWEST GROSS YARDS PASSING \*\*52 1/30/83 vs. Washington Season 1,401 1982 (9 games) \*52 12/30/95 at Buffalo 1,675 1973 FEWEST RUSHING ATTEMPTS, OPPONENT Game \*34 12/30/73 vs. Oakland Season 293 1982 (9 games) 46 9/4/83 at Buffalo 387 1970 46 12/21/03 at Buffalo Game 7 9/4/94 at Green Bay MOST GROSS YARDS PASSING ALLOWED 10 11/23/06 at Detroit Season 4,223 2011 11 9/14/03 at N.Y. Jets Game 517 9/12/11 vs. New England 11 9/21/09 vs. Indianapolis 479 9/21/86 at N.Y. Jets HIGHEST RUSHING AVERAGE 440 10/1/67 at N.Y. Jets 5.00 1971 Season FEWEST GROSS YARDS PASSING ALLOWED 4.97 1973 Season 1,281 1982 (9 games) LOWEST RUSHING AVERAGE 1.604 1973 Season 3.12 1997 3.27 1999 13 12/12/82 at New England Game 25 11/5/79 vs. Houston 35 12/9/73 at Baltimore HIGHEST RUSHING AVERAGE, OPPONENT Season 4.88 1968 MOST PASS ATTEMPTS 4.84 2016 645 1986 Season Game \*66 12/30/95 at Buffalo LOWEST RUSHING AVERAGE, OPPONENT 65 12/4/05 vs. Buffalo Season 3.29 2003 62 10/22/06 vs. Green Bay 3.51 2006 FEWEST PASS ATTEMPTS PASSING 238 1982 (9 games) Season 256 1973 MOST NET YARDS PASSING Game \*6 12/30/73 vs. Oakland Season 5,018 1984 \*\*7 1/13/74 vs. Minnesota

\*8 1/2/72 vs Baltimore

Game

521 10/23/88 vs. N.Y Jets

# MOST PASS ATTEMPTS, OPPONENT

600 2012 Season

59 10/23/00 at N.Y. Jets (OT) Game

58 10/4/92 at Buffalo 56 11/18/84 at San Diego 56 9/7/14 vs. New England

# FEWEST PASS ATTEMPTS, OPPONENT

226 1982 (9 games) Season

320 1973

5 12/12/82 at New England Game

8 11/14/76 at Pittsburgh 8 12/9/73 at Baltimore

#### MOST PASS COMPLETIONS

394 2014 Season

Game 39 11/16/86 at Buffalo

> 38 11/23/97 at New England 35 six times (last: 12/21/14 vs.

Minnesota

#### FEWEST PASS COMPLETIONS

129 1982 (9 games) Season

133 1973

Game 3 10/15/73 at Cleveland

\*3 12/30/73 vs. Oakland

#### MOST PASS COMPLETIONS, OPPONENT

Season 368 2016

38 10/9/83 vs. Buffalo Game

> 37 11/18/84 at San Diego 37 12/4/16 at Baltimore

#### FEWEST PASS COMPLETIONS, OPPONENT

119 1982 (9 games) Season

151 1973

Game 2 11/9/69 at Boston

2 12/12/82 at New England

4 11/14/76 at Pittsburgh

# **INTERCEPTIONS**

# MOST INTERCEPTIONS

32 1978, 458 yards Season Game 6 12/3/73 vs. Pittsburgh

6 10/19/75 at N.Y. Jets

6 9/10/78 at Baltimore 6 11/21/82 at Buffalo

6 10/16/83 at N.Y. Jets

6 12/6/98 at Oakland

#### **FEWEST INTERCEPTIONS**

Season

8 2006, 116 yards 10 1997, 92 yards

10 2012, 99 yards

# MOST INTERCEPTIONS, OPPONENT Season 32 1966, 370 yards

Game 6 11/13/66 at Kansas City

# FEWEST INTERCEPTIONS, OPPONENT

7 2008, 130 yards Season

### MOST INTERCEPTION RETURN YARDS

Season 522 1966

Game 218 10/4/92 at Buffalo

#### FEWEST INTERCEPTION RETURN YARDS

66 2010 Season

92 1997, 2004

#### MOST INTERCEPTION RETURN YARDS. **OPPONENT**

Season 596 1969

160 11/23/97 at New England Game

151 12/2/84 vs. L.A. Raiders 151 11/18/01 vs. N.Y. Jets

#### FEWEST INTERCEPTION RETURN YARDS, **OPPONENT**

Season 100 1985 (16 games) 96 1982 (9 games)

#### PENALTIES

# **MOST PENALTIES**

134 2015, 1,090 yards 132 2005, 1,055 yards Season

Game 18 10/9/05 at Buffalo

14 10/1/95 at Cincinnati 14 11/3/96 at New England

14 12/11/16 vs. Arizona

# MOST YARDS PENALIZED

1,141 2016, on 125 Season 1.090 2015, on 134

Game 149 10/12/03 at Jacksonville

143 10/1/95 at Cincinnati

138 9/25/05 vs. Carolina

# **FEWEST PENALTIES**

34 1982, 240 yards (9 games) Season

48 1968, 485 yards (14 games)

0 12/23/67 vs. Houston Game

0 12/8/68 vs. Boston 0 9/29/91 at N.Y. Jets

\*0 1/10/93 vs. San Diego

0 12/21/98 vs. Denver

0 9/15/13 at Indianapolis

# **FEWEST YARDS PENALIZED**

Season 240 1982, on 34 (9 games) 416 1973, on 52

0 12/23/67 vs. Houston Game

0 12/8/68 vs. Boston

0 9/29/91 at N.Y. Jets

\*0 1/10/93 vs. San Diego

0 12/21/98 vs. Denver

0 9/15/13 at Indianapolis

#### MOST PENALTIES, OPPONENT Season

121 2012, 1045 yards

121 2015, 1005 yards

19 12/22/85 vs. Buffalo Game 17 10/18/87 at N.Y. Jets

15 10/9/83 vs. Buffalo

# MOST YARDS PENALIZED, OPPONENT

Season 1045 2012, on 121

Game 163 10/4/15 vs. N.Y. Jets (at London)

156 9/20/69 at Oakland

144 11/5/67 at Buffalo

# FEWEST PENALTIES, OPPONENT

Season 57 1982, 461 yards (9 games)

59 1967, 691 yards

1 18 times, last 12/15/13 vs. Game

New England

#### FEWEST YARDS PENALIZED, OPPONENT

Season 461 1982, on 57 (9 games) 525 1974, on 67

Game 2 12/15/13 vs. New England

5 Seven times, last 10/12/08 at Houston

# MOST PENALTIES, BOTH TEAMS

Season 255 2015, 2,095 yards
Game 26 12/22/85 vs. Buffalo
25 10/9/05 at Buffalo
23 11/10/85 vs. N.Y. Jets
23 10/4/15 vs. N.Y. Jets (in

#### MOST YARDS PENALIZED, BOTH TEAMS

Season 2,095 2015, on 255

2,060 2016, on 234

Game 243 10/4/15 vs. N.Y. Jets (at

230 10/3/70 vs. Oakland227 11/30/69 vs. Boston (at Tampa)

#### FEWEST PENALTIES, BOTH TEAMS

Season 112 1967, 1,181 yards Game 2 12/23/67 vs. Houston 2 11/11/73 vs. Baltimore 2 12 /12/82 at New England

#### FEWEST YARDS PENALIZED, BOTH TEAMS

Season 1,032 1973, on 113 Game 10 11/11/73 vs. Baltimore 10 12/12/82 at New England 13 9/15/13 at Indianapolis

### **PUNTING**

#### MOST PUNTS

Season 99 2004

Game 11 12/7/03 at New England

#### **MOST PUNT YARDS**

Season 4,380 2015, 47.6 average Game 564 12/12/10 at N.Y. Jets 501 12/22/13 at Buffalo

#### **FEWEST PUNTS**

Season 35 1982 (9 games) 44 1972

Game 0 9/23/79 vs. Chicago 0 10/12/86 vs. Buffalo

0 12/12/88 vs. Cleveland 0 12/28/03 vs. N.Y. Jets

#### MOST PUNTS, OPPONENT

Season 102 2004

Game 11 11/11/73 vs. Baltimore 11 12/7/03 at New England

#### MOST PUNT YARDS, OPPONENT

Season 4,313 2011, 45.4 average Game 475 9/20/98 vs. Pittsburgh

# **FEWEST PUNTS, OPPONENT**

Season 40 1982 (9 games) 52 1967

Game 0 12/17/67 vs. Boston

0 9/21/97 at Tampa Bay

0 11/7/10 at Baltimore

1 17 times, last 12/21/08 at Kansas City

# MOST PUNTS, BOTH TEAMS

Season 201 2004 Game 22 12/7/03 at New England

#### **FEWEST PUNTS, BOTH TEAMS**

Season 75 1982

Game 1 10/12/86 vs. Buffalo 2 9/23/79 vs. Chicago

2 12/12/88 vs. Cleveland

# HIGHEST PUNTING AVERAGE

Season 49.7 2012

x-Game 58.8 9/23/12 vs. N.Y. Jets

# HIGHEST PUNTING AVERAGE, OPPONENT

Season 46.7 2008, 61 punts x-Game 56.7 11/24/13 vs. Carolina

x-minimum 4 punts

### **PUNT RETURNS**

#### MOST PUNT RETURNS

Season 55 1983, 581 yards Game 7 10/19/69 at Kansas City 7 9/19/04 at Cincinnati 7 11/24/13 vs. Carolina

#### MOST PUNT RETURN YARDS

Season 581 1983, 55 returns Game 123 10/19/69 at Kansas City 123 12/13/93 vs. Pittsburgh

#### MOST PUNT RETURNS, OPPONENT

Game 50 2015, 526 yards 9 12/12/10 at N.Y. Jets 8 9/9/66 vs. N.Y. Jets 8 12/24/05 vs. Tennessee

#### MOST PUNT RETURN YARDS, OPPONENT

Season 526 2015, 50 returns Game 115 10/12/80 at New England 113 11/16/08 vs. Oakland

#### KICKOFF RETURNS

#### MOST KICKOFF RETURNS

Season 78 2007, 1,552 yards
Game 9 9/18/66 at Buffalo
9 9/7/86 at San Diego
\*9 1/12/91 at Buffalo
\*9 1/15/00 at Jacksonville
9 12/2/07 vs. N.Y. Jets

#### MOST KICKOFF RETURN YARDS

Season 1,739 2009, 75 returns Game 299 11/1/09 at N.Y. Jets 245 12/5/71 at New England

# MOST KICKOFF RETURNS, OPPONENT

Season 85 1995, 1,782 yards Game 9 11/24/77 at St. Louis 9 9/3/95 vs. N.Y. Jets

# MOST KICKOFF RETURN YARDS, OPPONENT

Season 1,782 1995, 85 returns

251 12/12/94 vs. Kansas City Game

248 9/21/08 at New England

#### **SACKS**

# MOST SACKS

49 1983, 363 yards Season

49 2005, 375 yards

48 2000, 270 yards

9-59 10/21/73 vs. Buffalo Game

8-61 9/20/81 at Houston

8-57 9/13/98 vs. Buffalo 8-47 12/6/98 at Oakland

8-34 11/28/04 at San Francisco 8-53 11/23/06 at Detroit

8-55 9/30/12 at Arizona

#### FEWEST SACKS

16 1966, 180 yards Season

#### MOST SACKS, OPPONENT

Season 58 2013, 399 yards

53 1969, 481 yards 52 1968, 441 yards 52 2004, 326 yards

52 2011, 334 yards

9-53 10/17/99 at New England Game

9-60 12/11/11 vs. Philadelphia

# FEWEST SACKS, OPPONENT

7 1988, 41 yards Season

#### MOST CONSECUTIVE GAMES WITH NO SACKS ALLOWED

5th through 16th in 1988 and 1st through 7th in 1989

#### MOST SACKS, BOTH TEAMS

100 2013, 671 yards Season

93 2011, 573 yards

#### FEWEST SACKS, BOTH TEAMS

Season 31 1988, 208 yards

# **FUMBLES**

#### MOST FUMBLES

42 2004 Season

8 12/9/07 at Buffalo Game

7 10/6/96 vs. Seattle

# MOST FUMBLES LOST

20 1985 Season

5-5 9/25/83 vs. Kansas City Game

\*6-5 1/15/00 at Jacksonville

4-4 10/15/67 at Boston 5-4 11/15/70 vs. New Orleans

4-4 9/19/71 at Denver

\*5-4 1/12/86 vs. New England

4-4 9/7/86 at San Diego

5-4 10/18/90 vs. New England

4-4 12/27/98 at Atlanta

#### FEWEST FUMBLES

Season 12 2000

# MOST FUMBLES, OPPONENT

38 1971 Season 38 1983

7 11/7/71 vs. Buffalo Game 7 9/18/77 at Buffalo

7 10/23/83 at Baltimore 7 12/4/94 vs. Buffalo

# MOST FUMBLES LOST, OPPONENT

Season 21 1971, 1978

# TAKEAWAY/GIVEAWAY

#### **BEST RATIO**

+23 1978, 53 TAs, 30 GAs Season

+18 1972, 46 TAs, 28 GAs 1983, 44 TAs, 27 GAs +17 2008, 30 TAs, 13 GAs

WORST RATIO

Season -18 1989, 23 TAs, 41 GAs

-17 2004, 25 TAs, 42 GAs

-12 2010, 19 TAs, 31GAs

# **MOST TAKEAWAYS**

53 1978, 21 FRs, 32 INTs Season

46 1966, 15 FRs, 31 INTs

46 1972, 20 FRs, 26 INTs

#### **FEWEST TAKEAWAYS**

Season 16 2012, 6 FRs, 10 INTs

16 2015, 3 FRs, 13 INTs

19 2010, 8 FRs, 11 INTs

21 1991, 9 FRs, 12 INTs 21 2009, 6 FRs, 15 INTs

# MOST TAKEAWAYS, OPPONENT

44 1967, 16 FRs, 28 INTs Season

42 1966, 10 FRs, 32 INTs

42 1969, 13 FRs, 29 INTs

42 1980, 16 FRs, 26 INTs

42 2004, 16 FRs, 26 INTs

#### FEWEST TAKEWAYS, OPPONENT

Season 13 2008, 6 FRs, 7 INTs

19 2015, 7 FRs, 12 INTs

20 1997, 8 FRs, 12 INTs

23 1971, 13 FRs, 10 INTs

23 1976, 8 FRs, 15 INTs

23 1982, 10 FRs, 13 INTs 23 2014, 11 FRs, 12 INTs

23 2016, 8 FRs, 15 INTs

# **BLOCKED PUNTS**

#### MOST BLOCKED PUNTS

3 2014 Season

2 1972, 1973, 1974, 1978,

1991, 1996, 2011

# **ALL-TIME LEADERS**

(Boldface indicates active player)

# **RUSHING**

NO.	סחוועט						
	PLAYER	YEARS	NO.	YDS.	AVG.	LG	TD
1.		1968-74, 1979	1506	6737	4.5	54t	
	Larry Csonka						53
2.	Ricky Williams	2002-03, 2005, 2007-10		6436	4.3	68t	48
3.	Ronnie Brown	2005-10	1128	4815	4.3	65t	36
4.	Mercury Morris	1969-75	754	3877	5.1	70t	29
5.	Jim Kiick	1968-74	997	3644	3.7	56	28
6.	Tony Nathan	1979-87	732	3543	4.8	46	16
7.	Karim Abdul-Jabbar	1996-99	888	3063	3.4	45	33
8.	Lamar Miller	2012-15	638	2930	4.6	97t	19
9.	Mark Higgs	1990-94	702	2648	3.8	31	14
	Delvin Williams	1978-80	643	2632	4.1	65	13
	Andra Franklin	1981-84	622	2232	3.6	29	22
12.	, , , , , ,	1974-78	503	2129	4.2	66t	16
13.	Lamar Smith	2000-01	622	2107	3.4	68t	20
14.	Reggie Bush	2011-12	443	2072	4.7	76t	12
15.	Bernie Parmalee	1992-98	513	1959	3.8	47t	15
16.	Lorenzo Hampton	1985-89	500	1949	3.9	54t	22
17.	Sammie Smith	1989-91	509	1787	3.5	33	15
18.	Woody Bennett	1980-88	419	1744	4.2	25	9
19.	Don Nottingham	1973-77	365	1524	4.2	56	25
20.	Norm Bulaich	1975-79	340	1498	4.4	63	17
21.	Daniel Thomas	2011-14	409	1480	3.6	55	10
22.	Jay Ajayi	2015-16	309	1459	4.7	62t	9
23.	Gary Davis	1976-79	317	1389	4.4	65t	7
24.	Troy Stradford	1987-90	343	1332	3.9	51	10
25.	Travis Minor	2001-06	277	1133	4.1	56t	8
26.	Ron Davenport	1985-89	274	1127	4.1	64	13
27.	Ryan Tannehill	2012-16	216	1065	4.9	48	6
28.	Terry Kirby	1993-95	287	1037	3.6	38	9
	Bob Griese	1967-80	261	994	3.8	35	7
30.	Sammy Morris	2004-06	240	981	4.1	55	8
31.	Irving Spikes	1994-97	252	934	3.7	49	8
32.		1977-78	214	929	4.3	77t	6
	Leroy Harris						
33.	Jay Fiedler	2000-04	201	834	4.1	30	11
34.	David Woodley	1980-83	173	771	4.5	29	9
	J.J. Johnson	1999-01	219	748	3.4	34	5
36.	Joe Carter	1984-86	118	589	5.0	35	1
37.	Stan Mitchell	1966-70	173	548	3.1	30	4
38.	Joe Auer	1966-67	165	544	3.3	41	5
39.	Marc Logan	1989-91	140	523	3.7	17	2
40.	Jesse Chatman	2005, 2007	128	515	4.0	30	1
41.	John Avery	1998-99	143	503	3.5	44	2
42.	Bobby Humphrey	1992	102	471	4.6	21	1
43.	Hubert Ginn	1970-75	101	415	4.1	46	3
						25t	2
44.	Cecil Collins	1999	131	414	3.2		
45.	David Overstreet	1983	85	392	4.6	44	1
46.	Keith Byars	1993-96	98	377	3.8	77t	6
47.	Chris Chambers	2001-07	41	355	8.7	61	0
48.	Sam Price	1966-68	82	313	3.8	38	1
49.	Damien Williams	2014-16	87	296	3.4	23	3
50.	Abner Haynes	1967	56	274	4.9	65t	2
51.	Lousaka Polite	2008-10	86	270	3.1	14	1
	Cookie Gilchrist	1966	72	262	3.6	22	0
53.		1980-81	78	250	3.2	36	2
	Terry Robiskie						
54.	Nat Moore	1974-86	40	249	6.2	36	1
55.	Steve Howell	1979-81	68	235	3.4	23	1
56.	Billy Joe	1966	71	232	3.3	14	0
57.	Charles Leigh	1971-74	48	228	4.8	34t	1
58.	Tom Vigorito	1981-85	54	215	4.0	33t	2
	Stan Winfrey	1975-77	55	215	3.9	13	1
	,						

	PLAYER	YEARS	NO.	YDS.	AVG.	LG	TD
60.	Stanley Pritchett	1996-99	63	211	3.3	25	2
	Eddie Hill	1981-84	52	209	4.0	24	1
	Autry Denson	1999-00	59	206	3.5	20	0
	Ronald Scott Jack Harper	1987	47 41	199 197	4.2	24 37t	3
	Chad Henne	1967-68 2008-11	66	197	4.8 3.0	20	2
	Freddie Solomon	1975-77	14	190	13.6	59t	1
	Kenyan Drake	2016	33	179	5.4	45t	2
	Jerris McPhail	1996-97	23	174	7.6	71t	1
69.	James McKnight	2001-03	15	172	11.5	68t	1
	Patrick Cobbs	2006-10	37	171	4.6	44	2
	Paul Warfield	1970-74	16	166	10.4	39	0
/2.	Pete Johnson	1984	68	159	2.3	9	9
71	Larry Seiple Knowshon Moreno	1967-77 2014	16 31	159 148	9.9 4.8	34 15	0
74. 75.		1981-92	26	142	5.5	23	0
	Leonard Henry	2002-04	46	141	3.1	53	0
	George Wilson	1966	27	137	5.1	37	Ö
	Thurman Thomas	2000	28	136	4.9	25	0
79.	Rick Casares	1966	43	135	3.1	10	0
80.	_ / _	2001-02	44	132	3.0	17	3
	Tony Paige	1990-92	49	131	2.7	11	3
	Lex Hilliard	2009-11 <b>2014-16</b>	39 <b>25</b>	130 <b>126</b>	3.3 <b>5.0</b>	18 <b>22t</b>	2 <b>1</b>
	Jarvis Landry Lorenzo Booker	2014-10	28	125	4.5	22	0
	Ted Ginn, Jr.	2007-09	16	124	7.8	40t	2
	Damon Huard	1997-00	28	124	4.4	25	0
87.	Jonas Gray	2015	31	122	3.9	16	0
	Earl Morrall	1972-76	23	120	5.2	31t	1
	Rob Konrad	1999-04	38	114	3.0	18t	1
	Aaron Craver	1991-94	29	110	3.8	19	1
	Cleo Lemon Mark Clayton	2005-07 1983-92	34 14	109 108	3.2 7.7	11 30	4 0
/2.	Gene Milton	1968-69	9	108	12.0	34	0
94.	Robert Edwards	2002	20	107	5.4	19	1
95.	Samkon Gado	2007	35	104	3.0	20t	3
	Scott Secules	1989-91	16	103	6.4	17	1
	Scott Mitchell	1990-93	29	99	3.4	32	0
	Kyle Mackey	1987	17	98	5.8	17	2 9
	Dan Marino Pat White	1983-99 2009	301 21	87 81	0.3 3.9	15 33	0
	George Chesser	1966-67	18	77	4.3	19	0
	Tyler Thigpen	2009-10	14	74	5.3	12	0
	Frank Jackson	1966-67	3	70	23.3	48	Ō
104.	Chad Pennington	2008-10	33	69	2.1	16	1
105.	Brian Hartline	2009-14	7	65	9.3	30	1
107	Larry Izzo Lamar Gordon	1996-00 2004	2 35	65 64	32.5 1.8	39 11	0
107.	Steve Slaton	2004	17	64	3.8	28	1
109.	Gus Frerotte	2005	27	61	2.3	14	0
111	Bob Torrey	1979 <b>2011-16</b>	13 <b>43</b>	61 <b>57</b>	4.7 <b>1.3</b>	17 <b>16</b>	1 <b>2</b>
	Matt Moore Clarence Bailey	1987	10	55	5.5	13	0
112.	Arian Foster	2016	22	55	2.5	9	0
114.	Brock Forsey	2004	19	53	2.8	15	Ō
	O.J. McDuffie	1993-01	15	49	3.3	12	0
	Mike Wallace	2013-14	7	49	7.0	13	0
	Jim Braxton	1978	20	48	2.4	15	2
	Nick Giaquinto	1980-81	8	47	5.9	20	0
	Mark Konecny	1987 1987	6 13	46 45	7.7 3.5	19 7	0
	John Tagliaferri Lawrence Phillips	1907	18	45	2.4	8	0
	Bernie Kosar	1994-96	9	42	4.7	17	1
	Rickey Isom	1987	9	41	4.6	8	1
	Rick Norton	1966-69	19	41	2.2	13	0

	PLAYER	YEARS	NO.	YDS.	AVG.	LG	TD
125.	James Saxon	1992-94	17	36	2.1	9	0
126.	Duriel Harris	1976-83, 1985	3	33	11.0	20	0
	Matt Turk	2000-01, 2003-04	4	33	8.3	23	0
128.	Trent Green	2007	7	32	4.6	23	0
	Rich Diana	1982	8	31	3.9	7	0
	Davone Bess	2008-12	7	30	4.3	13	Ö
	Tom Brown	1987-89	16	29	1.8	6	Ö
	Lee Suggs	2006	6	26	4.3	7	0
152.	Marcus Thigpen	2012-13	7	26	3.7	9	0
13/	Marlon Moore	2010-13	2	25	12.5	16	0
	Craig Erickson	1996-98	15	24	1.6	12	0
133.		2006	19	24	1.3	7	0
	Joey Harrington		7	24	3.4	14	1
120	John Stofa Marty Booker	1966-67, 1969-70 2004-07	6	23	3.4	18	0
	,						
	Isaiah Pead	2016	8	22	2.8	4	0
140.	Joe Cribbs	1988	5	21	4.2	11	0
	Mike Gillislee	2013-14	6	21	3.5	6	0
1.10	Dedric Ward	2001-02	2	21	10.5	16	0
143.	Daunte Culpepper	2006	10	20	2.0	7	1
4.45	Don Strock	1974-87	51	20	0.4	18	2
	Brandon Marshall	2010-11	3	16	5.3	13	0
146.	Charles Clay	2011-14	7	15	2.1	13	1
	Brian Griese	2003	5	15	3.0	9	0
148.	Garrett Limbrick	1990	5	14	2.8	5	0
149.	A.J. Feeley	2004-05	14	13	0.9	7t	1
	Jovorskie Lane	2012	13	13	1.0	4	2
	Tom Orosz	1981-82	1	13	13.0	13	0
	Gary Tucker	1968	4	13	3.3	7	0
153.	John Beck	2007-08	9	12	1.3	8	1
	Marlin Briscoe	1972-74	3	12	4.0	17	0
	Charles Jordan	1996-98	3	12	4.0	16	0
	Ron Moore	1998	4	12	3.0	4	0
157.	Terry Anderson	1977-78	1	11	11.0	11	0
	Terry Cole	1971	3	11	3.7	4	Ö
	Cleveland Gary	1994	7	11	1.6	4	0
160	Nuu Faaola	1989	2	10	5.0	5	Ö
100.	Pete Roth	1987	3	10	3.3	9	0
162	LaMichael James	2014-15	3	9	3.0	5	0
102.	Vick King	2004	4	9	2.3	3	0
16/	Randy McMichael	2002-06	1	8	8.0	8	0
	Jimmy Hines	1969	1	7	7.0	7	0
105.	John Kidd	1994-97	2	7	3.5	4	0
		1998	1	7	7.0	7	0
	Hendrick Lusk Rishard Matthews	2012-15	2	7	3.5	4	0
140							
169.	Kevin Curtis	2010	1	6	6.0	6	0
	Todd Doxzon	1998	2	6	3.0	3	0
	Craig Ellis	1986	3	6	2.0	2	0
	Tony Martin	1989-93, 1999-00	4	6	1.5	8	0
	Dick Wood	1966	5	6	1.2	7	1
1/4.	Reagan Mauia	2007	4	5	1.3	3	0
	Sage Rosenfels	2002-05	9	5	0.6	12	0
	Kory Sheets	2009-10	1	5	5.0	5	0
	Don Testerman	1980	1	5	5.0	5	0
	Wes Welker	2004-06	1	5	5.0	5	0
	Robert Wilson	1994-96	2	5	2.5	5	0
180.	Clyde Gates	2011	1	4	4.0	4	0
	Nate Jacquet	1998-99	1	4	4.0	4	0
182.	Fred Banks	1987-93	1	3	3.0	3	0
	Chris Clemons	2009-13	1	3	3.0	3	0
	Larry Cowan	1982	1	3 3	3.0	3	0
	Roosevelt Potts	1997	1	3	3.0	3	0
	Leslie Shepherd	2000	4	3	0.8	14	Ō
187.	Orleans Darkwa	2014	4	2	0.5	7	0
	Bruce Hardy	1978-89	1	2	2.0	2	Ö
	Larry Johnson	2011	1	2	2.0	2	Ö
	Ray Nealy	1997	1	2	2.0	2	Ö
	,,		•	_		_	-

	PLAYER	YEARS		NO.	YD	S. A	AVG.	LG	TD
<b>194.</b> 202.	Jakeem Grant Greg Camarillo JP Losman Matt Darr Jim Del Gaizo Heath Evans Brandon Fields Kim Hammond Clayton Heath Donnie Jones Barry Pryor Doug Pederson Obafemi Ayanbadejo	2016 2007-09 2011 2015-16 1972, 1975 2005 2007-14 1968 1976 2005-06 1969-70 1993 2003	5	1 2 2 1 1 1 3 1 1 2 2 2		1 1 0 0 0 0 0 0 0 0 0 0 0	1.0 0.5 0.5 0.0 0.0 0.0 0.0 0.0 0.0 0.0 0	1 6 1 0 0 0 0 0 0 0 0 5 5 5	<b>0</b> 0 0 0 0 0 0 0 0 0 0 0 0 0 0 0 0 0 0
	Guy Benjamin Bert Emanuel Mike Michel Doug Moreau Scott Zolak Jack Clancy	1978-79 2000 1977 1966-69 1999 1967-69		1 3 1 1 2 3		-2 -2 -2 -2 -2 -2	-2.0 -0.7 -2.0 -2.0 -1.0	-2 0 -2 -2 -1 2	0 0 0 0 0
213. 214. 215. 216.	Steve DeBerg Irving Fryar Olindo Mare George Roberts Reggie Roby George Mira Mark Duper	1993 1993-95 1997-06 1978-80 1983-92 1971 1982-92		4 3 1 1 5 6			-1.0 -1.3 -5.0 -7.0 -1.6 -1.5	-1 2 -5 -7 0 3 -10	0 0 0 0 0
218.	Ferrell Edmunds Karl Noonan SSING	1988-92 1966-71		2		15 20 -	-7.5 -10.0	-4 -9	0
1710	PLAYER	YEARS	ATT.	COMP.	YDS.	PCT.	TD	INT	RATE
5. 6. 7. 8. 9. 10. 11. 12. 13. 14. 15. 16. 17. 18. 19. 20. 21.	Dan Marino Bob Griese Ryan Tannehill Jay Fiedler Chad Henne David Woodley Don Strock Chad Pennington Matt Moore Gus Frerotte Earl Morrall Joey Harrington Cleo Lemon A.J. Feeley Scott Mitchell Rick Norton Damon Huard Steve DeBerg Ray Lucas Dick Wood	1983-99 1967-80 2012-16 2000-04 2008-11 1980-83 1974-87 2008-10 2011-16 2005-07 2005-07 2004-05 1990-93 1966-69 1997-00 1993 2001-02 1966 2007 1994-96 1996-98 2006 1996-67, 1966-67, 1969-70	8358 3429 <b>2637</b> 1603 1065 961 688 552 <b>464</b> 494 284 388 377 356 241 377 288 163 230 141 152 127 134 135	4967 1926 1653 936 646 508 388 373 281 257 153 223 211 191 135 156 170 113 94 83 85 105 68 81 61	61361 25092 <b>18455</b> 11040 7114 5928 4613 4085 <b>3437</b> 2996 2335 2236 2185 1893 1805 1751 1691 1521 1090 993 987 987 945 929 862	59.4 56.2 <b>62.7</b> 58.4 60.7 52.9 56.4 67.6 <b>60.6</b> 52.0 53.7 56.0 41.4 59.0 60.1 57.7 36.1 60.3 69.1 53.5 60.4 45.2	420 192 106 66 31 34 39 20 25 18 17 12 8 11 12 6 6 9 6 6 4 4 4 5 5	252 172 66 63 37 42 37 9 14 13 17 15 7 15 9 30 8 7 6	86.4 77.1 86.5 76.8 75.7 65.4 73.5 94.5 88.8 71.9 76.2 68.2 72.2 61.7 81.0 70.8 30.6 81.2 78.4 77.0 65.1
26. 27. 28. 29. 30. 31. 32. 33.	Sage Rosenfels George Wilson, Jr. Kyle Mackey John Beck Tyler Thigpen Scott Secules Jim Del Gaizo	1969-70 2003 2002-05 1966 1987 2007-08 2009-10 1989-92 1972, 1975 1971	130 109 112 109 107 70 70 9 30	74 54 46 57 60 37 33 5	813 776 764 604 559 518 393 165 159	56.9 49.5 41.1 52.3 56.1 52.9 47.1 55.6 36.7	5 6 5 3 1 3 2 2	6 6 10 5 3 4 5 1	69.2 68.4 42.4 58.8 62.0 67.4 44.5 100.5 51.9

	PLAYER	YEARS	ATT.	COMP.	YDS.	PCT.	TD	INT	RATE
35.	Ron Jaworski	1987-88	14	9	123	64.3	1	0	116.1
36.	Guy Benjamin	1978-79	12	9	119	75.0	1	1	99.0
37.	Kim Hammond	1968	26	13	116	50.0	0	2	30.3
38.	Jim Jensen	1981-92	7	4	102	57.1	2	0	141.4
39.	Marlin Briscoe	1972-74	4	3	72	75.0	0	0	116.7
40.	Larry Seiple	1967-77	3	3	69	100.0	0	0	118.8
41.	Ronnie Brown	2005-10	12	4	63	33.3	2	0	91.3
42.	Tony Nathan	1979-87	8	4	61	50.0	1	0	115.1
43.	JP Losman	2011	10	6	60	60.0	0	0	77.1
44.	Marty Booker	2004-07	3	1	48	33.3	0	0	81.9
	Mark Clayton	1983-92	2	1	48	50.0	1	1	95.8
46.	Doug Pederson	1993	8	4	41	50.0	0	0	65.1
47.	Jim Kiick	1968-74	3	2	38	66.7	0	0	109.7
48.	Terry Kirby	1993-95	1	1	31	100.0	1	0	158.3
	Nat Moore	1974-86	2	1	31	50.0	0	0	95.8
50.		1967-69	1	1	17	100.0	0	0	118.8
51.		1981-84	2	1	14	50.0	0	0	72.9
52.	Keith Byars	1993-96	2	1	11	50.0	1	0	106.3
	Archie Roberts	1967	10	5	11	50.0	0	1	16.7
54.		2014-16	2	1	9	50.0	0	0	62.5
55.		1987	7	4	8	57.1	0	1	22.6
56.	Troy Stradford	1987-90	2	1	6	50.0	0	0	56.3
57.		2007-14	1	0	0	0.0	0	0	39.6
	Bruce Hardy	1978-89	1	0	0	0.0	0	0	39.6
	Booth Lusteg	1967	1	0	0	0.0	0	0	39.6
	Brandon Marshall	2010-11	1	0	0	0.0	0	0	39.6
	Tony Martin	1989-93, 99-		0	0	0.0	0	0	39.6
	Dan McGwire	1995	1	0	0	0.0	0	0	39.6
	Lamar Smith	2000-01	1	0	0	0.0	0	0	39.6
	Freddie Solomon	1975-77	1	0	0	0.0	0	0	39.6
	Mike Wallace	2013-14	1	0	0	0.0	0	0	39.6
	Pat White	2009	5	0	0	0.0	0	0	39.6
	Delvin Williams	1978-80	3	0	0	0.0	0	0	39.6
	Ricky Williams	2002-03, 2005	5, 1	0	0	0.0	0	1	0.0
	Scott Zolak	2007-10 1999	4	0	0	0.0	0	0	39.6
	SCOTT ZOIAK	1999	4	U	U	0.0	U	U	39.6
REC	CEIVING								
	PLAYER	YEARS		NO.	YD	S. A	VG.	LG	TD
1.	Mark Clayton	1983-92		550	864	13 1	5.7	78t	81
2.	Mark Duper	1982-92		511	886		7.4	85t	59
3.	Nat Moore	1974-86		510	754	16 1	4.8	79t	74
4.	O.J. McDuffie	1993-01		415	507	74 1	2.2	61t	29
5.	Chris Chambers	2001-07		405	568		4.0	77t	43
6.	Tony Nathan	1979-87		383	359	92	9.4	73	16
7.	Davone Bess	2008-12		321	344	17 1	0.7	41	12

	PLAYER	YEARS	NO.	YDS.	AVG.	LG	TD
1.	Mark Clayton	1983-92	550	8643	15.7	78t	81
2.	Mark Duper	1982-92	511	8869	17.4	85t	59
3.	Nat Moore	1974-86	510	7546	14.8	79t	74
4.	O.J. McDuffie	1993-01	415	5074	12.2	61t	29
5.	Chris Chambers	2001-07	405	5688	14.0	77t	43
6.	Tony Nathan	1979-87	383	3592	9.4	73	16
7.	Davone Bess	2008-12	321	3447	10.7	41	12
8.	Brian Hartline	2009-14	298	4243	14.2	80t	12
9.	Jarvis Landry	2014-16	288	3051	10.6	71	13
10.	Randy McMichael	2002-06	283	3096	10.9	46	18
11.	Duriel Harris	1976-83, 1985	269	4534	16.9	64t	18
12.	Bruce Hardy	1978-89	256	2455	9.6	31	25
13.	Jim Jensen	1981-92	229	2171	9.5	31	19
14.	Oronde Gadsden	1998-03	227	3252	14.3	62	22
15.	Jim Kiick	1968-74	221	2210	10.0	53t	3
16.	Howard Twilley	1966-76	212	3064	14.5	44	23
17.	Tony Martin	1989-93, 1999-00	202	3152	15.6	80t	14
18.	Irving Fryar	1993-95	199	3190	16.0	67t	20
19.	Ricky Williams	2002-03, 2005, 2007-	10 197	1431	7.3	59	6
20.	Marty Booker	2004-07	194	2627	13.5	60t	11
21.	Ronnie Brown	2005-10	184	1491	8.1	43	2
22.	Anthony Fasano	2008-12	177	2104	11.9	35t	23
23.	Brandon Marshall	2010-11	167	2228	13.3	65t	9
24.	Keith Byars	1993-96	166	1433	8.6	34	10
25.	Charles Clay	2011-14	161	1809	11.2	67	14
26.	Troy Stradford	1987-90	159	1373	8.6	36	2
27.	Paul Warfield	1970-74	156	3355	21.5	86t	33

	PLAYER	YEARS	NO.	YDS.	AVG.	LG	TD
28.	Terry Kirby	1993-95	155	1646	10.6	47	6
29.	Keith Jackson	1992-94	146	1880	12.9	57t	18
	Bernie Parmalee	1992-98	144	1306	9.1	35	3
31.	Mike Wallace	2013-14	140	1792	12.8	57	15
	Tony Paige	1990-92	140	1115	8.0	30	6
33.	Karl Noonan	1966-71	136	1798	13.2	51t	17
34.	Ted Ginn, Jr.	2007-09	128	1664	13.0	64	5
	Troy Drayton	1996-99	127	1511	11.9	51	8
	Lorenzo Hampton	1985-89	123	954	7.8	39t	6
37. 20	Jim Mandich Ferrell Edmunds	1970-77	121 117	1406 1612	11.6 13.8	44 80t	23 10
30.	Lamar Miller	1988-92 2012-15	117	887	7.6	54t	3
40	Greg Camarillo	2007-09	117	1325	11.7	64t	4
41.	Joe Rose	1980-85	112	1493	13.3	50	13
	Rob Konrad	1999-04	111	854	7.7	25	6
	Norm Bulaich	1975-79	109	752	6.9	59t	6
44.	James McKnight	2001-03	107	1497	14.0	80t	7
	Rishard Matthews	2012-15	107	1396	13.0	53t	8
46.	Fred Banks	1987-93	99	1555	15.7	61	8
47.	Stanley Pritchett	1996-99	98	798	8.1	74t	6
48.	Wes Welker	2004-06	96	1121	11.7	47	1
49.	Dan Johnson	1983-87	94	1012	10.8	61t	16
50.	Jimmy Cefalo	1978-84	93	1739	18.7	69t	13
	Ron Davenport	1985-89	93	801	8.6	29	4
	Larry Csonka	1968-74, 1979	91	688	7.6	65	4
53.	Mark Ingram	1993-94	88	1213	13.8	77t	12
	Jack Clancy	1967-69	88	1157	13.1	50	3
	<b>DeVante Parker</b> Lamar Thomas	<b>2015-16</b> 1996-00	<b>82</b> 81	<b>1238</b> 1171	<b>15.1</b> 14.5	<b>56t</b> 56t	<b>7</b> 8
	Reggie Bush	2011-12	78	588	7.5	34	3
	Karim Abdul-Jabbar	1996-99	77	527	6.8	36t	1
	Dion Sims	2013-16	74	699	9.4	38	8
٥,.	Gary Davis	1976-79	74	592	8.0	34	1
61.	Larry Seiple	1967-77	72	934	12.8	41t	7
	Doug Moreau	1966-69	73	926	12.7	43	6
63.	Delvin Williams	1978-80	70	574	8.2	42	1
64.	Kenny Stills	2015-16	69	1166	16.9	74t	12
	Andre Tillman	1975-78	66	757	11.5	37t	6
66.	David Martin	2007-08	65	753	11.6	61t	5 <b>5</b>
	Damien Williams	2014-16	65	578	8.9	58	5
68.	Freddie Solomon	1975-77	61	973	16.0	58t	5
70	Lamar Smith Brandon Gibson	2000-01 2013-14	61 59	435 621	7.1 10.5	65t 46	4
70.	Tom Vigorito	1981-85	59	439	7.4	31t	2
72	James Pruitt	1986-88, 1990-9		942	16.2	37	8
	Marlin Briscoe	1972-74	57	858	15.1	53	7
	Daniel Thomas	2011-14	55	412	7.5	32	3
75.	Jerris McPhail	1996-97	54	544	10.1	52	1
	Bobby Humphrey	1992	54	507	9.4	26	1
77.	Fred Barnett	1996-97	53	728	13.7	66	4
	Derek Hagan	2006-08	53	645	12.2	24	3
	Sammy Morris	2004-06	51	340	6.7	44	0
	Travis Minor	2001-06	50	353	7.1	29	1
	Derrius Thompson	2003-04	49	718	14.7	36	4
	Marv Fleming	1970-74	48	523	10.9	36	4
	Mercury Morris	1969-75	46	491	10.7	50	1
	Justin Peelle Eric Green	2006-07 1995	45 43	344 499	7.6 11.6	35 31t	3 3 4 5 6
05.	Jordan Cameron	2015-16	43	446	10.4	29	о Л
87	Stan Mitchell	1966-70	42	533	12.7	48	5
	Joe Auer	1966-67	40	481	12.0	68t	6
٥٠.	Dedric Ward	2001-02	40	381	9.5	22	0
90.	Ed Perry	1997-04	39	308	7.9	46	2
	Woody Bennett	1980-89	39	295	7.6	27	2
92.	Gary Člark	1995	37	525	14.2	42t	2

	PLAYER	YEARS	NO.	YDS.	AVG.	LG	TD
0.4	Mark Higgs	1990-94	37	294	7.9	21	0
	Charles Jordan	1996-98	36	640	17.8	44t	3
	Leslie Shepherd	2000	35	446	12.7	46t	4
96.	Jed Weaver	2000-02	34	469	13.8	41	5
00	Jay Ajayi	2015-16	34	241	7.1	20	0
	Randal Hill	1991, 1995-96	33	669	20.3	61	4
99.	Patrick Cobbs	2006-10	32	409	12.8	80t	4
	Sammie Smith	1989-91	32	310	9.7	53t	1 0
	Aaron Craver	1991-94	32	304 240	9.5	28 57	
	Leroy Harris	1977-78 1992-94	32 32	192	7.5 6.0	25	0
104	James Saxon	1992-94	32 31	230	7.4	25 25	2
	Nick Giaquinto	1990-94	30	230 377	12.6	32	4
	Greg Baty J.J. Johnson	1999-01	29	182	6.3	17	0
100.	Lousaka Polite	2008-10	29	136	4.7	14	0
108	Lorenzo Booker	2003-10	28	237	8.5	22	0
	Andre Brown	1989-90	27	459	17.0	48t	5
107.	Dave Kocourek	1966	27	320	11.9	43	2
	Jesse Chatman	2005, 2007	27	161	6.0	22	0
112	Bo Roberson	1966	26	519	20.0	80t	2
	Lex Hilliard	2009-11	26	210	8.1	18	2
114	Frank Jackson	1966-67	25	439	17.6	48	3
	Don Nottingham	1973-77	25	213	8.5	29	Ö
	Ronnie Lee	1979-82, 1984-89	25	167	6.7	41	3
117	Irving Spikes	1994-97	24	185	7.7	24	2
	Gene Milton	1968-69	21	322	15.3	49	1
	Mike Williams	1992-95	21	292	13.9	29	Ö
	Scott Miller	1991-96	21	274	13.0	27	1
	Joey Haynos	2008-09	21	184	8.8	21	3
122.	Bryan Gilmore	2004-05	20	311	15.6	44t	2
	Donald Lee	2003-04	20	220	11.0	25	2
124.	Scott Schwedes	1987-90	19	370	19.5	65t	2
	Brett Perriman	1997	19	309	16.3	26	1
	Greg Jennings	2015	19	208	10.9	31	1
127.	Otto Stowe	1971-72	18	344	19.1	49	3
	Marlon Moore	2010-13	18	300	16.7	57t	2
	Yatil Green	1997-99	18	234	13.0	27	0
	Autry Denson	1999-00	18	133	7.4	28	0
	Robert Edwards	2002	18	126	7.0	14	1
	Hunter Goodwin	1999-01	18	118	6.6	14	1
	Eddie Hill	1981-84	18	106	5.9	16	1
	Benny Malone	1974-78	17	234	13.8	43	0
135.	Thurman Thomas	2000	16	117	7.3	15	1
	Abner Haynes	1967	16	100	6.3	22	0
137.	MarQueis Gray	2016	14	174	12.4	53	0
120	Tom Brown	1987-89	14	123	8.8	23	0
139.	Cookie Gilchrist	1966	13	110	8.5	22	1
	Lamar Gordon	2004	13	74	5.7	25	0
	Billy Joe	1966	13	116	8.9	67 15	1
1/12	Terry Robiskie	1980-81 1987	13 12	60 117	4.6 9.8	15 27	0
145.	John Tagliaferri	1989-91	12	88	7.0 7.3	12	0
	Marc Logan Obafemi Ayanbadejo		12	53	7.3 4.4	12	0
1/16	Jack Harper	1967-68	11	212	19.3	40	3
140.		1966-67	11	156	14.2	64	1
	John Roderick Jim Cox	1968	11	147	13.4	30	0
	Jovorskie Lane	2012	11	79	7.2	24	1
	Joe Carter	1984-86	11	66	6.0	15	0
151	Preston Carpenter	1966	10	127	12.7	42	0
131.	Steve Howell	1979-81	10	70	7.0	13	0
	Sam Price	1966-68	10	70 70	7.0	27	1
	John Avery	1998-99	10	67	6.7	27 19t	1
155	Nate Jacquet	1998-99	9	140	15.6	29	0
100.	Marcus Thigpen	2012-13	9	112	12.4	50	1
	Leland Douglas	1987	9	92	10.2	17	1
	Kenyan Drake	2016	ý 9	46	5.1	9	Ó
			•	-10	3	•	·

	PLAYER	YEARS	NO.	YDS.	AVG.	LG	TD
159.	Jeff Ogden	2000-01	8	97	12.1	18	1
	Cris Carter	2002	8	66	8.3	15	1
	Lawrence Sampleton		8	64	8.0	19	0
	David Overstreet	1983	8	55	6.9	20	2
	Lorenzo Diamond	2005	8	54	6.8	18	0
	Rick Casares	1966	8	45	5.6	20	1
165.	Bert Emanuel	2000	7	132	18.9	53t	
	Eddie Chavis	1987	7	108	15.4	27	0
	Loaird McCreary	1976-78	7	88	12.6	30	3
	Brian Manning	1997	7	85	12.1	21	0
	Bill Cronin	1966	7	83	11.9	21	1
	Michael Egnew	2012-13	7	69	9.9	14	0
	Willie Richardson	1970	7	67	9.6	27	1
470	Dominique Jones	2016	7	61	8.7	24	1
1/3.	Vince Heflin	1982-85	6	98	16.3	46t	
	Arian Foster	2016	6	78	13.0	50	0
	Jonas Gray	2015	6	72	12.0	25	0
	Armon Binns	2012-13	6	67	11.2	21	0
	Roberto Wallace	2010-11	6	62	10.3	19	0
	Stan Winfrey	1975-77	6	55	9.2	16	1
	David Lewis	1987	6	53	8.8	22	1
	Hubert Ginn	1970-75	6	47	7.8	23	0
	Cecil Collins	1999	6	32	5.3	12 10	0
	Mark Konecny Andra Franklin	1987 1981-84	6	26 15	4.3 2.5	6	1
101			5	70	14.0	20	0
104.	Damon Reilly	1987 1993-95	5	54	10.8	17	0
	Ronnie Williams Jake Stoneburner	2015	5	47	9.4	17	2
107	Mel Baker	1974	4	121	30.3	46t	
107.	Elmer Bailey	1980-81	4	105	26.3	39	0
	David Boston	2004-05	4	80	20.3	54	0
	Jabar Gaffney	2012	4	68	17.0	30	0
	Brett Carolan	1996	4	48	12.0	21	1
	Jim Braxton	1978	4	47	11.8	19	0
		2007	4	47	11.8	35	0
	Samkon Gado Tom Boutwell	1969	4	29	7.3	12	0
	Garrett Limbrick	1909	4	23	7.3 5.8	9	0
	Heath Evans	2005	4	23 17	4.3	5	0
	Jamar Martin	2003	4	15	3.8	7	0
	Charles Leigh	1971-74	4	9	2.3	7	0
100	Robert Clark	1992	3	59	19.7	45	0
177.	Gene Mingo	1966-67	3	40	13.3	9	0
	Bill Darnall	1968-69	3	38	12.7	13	0
	Orleans Darkwa	2014	2	31	10.3	17	0
	Kory Sperry	2009	3	31	10.3	13	1
	Brandon London	2008	3	30	10.0	14	0
	Leonte Carroo	2016	3	29	9.7	15t	
	Roosevelt Potts	1997	3	27	9.0	13	0
	Ernest Wilford	2008	3 3 3	25	8.3	15	0
	Darian Barnes	2005-06	3	22	7.3	13	0
	Gator Hoskins	2014	3	21	7.0	14	0
	Anthony Armstrong		3	12	4.0	7	Ö
	Leonard Henry	2002-04	3	12	4.0	7	0
	Robert Wilson	1994-96	3	8	2.7	3t	
213.	Kendall Newson	2003-05	2	55	27.5	37	0
	Ron Sellers	1973	2	54	27.0	42	0
	Mike Caterbone	1987	2	46	23.0	30	0
	Mickey Shuler	2010	2	44	22.0	28	0
	Desmond Clark	2002	2	42	21.0	26	0
	Jim Mertens	1969	2	26	13.0	15	0
	Jimmy Hines	1969	2	23	11.5	22	0
	Rich Ďiana	1982	2	21	10.5	13	0
	David Woodley	1980-83	2	21	10.5	15t	1
	Cleveland Gary	1994	2	19	9.5	11	0
	Clyde Gates	2011	2	19	9.5	11	0

	PLAYER	YEARS	NO.	YDS.	AVG.	LG	TD
	Kevin McKenzie	1999	2	18	9.0	13	0
	Charles Henry	1991	2	17	8.5	9	0
	Brian Kinchen	1988-90	2	15	7.5	12	0
	Deon Dyer	2000-02	2	14	7.0	13	0
	Cliff Russell	2005-06	2	14	7.0	9	0
	Willie Smith	1987	2	13	6.5	8	1
	Ronald Scott	1987	2	7	3.5	5	0
	Reagan Mauia	2007	2	5	2.5	5	0
	Ryan Tannehill	2012-16	2	5	2.5	9	0
	Casey Cramer	2008	2	3	1.5	2t	1
	Bob Torrey	1979	2	3	1.5	8	0
	Barry Pryor	1969-70	2	-3	-1.5	0	0
	Steve Slaton	2011	2	-3	-1.5	-1	0
237.	Bo Rather	1973, 1978	1	39	39.0	39	0
	Wes Matthews	1966	1	20	20.0	20	0
	Tom Beier	1967, 1969	1	19	19.0	19	0
	Legedu Naanee	2012	1	19	19.0	19	0
	Robert Baker	1999-02	1	17	17.0	17	0
	Mike Holmes	1976	1	11	11.0	11	0
	Damian Williams	2014	1	14	14.0	14	0
	Ricky Isom	1987	1	11	11.0	11	0
	Keith Sims	1990-97	1	9	9.0	9	0
	Knowshon Moreno	2014	1	8	8.0	8	0
	Dick Anderson	1968-77	1	8	8.0	8	0
	Ronald Bellamy	2004	1	8	8.0	8	0
	Nuu Faaola	1989	1	8	8.0	8	0
	Vick King	2004	1	8	8.0	8	0
	Jeron Mastrud	2011-12	1	8	8.0	8	0
	Vern Den Herder	1971-82	1	7	7.0	7t	1
	Aaron Halterman	2007	1	7	7.0	7	0
	Kevin Curtis	2010	1	6	6.0	6	0
	Lawrence Phillips	1997	1	6	6.0	6	0
	Isaiah Pead	2016	1	6	6.0	6	0
	George Farmer	1987 1966-67	1 1	5 4	5.0 4.0	5 4	0
	George Chesser		1	4	4.0	4	0
	Dewayne Dotson	1994-95, 1997	1	4		4	0
	Doug Easlick	2004	1	2	4.0	2	0
	Alex Holmes Frank Wainright	2005 1995-98	1	2	2.0 2.0	2 2t	1
	Will Heller	2005	1	1	1.0	2t 1t	1
	Ron Moore	1998	1	1	1.0	1	0
	Damon Huard	1997-00	1	0	0.0	0	0
	Dan Marino	1983-99	1	-6	-6.0	-6	0
267	Lee Suggs	2006	0	13	-0.0	13	0
207.	Rex Hadnot	2004-07	0	-2	_	-2	0
	Samson Satele	2007-08, 2014	0	-3	_	-3	0
	343011 341010	2007 00, 2014	Ü	Ü		J	5
SCO	ORING						

# SCORING

	PLAYER	YEARS	TD	TDR	TDP	TDRT	FG	PAT	PTS.
1.	Olindo Mare	1997-06	0	0	0	0	245	313	1048
2.	Garo Yepremian	1970-78	0	0	0	0	165	335	830
3.	Pete Stoyanovich	1989-95	0	0	0	0	176	246	774
4.	Uwe von Schamann	1979-84	0	0	0	0	101	237	540
5.	Dan Carpenter	2008-12	0	0	0	0	127	154	535
6.	Mark Clayton	1983-92	82	0	81	1	0	0	492
7.	Nat Moore	1974-86	75	1	74	0	0	0	450
8.	Mark Duper	1982-92	59	0	59	0	0	0	354
9.	Larry Csonka	1968-74,1979	57	53	4	0	0	0	342
10.	Ricky Williams	2002-03, 2005,	54	48	6	0	0	0	326#
	-	2007-10							
11.	Fuad Reveiz	1985-88	0	0	0	0	53	161	320
12.	Chris Chambers	2001-07	43	0	43	0	0	0	260#
13.	Caleb Sturgis	2013-14	0	0	0	0	55	74	239
14.	Ronnie Brown	2005-10	38	36	2	0	0	0	230#
15.	Karim Abdul-Jabbar	1996-99	34	33	1	0	0	0	204

	PLAYER	YEARS	TD	TDR	TDP	TDRT	FG	PAT	PTS.
16.	Mercury Morris	1969-75	33	29	1	3	0	0	198
	Tony Nathan	1979-87	33	16	16	1	0	0	198
	Paul Warfield	1970-74	33	0	33	0	0	0	198
	O.J. McDuffie	1993-01	32	0	29	3	0	0	194#
	Jim Kiick	1968-74	31	28	3	0	0	0	186
	Lorenzo Hampton	1985-89	28	22	6	0	0	0	168
	Andrew Franks	2015-16	0	0	0	0	29	74	161
23.	Bruce Hardy	1978-89	25 25	0 25	25 0	0	0	0	150
25.	Don Nottingham Lamar Smith	1973-77 2000-01	23	20	4	0	0	0	150 144
26.		2008-12	23	0	23	Ŏ	Ŏ	ŏ	140#
27.		1975-79	23	17	6	0	0	0	138
27.	Andra Franklin	1981-84	23	22	1	0	0	0	138
	Jim Mandich	1970-77	23	0	23	Ő	Ö	Ö	138
	Howard Twilley	1966-76	23	0	23	Ō	0	Ō	138
31.	Oronde Gadsden	1998-03	22	0	22	0	0	0	132
	Lamar Miller	2012-15	22	19	3	0	0	0	132
33.	Irving Fryar	1993-95	20	0	20	0	0	0	124##
34.	Randy McMichael	2002-06	19	0	18	1	0	0	116#
35.	Jim Jensen	1981-92	19	0	19	0	0	0	114
36.	Keith Jackson	1992-94	18	0	18	0	0	0	110#
20	Bernie Parmalee	1992-98	18	15	3	0	0	0	110#
38.		1976-83, 198 1985-89		0	18	0	0	0	108
39.		1965-89	17 17	13 0	4 17	0	0	0	102 102
// 1	Karl Noonan Keith Byars	1900-71	16	6	10	0	0	0	96
41.	Dan Johnson	1983-87	16	0	16	0	0	0	96
	Benny Malone	1974-78	16	16	0	0	0	0	96
	Sammie Smith	1989-91	16	15	1	0	0	Ö	96
45.		2014-16	15	1	13	1	Ō	Ō	94##
46.	Terry Kirby	1993-95	15	9	6	0	0	0	92#
47.	Reggie Bush	2011-12	15	12	3	0	0	0	90
	Charles Clay	2011-14	15	1	14	0	0	0	90
	Mark Higgs	1990-94	15	14	0	1	0	0	90
	Mike Wallace	2013-14	15	0	15	0	0	0	90
51.		2007	0	0	0	0	21	26	89
F 2	Joe Nedney	1996-97	0	0	0	0	18	35	89
53.	Tony Martin	1989-93,	14	0	14	0	0	0	84
	Delvin Williams	1999-00 1978-80	14	13	1	0	0	0	84
55	Daniel Thomas	2011-14	13	10	3	0	0	0	80#
56.		1978-84	13	0	13	0	0	0	78
00.	Brian Hartline	2009-14	13	1	12	Ö	Ö	Ö	78
	Joe Rose	1980-85	13	0	13	Ō	Ō	Ō	78
59.	Joe Auer	1966-67	12	5	6	1	0	0	72
	Woody Bennett	1980-88	12	9	3	0	0	0	72
	Davone Bess	2008-12	12	0	12	0	0	0	72
	Mark Ingram	1993-94	12	0	12	0	0	0	72
	Kenny Stills	2015-16	12	0	12	0	0	0	72
<i>,</i> г	Troy Stradford	1987-90	12	10	2	0	0	0	72 70##
65.	Marty Booker Karl Kremser	2004-07 1969-70	11 0	0	11 0	0	0 13	0 28	70## 67
66. 67.	Jay Fiedler	2000-04	11	11	0	0	0	20	66
68.	Gene Mingo	1966-67	0	0	0	0	11	32	65
69.	Ferrell Edmunds	1988-92	10	0	10	0	0	0	60
07.	Ted Ginn, Jr.	2007-09	10	2	5	3	0	0	60
	Travis Minor	2001-06	10	8	1	1	0	0	60
	Irving Spikes	1994-97	10	8	2	0	Ö	Ö	60
	David Woodley	1980-83	10	9	1	Ö	Ō	Ō	60
74.		1997-07, 200		0	0	9	Ō	Ō	58**
	,	2011	•						
75.	Jay Ajayi	2015-16	9	9	0	0	0	0	56#
76.	Pete Johnson	1984	9	9	0	0	0	0	54
	Dan Marino	1983-99	9	9	0	0	0	0	54
	Brandon Marshall Stan Mitchell	2010-11	9 9	0 4	9 5	0	0	0	54
	Stati Miltchell	1966-70	9	4	Э	U	0	0	54

	PLAYER		TD	TDR	TDP	TDRT	FG	PAT	PTS.
	Tony Paige	1990-92	9	3	6	0	0	0	54
	James Pruitt	1986-88,	9	0	8	1	0	0	54
		1990-91	_		_	•			
00	Freddie Solomon	1975-77	9	1	5	3	0	0	54
83.	Jimmy Keyes	1968-69	0	0	0	0	7	30	51
84.	Troy Drayton	1996-99	8 8	0 1	8 7	0	0	0	50#
0.4	James McKnight	2001-03 1987-93	8	0	8	0 0	0	0	50# 48
00.	Fred Banks	1976-79	8	7	o 1	0	0	0	46 48
	Gary Davis Rishard Matthews	2012-15	8	0	8	0	0	0	48
	Sammy Morris	2004-06	8	8	0	0	0	0	48
	Stanley Pritchett	1996-99	8	2	6	0	0	0	48
	Dion Sims	2013-16	8	0	8	0	0	0	48
	Lamar Thomas	1996-00	8	Ö	8	Ŏ	Ö	Ö	48
	Damien Williams	2014-16	8	3	5	Ö	Ö	Ö	48
94.	Doug Moreau	1966-69	6	Ō	6	Ö	1	6	45
	Marlin Briscoe	1972-74	7	0	7	0	0	0	42
	Bob Griese	1967-80	7	7	0	0	0	0	42
	Rob Konrad	1999-04	7	1	6	0	0	0	42
	DeVante Parker	2015-16	7	0	7	0	0	0	42
	Larry Seiple	1966-67	7	0	7	0	0	0	42
	Booth Lusteg	1967	0	0	0	0	7	18	39
101.	Patrick Cobbs	2006-10	6	2	4	0	0	0	36
	Leroy Harris	1977-78	6	6	0	0	0	0	36
	Ryan Tannehill	2012-16	6	6	0	0	0	0	36
	Andre Tillman	1975-78	6	0	6	0	0	0	36
10/	Tommy Vigorito	1981-85	6	2	2	2 0	0	0	36
106.	Andre Brown Lex Hilliard	1989-90 2009-11	5 5	0 2	5 2	1	0	0	30 30
	J.J. Johnson	1999-01	5	5	0	0	0	0	30
	David Martin	2007-08	5	0	5	0	0	0	30
	Jed Weaver	2000-02	5	0	5	0	0	0	30
111	Dick Anderson	1968-77	4	0	0	4	0	0	24
	Fred Barnett	1996-97	4	Ö	4	Ö	Ö	0	24
	Greg Baty	1991-94	4	Ö	4	Ö	Ö	Ö	24
	Terrell Buckley	1995-99, 2003	3 4	0	0	4	0	0	24
	Greg Camarillo	2007-09	4	0	4	0	0	0	24
	Jordan Cameron	2015-16	4	0	4	0	0	0	24
	Marv Fleming	1970-74	4	0	4	0	0	0	24
	Brandon Gibson	2013-14	4	0	4	0	0	0	24
	Jack Harper	1967-68	4	1	3	0	0	0	24
	Randal Hill	1991, 1995-96		0	4	0	0	0	24
	Cleo Lemon	2005-07	4	4	0	0	0	0	24
	Marc Logan	1989-91	4	2	0	2	0	0	24
	Leslie Shepherd	2000	4	0	4	0	0	0	24
	Zach Thomas	1996-07	4 4	0	0 4	4 0	0	0	24 24
126	Derrius Thompson Willie Beecher	2003-04 1987	0	0	0	0	3	12	21
	Eric Green	1995	3	0	3	0	0	0	20#
127.	Derek Hagan	2006-08	3	0	3	0	0	0	20#
	Jovorskie Lane	2012	3	2	1	0	0	0	20#
	Sam Madison	1997-05	3	0	Ó	3	0	0	20*
131	John Avery	1998-99	3	2	1	0	0	Ö	18
	Jack Clancy	1967-69	3	0	3	Ö	Ö	Ö	18
	Kenyan Drake	2016	3	2	Ö	1	Ö	Ö	18
	Tony Franklin	1988	0	0	0	0	4	6	18
	Samkon Gado	2007	3	3	0	0	0	0	18
	Nick Giaquinto	1980-81	3	0	2	1	0	0	18
	Hubert Ginn	1970-75	3	3	0	0	0	0	18
	Shayne Graham	2011	0	0	0	0	4	6	18
	Joey Haynos	2008-09	3	0	3	0	0	0	18
	Frank Jackson	1966-67	3 <b>3</b>	0	3	0	0	0	18
	Reshad Jones	2010-16	3	0	0	3	0	0	18
	Charles Jordan	1996-98	3	0	3	0	0	0	18
	Mike Kozlowski	1979-86	3	0	0 3	3 0	0	0	18
	Ronnie Lee	1979-82, 1984-89	3	U	3	U	0	0	18
		1704-07							

PLAYER	YEARS	TD	TDR	TDP	TDRT	FG	PAT	PTS.
Ray Lucas	2001-02	3	3	0	0	0	0	18
Loaird McCr	eary 1976-78	3	0	3	0	0	0	18
Lloyd Mump David Overs		3 3	0 1	0 2	0	0	0	18 18
Justin Peelle		3	Ó	3	0	0	0	18
Scott Schwe		3	0	2	1	0	0	18
Ronald Scott		3	3	0	0	Ō	0	18
Otto Stowe	1971-72	3	0	3	0	0	0	18
Marcus Thig		3	0	1	2	0	0	18
154. Matt Bryant	2004	0	0	0	0	3	7	16
Wes Welker	2004-06	2	0	1	1	1	1	16
156. Tim Foley 157. Mel Baker	1970-80 1974	2 2	0	0 2	2	0	0	14* 12
Charlie Baun		0	0	0	0	2	6	12
Bob Baumho		2	0	0	2	0	0	12
Jim Braxton	1978	2	2	Ö	0	0	0	12
Gary Clark	1995	2	0	2	0	0	0	12
Cecil Collins		2	2	0	0	0	0	12
Robert Edwa		2	1	1	0	0	0	12
Bryan Gilmo		2	0	2	0	0	0	12
Brent Grimes		2	0 2	0	2	0	0	12
Abner Hayne Chad Henne		2 2	2	0	0	0	0	12 12
Eddie Hill	1981-84	2	1	1	0	0	0	12
Liffort Hoble		2	Ö	Ö	2	0	0	12
Bobby Hump		2	1	1	0	0	0	12
William Juds		2	0	0	2	0	0	12
Dave Kocou		2	0	2	0	0	0	12
Donald Lee	2003-04	2	0	2	0	0	0	12
Kyle Mackey		2	2	0	0	0	0	12
Brock Marior Don McNeal		2 2	0	0	2	0	0	12 12
Jerris McPha		2	1	1	0	0	0	12
Scott Miller	1991-96	2	Ó	i	1	0	0	12
Gene Milton		2	Ö	1	1	0	0	12
Marlon Moo	re 2010-13	2	0	2	0	0	0	12
Matt Moore		2	2	0	0	0	0	12
Jeff Ogden	2000-01	2	0	1	1	0	0	12
Louis Oliver	1989-93,	2	0	0	2	0	0	12
Ed Porn	1995-96 1997-04	2	0	2	0	0	0	12
Ed Perry Sam Price	1966-68	2	1	1	0	0	0	12
Bo Robersor		2	Ö	2	0	0	0	12
Terry Robisk		2	2	0	Ö	Ö	Ö	12
Bill Śtanfill	1969-76	2	0	0	2	0	0	12
Jake Stoneb		2	0	2	0	0	0	12
Don Strock	1974-87	2	2	0	0	0	0	12
Patrick Surta		2	0	0	2	0	0	12
Troy Vincent		2 2	0	0	2	0	0	12
Jimmy Warre Dick Westmo		2	0	0	2	0	0	12 12
Stan Winfrey		2	1	1	0	0	0	12
196. Bill Gramatic		0	0	0	0	3	0	9
197. Walt Aikens		1	Ō	Ō	1	0	0	8^
Kim Bokamp		1	0	0	1	0	0	8*
Aaron Crave		1	1	0	0	0	0	8#
Billy Joe	1966	1	0	1	0	0	0	8#
Curtis Johns		1	0	0	1	0	0	8*
202. Will Allen Kiko Alonso	2006-11	1 <b>1</b>	0 <b>0</b>	0 <b>0</b>	1 <b>1</b>	0 <b>0</b>	0 <b>0</b>	6 <b>6</b>
John Beck	<b>2016</b> 2007-08	1	1	0	0	0	0	6
Don Bessillie		1	0	0	1	0	0	6
Glenn Blacky		1	0	0	1	0	0	6
Tim Bowens		1	Ö	Ö	1	Ö	0	6
J.B. Brown	1989-96	1	0	0	1	0	0	6
Bob Brudzins	ski 1981-89	1	0	0	1	0	0	6

PLAYER	YEARS	TD	TDR	TDP	TDRT	FG	PAT	PTS.
Nick Buoniconti	1969-76	1	0	0	1	0	0	6
Kevin Burnett	2011-12	1	0	0	1	0	0	6
Brett Carolan	1996	1	0	1	0	0	0	6
Leonte Carroo	2016	1	0	1	0	0	0	6
Cris Carter	2002	1	Ō	1	0	Ō	Ō	6
Joe Carter	1984-86	1	1	Ö	Õ	Ö	Ö	6
Rick Casares	1966	i	Ö	ĭ	Õ	Ö	Ö	6
Jesse Chatman	2005, 2007	1	1	Ö	Õ	Ö	Ö	6
Casey Cramer	2008	1	Ó	1	0	0	0	6
Bill Cronin	1966	1	0	i	0	0	Ö	6
Daunte Culpepper	2006	1	1	Ó	0	0	0	6
Vontae Davis	2009-11	1	Ó	0	1	0	0	6
Louis Delmas	2009-11	1	0	0	1	0	0	
		1	0	1	0	0	0	6 6
Vern Den Herder	1971-82							
Leland Douglas	1987	1	0	1	0	0	0	6
Bert Emanuel	2000	1	0	1	0	0	0	6
Frank Emanuel	1966-69	1	0	0	1	0	0	6
Tom Erlandson	1966-67	1	0	0	1	0	0	6
A.J. Feeley	2004-05	1	1	0	0	0	0	6
Cortland Finnegan	2014	1	0	0	1	0	0	6
Trent Gamble	2000-03	1	0	0	1	0	0	6
Cookie Gilchrist	1966	1	0	1	0	0	0	6
Kerry Glenn	1990-92	1	0	0	1	0	0	6
Hunter Goodwin	1999-01	1	0	1	0	0	0	6
Jakeem Grant	2016	1	0	0	1	0	0	6
Vince Heflin	1982-85	1	0	1	0	0	0	6
Will Heller	2005	1	Ō	1	0	Ö	Ō	6
Renaldo Hill	2006-08	1	Ö	Ö	1	Ö	Ö	6
Sean Hill	1994-96	i	Ö	Ö	1	Ö	Ö	6
Trell Hooper	1987	1	Ö	Ö	1	Ö	Ö	6
Steve Howell	1979-81	1	1	0	Ö	0	0	6
Ricky Isom	1987	1	1	0	0	0	0	6
Calvin Jackson	1994-99	1	Ó	0	1	0	0	6
Vestee Jackson	1991-93	1	0	0	1	0	0	6
			0	0		0		
Pete Jaquess	1966-67	1			1		0	6
Greg Jennings	2015	1	0	1	0	0	0	6
Pat Johnson	1995	1	0	0	1	0	0	6
Dominique Jones	2016	1	0	1	0	0	0	6
Robert Jones	1998-00	1	0	0	1	0	0	6
Nate Kaeding	2012	0	0	0	0	1	3	6
Chuck Klingbeil	1991-95	1	0	0	1	0	0	6
Bernie Kosar	1994-96	1	1	0	0	0	0	6
Michael Lehan	2006-08	1	0	0	1	0	0	6
Charles Leigh	1971-74	1	1	0	0	0	0	6
David Lewis	1987	1	0	1	0	0	0	6
Phillip Merling	2008-11	1	0	0	1	0	0	6
Koa Misi	2010-16	1	0	0	1	0	0	6
Kenny Mixon	1998-01	1	0	0	1	0	0	6
Knowshown Moreno	2014	1	1	0	0	0	0	6
Earl Morrall	1972-76	1	1	0	0	0	0	6
Cliff Odom	1990-93	1	0	0	1	0	0	6
Chad Pennington	2008-10	1	1	0	0	0	0	6
Brett Perriman	1997	1	0	1	0	0	0	6
Lousaka Polite	2008-10	1	1	0	Ō	Ō	Ō	6
Derrick Pope	2004-07	i	Ö	Ö	Ĭ	Ö	Ő	6
Willie Richardson	1970	1	Ö	1	0	0	Ö	6
John Roderick	1966-67	i	0	1	0	0	0	6
Jake Scott	1970-75	1	0	Ó	1	0	0	6
Scott Secules	1989-92	1	1	0	0	0	0	6
Derrick Shelby	2012-15	1	0	0	1	0	0	6
		1						
Steve Slaton	2011	-	1	0	0	0	0	6
Gerald Small	1978-83	1	0	0	1	0	0	6
Willie Smith	1987	1	0	1	0	0	0	6
Brian Sochia	1986-91	1	0	0	1	0	0	6
Kory Sperry	2009	1	0	1	0	0	0	6

	PLAYER	YEARS	TD	TDR	TDP	TDRT	FG	PAT	PTS.
	John Stofa	1966-67, 1969-70	1	1	0	0	0	0	6
	John Tagliaferri	1987	1	1	0	0	0	0	6
	Norris Thomas	1977-79	1	0	0	1	0	0	6
	Thurman Thomas	2000	1	0	1	0	0	0	6
	Bob Torrey	1979	1	1	0	0	0	0	6
	Olivier Vernon	2012-15	1	0	0	1	0	0	6
	Frank Wainright	1995-98	1	0	1	0	0	0	6
	Fulton Walker	1981-85	1	0	0	1	0	0	6
	Willie West	1966-68	1	0	0	1	0	0	6
	Jarvis Williams	1988-93	1	0	0	1	0	0	6
	Robert Wilson	1994-96	1	0	1	0	0	0	6
	Dick Wood	1966	1	1	0	0	0	0	6
	Van Tiffin	1987	0	0	0	0	0	4	4
288.	Charlie Anderson	2008-09	0	0	0	0	0	0	2*
	Kevin Carter	2005-06	0	0	0	0	0	0	2*
	Mike Charles	1983-86	0	0	0	0	0	0	2*
	A.J. Duhe	1977-84	0	0	0	0	0	0	2*
	Terrence Fede	2014-16	0	0	0	0	0	0	2*
	Larry Gordon	1976-82	0	0	0	0	0	0	2*
	Jermaine Haley	2000-02	0	0	0	0	0	0	2*
	Reggie Howard	2004-05	0	0	0	0	0	0	2*
	Sammy Knight	2003-04	0	0	0	0	0	0	2*
	Don Reese	1974-76	0	0	0	0	0	0	2*
	Cameron Wake	2009-16	0	0	0	0	0	0	2*
	George Wilson	1966	0	0	0	0	0	0	2#

<sup>\* —</sup> safety # — two point conversion  $\wedge$  — defensive two point conversion

INI	TE	D	<b>`</b>	DT		NS
ПV	1 =	πι	ᄺ	ГΙ	U	CVI

IIVI	EKCEPHONS						
	PLAYER	YEARS	NO.	YDS.	AVG.	LG	TD
1.	Jake Scott	1970-75	35	425	12.1	47	0
2.	Dick Anderson	1968-77	34	792	23.3	96t	3
3.	Sam Madison	1997-05	31	487	15.7	42	2
4.	Glenn Blackwood	1979-87	29	398	13.7	50	1
	Patrick Surtain	1998-04	29	298	10.3	43	2
6.	Louis Oliver	1989-93, 1995-96	24	569	23.7	103t	2
	Terrell Buckley	1995-99, 2003	24	425	17.7	91t	3
	William Judson	1982-89	24	368	15.3	61t	2
9.	Gerald Small	1978-83	23	378	16.4	46t	1
10.	Curtis Johnson	1970-78	22	190	8.6	34	0
	Tim Foley	1970-80	22	96	4.4	18	0
12.	Brock Marion	1998-03	20	431	21.6	100t	2
13.	Don McNeal	1980-89	18	163	9.1	30	2
14.	Zach Thomas	1996-07	17	170	10.0	34t	4
15.	J.B. Brown	1989-96	16	293	18.3	48	1
	Reshad Jones	2010-16	16	237	14.8	50	<b>3</b> 2
17.	Dick Westmoreland	1966-69	15	231	15.4	42	2
18.	Troy Vincent	1992-95	14	284	20.3	69	2
	Jarvis Williams	1988-93	14	216	15.4	42	1
	Lloyd Mumphord	1969-74	14	187	13.4	51	2
	Lyle Blackwood	1981-86	14	173	12.4	45	0
	Earnie Rhone	1975-84	14	110	7.9	16	0
23.	Brent Grimes	2013-15	13	202	15.5	94t	2
	Willie West	1966-68	13	180	13.8	32	0
	Paul Lankford	1982-91	13	89	6.8	44	0
26.	Charlie Babb	1972-79	12	141	11.8	36	0
	Brian Walker	1997-98, 2000-01	12	92	7.7	31	0
28.		1966-69	11	247	22.5	70t	1
	Vontae Davis	2009-11	9	124	13.8	28	1
30.	Mike Kozlowski	1979-86	8	172	21.5	38t	2
	Larry Gordon	1976-82	8	121	15.1	36	0
	Bob Matheson	1971-79	8	111	13.9	34	0
	Jason Taylor	1997-07, 2009, 2011		110	13.8	51t	3
	Nick Buoniconti	1969-76	8	89	11.1	24	0
	Jason Allen	2006-10	8	41	5.1	17	0

	PLAYER	YEARS	NO.	YDS.	AVG.	LG	TD
36.	Sammy Knight	2003-04	7	130	18.6	70	0
	Norris Thomas	1977-79	7	115	16.4	53t	1
	Will Allen	2006-11	7	114	16.3	32t	1
	André Goodman	2006-08	7	76	10.9	55	0
40.	Renaldo Hill	2006-08	6	91	15.2	24	0
	Yeremiah Bell	2004-11	6	89	14.8	29	0
	Kim Bokamper	1977-85	6	55	9.2	24t	1
	John Bramlett	1967-68	6	49	8.2	22	0
44.	Bob Petrella	1966-71	5	104	20.8	33	0
	Bud Brown	1984-88	5	96	19.2	53	Ō
	Neal Colzie	1979	5	86	17.2	56	0
	Mike Kolen	1970-77	5	85	17.0	29	0
	Liffort Hobley	1987-93	5	61	12.2	22	0
	Fulton Walker	1981-85	5	61	12.2	30	Ō
	Arturo Freeman	2000-04	5	59	11.8	47	0
	Sean Smith	2009-12	5	56	11.2	31	0
	Bob Brudzinski	1981-89	5	46	9.2	19	0
	Rick Volk	1977-78	5	42	8.4	24	Ō
	Nolan Carroll	2010-13	5	25	5.0	24	0
	Shawn Wooden	1996-99, 2001-04	5	25	5.0	15	0
	Doug Swift	1970-75	5	17	3.4	12	0
	Don Bessillieu	1979-81	5	13	2.6	12	Ō
58.	Calvin Jackson	1994-99	4	105	26.3	61t	1
	Lance Schulters	2005, 2007	4	78	19.5	37	0
	Tom Erlandson	1966-67	4	68	17.0	37	1
	Jimmy Wilson	2011-14	4	57	14.3	31	0
	Frank Emanuel	1966-69	4	46	12.5	24	0
	John Offerdahl	1986-93	4	44	11.0	28	0
	Tim McKyer	1990	4	40	10.0	21	0
	Randy Starks	2008-14	4	33	8.3	18	0
	Chris Clemons	2009-13	4	29	7.3	29	0
	Gene Atkins	1994-96	4	24	6.0	18	0
	Mark Brown	1983-88	4	18	4.5	13	0
	Michael Stewart	1994-96	4	11	2.8	11	0
	Dimitri Patterson	2012-13	4	7	1.8	3	0
	Tony Lippett	2015-16	4	0	0.0	0	0
72.	Vestee Jackson	1991-93	3	63	21.0	30t	1
	Ed Taylor	1979-82	3	55	18.3	44	0
	Rodney Thomas	1988-90	3	52	17.3	48	0
	Bryan Ćox	1991-95	3	38	12.7	26	0
	Travares Tillman	2005-07	3	38	12.7	22	0
	Wahoo McDaniel	1966-68	3	35	11.7	20	0
	Derrick Rodgers	1997-02	3	33	11.0	21	0
	Jerry Wilson	1996-00	3	32	10.7	19	0
	Travis Daniels	2005-07	3	31	10.3	29	0
	Steve Towle	1975-80	3	30	10.0	16	0
	Pete Jaquess	1966-67	3	27	9.0	27	1
	A.J. Duhe	1977-84	3	18	6.0	11	0
	Ed Weisacosky	1968-70	3	10	3.3	7	0
	Aubrey Beavers	1994-95	3	8	2.7	8	0
	Nate Jones	2008-09, 2011	3	0	0.0	0	0
87.	Kiko Alonso	2016	2	70	35.0	60t	1
	Donovan Rose	1986-87	2	63	31.5	36	0
	Bob Neff	1966-68	2	54	27.0	22	0
	Rusty Chambers	1976-80	2	53	26.5	49	0
	Dwight Hollier	1992-99	2	47	23.5	36	0
	Ken Ellis	1976	2	40	20.0	40	0
	Bobby Harden	1990-93	2	39	19.5	22	0
	Robert Sowell	1983-85, 1987	2	36	18.0	29	0
	Bill Stanfill	1969-76	2	32	16.0	17t	2
	Kerry Glenn	1990-92	2	31	15.5	31t	1
	Jamar Fletcher	2001-03	2	30	15.0	30	0
	Akin Ayodele	2008-09	2	29	14.5	17	0
	Byron Maxwell	2016	2	29	14.5	27	0
	Dannell Ellerbe	2013-14	2	25	12.5	16	0
	Henry Stuckey	1972-74	2	25	12.5	21	0

	PLAYER	YEARS	NO.	YDS.	AVG.	LG	TD
	George Teague	1997	2	25	12.5	23	0
	Tyrone Culver	2008-09	2	24	12.0	23	0
	Derrick Shelby	2012-15	2	24	12.0	22t	1
	Joey Porter	2007-08	2	19	9.5	14	0
	Isa Abdul-Quddus	2016	2	16	8.0	9	Ö
	Tate Randle	1987	2	16	8.0	11	0
	John McGeever	1966	2	15	7.5	15	Ö
	Tom Beier	1967, 1969	2	14	7.0	7	0
	Robert Jones	1998-00	2	14	7.0	, 14t	1
	Trell Hooper	1987	2	11	5.5	11	Ó
	Benny Sapp	2010-11	2	9	4.5	9	0
	Jeris White	1974-76	2	4	2.0	4	0
		1974-76	2	3	1.5	3	0
	Tyrone Braxton Chris Green	1991-94	2	0	0.0	0	0
	Derrick Pope	2004-07	2	0	0.0	0	0
117		2014	1	81	81.0	81t	1
117.	Louis Delmas						
	Kenny Mixon	1998-01	1	56	56.0	56t	1
	Marvin Mitchell	2011	1	55	55.0	55	0
	Walt Aikens	2014-16	1	43	43.0	43	0
	Jay Brophy	1984-86	1	41	41.0	41	0
	Jared Odrick	2010-14	1	39	39.0	39	0
	Zack Bowman	2015	1	38	38.0	38	0
	Kevin Burnett	2011-12	1	34	34.0	34t	1
	Dean Brown	1970	1	32	32.0	32	0
	Hugh Green	1985-91	1	28	28.0	28	0
	Earl Faison	1966	1	26	26.0	26	0
	Phillip Merling	2008-11	1	25	25.0	25t	1
	Vern Den Herder	1971-82	1	24	24.0	24	0
	Charles Cornelius	1977-78	1	21	21.0	21	0
	Bob Bruggers	1966-68	1	20	20.0	20	0
	Ralph Ortega	1979-80	1	17	17.0	13	0
	Jordan Phillips	2015-16	1	17	17.0	17	0
	Bacarri Rambo	2016	1	17	17.0	17	0
	Ted Davis	1970	1	15	15.0	15	0
	Karlos Dansby	2010-12	1	14	14.0	14	Ō
	Rick Graf	1987-90	1	14	14.0	14	Ö
	Shawn Lee	1990-91	i	14	14.0	14	Ö
	Cameron Wake	2009-16	1	12	12.0	12	ŏ
	Mike Hull	2015-16	i	8	8.0	8	Ö
	Richard Marshall	2012	i	7	7.0	7	0
	Jackie Shipp	1984-88	i	7	7.0	7	0
	Craig Veasey	1993-94	1	7	7.0	7	0
	Reggie Howard	2004-05	1	5	5.0	5	0
	Eric Kumerow	1988-90	1	5	5.0	5	0
	Alex Moyer	1985-86	1	4	4.0	4	0
		1999-00	1	3	3.0	3	0
	Greg Jeffries		1	3		3	
	Jack Rudolph	1966	1	ა ი	3.0		0
	Chris Singleton	1993-96		3	3.0	3	0
	Brendon Ayanbadejo	2003-04	1	2	2.0	2	0
	Larry Ball	1972-74, 1977-78	1	2	2.0	2	0
	Mike Charles	1983-86	1	2	2.0	2	0
	Channing Crowder	2005-10	1	2	2.0	2	0
	Mike Reichenbach	1990-91	1	2	2.0	2	0
	Randall Edmunds	1968-69	1	1	1.0	1	0
	Bruce Alexander	1992-93	1	0	0.0	0	0
	Bob Baumhower	1977-86	1	0	0.0	0	0
	Tim Bowens	1994-04	1	0	0.0	0	0
	Jeff Cross	1989-95	1	0	0.0	0	0
	Scott Galyon	2000-02	1	0	0.0	0	0
	Jermaine Haley	2000-02	1	0	0.0	0	0
	Neville Hewitt	2015-16	1	0	0.0	0	0
	Sean Hill	1994-96	1	Ō	0.0	0	0
	Mack Lamb	1967-68	1	Ö	0.0	Ö	Ö
	Michael Lehan	2006-08	1	Ö	0.0	Ö	Ö
	Darrell Malone	1992-94	1	Ö	0.0	Ö	0
	Bobby McCain	2015-16	1	ŏ	0.0	ŏ	ŏ
	com		•	•	5.0	•	9

PLAYER	YEARS	NO.	YDS.	AVG.	LG	TD
Brice McCain	2015	1	0	0.0	0	0
Cliff Odom	1990-93	1	0	0.0	0	0
Muhammad Oliver	1994	1	0	0.0	0	0
Vern Roberson	1977	1	0	0.0	0	0
Bryant Salter	1976	1	0	0.0	0	0
Terrance Shaw	2000	1	0	0.0	0	0
Donnie Spragan	2005-07	1	0	0.0	0	0
R.J. Stanford	2012-14	1	0	0.0	0	0
Michael Thomas	2013-16	1	0	0.0	0	0
Reggie Torbor	2008-09	1	0	0.0	0	0
Jason Trusnik	2011-14	1	0	0.0	0	0
Jay Williams	2002-04	1	0	0.0	0	0
Jeff Zgonina	2003-06	1	0	0.0	0	0
Daryl Gardener	1996-01	1	-1	-1.0	-1	0

# **SACKS**

PLAYER	YEARS	NO.		PLAYER	YEARS	NO.
1. Jason Taylor	1997-07,'09,	′11 131.0	6.	Jeff Cross	1988-95	59.5
2. Cameron Wake	2009-16	81.5	7.	Trace Armstrong	1995-00	56.5
3. Bill Stanfill	1969-76	67.5	8.	Bob Baumhower	1977-86	39.5
4. Doug Betters	1978-87	65.5		Kim Bokamper	1977-85	39.5
5. Vern Den Herder	1971-82	64.0	10.	A.J. Duhe	1977-84	38.5

# KICKOFF RETURNS (Yards)

	PLAYER	YEARS	NO.	YDS.	AVG.	LG	TD
1.	Wes Welker	2004-06	166	3756	22.6	95t	1
2.	Ted Ginn, Jr.	2007-09	147	3386	23.0	101t	2
3.	Mercury Morris	1969-75	111	2947	26.5	105t	3
4.	Fulton Walker	1981-85	123	2944	23.9	90t	1
5.	Brock Marion	1998-03	107	2517	23.5	93	0
6.	O.J. McDuffie	1993-01	92	2103	22.9	48	0
7.	Irving Spikes	1994-97	89	2058	23.1	59	0
	Lorenzo Hampton	1985-89	96	2025	21.1	46	0
9.	Marcus Thigpen	2012-13	77	1910	24.8	96t	1
	Travis Minor	2001-06	84	1837	21.9	66	0

# **PUNT RETURNS (Yards)**

	PLAYER	YEARS	NO.	FC	YDS.	AVG.	LG	TD
1.	Jake Scott	1970-75	127	55	1330	10.5	77t	1
2.	Wes Welker	2004-06	127	64	1232	9.7	71	0
3.	Davone Bess	2008-12	115	85	1196	10.4	47	0
4.	O.J. McDuffie	1993-01	127	91	1127	8.9	72t	2
5.	Tom Vigorito	1981-85	79	22	830	10.5	87t	2
6.	Freddie Solomon	1975-77	71	5	810	11.4	79t	2
	Scott Schwedes	1987-90	75	18	732	9.8	70t	1
8.	Jarvis Landry	2014-16	77	50	723	9.4	69t	1
9.	Jeff Ogden	2000-01	51	22	700	13.7	81t	1
10.	Marcus Thigpen	2012-13	60	26	580	9.7	72t	1

# **DOLPHINS FATHER-SON COMBINATIONS**

There have been three father-son coaching tandems in Dolphins history. Most recently, Jeremiah Washburn coached with his father, Jim Washburn, on the 2016 staff. Earlier, both Dave Shula (1982-88) and Mike Shula (1991-92, 2000-02) coached under their father, Don. In 2005, DT Randy Crowder (1974-76) and LB Channing Crowder (2005-10) became the third father-son combination to play for the Dolphins in franchise history. They joined the Barbers, which included linebacker Rudy (1968) and fullback Kantroy (1999), and the Grieses, which consisted of Bob (1967-80) and Brian (2003), both quarterbacks. The Crowders were the first father-son tandem to both be drafted by the Dolphins, as Randy was taken in the sixth round in 1974 and Channing was selected in the third round in 2005. In addition, quarterback George Wilson, Jr., played with the Dolphins in 1966 under his father, George, Sr., who was the team's head coach.

# TOP 20 SEASON LEADERS

	RUSHING YARDS						
	NAME	YEAR	YARDS				
1.	Ricky Williams	2002	1853				
2.	Ricky Williams	2003	1372				
3.	Jay Ajayi	2016	1272				
4. 5.	Delvin Williams	1978 2000	1258				
5. 6.	Lamar Smith Ricky Williams	2009	1139 1121				
7.	Larry Csonka	1972	1117				
8.	Karim Abdul-Jabbar	1996	1116				
9.	Lamar Miller	2014	1099				
10.	Reggie Bush	2011	1086				
11. 12.	Larry Csonka Ronnie Brown	1971 2006	1051 1008				
13.	Larry Csonka	1973	1003				
14.	Mercury Morris	1972	1000				
15.	Reggie Bush	2012	986				
16.	Lamar Smith	2001	968				
17.	Karim Abdul-Jabbar	1998	960				
18. 19.	Mercury Morris Ronnie Brown	1973 2008	954 916				
20.	Mark Higgs	1992	915				
		PASSING YARDS	· · · · · · · · · · · · · · · · · · ·				
	NAME	YEAR	YARDS				
1.	Dan Marino	1984	5084				
2.	Dan Marino	1986	4746				
3.	Dan Marino	1994	4453				
4.	Dan Marino	1988 2015	4434				
5. 6.	Ryan Tannehill Dan Marino	1985	4208 4137				
7.	Dan Marino	1992	4116				
8.	Ryan Tannehill	2014	4045				
9.	Dan Marino	1989	3997				
10.	Dan Marino	1991	3970				
11. 12.	Ryan Tannehill Dan Marino	2013 1997	3913 3780				
13.	Dan Marino	1995	3668				
14.	Chad Pennington	2008	3653				
15.	Dan Marino	1990	3563				
16.	Dan Marino	1998	3497				
17.	Chad Henne	2010	3301				
18. 19.	Ryan Tannehill Jay Fiedler	2012 2001	3294 3290				
20.	Dan Marino	1987	3245				
		PASSING TOUCHDOWNS					
	NAME	YEAR	TOUCHDOWNS				
1.	Dan Marino	1984	48				
2.	Dan Marino	1986	44				
3.	Dan Marino	1985	30				
г	Dan Marino	1994	30				
5. 6.	Dan Marino Ryan Tannehill	1988 2014	28 27				
o. 7.	Dan Marino	1987	26				
8.	Dan Marino	1991	25				
9.	Dan Marino	1989	24				
	Dan Marino	1992	24				
	Dan Marino	1995	24				
	Ryan Tannehill	2013 2015	24 24				
	Ryan Tannehill	2015	24				

	NAME	YEAR	TOUCHDOWNS
14.	Dan Marino	1998	23
15.	Bob Griese	1977	22
16.	Bob Griese	1968	21
	Dan Marino	1990	21
18.	Dan Marino	1983	20
	Jay Fiedler	2001	20
20.	Bob Griese	1971	19
	Chad Pennington	2008	19
	Ryan Tannehill	2016	19

	Jarvis Landrý       2016       94         O.J. McDuffie       1998       90         Mark Clayton       1988       86         Brandon Marshall       2010       86         Jarvis Landry       2014       84         Chris Chambers       2005       82         Brandon Marshall       2011       81         Davone Bess       2010       79         O.J. McDuffie       1997       76         Davone Bess       2009       76         Brian Hartline       2013       76				
	NAME	YEAR	RECEPTIONS		
1.	Jarvis Landry	2015	110		
2.	Jarvis Landry	2016	94		
3.	O.J. McDuffie	1998	90		
4.	Mark Clayton	1988	86		
	Brandon Marshall	2010	86		
6.	Jarvis Landry	2014	84		
7.	Chris Chambers	2005	82		
8.	Brandon Marshall	2011	81		
9.	Davone Bess	2010	79		
10.	O.J. McDuffie	1997	76		
	Davone Bess	2009	76		
	Brian Hartline	2013	76		
13.	Terry Kirby (RB)	1993	75		
14.	O.J. McDuffie	1996	74		
	Brian Hartline	2012	74		
16.	Mark Clayton	1984	73		
	Irving Fryar	1994	73		
	Randy McMichael (TE)	2004	73		
	Mike Wallace	2013	73		
20.	Tony Nathan (RB)	1985	72		

# RECEIVING YARDS

	NAME	YEAR	YARDS
1.	Mark Clayton	1984	1389
2.	Mark Duper	1986	1313
3.	Mark Duper	1984	1306
4.	Irving Fryar	1994	1270
5.	Brandon Marshall	2011	1214
6.	Jarvis Landry	2015	1157
7.	Mark Clayton	1986	1150
8.	Jarvis Landry	2016	1136
9.	Mark Clayton	1988	1129
10.	Chris Chambers	2005	1118
11.	Mark Duper	1991	1085
12.	Brian Hartline	2012	1083
13.	Mark Clayton	1991	1053
14.	O.J. McDuffie	1998	1050
15.	Tony Martin	1999	1037
16.	Brian Hartline	2013	1016
17.	Brandon Marshall	2010	1014
18.	Mark Clayton	1989	1011
19.	Irving Fryar	1993	1010
20.	Mark Duper	1983	1003

# POINTS

	NAME	YEAR	POINTS
1.	Olindo Mare	1999	144
2.	Caleb Sturgis	2014	128
3.	Pete Stoyanovich	1992	124
4.	Pete Stoyanovich	1991	121
5.	Pete Stoyanovich	1995	118
6.	Garo Yepremian	1971	117
	Olindo Mare	1997	117
	Olindo Mare	2000	117

	NAME	YEAR	POINTS
9.	Fuad Reveiz	1985	116
10.	Garo Yepremian	1972	115
	Dan Carpenter	2010	115
12.	Olindo Mare	2002	114
13.	Garo Yepremian	1973	113
1 [	Dan Carpenter	2011	113
15. 16.	Dan Carpenter	2009 2013	112 111
17.	Caleb Sturgis Uwe von Schamann	1981	109
17.	Pete Stoyanovich	1993	109
19.	Mark Clayton	1984	108
	Olindo Mare	2005	108
		SACKS	
	NAME	YEAR	SACKS
1.	Bill Stanfill	1973	18.5
	Jason_Taylor	2002	18.5
3.	Joey Porter	2008	17.5
4.	Trace Armstrong	2000	16.5
5.	Doug Betters	1983	16.0
6.	Adewale Ogunleye Cameron Wake	2003 2012	15.0 15.0
8.	Jason Taylor	2012	14.5
9.	Doug Betters	1984	14.0
٧.	Bryan Cox	1992	14.0
	Cameron Wake	2010	14.0
12.	Jason Taylor	2006	13.5
13.	Jason Taylor	2003	13.0
14.	Trace Armstrong	1996	12.0
	Jason Taylor	2005	12.0
16.	Jeff Cross	1990	11.5
	Olivier Vernon	2013	11.5
	Cameron Wake	2014	11.5
20	Cameron Wake	2016	11.5
20.	Mel Branch	1968 1975	11.0
	Vern Den Herder Jason Taylor	2007	11.0 11.0
	•	TACKLES	
	NAME	YEAR	TACKLES
1.	Steve Towle	1976	217
2.	Zach Thomas	2002	195
3.	Zach Thomas	2003	184
4.	Zach Thomas	1996	180
	Zach Thomas	2001	180
6.	Rusty Chambers	1979	178
7.	Earnie Rhone	1981	171
8.	Zach Thomas	2004	168
9. 10.	Zach Thomas Zach Thomas	1999 2005	167 166
10.	Zach Thomas Zach Thomas	2005 2006	165
12.	Steve Towle	1975	164
13.	Nick Buoniconti	1973	162
14.	Zach Thomas	1998	160
15.	Rusty Chambers	1978	151
16.	Zach Thomas	1997	149
17.	Bryan Cox	1994	147
18.	Nick Buoniconti	1972	146
	Bob Baumhower	1979	146
20	Nick Buoniconti	1970	1/15

1970

20.

Nick Buoniconti

145

# **DOLPHINS OUTSTANDING PERFORMANCES**

300-PLUS PASSING YARDS									
PLAYER	DATE	OPPONENT	ATT.	COMP.	YDS.	TD	INT.	LG	
Dan Marino	10/23/88	N.Y. JETS	60	35	521	3	5	56	
Dan Marino Dan Marino	9/4/94 12/2/84	NEW ENGLAND L.A. RAIDERS	42 57	23 35	473 470	5 4	1 2	64t 64	
Dan Marino	10/1/95	at Cincinnati	48	33	450	2	1	58	
Dan Marino	9/21/86	at N.Y. Jets	50	30	448	6	2	46t	
Dan Marino	9/25/94	at Minnesota	54	29	431	3	3	43	
Ryan Tannehill	9/30/12	at Arizona	41	26	431	1	2	80t	
Dan Marino	9/30/84	at St. Louis	36	24	429	3	0	51	
Dan Marino Dan Marino	9/24/89 11/4/84	N.Y. JETS at N.Y. Jets	55 42	33 23	427 422	3 2	2	43t 54	
* Dan Marino	12/30/95	at Buffalo	42 64	33	422	2	3	45t	
* Dan Marino	1/6/85	PITTSBURGH	32	21	421	4	1	41	
Chad Henne	9/12/11	<b>NEW ENGLAND</b>	49	30	416	2	1	31	
Joey Harrington	10/22/06	GREEN BAY	62	33	414	2	3	44	
David Woodley	10/25/81	at Dallas	37	21	408	3	5	69t	
Dan Marino	12/9/84	at Indianapolis	41	29 39	404	4 4	1	42 39	
Dan Marino Dan Marino	11/16/86 12/12/88	at Buffalo CLEVELAND	54 50	39 30	404 404	4	3	39 46	
* Don Strock	1/2/82	SAN DIEGO	43	29	403	4	1	50t	
Dan Marino	12/14/86	at L.A. Rams	46	29	403	5	i	69t	
Ryan Tannehill	12/21/14	MINNESOTA	47	35	396	4	1	41	
Dan Marino	12/20/87	WASHINGTON	50	22	393	3	1	59t	
Dan Marino	10/10/99	at Indianapolis	38	25	393	2	0	62	
Dan Marino	9/29/85	at Denver	43	25	390	3	0	73	
Dan Marino Ryan Tannehill	11/23/97 9/18/16	at New England at New England	60 45	38 32	389 387	0 2	3 2	27 33	
Dan Marino	12/13/87	at Philadelphia	39	25	376	3	1	54	
Dan Marino	10/12/97	at N.Y. Jets	38	27	372	2	Ö	36t	
Bernie Kosar	10/15/95	at New Orleans	42	29	368	3	2	31t	
Dan Marino	12/9/90	PHILADELPHIA	54	27	365	2	0	37	
Steve DeBerg	12/5/93	N.Y. GIANTS	41	26	365	1	2	44	
Chad Henne Dan Marino	9/26/10 11/10/85	N.Y. JETS	44 37	26 21	363 362	2	1 3	40	
Gus Frerotte	11/10/65	N.Y. JETS NEW ENGLAND	37 47	25	362 360	2	3 1	60 47	
Dan Marino	11/6/88	at New England	51	29	359	1	2	32	
Dan Marino	11/12/89	at N.Y. Jets	34	18	359	3	2	78t	
Dan Marino	11/27/94	at N.Y. Jets	44	31	359	4	2	28t	
Ryan Tannehill	9/20/15	at Jacksonville	44	30	359	2	0	48	
Dan Marino	10/25/92	INDIANAPOLIS	45	25	355	2	3	48t	
Dan Marino Dan Marino	12/21/98 11/27/88	DENVER at N.Y. Jets	38 35	23 17	355 353	4 5	1	56t 80t	
Ryan Tannehill	11/27/00	at N.Y. Jets	58	33	351	3	1	40	
Ryan Tannehill	1/3/16	NEW ENGLAND	38	25	350	2	Ö	46	
Bob Griese	11/20/78	at Houston	33	23	349	2	1	47	
Chad Henne	12/20/09	at Tennessee	46	29	349	1	3	57	
Ryan Tannehill	12/14/14	at New England	47	29	346	1	2	50	
Dan Marino	12/8/85 10/31/93	at Green Bay KANSAS CITY	44 33	30 22	345 344	5 3	1 0	61 77t	
Scott Mitchell Steve DeBerg	10/31/93	PITTSBURGH	33 44	27	344	3 1	2	47	
Dan Marino	12/3/95	ATLANTA	50	35	343	2	2	32	
Chad Pennington	11/23/08	NEW ENGLAND	41	24	341	3	1	46	
Dan Marino	12/17/84	DALLAS	40	23	340	4	2	63	
Dan Marino	12/24/89	KANSAS CITY	47	28	339	3	1	35	
Dan Marino	11/18/84	at San Diego	41	28	338	2	1	32	
Dan Marino Chad Henne	10/12/86 12/6/09	BUFFALO NEW ENGLAND	41 52	24 29	337 335	1 2	1 1	39 29	
Dan Marino	10/22/89	GREEN BAY	3Z 37	24	333	2	2	29 61	
Dan Marino	11/12/95	NEW ENGLAND	37	27	333	2	2	31t	
Dan Marino	11/1/87	PITTSBURGH	31	25	332	4	2	50t	
Ryan Tannehill	12/1/13	at N.Y. Jets	43	28	331	2	1	31t	
Dan Marino	11/17/85	at Indianapolis	37	22	330	1	0	42	

PLAYER	DATE	OPPONENT	ATT.	COMP.	YDS.	TD	INT.	LG
Dan Marino	9/15/85	INDIANAPOLIS	48	29	329	2	0	26
Dan Marino	10/16/88	SAN DIEGO	45	26	329	1	0	51
Ryan Tannehill	12/27/15	INDIANAPOLIS	38	26	329	0	1	49
Jay Fiedler	12/28/03	N.Y. JETS	29	21	328	ī	1	59
Bob Griese	9/14/69	at Cincinnati	39	19	327	1	2	50
Dan Marino	11/18/91	BUFFALO	42	23	326	2	2	41
Dan Marino	9/7/97	TENNESSEE	43	24	324	0	0	50
* Dan Marino	1/12/91	at Buffalo	49	23	323	3	2	64t
Dan Marino	10/12/98	at Jacksonville	49	30	323	2	1	28
Don Strock	12/15/79	N.Y. JETS	41	26	322	1	2	38
Dan Marino	10/9/83	BUFFALO	29	19	322	3	2	63
Dan Marino	9/14/92	at Cleveland	35	25	322	1	0	47
Dan Marino	12/27/99	N.Y. JETS	52	29	322	3	3	32t
Chad Henne	12/27/09	HOUSTON	55	35	322	1	1	35
Dan Marino	10/14/84	HOUSTON	32	25	321	3	0	32
Dan Marino	10/6/91	at New England	38	25	321	2	0	34
Dan Marino	11/16/92	BUFFALO	33	22	321	2	1	55
Dan Marino	12/13/98	N.Y. JETS	57	30	321	1	1	31
Dan Marino	12/27/98	at Atlanta	36	21	320	1	2	50
Jay Fiedler	12/22/01	at New England	37	21	320	1	0	44
Ryan Tannehill	9/15/13	at Indianapolis	34	23	319	1	0	67
Ryan Tannehill	9/25/16	CLEVELAND	39	25	319	3	2	42t
**Dan Marino	1/20/85	vs. San Francisco	50	29	318	1	2	30
Trent Green	9/23/07	at N.Y. Jets	36	23	318	1	1	43
Dan Marino	10/21/84	at New England	39	24	316	4	1	28
Cleo Lemon	12/16/07	BALTIMORE	39	23	315	1	0	64t
Chad Pennington	10/26/08	BALTIMORE	30	22	314	1	0	64
Dan Marino	12/5/99	INDIANAPOLIS	38	24	313	3	1	33t
Dan Marino	11/20/94	at Pittsburgh	45	31	312	1	1	45
Ryan Tannehill	12/15/13	NEW ENGLAND	37	25	312	3	0	39t
Dan Marino	9/2/84	at Washington	28	21	311	5	0	74
Dan Marino	12/4/94	BUFFALO	42	25	311	3	3	45t
Dan Marino	12/7/97	DETROIT	39	24	310	2	1	27t
Jay Fiedler	9/29/02	at Kansas City	45	29	310	1	4	38
Ryan Tannehill	11/24/13	CAROLINA	42	28	310	1	1	57
David Woodley	9/27/81	at Baltimore	30	19	309	2	0	48
John Stofa	12/18/66	HOUSTON	38	22	307	4	2	48t
Dan Marino	12/1/91	TAMPA BAY	32	20	307	2	0	51
Chad Henne	11/28/10	at Oakland	30	17	307	2	1	57t
Ryan Tannehill	10/6/13	BALTIMORE	40	21	307	1	0	49
Ryan Tannehill	11/8/15	at Buffalo	35	26	307	0	0	46
Bob Griese	10/17/76	Kansas City	35	25	306	1	2	39
Chad Henne	10/4/10	NEW ENGLAND	38	28	305	2	3	28t
Dan Marino	12/4/88	INDIANAPOLIS	32	26	304	3	1	55
Dan Marino	11/30/86	ATLANTA	40	20	303	2	4	54t
Dan Marino	10/25/87	BUFFALO	36	24	303	4	0	25t
A.J. Feeley	12/5/04	BUFFALO	51	25	303	3	5	36
Dan Marino	10/20/85	TAMPA BAY	39	27	302	3	1	42
Dan Marino	9/28/86	SAN FRANCISCO		27	301	1	4	24
Dan Marino	12/10/89	NEW ENGLAND	32	21	300	0	1	36
Ryan Tannehill	10/29/15	at New England	44	28	300	0	2	29

# 100-PLUS RECEIVING YARDS

				_		
PLAYER	DATE	OPPONENT	NO.	YDS.	TD	LG
Brian Hartline	9/30/12	at Arizona	12	253	1	80t
Chris Chambers	12/4/05	BUFFALO	15	238	1	57
Mark Duper	11/10/85	N.Y. JETS	8	217	2	60t
Irving Fryar	9/4/94	<b>NEW ENGLAND</b>	5	211	3	54t
Nat Moore	10/4/81	N.Y. JETS	7	210	2	52
Mark Duper	10/9/83	BUFFALO	7	202	2	63
Duriel Harris	10/28/79	GREEN BAY	10	180	1	37t
Mark Duper	9/2/84	at Washington	6	178	2	74t
Mark Clayton	12/2/84	L.A. RAIDĒRS	9	177	2	64t
Ted Ginn, Jr.	10/26/08	BUFFALO	7	175	0	64
Mark Clayton	9/21/86	at N.Y. Jets	8	174	1	42
Mark Duper	9/23/84	INDIANAPOLIS	7	173	2	80t

PLAYER	DATE	OPPONENT	NO.	YDS.	TD	LG
Mark Duper	12/20/87	WASHINGTON	6	170	3	59t
Tony Martin	10/10/99	at Indianapolis	10	166	1	40
Brandon Marshall	9/26/10	N.Y. JETS	10	166	1	40
Duriel Harris	10/25/81	at Dallas	6	165	0	45
Jarvis Landry	11/29/15	at N.Y. Jets	13	165	1	40
Jimmy Cefalo	10/25/81	at Dallas	5	164	1	69t
Mark Duper	9/30/84	at St. Louis	8	164	0	51
Bo Roberson	12/4/66	at Denver	6	161	0	71
Irving Fryar	9/25/94	at Minnesota	6	160	0	43
Paul Warfield	11/14/71	PITTSBURGH	3	158	3	86t
Mark Duper	11/4/84	at N.Y. Jets	7 7	155	0 2	54
Mark Duper	9/21/86 12/30/95	at N.Y. Jets at Buffalo	11	154 154	1	46t 31
* O.J. McDuffie	10/23/88	N.Y. JETS	10	153	2	45t
Mark Clayton Oronde Gadsden	12/27/98	at Atlanta	9	153	0	50
Chris Chambers	12/28/03	N.Y. JETS	9	153	1	24
Mark Clayton	12/17/84	DALLAS	4	150	3	63t
* Mark Duper	1/6/85	PITTSBURGH	5	148	2	41t
Terry Kirby	12/19/93	BUFFALO	9	148	1	30t
Paul Warfield	9/19/71	at Denver	6	146	1	36
Chris Chambers	1/2/05	at Baltimore	4	146	1	76t
Duriel Harris	11/8/81	at New England	8	145	Ö	55
Mark Duper	12/14/86	at L.A. Rams	5	145	3	69t
Nat Moore	12/17/77	BUFFALO	5	144	1	67
Mark Clayton	9/30/84	at St. Louis	5	143	1	42
Mark Clayton	9/7/86	at San Diego	5	143	2	49t
Brandon Marshall	12/24/11	at New England	6	143	1	47
Otto Stowe	11/27/72	ST. LOUIS	6	140	2	37t
* Paul Warfield	12/25/71	at Kansas City	7	140	0	42
Paul Warfield	11/17/74	BUFFALO	4	139	1	54
Fred Barnett	12/8/96	N.Y. GIANTS	4	139	0	66
Brandon Marshall	9/12/11	NEW ENGLAND	7	139	0	31
Mark Clayton	9/1/91	at Buffalo	6	138	2	43t
Chris Chambers	12/15/02	OAKLAND	7	138	0	40
Patrick Cobbs	10/12/08	at Houston	3	138	2	80t
O.J. McDuffie	10/27/97	CHICAGO	7	137	0	55
Lamar Thomas	12/21/98	DENVER	6	136	3	56t
O.J. McDuffie	9/7/97	TENNESSEE	8	135	0	50
Jarvis Landry	9/18/16	at New England	10	135	0	33
Mark Duper	10/30/83	L.A. RAMS	7 7	134 134	1 1	46t 43t
Mark Duper Paul Warfield	12/9/91 12/10/72	CINCINNATI at N.Y. Giants	4	132	1	43t 44
Mark Duper	10/23/88	N Y. JETS	6	132	Ó	56
O.J. McDuffie	11/8/98	INDIANAPOLIS	9	132	2	61t
Mark Duper	10/15/89	at Cincinnati	5	129	0	41
Davone Bess	11/25/12	SEATTLE	7	129	0	39
Bo Roberson	9/18/66	at Buffalo	5	128	1	54t
Marlin Briscoe	11/12/72	NEW ENGLAND	4	128	2	51t
Mark Clayton	12/3/89	at Kansas City	9	128	1	47
Chris Chambers	10/24/04	ST. LOUIS	3	128	1	71t
Duriel Harris	10/9/77	at Baltimore	4	127	0	47
Nat Moore	9/30/79	at N.Y. Jets	8	127	1	36
Mark Clayton	12/9/84	at Indianapolis	9	127	1	32
Brandon Marshall	10/17/10	at Green Bay	10	127	0	23
Brian Hartline	12/1/13	at N.Y. Jets	9	127	1	31t
Mike Wallace	11/24/13	CAROLINA	5	127	1	57
Jack Clancy	12/3/67	at Houston	7	126	1	44t
* Paul Warfield	1/2/72	BALTIMORE	2	125	1	75t
Mark Clayton	11/12/89	at N.Y. Jets	4	125	1	78t
Mark Duper	10/7/90	N.Y. JETS	5	125	2	69t
Howard Twilley	11/3/68	at San Diego	7	124	1	38
Nat Moore	10/10/76	at Baltimore	3	124	1	67t
Chris Chambers	12/22/01	at New England	7	124	0	44
Mark Duper	9/13/87	at New England	9	123	2	26
Oronde Gadsden	10/10/99	at Indianapolis	4 7	123 123	1	62 45
Marty Booker	10/10/04	at New England	7	123	0 0	45 21
Davone Bess	9/30/12	at Arizona	/	123	U	۷1

PLAYER	DATE	OPPONENT	NO.	YDS.	TD	LG
Paul Warfield	10/10/70	at N.Y. Jets	5	122	1	40
Mark Clayton	11/3/85	at New England	7	122	0	39
Mark Clayton	10/29/89	at Buffalo	7	122	1	44t
Mel Baker	12/15/74	NEW ENGLAND	4	121	2	46t
Nat Moore	9/23/79	CHICAGO	5	121	0	36
Mark Duper	11/20/83	BALTIMORE	5	121	1	85t
O.J. McDuffie	10/20/96	at Philadelphia	7	121	2	36
Chris Chambers	12/11/05	at San Diego	8	121	2	35t
Chris Chambers	12/3/06	JACKSONVILLE	8	121	0	46
Paul Warfield	10/3/70	OAKLAND	3	120	2	54t
Tony Nathan	9/29/85	at Denver	10	120	0	73
Tony Martin	9/10/00	at Minnesota	6	120	Ö	44
Rishard Matthews	11/11/13	at Tampa Bay	11	120	2	19t
Jarvis Landry	9/25/16	CLEVELAND	7	120	1	42t
Duriel Harris	11/18/79	at Cleveland	4	119	Ô	51
Fred Banks	12/10/89	NEW ENGLAND	6	119	0	36
Oronde Gadsden	10/23/00	at N.Y. Jets	7	119	Ō	29
Tony Nathan	9/28/80	NEW ORLEANS	7	118	Ō	22
Mark Duper	10/16/88	SAN DIEGO	7	118	1	51
Fred Banks	12/12/88	CLEVELAND	6	118	Ö	46
* O.J. McDuffie	1/9/99	at Denver	9	118	Ö	23
Tony Martin	10/17/99	at New England	7	118	1	69t
Chris Chambers	9/7/03	HOUSTON	7	118	2	57t
Duriel Harris	9/9/79	SEATTLE	5	117	Ō	51
* Mark Duper	12/31/83	SEATTLE	9	117	1	32t
Ferrell Edmunds	11/27/88	at N.Y. Jets	2	117	i	80t
Mark Ingram	11/27/94	at N.Y. Jets	9	117	4	28t
Davone Bess	12/6/09	NEW ENGLAND	10	117	1	19
Duriel Harris	11/12/76	BALTIMORE	5	116	Ö	44
Duriel Harris	11/25/79	at Baltimore	7	116	2	31t
Mark Clayton	11/27/88	at N.Y. Jets	7	116	2	31t
Oronde Gadsden	11/25/01	at Buffalo	8	116	Ō	42
Mark Duper	11/30/86	ATLANTA	4	115	1	54t
Marty Booker	11/23/06	at Detroit	7	115	2	48
Mike Wallace	9/15/13	at Indianapolis	9	115	1	34
Rishard Matthews		at Jacksonville	6	115	Ô	48
Jack Clancy	11/19/67	at Oakland	8	114	0	39
Nat Moore	9/25/77	at San Francisco	3	114	2	73t
Duriel Harris	11/30/81	PHILADELPHIA	9	114	1	39
* Tony Nathan	1/2/82	SAN DIEGO	9	114	1	32
Freddie Solomon	12/5/76	BUFFALO	5	114	1	53t
* Tony Nathan	1/6/85	PITTSBURGH	8	114	0	30
Oronde Gadsden	1/2/00	at Washington	9	114	1	26
Brian Hartline	9/8/13	at Cleveland	9	114	1	34t
Charles Clay	12/21/14	MINNESOTA	6	114	0	41
Joe Auer	9/17/67	DENVER	2	113	1	68t
Marlin Briscoe	9/15/74	at New England	9	113	1	20
Nat Moore	11/2/75	at Chicago	4	113	1	79t
Mark Duper	9/24/89	N.Y. JETS	6	113	0	26
* Mark Duper	1/12/91	at Buffalo	3	113	1	64t
Irving Fryar	11/20/94	at Pittsburgh	6	113	0	45
Irving Fryar	9/10/95	at New England	3	113	2	67t
Chris Chambers	11/11/01	at Indianapolis	3	113	2	74t
Rishard Matthews	9/27/15	BUFFALO <sup>'</sup>	6	113	2	46t
Irving Fryar	11/13/94	CHICAGO	9	112	0	21
James McKnight	11/24/02	SAN DIEGO	3	111	1	77
Davone Bess	11/28/10	at Oakland	6	111	0	29
Greg Camarillo	11/2/08	at Denver	11	111	0	23
Brian Hartline	9/16/12	OAKLAND	9	111	0	21
Jarvis Landry	12/27/15	INDIANAPOLIS	7	111	0	26
Frank Jacksón	12/18/66	HOUSTON	4	110	1	48t
Mark Clayton	10/7/84	at Pittsburgh	5	110	0	33
Mark Duper	11/2/86	HOUSTOŇ	2	110	1	85t
Jim Jensen	11/6/88	at New England	12	110	0	17
Scott Schwedes	12/18/88	at Pittsburgh	4	110	0	42
Tony Martin	10/4/93	WASHINGTON	4	110	1	80t
Irving Fryar	12/4/94	BUFFALO	5	110	2	45t

PLAYER	DATE	OPPONENT	NO.	YDS.	TD	LG
Irving Fryar	9/3/95	N.Y. JETS	5	110	2	50t
O.J. McDuffie	11/23/97	at New England	9	110	0	27
Marty Booker	10/22/06	GREEN BAY	7	110	1	40
Greg Camarillo	12/13/09	at Jacksonville	7	110	0	24
Jarvis Landry	9/20/15	at Jacksonville	8	110	0	36
Jim Kiick	10/26/69	BUFFALO	3	109	1	53t
Duriel Harris	9/11/83	NEW ENGLAND	4 5	109	1	64t 69t
Nat Moore	9/29/85 10/19/86	at Denver L.A. RAIDERS	4	109 109	1 1	68t
Mark Clayton Mark Duper	11/16/86	at Buffalo	7	109	1	27t
* Keith Jackson	1/8/95	at San Diego	8	109	2	31
Tony Martin	12/5/99	INDIANAPOLIS	6	109	1	33t
Chris Chambers	9/16/07	DALLAS	9	109	Ó	24
Greg Camarillo	12/16/07	BALTIMORE	3	109	1	64t
Brandon Marshall	10/17/11	at N.Y. Jets	6	109	0	46
Charles Clay	9/15/13	at Indianapolis	5	109	0	67
Paul Warfield	10/31/71	at L.A. Rams	3	108	1	74t
Mark Clayton	12/12/88	CLEVELAND	8	108	2	21
O.J. McDuffie	11/6/94	INDIANAPOLIS	7	108	1	28t
Ted Ginn, Jr.	9/21/09	INDIANAPOLIS	11	108	0	21
Jarvis Landry	12/17/16	at N.Y. Jets	3	108	1	66t
Mark Duper	12/2/85	CHICAGO	5	107	0	52
Scott Schwedes	11/12/89	at N.Y. Jets	3 7	107	1	65t
Terry Kirby Anthony Fasano	12/13/93 11/14/10	PITTSBURGH TENNESSEE	5	107 107	0 1	47 31
Brian Hartline	11/4/12	at Indianapolis	8	107	Ó	35
Larry Seiple	11/16/69	at Buffalo	8	106	0	25
Nat Moore	10/17/76	KANSAS CITY	5	106	0	39
* Duriel Harris	1/2/82	SAN DIEGO	6	106	Ö	34
Mark Clayton	10/28/84	BUFFALO	3	106	2	65t
Mark Clayton	9/15/85	INDIANAPOLIS	8	106	1	26
Tony Martin	12/1/91	TAMPA BAY	5	106	1	51
Mark Duper	12/15/91	at San Diego	8	106	0	39
O.J. McDuffie	11/10/96	INDIANAPOLIS	6	106	1	36
Charles Jordan	11/30/97	at Oakland	5	106	2	44t
Brandon Marshall	12/19/10	BUFFALO	11	106	1	16
Brandon Marshall	11/6/11	at Kansas City	8 5	106	1	30
DeVante Parker DeVante Parker	1/3/16 9/18/16	NEW ENGLAND at New England	8	106 106	1 0	46 28
Nat Moore	11/4/84	at N.Y. Jets	5	105	1	20 37t
Andre Brown	10/29/89	at Buffalo	5	105	1	44t
O.J. McDuffie	12/13/98	N.Y. JETS	11	105	1	20
Mike Wallace	10/6/13	BALTIMORE	7	105	Ó	49
Mike Wallace	12/15/13	<b>NEW ENGLAND</b>	6	105	1	39
Joe Auer	11/27/66	<b>NEW ENGLAND</b>	5	104	1	22
Karl Noonan	9/14/68	HOUSTON	7	104	1	44
Paul Warfield	10/3/71	N.Y. JETS	4	104	0	_
Paul Warfield	9/15/74	at New England	5	104	0	39
Howard Twilley	10/17/76	KANSAS CITY	8	104	1	20
Mark Clayton	12/13/87	at Philadelphia	7 4	104	2	21
Tony Martin Chris Chambers	10/13/91 11/7/04	at Kansas City ARIZONA	7	104 104	0 0	54 30
Marty Booker	9/11/05	DENVER	5	104	1	60t
Mike Wallace	12/14/14	at New England	5	104	1	50
Paul Warfield	12/15/73	DETROIT	6	103	4	29
Irving Fryar	9/26/93	at Buffalo	7	103	1	36t
Mark Ingram	10/31/93	KANSAS CITY	4	103	1	77t
Irving Fryar	11/7/93	at N. Y. Jets	6	103	1	65t
Irving Fryar	11/27/94	at N.Y. Jets	5	103	0	25
Oronde Gadsden	12/5/99	INDIANAPOLIS	6	103	1	24t
Chris Chambers	11/21/04	at Seattle	9	103	1	28
Marty Booker	12/10/06	NEW ENGLAND	8	103	1	32t
Brandon Marshall	11/24/11	at Dallas	5	103	1	39
DeVante Parker	11/13/16	at San Diego	5 4	103	0	56
Jarvis Landry	12/11/16 10/8/67	ARIZONA KANSAS CITY	6	103 102	0 0	71 28
Jack Clancy Larry Seiple	10/8/6/	at N.Y. Jets	6 7	102	2	28 29t
Nat Moore	11/9/75	N.Y. JETS	4	102	0	63
	, ., , ,			. 52	•	50

PLAYER	DATE	OPPONENT	NO.	YDS.	TD	LG
Nat Moore	12/15/79	N.Y. JETS	5	102	0	34
Tony Nathan	11/20/80	SAN DIEGO	7	102	1	20
Mark Duper	9/28/86	SAN FRANCISCO	7	102	0	24
Mark Duper	10/5/86	at New England	4	102	0	45
Mark Clayton	12/10/89	NEW ENGLAND	6	102	0	34
Mark Clayton	12/24/89	Kansas City	6	102	1	35
O.J. McDuffie	11/29/98	NEW ORLEANS	9	102	3	22t
Tony Martin	12/27/99	N.Y. JETS	6	102	1	32t
Oronde Gadsden	11/4/01	CAROLINA	5	102	0	61
Chris Chambers	9/29/02	at Kansas City	6	102	0	38
Randy McMichael		NEW ENGLAND	8	102	0	22
Marty Booker	11/13/05	NEW ENGLAND	5	102	0	35
Brandon Marshall	12/26/10	DETROIT	10	102	0	14
* Jarvis Landry	1/8/17	at Pittsburgh	11	102	0	17
Jim Mandich	9/29/74	at San Diego	4	101	0	44
* Tony Nathan	1/4/86	CLEVELAND	10	101	0	39
Tony Nathan	9/28/86	SAN FRANCISCO	10	101	0	18
Mark Duper	10/19/86	L.A. RAIDERS	5	101	0	44
Tony Martin	9/13/99	at Denver	4	101	0	40
Chris Chambers	11/25/01	at Buffalo	5	101	2	32t
Chris Chambers	11/27/05	at Oakland	6	101	0	24
Chris Chambers	9/23/07	at N.Y. Jets	6	101	0	26
Mark Duper	11/1/87	PITTSBURGH	5	100	1	50t
Mark Clayton	9/29/91	at N.Y. Jets	7	100	1	25
Mark Duper	11/16/92	BUFFALO	5	100	0	55
Keith Jackson	9/18/94	N.Y. JETS	6	100	0	35
Charles Jordan	9/14/97	at Green Bay	4	100	1	44
Kenny Stills	10/23/16	BUFFALO	5	100	1	66t

# 100-PLUS RUSHING YARDS

	- 1	00-1 LO3 KO311	IIVO IAIL	<i></i>		
PLAYER	DATE	OPPONENT	ATT.	YDS.	TD	LG
Ricky Williams	12/1/02	at Buffalo	27	228	2	55t
Ricky Williams	12/9/02	CHICAGO	31	216	2	63t
Jay Ajayi	10/23/16	BUFFALO	28	214	1	53
* Lamar Smith	12/30/00	INDIANAPOLIS	40	209	2	24
Jay Ajayi	12/24/16	at Buffalo	32	206	1	57
Jay Ajayi	10/16/16	PITTSBURGH	25	204	2	62t
Reggie Bush	12/18/11	at Buffalo	25	203	1	76t
+ Mercury Morris	9/30/73	NEW ENGLAND	15	197	3	70t
Ricky Williams	12/29/02	at New England	31	185	2	30
Lamar Miller	12/28/14	N.Y. JETS	19	178	1	97t
Lamar Miller	10/25/15	HOUSTON	14	175	1	85t
Gary Davis	12/17/77	BUFFALO	26	172	1	60t
Ricky Williams	12/24/05	TENNESSEE	26	172	1	35
Reggie Bush	9/16/12	OAKLAND	26	172	2	65t
Troy Stradford	11/22/87	at Dallas	17	169	1	51
Sammie Smith	9/9/90	at New England	23	159	1	27
Lamar Smith	1/6/02	BUFFALO	30	158	1	25
Ronnie Brown	11/5/06	at Chicago	29	157	0	27
Lamar Smith	10/23/00	at N.Y. Jets	23	155	2	68t
Ricky Williams	9/21/03	BUFFALO	42	153	1	21
Karim Abdul-Jabbar		at N.Y. Jets	30	152	1	17t
Abner Haynes	9/17/67	DENVER	12	151	2	65t
Delvin Williams	11/9/80	at Los Angeles	12	151	0	65
Ricky Williams	9/22/02	N.Y. JETS	24	151	1	53t
Bernie Parmalee	10/16/94	L.A. RAIDERS	30	150	0	26
Lorenzo Hampton		N.Y. JETS	19	148	2	54t
Mark Higgs <sup>'</sup>	9/1/91	at Buffalo	30	146	1	20
**Larry Csonka	1/13/74	vs. Minnesota	33	145	2	14t
Lamar Smith	9/3/00	SEATTLE	27	145	1	36
Mercury Morris	11/11/73	BALTIMORE	12	144	2	53t
Delvin Williams	11/12/78	at Buffalo	26	144	2	26t
Lamar Smith	10/7/01	NEW ENGLAND	29	144	1	17
Ricky Williams	11/24/02	SAN DIEGO	29	143	2	19
Leroy Harris	12/5/77	BALTIMORE	17	140	1	77t
Benny Malone	10/9/77	at Baltimore	12	139	2	62t
Larry Csonka	10/24/71	at N.Y. Jets	20	137	2	21t

PLAYER	DATE	OPPONENT	ATT.	YDS.	TD	LG
Ronnie Brown	9/21/09	INDIANAPOLIS	24	136	2	19
Delvin Williams	9/17/78	BUFFALO	24	135	1	18t
Ronnie Brown	9/30/07	OAKLAND	15	134	1	60
Knowshon Moreno	9/7/14	NEW ENGLAND	24	134	1	15
Ricky Williams	9/15/02	at Indianapolis	24	132	0	19
Ronnie Brown	9/25/05	CAROLINA	23	132	1	58
Mark Higgs	12/1/91	TAMPA BAY	25	131	1	19t
Andra Franklin	12/5/82	MINNESOTA	28	129	1	12t
Bernie Parmalee	12/12/94	KANSAS CITY	19	127	1	47t
Karim Abdul-Jabbar	11/15/98	at Carolina	25	127	1	30
Ronnie Brown	10/15/06	at N.Y. Jets	22	127	1	26
Mercury Morris	10/5/75	at Green Bay	31	125	0	11
Lamar Smith	11/5/00	at Detroit	24	125	2	46t
Ricky Williams	9/14/03	at N.Y. Jets	34	125	1	22
Ronnie Brown	10/5/08	SAN DIEGO	24	125	1	13
Mercury Morris	10/26/75	at Buffalo	20	124	0	35
Karim Abdul-Jabbar	9/15/96	N.Y. JETS	23	124	2	29
Jesse Chatman	11/11/07	BUFFALO	27	124	0	23
Larry Csonka	12/2/74	CINCINNATI	24	123	0	24
Sammie Smith	11/5/89	INDIANAPOLIS	25	123	0	25
Bernie Parmalee	10/30/94	at New England	25	123	0	17
Sammy Morris	12/10/06	NEW ENGLAND	25	123	1	44
Larry Čsonka	11/9/69	at Boston	16	121	1	54t
Jim Kiick	10/24/71	at N.Y. Jets	17	121	0	24
Don Nottingham	9/28/75	at New England	16	120	1	40t
Troy Stradford	12/7/87	N.Y. JETS	30	120	3	21
Bernie Parmalee	10/22/95	at N.Y. Jets	24	120	0	25
Benny Malone	10/31/76	NEW ENGLAND	21	119	0	17
Delvin Williams	9/3/78	at N Y. Jets	11	119	1	58t
Tony Nathan	12/6/81	NEW ENGLAND	17	119	0	24
Ricky Williams	11/19/09	at Carolina	22	119	2	46t
Larry Csonka	9/17/72	at Kansas City	21	118	1	17t
Benny Malone	10/24/76	at Tampa Bay	22	118	1	28
* Larry Csonka	12/30/73	OAKLAND	29	117	3	15
Mercury Morris	11/7/71	BUFFALO	13	116	1	45
Delvin Williams	10/22/78	at New England	19	116	1	24
Larry Csonka	12/6/70	NEW ENGLAND	21	115	1	30
Karim Abdul-Jabbar		NEW ENGLAND	26	115	1	14
Ronnie Brown	12/31/06	at Indianapolis	21	115	0	47
Ronnie Brown	10/4/09	BUFFALO	20	115	2	38
Ricky Williams	11/29/09	at Buffalo	27	115	1	11
Larry Csonka	11/27/72	ST. LOUIS	16	114	0	20
Larry Csonka	10/15/73	at Cleveland	21	114	2	13
* Larry Csonka	12/21/74	at Oakland	24	114	0	26
Mercury Morris	10/19/75	at N.Y. Jets	16	114	1	49
Mark Higgs	10/24/93	INDIANAPOLIS	17	114	0	31
Ronnie Brown	10/7/07	at Houston	23	114	1	22
Mercury Morris	12/3/72	at New England	15	113	0	20
Ronnie Brown	9/21/08	at New England	17	113	4	62t
Reggie Bush	12/24/11	at New England	22	113	0	12
Lamar Miller	10/18/15	at Tennessee	19	113	1	22
Lamar Miller	12/6/15	BALTIMORE	20	113	0	22
**Larry Csonka	1/14/73	vs. Washington	15	112	0	22
* Andra Franklin	1/8/83	NEW ENGLAND	26	112	1	13
Ronnie Brown	9/23/07	at N.Y. Jets	23	112	2	13
Jim Kiick	11/10/68	at Buffalo	23	111	1	25t
Benny Malone	10/3/76	L.A. RAMS	19	111	1	20
Mark Higgs	9/8/91	INDIANAPOLIS	27	111	0	24
Mark Higgs	9/20/92	L.A. RAMS	23	111	0	12
Ricky Williams	9/8/02	DETROIT	20	111	2	37
Ricky Williams	12/21/03	at Buffalo	29	111	0	22
Jay Ajayi Trov Stradford	11/6/16	N.Y. JETS	24	111	1	20t
Troy Stradford	11/1/87	PITTSBURGH	19 10	110	1	13 17
Ronnie Brown	12/25/06	N.Y. JETS	18	110	0	17
Lorenzo Hampton	12/22/86	NEW ENGLAND	13 10	109	0	20 18
Larry Csonka Jim Kiick	11/30/70	at Atlanta at Buffalo	19 20	108	1 0	18 16
JIIII KIICK	9/26/71	at Dullaio	20	108	U	16

PLAYER	DATE	OPPONENT	ATT.	YDS.	TD	LG
Benny Malone	11/3/74	ATLANTA	24	108	1	13
Leroy Harris	11/20/77	at Cincinnati	20	108	0	16
Sammie Smith	12/30/90	INDIANAPOLIS	29	108	1	13
Mark Higgs	11/21/93	NEW ENGLAND	19	108	0	29
Karim Abdul-Jabbar		at Baltimore	22	108	3	15
Karim Abdul-Jabbar		at Indianapolis	23	108	1	16
Karim Abdul-Jabbar		PITTSBURGH	33	108	1	18
Ricky Williams	1/1/06	at New England	28	108	1	9
Ricky Williams	12/13/09	at Jacksonville	28	108	i	12
Lamar Miller	9/21/14	KANSAS CITY	15	108	Ö	24
Larry Csonka	10/22/72	BUFFALO	18	107	1	21
Mercury Morris	11/19/72	N.Y. JETS	23	107	2	20t
Larry Csonka	11/4/73	at N.Y. Jets	19	107	0	16
Norm Bulaich	9/13/76	at Buffalo	19	107	Õ	26
Delvin Williams	10/9/78	CINCINNATI	24	107	0	19
Andra Franklin	12/12/82	at New England	23	107	Ö	15
Mark Higgs	11/8/92	at Indianapolis	20	107	1	22
Lamar Smith	12/10/01	INDIANAPOLIS	28	107	Ó	17
Ricky Williams	11/23/03	WASHINGTON	23	107	2	24t
Ricky Williams	12/15/03	PHILADELPHIA	18	107	1	45
Daniel Thomas	9/18/11	HOUSTON	18	107	Ó	14
Jim Kiick	11/2/69	at N.Y. Jets	15	106	0	27
	11/5/72	at Buffalo	11	106	2	33
Mercury Morris	12/23/73	CINCINNATI	20	106	1	25
* Mercury Morris Larry Csonka	9/29/74	at San Diego	21	106	2	14
J.J. Johnson	11/21/99	NEW ENGLAND	31	106	1	14
Ronnie Brown	10/30/05	at New Orleans	23	106	0	35
	10/30/03	N.Y. JETS	22	105	1	15t
Benny Malone	10/14/84	HOUSTON	13	105	1	25
Joe Carter	10/14/64	NEW ENGLAND	36	105	0	12
Ricky Williams	11/16/03	BALTIMORE	36	105	0	16
Ricky Williams			12		1	
Ricky Williams	11/9/08	SEATTLE		105	0	51t
Lamar Miller Daniel Thomas	10/31/13 12/8/13	CINCINNATI	16	105	1	41 55
		at Pittsburgh	16 26	105	0	
Jim Kiick	10/6/68 11/29/71	at Houston CHICAGO	26 16	104 104	1	12 19
Larry Csonka			22	104	0	25
Larry Csonka	9/16/73	SAN FRANCISCO BALTIMORE	22 19	104	1	23 23t
Benny Malone	10/27/74 12/8/74	at Baltimore	17	104	0	23t 17
Benny Malone	12/6//4	at St. Louis	20	104	0	
Gary Davis			20 29	104	2	16 15
Karim Abdul-Jabbar	11/27/03	at New England	31	104	0	15
Ricky Williams		at Dallas JACKSONVILLE	21	104	0	53
Reggie Bush	12/16/12 9/26/71	at Buffalo	20	103	1	17
Larry Csonka	9/20//1	at N.Y. Jets		103	2	
Andra Franklin Bernie Parmalee	11/5/95		28 19	103	0	18 40
		at San Diego	25		2	
Karim Abdul-Jabbar		N.Y. JETS at N.Y. Giants	25 15	103	0	13 35
Reggie Bush	10/30/11 12/11/11		14	103 103	0	35 16
Reggie Bush	10/8/72	PHILADELPHIA at N.Y. Jets	18	103	0	15
Larry Csonka	10/6/72		19	102	1	24
Don Nottingham		BALTIMORE	21		3	14
Don Nottingham	10/5/75	at Green Bay		102	0	
Bernie Parmalee	11/26/95 11/17/02	at Indianapolis	20 26	102 102	2	15 18
Ricky Williams		BALTIMORE			0	27
Ricky Williams	11/15/09	TAMPA BAY	20	102	0	
Andra Franklin	11/1/81	BALTIMORE	23 27	101 101	0	15 14
Ricky Williams	12/15/02 10/14/07	OAKLAND at Claveland	27 19	101	0	16 15
Ronnie Brown		at Cleveland			0	21
Ronnie Brown	11/16/08	OAKLAND	16 14	101		
Mercury Morris	10/28/73	at New England	15	100 100	1 1	11 30
Terry Kirby	9/18/94	N.Y. JETS	28		0	22
Lamar Smith	12/3/00	at Buffalo		100 100	1	22 29
Reggie Bush	12/4/11	OAKLAND	22	100	ı	27

# **OPPONENTS INDIVIDUAL RECORDS**

The following individual records relate solely to play against the Miami Dolphins. They include National Football League regular-season statistics only – with the exception of those single-game records marked by "\*" or "\*\*"

\* Playoff game

\*\* Super Bowl

# **SERVICE**

#### MOST GAMES PLAYED

- 32 Pat Leahy, N.Y. Jets (1974-91)
- 29 Tom Brady, New England (2001-16)
- 28 Andre Reed, Buffalo (1985-99)
- 28 Jim Ritcher, Buffalo (1980-95)
- 28 Bruce Smith, Buff., Wash. (1985-03)

# **RUSHING**

#### MOST RUSHING YARDS

#### Career

- 1,620 Thurman Thomas, Buffalo (20 games), 364 att.
- 1,507 Freeman McNeil, N.Y. Jets (21 games), 281 att.
- 1,507 Curtis Martin, N.E., N.Y. Jets (20 games), 409 att.
- 1,177 O.J. Simpson, Buffalo (16 games), 240 att.
- 1,065 Eric Dickerson, L.A. Rams, Ind., L.A. Raiders (11 games), 231 att.

#### Game

- 203 O.J. Simpson, Buffalo (12/5/76 at Miami), 24 att.
- 203 Rueben Mayes, New Orleans (12/7/86 at New Orleans), 28 att.
- 199 Earl Campbell, Houston (11/20/78 at Houston), 28 att.
- \*199 Terrell Davis, Denver (1/9/99 at Denver), 21 att.
- 179 Justin Fargas, Oakland (9/30/07 at Miami), 22 att.

# MOST RUSHING ATTEMPTS

#### Career

- 409 Curtis Martin, N.E., N.Y. Jets (20 games)
- 364 Thurman Thomas, Buffalo (20 games)
- 281 Freeman McNeil, N.Y. Jets (21 games)
- 240 O.J. Simpson, Buffalo (16 games)
- 235 Lydell Mitchell, S.D., Balt. (12 games)

# Game

- \*\*38 John Riggins, Washington (1/30/83 at Pasadena), 166 yards
  - 38 Lee Suggs, Cleveland (12/26/04 at Miami), 143 yards
  - 36 James Jones, Detroit (10/27/85 at Detroit), 114 yards
  - 36 Curtis Martin, N.Y. Jets (10/4/98 at New York), 108 yards

- 35 Lydell Mitchell, Baltimore (12/9/73 at Baltimore), 104 yards
- 35 Thurman Thomas, Buffalo (12/17/95 at Buffalo), 148 yards
- 35 Travis Henry, Buffalo (12/1/02 at Buffalo), 151 yards

# MOST RUSHING TOUCHDOWNS

#### Career

- 13 Curtis Martin, N.E., N.Y. Jets (20 games)
- 9 Jim Nance, Boston, N.Y. Jets (12 games)
- 8 Thurman Thomas, Buffalo (20 games)
- 7 Marcus Allen, Oak./L.A. Raiders, K.C. (nine games)

### Game

- 4 Earl Campbell, Houston (11/20/78 at Houston)
- 3 Paul Robinson, Cincinnati (11/17/68 at Cincinnati)
- 3 Don McCauley, Baltimore (11/23/75 at Miami)
- 3 Marcus Allen, L.A. Raiders (12/2/84 at Miami)
- 3 Merril Hoge, Pittsburgh (11/26/89 at Miami)
- 3 Earnest Byner, Washington (12/2/90 at Washington)
- 3 Rod Bernstine, San Diego (12/15/91 at San Diego)
- 3 Kenneth Davis, Buffalo (12/19/93 at Miami)
- 3 Natrone Means, San Diego (12/27/93 at San Diego)
- 3 Curtis Martin, New England (11/3/96 at New England)
- 3 Daunte Culpepper, Oakland (9/30/07 at Miami)

# HIGHEST RUSHING AVERAGE

# Career (minimum 125 attempts)

- 5.4 Freeman McNeil, N.Y. Jets (21 games), 281/1,507 yards
- 5.1 Jim Nance, Bost., N.Y. Jets (12 games), 183/933 yards

#### Game (minimum 10 attempts)

- 11.3 Colin Kaepernick, San Francisco (11/27/16 at Miami), 10/113 yards
- 11.1 Laurence Maroney, New England (12/23/07 at New England), 14/156 yards
- 10.4 Curtis Brown, Buffalo (11/12/78 at Buffalo), 11/114 yards
- 10.2 Johnny Hector, N.Y. Jets (12/22/91 at Miami), 13/132 yards
- \*10.1 Earnest Byner, Cleveland (1/4/86 at Miami), 16/161 yards

#### MOST 100-YARD RUSHING GAMES

- 7 Eric Dickerson, L.A. Rams, Ind., L.A. Raiders (11 games)
- 6 Thurman Thomas, Buffalo (20 games)
- 5 Freeman McNeil, N.Y. Jets (21 games)

- 5 Jim Nance, Bost., N.Y. Jets (12 games)
- 5 Curtis Martin, N.E., N.Y. Jets (20 games)

#### LONGEST RUNS FROM SCRIMMAGE

- \*90t Fred Taylor, Jacksonville (1/15/00 at Jacksonville)
- 81t Earl Campbell, Houston (11/20/78 at Houston)
- 80t Carl Garrett, Boston (11/9/69 at Boston)
- 77t Fred Taylor, Jacksonville (10/12/98 at Jacksonville)
- 76t Robert Holmes, Kansas City (9/28/68 at Miami)
- 75t O.J. Simpson, Buffalo (12/5/76 at Miami)
- 75t Reuben Droughns, Cleveland (11/20/05 at Cleveland)
- 70t Ahman Green, Green Bay (10/22/06 at Miami)

#### **PASSING**

#### MOST YARDS PASSING

#### Career

- 6,608 Tom Brady, New England (29 games)
- 5,397 Drew Bledsoe, N.E., Buff. (22 games)
- 4,902 Joe Ferguson, Buff., T.B., Ind. (25 games)
- 4,560 Jim Kelly, Buffalo (20 games)
- 3,837 Ken O'Brien, N.Y. Jets, Phil. (17 games)

#### Game

- 517 Tom Brady, New England (9/12/11 at Miami), 32 of 48
- 479 Ken O'Brien, N.Y. Jets (9/21/86 at New York), 29 of 43
- 436 James Harris, L.A. Rams (10/3/76 at Miami), 17 of 29
- \*433 Dan Fouts, San Diego (1/2/82 at Miami), 33 of 53
- 433 Andrew Luck, Indianapolis (11/4/12 at Indianapolis), 30 of 48

#### MOST PASS ATTEMPTS

#### Career

- 923 Tom Brady, New England (29 games)
- 765 Drew Bledsoe, N.E., Buff. (22 games)
- 722 Joe Ferguson, Buff., T.B., Ind. (25 games)
- 621 Jim Kelly, Buffalo (20 games)
- 521 Steve Grogan, New England (22 games)

#### Game

- 59 Vinny Testaverde, N.Y. Jets (10/23/00 at New York), 36 completions
- 56 Dan Fouts, San Diego (11/18/84 at San Diego), 37 completions
- 56 Tom Brady, New England (9/7/14 at Miami), 29 completions
- 55 Joe Ferguson, Buffalo (10/9/83 at Miami), 38 completions
- 55 Steve Bono, Kansas City (12/12/94 at Miami), 33 completions
- 55 Tom Brady, New England (12/15/13 at Miami), 34 completions

#### MOST PASS COMPLETIONS

#### Career

559 Tom Brady, New England (29 games)

- 418 Joe Ferguson, Buff., T.B., Ind. (25 games)
- 412 Drew Bledsoe, N.E., Buff. (22 games)
- 388 Jim Kelly, Buffalo (20 games)
- 303 Ken O'Brien, N.Y. Jets, Phil. (17 games)

#### Game

- 38 Joe Ferguson, Buffalo (10/9/83 at Miami), 55 att.
- 37 Dan Fouts, San Diego (11/18/84 at San Diego), 56 att.
- 36 Vinny Testaverde, N.Y. Jets (10/23/00 at New York), 59 att.
- 36 Joe Flacco, Baltimore (12/4/16 at Baltimore), 47 att.
- 35 Drew Brees, San Diego (12/11/05 at San Diego), 52 att.

# MOST CONSECUTIVE PASS COMPLETIONS

15 Steve DeBerg, San Francisco (11/16/80 at Miami)

#### MOST TOUCHDOWN PASSES

#### Career

- 52 Tom Brady, New England (29 games)
- 30 Drew Bledsoe, N.E., Buff. (22 games)
- 26 Joe Ferguson, Buff., T.B., Ind. (25 games)
- 25 Ken O'Brien, N.Y. Jets, Phil. (17 games)
- 24 Jim Kelly, Buffalo (20 games)

#### Game

- 6 Tom Brady, New England (10/21/07 at Miami)
- 5 Len Dawson, Kansas City (10/8/67 at Kansas City)
- 5 Babe Parilli, Boston (10/15/67 at Boston)
- 5 Joe Ferguson, Buffalo (10/9/83 at Miami) 5 Vinny Testaverde, N.Y. Jets (10/23/00 at
- New York)

  5 Trent Green, Kansas City (9/29/02 at
- Kansas City)

# MOST PASSES HAD INTERCEPTED Career

- 33 Joe Ferguson, Buff., T.B., Ind. (25 games)
- 29 Drew Bledsoe, N.E., Buff. (22 games)
- 25 Richard Todd, N.Y. Jets (14 games)
- 25 Steve Grogan, New England (22 games) 24 Joe Namath, N.Y. Jets (16 games)

#### Game

- 6 Joe Namath, N.Y. Jets (10/19/75 at New York), 24 att.
- 6 Donald Hollas, Oakland (12/6/98 at Oakland), 31 att.
- \*5 Mike Phipps, Cleveland (12/24/72 at Miami), 23 att.
- 5 Bill Troup, Baltimore (9/10/78 at Baltimore), 33 att.
- 5 Ken Stabler, Oakland (12/10/78 at Miami), 36 att.
- 5 Joe Ferguson, Buffalo (9/7/80 at Buffalo), 32 att.
- 5 Joe Ferguson, Buffalo (11/21/82 at Buffalo), 28 att.
- \*5 Dan Fouts, San Diego (1/6/83 at Miami), 34 att.
- \*5 Richard Todd, N.Y. Jets (1/23/83 at Miami), 37 att.

- 5 Richard Todd, N.Y. Jets (10/16/83 at New York), 26 att.
- 5 Drew Bledsoe, New England (11/21/99 at Miami), 34 att.

# HIGHEST COMPLETION PERCENTAGE Career (minimum 100 completions)

- 72.2 Joe Flacco, Baltimore (five games), 117 of 162 att.
- 69.9 Troy Aikman, Dallas (four games), 102 of 146 att.
- 68.9 Warren Moon, Hou., Minn. (six games), 102 of 148 att.
- 66.9 Drew Brees, S.D., N.O. (five games), 121 of 181 att.
- 65.8 Dan Fouts, San Diego (five games), 121 of 184 att.

# Game (minimum 12 completions)

- 87.1 Eli Manning, N.Y. Giants (12/14/15 at Miami), 27 of 31
- 86.7 Joe Namath, N.Y. Jets (10/22/67 at Miami), 13 of 15
- 85.7 Ben Roethlisberger, Pittsburgh (11/26/07 at Pittsburgh), 18 of 21
- 84.2 Johnny Unitas, Baltimore (12/11/71 at Baltimore), 16 of 19
- 84.0 Tom Brady, New England (10/21/07 at Miami), 21 of 25

#### MOST 300-YARD PASSING GAMES Career

- 7 Tom Brady, New England (29 games)
- 6 Drew Bledsoe, N.E., Buff. (22 games)
- 4 Philip Rivers, San Diego (seven games)
- 3 Ken O'Brien, N.Y. Jets, Phil. (16 games)
- 3 Joe Ferguson, Buff., T.B., Ind. (25 games)
- 3 Jim Kelly, Buffalo (20 games)
- 3 Vinny Testaverde, T.B., Clev., Bal., N.Y. Jets (11 games)

#### LONGEST PASS PLAYS

- 99t Tom Brady to Wes Welker (9/12/11 vs. New England)
- 93t Mike Livingston to Otis Taylor, 79 yards; lateral to Robert Holmes, 14 yards (10/19/69 at Kansas City)
- 92t Joe Ferguson to Frank Lewis (9/17/78 vs. Buffalo)
- 89t Len Dawson to Otis Taylor (11/13/66 at Kansas City)
- 89t Joe Namath to Richard Caster (10/7/74 at N.Y. Jets)
- 87t Charlie Batch to Heath Miller (9/7/06 at Pittsburgh)
- 86t Aaron Rodgers to Greg Jennings (10/17/10 at Green Bay)
- 84t Drew Bledsoe to Ben Coates (11/3/96 at New England)
- 84t Eli Manning to Odell Beckham Jr. (12/14/15 vs. N.Y. Giants)
- 83t Jim Kelly to Andre Reed (12/4/94 vs. Buffalo)
- \*82t Daryle Lamonica to Rod Sherman (12/27/70 at Oakland)

- 82t Dan Pastorini to Charlie Joiner (9/24/72 vs. Houston)
- 81t Tom Brady to Sam Aiken (12/6/09 vs. New England)
- 82t Tom Brady to Troy Brown (10/19/03 vs. New England)
- 80t Sam Wyche to Bob Trumpy (11/17/68 vs. Cincinnati)
- 80t Ken Anderson to Isaac Curtis (11/28/83 vs. Cincinnati)
- 80t Warren Moon to Butch Woolfolk (9/8/85 at Houston)
- 80t Mike Pagel to Wayne Capers (11/17/85 at Indianapolis)
- 80t John Friesz to Brian Blades (10/6/96 vs. Seattle)
- 80t Alex Van Pelt to Eric Moulds (11/25/01 at Buffalo)
- 80t Peyton Manning to Dallas Clark (9/21/09 vs. Indianapolis)

# **RECEIVING**

#### MOST RECEPTIONS

#### Career

- 122 Andre Reed, Buffalo (28 games)
  - 99 Wes Welker, N.E., Den. (12 games)
  - 84 Marvin Harrison, Indianapolis (15 games)
  - 78 Al Toon, N.Y. Jets (14 games)
  - 73 Eric Moulds, Buff., Hou. (21 games)

#### Game

- 15 Isaac Bruce, St. Louis (12/24/95 at St. Louis), 210 yards
- 14 Al Toon, N.Y. Jets (11/27/88 at New York), 181 yards
- \*13 Kellen Winslow, San Diego (1/2/82 at Miami), 166 yards
- 13 Antonio Gates, San Diego (12/11/05 at San Diego), 123 yards
- 13 Julian Edelman, New England (12/15/13 at Miami), 139 yards

# MOST RECEIVING YARDS

#### Career

- 1,731 Andre Reed, Buffalo (28 games), 122 receptions
- 1,371 Stanley Morgan, N.E., Ind. (25 games), 68 receptions
- 1,342 Wesley Walker, N.Y. Jets (19 games), 70 receptions
- 1,221 Eric Moulds, Buff., Hou. (21 games), 73 receptions
- 1,196 Wes Welker, N.E., Den. (12 games), 99 receptions

#### Game

- \*240 Eric Moulds, Buffalo (1/2/99 at Miami), 9 receptions
- 221 Eric Decker, N.Y. Jets (12/28/14 at Miami), 10 receptions
- 220 Ron Jessie, Los Angeles (10/3/76 at Miami), 7 receptions
- 210 Isaac Bruce, St. Louis (12/24/95 at St. Louis), 15 receptions
- 196 Eric Moulds, Buffalo (11/25/01 at Buffalo), 6 receptions

# MOST RECEIVING TOUCHDOWNS

#### Career

- 17 Wesley Walker, N.Y. Jets (19 games), 70 receptions
- 13 Irving Fryar, N.E., Phil., Wash. (20 games), 61 receptions
- 11 Laveraneus Coles, N.Y. Jets, Wash. (15 games), 52 receptions
- 11 Eric Moulds, Buff., Hou. (21 games), 73 receptions
- 10 Randy Moss, Minn., Oak., N.E., S.F. (12 games), 48 receptions
- 10 Andre Reed, Buffalo (28 games), 122 receptions

#### Game

- 4 Jimmie Giles, Tampa Bay (10/20/85 at Miami)
- 4 Wesley Walker, N.Y. Jets (9/21/86 at New York)
- 4 Irving Fryar, Philadelphia (10/20/96 at Philadelphia)
- 3 18 times; last by Danny Woodhead, San Diego (12/20/15 at San Diego)

# HIGHEST RECEIVING AVERAGE Career (minimum 40 receptions)

- 20.2 Stanley Morgan, N.E., Ind. (25 games), 68/1,371 yards
- 19.2 Lee Evans, Buff. (13 games), 43/827
- 19.2 Wesley Walker, N.Y. Jets (19 games), 70/1,342 yards
- 18.0 Frank Lewis, Pit., Buff (14 games), 46/830
- 17.3 Shawn Jefferson, S.D., N.E. (12 games), 42/726 yards

#### Game (minimum three receptions)

- 43.3 Theo Bell, Pittsburgh (11/30/80 at Pittsburgh), 4/173 yards
- 40.0 Butch Woolfolk, Houston (9/8/85 at Houston), 3/120 yards
- 39.0 Richard Caster, N.Y. Jets (10/7/74 at Miami), 3/117 yards
- 38.0 Stanley Morgan, New England (10/21/84 at New England), 3/114 yards

## MOST 100-YARD RECEIVING GAMES

- 6 Wes Welker, N.E., Den. (12 games)
- 5 Al Toon, N.Y. Jets (14 games)
- 5 Andre Reed, Buffalo (28 games)
- 5 Stanley Morgan, N.E., Ind. (23 games)
- 4 Wesley Walker, N.Y. Jets (18 games)4 Marvin Harrison, Indianapolis (15 games)
- 4 Randy Moss, Minn., Oak., N.E., S.F. (12 games)

## FIELD GOALS

# MOST FIELD GOALS

#### Career

- 42 Adam Vinatieri, N.E., Ind. (25 games)
- 37 Pat Leahy, N.Y. Jets (32 games)
- 32 Steve Christie, T.B., Buff., S.D. (21 games)
- 32 Stephen Gostkowski, N.E. (21 games)
- 28 Dean Biasucci, Ind. StL. (21 games)

#### Game

- 5 Roy Gerela, Houston (9/28/69 at Houston), 5 att.
- 5 Dean Biasucci, Indianapolis (9/25/88 at Indianapolis), 6 att.
- \*5 Steve Christie, Buffalo (1/17/93 at Miami), 6 att.
- 5 Jason Elam, Denver (10/13/02 at Denver), 5 att.
- 5 Kris Brown, Houston (9/7/03 at Miami), 7 att.
- 5 Kris Brown, Houston (10/7/07 at Houston), 5 att.
- 5 Dan Carpenter, Buffalo (9/14/14 at Buffalo), 6 att.
- 5 Mike Nugent, Cincinnati (9/29/16 at Cincinnati), 5 att.

### LONGEST FIELD GOALS

- 59 Steve Christie, Buffalo (9/26/93 at Buffalo)
- 58 Jason Myers, Jacksonville (9/20/15 at Jacksonville)
- 57 Kris Brown, Houston (10/7/07 at Houston)
- 56 Rian Lindell, Buffalo (11/29/09 at Buffalo)
- 56 Dave Rayner, Buffalo (11/20/11 at Miami)
- 56 Chandler Catanzaro, Arizona (12/11/16 at Miami)

## **INTERCEPTIONS**

### MOST INTERCEPTIONS

#### Career

- 9 Nate Clements, Buff., S.F., Cin. (14 games)
- 7 Johnny Robinson, Kansas City (five games)
- 7 Roland James, New England (19 games) 6 Raymond Clayborn, N.E., Clev. (25
- games)
- 6 Willie Brown, Oakland (six games)6 Ronnie Lippett, New England (15
- games)
  6 Mike Prior, T.B., Ind., G.B. (14 games)
- 6 Victor Green, N.Y. Jets, N.E. (19 games)
- 6 Marcus Coleman, N.Y. Jets, Hou. (13 games)
- 6 Darrelle Revis, N.Y. Jets, T.B., N.E. (16 games)

#### Game

- 3 Clarence Duren, San Diego (10/30/77 at Miami), 45 yards
- 3 Jeff Nixon, Buffalo (9/7/80 at Buffalo), 31 yards
- 3 Erik McMillan, N.Y. Jets (10/23/88 at Miami), 57 yards
- 3 Marcus Coleman, N.Y. Jets (10/23/00 at N.Y. Jets), 7 yards
- 3 Greg Wesley, Kansas City (9/29/02 at Kansas City), 71 yards
- 3 Nate Clements, Buffalo (10/20/02 at Miami), 39 yards

# MOST INTERCEPTION RETURN YARDS

Game

151 Mike Haynes, L.A. Raiders (12/2/84 at Miami), 2 interceptions

# LONGEST INTERCEPTION RETURNS

- 102t Eddie Anderson, L.A. Raiders (12/14/92 at Miami), Dan Marino
- 100t Aaron Glenn, N.Y. Jets (9/15/96 at Miami), Dan Marino
- 100t Jimmy Hitchcock, New England (11/23/97 at New England), Dan Marino
- 100t Darrelle Revis, N.Y. Jets (10/17/11 at N.Y. Jets), Matt Moore
- 98t Marcus Coleman, N.Y. Jets (12/27/99 at Miami), Dan Marino
- 97t Mike Haynes, L.A. Raiders (12/2/84 at Miami), Dan Marino
- 97t Najee Mustafaa, Cleveland (10/10/93 at Cleveland), Scott Mitchell
- 90t Steve Emtman, Indianapolis (10/25/92 at Miami), Dan Marino
- \*90t Tory James, Oakland (1/6/01 at Oakland), Jay Fiedler

# **LONGEST PLAYS**

#### **PUNTS**

- 89 Luke Prestridge, New England (10/21/84 at New England)
- 80 Chris Mohr, Buffalo (10/13/96 at Buffalo)
- 73 Rich Camarillo, New England (9/13/87 at New England)
- 73 Josh Miller, Pittsburgh (9/20/98 at Miami) 73 Todd Sauerbrun, Carolina (11/4/01 at
- Miami)

# **PUNT RETURNS**

94t Julian Edelman, New England (1/2/11 at New England)

- 93t Johnnie Lee Higgins, Oakland (11/16/08 at Miami)
- 84t Clarence Verdin, Indianapolis (10/25/92 at Miami)
- 83t Billy Johnson, Houston (11/16/75 at Houston)
- 80t Ron Gardin, Baltimore (11/1/70 at Baltimore)

#### KICKOFF RETURNS

- 104t Terrence McGee, Buffalo (12/5/04 at Miami)
- 103t Brandon Tate, New England (10/5/10 at Miami)
- 102t Harold Hart, Oakland (9/22/75 at Oakland)

Oakland)

- 102t C.J. Spiller, Buffalo (9/14/14 at Buffalo) 101t Jacoby Ford, Oakland (11/28/10 at
- 99t Jim Duncan, Baltimore (11/1/70 at Baltimore)

#### FUMBLE RETURNS

- 100t Chris Martin, Kansas City (10/13/91 at Kansas City), Sammie Smith
- \*79t Neil Smith, Denver (1/9/99 at Denver), Oronde Gadsden
- 69 Shea McClellin, New England (1/1/17 at Miami), Damien Williams
- 66t Greg Townsend, L.A. Raiders (9/19/83 at L.A. Raiders), David Woodley
- 62t Hugh Douglas, N.Y. Jets (12/22/96 at N.Y. Jets), Stanley Pritchett

# **BLOCKED FIELD GOALS**

- 78t George Radachowsky, N.Y. Jets (9/24/89 at Miami), Pete Stoyanovich
- 76t Charles Romes, Buffalo (9/2/79 at Buffalo), Uwe von Schamann
- 62t Kyle Arrington, New England (12/14/14 at New England), Calib Sturgis

# **OPPONENTS TOP TENS**

### RUSHING

	PLAYER	TEAMS	GAMES	NO.	YDS.	AVG.	LG	TD
1.	Thurman Thomas	Buffalo	20	364	1620	4.5	30t	8
2.	Freeman McNeil	N.Y. Jets	21	281	1507	5.4	58	2
	Curtis Martin	New England, N.Y. Je	ets 20	409	1507	3.7	37	13
4.	O.J. Simpson	Buffalo	16	240	1177	4.9	75t	4
5.	Eric Dickerson	L.A. Rams, Ind., L.A. Ra	aid. 11	231	1065	4.6	40	6
6.	Jim Nance	N.Y. Jets, Boston	12	183	933	5.1	30t	9
7.	Lydell Mitchell	San Diego Baltimore	12	235	912	3.9	64t	6
8.	Willis McGahee	Buffalo, Baltimore, De	nver 10	232	848	3.7	31	2
9.	Antowain Smith	Buffalo, N.E., N.O.	14	232	822	3.5	44	4
10.	John Riggins	N.Y. Jets, Washington	n 13	183	761	4.2	N/A	5

## **PASSING**

PLAYER	TEAMS (	GAMES	ATT.	COMP.	YDS.	PCT.	TD	INT.
1. Tom Brady	New England	29	923	559	6608	60.6	52	21
<ol><li>Drew Bledsoe</li></ol>	New England, Buffalo	22	765	412	5397	53.9	30	29
<ol><li>Joe Ferguson</li></ol>	Buffalo, T.B., Ind.	25	722	418	4902	57.9	26	33

	PLAYER	TEAMS	GAMES	ATT.	COMP.	YDS.	PCT.	TD	INT.
4.	Jim Kelly	Buffalo	20	621	388	4560	62.5	24	19
5.	Ken O'Brien	N.Y. Jets, Philadelph	ia 17	489	303	3837	62.0	25	13
6.	Steve Grogan	New England '	22	521	280	3709	53.7	21	25
7.	Peyton Manning	Indianapolis, Denver	13	436	272	3214	62.4	22	18
8.	Joe Namath	N.Y. Jets	16	388	201	2956	51.8	19	24
9.	Richard Todd	N.Y. Jets	14	355	203	2718	57.2	18	25
10.	Bert Jones	Baltimore, L.A. Rams	13	326	188	2388	57.7	15	6
RE	CEPTIONS								
	PLAYER	TEAMS	GAMES	N	10.	YDS.	AVG.	LG	TD
	Andre Reed	Buffalo	28	1	122	1731	14.2	83t	10
2.	Wes Welker	New England, Der			99	1196	12.1	99t	7
3.	Marvin Harrison	Indianapolis	15		84	1133	13.5	45	9
4.	Al Toon	N.Y. Jets	14		78	1054	14.0	44t	4
5.	Eric Moulds	Buffalo, Houston	21		73	1221	16.7	80t	11
6.	Wayne Chrebet	N.Y. Jets	20		72	991	13.8	70	8
7.	Wesley Walker	N.Y. Jets	19		70	1342	19.2	71t	17
8.	Stanley Morgan	New England, India			68	1371	20.2	76t	6
9.	Thurman Thomas	Buffalo	20		67	693	10.3	50t	3
10.	Ben Coates	New England, Bal			63	812	12.9	84t	9
	Bill Brooks	Indianapolis, Buffa	ilo 20		63	661	10.5	47	3
RE	CEIVING YAF	RDS							
	PLAYER	TEAMS	GAMES	ΥI	OS.	REC.	AVG.	LG	TD
1.	Andre Reed	Buffalo	28	17	731	122	14.2	83t	10
2.	Stanley Morgan	N.E., Indianapolis	25	13	371	68	20.2	76t	6
3.	Wesley Walker	N.Y. Jets	19		342	70	19.2	71t	17
4.	Eric Moulds	Buffalo, Houston	21		221	73	16.7	80t	11
5.	Wes Welker	New England, Der			196	99	12.1	99t	7
6.	Marvin Harrison	Indianapolis	15		133	84	13.5	45	9
7.		N.Y. Jets	14		)54	78	14.0	44t	4
8.	Wayne Chrebet	N.Y. Jets	20		991	72	13.8	70	8
9.	Irving Fryar	N.E., Phil. Wash.	20		978	61	16.0	54t	13
10.	Frank Lewis	Pittsburgh, Buffalo	) 14	8	330	46	18.0	92t	2

# OPPONENTS OUTSTANDING PERFORMANCES

300-PLUS PASSING YARDS									
PLAYER	TEAM	DATE	ATT.	COMP.	YDS.	TD	INT.	LG	
Tom Brady	New England	9/12/11	48	32	517	4	1	99t	
Ken O'Brien	N.Y. Jets	9/21/86	43	29	479	4	1	65t	
James Harris	L.A. Rams	10/3/76	29	17	436	2	1	58	
* Dan Fouts	San Diego	1/2/82	55	33	433	4	1	43	
Andrew Luck	Indianapolis	11/4/12	48	30	433	2	0	48	
Drew Bledsoe	New England	11/23/98	54	28	423	2	2	49	
Drew Bledsoe	New England	9/4/94	51	32	421	4	2	62t	
Joe Ferguson	Buffalo	10/9/83	55	38	419	5	1	35	
Drew Bledsoe	New England	11/3/96	41	30	419	3	2	84t	
Joe Namath	N.Y. Jets	10/1/67	39	23	415	3	1	62	
Matt Cassel	New England	11/23/08	43	30	415	3	1	64	
Drew Brees	New Orleans	9/30/13	39	30	413	4	0	48	
Bernie Kosar	Cleveland	11/10/86	50	32	401	0	0	44	
Ken O'Brien	N.Y. Jets	11/10/85	43	26	393	2	0	44	
Boomer Esiason	N.Y. Jets	11/27/94	41	26	382	2	2	69	
Elvis Grbac	San Francisco	11/20/95	41	31	382	4	0	47t	
Joe Flacco	Baltimore	12/4/16	47	36	381	4	1	53t	
Jim Kelly	Buffalo	9/1/91	39	29	381	2	1	54t	
Dan Fouts	San Diego	11/18/84	56	37	380	4	1	44	
Matt Schaub	Houston	10/12/08	42	22	379	1	2	61	
Vinny Testaverde	N.Y. Jets	10/23/00	59	36	378	5	3	30t	
Vinny Testaverde	N.Y. Jets	9/14/03	45	29	373	1	1	61	
Carson Palmer	Oakland	9/16/12	48	24	373	1	1	64t	

PLAYER	TEAM	DATE	ATT.	COMP.	YDS.	TD	INT.	LG
Steve DeBerg	Tampa Bay	10/20/85	32	19	365	4	1	57
Tom Brady	New England	12/15/13	55	34	364	2	1	30
Troy Aikman	Dallas	10/27/96	41	33	363	3	Ó	61
Brett Favre	Green Bay	9/11/94	51	31	362	2	ī	35
Kurt Warner	Arizona	9/14/08	24	19	361	3	0	79
* Doug Flutie	Buffalo	1/2/99	36	21	360	1	ĭ	65
Jim Kelly	Buffalo	10/25/87	39	29	359	2	Ó	34
Brian Sipe	Cleveland	11/18/79	42	23	358	3	0	54
Geno Smith	N.Y. Jets	12/28/14	25	20	358	3	0	74t
Bert Jones	Baltimore	9/27/81	27	20	357	3	1	67t
Tom Brady	New England	10/29/15	38	26	356	4	0	47t
Steve Grogan	New England	11/8/81	40	23	355	1	4	76t
Daunte Culpepper	Minnesota	9/10/00	37	23	355	1	3	42
Danny White	Dallas	10/25/81	32	22	354	3	1	38
Tom Brady	New England	10/21/07	25	21	354	6	0	50t
Tom Brady	New England	12/6/09	29	19	352	2	2	81t
Steve Grogan	New England	11/29/79	39	21	350	3	2	38
Eli Manning	N.Y. Giants	10/30/11	45	31	349	2	0	26
Ben Roethlisberger		12/8/13	39	23	349	3	0	67
Dennis Shaw	Buffalo	10/18/70	32	24	348	2	2	48
Daryle Lamonica	Oakland	9/21/68	24	15	344	4	0	73t
Mike Tomczak	Pittsburgh	11/20/94	42	26	343	0	0	40
Erik Kramer	Chicago	10/27/97	50	32	343	2	0	54
Ken Anderson	Cincinnati	11/28/83	36	23	342	1	2	80t
Pat Ryan	N.Y. Jets	11/27/88	43	27	341	2	1	35
Tony Eason	New England	9/17/89	49	25	341	1	1	45
* Jim Kelly	Buffalo	1/12/91	29	19	339	3	1	44
Joe Ferguson	Buffalo	10/12/81	29	20	338	3	0	65t
Andy Dalton	Cincinnati	10/31/13	53	32	338	0	3	26
Eli Manning	N.Y. Giants	12/14/15	31 46	27 27	337 335	4 1	0 2	84t 52
Brian Griese Steve Bartkowski	Denver Atlanta	10/13/02 9/21/80	36	18	332	2	0	53
Tom Brady	New England	11/8/09	37	25	332	1	1	71t
Joe Ferguson	Buffalo	12/17/77	40	25	331	i	3	27
**Joe Montana	San Francisco	1/20/85	35	24	331	3	0	34
Vinny Testaverde	Baltimore	10/19/97	47	32	331	1	Ö	34t
Ken O'Brien	N.Y. Jets	9/24/89	37	27	329	3	ĭ	37t
Drew Bledsoe	New England	1/2/94	43	27	329	4	1	42
Tyrod Taylor	Buffalo	12/24/16	39	26	329	3	0	53
Kurt Warner	St. Louis	9/30/01	31	24	328	4	0	45t
Trent Green	Kansas City	9/29/02	34	24	328	5	0	46
Brooks Bollinger	N.Y. Jets	12/18/05	42	28	327	2	0	60t
Bruce Matheson	Seattle	10/4/87	42	20	326	2	3	30
Warren Moon	Minnesota	9/25/94	37	26	326	3	0	44t
Philip Rivers	San Diego	11/13/16	44	23	326	3	4	51t
Neil O'Donnell	N.Y. Jets	9/15/96	44	25	325	3	3	78t
Kevin Kolb	Arizona	9/30/12	48	29	324	3	2	46t
Boomer Esiason	N.Y. Jets N.Y. Jets	9/12/93	33 48	22 25	323 322	2 1	1 1	51 33
Glenn Foley Andrew Luck	Indianapolis	11/9/97 9/15/13	43	25 25	322 321	1	1	33 47
Mark Rypien	St. Louis	12/24/95	43	23 27	320	2	1	31
Tyler Thigpen	Kansas City	12/21/08	41	20	320	2	3	75
Jim Harbaugh	Indianapolis	10/8/95	33	25	319	3	0	47t
Neil O'Donnell	N.Y. Jets	10/12/97	37	24	319	2	Ö	70
Carson Palmer	Cincinnati	12/30/07	32	23	316	3	1	70t
Ryan Fitzpatrick	Buffalo	12/18/11	47	31	316	2	3	28
Sam Bradford	St. Louis	10/14/12	39	26	315	Ō	Ō	65
Steve Bono	Kansas City	12/12/94	55	33	314	2	3	22t
* Joe Montana	Kansas City	12/31/94	37	26	314	2	1	57t
Dan Fouts	San Diego	10/15/78	30	22	313	1	2	46
Tony Eason	New England	10/21/84	29	19	313	3	0	76t
Aaron Rodgers	Green Bay	10/17/10	33	18	313	1	1	86t
* Mark Malone	Pittsburgh	1/6/85	36	20	312	3	3	29t
Drew Bledsoe	New England	12/24/00	34	18	312	2	2	59
Philip Rivers	San Diego	12/20/15	36	26	311	3	2	31
Richard Todd Alex Van Pelt	N.Y. Jets Buffalo	10/4/81 11/25/01	39 34	28 21	310	4	1 1	46 80t
Alex vall Fell	Dullalo	11/23/01	34	۷1	309	3	1	ουι

PLAYER	TEAM	DATE	ATT.	COMP.	YDS.	TD	INT.	LG
Mike Livingston	Kansas City	10/19/69	34	17	308	1	1	93t
Neil Lomax	St. Louis	9/30/84	37	22	308	1	0	29
Matt Schaub	Baltimore	12/6/15	46	32	308	1	2	41t
Jay Cutler	Denver	11/2/08	46	24	307	2	3	47
Philip Rivers	San Diego	10/2/11	31	21	307	1	0	55t
* Dan Pastorini	Houston	12/24/78	29	20	306	1	0	34
Jim Kelly	Buffalo	10/4/92	48	25	306	1	4	28
Drew Bledsoe	Buffalo	12/1/02	27	15	306	3	0	73t
Mark Sanchez	N.Y. Jets	9/23/12	45	21	306	1	2	66
Greg Landry	Baltimore	11/25/79	42	25	304	3	1	31t
Tom Brady	New England	12/24/11	46	27	304	1	0	42
Sonny Jurgensen	Washington	10/13/74	39	26	303	2	3	37
Peyton Manning	Indianapolis	9/21/09	23	14	303	2	0	80t
Phillip Rivers	San Diego	9/27/09	33	18	303	0	0	55
Peyton Manning	Indianapolis	9/6/98	37	21	302	1	3	42
Ben Roethlisberge	r Pittsburgh	10/24/10	27	19	302	2	0	53t
Pat Ryan	N.Y. Jets	10/4/87	49	30	301	4	2	35t

# 100-PLUS RECEIVING YARDS TFAM DATE NO. YDS. TD LG

PLAYER	TEAM	DATE	NO.	YDS.	TD	LG
* Eric Moulds	Buffalo	1/2/99	9	240	1	65
Eric Decker	N.Y. Jets	12/28/14	10	221	1	74t
Ron Jessie	L.A. Rams	10/3/76	7	220	2	58t
Isaac Bruce	St. Louis	12/24/95	15	210	1	31
Eric Moulds	Buffalo	11/25/01	6	196	2	80t
Wesley Walker	N.Y. Jets	9/21/86	6	194	4	65t
Michael Irvin	Dallas	10/27/96	12	186	1	61
Dallas Clark	Indianapolis	9/21/09	7	183	1	80t
Stanley Morgan	New England	11/8/81	5	182	1	76t
Al Toon	N.Y. Jets	11/27/88	14	181	0	29
Andre Johnson	Houston	10/12/08	10	178	1	61
Reggie Rucker	Cleveland	11/18/79	9	177	1	54
Marvin Harrison	Indianapolis	11/11/01	9	174	3	45
Theo Bell	Pittsburgh	11/30/80	4	173	Ō	45
A.J. Green	Cincinnati	9/29/16	10	173	1	51
Johnnie Morton	Detroit	12/7/97	9	171	1	41
Steve Smith	Carolina	9/25/05	11	170	3	53t
Cris Carter	Minnesota	9/10/00	9	168	Ö	42
Sammy Watkins	Buffalo	11/8/15	8	168	ĭ	63
Wes Welker	New England	12/6/09	10	167	0	58
* Kellen Winslow	San Diego	1/2/82	13	166	1	31
Odell Beckham Jr.		12/14/15	7	166	2	84t
Tommy Kane	Seattle	12/16/90	10	162	Ō	25
Antwaan Randle El		9/9/07	5	162	Ö	54
Ben Coates	New England	9/4/94	8	161	2	62t
Don Maynard	N.Y. Jets	12/1/68	7	160	3	54t
Wes Welker	New England	9/12/11	8	160	2	99t
Al Toon	N.Y. Jets	9/24/89	10	159	1	37t
Bake Turner	N.Y. Jets	12/15/68	7	157	Ó	71
Al Toon	N.Y. Jets	11/10/85	10	156	Ō	44
Allen Robinson	Jacksonville	9/20/15	6	155	2	52
Andre Reed	Buffalo	9/1/91	11	154	1	54t
Sammy Watkins	Buffalo	12/24/16	7	154	1	53
Frank Lewis	Buffalo	9/17/78	5	153	1	92t
Larry Fitzgerald	Arizona	9/14/08	6	153	0	75
Julian Edelman	New England	1/1/17	8	151	1	77t
* James Lofton	Buffalo	1/12/91	7	149	1	44
Jerry Rice	San Francisco	11/20/95	8	149	2	47t
Stanley Morgan	New England	12/22/86	8	148	2	30t
Randy Moss	New England	11/8/09	6	147	1	71t
Santonio Holmes	N.Y. Jets	9/23/12	9	147	0	38
Marlin Briscoe	Buffalo	10/18/70	7	145	2	46t
Raymond Butler	Baltimore	9/27/81	4	145	2	67t
Keyshawn Johnson		12/12/99	11	144	2	27
Marvin Harrison	Indianapolis	9/15/02	11	144	1	33
Terrelle Pryor Sr.	Cleveland	9/25/16	8	144	Ó	40
Mark Carrier	Tampa Bay	10/30/88	9	142	Ō	47
	1				-	

PLAYER	TEAM	DATE	NO.	YDS.	TD	LG
George Sauer	N.Y. Jets	11/20/66	7	142	0	-
* Stephone Paige	Kansas City	1/5/91	8	142	1	33
Santana Moss	N.Y. Jets	9/14/03	5	142	1	61
Tony Gonzalez	Kansas City	9/29/02	7	140	3	42t
Anquan Boldin	Arizona	9/14/08	6	140 139	3 1	79t
George Sauer	N.Y. Jets	10/22/67	6 13	139	1	61t 24t
Julian Edelman Wes Welker	New England New England	12/15/13 10/21/07	9	138	2	36
Wes Welker	New England	12/24/11	12	138	0	42
Antonio Brown	Pittsburgh	12/8/13	5	138	1	56
Jimmy Teal	Seattle	10/4/87	9	137	Ö	32
Joey Galloway	Seattle	10/6/96	5	137	2	65t
Alfred Jenkins	Atlanta	9/21/80	4	136	0	33
Jeff Graham	N.Y. Jets	9/15/96	5	136	1	78t
* Jimmy Smith	Jacksonville	1/15/00	5	136	2	70t
Ben Čoates	New England	11/3/96	5	135	2	84t
Gene Foster	San Diego	10/2/66	6	134	2	63t
Jim Whalen	Boston	10/15/67	6	134	3	_
Andre Reed	Buffalo	10/13/96	10	134	0	49
Brent Celek	Philadelphia	11/15/15	4	134	0	60
Leonard Thompson		10/27/85	6	133	1	48
Stephone Paige	Kansas City	12/3/89	7	133	1	38t
Greg Jennings	Green Bay	10/17/10	6 9	133	1 1	86t
Fred Biletnikoff Otis Taylor	Oakland Kansas City	9/20/69 10/19/69	4	132 131	0	13t 79
J.J. Birden	Kansas City	12/12/94	10	131	1	22t
Shawn Jefferson	New England	11/23/98	6	131	i	38
Trov Brown	New England	10/19/03	6	131	1	82t
Chad Johnson	Cincinnati	12/30/07	4	131	2	70t
Hines Ward	Pittsburgh	10/24/10	7	131	1	43
Danny Amendola	New England	12/15/13	10	131	0	30
Brandon Marshall	N.Y. Jets	11/29/15	9	131	2	47
Chris Burkett	Buffalo	10/25/87	9	130	1	34
Eric Moulds	Buffalo	12/1/02	5	130	1	57t
Randy Vataha	New England	12/5/71	7	129	2	51t
* Steve Largent	Seattle	12/29/84	6	128	1	56t
Matt Jones	Jacksonville	12/3/06	6	128	1	33
A.J. Green	Cincinnati	10/31/13	11	128	0	21
Brandon Marshall Cris Collinsworth	Cincinnati	10/4/15 11/28/83	7 8	128 127	0	58 48
Jake Reed	Minnesota	9/25/94	9	127	0	21
Andre Reed	Buffalo	12/16/96	6	127	1	67t
Nate Washington	Houston	10/25/15	9	127	2	27t
Charlie Mitchell	Denver	12/4/66	4	126	1	79t
Wesley Walker	N.Y. Jets	11/26/78	6	126	1	42
Roy Williams	Detroit	11/23/06	6	126	0	41
Lance Alworth	San Diego	11/12/67	4	125	1	54t
Stanley Morgan	New England	10/5/86	6	125	1	27t
Tim Brown	Oakland	11/30/97	8	125	1	36
Raghib Ismail	Dallas	11/25/99	5	125	1	65t
Marvin Harrison	Indianapolis	12/5/99	8	125	0	36
Randy Moss	New England	11/23/08	8	125	3	29t
Emmanuel Sanders		11/23/14	9	125	0	35
Tyrell Williams	San Diego	11/13/16	5	125	1	51t
Stanley Morgan	New England	11/29//9	5	124	1	38t
Rob Moore Rob Moore	N.Y. Jets N.Y. Jets	9/12/93 11/27/94	6 7	124 124	0 0	51 35
T.Y. Hilton	Indianapolis	9/15/13	6	124	0	47
* Antonio Brown	Pittsburgh	1/8/17	5	124	2	62t
Antonio Gates	San Diego	12/11/05	13	123	1	25
Jim Whalen	Boston	12/17/67	4	122	Ö	33
* Fred Biletnikoff	Oakland	12/21/74	8	122	1	20
Dokie Williams	L.A. Raiders	12/2/84	2	122	1	75t
Andre Reed	Buffalo	9/11/88	8	122	0	21
* Andre Reed	Buffalo	1/12/91	4	122	2	43
Randy Moss	New England	10/21/07	4	122	2	50t
Don Maynard	N.Y. Jets	10/1/67	10	121	0	-

PLAYER	TEAM	DATE	NO.	YDS.	TD	LG
Tony Martin	San Diego	11/5/95	7	121	1	50t
Don Maynard	N.Y. Jets	11/2/69	4	121	2	42t
Wayne Patrick	Buffalo	10/18/70	6	121	0	48
Joe Washington	Baltimore	11/11/79	10	121	0	23
Henry Ellard	L.A. Rams	12/14/86	8	121	1	22
Darrell Jackson	Seattle	10/28/01	5	121	1	64
Torrey Smith	Baltimore	10/6/13	6	121	0	41
George Sauer	N.Y. Jets	10/1/67	10	120	0	_
Sammy White	Minnesota	12/11/76	9	120	3	36t
Butch Woolfolk	Houston	9/8/85	3	120	1	80t
Wes Welker	New England	11/23/08	8	120	0	64
Vincent Jackson	San Diego	9/27/09	5	120	0	55
Lance Alworth	San Diego	10/2/66	6	119	2	_
Eric Sievers	San Diego	11/18/84	12	119	2	24
Fred Biletnikoff	Oakland	10/4/69	9	119	1	23
Mike Jones	New Orleans	12/7/86	6	119	0	34
Andre Johnson	Houston	9/9/12	8	119	1	29
Vincent Brisby	New England	11/12/95	6	118	1	47t
Andre Roberts	Arizona	9/30/12	6	118	2	46t
Richard Caster	N.Y. Jets	10/7/74	3	117	1	89t
O.J. Simpson	Buffalo	12/7/75	8	117	1	62t
Eric Sievers	New England	12/10/89	6	117	0	41
Carl Pickens	Cincinnati	10/1/95	9 5	117	3	44t
Lee Evans	Buffalo Buffalo	12/4/05		117 117	3 1	56t 30
Sammy Watkins		9/14/14	8	116	1	
Paul Coffman	Green Bay	10/28/79	5 7		4	78t 39t
Jimmie Giles	Tampa Bay	10/20/85 10/20/96	8	116 116	4	39t
Irving Fryar	Philadelphia		4	116	0	54
Shawn Jefferson Lee Evans	New England Buffalo	10/25/98 10/26/08	7	116	0	33
Peyton Hillis	Denver	11/2/08	7	116	1	47
Tony Hill	Dallas	12/17/84	6	115	1	66t
Steve Breaston	Kansas City	11/6/11	7	115	Ó	37
Julio Jones	Atlanta	9/22/13	9	115	Ö	28
Isaac Curtis	Cincinnati	11/28/83	4	114	1	80t
Stanley Morgan	New England	10/21/84	3	114	1	76t
Dennis Northcutt	Cleveland	12/26/04	4	114	1	58t
Darren Sproles	New Orleans	9/30/13	7	114	1	48
Martellus Bennett	New England	9/18/16	5	114	1	37
Otis Taylor	Kansas City	11/13/66	4	113	1	89t
Otis Taylor	Kansas City	9/28/68	3	113	1	44
Eric Crabtree	Cincinnati	9/14/69	3	113	2	69t
James Lofton	L.A. Raiders	10/9/88	5	113	0	32
Tim Brown	Oakland	10/31/99	7	113	0	32
Calvin Johnson	Detroit	11/9/14	7	113	1	49t
Rob Gronkowski	New England	10/29/15	6	113	1	47t
Jim Colclough	Boston	12/17/67	3 4	112	0	52
* Mike Barber Wesley Walker	Houston N.Y. Jets	12/24/78	8	112 112	0 2	55 46
Will Moore		10/4/81	8	112	0	33
Terry Glenn	New England	9/10/95 11/3/96	10	112	0	33 20
	New England Buffalo	10/18/70	6	111	0	48
Wayne Patrick Roy Jefferson	Washington	10/13/74	7	111	1	37t
John Holland	Buffalo	9/13/76	2	111	2	58t
* John Stallworth	Pittsburgh	1/6/85	4	111	2	65t
Kevin House	Tampa Bay	10/20/85	4	111	0	57
Al Toon	N.Y. Jets	9/21/86	7	111	Ö	31
Torry Holt	St. Louis	9/30/01	4	111	1	45t
* Ed Podolak	Kansas City	12/25/71	8	110	1	29
Anthony Miller	San Diego	12/27/93	7	110	2	41t
Randy Moss	Minnesota	12/21/02	7	110	0	60
Jeremy Shockey	N.Y. Giants	10/5/03	11	110	0	20
Lee Evans	Buffalo	12/5/04	4	110	2	69t
Emerson Boozer	N.Y. Jets	10/1/67	.5	109	2	_
Richie Anderson	N.Y. Jets	10/23/00	12	109	0	19
Golden Tate	Detroit	11/9/14	11	109	0	28 47±
Wesley Walker	N.Y. Jets	9/3/78	4	108	2	47t

PLAYER	TEAM	DATE	NO.	YDS.	TD	LG
Tony Martin	San Diego	11/5/95	7	121	1	50t
* Charlie Joiner	San Diego	1/2/82	7	108	0	39
Art Monk	N.Y. Jets	11/27/94	5	108	0	69
* Steve Tasker	Buffalo	12/30/95	5	108	1	37t
Dedric Ward	N.Y. Jets	11/9/97	6	108	0	33
Leon Washington	N.Y. Jets	12/25/06	4	108	0	64
Jacoby Ford	Oakland	11/28/10	4	108	1	52
Vincent Jackson	San Diego	10/2/11	3	108	1	55t
Donnie Avery	Indianapolis	11/4/12	5	108	0	48
Jordan Cameron	Cleveland	9/8/13	9	108	1	22
Jack Snow	L.A. Rams	10/31/71	5	107	1	51t
Jordy Nelson	Green Bay	10/12/14	9	107	1	22
Javorius Allen	Baltimore	12/6/15	12	107	1	41t
Warren Wells	Oakland	9/21/68	3	106	1	73t
Raymond Chester		10/10/76	5	106	0	48
Frank Lewis	Buffalo	10/12/81	5	106	0	30
Tony Hill	Dallas	10/25/81	5	106	0	38
* Wes Chandler Andre Reed	San Diego Buffalo	1/2/82 12/4/94	6 3	106 106	0 2	47 83t
Warrick Dunn			6	106	1	58t
Laveranues Coles	Tampa Bay	9/21/97 10/15/06	5	106	2	58t
Leonard Hankerson		11/13/11	8	106	0	22
Bake Turner	N.Y. Jets	12/14/69	4	105	2	34t
Harold Jackson	New England	11/29/79	5	105	1	33
Eddie Brown	Cincinnati	11/8/87	8	105	Ö	32
Jermaine Lewis	Baltimore	10/19/97	6	105	Ö	28
Wayne Chrebet	N.Y. Jets	12/13/98	5	105	ĭ	52
Tony Martin	Atlanta	12/27/98	3	105	1	53
Ed McCaffrey	Denver	9/13/99	6	105	3	61t
Jeremy Shockey	New Orleans	10/25/09	4	105	0	66
Art Powell	Oakland	9/2/66	8	104	1	17t
* Elmo Wright	Kansas City	12/25/71	3	104	0	63
Derrick Gaffney	N.Y. Jets	9/30/79	4	104	0	43
Wayne Chrebet	N.Y. Jets	10/12/97	5	104	1	70
Tim Brown	Oakland	12/6/98	9	104	2	27
Wayne Chrebet	N.Y. Jets	10/23/00	6	104	2	28
Gary Garrison	San Diego	10/11/69	4	103	2	40t
* Ken Burrough	Houston	12/24/78	6	103	0	53
Thurman Thomas	Buffalo	9/1/91	8	103	1	50t
* Kimble Anders	Kansas City	12/31/94	6	103	1	57t
Aaron Hernandez Wes Welker	New England	9/12/11 12/2/12	7 12	103 103	1 1	30 14
Marvin Harrison	New England	9/6/98	5	103	1	42
Troy Brown	Indianapolis New England	12/24/00	8	102	Ó	22
David Patten	New England	10/6/02	5	102	2	34t
Doug Jolley	N.Y. Jets	12/18/05	9	102	1	60t
Jamaal Charles	Kansas City	12/21/08	3	102	Ö	75
Kellen Winslow	Tampa Bay	11/15/09	7	102	Ö	37
Rob Gronkowski	New England	1/2/11	6	102	Ĭ	28
T.Y. Hilton	Indianapolis	11/4/12	6	102	1	36t
Elbert Dubenion	Buffalo <sup>'</sup>	9/18/66	5	101	0	26
Jerry LeVias	Houston	11/23/69	4	101	1	_
Andre Rison	Atlanta	10/11/92	7	101	1	22t
Heath Miller	Pittsburgh	9/7/06	3	101	1	87t
Andre Johnson	Houston	10/1/06	9	101	1	30
Cecil Shorts	Jacksonville	12/16/12	6	101	0	30
Richard Caster	N.Y. Jets	11/24/74	6	100	2	45t
Al Toon	N.Y. Jets	12/7/87	5	100	1	44t
Lawrence Dawsey	Tampa Bay	12/1/91	8	100	1	17t
Curtis Conway	Chicago	10/27/97	6	100	0	54
Ken Dilger	Indianapolis	12/14/97	5	100	3	43
Ben Watson Jimmy Graham	Cleveland New Orleans	12/5/10	10 4	100 100	1 2	22 43t
Jillilly Granam	new Offearis	9/30/13	4	100	۷	431

	100-	PLUS RUSH	ING YAR	DS		
PLAYER	TEAM	DATE	NO.	YDS.	TD	LG
O.J. Simpson Rueben Mayes	Buffalo New Orleans	12/5/76 12/7/86	24 28	203 203	1 2	75t 34t
Earl Campbell	Houston	11/20/78	28	199	4	81t
* Terrell Davis	Denver	1/9/99	21	199	2	62
Justin Fargas	Oakland	9/30/07	22	179	0	48
Freeman McNeil Ricky Watters	N.Y. Jets Philadelphia	10/14/85 10/20/96	28 25	173 173	0 1	20 49t
Gerald Riggs	Atlanta	11/30/86	33	173	1	31
Eric Dickerson	Indianapolis	12/4/88	31	169	1	19
Jamal Lewis	Baltimore	1/2/05	34	167	1	20
C.J. Anderson * Le'Veon Bell	Denver Pittsburgh	11/23/14 1/8/17	27 29	167 167	1 2	26 26
**John Riggins	Washington	1/30/83	38	166	1	43t
Reuben Droughns	Cleveland	11/20/05	30	166	1	75t
Chris Ivory	N.Y. Jets	10/4/15	29	166	1	24
Thurman Thomas Jim Nance	Buffalo Boston	9/1/91 12/17/67	25 24	165 164	1 2	20 29
William Andrews	Atlanta	12/10/83	21	161	1	24t
* Earnest Byner	Cleveland	1/4/86	16	161	2	66t
Hoyle Granger	Houston	12/23/67	21	160	1	23
Wayne Wilson * Thurman Thomas	New Orleans Buffalo	10/2/83 12/30/95	34 25	160 158	0 1	12 32
Don Woods	San Diego	9/29/74	18	157	2	56t
Earnest Byner	Washington	12/2/90	32	157	3	21
Antowain Smith	New England	12/22/01	26	156	1	44
Laurence Maroney Marcus Allen	New England L.A. Raiders	12/23/07 12/2/84	14 20	156 155	1 3	59t 52t
Eric Dickerson	Indianapolis	11/15/87	30	154	3 1	13
Thurman Thomas	Buffalo	12/23/90	30	154	1	13t
Christian Okoye	Kansas City	10/13/91	23	153	2	38t
Dick Post Travis Henry	San Diego Buffalo	11/3/68 12/1/02	21 35	151 151	0 1	24 13
Thurman Thomas		10/29/89	27	148	1	30t
Christian Okoye	Kansas City	12/3/89	32	148	1	13
Thurman Thomas		12/17/95	35	148	1	15
Brian Westbrook Adrian Peterson	Philadelphia Minnesota	11/18/07 9/19/10	32 28	148 145	0 1	36 23
Barry Sanders	Detroit	9/15/91	32	143	0	14
Lee Suggs	Cleveland	12/26/04	38	143	0	13
Lydell Mitchell	Baltimore	10/9/77	17	142	1	64t
Curtis Martin Woody Campbell	New England	11/12/95 12/3/67	30 18	142 141	2 1	23 42
* Natrone Means	San Diego	1/8/95	24	139	1	24t
Earl Campbell	Houston	12/4/83	28	138	1	35t
Edgerrin James	Indianapolis	9/15/02	30	138	0	13
C.J. Spiller Barry Sanders	Buffalo Detroit	12/23/12 12/7/97	22 30	138 137	0 1	62 19
Thurman Thomas	Buffalo	11/18/91	23	135	1	30
* Fred Taylor	Jacksonville	1/15/00	18	135	1	90t
Paul Robinson	Cincinnati	11/17/68	22	134	3	54t
Jim Nance Freeman McNeil	Boston N.Y. Jets	11/27/66 11/4/84	23 20	133 132	1 1	27t 52
Johnny Hector	N.Y. Jets	12/22/91	13	132	Ó	47
Travis Henry	Buffalo	10/20/02	22	132	0	34
Knile Davis	Kansas City	9/21/14	32	132	1	21t
Mike Garrett Brandon Jacobs	Kansas City N.Y. Giants	9/24/67 10/28/07	20 23	131 131	0	28 15
Edgerrin James	Indianapolis	12/5/99	23	130	2	41t
Darren McFadden		11/22/15	29	129	0	35
LeSean McCoy	Buffalo	12/24/16	24	128	1	19t
Michael Pittman Ryan Mathews	Tampa Bay San Diego	10/16/05 11/17/13	15 19	127 127	1 0	57t 51
Joe Washington	Baltimore	10/29/78	20	126	0	29
Floyd Little	Denver	10/27/68	25	126	1	19
Antowain Smith	Buffalo	11/14/99	29	126	0	24

PLAYER	TEAM	DATE	NO.	YDS.	TD	LG
Chris Johnson	Tennessee	11/11/12	23	126	1	21
Eric Dickerson	Indianapolis	9/25/88	30	125	0	9
Thurman Thomas Earnest Jackson	Buffalo San Diego	10/9/94 11/18/84	31 28	125 124	2 0	26t 16
Eric Dickerson	L.A. Rams	12/14/86	28	124	1	25
Robert Holmes	Kansas City	9/28/68	13	123	1	76t
Neal Anderson	Chicago	9/4/88	24	123	2	15
Scott Lockwood	New England	12/27/92	30	123	0	23
Tatum Bell	Denver	12/12/04	17	123	2	29
LeGarrette Blount		9/18/16	29	123	1	26
Tony Dorsett	Dallas	10/25/81	24	122	0	18
DeAngelo Williams		11/19/09	13 23	122	0 0	50
Walter Payton Larry Kinnebrew	Chicago Buffalo	12/2/85 10/29/89	23 21	121 121	1	15 25
Dorsey Levens	Green Bay	9/14/97	21	121	Ó	23
Corey Dillon	New England	12/20/04	26	121	1	20
Alfred Morris	Washington	9/13/15	25	121	0	14
DeMarco Murray	Tennessee	10/9/16	27	121	0	14
O.J. Simpson	Buffalo	11/18/73	20	120	0	28
Earl Campbell	Houston	11/5/79	32	120	0	11
* Chuck Muncie Curtis Martin	San Diego N.Y. Jets	1/2/82 10/14/01	24 22	120 120	1 1	19 27t
Jim Braxton	Buffalo	11/18/73	17	119	0	36
Craig James	New England	11/3/85	23	119	0	14
Ronnie Harmon	Buffalo	11/29/87	23	119	Ö	19
Jerome Bettis	Pittsburgh	11/25/96	27	119	0	14
Natrone Means	San Diego	12/27/93	18	118	3	65t
Edgerrin James	Indianapolis	11/26/00	26	118	0	13
Ahman Green	Green Bay	10/22/06	18	118	1	70t
Warren Williams * Thurman Thomas	Pittsburgh Buffalo	12/18/88 1/12/91	16 32	117 117	0 2	33 14
Chris Johnson	Tennessee	11/14/10	17	117	1	30
Franco Harris	Pittsburgh	11/30/80	28	116	1	9t
Freeman McNeil	N.Y. Jets	9/12/82	13	116	0	48
Freeman McNeil	N.Y. Jets	11/26/84	24	116	0	39
Curtis Martin	N.Y. Jets	11/1/04	19	115	1	25t
Lamont Jordan	N.Y. Jets	11/1/04	14	115	1	25t
Willie Parker Fred Jackson	Pittsburgh Buffalo	9/7/06 12/9/07	29 15	115 115	0 0	32 27
Emerson Boozer	N.Y. Jets	12/13/70	18	114	0	21
Curtis Brown	Buffalo	11/12/78	11	114	ĭ	58t
James Jones	Detroit	10/27/85	36	114	1	8
Jim Nance	Boston	10/15/67	20	113	0	19
Mel Owens	Detroit	12/15/73	27	113	1	10
Horace Ivory	New England	10/22/78	15	113	2	28
* Curt Warner Terry Allen	Seattle Minnesota	12/31/83 9/25/94	29 15	113 113	2 1	18 45
Colin Kaepernick	San Francisco	11/27/16	10	113	Ó	30
Edgerrin James	Indianapolis	12/17/00	32	112	ŏ	15
LeSean McCoy	Buffalo	11/8/15	16	112	1	48t
Hoyle Granger	Houston	12/3/67	25	111	1	13
Jim Nance	Boston	12/8/68	19	111	1	30t
Wilbert Montgomery		9/24/78	25	111	0	12
Willis McGahee Franco Harris	Buffalo Pittsburgh	10/17/04 11/14/76	26 22	111 110	0 1	31 26
Rocky Bleier	Pittsburgh	11/14/76	20	110	Ó	13
Eric Dickerson	Indianapolis	12/30/90	20	110	Ö	16
Corey Dillon	Cincinnati	10/1/00	22	110	Ö	19
Curtis Martin	N.Y. Jets	10/3/04	24	110	1	13
Thomas Jones	N.Y. Jets	9/23/07	25	110	0	12
Karlos Williams	Buffalo	9/27/15	12	110	1	41t
Karlos Williams	Buffalo	11/8/15	9 17	110	2	38t
Jim Nance Stump Mitchell	Boston St. Louis	11/9/69 9/30/84	17 20	109 109	0 2	23 19
* Terry Allen	Baltimore	1/13/02	25	109	1	13
Joe Cribbs	Buffalo	12/27/82	19	108	1	62t
Curtis Martin	N.Y. Jets	10/4/98	36	108	1	15

PLAYER	TEAM	DATE	NO.	YDS.	TD	LG
Larry Johnson	Kansas City	12/21/08	12	108	1	33
Denard Robinson	Jacksonville	10/26/14	18	108	0	41
Freeman McNeil	N.Y. Jets	11/10/85	26	107	0	13
Eric Dickerson	Indianapolis	12/17/89	21	107	2	17
* Edgerrin James	Indianapolis	12/30/00	21	107	0	34
Marshawn Lynch	Buffalo <sup>'</sup>	12/9/07	23	107	0	11
Lydell Mitchell	Baltimore	11/23/75	26	106	1	32t
Sam Cunningham	New England	9/19/76	21	106	0	15
Eddie George	Tennessee	9/7/97	23	106	1	13t
Raymont Harris	Chicago	10/27/97	25	106	1	9
Franco Harris	Pittsburgh	12/3/73	15	105	1	21t
Marcus Allen	L.A. Raiders	9/19/83	22	105	0	15
* Craig James	New England	1/12/86	22	105	0	21
Willis McGahee	Baltimore	10/19/08	19	105	1	17
Fred Jackson	Buffalo Bills	12/22/13	18	105	1	14
Chris Johnson	N.Y. Jets	12/1/14	17	105	0	47
Lydell Mitchell	Baltimore	12/9/73	35	104	0	9
John Stephens	New England	11/6/88	25	104	1	13t
Rod Bernstine	San Diego	12/15/91	13	104	3	63t
Willis McGahee	Baltimore	12/16/07	29	104	0	19
Chris Johnson	Tennessee	12/20/09	29	104	0	14
Sammy Winder	Denver	9/29/85	20	103	2	19
Brad Baxter	N.Y. Jets	11/1/92	20	103	0	28
Jamal Anderson	Atlanta	12/27/98	18	103	1	36t
Emmitt Smith	Dallas	11/25/99	31	103	0	28
Garrison Hearst	San Francisco	12/16/01	26	103	0	23
Ben Tate	Houston	9/18/11	23	103	0	16
Thomas Jones	N.Y. Jets	11/1/09	27	102	0	11
Eric Dickerson	L.A. Rams	10/30/83	14	101	1	40
Duce Staley	Pittsburgh	9/26/04	22	101	0	38
Thomas Jones	N.Y. Jets	9/7/08	22	101	1	14
* Wendell Hayes	Kansas City	12/25/71	22	100	0	22
Mark van Eeghen	New England	12/12/82	22	100	0	11
Chris Brown	Tennessee	9/11/04	16	100	0	52

\* Playoff game \*\* Super Bowl

# THE LAST TIME

#### (regular season)

#### SHUTOUT

By Dolphins - at Miami 37, San Diego 0, 11/2/14

By Opponents – at Buffalo 19, Miami 0, 12/22/13

## **40 RUSHING ATTEMPTS**

By Dolphins – Ricky Williams vs. Buffalo, 9/21/03

By Opponents - None

#### 30 RUSHING ATTEMPTS

By Dolphins – Jay Ajayi at Buffalo, 12/24/16

By Opponents - Knile Davis of Kansas City, 9/21/14

## 200 YARDS RUSHING

By Dolphins - Jay Ajayi at Buffalo (206 yards), 12/24/16

By Opponents - Rueben Mayes of New Orleans (203 yards), 12/7/86

## 100 YARDS RUSHING

By Dolphins – Jay Ajayi at Buffalo (206 yards), 12/24/16

By Opponents - LeSean McCoy of Buffalo (128 yards), 12/24/16

#### 100 YARDS RUSHING IN A HALF

By Dolphins – Jay Ajayi vs. Buffalo (115 yards in second half), 10/23/16 By Opponents – C.J. Anderson of Denver (114 yards in second half), 11/23/14

## TWO 100-YARD RUSHERS

By Dolphins - Mercury Morris (125 yards) and Don Nottingham (102 yards) at Green Bay, 10/5/75

By Opponents - LeSean McCoy (112 yards) and Karlos Williams (110 yards) at Buffalo, 11/8/15

#### FOUR TOUCHDOWNS RUSHING

By Dolphins – Ronnie Brown at New England, 9/21/08

By Opponents – Earl Campbell of Houston, 11/20/78

## THREE TOUCHDOWNS RUSHING By Dolphins – Ricky Williams vs. New Orleans, 10/25/09

By Opponents – Daunte Culpepper of Oakland, 9/30/07

#### TWO TOUCHDOWNS RUSHING

By Dolphins – Jay Ajayi vs. Pittsburgh, 10/16/16

By Opponents - Frank Gore of Indianapolis, 12/27/15

#### 100 YARDS RUSHING AND RECEIVING

By Dolphins - None

By Opponents – Thurman Thomas at Buffalo (165 rushing yards and 103 receiving yards), 9/1/91

### **60 PASS ATTEMPTS**

By Dolphins – Joey Harrington vs. Green Bay, 10/22/06

By Opponents - None

#### **50 PASS ATTEMPTS**

By Dolphins - Ryan Tannehill at N.Y. Jets, 11/29/15

By Opponents – Tom Brady of New Engand, 9/7/14

#### 40 PASS ATTEMPTS

By Dolphins - Ryan Tannehill at Baltimore, 12/4/16

By Opponents – Joe Flacco of Baltimore, 12/4/16

#### 40 COMPLETIONS

By Dolphins - None

By Opponents - None

# 30 COMPLETIONS

By Dolphins – Ryan Tannehill at New England, 9/18/16

By Opponents – Joe Flacco of Baltimore, 12/4/16

#### **500 YARDS PASSING**

By Dolphins – Dan Marino vs. N.Y. Jets (521 yards), 10/23/88

By Opponents – Tom Brady of New England (517 yards), 9/12/11

#### 400 YARDS PASSING

By Dolphins - Ryan Tannehill at Arizona (431 yards), 9/30/12

By Opponents – Drew Brees of New Orleans (413 yards), 9/30/13

#### 300 YARDS PASSING

By Dolphins - Ryan Tannehill vs. Cleveland (319 yards), 9/25/16

By Opponents – Tyrod Taylor of Buffalo (329 yards), 12/24/16

#### 300 YARDS PASSING IN A HALF

By Dolphins – Joey Harrington vs. Green Bay (304 yards in second half), 10/22/06

By Opponents – Tom Brady of New England (306 yards in second half), 9/21/11

### SIX TOUCHDOWN PASSES

By Dolphins – Dan Marino at N.Y. Jets, 9/21/86

By Opponents – Tom Brady of New England, 10/21/07

#### FIVE TOUCHDOWN PASSES

By Dolphins - Dan Marino vs. New England, 9/4/94

By Opponents – Tom Brady of New England (6 TDs), 10/21/07

#### FOUR TOUCHDOWN PASSES

By Dolphins – Matt Moore at N.Y. Jets, 12/17/16

By Opponents – Joe Flacco of Baltimore, 12/4/16

### THREE TOUCHDOWN PASSES

By Dolphins - Matt Moore at N.Y. Jets (4 TDs), 12/17/16

By Opponents – Tom Brady of New England, 1/1/17

# SIX INTERCEPTIONS THROWN

By Dolphins - None

By Opponents – Donald Hollas of Oakland, 12/6/98

#### FIVE INTERCEPTIONS THROWN

By Dolphins - A.J. Feeley vs. Buffalo, 12/5/04

By Opponents – Drew Bledsoe of New England, 11/21/99

### FOUR INTERCEPTIONS THROWN

By Dolphins - Trent Green vs. Dallas, 9/16/07

By Opponents – Philip Rivers of San Diego, 11/13/16

#### THREE INTERCEPTIONS THROWN

By Dolphins - Ryan Tannehill at Baltimore, 12/4/16

By Opponents – Philip Rivers of San Diego (4 INTs), 11/13/16

#### 15 RECEPTIONS

- By Dolphins Chris Chambers vs. Buffalo, 12/4/05
- By Opponents Isaac Bruce of St. Louis, 12/24/95

#### 10 RECEPTIONS

- By Dolphins Jarvis Landry at Baltimore, 12/4/16
- By Opponents Bilal Powell of N.Y. Jets, 12/17/16

# 200 YARDS RECEIVING

- By Dolphins Brian Hartline at Arizona (245 yards), 9/30/12
- By Opponents Eric Decker of N.Y. Jets (221 yards), 12/28/14

### 100 YARDS RECEIVING

- By Dolphins Jarvis Landry at N.Y. Jets (108 yards), 12/17/16
- By Opponents Julian Edelman of New England (151 yards), 1/1/17

# 100 YARDS RECEIVING IN A HALF

- By Dolphins DeVante Parker at New England (106 yards in second half), 9/18/16
- By Opponents Tyrell Williams of San Diego (109 yards in second half), 11/13/16

#### TWO 100-YARD RECEIVERS

- By Dolphins Jarvis Landry (137 yards) and DeVante Parker (106 yards) at New England, 9/18/16
- By Opponents Calvin Johnson (113 yards) and Golden Tate (109 yards) of Detroit, 11/9/14

## FOUR TOUCHDOWN RECEPTIONS

- By Dolphins Mark Ingram at N.Y. Jets, 11/27/94
- By Opponents Irving Fryar of Philadelphia, 10/20/96

# THREE TOUCHDOWN RECEPTIONS

- By Dolphins Chris Chambers at Dallas, 11/27/03
- By Opponents Danny Woodhead of San Diego, 12/20/15

# TWO TOUCHDOWN RECEPTIONS

- By Dolphins Dion Sims at N.Y. Jets, 12/17/16
- By Opponents Charles Clay of Buffalo, 12/24/16

## **FIVE FIELD GOALS**

- By Dolphins Dan Carpenter at Cincinnati, 10/31/10
- By Opponents Mike Nugent of Cincinnati, 9/29/16

# FOUR FIELD GOALS

- By Dolphins Caleb Sturgis vs. New England, 9/7/14
- By Opponents Mike Nugent of Cincinnati (5 FGs), 9/29/16

## THRÉE FIELD GOALS

- By Dolphins Andrew Franks vs. Pittsburgh, 10/16/16
- By Opponents Nick Folk of N.Y. Jets, 11/6/16

## FOUR INTERCEPTIONS

- By Dolphins Dick Anderson vs. Pittsburgh, 12/3/73
- By Opponents None

#### THREE INTERCEPTIONS

- By Dolphins Sam Madison vs. Tennessee, 11/7/99
- By Opponents Nate Clements of Buffalo, 10/20/02

### TWO INTERCEPTIONS

- By Dolphins Tony Lippett at N.Y. Jets, 12/17/16
- By Opponents Preston Brown of Buffalo, 9/27/15

#### **FOUR SACKS**

- By Dolphins Cameron Wake at Tennessee, 10/18/15
- By Opponents None

### THREE SACKS

- By Dolphins Cameron Wake at Tennessee (4 sacks), 10/18/15
- By Opponents Elvis Dumervil of Denver (3.5 sacks), 12/7/14

### TWO SACKS

- By Dolphins Cameron Wake vs. N.Y. Jets, 11/6/16
- By Opponents Dominique Easley of Los Angeles, 11/20/16

# SAFETY SCORED

- By Dolphins Terrence Fede vs. Minnesota (blocked a Jeff Locke Punt out of the end zone), 12/21/14
- By Opponents T.Y. McGill of Indianapolis (sacked Ryan Tannehill in end zone), 12/26/15

#### KICKOFF RETURNED FOR A TOUCHDOWN

- By Dolphins Kenyan Drake vs. N.Y. Jets (96 yards), 11/6/16
- By Opponents C.J. Spiller of Buffalo (102 yards), 9/14/14

## PUNT RETURNED FOR A TOUCHDOWN

- By Dolphins Jakeem Grant vs. Tennessee (74 yards), 10/9/16
- By Opponents Leodis McKelvin of Buffalo (79 yards), 11/15/12

#### INTERCEPTED PASS RETURNED FOR A TOUCHDOWN

By Dolphins – Kiko Alonso at San Diego (60 yards), 11/13/16

By Opponents – Briean Boddy-Calhoun of Cleveland (27 yards), 9/25/16

#### FUMBLE RETURNED FOR A TOUCHDOWN

By Dolphins - Cortland Finnegan at Oakland in London (50 yards), 9/28/14

By Opponents – Chinedum Ndukwe of Cincinnati (54 yards), 12/30/07

#### BLOCKED FIELD GOAL RETURNED FOR A TOUCHDOWN

By Dolphins - Curtis Johnson vs. Green Bay (47 yards), 12/19/71

By Opponents – Kyle Arrington of New England (62 yards), 12/14/14

#### **BLOCKED PUNT RETURNED FOR A TOUCHDOWN**

By Dolphins - Walt Aikens at N.Y. Jets (11 yards), 12/17/16

By Opponents – Chris Burkett of N.Y. Jets (11 yards), 9/29/91

#### **BLOCKED FIELD GOAL**

By Dolphins - Earl Mitchell at Detroit (Matt Prater 42-yd attempt), 11/9/14

By Opponents – Daniel McCullers of Pittsburgh (Andrew Franks 24-yd attempt), 10/16/16

#### **BLOCKED POINT AFTER TOUCHDOWN ATTEMPT**

By Dolphins - Jordan Phillips vs. Arizona (Chandler Catanzaro), 12/11/16

By Opponents – Donald Penn of Tampa Bay (Dan Carpenter), 11/15/09

#### **BLOCKED PUNT**

By Dolphins – Walt Aikens at N.Y. Jets (Lachlan Edwards), 12/17/16

By Opponents – Boobie Dixon of Buffalo (Brandon Fields), 9/14/14

#### MISSED POINT AFTER TOUCHDOWN ATTEMPT

By Dolphins – Andrew Franks at N.Y. Jets, 12/17/16

By Opponents – Chandler Catanzaro of Arizona, 12/11/16

## TWO-POINT CONVERSION

By Dolphins - Ryan Tannehill pass to Jarvis Landry vs. Buffalo, 10/23/16

By Opponents – Tom Brady pass to Julian Edelman of New England, 1/1/17

#### **DEFENSIVE TWO-POINT CONVERSION**

By Dolphins – Jordan Phillips blocked Arizona's PAT (Chandler Catanzaro), returned by Walt Aikens, 12/11/16

By Opponents - None

RUSHING

#### SUCCESSFUL ONSIDE KICK

By Dolphins – Jason Trusnik recovered Dan Carpenter kick at N.Y. Jets, 10/28/12

By Opponents – George Wilson of Buffalo recovered Dave Rayner kick at Buffalo, 12/18/11

# YEAR-BY-YEAR LEADERS

#### YEAR **PLAYER** NO. YDS. AVG. G LG TD 1966 14 3.4 Joe Auer 121 416 41 4 4.9 2 1967 274 Abner Haynes 11 56 65t 1968 165 25 4 + Jim Kiick 14 621 3.8 9 1969 14 180 575 27 Jim Kiick 3.2 1970 14 193 874 4.5 53 6 Larry Csonka 7 1971 Larry Csonka 14 195 1051 5.4 28 1972 Larry Csonka 14 213 1117 5.2 45 6 1973 14 219 25 5 Larry Csonka 1003 4.6 9 1974 Larry Csonka 12 197 749 3.8 24 4 1975 Mercury Morris 14 219 875 4.0 49 1976 Benny Malone 14 186 797 4.3 31 4 5 4.8 1977 Benny Malone 14 129 615 66t 8 1978 Delvin Williams 16 272 1258 4.6 58t 1979 Larry Csonka 16 220 837 3.8 22 12 1980 Delvin Williams 15 187 671 3.6 65 2 5 1981 Tony Nathan 13 147 782 5.3 46 7 1982 Andra Franklin 9 177 701 4.0 25t 8 1983 Andra Franklin 15 224 746 3.3 18 1984 Woody Bennett 16 144 606 4.2 23 7 5 1985 Tony Nathan 16 143 667 4.7 22 9 1986 Lorenzo Hampton 16 186 830 4.5 54t 1987 + Troy Stradford 12 145 619 4.3 51 6 1988 117 414 3.5 33 Lorenzo Hampton

YEAR	PLAYER	G	NO.	YDS.	AVG.	LG	TD
1989	+ Sammie Smith	13	200	659	3.3	25	6
1990	Sammie Smith	16	226	831	3.7	33	8
1991	Mark Higgs	14	231	905	3.9	24	4
1992	Mark Higgs	16	256	915	3.6	23	7
1993	Mark Higgs	16	186	693	3.7	31	3
1994	Bernie Parmalee	15	216	868	4.0	47t	6
1995	Bernie Parmalee	16	236	878	3.7	40	9
1996	+ Karim Abdul-Jabbar	16	307	1116	3.6	29	11
1997	Karim Abdul-Jabbar	16	283	892	3.2	22	15
1998	Karim Abdul-Jabbar	15	270	960	3.6	45	6
1999	+ J.J. Johnson	13	164	558	3.4	34	4
2000	Lamar Smith	15	309	1139	3.7	68t	14
2001 2002	Lamar Smith # Ricky Williams	16 16	313 383	968 1853	3.1 4.8	25 63t	6 16
2002	Ricky Williams	16	392	1372	4.0 3.5	45	9
2003	Sammy Morris	13	132	523	4.0	35t	6
2005	+ Ronnie Brown	15	207	907	4.4	65t	4
2006	Ronnie Brown	13	241	1008	4.2	47	5
2007	Ronnie Brown	7	119	602	5.1	60	4
2008	Ronnie Brown	16	214	916	4.3	62t	10
2009	Ricky Williams	16	241	1121	4.7	68t	11
2010	Ronnie Brown	16	200	734	3.7	51	5
2011	Reggie Bush	15	216	1086	5.0	76t	6
2012	Reggie Bush	16	227	986	4.3	65t	6
2013	Lamar Miller	16	177	709	4.0	49	2
2014	Lamar Miller	16	216	1099	5.1	97t	8
2015	Lamar Miller	16	194	872	4.5	85t	8
2016	Jay Ajayi	15	260	1272	4.9	62t	8
RECE	IVING						
YEAR	PLAYER	G	NO.	YDS.	AVG.	LG	TD
1966	Dave Kocourek (TE)	14	27	320	11.9	43	2
1967	+ Jack Clancy	14	67	868	13.0	44	2
1968	Karl Noonan	14	58	760	13.1	50	11
1969	Larry Seiple (TE)	14	41	577	14.1	41t	5
1970	Jim Kiick (RB)	14	42	497	11.8	47	0
1971	Paul Warfield	14	43	996	23.2	86t	11
1972 1973	Paul Warfield Marlin Briscoe	12 14	29 30	606 447	20.9 14.9	47 53	3 2
1974	Nat Moore	13	37	605	16.4	48	2
1975	Nat Moore	14	40	705	17.6	79t	4
1976	Nat Moore	9	33	625	18.9	67t	4
1977	Nat Moore	14	52	765	14.7	73t	12
1978	Nat Moore	16	48	645	13.4	47	10
1979	Nat Moore	16	48	840	17.5	53	6
1980	Tony Nathan (RB)	16	57	588	10.3	61	5
1981	Duriel Harris	15	53	911	17.2	55	2
1982	Tom Vigorito (RB)	9	24	186	7.8	26	0
1983	Tony Nathan (RB)	16	52	461	8.9	25	1
1984	Mark Clayton	15	73	1389	19.0	65t	18
1985	Tony Nathan (RB)	16	72 47	651	9.0	73	1
1986 1987	Mark Duper + Troy Stradford (RB)	16 12	67 48	1313 457	19.6 9.5	85t 34	11 1
1988	Mark Clayton	16	86	1129	13.1	45t	14
1989	Mark Clayton	15	64	1011	15.8	78t	9
1990	Mark Duper	16	52	810	15.6	69t	5
1991	Mark Duper	16	70	1085	15.5	43t	5
	Mark Clayton	16	70	1053	15.0	43t	12
1992	Bobby Humphrey (RB)	16	54	507	9.4	26	1
1993	+Terry Kirby (RB)	16	75	874	11.7	47	3
1994	Irving Fryar	16	73	1270	17.4	54t	7
1995	Terry Kirby (RB)	16	66	618	9.4	46	3
1996	O.J. McDuffie	16	74	918	12.4	36	8
1997	O.J. McDuffie	16	76	943	12.4	55	1
1998	# O.J. McDuffie	16	90	1050	11.7	61t	7
1999	Tony Martin	16	67	1037	15.5	69t	5
2000	Oronde Gadsden	16	56	786	14.0	61	6

YEAR	PLAYER	G	NO.	YDS.	AVG.	LG	TD
2001	James McKnight	16	55	684	12.4	40	3
	Oronde Gadsden	14	55	674	12.3	61	3
2002	Chris Chambers	15	52	734	14.1	59t	3
2003	Chris Chambers	16	64	963	15.0	57t	11
2004	Randy McMichael (TE)	16	73	791	10.8	42t	4
2005	Chris Chambers	16	82	1118	13.6	77t	11
2006	Wes Welker	16	67	687	10.3	38	1
2007	Marty Booker	15	50	556	11.1	26	1
2008	Ted Ginn, Jr.	16	56	790	14.1	64	2
2009	Davone Bess	16	76	758	10.0	34t	2
2010	Brandon Marshall	14	86	1014	11.8	46	3
2011	Brandon Marshall	16	81	1214	15.0	65t	6
2012	Brian Hartline	16	74	1083	14.6	80t	1
2013	Brian Hartline	16	76	1016	13.4	50	4
2014	+Jarvis Landry	16	84	758	9.0	25	5
2015	Jarvis Landry	16	110	1157	10.5	50t	4
2016	Jarvis Landry	16	94	1136	12.1	71	4

PASSING (minimum 150 attempts)

1 733	1140 (1111111111111111111111111111111111	130	attem	pt3)					
YEAR	PLAYER	G	ATT.	CMP.	YDS.	PCT.	TD	INT.	RATE
1966	Dick Wood	10	230	83	993	36.1	4	14	30.6
1967	+ Bob Griese	12	331	166	2005	50.2	15	18	61.6
1968	Bob Griese	13	355	186	2473	52.4	21	16	75.7
1969	Bob Griese	9	252	121	1695	48.0	10	16	56.9
1970	Bob Griese	14	245	142	2019	58.0	12	17	72.1
1971	Bob Griese	14	263	145	2089	55.1	19	9	90.9
1972	Earl Morrall	14	150	83	1360	55.3	11	7	91.0
1973	Bob Griese	13	218	116	1422	53.2	17	8	84.3
1974	Bob Griese	13	253	152	1968	60.1	16	15	80.9
1975	Bob Griese	10	191	118	1693	61.8	14	13	86.6
1976	Bob Griese	13	272	162	2097	59.6	11	12	78.9
1977	Bob Griese	14	307	180	2252	58.6	22	13	87.8
1978	Bob Griese	11	235	148	1791	63.0	11	11	82.4
1979	Bob Griese	14	310	176	2160	56.8	14	16	72.0
1980	+ David Woodley	13	327	176	1850	53.8	14	17	63.1
1981	David Woodley	15	366	191	2470	52.2	12	13	69.8
1982	David Woodley	9	179	98	1080	54.7	5	8	63.5
1983	+ Dan Marino	11	296	173	2210	58.4	20	6	96.0
1984	# Dan Marino	16	564	362	5084	64.2	48	17	108.9
1985	# Dan Marino	16	567	336	4137	59.3	30	21	84.1
1986	# Dan Marino	16	623	378	4746	60.7	44	23	92.5
1987	Dan Marino	12	444	263	3245	59.2	26	13	89.2
1988	# Dan Marino	16	606	354	4434	58.4	28	23	80.8
1989	Dan Marino	16	550	308	3997	56.0	24	22	76.9
1990	Dan Marino	16	531	306	3563	57.6	21	11	82.6
1991	Dan Marino	16	549	318	3970	57.9	25	13	85.8
1992	# Dan Marino	16	554	330	4116	59.6	24	16	85.1
1993	Scott Mitchell	13	233	133	1773	57.1	12	8	84.2
1994	Dan Marino	16	615	385	4453	62.6	30	17	89.2
1995	Dan Marino	14	482	309	3668	64.1	24	15	90.8
1996	Dan Marino	13	373	221	2795	59.2	17	9	87.8
1997	Dan Marino	16	548	319	3780	58.2	16	11	80.7
1998	Dan Marino	16	537	310	3497	57.7	23	15	80.0
1999	Dan Marino	11	369	204	2448	55.3	12	17	67.4
2000	Jay Fiedler	15	357	204	2402	57.1	14	14	74.5
2001	Jay Fiedler	16	450	273	3290	60.7	20	19	80.3
2002	Jay Fiedler	11	292	179	2024	61.3	14	9	85.2
2003	Jay Fiedler	12	314	179	2138	57.0	11	13	72.4
2004	A.J. Feeley	11	356	191	1893	53.7	11	15	61.7
2005	Gus Frerotte	16	494	257	2996	52.0	18	13	71.9
2006	Joey Harrington	11	388	223	2236	57.5	12	15	68.2
2007	Cleo Lemon	9	309	173	1773	56.0	6	6	71.0
2008	Chad Pennington	16	476	321	3653	67.4	19	7	97.4
2009	Chad Henne	14	451	274	2878	60.8	12	14	75.2
2010	Chad Henne	15	490	301	3301	61.4	15	19	75.4
2011	Matt Moore	13	347	210	2497	60.5	16	9	87.1
2012	+ Ryan Tannehill	16	484	282	3294	58.3	12	13	76.1

YEAR	PLAYER	G	ATT.	CMP.	YDS.	PCT.	TD	INT.	RATE
2013	Ryan Tannehill	16	588	355	3913	60.4	24	17	81.7
2014	Ryan Tannehill	16	590	392	4045	66.4	27	12	92.8
2015	Ryan Tannehill	16	586	363	4208	61.9	24	12	88.7
2016	Ryan Tannehill	13	389	261	2995	67.1	19	12	93.5
PUN <sup>*</sup> YEAR	T RETURNS PLAYER	NO.		YDS.	AVO	<b>3</b> .	LG		TD
1966	Joe Auer	5		99	19	.8	56		0
1967	Joe Auer	9		42		.7	16		0
1968	Bob Neff	8		71		.9	20		0
1969	+ Mercury Morris	25		172		.9	38		0
1970	+ Jake Scott	27		290	10		77t		1
1971 1972	Jake Scott Charlie Leigh	33 22		318 210		.6 .5	31 27		0
1973	Jake Scott	22		266	12		33		0
1974	Jake Scott	31		346	11		30		Ö
1975	+ Freddie Solomon	26		320	12	.3	50t		1
1976	Freddie Solomon	13		205	15		79t		1
1977	Freddie Solomon	32		285		.9	39		0
1978	+ Jimmy Cefalo	28		232		.3	26		0
1979 1980	+ Tony Nathan	28 23		306 178	10	.9 .7	86t 30		1 0
1981	Tony Nathan Tom Vigorito	23 36		379	10		30 87t		1
1982	Tom Vigorito	20		192		.6	59t		1
1983	+ Mark Clayton	41		392		.6	60t		1
1984	Fulton Walker	21		169		.0	33		0
1985	Tom Vigorito	22		197		.0	21		0
1986	Craig Ellis	24		149		.2	17		0
1987	+ Scott Schwedes	24		203		.5	31		0
1988 1989	Scott Schwedes Scott Schwedes	24		230 210	11	.6	36 70+		0 1
1999	Tony Martin	18 26		140		.7 .4	70t 35		0
1991	+ Scott Miller	28		248		.9	32		0
1992	Scott Miller	24		175		.3	19		Ö
1993	+O.J. McDuffie	28		317	11		72t		2
1994	O.J. McDuffie	32		228		.1	26		0
1995	O.J. McDuffie	24		163		.8	24		0
1996	O.J. McDuffie	22		212		.6	19		0
1997 1998	Charles Jordan	26 29		273 354	10 12		38 35		0
1999	Terrell Buckley Nate Jacquet	28		351	12		45		0
2000	Jeff Ogden	19		323	17		81t		1
2001	Jeff Ogden	32		377	11		48		Ö
2002	Dedric Ward	16		169	10	.6	34		0
2003	Charlie Rogers	21		186		.9	48		0
2004	Wes Welker	43		464	10		71		0
2005	Wes Welker	43		390		.1	47		0
2006 2007	Wes Welker +Ted Ginn, Jr.	41 24		378 230		.2 .6	47 87t		0 1
2007	+ Davone Bess	21		231	11		27		Ó
2009	Davone Bess	28		209		.5	22		Ö
2010	Davone Bess	25		284	11		47		0
2011	Davone Bess	37		442	11		25		0
2012	Marcus Thigpen	26		316	12		72t		1
2013	Marcus Thigpen	34		264		.8	34		0
2014 2015	+ Jarvis Landry	25		204		.2 .9	32 69t		0 1
2015	Jarvis Landry + Jakeem Grant	36 20		356 165		.3	74t		1
		20		100	0		/		
KICK YEAR	OFF RETURNS PLAYER	NO.		YDS.	AVO	3	LG		TD
1966	Joe Auer	28		698	24		95t		1 1
1967	Abner Haynes	22		444	20		51		0
1968	Gene Milton	18		408	22		74		Ö
1969	+ Mercury Morris	43		1136	26	.4	105t		1
1970	Mercury Morris	28		812	29		96t		1
1971	Mercury Morris	15		423	28	.2	94t		1

YEAR	PLAYER	NO.	YDS.	AVG.	LG	TD
1972	Mercury Morris	14	334	23.9	33	0
1973	Charlie Leigh	9	251	27.9	51	0
1974 1975	+ Nat Moore + Freddie Solomon	22 17	587 348	26.7 20.5	40 31	0
1976	Gary Davis	26	617	23.7	47	0
1977	Gary Davis	14	414	29.6	73	Õ
1978	Duriel Harris	29	657	22.7	53	0
1979	+ Tony Nathan	45	1016	22.6	43	0
1980	Don Bessillieu	40	890	22.3	87	0
1981 1982	+ Fulton Walker	38 20	932 433	24.5 21.7	90t 32	1 0
1983	Fulton Walker # Fulton Walker	36	433 962	26.7	32 78	0
1984	Fulton Walker	29	617	21.3	41	0
1985	+ Lorenzo Hampton	45	1020	22.7	46	Ō
1986	Craig Ellis '	25	541	21.6	41	0
1987	Lorenzo Hampton	16	304	19.0	32	0
1988 1989	Joe Cribbs	41 24	863 412	21.0 25.5	44 97t	0 1
1909	Marc Logan Marc Logan	20	613 367	25.5 18.4	35	0
1991	+ Aaron Craver	32	615	19.2	49	0
1992	Mike Williams	19	328	17.3	28	Ō
1993	+O.J. McDuffie	32	755	23.6	48	0
1994	O.J. McDuffie	36	767	21.3	46	0
1995 1996	O.J. McDuffie	23 28	564 681	24.5 24.3	47 59	0
1996	Irving Spikes Irving Spikes	26 24	565	23.5	48	0
1998	+ John Avery	43	1085	25.2	55	0
1999	Brock Marion	62	1524	24.6	93	Ō
2000	Autry Denson	20	495	24.8	56	0
2001	+ Chris Chambers	36	811	22.5	47	0
2002	Travis Minor Travis Minor	46 24	1071	23.3	66 49	0
2003 2004	Wes Welker	34 57	727 1313	21.4 23.0	95t	1
2005	Wes Welker	61	1379	22.6	46	Ó
2006	Wes Welker	48	1064	22.2	46	0
2007	+ Ted Ginn, Jr.	63	1433	22.7	52	0
2008	Ted Ginn, Jr.	32	657	20.5	41	0
2009	Ted Ginn, Jr.	52	1296	24.9	101t	2
2010 2011	+ Nolan Carroll + Clyde Gates	27 34	655 843	24.3 24.8	46 77	0
2012	Marcus Thigpen	38	1040	27.4	96t	1
2013	Marcus Thigpen	39	878	22.5	50	Ö
2014	+ Jarvis Landry	34	954	28.1	74	0
2015	Damien Williams	21	457	21.8	37	0
2016	+ Jakeem Grant	19	439	23.1	45	0
INTE	RCEPTIONS					
YEAR	PLAYER	NO.	YDS.	AVG.	LG	TD
1966	Willie West	8	62	7.8	31	0
1967	Dick Westmoreland		127	12.7	29	1
1968	+ Dick Anderson	8 5	230	28.8	96t	1
1969 1970	+ Lloyd Mumphord Dick Anderson	8	102 191	20.4 23.9	51 86	0
1971	Jake Scott	7	34	4.9	21	0
1972	Jake Scott	5	73	14.6	31	Ö
1973	Dick Anderson	8	163	20.4	38t	2
1974	Jake Scott	8	75	9.4	30	0
1975	Jake Scott	6	60	10.0	38	0
1976	(four players)		o interceptions)	0.0	10	0
1977 1978	Curtis Johnson Tim Foley	4 6	35 12	8.8 2.0	19 8	0
1976	Neal Colzie	5	86	2.0 17.2	o 56	0
1///	Gerald Small	5	74	14.8	40	0
1980	Gerald Small	7	46	6.6	22	Ō
1981	Glenn Blackwood	4	124	31.0	39	0
1982	Don McNeal	4	42	10.5	23	1
1983	William Judson	6	60	10.0	29	0
1984	Glenn Blackwood	6	169	28.2	50	0

YEAR	PLAYER	NO.	YDS.	AVG.	L	G	TD
1985	Glenn Blackwood	6	36	6.0	1	7	0
1986	(four players)		interceptions)				•
1987	Paul Lankford Glenn Blackwood	3 3	44 17	14.7 5.7	4. 1		0
1988	+ Jarvis Williams	4	62	15.5	2:		0
1700	William Judson	4	57	14.3	5:		0
1989	+ Louis Oliver	4	32	8.0	2		Ō
1990	Louis Oliver	5	87	17.4	3		0
4004	Jarvis Williams	5	82	16.4		2t	1
1991	Louis Oliver	5	80	16.0	3		0
1992 1993	Louis Oliver J.B. Brown	5 5	200 43	40.0 8.6	10: 29		1 0
1994	Troy Vincent	5	113	22.6		7 8t	1
1995	Troy Vincent	5	95	19.0		9t	1
1996	Terrell Buckley	6	164	27.3		1t	1
1997	Terrell Buckley	4	26	6.5	1:		0
1998	Terrell Buckley	8	157	19.6	6		1
1000	Sam Madison	8	114	14.3	3.		0
1999 2000	Sam Madison Brian Walker	7 7	164 80	23.4 11.4	4:		1 0
2000	Brock Marion	5	227	45.4	10		2
2002	Patrick Surtain	6	79	13.2		0t	1
2003	Patrick Surtain	7	59	8.4	3		0
2004	Arturo Freeman	4	59	14.8	4	•	0
	Sammy Knight	4	32	8.0	3.		0
2005	Patrick Surtain	4	2	0.5		2	0
2005 2006	Lance Schulters Jason Taylor	4 2	78 71	19.5 35.5	3	/ 1t	0 2
2000	Renaldo Hill	2	33	16.5	2		0
2007	Jason Allen	3	15	5.0	1		0
2008	Andre' Goodman	5	53	10.6	5		Ō
2009	+ Vontae Davis	4	64	16.0	2	6	1
2010	Jason Allen	3	17	5.7	1		0
2011	Vontae Davis	4	60	15.0	2		0
2012 2013	Reshad Jones Brent Grimes	4 4	28 102	7.0 25.5	1	5 4t	0 1
2013	Dimitri Patterson	4	7	1.8		3	Ó
2014	Brent Grimes	5	80	16.0	3		1
2015	Reshad Jones	5	104	20.8	4		2
2016	Tony Lippett	4	0	0.0		0	0
SCOI	RING						
YEAR	PLAYER	TDs	RUSH	REC.	PATs	FGs	PTS.
1966	Joe Auer	9^	4	4	0-0	0-0	54
1700	Gene Mingo	0	0	0	23-23	10-22	53
1967	Booth Lusteg	Ö	Ŏ	Ö	18-18	7-12	39
	Jack Harper	4	1	3	0-0	0-0	24
	Stan Mitchell	4	3	1	0-0	0-0	24
1968	Karl Noonan	11	0	11	0-0	0-0	66
1969	+ Jim Keyes Karl Kremser	0	0	0	30-30 26-27	7-16 13-22	51 65
1707	Jim Kiick	10	9	1	0-0	0-0	60
1970	Garo Yepremian	0	ó	Ó	31-31	22-29	97
	Jim Kiick	6	6	Ö	0-0	0-0	36
1971	# Garo Yepremian	0	0	0	33-33	28-40	117
	Paul Warfield	11	0	11	0-0	0-0	66
1972	Garo Yepremian	0	0	0	43-45	24-37	115
1973	Mercury Morris	12 0	12 0	0	0-0	0-0 25-37	72 113
17/3	Garo Yepremian Paul Warfield	11	0	11	38-38 0-0	25-37 0-0	66
1974	Garo Yepremian	0	0	0	43-43	8-15	67
	Larry Csonka	9	9	Ö	0-0	0-0	54
1975	Garo Yepremian	0	0	0	40-46	13-16	79
1077	Don Nottingham	12	12	0	0-0	0-0	72
1976	Garo Yepremian (five players)	0	0	0	29-31	16-23	77 24

YEAR	PLAYER	TDs	RUSH	REC.	PATs	FGs	PTS.
1977	Nat Moore	13	1	12	0-0	0-0	78
	Garo Yepremian	0	0	0	37-40	10-22	67
1978	Garo Yepremian	0	0	0	41-45	19-23	98
4070	Nat Moore	10	0	10	0-0	0-0	60
1979	+ Uwe von Schaman		0	0	36-40	21-29	99
1000	Larry Csonka	13	12	1	0-0	0-0	78
1980	Uwe von Schaman Nat Moore	n 0 7	0	0 7	32-32 0-0	14-23 0-0	74 42
1981	Uwe von Schaman		0	0	37-38	24-31	109
1701	Tony Nathan	8	5	3	0-0	0-0	48
	Andra Franklin	8	7	1	0-0	0-0	48
1982	Uwe von Schaman		0	Ó	21-22	15-20	66
	Andra Franklin	7	7	0	0-0	0-0	42
1983	Uwe von Schaman	in 0	0	0	45-48	18-27	99
	Mark Duper	10	0	10	0-0	0-0	60
1984	Mark Clayton	18	0	18	0-0	0-0	108
1005	Uwe von Schaman		0	0	66-70	9-19	93
1985	+ Fuad Reveiz	0 13	0 11	0 2	50-52 0-0	22-27 0-0	116 78
1986	+ Ron Davenport Fuad Reveiz	0	0	0	52-55	14-22	76 94
1700	Lorenzo Hampton	12	9	3	0-0	0-0	72
1987	Fuad Reveiz	0	Ó	Ö	28-30	9-11	55
	Mark Duper	8	0	8	0-0	0-0	48
1988	Mark Clayton	14	0	14	0-0	0-0	84
	Fuad Reveiz	0	0	0	31-32	8-12	55
1989	+ Pete Stoyanovich	0	0	0	38-39	19-26	95
4000	Mark Clayton	9	0	9	0-0	0-0	54
1990	Pete Stoyanovich	0 9	0	0	37-37	21-25	100
1991	Sammie Smith Pete Stoyanovich	0	8 0	1 0	0-0 28-29	0-0 31-37	54 121
1771	Mark Clayton	12	0	12	0-0	0-0	72
1992	# Pete Stoyanovich	0	Ö	0	34-36	30-37	124
	Mark Higgs	7	7	Ō	0-0	0-0	42
	Mark Duper	7	0	7	0-0	0-0	42
1993	Pete Stoyanovich	0	0	0	37-37	24-32	109
	(four players)		_	_			36
1994	Pete Stoyanovich	0	0	0	35-35	24-31	107
100E	Irving Fryar	7	0	7 0	0-0	0-0	46
1995	Pete Stoyanovich Bernie Parmalee	0 10	0 9	1	37-37 0-0	27-34 0-0	118 80
1996	Joe Nedney	0	Ó	Ó	35-36	18-29	89
1770	+ Karim Abdul-Jabb	-	11	Ö	0-0	0-0	66
1997	Olindo Mare	0	0	Ō	33-33	28-36	117
	Karim Abdul-Jabb	ar 16	15	1	0-0	0-0	96
1998	Olindo Mare	0	0	0	33-34	22-27	99
	Oronde Gadsden	7	0	7	0-0	0-0	42
1000	O.J. McDuffie	7	0	7	0-0	0-0	42
1999	Olindo Mare Oronde Gadsden	0 6	0	0 6	27-27 0-0	39-46 0-0	144 36
2000	Olindo Mare	0	0	0	33-34	28-31	117
2000	Lamar Smith	16	14	2	0-0	0-0	96
2001	Olindo Mare	0	Ö	Ō	39-40	19-21	96
	Lamar Smith	8	6	2	0-0	0-0	48
2002	Olindo Mare	0	0	0	42-43	24-31	114
	Ricky Williams	17	16	1	0-0	0-0	102
2003	Olindo Mare	0	0	0	33-34	22-29	99
	Chris Chambers	11	0	11	0-0	0-0	66
2004	Olindo Mare	0	0	0	18-18	12-16	54
2005	Chris Chambers	7	0	7	0-0	0-0	44@
2005	Olindo Mare	0	0	0	33-33	25-30	108
2006	Chris Chambers Olindo Mare	11 0	0	11 0	0-0 22-22	0-0 26-36	66 100
2000	Marty Booker	6	0	6	0-0	26-36 0-0	40@@
2007	Jay Feely	0	0	0	26-26	21-23	89
	Ronnie Brown	5	4	1	0-0	0-0	32@
2008	+ Dan Carpenter	Ō	0	0	40-40	21-25	103
	Ronnie Brown	10	10	0	0-0	0-0	60

YEAR	PLAYER	TDs	RUSH	REC.	PATs	FGs	PTS.
2009	Dan Carpenter	0	0	0	37-38	25-28	112
	Ricky Williams	13	11	2	0-0	0-0	80@
2010	Dan Carpenter	0	0	0	25-25	30-41	115
	Davone Bess	0	0	5	0-0	0-0	30
	Ronnie Brown	0	5	0	0-0	0-0	30
2011	Dan Carpenter	0	0	0	26-26	29-34	113
	Reggie Bush	7	6	1	0-0	0-0	42
2012	Dan Carpenter	0	0	0	26-26	22-27	92
	Reggie Bush	8	6	2	0-0	0-0	48
2013	Caleb Sturgis	0	0	0	33-33	26-34	111
	Charles Clay	7	1	6	0-0	0-0	42
2014	Caleb Sturgis	0	0	0	41-41	29-37	128
	Mike Wallace	10	0	10	0-0	0-0	60
2015	Andrew Franks	0	0	0	33-36	13-16	72
	Lamar Miller	10	8	2	0-0	0-0	60
2016	Andrew Franks	0	0	0	41-42	16-21	89
	Kenny Stills	9	0	9	0-0	0-0	54
	-						

 $<sup>^{@}</sup>$  Includes two-point conversion;  $^{@}$  Includes two two-point conversions;  $^{\wedge}$  Includes touchdown on kickoff return

# **TACKLES**

YEAR	PLAYER	G	SOLO	ASST.	TOTAL
1966	Willie West	14	95	23	118
1967	Wahoo McDaniel	14	69	49	118
1968	Frank Emanuel	14	82	37	119
1969	Nick Buoniconti	13	79	35	114
1970	Nick Buoniconti	14	96	49	145
1971	Nick Buoniconti	14	86	40	126
1972	Nick Buoniconti	14	72	74	146
1973	Nick Buoniconti	13	91	71	162
1974	Bob Matheson	14	71	32	103
1975	+ Steve Towle	12	90	74	164
1976	Steve Towle	13	131	86	217
1977	Steve Towle	16	75	63	138
1978	Rusty Chambers	16	85	66	151
1979	Rusty Chambers	16	80	98	178
1980	Bob Baumhower	16	88	47	135
1981	Earnie Rhone	16	120	51	171
1982	Earnie Rhone	9	62	20	82
1983	Bob Brudzinski	16	73	31	104 77
1984 1985	Mark Brown Mark Brown	16 15	59 78	18 18	77 96
1985	+ John Offerdahl	15	78 109	26	135
1987	Jackie Shipp	12	63	16	79
1988	John Offerdahl	16	99	18	117
1989	Barry Krauss	16	100	19	117
1990	John Offerdahl	16	98	18	116
1991	Louis Oliver	16	73	15	88
1992	Bryan Cox	16	84	43	127
1993	Bryan Cox	16	87	35	122
1994	Bryan Cox	16	106	41	147
1995	Bryan Cox	16	104	38	142
1996	+ Zach Thomas	16	131	49	180
1997	Zach Thomas	15	107	42	149
1998	Zach Thomas	16	124	36	160
1999	Zach Thomas	16	117	50	167
2000	Brock Marion	16	85	24	109
2001	Zach Thomas	15	112	68	180
2002	Zach Thomas	16	124	71	195
2003	Zach Thomas	15	113	71	184
2004	Zach Thomas	13	95	73	168
2005	Zach Thomas	14	112	54	166
2006	Zach Thomas	16	103	62	165
2007	Channing Crowder	11	61	17	78
2008	Yeremiah Bell	16	100	20	120
2009	Yeremiah Bell	16	92	22	114
2010	Yeremiah Bell	16	83	18	101

YEAR	PLAYER	G	SOLO	ASST.	TOTAL
2011	Yeremiah Bell	16	81	26	107
2012	Karlos Dansby	16	100	33	133
2013	Philip Wheeler	16	83	35	118
2014	Jelani Jenkins	15	81	27	108
2015	Reshad Jones	16	106	29	135
2016	Kiko Alonso	15	69	46	115

# **SACKS**

1968: Mel Branch, 11.0; 1969: Bill Stanfill, 8.0; 1970: Bill Stanfill, 6.0; 1971: Manny Fernandez, 8.0; 1972: Vern Den Herder, 10.5; 1973: Bill Stanfill, 18.5; 1974: Bill Stanfill, 10.0; 1975: Vern Den Herder, 11.0; 1976: Don Reese and Bill Stanfill, 4.0; 1977: H.J. Duhe, 7.0; 1978: Vern Den Herder, 11.0; 1979: Vern Den Herder, 9.0; 1980: Kim Bokamper and A.J. Duhe, 5.5; 1981: Bob Baumhower, 9.0; 1982: Bob Brudzinski, 4.5; 1983: Doug Betters, 16.0; 1984: Doug Betters, 14.0; 1985: Mike Charles, 7.0; 1986: Mark Brown, 5.0 (47 yards); 1987: T.J. Turner, 4.0 (34 yards); 1988: T.J. Turner, 5.0 (22 yards); 1989: Jeff Cross, 10.0 (94 yards); 1990: Jeff Cross, 11.5 (95.5 yards); 1991: Jeff Cross 9.5 (58.5 yards); 1992: Bryan Cox 14.0 (115 yards); 1993: Jeff Cross, 10.5 (62 yards); 1994: Jeff Cross 9.5 (58.5 yards); 1995: Bryan Cox 7.5 (46 yards); 1996: Trace Armstrong 12.0 (81.5 yards); 1997: Trace Armstrong 5.5 (45 yards); 1998: Trace Armstrong 10.5 (63 yards); 1999: Rich Owens 8.5 (61 yards); 2000: Trace Armstrong 16.5 (96.5 yards); 2001: Jason Taylor 8.5 (44.5 yards); 2002: #-Jason Taylor 18.5 (162.5 yards); 2003: Adewale Ogunleye 15.0 (71 yards); 2004: Jason Taylor 9.5 (62.5 yards); 2005: Jason Taylor 12.0 (80 yards); 2006: Jason Taylor 13.5 (74 yards); 2007: Jason Taylor 11.0 (63 yards); 2008: Joey Porter 17.0 (96 yards); 2009: Joey Porter 9.0 (46.5 yards); 2010: Cameron Wake 14.0 (89.5 yards); 2011: Cameron Wake 8.5 (47.5 yards); 2012: Cameron Wake 15.0 (92 yards); 2013: Olivier Vernon 11.5 (65 yards); 2014: Cameron Wake 11.5 (90.5 yards); 2015: Cameron Wake 11.5 (90.5 yards).

+ Rookie # - League Leader

# **DOLPHINS OFFENSE YEAR-BY-YEAR**

YEAR	PLAYS	FIRST DOWNS	RUSH YARDS	PASS NET YARDS	TOTAL NET YARDS	NFL RANK* T-R-P	TOTAL POINTS
1966	884	200	1410	2048	3458	22-21-19	213
1967	847	212	1323	2336	3659	17-18-17	219
1968	892	247	1704	2402	4106	12-15-11	276
1969	878	224	1513	2077	3590	23-23-21	233
1970	827	228	2082	1957	4039	11-3-20	297
1971	804	232	2429	1983	4412	5-1-19	315
1972	893	291	2960	2076	5036	1-1-16	385
1973	776	215	2521	1582	4103	9-3-21	343
1974	884	272	2191	2084	4275	11-4-16	327
1975	896	266	2500	2009	4509	11-4-20	357
1976	874	267	2118	2268	4386	13-13-10	263
1977	866	267	2366	1961	4327	10-5-16	313
1978	954	270	2366	2469	4835	13-11-15	372
1979	1006	297	2187	2763	4950	16-17-14	341
1980	1015	284	1876	2688	4564	26-17-24	266
1981	1063	306	2173	3149	5322	16-10-16	345
1982	582	165	1344	1314	2658	19-3-27	198
1983	1033	314	2150	3045	5195	16-13-19	389
1984	1070	387	1918	5018	6936	1-16-1	513
1985	1039	361	1729	4114	5843	6-18-2	428
1986	1011	351	1545	4779	6324	2-25-1	430
1987	1005	331	1662	3876	5538	4-23-1	362
1988	963	321	1205	4516	5721	5-28-1	319
1989	1011	310	1330	4216	5546	7-27-3	331
1990	975	303	1535	3512	5047	11-22-4	336
1991	970	312	1352	3889	5241	7-25-3	343
1992	998	316	1525	3975	5500	5-24-2	340
1993	1030	309	1459	4353	5812	2-25-1	349
1994	1078	344	1658	4420	6078	1-13-2	389
1995	1034	345	1506	4210	5716	8-21-4	398
1996	1000	294	1622	3543	5165	14-19-11	339
1997	1028	311	1343	3792	5135	11-29-2	339

YEAR	PLAYS	FIRST DOWNS	RUSH YARDS	PASS NET YARDS	TOTAL NET YARDS	NFL RANK* T-R-P	TOTAL POINTS
1998	1028	269	1535	3395	4930	16-24-10	321
1999	1071	287	1453	3485	4938	20-22-13t	326
2000	945	251	1894	2567	4461	26-14-27	323
2001	953	263	1664	3157	4821	21-23-19	344
2002	1010	318	2502	2890	5392	15-2-26	378
2003	968	266	1817	2792	4609	24-17-26	311
2004	1022	267	1339	3065	4404	29-31-21	275
2005	1026	274	1898	3300	5198	14-12-16	318
2006	1034	281	1673	3287	4960	20-22-13	260
2007	989	283	1569	3031	4600	28-23-24	267
2008	965	308	1897	3632	5529	12-11-10	345
2009	1088	333	2231	3170	5401	17-4-20	360
2010	1040	300	1643	3527	5170	21-21-16	273
2011	990	287	1987	3091	5078	22-11-23	329
2012	981	288	1802	3182	4984	27-17-26	288
2013	1001	278	1440	3567	5007	27-26-20	317
2014	1040	361	1872	3729	5601	14-12-17	388
2015	977	291	1496	3811	5307	26-23-19	310
2016	912	278	1824	3500	5324	24-9-26	363

<sup>\*1966-69</sup> are AFL-NFL combined rankings

# **DOLPHINS DEFENSE YEAR-BY-YEAR**

YEAR	PLAYS	FIRST DOWNS	RUSH YARDS	PASS NET YARDS	TOTAL NET YARDS	NFL RANK* T-R-P	TOTAL POINTS
1966	857	237	1510	3101	4611	19-7-22	362
1967	843	269	2145	2835	4980	22-25-17	407
1968	808	240	2172	2712	4884	23-22-20	355
1969	851	206	1489	2637	4126	10-9-16	332
1970	808	228	1453	2551	4004	15-7-22	228
1971	800	214	1661	2000	3661	5-8-6	174
1972	770	186	1548	1749	3297	1-3-5	171
1973	878	195	1991	1290	3281	3-12-1	150
1974	807	208	1624	2182	3806	8-7-16	216
1975	858	224	1768	2021	3789	6-5-6	222
1976	892	268	2411	2670	5081	26-22-28	264
1977	901	227	1749	2233	3982	16-6-24	197
1978	1021	298	2261	2908	5169	23-16-26	254
1979	938	238	1702	2737	4439	4-2-12	257
1980	1062	309	2018	3206	5224	14-15-15	305
1981	1039	296	2032	3331	5363	15-14-19	275
1982	548	147	1285	1027	2312	1-24-1	131
1983	989	288	2037	3002	5039	7-13-8	250
1984	1051	314	2155	3265	5420	19-22-14	298
1985	1034	314	2256	3511	5767	23-23-22	320
1986	1058	337	2493	3557	6050	26t-27-22	405
1987	1013	314	2198	3247	5445	26-25-21	335
1988	1072	359	2506	3275	5781	26-26-14	380
1989	1045	337	2153	3543	5696	24-25-18	379
1990	968	268	1831	2716	4547	7-16-5	242
1991	1019	327	2301	3105	5406	25-27-12	349
1992	976	273	1600	2983	4583	10t-6-14	281
1993	1061	332	1665	3485	5150	20-14-21	351
1994	1000	305	1430	3794	5224	19-6-25	327
1995	1000	309	1675	3569	5244	16-12-19	332
1996	987	306	1536	3655	5191	17-7-24	325
1997	1004	299	1813	3551	5364	26-17-25	327
1998	944	257	1511	2924	4435	3-6-6	265
1999	936	252	1476	2928	4404	5-8-5	336
2000	995	289	1736	2900	4636	6-14-5	226
2001	957	283	1779	2829	4608	5-17-1	290
2002	974	285	1554	3102	4656	3-5t-8	301

YEAR	PLAYS	FIRST DOWNS	RUSH YARDS	PASS NET YARDS	TOTAL NET YARDS	NFL RANK* T-R-P	TOTAL POINTS
2003	1014	283	1452	3335	4787	10-5-19	261
2004	1009	281	2302	2592	4894	8-31-2	354
2005	1078	319	1771	3307	5078	18-17-20	317
2006	1005	267	1618	3007	4625	4-8-5	283
2007	983	318	2456	3019	5475	23-32-4	437
2008	979	296	1620	3644	5264	15-10-25	317
2009	968	297	1835	3754	5589	22-18-24	390
2010	988	264	1601	3348	4949	6-7-8	333
2011	1043	310	1530	3992	5522	15-3-25	313
2012	1073	320	1734	3974	5708	21-13-27	317
2013	1106	327	1998	3752	5750	21-24-16	335
2014	1029	309	1937	3557	5494	12-24-6	373
2015	1075	351	2019	4000	6019	25-28-21	389
2016	1088	349	2247	3875	6122	29-30-15	380

<sup>\*1966-69</sup> are AFL-NFL combined rankings

# **DOLPHINS IN OVERTIME**

				WON	LOST
LOCATION	W	L	Т	TOSS	TOSS
HOME*	11	11	1	12	11
ROAD*	7	12	0	8	11
TOTALS	18	23	1	20	22

<sup>\*</sup> Home record includes 1-1 mark in playoffs; Road record includes 1-0 mark in playoffs When they have won the toss, the Dolphins are 11-9 (7-5 home, 4-4 road). When they have lost the toss, the Dolphins are 7-14-1 (4-6-1 home, 3-8 road).

- \*Dec. 25, 1971 Miami 27, at Kansas City 24 (2 OT): Chiefs win toss. Jan Stenerud has 42-yard FG attempt blocked by Nick Buoniconti of Dolphins. Teams trade punts. Garo Yepremian misses FG try from 52 yards. K.C. QB Len Dawson is intercepted by Jake Scott and teams trade punts. Yepremian kicks a 37-yard FG at 7:40 of the second overtime.
- **Dec. 14, 1975 at Baltimore 10, Miami 7:** Dolphins win toss. Miami is forced to punt. Colts drive from their own 4 to the Miami 14. Toni Linhart kicks 31-yard FG at 12:44.
- Oct. 17, 1976 Kansas City 20, at Miami 17: Chiefs win toss. Kansas City punts and Miami drives to 20-yard line of Chiefs. Norm Bulaich fumbles into end zone and K.C. recovers for touchback. Chiefs drive to Miami 17 and Jan Stenerud kicks 34-yard FG at 14:48.
- **Nov. 18, 1979 at Cleveland 30, Miami 24:** Browns win toss. Brian Sipe throws 39-yard TD pass to Reggie Rucker at 1:59.
- **Nov. 20, 1980 San Diego 27, at Miami 24:** Chargers win toss. San Diego is forced to punt, but Woodrow Lowe intercepts David Woodley at the Miami 40 and returns it to the 12 of the Dolphins. Rolf Benirschke kicks 28-yard FG for Chargers at 7:14.
- **Dec. 8, 1980 at Miami 16, New England 13:** Dolphins win toss. Miami drives from its own 13 to the 5 of New England with the big play being a 54-yard pass to Duriel Harris from David Woodley. Uwe von Schamann kicks 23-yard FG at 3:20.
- Oct. 4, 1981 at Miami 28, N.Y. Jets 28 (tie): Jets win toss. Teams trade punts twice. Pat Leahy of Jets misses 48-yard FG attempt near end of OT period.
- **Nov. 8, 1981 Miami 30, at New England 27:** Dolphins win toss. Miami punts, but Bob Brudzinski intercepts Steve Grogan at New England 45 and returns it to 26 of the Pats. Thirteen yards is tacked on for unnecessary roughness on tackle of Brudzinski, before Uwe von Schamann kicks 30-yard FG at 7:09.
- \*Jan. 2, 1981 San Diego 41, at Miami 38: Chargers win toss. Rolf Benirschke misses 27-yard FG for San Diego and Uwe von Schamann of Miami has 34-yard FG blocked by Leroy Jones of Chargers. Benirschke kicks 29-yard FG at 13:52.
- Oct. 9, 1983 Buffalo 38, at Miami 35: Dolphins win toss. Uwe von Schamann misses FGs of 52 and 43 yards for Miami. Joe Danelo kicks 36-yard FG at 13:58.
- Nov. 18, 1984 at San Diego 34, Miami 28: Chargers win toss. Buford McGee runs for 25-yard TD at 3:17.
- **Sept. 21, 1986 at N.Y. Jets 51, Miami 45:** Jets win toss. Ken O'Brien throws a 43-yard TD pass to Wesley Walker at 2:35.

- **Dec. 14, 1986 Miami 37, at L.A. Rams 31:** Dolphins win toss. Dan Marino throws a 20-yard TD pass to Mark Duper at 3:04.
- Oct. 18, 1987 at N.Y. Jets 37, Miami 31: Jets win toss. Both teams exchange punts, then interceptions before Jets take over on another Dolphin interception. Pat Ryan passes eight yards to Eddie Hunter at 14:26.
- Oct. 25, 1987 Buffalo 34, at Miami 31: Bills win toss. Scott Norwood kicks 27-yard FG at 4:12.
- Oct. 8, 1989 at Miami 13, Cleveland 10: Browns win toss. Cleveland drives to Miami 26-yard line, but Matt Bahr misses 44-yard FG. Miami drives 55 yards and Pete Stoyanovich kicks 35-yard FG at 6:28.
- **Dec. 9, 1990 at Miami 23, Philadelphia 20:** Eagles win toss. Both teams exchange punts, then Eagles' Jeff Feagles boots 23-yard punt. Miami drives 35 yards and Pete Stoyanovich kicks 39-yard FG at 12:32.
- Nov. 24, 1991 Miami 16, at Chicago 13: Dolphins win toss. Pete Stoyanovich kicks 27-yard FG at 4:11.
- Dec. 22, 1991 N.Y. Jets 23, at Miami 20: Dolphins win toss. Miami is forced to punt. Raul Allegre kicks 30-yard FG at 6:15.
- **Dec. 27, 1992 Miami 16, at New England 13:** Patriots win toss. New England is forced to punt. Pete Stoyanovich kicks 35-yard FG at 6:43.
- Jan. 2, 1994 at New England 33, Miami 27: Dolphins win toss. Miami is forced to punt. Dolphins intercept pass but are forced to punt. Drew Bledsoe passes 36 yards to Michael Timpson for touchdown at 10:14.
- Oct. 16, 1994 at Miami 20, L.A. Raiders 17: Dolphins win toss. Pete Stoyanovich kicks 29-yard FG at 5:46.
- **Nov. 20, 1994 at Pittsburgh 16, Miami 13:** Steelers win toss. Pittsburgh stopped on fourth down. Dolphins forced to punt. Gary Anderson kicks 39-yard FG at 10:19.
- Oct. 8, 1995 Indianapolis 27, at Miami 24: Colts win toss. Cary Blanchard kicks 27-yard FG at 4:58.
- Sept. 7, 1997 at Miami 16, Tennessee 13: Dolphins win toss. Olindo Mare kicks 29-yard FG at 12:45.
- Oct. 27, 1997 Chicago 36, at Miami 33: Dolphins win toss. Both teams exchange punts, then Dan Marino is sacked and fumbles on Dolphins 17-yard line. Jeff Jaeger kicks 35-yard FG at 5:35.
- Oct. 25, 1998 at Miami 12, New England 9: Dolphins win toss. Olindo Mare kicks 43-yard FG at 10:24.
- Oct. 23, 2000 at N.Y. Jets 40, Miami 37: Dolphins win toss. Marcus Coleman intercepts Jay Fiedler pass then fumbles and Oronde Gadsden recovers. Coleman intercepts Fiedler again. John Hall kicks 40-yard field goal at 8:13.
- \*Dec. 30, 2000 at Miami 23, Indianapolis 17: Dolphins win toss. Miami forced to punt. Mike Vanderjagt misses 49-yard field goal wide right. Lamar Smith scores on 17-yard touchdown run at 3:34.
- Dec. 29, 2002 at New England 27, Miami 24: Patriots win toss. Adam Vinatieri kicks 35-yard FG at 12:57.
- Oct. 19, 2003 New England 19, at Miami 13: Dolphins win toss. Olindo Mare misses 35-yard FG. Patriots forced to punt. Tyrone Poole intercepts a Jay Fiedler pass on Patriots 18. Tom Brady connects with Troy Brown for an 82-yard TD pass on the following play at 9:15.
- Nov. 16, 2003 at Miami 9, Baltimore 6: Dolphins win toss. Miami forced to punt. Four plays afterward, Zach Thomas recovers a Jamal Lewis fumble at the Ravens 33, leading to an Olindo Mare 43-yard FG at 6:12.
- Sept. 9, 2007 at Washington 16, Miami 13: Redskins win toss. Shaun Suisham kicks 39-yard FG at 9:24.
- **Dec. 16, 2007 at Miami 22, Baltimore 16:** Ravens win toss. Matt Stover misses 44-yard FG wide left. Three pays later, Cleo Lemon connects with Greg Camarillo for a 64-yard touchdown at 8:14.
- Dec. 20, 2009 at Tennessee 27, Miami 24: Dolphins win toss. Chad Henne throws interception. Rob Bironas kicks 46-yard FG at 11:24.
- Oct. 17, 2010 Miami 23, at Green Bay 20: Dolphins win toss. Miami and Packers forced to punt. Dan Carpenter kicks 44-yard FG at 9:06.
- Oct. 23, 2011 Denver 18, at Miami 15: Dolphins win toss. Miami and Broncos forced to punt. Matt Moore fumbles. Matt Prater kicks 52-yard FG at 7:29.
- Sept. 23, 2012 N.Y. Jets 23, at Miami 20: Jets win toss. Jets forced to punt. Dan Carpenter misses 48-yard FG wide left. Nick Folk kicks 33-yard FG at 6:04.
- Sept. 30, 2012 at Arizona 24, Miami 21: Cardinals win toss. Cardinals forced to punt. Ryan Tannehill throws interception. Jay Feely kicks 46-yard FG at 8:34.
- Oct. 31, 2013 at Miami 22, Cincinnati 20: Dolphins win toss. Teams exchange punts. Brandon Fields punt down on Cincinnati 8. Cameron Wake sacks Andy Dalton in end zone for safety at 6:42.
- **Sept. 25, 2016 at Miami 30, Cleveland 24:** Browns win toss but elect to kick. Teams exchange punts. Ryan Tannehill hits Jarvis Landry for 32-yard gain. Jay Ajayi rushes for 11-yard touchdown at 8:26.
- **Dec. 24, 2016 Miami 34, at Buffalo 31:** Bills win toss. Dan Carpenter misses 45-yard field goal wide right. Teams exchange punts. Jay Ajayi rushes for 57 yards to Buffalo 28. Six plays later, Andrew Franks kicks 27-yard field goal at 0:47.

\*Playoff Game

# LARGEST COMEBACKS

# **DOLPHINS**

	MARGIN	QUARTER	SCORE	DATE	OPPONENT
1.	24 points	0-24 (2nd)	34-27	12/15/74	NEW ENGLAND
2.	21 points	0-21 (2nd)	24-23	12/4/05	BUFFALO
3.	18 points	3-21 (2nd)	24-21	1/4/86	CLEVELAND*
	18 points	6-24 (3rd)	28-24	11/27/94	at N.Y. Jets
	18 points	3-21 (2nd)	24-21	11/14/71	PITTSBURGH
6.	17 points	0-17 (3rd)	21-17	11/10/68	at Buffalo
	17 points	3-20 (2nd)	31-23	11/12/89	at N.Y. Jets
	17 points	0-17 (2nd)	28-20	10/29/00	GREEN BAY

**NOTE:** Miami's largest fourth-quarter comeback was from a 16-point deficit (0-16 to 21-16) against New Orleans on September 28, 1980.

# **OPPONENTS**

		SCORE/	FINAL		
	MARGIN	QUARTER	SCORE	DATE	OPPONENT
1.	23 points	7-30 (4th)	40-37 (OT)	10/23/00	at N.Y. Jets
2.	21 points	0-21 (2nd)	34-31 (OT)	10/25/87	BUFFALO
	21 points	3-24 (3rd)	27-24 (OT)	10/8/95	INDIANAPOLIS
	21 points	3-24 (2nd)	46-34	10/25/09	NEW ORLEANS
5.	18 points	10-28 (2nd)	45-28	10/9/77	at Baltimore
6.	17 points	0-17 (3rd)	21-17	10/14/01	at N.Y. Jets
	17 points	0-17 (3rd)	27-24	12/14/11	ay New England

<sup>\*</sup> Playoff Game

# **DOLPHINS' 10 LARGEST MARGINS**

# ... OF VICTORY

	MARGIN	SCORE	DATE	OPPONENT
1.	52 points	52-0	11/12/72	NEW ENGLAND
2.	44 points	44-0	11/11/73	BALTIMORE
3.	43 points	43-0	10/19/75	at N.Y. Jets
4.	42 points	42-0	9/10/78	at Baltimore
	42 points	45-3	11/24/86	N.Y. JETS
	42 points	42-0	10/11/87	KANSAS CITY
7.	41 points	55-14	11/24/77	at St. Louis
8.	38 points	45-7	12/20/70	BUFFALO
	38 points	41-3	10/17/71	NEW ENGLAND
	38 points	52-14	9/3/95	N.Y. JETS

# ... OF DEFEAT

	MARGIN	SCORE	DATE	OPPONENT
1.	55 points	62-7	1/15/00	at Jacksonville*
2.	45 points	48-3	9/28/68	KANSAS CITY
3.	41 points	41-0	10/8/67	at Kansas City
	41 points	41-0	12/14/97	at Indianapolis
5.	35 points	35-0	11/1/70	at Baltimore
	35 points	42-7	10/13/91	at Kansas City
	35 points	38-3	1/9/99	at Denver*
8.	34 points	58-24	9/18/66	at Buffalo
	34 points	44-10	10/2/66	at San Diego
	34 points	34-0	10/12/80	at New England
	34 points	37-3	11/11/12	TENNESSEE

<sup>\*</sup> Playoff Game

# **DOLPHINS HOME AND AWAY**

YEAR	HOME	PCT.	ROAD	PCT.	OVERALL	PCT.
1966	2-5	.286	1-6	.143	3-11	.214
1967	4-3	.571	0-7	.000	4-10	.286
1968	1-5-1	.214	4-3	.571	5-8-1	.393
1969	2-4-1*	.357	1-6*	.143	3-10-1	.250
1970	6-1	.857	4-3	.571	10-4	.714
1971	6-1	.857	4-2-1	.643	10-3-1	.750
1972	7-0	1.000	7-0	1.000	14-0	1.000
1973	7-0	1.000	5-2	.714	12-2	.857
1974	7-0	1.000	4-3	.571	11-3	.786
1975	5-2	.714	5-2	.714	10-4	.714
1976	3-4	.429	3-4	.429	6-8	.429
1977	6-1	.857	4-3	.571	10-4	.714
1978	7-1	.875	4-4	.500	11-5	.688
1979	6-2	.750	4-4	.500	10-6	.625
1980	5-3	.625	3-5	.375	8-8	.500
1981	6-1-1	.813	5-3	.625	11-4-1	.719
1982	4-0	1.000	3-2	.600	7-2	.778
1983	7-1	.875	5-3	.625	12-4	.750
1984	7-1	.875	7-1	.875	14-2	.875
1985	8-0	1.000	4-4	.500	12-4	.750
1986	4-4	.500	4-4	.500	8-8	.500
1987	4-3	.571	4-4	.500	8-7	.533
1988	4-4	.500	2-6	.250	6-10	.375
1989	4-4	.500	4-4	.500	8-8	.500
1990	7-1	.875	5-3	.625	12-4	.750
1991	5-3	.625	3-5	.375	8-8	.500
1992	6-2	.750	5-3	.625	11-5	.688
1993	4-4	.500	5-3	.625	9-7	.563
1994	6-2	.750	4-4	.500	10-6	.625
1995	5-3	.625	4-4	.500	9-7	.563
1996	4-4	.500	4-4	.500	8-8	.500
1997	6-2	.750	3-5	.375	9-7	.563
1998	7-1	.875	3-5	.375	10-6	.625
1999	5-3	.625	4-4	.500	9-7	.563
2000	5-3	.625	6-2	.750	11-5	.688
2001	7-1	.875	4-4	.500	11-5	.688
2002	7-1	.875	2-6	.250	9-7	.563
2003	4-4	.500	6-2	.750	10-6	.625
2004	3-5	.375	1-7	.125	4-12	.250
2005	5-3	.625	4-4	.500	9-7	.563
2006	4-4	.500	2-6	.250	6-10	.375
2007	1-7#	.125	0-8	.000	1-15	.063
2007	5-3	.625	6-2	.750	11-5	.688
2008	3-3 4-4	.500	3-5	.375	7-9	.438
2010	1-7	.125	6-2	.750	7-9	.438
2010	4-4	.500	2-6	.250	6-10	.375
2012	5-3	.625	2-6	.250	7-9	.438
2012	3-3 4-4	.500	2-0 4-4	.500	7-7 8-8	.500
2013	4-4	.500	4-4@	.500	8-8	.500
2014	3-5^	.375	3-5	.375	6-10	.375
2016	6-2	.750	3-3 4-4	.500	10-6	.625
TOTALS	249-139-3	.641	190-202-1	.485	439-341-4	.563

<sup>\*</sup> Includes 38-23 loss to Boston at Tampa. # Includes 13-10 loss to N.Y. Giants at London, England. @ Includes 38-14 win over Oakland at London, England. ^ Includes 27-14 loss to N.Y. Jets at London, England.

# **DOLPHINS MONTH-BY-MONTH**

(Regular Season)

YEAR	SEPTEMBER	OCTOBER	NOVEMBER	DECEMBER	JANUARY	RECORD
1966	0-3	2-2	0-4	1-2	0-0	3-11
1967	1-1	0-4	1-3	2-2	0-0	4-10
1968	0-3	2-1-1	2-2	1-2	0-0	5-8-1
1969	0-3	1-2-1	1-4	1-1	0-0	3-10-1
1970	1-1	3-1	3-2	3-0	0-0	10-4
1971	1-0-1	4-1	4-0	1-2	0-0	10-3-1
1972	2-0	5-0	4-0	3-0	0-0	14-0
1973 1974	2-1 2-1	4-0 3-1	4-0 3-1	2-1 3-0	0-0	12-2 11-3
1974	2-1 1-1	3-1 4-0	3-1 2-2	3-0 3-1	0-0 0-0	10-4
1976	2-1	2-3	1-3	1-1	0-0	6-8
1977	2-0	3-2	3-1	2-1	0-0	10-4
1978	2-2	4-1	2-2	3-0	0-0	11-5
1979	4-1	2-2	3-2	1-1	0-0	10-6
1980	3-1	1-3	2-3	2-1	0-0	8-8
1981	4-0	1-2-1	2-2	4-0	0-0	11-4-1
1982	2-0	0-0	1-1	3-1	1-0	7-2
1983	3-1	3-2	3-1	3-0	0-0	12-4
1984	5-0	4-0	3-1	2-1	0-0	14-2
1985	3-1	2-2	3-1	4-0	0-0	12-4
1986	1-3	2-2	3-2	2-1	0-0	8-8
1987	1-1	1-3	3-2	3-1	0-0	8-7
1988 1989	1-3 1-2	4-1 3-2	0-4 3-1	1-2 1-3	0-0	6-10
1909	3-1	3-2 3-0	3-1 3-1	3-2	0-0 0-0	8-8 12-4
1991	2-3	1-2	3-1	2-2	0-0	8-8
1992	3-0	3-1	2-3	3-1	0-0	11-5
1993	2-1	4-0	3-1	0-4	0-1	9-7
1994	3-1	3-1	2-2	2-2	0-0	10-6
1995	3-0	2-3	1-3	3-1	0-0	9-7
1996	3-1	1-3	2-2	2-2	0-0	8-8
1997	2-2*	3-1	3-2	1-2	0-0	9-7
1998	3-0	2-2	3-2	2-2	0-0	10-6
1999	2-0	4-1	2-2	1-3	0-1	9-7
2000	3-1	3-1	3-1	2-2	0-0	11-5
2001	2-1	2-1 2-1	3-1 2-2	3-2 2-3	1-0	11-5
2002 2003	3-1 2-1	2-1 3-1	2-2 3-2	2-3 2-2	0-0 0-0	9-7 10-6
2003	0-3	1-3	1-3	2-2	0-0	4-12
2004	2-1	1-3	1-3	4-0	1-0	9-7
2006	1-2	0-4	4-0	1-4	0-0	6-10
2007	0-4	0-4	0-3	1-4	0-0	1-15
2008	1-2	2-2	4-1	4-0	0-0	11-5
2009	0-3	2-1	3-2	2-2	0-1	7-9
2010	2-1	2-2	2-2	1-3	0-1	7-9
2011	0-3	0-4	3-1	2-2	1-0	6-10
2012	1-3	3-0	1-3	2-3	0-0	7-9
2013	3-1	1-3	1-2	3-2	0-0	8-8
2013	2-2	2-1	2-2	2-3	0-0	8-8
2014	2-2 1-2	2-1	1-3	2-3 1-3	1-0	6-10
	1-2	2-2 2-1	1-3 4-0	1-3 3-1		
2016					0-1	10-6
IOIALS	94-73-1	114-85-3	118-94	108-83	5-6	439-341-4

<sup>\*</sup> Includes August 31, 1997, 16-10 win over Indianapolis.

# PRIME TIME DOLPHINS

YEAR	DATE	OPPONENT	SCORE		NETWORK	ATTENDANCE
1970	Mon., Nov. 30	at Atlanta	20-7	W	ABC	53,303
1971	Mon., Nov. 29	CHICAGO	34-3	W	ABC	73,071
1972	Mon., Nov. 27	ST. LOUIS	31-10	W	ABC	78,190
1973	Mon., Oct. 15	at Cleveland	17-9	W	ABC	72,070
1973	Mon., Dec. 3	PITTSBURGH	30-26	W	ABC	68,901
1974	Mon., Oct. 7	N.Y. JETS	21-17	W	ABC	61,527
1974 1975	Mon., Dec. 2	CINCINNATI	24-3	W	ABC	71,962
1975	Mon., Sept. 22	OAKLAND NEW ENGLAND	21-31 20-7	L W	ABC ABC	78,744 41.042
1976	Mon., Dec. 1 Mon., Sept. 13	at Buffalo	30-21	W	ABC	61,963 77,683
1976	Mon., Nov. 22	BALTIMORE	16-17	L	ABC	62,104
1977	Mon., Dec. 5	BALTIMORE	17-6	W	ABC	68,977
1978	Mon., Oct. 9	CINCINNATI	21-0	W	ABC	54,729
1978	Mon., Nov. 20	at Houston	30-35	Ĺ	ABC	50,290
1978	Mon., Dec. 18	NEW ENGLAND	23-3	W	ABC	72,071
1979	Mon., Oct. 8	at Oakland	3-13	L	ABC	52,419
1979	Mon., Nov. 5	HOUSTON	6-9	L	ABC	70,273
1979	Thur., Nov. 29	NEW ENGLAND	39-24	W	ABC	69,174
1980	Mon., Oct. 27	at N.Y. Jets	14-17	L	ABC	53,046
1980	Thur., Nov. 20	SAN DIEGO	24-27	L (OT)		63,013
1980	Mon., Dec. 8	NEW ENGLAND	16-13	W (OT		63,292
1981	Thur., Sept. 10	PITTSBURGH	30-10	W	ABC	74,190
1981	Mon., Oct. 12	at Buffalo	21-31	L	ABC	78,576 77,707
1981 1982	Mon., Nov. 30	PHILADELPHIA	13-10	W	ABC	67,797 54.954
1982	Mon., Nov. 29 Mon., Dec. 27	at Tampa Bay BUFFALO	17-23 27-10	L W	ABC ABC	54,854 73,924
1983	Mon., Sept. 19	at L.A. Raiders	14-27	L	ABC	57,796
1983	Mon., Nov. 28	CINCINNATI	38-14	W	ABC	74,506
1983	Fri., Dec. 16	N.Y. JETS	34-14	W	ABC	59,975
1984	Mon., Sept. 17	at Buffalo	21-17	W	ABC	65,455
1984	Mon., Nov. 26	N.Y. JETS	28-17	W	ABC	74,884
1984	Mon., Dec. 17	DALLAS	28-21	W	ABC	74,139
1985	Mon., Oct. 14	at N.Y. Jets	7-23	L	ABC	73,807
1985	Mon., Dec. 2	CHICAGO	38-24	W	ABC	75,594
1985	Mon., Dec. 16	NEW ENGLAND	30-27	W	ABC	69,489
1986	Mon., Nov .10	at Cleveland	16-26	L	ABC	77,949
1986	Mon., Nov. 24	N.Y. JETS	45-3	W	ABC	70,206
1986	Mon., Dec. 22	NEW ENGLAND	27-34	L	ABC	74,516
1987 1987	Sun., Nov. 22	at Dallas N.Y. JETS	20-14 37-28	W	ESPN ABC	56,519
1987	Mon., Dec. 7 Sun., Dec. 20	WASHINGTON	23-21	W	ESPN	62,592 65,715
1987	Mon., Dec. 28	NEW ENGLAND	10-24	L	ABC	61,192
1988	Mon., Nov. 14	BUFFALO	6-31	Ĺ	ABC	67,091
1988	Sun., Nov. 20	NEW ENGLAND	3-6	Ĺ	ESPN	53,526
1988	Mon., Dec. 12	CLEVELAND	38-31	W	ABC	61,884
1989	Sun., Dec. 10	<b>NEW ENGLAND</b>	31-10	W	ESPN	55,918
1990	Thur., Oct. 18	NEW ENGLAND	17-10	W	TNT	62,630
1990	Mon., Nov. 19	L.A. RAIDERS	10-13	L	ABC	70,553
1990	Sun., Dec. 9	PHILADELPHIA	23-20	W (OT		67,034
1991	Sun., Nov. 10	NEW ENGLAND	30-20	W	ESPN	56,065
1991	Mon., Nov. 18	BUFFALO	27-41	L	ABC	71,062
1991	Mon., Dec. 9	CINCINNATI	37-13	W	ABC	60,616
1992 1992	Mon., Sept 14	at Cleveland BUFFALO	27-23 20-26	W L	ABC ABC	74,765
1992	Mon., Nov. 16 Mon., Dec. 14	L.A. RAIDERS	20-20	W	ABC	70,629 67,098
1992	C 'D 00	NIN IETC	19-17	W	ECDA!	/ O O 7 E
1993	Sun., Dec. 20 Mon., Oct. 4	N.Y. JETS WASHINGTON	17-17	W	ABC	68,275 68,568
1993	Sun., Oct. 24	INDIANAPOLIS	41-27	W	TNT	57,301
1993	Mon., Dec 13	PITTSBURGH	20-21	Ĺ	ABC	70,232
1993	Mon., Dec. 27	at San Diego	20-45	L	ABC	60,311
1994	Sun., Oct. 2	at Cincinnati	23-7	W	TNT	55,056
1994	Sun., Dec. 4	BUFFALO	31-42	L	ESPN	69,358
1994	Mon., Dec. 12	KANSAS CITY	45-28	W	ABC	71,578
1994	Sun., Dec. 25	DETROIT	27-20	W	ESPN	70,980
1995	Mon., Sept. 18	PITTSBURGH	23-10	W	ABC	72,874

YEAR	DATE	OPPONENT	SCORE		NETWORK	ATTENDANCE
1995	Sun., Nov. 5	at San Diego	24-14	W	ESPN	61,996
1995	Mon., Nov. 20	SAN FRANCISCO	20-44	L	ABC	73,080
1995	Mon., Dec. 11	KANSAS CITY	13-6	W	ABC	70,321
1996	Sun., Sept. 8	at Arizona	38-10	W	TNT	55,444
1996	Mon., Sept. 23	at Indianapolis	6-10	L	ABC	60,891
1996	Mon., Nov. 25	PITTSBURGH	17-24	L	ABC	73,489
1996	Mon., Dec. 16	BUFFALO	16-14	W	ABC	67,016
1997 1997	Sun., Sept. 21	at Tampa Bay	21-31	L	TNT	73,314
1997	Mon., Oct. 27	CHICAGO*	33-36 30-13	L (OT) W	ABC ABC	73,156
1997	Mon., Nov. 17 Sun., Dec. 7	BUFFALO DETROIT	33-30	W	ESPN	74,155 72,266
1997	Mon., Dec. 22	NEW ENGLAND	12-14	L	ABC	74,379
1998	Mon., Oct. 12	at Jacksonville	21-28	Ĺ	ABC	74,051
1998	Mon., Nov. 23	at New England	23-26	Ĺ	ABC	58,729
1998	Sun., Dec. 13	N.Y. JETS	16-21	Ĺ	ESPN	74,369
1998	Mon., Dec. 21	DENVER	31-21	W	ABC	74,363
1999	Mon., Sept. 13	at Denver	38-21	W	ABC	75,623
1999	Mon., Oct. 4	BUFFALO	18-23	L	ABC	74,073
1999	Sun., Nov. 7	TENNESSEE	17-0	W	ESPN	74,109
1999	Mon., Dec. 27	N.Y. JETS	31-38	L	ABC	74,230
2000	Sun., Sept. 17	BALTIMORE	19-6	W	ESPN	73,464
2000	Mon., Oct. 23	at N.Y. Jets	37-40	L (OT)	ABC	78,389
2001	Sun., Sept. 9	at Tennessee	31-23	W	ESPN	68,798
2001	Mon., Dec. 10	INDIANAPOLIS	41-6	W	ABC	73,858
2002	Sun., Oct. 13	at Denver	24-22	W	ESPN	75,941
2002	Mon., Nov. 4	at Green Bay	10-24	L	ABC	63,284
2002	Sun., Nov. 10	at N.Y. Jets	10-13	L	ESPN	78,920
2002	Mon., Dec. 9	CHICAGO	27-9	W	ABC	73,609
2003	Sun., Sept. 21	BUFFALO	17-7	W	ESPN	73,458
2003	Mon., Oct. 27	at San Diego#	26-10	W	ABC	73,014
2003 2003	Sun., Nov. 23	Washington Philadelphia	24-23 27-34	W L	ESPN ABC	73,578 73,790
2003	Mon., Dec. 15 Sun., Sept. 19	at Cincinnati	13-16	Ĺ	ESPN	73,780 65,705
2004	Sun., Sept. 17	PITTSBURGH®	3-13	Ĺ	CBS	72,225
2004	Mon., Nov. 1	at N.Y. Jets	14-41	Ĺ	ABC	78,216
2004	Mon., Dec. 20	NEW ENGLAND	29-28	W	ABC	73,629
2004	Sun., Dec. 26	CLEVELAND	10-7	W	ESPN	73,169
2005	Fri., Oct. 21	KANSAS CITY*	20-30	Ĺ	CBS	68,350
2006	Thur., Sept. 7	at Pittsburgh	17-28	L	NBC	64,927
2006	Mon., Dec. 25	N.Y. JETS	10-13	L	ESPN	73,500
2007	Mon., Nov. 26	at Pittsburgh	0-3	L	ESPN	57,704
2009	Mon., Sept. 21	INDIANAPOLIS	23-27	L	ESPN	66,227
2009	Mon., Oct. 12	N.Y. JETS	31-27	W	ESPN	69,767
2009	Thur., Nov. 19	at Carolina	24-17	W	NFLN	73,475
2010	Sun., Sept. 26	N.Y. JETS	23-31	L	NBC	70,481
2010	Mon., Oct. 4	NEW ENGLAND	14-41	L	ESPN	69,090
2010	Thur., Nov. 18	CHICAGO	0-16	L	NFLN	68,752
2011 2011	Mon., Sept. 12	NEW ENGLAND	24-38 6-24	L	ESPN	66,860
2011	Mon., Oct. 17	at N.Y. Jets at Buffalo	6-24 14-19	L L	ESPN NFLN	78,912 40,119
2012	Thurs., Nov. 11 Mon., Sept. 30	at New Orleans	17-38	Ĺ	ESPN	69,118 73,118
2013	Thur., Oct. 31	CINCINNATI	22-20	W (OT)		52,388
2013	Mon. Nov. 11	at Tampa Bay	19-22	VV (O1)	ESPN	64,448
2013	Thurs., Nov. 13	BUFFALO	22-9	W	NFLN	71,573
2014	Mon., Dec. 1	at N.Y. Jets	16-13	W	ESPN	78,160
2015	Thur., Oct. 29	at New England	7-36	Ľ	NFLN	66,829
2015	Mon., Dec. 14	N.Y. Giants	24-31	Ĺ	ESPN	65,408
2016	Thur., Sept. 29	at Cincinnati	7-22	Ĺ	NFLN	60,834
2016	Sat., Dec. 17	at N.Y. Jets	34-13	W	NFLN	78,160

TOTALS: 41-41 Monday Night (33-22 home, 8-19 road); 27-15 Other (19-8 home, 8-7 road)

<sup>\*</sup> Game originally scheduled for Sun., Oct. 26 postponed to Mon., Oct. 27 due to Game 7 of World Series.

<sup>#</sup> Game played at Sun Devil Stadium in Tempe, Ariz. due to California wildfires.

<sup>@</sup> Game originally scheduled to start at 1:00 p.m. but moved back to 8:30 p.m. because of Hurricane Jeanne.

<sup>%</sup> Game originally scheduled for Sunday, October 23 at 1:00 p.m. but moved up to Friday, October 21 at 7:00 p.m. because of the impending arrival of Hurricane Wilma.

# **DOLPHINS' 10 LARGEST CROWDS**

(Regular Season and Postseason games only)

1966-96 = actual attendance

1997-2016 = paid attendance

# HOME (Modernized Hard Rock Stadium, 2015-16)

ATTENDANCE		DATE	OPPONENT	RESUI	LT
1.	66,163	1/1/17	New England	14-35	L
2.	65,856	11/27/16	San Francisco	31-24	W
3.	65,750	12/11/16	Arizona	26-23	W
4.	65,722	11/6/16	N.Y. Jets	27-23	W
5.	65,658	10/23/16	Buffalo	28-25	W
6.	65,482	12/27/15	Indianapolis	12-18	L
7.	65,408	12/14/15	N.Y. Giants	24-31	L
8.	65,351	10/16/16	Pittsburgh	30-15	W
9.	65,251	10/25/15	Houston	44-26	W
10.	65,176	9/25/16	Cleveland	30-24 (OT)	W

# HOME (Hard Rock Stadium, 1987-14)®

ATTENDANCE		DATE	OPPONENT	RES	ULT
1.	75,283	10/27/96	Dallas	10-29	L
2.	74,379	12/22/97	New England	12-14	L
3.	74,369	12/13/98	N.Y. Jets	16-21	L
4.	74,363	12/21/98	Denver	31-21	W
5.	74,320	11/19/00	N.Y. Jets	3-20	L
6.	74,307	12/10/00	Tampa Bay	13-16	L
7.	74,295	11/21/99	New England	27-17	W
8.	74,259	11/18/01	N.Y. Jets	0-24	L
9.	74,240	1/4/09	#Baltimore	9-27	L
10.	74,230	12/27/99	N.Y. Jets	31-38	L

# HOME (Orange Bowl, 1966-86)

		•	•		
Α	ITENDANCE	DATE	OPPONENT	RES	ULT
1.	78,939	1/2/72	#Baltimore	21-0	W
2.	78,914	11/19/72	N.Y. Jets	28-24	W
3.	78,744	9/22/75	Oakland	21-31	L
4.	78,196	12/24/72	#Cleveland	20-14	W
5.	77,596	10/15/72	San Diego	24-10	W
6.	76,801	11/27/72	St. Louis	31-10	W
7.	76,696	12/16/72	Baltimore	16-0	W
8.	76,029	1/6/85	#Pittsburgh	45-28	W
9.	75,770	12/23/73	#Cincinnati	34-16	W
10.	75.594	12/2/85	Chicago	38-24	W

## ROAD

ATTENDANCE		DATE	OPPONENT	RESUL	Т
1.	103,667	1/30/83	*Washington (at Pasadena)	17-27	L
2.	90,163	9/9/07	Washington	13-16 (OT)	L
3.	87,418	11/24/11	Dallas	19-20	L
4.	85,462	1/14/73	*Washington (at L.A.)	14-7	W
5.	84,059	1/20/85	*San Francisco (at Stanford)	16-38	L
6.	83,483	11/20/16	Los Angeles	14-10	W
7.	83,436	9/28/14	Oakland (at London, Eng.)	38-14	W
8.	80,591	1/16/72	*Dallas (at New Orleans)	3-24	L
9.	80,374	11/18/79	Cleveland	24-30	L
10.	80,368	10/4/92	Buffalo	37-10	W

<sup>\*</sup> Playoff Game \*Super Bowl

NOTE: The largest attendance for a Dolphins game was 104,629 for a preseason game against Denver in Mexico City on Aug. 4, 1997.

<sup>81,176</sup> saw the Dolphins and Giants play on October 28, 2007 at London's Wembley Stadium, which was designated as a Dolphins home game. 83,986 saw the Dolphins and Jets play on October 4, 2015 at London's Wembley Stadium, which was designated as a Dolphins home game.

# **ATTENDANCE**

7 home, 7 away from 1966-1977; 8 home, 8 away from 1979-1981, 1983-86, 1988-16; 4 home, 5 away in 1982; 7 home, 8 away in 1987

# TICKETS DISTRIBUTED, REGULAR SEASON

YEAR	HOME TOTAL	HOME AVERAGE	ROAD TOTAL	ROAD AVERAGE	TICKETS DIST.
1966	183,934	26,276	243,276	34,754	427,210
1967	202,874	28,982	256,029	36,576	458,903
1968	216,734	30,962	252,271	36,039	469,005
1969	242,815	34,687	280,957	40,137	523,772
1970	440,141	62,877	348,918	49,845	789,059
1971	482,879	68,982	413,194	59,028	896,073
1972	557,881	79,697	421,503	60,215	979,384
1973	551,270	78,753	474,477	67,782	1,025,747
1974	537,418	76,774	409,643	58,520	947,061
1975	487,758	69,680	424,325	60,618	912,083
1976	400,109	57,158	431,595	61,656	831,704
1977	370,282	52,898	405,979	57,997	776,261
1978	488,068	61,009	434,188	54,274	922,256
1979	498,080	62,260	498,262	62,283	996,342
1980	423,500	52,938	463,890	57,986	887,390
1981	515,103	64,388	468,204	58,526	983,307
1982	247,173	61,975	235,044	47,008	482,217
1983	527,358	65,920	490,497	61,312	1,017,855
1984	542,722	67,840	488,166	61,021	1,030,888
1985	560,447	70,055	514,831	64,354	1,075,278
1986	538,683	67,335	556,232	69,529	1,094,915
1987 1988	476,610	68,087	451,943	56,493	928,553
1988	535,851	66,981	533,744	66,178	1,069,595
1909	492,455	61,557 66,616	504,448 528,665	63,056 66,083	996,903 1,057,287
1990	532,931				
1991	507,935 543,995	63,492 67,999	527,132 539,319	65,892 67,415	1,035,067 1,083,314
1993	570,676	71,335	540,515	67,564	1,111,191
1994	593,480	71,333 74,185	517,482	64,685	1,110,962
1995	601,954	75,244		65,940	1,110,462
1995	600,849	75,244 75,106	528,517 514,409	64,301	1,130,471
1770	000,049	73,100	514,408	04,301	1,115,257

# **ACTUAL, REGULAR SEASON**

YEAR	HOME TOTAL	HOME AVERAGE	ROAD TOTAL	ROAD AVERAGE	ALL ACTUAL
1966	177,349	25,336	237,423	33,918	414,772
1967	189,815	27,116	238,289	34,041	428,104
1968	208,987	29,856	237,849	33,978	446,836
1969	226,348	32,335	264,191	37,742	490,539
1970	413,422	59,060	334,422	47,774	747,844
1971	464,658	66,380	403,174	57,596	867,832
1972	544,162	77,737	414,056	59,151	880,058
1973	442,482	63,212	437,554	62,508	880,036
1974	457,768	65,395	397,324	56,761	855,092
1975	453,353	64,765	401,731	57,390	855,084
1976	358,817	51,260	418,727	59,818	777,544
1977	339,698	48,528	383,253	54,750	722,951
1978	465,251	58,156	421,856	52,732	887,107
1979	455,137	56,892	475,116	59,390	930,253
1980	384,829	48,104	439,024	54,878	823,853
1981	489,292	61,161	459,962	57,495	949,254
1982	239,346	59,837	205,948	43,390	445,294
1983	487,939	60,992	451,995	56,499	939,934
1984	524,874	65,609	471,050	58,883	995,924
1985	542,228	67,812	491,990	61,499	1,034,218
1986	467,288	58,411	529,603	66,200	996,891
1987	394,672	56,382	392,118	49,015	786,790
1988	469,276	58,660	470,243	58,780	939,519
1989	447,663	55,958	481,003	60,125	928,666
1990	510,359	63,794	508,113	63,514	1,018,472
1991	476,858	59,607	496,006	62,001	972,864
	=/===	/	,	/	/50

YEAR	HOME	HOME	ROAD	ROAD	ALL
	TOTAL	AVERAGE	TOTAL	AVERAGE	ACTUAL
1992	512,576	64,072	505,503	63,188	1,018,079
1993	537,920	67,240	519,542	64,943	1,057,462
1994	558,057	69,757	506,381	63,298	1,064,438
1995	560,917	70,115	501,583	62,698	1,062,500
1995	560,917 545,918	68,240	476,379	62,698 59,547	1,062,50

# PAID, REGULAR SEASON

YEAR	HOME TOTAL	HOME AVERAGE	ROAD TOTAL	ROAD AVERAGE	PAID TOTAL
1997	574,811	71,851	522,208	65,276	1,097,019
1998	581,784	72,723	546,530	68,316	1,128,314
1999	592,161	74,020	547,485	68,436	1,139,646
2000	589,909	73,738	528,974	66,121	1,118,883
2001	588,127	73,515	531,480	66,435	1,119,607
2002	585,523	73,190	558,981	69,872	1,144,504
2003	587,787	73,473	570,449	71,306	1,158,236
2004	580,808	72,601	563,061	70,382	1,143,869
2005	575,256	71,907	532,541	66,567	1,107,797
2006	585,973	73,246	533,282	66,660	1,119,255
2007	577,835*	72,229	577,126	72,140	1,154,961
2008	523,919	65,489	544,046	68,005	1,067,965
2009	540,342	67,543	554,353	69,294	1,094,695
2010	541,959	67,745	534,090	66,761	1,076,049
2011	487,089	60,886	577,292	72,162	1,064,381
2012	459,033	57,375	546,084	68,261	1,005,117
2013	514,553	64,319	526,992	65,874	1,041,545
2014	560,280	70,035	568,518**	71,065	1,128,748
2015	537,548***	67,194	555,772	69,472	1,093,320
2016	524,101	65,513	549,031	68,629	1,073,132

 $<sup>^\</sup>star$  Includes figure of 81,176 for game on October 28, 2007 against N.Y. Giants at London's Wembley Stadium that was designated as a home game.

# **PRESEASON**

YEAR	PRESEASON HOME	PRESEASON ROAD	PRESEASON TOTAL
1966	1- 36,366	3- 55,154	4- 91,520
1967	2- 86,693	3- 39,414	5-126,107
1968	3-145,257	2- 27,003	5-172,260
1969	3-140,514	3- 67,759	6-208,273
1970	4-246,176	2- 46,008	6-292,184
1971	4-237,753	2- 92,344	6-330,097
1972	3-222,821	3-161,100	6-383,921
1973	4-313,411	2-104,550	6-417,961
1974	3-193,442	3-157,681	6-351,123
1975	4-213,186	2-107,190	6-320,376
1976	2-102,338	4-227,598	6-329,936
1977	2- 81,517	4-218,777	6-300,294
1978	2- 97,461	*3-142,278	5-239,739
1979	2- 94,095	2-118,327	4-212,422
1980	2- 83,331	2-115,230	4-198,561
1981	2- 82,792	2-102,272	4-185,064
1982	2- 91,938	2-115,581	4-207,519
1983	1- 38,735	3-160,308	4-199,043
1984	1- 46,705	3-147,125	4-193,830
1985	2- 78,686	2- 78,501	4-157,187
1986	2- 96,581	2-104,500	4-201,081
1987	2-129,687	2-113,016	4-242,703
1988	2-101,065	≠3-152,384	5-253,449
1989	2- 92,833	2-108,150	4-200,983
1990	2- 89,586	2-108,853	4-198,439
1991	2- 94,038	#3-175,064	5-269,102
1992	2- 92,939	‡3-183,934	5-276,873

 $<sup>^{\</sup>star\star}$  Includes figure of 83,436 for game on September 28, 2014 against Oakland at London's Wembley Stadium that was designated as a road game.

<sup>\*\*\*</sup> Includes figure of 83,986 for game on October 4, 2015 against N.Y. Jets play at London's Wembley Stadium that was designated as a home game.

YEAR	PRESEASON HOME	PRESEASON ROAD	PRESEASON TOTAL
1993	2- 93,129	2-111,181	4-204,310
1994	2- 98,466	3-161,412	5-259,878
1995	2-100,301	2-101,174	4-201,475
1996	2-106,739	2- 90,898	4-197,637
1997	2-115,182	@3-198,742	5-313,924
1998	2-121,099	2-117,457	4-238,556
1999	2-121,038	2-124,347	4-245,385
2000	2-118,990	2- 92,826	4-211,816
2001	2-118,990	\$3-147,591	5-266,581
2002	2-114,043	2-134,440	4-248,483
2003	2-121,354	2-118,228	4-239,582
2004	2-140,090	2-129,892	4-269,982
2005	2-139,508	%3-141,400	5-280,908
2006	2-139,982	2-136,617	4-276,599
2007	2-137,059	2-139,143	4-276,202
2008	2-124,276	2-133,935	4-258,211
2009	2-117,275	2-132,067	4-294,342
2010	2-118,252	2-133,129	4-251,381
2011	2- 94,884	2-111,770	4-206,654
2012	2- 87,880	2-142,076	4-229-956
2013	2- 95,808	+3-152,900	5-248,708
2014	2- 98,963	2-119,045	4-218,058
2015	2-110,336	2-131,125	4-241,461
2016	**2-94,166	2-156,437	4-250,603

<sup>\*</sup> Includes 18,355 in Hall of Fame game at Canton, Ohio; ± Includes 70,535 in American Bowl game in London, England; # Includes 51,122 in American Bowl game in Tokyo, Japan; ‡ Includes 60,813 in American Bowl game in Berlin, Germany; @ Includes 104,629 in American Bowl game in Mexico (tty, Mexico; \$ Includes 22,736 in Hall of Fame Game at Canton, Ohio; % Includes 22,792 in Hall of Fame Game at Canton, Ohio; + Includes 22,364 in Hall of Fame Game at Canton, Ohio; \*\* includes 45,974 in home game played at Orlando, Fla.

# HISTORICAL HIGHLIGHTS

# 1965

- March 3 Minneapolis lawyer Joseph Robbie meets AFL Commissioner Joe Foss in Washington, and Foss advises Robbie to apply for an expansion franchise in Miami.
- May 6 Joseph Robbie meets Miami Mayor Robert King High to ascertain the availability of the Orange Bowl stadium, and the mayor agrees to invite the AFL to Miami.
- June 7 AFL Executive Committee votes to expand in 1966 at a meeting in Monmouth Park, N.J.
- Aug. 16 AFL awards its first expansion franchise to Joseph Robbie and television star Danny Thomas for \$7.5 million.
- Nov. 27 Miami picks Kentucky QB Rick Norton and Illinois RB Jim Grabowski in first round of AFL's college draft.
- Dec. 16 Miami Dolphins, Ltd. organizes as a Florida limited partnership. Joseph Robbie becomes Managing General Partner and Danny Thomas Sports, Inc., becomes the other general partner.

# 1966

- Jan. 15 Miami picks 31 players from eight teams in AFL expansion draft. One of the draftees,
   T Norm Evans of Houston, would play 10 seasons at right tackle.
- Jan. 29 George Wilson becomes first head coach after eight years coaching the Detroit Lions (57-46-6 and NFL champions in 1957) and one year as a Washington assistant.
- June 8 AFL merges into NFL with Pete Rozelle as commissioner. An AFL-NFL championship game is scheduled for the next January followed by a common draft.
- July 5 Dolphins open first training camp at St. Petersburg Beach as 83 players report.
- Aug. 7 Training camp moves to St. Andrews School in Boca Raton, Fla.
- Sept. 2 Joe Auer returns opening kickoff 95 yards for Dolphin TD in first regular-season game, but Oakland wins, 23-14, at Orange Bowl before 26,776 spectators.

- Oct. 16 Dolphins end string of nine losses (four in preseason) by defeating Denver, 24-7, for first win in franchise history.
- Oct. 23 Miami earns club's first road win with a 20-13 decision over Houston at Rice Stadium.

# 1967

- June 1 Joseph Robbie and W. H. Keland purchase the interest of Danny Thomas and agree to equalize present holdings in Miami Dolphins, Ltd., whenever either acquires outside holdings.
- Aug. 19 Record crowd of 50,822 sees first interleague game, which Atlanta wins, 27-17.
- Sept. 17 QB John Stofa breaks his right ankle shortly after scoring a TD, and rookie Bob Griese directs 35-21 victory over Denver at Orange Bowl. RB Abner Haynes gains 151 yards in season opener. Griese throws 68-yard TD pass to Joe Auer.
- Nov. 26 Dolphins end eight-game losing streak by defeating Buffalo, 17-14, on a fourth-down, 31-yard TD pass from Bob Griese to Howard Twilley with 1:01 remaining.

# 1968

- Aug. 17 Dolphins gain first interleague victory, 23-7 over Philadelphia at Orange Bowl.
- Aug. 31 AFL-record crowd of 68,125 at Orange Bowl sees Coach Don Shula's Baltimore Colts win interleague game, 22-13.

# 1969

- May 10 Pro football realignment for 1970 places Dolphins in AFC East with Boston, Buffalo, New York Jets and NFL's Baltimore.
- May 16 Joseph Robbie becomes majority owner of Dolphins when he is joined by five Miami businessmen in purchasing the interest of W. H. Keland.

# 1970

- Feb. 18 Don Shula, 40, becomes head coach and vice president after seven years coaching the Baltimore Colts (71-23-4). He succeeds George Wilson, who coached the Dolphins for four years (15-39-2).
- April 11 Dolphins join scouting combine BLESTO-V.
- April 13 NFL Commissioner Pete Rozelle gives the Dolphins' 1971 first-round draft pick to Baltimore as compensation for loss of Don Shula.
- April 20 Don Shula completes coaching staff with Mike Scarry (defensive line), Monte Clark (offensive line), Bill Amsparger (defensive coordinator), Howard Schnellenberger (offensive coordinator), Carl Taseff (offensive backs) and holdover Tom Keane (defensive backs).
- April 25 Don Shula meets 47 players for indoctrination camp at University of Miami.
- July 12 Rookies report to new training headquarters at Biscayne College in North Miami.
- Aug. 29 Record crowd of 76,712 sees fourth consecutive preseason victory, 20-13 over Baltimore.
- Dec. 20 Dolphins extend winning streak to six games and clinch franchise's first playoff berth with 45-7 victory over Buffalo at Orange Bowl.
- Dec. 27 Dolphins drop a 21-14 decision to the Oakland Raiders at the Oakland-Alameda County Coliseum in club's first-ever playoff game.

# 1971

- Oct. 17 QB Bob Griese sets NFL record with three consecutive passes for TDs in first quarter of 41-3 victory over New England at Orange Bowl.
- Nov. 7 Dolphins post first-ever shutout, 34-0 over Buffalo at Orange Bowl, although Bills gained 364 yards.
- Dec. 19 Record regular-season crowd of 74,215 paid sees Dolphins win first AFC East title by defeating Green Bay, 27-6. FB Larry Csonka becomes club's first 1,000-yard rusher with 1,051 yards, and placekicker Garo Yepremian leads NFL with 117 points.
- Dec. 25 Dolphins win longest game (82 minutes, 40 seconds) in pro football history, 27-24 at Kansas City, as Garo Yepremian kicks 37-yard field goal in second overtime of AFC semifinal playoff. The victory marked the first postseason win in franchise history.

# 1972

Jan. 2 – Dolphins stymie Baltimore, 21-0, for first AFC Championship before 78,629 spectators at Orange Bowl. Colts are scoreless for first time in 97 games and strong safety Dick Anderson returns interception 62 yards for TD.

- Jan. 16 Dallas rushes for 252 yards in defeating Dolphins, 24-3, in Super Bowl VI before 81,035 spectators at Tulane Stadium in New Orleans.
- April 25 Dolphins claim 16-year pro QB Earl Morrall, age 38, on waivers from Baltimore.
- Oct. 1 Dolphins end season ticket sale at record 69,303.
- Oct. 15 QB Earl Morrall replaces injured Bob Griese (broken right leg, dislocated ankle) at Orange Bowl and finishes 24-10 victory over San Diego for 5-0 record.
- Nov 12 Don Shula becomes first NFL coach to win 100 regular-season games in 10 seasons as Dolphins smother New England, 52-0, with 501 total yards at Orange Bowl.
- Dec. 16 Dolphins achieve NFL's first 14-0 regular-season record and break NFL rushing record with 2,960 yards by defeating Baltimore 16-0 at Orange Bowl.
- Dec. 31 QB Bob Griese comes off bench in 7-7 battle in third quarter after 10-game absence and rallies Dolphins to 21-17 victory at Pittsburgh to repeat as AFC Champions.

# 1973

- Jan. 14 Dolphins cap a perfect season in Super Bowl VII at Los Angeles by defeating Washington, 14-7, for NFL's first and only unbeaten, untied record. A 28-yard TD pass from Bob Griese to Howard Twilley and interceptions by linebacker Nick Buoniconti and safety Jake Scott are key plays. Scott, who recorded two interceptions on the day, is named game's MVP, becoming the first defensive back to earn such recognition.
- April 18 Dolphins surpass NFL record with 74,961 season ticket sales. Kansas City held old record of 72,855 in 1972.
- Sept. 30 RB Mercury Morris sets a Dolphins single-game rushing record of 197 yards on 15 carries with three TDs (24, 70, 35) in 44-23 win over New England at Orange Bowl. It's a regular season record that stands until 2002 when Ricky Williams eclipses the mark.
- Dec. 15 WR Paul Warfield catches four TD passes (21, 7, 16, 4) from Bob Griese in first half of 34-7 victory over Detroit at Orange Bowl. Dolphins compile best two-year record (26-2) in NFL history.
- Dec. 30 Dolphins rush for 266 yards in defeating Oakland 27-10 for unprecedented third straight AFC Championship at Orange Bowl.

# 1974

- Jan. 13 Dolphins overpower Minnesota, 24-7, in Super Bowl VIII at Rice Stadium in Houston for second consecutive NFL Championship. FB Larry Csonka gains 145 yards on 33 carries as Dolphins outscore three playoff foes, 85-33. Csonka is honored as game's MVP.
- Jan. 20 Garo Yepremian kicks five field goals for AFC, including 42-yarder with 21 seconds remaining, for 15-13 victory in Pro Bowl at Kansas City. Yepremian becomes the first Dolphin to be named MVP of the Pro Bowl.
- March 31 FB Larry Csonka, WR Paul Warfield and RB Jim Kiick sign \$3.3 million package deal in Toronto to play for John Bassett in World Football League.
- July 1 NFL Players Association declares strike, and Dolphin Managing General Partner Joseph Robbie charges NFLPA with search and destroy mission.
- July 10 Chicago Tribune Charities cancels July 26 College All-Star Game with Dolphins due to strike
- July 17 Seven veterans cross picket line: C Jim Langer, S Jake Scott, TE Jim Mandich, LB Bob Matheson, QB Earl Morrall and RBs Don Nottingham and Mercury Morris.
- Aug. 14 Strike ends after seven weeks.
- Dec. 15 Dolphins rally from 24-point deficit to defeat New England 34-27 for 31st consecutive victory (excluding preseason) at Orange Bowl. QB Earl Morrall passes for 288 yards as Miami closes with 11-3 record.
- Dec. 21 Raiders spoil Dolphins' bid for third consecutive NFL Championship, 28-26, in AFC semifinal at Oakland on 8-yard TD pass from Ken Stabler to Clarence Davis with 26 seconds remaining.

# 1975

- Sept. 22 Winning streak at Orange Bowl stops at 31 games after 31-21 loss to Oakland.
- Oct. 22 World Football League folds after losing \$30 million, but three ex-Dolphins remain under contract to John Bassett.
- Dec. 14 Dolphins suffer 10-7 loss in overtime at Baltimore on 31-yard FG by Toni Linhart and miss qualifying for playoffs for first time in six years under Don Shula.

Jan. 22 - Prescription Athletic Turf (grass) approved for Orange Bowl stadium at a cost of \$244,500.

### 1977

- March 14 Dolphins agree to 10-year lease for use of Orange Bowl with three-year cancellation notice. New lease doubles rent to \$45,000 per game, but is less than City of Miami's proposed 10 percent of gross ticket sales.
- May 2 QB Earl Morrall, age 43, who spent five seasons with the Dolphins, retires after a 21year career. Morrall passed for 20,809 career yards and guided the Dolphins through most of undefeated 1972 season.
- Sept. 11 QB Bob Griese, forced to wear eyeglasses because of problems with contact lenses, passes for two TDs in 27-21 preseason victory at New York Giants. Griese becomes the first quarterback to successfully wear eyeglasses in NFL game action. The glasses Griese wears in the 1978 AFC NFL Hall of Fame Game are on display in the Pro Football Hall of Fame.
- Nov. 24 QB Bob Griese becomes first NFL quarterback since 1972 to throw six TD passes in a game, and Dolphins set records of 55 points and 503 yards in 55-14 rout on Thanksgiving Day at St. Louis.
- Dec. 15 Maxwell Club of Philadelphia names QB Bob Griese as its Pro Player of Year.

#### 1978

- Feb. 17 Chuck Connor, 40, becomes Director of Player Personnel after three years of scouting for BLESTO. He succeeds Bobby Beathard, who resigned Feb. 7 to become general manager of the Washington Redskins.
- April 17 Dolphins acquire RB Delvin Williams from San Francisco 49ers in exchange for WR Freddie Solomon, S Vern Roberson and picks in the first and fifth rounds of 1978 draft.
- Nov. 12 Delvin Williams becomes NFL's first 1,000-yard rusher of 1978 with 144 yards and two TDs in 25-24 triumph at Buffalo, marking 18th straight win over Bills. Williams sets a then-Dolphin record of 1,258 yards rushing in season.
- Dec. 10 LB Larry Gordon intercepts three passes in 23-6 rout of Oakland Raiders at Orange Bowl to clinch wild-card berth in playoffs.
- Dec. 18 Garo Yepremian ties NFL record with 16th consecutive field goal, capping 23-3 victory over New England and boosting Dolphins to 11-5 record.

## 1979

- Jan. 8 Howard Schnellenberger, receivers and passing game coach, is named head coach at the University of Miami.
- Feb. 22 FB Larry Csonka, 32, re-signs with Dolphins as a free agent after four-year absence in World Football League (1975) and with NFL's New York Giants (1976-78).
- Oct. 14 Tony Nathan escapes on record 86-yard punt return for TD as Dolphins defeat Buffalo, 17-7, for 20th consecutive win in series, the NFL's longest consecutive win streak by one team over another.
- Nov. 29 QB Bob Griese, benched in favor of Don Strock for second straight game, rallies Dolphins to 26 points in second half for 39-24 victory over New England as FB Larry Csonka scores three TDs.
- Dec. 9 QB Bob Griese completes 17 of 22 passes for 229 yards in 28-10 win at Detroit which clinches AFC East title.
- Dec. 30 Pittsburgh overpowers Dolphins with 20-point first quarter in 34-14 playoff victory at Pittsburgh, and Steelers eventually win Super Bowl XIV.

- Sept. 5 Don Shula signs four-year contract through 1983 season, canceling old pact which had one year remaining.
- Sept. 7 In season opener, running back Joe Cribbs rushes for 60 yards, catches nine passes for 71 yards and scores a TD in Buffalo's 17-7 win at Rich Stadium, ending the Dolphins' 20-game winning streak over the Bills.
- Sept. 21 QB Bob Griese wins his 100th game, coming off bench and passing for two TDs in fourth quarter for 20-17 victory at Atlanta.

- Feb. 5 Six-time All-Pro guard Larry Little, 35, retires following a 14-year career which included 12 years with the Dolphins. He ended with 152 career starts.
- June 25 QB Bob Griese, the 14th passer in football history to eclipse 25,000 yards, retires following a 14-year career with the Dolphins. He had presided over 101 of the 135 victories in the club's history (101-62-3) and was consensus All-Pro in 1971 and 1977. The six-time Pro Bowl quarterback held records of 1,926 completions in 3,429 attempts, 25,092 yards and 56.2 percent passing accuracy. He guided Miami to Super Bowl triumphs in 1972 and 1973.
- July 1 Dolphin linebacker Rusty Chambers is killed in an automobile accident in Hammond, La.
- Sept. 27 Coach and son clash as Shula Bowl I has Don Shula opposed by Baltimore rookie punt returner David Shula. Dolphins outlast Colts, 31-28, for fourth straight win in Baltimore.
- Oct. 4 Wide receiver Nat Moore sets Dolphin record (since broken) with 210 receiving yards (on seven catches) as Miami and New York Jets play to 28-28 tie.
- Nov. 1 Shula Bowl II, as the Dolphins defeat the Colts and David Shula 27-0 in Miami.
- Nov. 8 Don Shula captures 200th NFL coaching victory when linebacker Bob Brudzinski intercepts pass in overtime to set up Uwe von Schamann for 30-yard field goal in 30-27 triumph at New England.

#### 1982

- Jan. 2 Dolphins overcome 24-0 deficit but succumb in overtime, 41-38, to San Diego in highest-scoring playoff game in history. Rolf Benirschke ends four-hour struggle with 29-yard field goal. It is the first game in NFL history where two quarterbacks, Miami reliever Don Strock and San Diego star Dan Fouts, both passed for more than 400 yards. Orange Bowl crowd of 73,735 comprised fourth sell-out of season.
- Sept. 21 NFLPA calls players strike with games not resuming until November 21.
- Dec. 12 In one of the most bizarre incidents in Miami Dolphin history, a work release parolee (Mark Henderson) cleared a space on the snow-frozen turf at New England's Sullivan Stadium that enabled the Patriots to kick a late fourth-quarter field goal and win the game, 3-0, before 25,716 fans.
- Dec. 27 The incredible record of not having won in 16 years in the Orange Bowl continues as the Dolphins score 20 unanswered points in the second half to defeat the Buffalo.

- Jan. 8 For the first time in nine years, the Dolphins win a playoff game, defeating the New England Patriots, 28-13, before 68,842 fans at the Orange Bowl.
- Jan. 16 The Dolphins choke off the San Diego Chargers famed offense and defeat them, 34-13, before 71,383 fans. The Chargers were held to only 247 yards in total offense, 203 yards below their league-leading average. The win enabled the Dolphins to reach their fourth conference title game in team history and the first since the 1973 season.
- Jan. 23 A.J. Duhe sets an AFC playoff record with three interceptions, including one for a 35-yard touchdown romp, as the Dolphins defeat the New York Jets for the third time in one season to win the AFC crown, 14-0.
- Jan. 30 In Pasadena, California, the Dolphins appear in their fourth Super Bowl, and in spite
  of leading with only 10 minutes to play, they lose, 27-17, to Washington before a sellout crowd of 103,667 at the Rose Bowl and a TV audience estimated at 115 million.
  Fulton Walker sets a Super Bowl record with a 98-yard kickoff return for a touchdown
  as he returns four kickoffs for a total of 190 yards.
- June 25 Starting linebacker Larry Gordon dies of a rare heart disease while jogging in Arizona at the age of 28. Gordon had been the Dolphins' first-round draft choice in 1976 out of Arizona State.
- Oct. 9 Quarterback Dan Marino and wide receiver Mark Duper make their first-ever starts for the Miami Dolphins, with Marino passing for 322 yards and Duper netting seven catches for 202 yards. The offensive explosion produces 971 total yards between the Dolphins and Bills, with Buffalo winning the Orange Bowl encounter, 38-35 in overtime.
- Nov. 28 Dolphin Owner Joseph Robbie announces the signing of Head Coach Don Shula to a multi-year contract.
- Dec. 2 Bill Arnsparger, the Dolphins' Assistant Head Coach and mastermind of the team's defense, resigns to become the head coach at Louisiana State University. His resignation is effective at the end of the season.
- Dec. 27 The Dolphins name 54-year-old Chuck Studley as their Defense Coach to replace Bill Arnsparger. Studley had spent the 1983 season as defensive coordinator and then interim head coach of the Houston Oilers.

- March 5 Miami Dolphin Owner Joseph Robbie announces plans to build a new multi-purpose stadium in north Dade County. Mr. Robbie also announces acquisition of the land and discusses possible stadium funding.
- June 24 Running back David Overstreet is killed in an automobile accident in Winona, Texas.
- Oct. 21 Wide receiver Nat Moore catches a 19-yard TD pass from QB Dan Marino for the 58th touchdown of his Dolphin career, surpassing Larry Csonka's all-time club record of 57.
- Nov. 11 The Dolphins remain the NFL's only unbeaten team as they improve their record to 11-0 (16 straight regular-season wins) with a 24-23 victory over Philadelphia. DE Doug Betters' block of an Eagle PAT with 1:52 remaining in the game seals the win.
- Dec. 2 The Dolphins lose a 45-34 decision to the Raiders, but QB Dan Marino breaks the all-time NFL record for TD passes in a season with his 37th. His record-breaking touchdown pass, which came on a four-yard toss to Jimmy Cefalo in the first quarter, was the first of four on the day for Marino as he reached the 40-touchdown plateau. He also shatters Dolphin single-game records for most yards passing (470), most completions (35) and most attempts (57).
- Dec. 17 Miami ends the regular season with the best record in the AFC (14-2) following a 28-21 victory over Dallas. WR Mark Clayton catches three touchdown passes to give him 18 for the season as he eclipses the all-time NFL mark in that category. Dan Marino becomes the first-ever NFL quarterback to pass for over 5,000 yards in a season as he ends up with 5,084. The most prolific passing season in NFL history also consists of 48 touchdown passes, 564 attempts, 362 completions and only 17 interceptions for a franchise record passer rating of 108.9. Both Clayton (73-1,389) and WR Mark Duper (71-1,306) surpass prior Dolphin records for receptions and reception yardage in one season.
- Dec. 20 QB Dan Marino is named as the NFL's Most Valuable Player by the Associated Press.

#### 1985

- Jan. 6 The Dolphins defeat the Steelers, 45-28, in the AFC Championship game in Miami to earn a berth in Super Bowl XIX.
- Jan. 8 Joseph Robbie gives the go-ahead to prepare final plans and specifications to construct the new 75,000-seat Dolphin Stadium.
- Jan. 20 The Dolphins drop a 38-16 decision to the San Francisco 49ers in Super Bowl XIX before 84,059 fans at Stanford Stadium in Palo Alto, California.
- Feb. 15 Miami names 42-year-old Mel Phillips as its new defensive backfield coach. Phillips comes to the Dolphins after five seasons in the same capacity for the Detroit Lions.
- March 14 Following a presentation led by Joseph Robbie to NFL owners at the league meetings in Phoenix, Miami is selected as the site for Super Bowl XXIII (1989).
- Sept. 29 In a game billed nationally as "Marino-Elway I," Miami's Dan Marino wins this one over Denver, 30-26, completing 25 of 43 passes for three TDs and a season-best 390 yards. Veteran WR Nat Moore also produces his top performance of 1985 with the 12th 100-plus yard game of his career.
- Dec. 1 Owner Joseph Robbie officially breaks ground on the new 75,000-seat Dolphin Stadium.
- Dec. 2 Led by a swarming defense that produces six sacks and three interceptions, the Dolphins administer the only defeat to be suffered by the eventual Super Bowl champion Chicago Bears, 38-24. A season-high Orange Bowl crowd of 75,594 witness the Monday night affair.
- Dec. 8 The Dolphins record a 34-24 victory over the Green Bay Packers at Lambeau Field.

  The mercury at kickoff registers 23 degrees, marking the then-coldest conditions in which the Dolphins have won a game in franchise history at that time.
- Dec. 31 Owner Joseph Robbie obtains the construction loan and is granted permanent financing for the new Dolphin Stadium.

- Jan. 4 The Dolphins rally from a 21-3 deficit to defeat the Cleveland Browns 24-21 in an AFC divisional playoff game. Miami is led offensively by Tony Nathan's 10 receptions for 101 yards and rookie Ron Davenport's two touchdowns.
- Jan. 12 Despite 20 tackles by LB Bob Brudzinski, the Dolphins commit six turnovers and lose,
   31-14, to the New England Patriots in the AFC Championship game before 74,978 fans in the Orange Bowl. It marks Miami's first loss in an AFC title game in six tries.
- Jan. 21 Dolphin C Dwight Stephenson is named the recipient of the NFL's Man of the Year award at a press conference in New Orleans. The award is in recognition of Stephenson's outstanding performance on the playing field and in the community.

- Jan. 22 The Dolphins announce the retirement of Defensive Line Coach Mike Scarry, a member of Don Shula's staff since 1970. Dan Sekanovich, formerly of the Jets and Falcons, is named to replace him.
- Feb. 19 Miami appoints Receivers and Quarterbacks Coach David Shula to the position of Assistant Head Coach. In addition, the club names Mike Westhoff as the Special Teams/Tight Ends Coach.
- June 3 Owner Joseph Robbie plants a ceremonial 30-foot Royal Palm tree to begin a million dollar beautification project near Dolphin Stadium.
- Sept. 6 Dan Marino signs a multi-year contract to remain as quarterback of the Dolphins. Two days before, Marino's wife, Claire, had given birth to the couple's first child Daniel Charles.
- Sept. 21 Miami suffers a heart-breaking 51-45 overtime loss to the N.Y. Jets in the Meadowlands as Dan Marino reaches 1,500 career attempts to qualify as the NFL's top-ranked passer of all-time. Marino finishes the afternoon 30 of 50 for 448 yards and six TDs. The six TDs are a personal high for Marino and tie the team record held by Bob Griese. Mark Duper (154) and Mark Clayton (174) each have over 100 yards receiving in the game.
- Oct. 12 In what was billed as "Marino-Kelly I," the Dolphins and Dan Marino (24 of 41 for 337 yards) defeat the Buffalo Bills and Jim Kelly (20 of 28 for 218 yards, two INTs) 27-14 at the Orange Bowl.
- Nov. 24 The N.Y. Jets enter the Orange Bowl with a nine-game winning streak and the league's best record at 10-1. They leave with a 45-3 loss as Lorenzo Hampton rushes for 148 yards and two TDs on 19 carries (7.8 average) including a 54-yard TD run. Hampton's 100 yards snap a streak of 36 regular-season games (41 overall) for Miami without a 100-yard rusher. Marino completes a personal-high 80.6 percent of his passes (29 of 36) for 288 yards and four TDs.
- Nov. 25 Less than 24 hours after the memorable 45-3 win over the Jets, General Manager Mike Robbie announces at a press conference that Don Shula has signed a multi-year contract to remain as head coach.
- Dec. 14 Dan Marino sets an NFL career record with the seventh 400-yard game of his career as he passes for 403 yards in a thrilling 37-31 overtime win in Anaheim, Calif., over the playoff-bound L.A. Rams. Marino completes 29 of 46 with five TDs, including a 20-yarder to Mark Duper in OT to win the game. Marino is named AFC Offensive Player of the Week for his efforts.
- Dec. 22 The Dolphins play their final game in the Orange Bowl a 34-27 loss to the New England Patriots. New England captures the AFC East title with the win. The Dolphins finish 21 years in the Orange Bowl with an impressive 110-38-3 (.738) regular-season record. Marino sets NFL single-season records for completions (378) and attempts (623).

- Jan. 10 John Offerdahl is named Old Spice NFL Rookie of the Year
- Jan. 20 Tom Olivadotti, an assistant for the Cleveland Browns, is named Defensive Coach for Miami. He is put in charge of the overall defense with the prime responsibility of pass defense. Chuck Studley is re-assigned as Linebacker Coach, with prime responsibility of run defense. Linebacker Coach Bob Matheson resigns.
- Jan. 27 Former Dolphin greats Larry Csonka and Jim Langer are among a group of seven named to the Pro Football Hall of Fame. They join Paul Warfield as the only members of the franchise to earn the honor, with induction scheduled for August 8.
- Aug. 16 The Dolphins play host to the Chicago Bears in the first game ever played in Joe Robbie Stadium. The date marks the 22nd anniversary of the Dolphin franchise. The Bears put a damper on the festive evening with a 10-3 preseason victory before 63,451. QB Dan Marino (dislocated ring finger on right hand) and LB John Offerdahl (tom right bicep) suffer injuries. Marino is out for three weeks; Offerdahl will miss the first six regular-season games.
- Sept. 22 NFL Players Association goes on strike; the Dolphins' home contest with New York Giants (first regular-season game in Joe Robbie Stadium) on September 27 is canceled because of strike.
- Oct. 4 The Dolphins' "replacement" team takes the field for the first time, traveling to Seattle to meet the Seahawks. The Dolphins lose, 24-20.
- Oct. 11 Miami's replacement team records a 42-0 shutout victory over the Kansas City Chiefs in the first regular season game played in Joe Robbie Stadium. Safety Liffort Hobley (two interceptions, 55-yard fumble recovery for a TD, four tackles, two passes defensed) is named AFC Defensive Player of the Week for his efforts. Don Shula and Joe Robbie are given game balls by the replacement team following the contest in honor of Miami's first win in the new stadium. The next week (October 18), the replacement team loses its last game, 37-31 in overtime, to the N.Y Jets at the Meadowlands.

- Oct. 25 After four missed weeks of action (one game cancellation, three replacement games), the regular Dolphin players return to action. Miami loses, 34-31, in overtime at home to the Buffalo Bills. The 21-point comeback by Buffalo is the best ever by an opponent against a Dolphins team at the time.
- Nov. 1 Don Shula wins his 250th regular-season game as the Dolphins defeat Pittsburgh 35-24 at Joe Robbie Stadium.
- Nov. 29 The Dolphins suffer their first shutout loss (27-0 at Buffalo) since December 12, 1982 the famous snowplow game at New England (3-0). The game also sees the end of Dan Marino's streak of 30 straight games with at least one touchdown pass. His string is second all-time to Johnny Unitas' 47.
- Dec. 30 RB Troy Stradford is named NFL Offensive Rookie of the Year by the Associated Press.

- Feb. 29 Former Dolphin Larry Seiple is named receivers coach. Seiple, who had been out of pro coaching for a year, had been receivers coach at Detroit (1980-84) and Tampa Bay (1985-86).
- July 31 The Dolphins make their first ever trip abroad and take on the San Francisco 49ers at Wembley Stadium in London for the third-annual American Bowl. Miami comes from behind to defeat the 49ers, 27-21, before 70,535 British fans to open the preseason.
- Oct. 9 The Dolphins reverse history by defeating the Raiders, 24-17, at the Los Angeles Memorial Coliseum. It marks Miami's first win ever against the Raiders in their home stadium and the Dolphins' first victory over the Raiders in 10 years. The game is played in 96 degree heat the warmest game in Dolphins' history.
- Oct. 23 Dan Marino records the second-best single-game passing yardage total in NFL history 521 yards (Norm Van Brocklin holds the single-game record of 554 yards) and completes 35 of a team record 60 attempts, all to no avail as the N.Y Jets defeat the Dolphins, 44-30, at Joe Robbie Stadium.
- Oct. 30 Shula Bowl III Head Coach Don Shula and his assistant head coach and son, David Shula, are on the opposite side of the field of Mike Shula, a coaches' assistant for Tampa Bay, as the Dolphins defeat the Bucs, 17-14, in Tampa Stadium.
- Dec. 12 Dan Marino becomes the first quarterback in NFL history to pass for over 4,000 yards four times in a career in the Dolphins' 37-31 win over Cleveland. He also throws for his 193rd career touchdown, setting a new Dolphin record and surpassing the total of former quarterback Bob Griese, who had previously held the mark. Marino tops the record that took Griese 14 seasons to accomplish in only six-plus seasons. Also, receiver Mark Clayton surpasses Nat Moore in the record books as he catches a pass in his 37th consecutive game.

- Jan. 22 Joe Robbie Stadium hosts Super Bowl XXIII only two-and-a-half years after its initial opening. San Francisco comes back in the final minutes of the game to defeat the Cincinnati Bengals, 20-16. The game marks the first time since Super Bowl XIII (January 21,1979) that the NFL's championship game is played in Miami.
- Jan. 23 Dolphin Linebackers Coach Chuck Studley resigns after five seasons with Miami.
- Jan. 25 Former Miami Hurricanes defensive coordinator Dave Wannstedt joins the Dolphins coaching staff as linebackers coach.
- Feb. 27 David Shula, the Dolphins' assistant head coach and passing game coordinator, and Dave Wannstedt, the team's linebackers coach, resign their respective positions to accept new posts with the Dallas Cowboys.
- March 1 George Hill is named the new linebackers coach for the Dolphins, while John Sandusky, the Dolphins' offensive line coach, is promoted to assistant head coach.
- March 6 Gary Stevens, formerly of the University of Miami, is named quarterbacks/pass offense coach for the Dolphins.
- May 15 Chuck Connor, the Dolphins director of player personnel for 11 seasons, announces his resignation to join the Atlanta Falcons as director of pro scouting.
- June 12 Tom Heckert, formerly a college scout with the Tampa Bay Buccaneers and Cleveland Browns, is named Miami's Director of College Scouting.
- Sept. 17 In Miami's 24-10 win at New England, Dan Marino throws his 200th career touchdown pass, becoming the 13th player in NFL history to throw for 200 TDs. It was just his 89th career game, and he reaches the 200 touchdown pass mark faster than any quarterback in NFL history.
- Oct. 8 In Miami's 13-10 overtime win vs. Cleveland, Dan Marino goes over 25,000 yards passing in his career, becoming the 25th player in NFL history to reach the 25,000 yards passing milestone. Marino also breaks Bob Griese's Dolphin team record of 25,092 career passing yards.

- Nov. 12 Pete Stoyanovich kicks a then-team-record 59-yard field goal in a 31-23 victory over the New York Jets, a kick that also tied the third longest field goal in NFL history at the time.
- Nov. 19 Miami defeats Dallas, 17-14, in Shula Bowl IV, as Don Shula extends his record to 4-0 in Shula vs. Shula contests. This time Shula was opposed by son Dave, the Assistant Head Coach of the Cowboys.
- Dec. 3 Dan Marino goes over 3,000 yards passing for the year in Miami's 26-21 loss at Kansas City. It was his sixth season passing for 3,000 yards and he ties Dan Fouts' NFL record of six 3,000 yard seasons.
- Dec. 24 The Dolphins are eliminated from playoff contention with a 27-24 loss to the Kansas City Chiefs in the season finale at Joe Robbie Stadium. The game is played in 40-degree weather, the coldest home game in the history of the Dolphins.

- Jan. 7 Joseph Robbie, founder and owner of the Dolphins and the driving force behind the construction of Joe Robbie Stadium, dies of respiratory failure at age 73.
- Jan. 12 The Miami Dolphins and Robbie Stadium Corporation undergo an organization realignment to ensure continued administration of both entities by the Robbie family. Tim Robbie becomes President of the Dolphins, Dan and Janet Robbie are named Executive Vice Presidents of the team, while Eddie Jones is named Executive Vice President and General Manager of the club. In addition, J. Michael Robbie is named Executive Vice President of Robbie Stadium Corporation.
- Jan. 19 Dolphin President Tim Robbie announces that the Dolphins have signed Don Shula to a three-year contract to remain as head coach.
- Jan. 27 Former Dolphins great Bob Griese is among a group of seven named to the Pro Football Hall of Fame. Griese becomes the fourth player in Miami history to earn the honor with induction scheduled for August 4.
- Feb. 7 Monte Clark, former San Francisco and Detroit Head Coach and Dolphin Assistant Coach, is named Miami's Director of Pro Personnel, while Charley Winner is given expanded duties and is named the club's Director of Player Personnel.
- March 7 H. Wayne Huizenga, Chairman of the Board and Chief Executive Officer of Blockbuster Video, purchases fifty percent of the Robbie Stadium Corporation (the parent company of Joe Robbie Stadium) as well as a fifteen percent limited partnership in the Miami Dolphins.
- Sept. 9 Sammie Smith rushes for an opening-day record 159 yards and a touchdown as the Dolphins break a five-year losing streak in season openers with a 27-24 win at the New England Patriots.
- Sept. 16 Team founder Joe Robbie is the first enshrinee on the "Dolphin Honor Roll" at Joe Robbie Stadium. The Dolphins record a 30-7 triumph over the Buffalo Bills, marking Don Shula's 200th career regular season win as the team's head coach.
- Oct. 18 In Miami's 17-10 win over the New England Patriots, Don Shula coaches in his 400th career regular season game as a head coach in the NFL.
- Nov. 19 During halftime of Miami's 13-10 loss to the Los Angeles Raiders, the team's four Hall of Fame enshrinees, Larry Csonka, Bob Griese, Jim Langer and Paul Warfield, are inducted into the "Dolphin Honor Roll."
- Nov. 25 Miami improves its record to 9-2 and clinches the team's first winning season since 1987 with a 30-13 win over the Cleveland Browns. Also, Dan Marino goes over 30,000 yards passing in his career, becoming the 11th player in NFL history to reach the 30,000-yard mark. It is just his 114th career game, and he reaches the 30,000-yard plateau faster than any quarterback in NFL history.
- Dec. 9 The Dolphins earn a 23-20 overtime win over the Philadelphia Eagles and clinch the team's first playoff berth since 1985.
- Dec. 16 In Miami's 24-17 win over the Seattle Seahawks, Dan Marino goes over 3,000 yards passing for the year. It is his seventh season passing for 3,000 yards and he ties Joe Montana's NFL record of seven 3,000-yard seasons.
- Dec. 19 Richmond Webb becomes the first rookie offensive tackle and second rookie offensive lineman overall to be selected to the NFL's annual Pro Bowl contest.
- Dec. 23 Dan Marino throws his 20th touchdown pass of the season in Miami's 24-14 loss at the Buffalo Bills. It is his eighth season with 20 or more touchdown passes and he ties Johnny Unitas' NFL record of eight 20-plus touchdown seasons.

#### 1991

 Jan. 5 – The Dolphins return to the playoffs after a four-year absence with a 17-16 win over the Kansas City Chiefs at Joe Robbie Stadium. In the contest, Pete Stoyanovich sets an NFL playoff record with a 58-yard field goal.

- Jan. 12 Miami drops a 44-34 playoff decision at the Buffalo Bills. The teams combine for 78 points the highest scoring non-overtime playoff game in history. The only higher scoring playoff game was Miami's 41-38 overtime loss to the San Diego Chargers on Jan. 2, 1982.
- Jan. 24 Monte Clark, the Dolphins director of pro personnel, announces his resignation.
- Jan. 27 Larry Csonka is named to the NFL's all-time Super Bowl Silver Anniversary team.
- Feb. 2 Richmond Webb is named NFL Rookie of the Year by The Sporting News.
- March 8 Mike Shula joins the Dolphins as a Coaches' Assistant.
- March 26 The Robbie Family and Wayne Huizenga purchase 107 acres of land adjacent to Joe Robbie Stadium for additional parking and future development.
- May 23 At the NFL owners meetings in Minneapolis, Joe Robbie Stadium is selected as the site for Super Bowl XXIX (1995).
- Aug. 3 The Dolphins make the longest road trip in team history as they travel 14,912 round-trip miles to Tokyo to battle the Los Angeles Raiders at the Tokyo Dome in American Bowl '91. Miami comes from behind to defeat the Raiders, 19-17, before 51,122 Japanese fans.
- Aug. 20 Dan Marino signs a five-year contract extension to remain as quarterback of the Miami Dolphins.
- Sept. 22 Don Shula captures the 300th win of his coaching career with Miami's 16-13 win over the Green Bay Packers. With career coaching win number 300, Shula joins the immortal George Halas (324 wins) as the only NFL coaches to win 300 or more games.
- Nov. 10 In Miami's 30-20 win over New England, both Mark Duper and Mark Clayton surpass Nat Moore's team record of 7,547 career receiving yards. Duper is the first to move past Moore with a 17-yard reception in the first quarter, while Clayton passes Moore with a 32-yard touchdown catch in the fourth quarter.
- Nov. 18 During halftime of Miami's 41-27 loss to the Buffalo Bills, former Dolphin great middle linebacker Nick Buoniconti is inducted into the Dolphin Honor Roll.
- Dec. 1 Dan Marino sets an NFL record as he goes over 3,000 yards passing in a season for the eighth time in his career in Miami's 33-14 win over Tampa Bay. Marino entered the 1991 campaign with seven such seasons and was tied with Joe Montana for the record.
- Dec. 9 Miami defeats Cincinnati 37-13 in Shula Bowl V as Don Shula extends his record to 5-0 in Shula vs. Shula contests. This time, Shula teamed with son Mike, a Dolphins coaches assistant, and was opposed by son David, the receivers coach for the Bengals. In the contest, Dan Marino sets an NFL record by throwing his 20th touchdown pass of the season. It is his ninth season with 20 or more touchdown passes. He entered 1991 with eight such seasons and was tied with Johnny Unitas for the record. Also, Mark Clayton breaks Nat Moore's team record for career TDs (75) and career receiving scores (74) with a 16-yard TD reception in the fourth quarter to give Clayton his 76th career score (75 catch, one punt return) and 75th receiving TD.
- Dec. 15 Pete Stoyanovich breaks Garo Yepremian's single-season team record of 28 field goals in Miami's 38-30 loss to the San Diego Chargers. Stoyanovich boots his 29th of the year with a 24-yarder in the first quarter. He would go on to hit on 31 field goals during the 1991 season which tied for the league high with Washington's Chip Lohmiller.
- Dec. 22 The Dolphins drop a 23-20 overtime decision to the New York Jets in a winner-takeall battle for the AFC's final wild card spot. Miami takes a 20-17 lead with just 44 seconds left in regulation on a one-yard scoring toss from Dan Marino to Ferrell Edmunds. However, the Jets move the ball and tie the game at 20-20 on a 44-yard field goal by Raul Allegre with no time left on the clock. New York wins the game in overtime on a 30-yard field goal by Allegre.

- Feb. 1 Former Dolphin All-Pro center Dwight Stephenson rejoins Miami as assistant offensive line coach.
- Feb. 3 Hall of Fame defensive tackle Joe Greene is named as the Dolphins' defensive line coach. Greene replaced Dan Sekanovich, who announced his resignation.
- May 20 Dolphins sign a long-term agreement to build a new training facility at Nova University in Davie, to be ready by the start of the 1993 training camp.
- June 1 Charley Winner announces his retirement as Miami's Director of Player Personnel. Winner, who had served 37 years in the NFL as a coach and administrator, originally joined the Dolphins in 1981.
- June 4 Tom Heckert is named as the Dolphins' Director of Player Personnel. Heckert had worked the previous three years as Miami's Director of College Scouting.
- June 12 Tom Braatz, a 27-year NFL executive with the Atlanta Falcons and Green Bay Packers, is named as Miami's Director of College Scouting.

- July 17 Don Shula signs a two-year contract extension to continue as the Dolphins' Head
   Coach through the 1994 season. The extension takes effect at the conclusion of Shula's current contract which expires following the 1992 season.
- Aug. 16 The Dolphins travel 9,908 round-trip miles and earn a 31-27 preseason win over the Denver Broncos before a crowd of 60,813 fans at Berlin's Olympic Stadium. The game marks the third time overall and second consecutive season that the Dolphins have travelled abroad to play a preseason contest and the win improves Miami's record to 3-0 in games played on foreign soil.
- Aug. 31 Miami's season opening contest, scheduled for September 6 at Joe Robbie Stadium against the New England Patriots, is rescheduled for October 18, the National Football League announces. The date change is made in the aftermath of Hurricane Andrew, which struck the South Florida area on August 25. Both teams originally were off that weekend, based on the NFL's 16-games-over-17-weeks schedule which allows each team one bye during the season. The Patriots and Dolphins will have their Open Week on September 6, which marks the beginning of the 1992 regular season.
- Sept. 29 The Dolphins dip into the free agent market and sign perennial all-pro tight end Keith Jackson, a week after a federal-court ruling in Minneapolis made a free agent of Jackson, in addition to Garin Veris, Webster Slaughter and D.J. Dozier.
- Oct. 4 In a 37-10 win over the Buffalo Bills at Rich Stadium, safety Louis Oliver records three interceptions and returns one of his INTs for a 103-yard touchdown. Oliver's return ties for the NFL's all-time longest interception return with a 103-yard return by San Diego's Vencie Glenn against Denver on November 29, 1987.
- Oct. 18 Dan Marino throws four touchdown passes as Miami earns a 38-17 win over the Patriots at Joe Robbie Stadium in a game that is rescheduled from September 6 due to the effects of Hurricane Andrew. Marino throws four-or-more touchdowns in a game for the 17th time in his career and ties the all-time NFL record for most career games with four or more touchdown passes with Johnny Unitas.
- Nov. 16 During halftime ceremonies of Miami's 26-20 loss to the Buffalo Bills, the 1972 Miami Dolphins team, holders of the only perfect season in NFL history and winners of Super Bowl VII, are honored and inducted into the Dolphin Honor Roll.
- Dec. 20 The Dolphins clinch the team's second trip to the playoffs in the last three seasons with a 19-17 come-from-behind win over the New York Jets at Joe Robbie Stadium. In the contest, Dolphins quarterback Dan Marino throws the 290th touchdown pass of his NFL career and ties Johnny Unitas for second place on the NFL's all-time touchdown pass list.
- Dec. 23 Dan Marino is named to his team-record seventh Pro Bowl team. He breaks the former team record of six Pro Bowl appearances which he shared with Bob Griese, Bob Kuechenberg and Jim Langer. In addition, Marino is named as a starter in the NFL's annual all-star game for the fifth time in his career and he ties the team record held by Jim Langer.
- Dec. 27 The Dolphins clinch the AFC East title with a 16-13 overtime win over the New England Patriots at Foxboro Stadium. Miami closes the regular season with an 11-5 record and coupled with Buffalo's 27-3 loss at Houston later in the day, the Dolphins win the team's first division championship since 1985. In addition, the win marks the 300th regular season victory of Dolphins' Head Coach Don Shula's coaching career.

- Jan. 10 The Dolphins earn a 31-0 win over the San Diego Chargers in the AFC Divisional Playoffs before a crowd of 71,224 at Joe Robbie Stadium. Miami's 31-point margin of victory is the largest by the team in a playoff game. The previous largest margin of victory in the post-season by the Dolphins was three 21-point wins as Miami had a 21-0 win over the Baltimore Colts on Jan. 2, 1972; a 34-13 win over the San Diego Chargers on Jan. 16, 1983; and a 31-10 win over the Seattle Seahawks on Dec. 29, 1984.
- Jan. 17 The 1992 season comes to a close. Miami suffers five turnovers (two interceptions and three fumbles) as the team drops a 29-10 decision to the Buffalo Bills in the AFC Championship contest before a crowd of 72,703 at Joe Robbie Stadium.
- Jan. 26 Kim Helton is named the team's offensive line coach. John Sandusky, who served as assistant head coach/offensive line, remains with the team as assistant head coach and assumes the responsibility of coaching the tight ends. In addition, assistant offensive line coach Dwight Stephenson resigns to pursue his interests in the construction and real estate business.
- Jan. 30 Former Dolphins great Larry Little is among a group of five named to the Pro Football Hall of Fame. The former Dolphins guard becomes the fifth player in Miami history to earn the honor, joining RB Larry Csonka, QB Bob Griese, C Jim Langer and WR Paul Warfield.
- Feb. 7 The Dolphin coaching staff leads the AFC to a 23-20 overtime win over the NFC in the Pro Bowl contest played in Honolulu, Hawaii.

- Feb. 11 Mike Shula resigns as a coaches assistant and is named as tight ends coach of the Chicago Bears.
- Feb. 22 Tony Nathan, who spent the past five years as a coaches' assistant on the Miami Dolphins coaching staff, is promoted to offensive backs coach. In addition, Carl Taseff, who served as the team's offensive backs coach since joining the Dolphins in 1970, will become more active in other areas of the football operation, including personnel scouting and evaluation, and will maintain a continued involvement in various coaching responsibilities.
- May 21 Kim Helton resigns as offensive line coach to become head coach at the University of Houston. John Sandusky, who served as offensive line coach from 1976-92, resumes his offensive line coaching responsibilities.
- June 1 Rich McGeorge is named as assistant offensive line/tight ends coach of the Dolphins.
- June 4 Dolphins hold last practice session at St. Thomas University, which had served as host to team's training facility since July 12, 1970.
- July 11 Ribbon cutting ceremonies officially open the Dolphins' new training facility on campus of Nova University in Davie, Fla.
- Sept. 12 Dan Marino surpasses the 40,000-yard passing mark during Miami's 24-14 loss to the N.Y. Jets. He joins Fran Tarkenton (47,003), Dan Fouts (43,040) and Johnny Unitas (40,239) as the only quarterbacks to gain 40,000 passing yards. Marino attains the 40,000-yard mark in only 153 regular-season games and accomplishes the feat faster than any QB in league history. The previous record for fastest ascent to 40,000 yards was 168 games by Dan Fouts.
- Oct. 10 Scott Mitchell comes off the bench and replaces an injured Dan Marino (torn right Achilles) and throws a pair of touchdown passes to lead the Dolphins to a 24-14 win at the Cleveland Browns. Mitchell enters the game just before halftime and completes 10 of 16 passes for 118 yards with two touchdowns and an interception. Mitchell is named as AFC Offensive Player of the Week for his performance against the Browns. Marino is placed on Injured Reserve on October 13 and misses the remainder of the season.
- Oct. 24 Dan Marino misses his first starting assignment in 145 consecutive non-replacement regular season games as Miami earns a 41-27 win over Indianapolis. The game marks the first-career NFL start at quarterback for Scott Mitchell as he hits on 12 of 19 passes for 190 yards with a touchdown. Mitchell becomes the eighth player to start at quarterback for the Dolphins since Don Shula was named head coach in 1970.
- Oct. 31 Don Shula wins the 324th game of his coaching career and ties George Halas for the all-time record for most wins by an NFL head coach as Miami earns a 30-10 win over the Kansas City Chiefs. Shula achieves the coaching milestone in his 31st year (482nd game) of his NFL coaching career as compared to 40 seasons (506 games) for Halas to accomplish the feat. On the field, Scott Mitchell throws for 344 yards and three touchdowns and becomes the first Dolphin quarterback other than Dan Marino to pass for over 300 yards and throw three or more touchdown passes since David Woodley gained 408 yards and threw three scores on October 25, 1981, at the Dallas Cowboys.
- Nov. 14 The Dolphins endure another quarterback injury as Scott Mitchell suffers a separated shoulder during Miami's 19-14 win at Philadelphia. The win enables Don Shula to record the 325th triumph of his coaching career as he becomes the winningest coach in NFL history surpassing George Halas. In the contest, Doug Pederson replaces Mitchell and enters the game in the third quarter with Miami trailing 14-13. He guides the Dolphins to a pair of field goals and the defense holds the Eagles scoreless in the second half to garner the victory.
- Nov. 25 The Dolphins post a come-from-behind 16-14 win over the defending and eventual Super Bowl champion Dallas Cowboys on Thanksgiving Day on a sleet covered field at Texas Stadium. Miami improves 3-0 on Thanksgiving as the team had posted victories at St. Louis (55-14 on November 24, 1977) and at Dallas (14-7 on November 22, 1973). In the contest, Miami trails 14-13 with just 15 seconds left in regulation and Pete Stoyanovich's 41-yard field goal attempt for the win is blocked by the Cowboys' Jimmie Jones. However, Dallas' Leon Lett attempts to pick up the loose ball and fumbles and Miami's Jeff Dellenbach recovers the ball on the one-yard line with three seconds remaining. Stoyanovich converts on his second chance and boots a 19-yard field goal on the game's final play to win the contest. The win improves Miami's record to an NFL best 9-2, but the team will fail to win another game during the remainder of the season.
- Dec. 13 During halftime ceremonies of Miami's 21-20 loss to Pittsburgh, former Dolphin great and Hall of Famer Larry Little is honored and inducted into the Dolphin Honor Roll.
- Dec. 14 Don Shula is named Sports Illustrated Sportsman of the Year. He is the first professional coach to receive the honor.

- Jan. 2 The Dolphins lose by a 33-27 count in overtime at New England. It is the fifth consecutive loss for the Dolphins and the team is eliminated from the playoffs later in the day as the Raiders rally from a 17-point deficit to win over Denver and qualify for the playoffs.
- Jan. 24 The trustees of the Miami Dolphins sign a definitive agreement with H. Wayne Huizenga to purchase the Robbie family's interests in the Dolphin franchise. The agreement also includes an option for Huizenga to purchase the Robbies' interest in Joe Robbie Stadium.
- Feb. 8 Joel Collier joins the Dolphins as a staff assistant, replacing Carl Taseff.
- March 16 John Gamble is named as the Dolphins' strength coach.
- March 23 The National Football League clubs approve transfer of the majority interests in the Miami Dolphins from the Robbie family to H. Wayne Huizenga at the annual league meetings in Orlando, Fla.
- May 6 Rick Weaver, who had served as play-by-play announcer for the Dolphins since 1970, announces his retirement at the club's annual awards dinner.
- June 28 H. Wayne Huizenga's purchase of the Robbie Family's remaining 85% of the Miami Dolphins as well as their 50% share of the Joe Robbie Stadium is finalized. The closing leaves Huizenga with 100% ownership of both the Dolphins and Stadium.
- July 21 H. Wayne Huizenga announces that he has entered into a new agreement with Head Coach Don Shula that extends through the 1996 season. Under the new contract extension, Shula assumes the position of Vice President/Head Coach, and also adds an ownership interest in the team.
- Sept. 4 After missing the final 11 games of the 1993 season with a torn right Achilles' tendon, Dan Marino returns to action as he throws for 473 yards and five touchdowns to lead the Dolphins to a 39-35 win over the New England Patriots at Joe Robbie Stadium. Marino sets an NFL record by throwing for four or more touchdown passes in a game for the 18th time in his career, breaking his tie with Johnny Unitas, and also throws the 300th touchdown pass of his career to join Fran Tarkenton (343 touchdowns) as the only quarterbacks in NFL history with 300-plus career touchdowns.
- Oct. 2 Shula Bowl VI makes sports history as it marks the first time in the history of the four major American professional sports (football, baseball, hockey and basketball) that a father and son battle as head coaches with Don Shula and the Dolphins taking on his son, Head Coach David Shula, and the Cincinnati Bengals. The elder Shula improves to 6-0 when coaching against teams which feature one of his sons as a coach or player as the Dolphins earn a 23-7 win over the Bengals.
- Nov. 13 Chicago's Kevin Butler boots a 40-yard field goal with 54 seconds left in regulation and James Williams deflects a Dolphins field goal attempt with just seven seconds remaining in the game to give the Bears a 17-14 win over the Dolphins in Shula Bowl VII. Miami Head Coach Don Shula battles his son and Bears tight ends coach Mike Shula in the contest and it marks the first time that the elder Shula lost a game in which one of his sons, David or Mike, were either players or assistant coaches on the opposing NFL team.
- Nov. 27 Quarterback Dan Marino makes history once again with his famous "Clock Play". With the Dolphins trailing the Jets by 18 points in the second half at the Meadowlands, Marino orchestrates a 28-point second-half outburst, including 22 straight to close the contest, as Miami claims a 28-24 victory. All four scores in the second half occur on Marino to Mark Ingram touchdown passes. The game winning points come on first-and-goal with just 22 seconds to play, when Marino approaches the line of scrimmage, appearing poised to clock the ball. However, he takes everyone in the stadium by surprise as he receives the snap, drops back and tosses an eight-yard touchdown pass to Ingram, who ties the Paul Warfield's single-game record of four touchdowns and 24 points, which Warfield achieved against Detroit on December 15, 1973.
- Dec. 7 Don Shula suffers a torn Achilles' tendon in his right leg and undergoes surgery on the injury on December 9 by Dr. Peter Indelicato and Dr. Dan Kanell. He misses a regular season practice for the first time in his 25 seasons with the team. Shula returns to practice on December 10 and coaches for the remainder of the season on a golf cart.
- Dec. 12 Bernie Parmalee rushes for 127 yards and scores a pair of touchdowns (one rushing and one receiving) as the Dolphins clinch a playoff spot with a 45-28 win over the Kansas City Chiefs at Joe Robbie Stadium. In the contest, Dolphins Head Coach Don Shula wins his 318th career regular season game and ties George Halas (318 regular season coaching wins) for the all-time record for most career regular season wins by an NFL coach. Center Dwight Stephenson is inducted into the Dolphin Honor Roll during halftime ceremonies.

- Dec. 25 The Dolphins earn a 27-20 win over the Detroit Lions and clinch the AFC East title. Miami and the New England Patriots both finish with 10-6 records, however the Dolphins win the division title by virtue of a two-game head-to-head sweep over New England during the 1994 season. Dolphins Head Coach Don Shula wins the 319th regular season game of his coaching career and surpasses George Halas (318 regular season coaching wins) for the all-time record for most career regular season wins by an NFL coach. Miami plays on Christmas Day for the second time in team history with the only other Christmas game for the Dolphins being the longest game in NFL history as Miami earned a 27-24 playoff win in double overtime at Kansas City on December 25, 1971.
- Dec. 27 Defensive tackle Tim Bowens is named NFL Defensive Rookie of the Year by the Associated Press. He becomes the first Dolphins player to win A.P.'s defensive rookie award since A.J. Duhe in 1977.
- Dec. 31 Dan Marino throws a pair of touchdown passes to lead the Dolphins to a 27-17 win in a First-Round playoff contest against the Kansas City Chiefs at Joe Robbie Stadium. The game is billed as Marino-Montana III and the duel between the two future Hall of Famers lives up to its pregame hype. Marino completes 22 of 29 passes for 257 yards with two touchdowns and no interceptions and Montana counters by hitting on 26 of 37 passes for 314 yards with two scores and an interception. Marino sets an NFL playoff record as he throws for a touchdown pass in his 11th consecutive post-season game and moves past a tie with Montana (San Francisco/ Kansas City) and Ken Stabler (Oakland) for the longest all-time streak in NFL post-season history.

- Jan. 9 Natrone Means rushes for 139 yards and a touchdown to lead the San Diego Chargers to a 22-21 win over the Miami Dolphins in an AFC Divisional Playoff contest at Jack Murphy Stadium. San Diego took a 22-21 lead with just 35 seconds left in regulation as Stan Humphries threw an eight-yard touchdown pass to wide receiver Mark Seay. The Dolphins had one final chance to win the game as Dan Marino drove the team to the Chargers' 30-yard line but Pete Stoyanovich's 48-yard field goal attempt with eight seconds left was wide right.
- Jan. 18 Assistant head coach/offensive line John Sandusky announces his retirement. A veteran of over three decades of NFL coaching (he concluded his 36th season in 1994), Sandusky was one of only two coaches to serve as offensive line coach on a Don Shula coached team. Sandusky was offensive line coach with the Colts (1963-69) and Dolphins (1976-94) under Shula, while Monte Clark coached the offensive line with the Dolphins under Shula from 1970-75.
- Feb. 6 Monte Clark is named as the team's offensive line coach. Clark enters his third tour of duty with the Dolphins, re-joining the team after having served as head offensive line coach at Stanford University during 1993-94.
- Feb. 9 Dolphins Executive Vice President and General Manager Eddie Jones signs a twoyear contract to remain in that capacity through the 1996 season.
- May 19 The Miami Dolphins sign a two-year agreement with WCMQ radio (1210 AM) to be the Spanish radio outlet for Dolphins games. WCMQ replaces WQBA radio, which had been the team's Spanish station for the previous 13 seasons.
- Sept. 3 The Dolphins open the season with an explosive offensive display in a 52-15 win over the N.Y. Jets at Joe Robbie Stadium. The 52 points are the second-highest single-game total in team history (behind 55 points at St. Louis on November 24, 1977). In addition, the game is played in 94-degree weather, making it the warmest home game in team history.
- Oct. 1 The Shula coaching family again makes sports history as father and son battle as head coaches with Don Shula and the Dolphins taking on his son, Head Coach David Shula, and the Cincinnati Bengals. The elder Shula improves to 7-1 when coaching against teams which feature one of his sons as a coach or player with a 26-23 win at the Bengals.
- Oct. 8 Dan Marino passes Fran Tarkenton (3,686 completions) to become the NFL's all-time leader in career pass completions with a six-yard toss to fullback Keith Byars during the Dolphins' 27-24 overtime loss at Joe Robbie Stadium.
- Nov. 12 Dan Marino becomes the NFL's all-time career passing yardage leader as he jumps past Fran Tarkenton (47,003 career yards) with a nine-yard pass to Irving Fryar in the first quarter of the Dolphins' 34-17 loss to the New England Patriots at Joe Robbie Stadium.
- Nov. 26 Dan Marino tosses a six-yard touchdown pass to fullback Keith Byars with 1:03 remaining in the first half for his 343rd career scoring pass and becomes the NFL's all-time touchdown pass leader (surpassing Fran Tarkenton's 342 TDs) during Miami's 36-28 loss at Indianapolis.

- Dec. 11 Guard/Tackle Bob Kuechenberg is inducted into the Dolphin Honor Roll during halftime ceremonies of Miami's 13-6 win over Kansas City at Joe Robbio Stadium. In the contest, Dan Marino breaks the last of Fran Tarkenton's major passing records (6,467 career attempts) with a pass attempt to wide receiver Randal Hill in the fourth quarter.
- Dec. 24 The Dolphins post a 41-22 win at St. Louis to finish the regular season with a 9-7 record. The team clinches a playoff berth for the second consecutive season later in the day as the Denver Broncos come from behind late in the contest to win at Oakland and eliminate the Raiders from playoff consideration. Miami's win marks the 347th and final victory in the illustrious head coaching career of Don Shula.
- Dec. 30 Miami's season ends following a 37-22 loss in an AFC First-Round Playoff Contest in Buffalo. The game is an offensive shootout as the teams combine for an NFL post-season record of 1,038 yards. Dan Marino leads the Dolphins by completing 33 of a career-high 64 pass attempts for 422 yards and a pair of scores, while WR O.J. McDuffie sets team playoff records with 11 catches for 154 yards. The game marks the final contest in Head Coach Don Shula's career.

- Jan. 5 Don Shula, the winningest coach in the history of the NFL, moves from his role as head coach of the team as he assumes another role within the Dolphins organization. He continues to serve as a partner to owner H. Wayne Huizenga and becomes Vice Chairman of the Board of Directors in addition to his status as a part-owner of the team. Shula leaves the sidelines with an overall record 347-173-6 in his 33 years as a head coach, including the last 26 years with the Dolphins (1970-95). He won Super Bowl titles with Miami in 1972 and 1973, posting a combined 32-2 record in those two seasons, and his 1972 team went 17-0, the only undefeated season in NFL annals.
- Jan. 11 Jimmy Johnson signs a four-year contract to become head coach of the Dolphins, becoming the third head coach in club history, joining George Wilson (1966-69) and Don Shula (1970-95). Johnson joins the team with one of the most successful coaching records in football on both the professional and collegiate levels before spending the previous two years as an NFL analyst for FOX Sports. He is the first head coach in football history to win both a Super Bowl title (Dallas, 1992 and 1993) and a national collegiate championship (University of Miami, 1987).
- Jan. 16 Dolphins owner H. Wayne Huizenga announces that Eddie Jones has been named President and Chief Operating Officer of the team, and Jimmy Johnson has been named as the club's General Manager/Head Coach. Jones had spent the last six seasons with the team as the club's Executive Vice President and General Manager.
- Jan. 17 The Dolphins name Cary Godette (defensive line), Pat Jones (tight ends) and Bill Lewis (defense nickel package) to the coaching staff. Prior to joining the Dolphins, Godette, who replaces Joe Greene, had served as defensive line coach for the Carolina Panthers in 1995, Jones was head coach at Oklahoma State University from 1984-94, and Lewis was head coach at Georgia Tech University from 1992-94.
- Jan. 19 Kippy Brown joins the Dolphins coaching staff as running backs coach, replacing Tony Nathan. Brown had served as running backs coach with the Tampa Bay Buccaneers (1995) and N.Y. Jets (1990-92).
- Jan. 24 Bob Ackles is named as the Dolphins Director of Football Operations. Ackles joins the team after serving as Director of Football Administration for the Philadelphia Eagles in 1995 and working three years with the Arizona Cardinals as Director of College Scouting (1992-93) and Assistant General Manager (1994).
- Feb. 16 The Dolphins name Larry Beightol as assistant head coach/offensive line, replacing Monte Clark. In addition to his coaching the offensive line, Beightol also assumes additional administrative responsibilities involving the entire football staff. Beightol joins the Dolphins after having served as offensive line coach with the Houston Oilers (1995), N.Y. Jets (1990-94), San Diego Chargers (1989), Tampa Bay Buccaneers (1987-88) and Atlanta Falcons (1985-86).
- March 1 The Dolphins name Kevin O'Neill as head athletic trainer and Brad Roll as assistant strength and conditioning coach.
- April 23 Dan Marino, who broke every significant career passing record in NFL history during the 1995 season, signs a three-year contract through the 1998 season to remain as quarterback of the Miami Dolphins.
- Aug. 26 Pro Player, a sports apparel company, enters into a 10-year agreement with Joe Robbie Stadium, home of the Dolphins since 1987, to re-name the stadium Pro Player Park. The deal is worth \$2 million annually over the term of the contract.
- Sept. 1 The Dolphins defeat the New England Patriots, 24-10, at Pro Player Park, in Jimmy Johnson's debut as head coach. Of the three head coaches in team history, Johnson is the only one to record a victory in his initial game. Also, rookie running back Karim

Abdul-Jabbar rushes for 115 yards and a TD on 26 carries in Miami's victory over the Patriots, the first Dolphin rookie since Sammie Smith on November 5, 1989, against Indianapolis to rush for 100 yards. He also becomes the first player in Dolphins history to rush for 100 yards in his NFL debut.

- Sept. 10 Pro Player Park is re-named Pro Player Stadium.
- Sept. 15 On his 35th birthday, quarterback Dan Marino throws for 257 yards and three touchdowns as the Dolphins defeat the New York Jets, 36-27, at Pro Player Stadium. One of the scoring passes is a 74-yard strike to rookie fullback Stanley Pritchett, the longest completion to a Dolphins running back in team history.
- Oct. 27 Quarterback Dan Marino plays in his 191st regular season game, against Dallas at Pro Player Stadium. In the process, he breaks Bob Kuechenberg's club career record for regular season games played of 190. The game is witnessed by 75,651 fans, the highest attendance figure in Pro Player Stadium history. The previous high was 75,129 for Super Bowl XXIII between San Francisco and Cincinnati on January 22, 1989. The former record for a Dolphins game was 73,080 for a November 20, 1995 contest against San Francisco.
- Oct. 29 WQAM Radio (560 AM) signs a five-year contract for broadcast rights to the Dolphins, Florida Marlins and Florida Panthers. Dolphins football will be aired on WQAM beginning in the 1997 season and through the year 2001. The Dolphins' flagship station had been WIOD Radio since the team's inception in 1966.
- Oct. 31 At the NFL fall meetings in New Orleans, the league awards the 1999 Super Bowl to the city of Miami. The game will be played at Pro Player Stadium.
- Nov. 10 A 36-yard completion to O.J. McDuffie in the second quarter puts quarterback Dan Marino over the 50,000-yard mark for his career, the first quarterback in NFL history to reach that plateau. His eight-yard completion to Fred Barnett in the second quarter is the 4,000th completion of Marino's career, also making him the first quarterback in league history to achieve that feat. These accomplishments occur in a 37-13 victory over Indianapolis at Pro Player Stadium.
- Nov. 25 At halftime of a 24-17 loss to the Pittsburgh Steelers on Monday Night Football at Pro Player Stadium, former Head Coach Don Shula is inducted into the Dolphin Honor Roll.

- Jan. 14 Miami Dolphins unveil a modified team logo and new uniforms for the 1997 season. The basic logo and team colors remain the same. The sunburst on the logo is more prominently displayed with the elimination of the hashmarks around the sun's perimeters, while the dolphin's features are accentuated by navy highlights. The home and road jerseys added a script "Dolphins" below the collar, and several subtle accents were added to the uniform to highlight and strengthen the team's traditional colors.
- Jan. 25 Former head coach Don Shula (1970-95), the NFL's all-time winningest coach with 347 victories, is selected for induction into the Pro Football Hall of Fame in Canton, Ohio.
- March 11 At the NFL spring meetings in Palm Desert, Calif., the NFL Owners approve limited cross ownership, finalizing H. Wayne Huizenga's ownership of the Dolphins.
- March 21 Eddie Jones signs a two-year contract extension, which runs through 1998, to remain as the team's president and chief operating officer.
- April 17 Les Koenning, wide receivers coach at Texas A&M the previous three seasons, is named as an offensive assistant.
- April 18 The Dolphins unveil the first "official" mascot in team history during a press conference at the team's training facility. He makes his public debut on April 19 at the team's Draft Day party at Pro Player Stadium.
- June 3 Doug Blevins is named as the team's kicking coach.
- June 4 "T.D." is picked as the name of the Dolphins official team mascot, it is announced at
  the team's annual Awards Banquet. Sarah Fernandez and her two sons, Nelson and
  Vincent, win the "Name the Mascot" contest, and receive two tickets to Super Bowl
  XXXII in San Diego.
- June 13 Dan Marino signs a one-year contract extension through the 1999 season.
- July 26 Don Shula becomes the sixth former Dolphin to be enshrined into the Pro Football Hall of Fame in Canton, Ohio.
- Aug. 4 The Dolphins travel to Mexico City and earn a 38-19 preseason win over the Denver Broncos before a crowd of 104,629 fans at Estadio Guillermo Canedo. The attendance is the most to ever witness a Dolphins game, surpassing the previous high of 103,667 that saw Miami's 27-17 loss to the Washington Redskins in Super Bowl XVII on January 30, 1983, in the Rose Bowl. The game marks the fourth time overall that the Dolphins have travelled abroad to play a preseason contest and the

win improves Miami's record to 4-0 in games played on foreign soil. Miami's previous American Bowl games had been in London (1988), Tokyo (1991) and Berlin (1992). The Dolphins became the first NFL team to win four American Bowl contests, and they also became the first team to win an American Bowl matchup in each of the three continents in which the games have been played.

- Aug. 31 The Dolphins defeat the Indianapolis Colts, 16-10, at Pro Player Stadium in their 1997 season-opener. It's the Dolphins' first-ever regular season game in the month of August. It also marks their sixth consecutive opening-day victory.
- Oct. 5 The Dolphins defeat the Kansas City Chiefs, 17-14, at Pro Player Stadium, marking the 300th victory in franchise history, including playoffs. The Dolphins become the second team from the old AFL to reach the 300-win plateau. The Oakland Raiders were the first.
- Oct. 27 After the Dolphins built a 33-18 fourth-quarter lead, the Chicago Bears storm back for 18 unanswered points, including a Jeff Jaeger 35-yard field goal with 5:35 remaining in overtime, to come away with a 36-33 victory on a Monday night at Pro Player Stadium. It equaled the fourth-largest comeback win ever against Miami. The game originally was scheduled to be played on Sunday, October 26, but was pushed back due to Game 7 of the Marlins-Indians World Series.
- Dec. 14 The Dolphins are shut out, 41-0, by the Indianapolis Colts in the RCA Dome. The shutout snaps a streak of 162 consecutive games the second longest active streak in the NFL at the time in which the Dolphins had scored. The last time Miami had been held scoreless was on November 29, 1987, in a 27-0 loss at the Buffalo Bills.
- Dec. 22 In the season finale against New England at Pro Player Stadium, left tackle Richmond Webb starts his 110th consecutive regular season game, a new Dolphins record. His 109 straight starts were tied with Jim Langer. The Patriots win the game, 14-12, giving New England the AFC East title. A win by the Dolphins would have made them AFC East champions, but instead they enter the playoffs as a Wild Card team where they must go on the road to face the Patriots the following week, a 17-3 Dolphins loss on December 28.

#### 1998

- Jan. 24 Former Dolphins center Dwight Stephenson (1980-87) is among a group of five who are elected into the Pro Football Hall of Fame.
- Feb. 11 Dolphins Head Coach Jimmy Johnson announces changes to the team's coaching staff: Kippy Brown, the Dolphins' running backs coach for the last two years, is named as offensive coordinator, replacing Gary Stevens; Larry Seiple, formerly the club's wide receiver coach, handles the quarterbacks; Joel Collier, a defensive assistant since 1994, coaches the running backs; Robert Ford, tight ends coach with the Dallas Cowboys since 1991, takes over as Miami's wide receivers coach; and Randy Shannon, an assistant at the University of Miami (Fla.), serves as a defensive assistant on the staff.
- March 23 Jimmy Johnson signs a one-year contract extension to remain the Dolphins General Manager and Head Coach through the year 2000. Johnson originally signed a four-year contract with the club on January 21, 1996.
- Aug. 1 Center Dwight Stephenson becomes the seventh former Dolphin to be enshrined into the Pro Football Hall of Fame in Canton, Ohio. He is inducted along with Anthony Muñoz, Mike Singletary, Tommy McDonald and Paul Krause.
- Nov. 29 In a 30-10 victory over the New Orleans Saints at Pro Player Stadium, quarterback Dan Marino throws three touchdown passes, all to O.J. McDuffie. The second one, a seven-yard strike in the fourth quarter, the 400th TD pass of Marino's career, the first quarterback in NFL history ever to reach that plateau.
- Dec. 21 The Dolphins record a 31-21 victory over the Denver Broncos at Pro Player Stadium in front of an ABC Monday Night Football audience. The win is Miami's 34th on Monday night, as they surpass Oakland as the winningest team in MNF history.
- Dec. 27 In a season-ending 38-16 loss to the Falcons in Atlanta, wide receiver O.J. McDuffie catches five passes for 82 yards. His second reception of the afternoon, a 28-yard catch in the second quarter, is his 87th of the season, surpassing Mark Clayton (86 in 1988) as the Dolphins' single-season reception leader. McDuffie finishes the year with an NFL-high 90 receptions, the first Dolphin ever to lead the league in this category.

- Jan. 2 The Dolphins defeat the Buffalo Bills, 24-17, in an AFC First-Round Playoff game at Pro Player Stadium. It represents Miami's first playoff win since December 31, 1994, when they posted a 27-17 victory over the Kansas City Chiefs in a First-Round contest at Pro Player Stadium.
- Jan. 14 Dave Wannstedt, head coach with the Chicago Bears from 1993-98, is named the Dolphins' assistant head coach.

- Jan. 21 Paul Boudreau is named offensive line coach.
- March 2 Eddie Jones signs a three-contract to remain as the team's President and Chief Operating Officer.
- June 15 Dan Marino signs a two-year contract extension through 2001.
- Sept. 13 The Dolphins defeat the two-time defending Super Bowl champion Denver Broncos, 38-21, in a season-opening Monday night game at Mile High Stadium. The win was the 300th during the regular season in Dolphins history.
- Oct. 10 The Dolphins set a franchise record by posting 25 fourth-quarter points, and in the process erase a pair of nine-point deficits to earn a 34-31 triumph over the Colts at the RCA Dome. Quarterback Dan Marino throws a pair of touchdowns in the final period, including a two-yard strike to Oronde Gadsden with 27 seconds to play, lifting Miami to victory. It marks the 35th time in Marino's career that he has led the Dolphins back from a fourth-quarter deficit for a win.
- Oct. 17 Dan Marino completes an eight-yard pass to Tony Martin in the first quarter against the New England Patriots at Foxboro Stadium. The completion, the first and only one of the game for Marino, puts him over the 60,000-yard passing plateau for his career, the only quarterback in NFL history to attain that mark. Marino leaves the game following the next series with a shoulder injury, forcing him to miss the next five contests. Damon Huard relieves Marino with the Dolphins trailing 7-0. After his first attempt in picked off and returned for a touchdown by Ty Law, Huard goes on to complete 24 of 42 passes for 240 yards with two touchdowns in leading the Dolphins to a 31-30 victory. The gamewinning points occur on a five-yard TD pass to Stanley Pritchett with 23 seconds remaining in the game. The Dolphins become the first team in NFL history to win back-to-back road games when trailing by seven or more points after the third quarter.
- Dec. 5 Former wide receiver Nat Moore becomes the 12th member of the Dolphin Honor Roll during halftime ceremonies against the Indianapolis Colts at Pro Player Stadium.
- Dec. 12 Kicker Olindo Mare accounts for two field goals against the Jets at the Meadowlands.
   His first field goal of the game, a 24-yarder, was his 32nd of the season, breaking Pete Stoyanovich's club single-season records of 31, which Stoyanovich had set in 1991.
- Dec. 21 Cornerback Sam Madison, kicker Olindo Mare and linebacker Zach Thomas are named to the AFC Pro Bowl squad, the first selection for all three. Madison becomes the first cornerback in team history to be voted to the Pro Bowl squad.
- Dec. 27 Kicker Olindo Mare boots a 37-yard field goal against the Jets in a Monday night gam at Pro Player Stadium. The field goal was his 38th of the season, as he became the NFL's single-season field goal leader, surpassing John Kasay, who had amassed 37 field goals with Carolina in 1996. Mare would finish the season with 39 field goals.

- Jan. 9 The Dolphins defeat the Seattle Seahawks, 20-17, in an AFC First-Round Playoff game at the Kingdome, the final football game at the stadium. The win is Miami's first road playoff victory since they defeated the Pittsburgh Steelers in the 1972 AFC Championship Game at Three Rivers Stadium. Quarterback Dan Marino completes 17 of 30 passes for 196 yards with one touchdown and no interceptions in the victory, in which he guides a late drive that leads to the game-winning touchdown with 4:48 remaining.
- Jan. 15 The Dolphins drop a 62-7 decision to the Jacksonville Jaguars in an AFC Divisional Playoff game at ALLTEL Stadium. The contest is the final one in the playing career of quarterback Dan Marino and coaching career of Jimmy Johnson.
- Jan. 16 Jimmy Johnson, the Dolphins' General Manager/Head Coach since 1996, retires. Dave Wannstedt, the team's Assistant Head Coach in 1999, is named Head Coach.
- Jan. 24 Jim Bates is named defensive coordinator, replacing George Hill. Clarence Brooks is named defensive line coach, replacing Cary Godette.
- Feb. 1 Chan Gailey, the Head Coach with the Dallas Cowboys from 1998-99, is named offensive coordinator, replacing Kippy Brown. Randy Shannon, a defensive assistant with the Dolphins from 1998-99, is promoted to linebackers coach.
- Feb. 7 Mike Shula, the offensive coordinator with the Tampa Bay Buccaneers from 1996-99, re-joins the Dolphins as quarterbacks coach, replacing Larry Seiple. Shula previously had served as an assistant on Miami's coaching staff from 1991-92. Judd Garrett is named as an offensive assistant, and Robert Nunn is named as a defensive assistant.
- Feb. 10 Quarterback Dan Marino, the Dolphins' first-round draft choice in 1983 and the NFL's all-time leading passer, voids the final two years of his contract, thus becoming a free agent.
- Mar. 13 Dan Marino announces his retirement from professional football.

- Apr. 14 The Dolphins unveil Dan Marino's permanent encased locker at the team's Nova Southeastern University training facility, the first of its kind in club history.
- May 3 The Dolphins name Rick Spielman as Vice President-Player Personnel. Spielman had served as Director of Pro Personnel with the Chicago Bears since 1997.
- June 12 Huizenga Holdings, Inc., the private company that represents many of the non-publicly traded business interests of the Huizenga family, announces that it retained the investment banking firm of Morgan Stanley Dean Whitter to explore strategic alternatives regarding the financial structure of the Miami Dolphins and Pro Player Stadium. Alternatives include the potential of additional investors in the team and the stadium, as well as naming rights for the stadium.
- Aug. 21 The portion of N.W. 199 Street in front of Pro Player Stadium is re-named "Dan Marino Boulevard." The new address for the Dolphins' home becomes 2269 Dan Marino Boulevard.
- Aug. 23 More than 50,000 fans show up at Pro Player Stadium for the public tribute to Dan Marino. The night's festivities include appearances by the five other members of the famed quarterback "Class of '83" John Elway, Jim Kelly, Todd Blackledge, Tony Eason and Ken O'Brien as well as former Dolphins Head Coach Don Shula and former Steelers quarterback Terry Bradshaw. The band "Hootie and the Blowfish" provide the musical entertainment, while the four-hour event concludes with a gala fireworks display.
- Sept. 3 Jay Fiedler opens at quarterback in the Dolphins' season-opener against Seattle at Pro Player Stadium. Fiedler is the first quarterback to start on opening day for the Dolphins other than Dan Marino since 1983. Fiedler completes 15 of 24 passes for 134 yards with one touchdown and no interceptions in the Dolphins' 23-0 win, the third shutout victory on opening day in franchise history and the first since 1983.
- Sept. 17 The Dolphins defeat the eventual Super Bowl champion Baltimore Ravens, 19-6, in a game that was played through a steady rain at Pro Player Stadium. At halftime of the game, former quarterback Dan Marino has his jersey No. 13 retired, the second Dolphin ever to receive that honor. He also becomes the 13th member of the Dolphin Honor Roll.
- Oct. 23 On a Monday night at the Meadowlands, the Dolphins hold a commanding 30-7 fourth-quarter lead over the New York Jets. The Jets, however, post 30 of the 37 points scored in the fourth quarter to send the game into overtime, where John Hall ends the four hour, ten minute epic with a 40-yard field goal, 6:47 into the extra period. It is the largest comeback win ever against the Dolphins, while it also marks the longest game in the history of Monday Night Football.
- Dec. 24 The Dolphins earn a 27-24 victory over the Patriots on Christmas Eve at Foxboro Stadium to claim the 12th AFC East title in club history and the first since 1994. Thirty-five minutes following the apparent conclusion of the game, both teams are summoned back onto the field after it is determined that three seconds still remain with the Patriots having the ball at their own 40. Michael Bishop's final pass attempt of the game falls incomplete at about the Dolphins' 25.
- Dec. 30 The Dolphins erase a 14-0 third-quarter deficit by scoring 23 of the next 26 points en route to a 23-17 overtime win against the Colts in an AFC First-Round Playoff game at Pro Player Stadium. It marks the second-largest comeback win in Dolphins postseason annals. The winning points are scored on a 17-yard run by running back Lamar Smith with 3:34 to play in the first overtime. It caps a day in which Smith set an NFL playoff record with 40 rushing attempts. His 209 rushing yards is the second-highest figure in NFL playoff history and the most-ever by a Dolphin (regular season or postseason) at the time.

- Jan. 6 The Raiders defeat the Dolphins, 27-0, in a Divisional Playoff game in Oakland. It is
  the first time that Miami has been shutout in 38 postseason contests.
- Jan. 15 Keith Armstrong is named special teams coach and Tony Wise is hired as offensive line coach.
- Jan. 27 Former linebacker Nick Buoniconti, who anchored Miami's "No-Name" defense, leading the Dolphins to two straight Super Bowl victories, becomes the eighth former Dolphin to be elected into the Pro Football Hall of Fame, and the first defensive player.
- Feb. 2 Head Coach Dave Wannstedt signs a one-year contract extension through the 2003 season.
- Mar. 1 Bob Sanders is named linebackers coach, replacing Randy Shannon, who became the defensive coordinator at the University of Miami.
- May 9 Vice President of Player Personnel Rick Spielman signs a one-year contract extension through the 2003 season. In addition, Ron Labadie is promoted to Director of

- College Scouting, after serving as the Dolphins' midwest scout since 1990. Tom Braatz, the team's Director of College Scouting since 1992, is named as a scout, and John Crea is named as the Dolphins' midwest area scout.
- June 4 George Paton is named Director of Pro Personnel, replacing Tom Heckert, Jr., who was named Director of Player Personnel with the Philadelphia Eagles.
- Aug. 4 Former linebacker Nick Buoniconti is inducted into the Pro Football Hall of Fame, the eighth Dolphin and first defensive player to earn that honor.
- Sept. 13 In the wake of the September 11 terrorist attacks, the NFL announces that it will cancel games for the weekend of September 16-17. The Dolphins game against the Buffalo Bills at Pro Player Stadium is re-scheduled for Sunday, January 6.
- Dec. 10 The Dolphins earn a resounding 41-6 victory over the Indianapolis Colts on a Monday night at Pro Player Stadium, the last game that these two teams would play as AFC East opponents, prior to realignment in 2002. For the Dolphins, it is their 36th victory on Monday Night Football, as they surpass San Francisco as the winningest team in MNF history.
- Dec. 16 The Dolphins are handed a 21-0 shutout by the San Francisco 49ers at 3Com Park.
  Coupled with their 24-0 loss to the Jets at Pro Player Stadium on November 18, it
  marks just the third time in franchise history and the first time since 1970 that the
  Dolphins suffer two shutout losses in the same season.
- Dec. 22 Playing their third game in 13 days, the Dolphins drop a 20-13 decision to the New England Patriots in the last regular season game ever played at Foxboro Stadium.
- Dec. 30 With a 21-14 win over Atlanta at Pro Player Stadium, the Dolphins clinch their fifth playoff appearance in a row, as they become the only NFL team to reach the postseason in each of these five years, a span ranging from 1997-01.

- Jan. 6 In a game that was originally scheduled to be played on September 16, but cancelled because of terrorist attacks, the Dolphins clinch a home First-Round Playoff game with a 34-7 season ending win over Buffalo, just the fourth time in team history that the Dolphins have played a regular season game in the month of January. On the game's final play, Brock Marion picks off a Travis Brown pass and races 100 yards for a touchdown, as the Dolphins establish a club single-season record for interception returns for touchdowns (five) and defensive touchdowns (six).
- Jan. 28 Bryan Wiedmeier is promoted to Executive Vice President and Chief Operating
   Officer and Rick Spielman is promoted to Senior Vice President Football
   Operations/Player Personnel.
- Feb. 5 The Dolphins name Norv Turner as their Assistant Head Coach/Offensive Coordinator, taking over from Chan Gailey, who had been named Head Coach at Georgia Tech. In addition to serving as Head Coach with the Washington Redskins from 1994-00, Turner also was the offensive coordinator with both Dallas (1991-93) and San Diego (2001).
- Feb. 13 Head Coach Dave Wannstedt signs a one-year contract extension through the 2004 season.
- March 14 The Dolphins and WQAM Radio sign a new two-year contract for the station to continue to serve as the team's flagship through 2003.
- June 5 At the team's annual Kickoff Banquet, President Eddie Jones announces that former running back Larry Csonka will have his uniform jersey No. 39 retired during halftime ceremonies of the Dolphins' December 9 game against Chicago at Pro Player Stadium. Csonka will become the third player to receive this honor, joining QB Bob Griese (No. 12 on May 6, 1982) and QB Dan Marino (No. 13 on September 17, 2000).
- Sept. 8 The Dolphins record their 11th consecutive opening day victory with a 49-21 decision over the Detroit Lions at Pro Player Stadium. Making his Dolphins debut, RB Ricky Williams rushes for 111 yards and two touchdowns on 20 carries, the fifth-highest rushing total by a player in his initial appearance as a Dolphin.
- Sept. 22 The Dolphins snap an eight-game losing streak to the Jets with a convincing 30-3 win at Pro Player Stadium. The victory also marks the Dolphins' 17th straight at home during the regular season in the months of August/September. Ricky Williams rushes for 151 yards and a touchdown on 24 attempts, becoming the first player in team history to amass three straight 100-yard rushing games. Coupled with his 132-yard effort the previous week at Indianapolis, his two-game rushing total of 283 yards sets a new Dolphins record, surpassing the old mark of 273, which had been held by Bernie Parmalee since 1994. Williams will go on to break this two-game record three subsequent times during the course of the season.
- Oct. 13 In their first of four prime-time appearances of the year, the Dolphins register a 24-22 win over the Denver Broncos in their first-ever visit to INVESCO Field at Mile High. Jason Elam's 55-yard field goal with 45 seconds to play gives Denver a 22-21 lead.

- Olindo Mare counters with a 53-yarder with six seconds remaining to lift the Dolphins to the victory. It marks the first time in NFL history that a kicker from each team has accounted for a field goal of 50 yards or longer with less than a minute to play in a game.
- Nov. 24 Ricky Williams establishes a new club single-season standard with his sixth 100-yard rushing game of the season with a 143-yard, two-touchdown effort in a 30-3 victory over San Diego at Pro Player Stadium. He breaks the old mark of five, which was first set by Delvin Williams in 1978.
- Dec. 1 Ricky Williams further etches his name into the Dolphins' record book when he rushes for 228 yards and two touchdowns on 27 carries in a 38-21 loss to the Bills in Buffalo. This single-game total surpasses the previous record of 209 yards, set by Lamar Smith in a 2000 First-Round Playoff victory over Indianapolis. In the process, Williams also surpasses Delvin Williams' club single-season record of 1,258 yards, achieved in 1978. In addition, with Williams overtaking the 1,200-yard rushing mark, the conditional third-round draft choice in 2003 that the Dolphins sent to the Saints in the trade for Williams on March 8, now becomes a second-round pick.
- Dec. 9 In a 27-9 victory over the Chicago Bears in a Monday night game at Pro Player Stadium, Ricky Williams becomes just the third player (fourth time) in NFL history to amass back-to-back 200-yard rushing games, as he runs for 216 yards and two touchdowns on 31 carries. He joins Hall of Famers O.J. Simpson (1973, 1976) and Earl Campbell (1980) as the only players to achieve this feat. His two-game rushing total of 444 yards is the fourth-most in NFL annals, while his 587 yards over the threegame span is third-most in league history. In the process, he breaks his own club record with his fourth consecutive 100-yard rushing performance. It also represents his fourth straight game with a pair of rushing scores. His total for the game gives him 1,500 yards for the season, as the second-round draft choice that the Saints get from the Dolphins as part of the trade now becomes a first-rounder in '03. At halftime of the game, former FB Larry Csonka has his jersey No. 39 retired, just the third Dolphin ever to receive that honor, joining quarterbacks Bob Griese (No. 12) and Dan Marino (No. 13).
- Dec. 21 Jason Taylor is credited with 1.5 sacks as he ties Bill Stanfill's club single-season record for sacks with 18.5, during the game against the Vikings at the Hubert H. Humphrey Metrodome. Taylor also extends his streak of consecutive games with a sack to eight. That streak will come to an end in the season finale the following week as he is shut out by the Patriots. Taylor's sack total leads the NFL in 2002, as he becomes the first Dolphin ever to achieve that feat.
- Dec. 29 Ricky Williams rushes for 185 yards and two touchdowns on 31 attempts against the Patriots in Miami's first-ever visit to Gillette Stadium. His second score of the game occurs on a 14-yard run in the second quarter, his 16th rushing score of the season and establishes a new Dolphins single-season record for rushing touchdowns, surpassing the previous mark of 15 set by Karim Abdul-Jabbar in 1997. Williams also finishes the year as the team's single-season leader for rushing yards (1,853), attempts (383), 100-yard rushing games (10) and total yards from scrimmage (2,216). His rushing yardage total also leads the NFL in 2002, as he becomes the first Dolphin ever to earn that distinction.

- Feb. 2 Ricky Williams rushes for 56 yards and two touchdowns on 11 attempts, catches three passes for 18 yards while also forcing a fumble on special teams in the AFC's 45-20 victory over the NFC in the Pro Bowl in Honolulu. For his efforts, Williams is named the game's MVP, just the second Dolphin ever to win that honor, joining kicker Garo Yepremian who came away with the award in the 1974 game.
- Feb. 13 The Dolphins name Glenn Pires as assistant defensive line coach, replacing Robert Nunn, who left to become defensive line coach with the Washington Redskins. Pires had spent the previous two seasons as linebackers coach with the Detroit Lions.
- May 2 Tom Braatz, a veteran of 38 seasons as an NFL front office executive, announces his retirement. Braatz had joined the Dolphins in 1992 as Director of College Scouting and spent his final two years with the club as a college scout. Chris Grier, the team's southeast college scout the past three years, is promoted to national scout.
- May 4 Former Dolphin David Woodley (1980-83), an eighth-round draft choice in 1980 who started at quarterback for the Dolphins in Super Bowl XVII against Washington, passes away in his hometown of Shreveport, La.
- May 9 Quarterbacks Coach Mike Shula, who played quarterback at the University of Alabama from 1983-86, is introduced as the school's head coach.
- Oct. 27 The Dolphins record a 26-10 victory over the San Diego Chargers in a Monday night game at Sun Devil Stadium in Tempe, Arizona. The game originally was scheduled to be played at Qualcomm Stadium in San Diego, but is moved because of wildfires that

- devastate Southern California. After arriving in San Diego Sunday evening, the Dolphins board a flight to Phoenix the morning of the game, at approximately 11:00 a.m. (PT).
- Nov. 23 In a Sunday night game against Washington at Pro Player Stadium, the Dolphins don orange jerseys in a 24-23 win over the Redskins. It is the first time in franchise history that the Dolphins have worn a jersey color other than white or agua.
- Nov. 27 The Dolphins improve their Thanksgiving Day record to 4-1 with a 40-21 victory over the Dallas Cowboys at Texas Stadium. The Dolphins wear their "throwback" jerseys, commemorating the 30th anniversary of the 1973 team that captured the club's second straight Super Bowl title.
- Dec. 15 At halftime ceremonies against the Philadelphia Eagles at Pro Player Stadium, former wide receivers Mark Duper and Mark Clayton become the 14th and 15th members of the Dolphin Honor Roll.
- Dec. 21 In a 20-3 win over the Buffalo Bills at Ralph Wilson Stadium, DE Jason Taylor registers three sacks, and in the process becomes the Dolphins' all-time sack leader, surpassing Bill Stanfill, whose mark of 67.5 had stood since 1976.
- Dec. 29 Owner H. Wayne Huizenga announces that the Dolphins will restructure their football operations for the 2004 season, including the search for a General Manager who will be responsible for all personnel matters on both the professional and college levels, as well as the makeup of the Dolphins roster. Head Coach Dave Wannstedt is given a two-year contract extension through the 2006 season.

- Jan. 12 Rick Spielman is promoted to General Manager from Senior Vice President-Football
   Operations/Player Personnel, a position in which he had served since 2002. He first
   joined the club as Vice President-Player Personnel since 2000. In addition, Dan
   Marino is named Senior Vice President/Football Operations.
- Jan. 26 Joel Collier is promoted to offensive coordinator from running backs coach. He takes over the spot which became vacant when Norv Turner was named Head Coach with he Oakland Raiders. Marc Trestman, who had been with the Raiders each of the previous three seasons, including the last two as offensive coordinator, is named assistant head coach/quarterbacks. Miami native Jerry Sullivan is appointed wide receivers coach after spending each of the previous three seasons with the Arizona Cardinals, including 2003 as the team's offensive coordinator.
- Feb. 2 Bernie Parmalee is promoted to running backs coach from assistant special teams/ offensive assistant, while Chris Foerster is named tight ends coach after handling that same position with the Indianapolis Colts each of the previous two seasons.
- Feb. 3 Dan Marino resigns as Senior Vice President/Football Operations, saying, "I knew it would involve a significant lifestyle change but after further reflection, it became clear that those adjustments were ones that my family and I are not prepared to make at this time. As a result, I have decided that it would not be in the best interests of either my family or the Miami Dolphins to assume the role as the team's Senior Vice President of Football Operations."
- May 10 Head Coach Dave Wannstedt announces several adjustments to the coaching staff for the 2004 season. Chris Foerster, who was hired earlier in the offseason to coach the team's tight ends, was named offensive coordinator. Joel Collier will return to coaching the running backs, a position that he had held since 1998. Bernie Parmalee, who had been named running backs coach in the offseason following two years as an offensive assistant, will tutor the Dolphins' tight ends. These changes were necessitated because of health-related reasons on the part of Collier.
- July 25 Running back Ricky Williams informs the Miami Herald of his intention of retiring from professional football.
- July 30 On the day the Dolphins report for the 39th training camp in franchise history, the club places Ricky Williams on its Reserve/Did Not Report list.
- Sept. 9 Because of the threat of Hurricane Ivan, the Dolphins regular season opener against Tennessee is moved up one day, from September 12 to September 11, at Pro Player Stadium.
- Sept. 26 Kickoff for the Dolphins-Steelers game at Pro Player Stadium is moved from 1:00 p.m. to 8:30 p.m., one day after South Florida feels the effects of Hurricane Jeanne.
- Oct. 10 Kicker Olindo Mare aggravates a calf injury during pre-game warm-ups prior to a game against New England at Gillette Stadium. It thrusts return man Wes Welker into kicking duties. Not only did Welker perform his usual punt and kickoff return chores, but he also converted both a 29-yard field goal attempt and a PAT, and kicked off as well, becoming the first player in NFL history to do all five in the same game.

- Although the Dolphins lost, 24-10, Welker was named AFC Special Teams Player of the Week.
- Nov. 9 Dave Wannstedt steps aside as head coach. Defensive coordinator Jim Bates takes over on an interim basis.
- Nov. 21 In Jim Bates' first game as head coach, the Dolphins suffer a 24-17 loss at Seattle, dropping their record to 1-9, clinching the franchise's first losing season since 1988.
- Nov. 28 After spending the entire week in San Francisco preparing for their game against the 49ers, the Dolphins give Jim Bates his first win as an NFL head coach by virtue of their 24-17 victory at Monster Park.
- Dec. 25 While in Orlando, Fla., preparing for his team's Capital One Bowl game against Iowa, LSU Head Coach Nick Saban announces that he will accept an offer to become the sixth head coach in Dolphins history.
- Dec. 27 Nick Saban signs a five-year contract to become head coach of the Dolphins.

- Jan. 10 Owner H. Wayne Huizenga announces major organizational and stadium changes through the creation of an innovative sports and entertainment company, Dolphins Enterprises, LLC. This company now will serve as an umbrella for all of the Huizenga sports and entertainment entities. In addition, Pro Player Stadium is re-named Dolphins Stadium. Improvements to the stadium include a remodeled club level and luxury suites, improved traffic flow, additional parking and state-of-art scoreboards.
- Jan. 10 Derek Dooley, Will Muschamp and Bobby Williams, all of whom were on Nick Saban's staff at LSU in 2004, are named as assistants on the Dolphins' staff. Scott O'Brien, the special teams coach with Carolina the past six seasons, is named Coordinator of Football Operations. Jim Bates informs Nick Saban that he will not be returning to the Dolphins' coaching staff in 2005.
- Jan. 13 Former Dallas Cowboys and NFL executive Joe Bailey is named Chief Executive Officer of Dolphins Enterprises, LLC.
- Jan. 19 Former Minnesota Vikings offensive coordinator Scott Linehan is named to the same post with the Dolphins. George Edwards, Travis Jones and Dan Quinn all are named assistants on the defensive side of the ball.
- Jan. 25 Charlie Baggett is named wide receivers coach and Hudson Houck is named offensive line coach. Baggett had held the same position with the Minnesota Vikings for the previous five seasons, while Houck had tutored the offensive line of the San Diego Chargers since 2002.
- Feb. 2 Jason Garrett, who concluded his 12-year career as a player by spending the final six games of 2004 with the Dolphins, is named the team's guarterbacks coach.
- Feb. 5 In his first year of eligibility, former quarterback Dan Marino is one of four elected into the Pro Football Hall of Fame, becoming the ninth former Dolphin to earn this honor.
- Feb. 14 Tim Davis is named assistant offensive line coach and Bert Hill is named associate strength coach.
- March 1 Richard Smith is named defensive coordinator. Smith had been the assistant head coach/linebackers with the Detroit Lions for the past two seasons. In addition, Dolphins Head Coach Nick Saban announces the assignments of several coaches who had previously been hired to the staff; Derek Dooley-tight ends, George Edwards-linebackers, Travis Jones-assistant defensive line, Will Muschamp-assistant head coach/defense, Dan Quinn-defensive line, Bobby Williams-running backs. Among his responsibilities, Muschamp will work with the team's safeties and the nickel package.
- March 15 The Dolphins enter into a multi-year partnership with 790 The Ticket, in which the station will serve as the team's flagship through at least the 2006 season.
- June 3 General Manager Rick Spielman announces that he is leaving the organization.
- June 6 The Dolphins announce the hiring of Randy Mueller as general manager.
- June 8 The Dolphins waive/fail physical DT Tim Bowens, the team's first-round draft choice in 1994, paving the way for him to retire as a Dolphin. Bowens had been the last tie to the Don Shula-era. At the team's annual Awards Banquet, it is announced that the Leadership Award is renamed the "Don Shula Leadership Award." In addition, former team President Eddie Jones is named the first winner of the new "Winning Edge Award."
- June 9 Former tackle Richmond Webb signs a one-day contract with the team, allowing him to retire as a Dolphin.
- July 14 Former wide receiver Nat Moore is added to the Dolphins radio broadcast team on 790 The Ticket as the sideline reporter. He joins fellow former Dolphins Jimmy Cefalo

- (play-by-play) and Joe Rose (analyst), as the Dolphins become the only NFL team to have three alumni on their game broadcasts.
- Aug. 7 QB Dan Marino becomes the ninth former Dolphin and eighth player to be inducted into the Pro Football Hall of Game in Canton. More than 20,000 most of whom are Marino fans pack Fawcett Stadium. Dolphins owner H. Wayne Huizenga flies team employees and their families to Canton for the ceremonies.
- Oct. 6 Dolphins Stadium is awarded Super Bowl XLIV following the 2009 season, the second time in a matter of four years and the 10th time overall that the Super Bowl will have been staged in South Florida.
- Oct. 7 The Dolphins announce that the busts of their nine Hall of Famers will be on display at Dolphins Stadium from October 22-29 as part of the newly created "Gallery of Legends."
- Oct. 20 The impending arrival of Hurricane Wilma forces the Dolphins to move their Sunday, October 23 home against the Kansas City Chiefs up two days to Friday, October 21 at 7:00 p.m. It is the third time in two years that the Dolphins have had either the date or time of a home game altered because of a hurricane. The opening of the "Gallery of Legends," slated for October 22, also is postponed.
- Nov. 2 The "Gallery of Legends" makes its public debut at Dolphins Stadium.
- Nov. 6 At halftime of the Dolphins' game against the Atlanta Falcons at Dolphins Stadium,
   Dan Marino is presented with his Hall of Fame ring, an event that originally was
   scheduled to take place at the October 23 game against Kansas City, but postponed
   because of Hurricane Wilma.
- Dec. 4 Trailing the Buffalo Bills 21-0 in the second quarter, the Dolphins go on to score 24 of the game's next 26 points, including 21 in the fourth quarter, as they register the second-largest comeback win in team history, 24-23. Chris Chambers highlights the victory as he sets Dolphins single-game records for both receptions (15) and receiving yards (238).
- Dec. 11 The Dolphins earn a 23-21 victory over the San Diego Chargers at Qualcomm Stadium. It marks Miami's second win on the West Coast in a matter of three weeks, as they recorded a 33-21 victory over the Raiders in Oakland on November 27. It is the first time in team history that they have won two road games in the Pacific Time Zone in the same season.
- Dec. 21 WR Chris Chambers, DE Jason Taylor and LB Zach Thomas are named to the AFC Pro Bowl squad. For Thomas, it is the sixth selection of his career, the most of any defender in Dolphins history.

- Jan. 10 Bryan Wiedmeier is elevated to President/COO of the Miami Dolphins. Wiedmeier
  had served the club since 1981, including the last four years as Executive Vice
  President/COO.
- Jan. 22 Former Buffalo Bills Head Coach Mike Mularkey is named offensive coordinator, taking over for Scott Linehan, who after just one year in his post with the Dolphins, was named head coach with the St. Louis Rams.
- Jan. 24 Former Carolina Panthers and Houston Texans Head Coach Dom Capers joins the Dolphins staff as a special assistant to Head Coach Nick Saban.
- Apr. 8 In conjunction with Season Ticket Holder Appreciation Day, Dolphins Enterprises CEO Joe Bailey announces a major repositioning of Dolphins Stadium. Anchored by the unveiling of a new stadium logo and the world's largest hi-definition video boards, the announcement included renaming the stadium "Dolphin Stadium" and a marketing strategy that will position the stadium to be one of the world's leading sports and entertainment facilities.
- Apr. 25 The NFL announces that running back Ricky Williams will be suspended for at least one year for violating the league's substance abuse policy.
- Nov. 19 Jason Taylor scores on a 51-yard interception return to lead the Dolphins to a 24-20 win over the Minnesota Vikings at Dolphin Stadium. Taylor's touchdown is the seventh of his career, which ties George Martin's NFL record for most career touchdowns by a defensive lineman. Taylor's interception return for a score, coupled with safety Renaldo Hill's 48-yard fumble return for a touchdown, marks just the second time in franchise history that the Dolphins have had a fumble return for a touchdown and an interception return for a touchdown in the same game.
- Dec. 3 Former safety Dick Anderson becomes the 16th member of the Dolphin Honor Roll during halftime ceremonies of the game against Jacksonville at Dolphin Stadium.
- Dec. 19 Linebacker Zach Thomas and defensive end Jason Taylor are named to the AFC Pro Bowl squad. For Thomas, it is the seventh such honor of his career, tying him with Richmond Webb for the second-most selections in franchise history.

- Jan. 3 Head Coach Nick Saban resigns his post with the Dolphins after accepting the same position at University of Alabama.
- Jan. 5 Defensive end Jason Taylor is named the Associated Press Defensive Player of the Year, becoming the third Dolphin to earn that honor, joining safety Dick Anderson (1973) and defensive end Doug Betters (1983).
- Jan. 19 Cam Cameron, the offensive coordinator with the San Diego Chargers since 2002, is named the seventh head coach in Dolphins history.
- Feb. 2 At an international press conference at the Miami Beach Convention Center, it is announced that the Dolphins will take part in the first-ever NFL regular season game to be staged outside of North America, as they will face the New York Giants on October 28, 2007 at London's Wembley Stadium.
- Mar. 16 Dennis Sym, more commonly known to Dolphins Fans as "Dolfan Denny' dies at the age of 72. Sym led Miami crowds in cheers and chants in his glittering orange and aqua hat from the Dolphins' first game in 1966, starting in the stands. In 1976, then team owner Joe Robbie asked Denny to move down to the field as the team's official motivator. Sym retired in 2000.
- Apr. 23 WQAM Radio enters into an agreement with the Dolphins to air Dolphins games once again, starting in 2007 and running through at least 2009.
- Oct. 7 Jason Taylor starts his 119th straight game in a matchup against the Texans at Houston's Reliant Stadium, setting a new Dolphins record, one that was formerly held by Richmond Webb.
- Oct. 21 In a 49-28 loss to the New England Patriots at Dolphin Stadium, Jason Taylor intercepts a Matt Cassel pass and returns it 36 yards for a TD, giving him eight career touchdowns. In the process, he sets an NFL record for most career touchdowns by defensive lineman. He had been tied with former New York Giant George Martin.
- Dec. 16 Three plays after Matt Stover misses a 44-yard field goal attempt on the first possession of overtime, Cleo Lemon hits Greg Camarillo, who outraces a Ravens secondary for a 64-yard touchdown, as the Dolphins record a 22-16 victory over Baltimore at Dolphin Stadium, their lone win of 2007. At halftime of the game, the Dolphins honor their 1972 Perfect Season Team, who are celebrating its 35th anniversary of having gone 17-0.
- Dec. 20 Bill Parcells, a head coach in the NFL for 19 years, most recently with Dallas in 2006 and whose teams reached the Super Bowl three times, including a pair of championships, is named the Dolphins' Executive Vice President of Football Operations.
- Dec. 23 Jason Taylor plays in his 129th straight league game in a contest against the Patriots at Foxborough Stadium, establishing a new Dolphins record, one that was formerly held by Jim Langer.
- Dec. 31 It is announced that General Manager Randy Mueller will be leaving the club.

- Jan. 2 Jeff Ireland, a member of the Dallas Cowboys personnel department since 2001, including the past three seasons as Vice President of College Scouting, is named General Manager.
- Jan. 3 Head Coach Cam Cameron and all but two members of his staff (George Edwards, Steve Hoffman) are released from their duties.
- Jan. 16 Tony Sparano, a veteran of nine seasons as an NFL assistant, including the past four with the Dallas Cowboys, is named the eighth head coach in Dolphins history.
- Feb. 3 Just prior to kickoff of Super Bowl XLII between the Patriots and Giants at University of Phoenix Stadium, Jason Taylor is named the Walter Payton NFL Man of the Year for his work off the field. He becomes the third player to win this prestigious award as a Dolphin, joining a pair of Hall of Famers in Dwight Stephenson (1985) and Dan Marino (1998).
- Feb. 22 Owner Wayne Huizenga announces that Stephen M. Ross of New York and Palm Beach has become a 50 percent partner in the franchise, the stadium and the surrounding developable land. The transaction is contingent upon approval of the National Football League.
- March 31 At the NFL Annual Meeting in Palm Beach, Fla., the league's owners unanimously approve the sale of 50 percent of the Miami Dolphins to Stephen M. Ross.
- Apr. 22 Owning the No. 1 pick in the NFL Draft for the first time in team history, the Dolphins sign University of Michigan tackle Jake Long to a multi-year contract, making him the top pick in the draft, four days before the first day of the draft (April 26).

- Sept. 21 The Dolphins defeat the New England Patriots, 38-13, at Gillette Stadium, snapping the Patriots' 19-game regular season winning streak. In the game, the Dolphins unveil their Wildcat offense, which produces four touchdowns, each of which involves Ronnie Brown. They include three rushing scores while Brown also throws a touchdown. Brown racks up four rushing scores overall on the afternoon, a new Dolphins record.
- Dec. 7 The Dolphins and Bills take part in the NFL's first-ever regular season game staged in Canada as the Dolphins record a 16-3 victory at the Rogers Centre in Toronto.
- Dec. 14 At halftime of a 14-9 win over San Francisco at Dolphin Stadium, Bob Baumhower and Doug Betters become the 18th and 19th members of the Dolphin Honor Roll during halftime ceremonies.
- Dec. 21 The Dolphins rack up 403 yards of total offense en route to a 38-31 victory over Kansas City at Arrowhead Stadium. It's a game in which the lead changes hands seven times. The mercury at kickoff read 10 degrees, making it the coldest game in Dolphins history. With a wind chill, the temperature is minus-12 degrees.
- Dec. 28 The Dolphins cap a 10-game turnaround from 2007 with a 24-17 victory over the Jets at the Meadowlands, giving the Dolphins a record of 11-5 and the AFC East title, just one year after finishing 1-15. The 10-game improvement ties the 1999 Indianapolis Colts for the largest in NFL history.
- Dec. 30 The National Football League announces that Dolphin Stadium will host the Pro Bowl on January 31, 2010, one week prior to also hosting Super Bowl XLIV. It will be the first time the game is played prior to a Super Bowl and only the second Pro Bowl played in the same city as the Super Bowl. The Los Angeles Coliseum hosted the first Super Bowl on January 15, 1967 as well as that year's Pro Bowl.

- Jan. 15 Dave DeGuglielmo is named offensive line coach. DeGuglielmo comes to the
   Dolphins with 18 years of coaching experience, including spending the previous five
   seasons with the New York Giants.
- Jan. 20 Wayne Huizenga and Stephen M. Ross jointly announce that Ross has closed on the purchase of an additional 45 percent of the Miami Dolphins and Dolphin Stadium. Coupled with his earlier purchase of 50 percent of the franchise, the stadium, and the excess developable land last Feb. 22, Ross now has 95-percent ownership of the Dolphins and the stadium while Huizenga will retain a five-percent share of both and remains a 50 percent partner in that land.
- Jan. 20 Rookie tackle Jake Long is added to the AFC Pro Bowl squad. He becomes just the fourth No. 1 overall pick in the draft to earn this honor since 1970, and the first one who was not a running back.
- Feb. 21 Darren Rizzi is named assistant special teams coach. Rizzi joins the Dolphins after spending the 2008 season as the head coach at the University of Rhode Island.
- May 3 Mike Dee is named as Chief Executive Officer of the Miami Dolphins and Dolphin Stadium by Dolphins Owner and Managing General Partner Stephen M. Ross. Dee is responsible for the business development and growth of both entities and to position the team and the stadium in the forefront of the sports and entertainment field. Dee joins the Dolphins after 14 years in Major League Baseball, including the last five as Chief Operating Officer of the Boston Red Sox.
- May 8 Owner and Managing General Partner of the Miami Dolphins, Stephen M. Ross, and celebrated singer songwriter Jimmy Buffett announce that Dolphin Stadium will be renamed Land Shark Stadium. The unique branding brings Buffett's Margaritaville and Land Shark themes to enhance the game-day experience. To mark the announcement, Buffett performs three songs and unveils the new lyrics to his iconic song "FINS", written expressly for the team.
- June 25 Stephen M. Ross, Owner and Managing General Partner of the Miami Dolphins, announces that 19-time Grammy Award-winning producer Emilio Estefan and international superstar Gloria Estefan are joining the organization as limited partners of the franchise. The Estefans are the first Cuban-Americans to hold an ownership stake in an NFL franchise and one of the few Hispanics league-wide to hold this unique distinction.
- July 21 Owner and Managing General Partner of the Miami Dolphins, Stephen M. Ross announces that Grammy Award-winning singer/songwriter Marc Anthony is joining the organization as a limited partner of the franchise.
- Aug. 7 Miami Dolphins owner Stephen Ross announces that world-renowned artist Romero
  Britto will bring Land Shark Stadium alive through his iconic art. The stadium's helixes
  and gate entrances will be adorned by Britto's high-energy and vibrant art, adding
  life and a touch of South Florida to the venue. In connection with the Dolphins

- celebration of Hispanic Heritage Month, children from various community organizations under the Brazilian artist's direction help paint the helixes with Britto's pulsating colors and pop themes.
- Aug. 25 Owner and Managing General Partner of the Miami Dolphins, Stephen M. Ross announces that Venus and Serena Williams, who have 18 Grand Slam tennis singles titles combined and are residents of Palm Beach Gardens, are joining the organization as limited partners of the franchise. The Williams sisters are the first female African-Americans to hold an ownership stake in a NFL franchise and one of the few African-Americans league-wide to hold this unique distinction.
- Sept. 21 The Dolphins open the 2009 home schedule with a prime time Monday night ESPN contest against the Indianapolis Colts, marking the team's first prime time home opener since a Thursday night against the Pittsburgh Steelers on September 10, 1981 and the first home opener on Monday night since September 22, 1975 against the Oakland Raiders.
- Oct. 12 For the third time in team history (all in home prime time games), the Dolphins wear orange jerseys and defeat the New York Jets, 31-27, at Land Shark Stadium in a Monday Night contest. The win gives the Dolphins a perfect 3-0 record in those contests, having defeated the Washington Redskins, 24-23, on Nov. 23, 2008, and the New England Patriots, 29-28, on Dec. 20, 2004.
- Oct. 13 The National Football League approves Stacy Ann Ferguson as a proposed limited partner of the franchise during the NFL Fall Meetings that were held in Boston. Ferguson, who is better known by the stage name 'Fergie', the female vocalist of the hip hop/pop group the Black Eyed Peas, is the sixth celebrity partner approved by the NFL and added to the franchise by Owner and Managing General Partner, Stephen M. Ross.
- Nov. 1 In the Dolphins' 30-25 victory over the New York Jets at Giants Stadium, Ted Ginn, Jr. becomes the first player in NFL history with two touchdowns of 100 yards or more in the same game, running kickoffs back 100 and 101 yards for touchdowns, both in the third quarter. The third-year veteran also becomes the eighth player in NFL history with two kick return touchdowns in a game. Additionally, Ginn becomes the first player to record two returns for touchdowns in the same quarter since Green Bay's Travis Williams accomplished the feat November 12, 1967 vs. the Cleveland Browns in Milwaukee County Stadium. Ginn also records the second most kickoff return yards in a game in NFL history with 299 yards, which is second to Tyrone Hughes of the New Orleans Saints who registered 304 yards against the L.A. Rams on October 23, 1994.
- Dec. 20 Ricky Williams has 19 carries for 80 yards at Tennessee, eclipsing the 1,000-yard mark for the season. Williams finishes the season with 1,121 rushing yards and breaks the NFL record for longest span between 1,000-yard seasons. Williams' last 1,000-yard season came in 2003, six seasons earlier. He finished second to Ernest Byner by 98 yards for the most yards in a single season between 1,000 yard rushing seasons.

- Jan. 19 Bill Sheridan is named linebackers coach. Sheridan joins the Dolphins after spending the 2009 season as the defensive coordinator of the New York Giants.
- Jan. 20 Mike Nolan is named defensive coordinator, replacing Paul Pasqualoni, after spending the 2009 season as the defensive coordinator of the Denver Broncos.
- Jan. 20 The Miami Dolphins and the U.S. division of Sun Life Financial Inc. (NYSE: SLF, TSX: SLF) announce a multi-dimensional partnership that results in the team playing in what is now called "Sun Life Stadium." In addition to acquiring naming and sponsorship rights, which go into effect for the upcoming Pro Bowl and Super Bowl, Sun Life Financial, a leading international financial services organization, makes Miami and South Florida a major part of a multi-city philanthropic endeavor through an annual partnership with the Miami Dolphins Foundation.
- Jan. 31 The Miami Dolphins unveil the "Perfect Moment in Time" statue in honor of Hall of Fame Coach Don Shula. The bronze statue adorns the entrance of the new Dolphins corporate headquarters at Sun Life Stadium, marking the return of the Dolphins front office to Miami-Dade County after 16 years. In addition, the stadium address is announced as 347 Don Shula Drive in honor of the head coach's career victory total.
- Jan. 31 The 2010 Pro Bowl, the first contested prior to the Super Bowl and only the second Pro Bowl played in the same city as the Super Bowl, is staged at Sun Life Stadium. Houston Texans quarterback Matt Schaub is named the games' MVP while leading the AFC to a 41-34 win.
- Feb. 7 The New Orleans Saints rally with 15 unanswered points in the fourth quarter to defeat the Indianapolis Colts, 31-17, to win Super Bowl XLIV. It is the tenth Super Bowl held in Miami at the home stadium of the Miami Dolphins: the newly named Sun Life Stadium had hosted four previous Super Bowls (XXIII, XXIX, XXXIII, and XLI) and five were played in the Miami Orange Bowl (II, III, V, X, XIII).

- Feb. 24 Joe Danna is named assistant defensive backs coach. Danna joins the Dolphins after spending the 2009 season with the Atlanta Falcons as a defensive assistant.
- Mar. 1 The Dolphins announce a six-year radio broadcast rights partnership with Clear Channel Communications that results in WBGG (105.9 FM) and WINZ (940 AM) becoming the Dolphins flagship stations.
- May 20 In an emotional press conference, Zach Thomas announces his retirement after signing a free agent contract with the Dolphins. It allows him to finish his career with the team that he played for in his first 12 seasons in the league (1996-2007), making seven Pro Bowls and registering 100 or more tackles in all but one season in that span.
- Oct. 5 Darren Rizzi is promoted to special teams coach. He had served as the team's assistant special teams coach since 2009.
- Oct. 19 The Dolphins break their own record for the largest total for a single-site, one-day blood drive in Florida history during the Second Annual Touchdown for Life Blood Drive at Sun Life Stadium. A record 1,567 participants registered, exceeding last year's record in which there were 1,003 blood donors.
- Nov. 14 The Miami Dolphins honor long-time Miami Herald columnist Edwin Pope by naming the press box at Sun Life Stadium the "Edwin Pope Press Box."
- Nov. 18 During halftime ceremonies of the team's game against the Chicago Bears, former Dolphins safety Jake Scott and defensive end Bill Stanfill become the 20th and 21st members to be inducted into the Dolphins Honor Roll. The pair were also teammates at the University of Georgia prior to joining the Dolphins.
- Nov. 20-21— More than 400 cyclists take part throughout two days of the inaugural Dolphins Cycling Challenge. DCC riders cycle across three South Florida counties and raised \$533,106 to support cancer research and treatment for the Sylvester Comprehensive Cancer Center.
- Dec. 5 Dan Carpenter kicks a 60-yard field goal against the Cleveland Browns at Sun Life Stadium, which breaks the record for longest field goal in team history. The record had been set by Pete Stoyanovich who booted a 59-yard kick on November 12, 1989 at the New York Jets.

- Jan. 2 With six carries at New England, Ricky Williams sets the team record for most career rushing attempts with 1,509. Williams passes Hall of Famer Larry Csonka, who held the record with 1,506 attempts.
- Jan. 8 Head Coach Tony Sparano sígns a contract extension through the end of 2013 season.
- Jan. 19 Brian Daboll is named offensive coordinator. Daboll spent the previous two seasons in
  the same position with the Cleveland Browns. Prior to his experience in Cleveland,
  Daboll spent seven years on Bill Belichick's coaching staff with the New England Patriots,
  the first two as a defensive assistant and the last five (2002-06) as wide receivers coach.
- Jan. 20 The Dolphins name Jeff Nixon as running backs coach and Darren Krein as head strength and conditioning coach.
- Jan. 22 General Manager Jeff Ireland signs a multi-year contract extension.
- Jan. 24 Dan Campbell is named tight ends coach. Campbell originally joined the staff prior to the 2010 season, serving as a coaching intern/offense.
- Jan. 26 The Dolphins announce several changes to their coaching staff. Special teams coach Darren Rizzi is promoted to special teams coordinator, Karl Dorrell is now the quarterbacks coach after directing the team's wide receivers, former offensive quality control coach Steve Bush is now the wide receivers coach, Dave Fipp is named as the assistant special teams coach, Tony Sparano, Jr. is named offensive quality control coach and like Hilliard joins the team as assistant wide receivers coach.
- Feb. 21 Former Dolphins Pro Bowl linebacker Bryan Cox returns to the organization as the team's pass rush coach. Cox spent the previous two seasons as the defensive line coach for Cleveland Browns (2009-10). He began his NFL coaching career as an assistant defensive line coach for the New York Jets (2006-08).
- May 4 A public memorial service to celebrate the life and achievements of former Dolphins tight end and long-time broadcaster Jim "Mad Dog" Mandich, who passed alway on April 26 after a battle with bile-duct cancer, is held in front of a crowd of several thousand fans at Sun Life Stadium. At the celebration it is announced that Mandich will be the inducted to the Dolphin Honor Roll as a "Special Contributor."
- Aug. 1 Jason Taylor re-signs with the Dolphins for the third stint with the team. A veteran of 15 seasons, the former NFL Defensive Player of the Year (2006) and NFL Man of the Year (2007) has played with the Dolphins (1997-2007, 2009), Redskins (2008) and N.Y.
   Jets (2010).

- Aug. 19 Hall of Fame quarterback Bob Griese is added to the Dolphins radio booth, replacing Jim Mandich, who had passed away earlier that year in April. Griese rounds out the radio broadcast crew of play-by-play voice Jimmy Cefalo and color analyst Joe Rose. Griese has been a member of the television broadcast crew at CBS-4 broadcasting Miami's preseason games for the past 21 years. He also worked as a color analyst on college football games for ABC for almost 30 years.
- Sept. 12 Hours before the season opener against the Patriots, Dolphins owner Steve Ross is accompanied by Tim Robbie and Hall-of-Famers Dan Marino, Bob Griese, Larry Little and Dwight Stephenson as he re-dedicates a statue of team founder Joe Robbie on the newly named Joe Robbie Alumni Plaza, located at Gate C of Sun Life Stadium. The plaza will be the place where Dolphins legends from the player side and the fan side will be honored going forward.
- Dec. 4 A little more than an hour before the Dolphins and Raiders game at Sun Life Stadium, original owner Joe Robbie and nine Dolphins legends took their place on the newly minted Walk of Fame. The shrine surrounds a statue of the late Robbie as the centerpiece of the Joe Robbie Alumni Plaza. Hall-of-Famers Don Shula, Dan Marino, Bob Griese, Nick Buoniconti, Jim Langer, Larry Little, Larry Csonka and Dwight Stephenson and Paul Warfield joined Robbie in having their names immortalized in bronze. At halftime, former Dolphins tight end and broadcaster Jim Mandich became the 22nd member of the Dolphin Honor Roll.
- Dec. 12 Todd Bowles, who had served as Miami's Assistant Head Coach/Secondary since joining the organization prior to the 2008 season, is named as the team's interim head coach, replacing Tony Sparano.
- Dec. 18 Reggie Bush gains a career high 203 rushing yards in Miami's 30-23 win. The performance marks the fourth time in team history that a Dolphins running back surpasses the 200-yard rushing mark, joining Ricky Williams (228 yards at Buffalo on December 1, 2002 and 216 yards vs. Chicago on December 9, 2002) and Lamar Smith (209 yards vs. Indianapolis in an AFC Playoff contest on December 30, 2000). Bush scores on a 76-yard touchdown run in the fourth quarter at Buffalo. It is the third-longest rush from scrimmage in team history, behind 77-yard touchdown runs by Leroy Harris (December 5, 1977 vs. Baltimore) and Keith Byars (November 25, 1993 at Dallas).
- Dec. 24 Reggie Bush tops the 100-yard rushing mark for the fourth consecutive game with 113 yards at the Patriots and surpasses the 1,000-yard rushing mark. It marks the 12th time in team history that a Dolphins runner has posted a 1,000-yard rushing season. In the game, Bush and wide receiver Brandon Marshall become first 1,000-yard rushing and receiving tandem in a single season in franchise history.

- Jason Taylor is carried off the field by his teammates in the final game of his record-setting career following Miami's 19-17 season-ending victory over the New York Jets. Taylor, who announced his retirement on December 28, 2011, finishes his career with 139.5 sacks (sixth-most in NFL history), an NFL-record six fumble returns for touchdowns and six Pro Bowl appearances. The win is the 400th regular season triumph in Dolphins history.
- Joe Philbin is named as the tenth head coach in Miami Dolphins team history. Philbin joins Miami from the Green Bay Packers, where he originally joined the team on February 10, 2003 as assistant offensive line coach. He was promoted to tight ends/assistant offensive line on February 27, 2004 and was promoted by Head Coach Mike McCarthy to offensive line coach on January 17, 2006, and to offensive coordinator on January 15, 2007.
- Jan. 27 Mike Sherman is named as offensive coordinator and Kevin Coyle joins the organization as defensive coordinator, bringing a combined 68 years of coaching experience. Sherman most recently was a college head coach at Texas A&M, where he spent four years (2008-11) and was the head coach of the Green Bay Packers for six seasons (2000-05). Coyle comes to Miami after more than a decade with the Cincinnati Bengals, the last nine (2003-11) as their defensive backs coach.
- Jan. 29 Brandon Marshall catches six passes for 176 yards and four touchdowns in the Pro Bowl and is named as the game's MVP following a 59-41 AFC victory. Marshall joins kicker Garo Yepremian (1974) and running back Ricky Williams (2003) as the only Dolphins to be named as the MVP of the NFL's annual all-star game.
- Jan. 30 George Edwards is named as Miami's linebackers coach and Zac Taylor as assistant quarterbacks coach. The team also announces that tight ends coach Dan Campbell, strength coach Darren Krein and special teams coordinator Darren Rizzi have been retained on Head Coach Joe Philbin's staff.
- Feb. 2 Jim Turner is named as team's offensive line coach. The Dolphins also announce that defensive quality control coach David Corrao, assistant special teams coordinator

- Dave Fipp, assistant strength coach Dave Puloka and defensive line coach Kacy Rodgers have been retained on the coaching staff.
- Feb. 4 The Dolphins name Lou Anarumo as defensive backs coach, Phil McGeoghan as assistant wide receivers coach and Ken O'Keefe as the wide receivers coach.
- Feb. 10 Coach Joe Philbin completes his coaching staff by naming Blue Adams as assistant defensive backs coach, Charlie Bullen as defensive assistant, Ben Johnson as offensive assistant, Chris Mosley as assistant offensive line coach and announcing that running backs coach Jeff Nixon has been retained.
- April 3 The Miami Dolphins, Nike and the NFL reveal the team's new jersey at a special event in New York City. The primary change to the Dolphins uniform is performance-based with a new uniform material as well as cut of the jersey. The most noticeable design change is the "flywire technology" on the collar.
- May 29 Head Coach Joe Philbin announces that the Dolphins will participate in the 2012 season of Hard Knocks, a reality sports documentary television series produced by NFL Films and HBO. The show follows a single NFL team through its training camp and covers the team's preparation for the upcoming football season.
- June 28 Director of Player Personnel Brian Gaine is promoted to Assistant General Manager.
- Aug. 8 The Dolphins announce a comprehensive marketing and community partnership agreement with Doctors Hospital Center for Orthopedics & Sports Medicine, a division of Baptist Health South Florida. The partnership includes the naming rights to the team's training facility in Davie, Florida with the complex now officially known as the Doctors Hospital Training Facility at Nova Southeastern University.
- Aug. 10 Senior Vice President of Football Operations Dawn Aponte is promoted to Executive Vice President of Football Administration.
- Sept. 9 Ryan Tannehill becomes the first rookie quarterback in franchise history to start a
  season opener when he lines up behind center at the Texans. Tannehill would go on
  to start all 16 regular season games and become the first rookie signal caller to
  accomplish that feat as well.
- Sept. 30 Wide receiver Brian Hartline sets a team record with 253 receiving yards in Miami's game at the Cardinals. Hartline's receiving yardage total surpasses the previous record of 238 yards set by Chris Chambers on December 4, 2005. In addition, quarterback Ryan Tannehill's throws for 431 passing yards which are the second most (now third) in NFL history by a rookie passer. Lastly, defensive end Cameron Wake records 4.5 sacks, the most by a Dolphins player in team history (since 1982 when sacks became an NFL official statistic).
- Oct. 14 Former Dolphins defensive end/linebacker Jason Taylor and linebacker Zach Thomas are inducted into the Dolphin Honor Roll during halftime of Miami's 17-14 win over the St. Louis Rams at Sun Life Stadium. Taylor played 13 seasons with Miami (1997-2007, 2009, 2011), earning six Pro Bowl trips. He is the all-time Dolphins sack leader with 131 sacks. He was named the 2006 NFL Defensive Player of the Year and 2007 Walter Payton NFL Man of the Year Award Winner. Thomas played twelve seasons (1996-2007), earning seven Pro Bowl honors, the second most in team history. Thomas notched 11 seasons of 100 or more tackles and led Miami in tackles 10 of his 12 years with the team.
- Nov. 15 Kick returner Marcus Thigpen scores on a 96-yard kickoff return at Buffalo and becomes the first Dolphins player to return both a kickoff and a punt for a touchdown in the same season. Thigpen ran back a punt 72 yards for a score in the season opener at Houston on September 9.
- Nov. 25 With a nine yard completion to wide receiver Davone Bess against the Seahawks, quarterback Ryan Tannehill sets a team record for most passing yards in a season by a Dolphins rookie quarterback. Tannehill passes Dan Marino, who passed for 2,210 yards as a rookie in 1983. Tannehill would go on to finish his rookie campaign with 3,294 yards.
- Dec. 15 The world premiere of "More Than Perfect. One Team, One Town. The Impact Of The 1972 Miami Dolphins" takes place at the historic Olympia Theater at the Gusman Center for the Performing Arts in Downtown Miami. The film, produced by Bombo Sports & Entertainment in cooperation with NFL Films, is a one of a kind feature which sheds new light on one of team sports greatest achievements through a series of never-before-seen footage and exclusive interviews with both players and community leaders.
- Dec. 16 During halftime ceremonies of Miami's 24-3 win over the Jacksonville Jaguars, the organization celebrates the 40th anniversary of the NFL's only perfect team, the 1972 Super Bowl champion Miami Dolphins. Led by Hall-of-Fame Head Coach Don Shula, a large contingent of the members of that championship team also honors their defensive coordinator, Bill Arnsparger, who has his name added to the Dolphin Honor

Roll. Prior to the game, defensive tackle Manny Fernandez (1968-75), quarterback Don Strock (1974-87), quarterback Earl Morrall (1972-76), defensive tackle Tim Bowens (1994-2004) and wide receiver Nat Moore (1974-86) are added to the team's Walk of Fame at the Joe Robbie Alumni Plaza in front of Gate C at Sun Life Stadium.

## 2013

- Jan. 30 Marwan Maalouf is named as assistant special teams coach. The team also announces
  a series of promotions, including defensive assistant coach Charlie Bullen to assistant
  defensive line coach, offensive assistant Ben Johnson to assistant quarterbacks coach
  and assistant quarterbacks coach Zac Taylor to quarterbacks coach.
- March 29 Dolphins CEO Mike Dee confirms the team's new logo, which still includes navy and white accents. The newly evolved logo remains aqua and orange, though the colors return to the hues worn by the '70s and '80s teams.
- April 25 The Dolphins officially debut the organization's logo and uniform evolution at the team's 2013 Fins on the Clock Draft Party at Sun Life Stadium. The event features a host of current and former Dolphins greats, including the evolution of the Dolphins uniforms featuring Bob Griese, Dan Marino and Jason Taylor in the uniforms of their time followed by the debut of the team's new uniform modeled by current players.
- May 29 Dolphins General Manager Jeff Ireland announces promotions within the player personnel department, including Anthony Hunt as Director of Pro Scouting, Joe Schoen as Assistant Director of College Scouting, Adam Engroff as National Scout and Cody Rager as West Coast Area Scout.
- Aug. 4 The Dolphins debut their new logo and uniforms as the team kicks off the 2013 season against the Dallas Cowboys and makes its fourth appearance in the Pro Football Hall of Fame Game in Canton, Ohio.
- Aug. 20 President Barack Obama welcomes Head Coach Don Shula and more than 20 members of the 1972 Super Bowl champion Miami Dolphins to the White House to honor the NFL's only perfect season. It did not become common practice for Super Bowl champions to visit the White House until after 1980.
- Sept. 9 Dolphins Owner and Managing General Partner Stephen Ross names Tom Garfinkel as president and chief executive officer of the Miami Dolphins and Sun Life Stadium. In his role, Garfinkel is responsible for all business operations of the Dolphins and Sun Life Stadium, including all budget responsibility. Garfinkel replaces Mike Dee, who resigned on July 17 to become the CEO of the San Diego Padres.
- Sept. 22 Quarterback Ryan Tannehill caps a 75-yard scoring drive with a 1-yard touchdown pass to rookie tight end Dion Sims with 38 seconds left in the game to give the Dolphins a 27-23 comeback win against the Atlanta Falcons. The win against Atlanta has the Dolphins sitting at 3-0 for the first time since 2002.
- Oct. 24 The NFL announces the Dolphins will play the Oakland Raiders at London's Wembley Stadium as a part of the International Series in 2014. The game, which will take place on Sept. 28, will be the second regular season visit by the Dolphins to the United Kingdom since the International Series began in 2007 and the third regular season game played outside the United States in the franchise's 48-year history. The first came on Oct. 28, 2007 when Miami hosted the New York Giants in the inaugural International Series game in front of 81,176 fans at Wembley Stadium. The matchup of the two storied franchises was the first-ever regular season NFL game played in the United Kingdom. In addition to the first-ever International Series game in London in 2007 against the Giants, the Dolphins also participated in the Bills' Toronto Series as they faced the Buffalo Bills on Dec. 7, 2008 in Toronto, Canada.
- Oct. 31 Defensive end Cameron Wake sacks Cincinnati quarterback Andy Dalton in the end zone for a safety to give the Dolphins a 22-20 overtime win on Halloween. This game marks only the third time in league history that a game in overtime ends on a safety. The other two times occurred when the Minnesota Vikings defeated the St. Louis Rams 23-21 (11/5/89) and when the Chicago Bears defeated the Tennessee Titans 19-17 (11/14/04). At halftime, former Dolphins linebacker and five-time Pro Bowl selection John Offerdahl becomes the 26th member of the Dolphins Honor Roll.
- Dec. 15 Signed off the San Francisco 49ers practice squad just five days prior to the game, safety Michael Thomas seals the Dolphins' first victory against the Patriots since Dec. 6, 2009 when he intercepts New England quarterback Tom Brady in the end zone with 2 seconds remaining to preserve the 24-20 victory at Sun Life Stadium. For his efforts, Thomas will be named AFC Defensive Player of the Week.

#### 2014

 Jan. 15 – Head Coach Joe Philbin names Bill Lazor as offensive coordinator. Lazor joins the Dolphins after serving as quarterbacks coach of the Philadelphia Eagles in 2013. He

- had previous coaching tenures in the NFL with the Seattle Seahawks (2008-09), Washington Redskins (2004-07) and Atlanta Falcons (2003).
- Jan. 21 Mark Duffner is named linebackers coach by Head Coach Joe Philbin. Duffner spent the
  previous eight seasons in Jacksonville (2006-13) as the linebackers coach of the Jaguars.
- Jan. 28 Dolphins Owner and Managing General Partner Stephen Ross names Dennis Hickey as the team's general manager. Hickey joins the Dolphins after spending 18 years with the Tampa Bay Buccaneers, including the past three seasons as the team's director of player personnel. In his new role with the Dolphins, Hickey is responsible for football operations and administration, including the college and pro personnel departments. He directs all scouting efforts involving the college draft, free agency, the Canadian Football League, and personnel of the other 31 NFL teams.
- Jan. 29 John Benton, who spent the previous eight seasons with the Houston Texans as their offensive line coach, is hired as Miami's assistant offensive line coach.
- March 1 Head Coach Joe Philbin announces the promotion of John Benton to offensive line coach and the hiring of Jack Bicknell Jr. as the team's assistant offensive line coach.
   Benton originally joined the Dolphins on Jan. 29, 2014 as assistant offensive line coach. Bicknell comes to Miami after spending the 2013 season as the offensive line coach for the Pittsburgh Steelers.
- April 3 Ryan Grove is named as the team's head athletic trainer. Grove joins Miami after spending 18 seasons with the Pittsburgh Steelers, including the past 15 years (1999-2013) as the team's assistant athletic trainer.
- May 15 Eric Stokes is named assistant general manager by General Manager Dennis Hickey. Stokes joins the Dolphins after spending the previous two seasons (2012-13) with the Tampa Bay Buccaneers as director of college scouting.
- May 19 General Manager Dennis Hickey names Joe Schoen as director of player personnel. Schoen completed his sixth season in 2013 as a part of the Dolphins' scouting staff and first in his role as assistant director of college scouting. He served the first five years with Miami as one of the team's national scouts. Schoen came to Miami in 2008 after spending his first seven years in the NFL with the Carolina Panthers.
- June 17 The Sun Life Stadium modernization plan moves forward as the Miami-Dade County Commission approves by a 7-4 vote a Performance-Based Marquee Event Grant Agreement. Under the agreement, Dolphins owner Stephen Ross agrees to fund the modernization project with private funds. Upon completion, the stadium will become eligible for performance grants tied to marquee events such as Super Bowls, college football championships, college football semifinals, World Cup soccer matches, as well as other international soccer events for a period of 20 years.
- June 28 The Dolphins commence work on the modernization of Sun Life Stadium. The multiyear construction project, which will encompass a host of improvements, including all-new seats, a shade canopy, new video boards, and concourse and concession improvements, is expected to be complete by the start of the 2016 football season.
- Aug. 8 Miami Dolphins General Manager Dennis Hickey officially announces promotions and recent additions to the football operations staff. Ryan Herman is promoted to director of football administration after serving as manager of football administration, while former scouting assistants Chris Buford and Max Gruder are named college scout and pro scout, respectively. Additionally, the Dolphins name Mike Tannenbaum as consultant, Dennis Lock as head analyst, Dave Regan as sports science analyst, Brad Forsyth and Marcus Hendrickson as college scouts, J.P. McGowan as scouting assistant and Jonathan Gress as assistant athletic trainer/physical therapist.
- Aug. 24 Miami Dolphins Chairman of the Board and Managing General Partner Stephen Ross announces that former Dolphins quarterback and Pro Football Hall of Famer Dan Marino has been named special advisor. In his role, Marino will work with the organization in a variety of different capacities.
- Sept. 7 The Dolphins outscore the New England Patriots 23-0 in the second half to pace a 33-20 win at Sun Life Stadium. The last time Miami blanked New England in the second half occurred on Dec. 23, 2007 at New England. Additionally, the last time Miami scored 30-or-more points in a season opener was in a 34-10 victory at home against Denver on September 11, 2005.
- Sept. 21 Prior to kickoff of the Dolphins and Chiefs game at Sun Life Stadium, former defensive end Jeff Cross, cornerback Sam Madison, running back Tony Nathan and guard Ed Newman become the fourth class of Dolphins greats to be inducted into the team's Walk of Fame.
- Sept. 28 The Dolphins make their second regular season trip to London's Wembley Stadium a successful one with a 38-14 triumph against the Oakland Raiders. The final score represents Miami's most lopsided victory since Nov. 20, 2011 when they beat the Buffalo Bills 35-8.

- Oct. 26 Safety Louis Delmas (81 yards) and cornerback Brent Grimes (22 yards) return interceptions for touchdowns to lead Miami to a 27-13 victory against the Jacksonville Jaguars at EverBank Field. This marks the fifth time in franchise history the Dolphins had two interception returns for touchdowns in the same game, and the first time since 1998 when they did it against the Oakland Raiders. It also happened in 1983 against the New York Jets, in 1982 also against the Jets, and in 1973 against the Pittsburgh Steelers.
- Nov. 2 The Dolphins earn a 37-0 win against the San Diego Chargers at Sun Life Stadium. It is the Dolphins' first shutout victory since Dec. 10, 2006 when they beat the New England Patriots 21-0 in Miami. It also is the Dolphins' most lopsided shutout victory since 1987 when they beat the Kansas City Chiefs 42-0 in a strike replacement game. Additionally, it is the widest margin of victory for a shutout in the NFL since the Carolina Panthers defeated the New York Giants 38-0 on Sept. 22, 2013.
- Nov. 13 The Dolphins wear their all aqua uniform combination (aqua pants and jerseys) for the fourth time in franchise history for the team's 22-9 prime-time win against the Buffalo Bills. Miami improves to 3-1 when wearing all aqua. The previous times the Dolphins went with all aqua uniforms were Monday night, Dec. 9, 2002 against the Chicago Bears (27-9 win), Monday night, Dec. 15, 2003 against the Philadelphia Eagles (34-27 loss) and Sunday night, December 26, 2004 against the Cleveland Browns (10-7 win).
- Dec. 5 The Dolphins hire Mary Ellen Kelly as team nutritionist as part of the organization's efforts to improve player performance and health.
- Dec. 21 Rookie defensive end Terrence Fede blocks a punt through the end zone for a safety with 41 seconds left to give the Dolphins a 37-35 victory against the Minnesota Vikings at Sun Life Stadium. Miami becomes the first team in NFL history to produce a goahead safety in final minute of a fourth quarter. It is a team-record third blocked punt of the season and the fifth blocked kick for the Dolphins on the season, the most since the team blocked seven in 1977. At halftime, former Dolphins defensive tackle Manny Fernandez became the 27th inductee to the team's Honor Roll. In the post game locker room, Dolphins Chairman of the Board and Managing General Partner Stephen Ross announces that Head Coach Joe Philbin will return as coach of the team in 2015.
- Dec. 28 In Miami's season finale game against the New York Jets, quarterback Ryan Tannehill throws for 259 yards to finish the season with 4,045 passing yards and running back Lamar Miller rushes for 178 yards to close with 1,099 rushing yards on the season as the Dolphins produce the first season in franchise history with a 4,000-yard passer and a 1,000-yard rusher. Miller records a 97-yard touchdown run in the third quarter of the game, setting the franchise record for longest run as well as the third-longest run in NFL history, behind a 98-yard run by Ahmad Green in 2003 and Tony Dorsett's 99-yard run for the Dallas Cowboys in 1982.

- Jan. 6 Miami Dolphins Owner and Managing General Partner Stephen Ross names long-time NFL executive Mike Tannenbaum as executive vice president of football operations, effective Feb. 1. In his role, Tannenbaum will handle football administration. Tannenbaum had served as a consultant to the team since Aug. 8, 2014.
- Jan. 10 Guard Mike Pouncey is added to the 2015 NFL Pro Bowl squad, replacing San Francisco 49ers guard Mike lupati, who is unable to participate due to injury. Pouncey joins teammates cornerback Brent Grimes and defensive end Cameron Wake in the game, all three of which make a return trip after being tabbed to the previous year's Pro Bowl. The last time the Dolphins sent the same three players to the Pro Bowl in consecutive seasons was 2003-04 when safety Brock Marion, cornerback Patrick Surtain and linebacker Zach Thomas went in back-to-back years. Pouncey is selected as a guard in 2015 after making the roster the previous year at center. He is the first offensive player and one of only three Dolphins to earn Pro Bowl recognition at different positions, joining teammates Randy Starks (defensive end in 2011 and defensive tackle in 2013) and Wake (linebacker in 2011 and defensive end from 2013-15).
- Jan. 13 Dolphins President and CEO Tom Garfinkel names Todd Kline, formerly of the Anschutz Entertainment Group (AEG), to the newly created position of Senior Vice President and Chief Commercial Officer. In addition, Garfinkel announces Jeremy Walls and Jason Jenkins were promoted to Senior Vice President and Chief Marketing Officer and Senior Vice President of Communications and Community Affairs, respectively.
- Feb. 6 Dolphins Head Coach Joe Philbin announces Terrell Williams as the team's defensive line coach. Williams comes to the Dolphins with 17 years of coaching experience, including three seasons as the defensive line coach for the Oakland Raiders and 14 years in the college ranks, all coaching the defensive line.
- Feb. 28 Dolphins Executive Vice President of Football Operations Mike Tannenbaum announces Wayne Diesel as the team's sports performance director and Dennis Lock

- promoted to director of analytics after serving as head analyst. In his role, Diesel will oversee all of the team's sports science initiatives and will work closely with the training and strength and conditioning departments. His focus will include player injury prevention and rehabilitation in an effort to reach optimal performance.
- April 28 Dolphins President/CEO Tom Garfinkel announces at a press conference at Miami Norland Senior High School that the team will donate \$1 million each of the next four years to City Year Miami, a nonprofit organization that mentors at-risk students in public schools, for its programs at Norland and Carol City High School. The donation will come from the Miami Dolphins Foundation's educational pillar through funds raised during Fins Weekend.
- May 9 The Dolphins announce elements for the team's 50th season celebration, including a throwback jersey, commemorative book, voting for the top 50 players and greatest game in Dolphins history as well as themes that will surround each home game. The organization unveils a customized 50th season logo for the occasion. This logo will be displayed on all associated merchandise, campaigns, content on social platforms, video and all media as well as a patch on all player jerseys throughout the 2015 football season. Additionally, the Dolphins unveil the "Since" campaign, chronicling all five decades of the franchise from the fans' perspective and capturing the moments when the Dolphins became part of the fabric of their fandom.
- June 17 The Miami Dolphins name Myles Pistorius senior vice president, general counsel. He will report directly to president and chief executive officer Tom Garfinkel and will be responsible for all legal affairs of the Miami Dolphins and Sun Life Stadium. Pistorius joins the Dolphins after 15 years at the National Basketball Association where he served as senior vice president of content and business affairs and was responsible for the business affairs and strategic planning of NBA events and experiences on a global basis, including the NBA All-Star Game, NBA Draft and NBA Global Games. Pistorius also spent time as senior vice president, legal and business affairs at the NBA, serving for 13 years as legal and business affairs counsel for the NBA's events, marketing, production, broadcasting, content distribution and communications groups.
- July 31 The Miami Dolphins and 1210 ESPN Deportes (WNMA-1210 AM) announce they have entered into a multi-year agreement for the station to become the official Spanish radio broadcast partner of the franchise.
- Oct. 5 Stephen Ross relieves Joe Philbin of his duties as head coach. Later that day, the team announces that Dan Campbell will serve as interim head coach. Campbell had served as Miami's tight ends coach for the past five seasons (2011-15). He originally joined the Dolphins prior to the 2010 season as a coaching intern/offense.
- Oct. 7 The Dolphins announce coaching staff changes, including naming Ben Johnson as tight ends coach, Ken O'Keefe as senior offensive assistant, Al Saunders as senior offensive assistant and Mike Wahle as assistant tight ends coach.
- Oct. 8 The Dolphins announce changes to the coaching staff, including Lou Anarumo as defensive coordinator and Jeff Burris as assistant defensive backs coach. In addition, Kevin Coyle is relieved of his duties as defensive coordinator.
- Oct. 12 Special Teams Coordinator Darren Rizzi is promoted to assistant head coach/special teams coordinator. Rizzi is in his seventh season as both an NFL assistant and as a member of the Dolphins' coaching staff and fifth as special teams coordinator. He joined the Dolphins as assistant special teams coach in 2009.
- Oct. 18 With the win 38-10 win at the Tennessee Titans, Dan Campbell becomes the first interim head coach in the NFL to win his debut game since Romeo Crennel of Kansas City and Todd Bowles of the Dolphins both accomplished the feat on Dec. 18, 2011.
- Oct. 25 Miami's 44-26 win against the Texans sets numerous NFL and team records. Quarterback Ryan Tannehill, by completing his last seven attempts the previous week at Tennessee and his first 18 attempts of this game, sets the NFL record with 25 consecutive completions. The previous mark was 24 by Philadelphia's Donovan McNabb in 2004. In addition, Tannehill completes 94.7 percent of his pass attempts (18-of-19), which sets the team record for highest completion percentage in a single-game, surpassing the previous record of 92.3 percent (12-of-13) by Bob Griese vs. New England on Dec. 18, 1978. With his 30-yard interception return against the Titans the previous week and his 23-yard interception return for a touchdown this week, safety Reshad Jones becomes the first player in Dolphins history to have interception returns for touchdowns in consecutive games. Lastly, with the win, Dan Campbell becomes the first head coach to take over a team during a season to win first his two games since Leslie Frazier (Minnesota) and Jason Garrett (Dallas) in 2010.
- Nov. 30 Dan Campbell announces that Zac Taylor will serve as the team's play caller and remain as quarterbacks coach. In addition, Phil McGeoghan is promoted to wide receivers coach and Bill Lazor is relieved of his duties as offensive coordinator.
- Dec. 6 Quarterback Ryan Tannehill surpasses the 3,000-yard passing mark for the season in the first quarter of Miami's 15-13 win against the Ravens with a 5-yard completion to RB

Damien Williams. Tannehill has recorded 3,000-or-more yards passing in each of his four NFL seasons and joins Indianapolis' Peyton Manning (13 seasons), Cincinnati's Andy Dalton (four) and Carolina's Cam Newton (four) as the only quarterbacks in NFL history to record 3,000-yard passing seasons in each of their first four seasons.

- Dec. 11 The Dolphins host their Fifty Seasons Gala presented by Allegiance Crane & Equipment at the Diplomat Resort & Spa in Hollywood, Fla. Dick Enberg, one of the most renowned and versatile sportscasters in America, and Grammy award winning country music artist Darius Rucker serve as the master of ceremonies and entertainment, respectively. The once-in-a-generation event highlights the Dolphins' top 50 players and celebrates great moments in team history.
- Dec. 14 The Dolphins honor the top 50 players in franchise history and wear throwback jerseys styled after the team's inaugural season on a Monday night against the N.Y. Giants. The game marks the first time that the Dolphins wear throwback uniforms for a home game and just the second time overall in team history. The only other time the Dolphins wore a throwback uniform was on Nov. 27, 2003 in a 40-21 Thanksgiving Day game win at Dallas, where the organization commemorated the 30th anniversary of the 1973 team that captured Super Bowl VIII.
- Dec. 27 With his 15-yard reception in the fourth quarter at the Chargers, wide receiver Jarvis Landry records his 100th catch of the 2015 season and becomes the first player in team history to record 100-plus receptions in a season.

- Jan. 2 The Dolphins announce that the team and General Manager Dennis Hickey have agreed to part ways. Hickey served as the team's general manager for the past two seasons (2014-15).
- Jan. 3 The Dolphins close the 2015 season with a 20-10 win against the Patriots. Miami wears its all-aqua uniforms for the fifth time in team history, the other games were against Chicago in 2002, Philadelphia in 2003, Cleveland in 2004 and Buffalo in 2014. This game marks the first time that the team wears their all-aqua uniforms during a day game.
- Jan. 4 Chris Grier is named as the team's general manager. In his role, Grier will oversee the
  draft and personnel departments, reporting directly to Executive Vice President,
  Football Operations Mike Tannenbaum.
- Jan. 9 Adam Gase is named the 12th head coach in franchise history. Gase brings a wealth of knowledge and success to Miami as the offensive coordinator for the greatest offense in NFL history. While Gase was the Denver Broncos' offensive coordinator in 2013 and 2014, the Broncos led the NFL in scoring offense (34.0 points per game), total offense (430.1 yards per game) and passing offense (315.8 yards per game).
- Jan. 12 The Dolphins announce that Vance Joseph has been named defensive coordinator, In addition, Matt Burke is named as linebackers coach, Shane Day as tight ends coach, Chris Foerster as offensive line coach and Shawn Jefferson as wide receivers coach. In addition, Eric Stokes will now serve as senior personnel executive.
- Jan. 20 Clyde Christensen is named as offensive coordinator. Additionally, Bo Hardegree is named as quarterbacks coach and Jeremiah Washburn as assistant offensive line coach.
- Jan. 25 The Dolphins announce several updates to the team's coaching staff. Additions to the offensive staff include Running Backs Coach Danny Barrett, Assistant Wide Receivers Coach Ben Johnson and Offensive Quality Control Chris Kuper. On defense, the Dolphins coaching staff additions include Defensive Backs Coach Lou Anarumo, Defensive Line Coach Terrell Williams, Assistant Linebackers Coach Charlie Bullen and Defensive Quality Control Rusty McKinney. The organization promotes Dave Puloka to head strength and conditioning coach and names Jim Arthur and Ted Rath as assistant strength and conditioning coaches. Additionally, Ken O'Keefe is named as the team's senior football research analyst and Blue Adams will serve as football research analyst.
- Feb. 12 Daronte Jones is named as assistant defensive backs coach. Additionally, the organization and Assistant General Manager Eric Stokes have mutually agreed to part ways.
- March 18 Jim Washburn is named senior defensive assistant/pass rush specialist. By joining with his son, Jeremiah, the team's assistant offensive line coach, the Washburns join the Shulas as the only father-son coaching duos in franchise history. Earlier, both Dave Shula (1982-88) and Mike Shula (1991-92, 2000-02) coached under their father, Don.
- May 19 The Miami Dolphins and Miami's Sportsradio 560 WQAM announce they have entered into a long-term partnership with the station becoming the official flagship radio partner of the franchise. The Dolphins previously had their games broadcast on Miami's Sportsradio 560 WQAM during the 1997-2004 and 2007-09 seasons. In addition, all Dolphins games will be simulcast on Kiss 99.9 "South Florida's NEW Country" and feature expanded pre, halftime and postgame shows.

- Aug. 17 The Miami Dolphins and Hard Rock International announce an 18-year agreement to name the newly renovated facility Hard Rock Stadium. Additionally, the iconic lifestyle brand becomes the official Miami Dolphins hotel and resort, casual restaurant partner and hospitality sponsor.
- Sept. 25 Running back Jay Ajayi scores on an 11-yard touchdown run with 8:26 left in overtime to give the Dolphins a 30-24 victory against the Cleveland Browns in the first regular season game at Hard Rock Stadium.
- Oct. 16 The Dolphins defeat the Pittsburgh Steelers 30-15 at Hard Rock Stadium as running back Jay Ajayi put together one of the great rushing performances in Dolphins history. Ajayi rushes for 204 yards and two touchdowns, including a game-clinching 62-yard run with 50 seconds left. Ajayi joins Ricky Williams (twice), Lamar Smith and Reggie Bush Bush as Dolphins players with 200-yard rushing performances.
- Oct. 23 Running back Jay Ajayi has a second consecutive tremendous rushing performance and the Dolphins defeat the Buffalo Bills 28-25 at Hard Rock Stadium. A week after rushing for 204 yards against Pittsburgh, Ajayi finishes with 214 yards as he joins O.J. Simpson, Earl Campbell and former Dolphins running back Ricky Williams as the only players in NFL history with back-to-back 200-yard games. The Dolphins handle the league's top-ranked rushing offense, holding Buffalo to 67 yards on 22 carries.
- Nov. 13 Linebacker Kiko Alonso returns an interception 60 yards for a touchdown with 1:01 left to give the Dolphins a 31-24 victory against the San Diego Chargers at Qualcomm Stadium. The play is the latest interception return in a game to give the Dolphins a lead since at least 1991 and the latest by any NFL player since Atlanta's Robert Alford had a 59-yard interception return in overtime to defeat Washington on Oct. 11, 2015.
- Dec. 17 Quarterback Matt Moore, starting for the first time since the 2011 season finale because of Ryan Tannehill's knee injury suffered the previous week against the Arizona Cardinals, throws a career-high four touchdown passes to lead the Dolphins to a 34-13 victory against the New York Jets at MetLife Stadium. The victory, the Dolphins' eighth in their past nine games, moves their record to 9-5 and clinches the Dolphins' first winning record since 2008 when they won the AFC East title with an 11-5 record.
- Dec. 24 The Dolphins outlast the Buffalo Bills to continue their playoff push as Andrew Franks kicks a 27-yard field goal in the final minute of overtime and the Dolphins defeated the Bills 34-31 at New Era Field. The victory improves the Dolphins record to 10-5 and they clinch a playoff berth with a Kansas City victory over Denver the following day. Running back Jay Ajayi ends up with 206 rushing yards, his second 200-yard game against Buffalo during the season and third overall. Ajayi becomes the fourth player in NFL history to rush for 200 yards in at least three games in the same season, joining Tiki Barber (2005), Earl Campbell (1980) and O.J. Simpson (1973).

- Jan. 8 The Dolphins' season comes to an end as the team drops a 30-12 decision to the Pittsburgh Steelers in a first-round playoff game at Heinz Field. It is Miami's first playoff game since 2008.
- Jan, 12 Matt Burke, who served as linebackers coach for the Dolphins in 2016, is promoted to defensive coordinator.
- Jan. 19 Frank Bush is hired as assistant head coach/linebackers coach, Darren Rizzi is promoted to associate head coach/special teams coordinator and Chris Kuper is promoted to assistant offensive line coach.
- Fab. 4 Jason Taylor, who spent 13 of his 15 NFL seasons with the Dolphins, is elected as a member of the Pro Football Hall of Fame Class of 2017. Taylor becomes the Dolphins' 10th Hall of Fame member and only the second on the defensive side of the ball, joining linebacker Nick Buoniconti. He is the fifth former Dolphins player to be elected in his first year of eligibility, as he joins Don Shula, Dan Marino, Jim Langer and Paul Warfield.
- Feb. 10 Chris Foerster is promoted to run game coordinator/offensive Line coach, Andre Carter is named assistant defensive line coach and Josh Grizzard is named offensive quality control.
- Feb. 22 The Dolphins re-sign quarterbacks Bob Griese and Dan Marino, wide receiver Nat Moore, guard Larry Little, defensive end/linebacker Kim Bokamper and cornerback Sam Madison. Each player signs a contract and then officially retires as a member of the Dolphins. Each player was named as one of the top 50 players in franchise history and have combined for three Hall of Fame inductions, two NFL Most Valuable Player awards, two retired jerseys, 14 first-team All-Pro honors and 25 Pro Bowl selections (15 Pro Bowl starts).

# **2016 DOLPHINS PLAYOFF STATISTICS**

	PL	AYOF	F RESU	JLTS	(0-1)					
DATE OPPON		W/L			NDANCE					
Jan. 8, 2017 at Pittsb	urgh		12-30		L		62,726			
		TEAN	1 STAT	ISTIC	:S					
	DO	DOLPHINS			OPPONENTS					
TOTAL FIRST DOWNS .					18			19		
Rushing		1	9							
Passing					16		7			
Penalty					1	3				
3rd Down: Made/Att .					6/14	4/9				
3rd Down Pct					42.9		44.4 0/0			
4th Down: Made/Att					2/4					
4th Down PctTIME OF POSSESSION					50.0 32:02					
TOTAL NET YARDS					305			27:58 367		
Avg. Per Game					305.0			367.0		
Total Plays					62			54		
Avg. Per Play					4.9			6.8		
NET YARDS RUSHING .					52			179		
Avg. Per Game					52.0			179.0		
Total Rushes					21			35		
NET YARDS PASSING					253	188				
Avg. Per Game					253.0	188.0				
Sacked/Yards Lost					5/36	1/9				
Gross Yards					289			197		
Att./Completions					36/29			18/13		
Completion Pct					80.6			72.2		
Had Intercepted					1			2		
PUNTS/AVERAGE					2/51.0			2/39.5		
NET PUNTING AVG					2/36.5			2/35.0		
PENALTIES/YARDS					6/64			6/60		
FUMBLES/BALL LOST TOUCHDOWNS					3/2 1			0/0 4		
Rushing					0			2		
Passing					1			2		
Returns		0			0					
Score By Quarters		1	2	3	4		ОТ	Total		
DOLPHINS		3	3	0	6		0	12		
OPPONENTS	•••	14	6	10	0		0	30		
		R	USHIN	ıG						
	NO		YDS.		AVG		ıc			
Λ::	<u>NO.</u>				AVG.		LG °	<u>TD</u>		
Ajayi	16		33		2.1		8 0			
D. Williams	3		14		4.7		15 0			
M. Thomas	1		3		3.0		3 0			
Moore	1		2		2.0		2	0		
DOLPHINS	21		52		2.5		15	0		
OPPONENTS	35		179		5.1		26	2		
		P	ASSIN	G						
				SACK/						
ATT.	COMP.	YDS.	PCT.	TD	INT.	LG	LOST	RATING		
Moore 36	29	289	80.6	1	1	37	5/36	97.8		
DOLPHINS 36	29	289	80.6	1	1	37	5/36	97.8		
OPPONENTS 18	13	197	72.2	2	2	62t	1/9	105.3		
JII JIILINI J	13	177	,	_	_	021	1/ /	.00.0		

			RECE	IVING					
	NC	).	YDS		AVG.		LG		TD
 Landry	1	1	102	2	9.3		17		0
Stills		5	82	2	16.4		36		0
Sims		5	34	1	6.8		17		0
Parker		4	55	5	13.8		37		0
Ajayi		3	12	2	4.0		5		0
D. Williams		1			4.0		4t		1
OPPONENTS	2 1		289 197		10.0 15.2		37 62t		1 2
		IN	TERCE	PTIO	NS				
	NC		YDS		AVG.		LG		TD
M. Thomas		1	16		16.0		16		0
Howard		1	11		11.0		11		0
DOLPHINS		2	27		13.5		16		0
OPPONENTS		1	10		10.0		10		0
			PUN	TING					
	N	0.	YDS.	AVG.	NET	ТВ	IN 20	LG	BLK
Darr		2	102	51.0	36.5	1	0	61	0
DOLPHINS		2	102	51.0	36.5	1	0	61	0
OPPONENTS		2	79	39.5	35.0	Ö	Ö	42	Ö
		Pl	JNT R	ETURI	NS				
	RE	Г	FC	YDS.		AVG.		LG	TD
Landry		1	0	9	)	9.0		9	0
DOLPHINS		1	0	9	)	9.0		9	0
OPPONENTS	. 1 0 9 9.0						9	0	
		KIC	KOFF	RETU	RNS				
	NC	).	YDS		AVG.		LG		TD
Drake		3	101		33.7		58		0
Grant		1	18	3	18.0		18		0
TEAM		4	119	)	29.8		58		0
OPPONENTS		4	49	)	12.3		22		0
		F	FIELD (	GOAL	S				
	1-1		20-29	30-39	40-4		50+	TC	TALS
Franks	0/	0	0/0	1/1	1/	'1	0/0		2/2
OPPONENTS	0/ 0/		0/0 0/0	1/1 1/1	1/ 0/		0/0 0/0		2/2 1/1
			SCOI	RING					
	TOTAL	TDR	TDP	TDRt	PAT	F	G S	2-PT	TP
Franks	0	0	0	0	0/0	2/2	2 0	0	6
D. Williams	1	Ō	1	Ō	0/0	0/0		0	6
DOLPHINS	1	0	1	0	0/0	2/2		0	12
OPPONENTS	4	2	2	0	3/4	1/		Ö	30
	TW	O-PC	DINT C	ONV	<b>ERSIO</b>	NS			
DOLPHINS 0-1, OP	PONENTS	5 0-0							
DOLPHINS 0-1, OP	PONENTS	5 0-0							

## **DEFENSIVE TWO-POINT CONVERSIONS**

**DOLPHINS 0, OPPONENTS 0** 

## **SACKS**

Suh 1.0

**DOLPHINS 1.0, OPPONENTS 5.0** 

## 2016 DEFENSIVE PLAYOFF STATISTICS

PLAYER	SOLO	ASST	TOT	SACKS/YDS	TFL	QBH	INT	PD	FF	FR
Alonso	1	5	6	0.0/0.0	0	0	0/0	0	0	0
Rambo	6	0	6	0.0/0.0	1	0	0/0	0	0	0
M. Thomas	3	3	6	0.0/0.0	0	0	1/16	1	0	0
Wake	3	3	6	0.0/0.0	0	1	0/0	0	0	0
Hewitt	3	2	5	0.0/0.0	0	0	0/0	0	0	0
Howard	3	2	5	0.0/0.0	1	0	1/11	2	0	0
Suh	4	0	4	1.0/9.0	1	1	0/0	0	0	0
Lippett	2	2	4	0.0/0.0	0	0	0/0	0	0	0
Mitchell	3	0	3	0.0/0.0	0	0	0/0	0	0	0
Phillips	2	1	3	0.0/0.0	2	0	0/0	0	0	0
Butler	0	2	2	0.0/0.0	0	0	0/0	0	0	0
Fede	1	1	2	0.0/0.0	0	0	0/0	0	0	0
Jenkins	2	0	2	0.0/0.0	0	0	0/0	0	0	0
McCain	0	2	2	0.0/0.0	0	0	0/0	0	0	0
N. Williams	1	1	2	0.0/0.0	0	0	0/0	0	0	0
Branch	1	0	1	0.0/0.0	0	0	0/0	0	0	0

NOTE: Special teams and miscellaneous tackles not included above.

**DEFENSIVE TOUCHDOWNS:** None.

MISCELLANEOUS TACKLES: Ajayi - 2, James - 1.

MISCELLANEOUS FUMBLE RECOVERIES: None.

SACKS:

Suh (1.0) - 1 at Pittsburgh (1/8/17)

INTERCEPTIONS:

M. Thomas (1) - 1 at Pittsburgh (1/8/17) Maxwell (1) - 1 at Pittsburgh (1/8/17)

# 2016 PLAYOFF SPECIAL TEAMS STATISTICS

PLAYER	SOLO	ASST.	TOTAL	FUM. FOR.	FUM. REC.	BLOCK FG	BLOCK PATs	BLOCK PUNTS
Paysinger	2	0	2	0	0	0	0	0
W. Aikens	1	0	1	0	0	0	0	0
M. Hull	1	0	1	0	0	0	0	0
J. Lucas	0	1	1	0	0	0	0	0
T. Reilly	0	1	1	0	0	0	0	0
J. Grant	0	0	0	0	1	0	0	0

# **PLAYOFF HISTORY**

# 1970 AFC PLAYOFF

RAIDERS 21, DOLPHINS 14 December 27, 1970 Oakland-Alameda County Coliseum Oakland, Calif.

Oakland quarterback Daryle Lamonica unloaded an 82-yard touchdown pass to Rod Sherman with 9:34 left to play as Oakland spoiled the Dolphins' first appearance in the playoffs, 21-14, on a field oozing with mud. The Dolphins, who had won six consecutive games to finish the season 10-4 and gain a wild-card berth, took a 7-0 lead in the second quarter when Bob Griese fired a 16-yard strike to Paul Warfield in the end zone. Lamonica matched that TD with a 22-yard toss to Fred Biletnikoff only 1:50 before halftime. Raiders right cornerback Willie Brown intercepted a wet and wobbly pass by Griese and fled 50 yards along the sideline for the tie-breaking TD. It came minutes after Jake Scott recovered an Oakland fumble at the Miami 10-yard line. The heave to Sherman was insurance. Only three plays earlier, Dolphins kicker Garo Yepremian missed a 24-yard field goal attempt for the second time in the game. Oakland's George Blanda also missed a 23-yarder.

MIAMI	0	7	0	7	_	14
OAKLAND	0	7	7	7	-	21

TEAM	QTR	TIME	PLAY DESCRIPTION	DRIVE INFO	MIA	OAK
Dolphins	2	3:31	Warfield, 16 pass from Griese (Yepremian kick)	2-19	7	0
Raiders	2	13:10	Biletnikoff, 22 pass from Lamonica (Blanda kick)	8-62	7	7
Raiders	3	12:26	Brown, 50 interception return (Blanda kick)		7	14
Raiders	4	5:26	Sherman, 82 pass from Lamonica (Blanda kick)	3-80	7	21
Dolphins	4	10:32	W. Richardson, 7 pass from Griese (Yepremian kick)	9-69	14	21

#### **ATT.** - 54,401

FIRST DOMAIS	Miami	Oakland
FIRST DOWNS	16	12
Rushing	5	5
Passing	9	/
Penalty	2	0
TOTAL NET YARDS	242	307
Total Net Plays	63	52
Average Gain	3.8	5.9
NET YARDS RUSHING	118	120
Rushes	33	36
Yards per Rush	3.6	3.3
NET YARDS PASSING	124	187
Completed - Attempted	13-27	8-16
Yards per Pass Play	4.1	11.7
Sacked - Yards Lost	3-31	0-0
Had Intercepted	1	0
PUNTS - AVERAGE	5-196-39.2	4-129-32.3
RETURN YARDAGE	51	90
Punts - Return Yards	25	11
Kickoffs - Return Yards	4-56	3-41
Interceptions - Return Yards	0-0	1-50
PENALTIES - YARDS	0-0	4-30
FUMBLES - LOST	2-0	4-30
I DIVIDLES - LOST	2-0	4-2

## INDIVIDUAL STATISTICS

RUSHING (Att-Yds-TD): Miami: Kiick 14-64; Morris 8-29; Csonka 10-23; Griese 1-2.

Oakland: Hubbard 18-58; Smith 9-37; Dixon 8-31; Banaszak 1-(-6).

PASSING (A-C-Y-TD-I): Miami: Griese 27-13-155-2-1.

Oakland: Lamonica 16-8-187-2-0.

RECEIVING (Rec-Yds-TD): Miami: Warfield 4-62-1; Kiick 4-34; W. Richardson 2-30-1; Morris 2-15; Twilley 1-14.

Oakland: Biletnikoff 3-46-1; Chester 2-47; Sherman 1-82-1; Smith 1-9; Dixon 1-3.

INTERCEPTIONS (Int-Yds-TD): Miami: None.

Oakland: Brown 1-50-1.

SACKS: Miami: None.

Oakland: Hilton 1; Curtis 1; Miller 1.

# 1971 AFC PLAYOFF

## DOLPHINS 27, CHIEFS 24 (2 OTs) December 25, 1971

Kansas City Municipal Stadium Kansas City, Mo.

Garo Yepremian ended 82 minutes and 40 seconds of an epic struggle by booting a 37-yard field goal with 7:40 elapsed in the second overtime, lifting the Dolphins past Kansas City, 27-24, on Christmas Day. The Dolphins battled from behind three times to tie the AFC West champions, the third time on Bob Griese's five-yard pass to tight end Marv Fleming with 96 seconds remaining in regulation. Kansas City running back Ed Podolak, who amassed 350 yards of all-purpose running, returned the ensuing kickoff 78 yards to the Dolphin 22 where Curtis Johnson missed a desperation tackle. With 35 seconds on the clock, Jan Stenerud missed a 32-yard field-goal try. Stenerud had a 42-yarder blocked by Nick Buoniconti in the fifth quarter, and Yepremian was short with a 45-yard effort. But Larry Csonka crashed 29 yards to the Chiefs 36, and that put Yepremian, the NFL's scoring leader, in position to win it. Goal posts were on the goal line; in 1974 the uprights were moved to the end line.

MIAMI KANSA	S CITY	0 10	10 0	7 7	7 7	0	3 0	_	27 24	
OTP TIME	DI AV	DESCRI	TION				חסו	/E INIE	<u> М</u>	

TEAM	QTR	TIME	PLAY DESCRIPTION	DRIVE INFO	MIA	KC
Chiefs	1	6:06	Stenerud 24 Field Goal	9-40	0	3
Chiefs	1	11:31	Podolak, 7 pass from Dawson (Stenerud kick)	6-35	0	10
Dolphins	2	2:22	Csonka, 1 run (Yepremian kick)	9-80	7	10
Dolphins	2	14:47	Yepremian 14 Field Goal	4-5	10	10
Chiefs	3	9:44	Otis, 1 run (Stenerud kick)	14-75	10	17
Dolphins	3	14:00	Kiick, 1 run (Yepremian kick)	8-71	17	17
Chiefs	4	8:14	Podolak, 3 run (Stenerud kick)	6-91	17	24
Dolphins	4	13:24	Fleming, 5 pass from Griese (Yepremian kick)	9-71	24	24
Dolphins	2-OT	7:40	Yepremian 37 Field Goal	6-40	27	24

#### **ATT.** – 50,374

FIRST DOWNS	Miami 22	Kansas City 23
Rushing	6	13
Passing	14	10
Penalty	2	0
TOTAL NET YARDS	407	451
Total Net Plays	78	71
Average Gain	5.2	6.4
NET YARDS RUSHING	144	213
Rushes	43	44
Yards per Rush	3.3	4.8
NET YARDS PASSING	263	238
Completed - Attempted	20-35	18-26
Yards per Pass Play	7.5	8.8
Sacked - Yards Lost	0-0	1-8
Had Intercepted	/ 240 40 0	2 102 51 0
PUNTS - AVERAGE	6-240-40.0	2-102-51.0
RETURN YARDAGE Punts - Return Yards	92 1-18	172 2-1
Kickoffs - Return Yards	2-61	4-154
Interceptions - Return Yards	2-13	2-17
PENALTIES - YARDS	5-26	6-44
FUMBLES - LOST	1-0	3-2
I OWIDELS LOST	1-0	5-2

#### INDIVIDUAL STATISTICS

**RUSHING (Att-Yds-TD):** Miami: Csonka 24-86-1; Kiick 15-56-1; Griese 2-9; Warfield 2-(-7). Kansas City: Hayes 22-100; Podolak 17-85-1; Wright 2-15; Otis 3-13-1.

PASSING (A-C-Y-TD-I): Miami: Griese 35-20-263-1-2.

Kansas City: Dawson 26-18-246-1-2.

RECEIVING (Rec-Yds-TD): Miami: Warfield 7-140; Twilley 5-58; Fleming 4-37-1; Kiick 3-24; Mandich 1-4.

Kansas City: Podolak 8-110-1; Wright 3-104; Taylor 3-12; Hayes 3-6; Frazier 1-14.

INTERCEPTIONS (Int-Yds-TD): Miami: Scott 1-13; Johnson 1-0.

Kansas City: Lanier 1-7; Lynch 1-0.

SACKS: Miami: Fernandez 0.5; Heinz 0.5.

Kansas City: None.

# 1971 AFC CHAMPIONSHIP

## DOLPHINS 21, COLTS 0 January 2, 1972

Orange Bowl Miami, Fla.

Three lightning plays and a persistent defense propelled the Dolphins into Super Bowl VI with a 21-0 rout of Baltimore before an all-time Orange Bowl record crowd of 78,939. Strong safety Dick Anderson intercepted a Johnny Unitas pass which was deflected by Curtis Johnson, and behind a wall of six open-field blocks, Anderson weaved 62 yards for a third-quarter touchdown. "My eyes were popping as I ran," Anderson said. "I've never seen so many people land on their heads." Before Anderson's convoy made it 14-0, the Dolphins staggered the defending Super Bowl champions when Bob Griese and Paul Warfield hooked up for a 75-yard TD pass. Warfield applied the clincher when he escaped 50 yards with a Griese pass, setting up a five-yard TD slam by fullback Larry Csonka. The Colts had not been held scoreless for 97 games over seven seasons. They were stopped at the Dolphins' 9 in the second quarter. Jim O'Brien missed two field-goal attempts and had another blocked by Lloyd Mumphord.

BALTIMORE	Λ	Λ	Λ	Λ.		0
DALITIVIONE	U	U	U	0	_	U
NALA NAL	7	^	7	7		21
IVIIAIVII	,	U	/	,	_	<b>4</b> 1

TEAM	QTR	TIME	PLAY DESCRIPTION	DRIVE INFO	BAL	MIA
Dolphins	1	8:21	Warfield, 75 pass from Griese (Yepremian kick)	2-80	0	7
Dolphins	3	10:21	Anderson, 62 interception return (Yepremian kick)		0	14
Dolphins	4	6:56	Csonka, 5 run (Yepremian kick)	6-74	0	21

#### **ATT.** - 78,629

	Baltimore	Miami
FIRST DOWNS	16	13
Rushing	6	8
Passing	10	4
Penalty	0	1
TOTAL NET YARDS	302	286
Total Net Plays	68	45
Average Gain	4.4	6.4
NET YARDS RUSHING	93	144
Rushes	29	35
Yards per Rush	3.2	4.1
NET YAR'DS PASSING	209	142
Completed - Attempted	20-36	4-8
Yards per Pass Play	5.4	14.2
Sacked - Yards Lost	3-15	2-16
Had Intercepted	3	1
PUNTS - AVERAGE	3-136-45.3	6-256-42.7
RETURN YARDAGE	78	115
Punts - Return Yards	5-20	2-20
Kickoffs - Return Yards	2-58	1-22
Interceptions - Return Yards	1-0	3-73
PENALTIES - YARDS	2-20	1-12
FUMBLES - LOST	1-0	0-0
	 	0 0

#### INDIVIDUAL STATISTICS

RUSHING (Att-Yds-TD): Baltimore: McCauley 15-50; Nottingham 11-33; Nowatzke 2-5; Unitas 2-1. Miami: Kiick 18-66; Csonka 15-63-1; Griese 1-12; Morris 1-3.

PASSING (A-C-Y-TD-I): Baltimore: Unitas 36-20-224-0-3.

Miami: Griese 8-4-158-1-1.

RECEIVING (Rec-Yds-TD): Baltimore: Hinton 6-98; Nottingham 4-26; Perkins 3-19; Havrilak 2-31; McCauley 2-24; Mitchell 1-14; Mackey 1-6; Matte 1-6.

Miami: Warfield 2-125-1; Twilley 2-33.

INTERCEPTIONS (Int-Yds-TD): Baltimore: Logan 1-0. Miami: Anderson 1-62-1; Kolen 1-11; Scott 1-0.

SACKS: Baltimore: Smith 1; M. Curtis 1.

Miami: Heinz 2.

## SUPER BOWL VI

## COWBOYS 24, DOLPHINS 3 January 16, 1972

Tulane Stadium New Orleans, La.

A 252-yard rushing attack and sharp passing by Roger Staubach spurred the Dallas Cowboys to a 24-3 victory over the Dolphins at Tulane Stadium. Duane Thomas pranced 95 yards on 19 carries, fullback Walt Garrison added 74 yards on 14 carries and Staubach passed twice for touchdowns to Lance Alworth and Mike Ditka. Staubach, who was sacked twice in the first quarter, bounced back

to complete 12 of 19 passes, and he scrambled from the Dolphin pass rush five times. The Dolphins were frustrated all day; in the first quarter, Larry Csonka lost a fumble and Bob Griese was chased by tackle Bob Lilly for a 29-yard loss. Griese also fumbled away a snap at the Dallas 16 in the fourth period. Although it was an intriguing 10-3 at halftime, the Cowboys marched 71 yards in eight plays after the kickoff, and Thomas swept three yards for the touchdown.

DALLAS	3	7	7	7	_	24
MIAMI	0	3	0	0	-	3

TEAM QTR	TIME	PLAY DESCRIPTION	DRIVE INFO	DAL	MIA
Cowboys 1	13:37	FG Clark 9 Field Goal	12-50	3	0
Cowboys 2	13:45	Alworth, 7 pass from Staubach (Clark kick)	10-76	10	0
Dolphins 2	14:56	Yepremian 31 Field Goal	5-44	10	3
Cowboys 3	5:17	D. Thomas, 3 run (Clark Kick)	8-71	17	3
Cowboys 4	3:18	Ditka, 7 pass from Staubach (Clark kick)	3-9	24	3

### **ATT.** – 80,591

	Dallas	Miami
FIRST DOWNS	23	10
Rushing	15	3
Passing	8	7
Penalty	0	0
3rd-Down Efficiency	6 for 13	2 for 9
4th-Down Efficiency	1 for 1	0 for 0
TOTAL NET YARDS	352	185
Total Net Plays	69	44
Average Gain	5.1	4.2
NET YARDS RUSHING	252	80
Rushes	48	20
Yards per Rush	5.3	4.0
Net Yards Passing	100	105
Completed - Attempted	12-19	12-23
Yards per Pass Play	4.8	4.4
Sacked - Yards Lost	2-19	1-29
Had Intercepted	0	1
PUNTS - AVERAGE	5-186-37.2	5-200-40.0
RETURN YARDAGE	74	143
Punts - Return Yards	11	1-21
Kickoffs - Return Yards	2-34	5-122
Interceptions - Return Yards	1-41	0-0
PENALTIÉS - YARDS	3-15	0-0
FUMBLES - LOST	1-1	2-2
RED-ZONE EFFICIENCY	3 for 5	0 for 1
GOAL-TO-GO EFFICIENCY	3 for 5	0 for 0
TIME OF POSSESSION	39:12	20:48

#### INDIVIDUAL STATISTICS

**RUSHING (Att-Yds-TD):** Dallas: Thomas 19-95-1; Garrison 14-74; Hill 7-25; Staubach 5-18; Ditka 1-17; Hayes 1-16; Reeves 1-7.

Miami: Csonka 9-40; Kiick 10-40; Griese 1-0.

PASSING (A-C-Y-TD-I): Dallas: Staubach 19-12-119-2-0.

Miami: Griese 23-12-134-1.

**RECEIVING (Rec-Yds-TD):** Dallas: Thomas 3-17; Alworth 2-28-1; Ditka 2-28-1; Hayes 2-23; Garrison 2-11: Hill 1-12.

Miami: Warfield 4-39; Kiick 3-21; Csonka 2-18; Fleming 1-27; Twilley 1-20; Mandich 1-9.

INTERCEPTIONS (Int-Yds-TD): Dallas: Howley 1-14.

Miami: None SACKS: Dallas: Lilly 1.

Miami: Fernandez 1; Riley 1.

# 1972 AFC PLAYOFF

## DOLPHINS 20, BROWNS 14 December 24, 1972

Orange Bowl Miami, Fla.

On the ropes in the fourth quarter after an unprecedented 14 victories, the Dolphins responded to a poised Earl Morrall and drove 80 yards for a touchdown with 4:56 to play for a 20-14 victory over the Cleveland Browns. Morrall, the NFL's leading passer after replacing the injured Bob Griese 10 weeks earlier, had completed only four passes for 38 yards. But he threw 15 and 35 yards to Paul

Warfield, reaching the Browns 20, and a pass interference call against linebacker Billy Andrews put the ball at the eight. Halfback Jim Kiick then bulled eight yards up the middle on a trap for the winning points. The triumph was sealed with a minute to play when Dolphins linebacker Doug Swift intercepted Cleveland OB Mike Phipps at the Dolphin 20. Despite stealing five of Phipps' passes, the Dolphins were stung by a 27-yard TD pass to Fair Hooker and trailed 14-13 with 8:11 to play.

CLEVELAND	0	0	7	7	_	14
MIAMI	10	0	0	10	_	20

TEAM	QTR	TIME	PLAY DESCRIPTION	DRIVE INFO	CLE	MIA
Dolphins	1	5:28	Babb, 5 recovery of blocked punt (Yepremian kick)		0	7
Dolphins	1	12:30	Yepremian 40 Field Goal	11-51	0	10
Browns	3	7:22	Phipps, 5 run (Cockroft kick)	5-44	7	10
Dolphins	4	1:28	Yepremian 46 Field Goal	8-32	7	13
Browns	4	6:49	Hooker, 27 pass from Phipps (Cockroft kick)	11-90	14	13
Dolphins	4	10:06	Kiick, 8 run (Yepremian kick)	6-80	14	20

#### **ATT.** – 78,196

	Cleveland	Miami
FIRST DOWNS	15	17
Rushing	9	11
Passing	6	4
Penalty	0	2
TOTAL NET YARDS	283	272
Total Net Plays	57	64
Average Gain	5.0	4.3
NET YARDS RUSHING	165	198
Rushes	32	47
Yards per Rush	5.2	4.2
NET YARDS PASSING	118	74
Completed - Attempted	9-23	6-13
Yards per Pass Play	4.7	4.4
Sacked - Yards Lost	2-13	4-14
Had Intercepted	5	0
PUNTS - AVERAGE	6-208-34.7	5-210-42.0
RETURN YARDAGE	102	63
Punts - Return Yards	2-46	11
Kickoffs - Return Yards	3-56	0-0
Interceptions - Return Yards	0-0	5-64
PENALTIES - YARDS	3-25	3-25
FUMBLES - LOST	2-0	2-2
101115223	2 0	2 2

#### INDIVIDUAL STATISTICS

RUSHING (Att-Yds-TD): Cleveland: Scott 16-94; Phipps 8-47-1; Brown 4-13; Kelly 4-11.

Miami: Morris 15-72; Kiick 14-50-1; Warfield 2-41; Csonka 12-32; Morrall 4-3.

PASSING (A-C-Y-TD-I): Cleveland: Phipps 23-9-131-1-5.

Miami: Morrall 13-6-88-0-0.

RECEIVING (Rec-Yds-TD): Cleveland: B. Scott 4-30; Hooker 3-53-1; Kelly 1-27; Morin 1-21.

Miami: Twilley 3-33; Warfield 2-50; Kiick 1-5.

INTERCEPTIONS (Rec-Yds-TD): Cleveland: None.

Miami: Swift 2-19; Anderson 2-12; Johnson 1-33.

SACKS: Cleveland: Roman 2; Sherk 1; Johnson 1.

Miami: Fernandez 1; Stanfill 1.

# 1972 AFC CHAMPIONSHIP

DOLPHINS 21, STEELERS 17 December 31, 1972 Three Rivers Stadium Pittsburgh, Pa.

Quarterback Bob Griese, playing 11 weeks after he had broken his right leg, ignited a third-quarter touchdown drive with a 52-yard pass to Paul Warfield, and the Dolphins overtook the Pittsburgh Steelers, 21-17, in unusually warm 63-degree weather. Griese was given the nod in the second half after Earl Morrall had flipped a nine-yard touchdown pass to Larry Csonka for a 7-7 halftime deadlock. Punter Larry Seiple broke loose on a daring 37-yard run on fourth down to set up that TD. Trailing 10-7, Griese directed TD drives of 80 and 49 yards with Jim Kiick blasting two and three yards for the scores. Steeler quarterback Terry Bradshaw, who closed the gap with four straight completions on a 71-yard TD drive, was intercepted by Nick Buoniconti at midfield with 2½ minutes to play. In addition to Seiple's dash, the Dolphins converted fourth-down situations on both Griese-led drives.

MIAMI	0	7	7	7		21
PITTSBURGH	7	0	3	7	_	17

TEAM	QTR	TIME	PLAY DESCRIPTION	DRIVE INFO	MIA	PIT
Steelers	1	10:45	Mullins, recovery of Bradshaw fumble (Gerela kick)	10-48	0	7
Dolphins	2	3:03	Csonka, 9 pass from Morrall (Yepremian kick)	9-80	7	7
Steelers	3	4:04	Gerala 14 Field Goal	9-73	7	10
Dolphins	3	11:39	Kiick, 2 run (Yepremian kick)	11-80	14	10
Dolphins	4	7:35	Kiick, 3 run (Yepremian kick)	11-49	21	10
Steelers	4	9:39	Young, 12 pass from Bradshaw (Gerela kick)	4-71	21	17

#### **ATT.** - 50,350

FIRST DOWNS	<b>Miami</b> 19	Pittsburgh
Rushing	11	6
Passing	6	6
Penalty	2	1
TOTAL NET YARDS	314	250
Total Net Plays	65	48
Average Gain	4.8	5.2
NET YARDS RUSHING	193	128
Rushes	49	26
Yards per Rush	3.9	4.9
NET YARDS PASSING	121	122
Completed - Attempted	10-16	10-20
Yards per Pass Play	7.6	5.5
Sacked - Yards Lost	0-0	2-15
Had Intercepted	1	2
PUNTS - AVERAGE	4-142-35.5	4-205-51.3
RETURN YARDAGE	34	118
Punts - Return Yards	0-0	1-5
Kickoffs - Return Yards	1-23	3-85
Interceptions - Return Yards	2-11	1-28
PENALTIÉS - YARDS	2-19	4-30
FUMBLES - LOST	0-0	2-0

#### INDIVIDUAL STATISTICS

RUSHING (Att-Yds-TD): Miami: Morris 16-76; Csonka 24-68; Seiple 1-37; Kiick 8-12-2. Pittsburgh: Harris 16-76; Fuqua 8-47; Bradshaw 2-5.

**PASSING** (A-C-Y-TD-I): Miami: Morrall 11-7-51-1-1; Griese 5-3-70-0-0.

Pittsburgh: Bradshaw 10-5-80-1-2; Hanratty 10-5-57-0-0. RECEIVING (Rec-Yds-TD): Miami: Fleming 5-50; Warfield 2-63; Csonka 1-9-1; Mandich 1-5; Morris 1-(-6). Pittsburgh: Young 4-54-1; Shanklin 2-49; Harris 2-3; McMakin 1-22; Brown 1-9.

INTERCEPTIONS (Int-Yds-TD): Miami: Buoniconti 1-6; Kolen 1-5.

Pittsburgh: Edwards 1-28.

SACKS: Miami: Stanfill 1-5; Den Herder 0.5.

Pittsburgh: None.

# SUPER BOWL VII

## **DOLPHINS 14, REDSKINS 7** January 14, 1973

Memorial Coliseum Los Angeles, Calif.

"This is the ultimate," Coach Don Shula said quietly after his unbeaten Dolphins dominated the Washington Redskins, 14-7, to cap a perfect season. It was Shula's first Super Bowl triumph in three tries. A record Super Bowl paid crowd of 90,182 saw the Dolphins surge to a 14-0 halftime lead even as one touchdown was nullified by an offside penalty. Miami intercepted three of Bill Kilmer's passes, and Manny Fernandez scuttled the Redskin running game with 17 tackles. An original Dolphin, Howard Twilley, eluded cornerback Pat Fischer to snare a 28-yard touchdown pass from Bob Griese in the first quarter. Griese's 57-yard TD bomb to Paul Warfield was erased by the penalty, but a 32-yard interception return by linebacker Nick Buoniconti set up the Dolphins' second score. Safety Jaké Scott thwarted Kilmer with an end zone interception and 55-yard runback. The Redskins finally scored on a bizarre 49-yard fumble recovery by Mike Bass after a blocked field goal and attempted pass by kicker Garo Yepremian. Scott was named MVP.

MIAMI	7	7	0	0	_	14
WASHINGTON	0	0	0	7	_	7

TEAM QTR	TIME	PLAY DESCRIPTION	DRIVE INFO	MIA	WAS
Dolphins 1	14:59	Twilley, 28 pass from Griese (Yepremian kick)	6-63	7	0
Dolphins 2	14:42	Kiick, 1 run (Yepremian kick)	5-27	14	0
Redskins 4	12:53	Bass, 49 fumble recovery (Knight kick)		14	7

### **ATT.** - 90,182

	Miami	Washington
FIRST DOWNS	12	16
Rushing	7	9
Passing	5	7
Penalty	0	0
3rd-Down Efficiency	3 for 11	3 for 13
4th-Down Efficiency	0 for 0	0 for 1
TOTAL NET YARDS	253	228
Total Net Plays	50	66
Average Gain	5.1	3.5
NET YARDS RUSHING	184	141
Rushes	37	36
Yards per Rush	5.0	3.9
NET YARDS PASSING	69	87
Completed - Attempted	8-11	14-28
Yards per Pass Play	5.3	2.9
Sacked - Yards Lost	2-19	2-17
Had Intercepted	1	3
PUNTS - AVERAGE	7-301-43.0	5-156-31.2
RETURN YARDAGE	132	54
Punts - Return Yards	2-4	4-9
Kickoffs - Return Yards	2-33	3-45
Interceptions - Return Yards	3-95	1-0
PENALTIÉS - YARDS	3-35	3-25
FUMBLES - LOST	2-1	1-0
RED-ZONE EFFICIENCY	1 for 2	0 for 2
GOAL-TO-GO EFFICIENCY	1 for 2	0 for 0
TIME OF POSSESSION	27:29	32:31

## INDIVIDUAL STATISTICS

RUSHING (Att-Yds-TD): Miami: Csonka 15-112; Kiick 12-38-1; Morris 10-34. Washington: Brown 22-72; Harraway 10-37; Kilmer 2-18; C.Taylor 1-8; Smith 1-6.

PASSING (A-C-Y-TD-I): Miami: Griese 11-8-88-1-1.

Washington: Kilmer 28-14-104-0-3.

RECEIVING (Rec-Yds-TD): Miami: Warfield 3-36; Kiick 2-6; Twilley 1-28-1; Mandich 1-19; Csonka 1-(-1). Washington: Jefferson 5-50; Brown 5-26; C.Taylor 2-20; Smith 1-11; Harraway 1-(-3). INTERCEPTIONS (Int-Yds-TD): Miami: Scott 2-63; Buoniconti 1-32.

Washington: Owens 1-0.

SACKS: Miami: Fernandez 1; Stanfill 1. Washington: Talbert 1; Biggs 1.

# 1973 AFC PLAYOFF

### **DOLPHINS 34, BENGALS 16** December 23, 1973

Orange Bowl Miami, Fla.

A defense which had allowed only 15 touchdowns all season kept the Cincinnati Bengals out of the end zone while the Dolphins hammered 241 yards on the ground for a convincing 34-16 victory. Mercury Morris scooted 106 yards on 20 carries and Bob Griese completed 11 of 18 passes, including TDs of 13 yards to Paul Warfield and seven yards to Jim Mandich. Garo Yepremian converted field goals of 50 and 46 yards in the second half to widen the winning margin. The Dolphins led 21-3 when a lapse just before halftime gave life to the Bengals. Safety Neal Craig intercepted Griese and returned it 45 yards for a score, and Horst Muhlmann booted field goals of 46 and 12 yards – the second coming after Morris fumbled a kickoff – to make it 21-16.

CINCINNATI	3	13	0	0	_	16
MIAMI	14	7	10	3	_	34

QTR	TIME	PLAY DESCRIPTION	DRIVE INFO	CIN	MIA
1	5:23	Warfield, 13 pass from Griese (Yepremian kick)	10-80	0	7
1	9:22	Muhlmann 24 Field Goal	10-55	3	7
1	14:39	Csonka, 1 run (Yepremian kick)	12-80	3	14
2	7:23	Morris, 4 run (Yepremian kick)	7-75	3	21
2	11:34	Craig, 45 interception return (Muhlmann kick)		10	21
2	14:52	Muhlmann 46 Field Goal	6-29	13	21
	1 1 1 2 2	1 5:23 1 9:22 1 14:39 2 7:23 2 11:34	QTRTIMEPLAY DESCRIPTION15:23Warfield, 13 pass from Griese (Yepremian kick)19:22Muhlmann 24 Field Goal114:39Csonka, 1 run (Yepremian kick)27:23Morris, 4 run (Yepremian kick)211:34Craig, 45 interception return (Muhlmann kick)214:52Muhlmann 46 Field Goal	1       5:23       Warfield, 13 pass from Griese (Yepremian kick)       10-80         1       9:22       Muhlmann 24 Field Goal       10-55         1       14:39       Csonka, 1 run (Yepremian kick)       12-80         2       7:23       Morris, 4 run (Yepremian kick)       7-75         2       11:34       Craig, 45 interception return (Muhlmann kick)	1     5:23     Warfield, 13 pass from Griese (Yepremian kick)     10-80     0       1     9:22     Muhlmann 24 Field Goal     10-55     3       1     14:39     Csonka, 1 run (Yepremian kick)     12-80     3       2     7:23     Morris, 4 run (Yepremian kick)     7-75     3       2     11:34     Craig, 45 interception return (Muhlmann kick)     10

Bengals	2	14:56	Muhlmann 12 Field Goal	1-0	16	21
Dolphins	3	5:18	Mandich, 7 pass from Griese (Yepremian kick)	7-72	16	28
Dolphins	3	10:12	Yepremian 50 Field Goal	7-16	16	31
Dolphins	4	3:40	Yepremian 46 Field Goal	8-32	16	34

#### **ATT.** - 80.047

	Cincinnati	Miami
FIRST DOWNS	11	27
Rushing	5	18
Passing	6	9
Penalty	0	0
TOTAL NET YARDS	194	400
Total Net Plays	50	71
Average Gain	3.9	5.6
NET YARDS RUSHING	97	241
Rushes	20	52
Yards per Rush	4.9	4.6
NET YARDS PASSING	97	159
Completed - Attempted	14-27	11-19
Yards per Pass Play	3.2	8.4
Sacked - Yards Lost	3-16	0-0
Had Intercepted	1	2
PUNTS - AVERAGE	7-254-36.3	2-98-49.0
RETURN YARDAGE	113	39
Punts - Return Yards	2-26	2-6
Kickoffs - Return Yards	2-42	2-14
Interceptions - Return Yards	2-45	1-19
PENALTIÉS - YARDS	2-19	1-5
FUMBLES - LOST	0-0	2-1

#### INDIVIDUAL STATISTICS

RUSHING (Att-Yds-TD): Cincinnati: Clark 7-40; Anderson 3-26; Johnson 2-17; Elliot 7-15; Curtis 1-(-1).

Miami: Morris 20-106-1; Csonka 20-71-1; Kiick 10-51; Leigh 1-8; Nottingham 1-5.

PASSING (A-C-Y-TD-I): Cincinnati: Anderson 27-14-113-0-1.

Miami: Griese 18-11-159-2-1; Briscoe 1-0-0-0-1.

RECEIVING (Rec-Yds-TD): Cincinnati: Elliott 9-53; Joiner 2-33; Clark 2-18; Curtis 1-9. Miami: Warfield 4-95-1; Mandich 3-28-1; Kiick 3-19; Briscoe 1-17.

Miami: Warfield 4-95-1; Mandich 3-28-1; Kiick 3-19; Briscoe 1-17. INTERCEPTIONS (Int-Yds-TD): Cincinnati: Craig 1-45-1; Casanova 1-0.

Miami: Anderson 1-19. **SACKS:** Cincinnati: None.

Miami: Matheson 2; Stanfill 1.

# 1973 AFC CHAMPIONSHIP

## DOLPHINS 27, RAIDERS 10 December 30, 1973

Orange Bowl Miami, Fla.

A relentless running attack with Larry Csonka and Mercury Morris accounting for 203 of the 266 yards, respectively, powered the Dolphins to a 27-10 triumph over the Oakland Raiders for a third straight American Conference title. Csonka, a 237-pound battering ram who had his third consecutive 1,000-yard season, scored three touchdowns with his 117 yards on 29 carries. The Dolphins covered 64 and 63 yards exclusively on the ground for a 14-0 halftime lead. Then as the Raiders battled to within 17-10, Bob Griese directed ground assaults of 63 yards, culminating in a field goal, and 42 yards, ending in Csonka's third TD. Defensively, safety Dick Anderson forced a fourth-down fumble by Marv Hubbard at midfield, and the Dolphins took possession with a 20-10 lead and six minutes to play. Oakland had stopped Miami's 18-game winning streak, 12-7, three months earlier.

OAKLAND	0	0	10	0	_	10
MIAMI	7	7	3	10	_	27

TEAM	QTR	TIME	PLAY DESCRIPTION	DRIVE INFO	OAK	MIA
Dolphins	1	5:13	Csonka, 11 run (Yepremian kick)	8-64	0	7
Dolphins	2	14:43	Csonka, 2 run (Yepremian kick)	15-63	0	14
Raiders	3	5:11	Blanda 21 Field Goal	11-63	3	14
Dolphins			Yepremian 42 Field Goal	3-8	3	17
Raiders	3	12:22	Siani, 25 pass from Stabler (Blanda kick)	10-79	10	17
Dolphins	4	5:18	Yepremian 26 Field Goal	11-63	10	20
Dolphins	4	13:11	Csonka, 2 run (Yepremian kick)	10-42	10	27

**ATT.** – 75,105

	Oakland	Miami
FIRST DOWNS	15	21
Rushing	4	18
Passing	9	2
Penalty	2	1
TOTAL NET YARDS	236	292
Total Net Plays	49	60
Average Gain	4.8	4.9
NET YARDS RUSHING	107	266
Rushes	26	53
Yards per Rush	4.1	5.0
NET YARDS PASSING	129	26
Completed - Attempted	15-23	3-6
Yards per Pass Play	5.6	3.7
Sacked - Yards Lost	0-0	1-8
Had Intercepted	1	1
PUNTS - AVERAGE	2-102-51.0	1-39-39.0
RETURN YARDAGE	89	129
Punts - Return Yards	1-0	2-10
Kickoffs - Return Yards	4-89	3-90
Interceptions - Return Yards	1-0	1-29
PENALTIĖS - YARDS	3-35	3-26
FUMBLES - LOST	1-0	1-0

RUSHING (Att-Yds-TD): Oakland: Hubbard 10-54; C. Smith 10-35; Davis 4-15; Banaszak 2-3.

Miami: Csonka 29-117-3; Morris 14-86; Griese 3-39; Kiick 6-12; Nottingham 1-12.

PASSING (A-C-Y-TD-I): Oakland: Stabler 23-15-129-1-1.

Miami: Griese 6-3-34-0-1.

RECEIVING (Rec-Yds-TD): Oakland: C.Smith 5-43; Siani 3-45-1; Biletnikoff 2-15; Hubbard 2-11;

Moore 2-9; Davis 1-6. Miami: Warfield 1-27; Briscoe 1-6; Kiick 1-1.

INTERCEPTIONS (Int-Yds-TD): Oakland: Brown 1-0.

Miami: Matheson 1-29. **SACK:** Oakland: Sistrunk 1.

Miami: None.

## SUPER BOWL VIII

## DOLPHINS 24, VIKINGS 7 January 13, 1974

Rice Stadium Houston, Texas

Winning for the 32nd time in 34 games, the Dolphins repeated as Super Bowl champions and proved themselves "Best Ever" with a 24-7 rout of the Minnesota Vikings at Rice Stadium. There was no doubt from the beginning. The Dolphins swept 62 yards in 10 plays with the opening kickoff, scoring on Larry Csonka's five-yard smash. Minnesota punted, and the onslaught resumed with a 56-yard, 10-play Dolphin drive capped by Jim Kiick's one-yard plunge. It was 17-0 before the Vikings crossed their 40, and a fourth-down fumble by Minnesota's Oscar Reed was recovered by safety Jake Scott at the Dolphins' six-yard line. A brilliant, diving catch by Paul Warfield netted 27 yards on a third-quarter TD drive that hiked the score to 24-0. Csonka finished with his best-ever total of 145 yards on 33 carries. The Dolphins rushed for 703 yards and outscored opponents 85-33 in the three-game playoff blitz. Csonka's yardage was a Super Bowl record and he was named MVP.

MINNESOTA	0	0	0	7	_	7
MIAMI	14	3	7	0	-	24

IEAM QIF	IIIVIE	PLAY DESCRIPTION	DRIVE INFO	MIN	MIA
Dolphins 1	5:27	Csonka, 5 run (Yepremian kick)	10-62	0	7
Dolphins 1	13:38	Kiick, 1 run (Yepremian kick)	10-56	0	14
Dolphins 2	8:58	Yepremian 28 Field Goal	8-44	0	17
Dolphins 3	6:16	Csonka, 2 run (Yepremian kick)	8-43	0	24
Vikings 4	1:35	Tarkenton, 4 run (Cox kick)	10-57	7	24

**ATT.** – 71,882

Minnesota	Miami
14	21
5	13
8	4
1	4
8 for 15	4 for 11
0 for 1	1 for 1
	14 5 8 1 8 for 15

TOTAL NET YARDS Total Net Plays Average Gain NET YARDS RUSHING Rushes Yards per Rush	238 54 4.4 72 24 3.0	259 61 4.2 196 53 3.7
Net Yards Passing	166	63
Completed - Attempted	18-28	6-7
Yards per Pass Play	5.5	7.9
Sacked - Yards Lost	2-16	1-10
Had Intercepted	1	0
PUNTS - AVERAGE RETURN YARDAGE Punts - Return Yards Kickoffs - Return Yards Interceptions - Return Yards PENALTIES - YARDS FUMBLES - LOST	5-211-42.2 69 0-0 4-69 0-0 7-65 2-1	3-119-39.7 77 3-20 2-47 1-10 1-4 1-0
RED-ZONE EFFICIENCY	1 for 2	3 for 3
GOAL-TO-GO EFFICIENCY	0 for 0	3 for 3
TIME OF POSSESSION	26:15	33:45

RUSHING (Att-Yds-TD): Minnesota: Reed 11-32; Foreman 7-18; Tarkenton 4-17-1; Marinaro 1-3; B. Brown 1-2.

Miami: Csonka 33-145-2; Morris 11-34; Kiick 7-10-1; Griese 2-7.

PASSING (A-C-Y-TD-I): Minnesota: Tarkenton 28-18-182-0-1.

Miami: Griese 7-6-73-0-0.

RECEIVING (Rec-Yds-TD): Minnesota: Foreman 5-27; Gilliam 4-44; Voight 3-46; Marinaro 2-39; B. Brown 1-9; Kingsriter 1-9; Lash 1-9; Reed 1-(-1).

Miami: Warfield 2-33; Mandich 2-21; Briscoe 2-19.

INTERCEPTIONS (Int-Yds-TD): Minnesota: None.

Miami: Johnson 1-10. **SACKS:** Minnesota: Paige 1.

Miami: Fernandez 1; Den Herder 1.

# 1974 AFC PLAYOFF

#### RAIDERS 28, DOLPHINS 26 December 21, 1974

Oakland-Alameda County Coliseum Oakland, Calif.

Oakland quarterback Ken Stabler, falling in the clutches of Vern Den Herder, unloaded a wobbly eight-yard pass that Clarence Davis wrestled from three defenders in the end zone, and the Raiders scored a stunning 28-26 victory over the defending champion Dolphins. Stabler, who had spent the last of his timeouts, appeared to have thrown an interception. But running back Davis clutched the football when bodies were untangled with 26 seconds remaining. It was the fourth TD pass for lefthander Stabler and his second "freak" score. Four minutes earlier Cliff Branch fell while catching a pass at the Dolphins' 27, but defender Henry Stuckey also slipped, and Branch got up and escaped for a 72-yard TD. The Dolphins, trailing by two points, went ahead with 2:08 remaining as rookie Benny Malone broke two tackles on a 23-yard touchdown run along the sideline.

MIAMI	7	3	6	10	_	26
OAKLAND	0	7	7	14	-	28

TEAM	QTR	TIME	PLAY DESCRIPTION	DRIVE INFO	MIA	OAK
Dolphins	1	0:15	N. Moore, 89 kickoff return (Yepremian kick)		7	0
Raiders	2	7:21	C. Smith, 31 pass from Stabler (Blanda kick)	7-78	7	7
Dolphins	2	13:59	Yepremian 33 Field Goal	11-47	10	7
Raiders	3	6:55	Biletnikoff, 13 pass from Stabler (Blanda kick)	9-60	10	14
Dolphins	3	8:22	Warfield, 16 pass from Griese (kick failed)	5-65	16	14
Dolphins	4	3:10	Yepremian 46 Field Goal	8-53	19	14
Raiders	4	10:23	Branch, 72 pass from Stabler (Blanda kick)	2-83	19	21
Dolphins	4	12:52	Malone, 23 run (Yepremian kick)	4-68	26	21
Raiders	4	14:34	Davis, 8 pass from Stabler (Blanda kick)	8-68	26	28

**ATT.** - 54,020

	Miami	Oakland
FIRST DOWNS	18	19
Rushing	10	8
Passing	6	11
Penalty	2	0
TOTAL NET YARDS	294	411
Total Net Plays	57	64
Average Gain	5.2	6.4
NET YARDS RUSHING	213	135
Rushes	41	32
Yards per Rush	5.2	4.2
NET YARDS PASSING	81	276
Completed - Attempted	7-14	20-30
Yards per Pass Play	5.1	8.6
Sacked - Yards Lost	2-20	2-17
Had Intercepted	1	1
PUNTS - AVERAGE	6-199-33.2	7-299-42.7
RETURN YARDAGE	202	156
Punts - Return Yards	3-5	3-16
Kickoffs - Return Yards	5-183	6-135
Interceptions - Return Yards	1-14	1-5
PENALTIĖS - YARDS	3-15	3-59
FUMBLES - LOST	0-0	0-0

**RUSHING (Att-Yds-TD):** Miami: Csonka 24-114; Malone 14-83-1; Griese 2-14; Kiick 1-2. Oakland: Davis 12-59; Hubbard 14-55; Banaszak 3-14; Stabler 3-7.

PASSING (A-C-Y-TD-I): Miami: Griese 14-7-101-1-1.

Oakland: Stabler 30-20-293-4-1.

**RECEIVING (Rec-Yds-TD):** Miami: Warfield 3-47-1; N. Moore 2-40; Nottingham 1-9; Kiick 1-5. Oakland: Biletnikoff 8-122-1; Branch 3-84-1; Moore 3-22; C. Smith 2-35-1; C. Davis 2-16-1; Hubbard 1-9: Pitts 1-5.

INTERCEPTIONS (Int-Yds-TD): Miami: Anderson 1-14.

Oakland: Villapiano 1-5.

SACKS: Miami: Den Herder 1; Fernandez 1.

Oakland: Sistrunk 1; Jones 1.

# 1978 AFC WILD-CARD PLAYOFF

## OILERS 17, DOLPHINS 9 December 24, 1978

Orange Bowl Miami, Fla.

The Houston Oilers amassed a 455-209 margin in total yardage, and aided by five Dolphins turnovers, gained a 17-9 victory in a battle of AFC wild-card entries at the Orange Bowl. Toni Fritsch kicked a 35-yard field goal with 7:25 remaining to snap a 7-7 tie that existed since the first quarter. An interception by linebacker Greg Bingham led to a clinching 50-yard touchdown drive capped by Earl Campbell's one-yard dive with 1:55 to go. Campbell, the NFL rushing leader with 1,450 yards as a rookie, had been checked for only 16 yards on 13 carries in the first half. Dolphins quarterback Bob Griese, playing with very sore ribs, connected with tight end Andre Tillman for a 13-yard TD after Earnie Rhone had recovered a fumbled punt at the Houston 21. But Griese completed only 13 of 28 passes. Twice the Dolphins lost the ball inside the Oilers 10-yard line when the game was tied. Houston's Dan Pastorini wore a flak jacket to protect three broken ribs, and he passed for 261 of his 306-yard total in the first half.

HOUSTON	7	0	0	10	_	17
MIAMI	7	0	0	2	_	9

TEAM	QTR	TIME	PLAY DESCRIPTION	DRIVE INFO	HOU	MIA
Dolphins	1	9:58	Tillman, 13 pass from Griese (Yepremian kick)	2-21	0	7
Oilers	1	14:57	Wilson, 13 pass from Pastorini (Fritsch kick)	10-71	7	7
Oilers	4	7:35	Fritsch 35 Field Goal	10-53	10	7
Oilers	4	13:05	Campbell, 1 run (Fritsch kick)	10-50	17	7
Dolphins	4	14:49	Safety, Pastorini runs out of end zone		17	9

#### **ATT.** - 70,036

	Houston	Miami
FIRST DOWNS	23	14
Rushing	9	6
Passing	14	7
Penalty	0	1

3rd-Down Efficiency TOTAL NET YARDS Total Net Plays Average Gain NET YARDS RUSHING	8 for 16 455 77 5.9 165	5 for 12 209 57 3.7 91
Rushes	45	25
Yards per Rush NET YARDS PASSING	3.7 290	3.6 118
Completed - Attempted	20-30	12-30
Yards per Pass Play	9.1	3.7
Sacked - Yards Lost	2-16	2-19
Had Intercepted	0	3
PUNTS - AVERAGE	5-220-44.0	5-243-48.6
RETURN YARDAGE	70	133
Punts - Return Yards	3-11	1-24
Kickoffs - Return Yards	2-55	5-109
Interceptions - Return Yards	3-4	0-0
PENALTIĖS - YARDS	5-37	1-5
FUMBLES - LOST	3-1	2-2
TIME OF POSSESSION	35:43	24:17

RUSHING (Att-Yds-TD): Houston: Campbell 26-84-1; Wilson 14-76; Poole 1-12; Coleman 1-2; Pastorini 3-(-9).

Miami: L. Harris 9-43; Williams 13-41; N. Moore 1-7; Bulaich 2-0.

PASSING (A-C-Y-TD-I): Houston: Pastorini 29-20-306-1-0; Barber 1-0-0-0-0.

Miami: Griese 28-11-114-1-2; Strock 2-1-23-0-1.

RECEIVING (Rec-Yds-TD): Houston: Burrough 6-103; Wilson 5-40-1; Barber 4-112; Woods 2-22; Campbell 1-13; Caster 1-11; Coleman 1-5.

Miami: D. Harris 4-42; N. Moore 2-28; Tillman 2-24-1 Bulaich 2-14; L. Harris 1-21;

Williams 1-8. INTERCEPTIONS (Int-Yds-TD): Houston: Bingham 1-4, Reinfeldt 1-0, Stemrick 1-0.

Miami: None. **SACKS:** Houston: Washington 1; Bethea 1.

Miami: Bokamper 2.

# 1979 AFC PLAYOFF

### STEELERS 34, DOLPHINS 14 December 30, 1979

Three Rivers Stadium Pittsburgh, Pa.

Launching a drive to their fourth Super Bowl title in six years, the Pittsburgh Steelers scored touchdowns on their first three possessions and coasted to a 34-14 victory at Three Rivers Stadium. Miami managed only 25 yards rushing against the Steel Curtain and was stopped twice in the second quarter after achieving a first down inside the Steelers 10-yard line. The Dolphins got as close as 20-7 with a seven-yard TD pass from Bob Griese to Duriel Harris in the third period, but Pittsburgh responded with a 69-yard TD drive. The Steelers marched 62, 62 and 56 yards for their first-quarter scores when quarterback Terry Bradshaw completed 8 of 10 passes, including touchdowns to John Stallworth and Lynn Swann, who was standing alone in the end zone. Don Strock directed a 13-play, 76-yard TD drive after relieving Griese in the fourth quarter

MIAMI	0	0	7	7	_	14
PITTSBURGH	20	0	7	7	_	34

TEAM	QTR	TIME	PLAY DESCRIPTION	DRIVE INFO	MIA	PIT
Steelers	1	7:02	Thornton, 1 run (Bahr kick)	13-62	0	7
Steelers	1	11:03	Stallworth, 17 pass from Bradshaw (kick blocked)	9-62	0	13
Steelers	1	14:09	Swann, 20 pas's from Bradshaw (Bahr kick)	6-56	0	20
Dolphins	3	3:55	Harris, 7 pass from Griese (von Schamann kick)	2-11	7	20
Steelers	3	8:58	Bleier, 1 run (Bahr kick)	12-69	7	27
Steelers	4	5:56	Harris, 5 run (Bahr kick)	9-43	7	34
Dolphins	4	11:53	Csonka, 1 run (von Schamann kick)	13-76	14	34

#### **ATT.** - 50,214

	Miami	Pittsburgh
FIRST DOWNS	16	27
Rushing	2	14
Passing	11	12
Penalty	3	1
3rd-Down Efficiency	7 for 19	11 for 14

TOTAL METAWARDS	0.40	070
TOTAL NET YARDS	249	379
Total Net Plays	65	72
Average Gain	3.8	5.3
NET YARDS RUSHING	25	159
Rushes	22	40
Yards per Rush	1.1	4.0
NET YARDS PASSING	224	220
Completed - Attempted	22-40	21-31
Yards per Pass Play	5.2	6.9
Sacked - Yards Lost	3-19	1-10
Had Intercepted	2	0
PUNTS - AVERAGE	4-145-36.3	2-59-29.5
RETURN YARDAGE	87	80
Punts - Return Yards	0-0	4-31
Kickoffs - Return Yards	6-87	2-46
Interceptions - Return Yards	0-0	2-3
PENALTIÉS - YARDS	4-35	8-41
FUMBLES - LOST	0-0	3-3
TIME OF POSSESSION	27:15	32:45

RUSHING (Att-Yds-TD): Miami: Csonka 10-20-1; Davis 2-12; Griese 1-1; Williams 8-1; Roberts 1-(-9). Pittsburgh: Harris 21-83-1; Thornton 12-52-1; Hawthorne 2-15; Bleier 4-13-1; Anderson 1-(-4). PASSING (A-C-Y-TD-I): Miami: Griese 26-14-118-1-1; Strock 14-8-125-0-1.

Pittsburgh: Bradshaw 31-21-230-2-0.

**RECEIVING** (Rec-Yds-TD): Miami: Williams 6-26; Moore 5-93; Harris 3-61-1; Nathan 3-27; Davis 2-24; Hardy 2-12; Torrey 1-0.

Pittsburgh: Stallworth 6-86-1; Harris 5-32; Smith 4-41; Swann 3-37-1; Thornton 3-34.

INTERCEPTIONS (Int-Yds-TD): Miami: Noné. Pittsburgh: Winston 1-3; Woodruff 1-0. SACKS: Miami: Barisich 0.5; Den Herder 0.5. Pittsburgh: Dunn 1.5; Greene 1; Lambert 0.5.

## 1981 AFC PLAYOFF

### CHARGERS 41, DOLPHINS 38 (OT) January 2, 1982

Orange Bowl Miami, Fla.

A record-setting showcase of the passing game resulted in NFL playoff marks for most points (79), most total yards (1,036) and most drama as the San Diego Chargers outlasted the Dolphins 41-38 in overtime. "The Miracle That Died" was the Miami Herald headline after the Dolphins rallied behind reserve quarterback Don Strock to overcome a 24-point deficit. The Pro Football Hall of Fame voted the contest as the "NFL's Game of the '80s." Strock completed 29 of 43 passes for 403 yards and four touchdowns, spurring the Dolphins to a 38-31 lead. A 12-yard sweep by Tony Nathan on the first play of the fourth quarter put the Dolphins on top. But Chargers quarterback Dan Fouts, who passed for an NFL record 4,802 yards during the season, led an 82-yard drive capped by a 9-yard pass to James Brooks to tie the game with 58 seconds remaining. Five players had more than 100 yards in receptions, topped by Chargers tight end Kellen Winslow with 13 catches for 166 yards. Fouts, who finished with 433 yards on 33 of 53 marksmanship, hooked up with Charlie Joiner for 39 yards to the Dolphins 10-yard line. Rolf Benirschke then kicked a 29-yard field goal to end the struggle after 13:52 of overtime. Benirschke had missed a 27-yard attempt eight minutes earlier, and Miami's Uwe von Schamann had two attempts blocked – a 43-yarder on the last play of regulation and a 35-yarder after 11:27 of overtime. It was the first game in NFL history in which two quarterbacks passed for more than 400 yards.

SAN DIEGO	24	0	7	7	3	_	41
MIAMI	0	17	14	7	0	-	38

TEAM (	2TR	TIME	PLAY DESCRIPTION	DRIVE INFO	SD	MIA
Chargers	1	5:11	Benirshke 32 Field Goal	9-64	3	0
Chargers	1	7:36	Chandler, 56 punt return (Benirschke kick)		10	0
Chargers	1	11:02	Muncie, 1 run (Benirschke kick)	7-29	17	0
Chargers	1	13:29	Brooks, 8 pass from Fouts (Benirschke kick)	3-11	24	0
Dolphins	2	6:29	von Schamann 34 Field Goal	10-63	24	3
Dolphins	2	12:15	Rose, 1 pass from Strock (von Schamann kick)	7-39	24	10
Dolphins	2	15:00	Nathan, 25 run after lateral from Harris who	4-63	24	17
·			caught 15 pass from Strock (von Schamann kick)			
Dolphins	3	4:10	Rose, 15 pass from Strock (von Schamann kick)	8-74	24	24
Chargers	3	10:45	Winslow, 25 pass from Fouts (Benirschke kick)	6-60	31	24
Dolphins	3	13:32	Hardy, 50 pass from Strock (von Schamann kick)	6-83	31	31
Dolphins	4	0:07	Nathan, 12 run (von Schamann kick)	2-15	31	38
Chargers	4	14:02	Brooks, 9 pass from Fouts (Benirschke kick)	10-82	38	38
Chargers	OT	13:52	Benirschke 29 Field Goal	6-74	41	38

	San Diego	Miami
FIRST DOWNS	34	25
Rushing	10	3
Passing	21	21
Penalty	3	1
3rd-Dówn Efficiency	8 for 15	8 for 16
TOTAL NET YARDS	564	472
Total Net Plays	85	79
Average Gain	6.6	6.0
NET YARDS RUSHING	149	78
Rushes	29	28
Yards per Rush	5.1	2.8
NET YARDS PASSING	415	394
Completed - Attempted	33-54	31-48
Yards per Pass Play	7.4	7.7
Sacked - Yards Lost	2-18	3-29
Had Intercepted	1	2
PUNTS - AVERAGE	4-161-40.3	5-210-42.0
RETURN YARDAGE	199	140
Punts - Return Yards	2-64	1-12
Kickoffs - Return Yards	6-100	6-98
Interceptions - Return Yards	2-35	1-30
PENALTIÉS - YARDS	9-55	7-50
FUMBLES - LOST	3-3	2-1
TIME OF POSSESSION	37:25	36:27

**RUSHING (Att-Yds-TD):** San Diego: Muncie 24-120-1; Brooks 3-19; Fouts 2-10. Miami: Nathan 14-48-1; Woodley 1-10; Hill 3-8; Vigorito 1-6; Franklin 9-6.

**PASSING (A-C-Y-TD-I):** San Diego: Fouts 53-33-433-3-1; Muncie 1-0-0-0-0.

Miami: Strock 43-29-403-4-1; Woodley 5-2-20-0-1.

RECEIVING (Rec-Yds-TD): San Diego: Wińslow 13-166-1; Joiner 7-108; Chandler 6-106; Brooks 4-31-2; Muncie 2-5; Scales 1-17.

Miami: Nathan 9-114-1; Harris 6-106; Hardy 5-89-1; Rose 4-37-2; Cefalo 3-62; Vigorito 2-12; Hill 2-3.

INTERCEPTIONS (Int-Yds-TD): San Diego: Edwards 1-35; Buchanon 1-0.

Miami: L. Blackwood 1-8.

SACKS: San Diego: Johnson 2; Jones 1.

Miami: Bokamper 2.

# 1982 AFC PLAYOFF (first round)

## DOLPHINS 28, PATRIOTS 13 January 8, 1983

Orange Bowl Miami, Fla.

For the first time in nine years, the Miami Dolphins won a playoff game, defeating the New England Patriots 28-13. Dolphins QB David Woodley had one of his finest games, completing 16 of 19 passes for 246 yards and two TDs. He was a perfect 8-8 in the second half. The Dolphins had not experienced a playoff win since January 13, 1974, when they downed Minnesota in Super Bowl VIII. The Dolphins took command in the second quarter, putting together back-to-back TD drives of 76 and 79 yards that turned a 3-0 deficit into a 14-3 halftime advantage. The four Miami TDs came on a pair of two-yard passes from Woodley to tight end Bruce Hardy, a one-yard run by Andra Franklin and Woody Bennett's two-yard burst up the middle. Franklin finished with 112 yards on 26 carries, but lost the ball three times on fumbles. Two of those fumbles resulted in John Smith field goals of 23 and 42 yards for New England.

<b>NEW ENGLAND</b>	0	3	3	7	_	13
MIAMI	0	14	7	7	_	28

TEAM	QTR	TIME	PLAY DESCRIPTION	DRIVE INFO	NE	MIA
<b>Patriots</b>	2	3:07	Smith 23 Field Goal	8/24	3	0
Dolphins	2	8:24	Hardy, 2 pass from Woodley (von Schamann kick)	9/76	3	7
Dolphins	2	12:52	Franklin, 1 run (von Schamann kick)	9/79	3	14
Patriots	3	7:56	Smith 42 Field Goal	8/38	6	14
Dolphins	3	13:59	Bennett, 2 run (von Schamann kick)	11/74	6	21
Dolphins	4	6:05	Hardy, 2 pass from Woodley (von Schamann kick)	8/62	6	28
Patriots	4	9:38	Hasselbeck, 22 pass from Grogan (Smith kick)	6/80	13	28

**ATT.** - 68,842

	New England	Miami
FIRST DOWNS	14	27
Rushing	6	12
Passing	8	14
Penalty	0	1
3rd-Down Efficiency	1 for 9	7 for 9
TOTAL NET YARDS	237	448
Total Net Plays	52	66
Average Gain	4.6	6.8
NET YARDS RUSHING	77	214
Rushes	18	45
Yards per Rush	4.3	4.8
NET YARDS PASSING	160	234
Completed - Attempted	16-30	16-19
Yards per Pass Play	4.7	11.1
Sacked - Yards Lost	4-29	2-12
Had Intercepted	2	0
PUNTS - AVERAGE	5-218-43.6	1-51-51.0
RETURN YARDAGE	54	138
Punts - Return Yards	0-0	4-40
Kickoffs - Return Yards	3-54	3-73
Interceptions - Return Yards	0-0	2-25
PENALTIÉS - YARDS	4-27	2-15
FUMBLES - LOST	1-1	3-3
TIME OF POSSESSION	24:09	35:51

RUSHING (Att-Yds-TD): New England: van Eeghen 9-40; Collins 7-35; Tatupu 1-4; Morgan 1-(-2). Miami: Franklin 26-112-1; Nathan 12-71; Woodley 1-16; Bennett 5-10-1; Vigorito 1-5. PASSING (A-C-Y-TD-I): New England: Grogan 30-16-189-1-2.

Miami: Woodley 19-16-246-2-0.

RECEIVING (Rec-Yds-TD): New England: Hasselbeck 7-87-1; Dawson 4-49; Collins 1-17; Toler 1-16; Brown 1-8; Johnson 1-7; van Eeghen 1-5.

Miami: Nathan 5-68; Hardy 3-23-2; Rose 2-47; Vigorito 2-40; Cefalo 2-27; Harris 1-36; Diana 1-5. INTERCEPTIONS (Int-Yds-TD): New England: None.

Miami: McNeal 1-16; Small 1-0. **SACKS:** New England: Owens 2.

Miami: Rhone 1, Bokamper 1; Baumhower 1; Duhe 1.

# 1982 AFC PLAYOFF (second round)

## DOLPHINS 34, CHARGERS 13 January 16, 1983

Orange Bowl Miami, Fla.

The Dolphins choked off the famed Chargers offense and won 34-13. The Dolphins defense stopped the San Diego offense, holding it to a total of 247 yards – 203 yards below its league-leading average - while holding the Chargers scoreless in the second half. Dolphins defenders intercepted QB Dan Fouts five times, sacked him three times and held the Chargers to 15 completions for 191 yards – their lowest output since a January, 1982, playoff game in the ice at Cincinnati. The Dolphins offense kept Fouts and Company on the sideline by utilizing ball control that produced 80 plays to San Diego's 54 and an overwhelming time of possession advantage; the Dolphins had the ball for 40:46 to the Chargers' 19:14. Dolphins QB David Woodley guided his team to a 214-yard ground attack while connecting on 17-22 passes for 195 yards and two TDs. Woodley opened the scoring with a three-yard pass to Nat Moore in the first quarter and made it 14-0 by directing Miami 89 yards on 13 plays. Chargers kickoff returner Hank Bauer fumbled a kickoff which was recovered by Uwe von Schamann at the Chargers 23-yard line. Seven plays later, Woodley hit tight end Ronnie Lee on a six-yard look-in pass for the score. On the next kickoff, Dolphins rookie Rich Diana recovered a fumble by the Chargers' James Brooks, but this time Miami had to settle for a 29-yard von Schamann field goal. The Chargers scored two late TDs, one on a 28-yard pass from Fouts to Charlie Joiner and the other on Chuck Muncie's one-yard dive that ended the San Diego scoring. Von Schamann added a second field goal shortly before the end of the first half and Woodley scored on a seven-yard QB draw early in the fourth quarter.

SAN DIEGO	0	13	0	0	_	13
MIAMI	7	20	0	7	-	34

TEAM QT	R TIME	PLAY DESCRIPTION	DRIVE INFO	SD	MIA
Dolphins 1	6:52	Moore, 3 pass from Woodley (von Schamann kick)	5/26	0	7
Dolphins 2	1:28	Franklin, 3 run (von Schamann kick)	13/89	0	14
Dolphins 2	4:31	Lee, 6 pass from Woodley (von Schamann kick)	7/23	0	21
Dolphins 2	7:15	von Schamann 24 Field Goal	7/30	0	24
Chargers 2	11:14	Joiner, 28 pass from Fouts (kick failed)	3/28	6	24

Dolphins	2	13:55	von Schamann 23 Field Goal	7/70	6	27
Chargers	2	14:38	Muncie, 1 run (Benirschke kick)	5/76	13	27
Dolphins	4	0:42	Woodley, 7 run (von Schamann kick)	8/62	13	34

#### **ATT.** - 71,383

	San Diego	Miami
FIRST DOWNS	17	29
Rushing	5	15
Passing	9	11
Penalty	3	3
3rd-Down Efficiency	4 for 11	7 for 14
TOTAL NET YARDS	247	413
Total Net Plays	54	80
Average Gain	4.6	5.2
NET YARDS RUSHING	79	214
Rushes	17	56
Yards per Rush	4.6	3.8
NET YARDS PASSING	168	199
Completed - Attempted	15-34	18-23
Yards per Pass Play	4.5	8.3
Sacked - Yards Lost	3-23	1-16
Had Intercepted	5	1
PUNTS - AVERAGE	4-165-41.3	3-121-40.3
RETURN YARDAGE	127	98
Punts - Return Yards	3-16	2-4
Kickoffs - Return Yards	7-93	3-40
Interceptions - Return Yards	1-18	5-54
PENALTIĖS - YARDS	7-62	6-70
FUMBLES - LOST	3-2	2-1
TIME OF POSSESSION	19:14	40:46

#### INDIVIDUAL STATISTICS

RUSHING (Att-Yds-TD): San Diego: Muncie 11-62-1; Brooks 3-9; Capelletti 1-5; Fouts 2-3.

Miami: Franklin 23-96-1; Nathan 19-83; Woodley 3-14-1; Bennett 7-14; Orosz 1-11; Vigorito 1-2; Jensen 2-(-6).

PASSING (A-C-Y-TD-I): San Diego: Fouts 34-15-191-1-5.

Miami: Woodley 22-17-195-2-1; Nathan 1-1-20-0-0.

RECEIVING (Rec-Ýds-TD): San Diego: Muncie 6-53; Chandler 2-38; Brooks 2-25; Sievers 2-21; Joiner 1-28-1; Winslow 1-18; Holohan 1-8.

Miami: Nathan 8-55; Hardy 3-45; Cefalo 2-69; Vigorito 2-22; Harris 1-15; Lee 1-6-1; Moore 1-3-1.

INTERCEPTIONS (No-Yds-TĎ): San Diego: Fox 1-18. Miami: G. Blackwood 2-19; McNeal 1-20; Small 1-16; L. Blackwood 1-(-1).

**SACKS**: San Diego: Ferguson 1. Miami: Duhe 2; Bokamper 1.

# 1982 AFC CHAMPIONSHIP

## **DOLPHINS 14, JETS 0** January 23, 1983

Orange Bowl Miami, Fla.

For the third time in as many games in 1982, the Miami Dolphins defeated the New York Jets, this time on a rainy, mud-soaked Orange Bowl field. The Dolphins set an AFC Championship Game record by holding the Jets to 139 total yards. A.J. Duhe set an AFC playoff record with three interceptions, including one he returned for a 35-yard TD. The Dolphins set an NFL record by being the first team to have defeated the same team three times in a season – two times during the regular season and once in a playoff game. On nine occasions since the AFL-NFL merger, teams had met three times in a season - but no team had won all three games. Before a crowd of 67,396, the Dolphins' Woody Bennett rumbled seven yards up the middle to score the only points the Dolphins would need. That came in the third quarter after the teams had trudged through a scoreless first half on the soggy Prescription Athletic Turf.

N.Y. JETS	0	0	0	0	_	0
MIAMI	0	0	7	7	-	14

TEAM	QTR	TIME	PLAY DESCRIPTION	DRIVE INFO	NY	MIA
Dolphins	3	2:05	Bennett, 7 run (von Schamann kick)	7/48	0	7
Dolphins	4	2:08	Duhe, 35 interception return (von Schamann kick)		0	14

**ATT.** - 67,396

	N.Y. Jets	Miami
FIRST DOWNS	10	13
Rushing	2	7
Passing	6	5
Penalty	2	1
3rd-Down Efficiency	4 for 17	8 for 18
TOTAL NET YARDS	139	198
Total Net Plays	65	66
Average Gain	2.1	3.0
NET YARDS RUSHING	62	138
Rushes	24	41
Yards per Rush	2.6	3.4
NET YARDS PASSING	77	60
Completed - Attempted	15-37	9-21
Yards per Pass Play	1.9	2.4
Sacked - Yards Lost	4-26	4-27
Had Intercepted	5	3
PUNTS - AVERAGE	10-357-35.7	10-333-33.3
RETURN YARDAGE	97	88
Punts - Return Yards	6-65	3-20
Kickoffs - Return Yards	1-31	1-20
Interceptions - Return Yards	3-1	5-48
PENALTIÉS - YARDS	6-42	3-15
FUMBLES - LOST	1-0	3-1
TIME OF POSSESSION	26:09	33:51

RUSHING (Att-Yds-TD): N.Y. Jets: McNeil 17-46; Todd 4-10; Augustyniak 2-5; Dierking 1-1. Miami: Woodley 8-46; Franklin 13-44; Nathan 7-24; Bennett 13-24-1.

PASSING (A-C-Y-TD-I): N.Y. Jets: Todd 37-15-103-0-5.

Miami: Woodley 21-9-87-0-3.

RECEIVING (Rec-Ýds-TD): N.Y. Jets: Harper 4-14; Jones 3-35; Barkum 2-20; Augustyniak 2-12; McNeil 1-9; Gaffney 1-7; Dierking 1-6; Walker 1-0.

Miami: Vigorito 3-29; Harris 2-28; Nathan 2-4; Rose 1-20; Lee 1-6.

INTERCEPTIONS (No-Yds-TD): N.Y. Jets: Schroy 2-1; Buttle 1-0.

Miami: Duhe 3-36-1; Small 1-8; G. Blackwood 1-4. SACKS: N.Y. Jets: Gastineau 2, Lyons 1, Neil 1. Miami: Bokamper 2, Brudzinski 1, Baumhower 1.

## SUPER BOWL XVII

## **REDSKINS 27, DOLPHINS 17** January 30, 1983

Rose Bowl Pasadena, Calif.

The Washington Redskins, behind the power running of John Riggins, came from behind to win Super Bowl XVII in the famed Rose Bowl, beating Miami 27-17. Before the second-largest crowd for a Super Bowl – 103,667 fans – the Redskins took the lead for the first time with a little more than 10 minutes left on the clock. The game was marked by a Super Bowl record performance by Fulton Walker, who returned four kickoffs 190 yards, including a 98-yard TD that gave Miami a 17-10 halftime lead. It was the first kickoff returned for a TD in Super Bowl history and the longest kickoff return in playoff history. Riggins ran up 166 yards on 38 carries, both Super Bowl records. On a short-yardage play – fourth-and-one from the Redskin 43 with 10:01 to play – Riggins broke a tackle and scored on a 43-yard run. Riggins accounted for 181 total yards, five more yards than the entire Miami offense could manage in the game. In the first quarter, Miami jumped to a quick lead with a 76-yard David Woodley to Jimmy Cefalo pass for a TD.

MIAMI	7	10	0	0	_	17
WASHINGTON	0	10	3	14	-	27

TEAM	QTR	TIME	PLAY DESCRIPTION	DRIVE INFO	MIA	WAS
Dolphins	1	6:49	Cefalo, 76 pass from Woodley (von Schamann kick)	2/80	7	0
Redskins	2	0:21	Moseley 31 Field Goal	9/32	7	3
Dolphins	2	9:00	von Schamann 20 Field Goal	14/50	10	3
Redskins	2	13:09	Garrett, 4 pass from Theismann (Moseley kick)	11/80	10	10
Dolphins	2	13:22	Walker, 98 kickoff return (von Schamann kick)		17	10
Redskins	3	6:51	Moseley 20 Field Goal	7/61	17	13
Redskins	4	4:59	Riggins, 43 run (Moseley kick)	4/52	17	20
Redskins	4	13:05	Brown, 6 pass from Theismann (Moseley kick)	12/41	17	27

ATT. - 103,667

	Miami	Washington
FIRST DOWNS	9	24
Rushing	7	14
Passing	2	9
Penalty	0	1
3rd-Down Efficiency	3 for 11	11 for 18
4th-Down Efficiency	0 for 1	1 for 1
TOTAL NET YARDS	176	400
Total Net Plays	47	78
Average Gain	3.7	5.1
NET YARDS RUSHING	96	276
Rushes	29	52
Yards per Rush	3.3	5.3
NET YARDS PASSING	80	124
Completed - Attempted	4-17	15-23
Yards per Pass Play	4.4	4.8
Sacked - Yards Lost	1-17	3-19
Had Intercepted	1	2
PUNTS - AVERAGE	6-227-37.8	4-168-42.0
RETURN YARDAGE	244	109
Punts - Return Yards	2-22	6-52
Kickoffs - Return Yards	6-222	3-57
Interceptions - Return Yards	2-0	1-0
PENALTIĖS - YARDS	4-55	5-36
FUMBLES - LOST	2-1	0-0
RED-ZONE EFFICIENCY	0 for 1	2 for 5
GOAL-TO-GO EFFICIENCY	0 for 1	1 for 2
TIME OF POSSESSION	23:47	36:13

RUSHING (Att-Yds-TD): Miami: Franklin 16-49; Nathan 7-26; Woodley 4-16; Vigorito 1-4; Harris 1-1. Washington: Riggins 38-166-1; Garrett 1-44; Harmon 9-40; Theismann 3-20; Walker 1-6.

PASSING (A-C-Y-TD-I): Miami: Woodley 14-4-97-1-1; Strock 3-0-0-0.

Washington: Theismann 23-15-143-2-2.

RECEIVING (Rec-Yds-TD): Miami: Cefalo 2-82-1; Harris 2-15.

Washington: Brown 6-60-1; Warren 5-28; Garrett 2-13-1; Walker 1-27; Riggins 1-15.

INTERCEPTIONS (No-Yds-TD): Miami: Duhe 1-0; L. Blackwood 1-0.

Washington: Murphy 1-0.

SACKS: Miami: Baumhower 1; Gordon 1; Rhone 1.

Washington: Manley 1.

# 1983 AFC PLAYOFF

## SEAHAWKS 27, DOLPHINS 20 December 31, 1983

Orange Bowl Miami, Fla.

The Miami Dolphins saw their season end on a sour note as they lost a 27-20 decision to the Seattle Seahawks in the first round of the AFC playoffs. Before 71,032 fans in the Orange Bowl, Dolphins rookie quarterback Dan Marino returned from his December 4 knee injury. On their second possession, the Dolphins launched a 12-play, 80-yard drive ending with a 19-yard TD pass from Marino to tight end Dan Johnson (PAT missed). A 59-yard return by Zachary Dixon on the ensuing kickoff led to a six-yard scoring toss from Seattle's Dave Krieg to Cullen Bryant with the extra point, giving the Seahawks a one point lead. Miami immediately retaliated, using a 17-yard Marino to Mark Duper hook-up to pave the way for a 32-yard circus catch by Duper for the touchdown. Early in the third quarter, a David Overstreet fumble in Seattle territory set the Seahawks up for a 55-yard TD march featuring a 28-yard completion from Krieg to Paul Johns, and culminating in a one-yard run by Curt Warner. Norm Johnson's 27-yard field goal early in the fourth quarter gave Seattle a 17-13 lead. The Dolphins managed to regain the lead at 20-17 following a Gerald Small interception (18-yard return) and Woody Bennett's two-yard run with only 3:43 remaining. However, the lead was shortlived as the Seahawks came right back to score on Warner's short run following a pair of Krieg to Steve Largent completions for a total of 56 yards. Miami's Fulton Walker then fumbled the Seattle kickoff, thus leading to a 37-yard Johnson field goal. Another Walker kickoff fumble iced the game for the Seahawks, who were participating in the playoffs for the first time in their eight-year history.

SEATTLE	0	7	7	13	_	27
MIAMI	0	13	0	7	-	20

TEAM	QTR	TIME	PLAY DESCRIPTION	DRIVE INFO	SEA	MIA
Dolphins	2	2:23	Johnson, 19 pass from Marino (kick failed)	12/80	0	6
Seahawks	2	5:41	C. Bryant, 6 pass from Krieg (N. Johnson kick)	6/38	7	6

Dolphins			Duper, 32 pass from Marino (von Schamann kick)	7/77	.7	13
Seahawks	3	8:34	Warner, 1 run (N. Johnson kick)	8/55	14	13
Seahawks	4	4:18	N. Johnson 27 Field Goal	9/40	17	13
Dolphins	4	11:17	Bennett, 2 run (von Schamann kick)	3/16	17	20
Seahawks	4	13:12	Warner, 2 run (N. Johnson kick)	5/66	24	20
Seahawks	4	13:45	N. Johnson 37 Field Goal	4/8	27	20

#### **ATT.** - 71,032

	Seattle	Miami
FIRST DOWNS	21	21
Rushing	12	9
Passing	9	11
Penalty	0	1
3rd-Down Efficiency	8 for 17	6 for 10
4th-Down Efficiency	1 for 1	0 for 0
TOTAL NET YARDS	334	321
Total Net Plays	72	56
Average Gain	4.6	5.7
NET YARDS RUSHING	151	128
Rushes	42	30
Yards per Rush	3.6	4.3
NET YARDS PASSING	183	193
Completed - Attempted	15-29	15-26
Yards per Pass Play	6.1	7.4
Sacked - Yards Lost	1-9	0-0
Had Intercepted	1	2
PUNTS - AVERAGE	4-152-38.0	4-142-35.5
RETURN YARDAGE	130	154
Punts - Return Yards	0-0	2-32
Kickoffs - Return Yards	4-130	6-104
Interceptions - Return Yards	2-0	1-18
PENALTIES - YARDS	2-15	5-30
FUMBLES - LOST	0-0	3-3
TIME OF POSSESSION	34:58	25:02

## INDIVIDUAL STATISTICS

RUSHING (Att-Yds-TD): Seattle: Warner 29-113-2; C. Bryant 5-22; Hughes 4-21; Krieg 4-(-5).

Miami: Overstreet 9-50; Bennett 7-31-1; Franklin 6-28; Nathan 8-19.

PASSING (A-C-Y-TD-I): Seattle: Krieg 28-15-192-1-1; Zorn 1-0-0-0.

Miami: Marino 25-15-193-2-2; Clayton 1-0-0-0.

RECEIVING (Rec-Yds-TD): Seattle: Warner 5-38; Johns 4-60; Largent 2-56; Doornink 2-26; C. Bryant 2-12-1

Miami: Duper 9-117-1; Johnson 2-29-1; Moore 2-26; Rose 1-15; Nathan 1-6.

INTERCEPTIONS (No-Yds-TD): Seattle: Harris 1-0; Justin 1-0.

Miami: Small 1-18. **SACKS:** Seattle: None.

Miami: Baumhower 1.

## 1984 AFC PLAYOFF

DOLPHINS 31, SEAHAWKS 10 December 29, 1984 Orange Bowl Miami, Fla.

The Miami Dolphins, led by quarterback Dan Marino's three touchdown passes and a defense that shut out the opposition in three of four quarters, defeated the Seattle Seahawks 31-10 before 73,469 fans in the Orange Bowl. The Dolphins moved in front on their second possession and stayed there. Running back Tony Nathan keyed the 68-yard drive by gaining 38 yards on four carries, including the touchdown on a 14-yard run. A 26-yard Marino to Mark Clayton completion was the long play of the scoring march. A 32-yard interception return by Seattle's John Harris and a 25-yard pass from Dave Krieg to Steve Largent paved the way for Norm Johnson's 27-yard field goal that cut Miami's lead to 7-3. The Dolphins, however, came right back to score on their next series as a 20-yard reception by Woody Bennett preceded Marino's 34-yard scoring hook-up with Jimmy Cefalo. The Seahawks made it 14-10 at halftime when Largent scored on a 56-yard catch-and-run play. After Miami's defense had stopped Seattle on the Dolphins 24-yard line to open the second half, the Dolphins embarked on a 13-play, 76-yard TD drive that included a Bruce Hardy touchdown catch from three yards out. After the Seahawks' Jeff West managed just a seven-yard punt, Clayton made an acrobatic catch on a tipped ball in the end zone for a 33-yard TD. Miami closed out the scoring on Uwe von Schamann's 37-yard field goal in a drive that featured a 32-yard Marino to Hardy pass.

SEATTLE	0	10	0	0	_	10
MIAMI	7	7	14	3	_	31

TEAM QTR	TIME	PLAY DESCRIPTION	DRIVE INFO	SEA	MIA
Dolphins 1 '	10:51	Nathan, 14 run (von Schamann kick)	8/68	0	7
Seahawks 2	11:24	Johnson 27 Field Goal	7/29	3	7
Dolphins 2 '	14:07	Cefalo, 34 pass from Marino (von Schamann kick)	4/60	3	14
Seahawks 2 ′	11:37	Largent, 56 pass from Krieg (Johnson kick)	4/70	10	14
Dolphins 3 '	10:35	Hardy, 3 pass from Marino (von Schamann kick)	13/76	10	21
Dolphins 3 '	12:35	Clayton, 33 pass from Marino (von Schamann kick)	2/33	10	28
Dolphins 4	13:32	von Schamann 37 Field Goal	8/69	10	31

## ATT. - 73,469

FIRST DOWNS	Seattle 8	<b>Miami</b> 22
Rushing	2	8
Passing	6	12
Penalty	Õ	2
3rd-Down Efficiency	5 for 15	4 for 13
4th-Down Efficiency	0 for 1	1 for 1
TOTAL NET YARDS	267	405
Total Net Plays	55	70
Average Gain	4.9	5.8
NET YARDS RUSHING	51	143
Rushes	18	36
Yards per Rush	2.8	4.0
NET YARDS PASSING	216	262
Completed - Attempted	20-35	21-34
Yards per Pass Play	5.8	7.7
Sacked - Yards Lost	2-18	0-0
Had Intercepted	0	2
PUNTS - AVERAGE	7-259-37.0	3-111-37.0
RETURN YARDAGE	127	81
Punts - Return Yards	1-5	3-30
Kickoffs - Return Yards	4-77	3-51
Interceptions - Return Yards	2-45	0-0
PENALTIĖS - YARDS	4-20	1-5
FUMBLES - LOST	1-1	0-0
TIME OF POSSESSION	24:12	35:48

#### INDIVIDUAL STATISTICS

RUSHING (Att-Yds-TD): Seattle: Doornink 10-35; Hughes 7-14; Krieg 1-2 Miami: Nathan 18-76-1; Bennett 11-41; P. Johnson 6-22; Carter 1-4.

PASSING (A-C-Y-TD-I): Seattle: Krieg 35-20-234-1-0.

Miami: Marino 34-21-262-3-2

RECEIVING (Rec-Yds-TD): Seattle: Largent 6-128-1; Doornink 6-23; Turner 3-38; Skansi 2-31; Hughes 1-8; C. Young 1-5; Krieg 1-1.

Miami: Clayton 5-75-1; Nathan 4-20; Hardy 3-48-1; Duper 3-32; Cefalo 2-43-1; Moore 2-11; Bennett 1-20; Rose 1-13.

INTERCEPTIONS (No-Yds-TD): Seattle: Harris 2-45.

Miami: None.

SACKS: Seattle: None.

Miami: Betters 1; Brudzinski 1.

## 1984 AFC CHAMPIONSHIP

## DOLPHINS 45, STEELERS 28 January 6, 1985

Orange Bowl Miami, Fla.

The Miami Dolphins, led by Dan Marino's 421 yards passing (four touchdowns) and Mark Duper's 148 yards receiving, advanced to Super Bowl XIX by defeating the Pittsburgh Steelers, 45-28, in the AFC Championship Game before 76,029 fans in the Orange Bowl. The Dolphins scored on their first offensive series as they moved 67 yards in four plays following a William Judson interception, with the TD coming on a 40-yard pass from Marino to Mark Clayton. Pittsburgh's first score came on Rich Erenberg's seven-yard run that had been set up by Walter Abercrombie's 38 yards gained in the 66-yard march. A 26-yard Uwe von Schamann field goal preceded a 65-yard toss from the Steelers' Mark Malone to John Stallworth that gave Pittsburgh a 14-10 lead. The Dolphins then scored two TDs in the final 2:52 of the first half, the first score coming on a 41-yard reception by Duper. After Lyle Blackwood's interception, Marino hit TE Joe Rose for a 28-yard gain before Tony Nathan gave the Dolphins a 24-14 lead on a two-yard run. Miami then scored on its first three

second-half possessions, leading off with Marino's 36-yard scoring strike to Duper. The Steelers closed the gap to 31-21 on Malone's 19-yarder to Stallworth (33-yarder to Louis Lipps in drive). Completions to Duper (41 yards), Nathan (20 yards) and Nat Moore (28 yards) then led to a oneyard TD dive by Woody Bennett. Moore then caught a six-yard touchdown pass before Wayne Capers closed out the scoring with a 29-yard TD reception.

PITTSBURGH	7	7	7	7	_	28
MIAMI	7	17	14	7	-	45

TEAM (	QTR	TIME	PLAY DESCRIPTION	DRIVE INFO	PIT	MIA
Dolphins	1	7:15	Clayton 40 pass from Marino (von Schamann kick)	4/67	0	7
Steelers	1	11:30	Erenberg, 7 run (Anderson kick)	7/66	7	7
Dolphins	2	5:56	von Schamann 26 Field Goal	8/55	7	10
Steelers	2	12:08	Stallworth, 65 pass from Malone (Anderson kick)	3/71	14	10
Dolphins	2	13:30	Duper, 41 pass from Marino (von Schamann kick)	5/77	14	17
Dolphins	2	14:24	Nathan, 2 run (von Schamann kick)	5/35	14	24
Dolphins	3	1:48	Duper, 36 pass from Marino (von Schamann kick)	4/78	14	31
Steelers	3	7:05	Stallworth, 19 pass from Malone (Anderson kick)	9/72	21	31
Dolphins	3	13:20	Bennett, 1 run (von Schamann kick)	10/80	21	38
Dolphins	4	3:55	Moore, 6 pass from Marino (von Schamann kick)	9/66	21	45
Steelers	4	14:35	Capers, 29 pass from Malone (Anderson kick)	5/84	28	45

#### **ATT.** - 76,029

FIRST DOMAIS	Pittsburgh	Miami
FIRST DOWNS	22	28
Rushing	8	10
Passing	14	18
Penalty	0	0
3rd-Down Efficiency	6 for 11	4 for 11
4th-Down Efficiency	0 for 1	0 for 1
TOTAL NET YARDS	455	569
Total Net Plays	68	71
Average Gain	6.7	8.0
NET YARDS RUSHING	143	134
Rushes	32	38
Yards per Rush	4.5	3.5
NET YARDS PASSING	312	435
Completed - Attempted	20-36	22-33
Yards per Pass Play	8.7	13.2
Sacked - Yards Lost	0-0	0-0
Had Intercepted	3	1
PUNTS - AVERAGE	3-131-43.7	2-85-42.5
RETURN YARDAGE	131	116
Punts - Return Yards	1-7	3-12
Kickoffs - Return Yards	5-106	3-62
Interceptions - Return Yards	1-18	3-42
PENALTIES - YARDS	3-30	3-25
FUMBLES - LOST	2-1	1-1
TIME OF POSSESSION	27:27	32:33

#### INDIVIDUAL STATISTICS

RUSHING (Att-Yds-TD): Pittsburgh: Abercrombie 15-68; Pollard 11-48; Erenberg 6-27-1.

Miami: Nathan 19-64-1; P. Johnson 10-39; Bennett 8-33-1; Strock 1-(-2).

PASSING (A-C-Y-TD-I): Pittsburgh: Malone 36-20-312-3-3.

Miami: Marino 32-21-421-4-1; Nathan 1-1-14-0-0.

RECEIVING (Rec-Yds-TD): Pittsburgh: Erenberg 5-59; Stallworth 4-111-2; Lipps 3-45; Sweeney 3-42; Pollard 3-13; Capers 1-29-1; Abercrombie 1-13. Miami: Nathan 8-114; Duper 5-148-2; Clayton 4-95-1; Moore 2-34-1; Hardy 2-16; Rose 1-28.

INTERCEPTIONS (No-Yds-TD): Pittsburgh: Shell 1-18.

Miami: Judson 1-34; G. Blackwood 1-4; L. Blackwood 1-4.

SACKS: Pittsburgh: None.

Miami: None.

# **SUPER BOWL XIX**

### 49ERS 38, DOLPHINS 16 January 20, 1985

Stanford Stadium Palo Alto, Calif.

The Miami Dolphins, unable to score in the game's final two quarters, dropped a 38-16 decision to the San Francisco 49ers in Super Bowl XIX before 84,059 fans in Stanford Stadium. The Dolphins were outgained in the contest by a 537-314 margin with the 49ers maintaining possession for 37:11. Miami opened the scoring on its first possession as Uwe von Schamann converted a 37-yard field goal (key play – Dan Marino's 25-yard completion to Tony Nathan). San Francisco jumped ahead 7-3 when QB Joe Montana led the Niners on an eight-play, 78-yard drive that culminated in a 33-yard TD toss to Carl Monroe. The Dolphins scored their only touchdown of the game on their next series as two Marino completions to Mark Clayton (18, 13 yards) and a 21-yarder to Dan Johnson paved the way for Johnson's two-yard scoring catch. Touchdown runs of eight and two yards by Roger Craig and Montana's six-yard scamper gave San Francisco a 28-10 lead. Von Schamann then connected on field goals of 31 and 30 yards in the final 12 seconds of the first half to close the Dolphins' deficit to 28-16. The 49ers upped their lead on their initial second-half possession on Ray Wersching's 27-yard field goal, before closing out the scoring on Craig's 16-yard scoring reception (key play - 40-yard Montana to Wendell Tyler pass play).

MIAMI	10	6	0	0	_	16
SAN FRANCISC	0 7	21	10	0	-	38

TEAM	QTR	TIME	PLAY DESCRIPTION	DRIVE INFO	MIA	SF
Dolphins	1	7:36	von Schamann 37 Field Goal	7/45	3	0
49ers	1	11:48	Monroe, 33 pass from Montana (Wersching kick)	8/78	3	7
Dolphins	1	14:15	Johnson, 2 pass from Marino (von Schamann kick)	6/70	10	7
49ers	2	3:26	Craig, 8 pass from Montana (Wersching kick)	4/47	10	14
49ers	2	8:02	Montana, 6 run (Wersching kick)	6/55	10	21
49ers	2	12:55	Craig, 2 run (Wersching kick)	9/52	10	28
Dolphins	2	14:48	von Schamann 31 Field Goal	12/72	13	28
Dolphins	2	15:00	von Schamann 30 Field Goal	1/0	16	28
49ers	3	4:48	Wersching 27 Field Goal	10/43	16	31
49ers	3	8:42	Craig, 16 pass from Montana (Wersching kick)	5/70	16	38

#### **ATT.** - 84,059

	Miami	San Francisco
FIRST DOWNS	19	31
Rushing	2	16
Passing	17	15
Penalty	0	0
3rd-Down Efficiency	4 for 12	6 for 11
4th-Down Efficiency	0 for 0	0 for 1
TOTAL NET YARDS	314	537
Total Net Plays	63	76
Average Gain	5.0	7.1
NET YARDS RUSHING	25	211
Rushes	9	40
Yards per Rush	2.8	5.3
NET YARDS PASSING	289	326
Completed - Attempted	29-50	24-35
Yards per Pass Play	5.4	9.1
Sacked - Yards Lost	4-29	1-5
Had Intercepted	2	0
PUNTS - AVERAGE	6-236-39.3	3-98-32.7
RETURN YARDAGE	155	91
Punts - Return Yards	2-15	5-51
Kickoffs - Return Yards	7-140	4-40
Interceptions - Return Yards	0-0	2-0
PENALTIES - YARDS	1-10	2-10
FUMBLES - LOST	1-0	2-2
RED-ZONE EFFICIENCY	1 for 4	4 for 6
GOAL-TO-GO EFFICIENCY	1 for 1	1 for 1
TIME OF POSSESSION	23:00	37:00
111112 01 1 0 0 0 2 0 0 1 0 1 1	23.00	37.00

## INDIVIDUAL STATISTICS

RUSHING (Att-Yds-TD): Miami: Nathan 5-18; Bennett 3-7; Marino 1-0.

San Francisco: Tyler 13-65; Montana 5-59-1; Craig 15-58-1; Harmon 5-20; Solomon 1-5; Cooper 1-4. PASSING (A-C-Y-TD-I): Miami: Marino 50-29-318-1-2.

San Francisco: Montana 35-24-331-3-0.

RECEIVING (Rec-Yds-TD): Miami: Nathan 10-83; Clayton 6-92; Rose 6-73; Johnson 3-28-1; Moore 2-17; Cefalo 1-14; Duper 1-11. San Francisco: Craig 7-77-2; Clark 6-77; Francis 5-60; Tyler 4-70; Monroe 1-33-1; Solomon 1-14.

INTERCEPTIONS (No-Yds-TD): Miami: None. San Francisco: Wright 1-0; Williamson 1-0.

SACKS: Miami: Betters 1.

San Francisco: Board 2; Johnson 1; Tuiasosopo 1.

# 1985 AFC PLAYOFF

## DOLPHINS 24, BROWNS 21 January 4, 1986

Orange Bowl Miami, Fla.

Most people had not given them much of a chance to win, but the 8-8 Cleveland Browns nearly upset the 12-4 Dolphins in the Orange Bowl. It would take two Ron Davenport touchdowns in the final 17 minutes to send Miami to a 24-21 victory and the AFC Championship Game against New England the following week. Fuad Reveiz put the Dolphins on the board early with a 51-yard field goal on Miami's first drive of the game. But Cleveland came back to score 21 unanswered points, and held a 21-3 advantage midway through the third quarter. Cleveland rookie quarterback Bernie Kosar, who had played two college seasons in the Orange Bowl for the University of Miami, hit Ozzie Newsome with a 16-yard touchdown pass for the Browns first points of the day. Earnest Byner (16-161) ran in from 21 yards out just before the half, and then he broke a 66-yard touchdown jaunt 3:38 into the second half. Just like that, the improbable began to look possible. Dan Marino connected with Nat Moore for a six-yard touchdown pass just over six minutes later and Miami had closed the margin to 21-10. Then it was time for Davenport (6-48) to show his stuff. First, he hit the hole for a 31-yard touchdown run late in the third period and then he closed the scoring and put Miami up for good, going over from one yard out with just 1:57 remaining in the game.

CLEVELAND	7	7	7	0	_	21
MIAMI	3	0	14	7	_	24

TEAM	QTR	TIME	PLAY DESCRIPTION	DRIVE INFO	CLE	MIA
Dolphins	1	4:26	Reveiz 51 Field Goal	5/25	0	3
Browns	1	13:36	Newsome, 16 pass from Kosar (Bahr kick)	10/82	7	3
Browns	2	14:02	Byner, 21 run (Bahr kick)	8/55	14	3
Browns	3	3:38	Byner, 66 run (Bahr kick)	4/80	21	3
Dolphins	3	9:47	N. Moore, 6 pass from Marino (Reveiz kick)	13/74	21	10
Dolphins	3	13:19	Davenport, 3'1 run (Reveiz kick)	5/48	21	17
Dolphins	4	13:03	Davenport, 1 run (Reveiz kick)	9/73	21	24

#### **ATT.** - 75.128

AI I. = /	3,120	
	Cleveland	Miami
FIRST DOWNS	17	20
Rushing	11	6
Passing	5	13
Penalty	1	1
3rd-Down Efficiency	6 for 14	4 for 11
4th-Down Efficiency	1 for 1	0 for 0
TOTAL NET YARDS	313	330
Total Net Plays	57	64
Average Gain	5.5	5.2
NET YARDS RUSHING	251	92
Rushes	37	19
Yards per Rush	6.8	4.8
NET YARDS PASSING	62	238
Completed - Attempted	10-19	25-45
Yards per Pass Play	3.1	5.3
Sacked - Yards Lost	1-4	0-0
Had Intercepted	· i	1
PUNTS - AVERAGE	6-223-37.2	5-208-41.6
RETURN YARDAGE	121	114
Punts - Return Yards	1-1	4-23
Kickoffs - Return Yards	3-75	4-89
Interceptions - Return Yards	1-45	1-2
PENALTIES - YARDS	6-49	2-20
FUMBLES - LOST	1-0	1-0
TIME OF POSSESSION	29:17	30:43
2 3 333233.3.1	27.17	00.10

#### INDIVIDUAL STATISTICS

**RUSHING (Att-Yds-TD):** Cleveland: Byner 16-161-2; Mack 13-56; Dickey 6-28; Kosar 2-6. Miami: Davenport 6-48-2; Nathan 7-21; Bennett 4-17; Carter 2-6.

PASSING (A-C-Y-TD-I): Cleveland: Kosar 19-10-66-1-1.

Miami: Marino 45-25-238-1-1.

RECEIVING (Rec-Yds-TD): Cleveland: Byner 4-25; Newsome 2-22-1; Holt 2-2; Cl. Weathers 1-12; Fontenot 1-5.

Miami: Nathan 10-101; Hardy 5-51; N. Moore 4-29-1; Johnson 2-17; Rose 1-17; Clayton 1-15; Bennett 1-6; Carter 1-2.

INTERCEPTIONS (No-Yds-TD): Cleveland: Rogers 1-45.

Miami: Lankford 1-2.

# 1985 AFC CHAMPIONSHIP

## PATRIOTS 31, DOLPHINS 14 January 12, 1986

Orange Bowl Miami, Fla.

The New England Patriots garnered a bid to their first Super Bowl by snapping an 18-game losing streak to the Dolphins in Miami with a 31-14 triumph, in what would be the final NFL postseason game at the Orange Bowl. The Patriots' only previous victory in Miami came in the first meeting between the two teams in 1966. New England backs Craig James (22-105) and Robert Weathers (16-87) combined for 192 yards rushing and quarterback Tony Eason was on target with a 10-12 performance for 71 yards as the Pats set up a Super Bowl date with the Chicago Bears. After New England got on the board first with a Tony Franklin 23-yard field goal, the Dolphins stormed back for their only lead of the afternoon when Dan Marino passed 10 yards to Dan Johnson early in the second quarter. Eason brought New England right back with three touchdown tosses, and the Pats led 24-7 after three quarters. Miami's last score of the day came early in the fourth quarter when Tony Nathan grabbed a 10-yard TD pass from Marino. New England fullback Mosi Tatupu ended the game's scoring with a one-yard TD jaunt midway through the fourth quarter.

<b>NEW ENGLAND</b>	3	14	7	7	_	31
MIAMI	0	7	0	7	_	14

TEAM	QTR	TIME	PLAY DESCRIPTION	DRIVE INFO	NE	MIA
<b>Patriots</b>	1	6:40	Franklin 23 Field Goal	6/14	3	0
Dolphins	2	0:21	Johnson, 10 pass from Marino (Reveiz kick)	11/80	3	7
Patriots	2	4:50	Collins, 4 pass from Eason (Franklin kick)	8/66	10	7
Patriots	2	9:35	D. Ramsey, 1 pass from Eason (Franklin kick)	7/36	17	7
Patriots	3	3:02	Weathers, 2 pass from Eason (Franklin kick)	6/25	24	7
Dolphins	4	0:32	Nathan, 10 pass from Marino (Reveiz kick)	1/10	24	14
Patriots	4	7:26	Tatupu, 1 run (Franklin kick)	9/45	31	14

#### **ATT.** - 74.978

	New England	Miami
FIRST DOWNS	21	18
Rushing	15	3
Passing	6	15
Penalty	0	0
3rd-Down Efficiency	7 for 16	3 for 10
4th-Down Efficiency	2 for 2	0 for 2
TOTAL NET YARDS	326	302
Total Net Plays	71	62
Average Gain	4.6	4.9
NET YARDS RUSHING	255	68
Rushes	59	13
Yards per Rush	4.3	5.2
NET YARDS PASSING	71	234
Completed - Attempted	10-12	20-48
Yards per Pass Play	5.9	4.8
Sacked - Yards Lost	0-0	1-14
Had Intercepted	0	2
PUNTS - AVERAGE	5-201-40.2	4-165-41.3
RETURN YARDAGE	90	99
Punts - Return Yards	2-2	1-8
Kickoffs - Return Yards	3-67	6-91
Interceptions - Return Yards	2-21	0-0
PENALTIĖS - YARDS	2-15	4-35
FUMBLES - LOST	2-2	5-4
TIME OF POSSESSION	39:51	20:09

### INDIVIDUAL STATISTICS

RUSHING (Att-Yds-TD): New England: C. James 22-105; Weathers 16-87; Collins 12-61; Tatupu 6-9-1; Eason 3-(-7).

Miami: Carter 6-56; Davenport 3-6; Nathan 2-4; Bennett 1-2; Marino 1-0.

PASSING (A-C-Y-TD-I): New England: Eason: 12-10-71-3-0.

Miami: Marino 48-20-248-2-2.

**RECEIVING (Rec-Yds-TD):** New England: D. Ramsey 3-18-1; Collins 3-15-1; Morgan 2-30; Tatupu 1-6; Weathers 1-2-1.

Miami: Nathan 5-57-1; Hardy 3-52; Duper 3-45; Clayton 3-41; Davenport 3-23; Johnson 1-10-1; N. Moore 1-10; Rose 1-10.

INTERCEPTIONS (No-Yds-TD): New England: Marion 1-21; Clayborn 1-0.

Miami: None.

SACKS: New England: Veris 1.

Miami: None.

## 1990 AFC FIRST ROUND PLAYOFF

### DOLPHINS 17, CHIEFS 16 January 5, 1991

Joe Robbie Stadium Miami, Fla.

Dan Marino threw two fourth quarter touchdown passes to lead the Dolphins to a dramatic comefrom-behind 17-16 playoff win over the Kansas City Chiefs before a crowd of 67,276 at Joe Robbie Stadium. In the final period, Marino hit on all eight of his pass attempts for 101 yards and two touchdowns. Including the third quarter, Marino hit on his last ten pass attempts to lead the Dolphins back from a 13-3 deficit to a 17-16 win. The Chiefs opened the scoring in the first quarter when Charles Washington blocked a Reggie Roby punt and returned the ball to Miami's 37-yard line. However, Miami's defense stiffened and held the Chiefs to a 27-yard field goal by Nick Lowery. Miami kicker Pete Stoyanovich tied the score at 3-3 in the second period by booting an NFL playoff record 58-yard field goal. Stoyanovich's kick broke the previous record of 54 yards by Detroit's Eddie Murray on Dec. 24, 1983, against San Francisco and it was the second-longest kick of Stoyanovich's career. The Chiefs took a 10-3 halftime lead by scoring on a 26-yard touchdown strike from Steve DeBerg to Stephone Paige. The Chiefs extended their lead to 16-3 on a pair of third quarter field goals by Lowery from 25 and 38 yards. In the fourth quarter, the Dolphins closed the score to 16-10 as Marino hit fullback Tony Paige with a one-yard touchdown pass. The key play in the drive was a two-yard run by Sammie Śmith on a fourth-and-two from Kansas City's 45-yard line. The Dolphins forced the Chiefs to punt on their next possession and received the ball on their own 15-yard line with 10:39 left in the game. The Dolphin's converted three third downs and drove to the Chiefs' 12yard line with 3:28 left in the contest before Marino hit Mark Clayton with a 12-yard touchdown pass to give Miami a 17-16 lead. However, the Chiefs had a chance to win the game as they drove from their own 22-yard line to the Dolphin 34 before Lowery's 52-yard field goal attempt was just short.

KANSAS CITY	3	7	6	0	_	16
MIAMI	0	3	0	14	_	17

TEAM	QTR	TIME	PLAY DESCRIPTION	DRIVE INFO	KC	MIA
Chiefs	1	9:56	Lowery 27 Field Goal	9/28	3	0
Dolphins	2	0:05	Stoyanovich 58 Field Goal	9/40	3	3
Chiefs	2	13:06	Paige, 26 pass from DeBerg (Lowery kick)	4/61	10	3
Chiefs	3	10:14	Lowery 25 Field Goal	11/63	13	3
Chiefs	3	12:10	Lowery 38 Field Goal	4/8	16	3
Dolphins	4	2:42	Paige, 1 pass from Marino (Stoyanovich kick)	10/66	16	10
Dolphins	4	11:32	Clayton, 12 pass from Marino (Stoyanovich kick)	11/85	16	17

**ATT.** - 67,276

FIRST DOWNS	Kansas City	Miami 23
Rushing	4	7
Passing	11	14
Penalty	1	2
3rd-Down Efficiency	1 for 11	6 for 12
4th-Down Efficiency	1 for 2	1 for 1
TOTAL NET YARDS	367	311
Total Net Plays	55	64
Average Gain	6.7	4.9
NET YARDS RUSHING	103	98
Rushes	24	32
Yards per Rush	4.3	3.1
NET YARDS PASSING	264	213
Completed - Attempted	17-30	19-30
Yards per Pass Play	8.5	6.7
Sacked - Yards Lost	1-5	2-8
Had Intercepted	1	0
PUNTS - AVERAGE	4-140-35.0	3-119-39.7
RETURN YARDAGE	75	42
Punts - Return Yards	2-16	0-0
Kickoffs - Return Yards	3-59	3-42
Interceptions - Return Yards	0-0	1-0
PENALTIES - YARDS	4-35	2-22
FUMBLES - LOST	0-0	2-2
TIME OF POSSESSION	25:44	34:16
	20111	0

RUSHING (Att-Yds-TD): Kansas City: Okoye 13-83; Word 9-13; McNair 2-7.

Miami: Smith 20-82; Logan 7-17; Paigé 1-2; Marino 4-(-3). PASSING (A-C-Y-TD-I): Kansas City: DeBerg 30-17-269-1-1.

Miami: Marino 30-19-221-2-0.

**RECEIVING (Rec-Yds-TD):** Kansas City: Paige 8-142-1; McNair 3-22; Harry 2-59; Roberts 2-26; R. Thomas 1-15; Hayes 1-5.

Miami: Clayton 5-66-1; Paige 5-30-1; Duper 3-36; Edmunds 2-49; Smith 2-22; Jensen 1-11;

INTERCEPTIONS (No-Yds-TD): Kansas City: None.

Miami: Williams 1-0.

SACKS: Miami: Kansas City: Smith 1.5; Cooper 0.5.

Griggs 1.

## 1990 AFC DIVISIONAL PLAYOFF

## BILLS 44, DOLPHINS 34 January 12, 1991

Rich Stadium Orchard Park, N.Y.

The Miami Dolphins saw the 1990 season come to an end with a 44-34 loss to the Buffalo Bills in an AFC Divisional Playoff contest in the snow and ice at Rich Stadium. The game was an offensive shootout as the teams combined for 78 points, 48 first downs, 923 total net yards, 662 passing yards, 261 rushing yards, nine touchdowns and five field goals. Individually, Dan Marino (23 of 49 for 323 yards with three TDs and two INTs) and Jim Kelly (19-29-339-3-1) both passed for over 300 yards. Kelly became the only quarterback to throw for over 300 yards against the Dolphin defense in 1990. Mark Duper (three catches for 113 yards and a score) and Buffalo's Andre Reed (4-122-2) and James Lofton (7-149-1) all went over the 100-yard receiving mark. On the ground, the Bills' Thurman Thomas (32 carries for 117 yards and two TDs) and Miami's Sammie Smith (21-99) led the way. Buffalo dominated the first quarter and jumped out to a 13-3 lead. The Bills scored on their first possession as Kelly hit Reed with a 40-yard touchdown strike and the Dolphins answered the score with a 49-yard field goal to close the score to 7-3. Buffalo added a pair of Scott Norwood field goals – from 24 and 22 yards – to close the first quarter scoring. The Bills struck first in the second quarter on a five-yard run by Thomas to lead 20-3. Miami answered the score on its next possession as Marino and Duper combined for a 64-yard touchdown. The Bills came right back and scored as Kelly threw 13 yards for a score to Lofton to take a 27-10 lead. On their next possession Miami was forced to punt, however the Bills' Al Edwards fumbled the punt and Reggie Roby recovered for Miami on Buffalo's 47-yard line. Miami drove down to the two-yard line where Marino ran in for the score to narrow Buffalo's lead to 27-17 at the half. The Dolphins and Buffalo exchanged third quarter field goals as Stoyanovich hit from 22 yards and Norwood connected from 28 yards. Miami closed the score to 30-27 early in the fourth quarter as Marino threw a two-yard touchdown pass to offensive guard Roy Foster. It was the first reception and touchdown of Foster's career as he became the first offensive or defensive lineman to score an offensive touchdown in a post-season contest since Chicago Bears' defensive tackle William Perry rumbled in from a yard out in Super Bowl XX on January 26, 1986. However, the Bills struck back for 14 quick points to put the game away. First, Thomas scored his second touchdown of the game on a five-yard run. On the ensuing kickoff, Miami returner Marc Logan fumbled the ball and Norwood recovered for Buffalo on the Dolphins' 29-yard line. Two plays later, Kelly and Reed combined for a 26-yard scoring toss and a 44-27 lead. The Dolphins scored the final touchdown of the game with just 1:15 remaining as Marino hit Tony Martin with an eight-yard touchdown pass.

MIAMI	3	14	3	14	_	34
BUFFALO	13	14	3	14	_	44

TEAM	QTR	TIME	PLAY DESCRIPTION	DRIVE INFO	MIA	BUF
Bills	1	1:54	Reed, 40 pass from Kelly (Norwood kick)	5/76	0	7
Dolphins	1	8:00	Stoyanovich 49 Field Goal	10/40	3	7
Bills	1	10:11	Norwood 24 Field Goal	6/57	3	10
Bills	1	14:09	Norwood 22 Field Goal	9/33	3	13
Bills	2	2:56	Thomas, 5 run (Norwood kick)	5/67	3	20
Dolphins	2	5:06	Duper, 64 pass from Marino (Stoyanovich kick)	4/80	10	20
Bills	2	9:49	Lofton, 13 pass from Kelly (Norwood kick)	11/68	10	27
Dolphins	2	4:49	Marino, 2 run (Stoyanovich kick)	7/47	17	27
Dolphins	3	4:57	Stoyanovich 22 Field Goal	8/62	20	27
Bills	3	13:22	Norwood 28 Field Goal	9/37	20	30
Dolphins	4	0:55	Foster, 2 pass from Marino (Stoyanovich kick)	6/43	27	30
Bills	4	4:32	Thomas, 5 run (Norwood kick)	10/63	27	37
Bills	4	5:08	Reed, 26 pass from Kelly (Norwood kick)	2/29	27	44
Dolphins	4	13:45	Martin, 8 pass from Marino (Stoyanovich kick)	15/91	34	44

**ATT.** - 77,087

FIRST DOMANG	Miami	Buffalo
FIRST DOWNS	24	24
Rushing	9	/
Passing	13	16
Penalty	2	1
3rd-Down Efficiency	10 for 19	6 for 12
4th-Down Efficiency	2 for 3	2 for 2
TOTAL NET YARDS	430	493
Total Net Plays	76	66
Average Gain	5.7	7.5
NET YARDS RUSHING	107	154
Rushes	27	37
Yards per Rush	4.0	4.2
NET YARDS PASSING	323	339
Completed - Attempted	23-49	19-29
Yards per Pass Play	6.6	11.7
Sacked - Yards Lost	0-0	0-0
Had Intercepted	2	1
PUNTS - AVERAGE	2-80-40.0	1-47-47.0
RETURN YARDAGE	154	142
Punts - Return Yards	1-3	2-17
Kickoffs - Return Yards	9-151	6-116
Interceptions - Return Yards	1-0	2-9
PENALTIES - YARDS	4-32	4-30
FUMBLES - LOST	1-1	3-1
TIME OF POSSESSION	32:26	27:34

RUSHING (Att-Yds-TD): Miami: Smith 21-99; Logan 5-6; Marino 1-2-1.

Buffalo: Thomas 32-117-2; Kelly 5-37.

PASSING (A-C-Y-TD-I): Miami: Marino 49-23-323-3-2.

Buffalo: Kelly: 29-19-339-3-1.

**RECEIVING (Rec-Yds-TD):** Miami: Clayton 4-82; Martin 4-44-1; Jensen 4-38; Duper 3-113-1; Edmunds 3-21; Logan 2-8; Smith 1-9; Paige 1-6; Foster 1-2-1.

Buffalo: Lofton 7-149-1; Reed 4-122-2; Thomas 3-38; McKeller 3-15; Edwards 1-12; Davis 1-3.

INTERCEPTIONS (No-Yds-TD): Miami: Williams 1-0.

Buffalo: Odomes 1-9; Kelso 1-0.

**SACKS:** Miami: None. Buffalo: None.

## 1992 AFC DIVISIONAL PLAYOFF

### DOLPHINS 31, CHARGERS 0 January 10, 1993

Joe Robbie Stadium Miami, Fla.

Miami cornerback Troy Vincent recorded a pair of interceptions and quarterback Dan Marino threw three touchdown passes to lead the Miami Dolphins to a 31-0 win over the San Diego Chargers in the AFC Divisional Playoffs before a crowd of 71,224 at Joe Robbie Stadium. Miami's 31-point margin of victory was the largest by the team in a playoff game. The previous largest margin of victory in the post-season by the Dolphins was three 21-point wins as Miami had a 21-0 win over the Baltimore Colts on January 2, 1972 in the Orange Bowl, a 34-13 win over the San Diego Chargers on January 16, 1983 in the Orange Bowl and a 31-10 win over the Seattle Seahawks on December 29, 1984 in the Orange Bowl. Overall, the Miami defense totaled four interceptions (also safety Louis Oliver and linebacker Bryan Cox), a forced fumble (by cornerback Stephen Braggs), a fumble recovery (by linebacker Dwight Hollier) and a sack (by defensive end Jeff Hunter). The Dolphins held the Chargers to just ten first downs (three rushing and seven passing), 202 yards of total offense (70 rushing and 132 passing) and three of 15 on third down conversions. The Chargers' 15 possessions ended in seven punts, four interceptions, twice on downs, once on a lost fumble and once at the end of the first half. Following a scoreless first quarter, the Dolphins exploded for 21 points in the second quarter to take a 21-0 lead at the half. Miami's 21 points in the second quarter was the most scored by the Dolphins in any quarter of a playoff game in team history. The previous team high for points in a quarter was 20 points which was scored by Miami in the second quarter against San Diego on January 6, 1983. Miami opened the scoring following a Vincent interception which gave the team possession on San Diego's 48-yard line. Marino led the Dolphins on a nine-play, 48-yard drive which was capped-off as Marino tossed a oneyard scoring pass to fullback Tony Paige. The Dolphins increased their lead to 14-0 later in the period as the team again gained possession of the ball following a Vincent interception and drove 37 yards and scored on a nine-yard connection from Marino to tight end Keith Jackson. Miami scored the final points of the first half as Marino again connected with Jackson and the tight end made a diving 30yard reception in the end zone for the score. Jackson became just the fourth player in team history to record two touchdown receptions for the Dolphins in a playoff contest. Miami and San Diego played to a scoreless third quarter before the Dolphins scored the game's final ten points in the fourth quarter. Miami increased its lead to 24-0 early in the final stanza as kicker Pete Stoyanovich booted a 22-yard field goal. The Dolphins scored the final points of the game as running back Aaron Craver scored on a 25-yard run to increase the margin to 31-0.

SAN DIEGO	0	0	0	0	_	0
MIAMI	0	21	0	10	_	31

TEAM QTR	TIME	PLAY DESCRIPTION	DRIVE INFO	SD	MIA
Dolphins 2	8:30	Paige, 1 pass from Marino (Stoyanovich kick)	9/48	0	7
Dolphins 2	13:14	Jackson, 9 pass from Marino (Stoyanovich kick)	2/37	0	14
Dolphins 2	14:33	Jackson, 30 pass from Marino (Stoyanovich kick)	4/42	0	21
Dolphins 4	0:57	Stoyanovich 22 Field Goal	12/60	0	24
Dolphins 4	6:41	Craver, 25 run (Stoyanovich kick)	6/53	0	31

#### **ATT.** - 71,224

FIRST DOWNS	<b>San Diego</b> 10	<b>Miami</b> 18
Rushing	3	9
	3 7	9
Passing	,	0
Penalty 3rd-Down Efficiency	3 for 15	7 for 17
	0 for 2	0 for 0
4th-Down Efficiency		
TOTAL NET YARDS	202 62	324 69
Total Net Plays		
Average Gain	3.3	4.7
NET YARDS RUSHING	70	157
Rushes	16	40
Yards per Rush	4.4	3.9
NET YARDS PASSING	132	167
Completed - Attempted	18-45	17-29
Yards per Pass Play	2.9	5.8
Sacked - Yards Lost	1-8	0-0
Had Intercepted	7 004 44 0	0
PUNTS - AVERAGE	7-324-46.3	8-328-41.0
RETURN YARDAGE	143	93
Punts - Return Yards	1-7	5-45
Kickoffs - Return Yards	6-136	1-18
Interceptions - Return Yards	0-0	4-30
PENALTIÉS - YARDS	4-39	0-0
FUMBLES - LOST	3-1	3-1
RED-ZONE EFFICIENCY	0 for 0	2 for 3
TIME OF POSSESSION	22:52	37:08

#### INDIVIDUAL STATISTICS

RUSHING (Att-Yds-TD): San Diego: Bieniemy 4-26; Butts 7-25; Humphries 1-10; Harmon 4-9. Miami: Craver 8-72-1; Humphrey 23-71; Parmalee 5-18; Clayton 1-0; Mitchell 1-(-1); Saxon 2-(-3). PASSING (A-C-Y-TD-I): San Diego: Humphries 44-18-140-0-4; Kidd 1-0-0-0-0.

Miami: Marino 29-17-167-3-0.

RECEIVING (Rec-Yds-TD): San Diego: Harmon 9-73; Walker 3-33; Lewis 2-12; Miller 2-12; Jefferson 1-10: Butts 1-0.

Miami: Paige 5-14-1; Jackson 4-53-2; Humphrey 4-30; Duper 3-57; Craver 1-13.

INTERCEPTIONS (No-Yds-TD): San Diego: Noné.

Miami: Vincent 2-2; Oliver 1-21; Cox 1-7.

**SACKS:** San Diego: None.

Miami: Hunter 1.

# 1992 AFC CHAMPIONSHIP

### BILLS 29, DOLPHINS 10 January 17, 1993

Joe Robbie Stadium Miami, Fla.

The Miami Dolphins suffered five turnovers (two interceptions and three fumbles) as the team dropped a 29-10 decision to the Buffalo Bills in the AFC Championship Game before a crowd of 72,703 at Joe Robbie Stadium. Buffalo opened the scoring midway through the opening period as defensive end Bruce Smith sacked Miami quarterback Dan Marino and forced a fumble which was recovered by Bills linebacker Darryl Talley on the Dolphins' 47-yard line. Buffalo scored off the takeaway as Steve Christie converted on a 21-yard field goal. Miami tied the score at 3-3 later in the period as Pete Stoyanovich converted on a 51-yard field goal attempt. The Bills took a 10-3 lead early

in the second period as quarterback Jim Kelly threw a 17-yard touchdown pass to running back Thurman Thomas. On Miami's next possession, Marino's pass attempt was batted in the air by Buffalo defensive end Phil Hansen and intercepted by Hansen on the Dolphins' 17-yard line. The Bills increased their lead to 13-3 as Christie kicked on a 33-yard field goal. Buffalo took a 20-3 lead early in the third quarter by capitalizing on another Miami turnover as kick returner Mike Williams fumbled the second half kickoff and Buffalo's Carwell Gardner recovered the ball on the Dolphins' 25-yard line. The Bills scored four plays later as running back Kenneth Davis ran into the end zone for a two-yard touchdown. Buffalo increased its lead to 26-3 as Christie hit on a pair of field goals from 21 and 31 yards. Miami closed the score to 26-10 as Marino connected with wide receiver Mark Duper on a 15-yard touchdown pass. With the TD pass, Marino extended his streak to ten consecutive playoff games with one or more touchdown passes which is tied with the Raiders' Ken Stabler (1973-77) for the NFL's all-time record for consecutive post-season games with a touchdown pass. In addition, Duper's touchdown reception was his fifth post-season touchdown catch and broke the team's playoff record for career touchdown receptions. Duper was tied with wide receiver Paul Warfield (four TDs on 34 career playoff catches) and tight end Bruce Hardy (four TDs on 26 catches). Buffalo closed the scoring later in the period as Christie converted his fifth field goal of the game with a 38-yarder.

BUFFALO	3	10	10	6	_	29
MIAMI	3	0	0	7	_	10

TEAM	QTR	TIME	PLAY DESCRIPTION	DRIVE INFO	BUF	MIA
Bills	1	9:17	Christie 21 Field Goal	6/43	3	0
Dolphins	1	13:03	Stoyanovich 51 Field Goal	7/39	3	3
Bills	2	:40	Thomas, 17 pass from Kelly (Christie kick)	7/64	10	3
Bills	2	2:59	Christie 33 Field Goal	4/2	13	3
Bills	3	1:58	Davis, 2 run (Christie kick)	5/24	20	3
Bills	3	11:33	Christie 21 Field Goal	15/67	23	3
Bills	4	:04	Christie 31 Field Goal	5/39	26	3
Dolphins	4	7:28	Duper, 15 pass from Marino (Stoyanovich kick)	9/62	26	10
Bills	4	12:23	Christie 38 Field Goal	7/23	29	10

#### **ATT.** - 72,703

FIRST DOWNS Rushing Passing Penalty 3rd-Down Efficiency 4th-Down Efficiency TOTAL NET YARDS Total Net Plays Average Gain NET YARDS RUSHING Rushes Yards per Rush NET YARDS PASSING Completed - Attempted Yards per Pass Play Sacked - Yards Lost Had Intercepted PUNTS - AVERAGE RETURN YARDAGE Punts - Return Yards	Buffalo 20 10 8 2 11 for 19 0 for 0 358 73 4.9 182 48 3.8 176 17-24 7.0 1-11 2 2-69-34.5 106 1-16	Miami 15 14 0 3 for 12 1 for 2 276 60 4.6 33 11 3.0 243 22-45 5.0 4-25 4-148-37.0 158 1-14
Had Intercepted	2	2
PUNTS - AVERAGE	2-69-34.5	4-148-37.0
RETURN YARDAGE	106	158

#### INDIVIDUAL STATISTICS

**RUSHING (Att-Yds-TD):** Buffalo: Thomas 20-96; Davis 19-61-1; Lamb 1-16; Reed 2-6; Kelly 3-4; Gardner 3-(-1).

Miami: Humphrey 8-22; Craver 2-13; Marino 1-(-2).

PASSING (A-C-Y-TD-I): Buffalo: Kelly 24-17-177-1-2.

Miami: Marino 45-22-268-1-2.

RECEIVING (Rec-Yds-TD): Buffalo: Thomas 5-70-1; Davis 4-52; Reed 3-25; Lofton 2-19; McKeller 1-11; Metzelaars 1-6; Gardner 1-(-6).

Miami: Jackson 5-71; Humphrey 5-41; Martin 3-55; Clayton 3-32; Duper 2-36-1; Banks 2-18; Craver 2-15.

INTERCEPTIONS (No-Yds-TD): Buffalo: Hicks 1-31; Hansen 1-0.

Miami: Brown 1-32; Oliver 1-0.

SACKS: Buffalo: Smith 1.5; Hansen 1; Bennett 1; Talley 0.5.

Miami: Coleman 1.

## 1994 AFC FIRST-ROUND PLAYOFF

DOLPHINS 27, CHIEFS 17 December 31, 1994 Joe Robbie Stadium Miami, Fla.

Dan Marino threw a pair of touchdown passes to lead the Dolphins to a 27-17 win in a First-Round playoff contest against the Kansas City Chiefs before a crowd of 69,757 at Joe Robbie Stadium. The game was billed as Marino-Montana III and the duel between the two future Hall of Famers lived up to the pregame hype. Marino completed 22 of 29 passes for 257 yards with two touchdowns and no interceptions and Montana countered by hitting on 26 of 37 passes for 314 yards with two scores and an interception. The first half was an offensive shootout which was tied at 17-17 with neither team being forced to punt. Kansas City opened the scoring as Montana tossed a one-yard touchdown pass to tight end Derrick Walker. Miami answered the score on its first possession as Bernie Parmalee scored on a oneyard run. The Chiefs came right back to close the first quarter scoring at 14-7 as Montana threw a short pass to fullback Kimble Anders who turned the play into a 57-yard catch and run for the touchdown. Miami cut the score to 14-10 early in the second quarter as Pete Stoyanovich booted a 40-yard field goal. Kansas City upped its lead to 17-10 later in the quarter as Lin Elliott booted a 21-yard field goal. The Dolphins closed the first half scoring as Marino tossed a one-yard touchdown pass to tight end Ronnie Williams. The scoring pass set an NFL record as it marked Marino's 11th consecutive post-season game with a touchdown toss. He moved past a tie with Montana (San Francisco/Kansas City) and Ken Stabler (Oakland) for the longest all-time streak of playoff games with a touchdown pass in NFL history. The Dolphins dominated the second half and outscored the Chiefs by a 10-0 margin. Miami took its first lead of the ballgame at 24-17 on the first drive of the third quarter as Marino and Irving Fryar connected on a seven-yard touchdown pass. Miami increased its lead to 27-17 on a 40-yard field goal late in the third period. The Dolphins forced a pair of turnovers by the Chiefs in Miami territory to preserve the win. First, cornerback J.B. Brown intercepted a Montana aerial on the goal line to stop a drive and then safety Michael Stewart forced and recovered a fumble by Marcus Allen on the Dolphins' 34-yard line.

KANSAS CITY	14	3	0	0	_	17
MIAMI	7	10	10	0	_	27

TEAM	QTR	TIME	PLAY DESCRIPTION	DRIVE INFO	KC	MIA
Chiefs	1	6:28	Walker, 1 pass from Montana (Elliott kick)	11/80	7	0
Dolphins	1	12:40	Parmalee, 1 run (Stoyanovich kick)	10/72	7	7
Chiefs	1	14:20	Anders, 57 pass from Montana (Elliott kick)	4/83	14	7
Dolphins	2	2:45	Stoyanovich 40 Field Goal	7/35	14	10
Chiefs	2	8:48	Elliott, 21 Field Goal	12/69	17	10
Dolphins	2	14:38	R. Williams, 1 pass from Marino (Stoyanovich kick)	13/80	17	17
Dolphins	3	3:02	Fryar, 7 pass from Marino (Stoyanovich kick)	6/64	17	24
Dolphins	3	13:24	Stovanovich 40 Field Goal	10/59	17	27

#### **ATT.** - 67,487

	Kansas City	Miami
FIRST DOWNS	24	22
Rushing	7	7
Passing	17	13
Penalty	0	2
3rd-Down Efficiency	4 for 9	8 for 14
4th-Down Efficiency	1 for 2	1 for 1
TOTAL NET YARDS	414	381
Total Net Plays	60	61
Average Gain	6.9	6.2
NET YARDS RUSHING	100	132
Rushes	23	31
Yards per Rush	4.3	4.3
NET YARDS PASSING	314	249
Completed - Attempted	26-37	22-29
Yards per Pass Play	8.5	8.3
Sacked - Yards Lost	0-0	1-8
Had Intercepted	1	0
PUNTS - AVERAGE	2-80-40.0	3-130-43.3
RETURN YARDAGE	88	119
Punts - Return Yards	1-7	0-0
Kickoffs - Return Yards	5-81	3-95
Interceptions - Return Yards	0-0	1-24

PENALTIES - YARDS	4-15	6-50
FUMBLES - LOST	3-1	0-0
RED-ZONE EFFICIENCY	1 for 4	3 for 3
TIME OF POSSESSION	27:30	32:30

RUSHING (Att-Yds-TD): Kansas City: Allen 14-64; Anders 5-17; Hill 2-14; Montana 2-5. Miami: Parmalee 18-57-1; Spikes 9-49; McDuffie 1-19; Marino 2-4; Craver 1-3.

PASSING (A-C-Y-TD-I): Kansas City: Montana 37-26-314-2-1.

Miami: Marino 29-22-257-2-0.

**RECEIVING (Rec-Yds-TD):** Kansas City: K. Anders 6-103-1; Allen 5-49; Birden 4-56; Cash 3-38; Walker 3-27-1; Dawson 3-21; Hill 1-11; Davis 1-9.

Miami: Fryar 6-71-1; Craver 4-35; Parmalee 2-34; K. Jackson 2-29; M. Williams 2-28; McDuffie 2-25; Saxon 2-24; Miller 1-10; R. Williams 1-1-1.

INTERCEPTIONS (No-Yds-TD): Kansas City: None.

Miami: Brown 1-24.

SACKS: Kansas City: Thomas 1.

Miami: None.

# 1994 AFC DIVISIONAL PLAYOFF

### CHARGERS 22, DOLPHINS 21 January 8, 1995

Jack Murphy Stadium San Diego, Calif.

Natrone Means rushed for 139 yards and a touchdown to lead the Chargers to a 22-21 win over the Miami Dolphins in an AFC Divisional Playoff contest before a crowd of 63,381 at Jack Murphy Stadium. San Diego had the first scoring threat of the game as they drove down to Miami's 26-yard line, but Miami's Marco Coleman forced a fumble by Means to stop the drive. Following the takeaway, the Dolphins opened the scoring as Dan Marino capped a nine-play, 79-yard drive with an eight-yard scoring pass to tight end Keith Jackson. The Chargers closed the score to 7-3 on their next possession as John Carney booted a 20-yard field goal. Prior to the field goal attempt, San Diego had a first-and-goal from the Dolphins' six-yard line but the Miami defense stiffened and held the Chargers out of the end zone. The Dolphins increased their lead to 14-3 on their next possession as Marino and Jackson connected again in the end zone for a nine-yard touchdown pass. Jackson's two touchdown receptions in the contest tied Miami's all-time single-game playoff record, which was accomplished five previous times. San Diego answered the touchdown with another field goal as Carney connected on a 21-yard effort. Once again, San Diego had a first-and-goal on Miami's six-yard line and the Dolphin defense limited the Chargers to a field goal. Miami closed the first half scoring as Marino threw a 16-yard touchdown pass to Mike Williams with just 27 seconds left in the first half to take a 21-6 lead. San Diego opened the third quarter with a long drive which was halted when Means was held for no gain on a fourth-and-one play from Miami's one-yard line and the Dolphins took possession of the ball. However, on Miami's first play following the goal line stand, Dolphins running back Bernie Parmalee was tackled in the end zone for a safety to bring the score to 21-8. Following a free kick by Miami's John Kidd, the Chargers got the ball on their own 46-yard line and drove for a 24-yard touchdown run by Means to cut the score to 21-15. Miami had the ball for just one play — the safety by Parmalee – in the entire third quarter. San Diego took a 22-21 lead with just 35 seconds left in regulation as Stan Humphries threw an eight-yard touchdown pass to wide receiver Mark Seay. The Dolphins had one final chance to win the game as Marino drove the team down to the Chargers' 30-yard line but Pete Stoyanovich's 48-yard field goal attempt with just eight seconds remaining was wide right.

MIAMI	7	14	0	0	_	21
SAN DIEGO	0	6	9	7	_	22

TEAM (	QTR	TIME	PLAY DESCRIPTION	DRIVE INFO	MIA	SD
Dolphins	1	12:36	K. Jackson, 8 pass from Marino (Stoyanovich kick)	9/79	7	0
Chargers	2	4:24	Carney 20 Field Goal	15/72	7	3
Dolphins	2	7:39	K. Jackson, 9 pass from Marino (Stoyanovich kick)	6/52	14	3
Chargers	2	12:13	Carney 21 Field Goal	9/70	14	6
Dolphins	2	14:33	M. Williams, 16 pass from Marino (Stoyanovich kick)	9/70	21	6
Chargers	3	8:06	SAFETY – Parmalee tackled in end zone by Davis		21	8
Chargers	3	12:18	Means, 24 run (Carney kick)	8/54	21	15
Chargers	4	14:25	Seay, 8 pass from Humphries (Carney kick)	10/61	21	22

#### **ATT.** - 63,381

	Miami	San Diego
FIRST DOWNS	17	28
Rushing	2	12
Passing	12	15
Penalty	3	1

3rd-Down Efficiency 4th-Down Efficiency TOTAL NET YARDS Total Net Plays Average Gain	5 for 10 0 for 0 282 47 6.0	9 for 17 2 for 3 466 85 5.5
NET YARDS RUSHING	26	202
Rushes	8 3.3	40 5.1
Yards per Rush NET YARDS PASSING	256	264
Completed - Attempted	24-38	28-43
Yards per Pass Play	6.6	5.9
Sacked - Yards Lost	1-6	2-12
Had Intercepted	0	2
PUNTS - AVERAGE	5-226-45.2	2-87-43.5
RETURN YARDAGE	140	102
Punts - Return Yards	1-14	2-14
Kickoffs - Return Yards	5-112	5-88
Interceptions - Return Yards	2-14	0-0
PENALTIËS - YARDS	7-47	5-67
FUMBLES - LOST	1-0	2-1
RED-ZONE EFFICIENCY	3 for 3	1 for 4
TIME OF POSSESSION	20:40	39:20

RUSHING (Att-Yds-TD): Miami: Parmalee 7-16; Craver 1-10.

San Diego: Means 24-139-1; Bieniemy 4-33; Culver 6-14; Harmon 3-12; Jefferson 1-3; Humphries 2-1. **PASSING (A-C-Y-TD-I):** Miami: Marino 38-24-262-3-0.

San Diego: Humphries 43-28-276-1-2.

RECEIVING (Rec-Yds-TD): Miami: K. Jackson 8-109-2; Fryar 5-70; McDuffie 5-46; Craver 2-8; Parmalee 2-8; M. Williams 1-16-1; Saxon 1-5.

San Diego: Harmon 7-57; Seay 6-61-1; Martin 5-62; Jefferson 3-44; Means 3-16; Culver 2-23; Pupunu 2-13.

INTERCEPTIONS (No-Yds-TD): Miami: Smith 1-14; Stewart 1-0.

San Diego: None.

SACKS – Miami: Coleman 2. San Diego: Team 1.

## 1995 AFC FIRST-ROUND PLAYOFF

### BILLS 37, DOLPHINS 22 December 30, 1995

Rich Stadium Orchard Park, N.Y.

The Buffalo Bills cruised out to a 24-0 halftime lead en route to a 37-22 victory in an AFC First Round Playoff game in front of 73,103 fans at Rich Stadium. The contest proved to be the last game for Don Shula as head coach of the Dolphins. The Bills, led by running back Thurman Thomas' 158 yards, grounded out an AFC Playoff record 341 rushing yards, breaking the old mark of 318 set by the San Diego Chargers against Boston in 1963. Miami quarterback Dan Marino tied an NFL postseason record, with Bernie Kosar while he was a member of the Cleveland Browns in 1986, with 64 passing attempts and completed 33 (tied for second-highest in NFL postseason) of them for 422 yards (third-highest in NFL postseason). The two teams set an NFL postseason record with 1,038 combined total net yards, breaking the old mark of 1,036 by the Dolphins and the San Diego Chargers in an overtime game in 1981. The Bills took an early 7-0 lead when Thomas scored on a one-yard touchdown run. Buffalo kicker Steve Christie put the Bills ahead 10-0 with a 48-yard field goal. Buffalo needed just four plays to go 68 yards and took a 17-0 advantage when fullback Darick Holmes ran 21 yards for a touchdown with 9:54 left in the half. On the Dolphins' next possession, they drove to the Buffalo 40-yard line but Marino was hit by Bills defensive end Phil Hansen as he threw and the tipped ball was intercepted by linebacker Marlo Perry. It took Buffalo just 49 seconds to make the score 24-0 as Kelly connected with Steve Tasker on a 37-yard touchdown pass. The Bills added to their lead in the third quarter by driving 55 yards on ten plays and extended their lead to 27-0 when Christie booted a 23-yard field goal late in the third quarter. Miami got on the board when they took the ball on their next possession and drove 67 yards on nine plays and made the score 27-7 when Marino hit wide receiver O.J. McDuffie on a five-yard touchdown pass. The Bills increased their lead to 34-7 when they culminated a 61-yard drive with a 44yard touchdown run by fullback Tim Tindale with 9:31 remaining in the game. The Dolphins cut the lead to 34-14 on their next possession as Marino connected with wide receiver Randal Hill on a 45-yard touchdown to close out a seven-play, 68-yard drive. The Bills answered with an eight-play, 44-yard drive that saw Christie kick a 42-yard field goal to make the score 37-14. Miami then took its next possession and marched 73 yards on eight plays and cut the lead to 37-22 when running back Terry Kirby ran oneyard for the score and a two-point conversion from Marino to McDuffie was good. The Dolphins then attempted an onside kick and safety Michael Stewart recovered at the Buffalo 49-yard line. However, Miami's last threat of the game was stopped when Marino was intercepted by Bills cornerback Ken Irvin at Buffalo's 13-yard line with 1:51 left in the game. McDuffie set a club postseason record (tied with nine others for sixth-highest all-time in NFL postseason) with 11 receptions for 154 yards (a new Dolphin postseason record, surpassing Mark Duper's 148 yards vs. Pittsburgh in 1985).

MIAMI	0	0	0	22	_	22
BUFFALO	10	14	3	10	_	37

TEAM	QTR	TIME	PLAY DESCRIPTION	DRIVE INFO	MIA	BUF
Bills	1	5:02	Thomas, 1 run (Christie kick)	7/58	0	7
Bills	1	7:58	FG Christie 48 Field Goal	6/26	0	10
Bills	2	5:06	Holmes, 21 run (Christie kick)	4/68	0	17
Bills	2	7:39	Tasker, 37 pass from Kelly (Christie kick)	3/62	0	24
Bills	3	3:57	Christie 23 Field Goal	10/55	0	27
Dolphins	4	1:07	McDuffie, 5 pass from Marino (Stoyanovich kick)	9/67	7	27
Bills	4	5:29	Tindale, 44 run (Christie kick)	3/61	7	34
Dolphins	4	6:59	R. Hill, 45 pass from Marino (Stoyanovich kick)	7/68	14	34
Bills	4	10:24	Christie 42 Field Goal	8/44	14	37
Dolphins	4	12:51	Kirby, 1 run (Marino pass to McDuffie)	8/73	22	37

### **ATT.** - 73,103

	Miami	Buffalo
FIRST DOWNS	26	27
Rushing	5	18
Passing	20	9
Penalty	1	0
3rd-Down Efficiency	2 for 14	6 for 14
4th-Down Efficiency	3 for 6	0 for 0
TOTAL NET YARDS	502	536
Total Net Plays	80	74
Average Gain	6.3	7.2
NET YARDS RUSHING	70	341
Rushes	14	52
Yards per Rush	5.0	6.6
NET YARDS PASSING	432	195
Completed - Attempted	34-66	12-22
Yards per Pass Play	6.5	8.9
Sacked - Yards Lost	0-0	0-0
Had Intercepted	3	2
PUNTS - AVERAGE	3-115-38.3	4-138-34.5
RETURN YARDAGE	175	42
Punts - Return Yards	1-12	0-0
Kickoffs - Return Yards	7-137	2-37
Interceptions - Return Yards	2-26	3-5
PENALTIĖS - YARDS	4-15	5-29
FUMBLES - LOST	2-1	1-0
RED-ZONE EFFICIENCY	2 for 2	1 for 3
TIME OF POSSESSION	25:28	34:32

#### INDIVIDUAL STATISTICS

RUSHING (Att-Yds-TD): Miami: Byars 4-22; Kidd 1-18; Parmalee 5-13; McDuffie 1-9; Kirby 2-8-1; Marino 1-0.

Buffalo: Thomas 25-158-1; Holmes 15-87-1; Tindale 4-68-1; Brooks 2-28; Tasker 2-7; Kelly 3-(-3); Copeland 1-(-4).

PASSING (A-C-Y-TD-I): Miami: Marino 64-33-422-2-3; Kosar 1-1-10-0-0; McDuffie 1-0-0-0-0. Buffalo: Kelly 22-12-195-1-2.

RECEIVING (Rec-Yds-TD): Miami: McDuffie 11-154-1; Kirby 8-68; Parmalee 4-51; Byars 4-30; Fryar 3-29; Hill 2-59-1; Clark 2-41.

Buffalo: Tasker 5-108-1; Thomas 3-42; Cline 2-32; Brooks 2-13. INTERCEPTIONS (No-Yds-TD): Miami: Atkins 1-26; Vincent 1-0.

Buffalo: Perry 1-3; Johnson 1-2; Irvin 1-0.

SACKS: Miami: None.

Buffalo: None.

# 1997 AFC FIRST-ROUND PLAYOFF

PATRIOTS 17, DOLPHINS 3 December 28, 1997

Foxboro Stadium Foxboro, Mass.

The New England Patriots recorded their third win of the 1997 season over the Dolphins, and their fourth straight over Miami dating back to 1996, by holding Miami to just a field goal in their 17-3 triumph in a first-round playoff game at Foxboro Stadium. The loss was the Dolphins' third straight in the postseason. New England held Miami to 162 yards of total offense, the lowest total in the 32-game postseason history for the Dolphins, below a 176-yard performance against Washington in Super Bowl XVII. In addition, the three points scored by the Dolphins equalled the fewest points scored by the team in a playoff game with a 24-3 loss to the Dallas Cowboys in Super Bowl VI. Overall, New England forced three Miami turnovers, while the Patriots did not commit any miscues and 14 of New England's 17 points resulted from a Dolphins turnover. The Patriots sacked Dolphins quarterback Dan Marino four times on the day and Marino was held without a touchdown for the first time in 14 career playoff games. The Dolphins got to the Patriots' 39 late in the first quarter, but were stopped on third and fourth-and-one. The Patriots had an opportunity to take a 3-0 lead early in the second quarter, but Adam Vinatieri missed wide left on a 48-yard field goal attempt. Three plays later, Chris Slade intercepted a Dan Marino pass and returned it 22 yards to the Dolphins' 29. That led to a 24-yard touchdown pass from Drew Bledsoe to Troy Brown three plays afterward, on third-and-five, 4:33 into the second quarter. New England took over at its own 40 with 2:16 left in the first half and drove to the Dolphins' 30 before Vinatieri missed wide right on a 47-yard field goal try with 30 seconds on the clock. On the second play of the second half, Todd Collins picked off a Marino pass and brought it back 40 yards for a touchdown. The Patriots extended their lead to 17 points with 1:58 left in the third quarter when Vinatieri capped a 15-play, 67-yard drive with a 22-yard field goal. The Dolphins got their only points of the game nine seconds into the fourth quarter, on an Olindo Mare 38-yard field goal. Miami had gained possession at the Patriots' 43 after a Corey Harris 40-yard kickoff return and a ten-yard tripping penalty on the Patriots. Harris recovered the ensuing onside kick, and the Dolphins took over at their own 44. On the next play, however, Chris Canty stripped the ball from Marino and Slade recovered at the Dolphins' 41. Miami got into New England territory on each of its last two possessions - getting as far as the 45 and 43 - but were stopped on fourth down on each occasion.

MIAMI	0	0	0	3	_	3
NEW ENGLAND	0	7	10	0	_	17

TEAM	QTR	TIME	PLAY DESCRIPTION	DRIVE INFO	MIA	NE
<b>Patriots</b>	2	4:33	Brown, 24 pass from Bledsoe (Vinatieri kick)	3/29	0	7
<b>Patriots</b>	3	:55	Collins, 40 interception return (Vinatieri kick)		0	14
<b>Patriots</b>	3	13:02	FG Vinatieri 22 Field Goal	15/67	0	17
Dolphins	4	:09	Mare 38 Field Goal	8/23	3	17

#### **ATT.** - 60,041

land
15
7
1
17
or 17 for 0
228
66 3.5
108
31
3.5
120
6-32
3.4
3-19
3-17
-36.7
89
2-10
1-17
2-62
5-31
2-0
for 1
for 1
33:51

#### INDIVIDUAL STATISTICS

RUSHING (Att-Yds-TD): Miami: Parmalee 9-22; Abdul-Jabbar 5-16; McPhail 1-4; Marino 1-2; Pritchett 1-(-2).

New England: Cullors 22-86; Grier 6-16; Bledsoe 2-4; Meggett 1-2.

PASSING (A-C-Y-TD-I): Miami: Marino 43-17-141-0-2.

New England: Bledsoe 32-16-139-1-0.

RECEIVING (Rec-Yds-TD): Miami: McPhail 5-28; L. Thomas 3-62; Parmalee 3-13; McDuffie 3-6;

Perriman 1-13; Jordan 1-11; Drayton 1-8.

New England: Glenn 4-57; Coates 4-25; Brown 2-32-1; Meggett 2-11; Jefferson 1-7; Purnell 1-4; Gash 1-3; Cullors 1-0.

1-4; Gash 1-3; Cullors 1-0.

INTERCEPTIONS (No-Yds-TD): Miami: None.
New England: Collins 1-40, 1 TD; Slade 1-22.

SACKS: Miami: Armstrong 1; Brigance 1; Gardener 1.
New England: Canty 1; Johnson 1; McGinest 1; Slade 1.

## 1998 AFC FIRST-ROUND PLAYOFF

## DOLPHINS 24, BILLS 17 January 2, 1999

Pro Player Stadium Miami, Fla.

The Dolphins recorded their first playoff win since the 1994 season, snapping a three-game losing streak in the postseason with a 24-17 win in an AFC First-Round Playoff game over the Buffalo Bills at Pro Player Stadium. Doug Flutie connected with Eric Moulds for a 65-yard completion on the game's first play from scrimmage, but Terrell Buckley stripped the ball and Brock Marion returned the fumble 17 yards to the Dolphins' 29-yard line. That led to a 16-play, 57-yard drive which used 8:23 of the clock and ended with an Olindo Mare 31-yard field goal. Miami made it a 6-0 game on Mare's second field goal of the afternoon, from 40 yards out, 4:24 into the second quarter. The score capped an 11-play, 66-yard drive that consumed 6:22 of the clock. Mare attempted an onside kick on the ensuing kickoff that was recovered by the Bills' Dan Brandenburg. Three plays later, Buffalo took its first lead of the game when Thurman Thomas ran it in from one-yard out, two plays after Flutie and Moulds combined for a 37-yard completion to the Dolphins' five-yard line. Buffalo got to the Dolphins' six-yard line with 24 seconds remaining in the first half, but Marion picked off as Flutie pass and returned it 19 yards. A personal foul penalty on the Bills put the Dolphins at their own 35. Dan Marino then completed a 52-yard pass to Oronde Gadsden who then lateraled the ball to O.J. McDuffie, putting the Dolphins at the Bills' nine-yard line. Mare, however, hit the right upright on a 26-yard field goal attempt as time expired in the half. The Dolphins regained the lead at 13-7 on Karim Abdul-Jabbar's three-yard touchdown run with 2:32 left in the third quarter. Abdul-Jabbar rushed for 21 yards on the 52-yard drive, which was accomplished in 12 plays and saw the Dolphins connect on three third down conversions. Stanley Pritchett punched it in for the two-point conversion. Buffalo answered less than two minutes later with a 32-yard touchdown pass from Flutie to Moulds which tied the game at 14 with 48 seconds left in the third quarter. Miami got the ball back and embarked on a 17-play, 77-yard drive that ended with Mare's third field goal of the game, from 23 yards out, 5:15 into the fourth period. Four plays afterward, Jerry Wilson forced the ball loose from Andre Reed after a reception and Terrell Buckley recovered, returning it six yards to midfield. The Dolphins capitalized off that turnover when Marino connected with Lamar Thomas for an 11-yard scoring strike on third-and-seven with 3:32 remaining in the game, capping the eight play drive. The Bills took over at their own 20 and got to the Dolphins' 15-yard line before Steve Christie connected on a 33-yard field goal with 1:33 left in the game. Kurt Schulz recovered the ensuing onside kick for Buffalo, giving them possession at their own 31 with 1:30 to play. The first play of the drive was a 30-yard completion from Flutie to Moulds, putting the Bills at the Dolphins' 39-yard line. From there, Buffalo converted three consecutive third downs, giving them a first-and-goal from the Dolphins' five-yard line with 17 seconds remaining. Trace Armstrong then sacked Flutie, forcing the ball loose, which was recovered by Shane Burton to preserve the victory. Moulds finished the game with an NFL playoff record 240 receiving yards.

BUFFALO	0	7	7	3	_	17
MIAMI	3	3	8	10	_	24

TEAM Q	TR T	ГІМЕ	PLAY DESCRIPTION	DRIVE INFO	BUF	MIA
Dolphins 1	l	8:53	FG Mare 31 Field Goal	16/57	0	3
Dolphins 2	2	4:24	FG Mare 40 Field Goal	11/66	0	6
Bills 2	2	6:06	T. Thomas, 1 run (Christie kick)	3/42	7	6
Dolphins 3	3 1	2:28	Abdul-Jabbar, 3 run (Pritchett run)	12/52	7	14
Bills 3	3 1	4:12	Moulds, 32 pass from Flutie (Christie kick)	4/81	14	14
Dolphins 4	1	5:15	Mare 23 Field Goal	11/77	14	17
Dolphins 4	1 1	1:18	L. Thomas, 11 pass from Marino (Mare kick)	8/50	14	24
Bills 4	1 1	3:27	FG Christie 33 Field Goal	7/65	17	24

#### **ATT.** - 72,698

	Buffalo	Miami
FIRST DOWNS	23	25
Rushing	7	10
Passing	13	10
Penalty	3	5

3rd-Down Efficiency	6 for 10	9 for 14
4th-Down Efficiency	0 for 0	0 for 1
TOTAL NET YARDS	416	345
Total Net Plays	57	69
Average Gain	7.3	5.0
NET YARDS RUSHING	7.3 77	117
Rushes	18	34
Yards per Rush	4.3	3.4
NET YARDS PASSING	339	228
Completed - Attempted	21-36	23-34
Yards per Pass Play	8.7	6.5
Sacked - Yards Lost	3-21	1-7
Had Intercepted	1	1
PUNTS - AVERAGE	2-73-36.5	1-34-34.0
RETURN YARDAGE	54	104
Punts - Return Yards	0-0	1-20
Kickoffs - Return Yards	4-54	3-65
Interceptions - Return Yards	1-0	1-19
PENALTIËS - YARDS	9-93	6-75
FUMBLES - LOST	4-4	0-0
RED-ZONE EFFICIENCY	1 for 4	2 for 5
GOAL-TO-GO EFFICIENCY	1 for 3	1 for 3
TIME OF POSSESSION	22:28	37:32

RUSHING (Att-Yds-TD): Buffalo: T. Thomas 7-33-1; Flutie 4-29; A. Smith 7-15.

Miami: Abdul-Jabbar 27-95-1; Parmalee 2-10; Pritchett 2-7; Avery 1-3; McDuffie 1-3; Marino 1-(-1).

**PASSING (A-C-Y-TD-I):** Buffalo: Flutie 36-21-360-1-1. Miami: Marino 34-23-235-1-1.

RECEIVING (Rec-Yds-TD): Buffalo: Moulds 9-240-1; Reed 5-60; Williams 2-20; Loud 1-12; A. Smith 1-12; Gash 1-9; Riemersma 1-4; T. Thomas 1-3.

Miami: McDuffie 6-53; Gadsden 5-85; L. Thomas 4-36-1; Drayton 3-20; Perry 2-29; Abdul-Jabbar 2-4; Ruddy 1-8.

INTERCEPTIÓNS (No-Yds-TD): Buffalo: Jackson 1-0.

Miami: Marion 1-19.

SACKS: Buffalo: Wiley 1.

Miami: Armstrong 1; Gardener 0.5; Jones 0.5; Rodgers 0.5; Tanner 0.5.

# 1998 AFC DIVISIONAL PLAYOFF

### BRONCOS 38, DOLPHINS 3 January 9, 1999

Mile High Stadium Denver, Colo.

Miami failed to score a touchdown in its second straight road playoff game, as they dropped their seventh consecutive postseason road game overall, with a 38-3 loss to the Broncos at Mile High Stadium. After stopping the Dolphins on the first series of the game, the Broncos took over at their own eight and embarked on a 14-play, 92-yard drive that used 7:56 of the clock and ended with a Terrell Davis one-yard touchdown run with 5:55 left in the opening quarter. Davis ran for 38 yards on seven carries on the drive, and John Elway completed five of six passes for 48 yards. Denver took a two-touchdown advantage before the first quarter was over when Davis scored on a 20-yard run with 1:02 remaining in the opening period. The touchdown came three plays after Elway connected with Ed McCaffrey for a 33-yard completion to the Dolphins' 33-yard line. Miami answered with an 11-play, 76-yard drive that consumed 5:55 of the clock and ended with an Olindo Mare 22-yard field goal, 4:53 into the second quarter. Dan Marino completed six of seven passes for 55 yards on the march. Denver scored a touchdown on their third consecutive series when Derek Loville ran it in from 11 yards out with 4:39 left in the second quarter. The score capped an 11-play, 87-yard drive that used 5:28 of the clock. As a team, the Broncos rushed for 62 yards on the drive, including 47 yards by Davis. Davis broke loose for a 62-yard run to the Dolphins' 18-yard line on the first play of the second half, leading to a Jason Elam 32-yard field goal four plays afterward. Denver opened a 28-point advantage 1:37 into the fourth quarter when Elway combined with Rod Smith for a 28-yard touchdown strike. The Broncos finished off the scoring when Neil Smith recovered an Oronde Gadsden fumble following a reception and rumbled 79 yards for a touchdown.

MIAMI	0	3	0	0	_	3
DENVER	14	7	3	14	_	38

TEAM	QTR	TIME	PLAY DESCRIPTION	DRIVE INFO	MIA	DEN
Broncos	1	9:05	Davis, 1 run (Elam kick)	14/92	0	7
Broncos	1	13:58	Davis, 20 run (Elam kick)	4/66	0	14

Dolphins	2	4:53	Mare 22 Field Goal	11/76	3	14
Broncos	2	10:21	Loville, 11 run (Elam kick)	11/87	3	21
Broncos	3	3:08	FG Elam 32 Field Goal	5/66	3	24
Broncos	4	1:37	R. Smith, 28 pass from Elway (Elam kick)	5/52	3	31
Broncos	4	5:11	N. Smith, 79 fumble return (Elam kick)		3	38

#### **ATT.** - 75,729

	Miami	Denver
FIRST DOWNS	14	24
Rushing	1	13
Passing	11	10
Penalty	2	1
3rd-Down Efficiency	2 for 10	5 for 11
4th-Down Efficiency	1 for 2	2 for 3
TOTAL NET YARDS	252	424
Total Net Plays	51	62
Average Gain	4.9	6.8
NET YARDS RUSHING	14	250
Rushes	13	38
Yards per Rush	1.1	6.6
NET YARDS PASSING	238	174
Completed - Attempted	26-37	14-23
Yards per Pass Play	6.3	7.3
Sacked - Yards Lost	1-5	1-8 0
Had Intercepted PUNTS - AVERAGE	5-228-45.6	2-97-48.5
RETURN YARDAGE	132	2-77-40.3
Punts - Return Yards	1-11	2-14
Kickoffs - Return Yards	5-121	1-19
Interceptions - Return Yards	0-0	2-48
PENALTIES - YARDS	10-57	5-41
FUMBLES - LOST	1-1	0-0
RED-ZONE EFFICIENCY	0 for 2	2 for 4
GOAL-TO-GO EFFICIENCY	0 for 0	1 for 2
TIME OF POSSESSION	27:36	32:24

#### INDIVIDUAL STATISTICS

RUSHING (Att-Yds-TD): Miami: Parmalee 7-14; Abdul-Jabbar 3-5; Huard 2-(-2); Pritchett 1-(-3). Denver: Davis 21-199-2; Loville 8-34-1; Elway 3-19; Brister 6-(-2).

**PASSING (A-C-Y-TD-I):** Miami: Marino 37-26-243-0-2.

Denver: Elway 23-14-182-1-0.

RECEIVING (Rec-Yds-TD): Miami: McDuffie 9-118; Parmalee 5-24; Gadsden 4-36; L. Thomas 3-31; Pritchett 3-23; Jacquet 1-6; Abdul-Jabbar 1-5.

Denver: Sharpe 5-38; R. Smith 4-71-1; McCaffrey 3-52; Griffith 1-14; Davis 1-7.

INTERCEPTIONS (No-Yds-TD): Miami: None.

Denver: Johnson 1-48; Romanowski 1-0.

**SACKS:** Miami: Wilson 1. Denver: Washington 1.

# 1999 AFC FIRST-ROUND PLAYOFF

# DOLPHINS 20, SEAHAWKS 17 January 9, 2000

Kingdome Seattle, Wash.

In the last game ever played at the Kingdome, the Dolphins recorded their first road playoff win since 1972 with a 20-17 triumph over the Seattle Seahawks. The Seahawks' second possession of the game started at the Dolphins' 47 after Miami was forced to punt from its own four-yard line. From there, Seattle needed eight plays before Jon Kitna connected with Sean Dawkins for a nine-yard touchdown pass on third-and-three, with 6:18 to play in the first quarter. The score marked the second third-down conversion on the drive for the Seahawks. Kitna and Mike Pritchard hooked up for a pair of completions on the drive, totaling 29 yards. Brock Marion returned the ensuing kickoff 47 yards to midfield. The Dolphins then moved 37 yards in seven plays, leading to an Olindo Mare 32-yard field goal with 2:05 remaining in the opening quarter. The Seahawks re-gained their seven-point advantage with 45 seconds left in the first half on Todd Peterson's 50-yard field goal, which capped an eight-play, 49-yard drive that used 3:45 of the clock. The Dolphins took over at their own 40 on the opening possession of the second half after Peterson's kickoff went out of bounds. Led by Dan Marino, who completed all six of his passes, totaling 56 yards, Miami embarked on a ten-play, 60-yard drive that consumed 6:05 of the clock and ended with a one-yard touchdown pass from Marino to Oronde

Gadsden on third-and-goal. The touchdown pass was the 31st for Marino in his playoff career, moving him past Terry Bradshaw into sole possession of second on the NFL's all-time postseason list. The key play on the march was a 27-yard completion from Marino to O.J. McDuffie on third-and-seven from the Seattle 46. Charlie Rogers took the ensuing kickoff and raced 85 yards for a touchdown to give Seattle the lead once again. The Dolphins pulled to within four points on Mare's 50-yard field goal with 2:22 to play in the third quarter, culminating a six-play, 32-yard drive in which Autry Denson rushed for 25 yards. The ensuing onside kick was recovered by Miami's Shawn Wooden, and the Dolphins took over at their own 42. Although they could not take advantage of that opportunity, Tom Hutton's punt that followed pinned Seattle at their own six. Down by four points with 9:09 to play, Miami gained possession at their own 15. On the third play of the series, they faced a third-and-17 from their own 8 when Marino hit Tony Martin for a 23-yard completion. From there, Miami marched the length of the field in just eight more plays, the final one being a two-yard TD run by J.J. Johnson with 4:48 to play in the game. Two plays prior to the score Marino connected with Gadsden for a 24-yard completion on third-and-10 from the Seahawks 29, giving them a first-and-goal from the 5. Seattle went three and out on their next series, and a Terrell Buckley interception with 23 seconds remaining ended any Seattle comeback hopes. The Dolphins dominated the second half of the game, as they gained 230 yards while holding Seattle to just 32 yards over the final 30 minutes of the game. Miami registered a club playoff record six sacks on the afternoon, including three by Trace Armstrong, who was named NFL Defensive Player of the Week for the Wild Card Round of the playoffs.

MIAMI	3	0	10	7	_	20
SEATTLE	7	3	7	0	-	17

TEAM QTR	TIME	PLAY DESCRIPTION	DRIVE INFO	MIA	SEA
Seahawks 1	8:42	Dawkins, 9 pass from Kitna (Peterson kick)	8/47	0	7
Dolphins 1	12:55	Mare 32 Field Goal	7/37	3	7
Seahawks 2	15:15	Peterson 50 Field Goal	8/49	3	10
Dolphins 3	6:05	Gadsden, 1 pass from Marino (Mare kick)	10/60	10	10
Seahawks 3	6:23	Rogers, 85 kickoff return (Peterson kick)		10	17
Dolphins 3	12:38	Mare 50 Field Goal	6/32	13	17
Dolphins 4	10:12	Johnson, 2 run (Peterson kick)	11/85	20	17

#### **ATT.** - 66,170

FIRST ROLLING	Miami	Seattle
FIRST DOWNS	18	12
Rushing	7	0
Passing	10	10
Penalty	1	2
3rd-Down Efficiency	6 for 16	5 for 15
4th-Down Efficiency	0 for 0	1 for 1
TOTAL NET YARDS	299	171
Total Net Plays	68	56
Average Gain	4.4	3.1
NET YARDS RUSHING	108	41
Rushes	37	20
Yards per Rush	2.9	2.1
NET YARDS PASSING	191	130
Completed - Attempted	17-30	14-30
Yards per Pass Play	6.2	3.6
Sacked - Yards Lost	1-5	6-32
Had Intercepted	0	2
PUNTS - AVERAGE	8-330-41.3	7-335-47.9
RETURN YARDAGE	188	183
Punts - Return Yards	6-63	3-24
Kickoffs - Return Yards	3-88	4-159
Interceptions - Return Yards	2-37	0-0
PENALTIÉS - YARDS	6-67	2-10
FUMBLES - LOST	0-0	0-0
RED-ZONE EFFICIENCY	2 for 3	1 for 1
GOAL-TO-GO EFFICIENCY	2 for 2	0 for 0
TIME OF POSSESSION	34:48	25:12

#### INDIVIDUAL STATISTICS

RUSHING (Att-Yds-TD): Miami: Johnson 27-86-1; Denson 7-19, Pritchett 2-4; Marino 1-(-1). Seattle: Watters 19-40; Kitna 1-1.

PASSING (A-C-Y-TD-I): Miami: Marino 30-17-196-1-0. Seattle: Kitna 30-14-162-1-2.

RECEIVING (Rec-Yds-TD): Miami: McDuffie 5-82; Martin 5-70; Gadsden 2-25-1; Johnson 2-3; Konrad 1-7; Goodwin 1-6; Perry 1-3. Seattle: Dawkins 3-35-1; Pritchard 3-34; Fauria 3-31; Watters 2-22; Brown 2-18; Galloway 1-22.

INTERCEPTIONS (No-Yds-TD): Miami: Marion 1-31; Buckley 1-6.

Seattle: None.

**SACKS:** Miami: Armstrong 3; Owens 1.5; Z. Thomas 1; Wilson 0.5.

Seattle: Adams 1.

# 1999 AFC DIVISIONAL PLAYOFF

### JAGUARS 62, DOLPHINS 7 January 15, 2000

ALLTEL Stadium Jacksonville, Fla.

The Dolphins allowed the most points in club history and suffered their worst defeat ever as well. The Jaquar's took a 7-0 lead on an eight-yard touchdown pass from Mark Brunell to Jimmy Smith on the first series of the game, 4:28 into the contest. A 41-yard completion from Brunell to Smith to the Dolphins' 22 was the key play on the 73-yard drive, in which Jacksonville converted all three of their third down attempts, including the touchdown. On the next play from scrimmage, Aaron Beasley intercepted a Dan Marino pass and Jacksonville took over at the Dolphins' 41. From there, the Jaguar's moved 14 yards, setting up a Mike Hollis 45-yard field goal, with 6:19 to play in the opening quarter. The Jaguar's scored for the third time in as many possessions when Fred Taylor broke loose for a 90-yard touchdown run with 3:46 remaining in the first quarter. On the following play from scrimmage, Tony Brackens stripped the ball from Marino, Brackens recovered and went 16 yards for the score. On the first play of the second quarter, Jacksonville scored again on a 39-yard touchdown pass from Brunell to Taylor on third-and-14. The Jaguars gained possession at the Dolphins' 21 on their next series after Corey Chamblin blocked a Tom Hutton punt. That led to a James Stewart 25yard TD run three plays later. Hollis added a 28-yard field goal 1:51 prior to the half. That score came five plays after Carnell Lake recovered a J.J. Johnson fumble at the Dolphins' 30. Miami got its first points of the game three seconds before halftime when Marino and Oronde Gadsden combined for a 20-yard TD pass, on third-and-10. Jay Fiedler connected with Jimmy Smith for a 70-yard touchdown pass, 2:57 into the third quarter, giving Jacksonville 48 points on the afternoon, marking the most points that Miami had ever given up in the postseason. Fiedler fired his second touchdown pass of the day with 6:19 to play in the third quarter when he hit Alvis Whitted for a 38-yard scoring pass. Jacksonville finished the scoring with a Chris Howard five-yard touchdown run 4:23 into the fourth quarter, one play after Donovin Darius recovered an Autry Denson fumble.

MIAMI	0	7	0	0	_	7
JACKSONVILLE	24	17	14	7	_	62

TEAM	QTR	TIME	PLAY DESCRIPTION	DRIVE INFO	MIA	JAC
Jaguars	1	4:28	Smith, 8 pass from Brunell (Hollis kick)	9/73	0	7
Jaguars	1	8:41	Hollis 45 Field Goal	9/14	0	10
Jaguars	1	11:14	Taylor, 90 run (Hollis kick)	2/91	0	17
Jaguars	1	11:39	Brackens, 16 fumble return (Hollis kick)		0	24
Jaguars	2	:12	Taylor, 39 pass from Brunell (Hollis kick)	4/53	0	31
Jaguars	2	2:55	Stewart, 25 run (Hollis kick)	3/21	0	38
Jaguars	2	13:09	Hollis 28 Field Goal	5/20	0	41
Jaguars	2	14:57	Gadsden, 20 pass from Marino (Mare kick)	9/80	7	41
Jaguars	3	2:57	Smith, 70 pass from Fiedler (Hollis kick)	3/78	7	48
Jaguars	3	8:41	Whitted, 3'8 pass from Fiedler (Hollis kick)	5/69	7	55
Jaguars	4	4:23	Howard, 5 run (Hollis kick)	1/5	7	62

#### **ATT.** - 75,193

	Miami	Jacksonville
FIRST DOWNS	10	21
Rushing	0	10
Passing	6	10
Penalty	4	1
3rd-Down Efficiency	2 for 14	8 for 16
4th-Down Efficiency	0 for 2	0 for 0
TOTAL NET YARDS	133	520
Total Net Plays	65	68
Average Gain	2.0	7.6
NET YARDS RUSHING	23	257
Rushes	19	46
Yards per Rush	1.2	5.6
NET YARDS PASSING	110	263
Completed - Attempted	16-41	12-20
Yards per Pass Play	2.4	12.0
Sacked - Yards Lost	5-31	2-14
Had Intercepted	2	1
PUNTS - AVERAGE	9-356-39.6	5-195-39.0

RETURN YARDAGE	276	73
Punts - Return Yards	3-70	5-44
Kickoffs - Return Yards	9-206	2-24
Interceptions - Return Yards	1-0	2-5
PENALTIĖS - YARDS	9-87	7-51
FUMBLES - LOST	6-5	1-1
RED-ZONE EFFICIENCY	0 for 0	3 for 5
GOAL-TO-GO EFFICIENCY	0 for 0	1 for 2
TIME OF POSSESSION	24:37	35:23

#### INDIVIDUAL STATISTICS

RUSHING (Att-Yds-TD): Miami: Denson 6-10; Pritchett 2-10; Johnson 8-9; Huard 1-2; Marino 1-0;

Jacksonville: Taylor 18-135-1; Stewart 11-62-1; Howard 15-54-1; Brunell 1-6; Shelton 1-0.

PASSING (A-C-Y-TĎ-I): Miami: Marino 25-11-95-1-2; Huard 16-5-46-0-0.

Jacksonville: Fiedler 11-7-172-2-1; Brunell 9-5-105-2-0.

RECEIVING (Rec-Yds-TD): Miami: Gadsden 6-62-1; Konrad 3-30; McDuffie 2-19; Pritchett 2-17; Johnson 2-11; Drayton 1-2. Jacksonville: Smith 5-136-2; McCardell 4-52; Taylor 1-39-1; Whitted 1-38-1; Shelton 1-12.

INTERCEPTIONS (No-Yds-TD): Miami: Jackson 1-0.

Jacksonville: Beasley 2-5

SACKS: Miami: Bowens 1: Mixon 1.

Jacksonville: Walker 2; Brackens 1; Leroy 1; Marts 1.

# 2000 AFC FIRST-ROUND PLAYOFF

DOLPHINS 23, COLTS 17 (OT) December 30, 2000

Pro Player Stadium Miami, Fla.

The Miami Dolphins recorded the second-largest comeback win in team playoff history as they rallied from a 14-0 halftime deficit to earn a 23-17 overtime win against the Indianapolis Colts at Pro Player Stadium. The Dolphins faced a fourth-and-six from the Colts 39 on their first possession of the game, but could not convert. The Colts took over and marched 47 yards in seven plays, en route to a Mike Vanderjagt 32-yard field goal. The Dolphins made it to the Colts' 33 late in the first quarter, but on third-and-14, Chad Cota intercepted a Jay Fiedler pass in the end zone. Vanderjagt lined up to attempt his second field goal in as many series, but the run by holder Hunter Smith on the fake was short of the first down. On the next play from scrimmage, Chad Bratzke intercepted a Fiedler pass and returned it four yards to the Dolphins' 25. That led to a seven-play, 17-yard drive that culminated with a Vanderjagt 26-yard field goal. Fiedler suffered his third interception in as many series three plays later when Cota picked off his second pass of the day, giving the Colts the ball at the Dolphins' 18. Two plays later, Peyton Manning connected with Jerome Pathon for a 17-yard score. That was followed by a Manning to Ken Dilger pass for the two-point conversion. The Dolphins had a chance to put their first points on the board with 31 seconds left in the first half, but Olindo Mare missed wide right on a 38yard field goal attempt. The Dolphins opened the second half with a two-yard scoring run by Lamar Smith, 6:51 into the half. The Dolphins cut the lead to four points 4:37 into the fourth quarter on a 38yard field goal by Mare, which capped a nine-play, 53-yard drive. The Colts answered with a nine-play, 45-yard march which ended with a Vanderjagt 50-yard field goal. The Dolphins took over at their own 20 with 4:55 to play in the game, and marched the length of the field in 14 plays towards the gametying score, a nine-yard touchdown pass from Fiedler to Jed Weaver on third-and-goal, with 34 seconds remaining in the game. Fiedler threw for 52 yards on the drive, as he completed six of 10 passes while also rushing three times for 15 yards. The Colts got into field goal position 5:44 into the overtime period, but Vanderjagt missed wide right on a 49-yard field goal attempt. The Dolphins took over at their own 39, and on the third play from scrimmage, they got into Colts territory at the 48 on a six-yard completion from Fiedler to Jeff Ogden on third-and-three. Eight plays later, Smith gave the Dolphins their third straight victory in the first round of the playoffs on a 17-yard touchdown run with 3:34 left in overtime. Smith's 40 attempts represented a new NFL playoff single-game best. His yardage figure was the second-most ever in an NFL postseason contest.

INDIANAPOLIS	3	11	0	3	0	_	17
MIAMI	0	0	7	10	6	_	23

TEAM	QTR	TIME	PLAY DESCRIPTION	DRIVE INFO	IND	MIA
Colts	1	7:11	Vanderjagt 32 Field Goal	7/47	3	0
Colts	2	5:27	Vanderjagt 26 Field Goal	7/17	6	0
Colts	2	7:13	Pathon, 17 pass from Manning (Manning pass to Dilger)	2/18	14	0
Dolphins	3	6:51	L. Smith, 2 run (Mare kick)	11/70	14	7
Dolphins	4	4:37	Mare 38 Field Goal	9/53	14	10
Colts	4	10:05	Vanderjagt 50 Field Goal	9/45	17	10
Dolphins	4	14:26	Weaver, 9 pass from Fiedler (Mare kick)	14/80	17	17
Dolphins	OT	9:18	L. Smith, 17 run (Mare kick)	11/61	17	23

	Indianapolis	Miami
FIRST DOWNS	14	26
Rushing	6	16
Passing	8	10
Penalty	0	0
3rd-Down Efficiency	2 for 11	8 for 17
4th-Down Efficiency	0 for 1	1 for 2
TOTAL NET YARDS	293	434
Total Net Plays	55	84
Average Gain	5.3	5.2
NET YARDS RUSHING	99	258
Rushes	23	48
Yards per Rush	4.3	5.4
NET YARDS PASSING	194	176
Completed - Attempted	17-32	19-34
Yards per Pass Play	6.1	4.9
Sacked - Yards Lost	0-0	2-9
Had Intercepted	0	3
PUNTS - AVERAGE	4-171-42.8	3-138-46.0
RETURN YARDAGE	62	120
Punts - Return Yards	1-0	3-30
Kickoffs - Return Yards	2-35	4-90
Interceptions - Return Yards	3-27	0-0
PENALTIÉS - YARDS	1-10	7-55
FUMBLES - LOST	0-0	0-0
RED-ZONE EFFICIENCY	1 for 3	3 for 4
GOAL-TO-GO EFFICIENCY	0 for 1	2 for 2
TIME OF POSSESSION	27:46	43:40

#### INDIVIDUAL STATISTICS

RUSHING (Att-Yds-TD): Indianapolis: James 21-107; Manning 1-(-2); Smith 1-(-6).

Miami: L. Smith 40-209-2; Fiedler 7-43; Martin 1-6.

PASSING (A-C-Y-TD-I): Indianapolis: Manning 32-17-194-1-0.

Miami: Fiedler 34-19-185-1-3.

RECEIVING (Rec-Yds-TD): Indianapolis: Pathon 5-69-1; Harrison 5-63; James 3-33; Dilger 3-16; Pollard 1-13.

Miami: McDuffie 4-57; Gadsden 4-38; L. Smith 3-18; Martin 2-21; Johnson 2-18; Weaver 1-9-1; Ogden 1-6.

INTERCEPTIONS (No-Yds-TD): Indianapolis: Cota 2-23; Bratzke 1-4.

Miami: None.

SACKS: Indianapolis: Johnson 1; Belser 0.5; Whittington 0.5.

Miami: None

# 2000 AFC DIVISIONAL PLAYOFF

# RAIDERS 27, DOLPHINS 0 January 6, 2001

Network Associates Coliseum Oakland, Calif.

The Miami Dolphins suffered the first shutout in the team's playoff history with a 27-0 loss to the Oakland Raiders. The Raiders got on the board first 3:34 into the contest when Tory James intercepted a Jay Fiedler pass and returned it 90 yards for a touchdown, the longest interception return ever against the Dolphins in the postseason. The Raiders opened a ten-point lead with 4:52 to play in the first quarter on a Sebastian Janikowski 36-yard field goal. Janikowski converted his second field goal in as many offensive series when he hit from 33 yards out, 6:24 into the second quarter. The 12-play, 78-yard drive was highlighted by a 32-yard catch-and-run by Terry Kirby to midfield. The Raiders took a 20-point advantage with 1:53 to play in the first half on a six-yard touchdown pass from Rich Gannon to James Jett on third-and-four. The drive began at the Dolphins' 43 after Charles Woodson recovered a Lamar Smith fumble that was forced by Tory James. Of the 43 yards on the march, Gannon scrambled for 19 yards. The final points of the day were scored on the Raiders' first possession of the second half when Tyrone Wheatley ran it in from two yards out, culminating a 12-play, 54-yard drive that used 6:50 of the clock. Gannon threw for 32 yards on the march, including a 12-yard completion to Tim Brown on third-and-seven, one play prior to the touchdown.

MIAMI	0	0	0	0	_	0
OAKLAND	10	10	7	0	-	27

TEAM	QTR	TIME	PLAY DESCRIPTION	DRIVE INFO	MIA	OAK
Raiders	1	3:24	James, 90 interception return (Janikowski kick)		0	7
Raiders	1	10:08	Janikowski 36 Field Goal	8/46	0	10

Raiders	2	6:24	Janikowski 33 Field Goal	12/78	0	13
Raiders	2	13:57	Jett, 6 pass from Gannon (Janikowski kick)	9/43	0	20
Raiders	3	9:04	Wheatley, 2 run (Janikowski kick)	12/54	0	27

#### ATT. - 61,998

	Miami	Oakland
FIRST DOWNS	10	20
Rushing	0	10
Passing	8	7
Penalty	2	3
3rd-Down Efficiency	2 for 12	8 for 16
4th-Down Efficiency	1 for 4	0 for 0
TOTAL NET YARDS	205	267
Total Net Plays	56	66
Average Gain	3.7	4.0
NET YARDS RUSHING	41	140
Rushes	17	45
Yards per Rush	2.4	3.1
NET YARDS PASSING	164	127
Completed - Attempted	18-37	12-18
Yards per Pass Play	4.2	6.0
Sacked - Yards Lost	2-12	3-16
Had Intercepted	3	0
PUNTS - AVERAGE	6-205-34.2	5-234-46.8
RETURN YARDAGE	192	152
Punts - Return Yards	4-76	2-26
ickoffs - Return Yards	5-116	1-28
Interceptions - Return Yards	0-0	3-98
PENALTIÉS - YARDS	8-55	6-40
FUMBLES - LOST	1-1	1-1
RED-ZONE EFFICIENCY	0 for 2	2 for 4
GOAL-TO-GO EFFICIENCY	0 for 0	1 for 1
TIME OF POSSESSION	22:36	37:24

#### INDIVIDUAL STATISTICS

RUSHING (Att-Yds-TD): Miami: Johnson 3-12; Denson 3-12; Fiedler 3-12; L. Smith 8-5.
Oakland: Wheatley 19-56-1; Kirby 11-37; Gannon 5-31; Jordan 5-15; Kaufman 1-4; Crockett 1-3; Hoying 2-(-2); Jett 1-(-4).

PASSING (A-C-Y-TD-I): Miami: Fiedler 37-18-3, 176 yards, 0 TDs.

Oakland: Gannon 18-12-143-0-0; Hoying 0-0-0-0-0.

RECEIVING (Rec-Yds-TD): Miami: Denson 6-42; Shepherd 4-20; McDuffie 3-43; Martin 2-27; Gadsden 1-33; Johnson 1-7; L. Smith 1-4.

Oakland: Kirby 2-35; Rison 2-28; Brown 2-27; Jordan 2-14; Jett 2-13-1; Brigham 1-17; Crockett 1-9.

INTERCEPTIONS (No-Yds-TD): Miami: None.

Oakland: James 2-98-1; Allen 1-0.

SACKS: Miami: Armstrong 1; Bromell 1; Jones 1.

Oakland: Bryant 1; Coleman 1.

# 2001 AFC FIRST-ROUND PLAYOFF

#### RAVENS 20, DOLPHINS 3 January 13, 2002

Pro Player Stadium Miami, Fla.

The Dolphins dropped their first home playoff game since January 17, 1993, snapping a three-game home playoff win streak. Twan Russell stripped the ball from Jermaine Lewis on the game's opening kickoff and Tommy Hendricks recovered at the Ravens' 24-yard line, leading to an Olindo Mare 33-yard field goal four plays later. The score remained that way until the third play of the second quarter when Terry Allen scored on a four-yard run, culminating a 17-play, 90-yard drive in which Baltimore ran the ball 12 times totaling 61 yards, led by Allen, who rushed for 27 yards on four carries. With just more than a minute remaining in the first half, Jamie Sharper recovered a Travis Minor fumble at the Dolphins' 41-yard line. The Ravens were unable to capitalize, however, as Matt Stover's 40-yard field goal attempt as time expired hit the left upright. Baltimore extended its lead to 11 points with 1:20 to play in the third quarter when Elvis Grabc hit Travis Taylor in the end zone for a four-yard touchdown pass on third-andgoal, capping an 11-play, 99-yard drive. The key play was a 45-yard completion from Grbac to Taylor on third-and-one from the Ravens' 10-yard line. Peter Boulware stripped the ball from Jay Fiedler on a sack on the third play of the fourth quarter, and Boulware recovered at the Dolphins' 37-yard line. That resulted in a Matt Stover 35-yard field goal six plays afterward. Stover added his second field goal in as many series with a 40-yarder with 2:01 to play in the game. That three-pointer came 11 plays after a Duane Starks interception after the Dolphins had made it to the Ravens' 42-yard line. Baltimore rushed for 49 yards on eight attempts on the scoring drive.

BALTIMORE	0	7	7	6	_	20
MIAMI	3	0	0	0	-	3

TEAM	QTR	TIME	PLAY DESCRIPTION	DRIVE INFO	BAL	MIA
Dolphins	1	12:46	Mare 33 Field Goal	4/9/2:03	0	3
Ravens	2	13:34	Allen, 4 run (Stover kick)	17/90/8:51	7	3
Ravens	3	1:20	Taylor, 4 pass from Grbac (Stover kick)	11/99/5:42	14	3
Ravens	4	11:05	Stover 35 Field Goal	6/20/3:33	17	3
Ravens	4	2:01	Stover 40 Field Goal	11/50/6:33	20	3

#### **ATT.** - 72,251

	Baltimore	Miami
FIRST DOWNS	20	9
Rushing	12	1
Passing	7	6
Penalty	1	2
3rd-Down Efficiency	10 for 16	3 for 11
4th-Down Efficiency	0 for 0	0 for 1
TOTAL NET YARDS	347	151
Total Net Plays	69	46
Average Gain	5.0	3.3
NET YARDS RUSHING	226	46
Rushes	50	15
Yards per Rush	4.5	3.1
NET YARDS PASSING	121	105
Completed - Attempted	12-18	15-28
Yards per Pass Play	6.4	3.4
Sacked - Yards Lost	1-12	3-17
Had Intercepted	0	1
PUNTS - AVERAGE	4-182-45.5	5-237-47.4
RETURN YARDAGE	51	124
Punts - Return Yards	2-3	2-9
Kickoffs - Return Yards	2-22	5-115
Interceptions - Return Yards	1-26	0-0
PENALTIES - YARDS	5-35	6-36
FUMBLES - LOST	1-1	3-2
RED-ZONE EFFICIENCY	2 for 4	0 for 1
GOAL-TO-GO EFFICIENCY	2 for 2	0 for 0
TIME OF POSSESSION	37:54	22:06

#### INDIVIDUAL STATISTICS

RUSHING (Att-Yds-TD): Baltimore: Allen 25-109-1; Brookins 10-65; Williams 6-24; Taylor 1-15; Ayanbadejo 2-8; J. Lewis 2-4; Grbac 2-3; Redman 2-(-2). Miami: Fiedler 3-16; Minor 5-14; Lucas 1-10; Smith 6-6. PASSING (A-C-Y-TD-I): Baltimore: Grbac 18-12-133-1-0.

Miami: Fiedler 28-15-122-0-1.

RECEIVING (Rec-Yds-TD): Baltimore: Sharpe 4-23; Taylor 2-49-1; Ismail 1-16; Gash 1-13; Heap 1-11; Stokley 1-11; Ayanbadejo 1-7; Brookins 1-3.

Miami: Ward 5-55; McKnight 4-26; Weaver 2-22; Minor 2-4; Gadsden 1-9; Smith 1-6.

INTERCEPTIONS (No-Yds-TD): Baltimore: Starks 1-26.

Miami: None.

SACKS: Baltimore: Boulware 1; Mitchell 1; Sharper 1.

Miami: Galyon 1.

# 2008 AFC WILD CARD PLAYOFF

# **RAVENS 27, DOLPHINS 9** January 4, 2009

**Dolphin Stadium** Miami, Fla.

The Dolphins dropped their third straight playoff decision, and their second in a row to the Ravens. Miami took a 3-0 lead on their opening series of the game when Dan Carpenter connected on a 19yard field goal. The Ravens knotted the score on their ensuing series when a Matt Stover 23-yard field goal capped an 11-play, 59-yard drive. The key play was a 31-yard completion from Joe Flacco to Todd Heap, giving the Ravens a first-and-goal from the 4. The Ravens claimed their initial lead of the afternoon when Ed Reed intercepted a Chad Pennington pass and weaved his way 64 yards for a touchdown. Baltimore added three points, 16 seconds before the half on a 31-yard field goal by Stover. The score came four plays after Flacco connected with Derrick Mason for a 31-yard hookup to the Dolphins' 17. The Ravens opened a 17-point advantage 7:27 into the second half on an 8-yard TD run by Le'Ron McClain. The Dolphins tallied their first touchdown of the day 1:51 into the fourth period

on a 2-yard TD pass from Pennington to Ronnie Brown, two plays after Pennington and Davone Bess combined for a 45-yard completion to the Ravens' 5. The PAT was blocked. Flacco finished the scoring on a 5-yard TD run with 3:53 remaining in the contest, as the he crossed the goal line three plays after Willis McGahee broke loose for a 48-yard run to the Dolphins' 4.

BALTIMORE	3	10	7	7	_	27
MIAMI	3	0	0	6	_	9

TEAM	QTR	TIME	PLAY DESCRIPTION	DRIVE INFO	BAL	MIA
Dolphins	1	8:17	Carpenter 19 Field Goal	8/50/4:15	0	3
Ravens	1	2:47	Stover 23 field goal	11/59/5:30	3	3
Ravens	2	2:30	Reed 64 interception return (Stover kick)		10	3
Ravens	2	0:16	Stover 31 Field Goal	7/46/1:21	13	3
Ravens	3	7:33	McClain 8 run (Stover kick)	4/19/2:09	20	3
Dolphins	4	13:09	Brown 2 pass from Pennington (kick blocked)	5/74/1:51	20	9
Ravens	4	3:53	Flacco 5 run (Stover kick)	8/71/3:44	27	9

#### **ATT.** - 74,240

FIRST DOWNS	Baltimore	Miami
FIRST DOWNS	16	18
Rushing	8	5
Passing	/	11
Penalty	1	2
3rd-Down Efficiency	5 for 12	2 for 10
4th-Down Efficiency	0 for 0	0 for 1
TOTAL NET YARDS	286	276
Total Net Plays	56	62
Average Gain	5.1	4.5
NET YARDS RUSHING	151	52
Rushes	33	21
Yards per Rush	4.6	2.5
NET YARDS PASSING	135	224
Completed - Attempted	9-23	25-38
Yards per Pass Play	5.9	5.5
Sacked - Yards Lost	0-0	3-28
Had Intercepted	O F 217 42 4	2 122 44 0
PUNTS - AVERAGE	5-217-43.4	3-132-44.0
RETURN YARDAGE	183	79
Punts - Return Yards	2-21	2-10
Kickoffs - Return Yards	2-54	3-69
Interceptions - Return Yards	4-108	0-0
PENALTIÉS - YARDS FUMBLES - LOST	7-59	4-34 2-1
	1-1	
RED-ZONE EFFICIENCY	2 for 4 2 for 3	1 for 3
GOAL-TO-GO EFFICIENCY		1 for 2
TIME OF POSSESSION	26:34	33:26

#### INDIVIDUAL STATISTICS

RUSHING (Att-Yds-TD): Baltimore: McClain 19-75-1; McGahee 7-62; Flacco 5-8-1; Neal 1-4; T. Smith 1-2.

Miami: Brown 12-19; Williams 4-17; Polite 3-15; Cobbs 1-1; Pennington 1-0.

PASSING (A-C-Y-TD-I): Baltimore: Flacco 23-9-135-0-0.

Miami: Pennington 38-25-252-1-4.

RECEIVING (Rec-Yds-TD): Baltimore: Mason 4-71; Clayton 2-16; Heap 1-31; McGahee 1-9; Neal 1-8. Miami: Brown 6-43-1; Ginn 5-38; Cobbs 4-55; London 4-38; Martin 3-16; Bess 2-54; Williams 1-8.

INTERCEPTIONS (No-Yds-TD): Baltimore: Reed 2-76-1; Leonhard 1-20; Washington 1-12.

Miami: None.

SACKS: Baltimore: Pryce 1; Suggs 1; Leonhard 0.5; Nakamura 0.5.

Miami: None.

# 2016 AFC WILD CARD PLAYOFF

#### STEELERS 30, DOLPHINS 12 January 8, 2017

Heinz Field Pittsburgh, Pa.

The Dolphins' magical 2016 season came to a disappointing end. The Dolphins quickly fell behind 14-0 and could never recover in a 30-12 loss against the Pittsburgh Steelers in a first-round playoff game at Heinz Field. Antonio Brown and Le'Veon Bell each scored two touchdowns for the Steelers, who racked up 219 yards of offense in the first quarter alone. Brown ended Pittsburgh's first two possessions with touchdown catches of 50 and 69 yards. Bell set a Steelers postseason

record with 169 rushing yards. Damien Williams scored the Dolphins' only touchdown on a 4-yard reception with 5:57 left in regulation. Andrew Franks kicked two first-half field goals. The Dolphins committed turnovers on three consecutive possessions, spanning the second and third quarters, the last of which led to Bell's second touchdown after cornerback Tony Lippett tried to time a jump over the center to block a field goal attempt but instead was offside to give Pittsburgh a first down. Matt Moore, making his fourth consecutive start in place of an injured Ryan Tannehill, completed 29 of 36 passes for 289 yards and one touchdown, but he lost two fumbles and threw an interception. Moore also was sacked five times after being sacked only once in his three starts in the regular season. He left the game for one play in the second quarter after taking a big hit from linebacker Bud Dupree that drew a roughing-the-passer penalty but returned to finish the game. After burning the Steelers for 204 rushing yards in the Dolphins' 30-15 victory at Hard Rock Stadium on Oct. 16, Jay Ajayi was held to only 33 yards on 16 rushing attempts Sunday before leaving the game with a shoulder injury late in the fourth quarter.

3

		PITTS	BURGH	14	6	10	0		30		
TEAM C	ΩTR	TIME	PLAY DES	CRIPTION	N			D	RIVE INFO	MIA	PIT
Steelers	1	12:15	Brown, 50	from Roe	thlisberg	er (Boswe	ll kick)	5-	-85, 2:45	0	7
Steelers	1	6:50	Brown, 62	from Roe	thlisberg	er (Boswe	ll kick)	6-	-90, 3:10	0	14
Dolphins	1	3:06	Franks 38 I	Field Goa	ıl			7-	-39, 3:44	3	14
Steelers	2	12:39	Bell, 1 run	(kick faile	d, hru)			10	0-83, 5:27	3	20
Dolphins	2	4:52	Franks 47	d. Field	Goal			1.	2-39, 7:47	6	20
Steelers	3	6:32	Boswell 34	Field Go	al			8-	-43, 4:16	6	23
Steelers	3	2:05	Bell, 8 run	(Boswell	kick)			7-	-25, 4:18	6	30

12

9-70, 4:20

#### **ATT.** - 62,726

FIRST ROUGE	Miami	Pittsburgh
FIRST DOWNS	18	19
Rushing	1	9
Passing	16	/
Penalty	1	3
3rd-Down Efficiency	6 for 14	4 for 9
4th-Down Efficiency	2 for 4	0 for 0
TOTAL NET YARDS	305	367
TOTAL NET PLAYS	62	54
Average Gain	4.9	6.8
Net Yards Rushing	52	179
RUSHES	21	35
Yards per Rush	2.5	5.1
NET YARDS PASSING	253	188
Completed - Attempted	29-36	13-18
Yards per Pass Play	6.2	9.9
Sacked - Yards Lost	5-36	1-9
Had Intercepted	1	2
PUNTS - AVERAGE	2-102-51.0	2-79-39.5
RETURN YARDAGE	155	68
Punts - Return Yards	1-9	1-9
Kickoffs - Return Yards	4-119	4-49
Interceptions - Return Yards	2-27	1-10
PENALTIES - YARDS	6-64	6-60
FUMBLES - LOST	3-2	0-0
RED-ZONE EFFICIENCY	1 for 2	2 for 3
GOAL-TO-GO EFFICIENCY	1 for 2	1 for 2
TIME OF POSSESSION	32:02	27:58
THINE OF TOUSLOSION	32.02	27.30

#### INDIVIDUAL STATISTICS

RUSHING (Att-Yds-TD): Miami: Ajayi 16-33, D. Williams 3-14, M. Thomas 1-3, Moore 1-2. Pittsburgh: Bell 29-167-2, Roethlisberger 4-10, D. Williams 2-2.

PASSING (A-C-Y-TD-I): Miami: Moore 36-29-289-1-1.

Pittsburgh: Roethlisberger 18-13-197-2-2.

MIAMI

5:57 D. Williams, 4 pass from Moore (pass failed)

Dolphins 4

RECEIVING (Rec-Yds-TD): Miami: Landry 11-102, Stills 5-82, Sims 5-34, Parker 4-55, Ajayi 3-12, D. Williams 1-4-1.

Pittsburgh: Brown 5-124-2, Ayers 2-21, Bell 2-7, Rogers 1-19, Heyward-Bey 1-10, Hamilton 1-10, James 1-6.

INTERCEPTIONS (No-Yds-TD): Miami: M. Thomas 1-16, Howard 1-11.

Pittsburgh: R. Shazier 1-10.

SACKS: Miami: N. Suh 1-9.

Pittsburgh: L. Timmons 2-21, J. Harrison 1.5-8, M. Mitchell 1-4, B. Dupree 0.5-3.

# **DOLPHINS INDIVIDUAL PLAYOFF RECORDS**

The following individual records relate solely to service with the Miami Dolphins. They include National Football League playoff and Super Bowl statistics only. Super Bowl games are marked with a "\*\*."

# **SERVICE**

#### MOST GAMES PLAYED

- 19 Bob Kuechenberg (1970-84)
- 18 Dan Marino (1983-99)
- 13 by six players

#### **MOST STARTS**

- 19 Bob Kuechenberg (1970-84)
- 18 Dan Marino (1983-99)
- 13 Kim Bokamper (1977-85)
- 13 Richmond Webb (1990-00)

# **SCORING**

#### **MOST POINTS**

#### Career

- 64 Garo Yepremian (12 games), 28 XPs, 12 FGs
- 60 Larry Csonka (12 games), 10 TDs

#### Game

18 Larry Csonka (12/30/73 vs. Oakland), 3 TDs

#### MOST TOUCHDOWNS

# Career

10 Larry Csonka (12 games), 9 run, 1 pass 6 Jim Kiick (11 games), 6 run

#### Game

3 Larry Csonka (12/30/73 vs. Oakland), 3 run

#### MOST FIELD GOALS

# Career

- 12 Garo Yepremian (12 games), 20 attempts
- 9 Uwe von Schamann (ten games), 15 attempts
- 9 Olindo Mare (eight games), 11 attempts

#### Game

- \*\*3 Uwe von Schamann (1/20/85 vs. San Francisco), 3 attempts
- 3 Olindo Mare (1/2/99 vs. Buffalo), 4 attempts

## LONGEST FIELD GOALS

- 58 Pete Stovanovich (1/5/91 vs. Kansas City)
- 51 Fuad Reveiz (1/4/86 vs. Cleveland)
- 51 Pete Stoyanovich (1/17/93 vs. Buffalo)

# MOST POINTS AFTER TOUCHDOWNS Career

- 32 Uwe von Schamann (ten games), 33 attempts
- 28 Garo Yepremian (12 games), 29 attempts

#### Game

6 Uwe von Schamann (1/6/85 vs. Pittsburgh), 6 attempts

5 Uwe von Schamann (1/2/82 vs. San Diego), 5 attempts

# MOST TWO-POINT CONVERSIONS

#### Career

- 1 O.J. McDuffie (six games)
- 1 Stanley Pritchett (three games)

#### Game

- 1 O.J. McDuffie (12/30/95 at Buffalo)
- 1 Stanley Pritchett (1/2/99 vs. Buffalo)

#### RUSHING

#### MOST RUSHING YARDS

#### Career

- 891 Larry Csonka (12 games), 225 attempts
- 454 Tony Nathan (12 games), 118 attempts

# Game

- 209 Lamar Smith (12/30/00 vs. Indianapolis), 40 attempts
- \*\*145 Larry Csonka (1/13/74 vs. Minnesota), 33 attempts

## MOST RUSHING ATTEMPTS

#### Career

- 225 Larry Csonka (12 games)
- 118 Tony Nathan (12 games)

# Game

- 40 Lamar Smith (12/30/00 vs. Indianapolis), 209 yards (NFL Record)
- \*\*33 Larry Csonka (1/13/74 vs. Minnesota), 145 yards

#### MOST RUSHING TOUCHDOWNS

#### Career

- 9 Larry Csonka (12 games)
- 6 Jim Kiick (11 games)

# Game

- 3 Larry Csonka (12/30/73 vs. Oakland)
- 2 Four times, last: Lamar Smith (12/30/00 vs. Indianapolis)

# MOST 100-YARD RUSHING GAMES

#### Career

- 4 Larry Csonka (12 games)
- 1 Mercury Morris (ten games)
- 1 Andra Franklin (six games)
- 1 Lamar Smith (three games)

### LONGEST RUNS FROM SCRIMMAGE

- \*\*49 Larry Csonka (1/14/73 vs. Washington)
  - 37 Larry Seiple (12/31/72 at Pittsburgh)

#### **PASSING**

#### MOST YARDS PASSING

# Career

- 4,510 Dan Marino (18 games)
- 1,467 Bob Griese (12 games)

#### Game

- 422 Dan Marino (12/30/95 at Buffalo), 33 of 64
- 421 Dan Marino (1/6/85 vs. Pittsburgh), 21 of 32

#### MOST PASS ATTEMPTS

#### Career

687 Dan Marino (18 games)

208 Bob Griese (12 games)

#### Game

64 Dan Marino (12/30/95 at Buffalo), 33 completions

\*\*50 Dan Marino (1/20/85 vs. San Francisco), 29 completions

### MOST PASS COMPLETIONS

#### Career

385 Dan Marino (18 games)

112 Bob Griese (12 games)

33 Dan Marino (12/30/95 at Buffalo), 64 attempts

29 Don Strock (1/2/82 vs. San Diego), 43 attempts

\*\*29 Dan Marino (1/20/85 vs. San Francisco), 50 attempts

29 Matt Moore (1/8/17 at Pittsburgh), 36 attempts

#### MOST CONSECUTIVE PASS COMPLETIONS

14 Matt Moore (1/8/17 at Pittsburgh)

13 Don Strock (1/2/82 vs. San Diego)

# MOST TOUCHDOWN PASSES

#### Career

32 Dan Marino (18 games)

10 Bob Griese (12 games)

#### Game

4 Don Strock (1/2/82 vs. San Diego)

4 Dan Marino (1/6/85 vs. Pittsburgh)

#### MOST PASSES HAD INTERCEPTED Career

24 Dan Marino (18 games)

12 Bob Griese (12 games)

#### Game

4 Chad Pennington (1/4/09 vs. Baltimore), 38 attempts

3 David Woodley (1/23/83 vs. N.Y. Jets), 21 attempts

3 Dan Marino (12/30/95 at Buffalo), 64 attempts

3 Jay Fiedler (12/30/00 vs. Indianapolis), 34 attempts

3 Jay Fiedler (1/6/01 at Oakland), 37 attempts

# HIGHEST COMPLETION PERCENTAGE Career (minimum 50 completions)

56.0 Dan Marino (18 games), 385 of 687 attempts

53.8 Bob Griese (12 games), 112 of 208 attempts

#### Game (minimum 12 completions)

84.2 David Woodley (1/8/83 vs. New England), 16 of 19 attempts

80.6 Matt Moore (1/8/17 at Pittsburgh), 29 of 36 attempts

#### MOST 300-YARD PASSING GAMES Career

4 Dan Marino (18 games)

1 Don Strock (13 games)

#### LONGEST PASS PLAYS

\*\*76t David Woodley to Jimmy Cefalo (1/30/83 vs. Washington)

75t Bob Griese to Paul Warfield (1/2/72 vs. Baltimore)

#### RECEIVING

#### MOST RECEPTIONS

#### Career

65 Tony Nathan (12 games)

50 O.J. McDuffie (ten games)

#### Game

11 O.J. McDuffie (12/30/95 at Buffalo). 154 yards

11 Jarvis Landry (1/8/17 at Pittsburgh), 102 yards

#### MOST RECEIVING YARDS

#### Career

717 Paul Warfield (11 games), 21.1 per

649 Tony Nathan (12 games), 10.0 per catch

#### Game

154 O.J. McDuffie (12/30/95 at Buffalo), 11 receptions

148 Mark Duper (1/6/85 vs. Pittsburgh), 5 receptions

# MOST RECEIVING TOUCHDOWNS

### Career

5 Mark Duper (ten games), 32 receptions

4 Paul Warfield (11 games), 34 receptions

4 Bruce Hardy (13 games), 26 receptions

4 Keith Jackson (four games), 19 receptions

#### Game

2 Joe Rose (1/2/82 vs. San Diego)

2 Bruce Hardy (1/8/83 vs. New England)

2 Mark Duper (1/6/85 vs. Pittsburgh)

2 Keith Jackson (1/10/93 vs. San Diego)

2 Keith Jackson (1/8/95 at San Diego)

#### MOST 100-YARD RECEIVING GAMES Career

3 Mark Duper (ten games)

3 Tony Nathan (11 games)

#### **PUNTING**

#### MOST PUNTS

#### Career

50 Larry Seiple (11 games), 2,000 yards

40 Reggie Roby (ten games), 1,622 yards

#### Game

10 Tom Orosz (1/23/83 vs. N.Y. Jets), 333 yards

8 Three times, last: Tom Hutton (1/15/00 at Jacksonville, 356 yards)

#### HIGHEST PUNTING AVERAGE Career (minimum 25 punts)

40.6 Reggie Roby (ten games), 40 punts 40.0 Larry Seiple (11 games), 50 punts

### Game (minimum 4 punts)

48.6 George Roberts (12/24/78 vs. Houston), 5-243

47.4 Matt Turk (1/13/02 vs. Baltimore), 5-237

#### LONGEST PUNTS

64 Reggie Roby (1/5/91 vs. Kansas City), net 53

62 Reggie Roby (1/4/86 vs. Cleveland), net 62

#### **PUNT RETURNS**

#### MOST PUNT RETURNS

#### Career

16 Tom Vigorito (seven games)

14 Jake Scott (11 games)

#### Game

6 Nate Jacquet (1/9/00 at Seattle), 10.5 avg.

5 Scott Miller (1/10/93 vs. San Diego), 9.0 avg.

# MOST PUNT RETURN YARDS

#### Career

129 Tom Vigorito (seven games)

113 O.J. McDuffie (ten games)

110 Nate Jacquet (four games)

#### Game

66 Jeff Ogden (1/6/01 at Oakland), 3 returns

63 Nate Jacquet (1/9/00 at Seattle), 6 returns

#### LONGEST PUNT RETURNS

45 Jeff Ogden (1/6/01 at Oakland)

29 Nate Jacquet (1/15/00 at Jacksonville)

# HIGHEST PUNT RETURN AVERAGE Career (minimum 10 returns)

8.1 Tom Vigorito (seven games), 16 returns

6.8 Jake Scott (ten games), 14 returns

# Game (minimum three returns)

22.0 Jeff Ogden (1/6/01 at Oakland), 3-66

10.5 Nate Jacquet (1/9/00 at Seattle), 6-63

#### MOST FAIR CATCHES

### Career

11 Jake Scott (seven games) of 25 punts

7 O.J. McDuffie (ten games) of 16 punts

#### Game

4 Jake Scott (12/23/73 vs. Cincinnati) of five punts

#### KICKOFF RETURNS

#### MOST KICKOFF RETURNS

#### Career

23 Fulton Walker (nine games)

13 Mercury Morris (ten games)

#### Game

8 Marc Logan (1/12/91 at Buffalo), 17.3 average

6 Fulton Walker (12/31/83 vs. Seattle), 17.3 average

6 Lorenzo Hampton (1/12/86 vs. New England), 15.2 average

# MOST KICKOFF RETURN YARDS

### Career

618 Fulton Walker (nine games)

293 Brock Marion (seven games)

#### Game

\*\*190 Fulton Walker (1/30/83 vs. Washington), long 98t 138 Marc Logan (1/12/91 at Buffalo), long 44

#### LONGEST KICKOFF RETURNS

\*\*98t Fulton Walker (1/30/83 vs. Washington) 89t Nat Moore (12/21/74 at Oakland)

# HIGHEST KICKOFF RETURN AVERAGE

Career (minimum 10 returns)

24.9 O.J. McDuffie (ten games), 10 returns 24.4 Brock Marion (seven games), 12 returns

Game (minimum four returns)

\*\*47.5 Fulton Walker (1/30/83 vs. Washington),

4-190 24.2 John Avery (1/9/99 at Denver), 5-121

# INTERCEPTIONS

#### MOST INTERCEPTIONS

#### Career

5 Dick Anderson (11 games)

4 by five players

### Game

3 A.J. Duhe (1/23/83 vs. N.Y. Jets), 36 yards

2 Five times, last 1992

#### LONGEST INTERCEPTION RETURNS

62t Dick Anderson (1/2/72 vs. Baltimore), John Unitas

\*\*55 Jake Scott (1/14/73 vs. Washington), Bill Kilmer

## SACKS

#### MOST SACKS

# Career

8 Kim Bokamper (13 games)

6 Trace Armstrong (eight games)

#### Game

3 Trace Armstrong (1/9/00 at Seattle)

2 Bob Heinz (1/2/72 vs. Baltimore)

2 Bob Matheson (12/23/73 vs. Cincinnati)

2 Kim Bokamper (12/24/78 vs. Houston)

2 Kim Bokamper (1/2/82 vs. San Diego)

2 A.J. Duhe (1/16/83 vs. San Diego)

2 Kim Bokamper (1/23/83 vs. N.Y. Jets)

2 Marco Coleman (1/8/95 at San Diego)

#### **FUMBLES**

# MOST FUMBLES

#### Career

8 Dan Marino (18 games)

5 Andra Franklin (six games)

## Game

3 Andra Franklin (1/8/83 vs. New England)

2 Eight times, last Matt Moore (1/8/17 at Pittsburgh)

# MOST OWN FUMBLE RECOVERIES

#### Career

3 Dan Marino (18 games)

2 Bob Griese (12 games)

#### Game

2 Bob Griese (12/27/70 at Oakland)

# MOST OPPONENT FUMBLE RECOVERIES

#### Career

- Doug Betters (13 games)
- 2 Larry Gordon (seven games)
- Jake Scott (11 games)

#### Game

Larry Gordon (12/31/72 at Pittsburgh)

# **DOLPHINS TEAM PLAYOFF RECORDS**

#### SCORING

### MOST POINTS SCORED

- 1/6/85 vs. Pittsburgh
- 1/2/82 vs. San Diego

#### **FEWEST POINTS SCORED**

- 0 1/6/01 at Oakland
- \*\*3 1/16/72 vs. Dallas
  - 12/28/97 at New England 3
  - 1/9/99 at Denver
  - 1/13/02 vs. Baltimore

#### MOST POINTS ALLOWED

- 1/15/00 at Jacksonville
- 1/12/91 at Buffalo

#### **FEWEST POINTS ALLOWED**

- Λ 1/2/72 vs. Baltimore
- 1/23/83 vs. N.Y. Jets 0
- 1/10/93 vs. San Diego

#### MOST POINTS, BOTH TEAMS

- San Diego 41, at Miami 38, OT (1/2/82)
- at Buffalo 44, Miami 34 (1/12/91) 78

#### **FEWEST POINTS, BOTH TEAMS**

- at Miami 14, N.Y. Jets 0 (1/23/83)
- 20 at New England 17, Miami 3 (12/28/97)

#### MOST DECISIVE WIN

- 31 31-0 vs. San Diego (1/10/93)
- 21 21-0 vs. Baltimore (1/2/72)
- 34-13 vs. San Diego (1/16/83)
- 31-10 vs. Seattle (12/29/84)

#### MOST DECISIVE LOSS

- 55 62-7 at Jacksonville (1/15/00)
- 38-3 at Denver (1/9/99) 35

# MOST TOUCHDOWNS SCORED BY

# Rushing

- 3 12/30/73 vs. Oakland
- \*\*3 1/13/74 vs. Minnesota

# Passing

- 1/2/82 vs. San Diego
- 4 1/6/85 vs. Pittsburgh

# Interception

- 1/2/72 vs. Baltimore
- 1/23/83 vs. N. Y. Jets.

# Punt Return

# None

#### Kickoff Return

- 1 12/21/74 at Oakland
- 1/30/83 vs. Washington

#### Fumble Return

None

#### **Blocked Punt**

12/24/72 vs. Cleveland

#### MOST TOUCHDOWNS ALLOWED BY Rushing

- 12/30/79 at Pittsburgh 3 12/30/95 at Buffalo
- 3 1/9/99 at Denver
- 3 1/15/00 at Jacksonville

# Passing

- 12/21/74 at Oakland
- 1/15/00 at Jacksonville
- 3 Five times, last 1990

#### Interception

- 12/27/70 at Oakland
- 1 12/23/73 vs. Cincinnati 1
  - 12/28/97 at New England
- 1/6/01 at Oakland 1
- 1/4/09 vs. Baltimore 1

# **Punt Return**

1 1/2/82 vs. San Diego

# Kickoff Return

1/9/00 at Seattle

#### Fumble Return

- 12/31/72 at Pittsburgh
- \*\*1 1/14/73 vs. Washington
  - 1/9/99 at Denver
  - 1/15/00 at Indianapolis

#### **Blocked Punt**

# MOST POINTS IN A QUARTER, DOLPHINS

# 1st

- 12/23/73 vs. Cincinnati 14 \*\*14 1/13/74 vs. Minnesota

# 2nd

- 21 1/10/93 vs. San Diego
- 20 1/16/83 vs. San Diego

#### 3rd

- 14 1/2/82 vs. San Diego
- 14 12/29/84 vs. Seattle
- 14 1/6/85 vs. Pittsburgh
- 1/4/86 vs. Cleveland 14

# 4th

- 22 12/30/95 at Buffalo
- 14 1/5/91 vs. Kansas City
- 14 1/12/91 at Buffalo

#### MOST POINTS IN A QUARTER, OPPONENT 1st

- 1/2/82 vs. San Diego 24
  - 24 1/15/00 at Jacksonville
  - 20 12/30/79 at Pittsburgh

#### 2nd

- \*\*21 1/20/85 vs. San Francisco
  - 1/15/00 at Jacksonville

3rd

1/15/00 at Jacksonville 14

10 12/30/73 vs. Oakland

\*\*10 1/20/85 vs. San Francisco

1/17/93 vs. Buffalo 10

12/28/97 at New England 10

10 1/8/17 at Pittsburgh

4th

12/21/74 at Oakland 14

\*\*14 1/30/83 vs. Washington

1/12/91 at Buffalo 14

14 1/9/99 at Denver

# MOST POINTS IN A HALF, DOLPHINS

27 1/16/83 vs. San Diego

24 1/6/85 vs. Pittsburgh

2nd

22 12/30/95 at Buffalo

21 Three times, last 1986

#### MOST POINTS IN A HALF, OPPONENT 1ct

1/15/00 at Jacksonville

\*\*28 1/20/85 vs. San Francisco

27 1/12/91 at Buffalo

2nd

12/21/74 at Oakland 21

1/15/00 at Jacksonville

20 12/31/83 vs. Seattle

#### FIRST DOWNS

#### MOST FIRST DOWNS

29 1/16/83 vs. San Diego

28 1/6/85 vs. Pittsburgh

#### **FEWEST FIRST DOWNS**

\*\*9 1/30/83 vs. Washington

9 1/13/02 vs. Baltimore

\*\*10 1/16/72 vs. Dallas

12/28/97 at New England 10

10 1/15/00 at Jacksonville

1/6/01 at Oakland 10

#### MOST FIRST DOWNS ALLOWED

1/2/82 vs. San Diego 34

\*\*31 1/20/85 vs. San Francisco

#### FEWEST FIRST DOWNS ALLOWED

12/29/84 vs. Seattle 8

1/23/83 vs. N.Y. Jets 10

10 1/10/93 vs. San Diego

# MOST FIRST DOWNS BY

Rushing 18

12/23/73 vs. Cincinnati 18

12/30/73 vs. Oakland

Passing

1/2/82 vs. San Diego 21 12/30/95 at Buffalo

20 Penalty 5

1/2/99 vs. Buffalo

## FEWEST FIRST DOWNS BY Rushing

0 1/15/00 at Jacksonville

1/6/01 at Oakland 0

1/9/99 at Denver 1

1 1/13/02 vs. Baltimore

1/8/17 at Pittsburgh

#### **Passing**

12/30/73 vs. Oakland 2

\*\*2 1/30/83 vs. Washington

# MOST FIRST DOWNS ALLOWED BY

Rushina

18 12/30/95 at Buffalo \*\*16

1/20/85 vs. San Francisco

# **Passing**

21 1/2/82 vs. San Diego

17 12/31/94 vs. Kansas City

# Penalty

Five times, last at Pittsburgh, 1/8/17 3

#### FEWEST FIRST DOWNS ALLOWED BY Rushing

1/9/00 at Seattle 0

2 1/23/83 vs. N.Y. Jets

2 12/29/84 vs. Seattle

# **Passing**

5 1/4/86 vs. Cleveland

Six times, last 1985 6

# TOTAL NET YARDS

#### MOST NET YARDS GAINED

1/6/85 vs. Pittsburgh 569

502 12/30/95 at Buffalo

# FEWEST NET YARDS GAINED

1/15/00 at Jacksonville

1/13/02 vs. Baltimore

### MOST NET YARDS ALLOWED

564 1/2/82 vs. San Diego

\*\*537 1/20/85 vs. San Francisco

#### FEWEST NET YARDS ALLOWED

139 1/23/83 vs. N.Y. Jets

171 1/9/00 at Seattle

## RUSHING

#### MOST RUSHING YARDS

266 12/30/73 vs. Oakland, 53 att.

258 12/30/00 vs. Indianapolis, 48 att.

#### FEWEST RUSHING YARDS

1/9/99 at Denver 14

23 1/15/00 at Jacksonville

#### MOST RUSHING YARDS ALLOWED

12/30/95 at Buffalo, 52 att. 341

\*\*276 1/30/83 vs. Washington, 52 att.

#### FEWEST RUSHING YARDS ALLOWED

41 1/9/00 at Seattle, 20 att.

51 12/29/84 vs. Seattle, 18 att.

#### MOST RUSHING ATTEMPTS

56 1/16/83 vs. San Diego, 214 yards

53 Two times, last 1974

# FEWEST RUSHING ATTEMPTS

1/8/95 at San Diego 8

\*\*9 1/20/85 vs. San Francisco, 25 yards

11 1/13/93 vs. Buffalo, 33 yards

#### MOST RUSHING ATTEMPTS, OPPONENT

59 1/12/86 vs. New England, 255 yards

\*\*52 1/30/83 vs. Washington, 276 yards

52 12/30/95 at Buffalo, 341 yards

#### FEWEST RUSHING ATTEMPTS, OPPONENT

- 1/10/93 vs. San Diego, 70 yards
- 17 1/16/83 vs. San Diego, 79 yards

# **PASSING**

#### MOST NET YARDS PASSING

- 1/6/85 vs. Pittsburgh
- 12/30/95 at Buffalo

#### FEWEST NET YARDS PASSING

- 26 12/30/73 vs. Oakland
- 60 1/23/83 vs. N.Y. Jets

#### MOST NET YARDS PASSING ALLOWED

- 1/2/82 vs. San Diego
- 339 1/12/91 at Buffalo
- 339 1/2/99 vs. Buffalo

# FEWEST NET YARDS PASSING ALLOWED

- 1/4/86 vs. Cleveland 62
- 71 1/12/86 vs. New England

#### MOST PASS ATTEMPTS

- 66 12/30/95 at Buffalo
- \*\*50 1/20/85 vs. San Francisco

# **FEWEST PASS ATTEMPTS**

- 12/30/73 vs. Oakland
- \*\* 7 1/13/74 vs. Minnesota

#### MOST PASS ATTEMPTS, OPPONENT

- 1/2/82 vs. San Diego
- 1/10/93 vs. San Diego

#### FEWEST PASS ATTEMPTS, OPPONENT

- 12 1/2/86 vs. New England
- 16 12/27/70 at Oakland

#### MOST PASS COMPLETIONS

- 34 12/30/95 at Buffalo
- 31 1/2/82 vs. San Diego

#### **FEWEST PASS COMPLETIONS**

- 3 12/30/73 vs. Oakland
- 4 Two times, last 1983

#### MOST PASS COMPLETIONS, OPPONENT

- 33 1/2/82 vs. San Diego
- 1/8/95 at San Diego

#### FEWEST PASS COMPLETIONS, OPPONENT

- 8 1/27/70 at Oakland
- 1/24/72 vs. Cleveland
- 9 1/4/09 vs. Baltimore

# INTERCEPTIONS

#### MOST INTERCEPTIONS

#### 5 12/24/72 vs. Cleveland

- 5 1/16/83 vs. San Diego
- 5 1/23/83 vs. N.Y. Jets

#### MOST INTERCEPTIONS, OPPONENT

- 1/4/09 vs. Baltimore
- 3 12/24/78 vs. Houston
- 1/23/83 vs. N.Y. Jets 3
- 12/30/95 at Buffalo
- 12/30/00 vs. Indianapolis
- 1/6/01 at Oakland

#### PUNTING

# MOST PUNTS

1/23/83 vs. N.Y. Jets

9 1/15/00 at Jacksonville

#### MOST PUNT YARDS

- 356 1/15/00 at Jacksonville
- 333 1/23/83 vs. N.Y. Jets

#### FEWEST PUNTS

- 12/30/73 vs. Oakland
- 1 1/8/83 vs . New England
- 1/2/99 vs. Buffalo 1

#### MOST PUNTS, OPPONENT

- 1/23/83 vs. N.Y. Jets 10
  - Six times, last: 1/9/00 at Seattle

#### MOST PUNT YARDS, OPPONENT

- 1/23/83 vs. N.Y. Jets 357
- 335 1/9/00 at Seattle

#### **FEWEST PUNTS, OPPONENT**

- 1/12/91 at Buffalo
- 2 Eight times, last at Pittsburgh, 1/8/17

#### MOST PUNTS, BOTH TEAMS

- 20 1/23/83 vs. N.Y. Jets
- 15 1/10/93 vs. San Diego
- 1/9/00 at Seattle 15

#### FEWEST PUNTS, BOTH TEAMS

- 12/30/73 vs. Oakland
- 1/12/91 at Buffalo 3

# 1/2/99 vs. Buffalo

HIGHEST PUNTING AVERAGE 12/24/72 vs. Houston x-48.6

# HIGHEST PUNTING AVERAGE, OPPONENT

x-51.3 12/31/72 at Pittsburgh

#### x-minimum 4 punts

# **SACKS**

- MOST SACKS 6-32 1/9/00 at Seattle
  - 4-29 1/8/83 vs. New England
- 4-26 1/23/83 vs. N.Y. Jets

### MOST SACKS, OPPONENT

- 5-31 1/15/00 at Jacksonville
- 5-36 1/8/17 at Pittsburgh

# **FUMBLES**

#### MOST FUMBLES

- 1/15/00 at Jacksonville 6
- 1/12/86 vs. New England

#### MOST FUMBLES LOST

- 6-5 1/15/00 at Jacksonville
- 5-4 1/12/86 vs. New England

# MOST FUMBLES, OPPONENT

- 12/27/70 vs. Oakland 4 4 1/2/99 vs. Buffalo
  - Eight times, last 1994

# MOST FUMBLES LOST, OPPONENT

- 4-4 1/2/99 vs. Buffalo
- 3-3 12/30/79 at Pittsburgh
- 3-3 1/2/82 vs. San Diego
- 1/8/83 vs. New England

# **OPPONENTS PLAYOFF RECORDS**

The following individual records relate solely to play against the Miami Dolphins. They include National Football League playoff and Super Bowl statistics only. Super Bowl games are marked with a "\*\*."

#### RUSHING

#### MOST RUSHING YARDS

#### Career

404 Thurman Thomas, Buffalo (four games) 199 Terrell Davis, Denver (one game)

199 Terrell Davis, Denver (1/9/99 at Denver), 21 attempts

167 Le'Veon Bell, Pittsburgh (1/8/17 at Pittsburgh), 29 attempts

# MOST RUSHING ATTEMPTS

# Career

- 84 Thurman Thomas, Buffalo (four games)
- 42 Mary Hubbard, Oakland (three

#### Game

- \*\*38 John Riggins, Washington (1/30/83 at Pasadena), 166 yards
  - 32 Thurman Thomas, Buffalo (1/12/91 at Buffalo), 117 yards

#### MOST RUSHING TOUCHDOWNS Career

- 4 Thurman Thomas, Buffalo (four games)
- 2 Earnest Byner, Cleveland (one game) 2 Chuck Muncie, San Diego (two games)
- 2 Curt Warner, Seattle (one game)
- 2 Terrell Davis, Denver (one game)
- 2 Le'Veon Bell, Pittsburgh (one game)

#### Game

- 2 Earnest Byner, Cleveland (1/4/86 at Miami)
- 2 Thurman Thomas, Buffalo (1/12/91 at Buffalo)
- 2 Curt Warner, Seattle (12/31/83 at Miami)
- 2 Terrell Davis, Denver (1/9/99 at Denver)
- 2 Le'Veon Bell, Pittsburgh (1/8/17 at Pittsburgh)

#### LONGEST RUNS FROM SCRIMMAGE

90t Fred Taylor, Jacksonville (1/15/00 at Jacksonville)

66t Earnest Byner, Cleveland (1/4/86 at Miami)

#### **PASSING**

### MOST YARDS PASSING

#### Career

711 Jim Kelly, Buffalo (three games)

645 Joe Montana, S.F., K.C. (two games)

#### Game

433 Dan Fouts, San Diego (1/2/82 at Miami), 33 of 53

360 Doug Flutie, Buffalo (1/2/99 at Miami), 21 of 36

#### MOST PASS ATTEMPTS

#### Career

- 87 Stan Humphries, San Diego (two games)
- 87 Dan Fouts, San Diego (two games)

#### Game

- 53 Dan Fouts, San Diego (1/2/82 at Miami), 33 comp.
- Stan Humphries, San Diego (1/10/93 at Miami), 18 comp.

#### MOST PASS COMPLETIONS

#### Career

- 50 Joe Montana, S.F., K.C. (two games)
- 48 Dan Fouts, San Diego (two games)
- 48 Jim Kelly, Buffalo (three games)

#### Game

- 33 Dan Fouts, San Diego (1/2/82 at Miami), 53 attempts
- 28 Stan Humphries, San Diego (1/8/95 at San Diego), 43 attempts

#### MOST TOUCHDOWN PASSES

#### Career

- 5 Ken Stabler, Oakland (two games)
- Joe Montana, S.F., K.C. (two games)
- Jim Kelly, Buffalo (three games)

#### Game

- 4 Ken Stabler, Oakland (12/21/74 at Oakland)
- 3 Tony Eason, New England (1/12/86 at Miami)
- 3 Dan Fouts, San Diego (1/2/82 a Miami)
- 3 Jim Kelly, Buffalo (1/12/91 at Buffalo)
- 3 Mark Malone, Pittsburgh (1/6/85 at Miami)
- \*\*3 Joe Montana, San Francisco (1/20/85 vs. Miami)

### MOST PASSES HAD INTERCEPTED

#### Career

- 6 Dan Fouts, San Diego (two games)
- 6 Stan Humphries, San Diego (two games) Game

# 5 Dan Fouts, San Diego (1/16/83 at Miami), 34 attempts

- 5 Mike Phipps, Cleveland (12/24/72 at Miami), 23 attempts
- 5 Richard Todd, N.Y. Jets (1/23/83 at Miami), 37 attempts

#### LONGEST PASS PLAYS

82t Daryle Lamonica to Rod Sherman, Óakland (12/27/70 at Oakland)

72t Ken Stabler to Cliff Branch, Oakland (12/21/74 at Oakland)

#### RECEIVING

# MOST RECEPTIONS

#### Career

- 16 Ronnie Harmon, San Diego (two games)
- 14 Kellen Winslow, San Diego (two games)

# Game

13 Kellen Winslow, San Diego (1/2/82 at Miami), 166 yards

- 9 Lenvil Elliott, Cincinnati (12/23/73 at Miami), 53 yards
- 9 Ronnie Harmon, San Diego (1/10/93 at Miami), 73 yards
- 9 Eric Moulds, Buffalo (1/2/99 at Miami), 240 yards

# MOST RECEIVING YARDS

#### Career

240 Eric Moulds, Buffalo (one game) 207 Andre Reed, Buffalo (four games)

#### Game

- 240 Eric Moulds, Buffalo (1/2/99 at Miami), 9 receptions
- 166 Kellen Winslow, San Diego (1/2/82 at Miami), 13 receptions

#### MOST RECEIVING TOUCHDOWNS Career

- 3 John Stallworth, Pittsburgh (two games)
- 2 Fred Biletnikoff, Oakland (three games)
- 2 James Brooks, San Diego (two games)2 Roger Craig, San Francisco (one game)
- 2 Andre Reed, Buffalo (four games)
- 2 Jimmy Smith, Jacksonville (one game)
- 2 Antonio Brown, Pittsburgh (one game)

#### Game

- 2 James Brooks, San Diego (1/2/82 at Miami)
- \*\*2 Roger Craig, San Francisco (1/20/85 vs. Miami)
  - 2 Andre Reed, Buffalo (1/21/91 at Buffalo)
  - 2 John Stallworth, Pittsburgh (1/6/85 at Miami)
  - 2 Jimmy Smith, Jacksonville (1/15/00 at Jacksonville)
  - 2 Antonio Brown, Pittsburgh (1/8/17 at Pittsburgh)

# **FIELD GOALS**

# MOST FIELD GOALS

#### Career

9 Steve Christie, Buffalo (three games) 4 Matt Stover, Baltimore (two games)

# Game

- 5 Steve Christie, Buffalo (1/17/93 at Miami) of 6
- 3 Five times, last: Mike Vanderjagt, Indianapolis (12/30/00 at Miami)

#### LONGEST FIELD GOALS

50 Todd Peterson, Seattle (1/9/00 at Seattle)

#### 50 Mike Vanderjagt, Indianapolis (12/30/00 at Miami)

# INTERCEPTIONS

# MOST INTERCEPTIONS

#### Career

3 John Harris, Seattle (two games)

#### Game

- 2 Ken Schroy, N.Y. Jets (1/23/83 at Miami), 1 yd.
- 2 John Harris, Seattle (12/29/84 at Miami), 45 yds.
- 2 Aaron Beasley, Jacksonville (1/15/00 at Jacksonville), 5 yds.
- 2 Chad Cota, Indianapolis (12/30/00 at Miami)
- 2 Tory James, Oakland (1/6/01 at Óakland)

#### LONGEST INTERCEPTION RETURNS

90t Tory James, Oakland (Jay Fiedler), 1/6/01 at Oakland

64t Ed Reed, Baltimore (Chad Pennington), 1/4/09 at Miami

## LONGEST PLAYS

#### **PUNTS**

- 63 Ray Guy, Oakland (12/30/73 at Miami)
- 60 Bob Walden, Pittsburgh (12/31/72 at Pittsburgh)

#### **PUNT RETURNS**

- 56t Wes Chandler, San Diego (1/2/82 at Miami)
- 38 Thom Darden, Cleveland (12/24/72 at Miami)

#### KICKOFF RETURNS

- 85t Charlie Rogers, Seattle (1/9/00 at Seattle)
- 59 Zachary Dixon, Seattle (12/31/83 at Miami)

#### **FUMBLE RECOVERIES**

- 79t Neil Smith, Denver (Oronde Gadsden), 1/9/99 at Denver
- \*\*49t Mike Bass, Washington (Garo Yepremian), 1/14/73 at Los Angeles

# AJAYI IS A SECOND HALF BACK

Running back Jay Ajayi rushed for a team-record 153 yards in the second half of the Week 6 victory vs. Pittsburgh in 2016. He also topped 100 yards after halftime twice against the Bills, with 125 yards in Week 16 at Buffalo and 115 vs. Buffalo in Week 7. Ajayi owned three of the top five largest second-half rushing totals in the league in 2016 and was second in the NFL in second-half rushing with 697 yards on 125 carries (5.6 avg.). His 5.6 yards per carry after halftime was third in the NFL among running backs.

# **ALL-TIME PLAYOFF LEADERS**

(Bold indicates active player)

# **RUSHING**

	PLAYER	GAMES	ATT.	YDS.	AVG.	LG	TD
1.	Larry Csonka	12	225	891	4.0	49	9
2.	Tony Nathan	12	118	454	3.8	26	3
3.	Mercury Morris	10	95	440	4.6	27	1
4.	Jim Kiick	11	115	401	3.5	27	6
5.	Andra Franklin	6	93	335	3.6	29	2
6. 7.	Lamar Smith Sammie Smith	3 2	54 41	219 181	4.1 4.4	24 17	2
8.	Woody Bennett	10	59	179	3.0	17	4
9.	Bernie Parmalee	7	53	150	2.8	16	1
10.	Karim Abdul-Jab		35	116	3.3	18	i
11.	J.J. Johnson	5	38	107	2.8	18	1
12.	David Woodley	5	17	102	6.0	12	1
13.	Aaron Craver	4	12	98	8.2	25t	1
14.	Bobby Humphre		31	93	3.0	15	0
15. 16.	Bob Griese	12 3	13 14	84 83	6.5 5.9	25 23t	0 1
17.	Benny Malone Jay Fiedler	3	13	63 71	5.5	23t 11	0
18.	Joe Carter	4	9	66	7.3	19	0
19.	Pete Johnson	3	16	61	3.8	14	Ö
20.	Ron Davenport	2	9	54	6.0	31t	2
21.	David Overstreet		9	50	5.6	13	0
22.	Irving Spikes	3	9	49	5.4	23	0
23.	Leroy Harris	1	9	43	4.8	9	0
24. 25.	Delvin Williams Autry Denson	2 4	21 16	42 41	2.0 2.6	9 17	0
25. 26.	Larry Seiple	11	10	37	37.0	37	0
27.	Paul Warfield	11	4	34	8.5	25	0
28.	Jay Ajayi	1	16	33	2.1	8	ŏ
29.	O.J. McDuffie	10	3	31	10.3	19	0
30.	Marc Logan	2	12	23	1.9	7	0
31.	Keith Byars	1	4	22 19	5.5	10	0
32. 33.	Ronnie Brown John Kidd	1 4	12 1	19	1.6 18.0	6 18	0
33. 34.	Don Nottingham		2	17	8.5	12	0
0 1.	Tom Vigorito	. 7	4	17	4.3	6	Ö
	Ricky Williams	1	4	17	4.3	7	0
37.	Stanley Pritchett	5	8	16	2.0	7	0
38.	Lousaka Polite	1	3	15	5.0	11	0
39.	Damien William		3	14	4.7	15	0
41.	Travis Minor Gary Davis	1 1	5 2	14 12	2.8 6.0	5 9	0
42.	Tom Orosz	5	1	11	11.0	11	0
43.	Ray Lucas	1	i	10	10.0	10	Ö
44.	Eddie Hill	12	3	8	2.7	4	Ō
	Terry Kirby	1	2	8	4.0	7	1
	Charles Leigh	9	1	8	8.0	8	0
47.	Nat Moore	13	1	7	7.0	7	0
48. 49.	Tony Martin	8 1	1 1	6	6.0 4.0	6	0
49. 50.	Jerris McPhail John Avery	2	1	4 3	4.0 3.0	4 3	0
50.	Michael Thomas		1	<b>3</b>	3.0	<b>3</b>	ŏ
	Earl Morrall	2	4	3	0.8	3	Ö
53.	Matt Moore	1	1	2	2.0	2	ŏ
	Tony Paige	4	1	2	2.0	2	0
55.	Patrick Cobbs	1	1	1	1.0	1	0
	Duriel Harris	7	1	1	1.0	1	0
58.	Dan Marino Norm Bulaich	18 2	15 2	1 0	0.1 0.0	5 0	1 0
50.	Mark Clayton	10	1	0	0.0	0	0
	ark Oldyton	10	'	J	5.0	J	U

Damon Huard     4     3     0     0.0       Chad Pennington     1     1     0     0.0       62. Scott Mitchell     2     1     -1     -1.0       63. Don Strock     13     1     -2     -2.0       64. James Saxon     4     2     -3     -1.5       65. Jim Jensen     13     2     -6     -3.0       66. Tom Hutton     2     1     -8     -8.0       67. George Roberts     2     1     -9     -9.0	2 0 -1 -2 0	0 0
62. Scott Mitchell 2 1 -1 -1.0 63. Don Strock 13 1 -2 -2.0 64. James Saxon 4 2 -3 -1.5 65. Jim Jensen 13 2 -6 -3.0 66. Tom Hutton 2 1 -8 -8.0	-1 -2 0	0
64. James Saxon     4     2     -3     -1.5       65. Jim Jensen     13     2     -6     -3.0       66. Tom Hutton     2     1     -8     -8.0	0	_
65. Jim Jensen 13 2 -6 -3.0 66. Tom Hutton 2 1 -8 -8.0		0
66. Tom Hutton 2 1 -8 -8.0	-3	0
	-3 -8	0
7. 333.gc (1886) 2 1 7 7 -7.0	-9	Ö
PASSING  PLAYER CAMES ATT COMP. VDS BCT. TD.	INT	DATE
PLAYER         GAMES         ATT.         COMP.         YDS.         PCT.         TD           1. Dan Marino         18         687         385         4510         56.0         32	24	77.1
2. Bob Griese 12 208 112 1467 53.8 10	12	68.3
3. David Woodley 5 81 48 645 59.3 0	1	74.4
4. Don Strock 13 62 38 551 61.3 4	3	91.5
5. Jay Fiedler 3 99 52 483 52.5 1 <b>6. Matt Moore 1 36 29 289 80.6 1</b>	7 <b>1</b>	40.1 <b>97.8</b>
7. Chad Pennington 1 38 25 252 65.8 1	4	53.7
8. Earl Morrall 2 24 13 139 54.2 1	1	67.9
9. Damon Huard 4 16 5 46 31.3 0	0	40.6
10. Tony Nathan 12 2 2 34 1.000 0 11. Bernie Kosar 1 1 1 10 1.000 0	0	118.8 108.3
12. Marlin Briscoe 7 1 0 0 0.0 0	1	0.0
Mark Clayton 10 1 0 0 0.0 0	0	39.6
O.J. McDuffie 10 1 0 0 0.0 0	0	39.6
RECEIVING		
PLAYER GAMES NO. YDS. AVG.	LG	TD
1. Tony Nathan 12 65 649 10.0 2. O.J. McDuffie 10 50 603 12.1	39 31	2
3. Paul Warfield 11 34 717 21.1	75t	4
4. Mark Duper 10 32 595 18.6	64t	5
5. Mark Clayton 10 31 498 16.1	40t	3
6. Bruce Hardy 13 26 336 12.9 7. Nat Moore 12 23 291 12.7	50t 40	4 3
Oronde Gadsden 7 23 288 12.5	52	2
9. Duriel Harris 7 19 303 15.9	36	1
Keith Jackson 4 19 262 13.8	31	4
11. Joe Rose 11 18 260 14.4 Jim Kiick 11 18 115 6.4	35 21	2
13. Tony Martin 8 17 224 13.2	23	1
14. Bernie Parmalee 7 16 130 8.1	26	0
15. Irving Fryar 3 14 170 12.1 16. Howard Twilley 11 13 186 14.3	24	1 1
16. Howard Twilley 11 13 186 14.3 17. Jimmy Cefalo 10 12 297 24.8	28t 76t	2
18. Jarvis Landry 1 11 102 9.3	17	Ō
Tony Paige 4 11 50 4.5	9	2
20. Lamar Thomas 3 10 129 12.9 Mary Fleming 10 10 114 11.4	42 27	1 1
Marv Fleming 10 10 114 11.4 22. Tom Vigorito 7 9 103 11.4	33	Ó
Jim Mandich 11 9 86 9.6	19	1
Bobby Humphrey 2 9 71 7.9	20	0
Aaron Craver 4 9 71 7.9 26. Dan Johnson 5 8 84 10.5	15 21	0 3
26. Dan Johnson 5 8 84 10.5 Terry Kirby 1 8 68 8.5	19	0
Autry Denson 4 8 60 7.5	14	Ö
29. J.J. Johnson 5 7 39 5.6	11	0
Delvin Williams 2 7 34 4.9	8	0
31. Ronnie Brown 1 6 43 7.2 <b>32. Kenny Stills 1 5 82 16.4</b>	23 <b>36</b>	1 <b>0</b>
Ferrell Edmunds 4 5 70 14.0	37	0
Dedric Ward 1 5 55 11.0	19	0
Jim Jensen 13 5 49 9.8	12	0
Stanley Pritchett 5 5 40 8.0 Ted Ginn, Jr. 1 5 38 7.6	12 9	0
Dion Sims 1 5 34 6.8	17	0
Troy Drayton 3 5 30 6.0	10	0

	PLAYER	GAMES	NO.	YDS.	AVG.	LG	TD
	Jerris McPhail	1	5	28	5.6	16	0
	Lamar Smith	3	5	28	5.6	8	0
42.	Patrick Cobbs	1	4	55	13.8	30	0
	DeVante Parke		4	55	13.8	37	0
	Marlin Briscoe	7	4	42	10.5	18	0
	Brandon Londo		4	38	9.5	10	0
	Rob Konrad	4	4	37	9.3	13	0
	Keith Byars	1	4	30	7.5	12	0
	Larry Csonka	12	4	26	6.5	9t	1
	James McKnigh	t 1	4	26	6.5	12	0
	Leslie Shepherd		4	20	5.0	11	0
51.	Mike Williams	4	3	44	14.7	19	1
	Ed Perry	6	3	32	10.7	22	0
	Sammie Smith	2	3	31	10.3	13	0
	Jed Weaver	3	3	31	10.3	20	1
	James Saxon	4	3	29	9.7	9	0
	Ron Davenport	2	3	23	7.7	9	0
	David Martin	1	3	16	5.3	15	0
	Jay Ajayi	. 1	3	12	4.0	5	0
	Karim Abdul-Jal		3	9	3.0	5	0
	Mercury Morris	10	3	9	3.0	9	0
61.	Randal Hill	1	2	59	29.5	45t	1
	Davone Bess	1	2	54	27.0	45	0
	Gary Clark	1	2	41	20.5	31	0
	Willie Richardso		2	30	15.0	19	1
	Woody Bennett		2	26	13.0	20	0
	Gary Davis	1	2	24	12.0	14	0
	Andre Tillman	1	2	24	12.0	13t	1
	Fred Banks	2	2	18	9.0	13	0
	Norm Bulaich	2	2 2	14	7.0	8	0
	Ronnie Lee	11 2	2	12 8	6.0	6t	1 0
	Marc Logan		2	4	4.0	6 4	
	Travis Minor Eddie Hill	1 12	2	3	2.0 1.5	2	0
74.		1	1	21	21.0	21	0
74.	Leroy Harris Brett Perriman	1	1	13	13.0	13	0
	Charles Jordan	1	1	11	11.0	13	0
	Scott Miller	4	1	10	10.0	10	0
	Don Nottinghar		1	9	9.0	9	0
	Tim Ruddy	11	1	8	9.0 8.0	8	0
	Ricky Williams	1	1	8	8.0	8	0
	Hunter Goodwin		1	6	6.0	6	0
	Nate Jacquet	4	1	6	6.0	6	0
	Jeff Ogden	3	i	6	6.0	6	0
	Rich Diana	4	1	5	5.0	5	0
	Damien William	•	1	<b>4</b>	4.0	4 <b>t</b>	1
	Joe Carter	15 I 4	1	2	<b>4.0</b> 2.0	<b>4t</b> 2t	0
	Roy Foster	12	1	2	2.0	2t	1
	Ronnie Williams		1	1	1.0	۷۱ 1	1
	Bob Torrey	1	1	0	0.0	0	0
	DOD TOTTEY	ı	ı	U	0.0	U	U

# **SCORING**

	PLAYER	GAMES	TD	TDR	TDP	TDRT	FG	PAT	PTS.
1.	Garo Yepremian	12	0	0	0	0	12	28	64
2.	Larry Csonka	12	10	9	1	0	0	0	60
3.	Uwe von Schaman	n 10	0	0	0	0	9	32	59
4.	Pete Stoyanovich	7	0	0	0	0	7	19	40
5.	Jim Kiick	11	6	6	0	0	0	0	36
6.	Olindo Mare	8	0	0	0	0	9	6	33
7.	Mark Duper	10	5	0	5	0	0	0	30
	Tony Nathan	11	5	3	2	0	0	0	30
9.	Woody Bennett	10	4	4	0	0	0	0	24
	Bruce Hardy	13	4	0	4	0	0	0	24
	Keith Jackson	4	4	0	4	0	0	0	24
	Nat Moore	13	4	0	3	1	0	0	24
	Paul Warfield	11	4	0	4	0	0	0	24
14.	Mark Clayton	10	3	0	3	0	0	0	18

	PLAYER C	SAMES	TD	TDR	TDP	TDRT	FG	PAT	PTS.
	Dan Johnson	5	3	0	3	0	0	0	18
16.	Jimmy Cefalo	10	2	0	2	0	0	0	12
	Ron Ďavenport	2	2	2	0	0	0	0	12
	Andra Franklin	6	2	2	0	0	0	0	12
	Oronde Gadsden	7	2	0	2	0	0	0	12
	Tony Paige	4	2	0	2	0	0	0	12
	Joe Rose	11	2	0	2	0	0	0	12
	Lamar Smith	3	2	2	0	0	0	0	12
23.	O.J. McDuffie	10	1	0	1	0	0	0	8#
24.	Fuad Reveiz	2	0	0	0	0	1	5	8
25.	Karim Abdul-Jabba	r 3	1	1	0	0	0	0	6
	Dick Anderson	11	1	0	0	1	0	0	6
	Charlie Babb	9	1	0	0	1	0	0	6
	Ronnie Brown	1	1	0	1	0	0	0	6
	Aaron Craver	4	1	1	0	0	0	0	6
	A.J. Duhe	11	1	0	0	1	0	0	6
	Randal Hill	1	1	0	1	0	0	0	6
	Mary Fleming	10	1	0	1	0	0	0	6
	Roy Foster	12	1	0	1	0	0	0	6
	Andrew Franks	1	0	0	0	0	2	0	6
	Irving Fryar	3	1	0	1	0	0	0	6
	Duriel Harris	7	1	0	1	0	0	0	6
	J.J. Johnson	5	1	1	0	0	0	0	6
	Terry Kirby	1	1	1	0	0	0	0	6
	Ronnie Lee	11	1	0	1	0	0	0	6
	Benny Malone	3	1	1	0	0	0	0	6
	Jim Mandich	11	1	0	1	0	0	0	6
	Dan Marino	18	1	1	0	0	0	0	6
	Tony Martin	8	1	0	1	0	0	0	6
	Mercury Morris	10	1	1	0	0	0	0	6
	Bernie Parmalee	7	1	1	0	0	0	0	6
	Willie Richardson	1	1	0	1	0	0	0	6
	Lamar Thomas	3	1	0	1	0	0	0	6
	Andre Tillman	1	1	0	1	0	0	0	6
	Howard Twilley	11	1	0	1	0	0	0	6
	Fulton Walker	9	1	0	0	1	0	0	6
	Jed Weaver	3	1	0	1	0	0	0	6
	Damien Williams	1	1	0	1	0	0	0	6
	Mike Williams	4	1	0	1	0	0	0	6
	Ronnie Williams	3	1	0	1	0	0	0	6
	David Woodley	5	1	1	0	0	0	0	6
	Dan Carpenter	1	0	0	0	0	1	0	3
57.	Stanley Pritchett	5	0	0	0	0	0	0	2#

# – two point conversion

**INTERCEPTIONS** 

	PLAYER	GAMES	NO.	YDS.	AVG.	LG	TD
1.	Dick Anderson	11	5	107	21.4	62	1
2.	Jake Scott	11	4	76	19.0	55	0
	Gerald Small	7	4	42	10.5	18	0
	A.J. Duhe	11	4	36	9.0	35	1
	Glenn Blackwood	d 11	4	27	6.8	19	0
	Lyle Blackwood	9	4	11	2.8	8	0
7.	Ćurtis Johnson	11	3	43	14.3	33	0
	Troy Vincent	5	3	2	0.7	2	0
9.	J.B. Brown	7	2	56	28.0	32	0
	Brock Marion	7	2	50	25.0	31	0
	Nick Buoniconti	11	2	38	19.0	32	0
	Don McNeal	10	2	36	18.0	20	0
	Louis Oliver	5	2	21	10.5	21	0
	Mike Kolen	10	2	16	8.0	11	0
	Doug Swift	11	2	12	6.0	12	0
	Jarvis Williams	4	2	0	0.0	0	0
17.	William Judson	10	1	34	34.0	34	0
	<b>Bob Matheson</b>	12	1	29	29.0	29	0
	Gene Atkins	3	1	26	26.0	26	0

PLAYER G	SAMES	NO.	YDS.	AVG.	LG	TD
Michael Thomas	1	1	16	16.0	16	0
Frankie Smith	2	1	14	14.0	14	0
Xavien Howard	1	1	11	11.0	11	0
Bryan Cox	5	1	7	7.0	7	0
Terrell Buckley	6	1	6	6.0	6	0
Paul Lankford´	12	1	2	2.0	2	0
Calvin Jackson	6	1	0	0.0	0	0
Michael Stewart	3	1	0	0.0	0	0

# THE LAST TIME (PLAYOFFS)...

#### KICKOFF RETURNED FOR A TOUCHDOWN

By Dolphins - Fulton Walker vs. Washington, SB XVII (98 yards), 1/30/83

By Opponents – Charlie Rogers of Seattle (85 yards), 1/9/00

#### PUNT RETURNED FOR A TOUCHDOWN

By Dolphins - None

By Opponents – Wes Chandler of San Diego (56 yards), 1/2/82

## INTERCEPTED PASS RETURNED FOR A TOUCHDOWN

By Dolphins - A.J. Duhe vs. N.Y. Jets (35 yards), 1/23/83

By Opponents – Ed Reed of Baltimore (64 yards), 1/4/09

# FUMBLE RETURNED FOR A TOUCHDOWN

By Dolphins - None

By Opponents - Tony Brackens of Jacksonville (16 yards), 1/15/00

#### OPPONENTS FUMBLE RETURNED FOR A TOUCHDOWN

By Dolphins - None

By Opponents – Tony Brackens of Jacksonville (16 yards), 1/15/00

#### BLOCKED FIELD GOAL RETURNED FOR A TOUCHDOWN

By Dolphins – None

By Opponents - None

#### **BLOCKED PUNT RETURNED FOR A TOUCHDOWN**

By Dolphins - Charlie Babb vs. Cleveland (5 yards), 12/24/72

By Opponents - None

#### SAFETY SCORED

By Dolphins – Dan Pastorini of Houston runs out of end zone, 12/24/78

By Opponents – Reuben Davis at San Diego (tackles Bernie Parmalee in end zone), 1/8/95

#### **SHUTOUT**

By Dolphins – at Miami 31, San Diego 0, 1/10/93

By Opponents – at Oakland 27, Miami 0, 1/6/01

#### 200 YARDS RUSHING

By Dolphins - Lamar Smith vs. Indianapolis (209 yards), 12/30/00

By Opponents – None

#### 100 YARDS RUSHING

By Dolphins – Lamar Smith vs. Indianapolis (209 yards), 12/30/00

By Opponents – Le'Veon Bell of Pittsburgh (167 yards), 1/8/17

# 100 YARDS RUSHING IN A HALF

By Dolphins - None

By Opponents – Fred Taylor of Jacksonville (135 yards in first half), 1/15/00

# TWO 100-YARD RUSHERS

By Dolphins – None

By Opponents - None

#### 100 YARDS RUSHING AND RECEIVING

By Dolphins - None

By Opponents – None

# **400 YARDS PASSING**

By Dolphins - Dan Marino at Buffalo (422 yards), 12/30/95

By Opponents – Dan Fouts of San Diego (433 yards), 1/2/82

#### 300 YARDS PASSING

By Dolphins – Dan Marino at Buffalo (422 yards), 12/30/95

By Opponents – Doug Flutie of Buffalo (360 yards), 1/2/99

#### 200 YARDS RECEIVING

- By Dolphins None
- By Opponents Eric Moulds of Buffalo (240 yards), 1/2/99

#### 100 YARDS RECEIVING

- By Dolphins Jarvis Landry at Pittsburgh (102 yards), 1/8/17
- By Opponents Antonio Brown of Pittsburgh (124 yards), 1/8/17

#### 100 YARDS RECEIVING IN A HALF

- By Dolphins O.J. McDuffie at Buffalo (111 yards in second half), 12/30/95
- By Opponents Antonio Brown of Pittsburgh (125 yards in first half), 1/8/17

#### **TWO 100 YARD RECEIVERS**

- By Dolphins Mark Duper (148 yards) and Tony Nathan (114 yards) vs. Pittsburgh, 1/6/85
- By Opponents James Lofton (149 yards) and Andre Reed (122 yards) of Buffalo, 1/12/91

#### FIVE TOUCHDOWN PASSES

- By Dolphins None
- By Opponents None

#### FOUR TOUCHDOWN PASSES

- By Dolphins Dan Marino vs. Pittsburgh, 1/6/85
- By Opponents Ken Stabler of Oakland, 12/21/74

#### THREE TOUCHDOWN PASSES

- By Dolphins Dan Marino at San Diego, 1/8/95
- By Opponents Joe Montana of San Francisco (SB XIX), 1/20/85

# FOUR TOUCHDOWN RECEPTIONS

- By Dolphins None
- By Opponents None

#### THREE TOUCHDOWN RECEPTIONS

- By Dolphins None
- By Opponents None

## TWO TOUCHDOWN RECEPTIONS

- By Dolphins Keith Jackson at San Diego, 1/8/85
- By Opponents Antonio Brown of Pittsburgh, 1/8/17

#### FOUR TOUCHDOWNS RUSHING

- By Dolphins None
- By Opponents None

#### THREE TOUCHDOWNS RUSHING

- By Dolphins Larry Csonka vs. Oakland, 12/30/73
- By Opponents None

# TWO TOUCHDOWNS RUSHING

- By Dolphins Lamar Smith vs. Indianapolis, 12/30/00, OT
- By Opponents Le'Veon Bell of Pittsburgh, 1/8/17

#### **FOUR FIELD GOALS**

- By Dolphins None
- By Opponents Steve Christie (5) of Buffalo, 1/17/93

#### THREE FIELD GOALS

- By Dolphins Olindo Mare vs. Buffalo, 1/2/99
- By Opponents Mike Vanderjagt of Indianapolis, 12/30/00

#### THREE INTERCEPTIONS

- By Dolphins A.J. Duhe vs. N.Y. Jets, 1/23/83
- By Opponents None

# TWO INTERCEPTIONS

- By Dolphins Troy Vincent vs. San Diego, 1/10/93
- By Opponents Ed Reed of Baltimore (64 yards), 1/4/09

#### THREE SACKS

- By Dolphins Trace Armstrong at Seattle, 1/9/00
- By Opponents None

#### TWO SACKS

- By Dolphins Trace Armstrong (3) at Seattle, 1/9/00
- By Opponents Lawrence Timmons of Pittsburgh, 1/8/17

### BLOCKED FIELD GOAL

- By Dolphins William Judson vs. Seattle (Norm Johnson, 48 yards), 12/31/83
- By Opponents Leroy Jones of San Diego (Uwe von Schamann, 34 yards), 1/2/82

#### **BLOCKED PUNT**

- By Dolphins Don McNeal vs. N.Y. Jets (Chuck Ramsey), 1/23/83
- By Opponents Corey Chamblin of Jacksonville (Tom Hutton), 1/15/00

#### MISSED POINT AFTER TOUCHDOWN ATTEMPT

By Dolphins - Dan Carpenter vs. Baltimore, 1/4/09

By Opponents – Chris Boswell of Pittsburgh, 1/8/17

#### TWO POINT CONVERSION

By Dolphins – Stanley Pritchett run vs. Buffalo, 1/2/99

By Opponents – Ken Dilger pass from Peyton Manning of Indianapolis, 12/30/00

# **HONORS**

# ALL-NFL (FIRST TEAM)

Will Allen (cornerback) - SI 2007

Dick Anderson (safety) - AP 1972-73; Writers 1972-73; NEA 1972-74; PFW 1973.

Bob Baumhower (defensive tackle) - SN 1981; AP 1983; PFW 1983.

Doug Betters (defensive end) - AP 1983; NEA 1983; SN 1983; Writers 1983; PFW 1983.

Vernon Carey (tackle) - SI 2009

Larry Csonka (fullback) - AP 1971, 1973; PFW 1972-73; Writers 1971.

Mark Dixon (guard) - SI 2000.

Brandon Fields (punter) – SN 2013.

Bob Griese (quarterback) - AP 1971, 1977; Writers 1971, 1977; NEA 1971; PFW 1971, 1977.

Duriel Harris (kick returner) - PFW 1976.

Keith Jackson (tight end) - SN 1992. **Bob Kuechenberg (guard)** – NEA 1975; AP 1978; PFW 1978.

Eric Laakso (tackle) - SN 1983.

Jarvis Landry (punt returner) - PFF 2015.

Jim Langer (center) – AP 1974-75, 1977; Writers 1974-77; NEA 1974-77; PFW 1974-77. Larry Little (guard) – Writers 1971-75, 1977; AP 1971-75; PFW 1971-73, 1975; NEA 1972-73.

Jake Long (tackle) - SN 2009-10; AP 2010; PFW 2010; SI 2010.

Sam Madison (cornerback) - AP 1999-00; PFW 1999-00; SI 1999; SN 1999-00.

Olindo Mare (kicker) - AP 1999, PFW 1999, SN 1999.

Dan Marino (quarterback) - AP 1984-86; Writers 1984-86; NEA 1984; PFW 1984-86; SN 1984-86.

Nat Moore (wide receiver) - AP 1977; Writers 1977.

Earl Morrall (quarterback) - AP 1972. Tony Nathan (kick returner) - AP 1979.

Ed Newman (guard) – NEA 1982; AP 1984; PFW 1984.

John Offerdahl (linebacker) – AP 1990; Writers 1990; PFW 1990; SN 1990; NEA 1990.

Lousaka Polite (fullback) - SI 2009.

Fuad Reveiz (kicker) - PFW 1985.

Reggie Roby (punter) - AP 1984; Writers 1984; NEA 1984; PFW 1984-85; SN 1984.

Jake Scott (safety) - Writers 1973; AP 1973-74; PFW 1972, 1974.

Bill Stanfill (defensive end) - AP 1972: Writers 1973: NEA 1973.

Dwight Stephenson (center) - Writers 1983-87; NEA 1983-86; PFW 1983-87; AP 1984-87; SN 1984-86.

Pete Stoyanovich (kicker) - NEA 1991; AP 1992; SN 1992.

Patrick Surtain (cornerback) - AP 2002; FD 2002; PFW 2002; SI 2000; SN 2002-03.

Jason Taylor (defensive end) - AP 2000, 2002, 2006; FD 2002; PFW 2000, 2002, 2006; SI 2002, 2006; SN 2000, 2002, 2006.

Michael Thomas (special teams) – PFF 2015.

Zach Thomas (linebacker) - AP 1998-99, 2002-03, 2006; SI 2003, 2005.

Cameron Wake (linebacker/defensive end) – SN 2010, 2012; AP 2012; PFW 2012; SI 2012.

Fulton Walker (kick returner) - Writers 1983; PFW 1983; SN 1983.

Paul Warfield (wide receiver) - AP 1971, 1973; NEA 1971-72; Writers 1971; PFW 1971.

Richmond Webb (tackle) - AP 1992, 1994; SN 1992, 1994; PFW 1994; Writers 1994.

Delvin Williams (running back) - AP 1978.

Ricky Williams (running back) - AP 2002; FD 2002; PFW 2002; SN 2002.

Garo Yepremian (kicker) - Writers 1971, 1973; AP 1971, 1973; PFW 1971, 1973; NEA 1973.

#### ALL-NFL (SECOND TEAM)†

Dick Anderson (safety) – Writers 1973

Trace Armstrong (defensive end) – AP 2000.

Jay Ajayi (running back) - PFF 2016.

Bob Baumhower (defensive tackle) - AP 1979, 1981-82, 1984; NEA 1981-82.

Nick Buoniconti (linebacker) – AP 1972; Writers 1972; PFW 1973.

Mark Clayton (wide receiver) - AP 1984.

Larry Csonka (fullback) - AP 1972; Writers 1972; NEA 1973.

Manny Fernandez (defensive tackle) – NEA 1973.

Brandon Fields (punter) - AP 2013.

Tim Foley (safety) – NEA 1979. Irving Fryar (wide receiver) - AP 1994. Brent Grimes (cornerback) - AP 2014. Keith Jackson (tight end) - AP 1992. Bob Kuechenberg (guard) - Writers 1975; NEA 1977-78. Jim Langer (center) - PFW 1973; AP 1976; NEA 1978. Larry Little (guard) - NEA 1975, 1978; AP 1977-78. Jake Long (tackle) - AP 2009. Sam Madison (cornerback) - AP 1998; AP 2001. Dan Marino (quarterback) - AP 1983, 1994-95; NEA 1985-86, 1992. Earl Morrall (quarterback) - NEA 1972. Ed Newman (guard) - AP 1981-83; NEA 1981, 1983. John Offerdahl (linebacker) – AP 1986. Louis Oliver (safety) – AP 1992. Joey Porter (linebacker) - AP 2008. Reggie Roby (punter) - NEA 1985, 1991; AP 1991. Jake Scott (safety) - Writers 1972, 1975; AP 1972; NEA 1972-73. Keith Sims (guard) - AP 1994. Bill Stanfill (defensive end) - Writers 1974; NEA 1974; PFW 1973. Dwight Stephenson (center) - AP 1983. Pete Stoyanovich (kicker) - AP 1990; NEA 1992. Ndamukong Suh (defensive tackle) – AP 2016, PFF 2016. Patrick Surtain (cornerback) - AP 2003. Jason Taylor (defensive end) – AP 2001 Zach Thomas (linebacker) - AP 2001, 2005; FD 2003. Uwe von Schamann (kicker) - AP 1982. Cameron Wake (linebacker/defensive end) - AP 2010, 2014, 2016. Paul Warfield (wide receiver) - AP 1972; Writers 1973; NEA 1973; PFW 1973.

Delvin Williams (running back) – NEA 1978. † Writers discontinued Second Team in 1976

Dick Anderson (safety) - AP 1972-73; UPI 1972-73; SN 1972-74; PFW 1973.

Bob Baumhower (defensive tackle) - SN 1979; PFW 1979, 1981, 1983; UPI 1981-83.

Richmond Webb (tackle) - AP 1993, 1995.

Trace Armstrong (defensive end) – PFW 2000.

Doug Betters (defensive end) - UPI 1983; PFW 1983.

# **ALL-AFC SELECTIONS\***

Nick Buoniconti (linebacker) - AP 1972. Mark Clayton (wide receiver) - PFW 1984; UPI 1985. Bryan Cox (linebacker) - UPI 1992; FN 1992. Larry Csonka (fullback) - PFW 1970, 1973; AP 1972-73; UPI 1971-73; SN 1971-73. Vern Den Herder (defensive end) – AP 1972. A.J. Duhe (linebacker) - UPI 1981 Mark Duper (wide receiver) - UPI 1984. Norm Evans (tackle) - AP 1973; SN 1974. Manny Fernandez (defensive tackle) – SN 1971. Brandon Fields (punter) - PFW 2013 Roy Foster (guard) - UPI 1985-86; PFW 1986. Irving Fryar (wide receiver) - UPI 1994. Bob Griese (quarterback) - SN 1970-71, 1973; AP 1971; UPI 1971, 1977; PFW 1971, 1977. Brent Grimes (cornerback) - PFW 2013. Duriel Harris (kick returner) - PFW 1976. Larry Izzo (special teamer) - PFW 2000. Keith Jackson (tight end) - UPI 1992 Bob Kuechenberg (guard) - PFW 1974, 1978; SN 1975, 1978 (tackle). Jarvis Landry (punt retuner) - PFW 2015. Jim Langer (center) - PFW 1973-77; AP 1974-76; UPI 1973-77; SN 1973-77. Larry Little (guard) - AP 1971-75; UPI 1971-75; SN 1971-74; PFW 1971, 1973, 1975. Jake Long (tackle) - PFW 2010. Sam Madison (cornerback) - FN 1998-99; PFW 1999-01. Olindo Mare (kicker) - PFW 1999. Dan Marino (quarterback) - UPI 1983-86, 1992, 1994; FN 1992, 1994; PFW 1983-86. Brock Marion (safety) - PFW 2000. Nat Moore (wide receiver) - PFW 1977; SN 1977; UPI 1977. Earl Morrall (quarterback) - AP 1972; SN 1972. Tony Nathan (punt returner) - SN 1979. Ed Newman (guard) - UPI 1982-84; PFW 1984. John Offerdahl (linebacker) - UPI 1986, 1988, 1990; PFW 1986; FN 1990. Adewale Ogunleye (defensive end) – PFW 2003. Louis Oliver (safety) – UPI 1992.

Joey Porter (linebacker) - PFW 2008.

Reggie Roby (punter) - UPI 1984-85, 1991; PFW 1984-85, 1987; FN 1991.

Jake Scott (safety) - FN 1970; AP 1971-75; UPI 1971-73, 1975; SN 1972-73, 1975; PFW 1974.

Keith Sims (guard) - UPI 1994; FN 1994.

Bill Stanfill (defensive end) - UPI 1971-74; AP 1972-74; SN 1972-74; PFW 1973.

**Dwight Stephenson (center)** – UPI 1983-87; PFW 1983-87; FN 1983, 1986-87.

Pete Stoyanovich (kicker) - UPI 1992.

Ndamukong Suh (defensive tackle) – PFW 2015, 2016. Patrick Surtain (cornerback) – PFW 2002-03; FD 2003.

Jason Taylor (defensive end) - PFW 2000, 2002, 2004, 2006; FN 2000.

Zach Thomas (linebacker) - PFW 2002, 2006.

Matt Turk (punter) - FN 2001.

Cameron Wake (defensive end) - PFW 2010, 2012, 2013.

Fulton Walker (kick returner) - PFW 1983.

Paul Warfield (wide receiver) - AP 1971-73; UPI 1971, 1973; SN 1970-73; PFW 1971, 1973-74.

Richmond Webb (tackle) - UPI 1992-95: FN 1992-94.

Delvin Williams (running back) - UPI 1978; SN 1978; PFW 1978.

Ricky Williams (running back) - PFW 2002

Garo Yepremian (kicker) - PFW 1971, 1973; SN 1971, 1973; AP 1973.

\*Only UPI, PFW and FN continue to choose All-AFC

KEY TO AWARDS

AP – Associated Press; UPI – United Press International; NEA – Newspaper Enterprise Association; SN – Sporting News; PFW – Pro Football Weekly; Writers – Pro Football Writers; FN – Football News; FD – Football Digest; SI – Sports Illustrated; PFF – Pro Football Focus.

#### PRO BOWL SELECTIONS

(Starters Capitalized)

- 1970 RB Larry Csonka, QB Bob Griese, WR Paul Warfield.
- 1971 RB LARRY CSONKA, QB BOB GRIESE, G Larry Little, RB Mercury Morris, S Jake Scott (dnp), DE Bill Stanfill, WR PAUL WARFIELD.
- 1972 S Dick Anderson, LB Nick Buoniconti (dnp), RB Larry Csonka (dnp), T Norm Evans, G LARRY LITTLE, RB Mercury Morris, S JAKE SCOTT, DE Bill Stanfill (dnp), WR Paul Warfield (dnp).
- 1973 S DICK ANDERSÓN, LB Nick Buoniconti, RB Larry Csonka (dnp), QB Bob Griese, C JIM LANGER, G LARRY LITTLE, T Wayne Moore (dnp), RB Mercury Morris (dnp), S JAKE SCOTT, DE Bill Stanfill (dnp), WR Paul Warfield (dnp), K GARÓ YEPREMIÁN.
- 1974 S DICK ANDERSON, RB Larry Csonka, T Norm Evans, QB Bob Griese, G Bob Kuechenberg, C JIM LANGER, G LARRY LITTLE, DE BILL STANFILL, S Jake Scott (dnp), WR Paul Warfield.
- 1975 G BOB KUECHENBERG, C JIM LANGER, S JAKE SCOTT.
- 1976 C JIM LANGER.
- 1977 QB BOB GRIESE, G Bob Kuechenberg, C JIM LANGER, WR NAT MOORE.
- 1978 QB Bob Griese, G Bob Kuechenberg, C Jim Langer, RB DELVIN WILLIAMS, K GARO YEPREMIAN.
- 1979 DT BOB BAUMHOWER, LB Kim Bokamper, S Tim Foley.
- 1980 NO SELECTIONS.
- 1981 DT BOB BAUMHOWER, G Ed Newman.
- 1982 DT Bob Baumhower, RB Andra Franklin, G Ed Newman (dnp), G Bob Kuechenberg<sup>1</sup>.
- 1983 DT BOB BAUMHOWER, DE DOUG BETTERS, WR Mark Duper, G Bob Kuechenberg<sup>2</sup>, QB DAN MARINO (dnp), G ED NEWMAN, C DWIGHT STEPHENSON.
- 1984 DT Bob Baumhower (dnp), WR Mark Clayton, LB A.J. Duhe, WR MARK DUPER, QB DAN MARINO, G ED NEWMÁN, P REGGIE RÓBY, C DWIGHT STEPHENSON.
- 1985 WR Mark Clayton, G Roy Foster, QB DAN MARINO (dnp), C DWIGHT STEPHENSON.
- 1986 WR Mark Clayton<sup>3</sup>, WR Mark Duper (dnp), G Roy Foster, QB DAN MARINO (dnp), LB JOHN OFFERDAHL, C DWIGHT STEPHENSON (dnp).
- 1987 QB Dan Marino (dnp), LB John Offerdahl, C Dwight Stephenson (dnp).
- 1988 WR Mark Clayton, LB JOHN OFFERDAHL (dnp), NT Brian Sochia<sup>4</sup>.
- 1989 TE Ferrell Edmunds, LB JOHN OFFERDAHL, P REGGIE ROBY.
- 1990 DE Jeff Cross, TE Ferrell Edmunds, LB JOHN OFFERDAHL, T Richmond Webb.
- 1991 WR MARK CLAYTON, QB Dan Marino (dnp), T Richmond Webb.
- 1992 LB BRYAN COX, TE KEITH JACKSON (dnp), QB DAN MARINO, T RICHMOND WEBB.
- 1993 FB Keith Byars, WR Irving Fryar<sup>5</sup>, TE Keith Jackson (dnp), G Keith Sims, T RICHMOND WEBB. 1994 LB Bryan Cox, WR Irving Fryar, QB DAN MARINO (dnp), G KEITH SIMS, T RICHMOND WEBB.
- 1995 LB Bryan Cox, QB DAN MARINO (dnp), G KEITH SIMS, T RICHMOND WEBB.
- 1996 T Richmond Webb.
- 1997 NO SELECTIONS.
- 1998 DT TIM BOWENS (dnp).
- 1999 CB SAM MADISON, K OLINDO MARE, LB ZACH THOMAS<sup>6</sup>.
- 2000 DE TRACE ARMSTRONG, ST LARRY IZZO, CB SAM MADISON, S Brock Marion, C Tim Ruddy<sup>7</sup>, DE JASON TAYLOR, LB Zach Thomas<sup>8</sup>.
- 2001 CB SAM MADISON (dnp), LB Zach Thomas (dnp).
- 2002 DT Tim Bowens, CB Sam Madison<sup>o</sup>, S Brock Marion, CB PATRICK SURTAIN (dnp), DE JASON TAYLOR, LB ZACH THOMAS, RB RICKY WILLIAMS<sup>10</sup>.

- 2003 DE ADEWALE OGUNLEYE, S BROCK MARION, CB PATRICK SURTAIN, LB ZACH THOMAS.
- 2004 DE JASON TAYLOR<sup>11</sup>, CB Patrick Surtain (dnp)<sup>12</sup>.
- 2005 WR Chris Chambers, DE JASON TAYLOR (dnp), LB Zach Thomas (dnp).
- 2006 DE JASON TAYLOR, LB ZACH THOMAS13.
- 2007 DE Jason Taylor (dnp).
- 2008 RB Ronnie Brown, T'Jake Long<sup>14</sup>, LB JOEY PORTER.
- 2009 S Yeremiah Bell<sup>15</sup>, K DAN CARPENTER<sup>16</sup>, T JAKE LONG (dnp).
- 2010 LS John Denney<sup>17</sup>, T JAKE LONG (dnp), DE Randy Starks<sup>18</sup>, LB CAMERON WAKE.
- 2011 T JAKE LONG (dnp), WR Brandon Marshall, DT Paul Soliai<sup>19</sup>.
- 2012 LS JOHN DENNEY<sup>20</sup>, G RICHIE INCOGNITO<sup>21</sup>, DT Randy Starks<sup>22</sup>, DE CAMERON WAKE.
- 2013 P BRANDON FIELDS, CB Brent Grimes, C MIKE POUNCEY, DE Cameron Wake.
- 2014 CB BRENT GRIMES, G MIKE POUNCEY23, DE CAMERON WAKE.
- 2015 T Branden Albert<sup>24</sup>, CB Brent Grimes<sup>25</sup>, S RESHAD JONES<sup>24</sup>, WR Jarvis Landry<sup>27</sup>, C Mike Pouncey (dnp).
- 2016 RB Jay Ajayi<sup>2</sup>, WR Jarvis Landry<sup>2</sup>, DE CAMERON WAKE, DE NDAMUKONG SUH (DNP).
- Replaced injured Ed Newman, <sup>2</sup> Replaced injured John Hannah, <sup>3</sup> Replaced injured Mark Duper, <sup>4</sup> Replaced injured Tim Krumrie, <sup>5</sup> Replaced injured Webster Slaughter, <sup>5</sup> Replaced Ray Lewis as starter, <sup>7</sup> Replaced injured Tom Nalen, <sup>6</sup> Selected as need player, <sup>6</sup> Replaced injured Priest Holmes as starter, <sup>10</sup> Replaced John Abraham as starter, <sup>12</sup> Replaced Injured Almison as starter, <sup>18</sup> Replaced John Abraham as starter, <sup>18</sup> Replaced Injured Almison as starter, <sup>18</sup> Replaced John Abraham as starter, <sup>18</sup> Replaced Injured Almison as starter, <sup>18</sup> Replaced Injured Jason Peters, <sup>18</sup> Replaced Antoine Bethea (Super Bowl), <sup>18</sup> Replaced Injured Nate Kaeding, <sup>19</sup> Coaches selection, <sup>18</sup> Replaced Fett Keisel (Super Bowl), <sup>18</sup> Replaced Vince Wilfork (Super Bowl), <sup>28</sup> Replaced Injured Trent Williams, <sup>28</sup> Replaced Aqib Talib (Super Bowl), <sup>28</sup> Replaced injured Reggie Nelson, <sup>28</sup> Replaced Antonio Brown, <sup>28</sup> Replaced injured LeSean McCoy, <sup>28</sup> Replaced injured A.J. Green.

# **AFL ALL-STAR GAME**

(1966-69)

- 1966 DE Ed Cooke, LB Tom Erlandson, CB Jimmy Warren, S Willie West
- 1967 LB John Bramlett, WR Jack Clancy, QB Bob Griese, CB Dick Westmoreland
- 1968 QB Bob Griese, RB Jim Kiick, WR Karl Noonan
- 1969 George Wilson (coach), LB Nick Buoniconti, C Tom Goode, RB Jim Kiick, G Larry Little, DE Bill Stanfill

# **NFL ALL-DECADE TEAMS**

(Named by members of the Pro Football Hall of Fame selection committee)

<b>Decade</b> 1960s*	First Team LB Nick Buoniconti (1969)	Second Team FB Cookie Gilchrist (1966-67) TE Dave Kocourek (1966)
1970s	C Jim Langer (1970–79) G Larry Little (1970-79) HC Don Shula (1970-79) K Garo Yepremian (1970-78)	S Dick Anderson (1970-77) WR Paul Warfield (1970-74)
1980s	C Dwight Stephenson (1980-87)	P Reggie Roby (1983-89)
1990s		T Richmond Webb (1990-99)
2000s		LB Joey Porter (2007-09) DE Jason Taylor (2000-07, 2009) LB Zach Thomas (2000-07)

<sup>\* 1960</sup>s represents the AFL All-Decade team

# DON SHULA LEADERSHIP AWARD

1989 – WR/RB Jim Jensen	2003 - LB Junior Seau
1990 – LB Hugh Green	2004 – LB Junior Seau
1991 – LB Cliff Odom	2005 – LB Zach Thomas
1992 – LB Bryan Cox	2006 – DE Jason Taylor
1993 - CB Troy Vincent	2007 – DE Jason Taylor
1994 – WR Irving Fryar	2008 - QB Chad Pennington
1995 – QB Dan Marino	2009 – S Yeremiah Bell, LB Jason Taylor
1996 – WR Fred Barnett	2010 – LB Karlos Dansby
1997 – QB Dan Marino	2011 – LB Karlos Dansby
1998 – LB Zach Thomas	2012 - C Mike Pouncey
1999 – LB Zach Thomas	2013 – DE Cameron Wake

2014 - DE Cameron Wake 2000 - LB Derrick Rodgers 2001 – LB Derrick Rodgers 2015 - C Mike Pouncey 2002 - DE Jason Taylor 2016 - DE Cameron Wake

### NAT MOORE COMMUNITY SERVICE AWARD

1987 - CB Don McNeal 2001 - LB Twan Russell 1988 - K Fuad Reveiz 2002 - LB Tommy Hendricks 1989 - LB John Offerdahl 2003 - S Shawn Wooden 1990 - LB John Offerdahl 2004 - CB Sam Madison 2005 – WR Wes Welker 1991 - FB Tony Paige 1992 – S Liffort Hobley 1993 – LB John Offerdahl 2006 - S Renaldo Hill

2007 – T Vernon Carey, TE Justin Peelle 2008 - LB Akin Ayodele 1994 - LB Bryan Cox

1995 – LB Bryan Cox 2009 - FB Lousaka Polite 1996 - QB Dan Marino 2010 - FB Lousaka Polite 1997 – S Shawn Wooden

2011 - K Dan Carpenter, P Brandon Fields 1998 - QB Dan Marino

2012 - P Brandon Fields 1999 – CB Terrell Buckley, CB Ray Hill, 2013 - LS John Denny, P Brandon Fields

S Calvin Jackson, CB Greg Jeffries, 2014 – T Jason Fox S Brock Marion, CB Patrick Surtain, 2015 - S Michael Thomas

CB Jerry Wilson, S Shawn Wooden 2016 - WR Kenny Stills

2000 - DE Trace Armstrong, DE Jason Taylor,

LB Zach Thomas

# WINNING EDGE AWARD

2005 - Team President Eddie Jones

## ED BLOCK COURAGE AWARD

(Dolphins recipient)

2000 - DT Daryl Gardener 1984 - WR Nat Moore 1985 - RB Woody Bennett 2001 - LB Scott Galyon 1986 - LB Charles Bowser 2002 – RB Robert Edwards 1987 - T Jon Giesler 2003 - G Jamie Nails 1988 – S Glenn Blackwood 2004 - DE David Bowens 1989 - CB Don McNeal 2005 - S Yeremiah Bell 2006 - LB Zach Thomas Special Teams Coach Mike Westhoff 1990 – S Liffort Hobley 2007 - CB André Goodman 1991 - RB Sammie Smith 2008 - RB Ronnie Brown 1992 - LB John Grimsley 2009 - G Justin Smiley 1993 – LB John Offerdahl 2010 - RB Patrick Cobbs 1994 - CB Troy Vincent 2011 - T Jake Long

1995 - QB Dan Marino 2012 - DT Tony McDaniel 2013 - DT Paul Soliai 1996 - RB Bernie Parmalee 1997 - WR O.J. McDuffie 2014 - WR Brandon Gibson 1998 - LB Larry Izzo 2015 - T Branden Albert

Team President Eddie Jones 2016 - DE Cameron Wake

1999 - LB O.J. Brigance

# COACH OF THE YEAR

1970 - Don Shula, SN, PFW 1971 - Don Shula, AP, UPI, PFW 1971 - Don Shula, FN 1972 - Don Shula, PFW

1972 - Don Shula, SN, PFW, FN 1993 - Don Shula, FN

#### NFL MAN OF THE YEAR

1971 - Joe Robbie, FN 1998 - Dan Marino, NFL 1982 – Don Shula, FN 2007 - Jason Taylor, NFL

1985 - Dwight Stephenson, NFL

#### **BERT BELL AWARD**

(NFL MVP as awarded by Maxwell Club) 1977 - QB Bob Griese 1984 - QB Dan Marino

# NFL DEFENSIVE PLAYER OF THE YEAR

1973 – S Dick Anderson

2006 - DE Jason Taylor

1983 – DE Doug Betters

### ROOKIE OF THE YEAR

1977 - LB A.J. Duhe, AP, PFW (NFL Defensive), UPI, SN (AFC)

1983 - QB Dan Marino, SN

1986 – LB John Offerdahl, Old Spice NFL, PFW (NFL Defensive, co-winner)

1987 – RB Troy Stradford, AP, NFL Films (Offensive), PFW (NFL Offensive) 1990 – T Richmond Webb, UPI (AFC), PFW, SN

1992 – DE Marco Coleman, FN (NFL Defensive) 1994 – DT Tim Bowens, AP (NFL Defensive), PFW (NFL Defensive)

1996 - LB Zach Thomas, Mackey Award (AFC Defensive)

1997 – LB Derrick Rodgers, Sports Illustrated (NFL Defensive)

2001 - WR Chris Chambers, FN, FD (NFL Offensive)

## SUPER BOWL MVP

1972 - S Jake Scott (Super Bowl VII) • 1973 - FB Larry Csonka (Super Bowl VIII)

• All-Time Silver Anniversary Super Bowl Team

# PRO BOWL MVP

1974 - K Garo Yepremian

2011 - WR Brandon Marshall

2003 – RB Ricky Williams

### NFL COMEBACK PLAYER OF THE YEAR

1972 - QB Earl Morrall 1979 - FB Larry Csonka 1994 - QB Dan Marino

2008 - QB Chad Pennington

# NFL ALUMNI ASSOCIATION AWARDS

1984 – Dan Marino, NFL Quarterback of the Year 1985 – Dan Marino, NFL Quarterback of the Year

Dwight Stephenson, NFL Offensive Lineman of the Year

1986 - Dan Marino, NFL Quarterback of the Year

1998 – Zach Thomas, NFL Linebacker of the Year

1999 - Sam Madison, NFL Defensive Back of the Year

Olindo Mare, NFL Special Teams Player of the Year 2002 – Patrick Surtain, NFL Defensive Back of the Year

Jason Taylor, NFL Pass Rusher of the Year

2005 - Jason Taylor, NFL Defensive Lineman of the Year

2006 - Jason Taylor, NFL Defensive Lineman of the Year

Zach Thomas, NFL Linebacker of the Year

2008 - Tony Sparano, NFL Coach of the Year

# NFL PLAYERS ASSOCIATION AWARDS

1970 - Larry Little, AFC Offensive Lineman of the Year

1971 - Bob Griese, AFC Quarterback of the Year Larry Little, AFC Offensive Lineman of the Year Mercury Morris, AFC Kick Returner of the Year Garo Yepremian, AFC Kicker of the Year

1972 - Larry Little, AFC Offensive Lineman of the Year Earl Morrall, AFC Quarterback of the Year

1977 - A.J. Duhe, AFC Defensive Rookie of the Year Leroy Harris, AFC Offensive Rookie of the Year

1983 – Doug Betters, AFC Defensive Lineman of the Year Dwight Stephenson, AFC Offensive Lineman of the Year

1984 - Dan Marino, AFC Most Valuable Player

Dwight Stephenson, AFC Offensive Lineman of the Year 1985 – Dwight Stephenson, AFC Offensive Lineman of the Year

1986 - Dan Marino, AFC Most Valuable Player Dwight Stephenson, AFC Offensive Lineman of the Year

1987 - Dwight Stephenson, AFC Offensive Lineman of the Year Troy Stradford, AFC Offensive Rookie of the Year

1992 - Richmond Webb, AFC Offensive Lineman of the Year Marco Coleman, AFC Defensive Rookie of the Year

1993 - Richmond Webb, AFC Co-Offensive Lineman of the Year

1994 - Dan Marino, AFC Most Valuable Player; AFC Comeback Player of the Year Richmond Webb, AFC Offensive Lineman of the Year

1996 - Zach Thomas, AFC Defensive Rookie of the Year

# DOLPHINS IN FLORIDA SPORTS HALL OF FAME

1972 Miami Dolphins, 1972 S Dick Anderson, 1968-77

LB Nick Buoniconti, 1969-76 RB Rick Casares, 1966

FB Larry Csonka, 1968-74, 1979 **QB Bob Griese**, 1967-80

Owner Wayne Huizenga, 1990-06 Head Coach Jimmy Johnson, 1996-99

QB Bernie Kosar, 1994-96 G Larry Little, 1969-80 **QB Dan Marino**, 1983-99

QB George Mira, 1971 WR Nat Moore, 1974-86 QB Earl Morrall, 1972-76 Founder Joe Robbie, 1966-89

Coach Howard Schnellenberger, 1970-72, 1975-79

Head Coach Don Shula, 1970-95 WR Freddie Solomon, 1975-77 LB Zach Thomas, 1996-2007 WR Paul Warfield, 1970-74 K Garo Yepremian, 1970-78

# COLLEGE ALL-STAR GAME, CHICAGO

1966 – LB Frank Emanuel, Tennessee

1967 – WR Jack Clancy, Michigan; QB Bob Griese, Purdue; T Jim Riley, Oklahoma 1968 – TE Jim Cox, Miami (Fla.); RB Larry Csonka, Syracuse (MVP); RB Jim Kiick, Wyoming

1969 - DT Bob Heinz, Pacific; DE Bill Stanfill, Georgia

1970 - none selected

1971 - CB Ron Dickerson, Kansas State

1972 - DT Mike Kadish, Notre Dame

1973 - Dolphins 14, All-Stars 3

1974 - DE Don Reese, Jackson State; RB Benny Malone, Arizona State; CB Jeris White, Hawaii; Game cancelled during players' strike

1975 – T Darryl Carlton, Tampa; QB/WR Freddie Solomon, Tampa; RB Stan Winfrey, Arkansas State

1976 – LB Kim Bokamper, San Jose State; LB Larry Gordon, Arizona State; WR Duriel Harris, New Mexico State

### THIRD DOWN AWARD

(most valuable, NEA, voted by players)

1966 - S Willie West 1973 - LB Nick Buoniconti 1967 - C Tom Goode 1974 - QB Bob Griese 1968 - QB Bob Griese 1975 - QB Bob Griese 1969 - LB Nick Buoniconti 1976 - WR Nat Moore

1970 - WR Paul Warfield 1977 - WR Nat Moore 1971 - FB Larry Csonka 1978 - RB Delvin Williams 1972 - FB Larry Csonka 1979 - DE Vern Den Herder

(Discontinued in 1980)

# NFL'S UNSUNG PLAYER

1973 - DE Manny Fernandez

#### **DOLPHINS HONOR ROLL**

Founder Joe Robbie (1966-89) Sept. 16, 1990 -

FB Larry Csonka (1968-74, 1979), QB Bob Griese (1967-80), C Jim Langer (1970-Nov. 19, 1990

79) and WR Paul Warfield (1970-74)

Nov. 18, 1991 LB Nick Buoniconti (1969-76) Nov. 16, 1992 1972 Undefeated Team

Dec. 13, 1993 - G Larry Little (1969-80)

- C Dwight Stephenson (1980-87) Dec. 12, 1994 Dec. 11, 1995 - G Bob Kuechenberg (1970-84)

Nov. 25, 1996 Head Coach Don Shula (1970-95)

Dec. 5, 1999 WR Nat Moore (1974-86) Sept. 17, 2000 - QB Dan Marino (1983-99)

Dec. 15, 2003 - WR Mark Clayton (1983-92) and Mark Duper (1982-92)

Dec. 3, 2006 S Dick Anderson (1968-77) Dec. 25, 2006 - T Richmond Webb (1990-2000)

Dec. 14, 2008 – DT Bob Baumhower (1977-86) and DE Doug Betters (1978-87)

Nov. 18, 2010 -S Jake Scott (1970-75) and DE Bill Stanfill (1969-76)

Dec. 4, 2011 TE Jim Mandich (1970-77)

 DE/LB Jason Taylor (1997-2007, 2009, 2011) and LB Zach Thomas (1996-2007) Oct. 14, 2012

Dec. 14, 2012 - Defensive Coordinator Bill Arnsparger (1969-74, 1976-83)

Oct. 31, 2013 LB John Offerdahl (1986-93)

Dec. 16, 2012

- DT Manny Fernandez (1968-1975) Dec. 21, 2014

# **DOLPHINS WALK OF FAME**

LB Nick Buoniconti (1969-76), FB Larry Csonka (1968-74, 1979), QB Bob Griese (1967-80), C Jim Langer (1970-79), G Larry Little (1969-80), QB Dan Marino Dec. 4, 2011 (1983-99), Founder Joe Robbie (1966-89), Head Coach Don Shula (1970-95), C

Dwight Stephenson (1980-87) and WR Paul Warfield (1970-74). - DT Tim Bowens (1994-2004), LB A.J. Duhe (1977-84), DT Manny Fernandez (1968-

75), WR Nat Moore (1974-86), QB Earl Morrall (1972-76), QB Don Strock (1974-87).

Dec. 29, 2013 – DE/LB Kim Bokamper (1977-85), WR O.J. McDuffie (1993-2001), RB Mercury Morris (1969-75), G Keith Sims (1990-97).

Sept. 21, 2014 - DE Jeff Cross (1988-96), CB Sam Madison (1997-2005), RB Tony Nathan (1979-87), G Ed Newman (1973-84).

Dick Anderson (1968-77)

# 50th SEASON ALL-TIME TEAM

(selected fans, Dolphins alumni, South Florida media and a select blue ribbon panel)

Sam Madison (1997-2005)

NT Bob Baumhower (1977-86) Jim Mandich (1970-77) TE Dan Marino (1983-99) DE Doug Betters (1978-87) QB Glenn Blackwood (1979-87) WR O.J. McDuffie (1993-2001) DE Nat Moore (1974-86) Kim Bokamper (1977-85) WR DT Tim Bowens (1994-2004) QB Earl Morrall (1972-76) Mercury Morris (1969-75) LB Bob Brudzinski (1981-89) RB LB Nick Buoniconti (1969-76) RB Tony Nathan (1979-87) WR Mark Clayton (1983-92) G Ed Newman (1973-84) Bryan Cox (1991-95) LB John Offerdahl (1986-93) LB S C Larry Csonka (1968-74, 1979) Louis Oliver (1989-93, 1995-96) FB DE Vern Den Herder (1971-82) Mike Pouncey (2011-16) P LB A.J. Duhe (1977-84) Reggie Roby (1983-92) S WR Mark Duper (1982-92) Jake Scott (1970-75) Τ

G Norm Evans (1966-75) Keith Sims (1990-97) DT Manny Fernandez (1968-75) DE Bill Stanfill (1969-76)

QB Bob Griese (1967-80) С Dwight Stephenson (1980-87) CB Brent Grimes (2013-15) CB Patrick Surtain (1998-04)

ΤE Bruce Hardy (1978-89) DE Jason Taylor (1997-07, 2009, 2011)

ΤE Keith Jackson (1992-94) LB Zach Thomas (1996-2007) ST Jim Jensen (1981-92) DE Cameron Wake (2009-16) RB Jim Kiick (1968-74) WR Paul Warfield (1970-74) G Bob Kuechenberg (1970-84) Т Richmond Webb (1990-2000)

C Jim Langer (1970-79) RB Ricky Williams (2002-03, 05, 07-10)

Larry Little (1969-80) Garo Yepremian (1970-78)

(Greatest Game - Miami 38 vs. Chicago 24 on Dec. 2, 1985)

#### SILVER ANNIVERSARY TEAM

(selected by fans)

Bob Griese (1967-80) QB DE Vern Den Herder (1971-82) RB Mercury Morris (1969-75) DE Doug Betters (1978-87) Larry Csonka (1968-74, 1979) FΒ NT Manny Fernandez (1968-75) Bob Brudzinski (1981-89) WR Paul Warfield (1970-74) LB WR Mark Clayton (1983-92) LB Larry Gordon (1976-82) ΤE Bruce Hardy (1978-89) LB John Offerdahl (1986-93) Bob Kuechenberg (1970-84) LB Nick Buoniconti (1969-76) G G Larry Little (1969-80) CB Tim Foley (1970-80) Τ Norm Evans (1966-75) CB Don McNeal (1980-89) Τ Jon Giesler (1979-88) S Dick Anderson (1968-77) Ċ S Dwight Stephenson (1980-87) Jake Scott (1970-75) Garo Yepremian (1970-78) Ρ Reggie Roby (1983-92)

(Greatest Game - San Diego 41 at Miami 38 (OT) on Jan. 2, 1982)

# SPORTS ILLUSTRATED SPORTSMAN OF THE YEAR

1993 - Head Coach Don Shula

#### PFWA GEORGE HALAS AWARD

2002 - RB Robert Edwards

# PFWA "GOOD GUY" AWARD

(Dolphins Chapter)

2001 - LB Zach Thomas 2009 - WR Greg Camarillo 2002 - T/G Mark Dixon 2010 - RB Ronnie Brown 2003 - DT Larry Chester 2011 - S Yeremiah Bell

2004 - DE David Bowens 2012 - RB Reggie Bush/G Richie Incognito

2005 - DT Vonnie Holliday/RB Ricky Williams 2013 - WR Mike Wallace 2006 - DE Kevin Carter 2014 - DT Jared Odrick 2007 – CB André Goodman 2015 - C Mike Pouncey 2008 - DE Vonnie Holliday 2016 - S Michael Thomas

# **DOLPHINS ANNUAL PERFORMANCE AWARDS**

# DAN MARINO MOST VALUABLE PLAYER

1966 - RB Joe Auer

1967 - QB Bob Griese

1968 - QB Bob Griese

1969 - LB Nick Buoniconti 1970 – QB Bob Griese, WR Paul Warfield

1971 - QB Bob Griese

1972 - QB Earl Morrall

1973 - FB Larry Csonka

1974 - QB Bob Griese

1975 - C Jim Langer

1976 - LB Steve Towle

1977 - QB Bob Griese

1978 - RB Delvin Williams

1979 – FB Larry Csonka

1980 - QB David Woodley

1981 - RB Tony Nathan

1982 – FB Andra Franklin 1983 - OB Dan Marino

1984 - QB Dan Marino

1985 - QB Dan Marino

1986 - QB Dan Marino

1987 - QB Dan Marino 1988 - QB Dan Marino

1989 – QB Dan Marino

1990 – QB Dan Marino

1991 - QB Dan Marino

1992 – QB Dan Marino

1993 – FB Keith Byars 1994 - QB Dan Marino

1995 – QB Dan Marino

1996 - LB Zach Thomas

1997 - WR O.J. McDuffie

1998 - WR O.J. McDuffie

1999 – CB Sam Madison 2000 – DE Jason Taylor

2001 – LB Zach Thomas

2002 - DE Jason Taylor, RB Ricky Williams

2003 – DE Adewale Ogunleye

2004 – DE Jason Taylor

2005 - WR Chris Chambers

2006 - DE Jason Taylor

2007 - Vacant

2008 - QB Chad Pennington, LB Joey Porter

2009 - RB Ricky Williams

2010 - Vacant

2011 - QB Matt Moore

2012 - DE Cameron Wake

2013 - CB Brent Grimes

2014 – QB Ryan Tannehill

2015 – S Reshad Jones, WR Jarvis Landry

2016 – RB Jay Ajayi

#### **NEWCOMER OF THE YEAR**

(1996-2003)

1996 - LB Zach Thomas

1997 - DE Jason Taylor

1998 - LB Robert Jones

1999 - WR Tony Martin

2000 - RB Lamar Smith

2001 - WR Chris Chambers

2002 - RB Ricky Williams

2003 - T Wade Smith

# **OUTSTANDING OFFENSIVE BACK**

(1966-95)

1966 - RB Joe Auer

1967 - OB Bob Griese

1968 - WR Karl Noonan

1969 - RB Jim Kiick

1970 - FB Larry Csonka, RB Jim Kiick

1971 – FB Larry Csonka 1972 – FB Larry Csonka 1973 – FB Larry Csonka 1974 – FB Larry Csonka 1975 – FB Don Nottingham, FB Norm Bulaich

1976 - QB Bob Griese

1977 - QB Bob Griese

1978 - RB Delvin Williams

1979 - FB Larry Csonka

1980 - QB David Woodley

1981 - RB Tony Nathan

1982 – FB Andra Franklin 1983 – QB Dan Marino

1984 - QB Dan Marino 1985 - QB Dan Marino 1986 - QB Dan Marino 1987 - QB Dan Marino 1988 - QB Dan Marino 1989 - OB Dan Marino 1990 – QB Dan Marino 1991 – RB Mark Higgs 1992 - QB Dan Marino 1993 – FB Keith Byars 1994 – QB Dan Marino

1995 - RB Bernie Parmalee

## **OUTSTANDING RECEIVER**

(1971-95)

1971 - Paul Warfield 1972 - Paul Warfield 1973 - Paul Warfield 1974 - Nat Moore 1975 – Nat Moore 1976 - Nat Moore 1977 - Nat Moore 1978 – Nat Moore 1979 - Nat Moore 1980 - Duriel Harris 1981 – Duriel Harris 1982 - Duriel Harris 1983 – Mark Duper 1984 – Mark Clayton 1985 - Mark Clayton 1986 - Mark Duper 1987 - Mark Clayton 1988 - Mark Clayton 1989 - Mark Clayton 1990 - Mark Duper 1991 - Mark Clayton

1992 – Keith Jackson (TE) 1993 - Irving Fryar 1994 – Irving Fryar 1995 - O.J. McDuffie

# **OUTSTANDING OFFENSIVE** LINEMAN

(1966-95)1966 – C Tom Goode 1967 – T Norm Evans 1968 - T Norm Evans 1969 – C Tom Goode 1970 – G Larry Little 1971 - G Larry Little 1972 - G Larry Little 1973 – C Jim Langer 1974 – C Jim Langer 1975 - C Jim Langer 1976 - C Jim Langer 1977 - C Jim Langer 1978 - G Bob Kuechenberg 1979 - G Bob Kuechenberg 1980 - G Ed Newman 1981 - G Ed Newman 1982 – C Dwight Stephenson 1983 – C Dwight Stephenson 1984 – C Dwight Stephenson 1985 – C Dwight Stephenson 1986 – C Dwight Stephenson 1987 – C Dwight Stephenson

1988 – T Ronnie Lee 1989 – T Jeff Dellenbach

1990 - T Richmond Webb 1991 - T Richmond Webb 1992 - T Richmond Webb 1993 - T Richmond Webb 1994 - T Richmond Webb 1995 - T Richmond Webb

# OUTSTANDING DEFENSIVE BACK

(1966-95)1966 - S Willie West 1967 - CB Jimmy Warren 1968 - CB Jimmy Warren 1969 - to linebacker 1970 - to linebacker 1971 – S Jake Scott 1972 – S Dick Anderson 1973 – S Dick Anderson 1974 – CB Curtis Johnson 1975 - CB Curtis Johnson 1976 - S Charlie Babb 1977 - S Tim Foley 1978 – S Tim Foley 1979 – S Tim Foley 1980 - CB Don McNeal 1981 - S Glenn Blackwood 1982 - CB Don McNeal 1983 - CB William Judson 1984 – CB William Judson 1985 - CB William Judson 1986 - CB William Judson 1987 - CB Paul Lankford

1988 - S Jarvis Williams 1989 - S Jarvis Williams 1990 – S Jarvis Williams 1991 - S Louis Oliver

1992 – S Louis Oliver 1993 – CB Troy Vincent 1994 – CB Troy Vincent 1995 – CB Troy Vincent

#### OUTSTANDING LINEBACKER

(1969-95)

1969 - Ed Weisacosky 1970 - Nick Buoniconti 1971 - Nick Buoniconti 1972 - Nick Buoniconti 1973 - Nick Buoniconti 1974 – Nick Buoniconti 1975 - Bob Matheson 1976 - Steve Towle 1977 - Steve Towle 1978 - Larry Gordon 1979 - Larry Gordon 1980 – Kim Bokamper 1981 – Earnie Rhone 1982 - A.J. Duhe 1983 – Bob Brudzinski 1984 – Bob Brudzinski 1985 - Hugh Green 1986 - John Offerdahl 1987 - John Offerdahl 1988 - John Offerdahl 1989 - Barry Krauss 1990 - John Offerdahl 1991 - Bryan Cox 1992 - Bryan Cox 1993 – Bryan Cox

1994 – Bryan Cox 1995 – Bryan Cox

# OUTSTANDING DEFENSIVE LINEMAN

(1966-95)

1966 - DE Ed Cooke

1967 - DE EU COORC 1967 - DT Ray Jacobs 1968 - DT Manny Fernandez 1969 - DT Manny Fernandez 1970 - DT Manny Fernandez 1971 - DT Manny Fernandez 1972 – DT Manny Fernandez

1973 – DT Manny Fernandez 1974 – DE Vern Den Herder

1975 - DE Vern Den Herder 1975 - DE Vern Den Herder 1977 - DE A.J.Duhe, DT Bob Baumhower 1978 - DE Vern Den Herder

1979 – DE Vern Den Herder 1980 – DT Bob Baumhower

1981 - DT Bob Baumhower

1982 – DT Bob Baumhower

1983 - DE Doug Betters 1984 – DE Doug Betters

1984 - DE Doug Betters 1985 - DT Mike Charles 1986 - DE T.J. Turner 1987 - DE John Bosa 1988 - DT Brian Sochia 1989 - DE Jeff Cross

1990 - DE Jeff Cross

1991 – DE Jeff Cross 1992 – DE Marco Coleman

1993 - DE Jeff Cross

1994 – DT Tim Bowens 1995 – DE Marco Coleman

#### ROOKIE OF THE YEAR

(1966-95)

1966 - LB Frank Emanuel

1967 – WR Jack Clancy

1968 - RB Jim Kiick 1969 - DE Bill Stanfill

1970 - S Jake Scott

1971 - none

1972 - none

1973 – none

1974 - WR Nat Moore

1975 - LB Steve Towle

1976 - WR Duriel Harris

1977 - CB Norris Thomas

1978 - CB Gerald Small

1979 - K Uwe von Schamann

1980 - QB David Woodley

1981 – FB Andra Franklin

1982 - LB Charles Bowser

1983 - QB Dan Marino

1984 - LB Jay Brophy

1985 - K Fuad Reveiz

1986 - LB John Offerdahl

1987 – RB Troy Stradford 1988 – S Jarvis Williams

1989 - S Louis Oliver

1990 - T Richmond Webb

1991 - LB Bryan Cox

1992 - DE Marco Coleman

1993 - RB Terry Kirby

1994 - DT Tim Bowens

1995 - T Billy Milner

# OUTSTANDING SPECIAL TEAMS **PLAYER**

(1972-95)

1972 - CB Lloyd Mumphord

1973 – LB Bruce Bannon 1974 – FB Don Nottingham

1975 – S Barry Hill

1976 - KR Fréddie Solomon

1977 - G Ed Newman

1978 - CB Charles Cornelius, P George Roberts

1979 - RB Tony Nathan

1980 - S Don Éessillieu

1981 - RB Tom Vigorito

1982 – K Uwe von Schamann

1983 - CB Robert Sowell 1984 – P Reggie Roby

1985 - TE Bruce Hardy

1986 - CB Reyna Thompson

1987 - S Liffort Hobley

1988 - WR/RB Jim Jensen

1989 - K Pete Stoyanovich

1990 - CB Kerry Ğlenn

1991 – P Reggie Roby, K Pete Stoyanovich 1992 – K Pete Stoyanovich

1993 – WR O.J. McDuffie 1994 – CB Sean Hill

1995 - CB Sean Hill

TOMMY FITZGERALD AWARD (outstanding rookie in training camp, 1969-94)

1969 - CB Lloyd Mumphord

1970 - LB Mike Kolen 1971 - WR Otto Stowe

1972 - S Charlie Babb

1973 - WR Bo Rather

1974 – WR Nat Moore

1975 - S Barry Hill

1976 – LB Larry Gordon 1977 – DE A.J. Duhe, DT Bob Baumhower

1978 - CB Gerald Small

1979 - K Uwe von Schamann

1980 - CB Don McNeal

1981 - RB Tom Vigorito

1982 - LB Charles Bowser 1983 - QB Dan Marino

1984 - RB Joe Carter

1985 – RB Lorenzo Hampton

1986 - LB John Offerdahl 1987 – RB Troy Stradford

1988 – S Jarviš Williams

1989 – C Jeff Uhlenhake 1990 – T Richmond Webb

1991 - LB Bryan Cox

1992 – DE Marco Coleman

1993 – RB Terry Kirby 1994 – DT Tim Bowens

# PLAYERS OF THE WEEK AND MONTH

Offensive/Defensive Player of the Week (since 1984) Special Teams Player of the Week (since 1993) Offensive/Defensive Player of the Month (since 1988)

Player of the Week (4)

QB Dan Marino (Week 1 at Washington) - Offense QB Dan Marino (Week 5 at St. Louis) - Offense QB Dan Marino (Week 14 vs. L.A. Raiders) - Offense WR Mark Clayton (Week 16 vs. Dallas) - Offense

#### 1985

Player of the Week (3)

QB Dan Marino (Week 4 at Denver) - Offense QB Dan Marino (Week 14 at Green Bay) - Offense S Glenn Blackwood (Week 15 vs. Buffalo) - Defense

#### 1986

Player of the Week (2)

LB John Offerdahl (Week 8 at Indianapolis) - Defense QB Dan Marino (Week 15 at L.A. Rams) - Offense Player of the Month (1)

QB Dan Marino (November) - Offense

#### 1987

Player of the Week (2)

RB Troy Stradford (Week 11 at Dallas) - Offense WR Mark Duper (Week 15 vs. Washington) - Offense

#### 1988

Player of the Week (3) LB Mark Brown (Week 5 vs. Minnesota) – Defense QB Dan Marino (Week 7 vs. San Diego) - Offense QB Dan Marino (Week 15 vs. Cleveland) - Offense

Player of the Month (1)

QB Dan Marino (October) - Offense

#### 1989

Player of the Week (3)

QB Dan Marino (Week 2 at New England) - Offense S Louis Oliver (Week 5 vs. Cleveland) - Defense QB Dan Marino (Week 10 at N.Y. Jets) - Offense

#### 1990

Player of the Week (3)

RB Sammie Smith (Week 1 at New England) - Offense QB Dan Marino (Week 14 vs. Philadelphia) – Offense QB Dan Marino (AFC First-Round Playoff Game vs. Kansas City) - Offense (NFL)

Player of the Month (1)

LB John Offerdahl & DE Jeff Cross (October) – Defense

#### 1991

Player of the Week (1)

QB Dan Marino (Week 15 vs. Cincinnati) - Offense

#### 1992

Player of the Week (3)

LB Bryan Cox (Week 4 at Seattle) - Defense S Louis Oliver (Week 5 at Buffalo) – Defense CB Troy Vincent (AFC Divisional Playoff Game vs. San Diego) – Defense (NFL) <u>Player of the Month (1)</u>

LB Bryan Cox (September) - Defense

#### 1993

Player of the Week (4)

QB Dan Marino (Week 4 at Buffalo) – Offense

QB Scott Mitchell (Week 6 at Cleveland) - Offense

QB Scott Mitchell (Week 9 vs. Kansas City) - Offense P Dale Hatcher (Week 12 vs. New England) - Special Teams

Player of the Month (1)

QB Scott Mitchell (October) - Offense

#### 1994

Player of the Week (5)

QB Dan Marino (Week 1 vs. New England) – Offense K Pete Stoyanovich (Week 9 at New England) -Special Teams

WR Mark Ingram (Week 13 at N.Y. Jets) – Offense RB Bernie Parmalee (Week 15 vs. Kansas City) -Offense

QB Dan Marino (AFC First-Round Playoff Game vs. Kansas City) - Offense (NFL)

#### 1995

Player of the Week (2)

QB Dan Marino (Week 14 vs. Atlanta) - Offense CB Terrell Buckley (Week 17 at St. Louis) - Defense

#### 1996

Player of the Week (2)

RB Karim Abdul-Jabbar (Week 1 vs. New England) -

K Joe Nedney (Week 16 vs. Buffalo) - Special Teams

#### Rookie of the Month (1)

LB Zach Thomas (October) - Defense

#### 1997

Player of the Week (3)

S Shawn Wooden (Week 1 vs. Indianapolis) – Defense LB Derrick Rodgers (Week 7 at N.Y. Jets) – Defense CB Terrell Buckley (Week 15 vs. Detroit) - Defense

Player of the Week (2)

LB Robert Jones (Week 11 at Carolina) – Defense QB Dan Marino (Week 16 vs. Denver) – Offense

Player of the Month (2)

LB Zach Thomas (September) – Defense LB Robert Jones (December) - Defense

#### 1999

Player of the Week (9)

QB Dan Marino (Week 1 at Denver) - Offense CB Sam Madison (Week 2 vs. Arizona) – Defense QB Dan Marino (Week 5 at Indianapolis) - Offense CB Sam Madison (Week 6 at New England) - Defense K Olindo Mare (Week 6 at New England) – Special Teams PR Nate Jacquet (Week 8 at Oakland) - Special Teams CB Sam Madison (Week 9 vs. Tennessee) – Defense K Olindo Mare (Week 15 vs. San Diego) – Special Teams DE Trace Armstrong (AFC First-Round Playoff Game vs. Seattle) – Defense (NFL)

Player of the Month (1)

K Ölindo Mare (October) – Special Teams

### 2000

Player of the Week (4)

RB Lamar Smith (Week 1 vs. Seattle) – Offense S Brian Walker (Week 11 at San Diego) – Defense RB Lamar Smith (AFC First-Round Playoff Game vs. Indianapolis) – Offense (NFL)

P Matt Turk (AFC First-Round Playoff Game vs. Indianapolis) – Special Teams (NFL)

Rookie of the Month (1)

T Todd Wade (October) – Offense

#### 2001

Player of the Week (5)

LB Zach Thomas (Week 1 at Tennessee) – Defense P Matt Turk (Week 4 vs. New England) – Special Teams P Matt Turk (Week 12 vs. Denver) – Special Teams S Brock Marion (Week 13 vs. Indianapolis) – Defense LB Zach Thomas (Week 16 vs. Atlanta) – Defense

Player of the Month (1)

S Brock Marion (December) - Defense

Rookie of the Month (1)

WR Chris Chambers (November) - Offense

#### 2002

Player of the Week (5)

DE Jason Taylor (Week 6 at Denver) – Defense DE Adewale Ogunleye (Week 11 vs. Baltimore) – Defense

RB Ricky Williams (Week 12 vs. San Diego) – Offense RB Ricky Williams (Week 14 vs. Chicago) – Offense DE Jason Taylor (Week 15 vs. Oakland) – Defense

Player of the Month (2)

DE Jason Taylor (October) – Defense DE Jason Taylor (November) – Defense

#### 2003

Player of the Week (3)

DE Adewale Ogunleye (Week 3 vs. Buffalo) – Defense DE Jason Taylor (Week 12 vs. Washington) – Defense QB Jay Fiedler (Week 13 at Dallas) – Offense

Player of the Month (1)

CB Patrick Surtain (October) - Defense

#### 2004

Player of the Week (2)

Wes Welker (Week 5 at New England) – Special Teams DE Jason Taylor (Week 12 at San Francisco) – Defense

#### 2005

Player of the Week (4)

S Lance Schulters (Week 3 vs. Carolina) – Defense DE Jason Taylor (Week 12 at Oakland) – Defense WR Chris Chambers (Week 13 vs. Buffalo) – Offense LB Zach Thomas (Week 14 at San Diego) – Defense

#### 2006

Player of the Week (2)

DE Jason Taylor (Week 9 at Chicago) – Defense DE Jason Taylor (Week 11 vs. Minnesota) – Defense

Player of the Month (1)

DE Jason Taylor (November) - Defense

#### 2007

Player of the Week (1)

QB Cleo Lemon (Week 15 vs. Baltimore) – Offense

#### 2008

Player of the Week (3)

RB Ronnie Brown (Week 3 at New England) – Offense QB Chad Pennington (Week 8 vs. Buffalo) – Offense K Dan Carpenter (Week 14 vs. Buffalo at Toronto) – Special Teams

Player of the Month (2)

LB Joey Porter (October) – Defense K Dan Carpenter (November) – Special Teams

#### 2009

Player of the Week (3)

KR Ted Ginn, Jr. (Week 7 at N.Y. Jets) – Special Teams

RB Ricky Williams (Week 11 at Carolina) – Offense K Dan Carpenter (Week 13 vs. New England) – Special Teams

Player of the Month (1)

KR Ted Ginn, Jr. (November) – Special Teams

#### 2010

Player of the Week (2)

K Dan Carpenter (Week 6 at Green Bay) – Special Teams

K Dan Carpenter (Week 8 at Cincinnati) – Special Teams

Player of the Month (1)

K Dan Carpenter (October) – Special Teams

#### 2011

Player of the Week (2)

QB Matt Moore (Week 9 at Kansas City) – Offense RB Reggie Bush (Week 15 at Buffalo) – Offense

#### 2012

Player of the Week (3)

RB Reggie Bush (Week 2 vs. Oakland) – Offense DT Randy Starks (Week 5 at Cincinnati) – Defense DE Oliver Vernon (Week 8 at N.Y. Jets) – Special Teams

Player of the Month (1)

DE Cameron Wake (October) - Defense

#### 2013

Player of the Week (3)

DE Cameron Wake (Week 9 vs. Cincinnati) – Defense DE Olivier Vernon (Week 13 at N.Y. Jets) – Defense S Michael Thomas (Week 15 vs. New England) – Defense

#### 2014

Player of the Week (3)

DE Cameron Wake (Week 1 vs. New England) – Defense S Louis Delmas (Week 8 at Jacksonville) – Defense CB Brent Grimes (Week 9 vs. San Diego) – Defense

Player of the Month (1)

Ret. Jarvis Landry (October) – Special Teams

#### 2015

Player of the Week (3)

Ret. Jarvis Landry (Week 1 at Washington) – Special Teams DE Cameron Wake (Week 6 at Tennessee) – Defense QB Ryan Tannehill (Week 7 vs. Houston) – Offense

#### 2016

Player of the Week (4) RB Jay Ajayi (Week 6 vs. Pittsburgh) – Offense RB Jay Ajayi (Week 7 vs. Buffalo) – Offense

# **LEAGUE LEADERS**

	INDIVIDUAL	.,	PASS COMPLETIONS
	POINTS	Year	Player Total
Year	Player Total	1984	Dan Marino
1971	Garo Yepremian 117	1985 1986	Dan Marino         336           Dan Marino         378
1971	Pete Stoyanovich	1988	Dan Marino
1772		1992	Dan Marino
	TOTAL TOUCHDOWNS	1772	
Year	Player Total		PASS ATTEMPTS
1984	Mark Clayton 18	Year	Player Total
1007	(tied, Marcus Allen of L.A. Raiders)	1984	Dan Marino 564
1997	Karim Abdul-Jabbar 16	1986	Dan Marino 623
F	RUSHING TOUCHDOWNS	1988	Dan Marino 606
Year	Player Total	1992	Dan Marino 554
1972	Mercury Morris 12		OMPLETION PERCENTAGE
1997	Karim Abdul-Jabbar 15	Year	Player Pct.
	(tied, Terrell Davis of Denver)	2008	
_	ECENTRIC TOLICUPONING	2008	Chad Pennington 67.4
	ECEIVING TOUCHDOWNS		RECEPTIONS
Year	Player Total	Year	Player Total
1971 1977	Paul Warfield	1998	O.J. McDuffie 90
1977	Nat Moore		
1988	Mark Clayton		GROSS PUNTING
1700		Year	Player Avg.
	FIELD GOALS	1991	Reggie Roby 45.7
Year	Player Total	1996	John Kidd 46.3
1991	Pete Stoyanovich 31	2012	Brandon Fields 50.2
1000	(tied, Chip Lohmiller of Washington)		NET PUNTING
1992	Pete Stoyanovich	Year	Player Avg.
1999	Olindo Mare	2005	Donnie Jones
		2000	Donnie dones
	RUSHING		INTERCEPTIONS
Year	Player Total	Year	Player Total
2002	Ricky Williams1,853	1967	Dick Westmoreland 10
	QUARTERBACK RATING	1973	Dick Anderson 8
V		1999	Sam Madison 7
Year	.,		(tied, four others)
1977 1984	Bob Griese		KICKOFF RETURNS
1904	Dan Marino106.9	Year	Player Total
	PASSING YARDS	1976	Duriel Harris
Year	Player Total	1983	Fulton Walker 26.7
1984	Dan Marino5,084		
1985	Dan Marino4,137		SACKS
1986	Dan Marino4,746	Year	Player Total
1988	Dan Marino4,434	2002	Jason Taylor
1992	Dan Marino4,116		
	TOUCHDOWN PASSES	·	TEAM
Year	Player Total		MOST POINTS SCORED
1977	Bob Griese	Year	Total
1984	Dan Marino	1972	
1985	Dan Marino	1972	
1986	Dan Marino 44	1984	513 430
		1,00	

#### FEWEST POINTS ALLOWED

	LVVLS1 1 OIIV13 ALLOVVLD
Year	Total
1972	171
1973	150
1983	
1998	
Year	MOST TOTAL YARDS
1972	5036
1984	

Year	Total
FEW	EST TOTAL YARDS ALLOWED
1994	6078
1984	6936*
19/2	

### MOST RUSHING YARDS

Year		Iotal		
1971		. 2429		
1972		. 2960		
	MOST PASSING YARDS	5		
Year		Total		
1984		5018*		
1986		4779		
1987				
1988		4516		
1993		4353		
FEWEST PASSING YARDS ALLOWED				

Total
1290
2829

# **COLDEST GAMES**

DATE	TEAM	W/L	SCORE	TEMPERATURE- CONDITIONS
12/21/08	at Kansas City	W	38-31	10°, sunny
12/11/77	at New England	L	10-14	14°, clear
1/8/17	**at Pittsburgh	L	12-30	17°, partly cloudy
12/12/82	at New England	L	0-3	22°, snowy
12/8/85	at Green Bay	W	34-24	23°, cloudy
12/18/88	at Pittsburgh	L	24-40	23°, overcast, light snow
12/3/89	at Kansas Čity	L	21-26	23°, clear
12/27/92	at New England (OT)	W	16-13	23°, clear
12/20/79	**at Pittsburgh	L	14-34	24°, hazy and clearing
12/1/02	at Buffalo	L	21-38	25°, snowy
1/1/06	at New England	W	28-26	25°, cloudy

<sup>\*\*</sup>Playoff Game

1972 1983


NOTE: Coldest game in Miami was 12/24/89 vs. Kansas City (27-24 win by Chiefs): 40° and clear.

## **WARMEST GAMES**

DATE	TEAM	W/L	SCORE	TEMPERATURE- CONDITIONS
9/8/96	at Arizona	W	38-10	101°, night and dry
10/9/88	at L.A. Raiders	W	24-14	96°, clear and dry
9/3/95	N.Y. JETS	W	52-14	94°, mostly sunny
10/9/66	at Oakland	L	10-21	93°, sunny
8/19/83	*at Washington	W	38-7	93°, fair and muggy
9/1/96	NEW ENGLAND	W	24-10	93°, mostly sunny
9/17/72	at Kansas City	W	20-10	91°, sunny
9/24/89	N.Y. JETS	L	33-40	91°, partly sunny
9/18/95	PITTSBURGH	W	23-10	91°, partly cloudy
9/28/80	NEW ORLEANS	W	21-16	90°, partly cloudy
9/4/83	at Buffalo	W	12-0	90°, sunny
9/14/86	INDIANAPOLIS	W	30-10	90°, sunny

<sup>\*</sup>Preseason Game

#### DOLPHINS IN THE HALL OF FAME



## DON SHULA

#### **HEAD COACH**

INDUCTED: 1997 // BORN: 1/4/30 // COLLEGE: JOHN CARROLL PLAYER: 1951-57 // ASSISTANT COACH: 1960-62 HEAD COACH: 1963-95 // DOLPHINS HEAD COACH: 1970-95 PRESENTED INTO HALL BY: DAVID AND MIKE SHULA

On July 26, 1997, Don Shula capped an illustrious career when he was inducted into the Pro Football Hall of Fame in Canton, Ohio, following his election into that shrine on Jan. 25, 1997, his first year of eligibility. Shula's unanimous election to the Hall was the ultimate honor in a career full of record-setting accomplishments.

For the past 22 years, Shula has served as Vice Chairman of the Miami Dolphins, having been named to that position on Jan. 5, 1996. This year marks his 48th season with the Dolphins, a tenure that started when he was named head coach of the club in 1970. He was enshrined on the Dolphin Honor Roll at Hard Rock Stadium on Nov. 25, 1996, and was inducted in the Dolphins Walk of Fame on Dec. 4, 2011.

Shula's record as head coach of the Dolphins (1970-95) and before that as head coach of the Baltimore Colts (1963-69) is unmatched in National Football League history. In 1995, he concluded his 33rd season as an NFL head coach and his 26th season as head coach of the Dolphins. He owns a career record of 347-173-6 (.665), including a regular season mark of 328-156-6 (.676), and is the winningest coach in NFL history. On Nov. 14, 1993 in Philadelphia, when the Dolphins defeated the Philadelphia Eagles 19-14, Shula won his 325th career game, moving him past the immortal George Halas (324-151-31) and setting an NFL record for most career victories, a mark once thought to be unreachable. Shula's 328 regular season wins also is an NFL record, surpassing Halas' former NFL mark of 318 regular season victories. Shula and Halas are the only NFL coaches to win 300 or more career games, as Shula recorded his 300th career win on September 22, 1991, with a 16-13 triumph over Green Bay in just his 29th year as an NFL head coach, as compared to 36 seasons for Halas to accomblish that feat.

In addition, Shula won Super Bowl titles in 1972 and 1973, one of only six coaches in NFL history to win consecutive Super Bowls. His 1972 team went 17-0, recording the only undefeated season in NFL annals. He is one of only two coaches (along with New England's Bill Belichick) to appear in six or more Super Bowls, and is one of only two coaches (along with Buffalo's Marv Levy) to reach the Super Bowl three straight seasons (1971-73). He also advanced to the Super Bowl with the Dolphins in 1982 and 1984, as well as in 1968 as head coach of the Baltimore Colts.

A remarkable 20 times in 33 seasons, Shula's teams reached the playoffs. His teams won at least 10 games 21 times in those 33 years, and he suffered only two losing seasons (6-8 in 1976 and 6-10 in 1988) in that span. He averaged more than 10 wins per season in his career (347 wins in 33 years as a head coach), and he was the youngest coach to win 100, 200 and 300 games.

During Shula's tenure with the Dolphins, from the time he replaced George Wilson on Feb. 18, 1970 to become the franchise's second-ever head coach through his final season in 1995, his winning percentage of .658 (257-133-2) during that time was the best record in all of professional sports. The Dolphins either won or shared first place in the AFC East 15 times in the 26 years under Shula, and reached the playoffs 16 times. His ultimate achievement was the NFL's only unbeaten, untied record of 17-0 in 1972, capped by a 14-7 win over the Washington Redskins in Super Bowl VII. He won a second consecutive Super Bowl title in 1973, defeating the Minnesota Vikings 24-7 in Super Bowl VIII, and compiled an overall record of 32-2 in those back-to-back seasons, a two-year mark that has yet to be surpassed.

Before joining the Dolphins, Shula spent seven years (1963-69) as head coach of the Colts. In that span he compiled a record of 73-26-4 (.728) and advanced to the playoffs four times,

including two appearances in the NFL Championship Game, in 1964 and 1968 after 12-2 and 13-1 campaigns, respectively. He became the youngest head coach (33 years old) in the history of the NFL when he was named the Colts' head coach in 1963.

Shula succeeded Weeb Ewbank as head coach in Baltimore after serving three years (1960-62) as defensive coordinator of the Detroit Lions, with the team going 26-13-1 in that period. Shula entered the coaching ranks with an assistant's job at Virginia (1958) and

Kentucky (1959) before joining the Lions.

Shula broke into the NFL as the lone rookie on Coach Paul Brown's defending NFL champion Cleveland Browns in 1951. He was involved in the largest trade in modern NFL history, a 15-player deal with Baltimore in 1953, and Shula played four seasons with the Colts (1953-56) and one season at Washington (1957) at right cornerback. He had 21 career interceptions for 247 yards in seven seasons. In college, he was a running back at John Carroll University in Cleveland, and in 1950 he gained 125 yards when the Blue Streaks upset Syracuse, 21-15.

Shula also contributed to the growth of the NFL off the field by serving from 1975 though 1995 (including the last two years in that span as co-chairman along with George Young of the New York Giants) on the league's influential Competition Committee, which evaluates and recommends changes in playing rules to make the game more open and exciting, and to

improve player safety.

In addition to his own election to the Pro Football Hall of Fame, Shula was selected to present five other members for induction into the Hall (Larry Csonka, Bob Griese, Jim Langer, Larry Little and Dwight Stephenson), including two (Csonka and Langer) on the same day. Shula is one of three individuals (along with Al Davis and Edward DeBartolo) to present five or more inductees into the Hall.

Shula was further honored on Jan. 31, 2010, when NFL Commissioner Roger Goodell announced the establishment of a new league award – "The Don Shula NFL High School Coach of the Year Award" – which honors high school football coaches that display the integrity, achievement and leadership that Coach Shula exemplified throughout his NFL career. The Don Shula Award winner is recognized at the Super Bowl and receives \$10,000 and his high school football program is awarded \$15,000.

In addition, on that same day the Dolphins unveiled the "Perfect Moment in Time" statue in honor of Coach Shula. The 10-foot sculpture depicts Coach Shula raised upon the shoulders of two players, Nick Buoniconti and Al Jenkins, and captures the perfect moment in time immediately after the Dolphins completed their undefeated season in 1972. The statue adorns the entrance of the Dolphins' corporate headquarters at Hard Rock Stadium, and that office bears the address of "347 Don Shula Drive" to reflect the total number of victories Shula amassed during his career.

Along with his football responsibilities, Shula always has given considerable time, plus financial and emotional support, to many area charities. The Don Shula Foundation, formed primarily to assist breast cancer research, was established as a tribute to his late wife, Dorothy. Shula also has been active in the American Cancer Society, March of Dimes, American Red

Cross, the United Way and Catholic Charities.

A member of the Class of 1951 at John Carroll, Shula helps fund a \$1 million chair in the University's Department of Philosophy. On September 27, 2003, John Carroll University showed its appreciation for Shula's support of the school by naming its new stadium Don Shula Stadium. Shula also has received honorary doctorate degrees from John Carroll, St. Thomas University, the University of Miami and Florida Atlantic University.

Because of his success on the football field and his long-time civic and charitable service, Shula has received countless prestigious awards recognizing his contributions, including the 1993 Sports Illustrated Sportsman of the Year Award and the 1994 Horatio Alger Award. In addition, along with Ken Blanchard, in 1995 Shula co-authored "Everyone's A Coach," a highly acclaimed book that outlines the application of their managerial philosophies for business and personal success. Shula personifies those business principles himself, serving as an equity partner in two highly successful undertakings, Shula Enterprises, Inc. along with Don Shula's Steakhouse, LLLP. At age 82, Shula started a hamburger chain, "Shula Burger," and has opened 10 stores in the past four years under that umbrella with five more planned in Miami.

Shula's oldest son, David, 58, and his wife, Leslie, have three sons, Danny, Christopher and Matthew. David served as the head coach of the Cincinnati Bengals from 1992-96, and when Don Shula's Dolphins played David Shula's Bengals on October 2, 1994 and October 1, 1995, both at Cincinnati's Riverfront Stadium, it marked the only two times in the history of professional sports that a father and son faced each other as head coaches. David currently is the National Brand Ambassador for Don Shula Steakhouse, Inc. His son, Chris, is an assistant linebackers coach for the Los Angeles Rams, becoming a third-generation Shula to coach in the NFL, following his father and grandfather.

Shula's other son, Mike, 52, currently is in his fifth season as offensive coordinator for the Carolina Panthers after serving the previous two years as the team's quarterbacks coach. He joined the Panthers after serving four years as the QB coach of the Jacksonville Jaguars (2007-10). He spent four seasons (2003-06) as the head coach at the University of Alabama and led the Crimson Tide to a Cotton Bowl win and a 10-2 record in 2005. He had rejoined the Dolphins' staff as quarterbacks coach in 2000 after serving the four previous seasons as the offensive coordinator of the Tampa Bay Buccaneers; he also spent the 1991-92 seasons as a coaches' assistant under his father in Miami. Mike and his wife, Shari, have three daughters, Samantha, Brooke and Ryan.

Mike and David Shula presented their father for induction into the Pro Football Hall of Fame in 1997, becoming the first pair ever to present a Hall of Famer for induction.

Shula's oldest daughter, Donna, has five children, Alex, Lindsey, Tyler, and twins Calvin and Carly. Another daughter, Sharon, resides in New York, while youngest daughter, Annie, lives and works in Broward County.

Shula and his wife, Mary Anne, who is president and CEO of Shula Steak Houses, LLLP, reside in Miami Beach and continue to be very active in charitable and community affairs. They visited U.S. soldiers stationed in Iraq and Afghanistan as part of a USO tour to raise troop morale. They were married on Oct. 15, 1993, and their family together now includes eight children, 16 grandchildren and two great-grandchildren.

	DON SHU	JLA'S (	CAREE	R REC	ORD			
YEAR TEAM	w	L	т	PCT.	FII	NISH		
1963 Baltimo	ore 8	6	0	.571	3rc	d, NFL V	Vest C	Conf.
1964* Baltimo	ore 12	2	0	.857	1st	, NFL W	est C	onf.
1965 Baltimo	ore 10	3	1	.750	T-1	st, NFL	West	Conf.
1966 Baltimo	ore 9	5	0	.643		d, NFL V		
1967 Baltimo	ore 11	1	2	.857	T-1	lst, NFL	Coas	tal
1968* Baltimo	ore 13	1	0	.929	1st	, NFL C	oasta	
1969 Baltimo	ore 8	5	1	.607	2n	d, NFL (	Coasta	al
1970 Miami	10	4	0	.714	2n	d, AFC E	East	
1971* Miami	10	3	1	.750	1st	, AFC E	ast	
1972** Miami	14	0	0	1.000	1st	, AFC E	ast	
1973** Miami	12	2	0	.857	1st	, AFC E	ast	
1974 Miami	11	3	0	.786	1st	, AFC E	ast	
1975 Miami	10	4	0	.714	T-1	st, AFC	East	
1976 Miami	6	8	0	.429	3rc	d, AFC E	ast	
1977 Miami	10	4	0	.714	T-1	Ist, AFC	East	
1978 Miami	11	5	0	.688	T-1	Ist, AFC	East	
1979 Miami	10	6	0	.625	1st	, AFC E	ast	
1980 Miami	8	8	0	.500	3rc	d, AFC E	ast	
1981 Miami	11	4	1	.719	1st	, AFC E	ast	
1982* Miami	7	2	0	.777	1st	, AFC E	ast	
1983 Miami	12	4	0	.750	1st	, AFC E	ast	
1984* Miami	14	2	0	.875	1st	, AFC E	ast	
1985 Miami	12	4	0	.750	1st	, AFC E	ast	
1986 Miami	8	8	0	.500	3rc	d, AFC E	ast	
1987 Miami	8	7	0	.533	T-2	2nd, AFC	C East	:
1988 Miami	6	10	0	.375		n, AFC E		
1989 Miami	8	8	0	.500	T-2	2nd, AF0	C East	
1990 Miami	12	4	0	.750		d, AFC E		
1991 Miami	8	8	0	.500	T-2	2nd, AFC	C East	
1992 Miami	11	5	0	.688	1st	t, AFC E	ast	
1993 Miami	9	7	0	.563		d, AFC E		
1994 Miami	10	6	0	.625		t, AFC E		
1995 Miami	9	7	0	.563	T-2	2nd, AFC	C East	
*NFL runner-up	**NFL C	hampion						
		REGUI	AR SEA			ALL GA	MES	
	W	L	T	PCT.	W	L	T	PCT.
Baltimore Totals		23	4	.745	73	26	4	.728
Miami Totals		133	2	.658	274	147	2	.650
33-YEAR TOTALS	328	156	6	.676	347	173	6	.665

#### NFL'S TOP 20 COACHES (based on career wins) REGULAR SEASON **CAREER** COACH **YEARS TEAMS** PCT. W T PCT. т .676 **DON SHULA** 33 COLTS. DOLPHINS 328 156 347 173 .665 George Halas 40 **Bears** 318 148 31 .671 324 151 31 .671 Tom Landry 29 Cowboys 250 162 6 .605 270 178 .601 6 Bill Belichick 22 Browns, Patriots 237 115 0 .673 263 125 0 .678 Curly Lambeau 33 Packers, Cardinals 226 132 22 .623 229 134 22 .623 Redskins Steelers Chuck Noll 23 193 148 .563 209 156 .572 M. Schottenheimer 21 Browns, Chiefs, Redskins, 200 .613 139 .596 126 205 1 Chargers Dan Reeves 23 Broncos, Giants, Falcons 190 165 2 .535 201 174 2 .536 Chuck Knox 22 Rams, Bills, 147 1 .558 193 158 .550 186 1 Seahawks Andy Reid 18 Eagles, Chiefs .602 1 593 173 114 1 184 126 .569 Bill Parcells 19 Giants, Patriots, Jets, 130 183 138 .570 172 1 1 Cowboys Tom Coughlin 20 Jaguars, Giants 170 150 0 .531 182 157 0 .537 Mike Shanahan 20 Raiders, Broncos, 170 .552 178 144 .553 138 0 Redskins .512 .510 Jeff Fisher 22 Oilers/Titans, Rams 173 165 178 171 1 Mike Holmgren .588 17 Packers, Seahawks .592 174 161 111 0 122 0 Joe Gibbs 16 Redskins 154 94 0 .621 171 101 0 .629 Paul Brown 21 Browns, Bengals 166 100 6 .621 170 108 6 .609 Bud Grant 18 Vikings 158 96 5 .620 168 108 5 .607 Bill Cowher 15 Steelers 149 90 1 .623 161 99 1 .619

#### **DON SHULA'S MILESTONES**

143 113

.558

0

154

120 0 .562

Don Shula passed the immortal George Halas to become the winningest coach in NFL history when he registered victory number 325 in Miami's 19-14 win at Philadelphia on Nov. 14, 1993. Shula concluded coaching with a career record of 347-173-6 (.665). On Dec. 25, 1994, in Miami's 27-20 win over Detroit, Shula won the 319th regular season game of his career and broke the NFL record for most regular season coaching wins by Halas (318 wins). Shula owned a 328-156-6 (.676) regular season record. In 1991, Shula joined Halas (324 wins) as the only NFL coaches with 300 or more career wins. Shula accomplished his milestone 300th career win with a 16-13 triumph over the Green Bay Packers on Sept. 22, 1991. Shula won the 300th regular-season game of his coaching career with a 16-13 overtime win at New England on Dec. 27, 1992.

Shula added another historic career milestone in Miami's 30-7 win over the Buffalo

#### CAREER NFL WINS

Bills on Sept. 16, 1990, as he recorded his 200th regular season victory since joining the Dolphins in 1970. Shula joined Hall of Fame coaches Curly Lambeau (Green Bay), George Halas (Chicago) and Tom Landry (Dallas) as the only NFL coaches to earn 200 or more

	OPPONENT	SCORE	DATE	OPPOSING HEAD COACH
1	at San Francisco	20-14	9/22/63	Red Hickey
50	New Orleans	30-10	12/10/67	Tom Fears
100	San Diego	24-10	10/15/72	Harland Svare
150	N.Y. Jets	16-0	9/26/76	Lou Holtz
200	at New England	30-27 (OT)	11/8/81	Ron Erhardt
250	at Buffalo	23-14	11/24/85	Hank Bullough
300	Green Bay	16-13	9/22/91	Lindy Infante
324	Kansas City	30-10	10/31/93	Marty Schottenheimer
325	at Philadelphia	19-14	11/14/93	Rich Kotite
347	at St. Louis	41-22	12/24/95	Rich Brooks

regular season wins with one NFL club.

17

Chiefs, Bills

Marv Levy

#### **DON SHULA'S MILESTONES (Continued)**

#### **REGULAR-SEASON NFL WINS**


REGULAR SEASON WIN NO.	OPPONENT	SCORE	DATE	OPPOSING HEAD COACH
1	at San Francisco	20-14	9/22/63	Red Hickey
50	New Orleans	30-10	12/10/67	Tom Fears
100	New England	52-0	11/12/72	Phil Bengtson
150	at N.Y. Jets	14-10	11/6/77	Walt Michaels
200	Buffalo	27-10	12/27/82	Chuck Knox
250	Pittsburgh	35-24	11/1/87	Chuck Noll
300	at New England	16-13(OT)	12/27/92	Dick MacPherson
318	Kansas City	45-28	12/12/94	Marty Schottenheimer
319	Detroit	27-20	12/25/94	Wayne Fontes
328	at St. Louis	41-22	12/24/95	Rich Brooks

#### **REGULAR-SEASON WINS WITH DOLPHINS**

REGULAR SEASON WIN NO.	OPPONENT	SCORE	DATE	OPPOSING HEAD COACH
1	at Houston	20-10	9/27/70	Wally Lemm
50	Kansas City	9-3	10/20/74	Hank Stram
100	Green Bay	27-7	10/28/79	Bart Starr
150	at New England	44-24	10/21/84	Ron Meyer
200	Buffalo	30-7	9/16/90	Mary Levy
250	at New England	20-3	9/10/95	Bill Parcells

#### REGULAR-SEASON GAMES AS NFL COACH

REGULAR- SEASON GAME NO.	OPPONENT	SCORE	DATE	OPPOSING HEAD COACH
1	N.Y. Giants	28-37	9/15/63	Allie Sherman
50	Washington	37-10	11/6/66	Otto Graham
100	at Houston	20-10	9/27/70	Wally Lemm
150	Kansas City	9- 3	10/20/74	Hank Stram
200	Buffalo	31-14	12/17/77	Jim Ringo
250	Pittsburgh	30-10	9/10/81	Chuck Noll
300	at San Diego	28-34	11/18/84	Don Coryell
350	at Philadelphia	28-10	12/13/87	Buddy Ryan
400	New England	17-10	10/18/90	Rod Rust
450	at N.Y. Jets	10-27	11/7/93	Bruce Coslet



# 85 // LB NICK BUONICONTI

INDUCTED: 2001 // BORN: 1/15/40 // COLLEGE: NOTRE DAME '62 NFL: 1962-76 // DOLPHINS: 1969-76 PRESENTED INTO HALL BY: MARC BUONICONTI

Nick Buoniconti, the driving force of the Dolphins' famed "No-Name Defense," inspired his teammates with his outstanding play and fiery leadership. During his seven years with the Dolphins, the team advanced to three straight Super Bowls (1971-73) and won twice (1972, 1973), with one of those wins coming after their unparalleled undefeated season in 1972. Buoniconti was only 5-11 and 220 pounds and was considered to be too small to play middle linebacker. However, as many coaches noted, he always "played bigger than his size" during a stellar 14-year career with the Dolphins and the Boston Patriots.

Until Jason Taylor was elected in 2017, Buoniconti was the only member of the Dolphins defense to be elected to the Hall of Fame. He joined the team in 1969 after playing seven seasons with the Patriots. During his tenure with the Dolphins, he was honored as the team's Most Valuable Player three times (1969, 1970, 1973), named to the AFL All-Star game in 1969 and was selected to two Pro Bowls (1973, 1974) following the merger of the two leagues. In 1990, he was voted as a linebacker on the Dolphins' Silver Anniversary all-time team, and on Nov. 18, 1991, he was enshrined on the Dolphins Honor Roll at Hard Rock Stadium. He also was a charter inductee in the Dolphins' Walk of Fame on Dec. 4, 2011 and was voted as one of the Dolphins' all-time top 50 players, as part of the franchise's 50th season celebration in 2015.

Before joining the Dolphins, Buoniconti helped the Patriots capture the 1963 AFL Eastern Division title, and he played in five AFL All-Star games. Overall in his 14-year career, he played in 183 games and recorded 32 career interceptions. He was named to the All-Time AFL team in 1970, and overall was named a first team All-AFL/AFC choice eight times.

A native of Springfield, Massachusetts, Buoniconti had an outstanding collegiate career at Notre Dame. Following his retirement from the Dolphins, he and his son, Marc, were the driving forces behind the establishment of the Miami Project to Cure Paralysis, one of the world's leading research and treatment centers for spinal cord injuries.

Buoniconti was elected to the Hall of Fame in 2001 after being named for the first time that year as a nominee from the pre-1976 era by the Hall's Seniors Committee.

	NICK BUONICONTI'S CAREER STATISTICS											
YEAR	TEAM	GP	TACK.	ASST.	TOTAL	FUM. REC.	INT.	YDS.	AVG.	TD		
1962	Boston	14	NA	NA	NA	NA	2	3	1.5	0		
1963	Boston	14	NA	NA	NA	NA	3	42	14.0	0		
1964	Boston	14	NA	NA	NA	NA	5	75	15.0	0		
1965	Boston	14	NA	NA	NA	NA	3	31	10.3	0		
1966	Boston	14	NA	NA	NA	NA	4	43	10.8	0		
1967	Boston	13	NA	NA	NA	NA	4	7	1.8	0		
1968	Boston	8	NA	NA	NA	NA	3	22	7.3	0		
1969	Miami	13	79	35	114	1	3	27	9.0	0		
1970	Miami	14	96	49	145	0	0	0	0.0	0		
1971	Miami	14	86	40	126	0	1	16	16.0	0		
1972	Miami	14	72	74	146	0	2	17	8.5	0		
1973	Miami	13	91	71	162	2	0	0	0.0	0		
1974	Miami	13	51	49	100	0	2	29	14.5	0		
1975	Miami				INJURED	RESERVE	Ξ					
1976	Miami	11	32	38	70	0	0	0	0.0	0		
	AR TOTALS I TOTALS	183 92	NA 507	NA 356	NA 863	3 3	32 8	312 89	9.8 11.1	0		

#### **ADDITIONAL STATS**


Sacks: 2 in 1969, 1 in 1971, 1 in 1972, 1 in 1973, 1 in 1976

Touchdowns: 1 fumble recovery in 1973 Kickoff Returns: 1 for 8 yards in 1962 Blocked Kicks: 1 PAT in 1976

#### **DOLPHINS COACHING LONGEVITY**

In 2007, former Dolphins secondary coach Mel Phillips wrapped up an impressive 23-year stint as an assistant on the team's coaching staff, a span which began in 1985. Over this time, Phillips served under six of the first seven head coaches in team history. Phillips' 23-year tenure with the club is the second-longest among assistant coaches in team history and third overall, including head coaches.

, , , , , , , , , , , , , , , , , , , ,		
COACH	NO.	YEARS
Don Shula, Head Coach	26	1970-95
Carl Tasseff, Assistant	24	1970-93
Mel Phillips, Assistant	23	1985-07
Tom Keane, Assistant	20	1966-85
John Sandusky, Assistant	19	1976-94
-		




# 39 // FB LARRY CSONKA

INDUCTED: 1987 // BORN: 12/25/46 // COLLEGE: SYRACUSE '68 NFL: 1968-74, 1976-79 // DOLPHINS: 1968-74, 1979 PRESENTED INTO HALL BY: DON SHULA

Larry Csonka ranks as the Dolphins' all-time leading rusher with 1,506 carries for 6,737 yards (4.5 avg.) and 53 touchdowns. A five-time Pro Bowl selection, he put together three consecutive 1,000-yard seasons (1971-73) as Miami advanced to the Super Bowl each year. Csonka shined in those three Super Bowls, averaging 6.3 yards a carry and going over 100 yards rushing in two of them. Originally drafted in the first round out of Syracuse in 1968, he was named the MVP of Super Bowl VIII after carrying 33 times for 145 yards (4.4 avg.) and two touchdowns as the Dolphins steamrolled the Minnesota Vikings, 24-7, for their second straight NFL title. Called a "modern-day Bronko Nagurski" by Dolphins coach Don Shula, "Zonk" also played three seasons with the N.Y. Giants (1976-78) and one year with the Memphis Southmen of the World Football League (1975). His career rushing totals in the NFL when he retired following the 1979 season are: 1,891 carries for 8,081 yards (4.3 avg.) and 64 touchdowns. At the time of his retirement, he ranked No. 5 in NFL history for most total rushing attempts and sixth for most career rushing yards and rushing touchdowns. He was elected to the Hall of Fame in his second year of eligibility. In 1990, he also was voted the fullback on the Dolphins' Silver Anniversary all-time team and was named as a running back on the Super Bowl Silver Anniversary all-time team. On Nov. 19, 1990, he was enshrined on the Dolphins Honor Roll at Hard Rock Stadium. Csonka was further honored when his number 39 was retired by the team during halftime ceremonies on Dec. 9, 2002, becoming the third Dolphin to have his number retired. He also was a charter inductee in the Dolphins' Walk of Fame on Dec. 4, 2011 and was voted as one of the Dolphins' all-time top 50 players, as part of the franchise's 50th season celebration in 2015.

	LARRY CSONKA'S CAREER STATISTICS										
				RUS	HING				RECEIN	VING	
YEAR	TEAM	G-S	ATT.	YDS.	AVG.	LG	TD	NO.	YDS.	LG	TD
1968	Miami	11-11	138	540	3.9	40	6	11	118	65	1
1969	Miami	11-11	131	566	4.3	54t	2	21	183	42	1
1970	Miami	14-14	193	874	4.5	53	6	11	94	54	0
1971	Miami	14-14	195	1051	5.4	28	7	13	113	25	1
1972	Miami	14-14	213	1117	5.2	45	6	5	48	14	0
1973	Miami	14-14	219	1003	4.6	25	5	7	22	9	0
1974	Miami	12-12	197	749	3.8	24	9	7	35	11	0
1975	Memphis*	7-NA	99	421	4.3	_	1	5	54	_	1
1976	N.Y. Giants	12-12	160	569	3.6	13	4	6	39	14	0
1977	N.Y. Giants	14-14	134	464	3.5	15	1	2	20	12	0
1978	N.Y. Giants	14-13	91	311	3.4	12	6	7	73	23	0
1979	Miami	16-16	220	837	3.8	22	12	16	75	18	1
MIAN	II TOTALS	106-106	1506	6737	4.5	54t	53	91	688	65	4
_	TS TOTALS	40-39	385	1344	3.5	15	11	15	132	23	0
	OTALS	146-145	1891	8081	4.3	54t	64	106	820	65	4
PLAY	OFFS	12-12	225	891	4.0	49	9	4	26	16	1
*stats v	vith WFL Memph	nis not include	ed in caree	r totals							



# 12 // QB

## BOB GRIESE

INDUCTED: 1990 // BORN: 2/3/45 // COLLEGE: PURDUE '67 NFL: 1967-80 // DOLPHINS: 1967-80 PRESENTED INTO HALL BY: DON SHULA

He was unquestionably the "thinking man's quarterback." Bob Griese, renowned for his poised leadership and ingenious play-calling, sustained the Dolphins offense with a flair for winning from 1967-80.


The bespectacled quarterback became the 14th passer in the NFL's exclusive 25,000-yard club in 1980. On the same day he reached that milestone, he suffered a shoulder injury which ultimately forced his retirement on June 25, 1981. His No. 12 jersey became the first in Dolphins history to be retired, on May 6, 1982, in ceremonies at the team's annual awards banquet. In 1990 he was also voted the quarterback on the Dolphins' Silver Anniversary alltime team, and on Nov. 19, 1990, he was enshrined on the Dolphins Honor Roll at Hard Rock Stadium. He also was a charter inductee in the Dolphins' Walk of Fame on Dec. 4, 2011. On June 16, 2015, a street next to Griese's high school stadium in Evansville, Indiana, was renamed "Bob Griese Pass" in his honor. And in 2015, he was voted as one of the Dolphins' all-time top 50 players, as part of the franchise's 50th season celebration.

Including playoffs, he had a .681 winning percentage (88-41-1) under Coach Don Shula. "Cornerstone of the franchise," Dolphins founder Joe Robbie called him. He was a consensus All-Pro quarterback in 1971 and 1977, made six appearances in the Pro Bowl and was voted the team's Most Valuable Player six times by South Florida media.

After becoming eligible for induction into the Hall of Fame in 1985, Griese was named as a finalist all five years before being elected to the Hall of Fame in 1990.

"He's probably the most unselfish guy I've ever been around," Shula said. "He got as much of a thrill calling the right running play for a touchdown as he did connecting on a bomb. That's just his makeup."

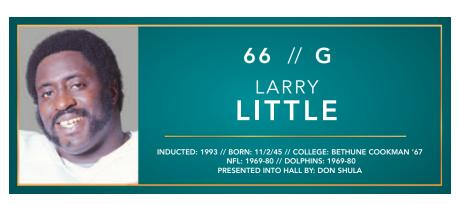
	BOB GRIESE'S CAREER STATISTICS									
YEAR	TEAM	G-S	ATT.	СОМР.	YDS.	PCT.	TD	INT.	LG	TKLD.
1967	Miami	12-10	331	166	2005	50.2	15	18	68t	25/240
1968	Miami	13-13	355	186	2473	52.4	21	16	50t	43/372
1969	Miami	9-9	252	121	1695	48.0	10	16	53t	33/289
1970	Miami	14-14	245	142	2019	58.0	12	17	54t	31/282
1971	Miami	14-13	263	145	2089	55.1	19	9	86t	23/248
1972	Miami	6-5	97	53	638	54.6	4	4	39	7/45
1973	Miami	13-13	218	116	1422	53.2	17	8	46	11/75
1974	Miami	13-13	253	152	1968	60.1	16	15	54	27/202
1975	Miami	10-10	191	118	1693	61.8	14	13	79t	16/131
1976	Miami	13-13	272	162	2097	59.6	11	12	47t	30/266
1977	Miami	14-14	307	180	2252	58.6	22	13	73t	36/303
1978	Miami	11-9	235	148	1791	63.0	11	11	63t	18/165
1979	Miami	14-12	310	176	2160	56.8	14	16	51	26/223
1980	Miami	5-3	100	61	790	61.0	6	4	54	9/89
TOTALS		161-151	3429	1926	25092	56.2	192	172		335/2930
PLAYOF	FS	12-11	208	112	1467	53.8	10	12	75t	15/152



# 62 // C JIM LANGER

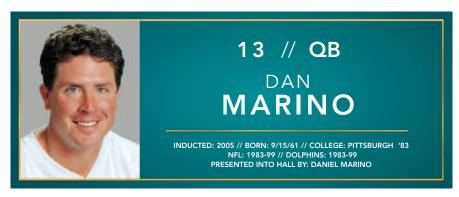
INDUCTED: 1987 // BORN: 5/16/48 // COLLEGE: SOUTH DAKOTA STATE '70 NFL: 1970-81 // DOLPHINS: 1970-79 PRESENTED INTO HALL BY: DON SHULA

Jim Langer was the anchor of the Miami offensive line during the Dolphins' championship years of the 1970s. Coming out of South Dakota State in 1970, he was signed as a free agent by Cleveland but was released on the final cut. Langer was picked up on waivers by the Dolphins and, after spending most of the year on the taxi squad, played in the final five games of 1970, mainly on special teams. After serving as a backup at center the following season, he won the starting job in 1972, which he would hold until sidelined with a knee injury in 1979. A consensus All-Pro from 1973-77, Langer was a six-time Pro Bowl selection (five times as a starter). Over a 10year period from 1970-79, he played in 128 straight games. He also made 109 consecutive starts between 1972-79. Voted the team's Most Valuable Player by South Florida media in 1975, Langer also holds the distinction of having played every offensive down in the Dolphins' perfect 1972 season. Wanting to spend the final years of his career near his Royalton, Minn. home, at his own request, Langer was traded to the Minnesota Vikings in 1980, where he played for two seasons (1980-81). He was elected to the Hall of Fame in his first year of eligibility. In addition, on Nov. 19, 1990, he was enshrined on the Dolphins Honor Roll at Hard Rock Stadium. He also was a charter inductee in the Dolphins' Walk of Fame on Dec. 4, 2011 and was voted as one of the Dolphins' all-time top 50 players, as part of the franchise's 50th season celebration in 2015.



A rumbling giant in the Dolphins' trenches for 12 seasons, Larry Little's very presence in leading a sweep was an intimidating force in a Miami running attack which led the NFL during the 1970s at 2,372 yards per season. Coming out of Bethune-Cookman in 1967, Little entered the NFL as an undrafted free agent with the San Diego Chargers for a \$750 bonus. He was traded to the Dolphins on July 2, 1969, in exchange for Miami cornerback Mack Lamb, a former high school teammate. After having started just four games during his two seasons with the Chargers, Little emerged with the Dolphins and played in 158 regular season games with 152 starting assignments. He also started 12 playoff games for Miami and was a key ingredient of the Dolphins' back-to-back Super Bowl championship teams of 1972 and '73. Little earned All-Pro honors six times (1971-75 and 1977) and was a Pro Bowl selection on four occasions (1971-74). He was the first player in league history to be named as AFC Offensive Lineman of the Year three straight seasons (1970-72) by the NFL Players' Association. Little, who anchored the offensive line which helped set a then-NFL record with 2,960 rushing yards during the Dolphins' "perfect

season" in 1972, was named by the National 1,000-Yard Club as the league's Outstanding Blocker for the '72 campaign. A native Floridian, Little was the first Dolphins player inducted into the Florida Sports Hall of Fame, on March 6, 1978. In 1990, he was voted as a guard on the Dolphins' Silver Anniversary all-time team. Little was elected into the Hall of Fame in his eighth year of eligibility after having been a finalist on three occasions. On Dec. 13, 1993, he was enshrined on the Dolphins Honor Roll at Hard Rock Stadium and was a charter inductee in the Dolphins' Walk of Fame on Dec. 4, 2011. He was voted as one of the Dolphins' all-time top 50 players, as part of the franchise's 50th season celebration in 2015.



Elected to the Pro Football Hall of Fame on Feb. 5, 2005 and enshrined on Aug. 7, 2005  $\dots$ Others included in the Class of 2005 were Steve Young, Benny Friedman and Fritz Pollard ... Marino's No. 13 jersey became the second Dolphins uniform number to be retired, on Sunday, Sept. 17, 2000, at halftime of the Dolphins-Baltimore Ravens game at Hard Rock Stadium ... He was also inducted into the Dolphins Honor Roll on that date ... The only other Dolphins player to wear No. 13 was safety Jake Scott, who wore that number from 1970 through 1975 ... Was a charter inductee in the Dolphins' Walk of Fame on Dec. 4, 2011 ... In 2015 was voted as one of the Dolphins' all-time top 50 players, as part of the franchise's 50th season celebration ... He announced his retirement on March 13, 2000 ... Marino ranks among the NFL's all-time top ranked passers ... In his 17-year career, Marino played in 242 games (240 starts) and he was 4,967 of 8,358 (59.4 percent) for 61,361 yards, 420 touchdowns and 252 interceptions for an 86.4 passing efficiency rating, which ranked fourth among the alltime passing leaders when he retired ... At the time of his retirement, Marino held 25 regular season NFL records and was tied for five others ... He also held 38 regular season Dolphins records (50, including playoffs) and was tied for six others (eight, including playoffs) ... Currently, Marino holds 28 Dolphins regular season team records (40 overall, including playoffs) and is tied for two others (three, including playoffs) ...

AMONG NFL LEADERS: With a career passing efficiency of 86.4, Marino ranked No. 4 on the all-time list of passers at the time of his retirement ... He currently ranks 25th on that list ... Marino also is among the winningest quarterbacks in NFL regular season history, ranking No. 5 in all time regular season victories as a starter:

MOST ALL-TIME VICTORIES BY NFL STARTING QUARTERBACKS									
(Regular Season)									
		NFL							
PLAYER	TEAMS	SEASONS	W-L-T	PCT.					
<ol> <li>Peyton Manning</li> </ol>	Indianapolis, Denver	17	186-79-0	.702					
<ol><li>Brett Favre</li></ol>	Atlanta, Green Bay, N.Y. Jets, Minnesot	a 20	186-112-0	.624					
<ol><li>Tom Brady</li></ol>	New England	17	183-52-0	.779					
4. John Elway	Denver	16	148-82-1	.643					
5. DAN MARINO	MIAMI	17	147-93-0	.613					

In his career, with 8,358 attempts, Marino ranks third in NFL history in pass attempts ... With 4,967 pass completions, Marino ranks fifth in NFL history in completions ... With 61,361 yards passing, Marino ranks fifth in NFL history in total yards passing ... With 420 touchdown

passes, Marino ranks fifth in NFL history in touchdown passes ... He broke Fran Tarkenton's NFL records in all four categories ...

YARDAGE: Marino's 61,361 yards passing ranks fifth on the NFL's all-time career passing yardage list ... On Nov. 12, 1995 vs. New England, with a 9-yard completion to Irving Fryar in the first quarter, Marino passed Fran Tarkenton (47,003 career passing yards), breaking Tarkenton's NFL record for most career passing yards and moving into first place on the NFL all-time career passing yardage list:

NFL CAREER PASSING YARDAGE LEADERS									
1. Peyton Manning	(17) (20) (16) (17) (17) (16) (17) (13) (18) (13)	11. Vinny Testaverde       .46,233         *12. Philip Rivers       .45,833         13. Drew Bledsoe       .44,611         *14. Carson Palmer       .44,269         15. Dan Fouts       .43,040         16. Kerry Collins       .40,922         17. Joe Montana       .40,551         18. Johnny Unitas       .40,239         19. Dave Krieg       .38,151         20. Boomer Esiason       .37,920         * - Active players in 2016	(21) (13) (14) (14) (15) (17) (15) (18) (19) (14)						

Marino reached the 40,000 and 30,000 yards passing plateaus faster than any quarterback in NFL history ... In 1984, Marino set an NFL record for most yards passing in a single season with 5,084 yards ... He broke the former record of 4,802 yards passing, which was set by Dan Fouts of the San Diego Chargers in 1981 ... Marino's record was broken by Drew Brees of the New Orleans Saints in 2011 (5,576 yards passing) ... Marino, Brees (five times; 2008, 2011-13, 2016), Peyton Manning (2013), Aaron Rodgers (2011) and Matthew Stafford (2011) are the only quarterbacks in NFL history to throw for 5,000 or more yards ... Marino led the NFL in passing yards during a season five times, having accomplished that feat in 1984-86, 1988, and 1992 ... Marino tied the NFL record for most seasons leading the league in passing yardage (five) with Sonny Jurgensen until Brees broke that record in 2015 ... Marino had 13 career 400-yard games (15, including playoffs) and the Dolphins were 8-5 in those 13 games (9-6 overall, including the playoffs) ... Marino had 63 career regular season 300-yard games (67, including playoffs), and the Dolphins were 37-26 in those 63 300-yard games (38-29 overall, including playoffs) ... Marino's 63 career regular season 300-yard passing games extended his own NFL record for most career 300-yard passing games until it was broken by Manning in 2010 ... Marino owns 11 of the top 12 and 31 of the top 50 passing yardage games overall in Dolphins history as well as 67 of the 112 300-yard passing games overall in club history ...

TOUCHDOWN PASSES: Marino's first touchdown pass on November 26, 1995 at Indianapolis, a six-yard TD pass to Keith Byars with 13:54 elapsed in the second quarter, was Marino's 343rd TD pass of his career, breaking Fran Tarkenton's former NFL record of most career touchdown passes (342), making Marino the league's all-time leader in career TD passes until Brett Favre broke his record in 2007 ... Marino recorded 420 touchdown passes in his career, ranking fifth in NFL history:

NFL CAREER PASS	ING	TOUCHDOWN LEADERS							
1. Peyton Manning       .539         2. Brett Favre       .508         *3. Drew Brees       .465         *4 Tom Brady       .456         5. DAN MARINO       .420         6. Fran Tarkenton       .342         *7. Eli Manning       .320         *8. Philip Rivers       .314	(20) (16) (17) (17) (18) (13)	*11. Aaron Rodgers	7)  8)  3)  21)  5)						
*9. Ben Roethlisberger301 10. John Elway300	(13)	19. Dan Fouts	5)						
( ) - Number of years played * - Active players in 2016									

Marino reached the 200 touchdown passes plateau faster than any quarterback in NFL history and is tied with Peyton Manning for the fastest to reach 300 touchdown passes ... In his career, Marino threw at least one touchdown pass in 203 of his 242 regular-season games as well as in 16 of his 18 playoff games (219 of 260 overall) ... Marino had six career games of throwing five or more touchdown passes, and the Dolphins were 4-2 in those contests ... Marino had 21 career games passing for four or more touchdowns, and he was 16-5 in those 21 contests ... Overall in his career he threw three or more touchdowns in 62 games (67, including playoffs), and he was 41-21 in those contests (44-23 including post-season games) ... Marino threw for 20 or more touchdown passes in 13 of his 17 years in the NFL ... The only seasons when he failed to reach 20 touchdown passes came in 1999, 1997, 1996 and in 1993, a season when he played only five games due to injury ... By throwing for 20 touchdown passes in 1998, he extended his own NFL record for most years throwing for 20 or more touchdown passes to 13 seasons, a record that Favre broke in 2008 ... Marino and Peyton Manning are the only players in NFL history to throw 20 or more touchdown passes in their first 10 NFL seasons and is one of five players (along with Peyton Manning, Brett Favre, Drew Brees and Philip Rivers) to throw 20 or more touchdown passes in 10 consecutive seasons ... Four times in his career (1984-86, 1994) Marino threw for 30 or more touchdowns, and he is seventh behind Favre (nine), Peyton Manning (nine), Brees (eight), Aaron Rodgers (six), Tom Brady (five) and Philip Rivers (five), for the NFL record of most seasons throwing 30 or more touchdown passes ... Marino (1984, 1986), Brees (2011-12), Manning (2004, 2013) and Rodgers (2011, 2016) are the only QBs to throw 40 or more touchdowns in two different seasons ... In 1984, Marino threw for 48 touchdown passes, breaking the former NFL record of 36 TD passes that was set by George Blanda of the Houston Oilers in 1961 and tied by Y.A. Tittle of the New York Giants in 1963 ... Marino's record was broken by Peyton Manning of the Indianapolis Colts, who threw for 49 touchdown in 2004 ...

COMEBACKS: Over the course of Marino's 17-year career with the Dolphins, he brought the team back from a fourth-quarter deficit a total of 37 times, with 21 fourth-quarter triumphs at home and 16 on the road ... Included in that total were three playoff games in which Marino led Miami back in the fourth quarter ... With 37 fourth-quarter comeback victories, Marino ranks third in that category: Peyton Manning has 45 final period come-from-behind wins, while Denver's John Elway has 43 ... In Marino's 37 career fourth-quarter comebacks, he completed 280 of 441 passes (63.5 percent) for 3,710 yards with 29 touchdowns and eight INTs in the final stanza for a rating of 104.4:

NFL ALL-TIME FOURTH QUARTER COMEBACK DRIVES								
PLAYER	TEAMS	FOURTH QUARTER COMEBACK DRIVES						
1. Peyton Manning	Indianapolis, Denver	45						
2. John Elway	Denver	43						
3. DAN MARINO	MIAMI	37						
4. Tom Brady	New England	33						
5. Joe Montana	San Francisco, Kansas City	31						
6. Brett Favre	Green Bay, N.Y. Jets, Minnesota	28						
7. Jim Kelly	Buffalo	24						

MAN OF THE YEAR AWARD: On Jan. 28, 1999, Marino was named as the 1998 Sprint/NFL Man of the Year ... It is the only league-sponsored award that recognizes player community service as well as excellence on the field ... Off the field, Marino established the Dan Marino Foundation, which was created to benefit children's charities in South Florida ... Marino became the second Dolphin player to win the NFL Man of the Year Award; Dwight Stephenson won that honor in 1985 and Jason Taylor became the third Dolphin to win that award in 2007 ...

PRO BOWL: Marino was selected to nine Pro Bowls (1983-87, 1991-92, 1994-95), including seven as a starter (1983-86, 1992, 1994-95), but due to injuries he was able to play in only two games (1984, 1992) ... Marino's nine Pro Bowl selections set a Dolphins record for most career selections, surpassing the former record of six selections that had previously been set by quarterback Bob Griese (1970-71, 1973-74, 1977-78), center Jim Langer (1973-78), and guard Bob Kuechenberg (1974-75, 1977-78, 1982-83) ... Marino's seven Pro Bowl starts set a Dolphins record for career starts, surpassing the former record of five starts that had previously been set by Langer (1973-77) ... Marino was first selected to the AFC Pro Bowl squad following his rookie season of 1983.

#### **PERSONAL**

Married to Claire (1/30/85), Marino and his wife have six children, Daniel Charles (9/4/86), Michael Joseph (5/18/88), Joseph Donald (7/26/89), Alexandra Claire (5/13/92), Niki Lin (12/15/96), and Lia (7/12/95) and reside in Weston ... Following his retirement, worked with HBO, followed by 11 years with CBS "The NFL Today" as a studio analyst ... Played himself in movie "Ace Ventura: Pet Detective," which starred Jim Carrey, Sean Young and Courtney Cox; it was one of the top films in 1994 ... Appeared in 1998 movie "Holy Man," that starred Eddie Murphy ... Appears in music video by Hootie and the Blowfish for song "Only Want To Be With You" ... Established in 1992 and continues as its Chairman, The Dan Marino Foundation, raising over \$50 million focusing on children and young adults with autism ... Founded "first-of-its-kind" initiatives including: the MCH Dan Marino Center in Weston, which has over 50,000 visits annually, nationally developed the Marino Autism Research Institute, and in 2014 opened Marino Campus, a unique post-secondary educational program for young adults with autism and other developmental disabilities ... Hosts the annual DMF WalkAbout Autism at Hard Rock Stadium, attended by more than 18,000 children and families; event has raised over \$2 million to support autism programs in South Florida ... Advocates on both a national and statewide level for better services for children with autism ... Chairing Governor's Autism Taskforce in 2008, was instrumental in both the passing of the Autism Insurance Bill and the State of Florida Marino Adaptive Aquatics Certification ... He also raised funds for his foundation through the Dolphin's "Touchdown for Tots" program, where he donated \$500 for every touchdown he threw, raising more than \$830,000 ... Named Sprint/NFL Man of the Year in 1998 ... Named Miami Dolphins Man of the Year each year from 1996-98; NFL's MVP in 1994; Dolphins MVP 12 times; and was 9-time Pro Bowl selection ... In 1998, served as one of three NFL representatives appearing in a national public service announcement in honor of the NFL's 25-year partnership with the United Way ... Had a street (Dan Marino Boulevard) named after him next to Hard Rock Stadium ... Had his neighborhood field in Pittsburgh named "Dan Marino Field" in March 1990 ... Had been a fourth-round choice of baseball's Kansas City Royals in 1979 ... Attended University of Pittsburgh where he earned a degree in communications; received an Honorary Doctorate Degree in broadcast journalism from Pitt in 2008 ... Attended Central Catholic High School in Pittsburgh, lettering in football and baseball ... Full name is Daniel Constantine Marino, Jr., born Sept. 15, 1961 in Pittsburgh, Pennsylvania.

DA	AN MAI	RINO'S	CAR	EER R	EGUI	AR S	SEA:	102	I ST	ATISTIC	:S
YEAR	TEAM	G-S	ATT.	COMP.	YDS.	PCT.	TD	INT.	LG	TKLD.	RATE
1983	Miami	11-9	296	173	2210	58.4	20	6	85t	10/80	96.0
1984	Miami	16-16	564	362	5084	64.2	48	17	80t	13/120	108.9
1985	Miami	16-16	567	336	4137	59.3	30	21	73	18/157	84.1
1986	Miami	16-16	623	378	4746	60.7	44	23	85t	17/119	92.5
1987	Miami	12-12	444	263	3245	59.2	26	13	59t	9/77	89.2
1988	Miami	16-16	606	354	4434	58.4	28	23	80t	6/31	80.8
1989	Miami	16-16	550	308	3997	56.0	24	22	78t	10/86	76.9
1990	Miami	16-16	531	306	3563	57.6	21	11	69t	15/90	82.6
1991	Miami	16-16	549	318	3970	57.9	25	13	54	27/182	85.8
1992	Miami	16-16	554	330	4116	59.6	24	16	62t	28/173	85.1
1993	Miami	5-5	150	91	1218	60.7	8	3	80t	7/42	95.9
1994	Miami	16-16	615	385	4453	62.6	30	17	64t	17/113	89.2
1995	Miami	14-14	482	309	3668	64.1	24	15	67t	22/153	90.8
1996	Miami	13-13	373	221	2795	59.2	17	9	74t	18/131	87.8
1997	Miami	16-16	548	319	3780	58.2	16	11	55	20/142	80.7
1998	Miami	16-16	537	310	3497	57.7	23	15	61t	23/178	80.0
1999	Miami	11-11	369	204	2448	55.3	12	17	62	9/66	67.4
17-YEAF	RTOTALS	242-240	8358	4967	61361	59.4	420	252	85t	269/1940	86.4

	DAN	MARII	NO'S	CARE	ER P	LAYC	FF :	STAT	IST	ICS	
YEAR	TEAM	G-S	ATT.	COMP.	YDS.	PCT.	TD	INT.	LG	TKLD.	RATE
1983	Miami	1-1	25	15	193	60.0	2	2	32t	0/0	77.6
1984	Miami	3-3	116	71	1001	61.2	8	5	41t	4/29	94.1
1985	Miami	2-2	93	45	486	48.4	3	3	39	1/14	61.5
1990	Miami	2-2	79	42	544	53.2	5	2	64t	2/8	85.6
1992	Miami	2-2	74	39	435	52.7	4	2	30t	4/25	77.3
1994	Miami	2-2	67	46	519	68.7	5	0	31	2/13	116.4
1995	Miami	1-1	64	33	422	51.6	2	3	45t	0/0	63.4
1997	Miami	1-1	43	17	141	39.5	0	2	42	4/21	29.3
1998	Miami	2-2	71	49	478	69.0	1	3	56	2/12	74.7
1999	Miami	2-2	55	28	291	50.9	2	2	27	3/19	63.5
PLAYOF	F TOTALS	18-18	687	385	4510	56.0	32	24	64t	22/141	77.1

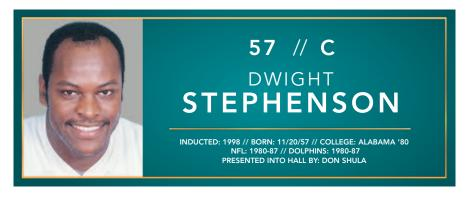
#### **ADDITIONAL STATS**

Rushing: 28 for 45 yards, 1.6 avg., long 15, 2 TDs in 1983; 28 for -7 yards, -.3 avg., long 10 in 1984; 26 for -24 yards, -.9 avg., long 2 in 1985; 12 for -3 yards, -.3 avg., long 13 in 1986; 12 for -5 yards, -.4 avg., long 5t, 1 TD in 1987; 20 for -17 yards, -.9 avg., long 6 in 1988; 14 for -7 yards, -.5 avg., long 2, 2 TDs in 1989; 16 for 29 yards, 1.8 avg., long 15 in 1990; 27 for 32 yards, 1.2 avg., long 11, 1 TD in 1991; 20 for 66 yards, 3.3 avg., long 12 in 1992; 9 for -4 yards, -.4 avg., long 4t, 1 TD in 1993; 23 for -6 yards, -.3 avg., long 10, 1 TD in 1994, 11 for 14 yards, 1.3 avg., long 12 in 1995; 11 for -3, -0.3 avg., long 7 in 1996; 18 for -14 yards, -.8 avg., long 1 in 1997; 21 for -3 yards, -0.1 avg., long 10, 1 TD in 1998; 6 for -6 yards, -1.0 avg., long 0 in 1999 for total of 302 for 87 yards, 0.3 avg., long 15, 9 TDs (P-15 for 0 yard, 0.0 avg., long 5, 1 TD).

Receiving: 1 for -6 yards in 1995.


Miscellaneous Tackles: 2 in 1984, 1 in 1988, 2 in 1989, 1 in 1990, 1 in 1992 for total of 7.

Fumble Recoveries: 1 in 1988.



Dwight Stephenson spent his entire career with the Dolphins, and was considered by many to be the "best at his position ever" in the NFL. He was selected to five straight Pro Bowls (1983-87), and earned starting honors in four of those contests (1983-86). His four Pro Bowl starts is tied for the fourth-most in team history. Stephenson anchored an offensive line which allowed the fewest sacks in the NFL each of his seasons as a starter and enabled Miami quarterback Dan Marino to set numerous passing records. His playing career ended prematurely after suffering torn anterior cruciate and lateral colateral ligaments in his left knee against the New York Jets on Dec. 7, 1987, when he was hit unexpectedly by Marty Lyons on a New York fumble return. Stephenson's greatest honor during his playing days came in 1985 when he was selected as the Miller Lite/NFL Man of the Year for his work in charity and community projects, the first Dolphin to win that award. Stephenson also served as an assistant offensive line coach on Don Shula's Dolphins staff in 1992. Before joining the Dolphins as a second-round draft choice in 1980, he had an outstanding college career at Alabama, where he was called "the greatest center I have ever coached" by the late Paul "Bear" Bryant. He was elected to the Pro Football Hall of Fame

in his sixth year of eligibility after having been a finalist on five occasions. In 1990, he also was voted as the center on the Dolphins' Silver Anniversary all-time team, and on Dec. 12, 1994, he was enshrined on the Dolphins Honor Roll at Hard Rock Stadium. He also was a charter inductee in the Dolphins' Walk of Fame on Dec. 4, 2011 and was voted as one of the Dolphins' all-time top 50 players, as part of the franchise's 50th season celebration in 2015.



# 99 // DE JASON TAYLOR

INDUCTED: 2017 // BORN: 9/1/74 // COLLEGE: AKRON '97 NFL: 1997-2011 // DOLPHINS: 1997-2007, 2009, 2011 PRESENTED INTO HALL BY: JIMMY JOHNSON

Elected to the Pro Football Hall of Fame on Feb. 4, 2017 ... Became only the second Dolphins defensive player to be elected to the Hall, joining Nick Buoniconti ... Among Dolphins Hall of Famers, Taylor was the fifth to be elected in his first year of eligibility, as he joined Don Shula, Dan Marino, Jim Langer and Paul Warfield ... He was the 10th defensive lineman elected to the Football Hall of Fame in his first year of eligibility, joining Joe Greene, Deacon Jones, Bob Lilly, Gino Marchetti, Merlin Olsen, Warren Sapp, Bruce Smith, Randy White and Reggie White ... Played in the NFL from 1997-2011, including 1997-07, 2009, and 2011 with the Dolphins, 2008 with Washington, and 2010 with the N.Y. Jets ... Originally a third-round draft pick by the Dolphins in 1997...

SACKS: Taylor had a total of 139.5 career sacks and ranked No. 6 among the NFL's all-time sack leaders at the time of his retirement ... He currently ranks No. 7:

#### NFL'S ALL-TIME QUARTERBACK SACK LEADERS PLAYER **TEAMS YEARS** GAMES SACKS 207 1. Bruce Smith Buffalo, Washington 1985-2003 200.0 198.0 Philadelphia, Green Bay, Carolina 1985-98, 2000 232 2. Reggie White 3. Kevin Greene L.A. Rams, Pit., Car., SF 1985-99 228 160.0 4. Chris Doleman Minnesota, Atlanta, San Francisco 232 150.5 1985-99 5. Julius Peppers Carolina, Chicago, Green Bay 2002-16 234 143.5 6. Michael Strahan N.Y. Giants 1993-2007 216 141.5 7. JASON TAYLOR MIAMI, WASHINGTON, N.Y. JETS 1997-2011 233 139.5 8. DeMarcus Ware Dallas, Denver 2005-16 178 138.5 9. Richard Dent Chi., SF, Ind., Phi. 1983-97 203 137.5 137.5 John Randle Minnesota, Seattle 1990-2003 219

**SACKS BY QUARTERBACK:** Below are Taylor's 139.5 career sacks broken down by quarterbacks (70 different QBs):

#### TAYLOR'S CAREER SACKS BY QUARTERBACK

Tom Brady (Patriots): 11.5 sacks (1 on 10/7/01; 2 on 10/6/02; 1 on 10/19/03; 1.5 on 12/7/03; 1 on 12/20/04; 1 on 11/13/05; 1 on 10/8/06; 1 on 12/23/07, 1 on 9/9/10#; 1 on 12/24/11)

**Drew Bledsoe (Bills, Patriots):** 6.5 sacks (3 on 12/21/03 (BUF); 2 on 12/1/02 (BUF); 0.5 on 11/21/99 (NE), 1 on 11/23/97 (NE))

Rob Johnson (Bills): 6 sacks (3 on 12/3/00, 1 on 10/8/00, 2 on 9/13/98)

**Drew Brees (Chargers, Saints):** 5 sacks (2 on 11/24/02 (SD), 1 on 9/14/08 (NO)\*, 2 on 10/25/09 (NO))

#### TAYLOR'S CAREER SACKS BY QUARTERBACK

Peyton Manning (Colts): 5 sacks (1 on 11/2/03; 1 on 12/10/01, 1 on 11/11/01, 1 on 12/17/00, 1 on 9/6/98) Chad Pennington (Jets): 5 sacks (1 on 11/10/02, 1 on 12/28/03, 1 on 10/3/04, 1 on 10/15/06, 1 on 12/25/06) Vinny Testaverde (Jets): 4.5 sacks (0.5 on 9/14/03; 1 on 9/22/02; 1 on 10/23/00, 2 on 10/4/98) Brett Favre (Packers, Vikings): 4 sacks (1 on 10/29/00, 2 on 10/22/06, 1 on 10/11/10#) Rich Gannon (Raiders): 4 sacks (3 on 12/15/02, 1 on 10/31/99) Brooks Bollinger (Jets): 3 sacks (3 on 12/18/05) Kerry Collins (Raiders): 3 sacks (3 on 11/27/05) **Tim Rattay (49ers):** 3 sacks (3 on 11/28/04) **Donovan McNabb (Eagles):** 3 sacks (1 on 12/15/03, 2 on 12/21/08\*) Matt Schaub (Texans): 3 sacks (2 on 10/7/07; 1 on 9/18/11) Michael Vick (Falcons, Eagles): 3 sacks (1 on 11/6/05 (Atl); 2.0 sacks on 12/11/11 (Phi)) **Tony Banks (Ravens):** 2.5 sacks (2.5 on 9/17/00) Trent Edwards (Bills): 2.5 sacks (2.5 on 10/4/09) Charlie Batch (Lions, Steelers): 2 sacks (1 on 11/5/00 (DET); 1 on 9/7/06 (PITT)) Kyle Boller (Ravens): 2 sacks (2 on 12/16/07) David Carr (Texans): 2 sacks (2 on 10/1/06) Kellen Clemens (Jets): 2 sacks (2 on 12/2/07) Ryan Fitzpatrick (Bengals, Bills): 2.0 sacks (0.5 on 12/14/08\* (CB); 0.5 on 11/29/09 (BB); 1.0 on 11/20/11 (BB)) Brian Griese (Broncos): 2 sacks (2 on 10/13/02) Rex Grossman (Bears, Redskins): 2 sacks (1 on 11/5/06 (CB); 1 on 11/13/11 (Wash.)) Jim Harbaugh (Colts): 2 sacks (1 on 12/14/97, 1 on 8/31/97) Kelly Holcomb (Bills): 2 sacks (2 on 10/9/05) Donald Hollas (Raiders): 2 sacks (2 on 12/6/98) J.P. Losman (Bills): 2 sacks (1 on 12/17/06, 1 on 11/11/07) Neil O'Donnell (Titans, Jets): 2 sacks (1 on 9/9/01(TT), 1 on 10/12/97 (NYJ)) Doug Pederson (Packers, Eagles): 2 sacks (1 on 10/24/99 (PHI); 1 on 11/4/02 (GB)) Jeff Blake (Ravens): 1.5 sacks (1.5 on 11/17/02) Daunte Culpepper (Vikings): 1.5 sacks (1.5 on 12/21/02) David Garrard (Jaguars): 1.5 sacks (1.5 on 12/3/06) Alex Van Pelt (Bills): 1.5 sacks (1.5 on 11/25/01) Derek Anderson (Browns): 1 sack (1 on 10/14/07) Steve Beuerlein (Panthers): 1 sack (1 on 11/15/98) Brian Brohm (Rams): 1 sack (1 on 1/2/11#) Marc Bulger (Rams): 1 sack (1 on 10/24/04) Jason Campbell (Redskins): 1 sack (1 on 9/9/07) Quincy Carter (Cowboys): 1 sack (1 on 11/27/03) **Stoney Case (Lions):** 1 sack (1 on 11/5/00) Matt Cassel (Patriots): 1 sack (1 on 12/10/06) **John Elway (Broncos):** 1 sack (1 on 12/21/98) **Glenn Foley (Jets):** 1 sack (1 on 11/9/97) Matt Hasselbeck (Seahawks): 1 sack (1 on 10/28/01) Tim Hasselbeck (Redskins): 1 sack (1 on 11/23/03) **Chad Henne (Dolphins):** 1 sack (1 on 9/26/10#) Brad Johnson (Vikings): 1 sack (1 on 11/19/06) Byron Leftwich (Jaguars): 1 sack (1 on 10/12/03) Josh McCown (Cardinals): 1 sack (1 on 11/7/04) **Luke McCown (Browns):** 1 sack (1 on 12/26/04) **Colt McCoy (Browns):** 1 sack (1 on 11/14/10#) **Jim Miller (Bears):** 1 sack (1 on 12/9/02) Moses Moreno (Chargers): 1 sack (1 on 11/12/00) Carson Palmer (Bengals): 1 sack (1 on 9/19/04) Jake Plummer (Broncos): 1.0 sack (1 on 9/11/05)

Patrick Ramsey (Redskins): 1 sack (1 on 11/23/03) Ben Roethlisberger (Steelers): 1 sack (1 on 11/26/07)

#### TAYLOR'S CAREER SACKS BY QUARTERBACK

Matt Ryan (Falcons): 1 sack (1 on 9/13/09)
Akili Smith (Bengals): 1 sack (1 on 10/1/01)
Tim Tebow (Broncos): 1 sack (1 on 10/23/11)
Billy Volek (Titans): 1 sack (1 on 12/24/05)
Chris Weinke (Panthers): 1 sack (1 on 11/4/01)
Vince Young (Titans): 1 sack (1 on 12/20/09)
Travis Brown (Bills): 0.5 sack (0.5 on 1/6/02)

Travis Brown (Bills): 0.5 sack (0.5 on 1/6/02)
Chris Chandler (Falcons): 0.5 sack (0.5 on 12/30/01)
Trent Dilfer (Seahawks): 0.5 sack (0.5 on 11/21/04)
Jon Kitna (Seahawks): 0.5 sack (0.5 on 9/3/00)
Shaun King (Buccaneers): 0.5 sack (0.5 on 12/10/00)
Mike McMahon (Lions): 0.5 sack (0.5 on 9/8/02)

**SACKS IN THE 2000s:** In the decade of the 2000s (2000-09), Taylor recorded a total of 111 sacks, which was the highest total in that span in the NFL ... His total is 21 more than second-most in the decade (Joey Porter, 90 sacks):

NFL'S QUARTERBACK SACK LEADERS FROM 2000-09									
PLAYER	TEAMS	YEARS	GAMES	SACKS					
1. JASON TAYLOR	MIAMI, WASHINGTON, N.Y. JETS	2000-09	157	111.0					
2. Joey Porter	Pittsburgh, Miami	2000-09	152	90.0					
3. John Abraham	N.Y. Jets, Atlanta	2000-09	129	89.5					
4. Michael Strahan	N.Y. Giants	2000-07	113	89.0					
5. Leonard Little	St. Lous Rams	2000-2009	135	87.0					

DOUBLE-DIGIT SACK SEASONS: Taylor had six seasons of 10-plus sacks in his career (all with Miami), including 14.5 in 2000, 18.5 in 2002, 13.0 in 2003, 12.0 in 2005, 13.5 in 2006 and 11.0 in 2007 ... His total of 18.5 sacks in 2002 led the NFL that season and tied for the Dolphins' single-season team record (with Bill Stanfill in 1973) ... He was in the top five four other times — 2000 (fifth with 14.5), 2003 (fourth with 13), 2005 (fifth with 12) and 2006 (fourth with 13.5) ...

MULTIPLE-SACK GAMES: Taylor had 26 multi-sack games, including six with three sacks ... TOUCHDOWNS: Taylor had nine touchdowns (all with Miami) in his career, including three via interception and six via fumble returns ... The Dolphins were 8-1 in games where Taylor scored a touchdown, which is tied for the third-most in NFL history among defensive linemen:

JASON TAYLOR'S CAREER TOUCHDOWNS								
DATE	OPPONENT	TYPE	YARDS	W/L				
9/13/99	at Denver	Fumble (Brian Griese)	4	W				
10/1/00	at Cincinnati	Fumble (Akili Smith)	29	W				
10/7/01	vs. New England	Fumble (Tom Brady)	1	W				
11/27/03	at Dallas	Fumble (Quincy Carter)	34	W				
9/11/05	vs. Denver	Fumble (Jake Plummer)	85	W				
11/5/06	at Chicago	Interception (Rex Grossman)	20	W				
11/19/06	vs. Minnesota	Interception (Brad Johnson)	51	W				
10/21/07	vs. New England	Interception (Matt Cassel)	36	L				
11/1/09	at N.Y. Jets	Fumble (Shonn Greene)	48	W				

Taylor's nine touchdowns are the most by a player whose primary position was as a defensive lineman or linebacker:

<sup>\* -</sup> as a member of the Washington Redskins

<sup># -</sup> as a member of the New York Jets

#### MOST DEFENSIVE TOUCHDOWNS AMONG DEFENSIVE LINEMEN/ LINEBACKERS IN NFL HISTORY

PLAYER	TEAMS	YEARS	FR	INT	TOTAL
1. JASON TAYLOR	MIAMI, WASHINGTON, N.Y. JETS	1997-2011	6	3	9
2. Bobby Bell	Kansas City	1963-74	2	6	8
<ol> <li>Derrick Brooks</li> <li>Several players</li> </ol>	Tampa Bay	1995-2008	1	6	7 6

OPPONENT FUMBLE RECOVERIES: Taylor's 29 career opponents' fumble recoveries is tied for the NFL record wit Jim Marshall ...

FORCED FUMBLES: From 1997-2016, Taylor's 48 forced fumbles are tied for second in the NFL with John Abraham, behind only the 52 recorded by Robert Mathis ... Taylor's 10 forced fumbles in 2006 are tied for most by an NFL player from 1997-2016, along with Charles Tillman in 2012 and Osi Umenyiora in 2010 ...

FUMBLE RETURNS: Taylor's six fumble returns for touchdowns is the highest total in NFL history, breaking Jessie Tuggle's NFL record with his sixth fumble recovery for a touchdown on Nov. 1, 2009 at the N.Y. Jets when he returned a Shonn Green fumble 48 yards for a TD ... Taylor's 246 fumble return yards ranks No. 4 in NFL history, behind only the 328 for DeAngelo Hall, 310 for Osi Umenyiora and 268 for Aeneas Williams ...

MOST FUMBLE RETURNS FOR TOUCHDOWNS IN NFL HISTORY								
PLAYER	TEAMS	YEARS	TDs					
1. JASON TAYLOR	MIAMI, WASHINGTON, N.Y. JETS	1997-2011	6					
2. Jessie Tuggle	Atlanta	1987-2000	5					
DeAngelo Hall	Atlanta, Oakland, Washington	2004-2016	5					
4. Ronde Barber	Tampa Bay	1997-2012	4					
Keith Bulluck	Tennessee, N.Y. Giants	2000-2010	4					
Link Lyman	Chicago, Frankfurt	1922-1934	4					
Bill Thompson	Denver	1969-1981	4					
Derrick Thomas	Kansas City	1989-1999	4					
Osi Umenyiora	N.Y. Giants, Atlanta	2003-2014	4					

**INTERCEPTIONS:** Taylor had eight interceptions (all with Miami) in his career, which is tied for the third-most in NFL history among defensive linemen:

#### MOST INTERCEPTIONS AMONG DEFENSIVE LINEMEN IN NFL HISTORY

PLAYER	TEAMS	YEARS	TOTAL
1. Ron McDole	St. Louis, Houston, Buffalo, Wahington	1961-1978	12
George Tarasovic I	Pittsburgh, Philadelphia, Denver	1952-1966	12
3. JASON TAYLOR I	MIAMI, WASHINGTON, N.Y. JETS	1997-2011	8
Richard Dent (	Chi., SF, Ind., Phi.	1983-1997	8
Chris Doleman I	Minnesota, Atlanta, San Francisco	1985-1999	8

Taylor had three interceptions which he returned for a touchdown (all with Miami) in his career, which is tied for the most in NFL history among defensive linemen:

# MOST INTERCEPTIONS RETURNED FOR TOUCHDOWNS AMONG DEFENSIVE LINEMEN IN NFL HISTORY

TEAMS	YEARS	TOTAL
MIAMI, WASHINGTON, N.Y. JETS	1997-2011	3
Dallas	1968-1980	3
Detroit	1965-1977	3
Los Angeles Rams	1957-1969	3
	1975-1988	3
	MIAMI, WASHINGTON, N.Y. JETS Dallas Detroit Los Angeles Rams	MIAMI, WASHINGTON, N.Y. JETS       1997-2011         Dallas       1968-1980         Detroit       1965-1977         Los Angeles Rams       1957-1969

GRAND SLAMS: Taylor had two games in his career with a sack, forced fumble, fumble recovery and a touchdown return on the same play (all with Miami), which is tied for the most in NFL history with S Carnell Lake (1989-2001), DE Osi Umenyiora (2003-14) and CB Antoine Winfield (1999-2012):

# GAMES WITH SACK, FORCED FUMBLE AND FUMBLE RECOVERY FOR A TOUCHDOWN ON SAME PLAY DATE OPPONENT QUARTERBACK RETURN YARDAGE Oct. 1, 2000 at Cincinnati Akili Smith 29 (TD) Sept. 11, 2005 vs. Denver 85 (TD)

TRIPLE PLAYS: Taylor had five games in his career with a sack, forced fumble and fumble recovery on the same play (all with Miami):

#### GAMES WITH SACK, FORCED FUMBLE AND FUMBLE RECOVERY ON SAME PLAY **OPPONENT** QUARTERBACK RETURN YARDAGE DATE Nov. 9, 1997 vs. N.Y. Jets Glenn Foley 0 29 (TD) Oct. 1, 2000 at Cincinnati Akili Smith vs. N.Y. Jets Vinny Testaverde Sept. 22, 2002 5 Sept. 11, 2005 vs. Denver Jake Plummer 85 (TD) Oct. 1, 2006 at Houston David Carr 19

**SACK AND FORCED FUMBLES:** Taylor had 39 sack/forced fumble plays, which is second-most in NFL history behind Robert Mathis (47) ...

FORCED FUMBLES: Taylor had 48 forced fumbles in his career (including 45 as a member of the Dolphins) ...

**FUMBLE RECOVERIES:** Taylor had 29 career opponent fumble recoveries (27 as a member of the Dolphins), which is tied for NFL record with DE Jim Marshall (1960-79):

MOST OPPONENTS' FUMBLES RECOVERED IN NFL HISTORY							
PLAYER	TEAMS	YEARS	TOTAL				
1. JASON TAYLOR	MIAMI, WASHINGTON, N.Y. JETS	1997-2011	29				
Jim Marshall	Cleveland, Minnesota	1960-1979	29				
3. Rickey Jackson	New Orleans, San Francisco	1981-1995	28				
4. Kevin Greene	L.A. Rams, Pit., Car., SF	1985-1999	26				
Cornelius Bennett	Buffalo, Atlanta, Indianapolis	1987-2000	26				

**SAFETIES:** Taylor had three safeties in his career, including two with the Dolphins (one each in 2003 and 2005) and one with the Jets in 2011 ... His three career safeties are tied with 17 others for the fourth most total in NFL history:

MOST SAFETIES IN NFL HISTORY							
PLAYER	TEAMS	YEARS	TOTAL				
1. Ted Hendricks	Bal., GB, Oak., L.A. Raiders	1969-1983	4				
Doug English	Detroit	1975-79, 1981-85	4				
Jared Allen	KC, Min., Chi., Car.	2004-2015	4				
4. JASON TAYLOR Tied with 17 other	MIAMI, WASHINGTON, N.Y. JETS	1997-2011	3				

PASSES DEFENSED: Taylor had 99 passes defensed in his career, which is the most in the NFL by any defensive lineman since the stat became official in 1994:

# MOST PASSES DEFENSED AMONG DEFENSIVE LINEMEN IN NFL HISTORY (STAT KEPT SINCE 1994)

PLAYER	TEAMS	YEARS	TOTAL
1. JASON TAYLOR	MIAMI, WASHINGTON, N.Y. JETS	1997-2011	99
2. Kevin Williams	Minnesota, Seattle, New Orleans	2003-2015	71
3. Simeon Rice	Ari., TB, Den., Ind.	1996-2007	59
4. Jared Allen	KC, Min., Chi., Car.	2004-2015	58
5. Phillip Daniels	Seattle, Chicago, Washington	1996-2010	51

DEFENSIVE PLAYER OF THE YEAR: Taylor enjoyed one of the best years of his career in 2006 when he recorded 13.5 sacks, 9 forced fumbles, 2 fumble recoveries, and two interceptions (both of which were returned for touchdowns), an effort which resulted in his selection as the 2006 NFL Defensive Player of the Year ...

NFL MAN OF THE YEAR: Taylor was named the Walter Payton NFL Man of the Year in 2007, the only league honor that recognizes both on-field achievements and off-the-field contributions ...

PRO BOWLS: Taylor was named to six AFC Pro Bowl teams in his Dolphins career (2000, 2002, 2004-2007) ... Those six selections are the second-most by any defensive player in Dolphins history (behind LB Zach Thomas) and are tied for fourth (along with Bob Griese, Jim Langer, and Bob Kuechenberg) for most selections overall (behind Dan Marino, Richmond Webb, and Thomas) in club history ... Taylor started five Pro Bowls, and his five starts is tied for second in team history (along with Jim Langer) behind Marino ...

NFL HONORS: Taylor was named first-team All-NFL three times (2000, 2002, 2006) and second-team All-NFL once (2001) ... Additionally, he was named first-team All-AFC four times (2000, 2002, 2004, 2006) ... Taylor was a second-team member of the NFL's All-Decade team of the 2000s ...

DOLPHINS HONORS: On Oct. 14, 2012, Taylor along with his fellow teammate Zach Thomas, together became the 23rd and 24th members to be inducted into the Dolphins Honor Roll ... In 2015, Taylor was named as one of the Dolphins' all-tine Top 50 players as part of the franchise's 50th season celebration ... Taylor was a four-time winner of the team's Dan Marino Most Valuable Player Award (2000, 2002, 2004, 2006) and the Don Shula Leadership Award (2002, 2006-07, 2009) ...

DEFENSIVE PLAYER OF THE WEEK/MONTH: Taylor earned seven Player of the Week honors in his career, having earned the honor twice in 2006 (at Chicago 11/5, vs. Minnesota 11/19) and in 2002 (at Denver 10/13, vs. Oakland 12/15) and once each in 2003 (vs. Washington, 11/23), 2004 (at San Francisco, 11/28), and 2005 (at Oakland, 11/27) ... Since the award was first instituted by the NFL in 1984, Taylor was the first player to win Defensive Player of the Week accolades in five straight seasons ... He also won three Defensive Player of the Month awards in his career ...

**DECADES:** When Taylor played on Jan. 3, 2010 vs. Pittsburgh, it was the third decade (1997-2007, 2009-10) in which he played a regular season game for the Dolphins ... He joined Hall of Famers Bob Griese (1967-1980), Larry Little (1969-1980), and Dan Marino (1983-1999/00) as the only Dolphins to have played at least one regular season game in each of three decades ...

TOURS OF DUTY: When Taylor played in the season opener on Sept. 12, 2011 vs. New England, he became the first player in team history to have been a member of the Dolphins' roster three different tours of duty interrupted by stints with other teams (1997-07, 2009, 2011) ... The last player to appear in a game in three different stints with one franchise was LB Jeremiah Trotter, who played for the Philadelphia Eagles for a third time in 2009.

GAMES PLAYED AND STARTS: With 204 games played, Taylor had the second highest total of games played in Dolphins history, behind only Dan Marino (242 games played) ... Taylor played in his 200th game as with the Dolphins on Dec. 4, 2011 vs. Oakland ... Taylor also has the highest total of games played among defensive players in Dolphins history ... With 186 games started with the Dolphins, Taylor had the second highest total of games started in Dolphins history ... He also has the most starts among defensive players in Dolphins history.

#### **COLLEGE**

Was a four-year letterman (1993-96) and three-year starter at Akron ... In his collegiate career, collected 279 tackles, 41 stops for loss, 21 sacks, seven fumble recoveries, eight forced fumbles and three interceptions ... Was a first-team All-Mid-American Conference choice as a senior, when he started at left defensive end ... Tallied 64 tackles (43 solo), and led team with 10 sacks and 18 stops for loss ... Added four fumble recoveries, three forced fumbles, six passes defensed and also had a 1-yard reception for a score against Illinois ... Earned National Defensive Player of the Week honors for his performance against Virginia Tech when he posted 12 tackles, two sacks, two fumble recoveries, three stops for loss and tackled a punt returner in the end zone for a safety ... Was an honorable mention All-America pick and a firstteam All-MAC selection as a junior, when he started at weakside linebacker ... Led team with 99 tackles ... Added five sacks, 11 tackles for loss, three forced fumbles, a fumble recovery, five passes defensed and an interception ... Played in all 11 contests with nine starts at weakside linebacker in his sophomore campaign ... Had 70 tackles, and led team with six sacks and four stops for loss ... Also had an interception ... Saw reserve action as a redshirt freshman ... Finished with 46 tackles, including two for loss, one fumble recovery, one forced fumble, an interception and two passes defensed ... Also lettered on the Akron basketball team ... Majored in political science/criminal justice.

#### **PERSONAL**

Taylor was homeschooled from grades 10-12, but played high school football for Woodland Hills High School in Pittsburgh, Pennsylvania ... He has served as an NFL analyst for ESPN, NBC Sports and Sirius/XM NFL Radio and as an in-game analyst for NFL and college football for Westwood One ... Was an analyst during the Dolphins' preseason games on Sportsradio 560 WQAM in 2016 ... Taylor posted a second-place finish on the sixth season of Dancing with the Stars ... He helped launch a limited edition collection of timepieces with the Invicta Watch Group ... People Magazine named him to its 2008 "100 Most Beautiful" list and US Weekly tabbed him one of "TV's New Top 10 Dream Men" ... In addition, he has been considered one of the "10 Hottest Men in Sports" by Sports Illustrated for Women and one of the Top 20 Best Looking Male Athletes by a panel of Sports Illustrated swimsuit models ... Taylor was the first-ever male spokesperson for the Neutrogena line of health and skin products ... He was a Jordan Brand Sports member of "Team Jordan" ... Taylor appeared in national television commercials for Home Depot and Sprint and has been a featured model in several national and international print ad campaigns as well as in Men's Health, GQ, Sports Illustrated, TV Guide, Maxim and FHM magazines ... He has appeared on The Tonight Show, MTV Cribs, Entertainment Tonight, Wheel of Fortune, BET's 106 & Park, The Jamie Kennedy Experiment and made a cameo appearance in the box office smash Jackass: Number Two .. Taylor was recognized by The Sporting News on multiple occasions with their annual "Good Guys" award ... He received a prestigious JB Award following the 2006 season from James Brown, host of CBS Sports' "THE NFL TODAY" ... Taylor was presented with the Henry P. Iba Citizen Athlete Award, given annually to America's premier athletes who excel in their sport and have shown by their actions a desire to help others ... He was named as a co-winner of the Dolphins' Nat Moore Community Service Award in 2000 ... Taylor worked with numerous charitable organizations during his playing career, including the Miami Project to Cure Paralysis, United Way, the Cystic Fibrosis Foundation, First Book, Habitat for Humanity and the Urban League ... In the spring of 2002, Taylor participated in two USO Tours during which he visited military bases and hospitals in Kuwait, Iraq and Germany ... In 2004, Taylor established the Jason Taylor Foundation in an effort to build a better future for the children of South Florida ... The JTF has contributed more than \$6 million in programs and services to benefit youth ... In 2007, the Jason Taylor Reading Room, a comprehensive after-school program designed to address academic challenges among inner-city youth, particularly in the areas of literacy, was proudly launched in Miramar, and this past year, a second location was opened ... The Reading Room also features a Spoken Word Poetry component that incubated a full-blown network, now featuring more than 60 public schools ... The bluapple Poetry Network is rapidly expanding with the launch of Louder Than a Bomb Florida, which brings school-based poetry teams together to showcase this art form through a friendly competition, while providing teens from diverse backgrounds a common vehicle for written and performance-based self-expression ... Holtz Children's Hospital officially renamed its recreational and educational hub as "The Jason Taylor Children's Learning Center" ... A total of 52 middle-school students have been awarded college scholarships as a result of the Foundation's work with Take Stock in Children, and nearly 750 deserving children have each

been given a \$300 back-to-school shopping opportunity at Old Navy as part of the "Cool Gear for the School Year" program ... Has two sons, Isaiah and Mason, and a daughter, Zoe ... Full name is Jason Paul Taylor, born Sept. 1, 1974 in Pittsburgh, Pa.

,	IASON 1	AY	LO	R'S	NFL	REG	UL/	AR SE	EAS	ON	ST	ΑT	'IS	ΓIC	S	
				ı	T/	ACKLE	S		IN	TERC	EPTI	ON	S	FU	МВ	LES
YEAR	TEAM	GP	GS	тот	SOLO	ASST	SK	YDS	NO	YDS	LG	TD	PD	FF	FR	YDS
1997 1998	Miami Miami	13 16	11 15	42 52	30 34	12 18	5.0 9.0	39.0 38.0	0	0 0	0	0	4 8	2 4	2	0
1999	Miami	15	15	40	25	15	2.5	19.5	1	0	0	0	4	0	2	4
2000	Miami	16	16	63	35	28	14.5	92.0	1	2	2	0	6	1	4	29
2001	Miami	16	16	71	48	23	8.5	44.5	1	4	4	0	8	4	4	7
2002	Miami	16	16	69	46	23	18.5	162.5	0	0	0	0	8	7	2	5
2003	Miami	16	16	59	39	20	13.0	70.0	0	0	0	0	3	3	2	34
2004	Miami	16	16	68	41	27	9.5	64.5	1	-3	-3	0	11	2	3	1
2005	Miami	16	16	73	52	21	12.0	80.0	0	0	0	0	10	4	2	85
2006	Miami	16	16	62	42	20	13.5	74.0	2	71	51t	2	11	10	2	33
2007	Miami	16	16	56	47	9	11.0	63.0	1	36	36t	1	4	4	3	0
2008	Washington	13	8	29	21	8	3.5	29.5	0	0	0	0	9	1	0	0
2009	Miami	16	15	42	33	9	7.0	37.0	1	0	0	0	5	3	1	0
2010	N.Y. Jets	16	5	36	25	11	5.0	23.0	0	0	0	0	6	2	2	0
2011	Miami	16	2	18	13	5	7.0	33.0	0	0	0	0	2	1	0	0
TOTA	LS	233°	199	780	531	249 1	39.5	869.5	8	110	51t	3	99	48	29	198

	JASON TAYLOR'S NFL PLAYOFF STATISTICS															
					TA	ACKLES	5		IN	TERC	EPT	ION	IS	FU	МВ	LES
YEAR	TEAM	GP	GS	тот	SOLO	ASST	SK	YDS	NO	YDS	LG	TD	PD	FF	FR	YDS
1997 1998	Miami Miami	1	1	3	2 INJ	1 URED I	0.0 RESE	0.0 RVE	0	0	0	0	0	0	0	0
1999	Miami	2	2	2	2	0	0.0	0.0	0	0	0	0	0	0	0	0
2000	Miami	2	2	11	7	4	0.0	0.0	0	0	0	0	0	0	0	0
2001	Miami	1	1	10	6	4	0.0	0.0	0	0	0	0	0	0	0	0
2010	N.Y. Jets	3	0	7	6	1	0.0	0.0	0	0	0	0	0	0	0	0
PLAYO	OFF TOTALS	9	6	33	23	10	0.0	0.0	0	0	0	0	0	0	0	0

#### **ADDITIONAL STATS**

Defensive Touhdowns: 1 fumble return (4 yards) in 1999, 1 fumble return (29 yards) in 2000, 1 fumble return (1 yard) in 2001, 1 fumble return (34 yards) in 2003, 1 fumble return (85 yards) in 2005, 2 interception returns (20 yards, 51 yards) in 2006, 1 interception return (36 yards), 1 fumble return (48 yards) in 2010 for total of 6 fumble returns, 3 interception returns.


Safeties: (Miami) 1 in 2003, 1 in 2005, (N.Y. Jets) 1 in 2010 for total of 3.

Special Teams Tackles: 6 in 1997, 7 in 1999, 2 in 2000, 1 in 2002 for total of 16 (P-2)

Blocked Field Goals: 1 in 2006, 1 in 2007 for total of 2

#### DOLPHINS AMONG LEAST PENALIZED TEAMS

Over the past 10 NFL seasons (2007-16), the Dolphins committed just 899 penalties, the fourth-lowest total in the NFL over that time span, for 7,603 yards, the third-fewest total in that decade. Overall since the 1970 NFL-AFL merger, the Dolphins have committed just 3,981 penalties, which is the fewest in the league in that time span (among teams that have played every season since 1970), ahead of the second-place Baltimore/Indianapolis Colts (4,135 penalties).



# 42 // WR PAUL WARFIELD

INDUCTED: 1983 // BORN: 11/28/42 // COLLEGE: OHIO STATE '64 NFL: 1964-74, 1976-77 // DOLPHINS: 1970-74 PRESENTED INTO HALL BY: GENE SLAUGHTER

Paul Warfield sandwiched two stints with the Cleveland Browns (1964-69 and 1976-77) around a five-year career with the Dolphins. After spending his first six seasons in the NFL with the Browns, Warfield was acquired by Miami in January of 1970 in exchange for a first-round pick in the upcoming draft. In his five seasons with the Dolphins, Warfield had 156 receptions for 3,355 yards (21.5 avg.) and 33 touchdowns. When he left Miami following the 1974 season, Warfield ranked first on the team's career receiving yards and receiving touchdowns lists, while he was third on the Dolphins all-time record list for receptions. His 21.5 average per reception is still the highest in Miami history. His career receiving totals in the NFL are 427 receptions for 8,565 yards (20.1 avg.) and 85 touchdowns. At the time of his retirement following the 1977 season, Warfield's career catches were tied for the 17th most in NFL history, his career receiving yards were the sixth-most and his 85 touchdown catches were tied for the third-highest total in the league's history. A member of both the '72 and '73 Super Bowl championship teams, he was selected to play in the Pro Bowl all five years he was with the Dolphins (once as a starter), in addition to being named to three Pro Bowl squads with the Browns. Warfield, one of two Dolphins (along with Mark Ingram) in the team's history to score four touchdowns in one game, also played one season with the Memphis Southmen of the World Football League (1975) before finishing his career with Cleveland. He was elected to the Hall of Fame in his first year of eligibility. In 1990, he also was voted as a wide receiver on the Dolphins' Silver Anniversary all-time team, and on Nov. 19, 1990, he was enshrined on the Dolphins Honor Roll at Hard Rock Stadium. He also was a charter inductee in the Dolphins' Walk of Fame on Dec. 4, 2011 and was voted as one of the Dolphins' all-time top 50 players, as part of the franchise's 50th season celebration in 2015.

	PAUL	WARFIEL	D'S CA	REER ST	<b>TATISTICS</b>	;	
YEAR	TEAM	G-S	NO.	YDS.	AVG.	LG	TD
1964	Cleveland	14-NA	52	920	17.7	62t	9
1965	Cleveland	1-NA	3	30	10.0	13	0
1966	Cleveland	14-NA	36	741	20.6	51	5
1967	Cleveland	14-NA	32	702	21.9	49t	8
1968	Cleveland	14-NA	50	1067	21.3	65t	12
1969	Cleveland	11-NA	42	886	21.1	82t	10
1970	Miami	14-14	28	703	25.1	54	6
1971	Miami	12-11	43	996	23.2	86t	11
1972	Miami	14-14	29	606	20.9	47	3
1973	Miami	14-14	29	514	17.7	45	11
1974	Miami	14-14	27	536	19.9	54	2
1975	Memphis*	10-NA	25	422	16.9	44t	3
1976	Cleveland	14-14	38	613	16.1	37t	6
1977	Cleveland	14-9	18	251	13.9	52t	2
MIAMI T	TOTALS	68-67	156	3355	21.5	86t	33
CLEVEL	AND TOTALS	96-NA	271	5210	19.2	82t	52
NFL TO	TALS	164-NA	427	8565	20.1	86t	85
MIAMI	PLAYOFFS	11-11	34	717	21.1	75t	4
CLEVEL	AND PLAYOFFS	7-7	24	404	16.8	56	1
PLAYOF	F TOTALS	18-18	58	1121	19.3	75t	5
* Stats wit	h WFL Memphis not inc	cluded in career	totals				

### OTHER DOLPHINS HALL OF FAMERS



#### **CRIS CARTER**

WIDE RECEIVER YEAR INDUCTED: 2013
NFL CAREER: 1987-2002 DOLPHINS: 2002
PRESENTED INTO HALL BY: DURON CARTER

A fourth-round pick of the Philadelphia Eagles in the 1987 Supplemental Draft, Cris Carter developed into one of the most prolific receivers in the NFL. He spent his first three seasons as a member of the Eagles (1987-1989) and then played with the Minnesota Vikings for 12 years (1990-2001), where he helped rewrite the team's record book.

Carter finished his NFL career as a member of the Miami Dolphins, coming out of retirement to sign with Miami as a free agent on Oct. 21, 2002. He remained on the team's roster until the conclusion of the season, playing in five games with the

Dolphins, including one start, and recorded eight catches for 66 yards (8.3 avg.) and one touchdown. He also was inactive for four games during that span due to a kidney injury.

Carter's career regular season totals include 1,101 receptions for 13,899 yards (12.6 avg.) and 130 touchdowns. At the time of his retirement, Carter ranked No. 2 in NFL history in receptions and receiving touchdowns (behind Jerry Rice) and was fourth in reception yardage. During his tenure in Minnesota, he led the Vikings in receptions for 10 straight years, recorded eight straight 1,000-yard seasons and also earned eight consecutive Pro Bowl berths. In 1994, Carter set a then-NFL record for receptions in a season when he hauled in 122 passes for 1,256 yards (10.3 avg.) and scored seven touchdowns. A year later in 1995 he registered his second straight 122-catch season and amassed a career-high 1,371 yards (11.2 avg.) and 17 touchdowns. His two-year total of 244 catches was the most in NFL history. He was named to the NFL's All-Decade Team of the 1990s, and was inducted into the Pro Football Hall of Fame in 2013.

An Ohio native, he played collegiately at Ohio State.



#### **BILL PARCELLS**

COACH/EXECUTIVE YEAR INDUCTED: 2013
NFL CAREER: 1983-90, 1993-99, 2003-06, 2008-10 DOLPHINS: 2008-10
PRESENTED INTO HALL BY: GEORGE MARTIN

Bill Parcells served the Miami Dolphins in an executive capacity, but he is best known for his success as a head coach in the NFL. In his 19 years as a head coach in the league, he experienced just five losing seasons. Four times he took struggling teams and turned them into winners. He won two Super Bowls, and his teams finished in either first or second place in their division 11 times.

Parcells spent almost three full seasons (2008-10) as the Executive Vice President of Football Operations of the Dolphins. He had an immediate impact, inheriting a 1-15 team

and turning them around his first year, leading the Dolphins to an 11-5 record in 2008 along with the AFC East title and a playoff berth. The team's 10-game turnaround was tied for the biggest improvement in NFL history.

Parcells had the most success as head coach of the New York Giants. He took over that position in 1983, inheriting a Giants team that had just one winning season in its previous 10 years. After a 3-12-1 season in his first year, the Giants made the postseason as a wild-card team the next two years. In 1986, however, the Giants finished 14-2 and capped the year with a victory over the Denver Broncos in Super Bowl XXI. And in 1990 the team captured its second Lombardi Trophy with a dramatic 20-19 victory over the Buffalo Bills in Super Bowl XXV. Parcells took over as head coach of the New England Patriots, and in 1996 he led them to a berth in Super Bowl XXXI. After that he moved to the New York Jets, and in 1998 he guided them to a 12-4 record and advanced to the AFC championship game. His final stint

as a head coach in the NFL came with the Dallas Cowboys from 2003-06. He led the team to playoff appearances twice during that tenure.

Overall Parcells spent 26 seasons as a coach and executive in the NFL. He compiled an overall coaching record of 172-130-1 in the regular season and 11-8 in the playoffs. He was named NFL Coach of the Year in 1986 and 1994 and was inducted into the Pro Football Hall of Fame in 2013.



#### **JUNIOR SEAU**

LINEBACKER YEAR INDUCTED: 2015
NFL CAREER: 1990-2009 DOLPHINS: 2003-05
PRESENTED INTO HALL BY: SYDNEY SEAU

Junior Seau played three years (2003-05) as a linebacker for the Dolphins, but is best known as a perennial Pro Bowl performer for 13 seasons with the San Diego Chargers and also spent his last four years in the NFL as a member of the New England Patriots. During his 20-year career, he recorded 56.5 sacks along with 18 interceptions and was known for his leadership and his passionate style of play.

Seau was acquired by the Dolphins on April 16, 2003 from the Chargers in exchange for a 2004 fifth-round draft choice. During his tenure in Miami, Seau teamed with Jason Taylor,

Zach Thomas and others to form the nucleus of one the strongest defensive units in the NFL. In 2003, his first season with the Dolphins, he started 15 games and finished second on the team with 133 tackles, the ninth time in his career he recorded 100 or more tackles in a season. He also added three sacks. He proved to be a key addition to a defense that allowed only 90.8 yards rushing per game, the fifth-best mark in the NFL, as the Dolphins became the only team in the league not to permit an individual 100-yard rusher. In 2004 he started the first eight games of the season, recording 68 tackles and a sack before being placed on injured reserve with a torn right pectoral muscle he injured on Nov. 1 at the New York Jets. At the time of the injury he was averaging eight tackles a game and ranked second on the team in tackles. Limited by injuries in 2005, Seau only played in seven games with the Dolphins (including five starts) and had 43 tackles and one sack before being placed on injured reserve on Nov. 24 with an Achilles tendon injury. He was released by Miami on March 6, 2006. In two of his three years with the Dolphins (2003-04) his teammates voted him the recipient of the Don Shula Leadership Award.

During his 13 years in San Diego (1990-2002), Seau was voted to 12 consecutive Pro Bowls, becoming just the fourth player since 1970 to be selected 10 or more straight times to the Pro Bowl. He recorded 100 or more tackles in eight of his seasons in San Diego and was selected the Chargers' Most Valuable Player six times. He was named the NFL Defensive Player of the Year in 1992 by UPI and also was named to the All-Decade Team of the 1990s by the Pro Football Hall of Fame. In 1994 he led the Chargers to a berth in Super Bowl XXIX, the franchise's only Super Bowl appearance, and in the AFC Championship Game that season against the Pittsburgh Steelers he recorded 16 tackles despite playing with a pinched nerve in his neck. That same year he was named the NFL Man of the Year for his philanthropic efforts, and he was a constant and active contributor to his community throughout his career.

Following his tenure in Miami, Seau spent his final four seasons (2006-09) in the league with the New England Patriots. In 2007, he recorded 74 tackles and 3.5 while playing in all 16 games for Patriots' AFC Championship team that went undefeated in the regular season before losing to the New York Giants in Super Bowl XLII. Seau retired following his final season with the Patriots in 2009, and he died on May 2, 2012 in San Diego at the age of 43. He was elected to the Hall of Fame on Jan. 31, 2015 in his first year of eligibility.

A native of San Diego, Seau played collegiately at the University of Southern California (USC).

#### **THURMAN THOMAS**



RUNNING BACK YEAR INDUCTED: 2007
NFL CAREER: 1988-2000 DOLPHINS: 2000
PRESENTED INTO HALL BY: MARY LEVY

A second-round draft choice of Buffalo in 1988, Thurman Thomas went on to enjoy a stellar 13-year NFL career (1988-2000), the first 12 with the Bills. He was a critical component that catapulted Buffalo to an unprecedented four straight Super Bowl appearances, following the 1990-93 seasons.

Thomas concluded his career as a Dolphin after signing with the team as a free agent on March 7, 2000. He played in nine games that season and rushed for 136 yards on 28 carries (4.9 avg.) and caught 16 passes for 117 yards (7.3 avg.) and a touchdown. He sustained a career-ending knee injury in a game

at San Diego on Nov. 12, 2000.

Thomas' career regular season statistics include 12,074 rushing yards and 65 touchdowns on 2,877 attempts (4.2 avg.), and 472 receptions for 4,458 yards (9.4 avg.) and 23 touchdowns. At the time of his retirement following the 2000 season, his rushing yardage total ranked ninth in NFL annals while his 16,532 total yards from scrimmage were sixth-most and fifth among running backs. He was named to the NFL's All-Decade Team of the 1990s, was selected as a first- or second-team All-Pro five times and was voted to the Pro Bowl five straight years. His election into the Pro Football Hall of Fame was announced on Feb. 2, 2007 in Miami.

A native of Houston, Thomas played collegiately at Oklahoma State.

## RECORDS OF DOLPHINS STARTING QBs (1966-2016)

PLAYER	YEARS REGUI	AR SEASON	PLAYOFFS	TOTAL
Dan Marino	1983-99	147-93-0	8-10	155-103-0
Bob Griese	1967-80	92-56-3	6-5	98-61-3
Jay Fiedler	2000-04	36-23-0	1-2	37-25-0
Ryan Tannehill	2012-16	37-40-0	0-0	37-40-0
David Woodley	1980-83	27-12-1	3-2	30-14-1
Don Strock	1974-87	14-6-0	0-0	14-6-0
Earl Morrall	1972-76	11-1-0	2-0	13-1-0
Chad Henne	2008-10	13-19-0	0-0	13-19-0
Chad Pennington	2008-10	12-8-0	0-1	12-9-0
Gus Frerotte	2005	9-6-0	0-0	9-6-0
Matt Moore	2011, 2016	8-7-0	0-1	8-8-0
Damon Huard	1997-2000	5-1-0	0-0	5-1-0
Joey Harrington	2006	5-6-0	0-0	5-6-0
Brian Griese	2003	3-2-0	0-0	3-2-0
Scott Mitchell	1990-93	3-4-0	0-0	3-4-0
A.J. Feeley	2004	3-5-0	0-0	3-5-0
John Stofa	1966-67, 1969-70	2-0-0	0-0	2-0-0
Steve DeBerg	1993	2-2-0	0-0	2-2-0
Ray Lucas	2001-02	2-4-0	0-0	2-4-0
George Wilson, Jr.	1966	2-5-0	0-0	2-5-0
George Mira	1971	1-0-0	0-0	1-0-0
Craig Erickson	1996-98	1-2-0	0-0	1-2-0
Kyle Mackey	1987	1-2-0	0-0	1-2-0
Daunte Culpepper	2006	1-3-0	0-0	1-3-0
Cleo Lemon	2005-07	1-7-0	0-0	1-7-0
Rick Norton	1966-69	1-10-0	0-0	1-10-0
Tyler Thigpen	2009-10	0-1-0	0-0	0-1-0
Sage Rosenfels	2002-05	0-2-0	0-0	0-2-0
Bernie Kosar	1994-96	0-2-0	0-0	0-2-0
John Beck	2007	0-4-0	0-0	0-4-0
Dick Wood	1966	0-4-0	0-0	0-4-0
Trent Green	2007	0-5-0	0-0	0-5-0
TOTALS		439-341-4	20-21	459-362-4

### **DOLPHINS RETIRED JERSEYS**



#### **BOB GRIESE**

#12

Bob Griese's No. 12 jersey became the first Dolphin number to be retired, on May 6, 1982, in ceremonies at the Dolphins' annual awards banquet.

No other player in the history of the Dolphins, either before or after Griese, wore No. 12 in regular season play.

Griese was further recognized when he was elected to the Pro Football Hall of Fame in 1990.

For a full bio of Griese, please see the Hall of Fame section of the media guide.



#### **DAN MARINO**

#13

Dan Marino's No. 13 jersey became the second Dolphins uniform number to be retired, on Sunday, Sept. 17, 2000, at halftime of the Dolphins-Baltimore Ravens game. He was also inducted into the Dolphins Honor Roll on that date. Marino was further honored when he was elected to the Pro Football Hall of Fame in 2005.

The only other Dolphin player to wear No. 13 was safety Jake Scott, who wore that number from 1970 through 1975.

For a  $\mbox{full}$  bio of Marino, please see the Hall of Fame section of the media guide.



#### LARRY CSONKA

#39

Larry Csonka's jersey No. 39 became the third number in club history to be retired, during halftime ceremonies of the Dolphins' game against the Chicago Bears on Dec. 9, 2002.

No player other than Csonka ever wore No. 39 in regular season play. Csonka wore that number in his eight years with the Dolphins, from 1968 through 1974 and again in 1979.

Csonka also was honored when he was elected to the Pro Football Hall of Fame in 1987.

For a full bio of Csonka, please see the Hall of Fame section of the media guide.

# ALL-TIME ROSTER

(1966-2016 - Players must participate in at least one regular-season or postseason game to qualify)

·	HEA	AD COACHES	
Bates, Jim Bowles, Todd		nnessee mple	2004 2011
Cameron, Cam		iana	2007
Campbell, Dan	Tex	cas A&M	2015
Gase, Adam	Mi	chigan State	2016
Johnson, Jimmy	Ark	1996-99	
Philbin, Joe		shington & Jefferson	2012-15
Saban, Nick		nt State	2005-06
Shula, Don		nn Carroll	1970-95
Sparano, Tony		w Haven	2008-11
Wannstedt, Dave		sburgh	2000-04
Wilson, George	No	rthwestern	1966-69
	ASSIST	TANT COACHES	
Adams, Blue Anarumo, Lou	Cincinnati <b>Wagner</b>	Assistant Defensive Backs Defensive Backs Defensive Coordinator	2012-15 <b>2012-16</b> <b>2015</b>

	, 1001017111	1 00/10/120	
Adams, Blue	Cincinnati	Assistant Defensive Backs	2012-15
Anarumo, Lou	Wagner	Defensive Backs	2012-16
	_	Defensive Coordinator	2015
Armstrong, Keith	Temple	Special Teams	2001-07
Arnsparger, Bill	Miami (Ohio)	Defense, Linebackers	1970-72
		Assistant Head Coach/Defense 1973	
Arthur, Jim	Springfield College	Assistant Strength and Conditioning	
Baggett, Charlie	Michigan State	Assistant Head Coach/Offense/WRs	2005-06
Barrett, Danny	Cincinnati	Running Backs	2016
Bates, Jim	Tennessee	Defensive Coordinator	2000-04
Beightol, Larry	Catawba	Ass't Head Coach/Offensive Line	1996-97
Dantan Jalan	C-1	Offensive Line	1998
Benton, John	Colorado State	Offensive Line	2014-15
Bicknell Jr., Jack	Boston College Illinois	Assistant Offensive Line	2014-15
Bingaman, Les		Defensive Line	1966-69
Blevins, Doug	E. Tennessee State	Kicking	1997-02 2008-10
Bonamego, John	Central Michigan	Special Teams Coordinator Offensive Line	1999-00
Boudreau, Paul Bowles, Todd	Boston College Temple	Ass't Head Coach/Secondary	2008-11
Brooks, Clarence	Massachusetts	Defensive Line	2000-11
Brown, Kippy	Memphis	Running Backs	1996-97
вюш, кірру	Mempilis	Offensive Coordinator	1998-99
Bullen, Charlie	lowa	Defensive Assistant	2012
Dullell, Charlie	IOWa	Assistant Defensive Line	2013-15
		Assistant Linebackers	2016
Burke, Matt	Dartmouth	Linebackers	2016
Burris, Jeff	Notre Dame	Defensive Assistant	2013-15
,		Assistant Defensive Backs	2015
Bush, Steve	S. Connecticut State	Offensive Quality Control	2008-10
		Wide Receivers	2011
Campbell, Dan	Texas A&M	Coaching Intern/Offense	2010
1,		Tight Ends	2011-15
Capers, Dom	Mount Union	Special Assistant to the Head Coach	2006
,		Defensive Coordinator	2007
Christensen, Clyde	North Carolina	Offensive Coordinator	2016
Clark, Monte	Southern California	Offensive Line	1970-73
		Offense	1974
		Offense/Offensive Line, Run Offense	1975
		Offensive Line	1995
Coley, James	Florida State	Offensive Assistant	2005
-		Offensive Quality Control	2006
Collier, Joel	Northern Colorado	Staff Assistant	1994
		Defensive Staff Assistant	1995-97
		Running Backs	1998-04
Corrao, David	Arizona	Defensive Quality Control	2008-09
		Defensive Quality Control/Ass't LBs	2010-11
		Assistant Linebackers	2012-15
Costello, Vince	Ohio University	Defense	1974

Coyle, Kevin	Massachusetts	Defensive Coordinator	2012-15
Cox, Bryan	Western Illinois	Pass Rush	2011
Craig, Ďameyune	Auburn	Special Teams Assistant	2005
Crosby, Steve	Fort Hays State	Special Teams	1979-82
Daboll, Brian	Rochester	Offensive Coordinator	2011
Danna, Joe	Central Michigan	Assistant Secondary	2010-11
Davis, Bo	Louisiana State	Assistant Strength and Conditioning/	2007
Davis Tim	I la - l-	Assist with the Defensive Line	2006
Davis, Tim	Utah	Assistant Offensive Line	2005-07 <b>2016</b>
<b>Day, Shane</b> DeGuglielmo, Dave	Kansas State Boston University	<b>Tight Ends</b> Offensive Line	2009-11
DeLeone, George	Connecticut	Tight Ends	2008-10
Dellenbach, Jeff	Wisconsin	Fellowship Coach-Offense/Special Tea	
Doll, Don	Southern California	Linebackers, Pass Defense	1975-76
Dooley, Derek	Virginia	Tight Ends	2005-06
Dorrell, Karl	UCĽA	Wide Receivers	2008-10
		Quarterbacks	2011
Duffner, Mark	William & Mary	Linebackers	2014-15
Dumas, Michael	Indiana	Defensive Secondary Coaches Ass't	2007
Edwards, George	Duke	Linebackers	2005-07
		Inside Linebackers	2008-09
English, Wally	Louisville	Linebackers Quarterbacks, Receivers	2012-13 1981-82
Fears, Eric	Virginia	Assistant Strength and Conditioning	2004-05
Fipp, Dave	Arizona	Assistant Special Teams	2011-12
Foerster, Chris	Colorado State	Offensive Coordinator	2004
		Offensive Line	2016
Ford, Robert	Houston	Wide Receivers	1998-03
Gailey, Chan	Florida	Offensive Coordinator	2000-01
Gamble, John	Hampton Institute	Strength	1994-95
		Strength and Conditioning	1996-05
		Director of Player Development/	2007
Carrett lasan	Deimonton	Special Assistant to the Head Coach	2006 2005-06
Garrett, Jason Garrett, Judd	Princeton Princeton	Quarterbacks Offensive Assistant	2005-06
Garrett, Judu	THICELON		
		Offensive Quality Control 20	001-02, 05
		Offensive Quality Control 20 Offensive Quality Control/QBs	001-02, 05 2003
Godette, Cary	East Carolina	Offensive Quality Control 20	001-02, 05
Godette, Cary Greene, Joe	East Carolina North Texas State	Offensive Quality Control 20 Offensive Quality Control/QBs Offensive Quality Control/WRs	001-02, 05 2003 2004
Greene, Joe <b>Hardegree, Bo</b>		Offensive Quality Control Offensive Quality Control/QBs Offensive Quality Control/WRs Defensive Line Defensive Line Quarterbacks	2001-02, 05 2003 2004 1996-99 1992-95 <b>2016</b>
Greene, Joe <b>Hardegree, Bo</b> Hefferle, Ernie	North Texas State <b>Tennessee</b> Duguesne	Offensive Quality Control Offensive Quality Control/QBs Offensive Quality Control/WRs Defensive Line Defensive Line Quarterbacks Offensive Line	2001-02, 05 2003 2004 1996-99 1992-95 <b>2016</b> 1966-69
Greene, Joe <b>Hardegree, Bo</b>	North Texas State Tennessee	Offensive Quality Control Offensive Quality Control/QBs Offensive Quality Control/WRs Defensive Line Defensive Line Quarterbacks Offensive Line Quarterbacks, Receivers	2001-02, 05 2003 2004 1996-99 1992-95 <b>2016</b> 1966-69 1979-80
Greene, Joe Hardegree, Bo Hefferle, Ernie Henning, Dan	North Texas State Tennessee Duquesne William & Mary	Offensive Quality Control Offensive Quality Control/QBs Offensive Quality Control/WRs Defensive Line Defensive Line Quarterbacks Offensive Line Quarterbacks, Receivers Offensive Coordinator	2001-02, 05 2003 2004 1996-99 1992-95 <b>2016</b> 1966-69 1979-80 2008-10
Greene, Joe <b>Hardegree, Bo</b> Hefferle, Ernie	North Texas State <b>Tennessee</b> Duguesne	Offensive Quality Control 20 Offensive Quality Control/QBs Offensive Quality Control/WRs Defensive Line Defensive Line Quarterbacks Offensive Line Quarterbacks, Receivers Offensive Coordinator Associate Strength and Conditioning	2001-02, 05 2003 2004 1996-99 1992-95 <b>2016</b> 1966-69 1979-80 2008-10 2005
Greene, Joe Hardegree, Bo Hefferle, Ernie Henning, Dan Hill, Bert	North Texas State Tennessee Duquesne William & Mary Auburn-Montgomery	Offensive Quality Control Offensive Quality Control/QBs Offensive Quality Control/WRs Defensive Line Defensive Line Quarterbacks Offensive Line Quarterbacks, Receivers Offensive Coordinator Associate Strength and Conditioning Strength and Conditioning	001-02, 05 2003 2004 1996-99 1992-95 <b>2016</b> 1966-69 1979-80 2008-10 2005 2006
Greene, Joe Hardegree, Bo Hefferle, Ernie Henning, Dan	North Texas State Tennessee Duquesne William & Mary	Offensive Quality Control 20 Offensive Quality Control/QBs Offensive Quality Control/WRs Defensive Line Defensive Line Quarterbacks Offensive Line Quarterbacks Offensive Coordinator Associate Strength and Conditioning Strength and Conditioning Linebackers	001-02, 05 2003 2004 1996-99 1992-95 <b>2016</b> 1966-69 1979-80 2008-10 2005 2006 1989-95
Greene, Joe Hardegree, Bo Hefferle, Ernie Henning, Dan Hill, Bert Hill, George	North Texas State Tennessee Duquesne William & Mary Auburn-Montgomery	Offensive Quality Control Offensive Quality Control/QBs Offensive Quality Control/WRs Defensive Line Defensive Line Quarterbacks Offensive Line Quarterbacks, Receivers Offensive Coordinator Associate Strength and Conditioning Strength and Conditioning Linebackers Defensive Coordinator/Linebackers	001-02, 05 2003 2004 1996-99 1992-95 <b>2016</b> 1966-69 1979-80 2008-10 2005 2006
Greene, Joe Hardegree, Bo Hefferle, Ernie Henning, Dan Hill, Bert	North Texas State Tennessee Duquesne William & Mary Auburn-Montgomery Denison	Offensive Quality Control 20 Offensive Quality Control/QBs Offensive Quality Control/WRs Defensive Line Defensive Line Quarterbacks Offensive Line Quarterbacks Offensive Coordinator Associate Strength and Conditioning Strength and Conditioning Linebackers	001-02, 05 2003 2004 1996-99 1992-95 <b>2016</b> 1966-69 1979-80 2008-10 2005 2006 1989-95
Greene, Joe Hardegree, Bo Hefferle, Ernie Henning, Dan Hill, Bert Hill, George Hilliard, Ike	North Texas State Tennessee Duquesne William & Mary Auburn-Montgomery Denison Florida Dickinson	Offensive Quality Control Offensive Quality Control/QBs Offensive Quality Control/WRs Defensive Line Defensive Line Quarterbacks Offensive Line Quarterbacks, Receivers Offensive Coordinator Associate Strength and Conditioning Strength and Conditioning Linebackers Defensive Coordinator/Linebackers Assistant Wide Receivers	001-02, 05 2003 2004 1996-99 1992-95 <b>2016</b> 1966-69 1979-80 2008-10 2005 2006 1989-95 1996-99 2011
Greene, Joe Hardegree, Bo Hefferle, Ernie Henning, Dan Hill, Bert Hill, George Hilliard, Ike Hoffman, Steve Houck, Hudson	North Texas State Tennessee Duquesne William & Mary Auburn-Montgomery Denison Florida Dickinson Southern California	Offensive Quality Control Offensive Quality Control/QBs Offensive Quality Control/WRs Defensive Line Defensive Line Quarterbacks Offensive Line Quarterbacks Offensive Coordinator Associate Strength and Conditioning Strength and Conditioning Linebackers Defensive Coordinator/Linebackers Assistant Wide Receivers Assistant Wide Receivers Assistant Facility Conditioning Confensive Linebackers Offensive Linebackers Assistant Wide Receivers Assistant Wide Receivers Assistant Facility Confensive Line Offensive Line Defensive Coordinator Confensive Line Offensive Line Defensive	001-02, 05 2003 2004 1996-99 1992-95 <b>2016</b> 1966-69 1979-80 2008-10 2005 2006 1989-95 1996-99 2011 2007 2008 2008
Greene, Joe Hardegree, Bo Hefferle, Ernie Henning, Dan Hill, Bert Hill, George Hilliard, Ike Hoffman, Steve Houck, Hudson Idzik, John	North Texas State Tennessee Duquesne William & Mary Auburn-Montgomery Denison Florida Dickinson Southern California Maryland	Offensive Quality Control Offensive Quality Control/QBs Offensive Quality Control/WRs Defensive Line Defensive Line Quarterbacks Offensive Line Quarterbacks Offensive Coordinator Associate Strength and Conditioning Strength and Conditioning Linebackers Defensive Coordinator/Linebackers Assistant Wide Receivers Assistant Special Teams Kicking Offensive Line Offensive Backs	001-02, 05 2003 2004 1996-99 1992-95 <b>2016</b> 1966-69 1979-80 2008-10 2005 2006 1989-95 1996-99 2011 2007 2008 2008
Greene, Joe Hardegree, Bo Hefferle, Ernie Henning, Dan Hill, Bert Hill, George Hilliard, Ike Hoffman, Steve Houck, Hudson Idzik, John Jackson, Bobby	North Texas State Tennessee Duquesne William & Mary Auburn-Montgomery Denison Florida Dickinson Southern California Maryland Samford	Offensive Quality Control Offensive Quality Control/QBs Offensive Quality Control/WRs Defensive Line Defensive Line Quarterbacks Offensive Line Quarterbacks, Receivers Offensive Coordinator Associate Strength and Conditioning Strength and Conditioning Linebackers Defensive Coordinator/Linebackers Assistant Wide Receivers Assistant Special Teams Kicking Offensive Line Offensive Line Offensive Backs Running Backs	001-02, 05 2003 2004 1996-99 1992-95 <b>2016</b> 1966-69 1979-80 2008-10 2005 2006 1989-95 1996-99 2011 2007 2008 2005-07 1966-69 2007
Greene, Joe Hardegree, Bo Hefferle, Ernie Henning, Dan Hill, Bert Hill, George Hilliard, Ike Hoffman, Steve Houck, Hudson Idzik, John Jackson, Bobby Jefferson, Shawn	North Texas State Tennessee Duquesne William & Mary Auburn-Montgomery Denison Florida Dickinson Southern California Maryland Samford Central Florida	Offensive Quality Control Offensive Quality Control/QBs Offensive Quality Control/WRs Defensive Line Defensive Line Quarterbacks Offensive Line Quarterbacks Offensive Coordinator Associate Strength and Conditioning Strength and Conditioning Linebackers Defensive Coordinator/Linebackers Assistant Wide Receivers Assistant Special Teams Kicking Offensive Line Offensive Backs Running Backs Wide Receivers	2001-02, 05 2003 2004 1996-99 1992-95 2016 1966-69 1979-80 2008-10 2005 2006 1989-95 1996-99 2011 2007 2008 2005-07 1966-69 2007 2008
Greene, Joe Hardegree, Bo Hefferle, Ernie Henning, Dan Hill, Bert Hill, George Hilliard, Ike Hoffman, Steve Houck, Hudson Idzik, John Jackson, Bobby	North Texas State Tennessee Duquesne William & Mary Auburn-Montgomery Denison Florida Dickinson Southern California Maryland Samford	Offensive Quality Control Offensive Quality Control/QBs Offensive Quality Control/WRs Defensive Line Defensive Line Quarterbacks Offensive Line Quarterbacks Offensive Coordinator Associate Strength and Conditioning Strength and Conditioning Linebackers Defensive Coordinator/Linebackers Assistant Wide Receivers Assistant Special Teams Kicking Offensive Line Offensive Backs Running Backs Wide Receivers Offensive Assistant Special Teams Strength Assistant Special Teams Strength Assistant Special Teams Strength Assistant Special Teams Strength Assistant Special Teams Strength Assistant Special Teams Strength Assistant Special Teams Strength Assistant Special Teams Strength Assistant Special Specia	001-02, 05 2003 2004 1996-99 1992-95 2016 1966-69 1979-80 2008-10 2005 2006 1989-95 1996-99 2011 2007 2008 2008-07 1966-69 2007 2016 2016
Greene, Joe Hardegree, Bo Hefferle, Ernie Henning, Dan Hill, Bert Hill, George Hilliard, Ike Hoffman, Steve Houck, Hudson Idzik, John Jackson, Bobby Jefferson, Shawn	North Texas State Tennessee Duquesne William & Mary Auburn-Montgomery Denison Florida Dickinson Southern California Maryland Samford Central Florida	Offensive Quality Control Offensive Quality Control/QBs Offensive Quality Control/WRs Defensive Line Defensive Line Quarterbacks Offensive Line Quarterbacks Offensive Coordinator Associate Strength and Conditioning Strength and Conditioning Strength and Conditioning Linebackers Defensive Coordinator/Linebackers Assistant Wide Receivers Assistant Special Teams Kicking Offensive Line Offensive Backs Running Backs Wide Receivers Offensive Assistant Assistant Quarterbacks	001-02, 05 2003 2004 1996-99 1992-95 2016 1966-69 1979-80 2008-10 2005 2006 1989-95 1996-99 2011 2007 2008 2008-10 2007 2016 2007 2008 2008-10 2009 2011 2007 2016 2012 2013-15
Greene, Joe Hardegree, Bo Hefferle, Ernie Henning, Dan Hill, Bert Hill, George Hilliard, Ike Hoffman, Steve Houck, Hudson Idzik, John Jackson, Bobby Jefferson, Shawn	North Texas State Tennessee Duquesne William & Mary Auburn-Montgomery Denison Florida Dickinson Southern California Maryland Samford Central Florida	Offensive Quality Control Offensive Quality Control/QBs Offensive Quality Control/WRs Defensive Line Defensive Line Quarterbacks Offensive Line Quarterbacks Offensive Coordinator Associate Strength and Conditioning Strength and Conditioning Linebackers Defensive Coordinator/Linebackers Assistant Wide Receivers Assistant Special Teams Kicking Offensive Line Offensive Backs Running Backs Wide Receivers Offensive Assistant Special Teams Strength Assistant Special Teams Strength Assistant Special Teams Strength Assistant Special Teams Strength Assistant Special Teams Strength Assistant Special Teams Strength Assistant Special Teams Strength Assistant Special Teams Strength Assistant Special Specia	001-02, 05 2003 2004 1996-99 1992-95 2016 1966-69 1979-80 2008-10 2005 2006 1989-95 1996-99 2011 2007 2008 2008-07 1966-69 2007 2016 2016
Greene, Joe Hardegree, Bo Hefferle, Ernie Henning, Dan Hill, Bert Hill, George Hilliard, Ike Hoffman, Steve Houck, Hudson Idzik, John Jackson, Bobby Jefferson, Shawn	North Texas State Tennessee Duquesne William & Mary Auburn-Montgomery Denison Florida Dickinson Southern California Maryland Samford Central Florida	Offensive Quality Control Offensive Quality Control/QBs Offensive Quality Control/WRs Defensive Line Defensive Line Quarterbacks Offensive Line Quarterbacks, Receivers Offensive Coordinator Associate Strength and Conditioning Strength and Conditioning Linebackers Defensive Coordinator/Linebackers Assistant Wide Receivers Assistant Special Teams Kicking Offensive Line Offensive Backs Running Backs Wide Receivers Offensive Assistant Assistant Quarterbacks Tight Ends	001-02, 05 2003 2004 1996-99 1992-95 <b>2016</b> 1966-69 1979-80 2005 2005 2006 1989-95 1996-99 2011 2007 2008 2005-07 1966-69 2007 <b>2016</b> <b>2012</b> <b>2013-15</b>
Greene, Joe Hardegree, Bo Hefferle, Ernie Henning, Dan Hill, Bert Hill, George Hilliard, Ike Hoffman, Steve Houck, Hudson Idzik, John Jackson, Bobby Jefferson, Shawn Johnson, Ben  Jones, Daronte Jones, Pat	North Texas State Tennessee Duquesne William & Mary Auburn-Montgomery Denison Florida Dickinson Southern California Maryland Samford Central Florida North Carolina  Morgan State Arkansas	Offensive Quality Control Offensive Quality Control/QBs Offensive Quality Control/WRs Defensive Line Defensive Line Quarterbacks Offensive Line Quarterbacks Offensive Coordinator Associate Strength and Conditioning Strength and Conditioning Strength and Conditioning Linebackers Defensive Coordinator/Linebackers Assistant Wide Receivers Assistant Special Teams Kicking Offensive Line Offensive Backs Running Backs Wide Receivers Offensive Assistant Assistant Quarterbacks Tight Ends Assistant Wide Receivers Assistant Ude Receivers Assistant Ude Receivers Assistant Defensive Backs Tight Ends	001-02, 05 2003 2004 1996-99 1992-95 2016 1966-69 1979-80 2008-10 2005 2006 1989-95 1996-99 2011 2007 2008 2008-10 2007 2011 2007 2018 2019 2011 2015 2016 2016 2016 2016 2016 2016 2016 2016 2016 2016 2016
Greene, Joe Hardegree, Bo Hefferle, Ernie Henning, Dan Hill, Bert Hill, George Hilliard, Ike Hoffman, Steve Houck, Hudson Idzik, John Jackson, Bobby Jefferson, Shawn Johnson, Ben	North Texas State Tennessee Duquesne William & Mary Auburn-Montgomery Denison Florida Dickinson Southern California Maryland Samford Central Florida North Carolina  Morgan State	Offensive Quality Control Offensive Quality Control/QBs Offensive Quality Control/WRs Defensive Line Defensive Line Quarterbacks Offensive Line Quarterbacks Offensive Line Quarterbacks, Receivers Offensive Coordinator Associate Strength and Conditioning Strength and Conditioning Linebackers Defensive Coordinator/Linebackers Assistant Wide Receivers Assistant Special Teams Kicking Offensive Line Offensive Backs Running Backs Wide Receivers Offensive Assistant Assistant Assistant Assistant Assistant Assistant Assistant Assistant Assistant Assistant Defensive Backs Tight Ends Assistant Defensive Line Assistant Defensive Line Assistant Defensive Line	001-02, 05
Greene, Joe Hardegree, Bo Hefferle, Ernie Henning, Dan Hill, Bert Hill, George Hilliard, Ike Hoffman, Steve Houck, Hudson Idzik, John Jackson, Bobby Jefferson, Shawn Johnson, Ben  Jones, Daronte Jones, Pat	North Texas State Tennessee Duquesne William & Mary Auburn-Montgomery Denison Florida Dickinson Southern California Maryland Samford Central Florida North Carolina  Morgan State Arkansas	Offensive Quality Control Offensive Quality Control/QBs Offensive Quality Control/WRs Defensive Line Defensive Line Quarterbacks Offensive Line Quarterbacks Offensive Coordinator Associate Strength and Conditioning Strength and Conditioning Linebackers Defensive Coordinator/Linebackers Assistant Wide Receivers Assistant Special Teams Kicking Offensive Line Offensive Backs Running Backs Wide Receivers Offensive Assistant Assistant Assistant Assistant Assistant Assistant Assistant Special Teams Tight Ends Assistant Defensive Backs Tight Ends Assistant Defensive Backs Tight Ends Assistant Defensive Line Outside Linebackers	201-02, 05 2003 2004 1996-99 1992-95 2016 1966-69 1979-80 2008-10 2005- 2006 1989-95 1996-99 2011 2007 2008 2005-07 1966-69 2012 2013-15 2016 2016 2016 2016 2016 2016 2005-006
Greene, Joe Hardegree, Bo Hefferle, Ernie Henning, Dan Hill, Bert Hill, George Hilliard, Ike Hoffman, Steve Houck, Hudson Idzik, John Jackson, Bobby Jefferson, Shawn Johnson, Ben  Jones, Daronte Jones, Pat Jones, Travis	North Texas State Tennessee Duquesne William & Mary Auburn-Montgomery Denison Florida Dickinson Southern California Maryland Samford Central Florida North Carolina  Morgan State Arkansas Georgia	Offensive Quality Control Offensive Quality Control/QBs Offensive Quality Control/WRs Defensive Line Defensive Line Quarterbacks Offensive Line Quarterbacks, Receivers Offensive Coordinator Associate Strength and Conditioning Strength and Conditioning Linebackers Defensive Coordinator/Linebackers Assistant Wide Receivers Assistant Special Teams Kicking Offensive Line Offensive Backs Running Backs Wide Receivers Offensive Assistant Assistant Quarterbacks Tight Ends Assistant Wide Receivers Assistant Wide Receivers Assistant Defensive Backs Tight Ends Assistant Defensive Line Outside Linebackers Defensive Line (Inds)	201-02, 05 2003 2004 1996-99 1992-95 2016 1966-69 1979-80 2008-10 2005 2006 1989-95 1996-99 2011 2007 2008 2005-07 1966-69 2007 2016 2015 2016 2016 1996-03 2005 2006
Greene, Joe Hardegree, Bo Hefferle, Ernie Henning, Dan Hill, Bert Hill, George Hilliard, Ike Hoffman, Steve Houck, Hudson Idzik, John Jackson, Bobby Jefferson, Shawn Johnson, Ben  Jones, Daronte Jones, Pat Jones, Travis	North Texas State Tennessee Duquesne William & Mary Auburn-Montgomery Denison Florida Dickinson Southern California Maryland Samford Central Florida North Carolina  Morgan State Arkansas Georgia Colorado	Offensive Quality Control Offensive Quality Control/QBs Offensive Quality Control/WRs Defensive Line Defensive Line Quarterbacks Offensive Line Quarterbacks Offensive Line Quarterbacks, Receivers Offensive Coordinator Associate Strength and Conditioning Strength and Conditioning Strength and Conditioning Linebackers Defensive Coordinator/Linebackers Assistant Wide Receivers Assistant Special Teams Kicking Offensive Line Offensive Backs Running Backs Wide Receivers Offensive Assistant Assistant Quarterbacks Tight Ends Assistant Wide Receivers Assistant Defensive Backs Tight Ends Assistant Defensive Line Outside Linebackers Defensive Line (Ends) Defensive Line (Ends)	001-02, 05 2003 2004 1996-99 1992-95 2016 1966-69 1979-80 2008-10 2005 2006 1989-95 2011 2007 2018 2005-07 1966-69 2007 2016 2015 2016 2016 1996-03 2005 2006 2007 2016
Greene, Joe Hardegree, Bo Hefferle, Ernie Henning, Dan Hill, Bert Hill, George Hilliard, Ike Hoffman, Steve Houck, Hudson Idzik, John Jackson, Bobby Jefferson, Shawn Johnson, Ben  Jones, Daronte Jones, Pat Jones, Travis	North Texas State Tennessee Duquesne William & Mary Auburn-Montgomery Denison Florida Dickinson Southern California Maryland Samford Central Florida North Carolina  Morgan State Arkansas Georgia	Offensive Quality Control Offensive Quality Control/QBs Offensive Quality Control/WRs Defensive Line Defensive Line Quarterbacks Offensive Line Quarterbacks Offensive Line Quarterbacks Offensive Coordinator Associate Strength and Conditioning Strength and Conditioning Linebackers Defensive Coordinator/Linebackers Assistant Wide Receivers Assistant Special Teams Kicking Offensive Line Offensive Backs Running Backs Wide Receivers Offensive Assistant Assistant Assistant Assistant Assistant Assistant Assistant Assistant Assistant Assistant Offensive Assistant Assistant Offensive Backs Tight Ends Assistant Defensive Backs Tight Ends Assistant Defensive Line Outside Linebackers Defensive Line (Ends) Defensive Coordinator Defensive Backs	001-02, 05
Greene, Joe Hardegree, Bo Hefferle, Ernie Henning, Dan Hill, Bert Hill, George Hilliard, Ike Hoffman, Steve Houck, Hudson Idzik, John Jackson, Bobby Jefferson, Shawn Johnson, Ben  Jones, Daronte Jones, Pat Jones, Travis	North Texas State Tennessee Duquesne William & Mary Auburn-Montgomery Denison Florida Dickinson Southern California Maryland Samford Central Florida North Carolina  Morgan State Arkansas Georgia Colorado	Offensive Quality Control Offensive Quality Control/QBs Offensive Quality Control/WRs Defensive Line Defensive Line Quarterbacks Offensive Line Quarterbacks Offensive Line Quarterbacks, Receivers Offensive Coordinator Associate Strength and Conditioning Strength and Conditioning Linebackers Defensive Coordinator/Linebackers Assistant Wide Receivers Assistant Special Teams Kicking Offensive Line Offensive Backs Running Backs Wide Receivers Offensive Assistant Assistant Assistant Assistant Assistant Assistant Special Teams Night Ends Assistant Defensive Backs Tight Ends Assistant Defensive Line Outside Linebackers Defensive Line (Ends) Defensive Coordinator Defensive Backs Defensive Backs Punting Backs Defensive Backs Defensive Backs Defensive Backs Defensive Backs Punting	201-02, 05 2003 2004 1996-99 1992-95 2016 1966-69 1979-80 2008-10 2005- 2006 1989-95 1996-99 2011 2007 2008 2005-07 1966-69 2016 2012 2013-15 2016 2016 2016 1996-03 2007 2006 2007 2016 2016 2016 2016 2016 2017 2016 2017 2016 2016 2017 2016 2017 2018 2018 2019 2019 2019 2011 2019 20
Greene, Joe Hardegree, Bo Hefferle, Ernie Henning, Dan Hill, Bert Hill, George Hilliard, Ike Hoffman, Steve Houck, Hudson Idzik, John Jackson, Bobby Jefferson, Shawn Johnson, Ben  Jones, Pat Jones, Travis  Joseph, Vance Keane, Tom	North Texas State Tennessee Duquesne William & Mary Auburn-Montgomery Denison Florida Dickinson Southern California Maryland Samford Central Florida North Carolina  Morgan State Arkansas Georgia Colorado	Offensive Quality Control Offensive Quality Control/QBs Offensive Quality Control/WRs Defensive Line Defensive Line Quarterbacks Offensive Line Quarterbacks Offensive Line Quarterbacks, Receivers Offensive Coordinator Associate Strength and Conditioning Strength and Conditioning Linebackers Defensive Coordinator/Linebackers Assistant Wide Receivers Assistant Special Teams Kicking Offensive Line Offensive Backs Running Backs Wide Receivers Offensive Assistant Assistant Quarterbacks Tight Ends Assistant Defensive Backs Tight Ends Assistant Defensive Line Outside Linebackers Defensive Line (Ends) Defensive Coordinator Defensive Backs Defensive Backs Defensive Backs Punting Special Teams	201-02, 05 2003 2004 1996-99 1992-95 2016 1966-69 1979-80 2008-10 2005 2006 1989-95 1996-99 2011 2007 2016 2012 2013-15 2016 2016 1996-03 2005 2006 2007 2016 1996-75 1976-84 1985
Greene, Joe Hardegree, Bo Hefferle, Ernie Henning, Dan Hill, Bert Hill, George Hilliard, Ike Hoffman, Steve Houck, Hudson Idzik, John Jackson, Bobby Jefferson, Shawn Johnson, Ben  Jones, Daronte Jones, Pat Jones, Travis	North Texas State Tennessee Duquesne William & Mary Auburn-Montgomery Denison Florida Dickinson Southern California Maryland Samford Central Florida North Carolina  Morgan State Arkansas Georgia  Colorado West Virginia	Offensive Quality Control Offensive Quality Control/QBs Offensive Quality Control/WRs Defensive Line Defensive Line Quarterbacks Offensive Line Quarterbacks Offensive Line Quarterbacks, Receivers Offensive Coordinator Associate Strength and Conditioning Strength and Conditioning Linebackers Defensive Coordinator/Linebackers Assistant Wide Receivers Assistant Special Teams Kicking Offensive Line Offensive Backs Running Backs Wide Receivers Offensive Assistant Assistant Assistant Assistant Assistant Assistant Special Teams Night Ends Assistant Defensive Backs Tight Ends Assistant Defensive Line Outside Linebackers Defensive Line (Ends) Defensive Coordinator Defensive Backs Defensive Backs Punting Backs Defensive Backs Defensive Backs Defensive Backs Defensive Backs Punting	201-02, 05 2003 2004 1996-99 1992-95 2016 1966-69 1979-80 2008-10 2005- 2006 1989-95 1996-99 2011 2007 2008 2005-07 1966-69 2016 2012 2013-15 2016 2016 2016 1996-03 2007 2006 2007 2016 2016 2016 2016 2016 2017 2016 2017 2016 2016 2017 2016 2017 2018 2018 2019 2019 2019 2011 2019 20

Kuper, Chris	North Dakota State	Offensive Quality Control	2016
Lazor, Bill	Cornell	Offensive Coordinator	2014-15
Lee, David	Vanderbilt	Quarterbacks	2008-10
Lewis, Bill Linehan, Scott	East Stroudsburg Idaho	Defensive Nickel Package Offensive Coordinator	1996-04 2005
Maalouf, Marwan	Baldwin-Wallace	Assistant Special Teams	2013-16
Marcus, Evan	Ithaca	Strength and Conditioning	2008-10
Marshall, Marvin	South Carolina State	Offensive Quality Control	2007
Martin, Ben	Trinity College (Conn.)	Offensive Assistant	2014-15
Maser, Mike	Buffalo	Offensive Line	2008
Matheson, Bob	Duke	Special Teams	1983
		Special Teams, Linebackers	1984 1985-86
Maxie, Brett	Texas Southern	Linebackers Secondary (Safeties)	2007
McGeoghan, Phil	Maine	Assistant Wide Receivers	2012-15
Wedeognari, Tim	Manie	Wide Receivers	2015
McGeorge, Rich	Elon	Assistant Offensive Line, Tight Ends	1993-95
		Assistant Offensive Line	1996-99
McKinney, Rusty	Towson	Defensive Quality Control	2016
McPeak, Bill	Pittsburgh	Offense	1973-74
Mosley, Chris		Assistant Offensive Line	2012-13 2006
Mularkey, Mike	Florida	Offensive Coordinator Tight Ends	2007
Muschamp, Will	Georgia	Assistant Head Coach/Defense	2005
Nathan, Tony	Alabama	Coaches' Assistant	1989-92
, ,		Offensive Backs	1993-95
Nixon, Jeff	Penn State	Running Backs	2011-15
Nolan, Mike	Oregon	Defensive Coordinator	2010-11
Nunn, Robert	Oklaĥoma State	Assistant Defensive Line/Def. Assistant	
Ohrt, Brad	Appalachian State	Assistant Def. Line/Def. Qual. Control Assistant Strenght and Conditioning	2001-02 2007
O'Keefe, Ken	John Carroll	Wide Receivers	2012-15
G 1100.0, 110.1		Senior Offensive Assistant	2015
Olivadotti, Tom	Upsala	Defense	1987-95
Parmalee, Bernie	Ball State	Assistant Special Teams	2002
		Assistant Special Teams/Off. Assistant	2003
Pasaualani Paul	Penn State	Tight Ends Defensive Coordinator	2004 2008-09
Pasqualoni, Paul Pelligrini, Bob	Maryland	Linebackers	1966-67
Phillips, Mel	North Carolina A&T	Defensive Backs	1985-95
· ······ps, ····s		Secondary	1996-06
		Secondary (Cornerbacks)	2007
Pires, Glenn	Springfield College	Assistant Defensive Line	2003-04
		Defensive Quality Control	2005-06
Puloka, Dave	Holy Cross	Assistant Linebackers Assistant Strength and Conditioning	2007
i dioka, Dave	rioly Closs	Head Strength and Conditioning	2016
Quinn, Dan	Salisbury	Defensive Line	2005-06
Rath, Ťed	Toledo ´	Assistant Strength and Conditioning	2016
Reid, Jim	Maine	Outside Linebackers	2008-09
Reynolds, Diron	Wake Forest	Defensive Line (Tackles)	2007
Rizzi, Darren	Rhode Island	Assistant Special Teams	2009-10
		Special Teams Coordinator Asst. Head Coach/Special Teams Coor.	2010-15 2015-16
Robiskie, Terry	Louisiana State	Wide Receivers	2007
Rodgers, Kacy	Tennessee	Defensive Line	2008-14
Roll, Brad	Stephen F. Austin	Assistant Strength and Conditioning	1996-03
Sanders, Bob	Davidson	Linebackers	2001-04
Sandusky, John	Villanova	Offensive Line	1976-81 1982-88
		Offensive Line Assistant Head Coach/Offensive Line	1982-88
Saunders, Al	San Jose State	Senior Offensive Assistant	2015
Saxon, James	San Jose State	Running Backs	2008-10
Scarry, Mike	Waynesburg	Defensive Line	1970-74
	_	Defensive Line, Run Defense	1975-85
Schiotz, Matt	Wisconsin-La Crosse	Strength and Conditioning	2007
Schnelker, Bob	Bowling Green	Receivers Offense Receivers	1974 1970-72
Schnellenberger, Howar	a Nemucky	Offense, Receivers Offense, Receivers, Passing Game	1970-72
Seiple, Larry	Kentucky	Wide Receivers	1988-97
1 . ,	,	Quarterbacks	1998-99

Sekanovich, Dan Shannon, Randy	Tennessee Miami (Fla.)	Defensive Line Defensive Staff Assistant	1986-91 1998-99
		Linebackers	2000
Shea, Terry	Oregon	Quarterbacks	2007
Sheridan, Bill	Grand Valley State	Linebackers . Offensive Coordinator	2010-11 2012-13
Sherman, Mike Shula, David	Dartmouth	Receivers	1982-84
Silula, David	Dartinoutri	Receivers, Quarterbacks	1985
		Assistant Head Coach/Rec., QBs	1986-87
		Assistant Head Coach/QBs, Pass Game	
Shula, Mike	Alabama	Coaches' Assistant	1991-92
	_	Quarterbacks	2000-02
Smart, Kirby	Georgia	Safeties	2006
Smith, Richard	Fresno State	Defensive Coordinator	2005
Sparano, Jr., Tony	Albany	Offensive Quality Control	2011
Stephenson, Dwight	Alabama John Carroll	Assistant Offensive Line Quarterbacks, Pass Offense	1992 1989-91
Stevens, Gary	John Carron	Offense, Quarterbacks	1992-95
		Offensive Coordinator	1996-97
Studley, Chuck	Illinois	Defense	1984-86
<i>y.</i>		Linebackers	1987-88
Sullivan, Jerry	Delta State	Wide Receivers	2004
Taseff, Carl	John Carroll	Offensive Backs	1970-74
		Offensive Backs, Kickers	1975
		Offensive Backs, Special Teams	1976-82
		Offensive Backs Staff Assistant	1983-92 1993
Taylor, Zac	Nebraska	Assistant Quarterbacks	2012
rayior, zac	1 COI COIC	Quarterbacks	2013-15
Trestman, Marc	Minnesota	Assistant Head Coach/Quarterbacks	2004
Turner, Jim	Boston College	Offensive Line	2012-13
Turner, Norv	Oregon	Asst. Head Coach/Off. Coord.	2002-03
Wade, Junior	South Carolina State	Strength and Flexibility	1983-84
		Strength and Conditioning	1985-93
\\/a a a \\ \\/. \	Naval Assalama	Conditioning	1994-95 2015
Wahle, Mike Walker, Chad	Naval Academy Louisiana State	Assistant Tight Ends Defensive Quality Control	2013
Walston, Bobby	Georgia	Receivers, Kicking	1966-67
Wannstedt, Dave	Pittsburgh	Assistant Head Coach	1999
Washburn, Jeremiah	Arkansas	Assistant Offensive Line	2016
Washburn, Jim	Gardner-Webb	Sr. Defensive Ass't./Pass Rush Specialis	st 2016
Westhoff, Mike	Wichita State	Special Teams, Tight Ends	1986-88
		Special Teams, Ass't Off. Line	1989
Mail: D. I.I.	D 1	Special Teams	1990-00
Williams, Bobby	Purdue East Carolina	Running Backs Defensive Line	2005-06
Williams, Terrell Wise, Tony	Ithaca	Offensive Line	<b>2015-16</b> 2001-04
vvise, rorry	ппаса	Officialize Lifte	2001-04

### **PLAYERS**

#### – A –

NAME	POS.	SCHOOL	UNIFORM NUMBER	YEARS
Aaitui, Isaako	DT	Nevada-Las Vegas	97	2013
Abdul-Jabbar, Karim	RB	UCLA	33	1996-99
Abdul-Quddus, Isa	S	Fordham	24	2016
Adams, Keith	LB	Clemson	57	2006
Adams, Stefon	S	East Carolina	47	1990
Ahanotu, Chidi	DE	California	75	2004
Ahrens, Dave	LB	Wisconsin	50	1989
Aikens, Walt	CB/S	Liberty	35	2014-16
Ajayi, Jay	RB	Boise State	23	2015-16
Alabi, Anthony	Т	TCU	79	2005-07
Alama-Francis, Ikaika	LB	Hawaii	59	2010-11
Albert, Branden	Т	Virginia	71, 76	2014-16
Albright, Ethan	Т	North Carolina	71	1995
Alexander, Bruce	CB	Stephen F. Austin	32	1992-93
Alexander, John	DE	Rutgers	76	1977-78
Alleman, Andy	G	Akron	57	2008
Allen, Jason	S/CB	Tennessee	32	2006-10
Allen, Jeff	СВ	California-Davis	43	1980

Allen, Will Alexander, Gerald Alonso, Kiko Amaya, Jonathon Anderson, Bennie Anderson, Charlie Anderson, Dunstan Anderson, Terry Andrew, Troy Andrew, Troy Andrews, John Arkin, David Armstrong, Antonio Armstrong, Antonio Armstrong, Trace Arnold, Jim Atkins, Gene Auer, Joe Austin, Marvin Avery, John Ayanbadejo, Brendon Ayanbadejo, Obafemi Ayodele, Akin	CB CB LB CB CB CB CB CB CB CB CB CB CB CB CB CB	Syracuse Boise State Oregon Nevada Tennessee State Mississippi Colorado Tulsa Bethune-Cookman Duke Morgan State Missouri State West Texas A&M Florida Vanderbilt Florida A&M Georgia Tech North Carolina Mississippi UCLA San Diego State Purdue	25 40 47 40, 29 63 56 40 71 85 65 70 66 87 58 93 6 28 32 58 20 50 30 51	2006-11 2011 2016 2010, 2012 2006 2008-09 1968-77 1977-78 2001-02 1975-76 2013 2012 1995 1995-00 1994 1994-96 1966-67 2013 1998-99 2003-04 2003 2008-09
		_ B _		
Babb, Charlie Bachman, Ted Bailey, Clarence Bailey, Clarence Bailey, Robert Baker, Chris Baker, Ryan Ball, Larry Banks, Fred Bannon, Bruce Barber, Kantroy Barber, Rudy Barisich, Carl Barnes, Darian Barnes, Rodrigo Barnett, Bill Barnett, Fred Bartholomew, Brent Baty, Greg Baumann, Charlie Baumhower, Bob Bealles, Bill Beaudoin, Doug Beavers, Aubrey Beck, John Beecher, Willie Beier, Tom Bell, Yeremiah Bellamy, Ronald Benjamin, Guy Bennett, Charles Bennett, Woody Benson, Charles Berger, Joe Berger, Ron Bess, Davone Bessilleu, Don Betters, Doug Binns, Armon Bishop, Richard Blackwood, Glenn Blackwood, Lyle Bock, John	S B B R B T R B B T B B T T S B B K S S R B E B E C E R S E R E S S G	Memphis State New Mexico State Hampton Institute Minnesota Miami (Fla.) Hampton Texas Southern Auburn Purdue Louisville Liberty Penn State West Virginia Bethune-Cookman Princeton Hampton Rice Nebraska Arkansas State Ohio State Stanford West Virginia Alabama Northern lowa Minnesota Oklahoma Brigham Young Utah State Miami (Fla.) Eastern Kentucky Michigan Stanford Southwestern Louisiana Miami (Fla.) Baylor Michigan Tech Wayne State Hawaii Georgia Tech Nevada Cincinnati Louisville Texas Texas Christian Indiana State	49 47 38 88 23 95 82 16, 83 90 51, 52 86 58 48 72 78 36 51 70 80 6 84 7 73 65 44 53 9 2 47 37 15 78 34 78 65, 67 76 15 46 75 76 15 46 77 78 47 48 78 78 78 78 78 78 78 78 78 78 78 78 78	1972-79 1976 1987 1980-81 1996 2010 1974 1999, 2002 2009-12 1972-74, 1977-78 1987-93 1973-74 1979 1968 1977-80 2005-06 1975 1980-85 1996-97 1999 1990-94 1991 1977-86 1987 1980 1994-95 2007-08 1978-79 1980 1994-95 2007-08 1987 1987 1987 1987 1987 1987 1987 198

Bokamper, Kim Bolcar, Ned Booker, Lorenzo Booker, Marty Bosa, John Bosarge, Wade Boston, David Bowens, Tim Bowman, Zack Bowser, Charles Boyer, Brant Boynton, John Braggs, Stephen Bramlett, John Branch, Andre Branch, Mel Braxton, Jim Braxton, Tyrone Brendel, Jake Brenner, Sam Brigance, O.J. Brightful, Lamont Briscoe, Marlin Bromell, Lorenzo Brophy, Jay Brown, Andre Brown, Dean Brown, Dean Brown, Dean Brown, James Brown, James Brown, Mark Brown, Ronnie Brown, Tom Brownlee, Claude Brudzinski, Bob Bruggers, Bob Bruggers, Bob Bryan, Courtney Bryant, Matt Bua, Tony Buckey, Jeff Buckley, Terrell Bulaich, Norm Bullough, Chuck Buoniconti, Nick Burgess, Fernanza Burgess, Marvell Burnett, Rob Burton, Shane	LB/DLB BR WE S R B E T B B E E B S C C B B R E B R S S B B T B B B E B B S T K B T B B B B B B B B B B B B B B B B	San Jose State Notre Dame Florida State Louisiana-Monroe Boston College Tulsa Ohio State Southern Mississippi Western Illinois Mississippi Nebraska Duke Arizona Tennessee Texas Memphis State Clemson Louisiana State West Virginia North Dakota State UCLA Utah Rice Eastern Washington Omaha Clemson Miami (Fla.) Miami (Fla.) Miami (Fla.) Southern Mississippi Fort Valley State Maryland Maryland Maryland Virginia State Purdue Auburn Pittsburgh Benedict College Ohio State Minnesota New Mexico State Alabama Baylor Arkansas Stanford Florida State Texas Christian Michigan State Notre Dame Morris Brown Henderson State Tennessee Syracuse Tennessee	58 53 20 86 97 48 80 16 96 95 30 56 52 71 36 57 <b>50</b> 86 34 <b>64</b> 65 58, 57 45 86 91 53 82 43 44 32 37 76 51 23 36 79 59 56 57 59 59 59 50 51 51 51 52 51 51 51 52 51 51 52 51 51 51 51 51 52 51 51 51 51 51 51 51 51 51 51 51 51 51	1977-85 1991-92 2007 2004-07 1987-89 1977 2004-05 1998-99 2001-06 1994-04 2015 1982-85 1994 1969 1992-93 1967-68 2016 2013-15 1996-99 2004 1972-74 1998-01 1984-86 1989-90 1984-88 1970 1988-88 205-10 1987-89 1966-68 2007-08 2007 2004 1996-98 1995-99, 2003 1975-79 1993-94 1996-98
Burton, Shane Bush, Reggie Bushrod, Jermon	DE RB <b>G</b>	Tennessee Southern California <b>Towson</b>	75 22 <b>74</b>	1996-98 2011-12 <b>2016</b>
Butler, Donald Byars, Keith	LB FB	Washington Ohio State	56 41	2016 1993-96
	14/5	– C –		
Camarillo, Greg Cameron, Jordan Campbell, D.J. Canale, Whit Carey, Vernon Carlton, Darryl Carolan, Brett Carpenter, Bobby Carpenter, Dan Carpenter, Preston Carroll, Nolan	WR TE S DE T TE LB K TE CB	Stanford Southern California California Tennessee Miami (Fla.) Tampa Washington State Ohio State Montana Arkansas Maryland	83 84 37 72 72 71 84, 86 50 5 36 28	2007-09 2015-16 2013 1966 2004-11 1975-76 1996 2010 2008-12 1966 2010-13

Causa Laanta	WR	Dutanana	88	2016
Carroo, Leonte Carter, Cris	WR	<b>Rutgers</b> Ohio State	<b>88</b>	2018
Carter, Joe	RB	Alabama	23	1984-86
Carter, Kevin	DE	Florida	93	2005-06
Casares, Rick	RB	Florida	35	1966
Caterbone, Mike	WR	Franklin and Marshall	81	1987
Cefalo, Jimmy	WR	Penn State	81	1978-84
Cesare, Billy	S	Miami (Fla.)	33	1980
Chalenski, Mike	DE WR	UCLA Wissensin	70 84	1997
Chambers, Chris Chambers, Rusty	LB	Wisconsin Tulane	60, 51	2001-07 1976-80
Charles, Mike	DT	Syracuse	71	1983-86
Chatman, Jesse	RB	Eastern Washington	22, 28	2005, 2007
Chavez, Ĺaz	LB	lona	92	1987
Chavis, Eddie	WR	Montclair State	85	1987
Cheek, Louis	T	Texas A&M	77	1988-89
Chekwa, Chimdi	CB TE	Ohio State Oklahoma State	38 86	2016 1984
Chesley, John Chesser, George	RB	Delta State	28, 31	1966-67
Chester, Larry	DT	Temple	64	2002-04
Clabo, Tyson	Ť	Wake Forest	77	2013
Clancy, Jack	WR	Michigan	24	1967-69
Clancy, Sean	LB	Amherst	57	1978
Clark, Desmond	TE	Wake Forest	85	2002
Clark, Gary	WR	James Madison	84 51	1995
Clark, Greg	LB WR	Arizona State North Carolina Central	81	1989 1992
Clark, Robert Clark, Steve	G	Utah	76	1982-85
Clay, Charles	FB/TE	Tulsa	31, 42	2011-14
Clayton, Mark	WR	Louisville	83	1983-92
Clemons, Chris	S	Clemson	30	2009-13
Cleveland, Greg	_ <u>T</u>	Florida	61	1987
Cline, Jackie	DT	Alabama	98	1987-89
Clutts, Tyler Cobbs, Patrick	FB RB	Fresno State North Texas	40 38	2013 2006-10
Coe, Michael	CB	Alabama State	32	2006-10
Cole, Terry	RB	Indiana	31	1971
Coleman, Deandre	DT	California	62	2014-15
Coleman, Marco	DE	Georgia Tech	90	1992-95
Colledge, Daryn	_G	Boise State	67	2014
Collins, Cecil	RB	McNeese State	34	1999
Collins, Roosevelt	LB RB	Texas Christian East Carolina	52 34	1992 1990
Collins, Tony Colombo, Marc	T	Boston College	71	2011
Colzie, Neal	Ś	Ohio State	20	1979
Condren, Brannon	S	Troy	28	2008
Conlin, Chris	G/C	Penn State	67	1987
Cook, Ryan	C	New Mexico	62	2011
Cooke, Ed	DE	Maryland	80	1966-67 1991
Cooper, Louis Coples, Quinton	LB DE	Western Carolina North Carolina	50 98	2015
Copeland, Horace	WR	Miami (Fla.)	80	1998
Cornelius, Charles	CB	Bethune-Cookman	44	1977-78
Cornish, Frank	DT	Grambling	71	1970-71
Cousin, Terry	CB	South Carolina	21	2001
Cowan, Larry	RB	Jackson State	43	1982
Cox, Arthur	TE	Texas Southern	88	1991
Cox, Bryan Cox, Jim	LB TE	Western Illinois Miami (Fla.)	51 83	1991-95 1968
Cramer, Casey	FB	Dartmouth	30	2008
Craver, Aaron	RB	Fresno State	34, 32, 44	1991-94
Crawford, Mike	LB	Nevada-Las Vegas	56	1997-98
Cribbs, Joe	RB	Auburn	20	1988
Crocker, Chris	S	Marshall	20	2008
Cronin, Bill	TE	Boston College	90 01	1966
Cross, Jeff Crowder, Channing	DE LB	Missouri Florida	91 52	1988-95 2005-10
Crowder, Channing Crowder, Randy	DT	Penn State	74	1974-76
Crusan, Doug	Ť	Indiana	77	1968-74
Csonka, Larry	FB	Syracuse	39	1968-74, 1979

Culpepper, Daunte Culver, Tyrone Current, Mike Curtis, Kevin	QB S T WR	Central Florida Fresno State Ohio State Utah State	8 29, 36 79, 71 83	2006 2008-12 1967, 1977-79 2010
Daniels, Travis Dar Dar, Kirby Darius, Donovin Dansby, Karlos Darkwa, Orleans Darnall, Bill Dar, Matt Davenport, Ron Davis, Gary Davis, Ted Davis, Vontae Davis, Will DeBerg, Steve DeMarco, Bob Del Gaizo, Jim Dellenbach, Jeff Delmas, Louis Den Herder, Vern Dennard, Mark Dennery, Mike Denney, John Dennis, Mark Denson, Autry Diamond, Lorenzo Diana, Rich Dixon, Cal Dixon, Mark Dobbins, Tim Donnalley, Kevin Dornbrook, Thom Dotson, Al Dotson, Dewayne Dotson, Lionel Douglas, Jamil Douglas, Leland Doxzon, Todd Drake, Kenyan Drayton, Troy Drougas, Tom Duarte, Thomas Duhe, A.J.	CB WR S LB RB WR P F B RB LB C CB C CB C CB C CB C CB C CB C	Louisiana State Syracuse Syracuse Auburn Tulane North Carolina Tennessee Louisville Cal Poly-SLO Georgia Tech Illinois Utah State San Jose State Dayton Tampa Wisconsin Western Michigan Central College (lowa) Texas A&M Southern Mississippi Brigham Young Illinois Notre Dame Auburn Yale Florida Virginia Iowa State North Carolina Kentucky Grambling Mississippi Arizona Arizona State Baylor Iowa State Alabama Penn State Oregon UCLA Louisiana State	21, 29 15, 87, 80 40 58 32 42 4 30 27 54 21 29 17 61 11 65 25 86, 83 63 63 63 63 63 51 65 61 79 59, 49 71, 95 75 89 17 32 84 78 84 78	2005-07 1995-98 2007 2010-12 2014 1968-69 2015-16 1985-89 1976-79 1970 2009-11 2013-15 1993 1970-71 1972, 1975 1985-94 2014-15 1971-82 1978-83 1976 2005-16 1987-93 1999-00 2005 1982 1996 1998-03 2010 1998-00 1980 1998-00 1998-00 1998-00 1998-00 1998-10
Dunaway, Jim Duper, Mark Dvorak, Rick Dyer, Deon	DT WR DE FB	Mississippi Northwestern State (La.) Wichita State North Carolina	78 85 75 33	1972 1982-92 1977 2000-02
		<b>– E –</b>	40	
Easlick, Doug Edmunds, Ferrell Edmunds, Randall Edwards, Antuan Edwards, Robert Egnew, Michael Elia, Bruce Ellerbe, Dannell Ellis, Craig Ellis, Ken Emanuel, Bert Emanuel, Frank Emtman, Steve Ephraim, Alonzo Epps, Dedrick	FB TE LB S RB TE LB LB CB WR LB DT C/G TE	Virginia Tech Maryland Georgia Tech Clemson Georgia Missouri Ohio State Georgia San Diego State Southern Rice Tennessee Washington Alabama Miami (Fla.)	42 80 55 21 47 84 50 59 33 48 87 50 94 63 81	2004 1988-92 1968-69 2004 2002 2012-13 1975 2013-14 1986 1976 2000 1966-69 1995-96 2005 2010

Erickson, Craig Erlandson, Tom Evans, Frederick Evans, Heath Evans, Norm	QB LB DT FB T	Miami (Fla.) Washington State Texas State Auburn Texas Christian	7 53 62 44 73	1996-98 1966-67 2006 2005 1966-75
		– F –		
Faaola, Nuu Faison, Earl Farley, Dale Farmer, George Fasano, Anthony Faulkner, Jeff Fede, Terrence Feeley, A.J. Feely, Jay Feinga, Ray Feldman, Todd Ferguson, Jason Fernandez, Manny Fiedler, Jay Fields, Brandon Fifita, Steve Finnegan, Cortland Fleming, Marv Flemons, Ronald Fletcher, Jamar Fluellen, Andre Folau, Spencer Folau, Spencer Foley, Tim Folsom, J.D. Fonoti, Toniu Forsey, Brock Foster, Arian Foster, Jerome Foster, Roy Fowler, Charlie Fowlkes, Dennis Fox, Jason Foxx, Dion Francis, A.J. Franklin, Andra Franklin, Tony Franks, Andrew Freeman, Arturo Freeny, Jonathan Frerotte, Gus Fryar, Irving Frye, Brandon Frye, David Fultz, Mike Funchess, Tom Furjanic, Tony	FDLBR TELE BRANDO PTBELEBTTSBGBBTGGBTBTBKKSBBRTBTTB	Hawaii Indiana West Virginia Southern Notre Dame Southern Marist Oregon Michigan Brigham Young Kent State Georgia Utah Dartmouth Michigan State Utah Samford Utah Texas A&M Wisconsin Florida State Idaho Purdue Weber State Nebraska Boise State Tennessee Ohio State Southern California Houston West Virginia Miami (Fla.) James Madison Maryland Nebraska Texas A&M Rensselaer Polytechnic Inst. South Carolina Rutgers Tulsa Nebraska Virginia Tech Purdue Nebraska Jackson State Notre Dame	34 84 58 86 80 75 78 7 3 69 82 95 75 9 4, 2 60 24 80 79 24, 21 90 60 25 59 71 43 29 78 61 71 52 74 57 75 75 75 75 75 75 75 75 75 75 75 75	1989 1966 1971 1987 2008-12 1990 2014-16 2004-05 2007 2010-11 1987 2008-09 1968-75 2000-04 2007-14 2007 2014 1970-74 2004 2001-03 2012 2001 1970-80 2009 2006 2004 2016 1982-90 1967-68 1987 2014-15 1994-95 2015 1981-84 1988 2015-16 2000-04 2012-14 2005 1993-95 2008 1986-89 1981 1974 1988
- arjaine, rony				1700
Godo Carelian	מק	- <b>G</b> -	27	2007
Gado, Samkon Gadsden, Oronde Gaffney, Jabar Gaines, Chris Gaines, William Galbreath, Harry Galyon, Scott Gamble, Trent Gardener, Daryl Gardner, Andrew Gardner, Donnie Garner, Nate Gary, Cleveland Gary, Shamiel	RB WR WR LB DT G B DT T DE G/T RB S	Liberty Winston-Salem State Florida Vanderbilt Florida Tennessee Tennessee Wyoming Baylor Georgia Tech Kentucky Arkansas Miami (Fla.) Oklahoma State	27 86 10 58 93 62 58 42 92 63 79 75 32 27	2007 1998-03 2012 1988 1994 1988-92 2000-02 2000-03 1996-01 2009 1991 2009-14 1994 2015

Gates, Clyde Gbaja-Biamila, Akbar Geathers, Clifton Giaquinto, Nick Gibson, Brandon Gibson, Ernest Giesler, Jon Gilchrist, Cookie Gillislee, Mike Gilmore, Bryan Gilmore, Jim Ginn, Hubert Ginn, Ted Jr. Glenn, Jason Glenn, Kerry Goar, Guy Gogan, Kevin Golic, Mike Goode, Irv Goode, Irv Goode, Tom Goodman, André Goodmin, Hunter Gordon, Lamar Gordon, Larry Gore, Stacy Grady, Garry Graf, Rick Graham, Shayne Gramatica, Bill Grant, African Grant, Ernest Grant, Jakeem Grau, Jeff Gray, Chris Gray, Jonas Gray, MarQueis	WRELEBRUG RBRULC COLORD CHEBBRUS TREST RESTRICT RESTRICT RESTREST RESTRICT RESTRICT RESTRICT RESTRICT RESTRICT RESTRICT RESTRESTRESTRESTRESTRESTRESTRESTRESTREST	Abilene-Christian San Diego State South Carolina Connecticut Washington State Furman Michigan None Florida Midwestern State Ohio State Texas A&M Minnesota Colorado State Washington Notre Dame Kentucky Alabama Mississippi State South Carolina Texas A&M North Dakota State Arkansas State Eastern Michigan Wisconsin Virginia Tech South Florida Illinois Arkansas Pine-Bluff Texas Tech UCLA Auburn Notre Dame Minnesota	10 93 62 35 10 42 79 2 23 82 66 32, 33, 28 19 51 35 67 66 96 55 22 28 29, 21 83 30 50 3 29 58, 99 16 11 41 97 19 47 62 29 48 42	2011 2007 2010 1980-81 2013-14 1989 1979-88 1966 2013-14 2004-05 1987 1970-75 2007-09 2005 1990-92 1987 1993 1973-74 1989 1966-69 2006-08 1999-01 2004 1976-82 1987 1969 1987-90 2011 2004 1976-82 1987 1969 1987-90 2011 2004 1990-2000-01 2016 2003 1993-96 2015 2016
Greene, Andrew Greenwood, Morlon Gregory, Damian Griese, Bob Griese, Brian Griggs, David Grigsby, Boomer Grimes, Brent Grimsley, John Groth, Jeff Grove, Jake	G LB DT QB QB LB/DE FB CB LB WR	Indiana Syracuse Illinois State Purdue Michigan Virginia Illinois State Shippensburg Kentucky Bowling Green Virginia Tech	68 52 75, 98 12 14 92 46 21 59 85 64	1995 2001-04 2000-01 1967-80 2003 1989-93 2008 2013-15 1991-93 1979 2009
Gruber, Bob	Т	Pittsburgh  - H -	71	1987
Hadnot, Rex Hagan, Derek Haley, Jermaine Halterman, Aaron Hamilton, Michael Hammond, Kim Hampton, Lorenzo Hand, Norman Harden, Bobby Hardy, Bruce Harper, Jack	C/G WR DT TE LB QB RB DT S TE RB	Houston Arizona State Butte College Indiana North Carolina A&T Florida State Florida Mississippi Miami (Fla.) Arizona State Florida	66 82 94 80 50 15 27 96, 98 45 84 29	2004-07 2006-08 2000-02 2007 2000 1968 1985-89 1995-96 1990-93 1978-89 1967-68

	0.0		2	2007
Harrington, Joey	QB	Oregon	3	2006
Harris, Al	CB LB	Texas A&M-Kingsville	31 51	2010
Harris, Anthony	S	Auburn Vanderbilt	25	1996-99 1997
Harris, Corey Harris, Duriel	WR	New Mexico State	26, 82	1976-83, 1985
Harris, Leroy	FB	Arkansas State	38	1977-78
Harris, Tuff	S	Montana	35	2007
Harrison, Lloyd	CB	North Carolina State	20	2007
Hartline, Andrew	G	Central Michigan	60	2002
Hartline, Brian	WR	Ohio State	82	2009-14
Hatcher, Dale	Р	Clemson	7	1993
Hawthorne, Ed	NT	Minnesota	74	1995
Hayes, Jeff	Р	North Carolina	5	1987
Haynes, Abner	RB	North Texas State	28	1967
Haynos, Joey	TE	Maryland	81	2008-09
Hazel, Matt	WR	Coastal Carolina	83	2015
Heath, Clayton	RB	Wake Forest	35	1976
Heath, T.J.	CB	Jacksonville State	36	2014
Heffner-Liddiard, Bro		Colorado	48	2000
Heflin, Vince	WR	Central State (Ohio)	88	1982-85
Heinz, Bob	DT T	Pacific Penn State	72 73	1969-77 1993-95
Heller, Ron Heller, Will	ΤĖ	Georgia Tech	85	2005
Hendel, Andy	LB	North Carolina State	90	1986
Hendricks, Tommy	LB	Michigan	51	2000-03
Hendy, A.J.	S	Maryland	37	2016
Henne, Chad	QB	Michigan	7	2008-11
Henry, Charles	TE	Miami (Fla.)	87	1991
Henry, Leonard	RB	East Carolina	26	2002-04
Hester, Ron	LB	Florida State	53	1982-84
Hewitt, Neville	LB	Marshall	46	2015-16
Higgins, Jim	G	Xavier	65	1966
Higgs, Mark	RB	Kentucky	21	1990-94
Hill, Barry	_ S	Iowa State	44	1975-76
Hill, Eddie	RB	Memphis State	31	1981-84
Hill, Ike	WR	Catawba	81	1976
Hill, Nate	DE	Auburn	92	1988
Hill, Randal	WR CB	Miami (Fla.)	81, 89 28	1991, 1995-96 1998-00
Hill, Ray Hill, Renaldo	S	Michigan State Michigan State	26 24	2006-08
Hill, Sean	CB/S	Montana State	31	1994-96
Hilliard, Lex	RB	Montana	26	2009-11
Hines, Jimmy	WR	Texas Southern	99	1969
Hobley, Liffort	S	Louisiana State	29	1987-93
Holliday, Vonnie	DT/DE	North Carolina	91	2005-08
Hollier, Dwight	LB	North Carolina	50	1992-99
Holmes, Alex	TE	Southern California	89	2005
Holmes, John	DE	Florida A&M	85	1966
Holmes, Mike	WR	Texas Southern	43	1976
Hooper, Trell	CB	Memphis State	45	1987
Hoover, Houston	G	Jackson State	64	1994
Hopkins, Jerry	LB	Texas A&M	51	1967-68
Hoskins, Gator	TE	Marshall	89 25	2014
Howard, Reggie	СВ <b>СВ</b>	Memphis	25 <b>25</b>	2004-05 <b>2016</b>
<b>Howard, Xavien</b> Howell, Mike	S	<b>Baylor</b> Grambling	<b>25</b> 44	1972
Howell, Steve	FB	Baylor	36	1979-81
Huard, Damon	QB	Washington	11	1997-00
Huddleston, Jim	Ğ	Virginia	68	1987
Hudock, Mike	Č	Miami (Fla.)	52	1966
Hull, Mike	LB	Penn State	45	2015-16
Humphrey, Bobby	RB	Alabama	44	1992
Hunt, Jack	S	Louisiana State	43	2006
Hunter, Billy	RB	Syracuse	24	1966
Hunter, Jeff	DE	Albany (Ga.) State	97	1992-93
Hunter, Justin	WR	Tennessee	15	2016
Hutton, Tom	Р	Tennessee	4	1999
		-1-		
1 11 8 8 8 1			40	4001
laquaniello, Mike	S	Michigan State	48	1991

Incognito, Richie	G/C	Nebraska	68	2010-13
Ingram, Mark	WR	Michigan State	82	1993-94
Irvin, Mark	S	Bethune-Cookman	46	1987 2000-01
Irwin, Heath Irwin, Tim	G T	Colorado Tennessee	66 76	1994
Ismail, Qadry	WR	Syracuse	86	1997
Isom, Rickey	FB	North Carolina State	20	1987
Izzo, Larry	LB	Rice	53	1996-00
		– J –		
Jackson, Calvin	CB/S	Auburn	38	1994-99
Jackson, Eddie	СВ	Arkansas	35, 20	2005-06
Jackson, Frank	WR	Southern Methodist	26	1966-67
Jackson, Keith	TE	Oklahoma	88	1992-94
Jackson, Tyoka Jackson, Vestee	DE CB	Penn State Washington	97 24	1994 1991-93
Jacobs, Ray	DT	Howard Payne	84	1967-68
Jacobs, Tim	CB	Delaware	34	1996-97
Jacobson, Steve	DE	Abilene-Christian	72	1987
Jacox, Kendyl	G	Kansas State	64	2006
Jacquet, Nate	WR	San Diego State	19, 88	1998-99
James, Ja'Wuan James, Jeno	<b>T</b> G	<b>Tennessee</b> Auburn	<b>70</b> 78	<b>2014-16</b> 2004-06
James, LaMichael	RB	Oregon	33	2014-15
Jaquess, Pete	S	Eastern New Mexico	44	1966-67
Jarostchuk, Ilia	LB	New Hampshire	58	1988
Jaworski, Ron	QB	Youngstown State	17	1987-88
Jeffries, Greg	S	Virginia	25	1999-00
Jenkins, Al Jenkins, Corey	G/T LB	Tulsa South Carolina	60 57	1972 2003-04
Jenkins, Ed	RB	Holy Cross	28	1972
Jenkins, Jelani	LB	Florida	53	2013-16
Jennings, Greg	WR	Western Michigan	85	2015
	B/WR/RB	Boston University	11	1981-92
Jerman, Greg	G/T	Baylor	60	2002-04
Jerry, John Joe, Billy	G RB	Mississippi Villanova	74 33	2010-13 1966
John, Ulrick	T	Georgia State	68	2015
Johnson, Al	Ċ	Wisconsin	60	2008
Johnson, Albert	WR	Southern Methodist	16, 83	2001-02
Johnson, Anthony	DT	Louisiana State	76	2014
Johnson, Curtis	CB TE	Toledo Iowa State	45 87	1970-78 1983-87
Johnson, Dan Johnson, Demetrio	_	Missouri	23	1987
Johnson, Greg	G G	Oklahoma	73	1988
Johnson, J.J.	RB	Mississippi State	32	1999-01
Johnson, James-Mi		Nevada	56	2015
Johnson, Larry	RB	Penn State	23	2011 2010
Johnson, Micah Johnson, Pat	LB S	Kentucky Purdue	57 24	1995
Johnson, Pete	FB	Ohio State	46	1984
Jones, Aaron	DE	Eastern Kentucky	97	1996
Jones, Chris	DT	Bowling Green '	52	2016
Jones, Dominque	TE	Shepherd	85	2016
Jones, Don	S P	Arkansas State	36, 38	2013-14 2005-06
Jones, Donnie Jones, Jason	DE	Louisiana State Eastern Michigan	5 98	2005-06
Jones, Nate	CB	Rutgers	33, 32	2008-09, 2011
Jones, Ray	СВ	Southern	49	1971
Jones, Reshad	S	Georgia	20	2010-16
Jones, Robert	LB	East Carolina	52	1998-00
Jones, Tebucky Jordan, Charles	S WR	Syracuse	24 88	2005 1996-98
Jordan, Charles Jordan, Dion	DE	Long Beach City College Oregon	88 95	2013-14
Joswick, Bob	DE	Tulsa	80	1968-69
Judie, Éd	LB	Northern Arizona	91	1984
Judson, William	СВ	South Carolina State	49	1981-89
Junior, E.J.	LB	Alabama	54	1989-91

_	K	_
	$\mathbf{r}$	

Kaddu, JoshLBOregon57Kaeding, NateKIowa9Keating, BillDTMichigan72Kehoe, ScottTIllinois71Kelly, BenCBColorado35, 20Kershaw. WilliamLBMaryland58	
Kaeding, NateKIowa9Keating, BillDTMichigan72Kehoe, ScottTIllinois71Kelly, BenCBColorado35, 20	2012-13
Keating, Bill DT Michigan 72 Kehoe, Scott T Illinois 71 Kelly, Ben CB Colorado 35, 20	2012-13
Kehoe, Scott T Illinois 71 Kelly, Ben CB Colorado 35, 20	
Kelly, Ben CB Colorado 35, 20	1967
	1987
Korchaw William IR Manuland 50	2000-01
· · · · · · · · · · · · · · · · · · ·	2008-09
Keyes, Jimmy LB/K Mississippi 52	1968-69
Kidd, John P Northwestern 17	1994-97
Kiick, Jim RB Wyoming 21	1968-74
Kinchen, Brian TE Louisiana State 88	1988-90
Kindig, Howard G/C Cal State-Los Angeles 54	1972-73
King, Vick RB McNeese State 33	2004
Kirby, Terry RB Virginia 43, 42	1993-95
Kitts, Jim FB Ferrum College 48	1997-98
Klingbeil, Chuck NT Northern Michigan 99	1991-95
Knight, Sammy S Southern California 24	2003-04
Knott, Jake LB Iowa State 45	2014
Koch, Greg T Arkansas 68	1986-87
Kocourek, Dave TE Wisconsin 83	1966
Kolen, Mike LB Auburn 57	1970-77
Kolic, Larry LB Ohio State 94, 54	1986-88
Konecny, Mark RB Alma 41	1987
Konrad, Rob FB Syracuse 44	1999-04
Kopp, Jeff LB Southern California 52	1995
Kosar, Bernie QB Miami (Fla.) 19	1994-96
Kovacs, Jordan S Michigan 44, 32	2013-15
Kozlowski, Mike S Colorado 37, 40	1979-86
Krauss, Barry LB Alabama 58	1989
	1969-70
	1970-84
Kumerow, Eric DE Ohio State 90	1988-90
-L-	
Laakso, Eric T Tulane 68	1978-84
Lamb, Mack CB Tennessee State 45	1967-68
Lambrecht, Mike DT St. Cloud State 69	1987-89
Land, Mel LB Michigan State 52	1979
Land, Mel LB Michigan State 52	1979 <b>2014-16</b>
Land, Mel LB Michigan State 52 Landry, Jarvis WR Louisiana State 14	
Land, Mel LB Michigan State 52 Landry, Jarvis WR Louisiana State 14 Lane, Jorvorskie FB Texas A&M 41	<b>2014-16</b> 2012
Land, Mel LB Michigan State 52 Landry, Jarvis WR Louisiana State 14 Lane, Jorvorskie FB Texas A&M 41 Langer, Jim C South Dakota State 62	<b>2014-16</b> 2012 1970-79
Land, Mel LB Michigan State 52 Landry, Jarvis WR Louisiana State 14 Lane, Jorvorskie FB Texas A&M 41 Langer, Jim C South Dakota State 62 Langford, Kendall DE Hampton 70	2014-16 2012 1970-79 2008-11
Land, Mel LB Michigan State 52 Landry, Jarvis WR Louisiana State 14 Lane, Jorvorskie FB Texas A&M 41 Langer, Jim C South Dakota State 62 Langford, Kendall DE Hampton 70 Lankford, Paul CB Penn State 44	2014-16 2012 1970-79 2008-11 1982-91
Land, Mel LB Michigan State 52 Landry, Jarvis WR Louisiana State 14 Lane, Jorvorskie FB Texas A&M 41 Langer, Jim C South Dakota State 62 Langford, Kendall DE Hampton 70 Lankford, Paul CB Penn State 44 Lawless, Burton G Florida 71	2014-16 2012 1970-79 2008-11 1982-91 1981
Land, Mel LB Michigan State 52 Landry, Jarvis WR Louisiana State 14 Lane, Jorvorskie FB Texas A&M 41 Langer, Jim C South Dakota State 62 Langford, Kendall DE Hampton 70 Lankford, Paul CB Penn State 44 Lawless, Burton G Florida 71 Lee, Donald TE Mississippi State 85	2014-16 2012 1970-79 2008-11 1982-91 1981 2003-04
Land, Mel LB Michigan State 52 Landry, Jarvis WR Louisiana State 14 Lane, Jorvorskie FB Texas A&M 41 Langer, Jim C South Dakota State 62 Langford, Kendall DE Hampton 70 Lankford, Paul CB Penn State 44 Lawless, Burton G Florida 71 Lee, Donald TE Mississippi State 85 Lee, Larry G/C UCLA 63, 66	2014-16 2012 1970-79 2008-11 1982-91 1981 2003-04 1985-86
Land, Mel LB Michigan State 52 Landry, Jarvis WR Louisiana State 14 Lane, Jorvorskie FB Texas A&M 41 Langer, Jim C South Dakota State 62 Langford, Kendall DE Hampton 70 Lankford, Paul CB Penn State 44 Lawless, Burton G Florida 71 Lee, Donald TE Mississippi State 85 Lee, Larry G/C UCLA 63, 66 Lee, Ronnie T/TE Baylor 86, 72 1979-82	2014-16 2012 1970-79 2008-11 1982-91 1981 2003-04 1985-86 1984-89
Land, Mel LB Michigan State 52 Landry, Jarvis WR Louisiana State 14 Lane, Jorvorskie FB Texas A&M 41 Langer, Jim C South Dakota State 62 Langford, Kendall DE Hampton 70 Lankford, Paul CB Penn State 44 Lawless, Burton G Florida 71 Lee, Donald TE Mississippi State 85 Lee, Larry G/C UCLA 63, 66 Lee, Ronnie T/TE Baylor 86, 72 1979-82 Lee, Shawn NT North Alabama 98	2014-16 2012 1970-79 2008-11 1982-91 1981 2003-04 1985-86 1984-89 1990-91
Land, Mel         LB         Michigan State         52           Landry, Jarvis         WR         Louisiana State         14           Lane, Jorvorskie         FB         Texas A&M         41           Langer, Jim         C         South Dakota State         62           Langford, Kendall         DE         Hampton         70           Lankford, Paul         CB         Penn State         44           Lawless, Burton         G         Florida         71           Lee, Donald         TE         Mississippi State         85           Lee, Larry         G/C         UCLA         63, 66           Lee, Ronnie         T/TE         Baylor         86, 72         1979-82           Lee, Shawn         NT         North Alabama         98           Lehan, Michael         CB         Minnesota         30, 22	2014-16 2012 1970-79 2008-11 1982-91 1981 2003-04 1985-86 1984-89 1990-91 2006-08
Land, Mel LB Michigan State 52 Landry, Jarvis WR Louisiana State 14 Lane, Jorvorskie FB Texas A&M 41 Langer, Jim C South Dakota State 62 Langford, Kendall DE Hampton 70 Lankford, Paul CB Penn State 44 Lawless, Burton G Florida 71 Lee, Donald TE Mississippi State 85 Lee, Larry G/C UCLA 63, 66 Lee, Ronnie T/TE Baylor 86, 72 1979-82 Lee, Shawn NT North Alabama 98 Lehan, Michael CB Minnesota 30, 22 Leigh, Charles RB None 15, 36, 23	2014-16 2012 1970-79 2008-11 1982-91 1981 2003-04 1985-86 1984-89 1990-91 2006-08 1971-74
Land, Mel         LB         Michigan State         52           Landry, Jarvis         WR         Louisiana State         14           Lane, Jorvorskie         FB         Texas A&M         41           Langer, Jim         C         South Dakota State         62           Langford, Kendall         DE         Hampton         70           Lankford, Paul         CB         Penn State         44           Lawless, Burton         G         Florida         71           Lee, Donald         TE         Mississippi State         85           Lee, Larry         G/C         UCLA         63, 66           Lee, Ronnie         T/TE         Baylor         86, 72         1979-82           Lee, Shawn         NT         North Alabama         98           Lehan, Michael         CB         Minnesota         30, 22           Leigh, Charles         RB         None         15, 36, 23           LeJeune, Norman         S         Louisiana State         42	2014-16 2012 1970-79 2008-11 1982-91 1981 2003-04 1985-86 1984-89 1990-91 2006-08 1971-74 2005-06
Land, Mel LB Michigan State 52 Landry, Jarvis WR Louisiana State 14 Lane, Jorvorskie FB Texas A&M 41 Langer, Jim C South Dakota State 62 Langford, Kendall DE Hampton 70 Lankford, Paul CB Penn State 44 Lawless, Burton G Florida 71 Lee, Donald TE Mississippi State 85 Lee, Larry G/C UCLA 63, 66 Lee, Ronnie T/TE Baylor 86, 72 1979-82 Lee, Shawn NT North Alabama 98 Lehan, Michael CB Minnesota 30, 22 Leigh, Charles RB None 15, 36, 23 LeJeune, Norman S Louisiana State 42 Lekkerkerker, Cory T California-Davis 71	2014-16 2012 1970-79 2008-11 1982-91 1981 2003-04 1985-86 1984-89 1990-91 2006-08 1971-74 2005-06 2007
Land, Mel LB Michigan State 52 Landry, Jarvis WR Louisiana State 14 Lane, Jorvorskie FB Texas A&M 41 Langer, Jim C South Dakota State 62 Langford, Kendall DE Hampton 70 Lankford, Paul CB Penn State 44 Lawless, Burton G Florida 71 Lee, Donald TE Mississippi State 85 Lee, Larry G/C UCLA 63, 66 Lee, Ronnie T/TE Baylor 86, 72 1979-82 Lee, Shawn NT North Alabama 98 Lehan, Michael CB Minnesota 30, 22 Leigh, Charles RB None 15, 36, 23 LeJeune, Norman S Louisiana State 42 Lekkerkerker, Cory T California-Davis 71 Lemon, Cleo QB Arkansas State 17	2014-16 2012 1970-79 2008-11 1982-91 1981 2003-04 1985-86 1990-91 2006-08 1971-74 2005-06 2007 2005-07
Land, Mel LB Michigan State 52 Landry, Jarvis WR Louisiana State 14 Lane, Jorvorskie FB Texas A&M 41 Langer, Jim C South Dakota State 62 Langford, Kendall DE Hampton 70 Lankford, Paul CB Penn State 44 Lawless, Burton G Florida 71 Lee, Donald TE Mississippi State 85 Lee, Larry G/C UCLA 63, 66 Lee, Ronnie T/TE Baylor 86, 72 1979-82 Lee, Shawn NT North Alabama 98 Lehan, Michael CB Minnesota 30, 22 Leigh, Charles RB None 15, 36, 23 LeJeune, Norman S Louisiana State 42 Lekkerkerker, Cory T California-Davis 71 Lemon, Cleo QB Arkansas State 17 Lethridge, Zebbie CB Texas Tech 37	2014-16 2012 1970-79 2008-11 1982-91 1981 2003-04 1985-86 1984-89 1990-91 2006-08 1971-74 2005-06 2007
Land, Mel LB Michigan State 52 Landry, Jarvis WR Louisiana State 14 Lane, Jorvorskie FB Texas A&M 41 Langer, Jim C South Dakota State 62 Langford, Kendall DE Hampton 70 Lankford, Paul CB Penn State 44 Lawless, Burton G Florida 71 Lee, Donald TE Mississippi State 85 Lee, Larry G/C UCLA 63, 66 Lee, Ronnie T/TE Baylor 86, 72 1979-82 Lee, Shawn NT North Alabama 98 Lehan, Michael CB Minnesota 30, 22 Leigh, Charles RB None 15, 36, 23 LeJeune, Norman S Louisiana State 42 Lekkerkerker, Cory T California-Davis 71 Lemon, Cleo QB Arkansas State 17	2014-16 2012 1970-79 2008-11 1982-91 1981 2003-04 1985-86 1990-91 2006-08 1971-74 2005-06 2007 2005-07
Land, Mel         LB         Michigan State         52           Landry, Jarvis         WR         Louisiana State         14           Lane, Jorvorskie         FB         Texas A&M         41           Langer, Jim         C         South Dakota State         62           Langford, Kendall         DE         Hampton         70           Lankford, Paul         CB         Penn State         44           Lawless, Burton         G         Florida         71           Lee, Donald         TE         Mississippi State         85           Lee, Larry         G/C         UCLA         63, 66           Lee, Ronnie         T/TE         Baylor         86, 72         1979-82           Lee, Shawn         NT         North Alabama         98         22           Leigh, Charles         RB         None         15, 36, 23         22           Leigh, Charles         RB         None         15, 36, 23         22           Lekkerkerker, Cory         T         California-Davis         71           Lemon, Cleo         QB         Arkansas State         17           Lethridge, Zebbie         CB         Texas Tech         37	2014-16 2012 170-79 2008-11 1982-91 1981 2003-04 1985-86 1984-89 1990-91 2006-08 1971-74 2005-06 2007 2001
Land, Mel LB Michigan State 52 Landry, Jarvis WR Louisiana State 14 Lane, Jorvorskie FB Texas A&M 41 Langer, Jim C South Dakota State 62 Langford, Kendall DE Hampton 70 Lankford, Paul CB Penn State 44 Lawless, Burton G Florida 71 Lee, Donald TE Mississippi State 85 Lee, Larry G/C UCLA 63, 66 Lee, Ronnie T/TE Baylor 86, 72 1979-82 Lee, Shawn NT North Alabama 98 Lehan, Michael CB Minnesota 30, 22 Leigh, Charles RB None 15, 36, 23 LeJeune, Norman S Louisiana State 42 Lekkerkerker, Cory T California-Davis 71 Lemon, Cleo QB Arkansas State 17 Lethridge, Zebbie CB Texas Tech 37 Lewis, David TE California 87, 89 Limbrick, Garrett FB Oklahoma State 32	2014-16 2012 170-79 2008-11 1982-91 1981 2003-04 1985-86 1984-89 1990-91 2006-08 1971-74 2005-06 2007 2005-07 2001 1987
Land, Mel LB Michigan State 52 Landry, Jarvis WR Louisiana State 14 Lane, Jorvorskie FB Texas A&M 41 Langer, Jim C South Dakota State 62 Langford, Kendall DE Hampton 70 Lankford, Paul CB Penn State 44 Lawless, Burton G Florida 71 Lee, Donald TE Mississippi State 85 Lee, Larry G/C UCLA 63, 66 Lee, Ronnie T/TE Baylor 86, 72 1979-82 Lee, Shawn NT North Alabama 98 Lehan, Michael CB Minnesota 30, 22 Leigh, Charles RB None 15, 36, 23 LeJeune, Norman S Louisiana State 42 Lekkerkerker, Cory T California-Davis 71 Lemon, Cleo QB Arkansas State 17 Lethridge, Zebbie CB Texas Tech 37 Lewis, David TE California 87, 89 Limbrick, Garrett FB Oklahoma State 32 Linkenbach, Jeff T Cincinnati 72	2014-16 2012 1970-79 2008-11 1981-2003-04 1985-86 1984-89 1990-91 2006-08 1971-74 2005-06 2007 2005-07 2001 1987 1990 2015
Land, Mel LB Michigan State 52 Landry, Jarvis WR Louisiana State 14 Lane, Jorvorskie FB Texas A&M 41 Langer, Jim C South Dakota State 62 Langford, Kendall DE Hampton 70 Lankford, Paul CB Penn State 44 Lawless, Burton G Florida 71 Lee, Donald TE Mississippi State 85 Lee, Larry G/C UCLA 63, 66 Lee, Ronnie T/TE Baylor 86, 72 1979-82 Lee, Shawn NT North Alabama 98 Lehan, Michael CB Minnesota 30, 22 Leigh, Charles RB None 15, 36, 23 LeJeune, Norman S Louisiana State 42 Lekkerkerker, Cory T California-Davis 71 Lemon, Cleo QB Arkansas State 17 Lethridge, Zebbie CB Texas Tech 37 Lewis, David TE California 87, 89 Limbrick, Garrett FB Oklahoma State 32 Lippett, Tony CB Michigan State 36	2014-16 2012 170-79 2008-11 1982-91 1981 2003-04 1985-86 1984-89 1990-91 2006-08 1971-74 2005-06 2007 2005-07 2001 1987 1990 2015-16
Land, Mel LB Michigan State 52 Landry, Jarvis WR Louisiana State 14 Lane, Jorvorskie FB Texas A&M 41 Langer, Jim C South Dakota State 62 Langford, Kendall DE Hampton 70 Lankford, Paul CB Penn State 44 Lawless, Burton G Florida 71 Lee, Donald TE Mississippi State 85 Lee, Larry G/C UCLA 63, 66 Lee, Ronnie T/TE Baylor 86, 72 1979-82 Lee, Shawn NT North Alabama 98 Lehan, Michael CB Minnesota 30, 22 Leigh, Charles RB None 15, 36, 23 LeJeune, Norman S Louisiana State 42 Lekkerkerker, Cory T California-Davis 71 Lemon, Cleo QB Arkansas State 17 Lethridge, Zebbie CB Texas Tech 37 Lewis, David TE California 87, 89 Limbrick, Garrett FB Oklahoma State 32 Linkenbach, Jeff T Cincinnati 72 Lippett, Tony CB Michigan State 36 Little, George DE Iowa 99	2014-16 2012 170-79 2008-11 1982-91 1981 2003-04 1985-86 1984-89 1990-91 2006-08 1971-74 2005-06 2007 2005-07 2001 1987 1990 2015 2015-16 1985-87
Land, Mel LB Michigan State 52 Landry, Jarvis WR Louisiana State 14 Lane, Jorvorskie FB Texas A&M 41 Langer, Jim C South Dakota State 62 Langford, Kendall DE Hampton 70 Lankford, Paul CB Penn State 44 Lawless, Burton G Florida 71 Lee, Donald TE Mississippi State 85 Lee, Larry G/C UCLA 63, 66 Lee, Ronnie T/TE Baylor 86, 72 1979-82 Lee, Shawn NT North Alabama 98 Lehan, Michael CB Minnesota 30, 22 Leigh, Charles RB None 15, 36, 23 LeJeune, Norman S Louisiana State 42 Lekkerkerker, Cory T California-Davis 71 Lethridge, Zebbie CB Texas Tech 37 Lewis, David TE California 87, 89 Limbrick, Garrett FB Oklahoma State 32 Linkenbach, Jeff T Cincinnati 72 Lippett, Tony CB Michigan State 36 Little, George DE lowa 99 Little, Larry G Bethune Cookman 66	2014-16 2012 170-79 2008-11 1981-203-04 1985-86 1984-89 1990-91 2006-08 1971-74 2005-06 2007 2005-07 2001 1987 1990 2015-16 1985-87 1969-80
Land, Mel LB Michigan State 52 Landry, Jarvis WR Louisiana State 14 Lane, Jorvorskie FB Texas A&M 41 Langer, Jim C South Dakota State 62 Langford, Kendall DE Hampton 70 Lankford, Paul CB Penn State 44 Lawless, Burton G Florida 71 Lee, Donald TE Mississippi State 85 Lee, Larry G/C UCLA 63, 66 Lee, Ronnie T/TE Baylor 86, 72 1979-82 Lee, Shawn NT North Alabama 98 Lehan, Michael CB Minnesota 30, 22 Leigh, Charles RB None 15, 36, 23 LeJeune, Norman S Louisiana State 42 Lekkerkerker, Cory T California-Davis 71 Lemon, Cleo QB Arkansas State 17 Lethridge, Zebbie CB Texas Tech 37 Lewis, David TE California 87, 89 Limberick, Garrett FB Oklahoma State 32 Linkenbach, Jeff T Cincinnati 72 Lippett, Tony CB Michigan State 36 Little, George DE lowa 99 Little, Larry G Bethune Cookman 66 Liwienski, Chris G Bethune Cookman 66 Liwienski, Chris G Bethune Cookman 76	2014-16 2012 1970-79 2008-11 1981-203-04 1985-86 1984-89 1990-91 2006-08 1971-74 2005-06 2007 2001 1987 1990 2015 2015-16 1985-87 1969-80 2007
Land, Mel LB Michigan State 52 Landry, Jarvis WR Louisiana State 14 Lane, Jorvorskie FB Texas A&M 41 Langer, Jim C South Dakota State 62 Langford, Kendall DE Hampton 70 Lankford, Paul CB Penn State 44 Lawless, Burton G Florida 71 Lee, Donald TE Mississippi State 85 Lee, Larry G/C UCLA 63, 66 Lee, Ronnie T/TE Baylor 86, 72 1979-82 Lee, Shawn NT North Alabama 98 Lehan, Michael CB Minnesota 30, 22 Leigh, Charles RB None 15, 36, 23 LeJeune, Norman S Louisiana State 42 Lekkerkerker, Cory T California-Davis 71 Lemon, Cleo QB Arkansas State 17 Lethridge, Zebbie CB Texas Tech 37 Lewis, David TE California 87, 89 Limbrick, Garrett FB Oklahoma State 32 Linkenbach, Jeff T Cincinnati 72 Lippett, Tony CB Michigan State 36 Little, George DE lowa 99 Little, Larry G Bethune Cookman 66 Liwienski, Chris G Indiana 76 Logan, Marc FB Kentucky 20	2014-16 2012 170-79 2008-11 1982-91 1981 2003-04 1985-86 1984-89 1990-91 2006-08 2007 2005-06 2007 2005-07 2005-07 2001 1987 1990 2015-16 1985-87 1969-80 2007 1989-91
Land, Mel LB Michigan State 52 Landry, Jarvis WR Louisiana State 14 Lane, Jorvorskie FB Texas A&M 41 Langer, Jim C South Dakota State 62 Langford, Kendall DE Hampton 70 Lankford, Paul CB Penn State 44 Lawless, Burton G Florida 71 Lee, Donald TE Mississippi State 85 Lee, Larry G/C UCLA 63, 66 Lee, Ronnie T/TE Baylor 86, 72 1979-82 Lee, Shawn NT North Alabama 98 Lehan, Michael CB Minnesota 30, 22 Leigh, Charles RB None 15, 36, 23 LeJeune, Norman S Louisiana State 42 Lekkerkerker, Cory T California-Davis 71 Lemon, Cleo QB Arkansas State 17 Lewis, David TE California 87, 89 Limbrick, Garrett FB Oklahoma State 32 Linkenbach, Jeff T Cincinnati 72 Lippett, Tony CB Michigan State 36 Little, George DE Iowa 99 Little, Larry G Bethune Cookman 66 Liwienski, Chris G Indiana 76 Logan, Marc FB Kentucky 20 London, Brandon WR Massachusetts 17	2014-16 2012 170-79 2008-11 1982-91 1981 2003-04 1985-86 1984-89 1990-91 2006-08 1971-74 2005-06 2007 2005-07 2001 1987 1990 2015 2015-16 1985-87 1969-80 2007
Land, Mel LB Michigan State 52 Landry, Jarvis WR Louisiana State 14 Lane, Jorvorskie FB Texas A&M 41 Langer, Jim C South Dakota State 62 Langford, Kendall DE Hampton 70 Lankford, Paul CB Penn State 44 Lawless, Burton G Florida 71 Lee, Donald TE Mississippi State 85 Lee, Larry G/C UCLA 63, 66 Lee, Ronnie T/TE Baylor 86, 72 1979-82 Lee, Shawn NT North Alabama 98 Lehan, Michael CB Minnesota 30, 22 Leigh, Charles RB None 15, 36, 23 LeJeune, Norman S Louisiana State 42 Lekkerkerker, Cory T California-Davis 71 Lemon, Cleo QB Arkansas State 17 Lewis, David TE California 87, 89 Limbrick, Garrett FB Oklahoma State 32 Linkenbach, Jeff T Cincinnati 72 Lippett, Tony CB Michigan State 36 Logan, Marc FB Kentucky 20 London, Brandon WR Massachusetts 17 Long, Jake T Michigan 77	2014-16 2012 170-79 2008-11 1981-2003-04 1985-86 1984-89 1990-91 2006-08 1971-74 2005-06 2007 2005-07 2001 1987 1990 2015 2015-16 1985-87 1969-80 2007 1989-91 2008 2008-12
Land, Mel LB Michigan State 52 Landry, Jarvis WR Louisiana State 14 Lane, Jorvorskie FB Texas A&M 41 Langer, Jim C South Dakota State 62 Langford, Kendall DE Hampton 70 Lankford, Paul CB Penn State 44 Lawless, Burton G Florida 71 Lee, Donald TE Mississippi State 85 Lee, Larry G/C UCLA 63, 66 Lee, Ronnie T/TE Baylor 86, 72 1979-82 Lee, Shawn NT North Alabama 98 Lehan, Michael CB Minnesota 30, 22 Leigh, Charles RB None 15, 36, 23 LeJeune, Norman S Louisiana State 42 Lekkerkerker, Cory T California-Davis 71 Lemon, Cleo QB Arkansas State 17 Lethridge, Zebbie CB Texas Tech 37 Lewis, David TE California 87, 89 Limbrick, Garrett FB Oklahoma State 32 Linkenbach, Jeff T Cincinnati 72 Lippett, Tony CB Michigan State 36 Little, George DE Iowa 99 Little, Larry G Bethune Cookman 66 Liwienski, Chris G Indiana 76 Logan, Marc FB Kentucky 20 London, Brandon WR Massachusetts 17 Losman, JP QB Tulane 6	2014-16 2012 1970-79 2008-11 1981-2003-04 1985-86 1984-89 1990-91 2006-08 1971-74 2005-06 2007 2005-07 2001 1987-80 2015-16 1985-87 1999-90 2015-10 2015-10 1985-87 2007 1989-91 2008-12 2011
Land, Mel LB Michigan State 52 Landry, Jarvis WR Louisiana State 14 Lane, Jorvorskie FB Texas A&M 41 Langer, Jim C South Dakota State 62 Langford, Kendall DE Hampton 70 Lankford, Paul CB Penn State 44 Lawless, Burton G Florida 71 Lee, Donald TE Mississippi State 85 Lee, Larry G/C UCLA 63, 66 Lee, Ronnie T/TE Baylor 86, 72 1979-82 Lee, Shawn NT North Alabama 98 Lehan, Michael CB Minnesota 30, 22 Leigh, Charles RB None 15, 36, 23 LeJeune, Norman S Louisiana State 42 Lekkerkerker, Cory T California-Davis 71 Lemon, Cleo QB Arkansas State 17 Lethridge, Zebbie CB Texas Tech 37 Lewis, David TE California 87, 89 Limbrick, Garrett FB Oklahoma State 32 Linkenbach, Jeff T Cincinnati 72 Lippett, Tony CB Michigan State 36 Little, George DE lowa 99 Little, Larry G Bethune Cookman 66 Liwienski, Chris G Indiana 76 Logan, Marc FB Kentucky 20 London, Brandon WR Massachusetts 17 Losman, JP QB Tulane 6 Lothridge, Billy P Georgia Tech 7	2014-16 2012 170-79 2008-11 1982-91 1981 2003-04 1985-86 1984-89 1990-91 2006-08 1971-74 2005-06 2007 2005-07 2001 1987 1990 2015-16 1985-87 1969-80 2007 1989-91 2008 2008-12 2011 1972
Land, Mel LB Michigan State 52 Landry, Jarvis WR Louisiana State 14 Lane, Jorvorskie FB Texas A&M 41 Langer, Jim C South Dakota State 62 Langford, Kendall DE Hampton 70 Lankford, Paul CB Penn State 44 Lawless, Burton G Florida 71 Lee, Donald TE Mississippi State 85 Lee, Larry G/C UCLA 63, 66 Lee, Ronnie T/TE Baylor 86, 72 1979-82 Lee, Shawn NT North Alabama 98 Lehan, Michael CB Minnesota 30, 22 Leigh, Charles RB None 15, 36, 23 LeJeune, Norman S Louisiana State 42 Lekkerkerker, Cory T California-Davis 71 Lemon, Cleo QB Arkansas State 17 Lethridge, Zebbie CB Texas Tech 37 Lewis, David TE California 87, 89 Limbrick, Garrett FB Oklahoma State 32 Linkenbach, Jeff T Cincinnati 72 Lippett, Tony CB Michigan State 36 Little, George DE Iowa 99 Little, Larry G Bethune Cookman 66 Liwienski, Chris G Indiana 76 Logan, Marc FB Kentucky 20 London, Brandon WR Massachusetts 17 Losman, JP QB Tulane 6	2014-16 2012 1970-79 2008-11 1981-2003-04 1985-86 1984-89 1990-91 2006-08 1971-74 2005-06 2007 2005-07 2001 1987-80 2015-16 1985-87 1999-90 2015-10 2015-10 1985-87 2007 1989-91 2008-12 2011

Medlin, Richard Merling, Phillip Merritt, Dave Mertens, Jim Michel, Mike Miles, Edmond Miller, Lamar Miller, Scott Milner, Billy Milton, Gene Mingo, Gene Mingo, Gene Mingo, Gene Minor, Travis Mira, George Misi, Koa Mitchell, Earl Mitchell, Marvin Mitchell, Melvin Mitchell, Scott Mitchell, Shirdonya Mitchell, Stan Mixon, Kenny Monds, Mario Moore, Corey Moore, Damontre Moore, Damontre Moore, Dawe Moore, Eric Moore, Mack Moore, Mark Moore, Matt Moore, Matt Moore, Matt Moore, Ron Moore, Stevon Moore, Wayne Moreau, Doug Moreno, Knowshon Morris, Mercury Morris, Mercury Morris, Mercury Morris, Mercury Morris, Culentin	RDE LB TEK LB RWR T RK RB B B LB CB	Fayetteville State Clemson North Carolina State Fairmont State Stanford lowa Miami (Fla.) UCLA Houston Florida A&M None Florida State Miami (Fla.) Utah Arizona Tennessee Tennessee State Utah Missouri Tennessee Louisiana State Cincinnati Virginia Tech Texas A&M Pittsburgh Tennessee Indiana Texas A&M Fresno State Bethune-Cookman Florida Pittsburg State (Kan.) Mississippi Lamar Louisiana State Georgia Michigan State West Texas State Texas Tech Miami (Fla.) Rhode Island Georgia	38 97 55 87 17 50 26 82, 83 79 28 21 34, 28 10 55 90 50 68, 60 19 27 35 79 93 57 57 46 58 70 91 14 8 65 89 34 27 79 82 28 27 27 27 27 27 27 27 27 46 58 79 91 14 8 65 89 34 46 57 58 79 91 14 8 65 87 87 87 87 87 87 87 87 87 87	2011 2008-11 1993 1969 1977 2007 2012-15 1991-96 1995-96 1966-67 2001-06 1971 2010-16 2014-16 2011 1976-78 1990-93 2006 1966-70 1998-01 2001 2015 1992 2003-05 1995 1985-86 2010-13 2011-16 1972-74 1974-86 1998 1990 1970-78 1966-69 2014 1972-76 1969-75 2004-06 1987 1980 2007-10
		_		
Mostert, Raheem	RB LB	Purdue Northwestern	27 54	2015 2015 1985-86
Moyer, Alex Mruczkowski, Gene	G	Purdue	63	2007
Mumphord, Lloyd Murtha, Lydon	CB T	Texas Southern Nebraska	26 76	1969-74 2009-11
		– N –		
Naanee, Legedu Nalbone, John	WR TE	Boise State Monmouth	19 86	2012 2010
Nails, Jamie Nathan, Tony	G RB	Florida A&M Alabama	66 22	2002-03 1979-87
Ndukwe, Ikechuku	G	Northwestern	68	2008
Nealy, Ray Nedney, Joe	RB K	Arkansas-Pine Bluff San Jose State	20 6	1997 1996-97
Neff, Bob Neighbors, Billy	S G	Stephen F. Austin Alabama	43 63	1966-68 1966-69
Ness, Nate	CB	Arizona	32	2010
Newman, Ed Newman, Keith	G LB	Duke North Carolina	64 55	1973-84 2006
Newson, Kendall	WR LB	Middle Tennessee State	82, 14 57, 52	2003-05 1987
Nicolas, Scott Ninkovich, Rob	DE/LB	Miami (Fla.) Purdue	93	2007
Nolan, Troy Nomina, Tom	CB DT	Arizona State Miami (Ohio)	23 76	2012 1966-68
Noonan, Karl	WR	lowa	89	1966-71
Norton, Rick	QB	Kentucky	11	1966-69

Nottingham, Don Novak, Jeff	FB T	Kent State Southwest Texas State	36 67	1973-77 1994
		- O -		
Odom, Cliff Odrick, Jared Offerdahl, John Ogden, Jeff Oglesby, Alfred Oglesby, Evan Ogunleye, Adewale Oliver, Louis Oliver, Louis Oliver, Muhammad Olshanski, Igor Orosz, Tom Orr, Leon Ortega, Ralph Oubre, Louis Ours, Greg Overstreet, David Owens, Chris Owens, Morris Owens, Rich	LB DE/DT LB WR DE/NT CB DE S CB DT P DT LB G C RB S WR DE DE DE DE DE DE DE DE DE DE DE DE DE	Texas Arlington Penn State Western Michigan Eastern Washington Houston North Alabama Indiana Florida Oregon Oregon Ohio State Florida Florida Florida Oklahoma Muskingum Oklahoma San Jose State Arizona State Lehigh	93 98 56 88 96 41, 31 90, 93 25 20 95 3 96 54 68 63 20 41 82	1990-93 2010-14 1986-93 2000-01 1990-92 2009-10 2000-03 1989-93, 1995-96 1994 2011 1981-82 2016 1979-80 1987 1987 1983 2013 1975-76
		– P –		
Paige, Tony Page, Chase Palmer, Dick Park, Ernie Parker, DeVante Parmalee, Bernie Patmon, Tyler Patterson, Dimitri Paysinger, Spencer Pead, Isaiah Pearson, Willie Pederson, Doug Peelle, Justin Pennington, Chad Polite, Lousaka Perriman, Brett Perry, Jereme Perry, Todd Pesuit, Wally Petrella, Bob Phillips, Jordan Phillips, Lawrence Pidgeon, Tim Pitts, Lafayette Planansky, Joe Plummer, Bruce Poole, Will Pope, Derrick Poole, Will Pope, Derrick Porter, Joey Posey, Julian Potter, Steve Potts, Roosevelt Pouncey, Mike Powell, Alvin Powell, Jesse Presley, De'Andre Preston, Roell Price, Sam Pritchett, Stanley Procter, Cory Prokop, Joe	FB E LB G WR RCB B B B B B FWR F S G T S T R B B B C B B B B B B C G B B B C WR B B C P	Virginia Tech North Carolina Kentucky McMurray Louisville Ball State Oklahoma State Tuskegee Oregon Cincinnati North Carolina A&T Northeast Louisiana Oregon Marshall Pittsburgh Miami (Fla.) James Madison Eastern Michigan Kentucky Kentucky Tennessee Oklahoma Nebraska Syracuse Pittsburgh Chadron State Missispipi State Carson-Newman Northeast Louisiana Southern California Alabama Colorado State Ohio Virginia Northeast Louisiana Florida Winston-Salem State West Texas State Appalachian State Mississippi Illinois South Carolina Montana Cal Poly-Pomona	49 95 50 61 11 30 29 32 42 22 41 14 87 10 36 89 33 75 65 48 97 21 94 40 88 38 27 78 27 56 55 38 54 42 51 78 56 21 77	1990-92 2007 1970 1966 2015-16 1992-98 2015-2012-13 2015-16 2016 1969 1993 2006-07 2008-10 2008-10 2008-10 2015-16 2016 1997 1997-04 2007 2001-03 1977-78 1966-71 2015-16 1997 1987 2016 1995 1988 1994 1981-82 2004-05 2004-07 2007-09 2012 1981-82 1997 2011-16 1989 1969-73 2012 1999 1966-68 1996-99 2010

Pruitt, James Pruitt, Julius Pryor, Barry	WR WR RB	Cal State-Fullerton Ouachita-Baptist Boston University	82, 87, 81 11 31	1986-88, 1990-91 2011 1969-70
Pyburn, Jack	T	Texas A&M	65	1967-68
		– R –		
Rader, Jason	TE	Marshall	85	2006
Raglin, Floyd	CB	Southern	24	1987
Rambo, Bacarri	S	Georgia	30	2016
Randall, Kheeston	DT S	Texas Texas Tech	97 21	2012 1987
Randle, Tate Rather, Bo	WR	Michigan	82, 85	1973, 1978
Ray, Ricky	CB	Norfolk State	43	1981-82
Readon, Ike	DT	Hampton Institute	79	1987
Reaves, Willard	RB	Northern Arizona	38	1989
Reed, Kerry	WR	Michigan State	15	2007
Reese, Don	DT	Jackson State	76, 60	1974-76
Reichenbach, Mike	LB WR	East Stroudsburg Rhode Island	52 83	1990-91 1987
Reilly, Dameon Reilly, Trevor	LB	Utah	<b>57</b>	2016
Reveiz, Fuad	K	Tennessee	7	1985-88
Rhone, Earnie	LB	Henderson State	55	1975-84
Rice, Ken	G	Auburn	75	1966-67
Richardson, Jeff	T	Michigan State	76	1969
Richardson, John	DŢ	UCLA	74	1967-71
Richardson, Kyle	P	Arkansas State	5	1997
Richardson, Willie	WR DE	Jackson State Oklahoma	87 70	1970 1967-71
Riley, Jim Rivera, Mike	LB	Kansas	52	2012
Roberson, Bo	WR	Cornell	40	1966
Roberson, Vern	S	Grambling	42	1977
Roberts, Archie	QB	Columbia	16	1967
Roberts, George	. P	Virginia Tech	_4	1978-80
Roberts, Guy	LB	Maryland	59	1977
Robinson, Derreck	DE	lowa	75 01	2007
Robinson, Fred Robinson, Gerell	LB TE	Miami (Fla.) Arizona State	91 85	1986 2014
Robinson, Bryan	DE	Fresno State	98	2004
Robiskie, Terry	FB	Louisiana State	38	1980-81
Roby, Reggie	P	lowa	4	1983-92
Roderick, John	WR	Southern Methodist	87	1966-67
Rodgers, Derrick	LB	Arizona State	59	1997-02
Rogers, Charlie	RB/KR	Georgia Tech	32	2003
Rogers, Nick	LB DT	Georgia Tech	50 73, 94	2005 2002-04
Romero, Dario Rosario, Dante	TE	Eastern Washington Oregon	73, 74	2002-04
Rose, Donovan	S	Hampton Institute	26	1986-87
Rose, Joe	TE	California	80	1980-85
Rose, Lowell	CB	Tulsa	40	2014
Rosentels, Sage	QB	Iowa State	18	2002-05, 2011
Ross, Brandian	CB DE/LB	Youngstown State	33	2014
Roth, Matt Roth, Pete	FB	Iowa Northern Illinois	98 32	2005-09 1987
Royals, Mark	P	Appalachian State	3	2002-03
Ruddy, Tim	Ċ	Notre Dame	61	1994-03
Rudolph, Jack	LB	Georgia Tech	55	1966
Russell, Anderson	S	Ohio State	40	2012
Russell, Cliff	WR	Utah	88	2005-06
Russell, Twan	LB	Miami (Fla.)	56	2000-02
Ryan, Sean	TE	Boston College	89	2008
		- S -		
Salter, Bryant	S	Pittsburgh	30	1976
Sampleton, Lawrence	TE	Texas	80	1987
Samuda, Josh	G	Massachusetts	64	2012
Sander, Mark	LB	Louisville	58	1992
Sapp, Benny	CB	Northern Iowa Hawaii	27	2010-11
Satele, Samson Saxon, James	C RB	San Jose State	64 22	2007-08, 2014 1992-94
Junuii, Jailles	ND	Jan Jose State	22	1772-74

Schamel, Duke	LB	South Dakota	60	1987
Schulters, Lance	S	Hofstra	30, 31	2005, 2007
Schwedes, Scott	WR	Syracuse	81	1987-90
Scott, Jake	S	Georgia Georgia	13	1970-75
Scott, Rashawn	WR	Miami (Fla.)	87	2016
Scott, Ronald	RB	Southern	33	1987
Scott, Stanley	DE	Florida State	77	1987
Seamster, Sammy	CB	Middle Tennessee State	37	2014
Seau, Junior	LB	Southern California	55	2003-05
Secules, Scott	QB	Virginia	9	1989-92
Seiple, Larry	P/RB/TE	Kentucky	2Ó	1967-77
Selfridge, Andy	LB	Virginia	51	1976
Sellers, Ron	WR	Florida State	34	1973
Sendlein, Robin	LB	Texas	52	1985
	WR	East Carolina	19, 82	1998-99
Shannon, Larry	DT		75, 76	2004-05
Shaw, Josh Shaw, Terrance	CB	Michigan State	73, 76	2004-03
	RB	Stephen F. Austin Purdue	22	2009-10
Sheets, Kory	DE	Utah	79	2012-15
Shelby, Derrick	T		68	
Sheldon, Mike		Grand Valley State		1997-99
Shelton, L.J.	G/T	Eastern Michigan	70	2006-07
Shepherd, Leslie	WR	Temple	84	2000
Sheppard, Kelvin	LB	Louisiana State	97, 52	2014-15
Shipp, Jackie	LB	Oklahoma	50	1984-88
Shiver, Sanders	LB	Carson-Newman	52, 96	1984-85
Shuler, Mickey	TE	Penn State	86	2010
Shull, Steve	LB	William & Mary	59, 52	1980-83
Siler, Rich	TE	Texas A&M	87	1987
Simmons, Sam	WR	Northwestern	83	2003
Simpson, Antoine	DT	Houston	98	1999
Simpson, Bob	DE	Colorado	70	1978
Sims, Dion	TE	Michigan State	80	2013-16
Sims, Keith	G	Iowa State	69	1990-97
Singleton, Chris	LB	Arizona	55	1993-96
Slaton, Steve	RB	West Virginia	23	2011
Small, Gerald	СВ	San Jose State	48	1978-83
Smiley, Justin	G	Alabama	65	2008-09
Smith, Brent	G/T	Mississippi State	74	1997-02
Smith, Clifton	RB/KR	Fresno State	22	2010
Smith, Derek	LB	Arizona State	59	2008
Smith, Frankie	СВ	Baylor	28, 29	1993-95
Smith, Kelvin	LB	Syracuse	58	2007
Smith, Lamar	RB	Houston	26	2000-01
Smith, Mike	СВ	Texas-El Paso	25	1985-87
Smith, Sammie	RB	Florida State	33	1989-91
Smith, Sean	СВ	Utah	24	2009-12
Smith, Shelley	G	Colorado State	66	2014
Smith, Tom	RB	Miami (Fla.)	29	1973
Smith, Wade	T	Memphis	74	2003-06
Smith, Willie	TE	Miami (Fla.)	84	1987
Sochia, Brian	DT	NW Oklahoma State	70	1986-91
Soliai, Paul	DT	Utah	96	2007-13
Solomon, Freddie	WR	Tampa	86	1975-77
Solomon, Jesse	LB	Florida State	58	1994
Sowell, Robert	СВ	Howard	45, 42	1983-85, 1987
Spadola, Ryan	WR	Lehigh	87	2013
Sperry, Kory	TE	Colorado State	85	2009
Speyrer, Cotton	WR	Texas	82	1975
Spikes, Irving	RB	Northeast Louisiana	40, 35	1994-97
Spitler, Austin	LB	Ohio State	53,45	2010-13
Spragan, Donnie	LB	Stanford	59	2005-07
Spriggs, Marcus	Т	Houston	76	2001-02
Squirek, Jack	LB	Illinois	53	1986
Stanfill, Bill	DE	Georgia	84	1969-76
Stanford, R.J.	CB	Southern Utah	25, 41	2012-14
Stankavage, Scott	QB	North Carolina	14	1987
Stanley, Walter	WR	Mesa (Colo.)	88	1991
St. Clair, John	Т	Virginia	70	2004
Starks, Randy	DE/DT	Maryland	94	2008-14
Steen, Anthony	C/G	Alabama	65	2016

Stephenson, Dwight Stewart, Michael Stewart, Rayna Stills, Kenny Stofa, John Stokes, Barry Stoneburner, Jake Storr, Greg Stoudt, Cliff Stowe, Otto Stoyanovich, Pete	CSSWR WR OBTEB WR LB WR KR	Alabama Fresno State Northern Arizona Oklahoma Buffalo Eastern Michigan Ohio State Boston College Youngstown State lowa State Indiana Boston College	57 35 21 <b>10</b> 15, 5 67 86 50 18 82 10	1980-87 1994-96 1998 <b>2015-16</b> 1966-67, 1969-70 1998 2015 1987 1989-1971-72 1989-95
Stokes, Barry	Т	Eastern Michigan		
	TE		86	2015
Storr, Greg	LB	Boston College	50	1987
Stoudt, Cliff	QB	Youngstown State	18	
Stowe, Otto				
		Indiana		
Stradford, Troy	RB	Boston College	23	1987-90
Strock, Don	QB	Virginia Tech	10	1974-87
Strother, Billy	LB	New Mexico	59	2004
Stubbs, Daniel	DE	Miami (Fla.)	96	1996-98
Stuckey, Henry	СВ	Missouri	48	1972-74
Sturgis, Caleb	_K	Florida _	9	2013-14
Suggs, Lee	RB	Virginia Tech	22	2006
Suh, Ndamukong	DT	Nebraska	93	2015-16
Surtain, Patrick	СВ	Southern Mississippi	23	1998-04
Swain, John	CB	Miami (Fla.)	29, 40	1985, 1987
Swayne, Harry	T	Rutgers	70	2001
Swift, Doug	LB	Amherst	59	1970-75
Swoopes, Pat	DE	Mississippi State	67	1991
		– T –		

Tagliaferri, John Tannehill, Ryan Tannehill, Ryan Tanner, Barron Tautolo, Terry Taylor, Ed Taylor, Henry Taylor, Jason Taylor, Johnny Teague, George Testerman, Don Thayer, Tom Thigpen, Marcus Thigpen, Tyler Thomas, Daniel Thomas, Daniel Thomas, Donald Thomas, Joey Thomas, Kiwaukee Thomas, Kiwaukee Thomas, Michael Thomas, Norris Thomas II, Robert Thomas, Rodell Thomas, Rodell Thomas, Rodney Thomas, Thurman Thomas, Tach Thompson, Derrius Thompson, Lamont Thompson, Lamont Thompson, Reyna Thornton, Jack Tiffin, Van Tilley, Emmett Tillman, Travares Toews, Jeff Torbor, Reggie Torczon, LaVerne Torrey Bob	RB QB DT LB CB DE/LB SB G/C RB/KR QB G RB G CB CB RB CB CB RB CB CB RB CB CB RB  Cornell Texas A&M Oklahoma UCLA Memphis State South Carolina Boise State Akron Hawaii Alabama Clemson Notre Dame Indiana Coastal Carolina Tennessee Kansas State Connecticut Montana State Georgia Southern Miami (Fla.) Stanford Southern Mississippi Arkansas Alabama State Brigham Young Oklahoma State Texas Tech Baylor Washington State Baylor Auburn Alabama Duke Texas Tech Georgia Tech Washington Auburn Nebraska Penn State	35 17 72 52 45 98 22 99 54 23 34 57 34 16 70, 63 33, 30 66 41 20 85 31 41 96 53, 54 45, 24 34 57 31 96 53, 54 45, 24 57 31 96 53, 54 45, 24 57 57 38 57 38 57 38 57 38 57 38 57 38 57 38 57 38 57 57 58 58 58 58 58 58 58 58 58 58 58 58 58	1987 2012-16 1997-98 1983-84 1979-82 2001 2013-15 1997-07, 2009, 2011 1986 1997 1980 1993 2012-13 2009-10 2013-16 2011-14 2008-09 2008 2005 1996-00 2013-16 1977-79 2015 1981, 1983-84 1988-90 2000 1996-07 2003-04 2007 1986-88 1966 1987 1983 1974-78 2005-07 1979-85 2008-09 1966 1979	
Toews, Jeff Torbor, Reggie	LB	Washington Auburn	53	2008-09

Wooden, Shawn         S         Notre Dame         22, 35         1996-99, 2001-04           Woodley, David         QB         Louisiana State         16         1980-83           Woods, Larry         DT         Tennessee State         70         1973           Woodson, Fred         G         Florida A&M         61         1967-69           Worrell, Cameron         S         Fresno State         44         2007           Wright, Manuel         DT         Southern California         75         2005           Wright, Rodrique         DT         Texas         90         2006-08           Wyrick, Jimmy         CB         Minnesota         25, 35         2003-04           - Y -           Yates, Billy         G         Texas A&M         73         2003           Yates, T.J.         QB         North Carolina         16         2016           Yeatman, Will         TE/T         Maryland         89, 72         2011-13           Yepermian, Garo         K         None         1         1970-78           Young, Sam         T         Notre Dame         79         2016           Young, Steve         T         Colorado         74	Williams, Gene Williams, Jarvis Williams, Jay Williams, Joel Williams, Jordan Williams, Kevin Williams, Mario Williams, Mike Williams, Mike Williams, Nick Williams, Renauld Williams, Renauld Williams, Ronnie Williams, Ronnie Williams, Ronnie Williams, Ronnie Williams, Ronnie Williams, Ronnie Williams, Ronnie Williams, Ronnie Williams, Ronnie Williams, Ronnie Williams, Ronnie Williams, Ronnie Williams, Ronnie Williams, Ronnie Williams, Ronnie Williams, Ronnie Wilson, George, Jr. Wilson, George, Jr. Wilson, Jerry Wilson, Jimmy Wilson, Karl Wilson, Robert Windauer, Bill Winfrey, Stan Wiska, Jeff Wood, Dick	G S DE TE D S DE T R G B S C B S DE T B G B S C B S DE T B G B S C B S DE T B G B S C B S DE T B G B S C B S DE T B G B S C B S DE T B G B S C B S DE T B G B S C B S DE T B G B S C B S DE T B G B S C B S DE T B G B S DE T B D D T B G B S D D T B D D	lowa State Florida Wake Forest Notre Dame Tennessee Oklahoma State North Carolina State Southeastern Louisiana Northeastern Samford Wake Forest Hofstra Texas Oklahoma State Louisville Xavier Tennessee Southern Montana Louisiana State Texas A&M Purdue lowa Arkansas State Michigan State Auburn	85 8 10 28 24 25, 27 77, 72 49 78 70 33 74	1991-92 1988-93 2002-04 1987 2015 2000 2016 1966-70 1991-95 2016 2004 2004 02-03, 2005, 2007-10 1993-95 1998 1966 2009 1996-00 2011-14 1990, 1993 1994-96 1987 1975 1975-77 1987
Woodson, Fred         G         Florida A&M         61         1967-69           Worrell, Cameron         S         Fresno State         44         2007           Wright, Manuel         DT         Southern California         75         2005           Wright, Rodrique         DT         Texas         90         2006-08           Wyrick, Jimmy         CB         Minnesota         25, 35         2003-04           - Y -           Yates, Billy         G         Texas A&M         73         2003           Yates, Billy         G         Texas A&M         73         2016	Woodley, David	QB	Louisiana State	16	1980-83
Wright, Manuel         DT         Southern California         75         2005           Wright, Rodrique         DT         Texas         90         2006-08           Wyrick, Jimmy         CB         Minnesota         25, 35         2003-04           - Y -           Yates, Billy         G         Texas A&M         73         2003           Yeaten, T.J.         QB         North Carolina         16         2016           Yeaten, Will         TE/T         Maryland         89, 72         2011-13         2016           Yeatenn, Will         TE/T         Maryland         79         2016         2016           Young, Sam         T         Notre Dame         79         2016         2016           Young, Steve         T         Colorado         74         1977           Young, Willie         T         Alcorn A&M		Ğ			
Wright, Rodrique Wyrick, Jimmy         DT CB         Texas Minnesota         90 2006-08 2003-04           — Y —           Yates, Billy         G         Texas A&M         73 2003           Yates, T.J.         QB         North Carolina         16 2016           Yeatman, Will         TE/T Maryland         89, 72 2011-13           Yepremian, Garo         K None         1 1970-78           Young, Sam         T Notre Dame         79 2016           Young, Steve         T Colorado         74 1977           Young, Willie         T Alcorn A&M         76 1973           - Z -           Zawatson, Dave         T California         75 1991           Zecher, Rich         DT Utah State         77 1966-67           Zgonina, Jeff         DT Purdue         92, 90 2003-06           Zolak, Scott         QB Maryland         14 1999					
Wyrick, Jimmy         CB         Minnesota         25, 35         2003-04           - Y -           Yates, Billy         G         Texas A&M         73         2003           Yates, T.J.         QB         North Carolina         16         2016           Yeatman, Will         TE/T         Maryland         89, 72         2011-13           Yepremian, Garo         K         None         1         1970-78           Young, Sam         T         Notre Dame         79         2016           Young, Steve         T         Colorado         74         1977           Young, Willie         T         Alcorn A&M         76         1973           - Z -           Zawatson, Dave         T         California         75         1991           Zecher, Rich         DT         Utah State         77         1966-67           Zgonina, Jeff         DT         Purdue         92, 90         2003-06           Zolak, Scott         QB         Maryland         14         1999					
Yates, Billy         G         Texas A&M         73         2003           Yates, T.J.         QB         North Carolina         16         2016           Yeatman, Will         TE/T         Maryland         89, 72         2011-13           Yepremian, Garo         K         None         1         1970-78           Young, Sam         T         Notre Dame         79         2016           Young, Steve         T         Colorado         74         1977           Young, Willie         T         Alcorn A&M         76         1973           - Z -           Zawatson, Dave         T         California         75         1991           Zecher, Rich         DT         Utah State         77         1966-67           Zgonina, Jeff         DT         Purdue         92, 90         2003-06           Zolak, Scott         QB         Maryland         14         1999					
Yates, T.J.         QB         North Carolina         16         2016           Yeatman, Will         TE/T         Maryland         89, 72         2011-13           Yepremian, Garo         K         None         1         1970-78           Young, Sam         T         Notre Dame         79         2016           Young, Steve         T         Colorado         74         1977           Young, Willie         T         Alcorn A&M         76         1973           - Z -           Zawatson, Dave         T         California         75         1991           Zecher, Rich         DT         Utah State         77         1966-67           Zgonina, Jeff         DT         Purdue         92, 90         2003-06           Zolak, Scott         QB         Maryland         14         1999			- Y -		
Yeatman, Will Yepremian, Garo         TE/T None         Maryland         89, 72 1970-78         2011-13 1970-78           Young, Sam Young, Steve         T Colorado         74 1977         1973           Young, Willie         T Alcorn A&M         76 1973           - Z -           Zawatson, Dave Zecher, Rich         DT Utah State         77 1966-67           Zgonina, Jeff         DT Purdue         92, 90 2003-06           Zolak, Scott         QB Maryland         14 1999	Yates, Billy	G	Texas A&M	73	2003
Yepremian, Garo         K         None         1         1970-78           Young, Sam         T         Notre Dame         79         2016           Young, Steve         T         Colorado         74         1977           Young, Willie         T         Alcorn A&M         76         1973           - Z -           Zawatson, Dave         T         California         75         1991           Zecher, Rich         DT         Utah State         77         1966-67           Zgonina, Jeff         DT         Purdue         92, 90         2003-06           Zolak, Scott         QB         Maryland         14         1999					
Young, Sam         T         Notre Dame         79         2016           Young, Steve         T         Colorado         74         1977           Young, Willie         T         Alcorn A&M         76         1973           - Z -           Zawatson, Dave         T         California         75         1991           Zecher, Rich         DT         Utah State         77         1966-67           Zgonina, Jeff         DT         Purdue         92, 90         2003-06           Zolak, Scott         QB         Maryland         14         1999					
Young, Steve Young, Steve Young, Willie         T Colorado Alcorn A&M         74 1977           - Z -           Zawatson, Dave Zecher, Rich DT Utah State 77 1966-67           Zgonina, Jeff DT Purdue 92, 90 2003-06         75 2003-06           Zolak, Scott         QB Maryland         14 1999					
Young, Willie         T         Alcorn A&M         76         1973           - Z -           Zawatson, Dave         T         California         75         1991           Zecher, Rich         DT         Utah State         77         1966-67           Zgonina, Jeff         DT         Purdue         92, 90         2003-06           Zolak, Scott         QB         Maryland         14         1999		-			
Zawatson, Dave         T         California         75         1991           Zecher, Rich         DT         Utah State         77         1966-67           Zgonina, Jeff         DT         Purdue         92, 90         2003-06           Zolak, Scott         QB         Maryland         14         1999					
Zecher, Rich         DT         Utah State         77         1966-67           Zgonina, Jeff         DT         Purdue         92, 90         2003-06           Zolak, Scott         QB         Maryland         14         1999			– Z –		
Zecher, Rich         DT         Utah State         77         1966-67           Zgonina, Jeff         DT         Purdue         92, 90         2003-06           Zolak, Scott         QB         Maryland         14         1999	Zawatson, Dave		California		1991
Zolak, Scott QB Maryland 14 1999					
<b>Boldface</b> indicates active player or coach.	Zolak, Scott		,		1999

**Boldface** indicates active player or coach.

## WAKE FIVE TIMES NAMED ONE OF NFL'S TOP 100 PLAYERS

During the past seven offseasons, the NFL Network has aired a series called "The Top 100: Players", which featured a listing of the top 100 players currently in the NFL as voted on by the players themselves. Dolphins five-time Pro Bowl defensive end Cameron Wake ranked in top 100 in five of the seasons, finishing 62nd in 2017; 39th in 2016; 66th in 2015, 89th in 2014 and 63rd in 2012. Other Dolphins who have appeared on the list include tackle Jake Long, finishing 59th in 2013 and 28th overall in 2012; cornerback Brent Grimes, ranking 38th in 2016 and 95th in 2015; defensive tackle Ndamukong Suh, finishing 55th in 2017; 40th in 2016 and 24th in 2015; wide receiver Brandon Marshall, ranking 61st in 2012; safety Reshad Jones, finishing 64th in 2016; tight end Charles Clay, ranking 89th in 2015; wide receiver Jarvis Landry, finishing 42nd in 2017 and 98th in 2016; and running back Jay Ajayi, ranking 69th in 2017.

# **LENGTH OF SERVICE**

TOTAL	
YEARS	NAME AND YEARS PLAYED
17	Dan Marino 83-99
15	Bob Kuechenberg 70-84
14	Bob Griese 67-80; Don Strock 74-87
13	Nat Moore 74-86; Jason Taylor 97-07, 2009, 2011
12	Vern Den Herder 71-82; John Denney 2005-16; Bruce Hardy 78-89; Jim Jensen 81-92; Larry Little 69-80; Ed Newman 73-84; Zach Thomas 96-07
11	Tim Bowens, 94-04; Mark Duper 82-92; Tim Foley 70-80; Larry Seiple 67-77; Howard Twilley 66-76; Richmond Webb 90-00
10	Dick Ánderson 68-77; Bob Baumhower 77-86; Doug Betters 78-87; Mark Clayton 83-92; Jeff Dellenbach 85-94; Norm Evans 66-75; Jon Giesler 79-88; Jim Langer 70-79; Paul Lankford 82-91; Ronnie Lee 79-82, 84-89; Olindo Mare 97-06; Don McNeal 80-89; Earnie Rhone 75-84; Reggie Roby 83-92; Tim Ruddy, 94-03

# WHERE THEY'VE COME FROM

(Colleges and Universities which have produced Dolphins players)

Abilene-Christian 2, Akron 2, Alabama 20, Alabama State 2, Albany (Ga.) State 1, Alcorn A&M 1, Alma 1, Amherst 2, Appalachian State 2, Arizona 5, Arizona State 11, Arkansas 6, Arkansas Pine-Bluff 2, Arkansas State 8, Auburn 17, Ball State 1, Baylor 12, Benedict College 1, Bethune-Cookman 7, Boise State 6, Boston College 7, Boston University 2, Bowling Green 2, Brigham Young 4, Buffalo 1, Butte College 1, California 8, California-Davis 2, Cal Poly-Pomona 1, Cal Poly-SLO 1, Cal State-Fullerton 1, Cal State-Los Angeles 1, Carson-Newman 2, Catawba 1, Central College (Iowa) 1, Central Florida 2, Central Michigan 1, Čentral State (Ohio) 1, Central State (Okla.) 1, Chadron State (Neb.) 1, Cincinnati 4, Clemson 10, Coastal Carolina 2, Colorado 9, Colorado State 4, Columbia 1, Connecticut 3, Cornell 3, Dartmouth 2, Dayton 1, Delaware 1, Delta State 1, Duke 5, East Carolina 6, East Stroudsburg 1, East Texas State 1, Eastern Kentucky 2, Eastern Michigan 6, Eastern New Mexico 1, Eastern Washington 4, Elizabeth City College 1, Fairmont State 1, Fayetteville State 1, Ferrum College 1, Florida 20, Florida A&M 6, Florida State 12, Fordham 1, Ft. Valley State 1, Franklin and Marshall 1, Fresno State 9, Furman 1, Gardner-Webb 1, Georgia 10, Georgia Southern 1, Georgia State 1, Georgia Tech 13, Grambling 4, Grand Valley State 1, Hampton 6, Hawaii 7, Henderson State 2, Hofstra 2, Holy Cross 1, Houston 9, Howard 1, Howard Payne 1, Idaho 1, Illinois 8, Illinois State 2, Indiana 11, Indiana State 1, Iona 1, Iowa 9, Iowa State 9, Jackson State 5, Jacksonville State 2, James Madison 3, Kansas 5, Kansas State 4, Kent State 4, Kentucky 12, Lamar 1, Lehigh 2, Liberty 5, Long Beach City College 1, Louisiana-Lafayette 1, Louisiana-Monroe 5, Louisiana State 16, Louisville 8, McMurray 1, Marist 1, Marshall 5, Maryland 14, Massachusetts 2, McNeese State 2, Memphis 8, Mesa (Colo.) 2, Miami (Fla.) 36, Miami (Ohio) 1, Michigan 14, Michigan State 14, Michigan Tech 1, Middle Tennessee State 3, Midwestern State 1, Minnesota 8, Mississippi 14, Mississippi State 6, Missouri 6, Missouri State 1, Monmouth 1, Montana 6, Montana State 2, Montclair State 1, Morgan State 1, Morris Brown 1, Muskingum 1, Nebraska 12, Nevada 5, Nevada-Las Vegas 2, New Hampshire 1, New Mexico 3, New Mexico State 3, No College 4, Norfolk State 1, North Alabama 2, North Carolina 14, North Carolina A&T 3, North Carolina Central 1, North Carolina State 5, North Dakota State 3, North Texas 2, Northeastern 1, Northeastern State (Okla.) 1, Northern Arizona 3, Northern Colorado 1, Northern Illinois 1, Northern Iowa 3, Northern Michigan 1, Northwestern 4, Northwestern Oklahoma State 1, Northwestern State (La.) 1, Notre Dame 13, Ohio 1, Ohio Northern 1, Ohio State 26, Oklahoma 14, Oklahoma State 7, Omaha 1, Oregon 15, Oregon State 1, Ouachita Baptist Office State 26, Okalifornia 14, Okalifornia State 7, Officiana 1, Oregon State 1, Okalifornia State 11, Pacific 1, Penn State 16, Pittsburg State (Kan.) 1, Pittsburgh 8, Princeton 1, Purdue 14, Rensselaer Polytechnic Institute 1, Rhode Island 2, Rice 4, Richmond 1, Rutgers 6, St. Cloud State 1, Samford 2, San Diego State 6, San Jose State 6, Shepherd 1, Shippensburg 1, South Carolina 8, South Carolina State 1, South Dakota 1, South Dakota State 1, South Florida 1, Southeastern Louisiana 1, Southern 8, Southern California 11, Southern Illinois 1, Southern Methodist 4, Southern Mississippi 5, Southern Utah 1, Stanford 9, Stephen F. Austin 3, Syracuse 16, Tampa 3, Temple 2, Tennessee 28, Tennessee-Chattanooga 1, Tennessee State 6, Texas 8, Texas A&M 19, Texas A&M-Kingsville 1, Texas Arlington 2, TCU 5, Texas-El Paso 1, Texas Southern 5, Texas State 3, Texas Tech 7, Toledo 1, Towson 1, Troy 1, Tulane 5, Tulsa 8, Tuskegee 1, UCLA 10, Utah 15, Utah State 5, Vanderbilt 3, Villanova 1, Virginia 11, Virginia State 1, Virginia Tech 11, Wake Forest 5, Washington 8, Washington State 7, Wayne State 1, Weber State 2, Western Carolina 1, Western Illinois 2, Western Michigan 4, Western Ontario 1; West Texas A&M 1, West Texas State 2, West Virginia 8, Wichita State 1, William & Mary 1, Winston-Salem State 2, Wisconsin 9, Wisconsin-Whitewater 1, Wyoming 2, Xavier 2, Yale 1, Youngstown State 3.

TOP SCHOOLS: 36 – Miami (Fla.); 28 – Tennessee; 26 – Ohio State; 20 – Florida, Alabama; 19 – Texas A&M; 17 – Auburn 16 – Louisiana State, Michigan, Penn State, Syracuse; 15 – Oregon, Utah;

14 - Michigan State, Maryland, Mississippi, North Carolina, Oklahoma, Purdue; 13 - Georgia Tech, Notre Dame; 12 – Baylor, Florida State, Kentucky, Nebraska.

# **DOLPHINS BY THE NUMBERS**

(1966-2016)

- Garo Yepremian (1970-78); Tony Franklin (1988); Matt Turk (2000-01, 2003-04)
- 2 Cookie Gilchrist (1966); \*Willie Beecher (1987); Brandon Fields (2008-14)
- Tom Orosz (1981-82); \*Stacy Gore (1987); Van Tiffin (1987); Mark Royals (2002-03); Joey Harrington (2006); Jay Feely (2007); Andrew Franks (2015-16)
- 4 George Roberts (1978-80); Reggie Roby (1983-92); Tom Hutton (1999); Brandon Fields (2007); Matt Darr (2015-16)
- Booth Lusteg (1967); John Stofa (1969-70); Uwe von Schamann (1979-84); Jeff Hayes (1987); 5
- Kyle Richardson (1997); Matt Bryant (2004); Donnie Jones (2005-06), Dan Carpenter (2008-12) Jim Arnold (1994); Joe Nedney (1996-97); Brent Bartholomew (1999); Ray Lucas (2001-02); 6 Pat White (2009); JP Losman (2011)
- Billy Lothridge (1972); Guy Benjamin (1978-79); Fuad Reveiz (1985-88); Charlie Baumann (1991); Joe Prokop (1992); Dale Hatcher (1993); Craig Erickson (1996-98); A.J. Feeley 7 (2004-05): Chad Henne (2008-11)
- Klaus Wilmsmeyer (1998); Daunte Culpepper (2006); Matt Moore (2011-16) Scott Secules (1989-92); Jay Fiedler (2000-04); John Beck (2007-08); Nate Kaeding (2012); 9 Caleb Sturgis (2013-14)
- George Wilson, Jr. (1966); George Mira (1971); Don Strock (1974-87); Pete Stoyanovich (1989-95); Olindo Mare (1997-06); Trent Green (2007); Chad Pennington (2008-10); Clyde 10 Gates (2011); Jabar Gaffney (2012); Brandon Gibson (2013-14); Kenny Stills (2015-16)
- Rick Norton (1966-69); Jim Del Gaizo (1972, 1975); Jim Jensen (1981-92); Dan McGwire (1995); Damon Huard (1997-00); Bill Gramatica (2004); Gus Frerotte (2005); Julius Pruitt 11 (2011); Mike Wallace (2013-14); DeVante Parker (2015-16)
- 12 Bob Griese (1967-80)
- 13 Jake Scott (1970-75); Dan Marino (1983-99)
- 14 \*Scott Stankavage (1987); Doug Pederson (1993); Scott Zolak (1999); Brian Griese (2003);
- Kendall Newson (2004-05); Marlon Moore (2010-13); Jarvis Landry (2014-16) John Stofa (1966-67); Kim Hammond (1968); Karl Kremser (1969-70); Charles Leigh (1971); Earl 15 Morrall (1972-76); \*Kyle Mackey (1987); Kirby Dar Dar (1995, 1997); Ronald Bellamy (2004); Kerry Reed (2007); Davone Bess (2008-12); Damian Williams (2014); Justin Hunter (2016) Archie Roberts (1967); Tom Boutwell (1969); David Woodley (1980-83); Robert Baker
- 16 (1999); Albert Johnson (2001); Marcus Vick (2006); Tyler Thigpen (2009-10); Shayne Graham (2011); T.J. Yates (2016)
- Mike Michel (1977); Ron Jaworski (1987-88); Steve DeBerg (1993); John Kidd (1994-97); Todd 17 Doxzon (1998); Cleo Lemon (2005-07); Brandon London (2008); Ryan Tannehill (2012-16)
- Dick Wood (1966); Cliff Stoudt (1989); Sage Rosenfels (2002-05); Ernest Wilford (2008); 18 Roberto Wallace (2010-11); Rishard Matthews (2013-15)
- 19 Reyna Thompson (1986); Scott Mitchell (1990-93); Bernie Kosar (1994-96); Nate Jacquet (1998); Larry Shannon (1998-99); Ted Ginn, Jr. (2007-09); Brandon Marshall (2010-11); Legedu Naanee (2012); Armon Binns (2012-13); Jakeem Grant (2016)
- Larry Seiple (1967-77); Neal Colzie (1979); David Overstreet (1983); \*Rickey Isom (1987); 20 Joe Cribbs (1988); Marc Logan (1989-91); Muhammad Oliver (1994); Ray Nealy (1997); John Avery (1998-99); Ben Kelly (2001); Lloyd Harrison (2002); Arturo Freeman (2003-04); Kiwaukee Thomas (2005); Eddie Jackson (2006); Lorenzo Booker (2007); Chris Crocker (2008); Reshad Jones (2010-16)
- Gene Mingo (1966-67); Jim Kiick (1968-74); Rick Volk (1977-78); \*Tate Randle (1987); Mark 21 Higgs (1990-94); Lawrence Phillips (1997); Rayna Stewart (1998); Autry Denson (1999-00); Terry Cousin (2001); Jamar Fletcher (2002-03); Antuan Edwards (2004); Travis Daniels (2005-06); André Goodman (2007-08); Vontae Davis (2009-11); Deandre Presley (2012); Brent Grimes (2013-15); Jordan Lucas (2016)
- Willie West (1966-68); Mercury Morris (1969-75); Tony Nathan (1979-87); Kerry Goode 22 (1989); Tim McKyer (1990); James Saxon (1992-94); Shawn Wooden (1996-99); Terrance Shaw (2000); Shawn Wooden (2001-04); Jesse Chatman (2005); Lee Suggs (2006); Michael Lehan (2007-08); Kory Sheets (2009-10); Clifton Smith (2010); Reggie Bush (2011-12); Jamar Taylor (2013-15); Isaiah Pead (2016)
- Wes Matthews (1966); Charles Leigh (1973-74); Joe Carter (1984-86); Troy Stradford (1987-90); 23 \*Demetrious Johnson (1987); Troy Vincent (1992-95); Robert Bailey (1996); George Teague (1997); Patrick Surtain (1998-04); Ronnie Brown (2005-10); Larry Johnson (2011); Steve Slaton
- (2011); Troy Nolan (2012); Bryan McCann (2012); Mike Gillislee (2013-14); Jay Ajayi (2015-16) Billy Hunter (1966); Jack Clancy (1967-69); Delvin Williams (1978-80); Reyna Thompson 24 (1986-88); \*Floyd Raglin (1987; Rodney Thomas (1989-90); Vestee Jackson (1991-93); Pat Johnson (1995); Jerry Wilson (1996-00); Jamar Fletcher (2001); Omare Lowe (2002); Sammy

- Knight (2003-04); Tebucky Jones (2005); Renaldo Hill (2006-08); Sean Smith (2009-12); Cortland Finnegan (2014); Brice McCain (2015); Isa Abdul-Quddus (2016)
- Dick Westmoreland (1966-69); Tim Foley (1970-80); Mike Smith (1985-87); Louis Oliver (1989-93, 1995-96); Corey Harris (1997); Greg Jeffries (1999-00); Jimmy Wyrick (2003); Reggie Howard (2004-05); Will Allen (2006-11); Jimmy Wilson (2011); R.J. Stanford (2012-13); Louis Delmas (2014-15); Xavien Howard (2016)
- Frank Jackson (1966-67); Lloyd Mumphord (1969-74); Duriel Harris (1976); Donovan Rose (1986-87); Jarvis Williams (1988-93); Bracey Walker (1997); Lamar Smith (2000-01); Leonard Henry (2002-04); Travares Tillman (2005-07); Lex Hilliard (2009-11); Lamar Miller (2012-15); Damien Williams (2016)
- Gary Tucker (1968); Gary Davis (1976-79), Lorenzo Hampton (1985-89); Stevon Moore (1990); David Pool (1994); Terrell Buckley (1995-99); Arturo Freeman (2000-02); Terrell Buckley (2003); Will Poole (2004-05); Shirdonya Mitchell (2006); Lamont Thompson (2007); Samkon Gado (2007); Benny Sapp (2010-11); Jimmy Wilson (2011-14); Raheem Mostert (2015); Shamiel Gary (2015)
- George Chesser (1966); Abner Haynes (1967); Gene Milton (1968-69); Ed Jenkins (1972); Hubert Ginn (1975); Don McNeal (1980-89); Michael McGruder (1990-91); Frankie Smith (1993); Gene Atkins (1994-96); Ray Hill (1998-00); Travis Minor (2002-06); Jesse Chatman (2007); Brannon Condren (2008); Gibril Wilson (2009); Nolan Carroll (2010-13); Knowshon Moreno (2014); Bobby McCain (2015-16)
- Jack Harper (1967-68); Garry Grady (1969); Tom Smith (1973); John Swain (1985); Liffort Hobley (1987-93); Frankie Smith (1994-95); Sam Madison (1997-05); André Goodman (2006); Travis Daniels (2007); Tyrone Culver (2008-11); Jonathan Amaya (2012); Will Davis (2013-15); Jonas Gray (2015); Tyler Patmon (2015); Arian Foster (2016)
- 30 Sam Price (1966-68); Bryant Salter (1976); Ron Davenport (1985-89); Bernie Parmalee (1992-98); Obafemi Ayanbadejo (2003); Lamar Gordon (2004); Lance Schulters (2005); Michael Lehan (2006); Casey Cramer (2008); Chris Clemons (2009-13); Daniel Thomas (2014); Zack Bowman (2015); Bacarri Rambo (2016)
   31 George Chesser (1967); Barry Pryor (1969-70); Terry Cole (1971); Norm Bulaich (1975-79);
- George Chesser (1967); Barry Pryor (1969-70); Terry Cole (1971); Norm Bulaich (1975-79);
   Rick Moser (1980); Eddie Hill (1981-84); Sean Hill (1994-96); Brock Marion (1998-03);
   Sammy Morris (2004-06); Lance Schulters (2007); Evan Oglesby (2010); Al Harris (2010);
   Charles Clay (2011); Richard Marshall (2012); Michael Thomas (2013-16)
- Joe Auer (1966-67); Hubert Ginn (1970-73); Benny Malone (1974-78); Tom Vigorito (1981-85); Donald Brown (1986); \*Pete Roth (1987); Garrett Limbrick (1990); Bruce Alexander (1992-93); Aaron Craver (1994); Cleveland Gary (1994); Jerris McPhail (1996-97); J.J. Johnson (1999-01); Charlie Rogers (2003); Jamar Martin (2004); Jason Allen (2006-10); Nate Ness (2010); Nate Jones (2011); Jonathan Wade (2011); Michael Coe (2012); Dimitri Patterson (2012-13); Orleans Darkwa (2014); Jordan Kovacs (2015); Kenyan Drake (2016)
- Billy Joe (1966); Hubert Ginn (1974); Stan Winfrey (1975-77); Billy Cesare (1980); Bo Matthews (1981); Rich Diana (1982); Craig Ellis (1986); \*Ronald Scott (1987); Sammie Smith (1989-91); Karim Abdul-Jabbar (1996-99); Deon Dyer (2000-02); Vick King (2004); Jereme Perry (2007); Nate Jones (2008-09); Daniel Thomas (2011-13); Brandian Ross (2014); LaMike James (2014-15)
- Ron Sellers (1973); Jim Braxton (1978); Don Testerman (1980); Woody Bennett (1980-88);
   Nuu Faaola (1989); Tony Collins (1990); Aaron Craver (1991-93); Tyrone Braxton (1994);
   Tim Jacobs (1996-97); Ron Moore (1998); Cecil Collins (1999); Thurman Thomas (2000);
   Travis Minor (2001); Ricky Williams (2002-03, 05, 07-10); Marcus Thigpen (2012-13)I
   Damien Williams (2014-15)
- Rick Casares (1966); Stan Mitchell (1966-70); Clayton Heath (1976); Nick Giaquinto (1980-81); \*John Tagliaferri (1987); Kerry Glenn (1990-92); Michael Stewart (1994-96); Irving Spikes (1997); Ben Kelly (2000); Shawn Wooden (2001); Jimmy Wyrick (2004); Eddie Jackson (2005); Tuff Harris (2007); Walt Aikens (2014-16)
- Rreston Carpenter (1966); Charles Leigh (1972); Don Nottingham (1973-77); Steve Howell (1979-81); Tom Brown (1987-89); Stephen Braggs (1992-93); Stanley Pritchett (1996-99); Darian Barnes (2005-06); Lousaka Polite (2008-10); Tyrone Culver (2012); Don Jones (2013); T.J. Heath (2014); Tony Lippett (2015-16)
- 37 Charley Wade (1973); Andra Franklin (1981-84); Mike Kozlowski (1979-80); J.B. Brown (1989-96); Zebbie Lethridge (2001); Yeremiah Bell (2004-11); Kelsie McCray (2013); D.J.Campbell (2013); Sammy Seamster (2014); A.J. Hendy (2016)
   38 Leroy Harris (1977-78); Bob Torrey (1979); Terry Robiskie (1980-81); \*Clarence Bailey
- 38 Leroy Harris (1977-78); Bob Torrey (1979); Terry Robiskie (1980-81); \*Clarence Bailey (1987); Bruce Plummer (1988); Willard Reaves (1989); Calvin Jackson (1994-99); Kevin Williams (2000); Qunitin Williams (2004); Patrick Cobbs (2006-10); Richard Medlin (2011); Julian Posey (2012); Don Jones (2014); Chimdi Chekwa (2016)
- 39 Larry Csonka (1968-74, 1979)
- 40 Bo Roberson (1966); Dick Anderson (1968-77); Mike Kozlowski (1981-86); \*John Swain (1987); Irving Spikes (1994-96); Ray Green (2001-02); Sean McDermott (2003); Donovin Darius (2007); Jonathon Amaya (2010); Charles Alexander (2011); Anderson Russell (2012); Tyler Clutts (2013): Lowell Rose (2014): Lafavette Pitts (2016)
- Tyler Clutts (2013); Lowell Rose (2014); Lafayette Pitts (2016)

  41 Willie Pearson (1969); Jeris White (1974-76); Norris Thomas (1977-79); Fulton Walker (1981-85); \*Mark Konecny (1987); African Grant (1990); Keith Byars (1993-96); Scott McGarrahan (2001); Joey Thomas (2008); Evan Oglesby (2009); Jorvorskie Lane (2012); Chris Owens (2013); R.J. Stanford (2014); Byron Maxwell (2016)

- Bill Darnall (1968-69); Paul Warfield (1970-74); Vern Roberson (1977); Lyle Blackwood (1981-86); \*Robert Sowell (1987); Ernest Gibson (1989); Chris Green (1991-94); Terry Kirby (1995); Roosevelt Potts (1997); Trent Gamble (2000-03); Doug Easlick (2004); Norman LeJeune (2005-06); Charles Clay (2012-14); Spencer Paysinger (2015-16)
- Bob Neff (1966-68); Mike Holmes (1976); Jeff Allen (1980); Ricky Ray (1981-82); Larry Cowan (1982); Bud Brown (1984-88); Terry Kirby (1993-94); Scott McGarrahan (2002); Brock Forsey (2004); Jack Hunt (2006)
- Pete Jacquéss (1966-67); Dick Washington (1968); Dean Brown (1970); Mike Howell (1972);
   Barry Hill (1975-76); Charles Cornelius (1977-78); Doug Beaudoin (1980); Paul Lankford (1982-91);
   Bobby Humphrey (1992); Aaron Craver (1994); Rob Konrad (1999-04);
   Heath Evans (2005); Cameron Worrell (2007);
   Jordan Kovacs (2013-14)
- Mack Lamb (1967-68); Curtis Johnson (1970-78); Ed Taylor (1979-82); Robert Sowell (1983-85); \*Trell Hooper (1987); Rodney Thomas (1988); Bobby Harden (1990-93); Brian Walker (1997-98, 2000-01); Lamont Brightful (2004); Reagan Mauia (2007); Austin Spitler (2013); Jake Knott (2014); Mike Hull (2015-16)
- 46 Hal Wantland (1966); Don Bessilleu (1979-81); Pete Johnson (1984); \*Mark Irvin (1987);
   Dave Moore (1992); Boomer Grigsby (2008); Neville Hewitt (2015-16)
- 47 John McGeever (1966); Tom Beier (1967, 1969); Ted Bachman (1976); Glenn Blackwood (1979-87); Stefon Adams (1990); Darrell Malone (1992-94); Robert Edwards (2002); Jeff Grau (2003); Courtney Bryan (2007-08); Kiko Alonso (2016)
- Bob Petrella (1966-71); Henry Stuckey (1972-74); Ken Ellis (1976); Wade Bosarge (1977);
   Gerald Small (1978-83); Mike laquaniello (1991); Jim Kitts (1997-98); Kantroy Barber (1999);
   Brody Heffner-Liddiard (2000); MarQueis Gray (2016)
- 49 Jimmy Warren (1966-69); Ray Jones (1971); Charlie Babb (1972-79); William Judson (1981-89); \*Marvell Burgess (1987); Tony Paige (1990-92); Robert Wilson (1994-96); Dewayne Dotson (1997); Zach Vigil (2015-16)
- Frank Emanuel (1966-69); Dick Palmer (1970); Bruce Elia (1975); Larry Gordon (1976-82);
   Jackie Shipp (1984-88); \*Greg Storr (1987); Dave Ahrens (1989); Louis Cooper (1991);
   Dwight Hollier (1992-99); Michael Hamilton (2000); Brendon Ayanbadejo (2003-04); Nick Rogers (2005); Edmond Miles (2007); Erik Walden (2008-09); Bobby Carpenter (2010);
   Marvin Mitchell (2011); Olivier Vernon (2012-15); Andre Branch (2016)
- 51 Jerry Hopkins (1967-68); Ed Weisacosky (1968-70); Larry Ball (1972-74); Rodrigo Barnes (1975); Andy Selfridge (1976); Rusty Chambers (1976-80); Mark Brown (1983-88); Greg Clark (1989); Bryan Cox (1991-95); Anthony Harris (1996-99); Tommy Hendricks (2000-03); Tony Bua (2004); Jason Glenn (2005); Mark Washington (2007); Akin Ayodele (2008-09); Tim Dobbins (2010); Mike Pouncey (2011-16)
- 52 Mike Hudock (1966); Jimmy Keyes (1968-69); Mike Dennery (1976); Larry Ball (1977-78); Mel Land (1979); Steve Shull (1981-83); Emmitt Tilley (1983); Terry Tautolo (1983-84); Sanders Shiver (1984); Robin Sendlein (1985); \*Dennis Fowlkes (1987); Scott Nicolas (1987); Mike Reichenbach (1990-91); Roosevelt Collins (1992); Brant Boyer (1994); Jeff Kopp (1995); Robert Jones (1998-00); Morlon Greenwood (2001-04); Channing Crowder (2005-10); Mike Rivera (2012); Philip Wheeler (2013-14); Kelvin Sheppard (2015); Chris Jones (2016)
- Tom Erlandson (1966-67); Norm McBride (1969-70); Bob Matheson (1971-79); Rodell Thomas (1981); Ron Hester (1982-84); Jay Brophy (1984-86); Jack Squirek (1986); David Frye (1986-89); Ned Bolcar (1991-92); Aubrey Beavers (1994-95); Larry Izzo (1996-00); Renauld Williams (2004); Jim Maxwell (2006); Reggie Torbor (2008-09); Erik Walden (2010); Austin Spitler (2010-12); Jelani Jenkins (2013-16)
- 54 Wahoo McDaniel (1966-68); Bob Bruggers (1968); Dale McCullers (1969); Ted Davis (1970);
   Howard Kindig (1972-73); Ralph Ortega (1979-80); Steve Potter (1981-82); Rodell Thomas (1983-84); Alex Moyer (1985-86); Johnny Taylor (1986); \*Steve Lubischer (1987); Larry Kolic (1987-88); E.J. Junior (1989-91); Chuck Bullough (1993-94); Zach Thomas (1996-07)
- Jack Rudólph (1966); Randall Edmunds (1968-69); Irv Goode (1973-74); Earnie Rhone (1975-84); Hugh Green (1985-91); David Merritt (1993); Chris Singleton (1993-96); Ronnie Ward (1997); Junior Seau (2003-05); Keith Newman (2006); Joey Porter (2007-09); Koa Misi (2010-16)
- Bob Bruggers (1966-67); Jesse Powell (1969-73); Steve Towle (1975-80); Charles Bowser (1982-85); John Offerdahl (1986-93); Mike Crawford (1997-98); Twan Russell (2000-02); Derrick Pope (2004-07); Charlie Anderson (2008-09); Kevin Burnett (2011-12); Jonathan Freeny (2013-14); James-Michael Johnson (2015); Donald Butler (2016)
- John Bramlett (1967-68); Sean Clancy (1978); Mike Kolen (1970-77); Dwight Stephenson (1980-87); \*Scott Nicolas (1987); Tom Thayer (1993); Dion Foxx (1994-95); O.J. Brigance (1997-99); Corey Moore (2001); Corey Jenkins (2003-04); Lester Towns (2005); Keith Adams (2006); Andy Alleman (2008); Micah Johnson (2010); Josh Kaddu (2012-13); Jordan Tripp (2014); Damontre Moore (2015); Trevor Reilly (2016)
- Tom Goode (1966-69); Dale Farley (1971); Bruce Bannon (1973-74); Kim Bokamper (1977-85); Rick Graf (1987); Chris Gaines (1988); Ilia Jarostchuk (1988); Tony Furjanic (1988); Barry Krauss (1989); Mark Sander (1992); Jesse Solomon (1994); Antonio Armstrong (1995); O.J. Brigance (1996); Scott Galyon (2000-02); Eddie Moore (2003-05); Kelvin Smith (2007); William Kershaw (2008-09); Karlos Dansby (2010-12); Marvin Austin (2013); Chris McCain (2014-15)
- Jack Thornton (1966); Doug Swift (1970-75); Guy Roberts (1977); Steve Shull (1980); Bob Brudzinski (1981-89); John Grimsley (1991-93); Dewayne Dotson (1995); Derrick Rodgers (1997-02); Billy Strother (2004); Donnie Spragan (2005-07); Derek Smith (2008); J.D. Folsom

- (2009); Ikaika Alama-Francis (2010-11); Jonathan Freeny (2012); Dannell Ellerbe (2013-14)
- Carl Mauck (1970); Al Jenkins (1972); Tom Wickert (1974); Don Reese (1976); Melvin Mitchell (1977-78); Jeff Toews (1979-85); \*Duke Schamel (1987); Bert Weidner (1990-95); John Bock (1996-00); Spencer Folau (2001); Greg Jerman (2002-04); Steve Fifita (2007); Matt McChesney (2008); Al Johnson (2008); Andrew Hartline (2009); Kraig Urbik (2016)
- Ernie Park (1966); Fred Woodson (1967-69); Bob DeMarco (1970-71); Čleveland Green (1979); Thom Dornbrook (1980); Roy Foster (1982-90); \*Greg Cleveland (1987); Gene Williams (1991-92); Tim Ruddy (1994-03)
   Jim Langer (1970-79); Harry Galbreath (1988-92); Chris Gray (1993-96); Frederick Evans
- 62 Jim Langer (1970-79); Harry Galbreath (1988-92); Chris Gray (1993-96); Frederick Evans (2006); Anthony Bryant (2007); Clifton Geathers (2010); Ryan Cook (2011); Danny Watkins (2013); Deandre Coleman (2014-15)
- 63 Billy Neighbors (1966-69); Mark Dennard (1978-83); Larry Lee (1985); \*Greg Ours (1987);
   Jeff Uhlenhake (1989-93); Cal Dixon (1996); Mark Dixon (1998-03); Alonzo Ephraim (2005);
   Bennie Anderson (2006); Gene Mruczkowski (2007); Andrew Gardner (2009); Dallas Thomas (2014-16)
- Ed Newman (1973-84); Houston Hoover (1994); Larry Chester (2002-04); Kendyl Jacox (2006); Samson Satele (2007-08); Jake Grove (2009); Josh Samuda (2012); Samson Satele (2014); Jake Brendel (2016)
- 65 Jim Higgins (1966); Jack Pyburn (1967-68); Maulty Moore (1972-74); Wally Pesuit (1977-78); Jeff Dellenbach (1985-94); \*Bill Bealles (1987); Kevin Donnalley (1998-00); Troy Andrew (2001-02); Joe Berger (2005-06); Justin Smiley (2008-09); Sam Brenner (2013-14); Anthony Steen (2016)
- Larry Little (1969-80); Larry Lee (1986); \*Jim Gilmore (1987); Everett McIver (1996-97); Kevin Gogan (1999); Heath Irwin (2000-01); Jamie Nails (2002-03); Rex Hadnot (2004-07); Donald Thomas (2008-09); David Arkin (2013); Shelley Smith (2014); Jacques McClendon (2015)
- Bob Kuechenberg (1970-84); Chris Ward (1986); Chris Conlin (1987); \*Guy Goar (1987);
   Pat Swoopes (1991); Jeff Novak (1994); Barry Stokes (1998); Joe Berger (2009-10); Daryn Colledge (2014): Laremy Tunsil (2016)
- Colledge (2014); Laremy Tunsil (2016)
  68 Melvin Mitchell (1976); Eric Laakso (1978-84); Greg Koch (1986-87); \*Louis Oubre (1987);
  Jim Huddleston (1987); Andrew Greene (1995); Mike Sheldon (1997-99); Seth McKinney (2002-06); Ikechuku Ndukwe (2008); Richie Incognito (2010-13); Ulrick John (2015)
- 69 Mike Lambrecht (1987-89); Keith Sims (1990-97); Taylor Whitley (2003-04); Ray Feinga (2010-11); Jordan Williams (2015)
- Jim Riley (1967-71); Larry Woods (1973); Tom Funchess (1974); Bill Windauer (1975); John Andrews (1975-76); Bob Simpson (1978); Bill Barnett (1980-85); Brian Sochia (1986-91); Eric Moore (1995); Mike Chalenski (1997); Harry Swayne (2001); John St. Clair (2004); L.J. Shelton (2006-07); Kendall Langford (2008-11); Dallas Thomas (2013); Ja'Wuan James (2014-16)
- Charlie Fowler (1967-68); John Boynton (1969); Frank Cornish (1970-71); Darryl Carlton (1975-76); Mike Current (1977-79); Burton Lawless (1981); Mike Charles (1983-86); \*Scott Kehoe (1987); Bob Gruber (1987); Ethan Albright (1995); Dunstan Anderson (1997); Todd Wade (2000-03); Toniu Fonoti (2006); Cory Lekkerkerker (2007); Lionel Dotson (2008-09); Cory Procter (2010); Marc Colombo (2011); Jonathan Martin (2012-13); Branden Albert (2014)
- 72 Whit Canale (1966); Bill Keating (1967); Rudy Barber (1968); Bob Heinz (1969-77); Mike Fultz (1981); Richard Bishop (1982); Ronnie Lee (1984-89); \*Steve Jacobson (1987); Karl Wilson (1993); Tom McHale (1995); Barron Tanner (1997-98); Vernon Carey (2004-11); Will Yeatman (2012-13): Jeff Linkenbach (2015)
- Yeatman (2012-13); Jeff Linkenbach (2015)

  73 Norm Evans (1966-75); Bob Baumhower (1977-86); Greg Johnson (1988); Ron Heller (1993-95); Dario Romero (2002); Billy Yates (2003); Stockar McDougle (2005); Evan Mathis (2008); Julius Warmsley (2016)
- John Richardson (1967-71); Randy Crowder (1974-76); Steve Young (1977); Cleveland Green (1980-86); Mark Dennis (1987-93); \*Jeff Wiska (1987); Ed Hawthorne (1995); Brent Smith (1997-02); Wade Smith (2003-06); Quentin Moses (2007-08); John Jerry (2010-13); Jason Fox (2014-15); Jermon Bushrod (2016)
- 75 Ken Rice (1966-67); Manny Fernandez (1968-75); Rick Dvorak (1977); Doug Betters (1978-87);
   Jeff Faulkner (1990); Dave Zawatson (1991); Shane Burton (1996-98); Damian Gregory (2000);
   Todd Perry (2001-03); Chidi Ahanotu (2004); Josh Shaw (2004); Manuel Wright (2005); Derreck
   Robinson (2007): Nate Garner (2009-14): Jamil Douglas (2015-14): Nick Williams (2016)
- Robinson (2007); Nate Garner (2009-14); Jamil Douglas (2015-16); Nick Williams (2016)

  76 Tom Nomina (1966-68); Jeff Richardson (1969); Willie Young (1973); Ron Berger (1973); Don Reese (1974-75); John Alexander (1977-78); Rod Walters (1980); Mike Fultz (1981); Steve Clark (1982-85); Tom Toth (1986-89); Tim Irwin (1994); James Brown (1996-99); Marcus Spriggs (2001-02); Josh Shaw (2005); Chris Liwienski (2007); Brandon Frye (2008); Lydon Murtha (2009-11); Anthony Johnson (2014); Branden Albert (2015-16)
- Rich Zecher (1966-67); Doug Crusan (1968-74); A.J. Duhe (1977-84); \*Stanley Scott (1987);
   Louis Cheek (1988-89); Karl Wilson (1990); Jeff Buckey (1996-98); Damion McIntosh (2004-06); Jake Long (2008-12); Tyson Clabo (2013); Billy Turner (2014-16)
- Maxie Williams (1966-70); Wayne Mass (1971); Jim Dunaway (1972); Tom Drougas (1975-76); Carl Barisich (1977-80); Ken Poole (1981-82); Charles Benson (1983-84); Jerome Foster (1986); \*Derek Wimberly (1987); Doug Marrone (1987); Alvin Powell (1989); Richmond Webb (1990-00); Jeno James (2004-06); Tony McDaniel (2009-12); Bryant McKinnie (2013); Terrence Fede (2014-16)
- '9 Al Dotson (1966); Ćlaude Brownlee (1967); Mike Current (1967); Jim Urbanek (1968);

Wayne Moore (1970-78); Jon Giesler (1979-88); \*lke Readon (1987); Donnie Gardner (1991); Larry Webster (1992-94); Billy Milner (1995-96); Kenny Mixon (1998-01); Ronald Flemons (2004); Anthony Alabi (2005-07); Pat McQuistan (2010); Derrick Shelby (2012-15);

Sam Young (2016)

Ed Cooke (1966-67); Bob Joswick (1968-69); Marv Fleming (1970-74); Jim McFarland (1975); Loaird McCreary (1976-78); Joe Rose (1980-85); \*Lawrence Sampleton (1987); Ferrell Edmunds (1988-92); Irving Fryar (1993-95); Fred Barnett (1996-97); Brett Perriman (1997); Kirby Dar Dar (1998); Horace Copeland (1998); Iheanyi Uwaezuoke (1998); Tony Martin (1999-00); James McKnight (2001-03); David Boston (2004-05); Aaron Halterman (2007); Anthony Fasano (2008-12); Dion Sims (2013-16)

Howard Twilley (1966-76); Ike Hill (1976); Jimmy Cefalo (1978-84); \*Mike Caterbone (1987);
 Scott Schwedes (1987-90); Randal Hill (1991); James Pruitt (1991); Robert Clark (1992); O.J.
 McDuffie (1993-01); Randy McMichael (2002-06); Joey Haynos (2008-10); Dedrick Epps (2010); Dante Rosario (2011)

- Doug Moreau (1966-69); Otto Stowe (1971-72); Bo Rather (1973); Mel Baker (1974); Cotton Speyrer (1975); Morris Owens (1975-76); Duriel Harris (1977-83); Fernanza Burgess (1984); Duriel Harris (1985); James Pruitt (1986-88); \*Todd Feldman (1987); Andre Brown (1989-90); Scott Miller (1991-92); Mark Ingram (1993-94); Frank Wainright (1995-98); Larry Shannon (1999); Roell Preston (1999); Kevin McKenzie (1999); Jed Weaver (2000-02); Kendall Newson (2003); Bryan Gilmore (2004-05); Derek Hagan (2006-08); Brian Hartline (2009-14)
- B3 Dave Kocourek (1966); Jim Cox (1968); Vern Den Herder (1972-82); Mark Clayton (1983-92); \*Dameon Reilly (1987); Scott Miller (1993-96); Brian Manning (1997); Hendrick Lusk (1998); Hunter Goodwin (1999-01); Albert Johnson (2002); Robert Baker (2002); Sam Simmons (2003); Wes Welker (2004-06); Greg Camarillo (2007-09); Kevin Curtis (2010); Matt Hazel (2015); Thomas Duarte (2016)
- Earl Faison (1966); Ray Jacobs (1967-68); Bill Stanfill (1969-76); Bruce Hardy (1978-89);
   \*Willie Smith (1987); Greg Baty (1990-94); Gary Clark (1995); Brett Carolan (1996); Troy Drayton (1996-99); Leslie Shepherd (2000); Chris Chambers (2001-07); Patrick Turner (2009); Michael Egnew (2012-14); Jordan Cameron (2015-16)
- John Holmes (1966); Nick Buoniconti (1969-76); Terry Anderson (1977-78); Bo Rather (1978); Jeff Groth (1979); Mark Duper (1982-92); \*Eddie Chavis (1987); Ronnie Williams (1993-95); Lamar Thomas (1996-00); Desmond Clark (2002); Donald Lee (2003-04); Will Heller (2005); Jason Rader (2006); Kory Sperry (2009); Gerell Robinson (2014); Greg Jennings (2015); Domingue Jones (2016)
- Mel Branch (1966-68); Vern Den Herder (1971); Marlin Briscoe (1972-74); Freddie Solomon (1975-77); Ronnie Lee (1979-82); John Chesley (1984); \*George Farmer (1987); Fred Banks (1987-90); Dennis McKinnon (1990); Fred Banks (1990-93); Eric Green (1995); Brett Carolan (1996); Qadry Ismail (1997); Oronde Gadsden (1998-03); Marty Booker (2004-07); John Nalbone (2010); Mickey Shuler (2010); Rishard Matthews (2012); Jake Stoneburner (2015)
- John Roderick (1966-67); Jim Mertens (1969); Willie Richardson (1970); Andre Tillman (1974-78); Dan Johnson (1983-87); \*Rich Siler (1987); \*David Lewis (1987); James Pruitt (1990); Charles Henry (1991); Mike Williams (1991-95); Kirby Dar Dar (1996); Yatil Green (1997-99); Bert Emanuel (2000); Dedric Ward (2001-02); Lorenzo Diamond (2005); Justin Peelle (2006-07); Anthony Armstrong (2012); Ryan Spadola (2013); Rashawn Scott (2016)
- 88 LaVerne Torczon (1966); Jim Mandich (1970-77); Elmer Bailey (1980-81); Vince Heflin (1982-85); Brian Kinchen (1988-90); Joel Williams (1987); Arthur Cox (1991); Walter Stanley (1991); Keith Jackson (1992-94); Joe Planansky (1995); Charles Jordan (1996-98); Nate Jacquet (1998-99); Jeff Ogden (2000-01); Cris Carter (2002); Derrius Thompson (2003-04); Cliff Russell (2005-06); David Martin (2007-08); Jeron Mastrud (2010-12); Brandon Williams (2015); Leonte Carroo (2016)
- Karl Noonan (1966-71); Nat Moore (1974-86); \*Leland Douglas (1987); David Lewis (1987);
   Tony Martin (1990-93); Randal Hill (1995-96); Ed Perry (1997-04); Alex Holmes (2005); Tim Massaguoi (2006); Sean Ryan (2008); Will Yeatman (2011); Gator Hoskins (2014)
- 90 Bill Cronin (1966); Andy Hendel (1986); Eric Kumerow (1988-90); Marco Coleman (1992-95); Adewale Ogunleye (2000-01); Rob Burnett (2002-03); Jeff Zgonina (2004-06); Rodrique Wright (2007-08); Ryan Baker (2009-12); Andre Fluellen (2012); Vaughn Martin (2013); Earl Mitchell (2014-16)
- 91 Ed Judie (1984); Mack Moore (1985-86); Fred Robinson (1986); \*Victor Morris (1987); Jeff Cross (1988-95); Lorenzo Bromell (1998-01); Jay Williams (2002-04); Vonnie Holliday (2005-08); Cameron Wake (2009-16)
- 92 \*Laz Chavez (1987); Nate Hill (1988); David Griggs (1989-93); Daryl Gardener (1996-01); Jeff Zgonina (2003); John Denney (2007-16)
- \*Charles Bennett (1987); Cliff Odom (1990-93); William Gaines (1994); Trace Armstrong (1995-00); Adewale Ogunleye (2002-03); Mario Monds (2004); Kevin Carter (2005-06); Akbar Gbaja-Biamila (2007); Rob Ninkovich (2007-08); Quentin Moses (2009-10); Jason Trusnik (2011-14); Ndamukong Suh (2015-16)
- 94 Larry Kolic (1986); \*Tim Pidgeon (1987); Greg Mark (1990); Craig Veasey (1993-94); Steve Emtman (1995-96); Jermaine Haley (2000-02); Dario Romero (2003-04); Keith Traylor (2005-07); Randy Starks (2008-15); C.J. Mosley (2015); Mario Williams (2016)
- 95 T.J. Turner (1986-92); Tim Bowens (1994-04); Dan Wilkinson (2006); Chase Page (2007);

- Jason Ferguson (2008-09); Lionel Dotson (2010); Chris Baker (2010); Igor Olshansky (2011); Dion Jordan (2013-14)
- Sanders Shiver (1985); David Marshall (1987); Alfred Oglesby (1990-92); Mike Golic (1993); Norman Hand (1995); Daniel Stubbs (1996-98); Rich Owens (1999-00); David Bowens (2001-06); Paul Soliai (2007-13); A.J. Francis (2015); Robert Thomas II (2015); Leon Orr (2016)
- John Bosa (1987-89); Jeff Hunter (1992-93); Tyoka Jackson (1994); Aaron Jones (1996); Ernest Grant (2000-01); John Denney (2005-06); Phillip Merling (2008-11); Kheeston Randall (2012); Isaako Aaitui (2013); Kelvin Sheppard (2014); Jordan Phillips (2015-16) Jackie Cline (1987-89); Shawn Lee (1990-91); Norman Hand (1996); Antoine Simpson (1999); Damian Gregory (2001); Henry Taylor (2001); Bryan Robinson (2004); Matt Roth (2005-09); Jared Odrick (2010-14); Quinton Coples (2015); Jason Jones (2016)
- Jimmy Hines (1969); George Little (1985-87); Rick Graf (1988-90); Chuck Klingbeil (1991-95); Jason Taylor (1997-07, 2009, 2011)

# **ALL-TIME DRAFT CHOICES**

(**Bold** indicates appearance on Dolphins' active roster at some point in their career)

1966 EXP	ANSION D	RAFT
FROM BOSTON		
Eddie Wilson	QB	Arizona
Billy Neighbors	G	Alabama
Ross O'Hanley	S	Boston
College		
Jack Rudolph	LB	Georgia Tech
FROM BUFFALO		
Billy Joe	FB	Villanova
Bo Roberson	WR	Cornell
x-Jim Davidson	T	Ohio State
Howard Simpson	DT	Auburn
FROM DENVER		
John McGeever	S	Auburn
Ed Cooke	DE	Maryland
Tom Erlandson	LB	Washington St
Tom Nomina	DT	Miami (Ōhio)
FROM HOUSTON	т	T Chairein
Norm Evans	T C	Texas Christiar Miss. State
Tom Goode Jack Spikes	FB	Texas Christian
Maxie Williams	T	SE Louisiana
FROM KANSAS CITY	1	3E LOUISIANA
Al Dotson	DT	Grambling
Mel Branch	DE	Louisiana St.
Frank Jackson	WR	So. Methodist
Ron Caveness	LB	Arkansas
FROM NEW YORK JET		7 11 1011303
Wahoo McDaniel	LB	Oklahoma
Willie West	S	Oregon
Mike Hudock	Ċ	Miami (Fla.)
LaVerne Torczon	DE	Nebraska
FROM OAKLAND		
Rich Zecher	DT	Utah State
Dick Wood	QB	Auburn
Ken Rice	G	Auburn
Gene Mingo	K	No College
FROM SAN DIEGO		5
Dave Kocourek	TE	Wisconsin
Ernie Park	G	MacMurray
	CB	Illinois
Jimmy Warren Dick Westmoreland	CB CB x-retired	N.C. A&T

	19	66	
1a	x-Jim Grabowski (1)	RB	Illinois
1b	Rick Norton (2)	QB	Kentucky
2 3 4 5	Frank Emanuel (9)	LB	Tennessee
3	x-Larry Gagner (18)	G	Florida
4	x-Dick Leftridge (29)	RB	West Virginia
5	Grady Bolton (34)	DT	Miss. St.
5	x-Ed Weisacosky (42)	LB	Miami (Fla.)
5 7 3	x-Don Hansen (51)	LB	Illinois
3	Bob Petrella (64)	S	Tennessee
7	x-Bill Matan (74)	DE	Kansas St.
10	x-Pat Killorin (83)	С	Syracuse
11	Sam Price (92)	RB	Illinois
12	Howard Twilley (101)	WR	Tulsa
13	x-Ken Kramer (110)	TE	Minnesota
14	Phil Scoggin (119)	Р	Texas A&M
15	Jerry Oliver (128)	Τ	SW Texas
16	Don Lorenz (137)	DE	Stephen F. Austin
17	x-Mike Bender (146)	G	Arkansas
18	x-Rick Kestner (155)	Е	Kentucky
19	Doug Moreau (164)	TE	Louisiana St.
20	Jon Tooker (173)	CB	Adams State
	x-signed with Natio	nal Footl	oall League

## 1044 DEDCHIDTED DDAET

	1900 KEDSF	IIKIED	DRAFI
1	John Roderick	WR	So. Methodist
2	Harold Fulford	WR	Auburn
3	Jack Clancy	WR	Michigan
4	x-Jim Mankins	RB	Florida St.
5	x-Fritz Greenlee	TE	Arizona
6	Bill Darnall	WR	North Carolina
7	Don Williams	DE	Wofford
8	Jon Brittenum	QB	Arkansas
9	x-Craig Baynham	WR	Georgia Tech
10	x-Randy Winkler	Τ	Tarleton St.
11	Kai Anderson	С	Illinois
	x-signed with Nati	ional Footb	oall League

	17	07		
1	Bob Griese (4)	QB	Purdue	
2	Jim Riley (29)	DT	Oklahoma	
3	TO DENVER for Cooking	e Gilchi	rist (58)	
4	Bob Greenlee (84)	DE	Yale	
5a	TO DENVER for Cooking	e Gilchi	rist (110)	
5b	x-Gary Tucker (129)	RB	Chattanooga	
	(from Buffalo for Jack 9	Spikes)	•	

replacement player

6 Bud Norris (138) TE Washington St.	
7 Larry Seiple (163) P/RB Kentucky	1970
8 TO OAKLAND for Bill Cronin (186)	1 TO CLEVELAND for Paul Warfield (3)
9 John Richardson (216) DT UCLA	2 <b>Jim Mandich</b> (29) TE Michigan
10 Tom Beier (241) S Miami (Fla.)	3 Tim Foley (55) CB Purdue
11 Jack Pyburn (266) T Texas A&M	4 Curtis Johnson (81) CB Toledo
12a y-Stan Juk (294) LB South Carolina	5 TO NEW ENGLAND in Buoniconti deal (107)
12b y-Jim Whitaker (295) CB Missouri	6 Dave Campbell (133) DE Auburn
(from Denver for Jerry Oliver)	7 Jake Scott (159) S Georgia
13 TO BUFFALO for George Wilson, Jr. (318)	8 Narvel Chavers (185) RB Jackson St.
14 Charlie Stikes (344) CB Kent State	9 Hubert Ginn (211) RB Florida A&M
15 Jake Ferro (372) LB Youngstown	10 Dick Nittenger (237) G Tampa
16 Maurice Calhoun (397) RB Central Ohio	11 Brownie Wheless (263) DT Rice
17 Larry Kissam (422) T Florida St.	12 Mike Kolen (289) LB Auburn
x-taxi squad '67 y-entered medical school	13 Dave Buddington (315) RB Springfield
- <del></del>	14 Gary Brackett (341) G Holy Cross
1968	15 Pat Hauser (367) WR East Tenn.
1a Larry Csonka (8) RB Syracuse	16 Charles Williams (393) G Tennessee St.
1b <b>Doug Crusan</b> (27) T Indiana	17 George Myles (419) DT Morris Brown
(from Cincinnati for John Stofa)	1971
2a <b>Jim Keyes</b> (35) LB Mississippi	1 TO BALTIMORE for Don Shula (22)
2b <b>Jim Cox</b> (54) TE Miami (Fla.)	2 <b>Otto Stowe</b> (47) WR lowa State
(from Cincinnati for John Stofa)	3 Dale Farley (74) LB West Virginia
3a <b>Jim Urbanek</b> (62) DT Mississippi	4 x-Joe Theismann (99) QB Notre Dame
3b Dick Anderson (73) S Colorado	5 TO PITTSBURGH for Willie Richardson (126)
(from San Diego for John Brittenum)	6 Dennis Coleman (151) LB Mississippi
4 TO DENVER for John Bramlett (91) 5 <b>Jim Kiick</b> (118) RB Wyoming	7 Ron Dickerson (178) CB Kansas St.
5 <b>Jim Kiick</b> (118) RB Wyoming 6a <b>Kim Hammond</b> (142) QB Florida St.	8 TO PITTSBURGH for Bob DeMarco (203)
(from Denver in 7-man deal)	9 Vern Den Herder (230) DE Central Iowa
6b x- <b>Jimmy Hines</b> (146) WR Texas Southern	10 Ron Maree (255) DT Purdue
7 x- <b>John Boynton</b> (172) T Tennessee	11 Vic Surma (282) T Penn State
8a TO N.Y. JETS for Archie Roberts (200)	12 Leroy Byars (307) RB Alcorn A&M
8b <b>Randall Edmunds</b> (217) LB Georgia Tech	13 Lonnie Hepburn (333) CB Texas Southern
(from Oakland for Dave Kocourek)	14 David Vaughn (359) TE Memphis St.
9a Sam McDowell (226) T SW Missouri	15 Bob Richards (386) G California
	16 Chris Myers (410) WR Kenyon
	17 Curt Mark (437) LB Mayville, N.D.
9b y-Tom Paciorek (240) CB Houston (from Houston for Billy Anderson) 10 Joe Mirto (253) T Miami (Fla.)	
9b y-Tom Paciorek (240) CB Houston (from Houston for Billy Anderson) 10 Joe Mirto (253) T Miami (Fla.) 11 Cornelius Cooper (280) DE Prairie View	17 Curt Mark (437) LB Mayville, N.D.
9b y-Tom Paciorek (240) CB Houston (from Houston for Billy Anderson) 10 Joe Mirto (253) T Miami (Fla.) 11 Cornelius Cooper (280) DE Prairie View 12 Paul Paxton (307) T Akron	17 Curt Mark (437) LB Mayville, N.D. x-signed with Canadian Football League 1972
9b y-Tom Paciorek (240) CB Houston (from Houston for Billy Anderson) 10 Joe Mirto (253) T Miami (Fla.) 11 Cornelius Cooper (280) DE Prairie View 12 Paul Paxton (307) T Akron 13 Bob Joswick (334) DE Tulsa	17 Curt Mark (437) LB Mayville, N.D. x-signed with Canadian Football League  1972 1 x-Mike Kadish (25) DT Notre Dame
9b y-Tom Paciorek (240) CB Houston (from Houston for Billy Anderson) 10 Joe Mirto (253) T Miami (Fla.) 11 Cornelius Cooper (280) DE Prairie View 12 Paul Paxton (307) T Akron 13 Bob Joswick (334) DE Tulsa 14 Ray Blunk (362) TE Xavier	17 Curt Mark (437) LB Mayville, N.D. x-signed with Canadian Football League 1972 1 x-Mike Kadish (25) DT Notre Dame 2 TO CLEVELAND for Bob Matheson (51)
9b y-Tom Paciorek (240) CB Houston (from Houston for Billy Anderson) 10 Joe Mirto (253) T Miami (Fla.) 11 Cornelius Cooper (280) DE Prairie View 12 Paul Paxton (307) T Akron 13 Bob Joswick (334) DE Tulsa 14 Ray Blunk (362) TE Xavier 15 Ken Corbin (388) LB Miami (Fla.)	17 Curt Mark (437) LB Mayville, N.D.  x-signed with Canadian Football League  1972  1 x-Mike Kadish (25) DT Notre Dame 2 TO CLEVELAND for Bob Matheson (51) 3 Gary Kosins (77) RB Dayton
9b y-Tom Paciorek (240) CB Houston (from Houston for Billy Anderson) 10 Joe Mirto (253) T Miami (Fla.) 11 Cornelius Cooper (280) DE Prairie View 12 Paul Paxton (307) T Akron 13 Bob Joswick (334) DE Tulsa 14 Ray Blunk (362) TE Xavier 15 Ken Corbin (388) LB Miami (Fla.) 16 Henry Still (416) DT Bethune-Cookman	17 Curt Mark (437) LB Mayville, N.D.  x-signed with Canadian Football League  1972  1 x-Mike Kadish (25) DT Notre Dame 2 TO CLEVELAND for Bob Matheson (51) 3 Gary Kosins (77) RB Dayton 4a Larry Ball (91) DE Louisville
9b y-Tom Paciorek (240) CB Houston (from Houston for Billy Anderson) 10 Joe Mirto (253) T Miami (Fla.) 11 Cornelius Cooper (280) DE Prairie View 12 Paul Paxton (307) T Akron 13 Bob Joswick (334) DE Tulsa 14 Ray Blunk (362) TE Xavier 15 Ken Corbin (388) LB Miami (Fla.) 16 Henry Still (416) DT Bethune-Cookman 17 Bill Nemeth (442) C Arizona	17 Curt Mark (437) LB Mayville, N.D.  x-signed with Canadian Football League  1972  1 x-Mike Kadish (25) DT Notre Dame 2 TO CLEVELAND for Bob Matheson (51) 3 Gary Kosins (77) RB Dayton 4a Larry Ball (91) DE Louisville (from San Diego for Carl Mauck) 4b Al Benton (103) T Ohio Univ.
9b y-Tom Paciorek (240) CB Houston (from Houston for Billy Anderson) 10 Joe Mirto (253) T Miami (Fla.) 11 Cornelius Cooper (280) DE Prairie View 12 Paul Paxton (307) T Akron 13 Bob Joswick (334) DE Tulsa 14 Ray Blunk (362) TE Xavier 15 Ken Corbin (388) LB Miami (Fla.) 16 Henry Still (416) DT Bethune-Cookman	17 Curt Mark (437) LB Mayville, N.D.  x-signed with Canadian Football League  1972  1 x-Mike Kadish (25) DT Notre Dame 2 TO CLEVELAND for Bob Matheson (51) 3 Gary Kosins (77) RB Dayton 4a Larry Ball (91) DE Louisville (from San Diego for Carl Mauck) 4b Al Benton (103) T Ohio Univ. 5 Charlie Babb (129) S Memphis St.
9b y-Tom Paciorek (240) CB Houston (from Houston for Billy Anderson) 10 Joe Mirto (253) T Miami (Fla.) 11 Cornelius Cooper (280) DE Prairie View 12 Paul Paxton (307) T Akron 13 Bob Joswick (334) DE Tulsa 14 Ray Blunk (362) TE Xavier 15 Ken Corbin (388) LB Miami (Fla.) 16 Henry Still (416) DT Bethune-Cookman 17 Bill Nemeth (442) C Arizona	17 Curt Mark (437) LB Mayville, N.D.  x-signed with Canadian Football League  1972  1 x-Mike Kadish (25) DT Notre Dame 2 TO CLEVELAND for Bob Matheson (51) 3 Gary Kosins (77) RB Dayton 4a Larry Ball (91) DE Louisville (from San Diego for Carl Mauck) 4b Al Benton (103) T Ohio Univ. 5 Charlie Babb (129) S Memphis St. 6 y-Ray Nettles (155) LB Tennessee
9b y-Tom Paciorek (240) CB Houston (from Houston for Billy Anderson) 10 Joe Mirto (253) T Miami (Fla.) 11 Cornelius Cooper (280) DE Prairie View 12 Paul Paxton (307) T Akron 13 Bob Joswick (334) DE Tulsa 14 Ray Blunk (362) TE Xavier 15 Ken Corbin (388) LB Miami (Fla.) 16 Henry Still (416) DT Bethune-Cookman 17 Bill Nemeth (442) C Arizona x - taxi squad '68 y - pro baseball	17 Curt Mark (437) LB Mayville, N.D.  x-signed with Canadian Football League  1972  1 x-Mike Kadish (25) DT Notre Dame 2 TO CLEVELAND for Bob Matheson (51) 3 Gary Kosins (77) RB Dayton 4a Larry Ball (91) DE Louisville (from San Diego for Carl Mauck) 4b Al Benton (103) T Ohio Univ. 5 Charlie Babb (129) S Memphis St. 6 y-Ray Nettles (155) LB Tennessee 7a Bill Adams (161) G Holy Cross
9b y-Tom Paciorek (240) CB Houston (from Houston for Billy Anderson) 10 Joe Mirto (253) T Miami (Fla.) 11 Cornelius Cooper (280) DE Prairie View 12 Paul Paxton (307) T Akron 13 Bob Joswick (334) DE Tulsa 14 Ray Blunk (362) TE Xavier 15 Ken Corbin (388) LB Miami (Fla.) 16 Henry Still (416) DT Bethune-Cookman 17 Bill Nemeth (442) C Arizona x - taxi squad '68 y - pro baseball  1969 1 Bill Stanfill (11) DE Georgia	17 Curt Mark (437) LB Mayville, N.D.  x-signed with Canadian Football League  1972  1 x-Mike Kadish (25) DT Notre Dame 2 TO CLEVELAND for Bob Matheson (51) 3 Gary Kosins (77) RB Dayton 4a Larry Ball (91) DE Louisville (from San Diego for Carl Mauck) 4b Al Benton (103) T Ohio Univ. 5 Charlie Babb (129) S Memphis St. 6 y-Ray Nettles (155) LB Tennessee 7a Bill Adams (161) G Holy Cross (from Demer for John Stofa)
Property   Property	17 Curt Mark (437) LB Mayville, N.D.  x-signed with Canadian Football League  1972  1 x-Mike Kadish (25) DT Notre Dame 2 TO CLEVELAND for Bob Matheson (51) 3 Gary Kosins (77) RB Dayton 4a Larry Ball (91) DE Louisville (from San Diego for Carl Mauck) 4b Al Benton (103) T Ohio Univ. 5 Charlie Babb (129) S Memphis St. 6 y-Ray Nettles (155) LB Tennessee 7a Bill Adams (161) G Holy Cross (from Demer for John Stofa) 7b Calvin Harrell (180) RB Arkansas St.
9b y-Tom Paciorek (240) CB Houston (from Houston for Billy Anderson) 10 Joe Mirto (253) T Miami (Fla.) 11 Cornelius Cooper (280) DE Prairie View 12 Paul Paxton (307) T Akron 13 Bob Joswick (334) DE Tulsa 14 Ray Blunk (362) TE Xavier 15 Ken Corbin (388) LB Miami (Fla.) 16 Henry Still (416) DT Bethune-Cookman 17 Bill Nemeth (442) C Arizona 18 x - taxi squad '68 y - pro baseball 1969 1 Bill Stanfill (11) DE Georgia 2 Bob Heinz (37) DT Pacific	17 Curt Mark (437) LB Mayville, N.D.  x-signed with Canadian Football League  1972  1 x-Mike Kadish (25) DT Notre Dame 2 TO CLEVELAND for Bob Matheson (51) 3 Gary Kosins (77) RB Dayton 4a Larry Ball (91) DE Louisville (from San Diego for Carl Mauck) 4b Al Benton (103) T Ohio Univ. 5 Charlie Babb (129) S Memphis St. 6 y-Ray Nettles (155) LB Tennessee 7a Bill Adams (161) G Holy Cross (from Demer for John Stofa) 7b Calvin Harrell (180) RB Arkansas St. 8 Craig Curry (207) QB Minnesota
9b y-Tom Paciorek (240) CB Houston (from Houston for Billy Anderson) 10 Joe Mirto (253) T Miami (Fla.) 11 Cornelius Cooper (280) DE Prairie View 12 Paul Paxton (307) T Akron 13 Bob Joswick (334) DE Tulsa 14 Ray Blunk (362) TE Xavier 15 Ken Corbin (388) LB Miami (Fla.) 16 Henry Still (416) DT Bethune-Cookman 17 Bill Nemeth (442) C Arizona x - taxi squad '68 y - pro baseball  1969  1 Bill Stanfill (11) DE Georgia 2 Bob Heinz (37) DT Pacific 3 Mercury Morris (63) RB West Texas State	17 Curt Mark (437) LB Mayville, N.D.  x-signed with Canadian Football League  1972  1 x-Mike Kadish (25) DT Notre Dame 2 TO CLEVELAND for Bob Matheson (51) 3 Gary Kosins (77) RB Dayton 4a Larry Ball (91) DE Louisville (from San Diego for Carl Mauck) 4b Al Benton (103) T Ohio Univ. 5 Charlie Babb (129) S Memphis St. 6 y-Ray Nettles (155) LB Tennessee 7a Bill Adams (161) G Holy Cross (from Demer for John Stofa) 7b Calvin Harrell (180) RB Arkansas St. 8 Craig Curry (207) QB Minnesota 9 Greg Johnson (233) CB Wisconsin
Program   Prog	17 Curt Mark (437) LB Mayville, N.D.  x-signed with Canadian Football League  1972  1 x-Mike Kadish (25) DT Notre Dame 2 TO CLEVELAND for Bob Matheson (51) 3 Gary Kosins (77) RB Dayton 4a Larry Ball (91) DE Louisville (from San Diego for Carl Mauck) 4b Al Benton (103) T Ohio Univ. 5 Charlie Babb (129) S Memphis St. 6 y-Ray Nettles (155) LB Tennessee 7a Bill Adams (161) G Holy Cross (from Demer for John Stofa) 7b Calvin Harrell (180) RB Arkansas St. 8 Craig Curry (207) QB Minnesota 9 Greg Johnson (233) CB Wisconsin 10 TO HOUSTON for Russell Price (259)
9b	17 Curt Mark (437) LB Mayville, N.D.  x-signed with Canadian Football League  1972  1 x-Mike Kadish (25) DT Notre Dame 2 TO CLEVELAND for Bob Matheson (51) 3 Gary Kosins (77) RB Dayton 4a Larry Ball (91) DE Louisville (from San Diego for Carl Mauck) 4b Al Benton (103) T Ohio Univ. 5 Charlie Babb (129) S Memphis St. 7 y-Ray Nettles (155) LB Tennessee 7 a Bill Adams (161) G Holy Cross (from Demer for John Stofa) 7 b Calvin Harrell (180) RB Arkansas St. 8 Craig Curry (207) QB Minnesota 9 Greg Johnson (233) CB Wisconsin 10 TO HOUSTON for Russell Price (259) 11 Ed Jenkins (285) WR Holy Cross
9b y-Tom Paciorek (240) CB Houston (from Houston for Billy Anderson) 10 Joe Mirto (253) T Miami (Fla.) 11 Cornelius Cooper (280) DE Prairie View 12 Paul Paxton (307) T Akron 13 Bob Joswick (334) DE Tulsa 14 Ray Blunk (362) TE Xavier 15 Ken Corbin (388) LB Miami (Fla.) 16 Henry Still (416) DT Bethune-Cookman 17 Bill Nemeth (442) C Arizona x - taxi squad '68 y - pro baseball  1969 1 Bill Stanfill (11) DE Georgia 2 Bob Heinz (37) DT Pacific 3 Mercury Morris (63) RB West Texas State 4 Norm McBride (89) LB Utah 5a Willie Pearson (115) WR N.C. A&T 5b Karl Kremser (128) K Tennessee (from Oakland for John Roderick) 6 Ed Tuck (141) G Notre Dame	17 Curt Mark (437) LB Mayville, N.D.  x-signed with Canadian Football League  1972  1 x-Mike Kadish (25) DT Notre Dame 2 TO CLEVELAND for Bob Matheson (51) 3 Gary Kosins (77) RB Dayton 4a Larry Ball (91) DE Louisville (from San Diego for Carl Mauck) 4b Al Benton (103) T Ohio Univ. 5 Charlie Babb (129) S Memphis St. 6 y-Ray Nettles (155) LB Tennessee 7a Bill Adams (161) G Holy Cross (from Demer for John Stofa) 7b Calvin Harrell (180) RB Arkansas St. 8 Craig Curry (207) QB Minnesota 9 Greg Johnson (233) CB Wisconsin 10 TO HOUSTON for Russell Price (259) 11 Ed Jenkins (285) WR Holy Cross 12 Ashley Bell (311) TE Purdue
9b y-Tom Paciorek (240) CB Houston (from Houston for Billy Anderson) 10 Joe Mirto (253) T Miami (Fla.) 11 Cornelius Cooper (280) DE Prairie View 12 Paul Paxton (307) T Akron 13 Bob Joswick (334) DE Tulsa 14 Ray Blunk (362) TE Xavier 15 Ken Corbin (388) LB Miami (Fla.) 16 Henry Still (416) DT Bethune-Cookman 17 Bill Nemeth (442) C Arizona	17 Curt Mark (437) LB Mayville, N.D.  x-signed with Canadian Football League  1972  1 x-Mike Kadish (25) DT Notre Dame 2 TO CLEVELAND for Bob Matheson (51) 3 Gary Kosins (77) RB Dayton 4a Larry Ball (91) DE Louisville (from San Diego for Carl Mauck) 4b Al Benton (103) T Ohio Univ. 5 Charlie Babb (129) S Memphis St. 6 y-Ray Nettles (155) LB Tennessee 7a Bill Adams (161) G Holy Cross (from Demer for John Stofa) 7b Calvin Harrell (180) RB Arkansas St. 8 Craig Curry (207) QB Minnesota 9 Greg Johnson (233) CB Wisconsin 10 TO HOUSTON for Russell Price (259) 11 Ed Jenkins (285) WR Holy Cross 12 Ashley Bell (311) TE Purdue 13 Archie Robinson (337) CB Hillsdale
Property   Property	17 Curt Mark (437) LB Mayville, N.D.  x-signed with Canadian Football League  1972  1 x-Mike Kadish (25) DT Notre Dame 2 TO CLEVELAND for Bob Matheson (51) 3 Gary Kosins (77) RB Dayton 4a Larry Ball (91) DE Louisville (from San Diego for Carl Mauck) 4b Al Benton (103) T Ohio Univ. 5 Charlie Babb (129) S Memphis St. 6 y-Ray Nettles (155) LB Tennessee 7a Bill Adams (161) G Holy Cross (from Demer for John Stofa) 7b Calvin Harrell (180) RB Arkansas St. 8 Craig Curry (207) QB Minnesota 9 Greg Johnson (233) CB Wisconsin 10 TO HOUSTON for Russell Price (259) 11 Ed Jenkins (285) WR Holy Cross 12 Ashley Bell (311) TE Purdue 13 Archie Robinson (337) CB Hillsdale 14 Willie Jones (362) LB Tampa
Property   Property	17 Curt Mark (437) LB Mayville, N.D.  x-signed with Canadian Football League  1972  1 x-Mike Kadish (25) DT Notre Dame 2 TO CLEVELAND for Bob Matheson (51) 3 Gary Kosins (77) RB Dayton 4a Larry Ball (91) DE Louisville (from San Diego for Carl Mauck) 4b Al Benton (103) T Ohio Univ. 5 Charlie Babb (129) S Memphis St. 6 y-Ray Nettles (155) LB Tennessee 7a Bill Adams (161) G Holy Cross (from Demer for John Stofa) 7b Calvin Harrell (180) RB Arkansas St. 8 Craig Curry (207) QB Minnesota 9 Greg Johnson (233) CB Wisconsin 10 TO HOUSTON for Russell Price (259) 11 Ed Jenkins (285) WR Holy Cross 12 Ashley Bell (311) TE Purdue 13 Archie Robinson (337) CB Hillsdale 14 Willie Jones (362) LB Tampa 15 Bill Davis (389) DT Wm. & Mary
Property   Property	17 Curt Mark (437) LB Mayville, N.D.  x-signed with Canadian Football League  1972  1 x-Mike Kadish (25) DT Notre Dame 2 TO CLEVELAND for Bob Matheson (51) 3 Gary Kosins (77) RB Dayton 4a Larry Ball (91) DE Louisville (from San Diego for Carl Mauck) 4b Al Benton (103) T Ohio Univ. 5 Charlie Babb (129) S Memphis St. 6 y-Ray Nettles (155) LB Tennessee 7a Bill Adams (161) G Holy Cross (from Demer for John Stofa) 7b Calvin Harrell (180) RB Arkansas St. 8 Craig Curry (207) QB Minnesota 9 Greg Johnson (233) CB Wisconsin 10 TO HOUSTON for Russell Price (259) 11 Ed Jenkins (285) WR Holy Cross 12 Ashley Bell (311) TE Purdue 13 Archie Robinson (337) CB Hillsdale 14 Wille Jones (362) LB Tampa 15 Bill Davis (389) DT Wm. & Mary 16 Al Hannah (415) WR Wisconsin
Program   Prog	17 Curt Mark (437) LB Mayville, N.D.  x-signed with Canadian Football League  1972  1 x-Mike Kadish (25) DT Notre Dame 2 TO CLEVELAND for Bob Matheson (51) 3 Gary Kosins (77) RB Dayton 4a Larry Ball (91) DE Louisville (from San Diego for Carl Mauck) 4b Al Benton (103) T Ohio Univ. 5 Charlie Babb (129) S Memphis St. 6 y-Ray Nettles (155) LB Tennessee 7a Bill Adams (161) G Holy Cross (from Demer for John Stofa) 7b Calvin Harrell (180) RB Arkansas St. 8 Craig Curry (207) QB Minnesota 9 Greg Johnson (233) CB Wisconsin 10 TO HOUSTON for Russell Price (259) 11 Ed Jenkins (285) WR Holy Cross 12 Ashley Bell (311) TE Purdue 13 Archie Robinson (337) CB Hillsdale 14 Wille Jones (362) LB Tampa 15 Bill Davis (389) DT Wm. & Mary 16 Al Hannah (415) WR Wisconsin
Property   Property	17 Curt Mark (437) LB Mayville, N.D.  x-signed with Canadian Football League  1972  1 x-Mike Kadish (25) DT Notre Dame 2 TO CLEVELAND for Bob Matheson (51) 3 Gary Kosins (77) RB Dayton 4a Larry Ball (91) DE Louisville (from San Diego for Carl Mauck) 4b Al Benton (103) T Ohio Univ. 5 Charlie Babb (129) S Memphis St. 6 y-Ray Nettles (155) LB Tennessee 7a Bill Adams (161) G Holy Cross (from Demer for John Stofa) 7b Calvin Harrell (180) RB Arkansas St. 8 Craig Curry (207) QB Minnesota 9 Greg Johnson (233) CB Wisconsin 10 TO HOUSTON for Russell Price (259) 11 Ed Jenkins (285) WR Holy Cross 12 Ashley Bell (311) TE Purdue 13 Archie Robinson (337) CB Hillsdale 14 Willie Jones (362) LB Tampa 15 Bill Davis (389) DT Wm. & Mary 16 Al Hannah (415) WR Wisconsin 17 Vern Brown (441) S Western Mich.  x-taxi squad '72 y-signed with Canadian Football League
Property   Property	17 Curt Mark (437) LB Mayville, N.D. x-signed with Canadian Football League  1972  1 x-Mike Kadish (25) DT Notre Dame 2 TO CLEVELAND for Bob Matheson (51) 3 Gary Kosins (77) RB Dayton 4a Larry Ball (91) DE Louisville (from San Diego for Carl Mauck) 4b Al Benton (103) T Ohio Univ. 5 Charlie Babb (129) S Memphis St. 6 y-Ray Nettles (155) LB Tennessee 7a Bill Adams (161) G Holy Cross (from Demer for John Stofa) 7b Calvin Harrell (180) RB Arkansas St. 8 Craig Curry (207) QB Minnesota 9 Greg Johnson (233) CB Wisconsin 10 TO HOUSTON for Russell Price (259) 11 Ed Jenkins (285) WR Holy Cross 12 Ashley Bell (311) TE Purdue 13 Archie Robinson (337) CB Hillsdale 14 Willie Jones (362) LB Tampa 15 Bill Davis (389) DT Wm. & Mary 16 Al Hannah (415) WR Wisconsin 17 Vern Brown (441) S Western Mich. x-taxi squad '72 y-signed with Canadian Football League
Property   Property	17 Curt Mark (437) LB Mayville, N.D.  x-signed with Canadian Football League  1972  1 x-Mike Kadish (25) DT Notre Dame 2 TO CLEVELAND for Bob Matheson (51) 3 Gary Kosins (77) RB Dayton 4a Larry Ball (91) DE Louisville (from San Diego for Carl Mauck) 4b Al Benton (103) T Ohio Univ. 5 Charlie Babb (129) S Memphis St. 6 y-Ray Nettles (155) LB Tennessee 7a Bill Adams (161) G Holy Cross (from Demer for John Stofa) 7b Calvin Harrell (180) RB Arkansas St. 8 Craig Curry (207) QB Minnesota 9 Greg Johnson (233) CB Wisconsin 10 TO HOUSTON for Russell Price (259) 11 Ed Jenkins (285) WR Holy Cross 12 Ashley Bell (311) TE Purdue 13 Archie Robinson (337) CB Hillsdale 14 Willie Jones (362) LB Tampa 15 Bill Davis (389) DT Wm. & Mary 16 Al Hannah (415) WR Wisconsin 17 Vern Brown (441) S Western Mich.  x-taxi squad '72 y-signed with Canadian Football League
Property   Property	17 Curt Mark (437) LB Mayville, N.D.  x-signed with Canadian Football League  1972  1 x-Mike Kadish (25) DT Notre Dame 2 TO CLEVELAND for Bob Matheson (51) 3 Gary Kosins (77) RB Dayton 4a Larry Ball (91) DE Louisville (from San Diego for Carl Mauck) 4b Al Benton (103) T Ohio Univ. 5 Charlie Babb (129) S Memphis St. 6 y-Ray Nettles (155) LB Tennessee 7a Bill Adams (161) G Holy Cross (from Demer for John Stofa) 7b Calvin Harrell (180) RB Arkansas St. 8 Craig Curry (207) QB Minnesota 9 Greg Johnson (233) CB Wisconsin 10 TO HOUSTON for Russell Price (259) 11 Ed Jenkins (285) WR Holy Cross 12 Ashley Bell (311) TE Purdue 13 Archie Robinson (337) CB Hillsdale 14 Willie Jones (362) LB Tampa 15 Bill Davis (389) DT Wm. & Mary 16 Al Hannah (415) WR Wisconsin 17 Vern Brown (441) S Western Mich.  x-taxi squad '72 y-signed with Canadian Football League  1973  1 TO BUFFALO for Marlin Briscoe (26) 2 x-Chuck Bradley (52) C Oregon
Property   Property	17 Curt Mark (437) LB Mayville, N.D.  x-signed with Canadian Football League  1972  1 x-Mike Kadish (25) DT Notre Dame 2 TO CLEVELAND for Bob Matheson (51) 3 Gary Kosins (77) RB Dayton 4a Larry Ball (91) DE Louisville (from San Diego for Carl Mauck) 4b Al Benton (103) T Ohio Univ. 5 Charlie Babb (129) S Memphis St. 6 y-Ray Nettles (155) LB Tennessee 7a Bill Adams (161) G Holy Cross (from Demer for John Stofa) 7b Calvin Harrell (180) RB Arkansas St. 8 Craig Curry (207) QB Minnesota 9 Greg Johnson (233) CB Wisconsin 10 TO HOUSTON for Russell Price (259) 11 Ed Jenkins (285) WR Holy Cross 12 Ashley Bell (311) TE Purdue 13 Archie Robinson (337) CB Hillsdale 14 Willie Jones (362) LB Tampa 15 Bill Davis (389) DT Wm. & Mary 16 Al Hannah (415) WR Wisconsin 17 Vern Brown (441) S Western Mich.  x-taxi squad '72 y-signed with Canadian Football League  1973 1 TO BUFFALO for Marlin Briscoe (26) 2 x-Chuck Bradley (52) C Oregon 3 Leon Gray (78) T Jackson St.
Property   Property	17 Curt Mark (437) LB Mayville, N.D.  x-signed with Canadian Football League  1972  1 x-Mike Kadish (25) DT Notre Dame 2 TO CLEVELAND for Bob Matheson (51) 3 Gary Kosins (77) RB Dayton 4a Larry Ball (91) DE Louisville (from San Diego for Carl Mauck) 4b Al Benton (103) T Ohio Univ. 5 Charlie Babb (129) S Memphis St. 6 y-Ray Nettles (155) LB Tennessee 7a Bill Adams (161) G Holy Cross (from Demer for John Stofa) 7b Calvin Harrell (180) RB Arkansas St. 8 Craig Curry (207) OB Minnesota 9 Greg Johnson (233) CB Wisconsin 10 TO HOUSTON for Russell Price (259) 11 Ed Jenkins (285) WR Holy Cross 12 Ashley Bell (311) TE Purdue 13 Archie Robinson (337) CB Hillsdale 14 Willie Jones (362) LB Tampa 15 Bill Davis (389) DT Wm. & Mary 16 Al Hannah (415) WR Wisconsin 17 Vern Brown (441) S Western Mich.  x-taxi squad '72 y-signed with Canadian Football League  1973 1 TO BUFFALO for Marlin Briscoe (26) 2 x-Chuck Bradley (52) C Oregon 3 Leon Gray (78) T Jackson St. 4 Bo Rather (104) WR Milchigan
Property   Property	17 Curt Mark (437) LB Mayville, N.D.  x-signed with Canadian Football League  1972  1 x-Mike Kadish (25) DT Notre Dame 2 TO CLEVELAND for Bob Matheson (51) 3 Gary Kosins (77) RB Dayton 4a Larry Ball (91) DE Louisville (from San Diego for Carl Mauck) 4b Al Benton (103) T Ohio Univ. 5 Charlie Babb (129) S Memphis St. 6 y-Ray Nettles (155) LB Tennessee 7a Bill Adams (161) G Holy Cross (from Demer for John Stofa) 7b Calvin Harrell (180) RB Arkansas St. 8 Craig Curry (207) QB Minnesota 9 Greg Johnson (233) CB Wisconsin 10 TO HOUSTON for Russell Price (259) 11 Ed Jenkins (285) WR Holy Cross 12 Ashley Bell (311) TE Purdue 13 Archie Robinson (337) CB Hillsdale 14 Willie Jones (362) LB Tampa 15 Bill Davis (389) DT Wm. & Mary 16 Al Hannah (415) WR Wisconsin 17 Vern Brown (441) S Western Mich.  x-taxi squad '72 y-signed with Canadian Football League  1973 1 TO BUFFALO for Marlin Briscoe (26) 2 x-Chuck Bradley (52) C Oregon 3 Leon Gray (78) T Jackson St.

5h	Dave McCurry (130) CB lowa State	10c Joe Danelo (257) K Washington St.
6	Ed Newman (156) G Duke	11 John Dilworth (283) CB NW St. (La.)
	Kevin Reilly (160) LB Villanova	12 Joe Yancey (309) T Henderson
<i>,</i> u	(from New England for Wayne Mass)	13 Leonard Isabel (334) WR Tulsa
7h	Ben Shepherd (163) RB Arkansas Tech	14a James Lewis (339) CB Tennessee St.
7.0		
7.	(from New England for Bill Griffin)	(from N.Y Giants for Ed Jenkins)
/ C	Willie Hatter (178) WR Northern III.	14b Jack Graham (361) QB Colorado St.
7.1	(from Cleveland for Bob DeMarco)	15 Skip Johns (387) RB Carson-Newman
	Tom Smith (182) RB Miami (Fla.)	16 Vernon Smith (413) C Georgia
8	Archie Pearmon (206) DE N.E. Oklahoma	17 Dwaine Copeland (439) RB Middle Tenn.
9	Karl Lorch (234) DE Southern Cal.	1976
	Ron Fernandes (260) DE Eastern Mich.	
11	Chris Kete (286) G Boston College	1a Larry Gordon (17) LB Arizona St.
12		(from Washington for Joe Theismann)
13	Joe Booker (338) RB Miami (Ohio)	1b x- <b>Kim Bokamper</b> (19) LB San Jose St.
14	Greg Boyd (364) RB Arizona	2 Loaird McCreary (49) TE Tennessee St.
15	Bill Palmer (389) TE St. Thomas	3 <b>Duriel Harris</b> (80) WR New Mexico St.
16	James Jackson (416) DE Norfolk St.	4a <b>Melvin Mitchell</b> (98) G Tennessee St.
17	Charley Wade (442) WR Tennessee St.	(from Detroit for Larry Ball)
	x-injured reserve '73 y-taxi squad '73	4b TO PHILADELPHIA for Norm Bulaich (111)
_		5 TO DETROIT with Larry Ball (145)
	1974	6 Gary Davis (174) RB Cal Poly-SLO
1	Don Reese (26) DE Jackson St.	7a Joe Ingersoli (185) G/T NevLás Vegas
2a	y-Andre Tillman (38) TE Texas Tech	(from New Orleans for Mel Baker)
	(from Green Bay for Jim Del Gaizo)	7b Johnny Owens (200) DE Tennessee St.
2b	Benny Malone (47) RB Arizona St.	8 Bob Simpson (230) DT Colorado
	(from Dallas in Otto Stowe deal)	9 y-Norris Thomas (257) CB Southern Miss.
2c	Jeris White (52) CB Hawaii	10a Gary Fencik (281) S Yale
3	Nat Moore (78) WR Florida	(from Washington for Karl Lorch)
4	x-Bill Stevenson (104) DT Drake	10b Don Testerman (282) RB Clemson
5	x-Cleveland Vann (130) LB Oklahoma St.	11 Dexter Pride (312) RB Minnesota
6a	Randy Crowder (136) DT Penn State	12a Randy Young (339) T Iowa State
Ou	(from Baltimore in Hubert Ginn deal)	12b Darryl Brandford (342) DT Northwestern
4h	x-Bob Wolfe (156) T Nebraska	(from St. Louis for Rodrigo Barnes)
7a		
71-	(from New Orleans for Jeff White)	45 8 11 1 (400)
7b		1
8	Mel Baker (208) WR Texas Southern	16 Mike Green (450) P/WR Ohio Univ.
9a	Tom Wickert (212) T Washington St.	17 z-Jeff Grantz (480) QB South Carolina
0.1	(from Chicago for Dave McCurry)	x-injured reserve '76 y-quit camp '76, active roster '77 z-remained at South Carolina as coach
	x-Bob Lally (234) LB Cornell	
10	x-Gary Valbuena (260) QB Tennessee	1977
11	Gerry Roberts (286) DE UCLA	1 A.J. Duhe (13) DE Louisiana St.
12	Jim Revels (312) S Florida	2 Bob Baumhower (40) DT Alabama
13	x-Clayton Heath (338) RB Wake Forest	3a TO HOUSTON for Ken Ellis (70)
14	Sam Johnson (364) LB Arizona St.	
15	Larry Cates (390) CB Western Mich.	
16	Jesse Wolf (416) DT Prairie View	(from Chicago for Bo Rather)  4 TO WASHINGTON in Jake Scott deal (97)
17	Ken Dickerson (442) CB Tuskegee	
)	c-signed with World Football League y-injured reserve '74	
		— (Ifoffi fampa day for kay fivetties fights)
	1975	
1	Darryl Carlton (23) T Tampa	6 TO N.Y. GIANTS for Andy Selfridge (153)
2a	Fred Solomon (36) WR Tampa	7 Bruce Herron (180) LB New Mexico
	(from Green Bay for Jim Del Gaizo)	8 Horace Perkins (207) CB Colorado
2b		9 Robert Turner (237) RB Oklahoma St.
3	Gerald Hill (75) LB Houston	10 Mark Carter (264) T Eastern Mich.
4	Bruce Elia (100) LB Ohio State	11 John Alexander (291) DE Rutgers
5a	Morris Owens (106) WR Arizona St.	12 Terry Anderson (321) WR Bethune-Cookman
	(from N.Y. Giants for Henry Stuckey)	1978
5b	Barry Hill (127) S lowa State	
6a	Steve Towle (143) LB Kansas	1 TO SAN FRAN. in Delvin Williams deal (24)
20	(from N.Y. Jets for Larry Woods)	2 <b>Guy Benjamin</b> (51) QB Stanford
6h	TO N.Y. JETS for John Mooring (153)	3a Lyman Smith (64) DT Duke
7	Phillip Kent (179) RB Baylor	(from N.Y. Giants for Larry Csonka)
8	Barney Crawford (205) DT Harding	3b <b>Jimmy Cefalo</b> (81) WR Penn State
9	James Wilson (231) G Clark	4a Gerald Small (93) CB San Jose St.
		(from Cleveland for Paul Warfield)
108	Clyde Russell (239) RB Oklahoma (from Chicago for Charley Wade)	4b Eric Laakso (106) T Tulane
10h	Joe Jackson (256) TE Penn State	5a Ted Burgmeier (111) S Notre Dame
IUD	(from Washington for Howard Kindig)	(from Tampa Bay for Jeris White)
	(110111 vvasilingtoil for Howard Killuly)	

5b	TO SAN FRAN. in Delvir	n Willia	ms deal (133)	l 5h	Tom Vigorito (138)	RB	Virginia
6	Doug Betters (163)	DE	Nevada-Reno	35	(from Philadelphia for I		
7a	Karl Baldischwiler (178)		Oklahoma	6a	x-Mack Moore (152)	DÉ	Texas A&M
71.	(from Cleveland for Paul			6b	Fulton Walker (154)	CB	West Virginia
8	Lloyd Henry (190) Sean Clancy (217)	WR LB	NE Missouri Amherst	7	(from Minnesota in Jim Mike Daum (179)	Langer	Cal Poly-SLO
9	Bruce Hardy (247)	TE	Arizona St.	8	y-William Judson (208		S. Carolina St.
10	x-Mark Dennard (274)		Texas A&M	9	John Noonan (235)	WR	Nebraska
11	TO SEATTLE for Carl Ba			10	Steve Folsom (261)	TE	Utah
	Mike Moore (331) Bill Kenney (333)	RB QB	Middle Tenn. Northern Colo.	11 12	Jim Jensen (291) John Alford (318)	QB DT	Boston Univ. S. Carolina St.
120	(from Denver for Jim Kii		Northern Colo.	- 1	gned with Canadian Football		y-injured reserve '81
	x-injured re		3	-	_	82	, ,
_	197	_		1 _		G/T	Southern Cal
1	Jon Giesler (24)	T	Michigan	2	Roy Foster (24) Mark Duper (52)	WR	NW St. (La.)
2	Jeff Toews (53)	G	Michigan Washington	3	Paul Lankford (80)	CB	Penn State
	Tony Nathan (61)	RB	Alabama	4	Charles Bowser (108)	LB	Duke
	(from Tampa Bay for Ran			5a	Bob Nelson (120)	DT	Miami (Fla.)
3b	Mel Land (63)	LB	Michigan St.	5b	(from Minnesota in Jim Rich Diana (136)	FB	Yale
30	(from N.Y. Giants for Lar Ronnie Lee (65)	TE	Baylor	6a	Thomas Tutson (161)	СВ	S. Carolina St.
00	(from New Orleans for D				(from San Diego for Ge		
	TO ATLANTA for Ralph	Ortega	(79)		Ron Hester (164)	LB	Florida St.
4	Steve Howell (107)	RB	Baylor	7a	Dan Johnson (170) (from New Orleans for	TE Guy Ber	lowa State
5 6	<b>Don Bessillieu</b> (134) Steve Lindquist (162)	S G	Georgia Tech Nebraska	7b	Larry Cowan (192)	RB	Jackson St.
7	Uwe von Schamann (189)		Oklahoma	8	Tate Randle (220)	S	Texas Tech
8a	Jeff Groth (206)	WR	Bowling Green	9a	Steve Clark (239)	DE	Utah
01	(from Washington for Jir			Oh.	(from Detroit for Steve Mack Boatner (248)	RB	SE Louisiana
8b	Glenn Blackwood (215) (from Denver for Jim Kii		Texas		Robin Fisher (271)	LB	Florida
8c	TO TAMPA BAY for Cou		dolph (217)		(from Philadelphia for S		
9	Jeff Weston (244)	DT	Notre Dame		Wayne Jones (276)		Utah
10-	I (2E0)						
TUa	Jerome Stanton (258)	CB	Michigan St.		Gary Crum (303)	T M/D	Wyoming
	(from Detroit for Karl Ba	ldischw	riler)	12	Mike Rodrigue (331)		Miami (Fla.)
10b	(from Detroit for Karl Ba <b>Mike Kozlowski</b> (272)	ldischw S	riler) Colorado		Mike Rodrigue (331)		
10b	(from Detroit for Karl Ba	ldischw	riler)	12 1	Mike Rodrigue (331)  19  Dan Marino (27)	WR <b>83</b> QB	Miami (Fla.)  Pittsburgh
10b	(from Detroit for Karl Ba <b>Mike Kozlowski</b> (272) Mike Blanton (299) Larry Fortner (327)	ldischw S DE QB	riler) Colorado Georgia Tech	12 1 2	Mike Rodrigue (331)  19  Dan Marino (27)  Mike Charles (55)	WR 283 QB DT	Miami (Fla.)  Pittsburgh Syracuse
10b 11 12	(from Detroit for Karl Ba Mike Kozlowski (272) Mike Blanton (299) Larry Fortner (327)	ldischw S DE QB	riler) Colorado Georgia Tech Miami (Ohio)	12 1	Mike Rodrigue (331)  19  Dan Marino (27) Mike Charles (55) Charles Benson (76)	WR  83  QB DT DE	Miami (Fla.)  Pittsburgh Syracuse Baylor
10b 11 12 —	(from Detroit for Karl Ba Mike Kozlowski (272) Mike Blanton (299) Larry Fortner (327) Don McNeal (21)	Idischw S DE QB CB	riler) Colorado Georgia Tech Miami (Ohio)  Alabama	12 1 2 3a	Mike Rodrigue (331)  19  Dan Marino (27)  Mike Charles (55)	WR  R  R  R  R  R  R  R  R  R  R  R  R	Miami (Fla.)  Pittsburgh Syracuse Baylor e-up)
10b 11 12	(from Detroit for Karl Ba Mike Kozlowski (272) Mike Blanton (299) Larry Fortner (327)	Idischw S DE QB CB	riler) Colorado Georgia Tech Miami (Ohio)	12 1 2 3a 3b 4	Mike Rodrigue (331)  19  Dan Marino (27)  Mike Charles (55)  Charles Benson (76)  (from Houston in '83 d TO HOUSTON in '83 o TO L.A. RAMS for Edd	WR  R83  QB  DT  DE  raft trade  lraft trade  ie Hill (1	Miami (Fla.)  Pittsburgh Syracuse Baylor e-up (83) 11)
10b 11 12 	(from Detroit for Karl Ba Mike Kozlowski (272) Mike Blanton (299) Larry Fortner (327) 198 Don McNeal (21) Dwight Stephenson (48) Bill Barnett (75) Elmer Bailey (100)	Idischw S DE QB BO CB C DE WR	riler) Colorado Georgia Tech Miami (Ohio)  Alabama Alabama Nebraska Minnesota	12 1 2 3a 3b 4 5	Mike Rodrigue (331)  Dan Marino (27) Mike Charles (55) Charles Benson (76) (from Houston in '83 d TO HOUSTON in '83 c TO L.A. RAMS for Edd TO HOUSTON in '83 c	WR  OB  OT  DE  raft trade  lraft trade  ie Hill (1)	Miami (Fla.)  Pittsburgh Syracuse Baylorup) e-up (83) 11) e-up (139)
10b 11 12 1 2 3 4 5	(from Detroit for Karl Ba Mike Kozlowski (272) Mike Blanton (299) Larry Fortner (327) 198 Don McNeal (21) Dwight Stephenson (48) Bill Barnett (75) Elmer Bailey (100) TO WASHINGTON in Bill	Idischw S DE QB 30 CB C DE WR enny M	riler) Colorado Georgia Tech Miami (Ohio)  Alabama Alabama Nebraska Minnesota alone deal (132)	12 1 2 3a 3b 4 5 6	Mike Rodrigue (331)  Dan Marino (27) Mike Charles (55) Charles Benson (76) (from Houston in '83 d TO HOUSTON in '83 c TO L.A. RAMS for Edd TO HOUSTON in '83 c Reggie Roby (167)	WR  QB DT DE raft trade lraft trade ie Hill (1 lraft trad	Miami (Fla.)  Pittsburgh Syracuse Baylor 9-up) e-up (83) 11) e-up (139) lowa
10b 11 12 1 2 3 4 5 6	(from Detroit for Karl Ba Mike Kozlowski (272) Mike Blanton (299) Larry Fortner (327) 198 Don McNeal (21) Dwight Stephenson (48) Bill Barnett (75) Elmer Bailey (100) TO WASHINGTON in Be Eugene Byrd (158)	Idischw S DE QB 30 CB C DE WR enny M	Alabama Alabama Nebraska Minnesota Alone deal (132) Michigan St.	12 1 2 3a 3b 4 5	Mike Rodrigue (331)  Dan Marino (27) Mike Charles (55) Charles Benson (76) (from Houston in '83 d TO HOUSTON in '83 c TO L.A. RAMS for Edd TO HOUSTON in '83 c	WR  OB  OT  DE  raft trade  lraft trade  ie Hill (1)	Miami (Fla.)  Pittsburgh Syracuse Baylorup) e-up (83) 11) e-up (139)
10b 11 12 1 2 3 4 5	(from Detroit for Karl Ba Mike Kozlowski (272) Mike Blanton (299) Larry Fortner (327) Don McNeal (21) Dwight Stephenson (48) Bill Barnett (75) Elmer Bailey (100) TO WASHINGTON in Be Eugene Byrd (158) Joe Rose (185)	Idischw S DE QB 30 CB C DE WR enny M	riler) Colorado Georgia Tech Miami (Ohio)  Alabama Alabama Nebraska Minnesota alone deal (132)	12 1 2 3a 3b 4 5 6 7 8 9	Mike Rodrigue (331)  Dan Marino (27) Mike Charles (55) Charles Benson (76) (from Houston in '83 d TO HOUSTON in '83 o TO L.A. RAMS for Edd TO HOUSTON in '83 o Reggie Roby (167) Keith Woetzel (195) Mark Clayton (223) Mark Brown (250)	WR  OB  DT  DE  raft trade  lraft trade  de Hill (1  lraft trad  P  LB  WR  LB	Pittsburgh Syracuse Baylorup) e-up (83) 11) e-up (139) lowa Rutgers Louisville Purdue
10b 11 12 1 2 3 4 5 6 7 8a	(from Detroit for Karl Ba Mike Kozlowski (272) Mike Blanton (299) Larry Fortner (327) 198 Don McNeal (21) Dwight Stephenson (48) Bill Barnett (75) Elmer Bailey (100) TO WASHINGTON in Beugene Byrd (158) Joe Rose (185) Jeff Allen (212) David Woodley (214)	Idischw S DE QB B CB C DE WR enny M WR TE CB QB	Alabama Alabama Nebraska Minnesota Alore deal (132) Michigan St. California California Cuisiana St.	12 1 2 3a 3b 4 5 6 7 8 9	Mike Rodrigue (331)  Dan Marino (27)  Mike Charles (55)  Charles Benson (76)  (from Houston in '83 d  TO HOUSTON in '83 d  TO LA. RAMS for Edd  TO HOUSTON in '83 d  Reggie Roby (167)  Keith Woetzel (195)  Mark Clayton (223)  Mark Brown (250)  Anthony Reed (278)	WR  R83  QB  DT  DE  raft trade  lraft trade  ie Hill (1)  lraft trad  RB  WR  LB  RB	Miami (Fla.)  Pittsburgh Syracuse Baylor 9-up) e-up (83) 11) e-up (139) lowa Rutgers Louisville Purdue S. Carolina St.
10b 11 12 1 2 3 4 5 6 7 8a 8b	(from Detroit for Karl Ba Mike Kozlowski (272) Mike Blanton (299) Larry Fortner (327)  198  Don McNeal (21) Dwight Stephenson (48) Bill Barnett (75) Elmer Bailey (100) TO WASHINGTON in Bi Eugene Byrd (158) Joe Rose (185) Jeff Allen (212) David Woodley (214) (from Washington for Jir	Idischw S DE QB B CB C DE WR enny M WR TE CB QB m Mana	riler) Colorado Georgia Tech Miami (Ohio)  Alabama Alabama Nebraska Minnesota alone deal (132) Michigan St. California CalifDavis Louisiana St. dich)	12 1 2 3a 3b 4 5 6 7 8 9 10	Mike Rodrigue (331)  19  Dan Marino (27) Mike Charles (55) Charles Benson (76) (from Houston in '83 d TO HOUSTON in '83 c TO L.A. RAMS for Edd TO HOUSTON in '83 c Reggie Roby (167) Keith Woetzel (195) Mark Clayton (223) Mark Brown (250) Anthony Reed (278) Joe Lukens (306)	WR  OB  OB  OT  DE  raft trade  lraft trade  le Hill (1  lraft trad  P  LB  WR  LB  RB  G	Pittsburgh Syracuse Baylor 9-up) e-up (83) 11) e-up (139) lowa Rutgers Louisville Purdue S. Carolina St. Ohio State
10b 11 12 1 2 3 4 5 6 7 8a 8b	(from Detroit for Karl Ba Mike Kozlowski (272) Mike Blanton (299) Larry Fortner (327) Don McNeal (21) Dwight Stephenson (48) Bill Barnett (75) Elmer Bailey (100) TO WASHINGTON in Be Eugene Byrd (158) Joe Rose (185) Jeff Allen (212) David Woodley (214) (from Washington for Jir Mark Goodspeed (239)	Idischw S DE QB 30 CB C DE WR enny M WR TE CB QB m Mano	riler) Colorado Georgia Tech Miami (Ohio)  Alabama Alabama Nebraska Minnesota alone deal (132) Michigan St. California CalifDavis Louisiana St. Jiich) Nebraska	12 1 2 3a 3b 4 5 6 7 8 9	Mike Rodrigue (331)  Dan Marino (27)  Mike Charles (55)  Charles Benson (76)  (from Houston in '83 d  TO HOUSTON in '83 d  TO LA. RAMS for Edd  TO HOUSTON in '83 d  Reggie Roby (167)  Keith Woetzel (195)  Mark Clayton (223)  Mark Brown (250)  Anthony Reed (278)	WR  B3  QB  DT  DE  raft trade ie Hill (1  Iraft trad WR  LB  WR  LB  G  WR	Miami (Fla.)  Pittsburgh Syracuse Baylor e-up) e-up (83) 11) e-up (139) lowa Rutgers Louisville Purdue S. Carolina St. Ohio State Michigan
10b 11 12 1 2 3 4 5 6 7 8a 8b	(from Detroit for Karl Ba Mike Kozlowski (272) Mike Blanton (299) Larry Fortner (327)  198  Don McNeal (21) Dwight Stephenson (48) Bill Barnett (75) Elmer Bailey (100) TO WASHINGTON in Bi Eugene Byrd (158) Joe Rose (185) Jeff Allen (212) David Woodley (214) (from Washington for Jir	Idischw S DE QB B CB C DE WR enny M WR TE CB QB m Mana	riler) Colorado Georgia Tech Miami (Ohio)  Alabama Alabama Nebraska Minnesota alone deal (132) Michigan St. California CalifDavis Louisiana St. dich)	12 1 2 3a 3b 4 5 6 7 8 9 10	Mike Rodrigue (331)  19  Dan Marino (27)  Mike Charles (55)  Charles Benson (76)  (from Houston in '83 d  TO HOUSTON in '83 c  TO L.A. RAMS for Edd  TO HOUSTON in '83 c  Reggie Roby (167)  Keith Woetzel (195)  Mark Clayton (223)  Mark Brown (250)  Anthony Reed (278)  Joe Lukens (306)  x-Anthony Carter (334  x-previously had signed with	WR  B3  QB  DT  DE  raft trade de Hill (1)  Iraft trad WR  LB  RB  G  WR  United Sta	Miami (Fla.)  Pittsburgh Syracuse Baylor e-up) e-up (83) 11) e-up (139) lowa Rutgers Louisville Purdue S. Carolina St. Ohio State Michigan
10b 11 12 1 2 3 4 5 6 7 8a 8b 9 10a 10b	(from Detroit for Karl Ba Mike Kozlowski (272) Mike Blanton (299) Larry Fortner (327) Don McNeal (21) Dwight Stephenson (48) Bill Barnett (75) Elmer Bailey (100) TO WASHINGTON in Be Eugene Byrd (158) Joe Rose (185) Jeff Allen (212) David Woodley (214) (from Washington for Jir Mark Goodspeed (239) Doug Lantz (271) Ben Long (272) (from Philadelphia, past	Idischw S DE QB BB C DE WR P C B QB M Manor T C LB consid	riler) Colorado Colorado Georgia Tech Miami (Ohio)  Alabama Alabama Nebraska Minnesota alone deal (132) Michigan St. California CalifDavis Louisiana St. dich) Nebraska Miami (Ohio) South Dakota erations)	12 1 2 3a 3b 4 5 6 7 8 9 10 11 12	Mike Rodrigue (331)  19  Dan Marino (27)  Mike Charles (55)  Charles Benson (76)  (from Houston in '83 d  TO HOUSTON in '83 c  TO L.A. RAMS for Edd  TO HOUSTON in '83 c  Reggie Roby (167)  Keith Woetzel (195)  Mark Clayton (223)  Mark Brown (250)  Anthony Reed (278)  Joe Lukens (306)  x-Anthony Carter (334  x-previously had signed with	WR  83  QB DT DE raft trade iraft trade ie Hill (1 iraft trade P LB WR LB RB G ) WR United Sta	Miami (Fla.)  Pittsburgh Syracuse Baylor e-up) e-up (83) 11) e-up (139) lowa Rutgers Louisville Purdue S. Carolina St. Ohio State Michigan tes Football League
10b 11 12 1 2 3 4 5 6 7 8a 8b 9 10a 10b	(from Detroit for Karl Ba Mike Kozlowski (272) Mike Blanton (299) Larry Fortner (327) Don McNeal (21) Dwight Stephenson (48) Bill Barnett (75) Elmer Bailey (100) TO WASHINGTON in Be Eugene Byrd (158) Joe Rose (185) Jeff Allen (212) David Woodley (214) (from Washington for Jir Mark Goodspeed (239) Doug Lantz (271) Ben Long (272) (from Philadelphia, past Phil Driscoll (279)	Idischw S DE QB DE C DE WR enny M WR TE CB QB m Manor T C LB consid DE	riler) Colorado Georgia Tech Miami (Ohio)  Alabama Alabama Alabama Nebraska Minnesota alone deal (132) Michigan St. California CalifDavis Louisiana St. Jiich) Nebraska Miami (Ohio) South Dakota erations) Mankato St.	12 1 2 3a 3b 4 5 6 7 8 9 10	Mike Rodrigue (331)  19  Dan Marino (27)  Mike Charles (55)  Charles Benson (76)  (from Houston in '83 d TO HOUSTON in '83 d TO HOUSTON in '83 d Reggie Roby (167)  Keith Woetzel (195)  Mark Clayton (223)  Mark Brown (250)  Anthony Reed (278) Joe Lukens (306)  x-Anthony Carter (334  x-previously had signed with	WR  83  QB DT DE raft trade le Hill (1 lraft trad le Hill (1 lraft trad P LB WR LB RB G WR United Sta	Miami (Fla.)  Pittsburgh Syracuse Baylor e-up) e-up (83) 11) e-up (139) lowa Rutgers Louisville Purdue S. Carolina St. Ohio State Michigan tes Football League  Oklahoma
10b 11 12 1 2 3 4 5 6 7 8a 8b 9 10a 10b	(from Detroit for Karl Ba Mike Kozlowski (272) Mike Blanton (299) Larry Fortner (327) Don McNeal (21) Dwight Stephenson (48) Bill Barnett (75) Elmer Bailey (100) TO WASHINGTON in Be Eugene Byrd (158) Joe Rose (185) Jeff Allen (212) David Woodley (214) (from Washington for Jir Mark Goodspeed (239) Doug Lantz (271) Ben Long (272) (from Philadelphia, past Phil Driscoll (279) (from San Francisco for Gr	Idischw S DE OB OB OB OB OB OB OB OB OB OB OB OB OB	riler) Colorado Colorado Georgia Tech Miami (Ohio)  Alabama Alabama Nebraska Minnesota alone deal (132) Michigan St. California CalifDavis Louisiana St. diich) Nebraska Miami (Ohio) South Dakota errations) Mankato St. Cornelius)	12 1 2 3a 3b 4 5 6 7 8 9 10 11 12 ——————————————————————————————	Mike Rodrigue (331)  19  Dan Marino (27) Mike Charles (55) Charles Benson (76) (from Houston in '83 d TO HOUSTON in '83 c TO L.A. RAMS for Edd TO HOUSTON in '83 c Reggie Roby (167) Keith Woetzel (195) Mark Clayton (223) Mark Brown (250) Anthony Reed (278) Joe Lukens (306) x-Anthony Carter (334 x-previously had signed with  19  Jackie Shipp (14) To BUFFALO in '84 dra TO BUFFALO in '84 dra	WR  83  QB DT DE raft trade raft trade re Hill (1) raft trad P LB WR LB RB G O WR United Sta	Miami (Fla.)  Pittsburgh Syracuse Baylorup) e-up (83) 11) e-up (139) lowa Rutgers Louisville Purdue S. Carolina St. Ohio State Michigan tes Football League  Oklahoma up)up (26)
10b 11 12 1 2 3 4 5 6 7 8a 8b 9 10a 10b	(from Detroit for Karl Ba Mike Kozlowski (272) Mike Blanton (299) Larry Fortner (327) Don McNeal (21) Dwight Stephenson (48) Bill Barnett (75) Elmer Bailey (100) TO WASHINGTON in Be Eugene Byrd (158) Joe Rose (185) Jeff Allen (212) David Woodley (214) (from Washington for Jir Mark Goodspeed (239) Doug Lantz (271) Ben Long (272) (from Philadelphia, past Phil Driscoll (279)	Idischw S DE OB OB OB OB OB OB OB OB OB OB OB OB OB	riler) Colorado Colorado Georgia Tech Miami (Ohio)  Alabama Alabama Nebraska Minnesota alone deal (132) Michigan St. California CalifDavis Louisiana St. diich) Nebraska Miami (Ohio) South Dakota errations) Mankato St. Cornelius)	12 1 2 3a 3b 4 5 6 7 8 9 10 11 12 ——————————————————————————————	Mike Rodrigue (331)  19  Dan Marino (27)  Mike Charles (55)  Charles Benson (76)  (from Houston in '83 d  TO HOUSTON in '83 d  TO HOUSTON in '83 d  Reggie Roby (167)  Keith Woetzel (195)  Mark Clayton (223)  Mark Brown (250)  Anthony Reed (278)  Joe Lukens (306)  x-Anthony Carter (334  x-previously had signed with  19  Jackie Shipp (14)  (from Buffalo in '84 dra  TO BUFFALO in '84 dra  TO BUFFALO in '84 dra  Jay Brophy (53)	WR  83  QB DT DE To DE T	Miami (Fla.)  Pittsburgh Syracuse Baylor e-up) e-up (83) 11) e-up (139) lowa Rutgers Louisville Purdue S. Carolina St. Ohio State Michigan tes Football League  Oklahoma up) -up (26) Miami (Fla.)
10b 11 12 1 2 3 4 5 6 7 8a 8b 9 10a 10b	(from Detroit for Karl Ba Mike Kozlowski (272) Mike Blanton (299) Larry Fortner (327) 198 Don McNeal (21) Dwight Stephenson (48) Bill Barnett (75) Elmer Bailey (100) TO WASHINGTON in Be Eugene Byrd (158) Joe Rose (185) Jeff Allen (212) David Woodley (214) (from Washington for Jir Mark Goodspeed (239) Doug Lantz (271) Ben Long (272) (from Philadelphia, past Phil Driscoll (279) (from San Francisco for O TO PHILADELPHIA, past Chuck Stone (325)	ldischw S DE DE DE GB BB	riler) Colorado Georgia Tech Miami (Ohio)  Alabama Alabama Nebraska Minnesota alone deal (132) Michigan St. California CalifDavis Louisiana St. dich) Nebraska Miami (Ohio) South Dakota erations) Mankato St. Cornelius) derations (298)	12 1 2 3a 3b 4 5 6 7 8 9 10 11 12 ——————————————————————————————	Mike Rodrigue (331)  Dan Marino (27) Mike Charles (55) Charles Benson (76) (from Houston in '83 d TO HOUSTON in '83 d TO L.A. RAMS for Edd TO HOUSTON in '83 d Reggie Roby (167) Keith Woetzel (195) Mark Clayton (223) Mark Brown (250) Anthony Reed (278) Joe Lukens (306) x-Anthony Carter (334 x-previously had signed with  19 Jackie Shipp (14) (from Buffalo in '84 dra TO BUFFALO in '84 dr TO BUFFALO in '84 dr	WR  83  QB DT DE raft trade le Hill (1) lraft trade LB WR LB RB G WR United Sta  84  LB ft trade aft trade aft trade	Miami (Fla.)  Pittsburgh Syracuse Baylor e-up) e-up (83) 11) e-up (139) lowa Rutgers Louisville Purdue S. Carolina St. Ohio State Michigan tes Football League  Oklahoma up) -up (26) Miami (Fla.) -up (79)
10b 11 12 1 2 3 4 5 6 7 8a 8b 9 10a 10b 11a 11b	(from Detroit for Karl Ba Mike Kozlowski (272) Mike Blanton (299) Larry Fortner (327) Don McNeal (21) Dwight Stephenson (48) Bill Barnett (75) Elmer Bailey (100) TO WASHINGTON in Be Eugene Byrd (158) Joe Rose (185) Jeff Allen (212) David Woodley (214) (from Washington for Jir Mark Goodspeed (239) Doug Lantz (271) Ben Long (272) (from Philadelphia, past Phil Driscoll (279) (from San Francisco for O TO PHILADELPHIA, past Chuck Stone (325)	ldischw S DE DE QB DE QB DE CB C C DE WR WR TE CB QB m Maner T C LB consid DE Charles t consid G	riler) Colorado Georgia Tech Miami (Ohio)  Alabama Alabama Nebraska Minnesota alone deal (132) Michigan St. California CalifDavis Louisiana St. diich) Nebraska Miami (Ohio) South Dakota errations) Mankato St. Cornelius) derations (298) N. Carolina St.	12 1 2 3a 3b 4 5 6 7 8 9 10 11 12 ——————————————————————————————	Mike Rodrigue (331)  19  Dan Marino (27)  Mike Charles (55)  Charles Benson (76)  (from Houston in '83 d  TO HOUSTON in '83 d  TO HOUSTON in '83 d  Reggie Roby (167)  Keith Woetzel (195)  Mark Clayton (223)  Mark Brown (250)  Anthony Reed (278)  Joe Lukens (306)  x-Anthony Carter (334  x-previously had signed with  19  Jackie Shipp (14)  (from Buffalo in '84 dra  TO BUFFALO in '84 dra  TO BUFFALO in '84 dra  Jay Brophy (53)	WR  83  QB DT DE raft trade ie Hill (1) Iraft trade IB RB G O WR United Sta  84  LB aft trade- id Wood id Wood	Miami (Fla.)  Pittsburgh Syracuse Baylorup)up (83) 11) e-up (139) lowa Rutgers Louisville Purdue S. Carolina St. Ohio State Michigan tes Football League  Oklahoma up)up (26) Miami (Fla.)up (79) dley deal)
10b 11 12	(from Detroit for Karl Ba Mike Kozlowski (272) Mike Blanton (299) Larry Fortner (327)  198  Don McNeal (21) Dwight Stephenson (48) Bill Barnett (75) Elmer Bailey (100) TO WASHINGTON in Be Eugene Byrd (158) Joe Rose (185) Jeff Allen (212) David Woodley (214) (from Washington for Jir Mark Goodspeed (239) Doug Lantz (271) Ben Long (272) (from Philadelphia, past Phil Driscoll (279) (from San Francisco for Grop Hiladelphia, past Chuck Stone (325)	Idischw S DE OB DE	riler) Colorado Colorado Georgia Tech Miami (Ohio)  Alabama Alabama Nebraska Minnesota alone deal (132) Michigan St. California CalifDavis Louisiana St. dich) Nebraska Miami (Ohio) South Dakota erations) Mankato St. Cornelius) derations (298) N. Carolina St.  Oklahoma	12 1 2 3a 3b 4 5 6 7 8 9 10 11 12 ——————————————————————————————	Mike Rodrigue (331)  19  Dan Marino (27)  Mike Charles (55)  Charles Benson (76)  (from Houston in '83 d  TO HOUSTON in '83 d  TO HOUSTON in '83 d  Reggie Roby (167)  Keith Woetzel (195)  Mark Clayton (223)  Mark Brown (250)  Anthony Reed (278)  Joe Lukens (306)  x-Anthony Carter (334  x-previously had signed with  19  Jackie Shipp (14)  (from Buffalo in '84 dra  TO BUFFALO in '84 dra  Jay Brophy (53)  TO BUFFALO in '84 dra  TO BUFFALO in '84 dra  Joe Carter (109)	WR  83  QB DT DE raft trade ie Hill (1 Iraft trade ie Hill (8 Iraft trade ie Hill (9 Iraft trade	Miami (Fla.)  Pittsburgh Syracuse Baylor e-up) e-up (83) 11) e-up (139) lowa Rutgers Louisville Purdue S. Carolina St. Ohio State Michigan tes Football League  Oklahoma up) -up (26) Miami (Fla.) -up (79) dley deal) -up (82) Alabama
10b 11 12 1 2 3 4 5 6 7 8a 8b 9 10a 11b 12 1 1 2a	(from Detroit for Karl Ba Mike Kozlowski (272) Mike Blanton (299) Larry Fortner (327) Don McNeal (21) Dwight Stephenson (48) Bill Barnett (75) Elmer Bailey (100) TO WASHINGTON in Be Eugene Byrd (158) Joe Rose (185) Jeff Allen (212) David Woodley (214) (from Washington for Jir Mark Goodspeed (239) Doug Lantz (271) Ben Long (272) (from Philadelphia, past Phil Driscoll (279) (from San Francisco for O TO PHILADELPHIA, past Chuck Stone (325)	Idischw S DE OB DE	riler) Colorado Colorado Georgia Tech Miami (Ohio)  Alabama Alabama Nebraska Minnesota alone deal (132) Michigan St. California CalifDavis Louisiana St. dich) Nebraska Miami (Ohio) South Dakota erations) Mankato St. Cornelius) derations (298) N. Carolina St.  Oklahoma	12 1 2 3a 3b 4 5 6 7 8 9 10 11 11 2 3a 15 6 7 8 9 10 11 12 3a 3b	Mike Rodrigue (331)  19  Dan Marino (27)  Mike Charles (55)  Charles Benson (76)  (from Houston in '83 d TO HOUSTON in '83 d TO HOUSTON in '83 d Reggie Roby (167)  Keith Woetzel (195)  Mark Clayton (223)  Mark Brown (250)  Anthony Reed (278) Joe Lukens (306)  x-Anthony Carter (334  x-previously had signed with  19  Jackie Shipp (14)  (from Buffalo in '84 dra TO BUFFALO in '84 dr TO BUFFALO in '84 dr TO BUFFALO in '84 dr TO BUFFALO in '84 dr Joe Carter (109)  Dean May (138)	WR  83  QB DT DE raft trade le Hill (1) lraft trade le Hill lraft trade le Hill lraft trade le WR LB RB G United Sta  184  LB aft trade aft trade aft trade la Hill la	Miami (Fla.)  Pittsburgh Syracuse Baylor e-up) e-up) lowa Rutgers Louisville Purdue S. Carolina St. Ohio State Michigan tes Football League  Oklahoma up) -up (26) Miami (Fla.) -up (79) dley deal) -up (82) Alabama Louisville
10b 11 12 1 2 3 4 5 6 7 8a 8b 9 10a 10b 11a 11b 12 1 1 2a 2b	(from Detroit for Karl Ba Mike Kozlowski (272) Mike Blanton (299) Larry Fortner (327)  Don McNeal (21) Dwight Stephenson (48) Bill Barnett (75) Elmer Bailey (100) TO WASHINGTON in Be Eugene Byrd (158) Joe Rose (185) Jeff Allen (212) David Woodley (214) (from Washington for Jir Mark Goodspeed (239) Doug Lantz (271) Ben Long (272) (from Philadelphia, past Phil Driscoll (279) (from San Francisco for OTO PHILADELPHIA, past Chuck Stone (325)  198  x-David Overstreet (13) TO LOS ANGELES in Bo Andra Franklin (56) (from Los Angeles in Bo)	Idischw S DE DE DE DE DE DE DE WR DE DE DE WR DE DE DE WR DE DE DE DE DE DE DE DE DE DE DE DE DE	riler) Colorado Colorado Georgia Tech Miami (Ohio)  Alabama Alabama Alabama Nebraska Minnesota alone deal (132) Michigan St. California CalifDavis Louisiana St. diich) Nebraska Miami (Ohio) South Dakota errations) Mankato St. Cornelius) Jerations (298) N. Carolina St.  Oklahoma Izinski deal (43) Nebraska zinski deal)	12 1 2 3a 3b 4 5 6 7 8 9 10 11 12 ——————————————————————————————	Mike Rodrigue (331)  Dan Marino (27)  Mike Charles (55)  Charles Benson (76)  (from Houston in '83 d TO HOUSTON in '83 d TO HOUSTON in '83 d Reggie Roby (167)  Keith Woetzel (195)  Mark Clayton (223)  Mark Brown (250)  Anthony Reed (278)  Joe Lukens (306)  x-Anthony Carter (334 x-previously had signed with  19  Jackie Shipp (14)  (from Buffalo in '84 dra TO BUFFALO in '84 dr  Jay Brophy (53)  TO BUFFALO in '84 dr  Grom Pittsburgh in Day TO BUFFALO in '84 dr  Joe Carter (109)  Dean May (138)  Rowland Tatum (165)	WR  83  QB DT DE raft trade ire Hill (1) Iraft trade ie Hill (1) Iraft trade ie Hill (1) Iraft trade ie Hill (1) Iraft trade IRB RB G OWR United Sta  84  LB aft trade- aft trade id Wood aft trade RB QB LB LB	Miami (Fla.)  Pittsburgh Syracuse Baylor e-up) e-up (83) 11) e-up (139) lowa Rutgers Louisville Purdue S. Carolina St. Ohio State Michigan tes Football League  Oklahoma up) -up (26) Miami (Fla.) -up (79) dley deal) -up (82) Alabama Louisville Ohio State
10b 11 12 1 2 3 4 5 6 7 8a 8b 9 10a 11b 12 1 2a 2b 3	(from Detroit for Karl Ba Mike Kozlowski (272) Mike Blanton (299) Larry Fortner (327)  Don McNeal (21) Dwight Stephenson (48) Bill Barnett (75) Elmer Bailey (100) TO WASHINGTON in Be Eugene Byrd (158) Joe Rose (185) Jeff Allen (212) David Woodley (214) (from Washington for Jir Mark Goodspeed (239) Doug Lantz (271) Ben Long (272) (from Philadelphia, past Phil Driscoll (279) (from San Francisco for Grom Philadelphia, past Chuck Stone (325)  198  x-David Overstreet (13) TO LOS ANGELES in Bot Andra Franklin (56) (from Los Angeles in Bot TO LOS ANGELES in Bot TO LOS ANGELES in Bot TO LOS ANGELES in Bot TO LOS ANGELES in Bot TO LOS ANGELES in Bot TO LOS ANGELES in Bot TO LOS ANGELES in Bot To LOS ANGE	Idischw S DE DE DE DE DE DE DE WR DE DE DE WR DE DE DE WR DE DE DE DE DE DE DE DE DE DE DE DE DE	riler) Colorado Colorado Georgia Tech Miami (Ohio)  Alabama Alabama Alabama Nebraska Minnesota alone deal (132) Michigan St. California CalifDavis Louisiana St. dich) Nebraska Miami (Ohio) South Dakota erations) Mankato St. Cornelius) derations (298) N. Carolina St.  Oklahoma Izinski deal (43) Nebraska zinski deal) Izinski deal (69)	12 1 2 3a 3b 4 5 6 7 8 9 10 11 11 2 3a 15 6 7 8 9 10 11 12 3a 3b	Mike Rodrigue (331)  Dan Marino (27) Mike Charles (55) Charles Benson (76) (from Houston in '83 d TO HOUSTON in '83 c TO L.A. RAMS for Edd TO HOUSTON in '83 c Reggie Roby (167) Keith Woetzel (195) Mark Clayton (223) Mark Brown (250) Anthony Reed (278) Joe Lukens (306) x-Anthony Carter (334 x-previously had signed with  19 Jackie Shipp (14) (from Buffalo in '84 dr Jay Brophy (53) TO BUFFALO in '84 dr Jay Brophy (53) TO BUFFALO in '84 dr Joe Carter (109) Dean May (138) Rowland Tatum (165) Bernard Carvalho 194)	WR  83  QB DT DE raft trade ic Hill (1) lraft trad ie Hill (1) lraft trad ie Hill (1) lraft trad ie Hill (1) lraft trad ie Hill (1) lraft trad ie Hill (1) lraft trad ie Hill (1) lraft trad ie Hill (1) lraft trad ie Hill (1) lraft trad ie A  84  LB ft trade aft trade id Wood aft trade RB QB LB G/T	Miami (Fla.)  Pittsburgh Syracuse Baylor e-up) e-up) (83) 11) e-up (139) lowa Rutgers Louisville Purdue S. Carolina St. Ohio State Michigan tes Football League  Oklahoma up) -up (26) Miami (Fla.) -up (79) diley deal) -up (82) Alabama Louisville Ohio State Hawaii
10b 11 12 1 2 3 4 5 6 7 8a 8b 9 10a 10b 11a 11b 12 1 1 2a 2b	(from Detroit for Karl Ba Mike Kozlowski (272) Mike Blanton (299) Larry Fortner (327)  Don McNeal (21) Dwight Stephenson (48) Bill Barnett (75) Elmer Bailey (100) TO WASHINGTON in Beugene Byrd (158) Joe Rose (185) Joef Allen (212) David Woodley (214) (from Washington for Jir Mark Goodspeed (239) Doug Lantz (271) Ben Long (272) (from Philadelphia, past Phil Driscoll (279) (from San Francisco for OTO PHILADELPHIA, past Chuck Stone (325)  198 x-David Overstreet (13) TO LOS ANGELES in Boand Franklin (56) (from Los Angeles in Bot TO LOS ANGELES in Boand Greene (84)	Idischw S DE DE DE WR DE DE WR WR TE CB DE Charles t G G B Bruck B Bruck B Bruck WR WR WR WR WR WR WR WR WR WR WR WR WR	riler) Colorado Colorado Georgia Tech Miami (Ohio)  Alabama Alabama Alabama Nebraska Minnesota alone deal (132) Michigan St. California CalifDavis Louisiana St. dich) Nebraska Miami (Ohio) South Dakota erations) Mankato St. Cornelius) derations (298) N. Carolina St.  Oklahoma Izinski deal (43) Nebraska zinski deal (69) NevLas Vegas	12 1 2 3a 3b 4 5 6 7 8 9 10 11 12 	Mike Rodrigue (331)  Dan Marino (27)  Mike Charles (55)  Charles Benson (76)  (from Houston in '83 d TO HOUSTON in '83 d TO HOUSTON in '83 d Reggie Roby (167)  Keith Woetzel (195)  Mark Clayton (223)  Mark Brown (250)  Anthony Reed (278)  Joe Lukens (306)  x-Anthony Carter (334 x-previously had signed with  19  Jackie Shipp (14)  (from Buffalo in '84 dra TO BUFFALO in '84 dr  Jay Brophy (53)  TO BUFFALO in '84 dr  Grom Pittsburgh in Day TO BUFFALO in '84 dr  Joe Carter (109)  Dean May (138)  Rowland Tatum (165)	WR  83  QB DT DE raft trade ire Hill (1) Iraft trade ie Hill (1) Iraft trade ie Hill (1) Iraft trade ie Hill (1) Iraft trade IRB RB G OWR United Sta  84  LB aft trade- aft trade id Wood aft trade RB QB LB LB	Miami (Fla.)  Pittsburgh Syracuse Baylor e-up) e-up (83) 11) e-up (139) lowa Rutgers Louisville Purdue S. Carolina St. Ohio State Michigan tes Football League  Oklahoma up) -up (26) Miami (Fla.) -up (79) dley deal) -up (82) Alabama Louisville Ohio State
10b 11 12 1 2 3 4 5 6 7 8a 8b 9 10a 11b 12 1 2 2 3 4 5 6 7 8 5 6 1 0 1 0 1 1 2 1 2 1 2 1 2 1 2 1 2 1 2 1	(from Detroit for Karl Ba Mike Kozlowski (272) Mike Blanton (299) Larry Fortner (327)  Don McNeal (21) Dwight Stephenson (48) Bill Barnett (75) Elmer Bailey (100) TO WASHINGTON in Beugene Byrd (158) Joe Rose (185) Jeff Allen (212) David Woodley (214) (from Washington for Jir Mark Goodspeed (239) Doug Lantz (271) Ben Long (272) (from Philadelphia, past Phil Driscoll (279) (from Philadelphia, past Phil Driscoll (279) (from Philadelphia, past Phil Driscoll (279) (from San Francisco for OTO PHILADELPHIA, past Chuck Stone (325)  TO LOS ANGELES in Bendra Franklin (56) (from Los Angeles in Boto Sam Greene (84) (from New Orleans for Oten Sam Greene (84) (from New Orleans for Oten Sam Greene (84)	Idischw S DE DE DE WR DE DE WR WR TE CB DE Charles t G G B Bruck B Bruck B Bruck WR WR WR WR WR WR WR WR WR WR WR WR WR	riler) Colorado Colorado Georgia Tech Miami (Ohio)  Alabama Alabama Alabama Nebraska Minnesota alone deal (132) Michigan St. California CalifDavis Louisiana St. dich) Nebraska Miami (Ohio) South Dakota erations) Mankato St. Cornelius) derations (298) N. Carolina St.  Oklahoma Izinski deal (43) Nebraska zinski deal (69) NevLas Vegas	12 3a 3b 4 5 6 7 8 9 10 11 12 1a 1b 2 3a 3b 4 5 6 7 8 9 10 11 12 3 10 10 10 10 10 10 10 10 10 10 10 10 10	Mike Rodrigue (331)  Dan Marino (27) Mike Charles (55) Charles Benson (76) (from Houston in '83 d TO HOUSTON in '83 d TO L.A. RAMS for Edd TO HOUSTON in '83 d Reggie Roby (167) Keith Woetzel (195) Mark Clayton (223) Mark Brown (250) Anthony Reed (278) Joe Lukens (306) x-Anthony Carter (334 x-previously had signed with  19  Jackie Shipp (14) (from Buffalo in '84 dr TO BUFFALO in '84 dr TO BUFFALO in '84 dr Joe Carter (109) Dean May (138) Rowland Tatum (165) Bernard Carvalho 194) x-Ron Landry (221) Jim Boyle (250) John Chesley (277)	WR  83  QB DT DE raft trade in Hill (1) Iraft trad ie Hill (1) Iraft trad ie Hill (1) Iraft trad ie Hill (1) Iraft trad ie Hill (1) Iraft trad RB G WR United Sta  84  LB aft trade- aft trade id Wood aft trade RB QB LB G/T FB G/T TE	Miami (Fla.)  Pittsburgh Syracuse Baylor e-up) e-up (83) 11) e-up (139) lowa Rutgers Louisville Purdue S. Carolina St. Ohio State Michigan tes Football League  Oklahoma up) -up (26) Miami (Fla.) -up (79) dley deal) -up (82) Alabama Louisville Ohio State Hawaii McNeese St. Tulane Oklahoma St.
10b 11 12 1 2 3 4 5 6 7 8a 8b 9 10a 11b 12 1 2a 2b 3	(from Detroit for Karl Ba Mike Kozlowski (272) Mike Blanton (299) Larry Fortner (327)  Don McNeal (21) Dwight Stephenson (48) Bill Barnett (75) Elmer Bailey (100) TO WASHINGTON in Beugene Byrd (158) Joe Rose (185) Joef Allen (212) David Woodley (214) (from Washington for Jir Mark Goodspeed (239) Doug Lantz (271) Ben Long (272) (from Philadelphia, past Phil Driscoll (279) (from San Francisco for OTO PHILADELPHIA, past Chuck Stone (325)  198 x-David Overstreet (13) TO LOS ANGELES in Boand Franklin (56) (from Los Angeles in Bot TO LOS ANGELES in Boand Greene (84)	Idischw S DE OB DE	riler) Colorado Georgia Tech Miami (Ohio)  Alabama Alabama Alabama Nebraska Minnesota alalone deal (132) Michigan St. California CalifDavis Louisiana St. Jich) Nebraska Miami (Ohio) South Dakota erations) Mankato St. Cornelius) derations (298) N. Carolina St.  Oklahoma izinski deal (43) Nebraska zinski deal (69) NevLas Vegas njamin)	12 3a 3b 4 5 6 7 8 9 10 11 12 	Mike Rodrigue (331)  Dan Marino (27) Mike Charles (55) Charles Benson (76) (from Houston in '83 d TO HOUSTON in '83 d TO L.A. RAMS for Edd TO HOUSTON in '83 d Reggie Roby (167) Keith Woetzel (195) Mark Clayton (223) Mark Brown (250) Anthony Reed (278) Joe Lukens (306) x-Anthony Read (278) Joe Lukens (306) x-Previously had signed with  19 Jackie Shipp (14) (from Buffalo in '84 dra TO BUFFALO in '84 dra TO BUFFALO in '84 dra TO BUFFALO in '84 dra TO BUFFALO in '84 dra Joe Carter (109) Dean May (138) Rowland Tatum (165) Bernard Carvalho 194) Jim Boyle (250)	WR  83  QB DT DE raft trade le Hill (1) lraft trade le Hill lraft trade le WR LB RB G LB lB aft trade lB aft trade lB aft trade lB aft trade lB aft trade lB aft Trade lB a	Miami (Fla.)  Pittsburgh Syracuse Baylor e-up) e-up) (83) 11) e-up (139) lowa Rutgers Louisville Purdue S. Carolina St. Ohio State Michigan tes Football League  Oklahoma up) -up (26) Miami (Fla.) -up (79) dley deal) -up (82) Alabama Louisville Ohio State Hawaii McNeese St. Tulane

12b Mike Weingrad (333) LB Illinois 12 x-Jim Karsatos (322) OB Ohio State x-injured reserve '87 (from San Francisco for Tom Orosz) x-injured reserve '84 1988 DE Ohio State 1984 USFL SUPPLEMENTAL DRAFT Eric Kumerow (16) 2 Jarvis Williams (42) S Florida Danny Knight (26) Mississippi State Ferrell Edmunds (73) TE Marvland (from N.J. Generals) 4 Greg Johnson (99) Τ Oklahoma DE Dewey Forte (53) Bethune-Cookman 2 5 CB Rodney Thomas (126) Brigham Young (from L.A. Express) x-Melvin Bratton (153) FB Miami (Fla) 3 Duan Hanks (82) WR Stephen F. Austin George Cooper (156) Ohio State FB (from Philadelphia Stars) (from Minnesota for Greg Koch) 1985 Kerwin Bell (180) QB Florida Harry Galbreath (212) Tennessee G Lorenzo Hampton (27) RB Florida Louis Cheek (220) 8b Texas A&M 2 TO SAN DIEGO for Pete Johnson (55) (from Denver for Larry Lee) 3a George Little (65) DT lowa Jeff Cross (239) DE Missouri (from Philadelphia for Mark Dennard) 10 Artis Jackson (266) DT Texas Tech Alex Moyer (83) LB Northwestern Tom Kelleher (292) FB Holy Cross 4a Mike Smith (91) CB Texas-El Paso Brian Kinchen (320) TE Louisiana St. (from Cleveland for Duriel Harris) x-injured/unsigned '88 Jeff Dellenbach (111) Wisconsin TO DENVER for Larry Evans (139) 1989 6a George Shorthose (145) WR Missouri 1a RB Florida State Sammie Smith (9) (from Atlanta in Gerald Small deal) Louis Oliver (25) Florida Ron Davenport (167) Louisville (from Chicago in '89 draft trade-up) Fuad Reveiz (195) Κ Tennessee TO CHICAGO in '89 draft trade-up (36) 8 Dan Sharp (223) Texas Christian 3 TO CHICAGO in '89 draft trade-up (65) Adam Hinds (251) S Oklahoma St. Syracuse David Holmes (92) CB Mike Pendleton (279) ĊВ 10 Indiana Jeff Uhlenhake (121) C Óhio State RB 11 Mike Jones (307) Tulane LB Wes Pritchett (147) Notre Dame 12 Ray Noble (335) CB California Jim Zdelar (176) Τ Youngstown St. 1986 8 Pete Stoyanovich (203) K Indiana x-Dana Batiste (232) LB Texas A&M TO TAMPA BAY in Hugh Green deal (25) 10a Deval Glover (259) WR Syracuse 2a TO TAMPA BAY in Hugh Green deal (40) 10b Greg Ross (275) DT Memphis State (from Minnesota in Anthony Carter deal) (from Minnesota for Greg Koch) 2b John Offerdahl (52) LB Western Michigan y-Bert Weidner (288) DΤ Kent State 3 **T.J. Turner** (81) DT Houston **J.B. Brown** (315) Maryland CB 4 James Pruitt (107) WR Cal-State Fullerton x-injured reserve '89 y-developmental squad '89 5 Kevin Wyatt (136) CB Arkansas Brent Sowell (163) DT Alabama 1990 Larry Kolic (193) LB Ohio State Richmond Webb (9) Texas A&M 8 John Stuart (218) Texas 2 Keith Sims (39) Iowa State G 9 CB Reyna Thompson (247) Baylor Alfred Oglesby (66) NT Houston 10 Jeff Wickersham (274) QB Louisiana St. Scott Mitchell (93) QB TO DALLAS for Scott Secules 4 Utah 11 Arnold Franklin (303) TΕ No. Carolina (120)12 Rickey Isom (329) FB N. Carolina St. 5b x-Leroy Holt (137) FB Southern Cal (from Washington in '90 draft trade-up) 1987 y-Sean Vanhorse (151) CB Howard TO MINNESOTA in '87 draft trade-down (14) TO CLEVELAND in '90 draft trade-down (178) John Bosa (16) DF **Boston College** 8 Thomas Woods (205) WR Tennessee (from Minnesota in '87 draft trade-down) Phil Ross (231) TE Oregon State 2a Rick Graf (43) LB Wisconsin TO WASHINGTON in '90 draft trade-up (262) 2b Scott Schwedes (56) WR Svracuse TO SAN FRANCISCO in Tim McKyer d'eal (289) (from N.Y. Giants through St. Louis Bobby Harden (315) Miami (Fla.) in '87 draft trade-up) y-physically unable to perform '90 x-injured reserve '90 3 TO ST. LOUIS in '87 draft trade-up (70) Troy Stradford (99) RB Boston College 1991 5a TO ST. LOUIS in '87 draft trade-up (126) Randal Hill (23) WR Miami (Fla.) 5b TO KANSAS CITY in '87 draft trade-down (128) TO SAN FRANCISCO in Tim McKyer deal (45) 2 (from Minnesota in '87 draft trade-down) 3a Aaron Craver (60) RB Fresno State 5c Chris Conlin (132) T/G Penn State (from Atlanta in Tim McKyer deal) (from Kansas City in '87 draft trade-down) TO HOUSTON for John Grimsely (79) Lance Sellers (155) LB Boise State TO WASHINGTON in '90 trade-up (103)

Tom Brown (182)

Joel Williams (210)

Mark Dennis (212)

Tim Pidgeon (237)

Terance Mann (293)

10 Bobby Taylor (266)

9

FΒ

ΤE

LB

CB

DE

(from Kansas City in '87 draft trade-down)

Pittsburgh

Illinois

Syracuse

Wisconsin

So. Methodist

Notre Dame

5a

5c

7

Bryan Cox (113)

Gene Williams (121)

Chris Green (191)

LB

G

(from Cleveland in '90 trade-down)

(from Green Bay in '91 draft trade-up)

TO GREEN BAY in '91 draft trade-up (135)

TO GREEN BAY in '91 draft trade-up (164)

Western Illinois

Iowa State

8 Roland Smith (220) CB Miami (Fla.) 9 Scott Miller (246) WR UCLA 10 Michael Titley (275) TE Iowa	7b x-Shannon Myers (246) WR Lenoir-Rhyne (compensatory pick from NFL) x - Physically Unable To Perform '95
11 Ernie Rogers (302) T California 12 Joe Brunson (331) DT Chattanooga	1996
	1 Daryl Gardener (20) DE Baylor
1992	2a TO DALLAS in '96 trade-down (49)
1a <b>Troy Vincent</b> (7) CB Wisconsin (from Phoenix for Randal Hill)	2b TO JACKSONVILLE in '96 trade-down (60) (from Dallas in '96 trade-down)
1b Marco Coleman (12) LB Georgia Tech 2 x-Eddie Blake (43) G Auburn	3a Dorian Brew (79) CB Kansas (from Jacksonville in '96 trade-down)
3 Larry Webster (70) DE Maryland	3b Karim Abdul-Jabbar (80) RB UCLA
4 Dwight Hollier (97) LB North Carolina	4a TO KANSAS CITY in '96 trade-down (98)
5 Christopher Perez (124) T Kansas 6 <b>Roosevelt Collins</b> (155) LB Texas Christian	(from Jacksonville in '96 trade-down) 4b TO JACKSONVILLE in '96 trade-down (99)
7a TO ATLANTA in '92 draft trade-down (182)	(from Dallas in '96 trade-down)
7b TO L.A. RAIDERS in '92 draft trade-down (185)	4c Kirk Pointer (113) CB Austin Peay
(from Atlanta in '92 draft trade-down)	(from Kansas City in '96 trade-down)
7c Dave Moore (191) TE Pittsburgh (from L.A. Raiders in '92 draft trade-down)	4d Stanley Pritchett (118) FB South Carolina 4e LaCurtis Jones (125) LB Baylor
8 Andre Powell (209) LB Penn State	(from Kansas City in '96 trade-down)
9 Tony Tellington (236) CB Youngstown St.	5a <b>Jerris McPhail</b> (134) RB East Carolina
10 Raoul Spears (267) RB Southern Cal	(from Jacksonville in '96 trade-down)
11a Lee Miles (294) WR Baylor	5b <b>Shane Burton</b> (150) DE Tennessee
11b Mark Barsotti (296) QB Fresno State (from L.A. Raiders in '92 draft trade-down)	(from Jacksonville in '96 trade-down) 5c Zach Thomas (154) LB Texas Tech
12a Milton Biggins (322) TE West. Kentucky	6 Shawn Wooden (189) S Notre Dame
12b Kameno Bell (328) RB Illinois	7a <b>Jeff Buckey</b> (230) T Stanford
(from Atlanta in '92 draft trade-down)	7b Brice Hunter (251) WR Georgia
x - Non Football Injury '92	(compensatory pick from NFL)
1993	1997
1 O.J. McDuffie (25) WR Penn State	1 x-Yatil Green (15) WR Miami (Fla.)
2 TO NEW ENGLAND in Irving Fryar deal (52) 3 <b>Terry Kirby</b> (78) RB Virginia	2 Sam Madison (44) CB Louisville
4 Ronnie Bradford (105) CB Colorado	3a <b>Jason Taylor</b> (73) DE Akron 3b <b>Derrick Rodgers</b> (92) LB Arizona State
5 Chris Gray (132) T Auburn	(compensatory pick from NFL)
6 Robert O'Neal (164) S Clemson	3c Ronnie Ward (93) LB Kansas
7 David Merritt (191) LB N. Carolina St.	(compensatory pick from NFL)
8 Dwayne Gordon (218) LB New Hampshire	3d <b>Brent Smith</b> (96) T Mississippi St.
1994	(compensatory pick from NFL) 4a TO ST. LOUIS in '97 trade-down (112)
1a TO GREEN BAY in '94 trade-down (16)	4b Jerome Daniels (121) G Northeastern
1b <b>Tim Bowens</b> (20) DT Mississippi	(from St. Louis in '97 trade-down)
(from Green Bay in '94 draft trade-down) 2a <b>Aubrey Beavers</b> (54) LB Oklahoma	4c TO OAKLAND in '97 trade-down (123)
2d Audiey Deavers (34) LD Oklahollia	(from San Francisco for RB Terry Kirby)

	19	94	
1a	TO GREEN BAY in '94	trade-c	down (16)
1b	Tim Bowens (20)	DT	Mississippi
	(from Green Bay in '94	draft tı	rade-down)
2a	Aubrey Beavers (54)	LB	Oklahoma
2b	Tim Ruddy (65)	С	Notre Dame
	(from Arizona in '94 tra-	de-up)	
3	TO ARIZONA in '94 tra	de-up	(89)
	(from Green Bay in '94	draft <sup>'</sup> tı	rade-down)
4a	Ronnie Woolfork (112)	LB	Colorado
	(from Cleveland for G (	Gene V	Villiams)
4b	TO ARIZONA in '94 tra	de-up	(115)
	(from San Diego for WE	? Tony	Martin)

(from San Diego for WR Tony Martin) TO ARIZONA in '94 trade-up (121) William Gaines (147) 5 DT Florida Brant Boyer (177) Sean Hill (214) 6 LB Arizona

Billy Milner (25)

Andrew Greene (53)

7 СВ Montana St.

## 1995

G

Houston

Indiana

	(from Green Bay in Ing	ram-Ja	ckson deals)
2b	TO CHICAGO in Trace	Armstr	rong deal (56)
3	TO CHICAGO in Trace	Armstı	rong deal (87)
4a	TO GREEN BAY in Kei	th Jacks	son deal (117)
	(from Green Bay for Ma	ark Ingr	ram)
4b	Pete Mitchell (122)	TE	Boston College
5	Norman Hand (158)	DT	Mississippi
6	Jeff Kopp (194)	LB	Southern Cal
7a	Corey Swinson (233)	DT	Hampton

1	x-Yatil Green (15)	WR	Miami (Fla.)
2	Sam Madison (44)	CB	Louisville
3a	Jason Taylor (73)	DE	Akron
3b	Derrick Rodgers (92)	LB	Arizona State
	(compensatory pick fro	m NFL)	
3c	Ronnie Ward (93)	LB	Kansas
	(compensatory pick fro	m NFL)	
3d		Τ	Mississippi St.
	(compensatory pick fro TO ST. LOUIS in '97 tra	m NFL)	
4a	TO ST. LOUIS in '97 tra	ade-dow	n (112)
4b	Jerome Daniels (121)	G	Northeastern
	(from St. Louis in '97 tr	ade-dov	vn)
4c	TO OAKLAND in '97 tr	ade-dov	vn (123)
	(from San Francisco for		
	TO N.Y. JETS for T Jan	nes Brov	vn (145)
5b			
	(from Kansas City for K		
5c			
	(from Oakland in '97 tr		
6a	John Fiala (166)		
	(from Oakland in '97 tra		
6h	Brian Manning (170)	W/R	Stantord

Brian Manning (170) WR (from St. Louis in '97 trade-down)

6c Mike Crawford (173) LB N (from St. Louis in '97 trade-down) 6d Ed Perry (177) TE Ja 7a Hudhaifa Ismaeli (203) CB N Nevada-Reno

James Madison Northwestern

(from Oakland in '97 trade-down) TO KANSAS CITY in '96 trade-down (214)

x - Injured Reserve '97

	- 13	770	
1a	TO GREEN BAY in '98	trade-c	down (19)
1b	John Avery (29)	RB	
	(from Green Bay in '98	3 trade-	down)
2a	Patrick Surtain (44)	CB	Southern Miss.
	(from Carolina for 1st-	round p	ick in 2000)
2h	Kenny Mixon (49)	DF '	ISU

- 2c TO DETROIT in '98 trade-down (60) (from Green Bay in '98 trade-down)
- 3a Brad Jackson (79) LB (from Detroit in '98 trade-down)
- 3b x-Larry Shannon (82) WR East Carolina
- 4a Lorenzo Bromell (102) DE Clemson (from Philadelphia in '98 trade-up)
- 4b TO PHILADELPHIA in '98 trade-up (112)
- 5a TO PHILADELPHIA in '98 trade-up (142)
- 5b Scott Shaw (143) Michigan State (from Detroit in '98 trade-down)
- 6a Nathan Strikwerda (171) C Northwestern
- 6b John Dutton (172) Nevada
  - (from Detroit in '98 trade-down) Jim Bundren (210) G Clemson
    - x Injured Reserve '98

- TO SAN FRANCISCO in '99 draft trade-down (24) 1a
- 1b TO DETROIT in '99 draft trade-down (27)
- 2a **J.J. Johnson** (39) RB Mississippi State (from Detroit in '99 draft trade-down)
- Rob Konrad (43) FB Syracuse (from Kansas City in '99 draft trade-up)
- TO KANSAS CITY in '99 draft trade-up (54)
- 3a TO DETROIT in '99 draft trade-down(70) (from Detroit in '99 draft trade-down)
- Arizona State 3b Grey Ruegamer (72) C (from Detroit in '99 draft trade-down)
- TO KANSAS CITY in '99 draft trade-up (84)
- TO MINNESOTA for signing TE Hunter Goodwin (120) Cecil Collins (134) RB McNeese State 5a Cecil Collins (134) (from San Francisco in '99 draft trade-down)
- 5b Bryan Jones (142) LB Oregon State (from Detroit in '99 draft trade-down)
- 5c TO SAN FRANCISCO for G Kevin Gogan (157)
- Brent Bartholomew (192) P Ohio State
- 7a TO N.Y. GIANTS for RB Tyrone Wheatley (231)
- 7b y-Jermaine Haley (232) ĎT Butte College
- (from Detroit in '99 draft trade-down) z-Joe Wong (244) Brigham Young (compensatory pick from NFL)
  - y-previously under contract with CFL; z-injured reserve '99

# 2000

- TO CAROLINA in '98 draft trade-up (23)
- 2 Todd Wade (53) Mississippi 3 Ben Kelly (84) CB Colorado
- FB Deon Dyer (117) North Carolina
- Arturo Freeman (152) S South Carolina DT 6a Ernest Grant (167) Arkansas-Pine Bluff (from Cleveland for RB Karim Abdul-Jabbar)
- 6b TO KANSAS CITY in '99 draft trade-down (188)
- 7a TO SAN FRANCISCO for QB Jim Druckenmiller (230)
- 7b x-Jeff Harris (232) CB Georgia (from Chicago for P Brent Bartholomew)
  - x-injured reserve '00

## 2001

Wisconsin

- Jamar Fletcher (26) CB
- 2a Chris Chambers (52) WR Wisconsin (from Indianapolis through Dallas in '01 draft trade-up)
- TO DALLAS in '01 draft trade-up (56)
- 3a Travis Minor (85) Florida State
- 3b Morlon Greenwood (88) LB Syracuse (from Philadelphia in '01 draft trade-up)
- TO DALLAS in '01 draft trade-up (122)
- Shawn Draper (156) Alabama
- Brandon Winey (164) Louisiana State (from San Diego for WR Nate Jacquet)

- 6b Josh Heupel (177) QB Oklahoma (from Washington for DT Barron Tanner)
- Otis Leverette (187) DE Alabama-Birmingham (from Philadelphia in '01 draft trade-up)
- 6d Rick Crowell (188) ΙB Colorado State
- TO CHICAGO for TE Alonzo Mayes (208) (from Chicago for P Brent Bartholomew)
- TO WASHINGTON for P Matt Turk (224)

### 2002

- TO NEW ORLEANS in RB Ricky Williams deal (25)
- 2 TO PHILADELPHIA in '01 draft trade-up (59)
- 3 Seth McKinney (90) Texas A&M Randy McMichael (114) TE Georgia
- (from New Orleans in RB Ricky Williams deal) TO NEW ORLEANS in RB Ricky Williams deal (125)
- 5a Omare Lowe (161) CB Washington
- Sam Simmons (170) WR Northwestern
- (compensatory pick from NFL) TO CHICAGO in QB Cade McNown deal (199)
- TO DALLAS for WR Jeff Ogden (237) 7a
- Leonard Henry (241) ŘΒ East Carolina (from Chicago in QB Cade McNown deal)

#### 2003

- TO NEW ORLEANS in RB Ricky Williams deal (18)
  - z-Eddie Moore (49) LB Tennessee Wade Smith (78) Т Memphis (from New England for 2nd-round pick in 2004)
- **Taylor Whitley** (87) G Texas A8 TO CAROLINA for DE Jay Williams (119) 3b Texas A&M
- ŤΕ 5a Donald Lee (156) Mississippi State WR J.R. Tolver (169) San Diego State
- (compensatory pick from NFL) Corey Jenkins (181) LB South Carolina
- (from Carolina in draft trade-up)
- TO CHICAGO in QB Cade McNown deal (191) Tim Provost (209) San Jose State
- (compensatory pick from NFL) y-Yeremiah Bell (213) S 6d Eastern Kentucky
- (compensatory pick from NFL) 7a
- TO CAROLINA in draft trade-up (226) (from Washington for signing DT Jermaine Haley) TO WASHINGTON for QB Sage Rosenfels (232)
- TO CAROLINA in draft trade-up (247)
- (from Tampa Bay for T Cornell Green) z-Davern Williams (248) DT Troy State (compensatory pick from NFL)
  - y Practice Squad Injured in '03; z Injured Reserve in '03

- Vernon Carey (19) G/T Miami (Fla.) (from Minnesota in 2004 draft trade-up)
- TO MINNESOTA in 2004 draft trade-up (20) TO NEW ENGLAND for 3rd-round pick in 2004 (56)
- 3 TO GREEN BAY in 2004 draft trade-down (87)
- CB Will Poole (102) Southern California (from Jacksonville through Green Bay in 2004 draft
- TO MINNESOTA in 2004 draft trade-up (119) TO BALTIMORE in 2004 draft trade-down (153)
- (from Green Bay in 2004 draft trade-down)
- TO SAN DIEGO for LB Junior Seau (154)
- 5c Tony Bua (160) LB Arkansas (from Baltimore in 2004 draft trade-down)
- Rex Hadnot (174) Houston (from Atlanta in 2004 draft trade-up)
- 6h TO ATLANTA in 2004 draft trade-up (186) TO ATLANTA in 2004 draft trade-up (219)
  - (from New Orleans for LB Derrick Rodgers)

- 7b x-Tony Pape (221) Michigan 7c Derrick Pope (222) LB Alabama (from Baltimore in 2004 draft trade-down)
  - x Practice Squad in '04

1	Ronnie Brown (2)	KB	Auburn
2a	TO PHILADELPHIA fo	or QB A.J	I. Feeley (35)
2b	Matt Roth (46)	DE	lowa

(from Kansas City in CB Patrick Surtain deal)

- TO ST. LOUIS for RB Lamar Gordon (66) Channing Crowder (70) LB
  - (from Chicago in Booker-Ogunleye deal) Travis Daniels (104) CB ĹSU
- 5a TO KANSAS CITY in CB Patrick Surtain deal (138)
- Anthony Alabi (162) Τ (from Kansas City in CB Patrick Surtain deal)
- TO SAN DIEGO in WR David Boston deal (177)
- x-Kevin Vickerson (216) DT Michigan State

x - Injured Reserve in '05

### 2006

1	Jason Allen (16)	5	Lennessee
2	TO MINNESOTA for	QB Daunt	e Culpepper (51)
3	Derek Hagan (82)	WR	Arizona State
4	x-Joe Toledo (114)	Τ	Washington
5	Exercised in 2005 su	pplementa	I draft for Manny

- Wriaht (149)
- TO ŠAN DIEGO in Cleo Lemon-A.J. Feeley trade (188)
- 7a Frederick Evans (212) DT Texas State (from Green Bay in Brad Bedell trade)
- 7b y-**Rodrique Wright** (226) DT 7c Devin Aromashodu (233) WR Texas Auburn (from Chicago in John Owens-B. Ayanbadejo trade)
  - x Injured Reserve in '06; y Reserve/NFI in '06

## 2007

1	Ted Ginn Jr. (9)	WR	Ohio State
2a	John Beck (40)	QB	Brigham Young
2b	Samson Satele (60)	C/G	Hawaii
	(from New England in V	Ves We	lker trade)
3	Lorenzo Booker (71)	RB	Florida State
4	Paul Soliai (108)	DT	Utah
5	TO DETROIT for QB Jo	ey Harr	ington (145)
6a	Reagan Mauia (181)	FΒ	Hawaii
6b	x-Drew Mormino (199)	С	Central Michigan
	(from New Orleans for I	K Olind	o Mare)
7.	Valuin Contab (210)	I D	Curaniuna

- 7a Kelvin Smith (219) Syracuse LB
- 7b Brandon Fields (225) P Michigan State (from St. Louis for signing of RFA P Donnie Jones)
- 7c Abraham Wright (238) LB Colorado (from New England in Wes Welker trade) x - Injured Reserve in '07

# 2008

1	Jake Long (1)	T	Michigan
2a	Phillip Merling (32)	DE	Clemson
2b	Chad Henne (57)	QB	Michigan
	(from San Diego for WF	R Chris	Chambers)

- 3a TO DETROIT in draft trade-down (64) 3b Kendall Langford (66) DE Hampton (from Detroit in draft trade-down)
- TO DALLAS for LB Akin Ayodele and TE Anthony Fasano (100)
- Shawn Murphy (110) G Utah State (from Chicago in draft trade-up)
- TO CHICAGO in draft trade-up (115) (from Philadelphia for RB Lorenzo Booker)
- TO KANSAS CITY for QB Trent Green (136) 6a TO DALLAS in DT Jason Ferguson trade (167)

- 6b **Jalen Parmele** (176) RB Toledo (from Detroit in draft trade-down)
- 6c **Donald Thomas** (195) G (from Dallas in DT Jason Ferguson trade)
- 6d Lex Hilliard (204) RB (compensatory pick from NFL)
  TO CHICAGO in draft trade-up (208)
- 7a
- 7b Lionel Dotson (245) DE (compensatory pick from NFL)

#### 2009

- Vontae Davis (25) Illinois QB/WR West Virginia Pat White (44) (from Washington in DE Jason Taylor trade)
- 2b TO INDIANAPOLIS in draft trade-down (56)
- 2c Sean Smith (61) CB Utah (from Indianapolis in draft trade-down)
- Patrick Turner (87) WR Southern California
- Ohio State Brian Hartline (108) WR (from Oakland in C Samson Satele trade) TO OAKLAND in C Samson Satele trade (126)
- 5a John Nalbone (161) TE Monmouth
- 5b Chris Clemons (165) S Clemson (from Indianapolis in draft trade-down)
- Andrew Gardner (181) T Georgia Tech (from Oakland in C Samson Satele trade)
- 6b TO DALLAS for NT Jason Ferguson (197) 7a J.D. Folsom (214) LB Weber State
- (from Cleveland for CB Travis Daniels) 7b TO JACKSONVILLE for DE Tony McDaniel (232)
- 7c TO KANSAS CITY in draft trade-down (237) (from Carolina for QB Josh McCown)

## 2010

- 1a TO SAN DIEGO in draft trade-down (12)
- 1b **Jared Odrick** (28) DE Penn State (from San Diego in draft trade-down)
- Koa Misi (40) LB
- (from San Diego in draft trade-down) TO DENVER in WR Brandon Marshall trade (43)
- John Jerry (73) G Mississippi
- 4a TO SAN DIEGO in draft trade-down (110) 4b x-A.J. Edds (119) LB
- (from Dallas in draft trade-up) 4c TO DALLAS in draft trade-up (126)
- (from San Diego in draft trade-down) TO KANSAS CITY for QB Tyler Thigpen (142) **Nolan Carroll** (145) CB Maryland
- 5b Nolan Carroll (145)
- (from San Francisco for WR Ted Ginn, Jr.)
- 5c Reshad Jones (163) S Georgia (from Washington in draft trade-up)
- 6a TO SAN DIEGO in draft trade-down (173) (from Kansas City for OL Andy Alleman and Íkechuku Ndukwe)
- 6b TO WASHINGTON in draft trade-up (174)
- 6c TO DALLAS in draft trade-up (179)
- Chris McCoy (212) LB Middle Tennessee (from Kansas City in 2009 draft trade-down)
- TO WASHINGTÓN in draft trade-up (219)
- 7c Austin Spitler (252) LB Ohio State (compensatory pick from NFL)

x - Injured Reserve in '10

- Mike Pouncey (15) G/C Florida TO DENVER for WR Brandon Marshall (46) 2a
- Daniel Thomas (62) RB Kansas State (from Washington in draft trade-up)
- 3 TO WASHINĞTON in draft trade-up (79)
- 4 Clyde Gates (111) Abilene Christian

- 5 TO WASHINGTON in draft trade-up (146) 6a **Charles Clay** (174) TE Tulsa (from Green Bay in draft trade-up)
- 6b TO GREEN BAY in draft trade-up (179)
- 7a TO WASHINGTON in draft trade-up (217)
- 7b TO GREEN BAY in draft trade-up (218) (from Jacksonville for G Justin Smiley)
- 7c Frank Kearse (231) DT Alabama A&M (from Green Bay in draft trade-up)
- 7d **Jimmy Wilson** (235) CB Montana (compensatory pick from NFL)

- 1 Ryan Tannehill (8) QB Texas A&M 2 Jonathan Martin (42) T Stanford 3a Olivier Vernon (72) DE Miami (Fla.)
- 3a **Olivier Vernon** (72) DE Miami (Fia., 3b TO SAN DIEGO in draft trade-down (73)
- (from Chicago in WR Brandon Marshall trade)
  3c Michael Egnew (78) TE Missouri
- c Michael Egnew (78) TE Missou (from San Diego in draft trade-down)
- 4a Lamar Miller (97) RB Miami (Fla.) (from San Francisco in draft trade-up)
- 4b TO SAN FRANCISCO in draft trade-up (103) 5a TO TENNESSEE in draft trade-down (145)
- 5b **Josh Kaddu** (155) LB Oregon (from Tennessee in draft trade-down)
- 6a TO NEW ORLEANS in Reggie Bush trade (179) 6b B.J. Cunningham (183) WR Michigan State
- 6c TO New Oders in Province Brade and (196)
- (from New Orleans in Reggie Bush trade)
  7a **Kheeston Randall** (215) DT Texas
- 7b **Rishard Matthews** (227) WR Nevada (from Tennessee in draft trade-down)

### 2013

- 1a **Dion Jordan** (3) DE Oregon (from Oakland in draft trade-up)
- 1b TO OAKLAND in draft trade-up (12)
- 2a TO OAKLAND in draft trade-up (42) 2b **Jamar Taylor** (54) CB Boise State
- (from Indianapolis in CB Vontae Davis trade)
  3a Dallas Thomas (77) G/T Tennessee
- 3b TO NEW ORLEANS in draft trade down (82) (from Chicago in WR Brandon Marshall trade)
- 3c Will Davis (93) CB Utah State (from Green Bay in draft trade-up)
- 4a **Jelani Jenkins** (104) LB Florida 4b **Dion Sims** (106) TE Michigan St. (from New Orleans in draft trade-down)
- 4c TO GREEN BAY in draft trade-up (109) (from New Orleans in draft trade-down)
- 4b TO CLEVELAND in Davone Bess trade (111)
- 5a TO GREEN BAY in draft trade-up (146) 5b **Mike Gillislee** (164) RB Florida
- (from Cleveland in Davone Bess trade)

  5b Caleb Sturgis (166) K Florida
- (compensatory pick from NFL)

  6 TO SAN FRANCISCO in 2012 draft trade-up (180)
- 7a TO CLEVELAND in Davone Bess trade (217)
- 7b TO GREEN BAY in draft trade-up (224) (from Dallas for G/C Ryan Cook)
- 7c **Don Jones** (250) S Arkansas St. (compensatory pick from NFL)

#### 2014

- 1 Ja'Wuan James (19) T Tennessee
- 2a TO SAN DIEGO in draft trade down (50)
- 2b TO SAN FRANCISCO in draft trade down (57) (from San Diego in draft trade down)

- 2c Jarvis Landry (63) WR Louisiana State (from San Francisco in draft trade-down)
- 3a Billy Turner (67) G North Dakota St. (from Oakland in draft trade-up)
- 3b TO OAKLAND in draft trade-up (81)
- 4a TO OAKLAND in draft trade-up (116)
- 4b Walt Aikens (125) CB Liberty (from San Diego in draft trade-down)
- 5a x-Arthur Lynch (155) TE Georgia
- 5b **Jordan Tripp** (171) LB Montana (from San Francisco in draft trade-down)
- Matt Hazel (190) WR Coastal Carolina
  Terrence Fede (234) DE Marist College
  - x Injured Reserve in '14

#### 2015

- DeVante Parker (14) WR Louisville
- 2a TO PHILADELPHIA in draft trade-down (47) 2b **Jordan Phillips** (52) DT Oklahoma
- 3 TO NEW ORLEANS in WR Kenny Stills trade (78)
- 4 Jamil Douglas (114) G Arizona State
- 5a **Bobby McCain** (145) CB Memphis (from Philadelphia in draft trade-down)
- 5b **Jay Ajayi** (149) RB Boise State (from Minnesota in WR Mike Wallace trade)
- 5c Cedric Thompson (150) S Minnesota 5d **Tony Lippett** (156) CB Michigan Sta
- Tony Lippett (156) CB Michigan State (from Philadelphia in draft trade-down)
   TO PHILADELPHIA in draft trade down (191)
- 7a TO BALTIMORE for T Bryant McKinnie (231)
- 7b TO MINNESOTA in WR Mike Wallace trade (232) (from San Francisco for T Jonathan Martin)

#### 2016

- 1a TO PHILADELPHIA in Alonso/Maxwell trade (8)
- 1b Laremy Tunsil (13) G/T Mississippi (from Philadelphia in Alonso/Maxwell trade)
- 2a **Xavien Howard** (38) CB Baylor (from Baltimore in draft trade-up)
- 2b TO BALTIMORE in draft trade-up (42) Ba **Kenyan Drake** (73) RB Alabama
- 3b **Leonte Carroo** (86) WR Rutgers (from Minnesota in draft trade-up)
- 4 TO BALTIMORE in draft trade-up (107) 5 TO NEW ENGLAND in draft trade-down (147)
- 6a TO MINNESOTA in draft trade-down (147)
- 6b **Jakeem Grant** (186) WR Texas Tech (from Minnesota in draft trade-up)
- 6c TO MINNESOTA in draft trade-up (196) (from New England in draft trade-down)
- 6d **Jordan Lucas** (204) CB Penn State (from New England in draft trade-down)
- 7a **Brandon Doughty** (223) QB Western Kentucky (from Cleveland in Jamar Taylor trade)
- (from Cleveland in Jamar Taylor trade)
  7a TO MINNESOTA in draft trade-up (227)
- (from Baltimore for CB Will Davis)
  7c Thomas Duarte (231) TE UCLA
- 7d TO CLEVELAND in Jamar Taylor trade (250) (from New England in draft trade-down)

- 1 Charles Harris (22) DE Missouri
- 2 Raekwon McMillan (54) LB Ohio State
- 3a TO MINNESOTA in 2016 draft trade-up (86) 3b Cordrea Tankersley (97) CB Clemson
- 3b Cordrea Tankersley (97) CB Clemson (compensatory pick from NFL)
  - (compensatory pick from NFL)
    TO MINNESOTA in 2016 draft trade-up (128)
- 5a Isaac Asiata (164) G Utah (from Philadephia in 2017 draft trade-up)

- 5b TO PHILADELPHIA in 2017 draft trade-up (166)
- 5c Davon Godchaux (178) DT LSU (compensatory pick from NFL)
- 5d TO PHILADELPHIA in 2017 draft trade-up (184) (compensatory pick from NFL)
- 6a Vincent Taylor (194) DT Oklahoma State

(from Philadephia in 2017 draft trade-up)

6b TO L.A. RAMS in DT William Hayes trade (206)

7a TO TAMPA BAY in 2017 draft trade-down (223) (from L.A. Rams in DT William Hayes trade)

7b Isaiah Ford (237) WR Virginia Tech

7c TO JACKSONVILLE in TE Julius Thomas trade (240)

# FIRST-ROUND BY POSITION

	TOP	ALL
POSITION	NO.	FIRST ROUND
Offensive Line	13#	11
Defensive Line	11	11
Running Back	8*	7
Defensive Back	5	6
Wide Receiver	6*	5
Linebacker	4##	4
Quarterback	4*	4
Tight End	1*	0
Kičker/Punter	0	0

<sup>\*</sup> Includes one selection in second round # Includes two selections in second round and one in third round ## Includes two selections in second round

# **ALL-TIME DRAFT BY POSITION**

POSITION	NO.
Offensive Line	113
Defensive Line	99
Defensive Back	96
Linebacker	82
Running Back	80
Wide Receiver	65
Tight End	40
Quarterback	29
Kicker	8
Punter	4

# **ALL-TIME TRADES**

## 1966

- 1/15 LB Ron Caveness to Houston for rights to QB Billy Anderson (1965 redshirt draftee of Houston)
  7/3 13th (318th overall) round pick in 1967 to Buffalo for QB George Wilson, Jr.
- 8/30 RB Jack Spikes to Buffalo for 5th (129th overall) round pick in 1967
- 11/10 3rd (58th overall) and 5th (110th overall) round picks in 1967 to Denver for RB Cookie Gilchrist
- 11/10 DT Jerry Oliver to Denver for 12th (295th overall) round pick in 1967
- 11/10 8th (186th overall) round pick in 1967 to Oakland for TE Bill Cronin

## 1967

- 4/4 T Nick DeFelice to N.Y. Jets for C Mike Hudock
   5/4 TE Bill Cronin to Denver for DT Ray Jacobs
- 6/27 DE Earl Faison, RB Cookie Gilchrist, G Earnie Park and QB George Wilson, Jr., to Denver for RB Abner Haynes, LB Jerry Hopkins, DE

- Danny La Rose and 6th (142nd overall) round pick in 1968
- 7/25 4th (91st overall) round pick in 1968 to Denver for LB John Bramlett
- 9/5 TE Dave Kocourek to Oakland for 8th (217th overall) round pick in 1968
- 9/26 8th (200th overall) round pick in 1968 to N.Y. Jets for QB Archie Roberts
- 12/3 OB Jon Brittenum to San Diego for 3rd (73rd overall) round pick in 1968
- 12/27 QB John Stofa to Cincinnati for 1st (27th overall) and 2nd (54th overall) round picks in 1968
- 12/27 QB Billy Anderson to Houston for 9th (240th overall) round pick in 1968

- 8/19 LB Tom Erlandson to San Diego for 7th (174th overall) round pick in 1969
- 8/21 WR John Roderick to Oakland for 5th (128th overall) round pick in 1969

- 3/24 LB John Bramlett, QB Kim Hammond and 5th (107th overall) round pick in 1970 to Boston for LB Nick Buoniconti
- 7/2 CB Mack Lamb to San Diego for G Larry Little

## 1970

- 1/27 1st (3rd overall) round pick in 1970 to Cleveland for WR Paul Warfield
- 4/13 1st (22nd overall) round pick in 1971 to Baltimore as compensation for Head Coach Don Shula
- 5/1 CB Dick Westmoreland to Minnesota for G Bookie Bolin
- 5/1 S Tom Beier to San Francisco for T/C Lance Olssen
- 5/18 WR Jack Clancy to Green Bay as compensation for TE Marv Fleming
- 8th (203rd overall) round pick in 1971 to 8/31 Pittsburgh for C Bob DeMarco
- 9/15 5th (126th overall) round pick in 1971 to Pittsburgh for WR Willie Richardson

# 1971

- 9/1 2nd (51st overall) round pick in 1972 to Cleveland for LB Bob Matheson
- 9/8 C Carl Mauck to San Diego for DT Tony Liscio and 4th (91st overall) round pick in 1972
- 11/23 QB John Stofa to Denver for 7th (161st overall) round pick in 1972
- 11/23 10th (259th overall) round pick in 1972 to Houston for DE Russell Price

## 1972

- 6/7 LB Dale Farley to Buffalo for DT Jim Dunaway 6/7 1st (26th overall) round pick in 1973 to Buffalo for WR Marlin Briscoe
- DT Frank Cornish to Buffalo for G/C Howard 8/22 Kindig and 5th (111th overall) round pick in 1973
- 8/28 T Wayne Mass to New England for 7th (160th overall) round pick in 1973
- 9/26 C Bob DeMarco to Cleveland for 7th (178th overall) round pick in 1973
- 9/26 G/C Bill Griffin to New England for 7th (163rd overall) round pick in 1973

### 1973

- 8/10 CB Dave McCurry to Chicago for 9th (212th overall) round pick in 1974
- 8/22 QB Jim Del Gaizo to Green Bay for 2nd (38th overall) round pick in 1974 and 2nd (36th overall) round pick in 1975
- DT Mike Kadish to Buffalo for C/G Irv Goode 8/27
- K Jeff White to New Orleans for 7th (164th 8/29 overall) round pick in 1974
- 5/10 WR Otto Stowe to Dallas for WR Ron Sellers and 2nd (47th overall) round pick in 1974
- 10/2 RB Hubert Ginn to Baltimore for FB Don Nottingham and 6th (136th overall) round pick in 1974

## 1974

- QB Joe Theismann to Washington for 1st 1/25 (17th overall) round pick in 1976
- DT Larry Woods to N.Y Jets for 6th (143rd 8/7 overall) round pick in 1975

- 8/9 WR Charley Wade to Chicago for 10th (239th overall) round pick in 1975
- 8/17 RB Ed Jenkins to N.Y. Giants for 14th (338th overall) round pick in 1975
- G/C Howard Kindig to Washington for 10th (256th overall) round pick in 1975 8/21
- 8/28 6th (143rd overall) round pick in 1975 to N.Y. Jets for T John Mooring
- WR Bo Rather to Chicago for 3rd (71st overall) 9/10 round pick in 1977

## 1975

- 1/28 CB Henry Stuckey to N.Y. Giants for 5th (106th overall) round pick in 1975
- 1/30 Rights to DE Karl Lorch to Washington for 10th (281st overall) round pick in 1976
- 5/6 WR Marlin Briscoe and RB Hubert Ginn to St. Louis for RB Donny Anderson and compensation for TE Jim McFarland
- 7/9 4th (111th overall) round pick in 1976 to Philadelphia for FB Norm Bulaich
- 7/23 LB Bruce Bannon to San Diego for DE Pete Lazetich
- 9/7 LB Larry Ball and 5th (145th overall) round pick in 1976 to Detroit for 4th (96th overall) round pick in 1976
- 9/9 WR Mel Baker to New Orleans for 7th (185th overall) round pick in 1976

## 1976

- 4/6 LB Rodrigo Barnes to St. Louis for 12th (341st
- overall) round pick in 1976 Compensation for signing FB Larry Csonka to 4/6 N.Y. Giants for 3rd (64th overall) round pick in 1978 and 3rd (63rd overall) round pick in 1979
- 4/8 Compensation for signing WR Paul Warfield to Cleveland for 4th (93rd overall) and 7th (178th overall) round picks in 1978
- Compensation for signing RB Jim Kiick to 4/10 Denver for 12th (333rd overall) round pick in 1978 and 8th (215th overall) round pick in 1979
- RB Mercury Morris to San Diego for a 3rd (71st overall) round pick in 1977 8/24
- S Jake Scott and 4th (97th overall) round pick 8/24 in 1977 to Washington for S Bryant Salter
- 6th (153rd overall) round pick in 1977 to N.Y. 9/2
- Giants for LB Andy Selfridge 3rd (70th overall) round pick in 1977 to 9/21 Houston for CB Ken Ellis

## 1977

- Rights to LB Ray Nettles to Tampa Bay for 5th 1/21 (113th overall) round pick in 1977
- 6th round pick in 1977 to Tampa Bay for WR 2/7 Barry Smith and T Randy Young
- 11th (310st overall) round pick in 1978 to 7/20 Seattle for DT Carl Barisich
- 8/8 T Darryl Carlton to Tampa Bay for T Mike Current and 5th (133rd overall) round pick in 1978
- 5th round pick (133rd overall) in 1978 to Tampa Bay for T Steve Young 8/30
- 9/5 CB Jeris White to Tampa Bay for 5th (111th overall) round pick in 1978

## 1978

4/17 S Vern Roberson, WR Freddie Solomon and 1st (24th overall) and 5th (133rd overall) round picks in 1978 to San Francisco for RB Delvin Williams

- 5/11 TE Jim Mandich to Washington for 8th (206th overall) round pick in 1979 and 8th (214th overall) round pick in 1980
- 7/5 8th (217th overall) round pick in 1979 to Tampa Bay for DE Council Rudolph
- 8/28 T Karl Baldischwiler to Detroit for 10th (258th overall) round pick in 1979
- 10/10 RB Benny Malone and 5th (132nd overall) round pick in 1980 to Washington for FB Jim Braxton and 3rd (80th overall) round pick in 1979

- 3/22 3rd (80th overall) round pick in 1979 to Oakland for S Neal Colzie
- 4/18 3rd (79th overall) round pick in 1979 to Atlanta for LB Ralph Ortega
- 8/21 DE Randy Crowder to Tampa Bay for 3rd (61st overall) pick in 1979
- 8/21 CB Charles Cornelius to San Francisco for 11th (297th overall) round pick in 1980
- 8/27 FB Leroy Harris to Philadel phia for 5th (138th overall) round pick in 1981

## 1980

- 8/25 RB Gary Davis and CB Norris Thomas to Tampa Bay for FB Jimmy DuBose and 2nd (44th overall) round pick in 1981
- 8/28 QB Guy Benjamin to New Orleans for 4th (84th overall) round pick in 1981
- 9/24 C Jim Langer to Minnesota for 6th (154th overall) round pick in 1981 and 5th (120th overall) round pick in 1982

## 1981

- 4/28 2nd (43rd overall) and 3rd (69th overall) round picks in 1981 and 2nd (44th overall) round pick in 1982 to Los Angeles for LB Bob Brudzinski and 2nd (56th overall) round pick in 1981
- 7/13 LB Steve Towle to Detroit for 9th (239th overall) round pick in 1982
- 7/22 4th (111th overall) round pick in 1983 to Los Angeles for RB Eddie Hill
- 8/18 FB Steve Howell to Philadelphia for 10th (271st overall) round pick in 1982
- 8/31 P George Roberts to San Diego for 6th (161st overall) round pick in 1982

## 1983

- 4/26 3rd (81st overall) and 5th (139th overall) round picks in 1983 to Houston for 3rd (76th overall) round pick in 1983
- 8/15 5th (139th overall) round pick in 1985 to Denver for LB Larry Evans
- 8/29 P Tom Orosz to San Francisco for 12th (333rd overall) round pick in 1984

## 1984

- 2/21 QB David Woodley to Pittsburgh for 3rd (79th overall) round pick in 1984
- 3/6 C Mark Dennard to Philadelphia for 3rd (65th overall) round pick in 1985
- 3/27 WR Duriel Harris to Cleveland for 4th (91st overall) round pick in 1985
- 5/1 1st (26th overall) round pick and 3rd (79th and 84th overall) round picks in 1984 to Buffalo for 1st (14th overall) round pick in 1984
- 8/27 CB Gerald Small to Atlanta for T Ronnie Lee and 6th (145th overall) round pick in 1985

9/22 2nd (55th overall) round pick in 1985 to San Diego for FB Pete Johnson

### 1985

- 5/7 Conditional pick in 1986 to Cincinnati for QB Bryan Clark
- 8/15 Rights to WR Anthony Carter to Minnesota for LB Robin Sendlein and 2nd (40th overall) round pick in 1986
- 10/9 1st (25th overall) and 2nd (40th overall) round picks in 1986 to Tampa Bay for LB Hugh Green

## 1987

- 4/28 1st (14th overall) round pick in 1987 to Minnesota for 1st (16th overall) and 5th (128th overall) round picks in 1987
- 4/28 3rd (70th overall) and 5th (156th overall) round picks in 1987 to St. Louis for 2nd (56th overall) round pick in 1987
- 4/28 5th (128th overall) round pick in 1987 to Kansas City for 5th (132nd overall) and 8th (212nd overall) round picks in 1987
- 8/20 G/C Larry Lee to Denver for 8th (220th overall) round pick in 1988
- 10/20 T Greg Koch to Minnesota for 6th (156th overall) round pick in 1988 and 10th (275th overall) round pick in 1989

## 1989

- 4/23 2nd (36th overall) and 3rd (65th overall) round picks in 1989 to Chicago for 1st round pick (25th overall) in 1989
- 8/6 5th (120th overall) round pick in 1990 to Dallas for QB Scott Secules

## 1990

- 4/22 10th (262nd overall) round pick in 1990 and 4th (103rd overall) round pick in 1991 to Washington for 5th (137th overall) round pick in 1990
- 4/23 7th (178th overall) round pick in 1990 to Cleveland for 5th (113th overall) round pick in 1991
- 4/23 11th (289th overall) round pick in 1990 and 2nd (60th overall) round pick in 1991 to San Francisco for CB Tim McKyer
- 9/3 12th (331st overall) round pick in 1991 to Atlanta for NT Shawn Lee

## 1991

- 1/31 LB Eric Kumerow to Chicago for CB Vestee Jackson
- 4/1 3rd (79th overall) round pick in 1991 to Houston for LB John Grimsley
- 4/21 CB Tim McKyer to Atlanta for 3rd (60th overall) and 12th (331st overall) round picks in 1991
- 4/22 5th (135th overall) and 6th (163rd overall) round picks in 1991 to Green Bay for 5th (121st overall) in 1991
- 9/3 WR Randal Hill to Phoenix for 1st (seventh overall) round pick in 1992

- 4/27 7th (182nd overall) round pick in 1992 to Atlanta for 7th (185th overall) and 12th (328th overall) round picks in 1992
- 4/27 7th (185th overall) round pick in 1992 to L.A. Raiders for 7th (191st overall) and 11th (296th overall) round picks in 1992
- 5/26 RB Sammie Smith to Denver for RB Bobby Humphrey

4/1 2nd (52nd overall) round pick in 1993 and 3rd (88th overall) round pick in 1994 to New England for WR Irving Fryar

7/13 G Ğene Williams to Čleveland for 4th (110th overall) round pick in 1994

#### 1994

3/24 WR Tony Martin to San Diego for 4th (113th overall) round pick in 1994

4/24 1st (16th overall) round pick in 1994 to Green Bay for 1st (20th overall) and 3rd (89th overall) round picks in 1994

4/24 3rd (89th overall), 4th (115th overall) and 4th (121st overall) round picks in 1994 to Arizona for 2nd (65th overall) round pick in 1994

## 1995

- 3/21 WR Mark Ingram to Green Bay for 4th (116th overall) round pick in 1995
- 3/29 TE Keith Jackson and 4th (116th overall) round pick to Green Bay for 2nd (53rd overall) round pick in 1995
- 4/3 CB Terrell Buckley from Green Bay for past considerations
- 4/4 2nd (56th overall) round pick and 3rd (87th overall) round pick in 1995 to Chicago for DE Trace Armstrong
- 8/27 TE Pete Mitchell to Jacksonville for WR Mike Williams

## 1996

- 3/4 5th (145th overall) round pick in 1997 to N.Y. Jets for T James Brown
- 4/20 2nd (49th overall) round pick in 1996 to Dallas for 2nd (60th overall) and 4th (99th overall) round picks in 1996
- 4/20 2nd (60th overall) and 4th (99th overall) round picks in 1996 to Jacksonville for 3rd (79th overall), 4th (98th and 134th overall) and 5th (150th overall) round picks in 1996
- 4/21 4th (98th overall) round pick in 1996 and 7th (214th overall) round pick in 1997 to Kansas City for 4th (113th and 125th overall) round picks in 1996
- 8/19 RB Terry Kirby to San Francisco for 4th (123rd overall) round pick in 1997
- 8/21 K Pete Stoyanovich to Kansas City for 5th (149th overall) round pick in 1997
- 10/1 T Billy Milner to St. Louis for TE Troy Drayton

## 1997

- 4/20 4th (112th overall) round pick in 1997 to St. Louis for 4th (121st overall) and 6th (170th and 173rd overall) round picks in 1997
- 4/20 4th (123rd overall) round pick in 1997 to Oakland for 5th (157th overall), 6th (166th overall) and 7th (203rd overall) round picks in 1997
- 8/24 Conditional draft choice in 1998 to Green Bay for WR Qadry Ismail

## 1998

4/16 1st (23rd overall) round pick in 2000 to Carolina for 2nd (44th overall) round pick in 1998

4/18 1st (19th overall) round pick in 1998 to Green Bay for 1st (29th overall) and 2nd (60th overall) round picks in 1998

- 4/18 2nd (60th overall) round pick in 1998 to Detroit for 3rd (79th overall), 5th (143rd overall) and 6th (172nd overall) round picks in 1998
- 4/19 4th (112th overall) and 5th (142nd overall) round picks in 1998 to Philadelphia for 4th (102nd overall) round pick in 1998

## 1999

- 2/12 7th (231st overall) round pick in 1999 to N.Y. Giants for RB Tyrone Wheatley
- 3/1 5th (157th overall) round pick in 1999 to San Francisco for G Kevin Gogan
- 4/17 1st (24th overall) round pick in 1999 to San Francisco for 1st (27th overall) and 5th (134th overall) round picks in 1999
- 4/17 1st (27th overall) round pick in 1999 to Detroit for 2nd (39th overall), 3rd (70th overall) and 5th (142nd overall) round picks in 1999
- 5th (142nd overall) round picks in 1999 4/17 2nd (54th overall) and 3rd (84th overall) round picks in 1999 and 6th round pick (188th overall) in 2000 to Kansas City for 2nd (43rd overall) round pick in 1999
- 4/17 3rd (70th overall) round pick in 1999 to Detroit for 3rd (72nd overall) and 7th (232nd overall) round picks in 1999
- 9/4 DT Barron Tanner to Washington for a 6th (177th overall) round draft pick
- 9/6 7th (230th overall) round pick in 2000 to San Francisco for QB Jim Druckenmiller
- 9/21 RB John Avery to Denver for WR Marcus Nash10/19 RB Karim Abdul-Jabbar to Cleveland for 6th (167th overall) round pick in 2000

## 2000

- 3/9 7th (224th overall) round pick in 2001 to Washington for P Matt Turk
- 4/16 P Brent Bartholomew to Chicago for 7th (232nd overall) round pick in 2000 and 7th (208th overall) round pick in 2001
- 8/22 WR Nate Jacquet to San Diego for 6th (164th overall) round pick in 2001
- 8/22 7th (237th overall) round pick in 2002 to Dallas for WR Jeff Ogden
- 10/2 7th (208th overall) round pick in 2001 to Chicago for TE Alonzo Mayes

## 2001

- 4/21 2nd (56th overall) and 4th (122nd overall) round picks in 2001 to Dallas for 2nd (52nd overall) round pick in 2001
- 4/21 2nd (59th overall) round pick in 2002 to Philadelphia for 3rd (88th overall) and 6th (187th overall) round picks in 2001
- 8/22 6th (199th overall) round pick in 2002 and 6th (191st overall) round pick in 2003 to Chicago for QB Cade McNown and 7th (241st overall) round pick in 2002

- 3/8 1st (25th overall) and 4th (125th overall) round picks in 2002 and 1st (18th overall) round pick in 2003 to New Orleans for RB Ricky Williams and 4th (114th overall) round pick in 2002
- 3/12 RB J.J. Johnson to Cleveland for conditional 7th round pick in 2004
- 6/13 QB Cade McNown to San Francisco for conditional 7th round pick in 2003
- 7/19 DE Al Wallace and 4th (119th overall) round pick in 2003 to Carolina for DE Jay Williams

- 8/20 T Cornell Green to Tampa Bay for 7th (247th overall) round pick in 2003
- 8/22 7th (232nd overall) round pick in 2003 to Washington for QB Sage Rosenfels

- 4/16 5th (154th overall) round pick in 2004 to San Diego for LB Junior Seau
- 4/25 2nd round pick in 2004 to New England for 3rd (78th overall) round pick in 2003
- 4/27 7th (226th and 247th overall) round picks in 2003 to Carolina for 6th (181st overall) round pick in 2003
- 5/27 LB Derrick Rodgers to New Orleans for a 7th (219th overall) round pick in 2004
- 8/25 S Scott McGarrahan to Green Bay for conditional 7th round draft choice in 2006

## 2004

- 3/3 2nd (35th overall) round pick in 2005 to Philadelphia for QB A.J. Feeley
- 3/18 Cornerback Jamar Fletcher and a 6th (177th overall) round pick in 2005 to San Diego for WR David Boston
- 4/24 1st (20th overall) and 4th (119th overall) round picks in 2004 to Minnesota for 1st (19th overall) round pick in 2004
- 4/24 3rd (87th overall) round pick to Green Bay for 4th (102nd overall) and 5th (153rd overall) picks in 2004
- 4/25 5th (153rd overall) round pick in 2004 to Baltimore for 5th (160th overall) and 7th (222nd overall) picks in 2004
- 4/25 6th (186th overall) and 7th (219th overall) round picks in 2004 to Atlanta for 6th (174th overall) round pick in 2004
- 8/23 DE Adewale Ögunleye to Chicago for WR Marty Booker and a 3rd (70th overall) round pick in 2005
- 9/5 G Brad Bedell to Green Bay for a 7th (212th overall) round pick in 2006
- 9/9 3rd (66th overall) round pick in 2005 to St. Louis for RB Lamar Gordon

## 2005

- 4/23 CB Patrick Surtain and a 5th (138th overall) round pick in 2005 to Kansas City for 2nd (46th overall) and 5th (162nd overall) round picks in 2005
- 8/4 DE Ronald Flemons to Seattle for CB Kris Richard
- 8/29 LB Brendon Ayanbadejo to Chicago for TE John Owens and a 7th (233rd overall) round pick in 2006
- 10/11 RB Jesse Chatman to New Orleans for a conditional draft choice.
- 10/18 QB A.J. Feeley and a 6th (188th overall) round pick in 2006 to San Diego for QB Cleo Lemon

### 2006

- 3/15 2nd (51st overall) round pick in 2006 to Minnesota for QB Daunte Culpepper
- 5/12 5th (145th overall) round pick in 2007 Detroit for QB Joey Harrington

#### 2007

3/5 WR Wes Welker to New England for 2nd

- (60th overall) and 7th (238th overall) round picks in 2007
- 4/3 K Olindo Mare to New Orleans for a 6th (199th overall) round pick in 2007
- 6/6 Sth (136th overall) round pick in 2008 to Kansas City for QB Trent Green
- 10/16 WR Chris Chambers to San Diego for a 2nd (57th overall) round pick in 2008

### 2008

- 2/29 6th (167th overall) round pick in 2008 and a 6th (197th overall) round pick in 2009 to Dallas for DT Jason Ferguson and a 6th (195th overall) round pick in 2008
- 4/26 4th (100th overall) round pick in 2008 to Dallas for LB Akin Ayodele and TE Anthony Fasano
- 4/26 RB Lorenzo Booker to Philadelphia for a 4th (115th overall) round pick in 2008
- 4/27 3rd (64th overall) round pick in 2008 to Detroit for 3rd (66th overall) and 6th (176th overall) round picks in 2008
- 4/27 4th (115th overall) and 7th (208th overall) round picks in 2008 to Chicago for 4th (110th overall) round pick in 2008
- 7/20 DE Jason Taylor to Washington for 2nd (44th overall) round pick in 2009 and 7th (174) round pick in 2010
- 8/20 CB Travis Daniels to Cleveland for 7th (214th overall) round pick in 2009
- 8/29 QB Josh McCown to Carolina for 7th (237th overall) round pick in 2009

### 2009

- 3/20 7th (232nd overall) round pick in 2009 to Jacksonville for DE Tony McDaniel
- 3/23 C Samson Satele and 4th (126th overall) round pick in 2009 for 4th (108th overall) and 6th (181st overall) round picks in 2009
- 4/25 2nd (56th overall) round pick in 2009 to Indianapolis for 2nd (61st overall) and 5th (165th overall) round picks
- 4/25 7th (237th overall) round pick in 2009 to Kansas City for 7th (212th overall) round pick in 2010
- 8/23 G Andy Alleman and G Ike Ndukwe to Kansas City for 6th (173rd overall) round pick in 2010
- 9/29 5th (142nd overall) round pick in 2010 to Kansas City for QB Tyler Thigpen

- 4/14 2nd (43rd overall) round pick in 2010 and 2nd (46th overall) round pick in 2011 to Denver for WR Brandon Marshall
- 4/16 WR Ted Ginn, Jr. to San Francisco for 5th (145th overall) round pick in 2010
- 4/22 1st (12th overall), 4th (110th overall) and 6th (173rd overall) round picks to San Diego for 1st (28th overall), 2nd (40th overall), 4th (126th overall) round picks in 2010 and LB Tim Dobbins
- 4/24 4th (126th overall) and 6th (179th overall) round picks in 2010 to Dallas for 4th (119th overall) round pick in 2010
- 4/24 6th (174th overall) and 7th (219th overall) round picks in 2010 to Washington for 5th (163rd overall) round pick in 2010
- 5/25 G Justin Smiley to Jacksonville for a 7th (218th overall) round pick in 2011

- 8/26 WR Greg Camarillo to Minnesota for CB Benny Sapp
- 9/4 Conditional draft choice in 2011 to Dallas for G/T Pat McQuistan

- 4/29 3rd (79th overall), 5th (146th overall) and 7th (217th overall) round picks in 2011 to Washington for 2nd (62nd overall) round pick in 2011
- 4/30 6th (179th overall) and 7th (218th overall) round picks in 2011 to Green Bay for 6th (174th overall) and 7th (231st overall) round picks in 2011
- 7/29 S Jonathon Amaya and 6th (179th overall) round pick in 2012 to New Orleans for RB Reggie Bush and 6th (196th overall) round pick in 2012

## 2012

- 3/13 WR Brandon Marshall to Chicago for 3rd (73rd overall) round pick in 2012 and 3rd round pick (82nd overall) in 2013
- 4/27 3rd (73rd overall) round pick in 2012 to San Diego for 3rd (78th overall) and 6th (183rd overall) round picks in 2012
- 4/28 4th (103rd overall) and 6th (196th overall) round picks in 2012 and 6th round pick in 2013 to San Francisco for 4th (97th overall) round pick in 2012
- 4/28 5th (145th overall) round pick in 2012 to Tennessee for 5th (155th overall) and 7th (227th overall) round picks in 2012
- 8/26 CB Vontae Davis to Indianapolis for 2nd (54th overall) and conditional round picks in 2013
- 8/31 G/C Ryan Cook to Dallas for 6th (224th overall) round pick in 2013

### 2013

- 4/25 1st (12th overall) and 2nd (42nd overall) round picks in 2013 to Oakland for 1st (3rd overall) round pick in 2013
- 4/26 WR Davone Bess, 4th (111th overall) and 7th (217th overall) round picks in 2013 to Cleveland for 4th (104th overall) and 5th (164th overall) round picks in 2013
- 4/26 3rd (82nd overall) round pick in 2013 to New Orleans for 4th (106th and 109th overall) round picks in 2013
- 4/26 4th (109th and 146th overall) and 7th (224th overall) round picks to Green Bay for 3rd (93rd overall)
- 10/22 7th (232nd overall) round pick in 2015 to Baltimore for T Bryant Mckinnie

## 2014

4/25 T Jonathan Martin to San Francisco for 7th (231st overall) round pick in 2015

- 5/9 2nd (50th overall) round pick in 2014 to San Diego for 2nd (57th overall) and 4th (125th overall) round picks in 2014
- 5/9 2nd (57th overall) round pick in 2014 to San Francisco for 2nd (63rd overall) and 5th (171st overall) round picks in 2014
- 5/9 3rd (81st overall) and 4th (116th overall) round picks in 2014 to Oakland for 3rd (67th overall) round pick in 2014

## 2015

- 3/13 WR Mike Wallace and 7th (232nd overall) round pick in 2015 to Minnesota for 5th (149th overall) round pick in 2015
- 3/13 LB Dannell Ellerbe and 3rd (78th overall) round pick in 2015 to New Orleans for WR Kenny Stills
- 5/1 2nd (47th overall) and 6th (191st overall) round picks in 2015 to Philadelphia for 2nd (52nd overall) and 5th (145th and 156th) round picks in 2015
- 9/21 CB Will Davis to Baltimore for 7th (231st overall) round pick in 2016

### 2016

- 3/9 1st (8th overall) round pick in 2016 to Philadelphia for LB Kiko Alonso, CB Byron Maxwell and 1st (13th overall) round pick in 2016
- 4/29 2nd (42nd overall) and 4th (107th overall) round picks in 2016 to Baltimore for 2nd (38th overall) round pick in 2016
- 4/29 6th (186th overall) round pick in 2016 and 3rd and 4th round picks in 2017 to Minnesota for 3rd (86th overall) round pick in 2016
- 4/30 5th (147th overall) round pick in 2016 to New England for 6th (196th and 204th) and 7th (250th overall) round picks in 2016
- 4/30 6th (196th overall) and 7th (227th overall) round picks in 2016 to Minnesota for 6th (186th overall) round pick in 2016
- 4/30 CB Jamar Taylor and 7th (250th overall) round pick in 2016 to Cleveland for 7th (227th overall) round pick in 2016

- 3/9 7th (240th overall) round pick in 2017 to Jacksonville for TE Julius Thomas
- 3/9 T Branden Albert to Jacksonville for 7th round pick in 2018
- 3/10 6th (206th overall) round pick in 2017 to L.A. Rams for DE William Hayes and 7th (223rd overall) round pick in 2017
- 4/29 5th (166th and 184th overall) round picks in 2017 to Philadelphia for 5th (164th overall) and 6th (194th overall) round picks in 2017
- 4/29 7th (223rd overall) round pick in 2017 to Tampa Bay for 7th (237th overall) round pick in 2017 and 7th round pick in 2018

# PLAN B FREE AGENCY

(Boldface indicates made active roster)

#### 1989

PLAYERS LEFT UNPROTECTED (25): FB Woody Bennett, S Glenn Blackwood, S Bud Brown, LB Bob Brudzinski, FB Tony Burse, G/C Chris Conlin, RB Joe Cribbs, LB Tony Furjanic, T Jon Giesler, LB Hugh Green, TE Bruce Hardy, S Liffort Hobley, QB Ron Jaworski, TE Dan Johnson, LB Larry Kolic, NT Mike Lambrecht, CB Don McNeal, LB Scott Nicolas, CB Bruce Plummer, DE Chris Scott, LB Jackie Shipp, FB Chad Stark, C Dwight Stephenson, WR Jimmy Teal and CB Reyna Thompson.

## PLAYERS SIGNED (11):

LB Dave Ahrens – signed on March 23 (from Detroit)
LB Greg Clark – signed on March 15 (from Chicago)
S Steve Gage – signed on February 13 (from Washington)
CB Ernest Gibson – signed on February 16 (from New England)
LB E.J. Junior – signed on February 25 (from Phoenix)
FB Marc Logan – signed on February 16 (from Cincinnati)
TE Jeff Markland – signed on April 1 (from Pittsburgh)
OB Brent Pease – signed on March 20 (from Houston)
RB Eric Starr – signed on March 31 (from Chicago)
DE Don Thorp – signed on April 1 (from Kansas City)
CB Bobby Watkins – signed on March 30 (from Detroit)

## PLAYERS LOST (6):

FB Tony Burse – signed on April 1 (by Seattle)
OB Ron Jaworski – signed on April 1 (by Kansas City)
NT Mike Lambrecht – signed on March 15 (by N.Y. Giants)
CB Bruce Plummer – signed on March 31 (by Indianapolis)
LB Jackie Shipp – signed on March 21 (by L.A. Raiders)
CB Reyna Thompson – signed on March 30 (by N.Y Giants)

## 1990

PLAYERS LEFT UNPROTECTED (19): LB Dave Ahrens, LB Dana Batiste, FB Tom Brown, LB Bob Brudzinski, T Louis Cheek, LB Greg Clark, DE Jackie Cline, CB Ernest Gibson, T Jon Giesler, LB Hugh Green, RB Lorenzo Hampton, TE Bruce Hardy, G Greg Johnson, CB William Judson, LB Barry Krauss, T Ronnie Lee, CB Don McNeal, QB Cliff Stoudt and G Tom Toth.

## PLAYERS SIGNED (9):

CB Donnie Elder – signed on March 29 (from Tampa Bay) CB Kerry Glenn – signed on March 30 (from N.Y. Jets) LB Stacy Harvey – signed on April 1 (from Kansas City) RB Mark Higgs – signed on March 31 (from Philadelphia) S Stevon Moore – signed on March 31 (from N.Y. Jets) LB Cliff Odom – signed on March 27 (from Indianapolis) FB Tony Paige – signed on March 12 (from Detroit) LB Mike Reichenbach – signed on March 30 (from Philadelphia) DE Karl Wilson – signed on March 26 (from Phoenix)

### PLAYERS LOST (11):

LB Dave Ahrens – signed on March 9 (by Seattle)
FB Tom Brown – signed on March 29 (by Washington)
T Louis Cheek – signed on March 29 (by Dallas)
LB Greg Clark – signed on April 1 (by Green Bay)
DE Jackie Cline – signed on March 29 (by Atlanta)
CB Ernest Gibson – signed on March 29 (by New England)
RB Lorenzo Hampton – signed on March 23 (by Denver)

G Greg Johnson – signed on March 3 (by Dallas) CB William Judson – signed on March 29 (by Detroit) T Ronnie Lee – signed on March 1 (by Atlanta) G **Tom Toth** – signed on March 28 (by San Diego)

## 1991

PLAYERS LEFT UNPROTECTED (24): S Stefon Adams, TE Greg Baty, DE John Bosa, WR Andre Brown, G Roy Foster, LB Rick Graf, S African Grant, RB Mark Higgs, S Liffort Hobley, WR Jim Jensen, LB E.J. Junior, TE Brian Kinchen, LB Barry Krauss, CB Paul Lankford, FB Garrett Limbrick, CB Michael McGruder, LB Cliff Odom, WR James Pruitt, LB Mike Reichenbach, WR Scott Schwedes, RB Troy Stradford, CB Rodney Thomas, CB Sean Vanhorse and DE Karl Wilson.

### PLAYERS SIGNED (5):

LB Ned Bolcar – signed on March 26 (from Seattle)
LB Louis Cooper – signed on April 1 (from Kansas City)
DE Terry Price – signed on March 11 (from Chicago)
TE Eric Sievers – signed on March 18 (from New England)
RB Don Smith – signed on April 1 (from Buffalo)

#### PLAYERS LOST (10):

S Stefon Adams – signed on April 1 (by L.A. Raiders)
DE John Bosa – signed on March 15 (by N.Y. Jets)
G Roy Foster – signed on March 18 (by San Francisco)
LB Rick Graf – signed on March 21 (by Houston)
TE Brian Kinchen – signed on April 1 (by Green Bay)
WR James Pruitt – signed on April 1 (by Kansas City)
CB Rodney Thomas – signed on March 21 (by L.A. Rams)
CB Sean Vanhorse – signed on March 20 (by Detroit)
DE Karl Wilson – signed on March 5 (by L.A. Rams)

## 1992

PLAYERS LEFT UNPROTECTED (25): WR Fred Banks, TE Greg Baty, LB Louis Cooper, DE Donnie Gardner, CB Kerry Glenn, LB Hugh Green, LB John Grimsley, S Liffort Hobley, S Mike Iaquaniello, WR Jim Jensen, LB E.J. Junior, NT Chuck Klingbeil, CB Paul Lankford, FB Garrett Limbrick, RB Marc Logan, CB Bruce McNorton, S Stevon Moore, LB Cliff Odom, T James Parrish, DE Terry Price, CB Pat Ray, LB Mike Reichenbach, RB Don Smith, DE Pat Swoopes and WR Mike Williams.

# PLAYERS SIGNED (6):

CB Bruce Alexander – signed on March 26 (from Detroit) WR Robert Clark – signed on March 19 (from Detroit) DE Tim Downing – signed on February 28 (from N.Y. Giants) LB Brian Jones – signed on April 1 (from Indianapolis) NT Gerald Nichols – signed on March 31 (from Tampa Bay) FB James Saxon – signed on March 17 (from Kansas City)

## PLAYERS LOST (6):

DE Donnie Gardner – signed on March 3 (by N.Y. Jets) RB Marc Logan – signed on April 1 (by San Francisco) S Stevon Moore – signed on March 25 (by Cleveland) T James Parrish – signed on February 21 (by San Diego) DE Terry Price – signed on April 1 (by San Diego) LB Mike Reichenbach – signed on April 1 (by San Francisco)

# **UNRESTRICTED FREE AGENCY**

(**Boldface** indicates made active roster)

#### 1992

#### PLAYERS SIGNED (1):

TE Keith Jackson – signed on September 29 (from Philadelphia)

#### 1993

#### PLAYERS SIGNED (4):

FB Keith Byars – signed on July 15 (from Philadelphia) DT Mike Golic – signed on June 8 (from Philadelphia) T Ron Heller – signed on April 20 (from Philadelphia) WR Mark Ingram – signed on March 18 (from N.Y. Giants)

#### PLAYERS LOST (4):

WR Mark Clayton – signed on June 4 (by Green Bay) TE Ferrell Edmunds – signed on March 12 (by Seattle) G Harry Galbreath – signed on March 23 (by Green Bay) QB Scott Secules – signed on March 22 (by New England)

#### 1994

#### PLAYERS SIGNED (5):

P Jim Arnold – signed on April 25 (from Detroit)
S Gene Atkins – signed on February 18 (from New Orleans)
CB Tyrone Braxton – signed on May 13 (from Denver)
CB Bernie Kosar – signed on April 13 (from Dallas)
S Michael Stewart – signed on March 9 (from L.A. Rams)

#### PLAYERS LOST (5):

DE David Griggs – signed on March 24 (by San Diego) DE Jeff Hunter – signed on April 25 (by Tampa Bay) QB Scott Mitchell – signed on March 6 (by Detroit) S Louis Oliver – signed on March 15 (by Cincinnati) C Jeff Uhlenhake – signed on April 23 (by New Orleans)

#### 1995

#### PLAYERS SIGNED (3):

TE Eric Green – signed on March 10 (from Pittsburgh) WR Randal Hill – signed on March 7 (from Arizona) QB Dan McGwire – signed on April 24 (from Seattle)

#### PLAYERS LOST (6):

RB Aaron Craver – signed on March 10 (by Denver)
C Jeff Dellenbach – signed on March 8 (by New England)
RB Cleveland Gary – signed on May 8 (by St. Louis)
S Chris Green – signed on June 5 (by Buffalo)
RB James Saxon – signed on June 19 (by Kansas City)
DT Craig Veasey – signed on June 2 (by Houston)

#### 1996

#### PLAYERS SIGNED (6):

CB Robert Bailey – signed on March 7 (from Dallas)
WR Fred Barnett – signed on March 12 (from Philadelphia)
QB Mike Buck – signed on April 11 (from Arizona)
C Cal Dixon – signed on April 16 (from N.Y. Jets)
WR Charles Jordan – signed on March 13 (from Green Bay)
DE Daniel Stubbs – signed on April 4 (from Philadelphia)

#### PLAYERS LOST (4):

DE Marco Coleman – signed on March 7 (by San Diego) LB Bryan Cox – signed on February 22 (by Chicago) WR Irving Fryar – signed on March 19 (by Philadelphia) CB Troy Vincent – signed on March 2 (by Philadelphia)

#### 1997

#### PLAYERS SIGNED (4):

WR Lawrence Dawsey – signed on March 24 (from N.Y. Giants)
S Corey Harris – signed on March 17 (from Seattle)
TE Walter Reeves – signed on March 21 (from San Diego)
S George Teague – signed on March 20 (from Dallas)

#### PLAYERS LOST (1):

WR Randal Hill – signed on May 28 (by New Orleans)

#### 1998

#### PLAYERS SIGNED (2):

G Kevin Donnalley – signed on February 17 (from Tennessee) S Brock Marion – signed on March 3 (from Dallas)

#### PLAYERS LOST (3):

WR Qadry Ismail – signed on March 3 (by New Orleans)
G Everett McIver – signed on February 23 (by Dallas)
FB Roosevelt Potts – signed on February 26 (by Baltimore)

#### 1999

#### PLAYERS SIGNED (4):

TE Hunter Goodwin – signed to offer sheet as a restricted free agent on April 8 (Minnesota declined to match offer sheet on April 9)

CB Greg Jeffries – signed on February 18 (from Detroit)
DE Rich Owens – signed on March 16 (from Washington)
FB Roosevelt Potts – signed on April 1 (from Baltimore)

#### PLAYERS LOST (2):

**TE Frank Wainright** – signed on February 26 (by Baltimore) P Klaus Wilmsmeyer – signed on April 1 (by Carolina)

#### 2000

#### PLAYERS SIGNED (4):

QB Jay Fiedler – signed on February 17 (from Jacksonville) LB Scott Galyon – signed on February 29 (from N.Y. Giants) G Heath Irwin – signed on February 29 (from New England) S Brian Walker – signed on February 16 (from Seattle)

#### PLAYERS LOST (3):

P Tom Hutton – signed on May 16 (by Green Bay)
FB Stanley Pritchett – signed on March 14 (by Philadelphia)
S Shawn Wooden – signed on March 10 (by Chicago)

#### 2001

#### PLAYERS SIGNED (6):

CB Terry Cousin – signed on March 15 (from Atlanta)

QB Ray Lucas – signed offer sheet on March 9 (from N.Y. Jets). Jets declined to match offer sheet on March 16

WR James McKnight – signed on March 16 (from Dallas) G Todd Perry – signed on March 3 (from Chicago) T Marcus Spriggs – signed on April 19 (from Buffalo) WR Dedric Ward – signed on April 18 (from N.Y. Jets)

#### PLAYERS LOST (7):

DE Trace Armstrong – signed on March 5 (by Oakland) G Kevin Donnalley – signed on March 16 (by Carolina) WR Bert Emanuel – signed on March 30 (by New England) LB Larry Izzo – signed on March 6 (by New England) DE Rich Owens – signed on April 9 (by Kansas City)
CB Terrance Shaw – signed on March 23 (by New England)
T Richmond Webb – signed on April 30 (by Cincinnati)

#### 2002

#### PLAYERS SIGNED (1):

DT Larry Chester - signed on March 5 (from Carolina)

#### PLAYERS LOST (7):

DE Lorenzo Bromell – signed on April 12 (by Minnesota)
CB Terry Cousin – signed on March 19 (by Carolina)
T Spencer Folau – signed on April 12 (by New Orleans)
DE Kenny Mixon – signed on March 12 (by Minnesota)
RB Lamar Smith – signed on March 25 (by Carolina)
P Matt Turk – signed on April 22 (by N.Y. Jets)
S Brian Walker – signed on March 5 (by Detroit)

#### 2003

## PLAYERS SIGNED (6):

TE Marco Battaglia – signed on March 25 (from Pittsburgh)

CB Terrell Buckley – signed on March 13 (from New England) S Sammy Knight – signed on May 13 (from New Orleans) KR Charlie Rogers – signed on April 11 (from Buffalo) WR Derrius Thompson – signed on March 8 (from Washington)

DT Jeff Zgonina – signed on March 31 (from St. Louis)

#### PLAYERS LOST (6):

TE Desmond Clark – signed on March 3 (by Chicago)
DT Jermaine Haley – signed offer sheet on April 18 (by
Washington). Dolphins declined to match offer sheet
on April 25

CB Paul Miranda – signed on June 3 (by Oakland)
T Brent Smith – signed on May 6 (by N.Y. Jets)
T Marcus Spriggs – signed on June 3 (by Green Bay)
TE Jed Weaver – signed on March 14 (by San Francisco)

#### 2004

## PLAYERS SIGNED (9):

x-S Chris Akins – signed on March 5 (from New England)
S Antuan Edwards – signed on April 12 (from Green Bay)
CB Reggie Howard – signed on March 5 (from Carolina)
G Jeno James – signed on March 5 (from Carolina)
TE John Jones – signed on March 29 (from Baltimore)
T Damion McIntosh – signed on March 16 (from San

RB Sammy Morris – signed on March 12 (from Buffalo) T John St. Clair – signed on March 12 (from St. Louis) WR Terrence Wilkins – signed on March 16 (from Indianapolis)

x - Injured Reserve in '04

#### PLAYERS LOST (4):

FB Obafemi Ayanbadejo – signed on March 6 (by Arizona) CB Terrell Buckley – signed on June 8 (by New England) LB Tommy Hendricks – signed on March 8 (by Jacksonville) T Todd Wade – signed on March 4 (by Houston)

#### 2005

#### PLAYERS SIGNED (6):

T Damion Cook - signed on March 21 (from Cleveland)
FB Heath Evans - signed on March 17 (from Seattle)
QB Gus Frerotte - signed on March 17 (from Minnesota)
T Stockar McDougle - signed on March 15 (from Detroit)
LB Donnie Spragan - signed on March 11 (from Denver)
S Travares Tillman - signed on March 4 (from Carolina)

#### PLAYERS LOST (3):

LB Morlon Greenwood - signed on March 3 (by Houston)
S Sammy Knight - signed on March 11 (by Kansas City)
DT Bryan Robinson - signed on March 14 (by Cincinnati)

#### 2006

#### PLAYERS SIGNED (11):

CB Will Allen - signed on March 20 (from N.Y. Giants)
FB Fred Beasley - signed on March 27 (from San Francisco)
S Deke Cooper - signed on April 5 (from Jacksonville)
CB André Goodman - signed on March 13 (from Detroit)
TE Keith Heinrich - signed on May 15 (from Cleveland)
DB Renaldo Hill - signed on March 17 (from Oakland)
LB Sedrick Hodge - signed on March 13 (from New Orleans)
LB Keith Newman - signed on May 15 (from Minnesota)
T Mike Pearson - signed on May 1 (from Jacksonville)
TE Justin Peelle - signed on March 20 (from San Diego)
T L.J. Shelton - signed on March 13 (from Cleveland)

#### PLAYERS LOST (4):

WR Bryan Gilmore - signed on March 14 (by San Francisco) T Stockar McDougle - signed on March 16 (by Jacksonville) QB Sage Rosenfels - signed on March 12 (by Houston) CB Kiwaukee Thomas - signed on April 5 (by Buffalo)

#### 2007

#### PLAYERS SIGNED (6):

K Jay Feely - signed on March 8 (from N.Y. Giants) WR Az-Zahir Hakim - signed on March 22 (from San Diego) G Chris Liwienski - signed on March 22 (from Arizona) TE David Martin - signed on March 5 (from Green Bay) FB Cory Schlesinger - signed on March 15 (from Detroit) S Cameron Worrell - signed on March 8 (from Chicago)

#### PLAYERS LOST (7):

TENERS 17.

FB Darian Barnes - signed on March 8 (by N.Y. Jets)

DE David Bowens - signed on April 2 (by N.Y. Jets)

G Toniu Fonoti - signed on March 15 (by Atlanta)

T Damion McIntosh - signed on March 3 (by Kansas City)

RB Travis Minor - signed on March 9 (by St. Louis)

RB Sammy Morris - signed on March 3 (by New England)

DT Jeff Zgonina - signed on March 15 (by Houston)

#### 2008

#### PLAYERS SIGNED (10):

LB Charlie Anderson - signed on March 1 (from Houston)
S Chris Crocker - signed on March 31 (from Atlanta)
S Keith Davis - signed on March 11 (from Dallas)
CB Nathan Jones - signed on March 14 (from Dallas)
OB Josh McCown - signed on March 1 (from Oakland)
TE Sean Ryan - signed on Febraury 29 (from N.Y. Jets)
G Justin Smiley - signed on March 1 (from San Francisco)
DE Randy Starks - signed on March 1 (from Tennessee)
LB Reggie Torbor - signed on March 1 (from N.Y. Giants)
WR Ernest Wilford - signed on February 29 (from Jacksonville)

#### PLAYERS LOST (4):

RB Jesse Chatman - signed on March 11 (by N.Y. Jets) G Rex Hadnot - signed on March 11 (by Cleveland) OB Cleo Lemon - signed on March 1 (by Jacksonville) LB Derrick Pope - signed on March 14 (by Minnesota)

#### 2009

#### PLAYERS SIGNED (3):

G Joe Berger – signed on February 27 (from Dallas) C Jake Grove – signed on March 3 (from Oakland) CB Eric Green – signed on March 12 (from Arizona)

#### PLAYERS LOST (3):

CB André Goodman – signed on March 1 (by Denver) CB Renaldo Hill – signed on February 27 (by Denver) C Al Johnson – signed on March 16 (by New England

#### 2010

#### PLAYERS SIGNED (2):

**LB Karlos Dansby** – signed on March 5 (from Arizona) **G Richie Incognito** – signed on March 17 (from Buffalo)

#### PLAYERS LOST (2):

CB Nate Jones – signed on March 6 (by Denver) LB Jason Taylor – signed on April 20 (by N.Y. Jets)

#### 2011

#### PLAYERS SIGNED (5):

LB Kevin Burnett – signed on July 30 (from San Diego) DT Ronald Fields – signed on July 31 (from Denver) QB Matt Moore – signed on July 29 (from Carolina) LB Jason Trusnik – signed on July 29 (from Cleveland) T Ray Willis – signed on August 6 (from Seattle)

#### PLAYERS LOST (4):

RB Ronnie Brown – signed on August 2 (by Philadelphia) T Pat McQuistan – signed on August 8 (by Tennessee) QB Tyler Thigpen – signed on July 29 (by Buffalo) RB Ricky Williams – signed on August 8 (by Baltimore)

#### 2012

#### PLAYERS SIGNED (6):

LB Gary Guyton - signed on April 17 (from New England)
T Artis Hicks - signed on March 16 (from Cleveland)
S Tyrell Johnson - signed on April 5 (from Minnesota)
CB Richard Marshall - signed on March 15 (from Arizona)
WR Legedu Naanee - signed on April 17 (from Carolina)
LB Jamaal Westerman - signed on March 20 (from N.Y. Jets)

#### PLAYERS LOST (5):

CB Will Allen - signed on March 21(by New England)
S Yeremiah Bell - signed on May 18 (by N.Y. Jets)
QB Chad Henne - signed on March 15 (by Jacksonville)
DE Kendall Langford - signed on March 17 (by St. Louis)
LB Marvin Mitchell - signed on April 17 (by Minnesota)

#### 2013

#### PLAYERS SIGNED (8):

LB Dannell Ellerbe - signed on March 13 (from Baltimore)
WR Brandon Gibson - signed on March 15 (from St. Louis)
TE Dustin Keller - signed on March 15 (from N.Y. Jets)
G Lance Louis - signed on March 27 (from Chicago)
WR Mike Wallace - signed on March 12 (from Pittsburgh)
LB Philip Wheeler - signed on March 13 (from Oakland)
DT Vaughn Martin - signed on March 28 (from San Diego)
CB Brent Grimes - signed on March 30 (from Atlanta)

#### PLAYERS LOST (6):

RB Reggie Bush - signed on March 13 (by Detroit)
TE Anthony Fasano - signed on March 13 (by Kansas City)
K Nate Kaeding - signed on April 2 (by Tampa Bay)
T Jake Long - signed on March 17 (by St. Louis)
DT Tony McDaniel - signed by March 28 (by Seattle)
CB Sean Smith - signed on March 14 (by Kansas City)

#### 2014

#### PLAYERS SIGNED (6):

T Branden Albert - signed on March 12 (from Kansas City)
T Jason Fox - signed on April 2 (from Detroit)
DT Earl Mitchell - signed on March 12 (from Houston)
RB Knowshon Moreno - signed on March 28 (from Denver)
G Shelley Smith - signed on March 18 (from St. Louis)
WR Damian Williams - signed on April 11 (from Tennessee)

#### PLAYERS LOST (6):

CB Nolan Carroll - signed on March 13 (by Philadelphia) S Chris Clemons - signed on March 28 (by Houston) G John Jerry - signed on March 21 (by NY Giants) CB Christopher Owens - signed on March 21 (by Kansas City) DT Paul Soliai - signed on March 11 (by Atlanta) LB Austin Spitler - signed on June 20 (by Baltimore)

#### 2015

#### PLAYERS SIGNED (8):

CB Zack Bowman - signed on April 13 (from Chicago)
TE Jordan Cameron - signed on March 12 (from Cleveland)
G/T Jeff Linkenbach - signed on April 22 (from Kansas City)
CB Brice McCain - signed on March 11 (from Pittsburgh)
C/G Jacques McClendon - signed on April 22 (from Jacksonville)
DT C.J. Mosley - signed on June 10 (from Detroit)
LB Spencer Paysinger - signed on April 2 (from N.Y. Giants)
DT Ndamukong Suh - signed on March 11 (from Detroit)

#### PLAYERS LOST (5):

TE Charles Clay - signed on March 18 (by Buffalo) DT Jared Odrick - signed on March 11 (by Jacksonville) RB Daniel Thomas - signed on June 18 (by Chicago) LB Jason Trusnik - signed on March 31 (by Carolina) CB/S Jimmy Wilson - signed on March 13 (by San Diego)

#### 2016

## PLAYERS SIGNED (3):

S Isa Abdul-Quddus - signed March 11 (from Detroit)
DE Andre Branch - signed on March 16 (from Jacksonville)
T Sam Young - signed on March 11 (from Jacksonville)

#### PLAYERS LOST (4):

WR Rishard Matthews - signed on March 10 (by Tennessee)
RB Lamar Miller - signed on March 10 (by Houston)
DE Derrick Shelby - signed on March 10 (by Atlanta)
DE Olivier Vernon - signed on March 10 (by N.Y. Giants)

#### 2017

#### PLAYERS SIGNED (5):

S Nate Allen - signed on March 10 (from Oakland) TE Anthony Fasano - signed on March 9 (from Tennessee) C/G Ted Larsen - signed on March 10 (from Chicago) S T.J. McDonald - signed on March 31 (from L.A. Rams) LB Lawrence Timmons - signed on March 10 (from Pittsburgh)

#### PLAYERS LOST (3):

LB Jelani Jenkins - signed on March 20 (by Oakland) TE Dion Sims - signed on March 10 (by Chicago) QB T.J. Yates - signed on April 10 (by Buffalo)

# 2017 NFL REGULAR SEASON SCHEDULE

National Football League 345 Park Avenue, New York, NY 10154 Phone: 212-450-2000

AMERICAN	CONFERENCE
----------	------------

SOUTH	NORTH	WEST
Houston	Baltimore	Denver
Indianapolis	Cincinnati	Kansas City
Jacksonville	Cleveland	L.A. Chargers
Tennessee	Pittsburgh	Oakland
	Houston Indianapolis Jacksonville	Houston Baltimore Indianapolis Cincinnati Jacksonville Cleveland

#### NATIONAL CONFERENCE

	MANORAL CONTENENCE				
EAST	SOUTH	NORTH	WEST		
Dallas	Atlanta	Chicago	Arizona		
N.Y. Giants	Carolina	Detroit	L.A. Rams		
Philadelphia	New Orleans	Green Bay	San Francisco		
Washington	Tampa Bay	Minnesota	Seattle		

1.00

8:30

New Orleans at Carolina

#### 2017 NFL Schedule (All times Eastern) THURSDAY, SEPTEMBER 7

Kansas City at New England 8:30 SUNDAY, SEPTEMBER 10 1:00

N.Y. Jets at Buffalo Atlanta at Chicago 1.00 Baltimore at Cincinnati 1.00 Pittsburgh at Cleveland 1:00 Arizona at Detroit 1:00 Jacksonville at Houston 1:00 Tampa Bay at Miami 1:00 Oakland at Tennessee 1.00 Philadelphia at Washington 1.00 4:05 Indianapolis at L.A. Rams Seattle at Green Bay 4:25 Carolina at San Francisco 4:25

8:30 MONDAY, SEPTEMBER 11 New Orleans at Minnesota 7.10 L.A. Chargers at Denver 10:20 THURSDAY, SEPTEMBER 14 8:25

1.00

Houston at Cincinnati SUNDAY, SEPTEMBER 17 Cleveland at Baltimore

NY Giants at Dallas

Buffalo at Carolina 1.00 Arizona at Indianapolis 1:00 Tennessee at Jacksonville 1:00 Philadelphia at Kansas City 1:00 New England at New Orleans 1:00 Minnesota at Pittsburgh 1:00 Chicago at Tampa Bay 1:00 Miami at L.A. Chargers 4.05 N.Y. Jets at Oakland 4:05 Dallas at Denver 4.25 4:25 Washington at L.A. Rams San Francisco at Seattle 4:25 Green Bay at Atlanta 8.30

MONDAY, SEPTEMBER 18 Detroit at N.Y. Giants 8:30 THURSDAY, SEPTEMBER 21 L.A. Rams at San Francisco 8.25

SUNDAY, SEPTEMBER 24 Baltimore at Jacksonville (London) Denver at Buffalo

Pittsburgh at Chicago 1:00 Atlanta at Detroit 1.00 Cleveland at Indianapolis 1:00 1:00 Tampa Bay at Minnesota Houston at New England 1:00 Miami at N.Y. Jets 1:00 N.Y. Giants at Philadelphia 1:00 Seattle at Tennessee 4:05 Cincinnati at Green Bay 4:25 Kansas City at L.A. Chargers 4:25 Oakland at Washington 8.30 MONDAY, SEPTEMBER 25 Dallas at Arizona 8:30 THURSDAY, SEPTEMBER 28 Chicago at Green Bay 8:25 SUNDAY, OCTOBER 1 New Orleans at Miami (London) Buffalo at Atlanta 1:00 1:00 Pittsburgh at Baltimore Cincinnati at Cleveland 1:00 L.A. Rams at Dallas 1:00 Tennessee at Houston 1:00 Detroit at Minnesota 1:00 Carolina at New England 1:00 Jacksonville at N.Y. Jets 1.00 San Francisco at Arizona 4.05 Philadelphia at L.A. Chargers 4:05 N.Y. Giants at Tampa Bay 4:05 Oakland at Denver 4:25

MONDAY, OCTOBER 2 Washington at Kansas City 8.30 THURSDAY, OCTOBER 5

Indianapolis at Seattle

(Byes: Atlanta, Denver, New Orleans, Washington)

New England at Tampa Bay 8:25 SUNDAY, OCTOBER 8

Buffalo at Cincinnati 1.00 N.Y. Jets at Cleveland 1:00 Carolina at Detroit 1:00 San Francisco at Indianapolis 1:00 Tennessee at Miami 1.00 L.A. Chargers at N.Y. Giants 1:00 Arizona at Philadelphia 1:00 Jacksonville at Pittsburgh 1.00 Seattle at L.A. Rams 4:05 Baltimore at Oakland 4.05 Green Bay at Dallas 4:25 Kansas City at Houston\* 8:30 MONDAY, OCTOBER 9 Minnesota at Chicago 8:30

THURSDAY, OCTOBER 12

(Byes: Buffalo, Cincinnati, Dallas, Seattle) Philadelphia at Carolina 8:25

SUNDAY, OCTOBER 15 Miami at Atlanta 1:00 Chicago at Baltimore 1:00 Cleveland at Houston 1:00 Green Bay at Minnesota 1.00 Detroit at New Orleans 1:00

New England at N.Y. Jets 1:00 San Francisco at Washington 1:00 4:05 Tampa Bay at Arizona L.A. Rams at Jacksonville 4.05 Pittsburgh at Kansas City 4:25 L.A. Chargers at Oakland 4:25 N.Y. Giants at Denver\* 8:30

MONDAY, OCTOBER 16 8:30 Indianapolis at Tennessee THURSDAY, OCTOBER 19

(Byes: Detroit, Houston) Kansas City at Oakland 8:25 SUNDAY, OCTOBER 22 1:00 Tampa Bay at Buffalo

Carolina at Chicago 1:00 Tennessee at Cleveland 1.00 New Orleans at Green Bay 1:00 Jacksonville at Indianapolis 1:00 Arizona at L.A. Rams (London) 1:00 N.Y. Jets at Miami 1:00

Baltimore at Minnesota 1.00 Cincinnati at Pittsburgh 1.00 Dallas at San Francisco 4:05 Denver at L.A. Chargers 4:25 Seattle at N.Y. Giants 4:25 Atlanta at New England\* 8:30

MONDAY, OCTOBER 23 Washington at Philadelphia 8:30

THURSDAY, OCTOBER 2	26	Arizona at Houston	1:00	MONDAY, DECEMBER 1	11
(Byes: Arizona, Green Bay, Jacks		L.A. Rams at Minnesota	1:00	New England at Miami	8:30
L.A. Rams, N.Y. Giants, Tennes		Washington at New Orleans	1:00	THURSDAY, DECEMBER	
Miami at Baltimore	8:25	Kansas City at N.Y. Giants	1:00	Denver at Indianapolis	8:25
SUNDAY, OCTOBER 29		Buffalo at L.A. Chargers	4:05	SATURDAY, DECEMBER	
Minnesota at Cleveland (London)		Cincinnati at Denver	4:25	Chicago at Detroit	4:30
Oakland at Buffalo	1:00	New England at Oakland (Mexico City)		L.A. Chargers at Kansas City	8:25
Indianapolis at Cincinnati	1:00	Philadelphia at Dallas*	8:30	SUNDAY, DECEMBER 1	
L.A. Chargers at New England	1:00	MONDAY, NOVEMBER	8:30	Miami at Buffalo	1:00 1:00
Chicago at New Orleans Atlanta at N.Y. Jets	1:00	Atlanta at Seattle THURSDAY, NOVEMBER		Green Bay at Carolina Baltimore at Cleveland	1:00
San Francisco at Philadelphia	1:00	Minnesota at Detroit	12:30	Houston at Jacksonville	1:00
Carolina at Tampa Bay	1:00	L.A. Chargers at Dallas	4:30	Cincinnati at Minnesota	1:00
Houston at Seattle	4:05	N.Y. Giants at Washington	8:30	N.Y. Jets at New Orleans	1:00
Dallas at Washington	4:25	SUNDAY, NOVEMBER 2		Philadelphia at N.Y. Giants	1:00
Pittsburgh at Detroit*	8:30	Tampa Bay at Atlanta	1:00	Arizona at Washington	1:00
MONDAY, OCTOBER 3	0	Cleveland at Cincinnati	1:00	L.A. Rams at Seattle	4:05
Denver at Kansas City	8:30	Tennessee at Indianapolis	1:00	New England at Pittsburgh	4:25
THURSDAY, NOVEMBER		Buffalo at Kansas City	1:00	Tennessee at San Francisco	4:25
(Byes: Chicago, Cleveland		Miami at New England	1:00	Dallas at Oakland*	8:30
L.A. Chargers, Minnesota,		Carolina at N.Y. Jets	1:00	MONDAY, DECEMBER 1	
New England, Pittsburgh)		Chicago at Philadelphia	1:00	Atlanta at Tampa Bay	8:30
Buffalo at N.Y. Jets	8:25	New Orleans at L.A. Rams	4:05	SATURDAY, DECEMBER	
SUNDAY, NOVEMBER		Seattle at San Francisco	4:05	Indianapolis at Baltimore	4:30
Atlanta at Carolina	1:00 1:00	Jacksonville at Arizona	4:25 4:25	Minnesota at Green Bay	8:30
Indianapolis at Houston Cincinnati at Jacksonville	1:00	Denver at Oakland Green Bay at Pittsburgh*	8:30	SUNDAY, DECEMBER 2	1:00
Tampa Bay at New Orleans	1:00	MONDAY, NOVEMBER		Tampa Bay at Carolina Cleveland at Chicago	1:00
L.A. Rams at N.Y. Giants	1:00	Houston at Baltimore	8:30	Detroit at Cincinnati	1:00
Denver at Philadelphia	1:00	THURSDAY, NOVEMBER		Miami at Kansas City	1:00
Baltimore at Tennessee	1:00	Washington at Dallas	8:25	Buffalo at New England	1:00
Arizona at San Francisco	4:05	SUNDAY, DECEMBER 3	3	Atlanta at New Orleans	1:00
Washington at Seattle	4:05	Minnesota at Atlanta	1:00	L.A. Chargers at N.Y. Jets	1:00
Kansas City at Dallas	4:25	Detroit at Baltimore	1:00	L.A. Rams at Tennessee	1:00
Oakland at Miami*	8:30	New England at Buffalo	1:00	Denver at Washington	1:00
MONDAY, NOVEMBER		San Francisco at Chicago	1:00	Jacksonville at San Francisco	4:05
Detroit at Green Bay	8:30	Tampa Bay at Green Bay	1:00	N.Y. Giants at Arizona	4:25
THURSDAY, NOVEMBER		Indianapolis at Jacksonville	1:00	Seattle at Dallas	4:25
(Byes: Baltimore, Kansas C	ity,	Denver at Miami	1:00 1:00	MONDAY, DECEMBER 2	<b>4:</b> 30
Oakland, Philadelphia) Seattle at Arizona	8:25	Carolina at New Orleans Kansas City at N.Y. Jets	1:00	Pittsburgh at Houston Oakland at Philadelphia	8:30
SUNDAY, NOVEMBER 1		Houston at Tennessee	1:00	SUNDAY, DECEMBER 31	
New Orleans at Buffalo	1:00	Cleveland at L.A. Chargers	4:05	Carolina at Atlanta	1:00
Green Bay at Chicago	1:00	L.A. Rams at Arizona	4:25	Cincinnati at Baltimore	1:00
Cleveland at Detroit	1:00	N.Y. Giants at Oakland	4:25	Green Bay at Detroit	1:00
Pittsburgh at Indianapolis	1:00	Philadelphia at Seattle*	8:30	Houston at Indianapolis	1:00
L.A. Chargers at Jacksonville	1:00	MONDAY, DECEMBER	4	Buffalo at Miami	1:00
N.Y. Jets at Tampa Bay	1:00	Pittsburgh at Cincinnati	8:30	Chicago at Minnesota	1:00
Cincinnati at Tennessee	1:00	THURSDAY, DECEMBER		N.Y. Jets at New England	1:00
Minnesota at Washington	1:00	New Orleans at Atlanta	8:25	Washington at N.Y. Giants	1:00
Houston at L.A. Rams	4:05	SUNDAY, DECEMBER 1		Dallas at Philadelphia	1:00
Dallas at Atlanta	4:25	Indianapolis at Buffalo	1:00	Cleveland at Pittsburgh	1:00
N.Y. Giants at San Francisco	4:25	Minnesota at Carolina	1:00	New Orleans at Tampa Bay	1:00
New England at Denver*  MONDAY, NOVEMBER	8:30	Chicago at Cincinnati Green Bay at Cleveland	1:00 1:00	Jacksonville at Tennessee Kansas City at Denver	1:00 4:25
Miami at Carolina	8:30	San Francisco at Houston	1:00	Oakland at L.A. Chargers	4:25
THURSDAY, NOVEMBER		Seattle at Jacksonville	1:00	San Francisco at L.A. Rams	4:25
(Byes: Carolina, Indianapolis, I		Oakland at Kansas City	1:00	Arizona at Seattle	4:25
N.Y. Jets, San Francisco		Detroit at Tampa Bay	1:00		0
Tampa Bay)	·	Tennessee at Arizona	4:05	* - Sunday night games in We	eks 5-
Tennessee at Pittsburgh	8:25	N.Y. Jets at Denver	4:05	16 subject to change	
SUNDAY, NOVEMBER 1	9	Washington at L.A. Chargers	4:05	** - Sunday Night Game In W	'eek
Detroit at Chicago	1:00	Philadelphia at L.A. Rams	4:25	17 TBD	
Jacksonville at Cleveland	1:00	Dallas at N.Y. Giants	4:25		
Baltimore at Green Bay	1:00	Baltimore at Pittsburgh*	8:30		

## MIAMI DOLPHINS CONTENT

In April 2016, the Miami Dolphins launched a new content strategy, shifting to a social-first approach that delivers engaging content to fans on Dolphins.com, the Dolphins mobile app, Facebook, Instagram, Twitter, Snapchat and YouTube. Ten platforms were curated entirely in house through the Dolphins' creative agency that originates and produces all original content. These platforms feature behind-the-scenes stories, rich video content, weekly chats, podcasts and film breakdowns through the team's extensive video library. The approach continues the organization's strategy to deliver compelling content to fans in ways in which they like to consume it as well as giving the fans a voice through interactive access.

Fans across the globe are able to consume Dolphins information through a wide variety of programming including:









- "Dolphins Daily" is a one-of-a-kind daily video series highlighting the top Dolphins news and events of the day. It's posted year-round Monday through Friday and distributed cross-platform on Facebook, Twitter, YouTube, Dolphins.com and the Dolphins mobile app.
- "The Audible" is a weekly content series featuring Dolphins news and commentary hosted by Dolphins legend Kim Bokamper. The 20- to 30-minute segments run three times a week year-round and are distributed on Facebook, Twitter, YouTube, Dolphins.com, the Dolphins mobile app, iTunes podcast and Dolphins Game Day Radio. "The Audible" features unique perspectives on the team with long-form conversations, interviews and social media interaction where fans have the ability to ask questions and take part in the discussion.
- "Cup of Joe" is a game day preview with Dolphins alumnus and voice of the Miami Dolphins Joe Rose. It is shot on location from a Dolphins game and streamed live on Facebook and Twitter.
- "FinStory" is a personal, often touching story that makes up the Dolphins family, from players, coaches, alumni, cheerleaders, staff to fans and community stakeholders.
- "Game Day Quick Hits" are short videos designed to engage Dolphins fans on game weekend and around the franchise's important initiatives. The 15- to 30-second content is produced and distributed cross-platform on Facebook and Twitter in the days leading up to the event as well as throughout the event.
- "The Grind" chronicles the Dolphins from the field to the front office, with interviews and behind-the-scenes access. The content is distributed cross-platform on Facebook, Twitter, YouTube, Dolphins.com and the Dolphins mobile app.
- "Dolphins International" is a weekly program geared toward Hispanic fans and highlights the organization's news of the week. The content is distributed cross-platform on Facebook, Twitter, Dolphins.com and the Dolphins mobile app.
- "Madison Avenue" is an up-close and personal lifestyle content series hosted by Miami Dolphins legend Sam Madison and featuring celebrity guests. The multi-part video series varies in length and is distributed cross-platform on Facebook, Twitter, YouTube, Dolphins.com and the Dolphins mobile app.
- "Dolphins Live" are interviews and behind-the scenes access with the Dolphins from the football field to the front office and is distributed cross-platform on Facebook, Twitter, Dolphins.com and the Dolphins mobile app.
- "The Life" is a peek into the off-camera moments of a Dolphins player. Insightful and personal, "The Life" showcases the interests of players from the mundane to the extravagant. This docu-style series is shot vertically for a full screen mobile experience and is distributed on Facebook, Twitter, Dolphins.com and the Dolphins mobile app.
- **Dolphins 1-on-1 Interviews** with players are conducted by John Congemi from the Baptist Health Training Facility that only team access can provide. Interviews are available on Facebook, Twitter, Dolphins.com and the Dolphins mobile app.
- Dolphins Music Videos are a music and football combination which creates a juxtaposition of beautiful songs and dynamic footage and are consumable on Facebook, Twitter and Instagram.

# **DOLPHINS ON THE AIR**

## **DOLPHINS RADIO NETWORK**







On May 19, 2016, the Miami Dolphins announced a multi-year radio broadcast rights partnership with Miami's Sportsradio 560 WQAM, with the station becoming the official English flagship radio partner of the franchise. In addition, all Dolphins games are simulcast on KISS 99.9 FM "South Florida's NEW Country" and feature expanded pre-, halftime and postgame shows. The games also can be heard on Dolphins.com and throughout South and Central Florida on a variety of stations that make up the Miami Dolphins Radio Network.

The Dolphins previously had their games broadcast on Miami's Sportsradio 560 WQAM during the 1997-2004 and 2007-09 seasons.



Bob Griese, Joe Rose and Jimmy Cefalo

As part of the agreement, Sportsradio 560 WQAM has the English radio broadcast rights for all preseason, regular season and playoff games. Dolphins fans who tune into Miami's Sportsradio 560 WQAM have the opportunity to listen to live broadcasts of Head Coach

Adam Gase's day-after-game press conferences and "Dolphins Friday," a day of Dolphins-centric content on the station featuring interviews with players, coaches and team executives. Additionally, CBS Radio Miami promotes Miami Dolphins Foundation and community initiatives across multiple platforms.

The preseason English radio broadcast team on Sportsradio 560 WQAM consists of three Dolphins alumni in the booth. Former wide receiver Jimmy Cefalo handles the play-by-play duties with former tight end Joe Rose and former Pro Bowl defensive end Jason Taylor providing the game analysis. During the regular season, Cefalo and Rose are joined by former Hall of Fame quarterback Bob Griese serving as an analyst with former Dolphins Pro Bowl linebacker/ defensive end Kim Bokamper reporting from the sidelines



Eduardo Martell and Raul Striker Jr.

Univision Deportes Radio 1140 AM is the Dolphins

official Spanish radio broadcast partner for all preseason, regular season and playoff games. Raul Striker Jr. handles play-by-play duties with Eduardo Martell as a color analyst. WQBA 1140 AM additionally airs a pregame show and postgame show.

The following is a list of radio stations on The Miami Dolphins Radio Network in 2017 (as of printing):

1 5,	
Ft. Lauderdale	WQAM 560 AM
	Kiss 99.9 FM
Ft. Lauderdale	(Spanish)WQBA 1140 AM
	WRXK 96 FM
Key West	WKWF 1600 AM
Miami	$MO\Lambda M560\Lambda M$

Miami	Kiss 99.9 FM
Miami (Spanish)	WQBA 1140 AM
Orlando	ESPN 580 AM
Port St. Lucie	WPSL AM 1590 AM
West Palm Beach	ESPN 106.3 FM
West Palm Beach (Spanish)	ESPN Deportes 760 AM

# **ALL-TIME RADIO BROADCAST TEAMS**

		ENGLISH	H RADIO	
Year	Station	Play-By-Play	Color	Color/Sideline
2016	WQAM (560) KISS (99.9)	Jimmy Cefalo	Joe Rose	Bob Griese Kim Bokamper
2015	WBGG (105.9) WINZ (940)	Jimmy Cefalo	Joe Rose	Bob Griese Kim Bokamper
2014	WBGG (105.9) WINZ (940)	Jimmy Cefalo	Joe Rose	Bob Griese Keith Sims/Kim Bokamper
2013	WBGG (105.9) WINZ (940)	Jimmy Cefalo	Joe Rose	Bob Griese Keith Sims/Kim Bokamper
2012	WBGG (105.9) WINZ (940)	Jimmy Cefalo	Joe Rose	Bob Griese Keith Sims/Kim Bokamper
2011	WBGG (105.9) WINZ (940)	Jimmy Cefalo	Joe Rose	Bob Griese
2010	WBGG (105.9) WINZ (940)	Jimmy Cefalo#	Joe Rose	Jim Mandich
2009	WQAM (560)	Jimmy Cefalo	Joe Rose	Jim Mandich
2008	WQAM (560)	Jimmy Cefalo	Joe Rose	Jim Mandich
2007	WQAM (560)	Jimmy Cefalo	Joe Rose	Jim Mandich
2006	The Ticket (790)	Jimmy Cefalo	Joe Rose	Nat Moore
2005	The Ticket (790)	Jimmy Cefalo	Joe Rose	Nat Moore
2004	WQAM (560)	Howard David	Jim Mandich	THE WOOLE
2003	WQAM (560)	Howard David	Jim Mandich	
2003	, ,	Howard David	Jim Mandich	
	WQAM (560) WQAM (560)		Jim Mandich	
2001		Bill Zimpfer		
2000	WQAM (560)	Bill Zimpfer	Jim Mandich	
1999	WQAM (560)	Bill Zimpfer	Jim Mandich	
1998	WQAM (560)	Bill Zimpfer	Jim Mandich	
1997	WQAM (560)	Bill Zimpfer	Jim Mandich	
1996	WIOD (610)	Bill Zimpfer	Jim Mandich	
1995	WIOD (610)	Bill Zimpfer	Jim Mandich	
1994	WIOD (610)	Bill Zimpfer	Jim Mandich	
1993	WIOD (610)	Rick Weaver	Jim Mandich	
1992	WIOD (610)	Rick Weaver	Jim Mandich*	
1991	WIOD (610)	Rick Weaver	Hank Goldberg	
1990	WIOD (610)	Rick Weaver	Hank Goldberg	
1989	WIOD (610)	Rick Weaver	Hank Goldberg	
1988	WIOD (610)	Rick Weaver	Hank Goldberg	Brian Robbie
1987	WIOD (610)	Rick Weaver	Hank Goldberg	Barry Buetel/Brian Robbie
1986	WIOD (610)	Rick Weaver	Hank Goldberg	Joe Zagacki
1985	WIOD (610)	Rick Weaver	Hank Goldberg	Henry Barrow
1984	WIOD (610)	Rick Weaver	Hank Goldberg	Henry Barrow
1983	WIOD (610)	Rick Weaver	Hank Goldberg	Henry Barrow
1982	WIOD (610)	Rick Weaver	Hank Goldberg	Henry Barrow
1981				
	WIOD (610)	Rick Weaver	Hank Goldberg	Henry Barrow
1980	WIOD (610)	Rick Weaver	Hank Goldberg	Henry Barrow
1979	WIOD (610)	Rick Weaver	Hank Goldberg	Henry Barrow
1978	WIOD (610)	Rick Weaver	Hank Goldberg	Henry Barrow
1977	WIOD (610)	Rick Weaver	Henry Barrow	Larry King
1976	WIOD (610)	Rick Weaver	Henry Barrow	Al Minter
1975	WIOD (610)	Rick Weaver	Henry Barrow	Karl Noonan
1974	WIOD (610)	Rick Weaver	Henry Barrow	Karl Noonan
1973	WIOD (610)	Rick Weaver	Henry Barrow	Freddie Woodson
1972	WIOD (610)	Rick Weaver	Henry Barrow	Lou Creekmur
1971	WIOD (610)	Rick Weaver	Henry Barrow	Larry King
1970	WIOD (610)	Joe Croghan	Henry Barrow	Larry King
1969	WIOD (610)	Bob Gallagher	Henry Barrow	, ,
1968	WIOD (610)	Bob Gallagher	Henry Barrow	
	(510)	2 2 2 3 1 1 2 1	, 2011011	

Year	Station	Play-By-Play	Color	Color/Sideline
	WIOD (610) WIOD (610)	Bob Gallagher Bob Gallagher**	Henry Barrow Henry Barrow	

<sup>#</sup> Dick Stockton was the play-by-play caller for Dolphins games against New England on October 4, 2010 and Chicago on November 18, 2010.

#### **SPANISH RADIO**

Year	Station	Play-By-Play	Color	Color/Sideline
2016	WNMA (1210)	Raul Striker Jr.	Eduardo Martell#	
2015	WNMA (1210)	Raul Striker Jr.	Eduardo Martell	
2014	WQBA (1140)	Raul Striker Jr.	Roly Martin**	
2013	WQBA (1140)	Raul Striker Jr.	Joaquin Duro	
2012	WQBA (1140)	Raul Striker Jr.	Joaquin Duro	
2011	WQBA (1140)	Rafael Hernandez Brito*	Raul Striker Jr.	
2010	WQBA (1140)	Rafael Hernandez Brito	Raul Striker Jr.	
2009	WSUA (1260)	Roly Martin	Raul Striker Jr.	
2008	WSUA (1260)	Roly Martin	Raul Striker Jr.	
2007	WSUA (1260)	Roly Martin	Raul Striker Jr.	
2006	WSUA (1260)	Rene Giraldo	Roly Martin	
2005	WSUA (1260)	Rene Giraldo	Roly Martin	
2004	WSUA (1260)	Rene Giraldo	Roly Martin	
2003	Radio Unica (1210)	Rene Giraldo	Roly Martin	
2002	Radio Unica (1210)	Rene Giraldo	Roly Martin	
2001	Radio Unica (1210)	Rene Giraldo	Roly Martin	
2000	WQBA (1140)	Rene Giraldo	Roly Martin	
1999	WQBA (1140)	Rene Giraldo	Roly Martin	
1998	WQBA (1140)	Rene Giraldo	Roly Martin	
1997	WQBA (1140)	Rene Giraldo	Roly Martin	
1996	WCMQ (1210)	Rene Giraldo	Roly Martin	
1995	WCMQ (1210)	Rene Giraldo	Roly Martin	
1994	WQBA (1140)	Rene Giraldo	Eduardo Lujan	Roly Martin
1993	WQBA (1140)	Rene Giraldo	Eduardo Lujan	Roly Martin
1992	WQBA (1140)	Rene Giraldo	Eduardo Lujan	Roly Martin
1991	WQBA (1140)	Rene Giraldo	Eduardo Lujan	Roly Martin
1990	WQBA (1140)	Rene Giraldo	Eduardo Lujan	Roly Martin
1989	WQBA (1140)	Rene Giraldo	Eduardo Lujan	Roly Martin
1988	WQBA (1140)	Rene Giraldo	Eduardo Lujan	Roly Martin
1987	WQBA (1140)	Rene Giraldo	Eduardo Lujan	Roly Martin
1986	WQBA (1140)	Rene Giraldo	Eduardo Lujan	Roly Martin
1985	WQBA (1140)	Rene Giraldo	Eduardo Lujan	Roly Martin
1984	WQBA (1140)	Jorge Cunill	Rene Giraldo	Eduardo Lujan
1983	WQBA (1140)	Jorge Cunill	Rene Giraldo	Eduardo Lujan
1982	WQBA (1140)	Jorge Cunill	Rene Giraldo	Eduardo Lujan

<sup>\*\*</sup> Joaquin Duro replaced Roly Martin for the Spanish broadcast for Dolphins games at Detroit on Nov. 9, 2014 and at Denver on Nov. 23, 2014.

<sup>#</sup> Sebastian Martinez-Christensen replaced Eduardo Martell for the Spanish broadcast for Dolphins games at Baltimore on Dec. 4, 2011, Oakland on Dec. 4, 2016.







Eduardo Lujan, Roly Martin, Rene Giraldo



Jim Mandich, Joe Rose, Jimmy Cefalo



Henry Barrow

<sup>\*</sup> Goldberg was replaced following the season opener in Cleveland by Mandich.

<sup>\*\*</sup>Mel Allen and Red Barber also did play-by-play for the Miami Dolphins' inaugural season in 1966.

<sup>\*</sup> Mike Marchant replaced Rafael Hernandez Brito for the Spanish broadcast for Dolphins games against Buffalo on Nov. 20, 2011, Oakland on Dec. 4, 2011 and the N.Y. Jets on January 1, 2012.

## PRESEASON TELEVISION



All four of the Miami Dolphins preseason games will be broadcast on WFOR-TV (Channel 4) in Miami. It marks the 22nd consecutive season WFOR has served as the preseason home of the Dolphins. The four games on WFOR also will be carried on WBBH/NBC Ch. 2 in Naples/Ft. Myers, WTVX-CW Ch. 34 and WWHB Ch. 48 (Spanish) in West Palm Beach/Treasure Coast and WRDQ Ch. 27 in Orlando.

Dick Stockton handles the play-by-play for the games on WFOR. Stockton has a long history of covering almost every major sports event on a national level. Currently, he is a member of FOX's



sports event on a national level. Kim Bokamper, Dick Stockton, Nat Moore and Bob Griese

NFL broadcast team and also handles national telecasts of Major League Baseball and the National Basketball Association on both FOX and Turner Sports.

Joining Stockton as a color analyst will be former Dolph'ins great and Pro Football Hall of Fame member Bob Griese. In addition, Nat Moore, the Dolphins' third all-time leading receiver and one of the most popular players in club history, again will handle color commentary. Kim Bokamper, a former Dolphins Pro Bowl linebacker, will continue in his role on WFOR's broadcast team as a sideline reporter.

DATE	OPPONENT	BROADCAST	TIME (ET)
Thurs., Aug. 10	ATLANTA FALCONS	WFOR CBS4	7 p.m.
Thurs., Aug. 17	BALTIMORE RAVENS	WFOR CBS4	7 p.m.
Thurs., Aug. 24	at Philadelphia Eagles	WFOR CBS4	7 p.m.
Thurs., Aug. 31	at Minnesota Vikings	WFOR CBS4	8 p.m.

INDEX OF DOLPHINS FACTS

#### 

Passing Offense in the 1980sPlayer-Coaches in Dolphins HistoryPlayoff Shutouts	37
Points Scored and Allowed Leaders	48
Pro Bowl MVPs	
Pro Bowl Players	78
Pro Bowl Touchdowns	
Receiving, Dual 100-Yard Games	53
Rookie Returners Scored In 2016	362
Rushing, Dual 100-Yard Games	52
Rushing Offense In The 1970s	296
Sacks Ăllowed, Dolphins Among League Leader:	s127
Shula Is Coach To Hall of Famers	
Shula, Don Coaching Longevity	118
Stofa, John Traded Twice	
Taylor Had Three Tours of Duty With Miami	
Two-Hundred Yard Rushing Performances	63
Wake Gave Miami A Walk-Off Win	261
Win Streaks, Regular Season	199

# **MEDIA INFORMATION**

**CREDENTIALS:** Media representatives who do not have press credentials for the entire season (but will be working for an accredited media outlet on an immediate deadline) may request them on a single-game basis. Reserved credentials can be picked up at the press will call window, located outside the SW Gate of Hard Rock Stadium, on the day of the game. ALL members of the media picking up credentials at the press will call window must present a valid photo identification. In addition, all media members must show valid photo identification upon entering Hard Rock Stadium. The media entrance is at the SW Gate.

**PHOTOGRAPHERS:** Photographers with accredited media outlets on an immediate deadline may request credentials on a single-game basis from the Dolphins' communications department. Credentials **WILL NOT** be issued to freelance photographers unless granted special approval by the Dolphins. Field photographers are reminded to remain outside of the bench area. ALL photographers are required to wear a vest that must be obtained prior to the game in the photo workroom. All photographers must kneel when shooting in either the East or West end zone.

**STILL PHOTOGRAPHY:** Still photography of any kind is NOT permitted at any time in the Dolphins' locker room following both home and road games, in addition to the locker room at the team's training facility during the course of the week.

**VIDEO PHOTOGRAPHY:** Video photography is limited to just interviews in the Dolphins' locker room following both home and road games, in addition to the locker room at the team's training facility during the course of the week. B-roll footage is NOT permitted at any time.

**EDWIN POPE SOUTHWEST PRESS BOX:** To get to the Edwin Pope Southwest Press Box, enter at the SW Gate. Go through a set of double doors and turn right to access the press elevator. Exit the elevator on the mezzanine level and the press box is to your left. Individuals with "Northwest Press Box" credentials should exit the elevator on the mezzanine level and proceed right. Walk through the BankUnited Club Level down the first set of stairs. Follow the concourse level until the next set of stairs and proceed up to the mezzanine level. Continue on the mezzanine level to the Northwest Press Box doors on the right. Only credentials issued by the Dolphins will be honored for admittance to Hard Rock Stadium.

**PHOTO WORKROOM:** To access the photo workroom in Hard Rock Stadium, enter at the SW Gate. Go through a set of double doors and proceed straight to the second door on the right. To enter the field from the Photo Workroom proceed through the work room to the inner ring of Hard Rock Stadium, turn right and follow the inner ring about 200 feet to the field tunnel which will located on your left.

**LOCKER ROOMS:** Admission to the home and visiting locker rooms is governed by each individual team. Only media representatives with proper credentials, granting locker room access will be admitted. No one will be admitted to the locker rooms prior to the game. Both teams' locker rooms are located on the ground level on the west side of Hard Rock Stadium. From the press box, take the elevator to the ground level. Out of the elevator, turn left and then turn right. Follow the SW Gate tunnel. Proceed left on the service concourse. Bear left to Dolphins' locker room and continue past Dolphins' locker room to reach visitor's locker room, which is on the left. Visitor's interview room entrance is just prior to main entrance of visitor's locker room.

**INTERVIEW ROOM:** Head Coach Adam Gase will hold his postgame press conference immediately following the conclusion of the game in the interview room, which is located on the ground level of the west side of Hard Rock Stadium.

**PARKING:** Press parking at Hard Rock Stadium is very limited. All parking requests must be directed to the communications department (954/452-7010).

**TELEPHONES:** Any media member desiring to have their own press box telephone line must order it directly by emailing telco@dolphins.com. Instruments can be ordered from the Dolphins' communications department (954/452-7010).

**WIRELESS ACCESS:** Hard Rock Stadium offers wireless internet access in all areas of the press boxes and the photo work room. The access is free of charge and works with all wi-fi enabled computer equipment. For those computers that do not have wi-fi capabilities, every seat is equipped with a hardwire ethernet network jack to which members of the media can connect using a Cat 5 ethernet patch cable.

**FIELD ACCESS:** Only working newspaper, network TV photographers, club/stadium officials and a limited number of local TV photographers are permitted on the field during the game. Press box passes will not be honored for field admittance at any time, unless authorized by the Miami Dolphins.

**FOR MORE INFO:** For more information on the Dolphins, contact the communications department: Jason Jenkins, senior vice president of communications and community affairs; Matt Taylor, senior director of football communications; Theresa Garner, corporate communications manager; Brett Brecheisen and Renzo Sheppard, football communications managers; and Gayle Baden and Sydney Wade, communications coordinators. Office phone number is (954) 452-7010 and (954) 452-7000-switchboard.

**TRAINING FACILITY:** The Dolphins practice at the Baptist Health Training Facility at Nova Southeastern University during both the preseason and regular season. The campus is located in Davie at 7500 S.W. 30th Street.

#### DIRECTIONS

**FT. LAUDERDALE TO TRAINING FACILITY:** From the north, take I-95 South to I-595 West. Take I-595 West to University Drive exit. Proceed off exit and turn left onto University Drive (going south). Go past three traffic lights to S.W. 30th Street and turn left. Entrance to the Baptist Health Training Facility at Nova Southeastern University is 300 yards on right.

MIAMI AIRPORT TO TRAINING FACILITY: From the airport, take 836 West to 826 North. Follow 826 North to exit for Florida Turnpike North. Take Turnpike North to I-595 West. Take I-595 West to University Drive exit. Proceed off exit and turn left onto University Drive (going south). Go past three traffic lights to S.W. 30th Street and turn left. Entrance to the Baptist Health Training Facility at Nova Southeastern University is 300 yards on right.

**FROM THE SOUTH TO TRAINING FACILITY:** From the south, take I-95 North to I-595 West. Take I-595 West to University Drive exit. Proceed off exit and turn left onto University Drive (going south). Go past three traffic lights to S.W. 30th Street and turn left. Entrance to the Baptist Health Training Facility at Nova Southeastern University is 300 yards on right.

FT. LAUDERDALE TO HARD ROCK STADIUM: Take I-595 West to Florida Turnpike South. Upon approaching Hard Rock Stadium, follow signs for "Stadium via I-95" (DO NOT take turnpike extension -exit 47 Homestead). Get off at Exit 2X (Dan Marino Blvd./199th St.). Proceed off exit and make a right onto Dan Marino Blvd. Enter through Parking Gate 4, which is on the right.

MIAMI AIRPORT TO HARD ROCK STADIUM: Take I-95 North to Ives Dairy Road. Proceed west for five miles (name of road changes to 199th Street/Dan Marino Blvd.) and Hard Rock Stadium is on right. Enter parking Gate 4.

## 1,000-YARD DUOS

Running back Jay Ajayi (1,272 rushing yards) and wide receiver Jarvis Landry (1,136 receiving yards) each topped 1,000 yards for the 2016 season. It marked just the second time a Dolphins team had a 1,000-yard rusher and a 1,000-yard receiver in the same season, joining RB Reggie Bush (1,086 rushing yards) and WR Brandon Marshall (1,124 receiving yards) in 2011.

# INFORMACIÓN PARA MEDIOS

ACREDITACIONES: Los representantes de los medios de comunicación que no tengan acreditaciones de prensa para toda la temporada (pero que trabajarán para un medio de comunicación acreditado en un plazo inmediato) pueden solicitarlas por partido. Las acreditaciones reservadas se pueden recoger en la ventanilla para prensa, ubicada fuera de la Puerta suroeste del Hard Rock Stadium, el día del partido. TODOS los miembros de los medios de comunicación que recojan acreditaciones en la ventanilla para prensa deberán presentar una identificación válida con fotografía. Adicionalmente, todos los miembros de los medios deben mostrar una identificación válida con fotografía al ingresar al Hard Rock Stadium. La entrada para medios está ubicada en la puerta suroeste.

**FOTÓGRAFOS:** Los fotógrafos de medios de comunicación acreditados podrán solicitar al Departamento de Comunicaciones de los Dolphins las acreditaciones por partido. Las acreditaciones NO serán entregadas a fotógrafos independientes a menos que se les otorgue una aprobación especial por parte de los Dolphins. Se solicita a los fotógrafos de campo permanecer fuera del área de la banca. TODOS los fotógrafos están obligados a utilizar un chaleco que deberá obtenerse en la sala de trabajo de fotógrafos previo al partido. Todos los fotógrafos deben arrodillarse al disparar en las zonas de anotación este u oeste.

**FOTOGRAFÍA FIJA:** Posterior a los juegos en casa y como visitantes, queda prohibido hacer fotografía fija de cualquier tipo y en cualquier momento dentro del vestidor de los Dolphins; y adicional al vestidor, en el centro de entrenamiento del equipo durante el transcurso de la semana.

**FOTOGRAFÍA DE VÍDEO:** Posterior a los juegos como equipo de casa y como visitantes, la fotografía de vídeo se limita a entrevistas dentro del vestidor de los Dolphins; y adicional al vestidor, en el centro de entrenamiento del equipo durante el transcurso de la semana. El Material de Archivo queda prohibido en todo momento.

PALCO DE PRENSA SUROESTE EDWIN POPE: Para llegar al palco de prensa Suroeste Edwin Pope, ingrese en la puerta suroeste. Pase a través de un conjunto de puertas dobles y gire a la derecha para acceder al ascensor de prensa. Salga del ascensor en el nivel del mezzanine y el palco de prensa se encuentra a su izquierda. Las personas con acreditaciones para "Palco de Prensa Noroeste" deben salir del ascensor en el nivel mezzanine y continuar a la derecha. Camine por el Nivel del Club BankUnited hacia abajo por las escaleras. Siga el nivel de vestíbulo hasta el siguiente conjunto de escaleras y continúe hasta el nivel del mezzanine. Continúe en el nivel de mezzanine hacia las puertas del Palco de Prensa Noroeste que se encuentran a la derecha. Sólo las acreditaciones emitidas por los Dolphins serán aceptadas para la admisión al Hard Rock Stadium.

SALA DE TRABAJO DE FOTÓGRAFOS: Para acceder a la sala de trabajo para fotógrafos en el Hard Rock Stadium, ingrese en la Puerta Suroeste. Pase a través de un conjunto de puertas dobles y proceda a la segunda puerta a la derecha Para entrar al campo desde la Sala de Trabajo para Fotógrafos proceda a través de la sala de trabajo hasta el pasillo interior del Hard Rock Stadium, gire a la derecha y siga el pasillo interior unos 200 pies hasta el túnel de campo que se encuentra a su izquierda.

**VESTIDORES:** La entrada a los vestidores del equipo, siendo de casa o como visitante se rige por cada equipo en lo individual. Sólo se admitirá a los representantes de medios con las acreditaciones adecuadas válidas para el acceso a vestidores. Previo al partido, no se permitirá la entrada a los vestidores a persona alguna. Los vestidores de ambos equipos se encuentran en la planta baja en el lado oeste del Hard Rock Stadium. Desde el palco de prensa, tome el ascensor hasta la planta baja. Fuera del ascensor, gire a la izquierda y después gire a la derecha. Siga el túnel de la Puerta Suroeste. Continúe a la izquierda por el vestíbulo. Gire a la izquierda al vestidor de los Dolphins y continúe hasta llegar al vestidor de visitantes, que está a la izquierda. La entrada de la sala de entrevistas del visitantes está justo antes de la entrada principal del vestidor de visitantes.

**SALA DE ENTREVISTAS:** El entrenador en jefe Adam Gase llevará a cabo su conferencia de prensa, inmediatamente después de la conclusión del partido, en la sala de entrevistas que se encuentra ubicada en la planta baja del lado oeste del Hard Rock Stadium.

**ESTACIONAMIENTO:** El estacionamiento de prensa en el Hard Rock Stadium es muy limitado. Todas las solicitudes de estacionamiento deben ser dirigidas al departamento de comunicaciones (954 / 452-7010).

**TELÉFONOS:** Cualquier miembro de los medios que desee tener su propia línea telefónica en el palco de prensa debe solicitarla directamente enviando un correo electrónico a telco@dolphins.com. Los instrumentos pueden solicitarse en el departamento de comunicaciones de los Dolphins (954 / 452-7010).

ACCESO INALÁMBRICO: El Hard Rock Stadium ofrece acceso inalámbrico a Internet en todas las áreas de los palcos de prensa y la sala de trabajo para fotógrafos. El acceso es gratuito y funciona con todos los equipos informáticos con conexión wi-fi. Para aquellas computadoras que no tienen capacidades wi-fi, cada asiento está equipado con un conector de red Ethernet a la que los miembros de los medios pueden conectarse usando un cable de conexión Ethernet Cat 5.

**ACCESO AL CAMPO:** Solo se permite el acceso al campo durante el partido a representantes de periódicos, fotógrafos de TV, funcionarios del club/estadio y un número limitado de fotógrafos locales que se encuentren trabajando. En ningún momento se aceptarán los pases para el palco de prensa para la admisión al campo, a menos que se autorice por los Miami Dolphins.

PARA MÁS INFORMACIÓN: Para más información sobre los Dolphins, comuníquese con el Departamento de Comunicaciones: Jason Jenkins, Vicepresidente Senior de Comunicaciones y Asuntos Comunitarios; Matt Taylor, Director Senior de Comunicaciones de Fútbol; Theresa Garner, Gerente de Comunicaciones Corporativas; Brett Brecheisen y Renzo Sheppard, Directores de Comunicaciones de Fútbol; y Gayle Baden y Sydney Wade, Coordinadores de Comunicaciones. El número de teléfono de la oficina es (954) 452-7010 y conmutador: (954) 452-7000.

**CAMPO DE ENTRENAMIENTO:** Los Dolphins practican en el Campo de Entrenamiento del Baptist Health en la Universidad Nova Southeastern durante la pretemporada y la temporada regular. El campus se localiza en Davie en 7500 S.W. 30th Street.

#### DIRECCIONES

**DE FORT LAUDERDALE AL CAMPO DE ENTRENAMIENTO:** Desde el norte, tome la I-95 South hasta la I-595 West. Tome la I-595 West hasta la salida University Drive. Siga por la salida y gire a la izquierda en University Drive (hacia el sur). Pase tres semáforos a S.W. 30th Street y gire a la izquierda. La entrada al Campo de Entrenamiento del Baptist Health en la Universidad Nova Southeastern está a 300 yardas a la derecha.

**DEL AEROPUERTO DE MIAMI AL CAMPO DE ENTRENAMIENTO:** Desde el aeropuerto, tome la 836 West hasta la 826 North. Siga por 826 North hasta la salida de Florida Turnpike North. Tome Turnpike North hasta la I-595 West. Tome la I-595 West hasta la salida University Drive. Siga por la salida y gire a la izquierda en University Drive (hacia el sur). Pase tres semáforos a S.W. 30th Street y gire a la izquierda. La entrada al Campo de Entrenamiento del Baptist Health en la Universidad Nova Southeastern está a 300 yardas a la derecha.

**DEL SUR AL CAMPO DE ENTRENAMIENTO:** Desde el sur, tome la I-95 North hasta la I-595 West. Tome la I-595 West hasta la salida University Drive. Siga por la salida y gire a la izquierda en University Drive (hacia el sur). Pase tres semáforos a S.W. 30th Street y gire a la izquierda. La entrada al Campo de Entrenamiento del Baptist Health en la Universidad Nova Southeastern está a 300 yardas a la derecha.

**DE FORT LAUDERDALE AL HARD ROCK STADIUM:** Tome la I-595 West hacia Florida Turnpike South. Al acercarse al Hard Rock Stadium, siga las indicaciones hacia "Stadium via I-95" (NO tome la extensión de Turnpike - salida 47 Homestead). Baje en la salida 2X (Dan Marino Blvd./199th St.). Siga por la salida y gire a la derecha en Dan Marino Blvd. Entre por la Puerta del Estacionamiento 4, que está a la derecha.

**DEL AEROPUERTO DE MIAMI AL HARD ROCK STADIUM:** Tome la I-95 North a lves Dairy Road. Continúe hacia el oeste durante cinco millas (el nombre de la carretera cambia a 199th Street / Dan Marino Blvd.) y Hard Rock Stadium está a la derecha. Entre por la Puerta del Estacionamiento 4.



#### RESIDENCES

300 BISCAYNE BOULEVARD WAY MIAMI

## PERFECTLY REFLECTING A NAME OF LEGEND



#### www.astonmartinresidences.com @ AMResidencesMiami

Developed by G&G Business Developments LLC SALES CENTRE 300 BISCAYNE BOULEVARD WAY, MIAMI, FL



Riverwalk East Developments, LLC, a Florida limited liability company is the owner of the property on which the Condominium is to be constructed and the seller of the units in the Condominium and is for purposes of the Florida Condominium Act the "developer" of the Condominium ("Developer"). Developer has engaged G & G Business Developments, LLC, C & & G) is assist with the development and marketing of the Condominium and its units and Developer has a limited right to use the trademarked names and logos of G & G. Yor assist with the development and marketing of the Condominium shall be deemed made by Developer and not by G & and you agree to look solely to Developer (and not to G & G and/or any of its affiliates) with respect to any and all matters relating to the development and/or marketing of the Condominium and with respect to the sales of units in the Condominium. All images and designs and sering depicted herein are artists's conceptual rendering documents. All such materials are not to scale and are subject to change without notice in the manner provided in the offering documents. All such materials are not to scale and are shown solely for illustrative purpose. All insigns and series of the scale and are shown solely for illustrative purposes.

 ORAL REPRESENTATIONS CANNOT BE RELIED UPON AS CORRECTLY STATING THE REPRESENTATIONS OF THE DEVELOPER. FOR CORRECT REPRESENTATIONS
 MAKE REFERENCE TO THIS BROCHURE AND TO THE DOCUMENTS REQUIRED BY SECTION 718.503, FLORIDA STATUTES, TO BE FURNISHED BY A DEVELOPER TO A BUYER OR LESSEE.



TROPICAL OASIS LOUNGING ICONIC ENTERTAINMENT ENDLESS SURPRISES

