



#### UNRIVALED

15 - GRANT HALEY | 40 - JASON CABINDA | 70 - BRENDAN MAHON
41 - PARKER COTHREN | 2 - MARCUS ALLEN | 88 - MIKE GESICKI | 13 - SAEED BLACKNALL
52 - CURTIS COTHRAN | 5 - DAESEAN HAMILTON | 59 - ANDREW NELSON



## BIG YEAR in 2016



#### **MAJOR SECTIONS**

We Are Penn State	1-63
2017 Season Preview	64-73
2017 Player Bios	74-132
Coaching Staff	133-153
2016 Season Review	154-192
Records	194-231
Awards & Honors	232-256
History	257-315
Bowl History	316-338
Penn State University	339-348

Full Table of contents available on page 64

#### THE PENN STATE FOOTBALL YEARBOOK is

provided as a service to the media. The public may purchase copies by forwarding a check or money order, payable to Penn State, in the amount of \$20 per copy, to: 2017 Football Yearbook, 101 Bryce Jordan Center, University Park, PA 16802. Online orders may be made through the Publication Store at www.GoPSUsports.com.

The Football Yearbook is prepared to assist the media in its coverage of the Nittany Lions. Official website is GoPSUsports.com. For additional information, the media may contact the Strategic Communications Office, 101-D Bryce Jordan Center, University Park, PA 16802. Telephone 814-865-1757; Fax: 814-863-3165. Office hours are 8 a.m. to 5 p.m. weekdays. Members of the staff also may be reached by e-mail or via cell phone.

**CREDITS:** The 2017 Penn State Football Yearbook was compiled by Kristina Petersen, Layout/Managing Editor; Steve Love, Design & Layout; editorial assistance by Kevin Fiorenzo, Greg Campbell, Arielle Sargent and Mark Brumbaugh. Printed by Josten's; Clarksville, Tennessee.

Current as of July 1, 2017.

PHOTO CREDITS: Mark Selders, Steve Manuel, Campus Photography, Carl Kosola, Michael Sisak, Giancarlo Pitocco, Jenn Vasinda, Amber Walser, Alli Harvey, Destiny Rodriguez, Wagner Photography, Heather Crowder Photography, Greg Grieco, Penn State Department of Public Information, Central Pennsylvania Convention & Visitors Bureau, Pennsylvania Ski Association, Preston Mack, WDW Photo, AP Images, Maryland Athletics, NFL Properties, Arizona Cardinals, Buffalo Bills, Carolina Panthers, Bill Smith & Chicago Bears, Cincinnati Bengals, Cleveland Browns, James D. Smith & Dallas Cowboys, Jim Biever & Green Bay Packers, Jacksonville Jaguars, Kansas City Chiefs, Miami Dolphins, Minnesota Vikings, Oakland Raiders, Pittsburgh Steelers, Newman Lowrance & St. Louis Rams, San Francisco 49ers, Seattle Seahawks, Tampa Bay Buccaneers, Tennessee Titans and Washington Redskins.

U. Ed No. ICA-18-1

# TRADITION OF EXCELLENCE

#### **SUCCESS WITH HONOR**

The true greatness of a program is measured over the long haul and since 1887, Penn State has demonstrated consistency and quality on and off the field. The nation's second-largest stadium houses a powerhouse that ranks among the elite programs in producing NFL Draft choices and All-Americans, while ranking among the leaders in community service and graduation rates.










#### LINEBACKER U



61/19

Penn State has seen 61 linebackers selected in the NFL Draft and 19 earn first-team All-America honors. Jack Ham is a member of the Pro Football Hall of Fame and won four Super Bowl rings as a member

of the Pittsburgh Steelers.

#### ALL-TIME AP POLL RANKINGS

TOTAL NO. OF WEEKS RANKED)

1.	OHIO STATE	870
2.	MICHIGAN	823
3.	OKLAHOMA	798
4.	NOTRE DAME	770
5.	ALABAMA	759
6.	USC	748
7.	NEBRASKA	728
8.	TEXAS	706
9.	PENN STATE	599
10.	LSU	588



#### BY THE NUMBERS

106,572 Capacity of Beaver Stadium

Wins in program history (8th all-time in FBS history)

Wins by Joe Paterno (Most in NCAA Division I history)

Season of football at Penn State

First-team All-America selections

Graduation Rate Percentage of football student-athletes

Lambert Meadowlands Trophies (Best Team in the East)

National Award Winners

Undefeated seasons

National Championships (1982, 1986)

Heisman Trophy Winner (John Cappelletti, 1973)



## 28 NATIONAL AWARD WINNERS

Of the 28 national award winners that Penn State has had over the years, a record-tying seven Nittany Lions have claimed the Maxwell Award, which is presented annually to the 'outstanding player in college football.' The latest Nittany Lion to join the storied list was Carl Nassib, who claimed three national awards in 2015, including the Lott IMPACT Trophy, Rotary Lombardi Award and Ted Hendricks Award.







#### **BEST OF THE BOWLS**

Penn State has at least one win in five of the six current College Football Playoff bowl games. (PENN STATE HAS NEVER PLAYED IN THE CHICK-FIL-A PEACH BOWL.)













#### INTO THE BIG

An offer was extended in 1990 from the oldest and most storied athletic conference to the iconic Blue and White and since that day the Big Ten Conference and Penn State have been a perfect match. After playing the first 106 seasons of football as an independent, Penn State opened Big Ten play on the first day of the 1993 season vs. Minnesota and enters its 25th season as a marquee player in the conference.



#### **ROOKIE OF THE YEAR**

Christian Hackenberg (*left*) was just the second Penn Stater to win the B1G Thompson-Randle El Freshman of the Year award after leading the Nittany Lions to a 6-2 conference mark in 2012. That season, Hackenberg set 12 Penn State freshman passing records, including passing yards (2,955), completions (231) and touchdown passes (20).

THE NIIMBER

83
First-Team
All-Big Ten
selections

First-Team All-Americans since 1993 25th
Season as a member
of the Big Ten

**Z4**Big Ten specialty award winners







#### **CATCHING TOP HONORS**

Allen Robinson won back-to-back Big Ten Richter-Howard Receiver of the Year awards in 2012 and 2013. The wideout was the first player to lead the Big Ten in receptions and yardage since 1985, compiling 2,445 yards on 174 receptions over the two seasons. Robinson's 97 catches and 1,432 yards in 2013 are both Penn State single season records.



#### AND THE AWARD GOES TO ...

In 24 seasons in the Big Ten, Penn State claimed 24 individual awards, including six Defensive Player of the Year honorees and four Offensive Player of the Year winners (2016 winner, Saquon Barkley, above). The list also includes three Freshmen of the Year and 11 positional award winners.



#### **MAKING STOPS**

In 2007, Penn State had the top two tacklers in the Big Ten, with Dan Connor (11.2) and Sean Lee (10.6) each averaging more than 10 tackles per game. Connor earned All-American first team honors that season - the second of his career - while Lee was named All-Big Ten second team.



## FIRST-TEAM ALL-B1G DEFENSIVE SELECTIONS

(SINCE 2005

1.	OHIO STATE	39
2.	PENN STATE	25
3.	MICHIGAN STATE	24
4.	IOWA	18
	MICHIGAN	18
	WISCONSIN	18



Big Ten Defensive Player of the Year award winners 4

Overtimes played vs.
Michigan in 2013
(Longest game in B1G history)

4 ago Tri

Chicago Tribune Silver Football winners 2

B1G Awards named for Penn State student-athletes





#### **HEART OF A CHAMPION**

The shoulders never slumped after Wisconsin built an early double-digit lead, instead the chinstraps were only cinched tighter and focus locked in by the Blue and White. Like they had all season, the Nittany Lions leaned on one another, offense supported defense and a sideline did everything possible to turn the game in favor of the Blue and White. Outscoring the Badgers, 24-3, in the second half, Penn State rallied to notch its fourth Big Ten crown in 24 seasons as a conference member.



#### **ADDING A FOURTH**

Since winning its first Big Ten championship in 1994 - its second season in the conference - Penn State has consistently performed on a high-level in Big Ten play, ranking among the leaders in conference championships. The Nittany Lions brought their fourth Big Ten crown back to Happy Valley in 2016 with a victory over Wisconsin in the Big Ten Championship Game, making them one of just four teams to win at least four B1G titles since 1993.



#### GET UP, IT'S GAMEDAY

For the 16th time since the program first aired in 1993, ESPN's "College GameDay" was on site for a Penn State football contest. In front of thousands of blue and white clad supporters, Penn State alum Keegan-Michael Key represented the Nittany Lions as the show's guest picker - it was no surprise that he picked his Nittany Lions as the victor.







#### **AIR RAID**

Quarterback Trace McSorley lit up the Indianapolis skyline to the tune of a Big Ten-record 384 yards passing and a Championship Game-record four touchdown passes. It started with a scoring strike to Mike Gesicki, followed by a pair of touchdown passes to Saeed Blacknall and an 18-yard drop-in-a-bucket to Saquon Barkley that gave Penn State the lead for good.

Blacknall accounted for 155 of McSorley's 384 yards passing, setting a Big Ten Championship Game record. On Penn State's final offensive play of the first half, Blacknall hauled in a 40-yard touchdown reception and, on PSU's next offensive play, caught a 70-yard scoring strike from McSorely to start the second half.

#### BY THE NUMBERS:

384

Yards passing by Trace McSorley vs. Wisconsin in 2016 (Big Ten Championship Game record)

155

Receiving yards for Saeed Blacknall vs. Wisconsin in 2016 (Big Ten Championship Game record)

70

Yards on the first play of the second half on a touchdown pass from Trace McSorley to Saeed Blacknall

21

Straight points for Penn State erased an early Wisconsin lead

13

Tackles by Brandon Bell vs. Wisconsin in 2016 (Big Ten Championship Game record)

8

Catches for DaeSean Hamilton vs. Wisconsin in 2016 (2nd in B1G Championship Game history)

1:01

Time on the clock when Grant Haley stopped Corey Clement on fourth-and-1 to seal the victory

4

Big Ten Championships (1994, 2005, 2008, 2016)

## POSTSEASON PROWESS

Playing on New Year's Day is a dream of any college football student-athlete, and Penn State has a track record of being among the last teams on the annual bowl schedule. The Nittany Lions own 29 all-time appearances in January bowl games, including wins in five different New Year's bowl games since joining the Big Ten.





#### **WALK-OFF IN THE BRONX**

Penn State earned its stripes in its first visit to the New Era Pinstripe Bowl, toppling Boston College, 31-30, in overtime in 2014. The game began with a bowl-record-tying 72-yard touchdown pass from Christian Hackenberg to Chris Godwin and ended when Sam Ficken converted his extra point attempt in overtime following a Kyle Carter scoring grab. The Pinstripe Bowl win gave Penn State a win in its 13th different bowl game in school history.





#### **FORTY-SIX & COUNTING**

The tradition began in 1923 with a trip to the West Coast and a berth in the Rose Bowl and continued in 2017 with Penn State's fourth appearance in the "Granddaddy of Them All." The 2017 Rose Bowl marked the 47th overall appearance in the school's bowl history, which is tied for No. 9 in NCAA history.



#### SIX VICTORIES

Penn State is one of only two teams with an unblemished record in the desert (at least three games played). The six wins in the Fiesta Bowl are the most by any team in the bowl's history.



#### THAT TOOK A WHILE

The first triple overtime contest in BCS history ended with Kevin Kelly's 29-yard field goal, as Penn State toppled Florida State in 2006, 26-23, in the longest game in Orange Bowl history.

#### BY THE NUMBERS

1923

First bowl appearance in the first official Rose Bowl Game

.617

Winning percentage in 47 bowl appearances (6th in NCAA history)

84

Fiesta Bowl record for longest run from scrimmage by Chafie Fields in 1997

47

Bowl Appearances in school history (T-9th in NCAA history)

28

Penn State victories in bowl games (T-5th in NCAA history)

18

Fiesta Bowl record for tackles set by Matt Millen in 1977

13

Different bowl games won

5

Tackles for loss by NaVorro Bowman in 2009 Rose Bowl (Rose Bowl Game Record)

4

Consecutive plays scoring a touchdown in the 2017 Rose Bowl, marking only second time in the last 10 seasons an FBS team has scored on four-straight plays

2

National Championships



#### WINNING PERCENTAGE IN NEW YEARS SIX BOWL GAMES

(SINCE 1940 - MINIMUM 10 GAMES PLAYED)

1.	USC	.710
2.	PENN STATE	.690
3.	MISSISSIPPI	.688
4.	LSU	.635
5.	OKLAHOMA	.625
	WASHINGTON	.625



Penn State is the only team in Rose Bowl history with multiple scoring drives of 15-seconds or less. Two came against Oregon in the 1995 Rose Bowl, with Ki-Jana Carter breaking an 84-yard touchdown run and Jon Witman rumbled in from nine yards out after a Ducks turnover for the scores. In the 2017 Rose Bowl, Trace McSorley found Chris Godwin for a 72-yard scoring strike, before McSorley converted a USC turnover into six points on the next snap.




## WELCOME TO THE ROSE BOWL GAME Pre



1 of 3

Penn State is one of only three Big Ten institutions to appear in the Rose Bowl three-or-more times since the Nittany Lions joined the Big Ten Conference.





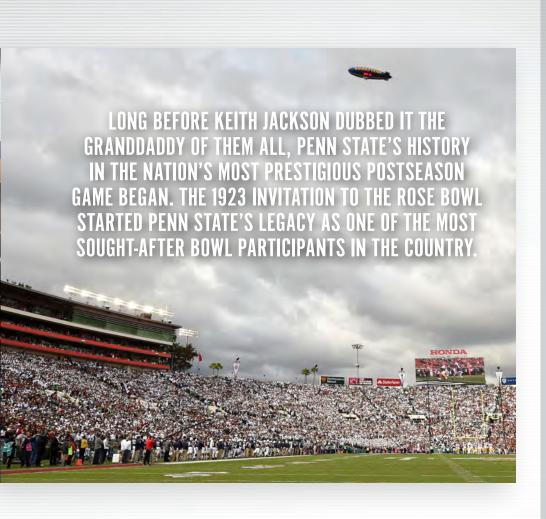




#### **HOMETOWN GUY**

Koa Farmer grew up just 15 miles from the Rose Bowl, but on February 5, 2014, the Lake View Terrace, California native decided to travel 2,500 miles to be a member of the Penn State football program with the hope of playing in the "Granddaddy of the Them All." On Jan. 2, 2017, the Nittany Lions, with Farmer starting at linebacker, gave him a homecoming he will never forget.






#### **QUICK STRIKE**

In only four appearances, Penn State's offense has been as fast at scoring as any other program in Rose Bowl history. Of the 12 fastest scoring drives, the Nittany Lions own five of them. The Blue and White are the only program with multiple scoring efforts in 15 seconds or fewer, including the quickest time to pay dirt - a 5-second touchdown run by Trace McSorley in the 2017 edition.

0:05 2017 vs. USC TD Trace MsSorley 3-yard run 0:11 2017 vs. USC TD Chris Godwin 72-yard pass from Trace McSorley Ki-Jana Carter 83-yard run 0:12 1995 vs. Oregon TD 0:13 1995 vs. Oregon TD Jon Witman 9-yard run 0:17 2017 vs. USC TD Saguon Barkley 79-yard run



#### BY THE NUMBERS:

**95,128** Attendance at the

Attendance at the 2017 Rose Bowl Game (highest of any 2016-17 bowl game)

175

Penn State is the first team to have a 175-yard rusher (Saquon Barkley, 194) and receiver (Chris Godwin, 187) in the game's history. (Both totals are PSU bowl records)

101

Points scored by Penn State (49) and USC (52) in the 2017 game (Rose Bowl Game record)

60

Penn State is the only team in Rose Bowl history with two scoring plays of 60-plus yards in a game

28

Third quarter points in 2017 (Rose Bowl Game record)

7

Extra points made by Tyler Davis in the 2017 contest (Ties Rose Bowl Game record)

4

All-time appearances in the Rose Bowl, including three since joining the Big Ten

Ist

Game played in the current Rose Bowl Stadium came on Jan. 1, 1923 between Penn State and USC

1

Kerry Collins is one of nine quarterbacks to play in the Rose Bowl and Super Bowl





#### A LEAGUE OF THEIR OWN

Since Elgie Tobin won the first NFL Championship in 1920, Penn Staters have dotted NFL rosters. With 344 players drafted all-time, Penn State is among the top-10 NCAA institutions in producing professional talent. There has been a Nittany Lion in 46 of the 51 Super Bowl games, with 55 total rings won by football lettermen.

Being prepared in life is paramount to success, and when polled by *Sporting News*, NFL General Managers and Player Personnel Directors ranked Penn State the clear-cut winner as the collegiate program that best prepares pupils for the NFL.

V THE NIIMBER

20,731 NFL games played by Nittany Lions (4th all-time)

344

Total Nittany Lions selected in the NFL Draft (7th all-time) 55

Super Bowl rings won by Penn State football lettermen 36

First Round Picks





#### PENN STATE IS LINEBACKER U.


(NO. OF LB SELECTED IN NFL DRAFT)

1.	PENN STATE	61
2.	USC	57
3.	OHIO STATE	54
4.	OKLAHOMA	44
5.	NEBRASKA	42





Penn State has produced six Pro Football Hall of Famers over the years, with (top left to bottom right) Jack Ham, Franco Harris, Mike Michalske, Lenny Moore, Mike Munchak and Dave Robinson all earning a bust in Canton's hallowed halls.



Times Penn State has seen at least five players drafted

Pro Football Hall of Fame selections

First Round picks in 2003

Picks used to select teammates Courtney Brown and LaVar Arrington in the 2000 NFL Draft

## INTO THE HALLS



#### THOSE HALLOWED HALLS

When you walk around the Pro Football Hall of Fame, you will find the bronze profiles of six Nittany Lions. Inside the College Football Hall of Fame, you will view 24 individuals with Penn State ties.

Penn State is one of 12 schools to have six or more representatives in the Pro Football Hall of Fame. Jack Ham, Franco Harris, Mike Michalske, Lenny Moore, Mike Munchak and Dave Robinson are all enshrined in Canton, Ohio, for their accomplishments on the field of play.

#### THE LEGACY CONTINUES

With Shane Conlan's induction in 2014, Penn State now has 23 players and coaches who are members of the College Football Hall of Fame. Five coaches and 18 players have earned their way into college football's Hall of Fame, with five of them being running backs and four more playing on both offense and defense during their careers.

The 24th inductee with Penn State ties is former Nittany Lion Bill Bowes, who was enshrined in 2016 for his accomplishments as the head coach at New Hampshire.







# SBC COTTON BOWL Hall of Fame

#### **BIG TIME IN THE BOWLS**

One of the nation's most sought after postseason programs also has its fair share of student-athletes enshrined in bowl game Halls of Fame. Most notable are Ki-Jana Carter (Rose), Lydell Mitchell (Cotton) and Dave Robinson (Gator). Penn State also has five honorees in the Orange Bowl Hall of Fame, including Joe Paterno, who is also a member of the Gator Bowl Hall of Fame.

#### TOP OF THE LIST

Penn State ranks tied for 10th among college programs in producing both College Football Hall of Famers and Pro Football Hall of Famers. The Nittany Lion program is tied with four other programs in College Football Hall of Famers, while they are all square with Illinois, Miami (Fla.), Oregon and UCLA in Pro Football Hall of Fame inductees.



## NATIONAL AWARD WINNERS



#### A STANDARD OF SUCCESS

When Richie Lucas claimed the Maxwell Award, given to the outstanding player in college football, in 1959, he set the standard for success at Penn State. Since that season, 32 Nittany Lions have either won or been named finalists for 60 major college football awards.

#### NASSIB ADDS TO HARDWARE

In 2015, Carl Nassib exploded onto the college football scene, as the former walk-on led the NCAA in sacks and forced fumbles, setting the school standard for sacks in a season with 15.5. For his efforts on the field and in the classroom, Nassib claimed a trio of national awards, winning the Lott IMPACT Trophy, Rotary Lombardi Award and the Ted Hendricks Award. He was named a finalist for six awards in 2015, the second-most all-time by a Penn State football student-athlete.

#### **HEISMAN INSPIRATION**

A running back built in steel country, Pennsylvania, John Cappelletti's 1973 season was highlighted by winning the Heisman Trophy. In what is considered the most moving speech ever given at the ceremonies, Cappelletti spoke from the heart about his brother, Joey, who was battling leukemia at the time, "A lot of people think I go through a lot...Only for me it is on Saturdays and it's only in the fall. For Joseph, it is all year round and it is a battle that is unending...He has always been a great inspiration to me."

### MAXWELL AWARD WINNERS ALL-TIME

#### (OUTSTANDING PLAYER IN COLLEGE FOOTBALL)


1.	PENN STATE	7
	NOTRE DAME	7
3.	NAVY	4
	OHIO STATE	4
	TEXAS	4



1959: RICH LUCAS, QB



1964: GLENN RESSLER, C/G



1969: MIKE REID, DT






#### **SEVEN-TIME FINALIST**

Paul Posluszny made things happen on the field for the Blue and White and for that he was named a finalist for national awards a school-record seven times. He was a three-time winner, twice claiming the Bednarik Award for Defensive Player of the Year and earning one Butkus Award for the nation's top linebacker.



#### THREE FOR THREE


Running back Larry Johnson broke the Penn State single game rushing record on three occasions in 2002, helping him win all three major awards in which he was named a finalist - Doak Walker, Maxwell and Walter Camp. He also finished third in the Heisman Trophy voting that season behind a pair of quarterbacks in Carson Palmer (winner) and Brad Banks.



#### **ACADEMIC EXCELLENCE**

Offensive linemen don't often get the credit they deserve on and off the field. John Urschel changed that, as he earned a pair of the most distinguished awards a college student-athlete can attain. He was named the William V. Campbell Trophy winner, the academic Heisman, and earned the James E. Sullivan Award, bestowed upon to the nation's top amateur athlete by the AAU.







60/28

On 60 occasions, Nittany Lions have been named finalists for major national awards.

Of those 60 finalists, 28 of them have walked away with the hardware.



1973: JOHN CAPPELLETTI, RB



1978: CHUCK FUSINA, QB



1994: KERRY COLLINS, QB



2002: LARRY JOHNSON, RB



## ALL-AMERICANS







#### THE CENTURY MARK

The next Penn Stater to be selected a first-team All-American will be the 100th in Penn State history. In 128 years of playing football in Happy Valley, there have been 99 All-America first team selections, with 85 different student-athletes earning the honor, most recently by defensive end Carl Nassib in 2015.










#### **SIX IN 78**

The 1978 team watched as a school-record six studentathletes were named first-team All-Americans. Ken Dorney earned his second-straight first-team nod, while Bruce Clark earned his first of two selections. Matt Bahr, Chuck Fusina, Pete Harris and Matt Millen also garnered the most heralded distinction in college football.



#### **MULTIPLE FIRST-TEAMERS**

Having one first-team All-American is a big deal, however, on 11 occasions the Penn State football program has placed three-or-more student-athletes on the top All-America squad. It first happened in 1969 and last occurred during the 2002 campaign.



The list reads like a veritable who's who of college football lore. From W.T. "Mother" Dunn in 1906 to Glenn Ressler in 1964. Ted Kwalick in 1967 & 1968 to Kyle Brady in 1994. It's names like Arrington, Bahr, Collins, Mauti and Zordich. The list goes on and on, and college football's best continually put on the blue and white uniform to play for those who have come before them and continue laying the foundation for one of college football's most storied programs.

#### BY THE NUMBERS

169

Total All-America selections in school history
(1st, 2nd & 3rd team)

142

Student-athletes selected as an All-American

99

First-team All-America selections in school history

46

Of the last 50 years with an All-American for Penn State (1st, 2nd & 3rd team)

41

Consensus All-Americans

26

First-team All-Americans since 2000

19

First-team All-American linebackers from Linebacker U.

17

Penn State student-athletes have earned All-America and Academic All-America honors

14

Penn Staters have earned multiple All-America first team honors

#### LIVING UP TO THE MONIKER

Many times when college athletics are mentioned, the term student-athlete is used and at Penn State that is held with the highest regard. Seventeen different Penn Staters have earned both Academic All-America honors and on-field All-America honors (1st, 2nd or 3rd team) during their respective careers.



Kurt Allerman, LB



Chris Bahr,



lack Ralorunos Ol



Bruce Bannon, D




Rich Buzin, (



Keith Dorney, OL\*



Jeff Hartings, OL



Dave Joyner, OL\*



Mark Markovich, OL



Dan Natale, TE



Dannic Onkotz I R



Charlie Pittman, RB \*



Paul Posluszny, LB\*



Scott Radecic, LB



Mark Robinson, DB



John Urschel, OL



Stefen Wisniewski, OL \*


\*Earned first-team All-American honors

W.T. "Mother" Dunn led Penn State to an 8-1-1 record, as the center captained a team that shut out nine of its 10 opponents. Dunn was selected a first-team All-American by Walter Camp at the age of 29.




UNRIVALED
PENN STATE FOOTBALL

#### **ALL-AMERICANS**




#### THREE IN A ROW

The latest in the line of two-time first-team All-Americans is Dan Connor, who earned the honors in 2006 and 2007. A year after he watched teammate Paul Posluszny win the Bednarik Award in 2006, Connor claimed the award given to the Nation's Defensive Player of the Year in 2007.



#### THIRTY-EIGHT

Penn State has seen 38 different student-athletes named consensus All-American for 41 honors, including eight since 2000. Of those 38, there have been 13 Penn Staters to earn unanimous All-America selection, with Carl Nassib doing so in 2015.



#### HIGH FIVE

The 1994 squad placed an NCAA-best five student-athletes on the All-America first team, including unanimous pick Ki-Jana Carter, consensus selection Kerry Collins, along with Kyle Brady, Bobby Engram and Jeff Hartings.



#### **DEFENSE AND OFFENSE**

Linebacker Dennis Onkotz and tight end Ted Kwalick each earned All-America first team honors in 1968 and both were two-time first team selections in their respective careers. Kwalick earned his second nod in 1967, while Onkotz was also a first-teamer in 1969.

## GAME DAY IN HAPPY VALLEY



— Lee Corso, *ESPN*'s "College GameDay"

#### IT TAKES A VILLAGE

It isn't just about the team arrival or the battle on the field; game day is about the cumulative efforts of everyone involved. From Nittanyville to the Penn State Blue Band, the spirit squads to the 'S' Zone, or the tailgaters to the ticket takers, every Penn Stater has a hand in making Happy Valley the best show in college football.









#### TRADITION CONTINUES

As they have for years, the Penn State football team arrives at Beaver Stadium via the classic Blue Buses, however, they no longer take the left-hand turn onto Curtin Road. The team now exits the caravan at the corner of Porter and Curtin and the team walks through a sea of cheering fans on the way into Beaver Stadium.





#### **GET UP...IT'S GAMEDAY**

ESPN's "College GameDay" made the trek to Happy Valley for the first time in 1999 for the season-opening contest between No. 3 Penn State and No. 4 Arizona. The Nittany Lions have hosted the GameDay crew on four occasions.

Sports Illustrated dubbed it "Greatest Show in College Football," however Penn State fans refer to it simply as Saturday. Other than packing the nation's second-largest stadium with nearly 107,000 screaming fans, many more make the trek to campus to enjoy tailgating and camaraderie and maybe some Creamery ice cream.

#### 107K

When 107,000 fans reach full throat inside Beaver Stadium, the defense must have forced a third down or the Nittany Lion is dancing around celebrating a score. However, with so many fans, tickets are not easy to come by. More than 85,000 seats are sold on a season ticket basis each year including 21,000 student season ticket holders.



#### **NITTANYVILLE**

It's not the postal service, but Nittanyville's dedication to make Beaver Stadium the toughest venue in college football is unmatched. No matter sun, rain, snow or dead of night, Nittanyville is always there to create an avalanche of sound.



## COLLEGE FOOTBALL'S UNRIVALED SETTING



#### 107K STRONG

Penn State fans fill Beaver Stadium to the brim every fall, providing an electric and exciting atmosphere for the Nittany Lions each Saturday inside the nation's second-largest venue. The eruption of 107,000 blue and white clad fans fill the valley as the team emerges from the South Tunnel and the steel foundation of the stadium shakes when "Zombie Nation" pumps through the speakers on a pivotal third-down stand.





## 3rd

The University Park campus becomes the third largest city in Pennsylvania on game days, driving the local economy to the tune of \$40 million annually.

#### 2016 NCAA ATTENDANCE LEADERS

#### (AVERAGE ATTENDANCE)

1.	MICHIGAN	110,468
2.	OHIO STATE	107,278
3.	TEXAS A&M	101,917
4.	ALABAMA	101,821
5.	LSU	101,231
6.	TENNESSEE	100,968
7.	PENN STATE	100,257
8.	TEXAS	97,881
9.	GEORGIA	92,746
10.	NEBRASKA	90,200

278-72

Penn State has won nearly 80 percent of its games in front of the Nittany Lion faithful, compiling an all-time mark of 278-72 at Beaver Stadium, including an unblemished 7-0 mark during the 2016 campaign and 13-1 mark in the last two seasons.

#### LARGEST NCAA FOOTBALL STADIUMS

1.	MICHIGAN	107,601
2.	PENN STATE	106,572
3.	OHIO STATE	102,854
4.	TEXAS A&M	102,733
5.	TENNESSEE	102, 455



#### PENN STATE WHITE OUT

On October 9, 2004, 21,000 students clad in white set the wheels in motion for one of the most replicated experiences in college sports, the Penn State White Out. The phenomenon evolved from a student-only event into a full stadium White Out in 2007.

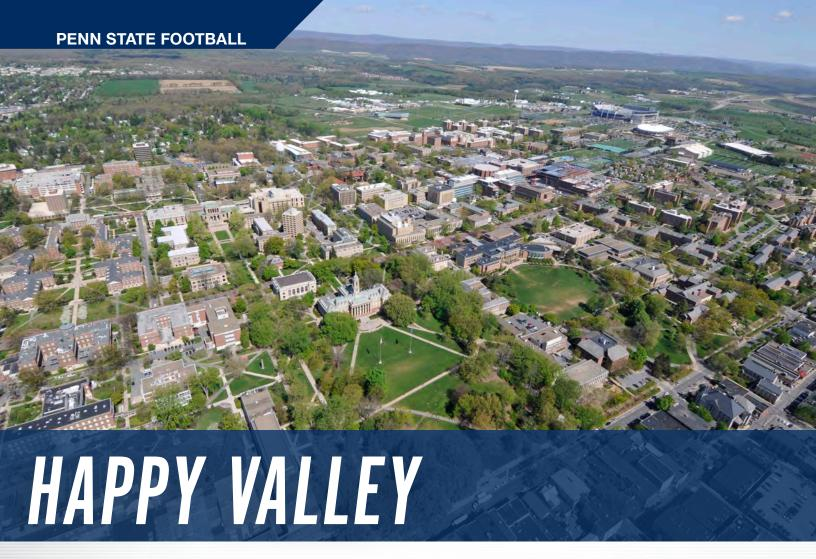



#### **GONE IN A FLASH**

The No. 1 student section in the nation [NCAA.com, 2014] has sold out consistently for over four decades, with many of those sellouts occurring in just minutes. The 2008 allotment sold out in under 20 minutes, with the freshman, sophomore and junior classes taking just nine minutes total to gather up nearly 15,000 tickets.









#### PLAN AN ADVENTURE

Looking to add some adventure to your life? State College was named one of *National Geographic's* Top 100 Adventure Towns. From the Waffle Shop to Mt. Nittany, local music and fly fishing, our central Pennsylvania positioning makes us a hidden gem.

The Central Pennsylvania Festival of the Arts (Arts Fest) brings more than 125,000 people to Happy Valley over five days each July. The Festival is one of the nation's premier outdoor fine art events made possible by tremendous community support to produce a unique cultural experience.

#### **WE ARE... A COLLEGE TOWN**

Using a matrix of a dozen factors, including livability, education, safety and activities, *Niche.com* rated State College as the No. 15 College Town, including the top campus in the Commonwealth. The University Park campus was also rated as the No. 13 public university in the country.





#### THERE FROM THE START

"The Corner Room" located on the corner of Pugh Street and College Avenue has been a State College staple since 1855. Originally named "Jack's Roadhouse," the establishment became the "The Corner Room" in 1926 and has been going strong ever since.



"Old Willow," planted in 1859 by William Waring, was revered for its ties to several campus traditions and lived on The Mall until 1976. Though the original tree perished in 1921, it was replaced multiple times by cuttings grown from it, until disease took the last tree at the spot in 1976. A Penn State historical marker sits at the site of "Old Willow" to highlight its place on the National Register of Historic Places.





## 16,000+

Fans pack the Bryce Jordan Center for special events and athletic contests. Acts have included Garth Brooks, Brantley Gilbert, Billy Joel, Kevin Hart, Bruce Springsteen and Jay Z. In 2013, a then-NCAA record crowd of 15,996 spectators watched the three-time defending National Champion Penn State wrestling squad take down Pittsburgh in the venue.



From Eisenhower Auditorium to Beaver Stadium, Penn Staters flock to every speaker, performance and event on campus. The Nittany Lion faithful enjoy some of the most historic venues, like Rec Hall, while laying claim to the most state-of-the-art buildings, like Pegula Ice Arena, as well.

A classic college town located in the Nittany Valley, State College is renowned for its beauty, charm and youthful lifestyle.

Quaint shops and popular restaurants share the cozy downtown area with contemporary retail stores and gathering spots for locals and students alike.

And it all lies in the shadow of the legendary Mt. Nittany in what is affectionately known as "Happy Valley."



## WE ARE...





#### TRUE COLORS

Penn State's student-athletes are instantly identified by their blue and white uniforms — but those weren't the original school colors. In October 1887, the student body unanimously chose dark pink and black. After the pink faded to white on many of the uniforms, the students opted for blue in place of black and white as the official school colors. The iconic blue and white became official on March 18, 1890.

In 1999, the Penn State Lion Ambassadors, the student alumni corps, revived one of the oldest traditions in college football — the Block 'S' — in the student section at Beaver Stadium. Now, 700 underclassmen don coordinated blue and white t-shirts to create the giant block 'S' each home Saturday. On Homecoming, the 'S' Zone bears the school's original colors of pink and black to pay homage.



#### THE LION SHRINE

Penn State's Lion Shrine was dedicated on Oct. 24, 1942, during Homecoming weekend. The 13-ton block of Indiana limestone was molded into the most recognizable symbol of Penn State by renowned sculpture Heinz Warneke. A gift of the Class of 1940, it rests in a natural setting of trees near the Recreation Building (Rec Hall) and is the second-most photographed landmark in the state of Pennsylvania.

The Lion Shrine's home was improved and enhanced thanks to a gift from the Class of 2012.



#### **WE ARE**

In the 1970s, the cheerleaders sought out a new cheer and so was born, "We Are... Penn State." The cheer didn't catch on right away, but it caught hold in the early 1980s and now echoes through Beaver Stadium each Saturday in the fall. The cheerleaders later added "Thank You...You're Welcome."

The first use of the phrase "We are Penn State" is often attributed to football All-American Steve Suhey. A captain on the 1947 Cotton Bowl team, Suhey used the phrase as the team, an early racially-integrated unit, was faced with several situations in which Penn State's African-American players were not welcome to participate. Pointing at all of his teammates, Suhey, a team captain, said "We're Penn State and we play together or we don't play."

The Class of 2013 chose to have this slogan immortalized with a sculpture serving as a visual representation of what it means to be a Penn Stater. Created by Penn State alumnus Johnathan Cramer, the sculpture is made out of mirror-polished, stainless steel. The 12-foot-tall sculpture rests on a stone base and is located in the shadow of Beaver Stadium at the corner of Curtin Road and University Drive.



#### PENN STATE STAPLES

**Old Main:** Originally erected in the 1850s, the current Old Main has been in use since 1930. Used as student and staff housing in the early days, Old Main is now the administrative hub of the University Park campus. The clock tower was a gift from the Class of 1904 and was moved from the original building to the top of Old Main.

**Protecting Our Turf:** It is often said that the sun never sets on Penn State turfgrass surfaces. This is made possible through the Penn State Center for Turfgrass Science, a program that has been at the forefront of cutting edge research in its field since 1929.

**Berkey Creamery:** Dairy research began at Penn State in 1865, and the Creamery has been setting milestones ever since. From Baskin-Robbins to Haagen-Dazs, industry pros flock to Penn State to learn how to craft ice cream perfection.

**THON:** A student-run philanthropy committed to enhancing the lives of children and families impacted by childhood cancer, the Penn State IFC/Panhellenic Dance Marathon is a year-long effort, which culminates with a 46-hour dance marathon. The event has raised more than \$147 million for Four Diamonds at Penn State Hershey Children's Hospital in its history.

**The HUB:** Since the 1920s, Penn State students had been clamoring for a central gathering place, but it wasn't until 1953 that vision became reality in what was know as the Hetzel Union Building. After a handful of temporary locations, the University broke ground on what is now named the HUB-Robeson Center, the most highly trafficked building on campus, spanning 305,000 square feet.





#### **WALL-TO-WALL COVERAGE**

Penn State has long been a media darling, as the Nittany Lions' program prestige and performance on the field make them a weekly choice for national television coverage. The black shoes and basic blues can be found on channels from ABC to FOX, and the Big Ten Network to ESPN, along with coverage from the biggest print media organizations in the nation.









280/282

Penn State has had 280 of its last 282 games overall televised including 173 consecutive games.

THE NUMBER

#### 90 Million

Homes in U.S. and internationally that have the Big Ten Network

#### 22 Million

Monthly readership for online and print outlets covering Penn State regularly

#### 200

Or more credentialed media members for each home game

#### 173

Straight games appearing on national television









13

Over the last 13 seasons, every Penn State game has aired on either ABC, FOX, the Big Ten Network, NBC or one of the ESPN, Inc. family of channels.

#### **BIG TELEVISION**

In 2007, the Big Ten Conference embarked on a joint venture with the FOX Entertainment Group to begin the first internationally distributed network dedicated to covering a single collegiate athletic conference. The Big Ten Network continues to lead the charge in promoting the nation's oldest athletic conference through live events, studio shows, documentaries and other related programming.

#### REGULAR SEASON TV APPEARANCES

(SINCE 1995)

1.	PENN STATE	257
	MICHIGAN	257
3.	OHIO STATE	256
4.	FLORIDA STATE	248
5.	FLORIDA	233







Radio affiliates make up the Penn State Sports Network Appearances on ESPN's "College GameDay"

Of the Top 10 rated Big Ten football games on ESPN

Trips by *ESPN*'s "College GameDay" to Beaver Stadium

## ON THE COVER


#### A PICTURE IS WORTH A THOUSAND WORDS


When a dramatic image graces the cover of a national publication, you no doubt find yourself immersed in the story. Penn State football is among the select few universities to have the staying power to continually see their images grace the covers of numerous national publications, continually creating memories for Nittany Nation.


22

22 million is the approximate monthly readership for the online and print outlets that cover Penn State regularly.



















#### THE SPREAD

Penn State was a spread team well before the offensive scheme became mainstream, gracing the pages of ESPN The Magazine, Sporting News and Sports Illustrated with some of the most polarizing figures and stories on the national scene.


#### **LOCAL COVERAGE**

Along with national attention, Penn State is covered extensively throughout the state and region. Among the 80+credentialed media outlets that cover the Nittany Lions when at home, the program also boasts the largest traveling media contingent in the Big Ten, with 15-20 daily newspapers, along with multiple radio and television outlets following the Blue and White around Big Ten country.













Penn State has graced the cover of Sports Illustrated on 15 occasions.
Who will be next?



## SUCCESS WITH HONOR

#### **COMPETE IN THE CLASSROOM**

Head coach James Franklin has always said his teams compete in everything they do, and the classroom is no exception. In three years on the University Park campus, Franklin's team has had 50 or more student-athletes with a 3.0 semester GPA in seven of the last nine semesters (including summer).

89%

Graduation rate for Penn State studentathletes, including an 80% rate for the football program, which is nearly 10 points higher than the national average.

#### **WELL-ROUNDED STUDENT-ATHLETE**

An All-American on the field and in the classroom, linebacker Paul Posluszny is the only defensive player to ever win National Defensive Player of the Year and CoSIDA Academic All-American of the Year honors in the same season (2006). Posluszny was a two-time first-team Academic All-American and earned a pair of first-team All-American nods on the field, doing so in 2005 and 2006.



# ALL-TIME COSIDA ACADEMIC ALL-AMERICANS

FOOTBALL ONLY)

1.	NEBRASKA	107
2.	PENN STATE	65
3.	NOTRE DAME	60
4.	OHIO STATE	53
5.	OKLAHOMA	52
6.	STANFORD	48
7.	TEXAS	37
	MICHIGAN STATE	37
9.	AIR FORCE	35
	MICHIGAN	35
	NORTHWESTERN	35



















### BY THE NUMBERS

389

Academic All-Big Ten performers since joining the conference in 1993

80

Percent Graduation Success Rate for Penn State football

51

Football Student-Athletes with 3.00 GPAs following 2016 Fall semester

28

School record number of Academic All-Big Ten performers in 2012

24

Of Penn State's 32 NFL players in 2016 had already earned their degrees

17

National Football Foundation Scholar Athletes (3rd Nationally)

13

Repeat first-team Academic

All-American selections in program
history

2

CoSIDA Academic All-America Hall of Fame members

1

Ranking by *USA Today* in 2014 Best School for Student-Athlete Academic Success

# GIVING BACK

### IN THE COMMUNITY

The Penn State football program has long prided itself on being active in the community and giving back to those that give so much to Penn State University. From participating in THON and Special Olympics, Penn State also volunteers countless hours to making sure the community knows their daily efforts are appreciated.



# **RECORD-BREAKING SERVICE**

For the second-straight season in 2016-17, the offensive unit (above) claimed Penn State's CHAMPS Cup for community outreach. As a team, the Nittany Lions have compiled more than 6,100 hours of community service related activities since James Franklin arrived on campus, including a program record 2,200 hours in 2015-16.

In each of the last two seasons, Penn State has accumulated more than 2,000 hours of community service.







# HELPING OTHERS WITH NEEDS

The initiatives that Penn State football studentathletes are active with include Special Olympics, THON, United Way Day of Caring and Giving Tuesday. Along with those - and many others - the Blue and White consistently host groups at Lasch Building as a way of reaching out to the local community.






# STILL GIVING

Staying connected is also something Penn Staters do and that is no different with football alumni. Devon Still and his daughter, Leah, came back to THON in 2016 to speak to the crowd. Leah was diagnosed with stage 4 neuroblastoma in 2015. She battled and beat cancer.



# LIFT FOR LIFE





# A CALL FOR ACTION

When Scott Shirley's father was diagnosed with kidney cancer in 2003, his family was told the disease didn't typically respond to traditional treatments, which made it rare and therefore didn't attract research and development. That wasn't good enough for his teammates, who used the platform as student-athletes to give the fight against rare diseases a voice - thus Lift For Life was born.

Lift For Life is organized and run by Uplifting Athletes, a non-profit organization that inspires the rare disease community with hope through the power of sport. The national network of chapters is run by current football student-athletes, providing them with an opportunity to gain practical job skills while learning how to leverage their assets and abilities to make a positive and lasting impact.



# 1327 1 November 25 10 14 Partie or one or Upditting Athletes Inc. \$51,900.8 Continuing Hill. 1281 - onthing He more lived 128 co. 1 November 25 10 14 Partie or one or Upditting Athletes Inc. \$51,900.8 Continuing Hill. 1281 - onthing He more lived 128 co. November 25 10 14 Partie or one of the Middle Institute Hill Institute Hi

### RAISING THE BAR

For 14 summers the Penn State football team has gathered for Lift For Life, and though the format has changed from strictly weight lifting-based to a team fitness test format, the fans continue to come out and support. A program-record \$150,990 was raised during the 2014 event and after bringing in \$73,000 in 2016, the all-time total has been pushed to nearly \$1.2 million raised to benefit kidney cancer research and the rare disease community.

### MAN BEHIND THE MISSION

With a master's in engineering, Scott Shirley (3rd from left) began his professional career designing buildings - his dream job - but upon his father's passing from kidney cancer in 2005, Uplifting Athletes became his mission. First, as a hobby, Shirley soon realized that the cause needed full time attention, so he packed up and moved home to get the non-profit off the ground in 2007. From two schools in 2007, Uplifting Athletes now has 24 chapters from coast-to-coast.

While the event was fun to watch, the Uplifting Athletes leadership thought there might be a way to get the younger fans more involved. So, in 2015 they decided to add the first ever Kids Combine, where the newest Nittany Lions - incoming freshmen - interacted with boys and girls, while running them through an NFL Combinestyle event.

# LIFT FOR LIFE PRESIDENTS

JASON CABINDA.

2017

2003

TRACE MCSORLEY 2016 **GARRETT SICKELS** 2015 **BEN KLINE** 2014 **BEN KLINE** 2013 **ERIC SHRIVE** 2012 MIKE FARRELL 2011 MIKE FARRELL 2010 **BRETT BRACKETT** 2009 **BRETT BRACKETT** 2008 **BRETT BRACKETT** 2007 **KEVIN SUHEY** 2006 **KEVIN SUHEY** 2005 MATT CAMPOLONGO, LANCE ANTOLICK, **CURT REESE** 2004 ROBBIE GOULD, JONATHAN NABAVI

DAVE COSTLOW.

DAMONE JONES, SCOTT SHIRLEY



### RARE DISEASE CHAMPION AWARD

Presented annually to recognize a leader in the world of college football to make a positive and lasting impact on the rare disease community, the 2013 Uplifting Athletes Rare Disease Champion Award was bestowed upon Nittany Lion offensive lineman Eric Shrive (*above*). During his Penn State career, Shrive personally raised more than \$112,000 to benefit the fight against kidney cancer.


# MORE THAN A DEGREE



# NATION'S LARGEST

The Penn State Alumni Association ranks as the largest organization of its kind among colleges and universities. There are more than 660,000 Penn State alumni worldwide and they do not sit on their hands. They are active in their University and they love football.

Penn Staters have distinguished themselves in a wide variety of professions. Former Nittany Lions are company presidents, business owners and leaders in the financial world. Others are lawyers, doctors, dentists, engineers, teachers, coaches, computer and technology specialists, administrators, consultants, supervisors and members of the media, to name just a few of the professions.



# **KEEGAN-MICHAEL KEY**

Earning his Master of Fine Arts degree from the University Park campus, Keegan-Michael Key may have done his best impression when playing head coach James Franklin during a team meeting in 2015. Key returned to campus as the Grand Marshall of Penn State's Homecoming in 2015. The actor, writer and comedian is best known for his roles on "MADtv" and "Key & Peele", while also appearing on shows like "ER," "Fargo," and "Whose Line is it Anyway?".



### **NOTABLE ALUMNI**

(Left to right, top row to bottom row) **LARA SPENCER** — B.A. in Broadcast, Cable ('91). "Good Morning America" co-anchor. **MARK PARKER** — B.A. in Political Science ('91). President and CEO of NIKE, Inc. **GUION BLUFORD** — B.S. in Aerospace Engineering ('64). NASA Specialist on Challenger and Discovery. **MIKE MUNCHAK** — B.S. in Business Logistics ('82). Pro Football Hall of Fame/Pittsburgh Steelers offensive line coach. **DONALD P. BELLISARIO** — B.A. in Journalism ('61). Namesake for Penn State's Donald P. Bellisario College of Communications and noted writer, producer and director. **JACK HAM & STEVE JONES** — B.S. in Insurance and Real Estate ('71). B.S. in Speech Communications/ Broadcasting ('80). Pro Football Hall of Fame/Penn State Radio Network team. **LISA SALTERS** — B.A. in Journalism ('88). "*ESPN* Monday Night Football" and NBA Reporter.



JOHN ANISTON

B.A. in Liberal Arts, '55

John Aniston is a long-time soap opera actor known for his role on "Days of Our Lives." He is the father of actress Jennifer Aniston.



JESSE ARNELLE

B.A. in Liberal Arts, '55 Juris Doctorate, '62

Former chairman of Penn State's Board of Trustees, Jesse Arnelle retired as senior partner of the San Francisco-based law firm of Arnelle, Hastie, McGee, Willis and Greene.



**ALLISON BAVER** 

B.S. in Business, '03

Allison Baver is the American speed skating record-holder in the 1,5000m and won a bronze medal in the 2010 Winter Olympic Games.



TY BURRELL

Master of Theatre Arts, '97

Ty Burrell is an actor and comedian, best known for his role as Phil Dunphy in ABC's primetime comedy, "Modern Family."



MATT MILLEN

B.S. in Marketing, '80

Matt Millen played in the NFL for 12 years and earned four Super Bowl rings. The former president of the Detroit Lions, he currently serves as an analyst on FOX and Big Ten Network football productions.



DANA O'NEIL

B.A. in Print Journalism, '90

A former lead NCAA basketball reporter for ESPN, Dana O'Neil also served as president of the U.S. Basketball Writers Association.



**MIKE REID** 

B.A. in Music, '69

Outland Trophy winner Mike Reid has collected Grammy Awards as a prolific pop and country music entertainer and songwriter.



TOM VERDUCCI

B.A.in Journalism, '82

Tom Verducci is a senior writer for *Sports Illustrated* magazine and one of the nation's most prominent baseball writers. He is also a contributor for MLB Network and the TBS coverage of the MLB postseason.





# PENNSYLVANIA KID WITH A PENN STATE HEART

From Langhorne, Pennsylvania, a Philadelphia suburb, James Franklin spent many summers in Pittsburgh during his youth, and graduated from East Stroudsburg University. He was a two-time All-Pennsylvania State Athletic Conference (*PSAC*) selection at quarterback, breaking or tying 23 school records during his career. Franklin coached one season at his alma mater and one year at Kutztown University, another PSAC institution.

The passion and vision that Franklin has for the Penn State program is built on a foundation of four core values: a positive attitude, unrivaled work-ethic, compete in everything you do and the willingness to sacrifice for the good of the group.

Just days before he was named the Nittany Lions' head coach, the engaging Franklin was in Pasadena, California, appearing on multiple ESPN platforms throughout the day during the network's coverage of the BCS National Championship Game in the Rose Bowl. Franklin began 2015 in Fort Worth, Texas as a part of ESPN's College Football Playoff National Championship Game coverage on College Football Live. He also provided analysis for the FOX's pregame, halftime and postgame coverage of the Big Ten Championship Game in 2015.





### **FAMILY MAN**

When you are a football coach, you spend a lot of time at the office and on the field, however, James Franklin likes to say he has two daughters - Shola & Addison - and 95 sons and every decision he makes is based on that premise.



Franklin still owns the single game record for rushing yards by a quarterback at East Stroudsburg, piling up 150 yards on 28 carries vs. Southern Connecticut State in 1994. Franklin left as East Stroudsburg's single season total offense (3,129) and passing yardage (2,586) record holder. He finished his career as the all-time leader in quarterback rushing yards (1,077), becoming the first quarterback in school history to ever rush for 1,000 yards.



# **HEAD COACHING SUCCESS**

In his six years as a head coach, Franklin has guided each of his teams to the postseason, including the 2017 Rose Bowl. In 2014, Franklin led Penn State to an overtime victory in the New Era Pinstripe Bowl, claiming a 31-30 victory inside Yankee Stadium, and guided the Blue and White to the 2016 TaxSlayer Bowl. Additionally, Franklin led Vanderbilt to three bowl appearances, including consecutive bowl wins for the first time in program history, winning the Music City Bowl over NC State and the BBVA Compass Bowl vs. Houston. The Commodores had played in four bowl games all-time in the 121 seasons prior to his arrival; none in consecutive years.

Franklin has been instrumental in bringing success at every stop in his coaching career. His tenure as head coach at Vanderbilt was historic, as he led the Commodores to consecutive Top 25 finishes, a pair of nine-win seasons and two bowl victories, all for the first time in school history. During the 2013 season, Vanderbilt defeated Florida, Georgia and Tennessee all in the same season for the first time in program history. At Maryland, he helped the Terrapins improve from 5-6 the year before he arrived to a 10-plus win team in his second, third and fourth years on the coaching staff.

23

Franklin enters his 23rd season in coaching, with 22 years at the collegiate level. He also spent one season with the NFL's Green Bay Packers as the wide receivers coach.





# BUILDING THE PRIDE

# **NITTANY LION COACHING STAFF**



Associate Head Coach, Defensive Coordinator and Linebackers Coach Brent Pry hails from just 40 miles southwest of State College in Altoona. Pry first met head coach James Franklin at East Stroudsburg when Franklin was a quarterback and Pry served as an assistant coach.



Offensive Coordinator and Quarterbacks Coach Joe Moorhead built Fordham into an FCS playoff regular, earning a 38-13 overall record in four seasons as head coach. Moorhead then transformed Penn State's offense into one of the best in the nation in 2016, setting or tying 31 offensive records during the Big Ten Championship campaign.





Special Teams Coordinator and Running Backs Coach Charles Huff spent the 2012 season with the Buffalo Bills, tutoring C.J. Spiller to his first 1,000-yard rushing season and a Pro Bowl invitation. Huff has watched Saquon Barkley break the 1,000-yard mark in both 2015 and 2016.



Co-Defensive Coordinator and Safeties Coach Tim Banks was a two-time All-Mid-American Conference cornerback at Central Michigan. Banks led CMU with 105 tackles in 1993 and served as co-captain on the Chippewas' 1994 MAC Championship team.



Offensive Recruiting Coordinator and Wide Receivers Coach Josh Gattis has coached the all-time leading pass catcher in two different conferences. Gattis' pupils lead the SEC (*J. Matthews*) and Mid-American Conference (*J. White*) in career receiving yardage.



Offensive Line Coach Matt Limegrover has 16 years of experience as an offensive coordinator. While at Minnesota, Limegrover's offense increased its scoring average by 10 points from 2011-14, which included three consecutive bowl games.



Passing Game Coordinator and Tight Ends Coach Ricky Rahne was a three-time team MVP as a quarterback at Cornell. A 2002 graduate, Rahne threw for 7,710 yards and set 33 Cornell passing records during his career. He was inducted into the Cornell Hall of Fame in 2014.



Run Game Coordinator and Defensive Line Coach Sean Spencer nicknames his D-line unit the "Wild Dogs" for its relentless pursuit of the offensive ball carrier. Spencer has mentored six different Nittany Lion defensive linemen to All-Big Ten honors in three seasons.

As a player and coach,
Terry Smith has spent eight years
with the Blue and White.

Smith tallied 108 receptions and scored 15 touchdowns as a player before being drafted by the Washington Redskins in 1992.




Assistant Head Coach, Defensive Recruiting Coordinator and Cornerbacks Coach Terry Smith played for the Nittany Lions from 1988-91 and remains as one of the program's most decorated wide receivers.



# LASCH FOOTBALL COMPLEX





# THE LASCH LEGACY

The Mildred & Louis Lasch Football Complex is the headquarters for Penn State football. The complex houses everything that the coaching staff and student-athletes need to be successful - on and off the field - on a daily basis. From the pristinely manicured outdoor practice fields to the Morgan Academic Center and everything in between, the Lasch Football Complex is a one-stop shop.

### **SECOND TO NONE**

The Lasch Football Complex houses two full-size natural grass surfaces, one full-sized turf field outdoor and a full-sized turf surface inside Holuba Hall, as well as a player's lounge, fully-stocked nutrition bar, coaches offices, meeting rooms, athletic training facilities, whirlpool therapy room and a newly-renovated team locker room.

V THE NIIMBERS

8,900 Square foot locker room 4,600
Square foot
equipment room

700
Pound "We Are" sign suspended in the front entrance

500 Square-foot Motivational Pass-Thru



# **UPGRADING THE LIONS' LAIR**

Opened in 2000, the Lasch Football Complex received a face lift prior to the 2016 season, with modern updates being completed in the lobby, team locker room, athletic training facilities and various other corridors of the structure. The 21st century design features powerful and progressive themes that keep in line with the clean, classic Penn State tradition. The team auditorium showcases the Penn State football core values with imagery displayed throughout the room, while the locker room concept continues the classic Penn State theme and features a new ceiling design with an integrated logo and new multi-functional lockers.













125

Custom designed lockers with USB power outlets and dedicated ventilation in each locker 4

Full-size football fields (2 natural, 2 turf)

3 ydroth

Hydrotherapy pools

2

Chairs in the locker room barbershop

# IRON LIONS



# THE SAYING GOES...

As iron sharpens iron, so one man sharpens another, and the John and Willie Leone Family Strength and Conditioning Center is where the Nittany Lions lay the foundation for success on the field. The veterans lead the newcomers in showing them exactly what is expected on a daily basis.



# **FOLLOWING THE MASTER**

Dwight Galt, the Assistant Athletics Director for Performance Enhancement, earned the prestigious distinction as a Master Strength and Conditioning Coach, while also holding his certification from the Collegiate Strength and Conditioning Coaches' Association.







### HITTING THE WEIGHTS & REFUELING

More than 20,000 pounds of free weights stack on 24 stations inside the walls of the strength and conditioning center. Each station is prepared for every rep and set and contains equipment for full body workouts.

2

Master Strength and Conditioning coaches on Penn State's football staff.



Chuck Losey earned the distinction as a Master Strength and Conditioning Coach from the Collegiate Strength and Conditioning Coaches Association in 2016, joining Assistant Athletics Director for Performance Enhancement Dwight Galt on the Nittany Lion football staff. Additionally, former Nittany Lion and current women's basketball performance enhancement coach Brad Pantall also owns the Master Strength and Conditioning Coach title.



A state-of-the-art nutrition bar facility sits adjacent to the 13,000-square-foot strength and conditioning center, which is designed to provide pre- and post-workout fueling. The station features six Vitamix blenders for high volume smoothie making, refrigerators, coolers, shelves and display areas for more than 20 different products for pre- and post-workout nutrition.



"GROUP STUDY, PRIVATE TUTORING AND SOMETIMES A GOOD KICK IN THE REAR IS AVAILABLE TO EVERYONE. WE ARE VERY PROUD OF OUR ACADEMIC SUCCESS AND WORK HARD EVERY DAY TO MAKE SURE IT CONTINUES AND OUR STUDENT-ATHLETES LEAVE HERE WITH A VALUABLE EDUCATION AND A DEGREE."

— Todd Kulka



The Morgan Academic Center is a vital component in keeping Penn State's academic services and the academic performance of its 800 student-athletes at the forefront among the nation's premier Division I institutions. Todd Kulka and his staff keep the Penn State football program among the nation's top performers in the classroom with an 80 percent graduation rate.





#### Todd Kulka, '95 & '00

Assistant Director of the Morgan Center - Football Academic Support Service Coordinator - 25th Year B.S. in Hotel Restaurant & Institutional Management Master of Education in Counselor Education

#### **Molly Tye**

Academic Counselor - Fourth Year
Bachelor of Social Work, University of Kansas
Master of Social Work, Howard University

### **UNDER ONE ROOF**

The \$7.2 million renovation of the former Greenberg Ice Pavilion gave the building new life and now serves as the 32,000-square-foot Morgan Academic Center. The academic services and support hub and its staff serve all 800 Penn State student-athletes in one physical location for the first time.

Among the numerous features in the new Morgan Academic Center are: staff offices for the student-athlete development and welfare unit, academic counselors, learning specialists and a sports psychologist; 15 collaborative learning rooms; two conference rooms; classroom space; three large study rooms; two open reading rooms; computer lab; student lounge; fueling station and displays of student-athlete academic recognition through the years and benefactor recognition.









"TODD KULKA AND THE MORGAN CENTER STAFF
HAVE BEEN A KEY PART NOT ONLY TO THE
ACADEMIC SUCCESS I HAVE HAD, BUT ALSO FOR THE
MAN I HAVE BECOME. WITH THE UNCONDITIONAL
SUPPORT AND NUMEROUS RESOURCES I HAVE
RECEIVED FROM THE MORGAN CENTER, I TRULY FEEL
PREPARED FOR LIFE BEYOND COLLEGE."
- SENIOR GRANT HALEY



# **OFFENSIVE LINE TRADITION**



MAXWELL AWARD WINNERS	1064
Glenn Ressler RIMINGTON TROPHY WINNER	1964
A.Q. Shipley	2008
RIMINGTON TROPHY FINALIST	
Matt Stankiewitch	2012
John Urschel	2013
JAMES E. SULLIVAN AWARD WINNER	
John Urschel	2013
ROTARY LOMBARDI AWARD FINALISTS Sean Farrell	1981
WUERFFEL TROPHY FINALISTS	1701
Stefen Wisniewski	2010
SENIOR CLASS AWARD WINNER	2042
John Urschel	2013
SENIOR CLASS TEAM Stefen Wisniewski	2010
John Urschel	2013
ALLSTATE/AFCA GOOD WORKS TEAM Wayne Holmes	1004
Stefen Wisniewski	1994 2010
COLLEGE FOOTBALL HALL OF FAME	
Steve Suhey Glenn Ressler	1985 2001
Keith Dorney	2001
PRO FOOTBALL HALL OF FAME	
Mike Michalske Mike Munchak	1964 2001
WIINC WIGHTCHUN	
ALL-AMERICANS	200.
ALL-AMERICANS C.A. "Brute" Randolph	1898 (3)
C.A. "Brute" Randolph W.T. "Mother" Dunn	1898 <i>(3)</i> 1906 <i>(1)</i>
C.A. "Brute" Randolph W.T. "Mother" Dunn Percy W. "Red" Griffiths	1898 <i>(3)</i> 1906 <i>(1)</i> 1909 <i>(1)</i>
C.A. "Brute" Randolph W.T. "Mother" Dunn Percy W. "Red" Griffiths Stan Czarnecki	1898 <i>(3)</i> 1906 <i>(1)</i> 1909 <i>(1)</i> 1917 <i>(2)</i>
C.A. "Brute" Randolph W.T. "Mother" Dunn Percy W. "Red" Griffiths Stan Czarnecki Ray Baer	1898 (3) 1906 (1) 1909 (1) 1917 (2) 1921 (2)
C.A. "Brute" Randolph W.T. "Mother" Dunn Percy W. "Red" Griffiths Stan Czarnecki Ray Baer	1898 (3) 1906 (1) 1909 (1) 1917 (2) 1921 (2)
C.A. "Brute" Randolph W.T. "Mother" Dunn Percy W. "Red" Griffiths Stan Czarnecki Ray Baer Joe Bedenk 1921 (2), 1922 (3),	1898 (3) 1906 (1) 1909 (1) 1917 (2) 1921 (2) 1923 (1)
C.A. "Brute" Randolph W.T. "Mother" Dunn Percy W. "Red" Griffiths Stan Czarnecki Ray Baer Joe Bedenk 1921 (2), 1922 (3), Jules Prevost Leon Gajecki John Jaffurs	1898 (3) 1906 (1) 1909 (1) 1917 (2) 1921 (2) 1923 (1) 1924 (2)
C.A. "Brute" Randolph W.T. "Mother" Dunn Percy W. "Red" Griffiths Stan Czarnecki Ray Baer Joe Bedenk 1921 (2), 1922 (3), Jules Prevost Leon Gajecki John Jaffurs Steve Suhey	1898 (3) 1906 (1) 1909 (1) 1917 (2) 1921 (2) 1923 (1) 1924 (2) 1940 (1)
C.A. "Brute" Randolph W.T. "Mother" Dunn Percy W. "Red" Griffiths Stan Czarnecki Ray Baer Joe Bedenk 1921 (2), 1922 (3), Jules Prevost Leon Gajecki John Jaffurs Steve Suhey Jim Dooley	1898 (3) 1906 (1) 1909 (1) 1917 (2) 1921 (2) 1923 (1) 1924 (2) 1940 (1) 1943 (2) 1947 (1) 1952 (2)
C.A. "Brute" Randolph W.T. "Mother" Dunn Percy W. "Red" Griffiths Stan Czarnecki Ray Baer Joe Bedenk 1921 (2), 1922 (3), Jules Prevost Leon Gajecki John Jaffurs Steve Suhey Jim Dooley Sam Valentine	1898 (3) 1906 (1) 1909 (1) 1917 (2) 1921 (2) 1923 (1) 1924 (2) 1940 (1) 1943 (2) 1947 (1) 1952 (2) 1956 (1)
C.A. "Brute" Randolph W.T. "Mother" Dunn Percy W. "Red" Griffiths Stan Czarnecki Ray Baer Joe Bedenk 1921 (2), 1922 (3), Jules Prevost Leon Gajecki John Jaffurs Steve Suhey Jim Dooley Sam Valentine Charlie Janerette	1898 (3) 1906 (1) 1909 (1) 1917 (2) 1921 (2) 1923 (1) 1924 (2) 1940 (1) 1943 (2) 1947 (1) 1952 (2) 1956 (1) 1959 (2)
C.A. "Brute" Randolph W.T. "Mother" Dunn Percy W. "Red" Griffiths Stan Czarnecki Ray Baer Joe Bedenk 1921 (2), 1922 (3), Jules Prevost Leon Gajecki John Jaffurs Steve Suhey Jim Dooley Sam Valentine Charlie Janerette Chuck Sieminski	1898 (3) 1906 (1) 1909 (1) 1917 (2) 1921 (2) 1923 (1) 1924 (2) 1940 (1) 1943 (2) 1947 (1) 1952 (2) 1956 (1) 1959 (2) 1962 (2)
C.A. "Brute" Randolph W.T. "Mother" Dunn Percy W. "Red" Griffiths Stan Czarnecki Ray Baer Joe Bedenk 1921 (2), 1922 (3), Jules Prevost Leon Gajecki John Jaffurs Steve Suhey Jim Dooley Sam Valentine Charlie Janerette Chuck Sieminski Glenn Ressler	1898 (3) 1906 (1) 1909 (1) 1917 (2) 1921 (2) 1923 (1) 1924 (2) 1940 (1) 1943 (2) 1947 (1) 1952 (2) 1956 (1) 1959 (2) 1962 (2) 1964 (1)
C.A. "Brute" Randolph W.T. "Mother" Dunn Percy W. "Red" Griffiths Stan Czarnecki Ray Baer Joe Bedenk 1921 (2), 1922 (3), Jules Prevost Leon Gajecki John Jaffurs Steve Suhey Jim Dooley Sam Valentine Charlie Janerette Chuck Sieminski Glenn Ressler Rich Buzin	1898 (3) 1906 (1) 1909 (1) 1917 (2) 1921 (2) 1923 (1) 1924 (2) 1940 (1) 1943 (2) 1947 (1) 1952 (2) 1956 (1) 1959 (2) 1962 (2) 1964 (1) 1967 (2)
C.A. "Brute" Randolph W.T. "Mother" Dunn Percy W. "Red" Griffiths Stan Czarnecki Ray Baer Joe Bedenk 1921 (2), 1922 (3), Jules Prevost Leon Gajecki John Jaffurs Steve Suhey Jim Dooley Sam Valentine Charlie Janerette Chuck Sieminski Glenn Ressler Rich Buzin Dave Joyner	1898 (3) 1906 (1) 1909 (1) 1917 (2) 1921 (2) 1923 (1) 1924 (2) 1940 (1) 1943 (2) 1947 (1) 1952 (2) 1956 (1) 1959 (2) 1962 (2) 1964 (1) 1967 (2) 1971 (1)
C.A. "Brute" Randolph W.T. "Mother" Dunn Percy W. "Red" Griffiths Stan Czarnecki Ray Baer Joe Bedenk 1921 (2), 1922 (3), Jules Prevost Leon Gajecki John Jaffurs Steve Suhey Jim Dooley Sam Valentine Charlie Janerette Chuck Sieminski Glenn Ressler Rich Buzin Dave Joyner Charlie Getty	1898 (3) 1906 (1) 1909 (1) 1917 (2) 1921 (2) 1923 (1) 1924 (2) 1940 (1) 1943 (2) 1947 (1) 1952 (2) 1956 (1) 1959 (2) 1964 (1) 1967 (2) 1971 (1) 1973 (2)
C.A. "Brute" Randolph W.T. "Mother" Dunn Percy W. "Red" Griffiths Stan Czarnecki Ray Baer Joe Bedenk 1921 (2), 1922 (3), Jules Prevost Leon Gajecki John Jaffurs Steve Suhey Jim Dooley Sam Valentine Charlie Janerette Chuck Sieminski Glenn Ressler Rich Buzin Dave Joyner Charlie Getty Mark Markovich	1898 (3) 1906 (1) 1909 (1) 1917 (2) 1921 (2) 1923 (1) 1924 (2) 1940 (1) 1943 (2) 1947 (1) 1952 (2) 1956 (1) 1959 (2) 1964 (1) 1967 (2) 1971 (1) 1973 (2) 1973 (2)
C.A. "Brute" Randolph W.T. "Mother" Dunn Percy W. "Red" Griffiths Stan Czarnecki Ray Baer Joe Bedenk 1921 (2), 1922 (3), Jules Prevost Leon Gajecki John Jaffurs Steve Suhey Jim Dooley Sam Valentine Charlie Janerette Chuck Sieminski Glenn Ressler Rich Buzin Dave Joyner Charlie Getty	1898 (3) 1906 (1) 1909 (1) 1917 (2) 1921 (2) 1923 (1) 1924 (2) 1940 (1) 1943 (2) 1947 (1) 1952 (2) 1956 (1) 1959 (2) 1964 (1) 1967 (2) 1971 (1) 1973 (2) 1973 (2) 1974 (1)
C.A. "Brute" Randolph W.T. "Mother" Dunn Percy W. "Red" Griffiths Stan Czarnecki Ray Baer Joe Bedenk 1921 (2), 1922 (3), Jules Prevost Leon Gajecki John Jaffurs Steve Suhey Jim Dooley Sam Valentine Charlie Janerette Chuck Sieminski Glenn Ressler Rich Buzin Dave Joyner Charlie Getty Mark Markovich John Nessel	1898 (3) 1906 (1) 1909 (1) 1917 (2) 1921 (2) 1923 (1) 1924 (2) 1940 (1) 1943 (2) 1947 (1) 1952 (2) 1956 (1) 1959 (2) 1964 (1) 1967 (2) 1971 (1) 1973 (2) 1973 (2)
C.A. "Brute" Randolph W.T. "Mother" Dunn Percy W. "Red" Griffiths Stan Czarnecki Ray Baer Joe Bedenk 1921 (2), 1922 (3), Jules Prevost Leon Gajecki John Jaffurs Steve Suhey Jim Dooley Sam Valentine Charlie Janerette Chuck Sieminski Glenn Ressler Rich Buzin Dave Joyner Charlie Getty Mark Markovich John Nessel Jack Baiorunos Tom Rafferty	1898 (3) 1906 (1) 1909 (1) 1917 (2) 1921 (2) 1923 (1) 1924 (2) 1940 (1) 1943 (2) 1947 (1) 1952 (2) 1956 (1) 1959 (2) 1964 (1) 1967 (2) 1971 (1) 1973 (2) 1973 (2) 1974 (1) 1974 (3)
C.A. "Brute" Randolph W.T. "Mother" Dunn Percy W. "Red" Griffiths Stan Czarnecki Ray Baer Joe Bedenk 1921 (2), 1922 (3), Jules Prevost Leon Gajecki John Jaffurs Steve Suhey Jim Dooley Sam Valentine Charlie Janerette Chuck Sieminski Glenn Ressler Rich Buzin Dave Joyner Charlie Getty Mark Markovich John Nessel Jack Baiorunos Tom Rafferty	1898 (3) 1906 (1) 1909 (1) 1917 (2) 1921 (2) 1923 (1) 1924 (2) 1940 (1) 1943 (2) 1947 (1) 1952 (2) 1956 (1) 1959 (2) 1964 (1) 1967 (2) 1971 (1) 1973 (2) 1974 (1) 1974 (3) 1975 (1)
C.A. "Brute" Randolph W.T. "Mother" Dunn Percy W. "Red" Griffiths Stan Czarnecki Ray Baer Joe Bedenk 1921 (2), 1922 (3), Jules Prevost Leon Gajecki John Jaffurs Steve Suhey Jim Dooley Sam Valentine Charlie Janerette Chuck Sieminski Glenn Ressler Rich Buzin Dave Joyner Charlie Getty Mark Markovich John Nessel Jack Baiorunos Tom Rafferty Keith Dorney 1977 (1),	1898 (3) 1906 (1) 1909 (1) 1917 (2) 1921 (2) 1923 (1) 1924 (2) 1940 (1) 1943 (2) 1947 (1) 1952 (2) 1966 (1) 1967 (2) 1967 (2) 1971 (1) 1973 (2) 1974 (1) 1974 (3) 1975 (1)
C.A. "Brute" Randolph W.T. "Mother" Dunn Percy W. "Red" Griffiths Stan Czarnecki Ray Baer Joe Bedenk 1921 (2), 1922 (3), Jules Prevost Leon Gajecki John Jaffurs Steve Suhey Jim Dooley Sam Valentine Charlie Janerette Chuck Sieminski Glenn Ressler Rich Buzin Dave Joyner Charlie Getty Mark Markovich John Nessel Jack Baiorunos Tom Rafferty Keith Dorney 1977 (1), Randy Sidler Irv Pankey Bill Dugan	1898 (3) 1906 (1) 1909 (1) 1917 (2) 1921 (2) 1923 (1) 1924 (2) 1940 (1) 1943 (2) 1947 (1) 1952 (2) 1956 (1) 1959 (2) 1964 (1) 1967 (2) 1971 (1) 1973 (2) 1974 (1) 1974 (3) 1975 (1) 1978 (1) 1979 (2) 1980 (1)
C.A. "Brute" Randolph W.T. "Mother" Dunn Percy W. "Red" Griffiths Stan Czarnecki Ray Baer Joe Bedenk 1921 (2), 1922 (3), Jules Prevost Leon Gajecki John Jaffurs Steve Suhey Jim Dooley Sam Valentine Charlie Janerette Chuck Sieminski Glenn Ressler Rich Buzin Dave Joyner Charlie Getty Mark Markovich John Nessel Jack Baiorunos Tom Rafferty Keith Dorney 1977 (1), Randy Sidler Irv Pankey Bill Dugan Sean Farrell 1980 (1),	1898 (3) 1906 (1) 1909 (1) 1917 (2) 1921 (2) 1923 (1) 1924 (2) 1940 (1) 1943 (2) 1947 (1) 1952 (2) 1956 (1) 1959 (2) 1964 (1) 1971 (1) 1973 (2) 1974 (1) 1974 (3) 1975 (1) 1978 (1) 1979 (2) 1980 (1) 1980 (1) 1981 (1)
C.A. "Brute" Randolph W.T. "Mother" Dunn Percy W. "Red" Griffiths Stan Czarnecki Ray Baer Joe Bedenk 1921 (2), 1922 (3), Jules Prevost Leon Gajecki John Jaffurs Steve Suhey Jim Dooley Sam Valentine Charlie Janerette Chuck Sieminski Glenn Ressler Rich Buzin Dave Joyner Charlie Getty Mark Markovich John Nessel Jack Baiorunos Tom Rafferty Keith Dorney 1977 (1), Randy Sidler Irv Pankey Bill Dugan Sean Farrell 1980 (1), Mike Munchak	1898 (3) 1906 (1) 1909 (1) 1917 (2) 1921 (2) 1923 (1) 1924 (2) 1940 (1) 1943 (2) 1947 (1) 1952 (2) 1956 (1) 1959 (2) 1964 (1) 1971 (1) 1973 (2) 1974 (1) 1974 (3) 1975 (1) 1978 (1) 1979 (2) 1980 (1) 1981 (1) 1981 (2)
C.A. "Brute" Randolph W.T. "Mother" Dunn Percy W. "Red" Griffiths Stan Czarnecki Ray Baer Joe Bedenk 1921 (2), 1922 (3), Jules Prevost Leon Gajecki John Jaffurs Steve Suhey Jim Dooley Sam Valentine Charlie Janerette Chuck Sieminski Glenn Ressler Rich Buzin Dave Joyner Charlie Getty Mark Markovich John Nessel Jack Baiorunos Tom Rafferty Keith Dorney 1977 (1), Randy Sidler Irv Pankey Bill Dugan Sean Farrell 1980 (1),	1898 (3) 1906 (1) 1909 (1) 1917 (2) 1921 (2) 1923 (1) 1924 (2) 1940 (1) 1943 (2) 1947 (1) 1952 (2) 1956 (1) 1959 (2) 1964 (1) 1971 (1) 1973 (2) 1974 (1) 1974 (3) 1975 (1) 1978 (1) 1979 (2) 1980 (1) 1980 (1) 1981 (1)

Steve Wisniewski	1987 <i>(1)</i> , 1988 <i>(1)</i>
Jeff Hartings	1994 <i>(1)</i> , 1995 <i>(1)</i>
Levi Brown	2005 (2), 2006 (2)
A.Q. Shipley	2008 (1)
Rich Ohrnberger	2008 (3)
Dennis Landolt	2009 (3)
Stefen Wisniewsk	
John Urschel	2013 (3)
ACADEMIC ALL-AM	
Joe Bellas	1965 (1)
Rich Buzin	1967 (1)
Dave Joyner	1971 <i>(1)</i>
Mark Markovich	1972 (2), 1973 (1)
Jack Balorunos	1973 <i>(2)</i>
Keith Dorney	1978 <i>(1)</i>
Jeff Hartings	1994 <i>(1)</i> , 1995 <i>(1)</i>
Jordan Caruso	1999 (2), 2000 (2)
Joe Iorio	2002 (1)
Dave Costlow	2003 (2)
Gerald Cadogan	2007 (1), 2008 (1)
Andrew Pitz	2008 (1), 2009 (1)
Stefen Wisniewsk	i 2008 <i>(2)</i> , 2009 <i>(1)</i> , 2010 <i>(1)</i>
John Urschel	2012 (1), 2013 (1)
Tyler Yazujian	2015 (2), 2016 (1)
DIO TEN OFFENCIA	IT LINEMAN OF THE YEAR
	E LINEMAN OF THE YEAR
A.Q. Shipley	2008
ALL-BIG TEN	
1.4611	1993 <i>(1)</i> , 1994 <i>(1)</i> , 1995 <i>(1)</i>
Jeff Hartings	1995 (1), 1994 (1), 1995 (1)
Derick Pickett	1993 (1), 1994 (1), 1993 (HM)
Derick Pickett	
_	1993 <i>(HM)</i> 1994 <i>(2)</i>
Derick Pickett Bucky Greeley Marco Rivera	1993 <i>(HM)</i> 1994 <i>(2)</i> 1994 <i>(2)</i> , 1995 <i>(HM)</i>
Derick Pickett Bucky Greeley Marco Rivera Keith Conlin	1993 <i>(HM)</i> 1994 <i>(2)</i> 1994 <i>(2)</i> , 1995 <i>(HM)</i> 1995 <i>(2)</i>
Derick Pickett Bucky Greeley Marco Rivera Keith Conlin Andre Johnson	1993 (HM) 1994 (2) 1994 (2), 1995 (HM) 1995 (2) 1995 (2)
Derick Pickett Bucky Greeley Marco Rivera Keith Conlin Andre Johnson Phil Ostrowski	1993 (HM) 1994 (2) 1994 (2), 1995 (HM) 1995 (2) 1995 (2) 1997 (1)
Derick Pickett Bucky Greeley Marco Rivera Keith Conlin Andre Johnson Phil Ostrowski Eric Cole	1993 (HM) 1994 (2) 1994 (2), 1995 (HM) 1995 (2) 1995 (2) 1997 (1) 1998 (HM), 1999 (2)
Derick Pickett Bucky Greeley Marco Rivera Keith Conlin Andre Johnson Phil Ostrowski Eric Cole Kareem McKenzie	1993 (HM) 1994 (2) 1994 (2), 1995 (HM) 1995 (2) 1995 (2) 1997 (1) 1998 (HM), 1999 (2) 2 1998 (2), 1999 (1), 2000 (2)
Derick Pickett Bucky Greeley Marco Rivera Keith Conlin Andre Johnson Phil Ostrowski Eric Cole Kareem McKenzie Floyd Wedderbur	1993 (HM) 1994 (2) 1994 (2), 1995 (HM) 1995 (2) 1995 (2) 1997 (1) 1998 (HM), 1999 (2) 2 1998 (2), 1999 (7), 2000 (2) n 1998 (1)
Derick Pickett Bucky Greeley Marco Rivera Keith Conlin Andre Johnson Phil Ostrowski Eric Cole Kareem McKenzie Floyd Wedderbur John Blick	1993 (HM) 1994 (2), 1995 (HM) 1994 (2), 1995 (HM) 1995 (2) 1995 (2) 1997 (1) 1998 (HM), 1999 (2) 1998 (2), 1999 (1), 2000 (2) 1998 (1) 1999 (HM)
Derick Pickett Bucky Greeley Marco Rivera Keith Conlin Andre Johnson Phil Ostrowski Eric Cole Kareem McKenzie Floyd Wedderbur John Blick Gus Felder	1993 (HM) 1994 (2) 1994 (2), 1995 (HM) 1995 (2) 1995 (2) 1997 (1) 1998 (HM), 1999 (2) 1998 (2), 1999 (1), 2000 (2) 1998 (1) 1999 (HM) 2002 (HM)
Derick Pickett Bucky Greeley Marco Rivera Keith Conlin Andre Johnson Phil Ostrowski Eric Cole Kareem McKenzie Floyd Wedderbur John Blick Gus Felder Joe Iorio	1993 (HM) 1994 (2) 1994 (2), 1995 (HM) 1995 (2) 1995 (2) 1997 (1) 1998 (HM), 1999 (2) 1998 (2), 1999 (1), 2000 (2) 1998 (1) 1999 (HM) 2002 (HM)
Derick Pickett Bucky Greeley Marco Rivera Keith Conlin Andre Johnson Phil Ostrowski Eric Cole Kareem McKenzie Floyd Wedderbur John Blick Gus Felder Joe Iorio Tyler Lenda	1993 (HM) 1994 (2) 1994 (2), 1995 (HM) 1995 (2) 1995 (2) 1997 (1) 1998 (HM), 1999 (2) 1998 (2), 1999 (1), 2000 (2) 1998 (1) 1999 (HM) 2002 (HM) 2002 (HM)
Derick Pickett Bucky Greeley Marco Rivera Keith Conlin Andre Johnson Phil Ostrowski Eric Cole Kareem McKenzie Floyd Wedderbur John Blick Gus Felder Joe Iorio Tyler Lenda Levi Brown	1993 (HM) 1994 (2) 1994 (2), 1995 (HM) 1995 (2) 1995 (2) 1997 (1) 1998 (HM), 1999 (2) 1998 (2), 1999 (1), 2000 (2) 1998 (1) 1999 (HM) 2002 (HM) 2002 (HM) 2002 (HM)
Derick Pickett Bucky Greeley Marco Rivera Keith Conlin Andre Johnson Phil Ostrowski Eric Cole Kareem McKenzie Floyd Wedderbur John Blick Gus Felder Joe Iorio Tyler Lenda Levi Brown A.Q. Shipley	1993 (HM) 1994 (2) 1994 (2), 1995 (HM) 1995 (2) 1995 (2) 1997 (1) 1998 (HM), 1999 (2) 1998 (2), 1999 (1), 2000 (2) 1998 (1) 1999 (HM) 2002 (HM) 2002 (HM) 2005 (1), 2006 (2) 2006 (HM), 2007 (1), 2008 (1)
Derick Pickett Bucky Greeley Marco Rivera Keith Conlin Andre Johnson Phil Ostrowski Eric Cole Kareem McKenzie Floyd Wedderbur John Blick Gus Felder Joe Iorio Tyler Lenda Levi Brown A.Q. Shipley Gerald Cadogan	1993 (HM) 1994 (2), 1995 (HM) 1995 (2) 1995 (2) 1995 (2) 1997 (1) 1998 (HM), 1999 (2) 1998 (2), 1999 (1), 2000 (2) 1998 (1) 1999 (HM) 2002 (HM) 2002 (HM) 2005 (1), 2006 (2) 2006 (HM), 2007 (1), 2008 (1) 2007 (HM), 2008 (1)
Derick Pickett Bucky Greeley Marco Rivera Keith Conlin Andre Johnson Phil Ostrowski Eric Cole Kareem McKenzie Floyd Wedderbur John Blick Gus Felder Joe Iorio Tyler Lenda Levi Brown A.Q. Shipley Gerald Cadogan Rich Ohrnberger	1993 (HM) 1994 (2) 1994 (2), 1995 (HM) 1995 (2) 1995 (2) 1997 (1) 1998 (HM), 1999 (2) 1998 (2), 1999 (1), 2000 (2) 1998 (2), 1999 (1), 2000 (2) 1999 (HM) 2002 (HM) 2002 (HM) 2002 (HM) 2005 (1), 2006 (2) 2006 (HM), 2007 (1), 2008 (1) 2007 (HM), 2008 (1)
Derick Pickett Bucky Greeley Marco Rivera Keith Conlin Andre Johnson Phil Ostrowski Eric Cole Kareem McKenzie Floyd Wedderbur John Blick Gus Felder Joe Iorio Tyler Lenda Levi Brown A.Q. Shipley Gerald Cadogan	1993 (HM) 1994 (2), 1995 (HM) 1995 (2) 1995 (2) 1995 (2) 1997 (1) 1998 (HM), 1999 (2) 1998 (2), 1999 (1), 2000 (2) 1998 (1) 1999 (HM) 2002 (HM) 2002 (HM) 2005 (1), 2006 (2) 2006 (HM), 2007 (1), 2008 (1) 2007 (HM), 2008 (1)
Derick Pickett Bucky Greeley Marco Rivera Keith Conlin Andre Johnson Phil Ostrowski Eric Cole Kareem McKenzie Floyd Wedderbur John Blick Gus Felder Joe Iorio Tyler Lenda Levi Brown A.Q. Shipley Gerald Cadogan Rich Ohrnberger	1993 (HM) 1994 (2) 1994 (2), 1995 (HM) 1995 (2) 1995 (2) 1997 (1) 1998 (HM), 1999 (2) 1998 (2), 1999 (1), 2000 (2) 1998 (2), 1999 (1), 2000 (2) 1999 (HM) 2002 (HM) 2002 (HM) 2002 (HM) 2005 (1), 2006 (2) 2006 (HM), 2007 (1), 2008 (1) 2007 (HM), 2008 (1) 2007 (2), 2008 (1) 2008 (HM), 2009 (1)
Derick Pickett Bucky Greeley Marco Rivera Keith Conlin Andre Johnson Phil Ostrowski Eric Cole Kareem McKenzie Floyd Wedderbur John Blick Gus Felder Joe Iorio Tyler Lenda Levi Brown A.Q. Shipley Gerald Cadogan Rich Ohrnberger Dennis Landolt	1993 (HM) 1994 (2) 1994 (2), 1995 (HM) 1995 (2) 1995 (2) 1997 (1) 1998 (HM), 1999 (2) 1998 (2), 1999 (1), 2000 (2) 1998 (2), 1999 (1), 2000 (2) 1999 (HM) 2002 (HM) 2002 (HM) 2002 (HM) 2005 (1), 2006 (2) 2006 (HM), 2007 (1), 2008 (1) 2007 (HM), 2008 (1) 2007 (2), 2008 (1) 2008 (HM), 2009 (1)
Derick Pickett Bucky Greeley Marco Rivera Keith Conlin Andre Johnson Phil Ostrowski Eric Cole Kareem McKenzie Floyd Wedderbur John Blick Gus Felder Joe Iorio Tyler Lenda Levi Brown A.Q. Shipley Gerald Cadogan Rich Ohrnberger Dennis Landolt Stefen Wisniewsk	1993 (HM) 1994 (2) 1994 (2), 1995 (HM) 1995 (2) 1995 (2) 1997 (1) 1998 (HM), 1999 (2) 1998 (2), 1999 (1), 2000 (2) 1998 (2), 1999 (1), 2000 (2) 1999 (HM) 2002 (HM) 2002 (HM) 2002 (HM) 2002 (HM) 2004 (HM), 2007 (1), 2008 (1) 2007 (HM), 2008 (1) 2007 (2), 2008 (1) 2008 (2), 2009 (1), 2010 (1)
Derick Pickett Bucky Greeley Marco Rivera Keith Conlin Andre Johnson Phil Ostrowski Eric Cole Kareem McKenzie Floyd Wedderbur John Blick Gus Felder Joe Iorio Tyler Lenda Levi Brown A.Q. Shipley Gerald Cadogan Rich Ohrnberger Dennis Landolt Stefen Wisniewsk Quinn Barham	1993 (HM) 1994 (2) 1994 (2), 1995 (HM) 1995 (2) 1995 (2) 1997 (1) 1998 (HM), 1999 (2) 1998 (2), 1999 (1), 2000 (2) 1998 (2), 1999 (1), 2000 (2) 1999 (HM) 2002 (HM) 2002 (HM) 2002 (HM) 2002 (HM) 2002 (HM) 2005 (1), 2006 (2) 2006 (HM), 2007 (1), 2008 (1) 2007 (HM), 2008 (1) 2007 (2), 2008 (1) 2008 (HM), 2009 (1) 2010 (HM), 2011 (HM) 2011 (HM)
Derick Pickett Bucky Greeley Marco Rivera Keith Conlin Andre Johnson Phil Ostrowski Eric Cole Kareem McKenzie Floyd Wedderbur John Blick Gus Felder Joe Iorio Tyler Lenda Levi Brown A.Q. Shipley Gerald Cadogan Rich Ohrnberger Dennis Landolt Stefen Wisniewsk Quinn Barham Chima Okoli	1993 (HM) 1994 (2) 1994 (2), 1995 (HM) 1995 (2) 1995 (2) 1995 (2) 1997 (1) 1998 (HM), 1999 (2) 1998 (2), 1999 (1), 2000 (2) 1998 (2), 1999 (1), 2000 (2) 1998 (2), 1999 (1), 2000 (2) 1998 (2), 1999 (1), 2000 (2) 1998 (2), 1999 (1), 2002 (HM) 2002 (HM), 2002 (1) 2006 (HM), 2007 (1), 2008 (1) 2007 (2), 2008 (1) 2008 (2), 2009 (1), 2010 (1) 2010 (HM), 2011 (HM) 2011 (HM)
Derick Pickett Bucky Greeley Marco Rivera Keith Conlin Andre Johnson Phil Ostrowski Eric Cole Kareem McKenzie Floyd Wedderbur John Blick Gus Felder Joe lorio Tyler Lenda Levi Brown A.Q. Shipley Gerald Cadogan Rich Ohrnberger Dennis Landolt Stefen Wisniewsk Quinn Barham Chima Okoli Johnnie Troutman Mike Farrell	1993 (HM) 1994 (2) 1994 (2), 1995 (HM) 1995 (2) 1995 (2) 1997 (1) 1998 (HM), 1999 (2) 1998 (2), 1999 (1), 2000 (2) 1998 (2), 1999 (1), 2000 (2) 1998 (1), 2002 (HM) 2002 (HM) 2002 (HM) 2002 (HM) 2002 (HM) 2005 (1), 2006 (2) 2006 (HM), 2007 (1), 2008 (1) 2007 (HM), 2008 (1) 2007 (2), 2008 (1) 2008 (HM), 2009 (1), 2010 (1) 2010 (HM), 2011 (HM) 2011 (HM)
Derick Pickett Bucky Greeley Marco Rivera Keith Conlin Andre Johnson Phil Ostrowski Eric Cole Kareem McKenzie Floyd Wedderbur John Blick Gus Felder Joe Iorio Tyler Lenda Levi Brown A.Q. Shipley Gerald Cadogan Rich Ohrnberger Dennis Landolt Stefen Wisniewsk Quinn Barham Chima Okoli Johnnie Troutman Mike Farrell Matt Stankiewitc	1993 (HM) 1994 (2) 1994 (2), 1995 (HM) 1995 (2) 1995 (2) 1995 (2) 1997 (1) 1998 (HM), 1999 (2) 1998 (2), 1999 (1), 2000 (2) 1998 (2), 1999 (1), 2000 (2) 1998 (2), 1999 (1), 2000 (2) 1998 (2), 1999 (1), 2000 (2) 1998 (2), 1999 (1), 2000 (1) 2002 (HM) 2008 (1), 2008 (1) 2007 (2), 2008 (1) 2008 (HM), 2009 (1), 2010 (1) 2010 (HM), 2011 (HM) 2011 (HM) 2011 (HM) 2012 (HM)
Derick Pickett Bucky Greeley Marco Rivera Keith Conlin Andre Johnson Phil Ostrowski Eric Cole Kareem McKenzie Floyd Wedderbur John Blick Gus Felder Joe Iorio Tyler Lenda Levi Brown A.Q. Shipley Gerald Cadogan Rich Ohrnberger Dennis Landolt Stefen Wisniewsk Quinn Barham Chima Okoli Johnnie Troutman Mike Farrell Matt Stankiewitc John Urschel	1993 (HM) 1994 (2) 1994 (2), 1995 (HM) 1995 (2) 1995 (2) 1995 (2) 1997 (1) 1998 (HM), 1999 (2) 1998 (2), 1999 (1), 2000 (2) 1998 (2), 1999 (1), 2000 (2) 1998 (2), 1999 (1), 2000 (2) 1998 (2), 1999 (1), 2000 (2) 1998 (2), 1999 (1), 2002 (HM) 2004 (1) 2007 (2), 2008 (1) 2008 (2), 2009 (1), 2010 (1) 2010 (HM), 2011 (HM) 2011 (HM) 2011 (HM) 2012 (HM) 2012 (HM) 2012 (HM)
Derick Pickett Bucky Greeley Marco Rivera Keith Conlin Andre Johnson Phil Ostrowski Eric Cole Kareem McKenzie Floyd Wedderbur John Blick Gus Felder Joe lorio Tyler Lenda Levi Brown A.Q. Shipley Gerald Cadogan Rich Ohrnberger Dennis Landolt Stefen Wisniewsk Quinn Barham Chima Okoli Johnnie Troutmai Mike Farrell Matt Stankiewitc John Urschel Ty Howell	1993 (HM) 1994 (2) 1994 (2), 1995 (HM) 1995 (2) 1995 (2) 1995 (2) 1997 (1) 1998 (HM), 1999 (2) 1998 (HM), 1999 (2) 1998 (2), 1999 (1), 2000 (2) 1998 (2), 1999 (1), 2000 (2) 1998 (2), 1999 (1), 2000 (2) 1998 (2), 1999 (1), 2000 (1) 2002 (HM) 2004 (1) 2007 (2), 2008 (1) 2008 (2), 2009 (1), 2010 (1) 2010 (HM), 2011 (HM) 2011 (HM) 2011 (HM) 2012 (HM) 2012 (HM) 2013 (HM)
Derick Pickett Bucky Greeley Marco Rivera Keith Conlin Andre Johnson Phil Ostrowski Eric Cole Kareem McKenzie Floyd Wedderbur John Blick Gus Felder Joe Iorio Tyler Lenda Levi Brown A.Q. Shipley Gerald Cadogan Rich Ohrnberger Dennis Landolt Stefen Wisniewsk Quinn Barham Chima Okoli Johnnie Troutman Mike Farrell Matt Stankiewitc John Urschel Ty Howell Donovan Smith	1993 (HM) 1994 (2) 1994 (2), 1995 (HM) 1995 (2) 1995 (2) 1995 (2) 1997 (1) 1998 (HM), 1999 (2) 1998 (HM), 1999 (2) 1998 (2), 1999 (1), 2000 (2) 1998 (2), 1999 (1), 2000 (2) 1998 (2), 1999 (1), 2000 (2) 1998 (2), 1999 (1), 2000 (1) 2002 (HM) 2007 (1), 2008 (1) 2007 (2), 2008 (1) 2008 (2), 2009 (1), 2010 (1) 2010 (HM), 2011 (HM) 2011 (HM) 2011 (HM) 2012 (HM) 2012 (HM) 2013 (HM) 2013 (HM)
Derick Pickett Bucky Greeley Marco Rivera Keith Conlin Andre Johnson Phil Ostrowski Eric Cole Kareem McKenzie Floyd Wedderbur John Blick Gus Felder Joe lorio Tyler Lenda Levi Brown A.Q. Shipley Gerald Cadogan Rich Ohrnberger Dennis Landolt Stefen Wisniewsk Quinn Barham Chima Okoli Johnnie Troutmai Mike Farrell Matt Stankiewitc John Urschel Ty Howell	1993 (HM) 1994 (2) 1994 (2), 1995 (HM) 1995 (2) 1995 (2) 1995 (2) 1997 (1) 1998 (HM), 1999 (2) 1998 (HM), 1999 (2) 1998 (2), 1999 (1), 2000 (2) 1998 (2), 1999 (1), 2000 (2) 1998 (2), 1999 (1), 2000 (2) 1998 (2), 1999 (1), 2000 (1) 2002 (HM) 2004 (1) 2007 (2), 2008 (1) 2008 (2), 2009 (1), 2010 (1) 2010 (HM), 2011 (HM) 2011 (HM) 2011 (HM) 2012 (HM) 2012 (HM) 2013 (HM)



# LEADING THE CHARGE

NFL PLAYERS	
Elgie Tobin	1920-21
Larry Conover	1921-25
Red Griffiths	1921
Rudy Kraft	1921
Duke Osborn	1921-28
Clarence Beck	1925
Saville Crowther	1925
Dick Rauch	1925-29
Dick Schuster	1925
Ernie McCann	1926
John Filak	1927-29
Mike Michalske	1927-37
Roger Mahoney	1928-30
Ernie Cuneo	1929-30
Herb Eschbach	1930-31
Tony Panaccion	1930
Donn Greenshields	1932-33
Chuck Cherundolo	1937-48
Bob Wear	1942
Len Frketich	1945
Johnny Jaffurs	1946
Lou Palazzi	1946-47
Red Moore	1947-49
Leo Nobile	1947-49
John Nolan	1948-50
Steve Suhev	1948-49
Charlie Janerette	1960-65
Stew Barber	1961-69
Glenn Ressler	1965-74
Rich Buzin	1968-72
Bill Lenkaitis	1968-81
Dave Bradley	1969-72
Warren Koegel	1971-74
Charlie Getty	1974-83
Phil LaPorta	1974-75
Mark Markovich	1974-77
Jeff Bleamer	1975-77
Carl Schaukowitch	1975
Ron Coder	1976-80
Tom Rafferty	1976-89
George Reihner	1977-82
Brad Benson	1978-87
Eric Cunningham	1979-80
Keith Dorney	1979-87
Chuck Correal	1980
Irv Pankey	1980-92
Sean Farrell	1982-92
Mike Munchak	1982-93
Jim Romano	1982-86
Bill Contz	1983-88
Ron Heller	1984-95
Nick Haden	1986
Chris Conlin	1987-91
Mitch Frerotte	1987-92
Dan Morgan	1987
Keith Radecic	1987
Stan Clayton	1988-90
Steve Wisniewski	1989-2001
Roger Duffy	1990-2001
Dave Szott	1990-2003
John Gerak	1993-97

Greg Huntington	1993-98
Eric Jonassen	1993-94
Sean Love	1993-95
Todd Rucci	1993-99
Todd Burger	1994-98
Greg Truitt	1994-98
Jeff Hartings	1996-06
Bucky Greeley	1997
Andre Johnson	1997-98
Marco Rivera	1997-2006
Phil Ostrowski	1999-2000
Floyd Wedderburn	2000-02
Kareem McKenzie	2001-11
Levi Brown	2007-13
Rich Ohrnberger	2009-14
A.Q. Shipley	2012-pres.
Johnnie Troutman	2012-15
John Urschel	2013-pres.
Stefen Wisniewski	2013-pres.
Garry Gilliam	2014-pres.
Donovan Smith	2015-pres.
PRO ROWL PLAYERS	

Mike Munchak	9 times (1984, 1985, 1987,
1988, 19	989, 1990, 1991, 1992, 1993)
Steve Wisniewski	8 times (1990, 1991, 1992,
19	993, 1994, 1995, 1997, 2000)
Stew Barber	5 times (1963, 1964, 1965,
	1966, 1967)
Marco Rivera	3 times (2002, 2003, 2004)
Chuck Cherundolo	2 times (1941, 1942)
Jeff Hartings	2 times (2004, 2005)
Keith Dorney	1 time (1982)
Brad Benson	1 time (1986)

ALL-PRU FIRST TEAM PLATERS		
Mike Michalske	5 times (1927, 1928, 1929,	
	1930, 1931)	
Stew Barber	2 times (1963, 1964)	
Mike Munchak	2 times (1987, 1991)	
Steve Wisniewski	2 times (1991, 1992)	
Duke Osborn	1 time (1922)	
Dave Szott	1 time (1997)	
Jeff Hartings	1 time (2004)	

#### SUPER BOWL CHAMPIONS

***************************************	and the same of th
Glenn Ressler	1971
Tom Rafferty	1978
Jim Romano	1984
Brad Benson	1987
Marco Rivera	1997
Jeff Hartings	2006
Kareem McKenzie	2008, 2012



# PENN STATE FOOTBALL PASS HAPPY VALLEY



HEISMAN TROPHY TOP 10 FINISHES	
Richie Lucas	1959
John Hufnagel	1972
Chuck Fusina	1978
Todd Blackledge	1982
Kerry Collins	1994
Michael Robinson	2005
MAXWELL AWARD WINNERS	
Richie Lucas	1959
Chuck Fusina	1978
Kerry Collins	1994
DAVEY O'BRIEN AWARD WINNERS	
Todd Blackledge	1982
Kerry Collins	1994
DAVEY O'BRIEN AWARD FINALISTS	
John Schaffer	1986
BURLSWORTH TROPHY WINNER	
Matt McGloin	2012
COLLEGE FOOTBALL HALL OF FAME	
Eugene "Shorty" Miller	1974
Richie Lucas	1986
ALL-AMERICANS	
Eugene "Shorty" Miller	1913 <i>(3)</i>
Richie Lucas	1050 (1)
RICIIE LUCAS	1959 <i>(1)</i>
John Hufnagel	1959 ( <i>1</i> ) 1972 <i>(1)</i>
	,
John Hufnagel	1972 <i>(1)</i>

NFL PLAYERS			
Mike Palm	1925-33		
Milt Plum	1957-69		
Bob Scrabis	1960-62		
Rich Lucas	1960-61		
Galen Hall	1962-63		
Pete Liske	1964-72		
Tom Sherman	1968-69		
John Hufnagel	1974-75		
Steve Joachim	1976		
Chuck Fusina	1979-86		
Todd Blackledge	1983-89		
Tony Sacca	1992		
Kerry Collins	1995-2011		
Wally Richardson	1998		
Kevin Thompson	2000		
Michael Robinson	2006-13 (as a FB)		
Matt McGloin	2013-pres.		
Christian Hackenberg	2016-pres.		
PRO BOWL PLAYERS			
Milt Plum	2 times (1960, 1961)		
Kerry Collins	2 times (1996, 2008)		
Michael Robinson	1 time (2011 – as a FB)		
SUPER BOWL CHAMPIONS			
Michael Robinson	2014 (as a FB)		

BIG TEN FRESHMAN OF THE YEAR
Christian Hackenberg

BIG TEN OFFENSIVE PLAYER OF THE YEAR

CHICAGO TRIBUNE SILVER FOOTBALL

ALL-BIG TEN
Kerry Collins

ACADEMIC ALL-AMERICANS

Todd Blackledge John Shaffer

**Kerry Collins** 

Michael Robinson

(Big Ten's Best Player) Kerry Collins

Michael Robinson

Daryll Clark

1982 (1)

1986 (1)

1994

2005

1994

2005

2013

2009 (shared)

1994 (1) Wally Richardson 1996 (HM) 1997 (HM) Mike McQueary Zach Mills 2002 (HM) Michael Robinson 2005 (2) Daryll Clark 2008 (1), 2009 (1) Matt McGloin 2012 (HM) Christian Hackenberg 2013 (HM) Trace McSorley 2016 (2)

# PLAYMAKERS

1995

HEISMAN TROPHY TOP 10 FINISHES	
Ted Kwalick, te	1968
BILETNIKOFF AWARD WINNER	
Bobby Engram, wr	1994
BILETNIKOFF AWARD FINALIST	

# Bobby Engram, wr COLLEGE FOOTBALL HALL OF FAME

Ted Kwalick, te 1989

#### ALL-AMERICANS

Ted Kwalick, te 1967 (1), 1968 (1) Dan Natale, te 1973 (2) Mickey Shuler, te 1977 (2) Kenny Jackson, wr 1982 (1), 1983 (1) Troy Drayton, te 1992 (3) O.J. McDuffie, wr 1992 (1) Bobby Engram, wr 1993 (3), 1994 (1), 1995 (2) Kyle Brady, te 1994 (1) Derrick Williams, wr 2008 (2) Allen Robinson, wr 2013 (1)

#### ACADEMIC ALL-AMERICANS

Dan Natale, te 1974 (2)
Scott Fitzkee, wr 1978 (2)
Brian Siverling, te 1986 (2)

#### BIG TEN RECEIVER OF THE YEAR

Allen Robinson, wr 2012, 2013

#### ALL-BIG TEN

1993 *(1)*, 1994 *(1)* Kyle Brady, te Bobby Engram, wr 1993 (1), 1994 (1), 1995 (1) Freddie Scott, wr 1994 (2) Keith Olsommer, te 1996 (2) Joe Jurevicius, wr 1997 (2) Chafie Fields, wr 1999 (2) Tony Stewart, te 2000 (2) John Gilmore, te 2001 (HM) 2001 (HM), 2002 (1) Bryant Johnson, wr Casey Williams, te 2002 (HM) Deon Butler, wr 2005 (HM), 2006 (HM), 2008 (2) Jordan Norwood, wr 2008 (HM) Derrick Williams, wr 2008 (1) Derek Moye, wr 2009 (HM), 2010 (HM), 2011 (HM) Andrew Quarless, te 2009 (HM) Kyle Carter, te 2012 (1) 2012 (1), 2013 (1) Allen Robinson, wr Jesse James, te 2013 (HM), 2014 (HM) DaeSean Hamilton, wr 2014 (2), 2015 (HM) Chris Godwin, wr 2015 (2), 2016 (3) Mike Gesicki, te 2016 (2)

#### NFL PLAYERS

Bob Campbell, wr 1969 Ted Kwalick, te 1969-77 Bob Parsons, te 1972-83 1977-84 Rich Mauti, wr Jimmy Cefalo, wr 1978-84 Mickey Shuler, te 1978-91 Scott Fitzkee, wr 1979-82 Tom Donovan, wr 1980 Ron LaPointe, te 1980 Vvto Kab, te 1982-87 Gregg Garrity, wr 1983-89 Mike McCloskey, te 1983-87 Kenny Jackson, wr 1984-91 Ray Roundtree, wr 1988 Mike Alexander, wr 1989-91 Bob Mrosko, te 1989-91 Michael Timpson, wr 1989-97 David Daniels, wr 1991-92 Troy Drayton, te 1993-2000 O.J. McDuffie, wr 1993-2000 Kyle Brady, te 1995-2007 Bobby Engram, wr 1996-2009 Freddie Scott, wr 1996-98 Joe Jurevicius, wr 1998-2007 Tony Stewart, te 2001-09 Eddie Drummond, wr 2002-07 John Gilmore, te 2002-11 Bryant Johnson, wr 2003-11 Matt Kranchick, te 2004-05 John Bronson, te 2005-06 Ethan Kilmer, wr 2006 Isaac Smolko, te 2007 Deon Butler, wr 2009-12 Jordan Norwood, wr 2009-16 Derrick Williams, wr 2009-10 Andrew Quarless, te 2010-16 Mickey Shuler Jr., te 2010-15 Brett Brackett, te 2012-14 Derek Moye, wr 2012-13 Andrew Szczerba, te 2012 Allen Robinson, wr 2014-pres. Jesse James, te 2015-pres.

#### PRO BOWL PLAYERS

 Ted Kwalick, te
 3 times (1971, 1972, 1973)

 Mickey Shuler, te
 2 times (1986, 1988)

 Eddie Drummond, wr
 1 time (2002)

 Allen Robinson, wr
 1 time (2015)

#### ALL-PRO FIRST TEAM PLAYERS

Ted Kwalick, te 1 time (1972) Eddie Dummond, wr 1 time (2002)

#### SUPER BOWL CHAMPIONS

Ted Kwalick, te 1977
Bob Mrosko, te 1991
Joe Jurevicius, wr 2003
Andrew Quarless, te 2011
Jordan Norwood, wr 2015



# **RUNNING BACK TRADITION**

1969 (1) 1979 (2)



HEISMAN TROPHY WINNER	
John Cappelletti	1973
HEISMAN TROPHY TOP 10 FINISHES	
Lydell Mitchell	1971
Curt Warner	1982
D.J. Dozier	1986
Blair Thomas	1989
Ki-Jana Carter	1994
Curtis Enis	1997
Larry Johnson	2002
WALTER CAMP PLAYER OF THE YEAR AWARD	WINNERS
John Cappelletti	1973
Larry Johnson	2002
MAXWELL AWARD WINNERS	
John Cappelletti	1973

Lydell Mitchell	1971
Curt Warner	1982
D.J. Dozier	1986
Blair Thomas	1989
Ki-Jana Carter	1994
Curtis Enis	1997
Larry Johnson	2002
WALTER CAMP PLAYER OF THE YEAR AWARD	WINNERS
John Cappelletti	1973
Larry Johnson	2002
MAXWELL AWARD WINNERS	
John Cappelletti	1973
Larry Johnson	2002
MAXWELL AWARD FINALIST	
Ki-Jana Carter	1994
DOAK WALKER AWARD WINNER	
Larry Johnson	2002
DOAK WALKER AWARD FINALISTS	
Ki-Jana Carter	1994
Curtis Enis	1997
COLLEGE FOOTBALL HALL OF FAME	
Pete Mauthe	1957
Glenn Killinger	1971
Harry "Lighthorse" Wilson	1973
John Cappelletti	1993
Lydell Mitchell	2004
Curt Warner	2009
PRO FOOTBALL HALL OF FAME	
Lenny Moore	1975
Franco Harris	1990
ALL-AMERICANS	

ALL-AMERICANS	
Bob "Punk" Berryman	1915 (3)
Charley Way	1919 <i>(3)</i> , 1920 <i>(1)</i>
Henry "Hinkey" Haines	1920 <i>(2)</i>
Glenn Killinger	1921 <i>(1)</i>
Joe Lightner	1921 <i>(2)</i>
Harry "Lighthorse" Wilson	1923 <i>(1)</i>
Joe Roepke	1927 (3)
Fran Rogel	1948 (2)
Elwood Petchel	1948 (3)
Lenny Moore	1954 (2), 1955 (2)
Roger Kochman	1962 <i>(1)</i>
Charlie Pittman	1969 <i>(1)</i>
Lydell Mitchell	1971 <i>(1)</i>
John Cappeletti	1973 <i>(1)</i>
Curt Warner	1981 <i>(1)</i> , 1982 <i>(1)</i>
D.J. Dozier	1986 <i>(1)</i>
Blair Thomas	1987 <i>(3)</i> , 1989 <i>(1)</i>
Ki-Jana Carter	1994 <i>(1)</i>
Curtis Enis	1997 <i>(1)</i>
Larry Johnson	2002 (1)
Saquon Barkley	2016 (2)

ACADEMIC ALL-AMERICANS	
Charlie Pittman	
Mike Gusman	

BIG TEN OFFENSIVE PLAYER OF THE YEAR	
Curtis Enis	1997
Saquon Barkley	2016

### CHICAGO TRIBUNE SILVER FOOTBALL

(Big Ten's Best Player)

Saquon Barkley 2016 (shared)

#### BIG TEN RUNNING BACK OF THE YEAR

Saquon Barkley 2016

# BIG TEN FRESHMAN OF THE YEAR

1995 (media) Curtis Enis

#### ALL-BIG TEN

Ki-Jana Carter	1993 <i>(2)</i> , 1994 <i>(1)</i>
Curtis Enis	1996 <i>(1)</i> , 1997 <i>(1)</i>
Eric McCoo	1999 (HM)
Larry Johnson	2002 (1)
Tony Hunt	2005 (2), 2006 (2)
Rodney Kinlaw	2007 (HM)
Evan Royster	2008 (2), 2009 (1), 2010 (2)
Silas Redd	2011 (2)
Zach Zwinak	2012 (HM)
Saquon Barkley	2015 (2), 2016 (1)



#### OFF AND RUNNING 1921-26 9 times (1972, 1973, 1974, Glenn Killinger Franco Harris 1921-26 1975, 1976, 1977, 1978, 1979, 1980) Harry Robb Charlie Way 1921-24 Lenny Moore 7 times (1956, 1958, 1959, Stan Mills 1922-24 1960, 1961, 1962, 1964) Jiggs Ullery 1922 Lydell Mitchell 3 times (1975, 1976, 1977) Ruel Redinger 1925 3 times (1983, 1986, 1987) **Curt Warner** Hinkey Haines 1925-31 Sam Gash 2 times (1998, 1999) Jimmy Tays 1925-30 Larry Johnson 2 times (2005, 2006) **Barney Wentz** 1925-28 Fran Rogel 1 time (1956) George Snell 1926-27 Dick Hoak 1 time (1967) Bill Pritchard 1927-28 Richie Anderson 1 time (2000) Johnny Roepke 1928 **ALL-PRO FIRST TEAM PLAYERS** Steve Hamas 1929 5 times (1958, 1959, 1960, Lenny Moore Cliff Moore 1934 1961, 1964) **Bud Cooper** 1937 1 time (1922) Harry Robb Pepper Petrella 1945 Charlie Way 1 time (1924) Jeff Durkota 1948 Franco Harris 1 time (1977) Larry Joe 1949 Larry Johnson 1 time (2006) Wally Triplett 1949-53 Fran Rogel 1950-57 SUPER BOWL CHAMPIONS Lenny Moore 1975, 1976, 1979, 1980 1956-67 Franco Harris Dick Hoak 1961-70 Matt Suhey 1986 Lew Luce 1961 Sam Gash 2001 Don Jonas 1962 Sean McHugh 2009 Roger Kochman 1963 Charlie Pittman 1970-71 Franco Harris 1972-84 Lvdell Mitchell 1972-80 John Cappelletti 1974-83 1974-75 Gary Hayman Tom Donchez 1975 1979-80 **Bob Torrey** Mike Guman 1980-88 Matt Suhey 1980-89 Mike Meade 1982-85 **Booker Moore** 1982-85 1983-90 **Curt Warner** Jon Williams 1984 Tony Mumford 1985 D.J. Dozier 1987-91 Tim Manoa 1987-91 1987-95 Steve Smith 1990-95 **Blair Thomas** 1991-99 Gary Brown Leroy Thompson 1991-96 Sam Gash 1992-2003 Richie Anderson 1993-2004 Brian O'Neal 1994-95 Mike Archie 1996-98 Ki-Jana Carter 1996-2004 1996-2000 Brian Milne Jon Witman 1996-2001 **Curtis Enis** 1998-2000 **Omar Easy** 2002-05 Kenny Watson 2002-08 Larry Johnson 2003-11 Eric McCoo 2004 Franco Harris - 1969-71 Sean McHugh 2004-08 2,002 career rushing yards at Penn State Tony Hunt 2007-08 Four-time Super Bowl Champion Evan Royster 2011-13

# **DEFENSIVE LINE TRADITION**



Mike Reid 1969  ROTARY LOMBARDI AWARD WINNERS  Bruce Clark 1979  Carl Nassib 2019  ROTARY LOMBARDI AWARD FINALISTS  Matt Millen 1979  Courtney Brown 1999  DUTLAND TROPHY WINNER  Mike Reid 1969  DUTLAND TROPHY FINALIST  Devon Still 2019  TED HENDRICKS AWARD WINNER  Carl Nassib 2009  Maurice Evans 2009  Aaron Maybin 2009  LOTT IMPACT AWARD WINNER  Carl Nassib 2019  BEDNARIK AWARD FINALISTS  Courtney Brown 1999  Aaron Maybin 2009  Devon Still 2011  Carl Nassib 2019  BERONKO NAGURSKI TROPHY FINALISTS  Courtney Brown 1999  Tamba Hali 2001  Carl Nassib 2019  BRONKO NAGURSKI TROPHY FINALISTS  Courtney Brown 1999  Tamba Hali 2001  Carl Nassib 2019  BRONKO NAGURSKI TROPHY FINALISTS  Courtney Brown 1999  Tamba Hali 2001  Carl Nassib 2019  BRONKO NAGURSKI TROPHY FINALISTS  Courtney Brown 1999  Tamba Hali 2001  Carl Nassib 2019  Courtney Brown 1999  Tamba Hali 2001  Carl Nassib 2019  Courtney Brown 1999  Tamba Hali 2001  Carl Nassib 2019  Courtney Brown 1999  Tamba Hali 2001  Carl Nassib 2019  Devon Still 2019  Courtney Brown 1999  Tamba Hali 2009  Tamba H	Mike Reid	1969
ROTARY LOMBARDI AWARD WINNERS Bruce Clark 1976 Carl Nassib 2011 ROTARY LOMBARDI AWARD FINALISTS  MART MIIIR 1976 COURTINEY BROWN 1999 DUTLAND TROPHY WINNER  Mike Reid 1966 DUTLAND TROPHY FINALIST  Devon Still 2011 TED HENDRICKS AWARD WINNER CARL Nassib 2011 TED HENDRICKS AWARD FINALISTS  Michael Haynes 2001 Maurice Evans 2001 Maurice Evans 2001 Maurice Evans 2001 Mart IMPACT AWARD WINNER CARL Nassib 2011 BEDNARIK AWARD FINALISTS  COURTINEY BROWN 1999 AARON MAGURSKI TROPHY FINALISTS  COURTINEY BROWN 1999 TAMBA Hali 2001 Devon Still 2011 CARL Nassib 2011 BRONKO NAGURSKI TROPHY FINALISTS  COURTINEY BROWN 1999 Tamba Hali 2001 Devon Still 2011 CARL Nassib 2011 BRONKO NAGURSKI TROPHY FINALISTS  COURT NASSIB 2011 COURTINEY BROWN 1999 TAMBA HAII 2001 TAMBA HAII 20	MAXWELL AWARD WINNER	
Bruce Clark 1976 Carl Nassib 2019 ROTARY LOMBARDI AWARD FINALISTS Matt Millen 1976 Courtney Brown 1999 DUTLAND TROPHY WINNER Mike Reid 1966 DUTLAND TROPHY FINALIST Devon Still 2011 TED HENDRICKS AWARD WINNER Carl Nassib 2019 TED HENDRICKS AWARD FINALISTS Michael Haynes 2000 Tamba Hali 2000 Maurice Evans 2001 Aaron Maybin 2006 LOTT IMPACT AWARD WINNER Carl Nassib 2019 BEDNARIK AWARD FINALISTS Courtney Brown 1999 Aaron Maybin 2006 Devon Still 2011 Carl Nassib 2019 BERONKO NAGURSKI TROPHY FINALISTS Courtney Brown 1999 Tamba Hali 2001 Devon Still 2011 Carl Nassib 2019 BERONKO NAGURSKI TROPHY FINALISTS Courtney Brown 1999 Tamba Hali 2001 Devon Still 2011 Carl Nassib 2019 BURLSWORTH TROPHY FINALIST Carl Nassib 2019 BURLSWORTH TROPHY FINALIST COURTINES BURLSWORTH TROPHY FINALIST COURTINES BURLSWORTH TROPHY FINALIST COURTINES BURLSWORTH TROPHY FINALIST COURTINES BURLSWORTH TROPHY FINALIST CARL NASSIB 2019 DEVEN SWORTH TROPHY FINALIST CARL NASSIB 2019 DEVEN FOOTBALL HALL OF FAME DEXTER VERY 1970 Mike Reid 1989 PRO FOOTBALL HALL OF FAME	Mike Reid	1969
Carl Nassib 201:  ROTARY LOMBARDI AWARD FINALISTS  Matt Millen 197: Courtney Brown 199:  DUTLAND TROPHY WINNER  Mike Reid 196:  DUTLAND TROPHY FINALIST  Devon Still 201: TED HENDRICKS AWARD WINNER  Carl Nassib 200: TED HENDRICKS AWARD FINALISTS  Michael Haynes 200: Tamba Hali 200: Maurice Evans 200: Aaron Maybin 200: LOTT IMPACT AWARD WINNER  Carl Nassib 201: BEDNARIK AWARD FINALISTS  Courtney Brown 199: Aaron Maybin 200: Devon Still 201: Carl Nassib 201: BRONKO NAGURSKI TROPHY FINALISTS  Courtney Brown 199: Tamba Hali 200: Devon Still 201: Carl Nassib 201: BRONKO NAGURSKI TROPHY FINALISTS  Courtney Brown 199: Tamba Hali 200: Devon Still 201: Carl Nassib 201: BRONKO NAGURSKI TROPHY FINALISTS  Courtney Brown 199: Tamba Hali 200: Courtney Brown 199: Tamba Hali 200: Devon Still 201: Carl Nassib 201: BURLSWORTH TROPHY FINALIST  Courtney Brown 199: Tamba Hali 200: Devon Still 201: Carl Nassib 201: 201: C	ROTARY LOMBARDI AWARD WINNERS	
ROTARY LOMBARDI AWARD FINALISTS  Matt Millen 197: Courtney Brown 199: DUTLAND TROPHY WINNER  Mike Reid 196: DUTLAND TROPHY FINALIST  Devon Still 201: TED HENDRICKS AWARD WINNER  Carl Nassib 200: TED HENDRICKS AWARD FINALISTS  Michael Haynes 200: Tamba Hali 200: Maurice Evans 200: Aaron Maybin 200: LOTT IMPACT AWARD WINNER  Carl Nassib 201: BEDNARIK AWARD FINALISTS  Courtney Brown 199: Aaron Maybin 200: Devon Still 201: Carl Nassib 201: BRONKO NAGURSKI TROPHY FINALISTS  Courtney Brown 199: Tamba Hali 200: Devon Still 201: Carl Nassib 201: BRONKO NAGURSKI TROPHY FINALISTS  Courtney Brown 199: Tamba Hali 200: Devon Still 201: Carl Nassib 201: BRONKO NAGURSKI TROPHY FINALISTS  Courtney Brown 199: Tamba Hali 200: Courtney Brown 199: Tamba Hali 200: Devon Still 201: Carl Nassib 201: BURLSWORTH TROPHY FINALIST  Courtney Brown 199: Tamba Hali 200: Devon Still 201: Carl Nassib 201: 201: Carl	Bruce Clark	1978
MART Millen 1976 COURTHAND TROPHY WINNER  Mike Reid 1966  DUTLAND TROPHY FINALIST  Devon Still 2015  TED HENDRICKS AWARD WINNER  Carl Nassib 2005  Tamba Hali 2006  Maurice Evans 2006  Aaron Maybin 2006  LOTT IMPACT AWARD WINNER  Carl Nassib 2015  BEDNARIK AWARD FINALISTS  Courtney Brown 1996  Aaron Maybin 2006  Devon Still 2016  Carl Nassib 2015  BRONKO NAGURSKI TROPHY FINALISTS  Courtney Brown 1996  Tamba Hali 2006  BRONKO NAGURSKI TROPHY FINALISTS  Courtney Brown 1996  Tamba Hali 2006  Devon Still 2016  Carl Nassib 2015  BRONKO NAGURSKI TROPHY FINALISTS  Courtney Brown 1996  Tamba Hali 2006  Devon Still 2016  Courtney Brown 1996  Tamba Hali 2007  Carl Nassib 2015  BURLSWORTH TROPHY FINALIST  Carl Nassib 2015  COLLEGE FOOTBALL HALL OF FAME  Dexter Very 1976  Mike Reid 1986  Dave Robinson 1997  PRO FOOTBALL HALL OF FAME	Carl Nassib	2015
COURTINED BROWN 1999  DUTLAND TROPHY WINNER  Mike Reid 1969  DUTLAND TROPHY FINALIST  Devon Still 2011  TED HENDRICKS AWARD WINNER  Carl Nassib 2001  TED HENDRICKS AWARD FINALISTS  Michael Haynes 2001  Tamba Hali 2001  Maurice Evans 2001  Aaron Maybin 2001  LOTT IMPACT AWARD WINNER  Carl Nassib 2011  BEDNARIK AWARD FINALISTS  Courtney Brown 1999  Aaron Maybin 2001  Devon Still 2011  Carl Nassib 2011  BRONKO NAGURSKI TROPHY FINALISTS  Courtney Brown 1999  Tamba Hali 2001  Devon Still 2011  Carl Nassib 2011  BRONKO NAGURSKI TROPHY FINALISTS  Courtney Brown 1999  Tamba Hali 2001  Courtney Brown 1999  Tamba Hali 2001  Courtney Brown 1999  Tamba Hali 2011  Carl Nassib 2011  Carl Nassib 2011  Carl Nassib 2011  Courtney Brown 1999  Tamba Hali 2001  Courtney Brown 1999  Tamba Hali 2011  Carl Nassib 2011  Courtney Brown 1990  Tamba Hali 2011  Carl Nassib 2011  Courtney Brown 1990  Tamba Hali 2011  Carl Nassib 2011  Courtney Brown 1990  Tamba Hali 2011  Carl Nassib 2011  Courtney Brown 1990  Tamba Hali 2011  Carl Nassib 2011  Courtney Brown 1990  Tamba Hali 2011  Carl Nassib 2011  Courtney Brown 1990  Tamba Hali 2011  Carl Nassib 2011  Courtney Brown 1990  Tamba Hali 2011  Carl Nassib 2011  Courtney Brown 1990  Tamba Hali 2011  Carl Nassib 2011  Courtney Brown 1990  Tamba Hali 2011  Carl Nassib 2011  Courtney Brown 1990  Tamba Hali 2011  Carl Nassib 2011  Courtney Brown 1990  Tamba Hali 2011  Carl Nassib 2011  Courtney Brown 1990  Tamba Hali 2011  Carl Nassib 2011  Carl Nas	ROTARY LOMBARDI AWARD FINALISTS	
OUTLAND TROPHY WINNER  Mike Reid 1969  OUTLAND TROPHY FINALIST  Devon Still 2011  TED HENDRICKS AWARD WINNER  Carl Nassib 2003  TED HENDRICKS AWARD FINALISTS  Michael Haynes 2003  Aaron Maybin 2003  LOTT IMPACT AWARD WINNER  Carl Nassib 2011  BEDNARIK AWARD FINALISTS  Courtney Brown 1999  Aaron Maybin 2003  Devon Still 2011  Carl Nassib 2011  BRONKO NAGURSKI TROPHY FINALISTS  Courtney Brown 1999  Tamba Hali 2001  Devon Still 2011  Carl Nassib 2011  BRONKO NAGURSKI TROPHY FINALISTS  Courtney Brown 1999  Tamba Hali 2001  Courtney Brown 1999  Tamba Hali 2011  Carl Nassib 2011  Courtney Brown 1999  Tamba Hali 2011  Carl Nassib 2011  Courtney Brown 1999  Tamba Hali 2011  Carl Nassib 2011  Courtney Brown 1990  Tamba Hali 2011  Carl Nassib 2011  Courtney Brown 1990  Tamba Hali 2011  Carl Nassib 2011  Courtney Brown 1990  Tamba Hali 2011  Carl Nassib 2011  Courtney Brown 1990  Tamba Hall 411  Carl Nassib 2011  Courtney Brown 1990  Tamba Hall 411  Carl Nassib 2011  Courtney Brown 1990  Tamba Hall 411  Carl Nassib 2011  Courtney Brown 1990  Tamba Hall 411  Tamba Hall 411  Courtney Brown 1990  Tamba Hall 411  Tamba Hall 411	Matt Millen	1978
Mike Reid 1966  DUTLAND TROPHY FINALIST  Devon Still 2011  TED HENDRICKS AWARD WINNER  Carl Nassib 2001  TED HENDRICKS AWARD FINALISTS  Michael Haynes 2000  Tamba Hali 2000  Maurice Evans 2001  Aaron Maybin 2001  LOTT IMPACT AWARD WINNER  Carl Nassib 2011  BEDNARIK AWARD FINALISTS  Courtney Brown 1996  Aaron Maybin 2001  Devon Still 2011  Carl Nassib 2011  BRONKO NAGURSKI TROPHY FINALISTS  Courtney Brown 1996  Tamba Hali 2001  Carl Nassib 2011  BRONKO NAGURSKI TROPHY FINALISTS  Courtney Brown 1996  Tamba Hali 2001  Carl Nassib 2011	Courtney Brown	1999
DUTLAND TROPHY FINALIST  Devon Still 201:  TED HENDRICKS AWARD WINNER  Carl Nassib 200:  TED HENDRICKS AWARD FINALISTS  Michael Haynes 200:  Tamba Hali 200:  Maurice Evans 200:  Aaron Maybin 200:  LOTT IMPACT AWARD WINNER  Carl Nassib 201:  BEDNARIK AWARD FINALISTS  Courtney Brown 199:  Aaron Maybin 200:  Devon Still 201:  Carl Nassib 201:  BRONKO NAGURSKI TROPHY FINALISTS  Courtney Brown 199:  Tamba Hali 200:  Devon Still 201:  Carl Nassib 201:  BURLSWORTH TROPHY FINALIST  Courtney Brown 199:  Tamba Hali 200:  Devon Still 201:  Carl Nassib 201:  Courtney Brown 199:  Tamba Hali 200:  Devon Still 201:  Carl Nassib 201:  Carl Nassib 201:  BURLSWORTH TROPHY FINALIST  Courtney Brown 199:  Tamba Hali 200:  Devon Still 201:  Carl Nassib 201:  Courtney Brown 199:  Tamba Hali 200:  Devon Still 201:  Carl Nassib 201:  Courtney Brown 199:  Tamba Hali 200:  Devon Still 201:  Carl Nassib 201:  Devon Still 201:  Carl Nassib 201:  Courtney Brown 199:  Devon Still 201:  Courtney Brown 199:  Courtney Brown 199:  Courtney Brown 199:	OUTLAND TROPHY WINNER	
Devon Still 201:  TED HENDRICKS AWARD WINNER  Carl Nassib 201:  TED HENDRICKS AWARD FINALISTS  Michael Haynes 200: Tamba Hali 200: Maurice Evans 200: Aaron Maybin 200: LOTT IMPACT AWARD WINNER  Carl Nassib 201: BEDNARIK AWARD FINALISTS  Courtney Brown 199: Aaron Maybin 200: Devon Still 201: Carl Nassib 201: BRONKO NAGURSKI TROPHY FINALISTS  Courtney Brown 199: Tamba Hali 200: Devon Still 201: Carl Nassib 201: BURLSWORTH TROPHY FINALIST  Carl Nassib 201: COLLEGE FOOTBALL HALL OF FAME  Dexter Very 197: Mike Reid 198: PRO FOOTBALL HALL OF FAME	Mike Reid	1969
TED HENDRICKS AWARD WINNER Carl Nassib  TED HENDRICKS AWARD FINALISTS  Michael Haynes  Tamba Hali  Maurice Evans Aaron Maybin  LOTT IMPACT AWARD WINNER  Carl Nassib  Courtney Brown  Aaron Maybin  Devon Still  Carl Nassib  BRONKO NAGURSKI TROPHY FINALISTS  Courtney Brown  Tamba Hali  Devon Still  Carl Nassib  Devon Still  Courtney Brown  Tamba Hali  Devon Still  Carl Nassib  Devon Still  Courtney Brown  Tamba Hali  Devon Still  Tamba Hali  Devon Still  Tamba Hali  Devon Still  Tamba Hali  Tamba Hali  Devon Still  Tamba Hali  Tamba	OUTLAND TROPHY FINALIST	
Carl Nassib  TED HENDRICKS AWARD FINALISTS  Michael Haynes Tamba Hali  Maurice Evans Aaron Maybin  LOTT IMPACT AWARD WINNER  Carl Nassib  BEDNARIK AWARD FINALISTS  Courtney Brown Aaron Maybin  Devon Still Carl Nassib  BRONKO NAGURSKI TROPHY FINALISTS  Courtney Brown  Tamba Hali Devon Still  Carl Nassib  Devon Still  Courtney Brown  Tamba Hali  Devon Still  Tamba Hali  Tam	Devon Still	2011
TED HENDRICKS AWARD FINALISTS  Michael Haynes 200 Tamba Hali 200 Maurice Evans 200 Aaron Maybin 200  LOTT IMPACT AWARD WINNER  Carl Nassib 201: BEDNARIK AWARD FINALISTS  Courtney Brown 1999 Aaron Maybin 200: Devon Still 201: Carl Nassib 201: BRONKO NAGURSKI TROPHY FINALISTS  Courtney Brown 1999 Tamba Hali 200: Devon Still 201: Carl Nassib 201: BURLSWORTH TROPHY FINALIST  Courtney Brown 1999 Tamba Hali 200: COLLEGE FOOTBALL HALL OF FAME  Dexter Very 1970 Mike Reid 1989 Dave Robinson 1999 PRO FOOTBALL HALL OF FAME	TED HENDRICKS AWARD WINNER	
Michael Haynes 200. Tamba Hali 200: Maurice Evans 200: Aaron Maybin 200: LOTT IMPACT AWARD WINNER Carl Nassib 201: BEDNARIK AWARD FINALISTS Courtney Brown 199: Aaron Maybin 200: Devon Still 201: Carl Nassib 201: BRONKO NAGURSKI TROPHY FINALISTS Courtney Brown 199: Tamba Hali 200: Devon Still 201: Carl Nassib 201: Devon Still 201: Carl Nassib 201: Courtney Brown 199: Tamba Hali 200: Devon Still 201: Carl Nassib 201: Courtney Brown 199: Tamba Hali 200: Devon Still 201: Carl Nassib 201: Courtney Brown 199: Carl Nassib 201: Devon Still 201: Carl Nassib 201: Carl Na	Carl Nassib	2015
Michael Haynes 200. Tamba Hali 200: Maurice Evans 200: Aaron Maybin 200: LOTT IMPACT AWARD WINNER Carl Nassib 201: BEDNARIK AWARD FINALISTS Courtney Brown 199: Aaron Maybin 200: Devon Still 201: Carl Nassib 201: BRONKO NAGURSKI TROPHY FINALISTS Courtney Brown 199: Tamba Hali 200: Devon Still 201: Carl Nassib 201: Devon Still 201: Carl Nassib 201: Courtney Brown 199: Tamba Hali 200: Devon Still 201: Carl Nassib 201: Courtney Brown 199: Tamba Hali 200: Devon Still 201: Carl Nassib 201: Courtney Brown 199: Carl Nassib 201: Devon Still 201: Carl Nassib 201: Carl Na	TED HENDRICKS AWARD FINALISTS	
Maurice Evans 200 Aaron Maybin 2006 LOTT IMPACT AWARD WINNER Carl Nassib 201: BEDNARIK AWARD FINALISTS Courtney Brown 1999 Aaron Maybin 2006 Devon Still 201: Carl Nassib 201: BRONKO NAGURSKI TROPHY FINALISTS Courtney Brown 1999 Tamba Hali 200 Devon Still 201: Carl Nassib 201: Carl Nassib 201: Carl Nassib 201: Courtney Brown 1999 Mike Reid 1988 Dave Robinson 1999 PRO FOOTBALL HALL OF FAME	Michael Haynes	2002
Aaron Maybin 2003  LOTT IMPACT AWARD WINNER  Carl Nassib 2013  BEDNARIK AWARD FINALISTS  Courtney Brown 1999  Aaron Maybin 2003  Devon Still 2011  Carl Nassib 2013  BRONKO NAGURSKI TROPHY FINALISTS  Courtney Brown 1999  Tamba Hali 2003  Devon Still 2011  Carl Nassib 2015  BURLSWORTH TROPHY FINALIST  Carl Nassib 2015  COULTEGE FOOTBALL HALL OF FAME  Dexter Very 1974  Mike Reid 1985  Dave Robinson 1999  PRO FOOTBALL HALL OF FAME	Tamba Hali	2005
LOTT IMPACT AWARD WINNER  Carl Nassib  BEDNARIK AWARD FINALISTS  Courtney Brown 1999 Aaron Maybin 2001 Devon Still 2011  Carl Nassib 2011  BRONKO NAGURSKI TROPHY FINALISTS  Courtney Brown 1999 Tamba Hali 2001 Devon Still 2011 Carl Nassib 2011  BURLSWORTH TROPHY FINALIST  Carl Nassib 2011  COLLEGE FOOTBALL HALL OF FAME  Deven Proportion 1999  Mike Reid 1989  PRO FOOTBALL HALL OF FAME	Maurice Evans	2007
Carl Nassib 201:  BEDNARIK AWARD FINALISTS  Courtney Brown 199: Aaron Maybin 200: Devon Still 201: BRONKO NAGURSKI TROPHY FINALISTS  Courtney Brown 199: Tamba Hali 200: Devon Still 201: Carl Nassib 201: BURLSWORTH TROPHY FINALIST  COUTHEY BROWN 199: COLLEGE FOOTBALL HALL OF FAME Dexter Very 197: Mike Reid 198: Dave Robinson 199: PRO FOOTBALL HALL OF FAME	Aaron Maybin	2008
BEDNARIK AWARD FINALISTS  Courtney Brown 1999 Aaron Maybin 2006 Devon Still 2011 Garl Nassib 2015 BRONKO NAGURSKI TROPHY FINALISTS  Courtney Brown 1999 Tamba Hali 2001 Carl Nassib 2011 Coulting From 1999 BURLSWORTH TROPHY FINALIST  Coulting Football Hall of Fame Dexter Very 1976 Mike Reid 1989 Dave Robinson 1999 PRO FOOTBALL HALL OF FAME	LOTT IMPACT AWARD WINNER	
Courtney Brown 1999 Aaron Maybin 2001 Devon Still 2011  BRONKO NAGURSKI TROPHY FINALISTS  Courtney Brown 1999 Tamba Hali 2001 Devon Still 2011 Carl Nassib 2011  BURLSWORTH TROPHY FINALIST  Coulting Brown 2011  Coulting Brown 1999  Coulting Burls Worth TROPHY FINALIST  Carl Nassib 2011  Coulting Football Hall of Fame  Dexter Very 1970 Mike Reid 1989  PRO FOOTBALL HALL OF FAME	Carl Nassib	2015
Aaron Maybin 2000 Devon Still 2011 Carl Nassib 2011 BRONKO NAGURSKI TROPHY FINALISTS Courtney Brown 1999 Tamba Hali 2001 Devon Still 2011 Carl Nassib 2011 BURLSWORTH TROPHY FINALIST Carl Nassib 2011 COLLEGE FOOTBALL HALL OF FAME Dexter Very 1970 Mike Reid 1981 Dave Robinson 1991 PRO FOOTBALL HALL OF FAME	BEDNARIK AWARD FINALISTS	
Devon Still 201: Carl Nassib 201: BRONKO NAGURSKI TROPHY FINALISTS  Courtney Brown 199: Tamba Hali 200: Devon Still 201: Carl Nassib 201: BURLSWORTH TROPHY FINALIST Carl Nassib 201: COLLEGE FOOTBALL HALL OF FAME Dexter Very 1970 Mike Reid 198: Dave Robinson 199: PRO FOOTBALL HALL OF FAME	Courtney Brown	1999
Carl Nassib 201:  BRONKO NAGURSKI TROPHY FINALISTS  Courtney Brown 199: Tamba Hali 200: Devon Still 201: Carl Nassib 201:  BURLSWORTH TROPHY FINALIST  Carl Nassib 201:  COLLEGE FOOTBALL HALL OF FAME  Dexter Very 197: Mike Reid 198: Dave Robinson 199: PRO FOOTBALL HALL OF FAME	•	2008
BRONKO NAGURSKI TROPHY FINALISTS  Courtney Brown 1999 Tamba Hali 2000 Devon Still 2011 Carl Nassib 2011  BURLSWORTH TROPHY FINALIST  CARL Nassib 2011  COLLEGE FOOTBALL HALL OF FAME  Dexter Very 1970 Mike Reid 1988 Dave Robinson 1990 PRO FOOTBALL HALL OF FAME		
Courtney Brown 1999 Tamba Hali 2000 Devon Still 2011 Carl Nassib 2011 BURLSWORTH TROPHY FINALIST Carl Nassib 2011 COLLEGE FOOTBALL HALL OF FAME Dexter Very 1976 Mike Reid 1989 PRO FOOTBALL HALL OF FAME		2015
Tamba Hali 200: Devon Still 201: Carl Nassib 201: BURLSWORTH TROPHY FINALIST Carl Nassib 201: COLLEGE FOOTBALL HALL OF FAME Dexter Very 197: Mike Reid 198 Dave Robinson 199: PRO FOOTBALL HALL OF FAME		
Devon Still 201: Carl Nassib 201: BURLSWORTH TROPHY FINALIST Carl Nassib 201: COLLEGE FOOTBALL HALL OF FAME Dexter Very 197: Mike Reid 198: Dave Robinson 199: PRO FOOTBALL HALL OF FAME	,	1999
Carl Nassib 201: BURLSWORTH TROPHY FINALIST Carl Nassib 201: COLLEGE FOOTBALL HALL OF FAME Dexter Very 197: Mike Reid 198: Dave Robinson 199: PRO FOOTBALL HALL OF FAME		
BURLSWORTH TROPHY FINALIST CARL NASSIB 201: COLLEGE FOOTBALL HALL OF FAME Dexter Very 1976 Mike Reid 198 Dave Robinson 1999 PRO FOOTBALL HALL OF FAME	20101120111	
Carl Nassib 201:  COLLEGE FOOTBALL HALL OF FAME  Dexter Very 197: Mike Reid 198: Dave Robinson 199: PRO FOOTBALL HALL OF FAME		2013
COLLEGE FOOTBALL HALL OF FAME  Dexter Very 1970 Mike Reid 1980 Dave Robinson 1990 PRO FOOTBALL HALL OF FAME		2015
Dexter Very 1970 Mike Reid 1980 Dave Robinson 1990 PRO FOOTBALL HALL OF FAME		2013
Mike Reid 198 Dave Robinson 199 PRO FOOTBALL HALL OF FAME		107/
Dave Robinson 199 PRO FOOTBALL HALL OF FAME	,	
PRO FOOTBALL HALL OF FAME		
		177/
0 0-6: 204	PRO FOOTBALL HALL OF FAME Dave Robinson	2013

ALL-AMERICANS	
Dexter Very	1911 (2), 1912 (2)
Bob Higgins	1915 <i>(1)</i> , 1919 <i>(1)</i>
George Brown	1920 (2)
Stan McCollum	1921 (2)
Sam Tamburo	1948 <i>(1)</i>
Les Walters	1957 (2)
Bob Mitinger	1961 <i>(1)</i>
Dave Robinson	1962 <i>(1)</i>
Mike Reid	1968 (2), 1969 (1)
Steve Smear	1969 (2)
Bruce Bannon	1972 <i>(1)</i>
Randy Crowder	1973 <i>(1)</i>
Mike Hartenstine	1974 <i>(1)</i>
Greg Murphy	1974 <i>(2)</i>
Bruce Clark	1978 <i>(1)</i> , 1979 <i>(1)</i>
Matt Millen	1978 <i>(1)</i>
Walker Lee Ashley	1982 <i>(1)</i>
Tim Johnson	1985 <i>(3)</i> , 1986 <i>(1)</i>
Pete Curkendall	1987 (3)
Frank Giannetti	1990 (3)
Lou Benfatti	1992 (2), 1993 (1)
Courtney Brown	1999 <i>(1)</i>
Michael Haynes	2002 (1)
Jimmy Kennedy	2002 (1)
Tamba Hali	2005 (1)
Jay Alford	2006 (3)
Aaron Maybin	2008 (1)
Jared Odrick	2009 (1)
Devon Still	2011 (1)
Jordan Hill	2012 (2)
Carl Nassib	2015 (1)
ACADEMIC ALL-AME	
Bruce Bannon	1971 <i>(2)</i> , 1972 <i>(1)</i>
John Ouinn	1971 (2), 1972 (1)
Chuck Benjamin	1975 (2) 1976 (1)
Tim Shaw	2006 (1)
Pete Massaro	. ,
	2010 (1), 2012 (1)
	E PLAYER OF THE YEAR
Courtney Brown	1999
Michael Haynes	2002
Jared Odrick	2009
Devon Still	2011
Carl Nassib	2015
BIG TEN DEFENSIVE	E LINEMAN OF THE YEAR



Courtney Brown

Jimmy Kennedy

BIG TEN FRESHMAN OF THE YEAR

Tamba Hali

Jared Odrick

Devon Still

**Deion Barnes** 

1999

2002

2005

2009

2011

2012

# THE ART OF CHAOS

ALL-BIG TEN	
Lou Benfatti	1993 <i>(2)</i>
Tyoka Jackson	1993 <i>(1)</i>
Todd Atkins	1994 (2), 1995 (HM)
Chris Mazyck	1994 (HM)
Terry Killens	1995 (2)
Brandon Noble	1996 (2)
Courtney Brown	1997 (2), 1998 (1), 1999 (1)
Matt Fornadel	1997 <i>(HM)</i>
Brad Scioli	1998 <i>(1)</i>
Justin Kurpeikis	1999 (HM), 2000 (1)
Jimmy Kennedy	2000 (HM), 2001 (1), 2002 (1)
Anthony Adams	2001 (HM), 2002 (HM)
Michael Haynes	2002 (1)
Tamba Hali	2004 (2), 2005 (1)
Jay Alford	2005 (2), 2006 (2)
Scott Paxson	2005 (1)
Matthew Rice	2005 (2)
Ed Johnson	2006 (HM)
Tim Shaw	2006 (HM)
Maurice Evans	2007 (1)
Josh Gaines	2007 (HM), 2008 (HM)
Aaron Maybin	2008 (1)
Jared Odrick	2008 (1), 2009 (1)
Jack Crawford	2009 (HM), 2011 (2)
Ollie Ogbu	2009 (HM), 2010 (2)
Devon Still	2010 (HM), 2011 (1)
Jordan Hill	2011 (HM), 2012 (1)
Deion Barnes	2012 (HM), 2014 (HM)
Sean Stanley	2012 (HM)
DaQuan Jones	2013 (1)
C.J. Olaniyan	2013 (HM)
Austin Johnson	2014 (HM), 2015 (2)
Anthony Zettel	2014 (1), 2015 (3)
Carl Nassib	2015 (1)
Parker Cothren	2016 (HM)
Evan Schwan	2016 (3)
Garrett Sickels	2016 (2)
NFL PLAYERS	

IF					

NFL PLAYERS	
Bob Higgins	1920-21
Whitey Thomas	1924
Rae Crowther	1925-26
Al Olszewski	1945
Bob Davis	1946-50
Bill Smyth	1947-50
Dan Orlich	1949-51
Sam Tamburo	1949
Rosey Grier	1955-66
Maury Schleicher	1959-62
Andy Stynchula	1960-68
Dave Robinson	1963-74
Chuck Sieminski	1963-68
Hatch Rosdahl	1964-66
Dave Rowe	1967-78
Mike McBath	1968-72
Mike Reid	1970-74
Bruce Bannon	1973-74
Randy Crowder	1974-80
Mike Hartenstine	1975-87
Matt Millen	1980-87

Frank Case	1981
Pete Kugler	1981-90
Bruce Clark	1982-89
Leo Wisniewski	1982-84
Walker Lee Ashley	1983-90
Tim Johnson	1987-96
Dave Opfar	1987
Frank Giannetti	1991
Mark Flythe	1993
Lou Benfatti	1994-95
Tyoka Jackson	1994-2006
Brandon Noble	1999-2004
Brad Scioli	1999-2004
Courtney Brown	2000-05
Justin Kurpeikis	2001-04
Bob Jones	2002
Anthony Adams	2003-11
Michael Haynes	2003-05
Jimmy Kennedy	2003-11
Tamba Hali	2006-pres.
Jay Alford	2007-10
Edward Johnson	2007-10
Scott Paxson	2008-11
Aaron Maybin	2009-12
Jared Odrick	2010-pres.
Jack Crawford	2012-pres.
Devon Still	2012-16
Jordan Hill	2013-pres.
DaQuan Jones	2014-pres.
Brad Bars	2015
Austin Johnson	2016-pres.
Carl Nassib	2016-pres.
Anthony Zettel	2016-pres.
PRO BOWL PLAYERS	

#### PRU BUWL PLATERS

5 times (2011, 2012, 2013,
2014, 2015)
3 times (1966, 1967, 1969)
2 times (1956, 1960)
2 times (1972, 1973)
1 time (1984)
1 time (1988)

#### ALL-PRO FIRST TEAM PLAYERS

Rosey Grier	1 time (1956)
Dave Robinson	1 time (1967)
Mike Reid	1 time (1972)

#### SUPER BOWL CHAMPIONS

Dave Robinson	1967, 1968
Bruce Bannon	1973, 1974
Dave Rowe	1977
Matt Millen	1981, 1984, 1990, 1992
Pete Kugler	1982, 1989, 1990
Mike Hartenstine	1986
Tim Johnson	1992
Justin Kurpeikis	2005
Jay Alford	2008
Scott Paxson	2009
Jimmy Kennedy	2012
Jordan Hill	2014



Tamba Hali - 2002-05

2005 Big Ten Defensive Player of the Year

# **LINEBACKER TRADITION**



LaVar Arrington	1999
BEDNARIK AWARD WINNERS	
LaVar Arrington	1999
Paul Posluszny	2005, 2006
Dan Connor	2007
BEDNARIK AWARD FINALIST	
Dan Connor	2006
BUTKUS AWARD WINNERS	
LaVar Arrington	1999
Paul Posluszny	2005
BUTKUS AWARD FINALISTS	
Shane Conlan	1986
Andre Collins	1989
Brandon Short	1999
Paul Posluszny	2006
Dan Connor	2007
BRONKO NAGURSKI TROPHY FINA	LISTS
LaVar Arrington	1999
ROTARY LOMBARDI AWARD FINAL	2721
LaVar Arrington	1999
Paul Posluszny	2005, 2006
LOTT IMPACT TROPHY FINALIST	
Paul Posluszny	2006
ALLSTATE/AFCA GOOD WORKS TE	AM
Ben Kline	2015
COLLEGE FOOTBALL HALL OF FAM	E
Jack Ham	1990
Dennis Onkotz	1995
Shane Conlan	2014

Jack Ham

ALL-AMERICANS	
Paul Kelly	1948 (3)
Dennis Onkotz	1967 (2), 1968 (1), 1969 (1)
Jack Ham	1970 <i>(1)</i>
Charlie Zapiec	1971 <i>(1)</i>
John Skorupan	1972 <i>(1)</i>
Ed O'Neil	1973 <i>(1)</i>
Greg Buttle	1975 <i>(1)</i>
Kurt Allerman	1976 <i>(1)</i>
Lance Mehl	1979 (2)
Chet Parlavecchio	1981 <i>(2)</i>
Scott Radecic	1982 <i>(2)</i>
Harry Hamilton	1983 <i>(3)</i>
Shane Conlan	1985 <i>(1)</i> , 1986 <i>(1)</i>
Trey Bauer	1987 (3)
Andre Collins	1989 <i>(1)</i>
LaVar Arrington	1998 <i>(1)</i> , 1999 <i>(1)</i>
Brandon Short	1999 <i>(1)</i>
Paul Posluszny	2005 (1), 2006 (1)
Dan Connor	2006 (1), 2007 (1)
NaVorro Bowman	2009 (2)
Michael Mauti	2012 (1)
Mike Hull	2014 (2)

ACADEMIC ALL-AMERICANS	
John Runnells	1965 (1), 1966 (1)
Dennis Onkotz	1969 <i>(1)</i>
Gary Gray	1971 (2)
Douglas Allen	1973 (2)
Kurt Allerman	1976 (2)
Scott Radecic	1982 <i>(1)</i> , 1983 <i>(2)</i>
Carmen Masciantonio	1984 <i>(1)</i>
Paul Posluszny	2005 (1), 2006 (1)
Josh Hull	2008 (1), 2009 (1)
Chris Colasanti	2010 (1)

BIG TEN DEFENSIVE PLAYER OF THE YEAR	
LaVar Arrington	1998
BIG TEN LINEBACKER OF THE YEAR	

1988

#### 

ALT-RIG LEN	
Brian Gelzheiser	1993 <i>(2)</i> , 1994 <i>(1)</i>
Willie Smith	1994 (2)
Phil Yeboah-Kodie	1994 (2)
Aaron Collins	1996 (2), 1997 (2)
Gerald Filardi	1996 (HM)
Jim Nelson	1997 (2)
Brandon Short	1997 (HM), 1998 (1), 1999 (1)
LaVar Arrington	1998 <i>(1)</i> , 1999 <i>(1)</i>
Mac Morrison	1998 (HM), 1999 (HM)
Gino Capone	2002 (2), 2003 (HM)
Paul Posluszny	2004 (2), 2005 (1), 2006 (1)
Dan Connor	2006 (2), 2007 (1)
Sean Lee	2007 (2), 2009 (2)
NaVorro Bowman	2008 (1), 2009 (1)
Tyrell Sales	2008 (HM)
Josh Hull	2009 (2)
Chris Colasanti	2010 (HM)
Gerald Hodges	2011 <i>(1)</i> , 2012 <i>(2)</i>
Nate Stupar	2011 <i>(HM)</i>
Michael Mauti	2012 <i>(1)</i>
Glenn Carson	2013 (HM)
Mike Hull	2014 (1)
Jason Cabinda	2015 (HM), 2016 (3)
Brandon Bell	2016 (HM)

# LINEBACKER U.

NFL PLAYERS	
Chuck Drazenovich	1950-59
Bob Mitinger	1962-68
Bill Saul	1962-70
Albert Gursky	1963
Ralph Baker	1964-74
John Ebersole	1970-77
Dennis Onkotz	1970
Jack Ham	1971-82
Jim Laslavic	1973-82
John Skorupan	1973-80
Doug Allen	1974-75
Tom Hull	1974-75
Ed O'Neil	1974-80
Chris Devlin	1975-78
Dave Graf	1975-81
Greg Buttle	1976-84
Jim Rosecrans	1976-84
Kurt Allerman	1977-85
Ron Crosby	1978-83
,	
Tom DePaso	1978
Rich Milot	1979-87
Lance Mehl	1980-87
Larry Kubin	1982-85
Chet Parlavecchio	1983
Scott Radecic	1984-95
Rogers Alexander	1986-87
Shane Conlan	1987-95
Don Graham	1987-89
Bob Ontko	1987
Brad Saar	1987
Keith Karpinski	1989
Quintus McDonald	1989-91
Andre Collins	1990-99
Mark D'Onofrio	1992
Keith Goganious	1992-96
Andre Powell	1993-94
Rob Holmberg	1994-2001
Eric Ravotti	1994-96
Rich McKenzie	1995
Terry Killens	1996-2002
Phil Yeboah-Kodie	1996
Reggie Givens	1998-2000
Jim Nelson	1998-2005
LaVar Arrington	2000-06
Brandon Short	2000-06
Tim Shaw	2007-12
Paul Posluszny	2007-pres.
Dan Connor	2008-13
Cameron Wake	2009-pres.
NaVorro Bowman	2010-pres.
Josh Hull	2010-13
Sean Lee	2010-pres.
Nathan Stupar	2010-pres.
Gerald Hodges	2012 pres.
Michael Mauti	2013-pres.
Glenn Carson	2013-pies. 2014
Mike Hull	
WIIKE HUII	2015-pres.

#### PRO BOWL PLAYERS

Jack Ham 8 times (1973, 1974, 1975, 1976, 1977, 1978, 1979, 1980) Cameron Wake 5 times (2010, 2012, 2013, 2014, 2016) Chuck Drazenovich 4 times (1955, 1956, 1957, 3 times (1988, 1989, 1990) Shane Conlan LaVar Arrington 3 times (2001, 2002, 2003) NaVorro Bowman 3 times (2012, 2013, 2015) Sean Lee 2 times (2015, 2016) Lance Mehl 1 time (1985) Paul Posluszny 1 time (2013)

#### **ALL-PRO FIRST TEAM PLAYERS**

Jack Ham 6 times (1974, 1975, 1976, 1977, 1978, 1979)

NaVorro Bowman 4 times (2011, 2012, 2013, 2015)

Sean Lee 1 time (2016) Cameron Wake 1 time (2012)

#### SUPER BOWL CHAMPIONS

 Ralph Baker
 1969

 Jack Ham
 1975, 1976, 1979, 1980

 Larry Kubin
 1983

 Rich Milot
 1983, 1988

 Andre Collins
 1992





# BALL HAWKS

ALL-AMERIGANS	
Tim Montgomery	1967 (2)
Neal Smith	1969 <i>(1)</i>
Pete Harris	1978 <i>(1)</i>
Mark Robinson	1982 <i>(1)</i>
Michael Zordich	1985 <i>(1)</i>
Ray Isom	1986 (2)
Eddie Johnson	1988 (3)
Darren Perry	1991 <i>(1)</i>
Kim Herring	1996 <i>(1)</i>
David Macklin	1998 (3)
James Boyd	2000 (3)
Alan Zemaitis	2005 (2)

#### ACADEMIC ALL-AMERICANS

ALL-AMERICANS

John Walsh	1980 <i>(2)</i>
Mark Robinson	1982 (2)
	1), 1983 (1)
Lance Hamilton 1984 (	1), 1985 (1)
Tony Pittman	1994 (1)
Andrew Guman	2004 (1)
Mark Rubin	2008 (1)
Nolan McCready	2006 (2)

John Reid

ALL-BIG TEN	
Derek Bochna	1993 <i>(2</i>
Shelly Hammond	ds 1993 <i>(2</i> )
Lee Rubin	1993 (HM
Brian Miller	1994 (1), 1995 (1), 1996 (1
Tony Pittman	1994 (2
Kim Herring	1995 (HM), 1996 (1
Shawn Lee	1997 (HM), 1998 (HM
Anthony King	1998 (HM
David Macklin	1998 <i>(1)</i> , 1999 <i>(2</i>
Askari Adams	1999 <i>(HM</i> )
James Boyd	2000 (1)
Bhawoh Juh	2000 (HM
Bruce Branch	2001 (HM)
Rich Gardner	2002 (HM), 2003 (HM)
Shawn Mayer	2002 (2)
Bryan Scott	2002 (HM)
Yaacov Yisrael	2003 (2)
Alan Zemaitis	2003 (2), 2004 (2), 2005 (1
Andrew Guman	2004 (HM
Chris Harrell	2005 (HM
Calvin Lowry	2005 (1)
Justin King	2006 (2), 2007 (1
Anthony Scirrotto	2006 (1), 2007 (HM), 2008 (1
Tony Davis	2008 (HM
Mark Rubin	2008 (HM
Lydell Sargeant	2008 (2
Drew Astorino	2009 (HM), 2010 (HM), 2011 (HM)
D'Anton Lynn	2009 (HM), 2010 (HM), 2011 (HM)
Chaz Powell	2011 (HM)
Nick Sukay	2011 (2
	2012 (HM), 2013 (HM), 2014 (HM)
Stephon Morris	2012 (HM)
Jordan Lucas	2013 (HM), 2014 (HM)
Trevor Williams	2014 (HM), 2015 (HM)
Marcus Allen	2015 (HM), 2016 (3)
Grant Haley	2015 (HM)

John Patrick	1941-46
Les Walters	1958
Jim Kerr	1961-62
Bob Riggle	1966-67
Chuck Crist	1972-78
Paul Lankford	1982-91
Harry Hamilton	1984-91
Mark Robinson	1984-90
Duffy Cobbs	1987
Ray Isom	1987-88
Sid Lewis	1987
Mike Zordich	1987-98
Darren Perry	1992-2000
Leonard Humphries	1994
Shelly Hammonds	1995
Marlon Forbes	1996-99
Kim Herring	1997-2004
David Macklin	2000-08
James Boyd	2001-02
Bruce Branch	2002
Shawn Mayer	2003-04
Bryan Scott	2003-12
Rich Gardner	2004-06
Calvin Lowry	2006-08
Anwar Phillips	2008
Justin King	2009-12
Bhawoh Jue	2001-07
Chaz Powell	2012
Adrian Amos	2015-pres.
Jordan Lucas	2016-pres.
Trevor Williams	2016-pres.

#### SUPER BOWL CHAMPIONS

Kim Herring	2001
Shawn Mayer	2004

2016 (HM)

# KICKIN' IT

KAT GUT AWAKU FINALISI	
Jeremy Kapinos, p	

VLADE AWARD WINNER	
Tyler Davis, k	2016

#### **ALL-AMERICANS**

Chris Bahr, k	1975 <i>(1)</i>
Matt Bahr, k	1978 <i>(1)</i>
Jeremy Kapinos, p	2006 (3)

#### ACADEMIC ALL-AMERICANS

Chris Bahr, k	1975 <i>(2)</i>
Craig Fayak, k	1993 <i>(2)</i>
Travis Forney, k	1999 <i>(1)</i>

ALL-BIG TEN	
Craig Fayak, k	1993 <i>(HM)</i>
Brett Conway, k	1994 (HM), 1995 (2), 1996 (1)
Pat Pidgeon, p	1997 (HM), 1998 (HM), 1999 (HM)
Travis Forney, k	1999 (HM)
Ryan Primanti, k	2000 (HM)
David Royer, p	2002 (HM)
Jeremy Kapinos, p	2004 (HM), 2005 (HM), 2006 (2)
Jeremy Boone, p	2007 (1), 2008 (HM), 2009 (2)
Kevin Kelly, k	2007 (HM), 2008 (1)
Colin Wagner, k	2010 (HM)
Anthony Fera, k/	p 2011 (2)
Sam Ficken, k	2013 (HM), 2014 (2)
Tyler Davis, k	2016 (1)
Blake Gillikin, p	2016 (HM)

CHIIS Balli, K	19/0-89
Matt Bahr, k	1979-95
Ralph Giacomarro, p	1983-87
John Bruno, p	1987
Brian Franco, k	1987
Massimo Manca, k	1987
Greg Montgomery, p	1988-97
Brett Conway, k	1998-2003
Robbie Gould, k	2005-pres.
Jeremy Kapinos, p	2007-11

#### PRO BOWL PLAYERS


Robbie Gould, k 1 time (2006) Greg Montgomery, p 1 time (1993)

#### ALL-PRO FIRST TEAM PLAYERS

Robbie Gould, k 1 time (2006) Greg Montgomery, p 1 time (1993)

#### SUPER BOWL CHAMPIONS

1980, 1991 Matt Bahr, k Chris Bahr, k 1981, 1984



# **2017 SEASON PREVIEW**

# TABLE OF CONTENTS

GENERAL	
We ArePenn State Football	1-63
Schedule	64
Quick Facts	65
Future Schedules	66
Players to Watch	66-68
2017 Outlook Notes	66-68
2017 Squad Breakdown	69
Roster	70-71
Pronunciation Guide	71
2017 Big Ten Schedule	72
Opponent Information	72
2017-18 Bowl Schedule	73
PLAYER BIOS	
Returning Nittany Lion Bios	74-127
Nittany Lions Newcomer Bios	127-132
PENN STATE FOOTBALL STAFF	
Head Coach James Franklin	133-139
Coaching Staff	140-149
Administrative & Support Staff	150-152
Athletics Endowments	

	20	17 SCHEI	DULE
Sept.	2	AKRON Beaver Stadium	noon (ABC)
Sept.	9	PITTSBURGH Beaver Stadium	3:30 p.m. (ABC)
Sept.	16	GEORGIA STATE (1) Beaver Stadium	7:30 p.m. (BTN)
Sept.	23	at Iowa * Kinnick Stadium (70,5	TBA 585)
Sept.	30	INDIANA ** Beaver Stadium	ТВА
Oct.	7	at Northwestern * Ryan Field (47,330)	noon (TBA)
Oct.	21	MICHIGAN ** Beaver Stadium	ТВА
Oct.	28	at Ohio State ** Ohio Stadium (104,94	3:30 p.m. (FOX)
Nov.	4	at Michigan State ** Spartan Stadium (75,	TBA 005)
Nov.	11	RUTGERS ** (2) Beaver Stadium	noon (TBA)
Nov.	18	NEBRASKA * (3) Beaver Stadium	ТВА
Nov.	25	at Maryland ** Maryland Stadium (5'	TBA 1,802)
* - Big Ten Times East	Conferen ern & sub	omecoming/Varsity "S" Day; (3) Senice games; ** - Big Ten East Division oject to change. ard on the Penn State Sports Network	games

SEASON IN REVIEW	
2016 Season in Review	154-189
Big Ten Conference	190-192
RECORDS	
Rushing Records	194-198
Passing Records	
Receiving Records	
Total Offense Records	
All-Purpose Records	
Punt Return Records	
Kickoff Return Records	
Punting Records	215-216
Kicking Records	217-218
Scoring Records	218-219
Defensive Records	
Interception Records	222-223
Team Year-by-Year Stats	
Team Records & Streaks	
Opponent Records	231
AWARDS & HONORS	
National Awards	232-238
Big Ten Honors	
Team Awards	
Postseason All-Star Games	
Hall of Fame Inductees	246-247
Hall of Fame Bios	248-250
All-American Bios	251-256
HISTORY	
ואטוכווו	
All-Time Lettermen	257-262
All-Time Lettermen	
	263-265
All-Time Lettermen	263-265 266-272
All-Time Lettermen	263-265 266-272 273-276
All-Time Lettermen	263-265 266-272 273-276 277-278 278
All-Time Lettermen	263-265 266-272 273-276 277-278 278
All-Time Lettermen	263-265 266-272 273-276 277-278 279 279
All-Time Lettermen	263-265 276-272 273-276 277-278 279 280-282 283-289
All-Time Lettermen	
All-Time Lettermen Coaching History Nittany Lions in the NFL Beaver Stadium Year-by-Year Record Homecoming Games Night Games Television Appearances Year-by-Year Results Penn State vs. Opponents	
All-Time Lettermen Coaching History Nittany Lions in the NFL Beaver Stadium Year-by-Year Record Homecoming Games Night Games Television Appearances Year-by-Year Results Penn State vs. Opponents Poll History Penn State vs. the Top 25	
All-Time Lettermen Coaching History Nittany Lions in the NFL Beaver Stadium Year-by-Year Record Homecoming Games Night Games Television Appearances Year-by-Year Results Penn State vs. Opponents	
All-Time Lettermen	
All-Time Lettermen	
All-Time Lettermen Coaching History	
All-Time Lettermen Coaching History	
All-Time Lettermen Coaching History	
All-Time Lettermen Coaching History Nittany Lions in the NFL Beaver Stadium Year-by-Year Record Homecoming Games Night Games Television Appearances Year-by-Year Results Penn State vs. Opponents Poll History Penn State vs. the Top 25 Dates in Penn State Football History  BOWL HISTORY BOWL HISTORY BOWL Records Bowl Recaps	
All-Time Lettermen Coaching History Nittany Lions in the NFL Beaver Stadium Year-by-Year Record Homecoming Games Night Games Television Appearances Year-by-Year Results Penn State vs. Opponents Poll History Penn State vs. the Top 25 Dates in Penn State Football History.  BOWL HISTORY BOWL HISTORY BOWL Records BOWL Records BOWL Recaps	
All-Time Lettermen Coaching History Nittany Lions in the NFL Beaver Stadium Year-by-Year Record Homecoming Games Night Games Television Appearances Year-by-Year Results Penn State vs. Opponents Poll History Penn State vs. the Top 25 Dates in Penn State Football History  BOWL HISTORY BOWL HISTORY BOWL Records Bowl Recaps PENN STATE Penn State Athletics	
All-Time Lettermen Coaching History Nittany Lions in the NFL Beaver Stadium Year-by-Year Record Homecoming Games Night Games Television Appearances Year-by-Year Results Penn State vs. Opponents Poll History Penn State vs. the Top 25 Dates in Penn State Football History.  BOWL HISTORY BOWL HISTORY BOWL Records BOWL Recaps PENN STATE Penn State Athletics Penn State University	
All-Time Lettermen Coaching History Nittany Lions in the NFL Beaver Stadium Year-by-Year Record Homecoming Games Night Games Television Appearances Year-by-Year Results Penn State vs. Opponents Poll History Penn State vs. the Top 25 Dates in Penn State Football History.  BOWL HISTORY BOWL HISTORY BOWL Records Bowl Recaps PENN STATE Penn State Athletics Penn State University President Eric Barron	
All-Time Lettermen Coaching History Nittany Lions in the NFL Beaver Stadium Year-by-Year Record Homecoming Games Night Games Television Appearances Year-by-Year Results Penn State vs. Opponents Poll History Penn State vs. the Top 25 Dates in Penn State Football History.  BOWL HISTORY BOWL HISTORY BOWL Records Bowl Recaps PENN STATE Penn State Athletics Penn State University President Eric Barron Director of Athletics Sandy Barbour.	
All-Time Lettermen Coaching History Nittany Lions in the NFL Beaver Stadium Year-by-Year Record Homecoming Games Night Games Television Appearances Year-by-Year Results Penn State vs. Opponents Poll History Penn State vs. the Top 25 Dates in Penn State Football History.  BOWL HISTORY BOWL HISTORY BOWL Records Bowl Recaps PENN STATE Penn State Athletics Penn State University President Eric Barron Director of Athletics Sandy Barbour. Athletics Department	
All-Time Lettermen Coaching History Nittany Lions in the NFL Beaver Stadium Year-by-Year Record Homecoming Games Night Games Television Appearances Year-by-Year Results Penn State vs. Opponents Poll History Penn State vs. the Top 25 Dates in Penn State Football History.  BOWL HISTORY BOWL HISTORY BOWL Records Bowl Recaps PENN STATE Penn State Athletics Penn State University President Eric Barron Director of Athletics Sandy Barbour Athletics Department Penn State Head Coaches	





#### > QUICK FACTS

Location: University Park, Pa. 16802

Enrollment: 41,359 (undergraduate); 47,261 (UP overall)

Nickname: Nittany Lions Colors: Blue & White

Stadium (Capacity): Beaver Stadium (106,572)

**Stadium Surface:** Natural Grass Conference: Big Ten President: Dr. Eric Barron Athletic Director: Sandy Barbour Deputy Athletic Director/COO: Phil Esten Football Coach: James Franklin Chief of Staff: Jemal Griffin

**Director of Football Administration:** Kevin Threlkel Director of Football Operations: Michael Hazel **Football Office Phone:** (814) 865-0412 Penn State Athletics Website: GoPSUsports.com Football Twitter Account: @PennStateFBall

#### ➤ TEAM OVERVIEW

2016 Record: 11-3

2016 Big Ten Conference Record (finish): 7-1 (T-1st East)

**Lettermen Returning/Lost:** 44/18 Starters Returning/Lost: 18/8

**Additional Returnees with Starting Experience: 17** 

#### ➤ COACHING STAFF

Head Football Coach: James Franklin

Franklin's Penn State Record: 25-15, three seasons Franklin's Career Record: 49-30, six seasons Franklin's Twitter: @coachifranklin

**Assistant Coaches:** 

**Brent Pry** - Assoc. Head Coach/Defensive Coord./Linebackers Joe Moorhead - Offensive Coordinator/Quarterbacks **Charles Huff** - Special Teams Coordinator/Running Backs Tim Banks - Co-Defensive Coordinator/Safeties Josh Gattis - Off. Recruiting Coord./Asst. Special Teams Coord./WR

Matt Limegrover - Offensive Line

**Ricky Rahne** - Passing Game Coordinator/Tight Ends Terry M. Smith - Asst. Head Coach/Def. Recruiting Coord./Cornerbacks Sean Spencer - Run Game Coordinator/Defensive Line

#### > STRATEGIC COMMUNICATIONS

Primary Football Contact: Kristina Petersen (@GoPSUKris)

Petersen Cell: 814-883-4581 Petersen Email: kap18@psu.edu

**Secondary Football Contacts:** 

Greg Campbell (@SID\_Greg; gxc35@psu.edu) Mark Brumbaugh (@markbrumbaugh; mgb28@psu.edu) Arielle Sargent (@arielle\_sargent; ans26@psu.edu)

Associate AD for Strategic Communications: Jeff Nelson **Strategic Communications Telephone:** 814-865-1757 Strategic Communications Fax: 814-863-3165

**Strategic Communications Address:** 101-D Bryce Jordan Center

University Park, PA 16802 Press Box Phone: 814-863-1121

First Year of Football: 1887

All-Time Record: 867-385-42, 130 seasons, 8th in victories.

All-Time Big Ten Record: 119-73, 24 seasons All-Time Bowl Record: 28-17-2, t-5th in bowl victories.

Years In Postseason Play: 47, t-9th in bowl appearances.

# **PLAYERS TO WATCH**



#### **26 SAQUON BARKLEY**

Jr. - Running Back

Claimed Big Ten Offensive Player of the Year, Running Back of the Year and the Chicago Tribune Silver Football as a sophomore...Ranks 12th on Penn State's career rushing yardage list with 2,572 yards...Has 80 rushes of 10 or more yards in his career.

#### 2016 Stats

Att.: 272; Rushing Yds.: 1,496; Rushing TDs: 18; All-Purpose Yds.: 1,972



#### **52 RYAN BATES**

So. - Offensive Line

Earned freshman All-America honors from the Football Writers Association of America and USA Today...Was one of two offensive linemen to start every game in 2016 (Brian Gaia)....Helped block for 3,000-yard passer Trace McSorley and 1,000-yard rusher Saquon Barkley in 2016.

2016 Stats

Games Played: 14; Games Started: 14

#### 13 SAEED BLACKNALL

Sr. - Wide Receiver

Made a career-high 15 catches for 347 yards with three scores...Had six catches of 20 or more yards in 2016, including 40- and 70-yard touchdown catches in the Big Ten Championship Game...Named Academic All-Big Ten for the second time in his career.

2016 Stats

Receptions: 15; Receiving Yards: 347; Receiving TDs: 3



#### **88** MIKE **GESICKI**

Sr. - Tight End

Had a stellar junior campaign, breaking the Penn State record for receptions (48), yardage (679) and touchdowns (5; tied) by a tight end...Claimed All-Big Ten second team accolades from the media...Led the Big Ten in receptions and yardage by a tight end.

2016 Stats

Receptions: 48; Receiving Yards: 679; Receiving TDs: 5

**2017 OUTLOOK NOTES** 



# 5

#### 5 DaeSEAN HAMILTON

Sr. - Wide Receiver

Has been a mainstay on the Nittany Lion offense for three seasons, earning a team-high 38 starts since 2014...Ranks tied for fourth on Penn State's all-time receptions list (161) and 10th in yardage (1,985)...Earned Academic All-Big Ten honors for the third time in his career.

2016 State

Receptions: 34; Receiving Yards: 506; Receiving TDs: 1



#### **70** Brendan **Mahon**

Sr. - Offensive Line

Is the most experienced member of the offensive line with 29 career starts... Earned weekly honors from Pro Football Focus three times before being sidelined by injury...Has played both guard and tackle during his career... Named All-Big Ten first team by Pro Football Focus.

2016 Stats

Games Played: 9; Games Started: 9

# **FUTURE SCHEDULES**

		2018
Sept.	1	APPALACHIAN STATE
Sept.	8	at Pittsburgh
Sept.	15	KENT STATE
Sept.	22	at Illinois*
Sept.	29	OHIO STATE*
Oct.	13	MICHIGAN STATE*
Oct.	20	at Indiana*
Oct.	27	IOWA*
Nov.	3	at Michigan*
Nov.	10	WISCONSIN*
Nov.	17	at Rutgers*
Nov.	24	MARYLAND*

		2019
Aug.	31	IDAHO
Sept.	7	BUFFALO
Sept.	14	PITTSBURGH
Sept.	28	at Maryland*
0ct.	5	PURDUE*
0ct.	12	at lowa*
0ct.	19	MICHIGAN*
0ct.	26	at Michigan State.*
Nov.	9	at Minnesota*
Nov.	16	INDIANA*
Nov.	23	at Ohio State*
Nov.	30	RUTGERS*

\*Big Ten games; schedule subject to change.

### FORTY-FOUR LETTERWINNERS RETURN

- Penn State returns 44 lettermen from last year's Big Ten Championship squad – 24 on defense, 18 on offense and two on special teams.
- Of the 44 overall lettermen returning, 35 have starting experience – 17 on defense, 15 on offense and three on special teams
- The Nittany Lions lost the services of 18 lettermen nine on defense, five on offense and four specialists.

#### EIGHTEEN STARTERS RETURNING

- The Nittany Lions return 18 starters nine on offense, six on defense and three on special teams.
- Seventeen additional Penn Staters have starting experience six on offense, 10 on defense and one on special teams.
- Among the returning starters are 2016 Big Ten Offensive Player of the Year Saquon Barkley, All-Big Ten first team selection Tyler Davis, All-Big Ten second team honorees Trace McSorley and Mike Gesiski, as well as All-Big Ten third team choices Marcus Allen and Jason Cabinda.

#### NITTANY LION POSITION CHANGES

 Among the Penn State players who played new positions heading into the fall are: Josh McPhearson (WR to RB), Jarvis Miller (S to LB) and Jonathan Thomas (LB to RB).

#### PENN STATE NUMBER CHANGES

 Two Nittany Lions are wearing new numbers in 2017, including Steven Gonzalez (74) and Shaka Toney (18).

### TRIO NAMED TEAM CAPTAINS

 Penn State football head coach James Franklin announced that senior Jason Cabinda and juniors Trace McSorley and Nick Scott have been voted as team captains for the 2017 season by their teammates.

#### LEADERSHIP COUNCIL ANNOUNCED

- Head coach James Franklin announced the members of his 2017 Leadership Council, which consists of 30 members of the Penn State football team.
- The Council, which is comprised of 21 seniors, four juniors, three sophomores and two freshmen, serves as the voice for the team.
- This year's Leadership Council members are: seniors Marcus Allen, Troy Apke, Saeed Blacknall, Jason Cabinda, Christian Campbell, Tyrell Chavis, Curtis Cothran, Parker Cothren, Desi Davis, Tyler Davis, Mike Gesicki, Grant Haley, DaeSean Hamilton, Cody Hodgens, Brendan Mahon, Josh McPhearson, Andrew Nelson, Tom Pancoast, Daniel Pasquariello, Brandon Smith and Mitchell Vallone; juniors Saquon Barkley, Trace McSorley, John Reid and Nick Scott; sophomores Ryan Bates, Juwan Johnson and Tommy Stevens; and freshmen Michal Menet and Jake Zembiec.
- This group is not only charged with leading the team, but the
  expectation is to also uphold the program's four core values:
  positive attitude, great work ethic, compete in everything and
  must be willing to sacrifice. The Leadership Council meets at
  least twice a month in Franklin's office.



# **PLAYERS TO WATCH**



#### 9 TRACE McSORLEY

Jr. – Quarterback

Broke the Penn State record for passing yards (3,614) and passing touchdowns (29) in a season...Has thrown a TD pass in a school-record 15 consecutive games...Garnered All-Big Ten second team honors...Was the B1G Championship Game MVP (384 passing yards, 4 TD).

2016 Stats

Completions-Attempts: 224-387; Passing Yards: 3,614; Passing TDs: 29



#### **59 ANDREW NELSON**

Sr. – Offensive Line

One of the veterans of the offensive line group with 27 career starts...Started six games in 2016, before being injured and missing the remainder of the season...Was a Freshman All-American in 2014...Named Academic All-Big Ten three times in his career.

2016 Stats

Games Played: 6; Games Started: 6

#### 95 TYLER DAVIS

Sr – Kicker

Won the 2016 Vlade Award, given to the nation's most accurate kicker...Was 22-of-24 on field goals and 62-of-62 on extra points in 2016...Has made all 73 extra points attempts in his career...Tied the B1G kick scoring record with 128 points...Set school record with 18-straight fields goals made.

2016 Stats

FG-FGA: 22-24; XP-XPA: 62-62; Points: 128



#### 93 BLAKE GILLIKIN

So. - Punter

Broke the school's freshman season punting record with a 42.8 average... Earned All-Big Ten honorable mention accolades from the coaches and media...Set the Penn State freshman game punting record vs. USC in the Rose Bowl (50.8)...Posted perfect 4.0 GPAs in his first two semesters on campus.

2016 Stats

**Punts:** 61; **Yards:** 2,611; **Average:** 42.8; **I20:** 22; **50+**: 13





#### 2 MARCUS ALLEN

Sr. – Safetv

Tallied the most tackles by a Penn State safety since 2002 with a team-best 110 stops...Had six outings with eight or more tackles...Gained third-team All-Big Ten recognition...Blocked the field goal that led to the game-winning TD vs. No. 2 Ohio State...On the Lott IMPACT Trophy watch list.

2016 State

Tackles: 110; TFL: 6.0; PBU: 3; Fumble Recoveries: 2; Blocked Kick: 1



#### **43 MANNY BOWEN**

Jr. – Linebacke

Started 12 of 13 games in 2016...Had six games with six or more tackles... Had a career-high 12 tackles against No. 2 Ohio State...Has gained seven pounds of muscle since coming to campus...Had a team-best13 special teams tackles in 2015.

2016 Stats

Tackles: 68; Sacks: 2.0; TFL: 8.5; PBU: 2; QBH: 3

#### VETERAN O-LINE

- The Nittany Lions return 87 starts on the offensive line, which ranks 19th in the country and third in the B1G, per Phil Steele.
- Brendan Mahon leads all offensive linemen with 29 career starts at guard and tackle, while Andrew Nelson has 27 starts at guard and tackle.
- The other Nittany Lions with starting experience in the trenches are: sophomores Ryan Bates (14), Connor McGovern (9) and Steven Gonzalez (3), as well as junior Chasz Wright (5).

#### STAYING INTACT

- The Nittany Lions will be in a position that it has not been in several years with lots of experience back in the fold.
- Offensively, the Nittany Lions return:
  - 99.2 percent of their rushing yards.
  - 72.8 percent of their receiving yards.
  - 87.4 percent of their scoring. Defensively, Penn State returns:
  - 72.1 percent of its tackles.
  - 52.5 percent of its sacks.
  - 64.2 percent of its tackles for loss.
  - 71.4 percent of its defensive turnovers.
- On special teams, the Nittany Lions return:
  - 100 percent of their punting yardage.
  - 100 percent of their kicking points.
  - 100 percent of their kickoff return yardage.
  - 83.5 percent of their punt return yardage.

# 2017 OUTLOOK NOTES

#### EIGHT BOWL TEAMS HIGHLIGHT SCHEDULE

- The Nittany Lions will face eight teams which participated in a bowl game during the 2016 campaign.
- Northwestern topped Pitt in the Pinstripe Bowl, 31-24.
- Ohio State earned the No. 3 seed in the College Football Playoff and lost to Clemson, 31-0, in the Fiesta Bowl.
- lowa fell to Florida, 30-3, in the Outback Bowl; Indiana dropped a tough 26-24 decision to Utah in the Foster Farms Bowl; Michigan lost to Florida State, 33-32, in the Orange Bowl; Nebraska suffered a 38-24 loss to Tennessee in the Music City Bowl and Maryland suffered a 36-30 loss to Boston College in the Quick Lane Bowl.

#### GENERATIONS OF GREATNESS

 The Penn State football team will turn back the clock for a special "Generations of Greatness" game against Indiana Sept. 30 in Beaver Stadium. Elements of the game against the Hoosiers will take fans back in time, while the Nittany Lions will don uniforms with designs elements from uniforms past.

#### **Game Day Elements**

- Videoboard The Beaver Stadium scoreboards in the North and South end zone will be a flipboard display from the 1950s.
- Music The in-game music will be a variety of hits from the 1950s to today.
- Cheer and Dance Teams The Penn State cheerleaders and Lionettes will wear historic outfits.
- Honorary Captains The coin toss is slated to have honorary captains to represent the 1950s to today.
- Blue Band The Blue Band will perform music throughout the game from 1950s to today.

#### **Uniform Elements**

- Numbers on Helmets The Nittany Lions had the number on the side of their helmet from 1959-61 and then again from 1967-74. A No. 42 also appeared on the side of every Penn State helmet in the season finale against Wisconsin in 2012 to honor injured senior Michael Mauti.
- Block Uniform Numbers The block uniform numbers are similar to those uniform numbers that donned the Blue & White from mid-1950s-66.
- White Stripe on Sleeve Penn State's uniform had a white stripe on the sleeve several times, including 1957-66, 1982-89 and 1992-2011.
- Stripe on the Pants The Nittany Lions had a blue stripe on their pants from 1952-68.
- Striped Socks The striped sock pays tribute to those worn on game days from 1970-72.
- Gray Facemask The gray facemask was donned by the Nittany Lions from 1959-86.
- White Cleats The white cleats were worn by the Nittany Lions in the 1979 Sugar Bowl.
- Gloves The gloves for the Indiana game will feature the Lion Shrine on the palm of the hands.
- Lion Shrine The image of Lion Shrine appears on the "home plate" of the front of the jersey. It is an original element of the "Generations of Greatness" uniform to pay homage to the Lion Shrine that was a gift from the Class of 1940.
- Back Inside Collar The back inside collar of the jersey reads "Penn State 1959" in recognition of the first Liberty Bowl game, played in Philadelphia. Penn State defeated Alabama, 7-0.



### PLAYERS TO WATCH



#### **40 JASON CABINDA**

Sr. - Linebacker

Named third-team All-Big Ten by the coaches...Led the LBs in winter conditioning in pro agility, vertical jump, broad jump, power clean and squat...Has logged eight-or-more tackles in 11 of his last 13 games...On the Lott IMPACT Trophy watch list.

2016 Stats

Tackles: 81: Sacks: 1.0: TFL: 4.0: PBU: 3



# 1 CHRISTIAN CAMPBELL

Sr. - Cornerback

Had a superb spring and is expected to challenge for time in the backfield... Had a career-high 32 tackles in 12 games last season...Led the team in vertical jump and broad jump in winter workouts...Has two career starts... Had a personal-best six tackles in the Rose Bowl.

2016 Stats

Tackles: 32; TFL: 1.0; Interceptions: 1; PBU: 6; Fumble Recoveries: 1

### **52 CURTIS COTHRAN**

Sr. – Defensive Tackle

Successfully transitioned from defensive end to defensive tackle in 2016... Appeared in 10 games with eight starts...Had a career-high five tackles, including 3.0 tackles for loss, in the Big Ten Championship Game...On pace to graduate in August with a degree in criminology.

2016 Stats

Tackles: 21; TFL: 4.5; Sacks: 0.5



#### 41 PARKER COTHREN

Sr. - Defensive Tackle

Named All-Big Ten honorable mention by the coaches...Started 13 games last season...Had a career-best 26 tackles in 2016...Made a personal-best seven tackles against Temple...One pace to graduate in August with a degree in recreation, parks and tourism management.

2016 Stats

Tackles: 26; Sacks: 2.0; TFL: 5.5



# 15

#### **15 GRANT HALEY**

Sr. - Cornerback

Is the first player in program history to return a blocked field goal for a touchdown with a 60-yard game-winning return vs. No. 2 Ohio State...Had a career-high seven tackles against Minnesota and USC...Named All-Big Ten honorable mention in 2015...Selected COSIDA Academic All-District.

2016 Stats

Tackles: 39; TFL: 1.5; PBU: 4



#### **48 SHAREEF MILLER**

So. – Defensive End

Selected BTN.com All-Freshman honorable mention...Added 17 pounds of muscle and lost 3 percent body fat since coming to campus...Named to the Pro Football Focus Big Ten Team of the Week following the Indiana game.

2016 Stats

Tackles: 22; TFL: 5.5; Sacks: 2.0; Fumble Recoveries: 1

# **2017 OUTLOOK NOTES**

#### **RUTGERS IS HOMECOMING FOE**

- When the alumni return to Happy Valley for the 2017 Homecoming game, the Penn State faithful will cheer their Nittany Lions against Rutgers.
- The Scarlets Knights will provide the opponent for the 2017 Homecoming contest on Nov. 11 at noon.
- This is the third time that Penn State will meet Rutgers in a Homecoming game. The Nittany Lions defeated the Scarlet Knights in 1987 (35-21) and 1991 (37-17) in Homecoming contests
- Penn State owns a 70-22-5 record all-time on Homecoming, including wins in 10 of its last 12 games.

#### HOME SWEET HOME

With a 278-72 all-time record in Beaver Stadium, Penn State owns the seventh-best winning percentage (.794) in its current home venue amongst current FBS schools and leads the Big Ten. Only Alabama (.822) and Oklahoma (.809) have higher winning percentages in facilities older than Beaver Stadium.

School	Stadium Name (Opened)	Rec.	Win %
1. Houston	TDECU Stadium (2014)	18-3	.857
2. Ga. Southern	Paulson Stadium (1984)	186-36	.838
3. Marshall	Joan C. Edwards Stadium (1991)	151-30	.834
4. Boise State	Albertsons Stadium (1970)	254-53	.827
5. Alabama	Bryant-Denny Stadium (1929)	252-53-3	.823
6. Oklahoma	Memorial Stadium (1923)	385-85-15	.809
7. Penn State	Beaver Stadium (1960)	278-72	.794
8. Auburn	Jordan-Hare Stadium (1939)	312-81-7	.789
9. Ohio State	Ohio Stadium (1922)	430-111-2	0 .784
10. Tennessee	Neyland Stadium (1921)	460-124-1	7 .780

#### LIONS HOST PANTHERS FOR FIRST TIME SINCE 1999

- Penn State welcomes Pittsburgh to Beaver Stadium for the first time since 1999 when the Panthers visit Happy Valley Sept. 9 at 3:30 p.m. This is the second game of a four-game series.
- The Nittany Lions have met the Panthers more than any other opponent – 97 times – with Penn State owning a 50-43-4 series advantage.
- The teams first met in 1893 and played every season from 1900-31 and 1935-92, often in a compelling final game of the regular season.
- The teams did not meet from 1993-96, when Penn State began
  play in the Big Ten Conference, and then played a four-game
  series from 1997-2000, with the Nittany Lions winning the
  1997-99 contests.
- The Panthers have won the two last meetings, including a 42-39 decision at Heinz Field in 2016.
- Penn State owns a 17-6 record against Pitt in State College, while the Panthers have a 35-29-4 advantage in games played on their home field.
- Penn State leads, 5-1, in neutral site games, the majority of which were played in Pittsburgh.

#### NITTANY LIONS GRADUATE

- Five Penn State student-athletes enter the summer of 2017
  having earned their undergraduate degrees: Cody Hodgens
  (exercise science at Florida International), DaeSean
  Hamilton (advertising and public relations), Andrew
  Nelson (kinesiology), Daniel Pasquariello (economics) and
  Brandon Smith (kinesiology).
- Three more Nittany Lions are on pace to graduate in August: Mark Allen (criminology), Curtis Cothran (criminology) and Parker Cothren (recreation, parks and tourism management).

#### PENNSYLVANIA TIES

- The Penn State coaching staff is deeply rooted in Pennsylvania, with half of the 10-man coaching staff originally hailing from the Keystone state.
- Central PA
  - · Defensive Coordinator Brent Pry Altoona
- Eastern PA
   Head Coach James Franklin Langhorne
  - Western PAOffensive Line Matt Limegrover Pittsburgh
  - Offensive Coordinator Joe Moorhead Pittsburgh
  - Cornerbacks Terry M. Smith Aliquippa

#### LIONS IN THE NFL

- Thirty-three former Penn State football players are on the rosters of 23 NFL teams heading into July. The Nittany Lions are perennially a top-15 program in producing players in the NFL.
- Four players from Penn State's 2016 squad are on NFL roster as rookies: Chris Godwin (Tampa Bay), Brandon Bell (Cincinnati), Evan Schwan (New York Giants) and Garrett Sickels (Indianapolis).
- There are also two Nittany Lions on NFL rosters that did not
  play football at Penn State in Chris Hogan (New England) and
  Ross Travis (Kansas City). Hogan, a wide receiver in his sixth
  NFL season, played lacrosse for the Nittany Lions and went to
  play football at Monmouth after earning his Penn State degree.
  Travis, a tight end, was a standout men's basketball player and is
  in his second NFL season.

#### **2017 SQUAD BREAKDOWN**

#### **LETTERMEN RETURNING FROM 2016 [44]** Offense (18) Quarterback Trace McSorley Offensive Line

Ryan Bates, Steven Gonzalez, Brendan Mahon, Connor McGovern, Andrew Nelson, Zach Simpson, Chasz Wright Tight End/H Mike Gesicki, Jonathan Holland, Tom Pancoast **Running Back** Saquon Barkley, Miles Sanders Saeed Blacknall, Irvin Charles, DaeSean

Receiver Hamilton, Juwan Johnson, DeAndre Thompkins Defense (24) End Torrence Brown, Ryan Buchholz, Shareef Miller Tackle Tyrell Chavis, Curtis Cothran, Parker Cothren, Kevin Givens, Robert Windsor Linebacker Manny Bowen, Cam Brown, Jason Cabinda, Jake Cooper, Koa Farmer, Jarvis Miller, Brandon Smith Cornerback Christian Campbell, Grant Haley, Amani Oruwariye, John Reid Safety Marcus Allen, Troy Apke, Ayron Monroe, Nick

Scott, Garrett Taylor

Special Teams (2)

**Placekicker** Tyler Davis **Punter** Blake Gillikin

#### **LETTERMEN RETURNING FROM 2015 [3]**

Offense (2)

**Running Back** Mark Allen Receiver **Brandon Polk** 

Special Teams (1)

**Punter** Daniel Pasquariello

#### **LETTERMEN LOST FROM 2016 [18]**

Offense (5)

Offensive Line Tom Devenney, Derek Dowrey, Brian Gaia, Paris Palmer

Receiver Chris Godwin

Defense (9)

End Evan Schwan, Garrett Sickels Tackle Antoine White Linebacker Brandon Bell, Von Walker, Nyeem Wartman-

Cornerback Kyle Alston, Jordan Smith Safety Malik Golden

Special Teams (4)

Placekicker Joe Julius Punter/Holder Chris Gulla

**Long Snapper** Zach Ladonis, Tyler Yazujian

#### **STARTERS BREAKDOWN**

#### STARTERS RETURNING [18]

(Number of 2016 starts in parenthesis)

Offense (9):

Saquon Barkley, RB (14); Ryan Bates, OL (14); Saeed Blacknall, WR (7); Mike Gesicki, TE/H (14); DaeSean Hamilton, WR (13); Brendan Mahon, OL (9); Connor McGovern, OL (9); Trace McSorley, QB (14); Andrew Nelson, OL (6)

Defense (7):

Marcus Allen, S (14); Jason Cabinda, LB (9); John Reid, CB (14); Parker Cothren, DT (13); Manny Bowen, LB (12); Grant Haley, CB (11); Curtis Cothran, DT (8)

Special Teams (2): Tyler Davis, K (14); Blake Gillikin, P (14)

#### STARTERS LOST [8]

(Number of 2016 starts in parenthesis)

Offense (2): Brian Gaia, OL (14); Chris Godwin, WR (14)

Defense (4): Brandon Bell, LB (10); Malik Golden, S (13);

Evan Schwan, DE (12); Garrett Sickels, DE (12)

Special Teams (2): Joe Julius, KO (14); Tyler Yazujian, LS (14)

#### OTHER RETURNEES WITH STARTING EXPERIENCE [17]

(Number of career starts in parenthesis)

Mark Allen, RB (1); Steven Gonzalez, OL (2); Juwan Offense (6):

> Johnson, WR (1); Brandon Polk, WR (3); DeAndre Thompkins, WR (6); Chasz Wright, OL (4)

Defense (10): Troy Apke, S (2); Cam Brown, LB (2); Torrence

Brown, DE (4); Christian Campbell, CB (4); Jake Cooper, LB (3); Koa Farmer, LB (2); Kevin Givens, DT (6); Nick Scott, S (1); Brandon Smith, LB (2);

Robert Windsor, DT (1)

Specialists (1): Daniel Pasquariello, P (9)

	LETTERMEN AT	A GLAN	ICE	
Offense	Returning:	18	Lost:	5
Defense	Returning:	24	Lost:	9
<b>Specialist</b> s	Returning:	2	Lost:	4
Total	Returning:	44	Lost:	18

STARTERS AT A GLANCE					
Offense	Returning:	9	Lost:	2	
Defense	Returning:	7	Lost:	4	
Specialists	Returning:	2	Lost:	2	
Total	Returning:	18	Lost:	8	



Sophomore offensive lineman Ryan Bates was one of two players to start every game on the offensive line in 2016. He was named a Freshman All-American by USA Today and the Football Writers Association of



Senior cornerback Grant Haley made two of the more notable plays for the Nittany Lions during the 2016. He scooped up Marcus Allen's blocked field goal and returned it 60 yards for the game-winning touchdown versus No. 2 Ohio State. He also stopped Corey Clement on fourth down in the Big Ten Championship Game to seal the win.



# **2017 SEASON PREVIEW**

# 2017 ROSTERS

MII	MERICAL ROSTER	
		CD.
1	Campbell, Christian ***	CB
1	Hamler, KJ	WR
2 2	Allen, Marcus ***	S OB
$\frac{2}{3}$	Stevens, Tommy Johnson, Donovan	CB
3	Thompkins, DeAndre **	WR
4	Scott, Nick **	S
5	Castro-Fields, Tariq	CB
5	Hamilton, DaeSean ***	WR
6	Robinson, Andre	RB
7	Farmer, Koa **	LB
7	Zembiec, Jake	QB
8	Allen, Mark *	RB
9	McSorley, Trace **	QB
9	Miller, Jarvis *	LB
10	Polk, Brandon *	WR
11	Charles, Irvin *	WR
12	Davis, Desi	СВ
12	Hippenhammer, Mac	WR
13	Blacknall, Saeed ***	WR
13	Brooks, Ellis	LB
14	Clifford, Sean	QB
14	McPhearson, Zech	СВ
15	Haley, Grant ***	СВ
15	Shuster, Michael	QB
16	Fessler, Billy	QB
16	Petrishen, John	S
17	Taylor, Garrett *	<u> </u>
18	Holland, Jonathan *	TE/H
18	Toney, Shaka	DE
19	Brown, Torrence **	DE
20	Butler, Jabari	CB
20	Thomas, Johnathan	RB
21	Oruwariye, Amani **	<u>CB</u>
23	Monroe, Ayron *	S CB
24 24	Brown, DJ	RB
25	Sanders, Miles * Faison-Walden, Brelin	LB
26	Barkley, Saquon **	RB
26	Sutherland, Jonathan	S
27	Johnson, T.J.	 CB
28	Apke, Troy ***	<u>S.</u>
29	Reid, John **	
30	Givens, Kevin *	DT
31	Brown, Cam *	LB
31	Welde, Christopher	WR
32	Brown, Journey	RB
32	Vallone, Mitchell	S
33	Cooper, Jake **	LB
34	Simmons, Shane	DE
36	Johnson, Jan	LB
36	Shorts, Troy	S
38	Wade, Lamont	СВ
39	Di Leo, Frank	LB
39	McPhearson, Josh	RB
40	Cabinda, Jason ***	LB
40	Eury, Nick	RB

No.   Name	ALPHABETICAL ROSTER							
2   Allew, Marcis **   8   Sc./Ir   Sc.   20   5   De, Henry A. Wibe, Jr.Dalwaw Parioh   Upper Manibroo, Md.     28   Allew, Maris **   8   Sc./Ir   Sc.   18   5   00   Mount Lehanon/Mae Melnyk   Mil. Lehanon, Pa.     4   Francippol po.   T.   Kr.50.   64   247   Alleghora Heightyk   English   Guks Summit, Pa.     50   Barber, Daminin   DE   Fr./Fr.   6-3   245   Harrisburg/Calvin Everett   Harrisburg, Pa.     50   Barbis, Alee   K.   Sc./Fr.   5-9   195   South Fersyrib Jed Americe   Gumming, Ga.     51   Barker, Spann **   Ra.   Kr./Jr.   S-111   228   Whithshill/Brian Gibblert   Coplay, Pa.     52   Bartis, Spann **   Ra.   Kr./Jr.   S-111   228   Whithshill/Brian Gibblert   Coplay, Pa.     52   Bartis, Spann **   Ra.   Kr./Jr.   S-111   229   Harrisburg/Calvin Everett   Warrington, Pa.     53   Balckarial, Seed ***   Wa.   Sc./Sr.   6-3   208   Manalapan/Ed Gimmerie   Maniagan, Pa.     54   Balckarial, Seed ***   Wa.   Sc./Sr.   6-3   208   Manalapan/Ed Gimmerie   Maniagan, Pa.     54   Balckarial, Seed ***   Wa.   Sc./Sr.   6-3   208   Manalapan/Ed Gimmerie   Maniagan, Pa.     54   Balckarial, Seed ***   Wa.   Sc./Sr.   6-3   258   Pamamus Carbolic/Dun Sobella   Paterson, N.I.     54   Balckarial, Seed ***   B.   Kr./Jr.   6-1   226   Barregal/Rob Davis   Barregal N.I.     54   Balckarial, Seed ***   B.   Kr./Jr.   6-1   226   Barregal/Rob Davis   Barregal N.I.     54   Brown, Damy **   B.   Kr./Jr.   6-1   226   Barregal/Rob Davis   Barregal/Rob Davis   Barregal N.I.     54   Brown, Damy **   B.   Fr./Tr.   6-1   220   Benedictine College Prep/Gerg Lilly   Mechaniculle, No.     54   Brown, Damy **   B.   Kr./Jr.   6-1   225   Barregal/Rob Davis   Barre				CL/EL	Ht.	Wt.	High School or C.C./Coach	Hometown
8   Allen, Mark*   8   S. J./L.   5-6   185   Deskatha-Kijish Rooks   Hystratile, M.M.								
28   April   From Free   S   Sr./S   6-1   200   Mount Lebanon Make Melnyk   Mile Labanon, Pa   Laris Amerikan   Mile Labanon, Pa   Laris Summit, Pa   Starbing Make   K   Sr./F   6-3   245   Harribung Valan Everett   Harribung Pa   Laris Summit, Pa   Starbing Make   K   So./F   6-3   245   Harribung Valan Everett   Harribung Pa   Laris Summit, Pa   La								
90   Barber, Daminon   DE   Fr.ftr.   6-3   245   Hamribung Cahine Revert   Harribung Pa.	28	Apke, Troy ***	S			200	•	
De   Earler, Alex   K   So, Pr.   So   195   South Fiersy/Lipff Amerite   Cumming, Ga.	41	Arcangelo, Joe	TE	Jr./So.	6-4	247	Abington Heights/Joe Repshis	Clarks Summit, Pa.
26		Barber, Damion						Harrisburg, Pa.
Searts   Syan   Color   Color   Color   Seart   Sear							•	
13   Blackraull, Saeed ***   WR   Sc/Sr.   6-3   208   Manalapan/Ed Gurrieri   Manalapan, N.J.								
24   Balay, Will   S   SouPite   5-11   219   Hempfield/Ron Zeiber   Lancaster, Pa.								
28   Bolver, Manny **   LB   Jr./Jr.   6-3   226   Bramus Catholic/Dan Sabele   Paterson, N.J.								· · · · · · · · · · · · · · · · · · ·
88   Bowers, Nick   Te/H   Jr./Sc.   6-4   226   Barnegat/Rob Davis   Barnegat   Rob Davis   Rob Davi							<u> </u>	
38   Bowees, Nick   TE/H   L/So. 6-4   288   Kittanning Senior/Frank Fabian   Kittanning Jen								·
13 Brown, Clan*   B FL/FL   6-1   220   Benedictine College PreyGreg Lilly   Mechanicsville, VA								
24   Brown, Cam*   L8   So, JSo, 6   5   222   The Bullis School/Patrick Cliento   Burtonsville, IA.								J.
Brown, Journey								
97   Butchlot, Rynn*   DE   St./Ir.   G-3   254	31	Brown, Cam *	LB	So./So.	6-5	222	The Bullis School/Patrick Cilento	Burtonsville, Md.
97 Butchholz, Ryan* DE Jr./So. 6-6 273 Great Valley/Dan Ellis Malvern, Pa. 20 Butler, Jabani CB Jr./Jr. 5-11 181 Abilene Christian University/Ken Collums Potomac, Md. 40 Cabinda, Jason*** LB Sr./Jr. 6-1 234 Hunterdon Central/Matthew Perotti Plemington, N.J. 41 Canapbell, Christian**** CB Sr./Jr. 6-1 191 Central/Moodrow Lowe Phenic City, Ma. 42 Castagna, Colin DE Jr./Jr. 6-4 257 Barrington/De Sanchez Barrington, Ill. 51 Castro-Fields, Tariq CB Fr./Fr. 6-0 185 Riverdale Baptist School/Caesar Nettles Upper Marlboro, Md. 51 Charles, Irvin** WR Jr./So. 6-4 223 Paal VI/John Doherty Sickleville, N.J. 52 Charles, Irvin** WR Jr./So. 6-4 223 Paal VI/John Doherty Sickleville, N.J. 53 Chavis, Iyell* DT Sr./Sr. 6-3 295 Nassau CC./Joe Oxovet Richmond, Va. 64 Clifford, Sean 08 Fr./Fr. 6-2 211 Saint Xavier/Steve Specht Cincinnat, John 63 Cooper, Jake ** LB Jr./Jr. 6-1 225 Archbishop Wood/Steve Deviln Doylestown, Pa. 64 Cothren, Parker*** DT Sr./Sr. 6-5 295 Council Rock North/Adam Collaboli Newtown, Pa. 64 Cothren, Parker*** DT Sr./Sr. 6-4 302 Hazel Green/Matthew Putnam Hutstville, Ala. 68 Dabton, Danny TF./H So./Fr. 6-4 230 Marshfeld/fuo Silva Marshfeld, Mass. 69 Daton, Danny TF./H So./Fr. 6-4 230 Warshfeld/fuo Silva Marshfeld, Mass. 69 Daton, Danny TS./H So./Fr. 6-4 230 Warshfeld/fuo Silva Marshfeld, Mass. 69 Davis, Uper ** Kry Sr./Sr. 5-11 181 Hariton/Matthew Bahr Ardmore, Pa. 60 Eury, Nick, Perank LB Jr./So. 5-9 219 Saint Ignatius College Prep/John O'Connor Elmburst, Ill. 61 Eruske, Billy QB Sr./Jr. 5-11 189 North- 62 Sp. Javis, Iyler** Kry Sr./Sr. 5-10 232 Sp. Joseph SpreQoke Infante Philadelphia, Pa. 62 Franker, Koa** LB Sr./Jr. 6-1 231 Notre Dame/Kevin Rooney Lake View Terace, Calif. 63 Fessle, Billy QB Sr./Jr. 5-11 190 Gric Cathedral Prep/Mile Mischler Princer, Calif. 64 Fessle, Billy QB Sr./Jr. 5-11 191 Gric Cathedral Prep/Mile Mischler Fine, Pa. 64 Franklin, Brailyn LB Fr./Fr. 6-1 231 Notre Dame/Kevin Rooney Lake View Terace, Calif. 65 Fessle, Billy QB Sr./Jr. 5-11 190 Gric Cathedral Prep/Mile Mischler Princer, Calif	32		RB	Fr./Fr.	5-11	194	Meadville/Ray Collins	Meadville, Pa.
Butler, Jabari   CB   Kr./Jr.   S-11   181   Abilene Christian University/Ken Collums   Potomac, Md.	19		DE	Sr./Jr.	6-3	254	Tuscaloosa Academy/Robert Johnson	Tuscaloosa, Ala.
40   Cabinda, Jason***   L8   Sr./Sr.   6-1   234   Hunterdon Central/Matthew Perotti   Flemington, N.J.								
1   Campbell, Christian ****   CB   Sc/Sr.   6-1   191   Central/Woodrow Lowe   Phenix City, Ala.							· · · · · · · · · · · · · · · · · · ·	
46   Castagna, Colin   DE   Jr./Jr.   6-4   257   Barrington/loc Sanchez   Barrington, Ill.								
Scatto-Fields, Tariq   CB   Ft./Fr.   6-0   185   Riverdiale Bapitis School/Caesar Nettles   Upper Marlboro, Md.								
11   Charles, Irvin							<b>J</b>	
56   Chavis, Fyrell  *							•	
14 Clifford, Sean								
33   Cooper, Jake **		. ,						
52         Cothran, Curtis**         DT         Sr. //Sr.         6-5         295         Council Rock North/Adam Collachi         Newtown, Pa.           41         Cothren, Parker ****         DT         Sr. //Sr.         6-4         302         Hazed Green/Matthew Putnam         Huntsville, Alas.           87         Darlen, Daerlun         WR         So./Fr.         6-4         210         Dunbar/Lawrence Smith         Baltimore, Md.           12         Davis, Desi         GB         Sr./Jr.         5-11         181         Harriton/Matthew Bahr         Ardnore, Pa.           95         Davis, Djete **         K/P         Sr. //Sr.         5-11         189         North/~         5-14         Ardnore, Pa.           39         Di Leo, Frank         LB         Jr./So.         5-9         219         Saint Ignatius College Prep/John O'Connor         Ellmhurt, Ill.           45         DuMond, Joe         LB         So./Fo.         5-10         232         St. Joseph'S Prep/Gabe Infante         Philadelphia, Pa.           40         Eury, Nick         RB         So./Fr.         5-9         215         Lake-Lehman/Jerry Gilsky         Shavertown, Pa.           41         Ersele, Billy         QB         Sr./Jr.         6-1         231 <td></td> <td></td> <td></td> <td></td> <td></td> <td></td> <td></td> <td></td>								
41   Cothren, Parker ***							•	
80         Dalton, Danny         TE/H         So/Fr.         6-4         235         Marshfield/Lou Silva         Marshfield, Mass.           87         Darien, Dae'Lun         WR         So/Fr.         6-4         210         Dunbar/Lawrence Smith         Baltimore, Md.           12         Davis, Desi         GB         Sr./Jr.         5-11         181         Harriton/Matthew Bahr         Ardmore, Pa.           95         Davis, Jyler **         K/P         Sr./Sr.         5-11         189         North/         St. Charles, III.           139         Di Leo, Frank         LB         Jr./So.         5-9         219         Saint Ignatius College Prep/John O'Connor         Elmburs, III.           45         DuNdond, Joe         LB         So/So.         5-10         232         St. Joseph's Prep/Gabe Infante         Philadelphia, Pa.           46         Eury, Nick         RB         So./Fr.         5-9         215         Lake-Lehman/Lerry Gilsky         Shavertown, Pa.           25         Faison-Walden, Brelin         LB         Fr./Fr.         6-1         231         Notre Dame/Kevin Rooney         Lake Lehman/Lerry Gilsky           4         Frankilin, Brailyn         QB         Sr./Jr.         5-11         190         Eric Cath								
87         Darien, Dae'Lun         WR         So/Fr.         6-4         210         Dunbar/Lawrence Smith         Baltimore, Md.           12         Davis, Desi         CB         Sr/Jr.         5-11         181         Harriton/Matthew Bahr         Ardmore, Pa.           95         Davis, Fyler**         K/P         Sr. V/Sr.         5-11         189         North/—         St. Charles, III.           39         Di Leo, Frank         LB         Jr./So.         5-9         219         Saint Ignatius College Prep/John O'Connor         Elmhust, III.           45         DuMond, Joe         LB         So./So.         5-10         232         St. Joseph's Prep/Gabe Infante         Philadelphia, Pa.           40         Eury, Nick         RB         So./Fr.         5-9         215         Lake-Lehman/Jerry Gilsky         Shavertown, Pa.           25         Faison-Walden, Brelin         LB         Fr/Fr.         6-1         212         Grinsley/Darrel Brown         Greensborg, N.C.           7         Farmer, Koa**         LB         Sr./Jr.         6-1         231         Notre Dame/Kevin Rooney         Lake View Terrace, Galf.           44         Franklin, Brailyn         LB         Fr./Fr.         6-1         221         Cafrachedral Pr								
Davis, Tyler **	87		WR	So./Fr.	6-4	210	Dunbar/Lawrence Smith	Baltimore, Md.
39   Di Leo, Frank   LB   Jr./So.   5-9   219   Saint Ignatius College Prep/John O'Connor   Elmhurst, Ill.	12	Davis, Desi	CB		5-11	181	Harriton/Matthew Bahr	Ardmore, Pa.
45         DuMond, Joe         LB         So/So.         5-10         232         St. Joseph's Prep/Gabe Infante         Philadelphia, Pa.           40         Eury, Nick         RB         So/Fr.         5-9         215         Lake-Lehman/Jerry Gilsky         Shavertown, Pa.           25         Faison-Walden, Brelin         LB         Fr./Fr.         6-1         212         Grimsley/Darrel Brown         Greensboro, N.C.           7         Farmer, Koa***         LB         Sr./Jr.         6-1         231         Notre Dame/Kevin Rooney         Lake View Terrace, Calif.           16         Fessler, Billy         QB         Sr./Jr.         5-11         190         Eric Cathedral Prep/Mike Mischler         Eric, Pa.           44         Franklin, Brailyn         LB         Fr./Fr.         6-1         204         Battlefield (Va.)/Jared Van Acker         Arlington, Texas           71         Fries, Will         OL         So/Fr.         6-6         305         Cranford/Erik Rosenmeier         Cranford, N.J.           51         Gellerstedt, Alex         OL         So/Fr.         6-6         305         Dublin Coffman/Mark Crabtree         Dublin, Ohio           88         Gesicki, Mike *******         TE/H         Sr./Sr.         6-6         257<	95	Davis, Tyler **	K/P	Sr.^/Sr.	5-11	189	North/	St. Charles, III.
40         Eury, Nick         RB         So./Fr.         5-9         215         Lake-Lehman/Jerry Gilsky         Shavertown, Pa.           25         Faison-Walden, Brelin         LB         Fr./Fr.         6-1         212         Grimsley/Darrel Brown         Greensboro, N.C.           7         Farmer, Koa***         LB         Sc./Jr.         6-1         231         Notre Dame/Kevin Rooney         Lake View Terrace, Calif.           16         Fessler, Billy         QB         Sr./Jr.         5-11         190         Eric Cathedral Prep/Mike Mischler         Eric, Pa.           44         Franklin, Brailyn         LB         Fr./Fr.         6-1         204         Battlefield (Va.)/Jared Van Acker         Arlington, Texas           71         Fries, Will         OL         So./Fr.         6-6         305         Cranford/Erik Rosenmeier         Cranford, N.J.           51         Gellerstedt, Alex         OL         So./Fr.         6-6         303         Dublin Coffman/Mark Crabtree         Dublin, Ohio           88         Gesicki, Mike***         TE/H         Sc./Sr.         6-6         257         Southern Regional/Chuck Donahue         Manahawkin, N.J.           93         Gillikin, Blake **         P/K         So./So.         6-2 <t< td=""><td>39</td><td>Di Leo, Frank</td><td>LB</td><td></td><td></td><td>219</td><td>Saint Ignatius College Prep/John O'Connor</td><td>Elmhurst, III.</td></t<>	39	Di Leo, Frank	LB			219	Saint Ignatius College Prep/John O'Connor	Elmhurst, III.
25         Faison-Walden, Brelin         LB         Fr./Fr.         6-1         212         Grimsley/Darrel Brown         Greensboro, N.C.           7         Farmer, Koa**         LB         Sr./Jr.         6-1         231         Notre Dame/Kevin Rooney         Lake View Terrace, Calif.           16         Fessler, Billy         QB         Sr./Jr.         5-11         190         Eric Cathedral Prep/Mike Mischelre         Erie, Pa.           44         Franklin, Brailyn         LB         Fr./Fr.         6-1         204         Battlefield (Va.)/Jared Van Acker         Arlington, Texas           71         Fries, Will         OL         So./Fr.         6-6         305         Cranford/Frik Rosenmeier         Cranford, N.J.           51         Gellerstedt, Alex         OL         So./Fr.         6-6         303         Dublin Coffman/Mark Crabtree         Dublin, Ohio           88         Gesicki, Mike ****         TE/H         Sr./Sr.         6-6         257         Southern Regional/Chuck Donahue         Manahawkin, N.J.           93         Gillikin, Blake *         P/K         So./So.         6-2         196         The Westminster Schools/Gerry Romberg         Smyrna, Ga.           30         Givens, Kevin **         DT         Jr./So.         6-1					5-10			Philadelphia, Pa.
7         Farmer, Koa ***         LB         Sr./Jr.         6-1         231         Notre Dame/Kevin Rooney         Lake View Terrace, Calif.           16         Fessler, Billy         QB         Sr./Jr.         5-11         190         Erie Cathedral Prep/Mike Mischler         Erie, Pa.           44         Franklin, Brailyn         LB         Fr./Fr.         6-1         204         Battlefield (Va.)/Jared Van Acker         Arlington, Texas           71         Fries, Will         OL         So/Fr.         6-6         305         Cranford/Erik Rosenmeier         Cranford, N.J.           51         Gellerstedt, Alex         OL         So/Fr.         6-6         303         Dublin Coffman/Mark Crabtree         Dublin, Ohio           88         Gesicki, Mike ***         TE/H         Sr./Sr.         6-6         257         Southern Regional/Chuck Donahue         Manahawkin, N.J.           93         Gillikin, Blake *         P/K         So/So.         6-2         196         The Westminster Schools/Gerry Romberg         Smyrna, Ga.           30         Givens, Kevin *         DT         Jr./So.         6-1         281         Altoona Area/John Franco         Altoona, Pa.           44         Gonzalez, Steven *         OL         Jr./So.         6-3								
16         Fessler, Billy         QB         Sr./Jr.         5-11         190         Erie Cathedral Prep/Mike Mischler         Erie, Pa.           44         Franklin, Brailyn         LB         Fr./Fr.         6-1         204         Battlefield (Va.)/Jared Van Acker         Arlington, Texas           71         Fries, Will         OL         So./Fr.         6-6         305         Cranford/Erik Rosenmeier         Cranford, N.J.           51         Gellerstedt, Alex         OL         So./Fr.         6-6         303         Dublin Coffman/Mark Crabtree         Dublin, Ohio           88         Gesicki, Mike ***         TE/H         So./Fo.         6-6         257         Southern Regional/Chuck Donahue         Manahawkin, N.J.           93         Gillikin, Blake *         P/K         So./So.         6-2         196         The Westminster Schools/Gerry Romberg         Smyrna, Ga.           30         Givens, Kevin *         DT         Jr./So.         6-1         281         Altoona Area/John Franco         Altoona, Pa.           74         Gonzalez, Steven *         OL         Jr./So.         6-1         281         Altoona Area/John Franco         Altoona, Pa.           89         Gross-Matos, Yetur         DE         Fr./Fr.         6-3								
44         Franklin, Brailyn         LB         Fr./Fr.         6-1         204         Battlefield (Va.)/Jared Van Acker         Arlington, Texas           71         Fries, Will         OL         So./Fr.         6-6         305         Cranford/Erik Rosenmeier         Cranford, N.J.           51         Gellerstedt, Alex         OL         So./Fr.         6-6         303         Dublin Coffman/Mark Crabtree         Dublin, Ohio           88         Gesickl, Mike ****         TE/H         Sr./Sr.         6-6         257         Southern Regional/Chuck Donahue         Manahawkin, N.J.           93         Gillikin, Blake *         P/K         So./So.         6-2         196         The Westminster Schools/Gerry Romberg         Smyrna, Ga.           30         Givens, Kevin *         DT         Jr./So.         6-2         196         The Westminster Schools/Gerry Romberg         Smyrna, Ga.           74         Gonzalez, Steven *         DL         Jr./So.         6-4         339         Union City, MIl Valdez         Union City, N.J.           81         Grampp, Steven *         TE/H         So./Fr.         6-3         234         East Stroudsburg North/Chuck Dailey         East Stroudsburg, Pa.           99         Gross-Matos, Yetur         DE         Fr./Fr. </td <td></td> <td></td> <td></td> <td></td> <td></td> <td></td> <td></td> <td></td>								
71         Fries, Will         OL         So./Fr.         6-6         305         Cranford/Erik Rosenmeier         Cranford, N.J.           51         Gellerstedt, Alex         OL         So./Fr.         6-6         303         Dublin Coffman/Mark Crabtree         Dublin, Ohio           88         Gesicki, Mike ***         TE/H         Sr./Sr.         6-6         257         Southern Regional/Chuck Donahue         Manahawkin, N.J.           93         Gillikin, Blake *         P/K         So./So.         6-2         196         The Westminster Schools/Gerry Romberg         Smyrna, Ga.           30         Givens, Kevin *         DT         Jr./So.         6-1         281         Altoona Area/John Franco         Altoona, Pa.           74         Gonzalez, Steven *         OL         Jr./So.         6-4         339         Union City, Wil Valdez         Union City, N.J.           81         Grampp, Steven         TE/H         So./Fr.         6-3         234         East Stroudsburg North/Chuck Dailey         East Stroudsburg, Pa.           99         Gross-Matos, Yetur         DE         Fr./Fr.         6-5         242         Chancellor/Bob Oliver         Spotsylvania, Va.           15         Haley, Grant ****         CB         Sr./Sr.         5-9							•	
51         Gellerstedt, Alex         OL         So./Fr.         6-6         303         Dublin Coffman/Mark Crabtree         Dublin, Ohio           88         Gesicki, Mike ***         TE/H         Sr./Sr.         6-6         257         Southern Regional/Chuck Donahue         Manahawkin, N.J.           93         Gillikin, Blake *         P/K         So./So.         6-2         196         The Westminster Schools/Gerry Romberg         Smyrna, Ga.           30         Givens, Kevin *         DT         Jr./So.         6-1         281         Altoona Area/John Franco         Altoona, Pa.           74         Gonzalez, Steven *         OL         Jr./So.         6-4         339         Union City/Wil Valdez         Union City, N.J.           81         Gramps, Steven         TE/H         So./Fr.         6-3         234         East Stroudsburg North/Chuck Dailey         East Stroudsburg, Pa.           99         Gross-Matos, Yetur         DE         Fr./Fr.         6-5         242         Chancellor/Bob Oliver         Spotsylvania, Va.           15         Haley, Grant ****         CB         Sr./Sr.         5-9         185         The Lovett School/Mike Muschamp         Atlanta, Ga.           15         Hamilton, DaeSean ****         WR         Gr./Sr.								
88Gesicki, Mike ****TE/HSr./Sr.6-6257Southern Regional/Chuck DonahueManahawkin, N.J.93Gillikin, Blake *P/KSo./So.6-2196The Westminster Schools/Gerry RombergSmyrna, Ga.30Givens, Kevin *DTJr./So.6-1281Altoona Area/John FrancoAltoona, Pa.74Gonzalez, Steven *OLJr./So.6-4339Union City/Wil ValdezUnion City, N.J.81Grampp, StevenTE/HSo./Fr.6-3234East Stroudsburg North/Chuck DaileyEast Stroudsburg, Pa.99Gross-Matos, YeturDEFr./Fr.6-5242Chancellor/Bob OliverSpotsylvania, Va.15Haley, Grant ***CBSr./Sr.5-9185The Lovett School/Mike MuschampAtlanta, Ga.5Hamilton, DaeSean ***WRGr./Sr.6-1204Mountain View/Lou SorrentinoFredericksburg, Va.1Hamler, KJWRFr./Fr.5-9170IMG Academy (Fla.)/Kevin WrightPontiac, Mich.53Hansard, FredDTFr./Fr.6-3302The Hun School/Todd SmithBurlington, N.J.12Hippenhammer, MacWRFr./Fr.5-11175R. Nelson Snider/Kurt TippmannFort Wayne, Ind.86Hodgens, CodyWRGr./Sr.5-7171Robinson/Mike DePueWesley Chapel, Fla.18Holland, Jonathan *TE/HJr./So.6-4240The Bullis School/Patrick CilentoBran								
Gillikin, Blake * P/K So./So. 6-2 196 The Westminster Schools/Gerry Romberg Smyrna, Ga.  Givens, Kevin * DT Jr./So. 6-1 281 Altoona Area/John Franco Altoona, Pa.  Altoona, Pa.  Altoona Area/John Franco Altoona, Pa.  In Grampp, Steven TE/H So./Fr. 6-3 234 East Stroudsburg North/Chuck Dailey East Stroudsburg, Pa.  Grampp, Steven TE/H So./Fr. 6-5 242 Chancellor/Bob Oliver Spotsylvania, Va.  Haley, Grant *** CB Sr./Sr. 5-9 185 The Lovett School/Mike Muschamp Atlanta, Ga.  Hamilton, DaeSean *** WR Gr./Sr. 6-1 204 Mountain View/Lou Sorrentino Fredericksburg, Va.  Hamler, KJ WR Fr./Fr. 5-9 170 IMG Academy (Fla.)/Kevin Wright Pontiac, Mich.  Hippenhammer, Mac WR Fr./Fr. 5-11 175 R. Nelson Snider/Kurt Tippmann Fort Wayne, Ind.  Holland, Jonathan * TE/H Jr./So. 6-4 240 The Bullis School/Patrick Cilento Brandywine, Md.  Hollmes, Des OL Fr./Fr. 6-5 325 Cardinal O'Hara/B Hogan Norristown, Pa.  Holmes, Des OL Fr./Fr. 5-9 175 Cass Tech/Thomas Wilcher Detroit, Mich.  Johnson, Jan LB Jr./So. 6-4 227 Glassboro/Mark Maccarone Glassboro, N.J.  Johnson, Juwan * WR Jr./So. 6-2 185 Euclid/Jeff Rotsky Cleveland, Ohio  Jordan, Ellison DT So./Fr. 6-0 290 Gilman School/Biff Poggi Upper Marlboro, Md.								
30         Givens, Kevin*         DT         Jr./So.         6-1         281         Altoona Area/John Franco         Altoona, Pa.           74         Gonzalez, Steven*         OL         Jr./So.         6-4         339         Union City/Wil Valdez         Union City, N.J.           81         Grampp, Steven         TE/H         So./Fr.         6-3         234         East Stroudsburg North/Chuck Dailey         East Stroudsburg, Pa.           99         Gross-Matos, Yetur         DE         Fr./Fr.         6-5         242         Chancellor/Bob Oliver         Spotsylvania, Va.           15         Haley, Grant ****         CB         Sr./Sr.         5-9         185         The Lovett School/Mike Muschamp         Atlanta, Ga.           5         Hamilton, DaeSean ****         WR         Gr./Sr.         6-1         204         Mountain View/Lou Sorrentino         Fredericksburg, Va.           1         Hamler, KJ         WR         Fr./Fr.         5-9         170         IMG Academy (Fla.)/Kevin Wright         Pontiac, Mich.           53         Hansard, Fred         DT         Fr./Fr.         6-3         302         The Hun School/Todd Smith         Burlington, N.J.           12         Hippenhammer, Mac         WR         Fr./Fr.         5-11		Gillikin, Blake *						· · · · · · · · · · · · · · · · · · ·
74Gonzalez, Steven *OLJr./So.6-4339Union City/Wil ValdezUnion City, N.J.81Grampp, StevenTE/HSo./Fr.6-3234East Stroudsburg North/Chuck DaileyEast Stroudsburg, Pa.99Gross-Matos, YeturDEFr./Fr.6-5242Chancellor/Bob OliverSpotsylvania, Va.15Haley, Grant ****CBSr./Sr.5-9185The Lovett School/Mike MuschampAtlanta, Ga.5Hamilton, DaeSean ***WRGr./Sr.6-1204Mountain View/Lou SorrentinoFredericksburg, Va.1Hamler, KJWRFr./Fr.5-9170IMG Academy (Fla.)/Kevin WrightPontiac, Mich.53Hansard, FredDTFr./Fr.6-3302The Hun School/Todd SmithBurlington, N.J.12Hippenhammer, MacWRFr./Fr.5-11175R. Nelson Snider/Kurt TippmannFort Wayne, Ind.86Hodgens, CodyWRGr./Sr.5-7171Robinson/Mike DePueWesley Chapel, Fla.18Holland, Jonathan *TE/HJr./So.6-4240The Bullis School/Patrick CilentoBrandywine, Md.75Holmes, DesOLFr./Fr.6-5325Cardinal O'Hara/BJ HoganNorristown, Pa.96lyke, ImmanuelDTJr./So.6-2280Parsippany Hills/Dave AlbanoHackettstown, N.J.76Jenkins, SterlingOLJr./So.6-8326Baldwin/Pete WagnerPittsburgh, Pa.<							, ,	Altoona, Pa.
81Grampp, StevenTE/HSo./Fr.6-3234East Stroudsburg North/Chuck DaileyEast Stroudsburg, Pa.99Gross-Matos, YeturDEFr./Fr.6-5242Chancellor/Bob OliverSpotsylvania, Va.15Haley, Grant ****CBSr./Sr.5-9185The Lovett School/Mike MuschampAtlanta, Ga.5Hamilton, DaeSean ****WRGr./Sr.6-1204Mountain View/Lou SorrentinoFredericksburg, Va.1Hamler, KJWRFr./Fr.5-9170IMG Academy (Fla.)/Kevin WrightPontiac, Mich.53Hansard, FredDTFr./Fr.6-3302The Hun School/Todd SmithBurlington, N.J.12Hippenhammer, MacWRFr./Fr.5-11175R. Nelson Snider/Kurt TippmannFort Wayne, Ind.86Hodgens, CodyWRGr./Sr.5-7171Robinson/Mike DePueWesley Chapel, Fla.18Holland, Jonathan *TE/HJr./So.6-4240The Bullis School/Patrick CilentoBrandywine, Md.75Holmes, DesOLFr./Fr.6-5325Cardinal O'Hara/BJ HoganNorristown, Pa.96lyke, ImmanuelDTJr./So.6-2280Parsippany Hills/Dave AlbanoHackettstown, N.J.76Jenkins, SterlingOLJr./So.6-8326Baldwin/Pete WagnerPittsburgh, Pa.3Johnson, JanLBJr./So.6-2226Governor Mifflin/Dominic VecchioMohnton, Pa.								Union City, N.J.
15 Haley, Grant *** CB Sr./Sr. 5-9 185 The Lovett School/Mike Muschamp Atlanta, Ga. 5 Hamilton, DaeSean *** WR Gr./Sr. 6-1 204 Mountain View/Lou Sorrentino Fredericksburg, Va. 1 Hamler, KJ WR Fr./Fr. 5-9 170 IMG Academy (Fla.)/Kevin Wright Pontiac, Mich. 53 Hansard, Fred DT Fr./Fr. 6-3 302 The Hun School/Todd Smith Burlington, N.J. 12 Hippenhammer, Mac WR Fr./Fr. 5-11 175 R. Nelson Snider/Kurt Tippmann Fort Wayne, Ind. 86 Hodgens, Cody WR Gr./Sr. 5-7 171 Robinson/Mike DePue Wesley Chapel, Fla. 18 Holland, Jonathan * TE/H Jr./So. 6-4 240 The Bullis School/Patrick Cilento Brandywine, Md. 75 Holmes, Des OL Fr./Fr. 6-5 325 Cardinal O'Hara/BJ Hogan Norristown, Pa. 96 lyke, Immanuel DT Jr./So. 6-2 280 Parsippany Hills/Dave Albano Hackettstown, N.J. 76 Jenkins, Sterling OL Jr./So. 6-8 326 Baldwin/Pete Wagner Pittsburgh, Pa. 3 Johnson, Donovan CB Fr./Fr. 5-9 175 Cass Tech/Thomas Wilcher Detroit, Mich. 36 Johnson, Jan LB Jr./So. 6-2 226 Governor Mifflin/Dominic Vecchio Mohnton, Pa. 84 Johnson, Juwan * WR Jr./So. 6-4 227 Glassboro/Mark Maccarone Glassboro, N.J. 27 Johnson, T.J. CB So./Fr. 6-2 185 Euclid/Jeff Rotsky Cleveland, Ohio	81	Grampp, Steven	TE/H	So./Fr.	6-3	234	East Stroudsburg North/Chuck Dailey	East Stroudsburg, Pa.
5Hamilton, DaeSean ****WRGr./Sr.6-1204Mountain View/Lou SorrentinoFredericksburg, Va.1Hamler, KJWRFr./Fr.5-9170IMG Academy (Fla.)/Kevin WrightPontiac, Mich.53Hansard, FredDTFr./Fr.6-3302The Hun School/Todd SmithBurlington, N.J.12Hippenhammer, MacWRFr./Fr.5-11175R. Nelson Snider/Kurt TippmannFort Wayne, Ind.86Hodgens, CodyWRGr./Sr.5-7171Robinson/Mike DePueWesley Chapel, Fla.18Holland, Jonathan *TE/HJr./So.6-4240The Bullis School/Patrick CilentoBrandywine, Md.75Holmes, DesOLFr./Fr.6-5325Cardinal O'Hara/BJ HoganNorristown, Pa.96lyke, ImmanuelDTJr./So.6-2280Parsippany Hills/Dave AlbanoHackettstown, N.J.76Jenkins, SterlingOLJr./So.6-8326Baldwin/Pete WagnerPittsburgh, Pa.3Johnson, DonovanCBFr./Fr.5-9175Cass Tech/Thomas WilcherDetroit, Mich.36Johnson, JanLBJr./So.6-2226Governor Mifflin/Dominic VecchioMohnton, Pa.84Johnson, Juwan *WRJr./So.6-4227Glassboro/Mark MaccaroneGlassboro, N.J.27Johnson, T.J.CBSo./Fr.6-2185Euclid/Jeff RotskyCleveland, Ohio42Jordan, Elliso	99							Spotsylvania, Va.
1Hamler, KJWRFr./Fr.5-9170IMG Academy (Fla.)/Kevin WrightPontiac, Mich.53Hansard, FredDTFr./Fr.6-3302The Hun School/Todd SmithBurlington, N.J.12Hippenhammer, MacWRFr./Fr.5-11175R. Nelson Snider/Kurt TippmannFort Wayne, Ind.86Hodgens, CodyWRGr./Sr.5-7171Robinson/Mike DePueWesley Chapel, Fla.18Holland, Jonathan *TE/HJr./So.6-4240The Bullis School/Patrick CilentoBrandywine, Md.75Holmes, DesOLFr./Fr.6-5325Cardinal O'Hara/BJ HoganNorristown, Pa.96lyke, ImmanuelDTJr./So.6-2280Parsippany Hills/Dave AlbanoHackettstown, N.J.76Jenkins, SterlingOLJr./So.6-8326Baldwin/Pete WagnerPittsburgh, Pa.3Johnson, DonovanCBFr./Fr.5-9175Cass Tech/Thomas WilcherDetroit, Mich.36Johnson, JanLBJr./So.6-2226Governor Mifflin/Dominic VecchioMohnton, Pa.84Johnson, Juwan *WRJr./So.6-4227Glassboro/Mark MaccaroneGlassboro, N.J.27Johnson, T.J.CBSo./Fr.6-2185Euclid/Jeff RotskyCleveland, Ohio42Jordan, EllisonDTSo./Fr.6-0290Gilman School/Biff PoggiUpper Marlboro, Md.							•	
53Hansard, FredDTFr./Fr.6-3302The Hun School/Todd SmithBurlington, N.J.12Hippenhammer, MacWRFr./Fr.5-11175R. Nelson Snider/Kurt TippmannFort Wayne, Ind.86Hodgens, CodyWRGr./Sr.5-7171Robinson/Mike DePueWesley Chapel, Fla.18Holland, Jonathan *TE/HJr./So.6-4240The Bullis School/Patrick CilentoBrandywine, Md.75Holmes, DesOLFr./Fr.6-5325Cardinal O'Hara/BJ HoganNorristown, Pa.96lyke, ImmanuelDTJr./So.6-2280Parsippany Hills/Dave AlbanoHackettstown, N.J.76Jenkins, SterlingOLJr./So.6-8326Baldwin/Pete WagnerPittsburgh, Pa.3Johnson, DonovanCBFr./Fr.5-9175Cass Tech/Thomas WilcherDetroit, Mich.36Johnson, JanLBJr./So.6-2226Governor Mifflin/Dominic VecchioMohnton, Pa.84Johnson, Juwan *WRJr./So.6-4227Glassboro/Mark MaccaroneGlassboro, N.J.27Johnson, T.J.CBSo./Fr.6-2185Euclid/Jeff RotskyCleveland, Ohio42Jordan, EllisonDTSo./Fr.6-0290Gilman School/Biff PoggiUpper Marlboro, Md.								
12Hippenhammer, MacWRFr./Fr.5-11175R. Nelson Snider/Kurt TippmannFort Wayne, Ind.86Hodgens, CodyWRGr./Sr.5-7171Robinson/Mike DePueWesley Chapel, Fla.18Holland, Jonathan*TE/HJr./So.6-4240The Bullis School/Patrick CilentoBrandywine, Md.75Holmes, DesOLFr./Fr.6-5325Cardinal O'Hara/BJ HoganNorristown, Pa.96lyke, ImmanuelDTJr./So.6-2280Parsippany Hills/Dave AlbanoHackettstown, N.J.76Jenkins, SterlingOLJr./So.6-8326Baldwin/Pete WagnerPittsburgh, Pa.3Johnson, DonovanCBFr./Fr.5-9175Cass Tech/Thomas WilcherDetroit, Mich.36Johnson, JanLBJr./So.6-2226Governor Mifflin/Dominic VecchioMohnton, Pa.84Johnson, Juwan*WRJr./So.6-4227Glassboro/Mark MaccaroneGlassboro, N.J.27Johnson, T.J.CBSo./Fr.6-2185Euclid/Jeff RotskyCleveland, Ohio42Jordan, EllisonDTSo./Fr.6-0290Gilman School/Biff PoggiUpper Marlboro, Md.							,	
86Hodgens, CodyWRGr./Sr.5-7171Robinson/Mike DePueWesley Chapel, Fla.18Holland, Jonathan *TE/HJr./So.6-4240The Bullis School/Patrick CilentoBrandywine, Md.75Holmes, DesOLFr./Fr.6-5325Cardinal O'Hara/BJ HoganNorristown, Pa.96lyke, ImmanuelDTJr./So.6-2280Parsippany Hills/Dave AlbanoHackettstown, N.J.76Jenkins, SterlingOLJr./So.6-8326Baldwin/Pete WagnerPittsburgh, Pa.3Johnson, DonovanCBFr./Fr.5-9175Cass Tech/Thomas WilcherDetroit, Mich.36Johnson, JanLBJr./So.6-2226Governor Mifflin/Dominic VecchioMohnton, Pa.84Johnson, Juwan *WRJr./So.6-4227Glassboro/Mark MaccaroneGlassboro, N.J.27Johnson, T.J.CBSo./Fr.6-2185Euclid/Jeff RotskyCleveland, Ohio42Jordan, EllisonDTSo./Fr.6-0290Gilman School/Biff PoggiUpper Marlboro, Md.		· · · · · · · · · · · · · · · · · · ·						
18Holland, Jonathan *TE/HJr./So.6-4240The Bullis School/Patrick CilentoBrandywine, Md.75Holmes, DesOLFr./Fr.6-5325Cardinal O'Hara/BJ HoganNorristown, Pa.96lyke, ImmanuelDTJr./So.6-2280Parsippany Hills/Dave AlbanoHackettstown, N.J.76Jenkins, SterlingOLJr./So.6-8326Baldwin/Pete WagnerPittsburgh, Pa.3Johnson, DonovanCBFr./Fr.5-9175Cass Tech/Thomas WilcherDetroit, Mich.36Johnson, JanLBJr./So.6-2226Governor Mifflin/Dominic VecchioMohnton, Pa.84Johnson, Juwan *WRJr./So.6-4227Glassboro/Mark MaccaroneGlassboro, N.J.27Johnson, T.J.CBSo./Fr.6-2185Euclid/Jeff RotskyCleveland, Ohio42Jordan, EllisonDTSo./Fr.6-0290Gilman School/Biff PoggiUpper Marlboro, Md.							• • • • • • • • • • • • • • • • • • • •	
75Holmes, DesOLFr./Fr.6-5325Cardinal O'Hara/BJ HoganNorristown, Pa.96lyke, ImmanuelDTJr./So.6-2280Parsippany Hills/Dave AlbanoHackettstown, N.J.76Jenkins, SterlingOLJr./So.6-8326Baldwin/Pete WagnerPittsburgh, Pa.3Johnson, DonovanCBFr./Fr.5-9175Cass Tech/Thomas WilcherDetroit, Mich.36Johnson, JanLBJr./So.6-2226Governor Mifflin/Dominic VecchioMohnton, Pa.84Johnson, Juwan*WRJr./So.6-4227Glassboro/Mark MaccaroneGlassboro, N.J.27Johnson, T.J.CBSo./Fr.6-2185Euclid/Jeff RotskyCleveland, Ohio42Jordan, EllisonDTSo./Fr.6-0290Gilman School/Biff PoggiUpper Marlboro, Md.		J , ,						
96lyke, ImmanuelDTJr./So.6-2280Parsippany Hills/Dave AlbanoHackettstown, N.J.76Jenkins, SterlingOLJr./So.6-8326Baldwin/Pete WagnerPittsburgh, Pa.3Johnson, DonovanCBFr./Fr.5-9175Cass Tech/Thomas WilcherDetroit, Mich.36Johnson, JanLBJr./So.6-2226Governor Mifflin/Dominic VecchioMohnton, Pa.84Johnson, Juwan*WRJr./So.6-4227Glassboro/Mark MaccaroneGlassboro, N.J.27Johnson, T.J.CBSo./Fr.6-2185Euclid/Jeff RotskyCleveland, Ohio42Jordan, EllisonDTSo./Fr.6-0290Gilman School/Biff PoggiUpper Marlboro, Md.								•
76Jenkins, SterlingOLJr./So.6-8326Baldwin/Pete WagnerPittsburgh, Pa.3Johnson, DonovanCBFr./Fr.5-9175Cass Tech/Thomas WilcherDetroit, Mich.36Johnson, JanLBJr./So.6-2226Governor Mifflin/Dominic VecchioMohnton, Pa.84Johnson, Juwan*WRJr./So.6-4227Glassboro/Mark MaccaroneGlassboro, N.J.27Johnson, T.J.CBSo./Fr.6-2185Euclid/Jeff RotskyCleveland, Ohio42Jordan, EllisonDTSo./Fr.6-0290Gilman School/Biff PoggiUpper Marlboro, Md.							· · · · · · · · · · · · · · · · · · ·	
3 Johnson, Donovan CB Fr./Fr. 5-9 175 Cass Tech/Thomas Wilcher Detroit, Mich. 36 Johnson, Jan LB Jr./So. 6-2 226 Governor Mifflin/Dominic Vecchio Mohnton, Pa. 84 Johnson, Juwan* WR Jr./So. 6-4 227 Glassboro/Mark Maccarone Glassboro, N.J. 27 Johnson, T.J. CB So./Fr. 6-2 185 Euclid/Jeff Rotsky Cleveland, Ohio 42 Jordan, Ellison DT So./Fr. 6-0 290 Gilman School/Biff Poggi Upper Marlboro, Md.		<u>, , , , , , , , , , , , , , , , , , , </u>					,	
36Johnson, JanLBJr./So.6-2226Governor Mifflin/Dominic VecchioMohnton, Pa.84Johnson, Juwan*WRJr./So.6-4227Glassboro/Mark MaccaroneGlassboro, N.J.27Johnson, T.J.CBSo./Fr.6-2185Euclid/Jeff RotskyCleveland, Ohio42Jordan, EllisonDTSo./Fr.6-0290Gilman School/Biff PoggiUpper Marlboro, Md.								
84Johnson, Juwan*WRJr./So.6-4227Glassboro/Mark MaccaroneGlassboro, N.J.27Johnson, T.J.CBSo./Fr.6-2185Euclid/Jeff RotskyCleveland, Ohio42Jordan, EllisonDTSo./Fr.6-0290Gilman School/Biff PoggiUpper Marlboro, Md.								
27Johnson, T.J.CBSo./Fr.6-2185Euclid/Jeff RotskyCleveland, Ohio42Jordan, EllisonDTSo./Fr.6-0290Gilman School/Biff PoggiUpper Marlboro, Md.								Glassboro, N.J.
42 Jordan, Ellison DT So./Fr. 6-0 290 Gilman School/Biff Poggi Upper Marlboro, Md.								Cleveland, Ohio
49 Joseph, Daniel DE So./Fr. 6-3 250 Lake Forest Academy (III.)/Robin Bowkett Brampton, Ontario	42	Jordan, Ellison	DT		6-0	290	·	Upper Marlboro, Md.
	49	Joseph, Daniel	DE	So./Fr.	6-3	250	Lake Forest Academy (III.)/Robin Bowkett	Brampton, Ontario

# 2017 ROSTERS

Name	Al	ALPHABETICAL ROSTER								
Reading_Pa.	No.	Name	Pos.	CI./EI.	Ht.	Wt.	High School or C.C./Coach	Hometown		
Mahon, Brendan ***	68	Kelly, Hunter	0L	So./Fr.	6-2	298	Neshaminy/Steve Wilmot	Langhorne, Pa.		
72         Martin, Robbie         OL         Fr./Fr.         6-4         280         Saint Joseph Regional/Augie Hoffmann         Sparta, N.J.           89         Maxwell, Colton         WR         So./Fr.         6-0         187         Northampton/Mark Scisty         Northampton, Pa.           39         McPheaston, Josh         RB         Sc./Sr.         5-10         197         Annapolis Area Christian/Ken Lucas         Columbia, Md.           41         McPheaston, Josh         RB         Sr./Jr.         6-10         202         Brain Woods/Charlie Fierce         Ashbum, M.           62         Menet, Michal         OL         So./Fr.         6-4         301         Exeter Township Senior/Matt Bauer         Birchafton, Albaboro, Pa.           62         Menet, Michal         OL         So./Fr.         6-4         301         Exeter Township Senior/Matt Bauer         Birchafton, Pa.           6         Menet, Michal         OL         So./Fr.         6-4         301         Exeter Township Senior/Matt Bauer         Birchafton, Pa.           6         Menet, Michal         OL         So./Fr.         6-5         255         George Washington, Monald Cohen         Philadelphia, Pa.           7         Miller, Share         Dir./So.         6-1	85	Lutz, Isaac	WR	So./Fr.	5-11	181	Berks Catholic/Rick Keeley	Reading, Pa.		
Maxwell, Colton   WR   So,/Ft   6-0   187   Northampton/Mark Scisly   Northampton, Pa.	70	Mahon, Brendan ***	0L	Sr.^/Sr.	6-4	312	Randolph/Joe Lusardi	Randolph, N.J.		
McGovern, Connor*   OL   So,/So.   6-5   307   Lake-Lehman/Jerry Gilsky   Larksville, Pa.	72	Martin, Robbie	0L	Fr./Fr.	6-4	280	Saint Joseph Regional/Augie Hoffmann	Sparta, N.J.		
McPhearson, Josch   RB   Sr. A/Sr.   S-10   197   Annapolis Area Christian/Ken Lucas   Columbia, Md.	89	Maxwell, Colton	WR	So./Fr.	6-0	187	Northampton/Mark Scisly	Northampton, Pa.		
McPhearson, Zech	66	McGovern, Connor *	0L	So./So.	6-5	307	Lake-Lehman/Jerry Gilsky	Larksville, Pa.		
McSorley, Trace **	39	McPhearson, Josh	RB	Sr.^/Sr.	5-10	197	Annapolis Area Christian/Ken Lucas	Columbia, Md.		
Menet, Michal   Ol.   So./Fr.   6-4   301   Exeter Township Senior/Matt Bauer   Birdsboro, Pa.	14	McPhearson, Zech	CB	So./Fr.	5-11	181	Riverdale Baptist School/Caesar Nettles	Columbia, Md.		
Miller, Jarvis*   LB   Jr./So.   6-2   222   Windsor Locks/Suffield/East Granby/Jason Qua   Suffield, Conn.	9	McSorley, Trace **	QB	Sr./Jr.	6-0	202	Briar Woods/Charlie Pierce	Ashburn, Va.		
48         Miller, Shareef*         DE         Jr./So.         6-5         255         George Washington/Ronald Cohen         Philadelphia, Pa.           73         Miranda, Mike         OL         Fr./Fr.         6-3         291         Stow-Munroe Falls/Mark Nori         Stow, Ohio           91         Monk, Ryan         DT         Jr./So.         6-1         282         Dallas/Bo Jazarta         Dallas, Pa.           22         Monroe, Ayron **         S         Jr./So.         6-1         282         Dallas/Bo Jazarta         Dallas, Pa.           29         Nelson, Andrew ****         OL         Gr./Sr.         6-6         305         Hershey/Mark Painter         Hershey/Hark Painter         Hershey/Hark Painter         Hershey/Hark Painter         Hershey/Hark Painter         Hershey, John         Coll Gaither/Jason Stokes         Tampa, Fla.         Eershey, John         Tampa, Fla.         Fla.         Bartin Mode/Charle Painter         Methody-Me	62	Menet, Michal	0L	So./Fr.	6-4	301	Exeter Township Senior/Matt Bauer	Birdsboro, Pa.		
Miranda, Mike	9	Miller, Jarvis *	LB	Jr./So.	6-2		Windsor Locks/Suffield/East Granby/Jason Qua	Suffield, Conn.		
91   Monk, Ryan   DT   Jr./So.   6-1   282   Dallas/Bob Zaruta   Dallas, Pa.	48	Miller, Shareef *	DE	Jr./So.	6-5	255	George Washington/Ronald Cohen	Philadelphia, Pa.		
23   Monroe, Ayron *   S   Jr./So.   S-11   207   Saint Johns College H.S./Joe Patterson   Largo, Md.	73	Miranda, Mike	0L	Fr./Fr.	6-3	291	Stow-Munroe Falls/Mark Nori	Stow, Ohio		
Nelson, Andrew ***	91		DT	Jr./So.	6-1	282	Dallas/Bob Zaruta	Dallas, Pa.		
21   Oruwariye, Amani **   CB   Sr./Jr.   6-1   205   Gaither/Jason Stokes   Tampa, Fla.	23		S	Jr./So.	5-11	207	Saint Johns College H.S./Joe Patterson	Largo, Md.		
89         Pancoast, Tom **         TE/H         Sr. /\fors.         6-3         236         Unionville/Pat Clark         West Chester, Pa.           92         Pasquariello, Daniel **         P         Gr./Sr.         6-1         196         Xavier College HS/         Melbourne, Victoria, Australia           16         Petrishen, John         S         Jr./So.         6-0         208         Pittsburgh Central Catholic/Terry Totten         Lower Burrell, Pa.           10         Polk, Brandon *         WR         Jr./So.         5-9         181         Brair Woods/Charlie Pierce         Ashburn, Va.           29         Reid, John **         CB         Jr./Jr.         5-10         187         St. Joseph's Prep (Pa.)/Gabe Infante         Mount Laurel, N.J.           6         Robinson, Andre         RB         Jr./So.         5-9         216         Bishop McDevitt'Jeff Weachter         Mechanicsburg, a.           24         Sanders, Miles **         RB         So./So.         5-11         209         Wosterville-North/Rodger Bander         Mechanicsburg, Pa.           25         Shelton, Antonio         DT         So./Fr.         6-2         291         Westerville-North/Rodger Elander         Westerville, Ohio           82         Shoop, Tyler         WR         <	59	Nelson, Andrew ***	0L	Gr./Sr.	6-6	305	Hershey/Mark Painter	Hershey, Pa.		
92         Pasquariello, Daniel **         P         Gr./Sr.         6-1         196         Xavier College HS/         Melbourne, Victoria, Australia           16         Petrishen, John         S         Jr./So.         6-0         208         Pittsburgh Central Catholic/Terry Totten         Lower Burrell, Pa.           10         Polk, Brandon *         WR         Jr./Js.         5-9         181         Briar Woods/Charlie Pierre         Ashburn, Va.           29         Reid, John **         CB         Jr./Js.         5-10         187         St. Joseph'S Preg (Pa.)/Gabe Infante         Mount Laurel, N.J.           6         Robinson, Andre         RB         Jr./So.         5-9         216         Bishop McDevitt/Jeff Weachter         Mechanicsburg, Pa.           4         Scott, Nick **         S         Sr./Jr.         5-11         299         Woodaland Hills/George Novak         Pittsburgh, Pa.           4         Scott, Nick **         S         Sr./Jr.         5-11         199         Fairfax/Kevin Simonds         Fairfax, Va.           5         Shelton, Antonio         DT         So./Fr.         6-2         291         Westerville-North/Rodger Elander         Westerville, Ohio           82         Shoop, Tyler         WR         Jr./So.	21	Oruwariye, Amani **	CB	Sr./Jr.	6-1	205	Gaither/Jason Stokes	Tampa, Fla.		
Terrishen, John   S   Jr./So.   G-0   208   Pittsburgh Central Catholic/Terry Totten   Lower Burrell, Pa.	89	Pancoast, Tom *	TE/H	Sr.^/Sr.	6-3	236	Unionville/Pat Clark	West Chester, Pa.		
Polk, Brandon * WR	92	Pasquariello, Daniel **	Р	Gr./Sr.	6-1	196	Xavier College HS/ Melbou	rne, Victoria, Australia		
29         Reid, John **         CB         Jr./Jr.         5-10         187         St. Joseph's Prep (Pa.)/Gabe Infante         Mount Laurel, N.J.           6         Robinson, Andre         RB         Jr./So.         5-9         216         Bishop McDevitt/Jeff Weachter         Mechanicsburg, Pa.           24         Sanders, Miles **         RB         So./So.         5-11         209         Woodland Hills/George Novak         Pittsburgh, Pa.           4         Scott, Nick **         S         Sr./Jr.         5-11         199         Fairfax/Kevin Simonds         Fairfax, Va.           55         Shelton, Antonio         DT         So./Fr.         6-2         291         Westerville, North/Rodger Elander         Westerville, Polon           82         Shoop, Tyler         WR         Jr./So.         5-10         193         Woodbury/Al Mailahn         Sicklerville, NJ.           36         Shorts, Troy         S         Jr./So.         5-10         193         Woodbury/Al Mailahn         Sicklerville, NJ.           79         Shuman, Charlie         OL         Sr./Jr.         6-8         307         Pittsford Sutherland/Keith Molinich         Pittsford, N.Y.           15         Shuter, Michael         QB         So./Fr.         6-2	16	Petrishen, John	S	Jr./So.	6-0	208	Pittsburgh Central Catholic/Terry Totten	Lower Burrell, Pa.		
6         Robinson, Andre         RB         Jr./So.         5-9         216         Bishop McDevitt/Jeff Weachter         Mechanicsburg, Pa.           24         Sanders, Miles **         RB         So./So.         5-11         209         Woodland Hills/George Novak         Pittsburgh, Pa.           4         Scott, Nick **         S         Sr./Jr.         5-11         199         Fairfax/Kevin Simonds         Fairfax, Va.           55         Shelton, Antonio         DT         So./Fr.         6-2         291         Westerville-North/Rodger Elander         Westerville, Pol.           82         Shoop, Tyler         WR         Jr./So.         5-10         193         Woodbury/Al Mailahn         Sicklerville, NJ.           79         Shuman, Charlie         OL         Sr./Jr.         6-8         307         Pittsford Sutherland/Keith Molinich         Pittsford, N.Y.           15         Shuster, Michael         QB         So./Fr.         6-2         210         Camp Hill/Frank Gay         Camp Hill, Pa.           34         Simmons, Shane         DE         So./Fr.         6-3         250         DeMatha/Elijah Brooks         Laurel, Md.           64         Simpson, Zach *         OL         Jr./So.         6-3         301         Ho	10	Polk, Brandon *	WR	Jr./So.	5-9	181	Briar Woods/Charlie Pierce	Ashburn, Va.		
24         Sanders, Miles *         RB         So./So.         5-11         209         Woodland Hills/George Novak         Pittsburgh, Pa.           4         Scott, Nick **         S         Sr./Jr.         5-11         199         Fairfax/Kevin Simonds         Fairfax, Va.           55         Shelton, Antonio         DT         So./Fr.         6-2         291         Westerville-North/Rodger Elander         Westerville, Div.           82         Shoop, Tyler         WR         Jr./So.         5-10         193         Woodbury/Al Mailahn         Sicklerville, N.J.           36         Shorts, Troy         S         Jr./So.         5-10         193         Woodbury/Al Mailahn         Sicklerville, N.J.           79         Shuman, Charlie         OL         Sr./Jr.         6-8         307         Pittsford Sutherland/Keith Molinich         Pittsford, N.Y.           15         Shuster, Michael         Q8         So./Fr.         6-2         210         Camp Hill/Frank Gay         Camp Hill, Pa.           34         Simmons, Shane         DE         So./Fr.         6-3         250         DeMatha/Elijah Brooks         Laurel, Md.           47         Smith, Brandon**         LB         Gr./Sr.         6-0         227         Lewisburg/Jer	29	Reid, John **	CB	Jr./Jr.	5-10	187	St. Joseph's Prep (Pa.)/Gabe Infante	Mount Laurel, N.J.		
4         Scott, Nick ***         S         Sr./Jr.         5-11         199         Fairfax/Kevin Simonds         Fairfax, Va.           55         Shelton, Antonio         DT         So./Fr.         6-2         291         Westerville-North/Rodger Elander         Westerville, Ohio           82         Shoop, Tyler         WR         Jr./So.         5-10         193         Woodbury/Al Mailahn         Sicklerville, NJ.           36         Shorts, Troy         S         Jr./So.         5-10         193         Woodbury/Al Mailahn         Sicklerville, NJ.           79         Shuman, Charlie         OL         Sr./Jr.         6-8         307         Pittsford Sutherland/Keith Molinich         Pittsford, N.Y.           15         Shuster, Michael         QB         So./Fr.         6-2         210         Camp Hill/Frank Gay         Camp Hill, Pa.           4         Simmons, Shane         DE         So./Fr.         6-3         250         DeMatha/Elijah Brooks         Laurel, Md.           64         Simpson, Zach *         OL         Jr./So.         6-3         301         Hollidaysburg Area/Homer DeLattre         Hollidaysburg, Pa.           47         Smith, Brandon *         LB         Gr./Sr.         6-0         227         Lewisbur	6	Robinson, Andre	RB	Jr./So.	5-9	216	Bishop McDevitt/Jeff Weachter	Mechanicsburg, Pa.		
55         Shelton, Antonio         DT         So./Fr.         6-2         291         Westerville-North/Rodger Elander         Westerville, Ohio           82         Shoop, Tyler         WR         Jr./So.         5-11         184         Father Ryan/Bruce Lussier         Nashville, Tenn.           36         Shorts, Troy         S         Jr./So.         5-10         193         Woodbury/Al Mailahn         Sicklerville, N.J.           79         Shuman, Charlie         OL         Sr./Jr.         6-8         307         Pittsford Sutherland/Keith Molinich         Pittsford, N.Y.           15         Shuster, Michael         QB         So./Fr.         6-2         210         Camp Hill/Frank Gowy         Camp Hill, Pa.           34         Simmons, Shane         DE         So./Fr.         6-2         210         Camp Hill/Frank Gowy         Camp Hill, Pa.           47         Smith, Brandon*         LB         Gr./Sr.         6-3         301         Hollidaysburg Area/Homer DeLattre         Hollidaysburg, Pa.           47         Smith, Brandon*         LB         Gr./Sr.         6-0         227         Lewisburg/Jeremy Winn         Winfeld, Pa.           47         Smith, Brandon*         LB         Gr./Sr.         6-0         227 <t< td=""><td>24</td><td>Sanders, Miles *</td><td>RB</td><td>So./So.</td><td>5-11</td><td>209</td><td>Woodland Hills/George Novak</td><td>Pittsburgh, Pa.</td></t<>	24	Sanders, Miles *	RB	So./So.	5-11	209	Woodland Hills/George Novak	Pittsburgh, Pa.		
82 Shoop, Tyler WR Jr./So. 5-11 184 Father Ryan/Bruce Lussier Nashville, Tenn. 36 Shorts, Troy S Jr./So. 5-10 193 Woodbury/Al Mailahn Sicklerville, N.J. 79 Shuman, Charlie OL Sr./Jr. 6-8 307 Pittsford Sutherland/Keith Molinich Pittsford, N.Y. 15 Shuster, Michael OB So./Fr. 6-2 210 Camp Hill/Frank Gay Camp Hill, Pa. 34 Simmons, Shane DE So./Fr. 6-3 250 DeMatha/Elijah Brooks Laurel, Md. 64 Simpson, Zach* OL Jr./So. 6-3 301 Hollidaysburg Area/Homer DeLattre Hollidaysburg, Pa. 47 Smith, Brandon* LB Gr./Sr. 6-0 227 Lewisburg/Jeremy Winn Winfield, Pa. 2 Stevens, Tommy OB Jr./So. 6-4 224 Deatur Central/Justin Dixson Indianapolis, Ind. 81 Sullivan-Brown, Cam WR Fr./Fr. 6-0 182 Saint Vincent Pallotti/Ian Thomas Bowie, Md. 26 Sutherland, Jonathan S Fr./Fr. 5-11 191 Episcopal (Va.)/Panos Voulgaris Ottawa, Ontario 17 Taylor, Garrett* S Jr./So. 6-0 194 Saint Christopher's/Lance Clelland Richmond, Va. 20 Thomas, Johnathan RB Sr./Jr. 5-11 211 St. John's Prep/Jim O'Leary Peabody, Mass. 3 Thompkins, DeAndre** WR Sr./Jr. 5-11 189 Swansboro/Tim Laspada Hubert, N.C. 61 Thorpe, C.J. OL Fr./Fr. 6-3 314 Central Catholic/Terry Totten Glenshaw, Pa. 18 Toney, Shaka DE So./Fr. 6-3 218 Imhotep Charter/Albie Crosby Philadelphia, Pa. 32 Vallone, Mitchell S Sr.^/Sr. 6-9 199 Elk County Catholic/Travis Skrzypek Johnsonburg, Pa. 96 Vasey, Kyle SN Sr./Jr. 6-2 237 Wallenpaupack/Mark Watson Hawley, Pa. 18 Tyraic, Jason LB Sr./Sr. 6-0 222 Erie C.C./Scott Pilkey Wheatfield, N.Y. 38 Wade, Lamont CB Fr./Fr. 5-9 196 Clairton/Wayne Wade Clairton, Pa. 19 Windsor, Robert* DT Jr./So. 6-4 295 Fond Du Lac/Mike Gnewuch Fond Du Lac, Wis. 77 Wright, Chasz** OL Sr./Jr. 6-7 345 Milford Academy/Bill Chaplick Woodbridge, Va.	4	Scott, Nick **	S	Sr./Jr.	5-11	199	Fairfax/Kevin Simonds	Fairfax, Va.		
Shorts, Troy S Jr./So. S-10 193 Woodbury/Al Mailahn Sicklerville, N.J. 79 Shuman, Charlie OL Sr./Jr. 6-8 307 Pittsford Sutherland/Keith Molinich Pittsford, N.Y. 15 Shuster, Michael QB So./Fr. 6-2 210 Camp Hill/Frank Gay Camp Hill, Pa. 34 Simmons, Shane DE So./Fr. 6-3 250 DeMatha/Elijah Brooks Laurel, Md. 64 Simpson, Zach* OL Jr./So. 6-3 301 Hollidaysburg Area/Homer DeLattre Hollidaysburg, Pa. 47 Smith, Brandon* LB Gr./Sr. 6-0 227 Lewisburg/Jeremy Winn Winfield, Pa. 2 Stevens, Tommy QB Jr./So. 6-4 224 Decatur Central/Justin Dixson Indianapolis, Ind. 81 Sullivan-Brown, Cam WR Fr./Fr. 6-0 182 Saint Vincent Pallotti/lan Thomas Bowie, Md. 26 Sutherland, Jonathan S Fr./Fr. 5-11 191 Episcopal (Va.)/Panos Voulgaris Ottawa, Ontario 17 Taylor, Garrett* S Jr./So. 6-0 194 Saint Christopher's/Lance Clelland Richmond, Va. 20 Thomas, Johnathan RB Sr./Jr. 5-11 211 St. John's Prep/Jim O'Leary Peabody, Mass. 3 Thompkins, DeAndre** WR Sr./Jr. 5-11 189 Swansboro/Tim Laspada Hubert, N.C. 61 Thorpe, C.J. OL Fr./Fr. 6-3 218 Imhotep Charter/Albie Crosby Philadelphia, Pa. 32 Vallone, Mitchell S Sr.^/Sr. 5-9 199 Elk County Catholic/Travis Skrzypek Johnsonburg, Pa. 96 Vasey, Kyle SN Sr./Jr. 5-17 222 Frie C.C./Scott Pilkey Wheatfield, N.Y. 38 Wade, Lamont CB Fr./Fr. 5-9 196 Clairton/Wayne Wade Clairton, Pa. 14 Windsor, Robert* DT Jr./So. 6-4 295 Fond Du Lac/Mike Gnewuch Fond Du Lac, Wis. 77 Wright, Chasz** OL Sr./Jr. 6-7 345 Milford Academy/Bill Chaplick Woodbridge, Va.	55	Shelton, Antonio	DT	So./Fr.	6-2	291	Westerville-North/Rodger Elander	Westerville, Ohio		
79 Shuman, Charlie OL Sr./Jr. 6-8 307 Pittsford Sutherland/Keith Molinich Pittsford, N.Y. 15 Shuster, Michael QB So./Fr. 6-2 210 Camp Hill/Frank Gay Camp Hill, Pa. 34 Simmons, Shane DE So./Fr. 6-3 250 DeMatha/Elijah Brooks Laurel, Md. 64 Simpson, Zach * OL Jr./So. 6-3 301 Hollidaysburg Area/Homer DeLattre Hollidaysburg, Pa. 47 Smith, Brandon * LB Gr./Sr. 6-0 227 Lewisburg/Jeremy Winn Winfield, Pa. 2 Stevens, Tommy QB Jr./So. 6-4 224 Decatur Central/Justin Dixson Indianapolis, Ind. 81 Sullivan-Brown, Cam WR Fr./Fr. 6-0 182 Saint Vincent Pallotti/Ian Thomas Bowie, Md. 26 Sutherland, Jonathan S Fr./Fr. 5-11 191 Episcopal (Va.)/Panos Voulgaris Ottawa, Ontario 17 Taylor, Garrett * S Jr./So. 6-0 194 Saint Christopher's/Lance Clelland Richmond, Va. 20 Thomas, Johnathan RB Sr./Jr. 5-11 211 St. John's Prep/Jim O'Leary Peabody, Mass. 3 Thompkins, DeAndre ** WR Sr./Jr. 5-11 189 Swansboro/Tim Laspada Hubert, N.C. 61 Thorpe, C.J. OL Fr./Fr. 6-3 314 Central Catholic/Terry Totten Glenshaw, Pa. 18 Toney, Shaka DE So./Fr. 6-3 218 Imhotep Charter/Albie Crosby Philadelphia, Pa. 32 Vallone, Mitchell S Sr./Sr. 5-9 199 Elk County Catholic/Tervis Skrzypek Johnsonburg, Pa. 46 Vasey, Kyle SN Sr./Jr. 6-2 237 Wallenpaupack/Mark Watson Hawley, Pa. 51 Vranic, Jason LB Sr./Sr. 6-0 222 Erie C.C./Scott Pilkey Wheatfield, N.Y. 54 Windsor, Robert * DT Jr./So. 6-4 295 Fond Du Lac/Mike Gnewuch Fond Du Lac, Wis. 77 Wright, Chasz ** OL Sr./Jr. 6-7 345 Milford Academy/Bill Chaplick Woodbridge, Va.	82	Shoop, Tyler	WR	Jr./So.	5-11	184	Father Ryan/Bruce Lussier	Nashville, Tenn.		
15Shuster, MichaelQBSo./Fr.6-2210Camp Hill/Frank GayCamp Hill, Pa.34Simmons, ShaneDESo./Fr.6-3250DeMatha/Elijah BrooksLaurel, Md.64Simpson, Zach*OLJr./So.6-3301Hollidaysburg Area/Homer DeLattreHollidaysburg, Pa.47Smith, Brandon*LBGr./Sr.6-0227Lewisburg/Jeremy WinnWinfield, Pa.2Stevens, TommyQBJr./So.6-4224Decatur Central/Justin DixsonIndianapolis, Ind.81Sullivan-Brown, CamWRFr./Fr.6-0182Saint Vincent Pallotti/lan ThomasBowie, Md.26Sutherland, JonathanSFr./Fr.5-11191Episcopal (Va.)/Panos VoulgarisOttawa, Ontario17Taylor, Garrett*SJr./So.6-0194Saint Christopher's/Lance ClellandRichmond, Va.20Thomas, JohnathanRBSr./Jr.5-11211St. John's Prep/Jim O'LearyPeabody, Mass.3Thompkins, DeAndre**WRSr./Jr.5-11189Swansboro/Tim LaspadaHubert, N.C.61Thorpe, C.J.OLFr./Fr.6-3314Central Catholic/Terry TottenGlenshaw, Pa.18Toney, ShakaDESo./Fr.6-3218Imhotep Charter/Albie CrosbyPhiladelphia, Pa.32Vallone, MitchellSSr./Sr.5-9199Elk County Catholic/Travis SkrzypekJohnsonburg, Pa.96	36	Shorts, Troy	S	Jr./So.	5-10	193	Woodbury/Al Mailahn	Sicklerville, N.J.		
34Simmons, ShaneDESo./Fr.6-3250DeMatha/Elijah BrooksLaurel, Md.64Simpson, Zach*OLJr./So.6-3301Hollidaysburg Area/Homer DeLattreHollidaysburg, Pa.47Smith, Brandon*LBGr./Sr.6-0227Lewisburg/Jeremy WinnWinfield, Pa.2Stevens, TommyQBJr./So.6-4224Decatur Central/Justin DixsonIndianapolis, Ind.81Sullivan-Brown, CamWRFr./Fr.6-0182Saint Vincent Pallotti/Ian ThomasBowie, Md.26Sutherland, JonathanSFr./Fr.5-11191Episcopal (Va.)/Panos VoulgarisOttawa, Ontario17Taylor, Garrett*SJr./So.6-0194Saint Christopher's/Lance ClellandRichmond, Va.20Thomas, JohnathanRBSr./Jr.5-11211St. John's Prep/Jim O'LearyPeabody, Mass.3Thompkins, DeAndre**WRSr./Jr.5-11189Swansboro/Tim LaspadaHubert, N.C.61Thorpe, C.J.OLFr./Fr.6-3314Central Catholic/Terry TottenGlenshaw, Pa.18Toney, ShakaDESo./Fr.6-3218Imhotep Charter/Albie CrosbyPhiladelphia, Pa.32Vallone, MitchellSSr.^/Sr.5-9199Elk County Catholic/Travis SkrzypekJohnsonburg, Pa.96Vasey, KyleSNSr./Jr.6-2237Wallenpaupack/Mark WatsonHawley, Pa.51<							Pittsford Sutherland/Keith Molinich	Pittsford, N.Y.		
64 Simpson, Zach* OL Jr./So. 6-3 301 Hollidaysburg Area/Homer DeLattre Hollidaysburg, Pa. 47 Smith, Brandon* LB Gr./Sr. 6-0 227 Lewisburg/Jeremy Winn Winfield, Pa. 2 Stevens, Tommy QB Jr./So. 6-4 224 Decatur Central/Justin Dixson Indianapolis, Ind. 81 Sullivan-Brown, Cam WR Fr./Fr. 6-0 182 Saint Vincent Pallotti/Ian Thomas Bowie, Md. 26 Sutherland, Jonathan S Fr./Fr. 5-11 191 Episcopal (Va.)/Panos Voulgaris Ottawa, Ontario 17 Taylor, Garrett* S Jr./So. 6-0 194 Saint Christopher's/Lance Clelland Richmond, Va. 20 Thomas, Johnathan RB Sr./Jr. 5-11 211 St. John's Prep/Jim O'Leary Peabody, Mass. 3 Thompkins, DeAndre** WR Sr./Jr. 5-11 189 Swansboro/Tim Laspada Hubert, N.C. 61 Thorpe, C.J. OL Fr./Fr. 6-3 314 Central Catholic/Terry Totten Glenshaw, Pa. 18 Toney, Shaka DE So./Fr. 6-3 218 Imhotep Charter/Albie Crosby Philadelphia, Pa. 32 Vallone, Mitchell S Sr.^/Sr. 5-9 199 Elk County Catholic/Travis Skrzypek Johnsonburg, Pa. 96 Vasey, Kyle SN Sr./Jr. 6-2 237 Wallenpaupack/Mark Watson Hawley, Pa. 51 Vranic, Jason LB Sr./Sr. 6-0 222 Erie C.C./Scott Pilkey Wheatfield, N.Y. 38 Wade, Lamont CB Fr./Fr. 5-9 196 Clairton/Wayne Wade Clairton, Pa. 31 Welde, Christopher WR Jr./So. 5-7 172 Council Rock North/Adam Collachi Newtown, Pa. 54 Windsor, Robert* DT Jr./So. 6-4 295 Fond Du Lac/Mike Gnewuch Fond Du Lac, Wis. 77 Wright, Chasz** OL Sr./Jr. 6-7 345 Milford Academy/Bill Chaplick Woodbridge, Va.	15		QB	So./Fr.	6-2	210	Camp Hill/Frank Gay	Camp Hill, Pa.		
47 Smith, Brandon * LB Gr./Sr. 6-0 227 Lewisburg/Jeremy Winn Winfield, Pa. 2 Stevens, Tommy QB Jr./So. 6-4 224 Decatur Central/Justin Dixson Indianapolis, Ind. 81 Sullivan-Brown, Cam WR Fr./Fr. 6-0 182 Saint Vincent Pallotti/Ian Thomas Bowie, Md. 26 Sutherland, Jonathan S Fr./Fr. 5-11 191 Episcopal (Va.)/Panos Voulgaris Ottawa, Ontario 17 Taylor, Garrett * S Jr./So. 6-0 194 Saint Christopher's/Lance Clelland Richmond, Va. 20 Thomas, Johnathan RB Sr./Jr. 5-11 211 St. John's Prep/Jim O'Leary Peabody, Mass. 3 Thompkins, DeAndre ** WR Sr./Jr. 5-11 189 Swansboro/Tim Laspada Hubert, N.C. 61 Thorpe, C.J. OL Fr./Fr. 6-3 314 Central Catholic/Terry Totten Glenshaw, Pa. 18 Toney, Shaka DE So./Fr. 6-3 218 Imhotep Charter/Albie Crosby Philadelphia, Pa. 32 Vallone, Mitchell S Sr./Sr. 5-9 199 Elk County Catholic/Travis Skrzypek Johnsonburg, Pa. 96 Vasey, Kyle SN Sr./Jr. 6-2 237 Wallenpaupack/Mark Watson Hawley, Pa. 51 Vranic, Jason LB Sr./Sr. 6-0 222 Erie C.C./Scott Pilkey Wheatfield, N.Y. 38 Wade, Lamont CB Fr./Fr. 5-9 196 Clairton/Wayne Wade Clairton, Pa. 31 Welde, Christopher WR Jr./So. 5-7 172 Council Rock North/Adam Collachi Newtown, Pa. 54 Windsor, Robert * DT Jr./So. 6-4 295 Fond Du Lac/Mike Gnewuch Fond Du Lac, Wis. 77 Wright, Chasz ** OL Sr./Jr. 6-7 345 Milford Academy/Bill Chaplick Woodbridge, Va.	34	Simmons, Shane	DE	So./Fr.	6-3		DeMatha/Elijah Brooks	Laurel, Md.		
2 Stevens, Tommy QB Jr./So. 6-4 224 Decatur Central/Justin Dixson Indianapolis, Ind. 81 Sullivan-Brown, Cam WR Fr./Fr. 6-0 182 Saint Vincent Pallotti/Ian Thomas Bowie, Md. 26 Sutherland, Jonathan S Fr./Fr. 5-11 191 Episcopal (Va.)/Panos Voulgaris Ottawa, Ontario 17 Taylor, Garrett * S Jr./So. 6-0 194 Saint Christopher's/Lance Clelland Richmond, Va. 20 Thomas, Johnathan RB Sr./Jr. 5-11 211 St. John's Prep/Jim O'Leary Peabody, Mass. 3 Thompkins, DeAndre ** WR Sr./Jr. 5-11 189 Swansboro/Tim Laspada Hubert, N.C. 61 Thorpe, C.J. OL Fr./Fr. 6-3 314 Central Catholic/Terry Totten Glenshaw, Pa. 18 Toney, Shaka DE So./Fr. 6-3 218 Imhotep Charter/Albie Crosby Philadelphia, Pa. 32 Vallone, Mitchell S Sr./Sr. 5-9 199 Elk County Catholic/Travis Skrzypek Johnsonburg, Pa. 96 Vasey, Kyle SN Sr./Jr. 6-2 237 Wallenpaupack/Mark Watson Hawley, Pa. 51 Vranic, Jason LB Sr./Sr. 6-0 222 Erie C.C./Scott Pilkey Wheatfield, N.Y. 38 Wade, Lamont CB Fr./Fr. 5-9 196 Clairton/Wayne Wade Clairton, Pa. 31 Welde, Christopher WR Jr./So. 5-7 172 Council Rock North/Adam Collachi Newtown, Pa. 54 Windsor, Robert * DT Jr./So. 6-4 295 Fond Du Lac/Mike Gnewuch Fond Du Lac, Wis. 77 Wright, Chasz ** OL Sr./Jr. 6-7 345 Milford Academy/Bill Chaplick Woodbridge, Va.	64	1 /		Jr./So.	6-3	301	Hollidaysburg Area/Homer DeLattre	Hollidaysburg, Pa.		
81 Sullivan-Brown, Cam WR Fr./Fr. 6-0 182 Saint Vincent Pallotti/lan Thomas Bowie, Md. 26 Sutherland, Jonathan S Fr./Fr. 5-11 191 Episcopal (Va.)/Panos Voulgaris Ottawa, Ontario 17 Taylor, Garrett * S Jr./So. 6-0 194 Saint Christopher's/Lance Clelland Richmond, Va. 20 Thomas, Johnathan RB Sr./Jr. 5-11 211 St. John's Prep/Jim O'Leary Peabody, Mass. 3 Thompkins, DeAndre ** WR Sr./Jr. 5-11 189 Swansboro/Tim Laspada Hubert, N.C. 61 Thorpe, C.J. OL Fr./Fr. 6-3 314 Central Catholic/Terry Totten Glenshaw, Pa. 18 Toney, Shaka DE So./Fr. 6-3 218 Imhotep Charter/Albie Crosby Philadelphia, Pa. 32 Vallone, Mitchell S Sr./Sr. 5-9 199 Elk County Catholic/Travis Skrzypek Johnsonburg, Pa. 96 Vasey, Kyle SN Sr./Jr. 6-2 237 Wallenpaupack/Mark Watson Hawley, Pa. 51 Vranic, Jason LB Sr./Sr. 6-0 222 Erie C.C./Scott Pilkey Wheatfield, N.Y. 38 Wade, Lamont CB Fr./Fr. 5-9 196 Clairton/Wayne Wade Clairton, Pa. 31 Welde, Christopher WR Jr./So. 5-7 172 Council Rock North/Adam Collachi Newtown, Pa. 54 Windsor, Robert * DT Jr./So. 6-4 295 Fond Du Lac/Mike Gnewuch Fond Du Lac, Wis. 77 Wright, Chasz ** OL Sr./Jr. 6-7 345 Milford Academy/Bill Chaplick Woodbridge, Va.	47	Smith, Brandon *	LB		6-0	227	Lewisburg/Jeremy Winn	Winfield, Pa.		
26Sutherland, JonathanSFr./Fr.5-11191Episcopal (Va.)/Panos VoulgarisOttawa, Ontario17Taylor, Garrett *SJr./So.6-0194Saint Christopher's/Lance ClellandRichmond, Va.20Thomas, JohnathanRBSr./Jr.5-11211St. John's Prep/Jim O'LearyPeabody, Mass.3Thompkins, DeAndre **WRSr./Jr.5-11189Swansboro/Tim LaspadaHubert, N.C.61Thorpe, C.J.OLFr./Fr.6-3314Central Catholic/Terry TottenGlenshaw, Pa.18Toney, ShakaDESo./Fr.6-3218Imhotep Charter/Albie CrosbyPhiladelphia, Pa.32Vallone, MitchellSSr.^/Sr.5-9199Elk County Catholic/Travis SkrzypekJohnsonburg, Pa.96Vasey, KyleSNSr./Jr.6-2237Wallenpaupack/Mark WatsonHawley, Pa.51Vranic, JasonLBSr./Sr.6-0222Erie C.C./Scott PilkeyWheatfield, N.Y.38Wade, LamontCBFr./Fr.5-9196Clairton/Wayne WadeClairton, Pa.31Welde, ChristopherWRJr./So.5-7172Council Rock North/Adam CollachiNewtown, Pa.54Windsor, Robert *DTJr./So.6-4295Fond Du Lac/Mike GnewuchFond Du Lac, Wis.77Wright, Chasz **OLSr./Jr.6-7345Milford Academy/Bill ChaplickWoodbridge, Va.										
17Taylor, Garrett *SJr./So.6-0194Saint Christopher's/Lance ClellandRichmond, Va.20Thomas, JohnathanRBSr./Jr.5-11211St. John's Prep/Jim O'LearyPeabody, Mass.3Thompkins, DeAndre **WRSr./Jr.5-11189Swansboro/Tim LaspadaHubert, N.C.61Thorpe, C.J.OLFr./Fr.6-3314Central Catholic/Terry TottenGlenshaw, Pa.18Toney, ShakaDESo./Fr.6-3218Imhotep Charter/Albie CrosbyPhiladelphia, Pa.32Vallone, MitchellSSr.^/Sr.5-9199Elk County Catholic/Travis SkrzypekJohnsonburg, Pa.96Vasey, KyleSNSr./Jr.6-2237Wallenpaupack/Mark WatsonHawley, Pa.51Vranic, JasonLBSr./Sr.6-0222Erie C.C./Scott PilkeyWheatfield, N.Y.38Wade, LamontCBFr./Fr.5-9196Clairton/Wayne WadeClairton, Pa.31Welde, ChristopherWRJr./So.5-7172Council Rock North/Adam CollachiNewtown, Pa.54Windsor, Robert *DTJr./So.6-4295Fond Du Lac/Mike GnewuchFond Du Lac, Wis.77Wright, Chasz **OLSr./Jr.6-7345Milford Academy/Bill ChaplickWoodbridge, Va.	81	Sullivan-Brown, Cam					Saint Vincent Pallotti/lan Thomas	Bowie, Md.		
20Thomas, JohnathanRBSr./Jr.5-11211St. John's Prep/Jim O'LearyPeabody, Mass.3Thompkins, DeAndre **WRSr./Jr.5-11189Swansboro/Tim LaspadaHubert, N.C.61Thorpe, C.J.OLFr./Fr.6-3314Central Catholic/Terry TottenGlenshaw, Pa.18Toney, ShakaDESo./Fr.6-3218Imhotep Charter/Albie CrosbyPhiladelphia, Pa.32Vallone, MitchellSSr.^/Sr.5-9199Elk County Catholic/Travis SkrzypekJohnsonburg, Pa.96Vasey, KyleSNSr./Jr.6-2237Wallenpaupack/Mark WatsonHawley, Pa.51Vranic, JasonLBSr./Sr.6-0222Erie C.C./Scott PilkeyWheatfield, N.Y.38Wade, LamontCBFr./Fr.5-9196Clairton/Wayne WadeClairton, Pa.31Welde, ChristopherWRJr./So.5-7172Council Rock North/Adam CollachiNewtown, Pa.54Windsor, Robert *DTJr./So.6-4295Fond Du Lac/Mike GnewuchFond Du Lac, Wis.77Wright, Chasz **OLSr./Jr.6-7345Milford Academy/Bill ChaplickWoodbridge, Va.	26			Fr./Fr.	5-11		Episcopal (Va.)/Panos Voulgaris	Ottawa, Ontario		
3 Thompkins, DeAndre ** WR Sr./Jr. 5-11 189 Swansboro/Tim Laspada Hubert, N.C. 61 Thorpe, C.J. OL Fr./Fr. 6-3 314 Central Catholic/Terry Totten Glenshaw, Pa. 18 Toney, Shaka DE So./Fr. 6-3 218 Imhotep Charter/Albie Crosby Philadelphia, Pa. 32 Vallone, Mitchell S Sr./Sr. 5-9 199 Elk County Catholic/Travis Skrzypek Johnsonburg, Pa. 96 Vasey, Kyle SN Sr./Jr. 6-2 237 Wallenpaupack/Mark Watson Hawley, Pa. 51 Vranic, Jason LB Sr./Sr. 6-0 222 Erie C.C./Scott Pilkey Wheatfield, N.Y. 38 Wade, Lamont CB Fr./Fr. 5-9 196 Clairton/Wayne Wade Clairton, Pa. 31 Welde, Christopher WR Jr./So. 5-7 172 Council Rock North/Adam Collachi Newtown, Pa. 54 Windsor, Robert * DT Jr./So. 6-4 295 Fond Du Lac/Mike Gnewuch Fond Du Lac, Wis. 77 Wright, Chasz ** OL Sr./Jr. 6-7 345 Milford Academy/Bill Chaplick Woodbridge, Va.	17	Taylor, Garrett *	S	Jr./So.	6-0	194	Saint Christopher's/Lance Clelland	Richmond, Va.		
61 Thorpe, C.J. OL Fr./Fr. 6-3 314 Central Catholic/Terry Totten Glenshaw, Pa. 18 Toney, Shaka DE So./Fr. 6-3 218 Imhotep Charter/Albie Crosby Philadelphia, Pa. 32 Vallone, Mitchell S Sr.^/Sr. 5-9 199 Elk County Catholic/Travis Skrzypek Johnsonburg, Pa. 96 Vasey, Kyle SN Sr./Jr. 6-2 237 Wallenpaupack/Mark Watson Hawley, Pa. 51 Vranic, Jason LB Sr./Sr. 6-0 222 Erie C.C./Scott Pilkey Wheatfield, N.Y. 38 Wade, Lamont CB Fr./Fr. 5-9 196 Clairton/Wayne Wade Clairton, Pa. 31 Welde, Christopher WR Jr./So. 5-7 172 Council Rock North/Adam Collachi Newtown, Pa. 54 Windsor, Robert * DT Jr./So. 6-4 295 Fond Du Lac/Mike Gnewuch Fond Du Lac, Wis. 77 Wright, Chasz ** OL Sr./Jr. 6-7 345 Milford Academy/Bill Chaplick Woodbridge, Va.		·					. ,	,,		
18Toney, ShakaDESo./Fr.6-3218Imhotep Charter/Albie CrosbyPhiladelphia, Pa.32Vallone, MitchellSSr.^/Sr.5-9199Elk County Catholic/Travis SkrzypekJohnsonburg, Pa.96Vasey, KyleSNSr./Jr.6-2237Wallenpaupack/Mark WatsonHawley, Pa.51Vranic, JasonLBSr./Sr.6-0222Erie C.C./Scott PilkeyWheatfield, N.Y.38Wade, LamontCBFr./Fr.5-9196Clairton/Wayne WadeClairton, Pa.31Welde, ChristopherWRJr./So.5-7172Council Rock North/Adam CollachiNewtown, Pa.54Windsor, Robert *DTJr./So.6-4295Fond Du Lac/Mike GnewuchFond Du Lac, Wis.77Wright, Chasz **OLSr./Jr.6-7345Milford Academy/Bill ChaplickWoodbridge, Va.	3						•			
32Vallone, MitchellSSr. ^/Sr.5-9199Elk County Catholic/Travis SkrzypekJohnsonburg, Pa.96Vasey, KyleSNSr./Jr.6-2237Wallenpaupack/Mark WatsonHawley, Pa.51Vranic, JasonLBSr./Sr.6-0222Erie C.C./Scott PilkeyWheatfield, N.Y.38Wade, LamontCBFr./Fr.5-9196Clairton/Wayne WadeClairton, Pa.31Welde, ChristopherWRJr./So.5-7172Council Rock North/Adam CollachiNewtown, Pa.54Windsor, Robert *DTJr./So.6-4295Fond Du Lac/Mike GnewuchFond Du Lac, Wis.77Wright, Chasz **OLSr./Jr.6-7345Milford Academy/Bill ChaplickWoodbridge, Va.	61	Thorpe, C.J.	0L	Fr./Fr.	6-3	314	Central Catholic/Terry Totten	Glenshaw, Pa.		
96 Vasey, Kyle SN Sr./Jr. 6-2 237 Wallenpaupack/Mark Watson Hawley, Pa. 51 Vranic, Jason LB Sr./Sr. 6-0 222 Erie C.C./Scott Pilkey Wheatfield, N.Y. 38 Wade, Lamont CB Fr./Fr. 5-9 196 Clairton/Wayne Wade Clairton, Pa. 31 Welde, Christopher WR Jr./So. 5-7 172 Council Rock North/Adam Collachi Newtown, Pa. 54 Windsor, Robert * DT Jr./So. 6-4 295 Fond Du Lac/Mike Gnewuch Fond Du Lac, Wis. 77 Wright, Chasz ** OL Sr./Jr. 6-7 345 Milford Academy/Bill Chaplick Woodbridge, Va.	18	**			6-3		Imhotep Charter/Albie Crosby	Philadelphia, Pa.		
51Vranic, JasonLBSr./Sr.6-0222Erie C.C./Scott PilkeyWheatfield, N.Y.38Wade, LamontCBFr./Fr.5-9196Clairton/Wayne WadeClairton, Pa.31Welde, ChristopherWRJr./So.5-7172Council Rock North/Adam CollachiNewtown, Pa.54Windsor, Robert *DTJr./So.6-4295Fond Du Lac/Mike GnewuchFond Du Lac, Wis.77Wright, Chasz **OLSr./Jr.6-7345Milford Academy/Bill ChaplickWoodbridge, Va.	32	Vallone, Mitchell	S	Sr.^/Sr.	5-9	199	Elk County Catholic/Travis Skrzypek	Johnsonburg, Pa.		
38Wade, LamontCBFr./Fr.5-9196Clairton/Wayne WadeClairton, Pa.31Welde, ChristopherWRJr./So.5-7172Council Rock North/Adam CollachiNewtown, Pa.54Windsor, Robert *DTJr./So.6-4295Fond Du Lac/Mike GnewuchFond Du Lac, Wis.77Wright, Chasz **OLSr./Jr.6-7345Milford Academy/Bill ChaplickWoodbridge, Va.	96	Vasey, Kyle	SN	Sr./Jr.	6-2	237	Wallenpaupack/Mark Watson	Hawley, Pa.		
31Welde, ChristopherWRJr./So.5-7172Council Rock North/Adam CollachiNewtown, Pa.54Windsor, Robert *DTJr./So.6-4295Fond Du Lac/Mike GnewuchFond Du Lac, Wis.77Wright, Chasz **OLSr./Jr.6-7345Milford Academy/Bill ChaplickWoodbridge, Va.	51	Vranic, Jason		Sr./Sr.	6-0		Erie C.C./Scott Pilkey	Wheatfield, N.Y.		
54 Windsor, Robert * DT Jr./So. 6-4 295 Fond Du Lac/Mike Gnewuch Fond Du Lac, Wis. 77 Wright, Chasz ** OL Sr./Jr. 6-7 345 Milford Academy/Bill Chaplick Woodbridge, Va.	38	Wade, Lamont	CB	Fr./Fr.	5-9	196	Clairton/Wayne Wade	Clairton, Pa.		
77 Wright, Chasz ** OL Sr./Jr. 6-7 345 Milford Academy/Bill Chaplick Woodbridge, Va.	31	Welde, Christopher	WR		5-7					
3 4 4 4 4 4 4 4 4 4 4 4 4 4 4 4 4 4 4 4	54	· · · · · · · · · · · · · · · · · · ·								
7 Zembiec, Jake QB So./Fr. 6-3 213 Aquinas Institute/Chris Battaglia Rochester, N.Y.										
	7	Zembiec, Jake	QB	So./Fr.	6-3	213	Aquinas Institute/Chris Battaglia	Rochester, N.Y.		

<sup>\* -</sup> Letters won

^ - 5th-year senior

Roster as of June 30, 2017

DRIIN	IIMI'	IATIUN		1150
LHON	ONG	IMIIUI	uuli	

Trov Apke	Troy App-KEY
, ,	SAY-kwon Barkley
Saeed Blacknall	Sah-eed Black-NALL
Ryan Buchholz	Ryan BUCK-holez
Colin Castagna	Colin CAST-on-yah (like lasagna)
Tyrell Chavis	TIE-rell CHAY-viss
Curtis Cothran	Curtis CAW-thren
Parker Cothren	Parker CAW-thren
Dae'Lun Darien	DAY-lawn Darien
Brelin Faison-Walden	BREY-lynn FACE-in Walden
Koa Farmer	CO-uh Farmer

Will Fries	Will FRY-z
Mike Gesicki	Mike Guh-sick-E
DaeSean Hamilton	DAY-shawn Hamilton
Brendan Mahon	Brendan MANN
Zech McPhearson	Zack McPhearson
Michael Menet	Michael men-NET
Ayron Monroe	AIR-en Monroe
Amani Oruwariye	. UH-monn-E O-rue-waar-ee-A
Daniel Pasquariello	Daniel pass-KAH-rello
Chris Welde	Chris WELL-dee
Jake Zembiec	Jake ZEM-beck

#### **NUMERICAL ROSTER** Arcangelo, Joe Cothren, Parker \*\*\* Jordan, Ellison Bowen, Manny \*\* Franklin, Brailyn DuMond, Joe LB Castagna, Colin Blair, Will LB Smith, Brandon \* Miller, Shareef \* DE Joseph, Daniel Gellerstedt, Alex Vranic, Jason LB Bates, Ryan \* Cothran, Curtis \*\* Hansard, Fred Windsor, Robert \* Shelton, Antonio Chavis, Tyrell \* 0L Nelson, Andrew \*\*\* 0L Thorpe, C.J. Menet, Michal Simpson, Zach \* 0L McGovern, Connor \* Kelly, Hunter 0L Mahon, Brendan \*\*\* 0L 0L Fries, Will Martin, Robbie 0L Miranda, Mike 0L Gonzalez, Steven \* 0L Holmes, Des Jenkins, Sterling Wright, Chasz \*\* Shuman, Charlie 0L Dalton, Danny TE/H TE/H Grampp, Steven WR Sullivan-Brown, Cam WR 82 Shoop, Tyler Bowers, Nick TE/H 84 Johnson, Juwan \* WR 85 Lutz, Isaac Hodgens, Cody WR WR 87 Darien, Dae'Lun Gesicki, Mike \*\*\* TE/H Maxwell, Colton WR Pancoast, Tom \* Barber, Damion DE 90 Barbir, Alex Monk, Ryan Bolds, Corey Pasquariello, Daniel \*\* Gillikin, Blake \* Davis, Tyler \*\* K/P lyke, Immanuel SN 96 Vasey, Kyle Buchholz, Ryan \* Gross-Matos, Yetur



# 2017 BIG TEN SCHEDULE

#### Thursday, Aug. 31

OHIO STATE at INDIANA Buffalo at MINNESOTA

#### Friday, Sept. 1

Washington at RUTGERS
Utah State at WISCONSIN

#### Saturday, Sept. 2

Ball State at ILLINOIS
Wyoming at IOWA
Florida vs. MICHIGAN [1]
Bowling Green at MICHIGAN STATE
Arkansas State at NEBRASKA
Nevada at NORTHWESTERN
Akron at PENN STATE
Louisville vs. PURDUE [2]

#### Friday, Sept. 8

Ohio at PURDUE

### Saturday, Sept. 9

Western Kentucky at ILLINOIS
INDIANA at Virginia
IOWA at lowa State
Cincinnati at MICHIGAN
Western Michigan at MICHIGAN STATE
MINNESOTA at Oregon State
NEBRASKA at Oregon
NORTHWESTERN at Duke
Oklahoma at OHIO STATE
PITTSBUTGH AT PENTATE
Eastern Michigan at RUTGERS
Florida Atlantic at WISCONSIN

### Friday, Sept. 15

ILLINOIS at South Florida

#### Saturday, Sept. 16

Florida International at INDIANA
North Texas at IOWA
Air Force at MICHIGAN
Middle Tennessee State at MINNESOTA
Northern Illinois at NEBRASKA
Bowling Green State at NORTHWESTERN
Army West Point at OHIO STATE
Georgia State at PENN STATE
PURDUE at Missouri
Morgan State at RUTGERS
WISCONSIN at BYU

#### Saturday, Sept. 23

Georgia Southern at INDIANA MICHIGAN AT PURDUE Notre Dame at MICHIGAN STATE UNLV at OHIO STATE PENN STATE at IOWA RUTGERS at NEBRASKA

#### Friday, Sept. 29

NEBRASKA at ILLINOIS

# Saturday, Sept. 30

INDIANA at PENN STATE
IOWA at MICHIGAN STATE
MARYLAND at MINNESOTA
NORTHWESTERN at WISCONSIN
OHIO STATE at RUTGERS

As of April 1, 2017; subject to change.

### Saturday, Oct. 7

ILLINOIS at IOWA
MARYLAND at OHIO STATE
MICHIGAN STATE AT MICHIGAN
MINNESOTA AT PURDUE
PENN STATE AT NORTHWESTERN
WISCONSIN AT NEBRASKA

#### Saturday, Oct. 14

MICHIGAN at INDIANA MICHIGAN STATE at MINNESOTA NORTHWESTERN at MARYLAND OHIO STATE at NEBRASKA PURDUE at WISCONSIN RUTGERS at ILLINOIS

#### Saturday, Oct. 21

ILLINOIS AT MINNESOTA INDIANA AT MICHIGAN STATE IOWA AT NORTHWESTERN MARYLAND AT WISCONSIN MICHIGAN AT PENN STATE PURDUE AT RUTGERS

#### Saturday, Oct. 28

INDIANA at MARYLAND
MICHIGAN STATE at NORTHWESTERN
MINNESOTA at IOWA
NEBRASKA at PURDUE
PENN STATE at OHIO STATE
RUTGERS at MICHIGAN
WISCONSIN at ILLINOIS

# Saturday, Nov. 4

ILLINOIS at PURDUE
MARYLAND at RUTGERS
MINNESOTA at MICHIGAN
NORTHWESTERN AT HOERASKA
OHIO STATE at IOWA
PENN STATE at MICHIGAN STATE
WISCONSIN at INDIANA

# Saturday, Nov. 11

INDIANA at ILLINOIS
IOWA at WISCONSIN
MICHIGAN AT MARYLAND
MICHIGAN STATE AT OHIO STATE
NEBRASKA AT MINNESOTA
PURDUE AT NORTHWESTERN
RUTGERS AT PENN STATE

#### Saturday, Nov. 18

ILLINOIS AT OHIO STATE MARYLAND AT MICHIGAN STATE MICHIGAN AT WISCONSIN MINNESOTA AT NORTHWESTERN NEBRASKA AT PENN STATE PURDUE AT IOWA RUTGERS AT INDIANA

# Friday, Nov. 24

IOWA at NEBRASKA

# Saturday, Nov. 25

INDIANA at PURDUE
MICHIGAN STATE at RUTGERS
NORTHWESTERN at ILLINOIS
OHIO STATE at MICHIGAN
PENN STATE at MARYLAND
WISCONSIN at MINNESOTA

#### Saturday, Dec. 2

Big Ten Championship Game [2]

[1] at Arlington, Texas [2] at Indianapolis, Ind.

# OPPONENT INFORMATION

# **AKRON**

2016 Record: 5-7 Series History: Penn State, 5-0 Last Meeting: 2014; Penn State, 21-3 Football SID: Cathy Bongiovi Phone: 330-972-6106

Email: cathyb@uakron.edu Website: www.GoZips.com

Sept. 2, Beaver Stadium

### **PITTSBURGH**

Sept. 9, Beaver Stadium 2016 Record: 8-5

**Series History:** Penn State, 50-43-4 **Last Meeting:** 2016; Pittsburgh, 42-39

Football SID: E.J. Borghetti Phone: 412-648-8240

**Email:** eborghetti@athletics.pitt.edu **Website:** www.pittsburghpanthers.com

### **GEORGIA STATE**

Sept. 16, Beaver Stadium
2016 Record: 3-9
Series History: First Meeting
Last Meeting: n/a
Football SID: Allison George
Phone: 404-413-4032
Email: ageorge@gsu.edu
Website: www.GeorgiaStateSports.com

### IOWA

Sept. 23, Kinnick Stadium 2016 Record: 8-5 (6-3) Series History: Penn State, 14-12 Last Meeting: 2016; Penn State, 41-14 Football SID: Steve Roe Phone: 319-335-9425 Email: steven-roe@uiowa.edu

Website: www.Hawkeyesports.com

#### INDIANA

Sept. 30, Beaver Stadium 2016 Record: 6-7 (4-5) Series History: Penn State, 19-1 Last Meeting: 2016; Penn State, 45-31 Football SID: Jeff Keag

Phone: 812-855-6209 Email: jkeag@indiana.edu Website: www.IUHoosiers.com

# NORTHWESTERN Oct. 7, Ryan Field

2016 Record: 7-6 (5-4)
Series History: Penn State, 13-5
Last Meeting: 2015; Northwestern, 23-21
Football SID: Paul Kennedy
Phone: 847-467-2028
Email: pkennedy@northwestern.edu
Website: www.NUsports.com

### **MICHIGAN**

Oct. 21, Beaver Stadium
2016 Record: 10-3 (7-2)
Series History: Michigan, 13-7
Last Meeting: 2016; Michigan, 49-10
Football SID: David Ablauf
Phone: 734-764-6456
Email: dablauf@umich.edu

Website: www.MGoBlue.com

### OHIO STATE

Oct. 28, Ohio Stadium 2016 Record: 11-2 (8-1) Series History: Ohio State, 18-14 Last Meeting: 2016; Penn State, 24-21 Football SID: Jerry Emig

Phone: 614-688-0343 Email: emig.2@osu.edu

Website: www.0hioStateBuckeyes.com

# MICHIGAN STATE Nov. 4, Spartan Stadium

2016 Record: 3-9 (1-8)
Series History: Tied, 15-15-1
Last Meeting: 2016; Penn State, 45-12
Football SID: Ben Phlegar
Phone: 517-355-2271
Email: phlegarb@ath.msu.edu
Website: www.MSUSpartans.com

### RUTGERS

Nov. 11, Beaver Stadium 2016 Record: 2-10 (0-9) Series History: Penn State, 25-2 Last Meeting: 2016; Penn State, 39-0 Football SID: Hasim Phillips Phone: 732-445-6069

**Email:** hphillips@scarletknights.com **Website:** www.ScarletKnights.com

### NEBRASKA


Nov. 18, Beaver Stadium
2016 Record: 9-4 (6-3)
Series History: Nebraska, 9-7
Last Meeting: 2013; Nebraska, 23-20 (OT)
Football SID: Keith Mann
Phone: 402-540-0274
Email: kmann@huskers.com
Website: www Huskers.com

### MARYLAND

Nov. 25, Maryland Stadium 2016 Record: 6-7 (3-6) Series History: Penn State, 37-2-1 Last Meeting: 2016; Penn State, 38-14 Football SID: Dustin Semonavick Phone: 301-314-7065 Email: dustin@umd.edu

Website: www.UMTerps.com

# 2017-18 BOWL SCHEDULE



#### R+L Carriers New Orleans Bowl

Mercedes-Benz Superdome New Orleans, Louisiana Saturday, Dec. 16, 1 p.m. (ESPN)

#### **AutoNation Cure Bowl**

Camping World Stadium Orlando, Florida Saturday, Dec. 16, 2:30 p.m. (CBSSN)

#### Las Vegas Bowl

Sam Boyd Stadium Las Vegas, Nevada Saturday, Dec. 16, 3:30 p.m. (ABC)

# Gildan New Mexico Bowl

University Stadium Albuquerque, New Mexico Saturday, Dec. 16, 4:30 p.m. (ESPN)

#### Raycom Media Camellia Bowl

Cramton Bowl Montgomery, Alabama Saturday, Dec. 16, 8 p.m. (ESPN)

# Boca Raton Bowl

Boca Raton, Florida Tuesday, Dec. 19, 7 p.m. (ESPN)

#### Frisco Bowl

Toyota Stadium Frisco, Texas Wednesday, Dec. 20, 8 p.m. (ESPN)

### St. Petersburg Bowl

Tropicana Field St. Petersburg, Florida Thursday, Dec. 21, 8 p.m. (ESPN)

#### Popeyes Bahamas Bowl Thomas Robinson Stadium

Nassau, Bahamas Friday, Dec. 22, 12:30 p.m. (ESPN)

#### Famous Idaho Potato Bowl

Alberton's Stadium Boise, Idaho Friday, Dec. 22, 4 p.m. (ESPN)

#### Birmingham Bowl

Legion Field Birmingham, Alabama Saturday, Dec. 23, noon (ESPN)

### Lockheed Martin Armed Forces Bowl

Amon G. Carter Stadium Fort Worth, Texas Saturday, Dec. 23, 3:30 p.m. (ESPN)

#### **Dollar General Bowl**

Ladd-Peebles Stadium Mobile, Alabama Saturday, Dec. 23, 7 p.m. (ESPN)

# Hawai'i Bowl

Aloha Stadium Honolulu, Hawai'i

Sunday, Dec. 24, 8:30 p.m. (ESPN)

### **Quick Lane Bowl**

Ford Field Detroit, Michigan

Tuesday, Dec. 26, 5:15 p.m. (ESPN)

### Zaxby's Heart of Dallas Bowl

Cotton Bowl Stadium Dallas, Texas Tuesday, Dec. 26, TBA (ESPN)

#### Cactus Bowl

Chase Field Phoenix, Arizona Tuesday, Dec. 26, 9 p.m. (ESPN)

# Independence Bowl

Independence Stadium
Shreveport, Louisiana
Wednesday, Dec. 27, 1:30 p.m. (ESPN)

# New Era Pinstripe Bowl

Yankee Stadium Bronx, New York Wednesday, Dec. 27, 5:15 p.m. (ESPN)

# Foster Farms Bowl

Levi's Stadium Santa Clara, California Wednesday, Dec. 27, 8:30 p.m. (FOX)

### Texas Bowl

NRG Stadium Houston, Texas

Wednesday, Dec. 27, 9 p.m. (ESPN)

### Military Bowl presented by Northwest Grumman

Navy-Marine Corps Memorial Stadium Annapolis, Maryland Thursday, Dec. 28, 1:30 p.m. (ESPN)

# Camping World Bowl

Orlando, Florida Thursday, Dec. 28, 5:15 p.m. (ESPN)

#### San Diego County Credit Union Holiday Bowl

Qualcomm Stadium San Diego, California Thursday, Dec. 28, 9 p.m. (FS1)

# Valero Alamo Bowl

Alamodome San Antonio, Texas Thursday, Dec. 28, 9 p.m. (ESPN)

### Belk Bowl

Bank of America Stadium Charlotte, North Carolina Friday, Dec. 29, 1 p.m. (ESPN)

#### Hyundai Sun Bowl

Sun Bowl Stadium El Paso, Texas Friday, Dec. 29, 2 p.m. (CBS)

### Franklin American Mortgage Music City Bowl

Nissan Stadium Nashville, Tennessee Friday, Dec. 29, 4:30 p.m. (ESPN)

# Goodyear Cotton Bowl

AT&T Stadium Arlington, Texas

#### Friday, Dec. 29, 8:30 p.m. (ESPN)

**TaxSlayer Bowl**EverBank Field
Jacksonville, Florida
Saturday, Dec. 30, noon (ESPN)

### AutoZone Liberty Bowl

Liberty Bowl Memorial Stadium Memphis, Tennessee Saturday, Dec. 30, 12:30 p.m. (ABC)

# PlayStation Fiesta Bowl

University of Phoenix Stadium Glendale, Arizona Saturday, Dec. 30, 4 p.m. (ESPN)

# Capital One Orange Bowl

Sun Life Stadium
Miami Gardens, Florida
Saturday, Dec. 30, 8 p.m. (ESPN)

### NOVA Home Loans Arizona Bowl

Arizona Stadium Tucson, Arizona Saturday, Dec. 30, TBA (CBSSN)

#### Outback Bowl

Raymond James Stadium Tampa, Florida Monday, Jan. 1, noon (ESPN2)

# Chick-fil-A Peach Bowl

Chick-til-A Peach Bowl Mercedes-Benz Stadium Atlanta, Georgia Monday, Jan. 1, 12:30 p.m. (ESPN)

### Citrus Bowl

Camping World Stadium Orlando, Florida Monday, Jan. 1, 1 p.m. (ABC)

#### Rose Bowl Game

Playoff Semifinal Rose Bowl Pasadena, California Monday, Jan. 1, 5 p.m. (ESPN)

# Allstate Sugar Bowl

Playoff Semifinal
Mercedes-Benz Superdome
New Orleans, Louisiana
Monday, Jan. 1, 8:45 p.m. (ESPN)

#### College Football Playoff National Championship Game

Mercedes-Benz Stadium Atlanta, Georgia Monday, Jan. 8, 8 p.m (ESPN)

As of July 1, 2017





# MARCUS ALLEN

2

Safety | 6-2 | 205 Senior/Senior Upper Marlboro, Md./Dr. Henry Wise High School Major: Broadcast Journalism

- Tallied the most tackles by a Penn State safety (110) in a season since Shawn Mayer had 144 stops in 2002.
- · Had six outings with eight or more tackles in the secondary in 2016.
- Garnered All-Big Ten third team recognition from the coaches and media as a junior after an honorable mention appearance as a sophomore.
- Burst onto the scene as a true freshman with 11 tackles in his first career start against No. 13 Ohio State after a season-ending injury to senior Ryan Keiser.
- On pace to graduate in December with a degree in broadcast journalism.
- Among the 42 student-athletes on the Lott IMPACT Trophy preseason watch list for distinguished young men who represent the qualities embodied by Hall of Famer Ronnie Lott — Integrity, Maturity, Performance, Academics, Community and Tenacity.
- · One of 10 returning Nittany Lions from Maryland.
- One of three Nittany Lions to hail from Upper Marlboro, Maryland (Ellison Jordan, Tariq Castro-Fields).

#### ➤ 2016 ➤ JUNIOR SEASON

**Awards:** Selected All-Big Ten third team by the conference coaches...Earned All-Big Ten honorable mention from the media panel...Named to *Phil Steele* and *Athlon Sports* All-Big Ten third team...Selected Big Ten Co-Defensive Player of the Week on Oct. 3 for his 22-tackle effort vs. Minnesota on Oct. 1... Earned Rose Bowl Game Big Ten Player of the Week on Oct. 3 for his efforts vs. the Golden Gophers... Earned Co-Big Ten Special Teams Player of the Week for his blocked field goal attempt vs. No. 2 Ohio State (10/22), sharing with teammate Grant Haley.

Season: Started all 14 games...Posted three games with 10-plus tackles...Made a career-high 110 tackles...Is the first safety to lead the team in tackles since Shawn Mayer (144) in 2002...Tallied the most tackles by a Penn State safety in a season since Mayer's 2002 effort and are the second-most by a Nittany Lion safety since at least 1969...His 22 tackles vs. Minnesota were the most by a Penn State player since Paul Posluszny made 22 stops at Northwestern in 2005...The 22 stops are tied with Posluszny and Ron Crosby (vs. Ohio, 1974) for No. 4 on the Penn State single-game tackles list...His 22 tackles are the most by a Big Ten player since Wisconsin's Mike Taylor had 22 stops at Ohio State on Oct. 29, 2011.

**Final Rankings:** No. 16 in the Big Ten with 7.9 tackles per game...No. 3 in the Big Ten and tied for No. 30 in the FBS with two fumble recoveries...The 22-tackle effort vs. Minnesota (10/1) ranked No. 3 on the FBS single-game list in 2016 (24 - Obi Melifonwu, UConn & Rodney Butler, NMSU).

Kent State (9/3): Logged five stops...Forced and recovered a fumble at the Kent State 20 in the second quarter that led to a Saquon Barkley touchdown to give Penn State the lead for good. at Pitt (9/10): Netted eight stops - including four solo...Made a fourth-quarter tackle for loss. **Temple** (9/17): Recorded eight tackles with six solo stops...Had 1.0 tackle for loss. at Michigan (9/24): Made seven tackles...Had two pass breakups. Minnesota (10/1): Became the second FBS player to record 20-plus tackles, making a career-high 22 stops...Eight of his 22 tackles were solo stops...Made one tackle for loss, a third-quarter stop behind the line of scrimmage to force a punt that eventually led to a Trace McSorley rushing touchdown...Was the coaching staff's Defensive Player of the Week. Maryland (10/8): Totaled seven tackles...Made a solo tackle for loss on fourth-and-2 late in the third quarter to end a Maryland scoring threat...A part of a defense that allowed 11 first downs...Helped limit Maryland to 14 points - all in the first half - 170 rushing yards and 270 yards of total offense, after the Terps entered averaging 43.2 points, 300.0 rushing and 466.2 yards of total offense per game. Ohio State (10/22): Posted six tackles...Blocked his first career kick on a 45-yard field goal attempt in the fourth quarter, which was returned 60 yards by Grant Haley for the game-winning touchdown...It was Penn State's first blocked field goal since Kyle Baublitz blocked a field goal try in the four-overtime victory against Michigan in the 2013 Penn State White Out game...The block was one of two blocked kicks in the game (Cam Brown - punt) and helped Penn State block two kicks in a game for the first time since blocking two against FIU in the 2007 season opener (FG & punt)...Helped the defense hold Ohio State scoreless in two quarters for the first time since Michigan State in 2015, which was Ohio State's last loss. at Purdue (10/29): Made six tackles - five solo...Helped the defense hold Purdue to just 46 yards rushing, the second opponent held under 50 yards rushing in 2016. **lowa (11/5):** Made three tackles...Helped the defense hold lowa to just 30 yards rushing, which was 137.9 yards below the Hawkeyes' season average (167.9 ypg) entering the game...It was the fewest rushing yards allowed by Penn State since holding Massachusetts to three yards in 2014...It marked the first time Penn State held consecutive opponents to 50 yards rushing or fewer since 2007 (Notre Dame, zero yards; FIU, minus-3 yards)...It was the first time since Penn State joined the Big Ten that it held consecutive conference opponents to 50 yards or less of rushing. at Indiana (11/12): Boasted a game-high 10 stops - including five solo...Tied his career high with 1.5 tackles for loss...Recovered his second fumble of the season near the end of the first quarter...Was a part of a defense that forced a season-high five turnovers, the most since forcing five against Maryland in 2015...Penn State's five fumble recoveries were its most since recovering five versus FIU in 2007...Helped the Nittany Lion defense generate nine tackles for loss, marking the seventh time in 2016 the unit posted at least 9.0 TFL in a game. **at Rutgers (11/19):** Made one tackle...Helped hold Rutgers to just 87 yards of total offense, the fewest given up by Penn State in its Big Ten history and the fewest since 2006 vs. Temple (74)...The five first downs allowed are the fewest in B1G play in Penn State history and fewest since 2006 vs. Temple (2). **Michigan State (11/26):** Posted seven stops... Combined with Brandon Bell on a first-quarter tackle for loss...Broke up a pass late in the third quarter. **vs. Wisconsin (12/3):** Logged 11 tackles - six solo. **vs. USC (1/2):** Made nine tackles.

#### ➤ 2015 ➤ SOPHOMORE SEASON

Awards: Named All-Big Ten honorable mention by both the coaches and media.

Season: Started 12 games, missing the Army contest due to injury...Recovered his first career fumble vs. Maryland (10/24)...Forced his first career fumble at Northwestern (11/7)...Ranked second on the team with 81 tarkles

at Temple (9/5): Made three tackles. Buffalo (9/12): Had six stops. Rutgers (9/19): Had a gamebest 11 tackles...Part of a defense that held Rutgers to just three points, the fewest in a Big Ten opener since limiting Minnesota to three points in 1994...Helped hold Rutgers to 43 rushing yards, the fewest since giving up just 33 yards to Maryland in 2014. San Diego State (9/26): Made one tackle. Indiana (10/10): Recorded nine tackles, including 1.5 tackles for loss...Helped snap Indiana's string of nine games in which the Hoosiers scored 20-plus points...Part of a defense that held Indiana to 234 yards of total offense, the fewest allowed by PSU since giving up 221 at Indiana in 2014...Led a secondary that limited the Hoosiers' 155 passing yards, the fewest allowed by Penn State in a Big Ten game since allowing 68 to Indiana in 2014. at Ohio State (10/17): Made eight tackles...Logged one tackle for loss. vs. Maryland (10/24): Made his first career fumble recovery in Penn State territory on Maryland's third possession of the game...Tallied nine tackles...Recorded 1.0 sack...Helped the Nittany Lions force a season-high five turnovers. Illinois (10/31): Recorded three tackles...Added one pass breakup...Part of a defense that recorded its first Big Ten shutout since blanking Minnesota in 2009 (20-0)...Helped hold Illinois to just 167 yards (37 rushing, 130 passing), the fewest allowed since holding Minnesota to 138 yards (37 rushing, 101 passing) in 2009...As a unit, the defense forced a punt on 12 of Illinois' 15 possessions, with two ending with a turnover on downs and the other halted by an interception. at Northwestern (11/7): Recorded seven tackles...Forced his first career fumble in the first quarter. Michigan (11/21): Made a career-high 12 tackles...Had one pass breakup...Helped hold Michigan to less than 100 yards rushing, the fifth Penn State opponent that failed to reach 100 rushing yards (87 on 30 carries). at Michigan State (11/28): Made six tackles. vs. Georgia (1/2): Collected six stops, including 1.5 tackles for loss...Forced a third quarter fumble that was recovered by the Bulldogs.

#### > 2014 > TRUE FRESHMAN SEASON

**Awards:** Selected to *Athlon Sports* third-team Freshman All-American...Named to *BTN.com*, *ESPN.com* and *247Sports* Big Ten All-Freshman Team.

**Season:** Appeared in all 13 games with seven starts...Made his first career start in the double-overtime contest against No. 13 Ohio State and started the final seven games of the season...One of three true freshmen to start on defense...Was among 16 Nittany Lions to make their first career start in 2014...Was one of nine true freshmen to make their debut during the season...Tied for third on the team with 58 stops (35 solo)...Posted three pass breakups and accounted for one sack (minus-11)...Was a main cog in a defense that held 11 of 13 opponents to under 300 yards of total offense and limited nine opponents to 20 or fewer points in regulation.

UCF (8/30): Made his collegiate debut in the thrilling 26-24 season-opening win in the Croke Park Classic in Dublin, Ireland. **UMass (9/20):** Registered his first career tackle in the third guarter...Ended the game with two solo tackles. Northwestern (9/27): Made one stop on defense. at Michigan (10/11): Registered one special teams tackle. **Ohio State (10/25):** Was inserted into the starting lineup for the first time after an injury to senior Ryan Keiser in practice on Thursday, Oct. 23...Logged a season-high 11 tackles (four solo). Maryland (11/1): Equaled his season-high with 11 stops (six solo) in the one-point loss...Posted his first career sack, an 11-yard takedown of C.J. Brown midway through the fourth quarter. at Indiana (11/8): Registered six tackles (five solo), including one tackle for loss...Helped the Nittany Lions shut out the Indiana offense, as the Hoosiers scored their fewest points at home since 2006, via a defensive touchdown. **Temple (11/15):** Helped Penn State become bowl eligible with a pair of solo stops...Limited the Owls to 61 rushing yards and just eight first downs, the fewest allowed by Penn State since 2011 against Indiana State (8). at Illinois (11/22): Ranked second on the team with nine tackles (eight solo)...Helped hold the Illini to 2-of-16 on third down conversions and just 16 points. Michigan State (11/29): Registered nine tackles (four solo)...Aided a defense that held Michigan State to 298 total yards, marking the only time in 2014 the Spartans were held to less than 300 yards of total offense. Boston College (12/27): Made six stops (four solo) in the New Era Pinstripe Bowl at Yankee Stadium.

#### > HIGH SCHOOL

A three-year letterman at Dr. Henry Wise High School for head coach Dalawn Parrish...Recorded 15 tackles and two fumble recoveries in three games before having his senior season cut short due to an ankle injury...Helped the Pumas to a perfect 14-0 record and the Maryland 4A State Championship as a junior...Produced 70 tackles, three interceptions and 10 pass breakups as a junior...Logged 65 stops and broke up eight passes during his sophomore season...Was invited to participate in the Big 33 Classic and Maryland Crab Bowl following his senior season...Was rated a four-star recruit by *Scout* and *247Sports* and a three-star prospect by *ESPN* and *Rivals*...Ranked as a Top 30 prospect at safety nationally by *Scout* and *247Sports*...Was rated the No. 6 prep player in Maryland by *247Sports*.

#### > PERSONAL

Full name is Marcus Deshawn Allen...Son of Shawn and Latonya Allen...Has one brother, Shawn, and three sisters, Nadia, Mariah and Danielle...Is the godson of former Pitt and NFL standout running back Curtis Martin...Majoring in broadcast journalism...Born August 7, 1996 in Silver Spring, Maryland.

### **ALLEN'S CAREER STATISTICS**

	UT-AT	TT	FR	FC	I	PBU	SACK	TFL
2014	35-23	58	-	-	-	3	1.0-11	2.0-13
2015	43-38	81	2	1	-	2	1.0-9	5.0-19
2016	57-53	110	1	2	-	3	-	6.0-15
CAREER	135-114	249	3	3	-	8	2.0-20	13.0-47

#### > ALLEN'S CAREER HIGHS

Tackles	22; Minnesota, 10/1/16
Sacks	1.0; Twice: Last at Maryland, 10/24/15
Tackles for Loss	1.5; Three Times: Last at Indiana, 11/12/16
Forced Fumbles	1; Three Times: Last Kent State, 9/3/16
Fumble Recoveries	
Pass Breakups	2; Twice: Last at Michigan, 9/24/16
Blocked Kicks	1 (FG); Ohio State, 10/22/16



# MARK ALLEN

8

Running Back | 5-6 | 185 Senior/Junior Hyattsville, Md./DeMatha Major: Criminology

- Primed to be firmly in the running back rotation following a strong winter conditioning period and a stout set of spring practices.
- Is a member of the Athletic Director's Leadership Institute.
- · On pace to graduate in August with a degree in criminology.
- Attended DeMatha Catholic High School in Maryland, along with redshirt freshman Shane Simmons.
- Is one of 10 returning Nittany Lions from Maryland.

### ➤ 2016 ➤ SOPHOMORE SEASON

Season: Appeared in 13 games.

at Pitt (9/10): Made one carry for two yards...Caught one pass for four yards. Temple (9/17): Rushed six times for 17 yards...Had one catch for one yard. at Michigan (9/24): Had one carry. Maryland (10/8): Carried seven times for 31 yards. at Purdue (10/29): Carried the ball once, scoring on a 1-yard touchdown run in the fourth quarter. lowa (11/5): Carried five times for 30 yards. at Rutgers (11/19): Carried the ball five times for 26 yards...Caught a swing pass and went 27 yards for his second career receiving touchdown. Michigan State (11/26): Toted the ball twice for eight yards. vs. USC (1/2): Carried the ball once for no gain and caught one pass.

### > 2015 > REDSHIRT FRESHMAN SEASON

Awards: Named Academic All-Big Ten.

**Season:** Appeared in eight games with one start...Made first career start vs. Army (10/3)...Was one of seven freshmen (3 redshirt, 4 true) to start a game...Saw time on offense and special teams, including time as a punt returner...Was one of 17 redshirt freshmen to see action.

at Temple (9/5): Ran for seven yards on two rushing attempts...Returned four punts for 33 yards... Four punt returns were the most by a single Nittany Lion since Justin Brown returned five punts on Oct. 29, 2011 (vs. Illinois). Buffalo (9/12): Made one rush for two yards...Also returned one punt. Rutgers (9/19): Rushed the ball three times. San Diego State (9/26): Caught his first career pass, a 13-yard touchdown reception on a swing pass in the second quarter...Pulled in two passes in the game for 29 yards...Gained five yards on five rushes...Had a long run of six yards in the fourth quarter...Combined with Saquon Barkley to become the first Penn State running back duo to have touchdown receptions in the same game since 2006 at Minnesota (Tony Hunt & Matt Hahn). Army (10/3): Carried six times for 17 yards in his first career start. Indiana (10/10): Rushed the ball eight times for career-high 45 yards... Had a career-long 28-yard rush in the second quarter...Caught two passes for 15 yards. Illinois (10/31): Rushed twice for 23 yards...Second run of the game went for 20 yards and a touchdown.

#### ➤ 2014 ➤ TRUE FRESHMAN SEASON

Redshirt season.

#### > HIGH SCHOOL

Lettered twice at DeMatha Catholic High School for head coach Elijah Brooks...Helped the Stags to an 11-1 overall mark and a 6-0 record in the Washington Catholic Athletic Conference...After missing some games early in the season due to injury, logged nearly 300 yards rushing to help DeMatha Catholic win the 2013 WCAC Championship with a 29-28 victory over Good Counsel...Ran for 682 yards on 101 carries and caught seven passes for 79 yards as a junior...Rated a three-star recruit by ESPN, Scout and 247Sports...Ranked as a Top 40 recruit in the state of Maryland by ESPN and 247Sports.

#### > PERSONAL

Full name is Clarence Marquette Allen...Son of Clarence and Shanita Allen...Has two brothers, Maquette and Marquise, and one sister, Makayla...Majoring in criminology...Born February 10, 1996 in Washington, D.C.

#### **ALLEN'S CAREER STATISTICS**

	AttYds.	Avg.	TD	LG	RecYds.	Avg.	TD	LG
2015	27-98	3.6	1	28	4-44	11.0	1	16
2016	29-115	4.0	1	17	4-24	6.0	1	27
CAREER	56-213	3.8	2	28	8-68	8.5	2	27

#### **ALLEN'S PUNT RETURN STATISTICS**

	No.	Yds	AVG	TD	LG
2015	5	33	6.6	0	14
2016	-	-	-	-	-
CAREER	5	33	6.6	0	14

#### > ALLEN'S CAREER HIGHS

Rushing Yards Rushing Touchdowns	
Receiving Yards Receiving Touchdowns	
Punt Return Yards	4; at Temple, 9/5/15 33; Temple, 9/5/15 14 yards; Temple, 9/5/15





# TROY APKE

28

Safety | 6-1 | 200 Senior/Senior Mt. Lebanon, Pa./Mount Lebanon Major: Criminology

- Was a key contributor on the special teams units with five tackles in coverage in 2016.
- Comes from an athletic family as he is the fifth member of his immediate family to play a sport in college, joining his parents and two sisters.
- Had a career-high seven tackles in the Big Ten East-clinching win over Michigan State.
- · On pace to graduate in December with a degree in criminology.
- · One of six returnees from western Pennsylvania.

#### ➤ 2016 ➤ JUNIOR SEASON

**Season:** Appeared in all 14 games, making his second career start vs. Minnesota (10/1)...Made a career-best 28 stops...Tied for sixth on the team in special teams tackles (5).

Kent State (9/3): Recorded one tackle. at Pitt (9/10): Made a combined special teams stop (N. Scott) in the first quarter. at Michigan (9/24): Posted four tackles. Minnesota (10/1): Logged six stops. Maryland (10/8): Made two tackles. at Purdue (10/29): Had one stop. lowa (11/5): Grabbed his first career interception on the second play of the fourth quarter...Made one tackle. at Indiana (11/12): Made three stops...One stop came on kickoff coverage. at Rutgers (11/19): Made two tackles. Michigan State (11/26): Totaled a career-best seven tackles...Recovered his first career fumble late in the third quarter, which led to a Penn State touchdown two plays later.

#### ➤ 2015 ➤ SOPHOMORE SEASON

**Season:** Appeared in 13 games with one start...Started his first career game vs. Army (10/3)...Tied third on the team with eight special teams tackles (J. Dudas).

at Temple (9/5): Had one tackle on punt coverage. Buffalo (9/12): Recorded three tackles. Rutgers (9/19): Forced his first career fumble in the fourth quarter...Made one tackle. San Diego State (9/26): Saw his most extensive action on defense...Logged three tackles. Army (10/3): Made a season-high five tackles in his first collegiate start...Was a part of a defensive that limited Army to one pass attempt, the fewest by a Penn State opponent since at least 1966, and one completion, the fewest since 1976 (Ohio State)...The one completion tied for the fewest by a team in FBS in 2015 (by Georgia Southern vs. Western Michigan & by Boston College vs. Syracuse)...Helped hold Army to just 32 passing yards, the fewest against the Nittany Lions in the Big Ten era (since 1993). Indiana (10/10): Made three tackles...Helped snap Indiana's string of nine games in which the Hoosiers scored 20-plus points...Part of a defense that held Indiana to 234 yards of total offense, the fewest allowed by PSU since giving up 221 at Indiana in 2014...Led a secondary that limited the Hoosiers' 155 passing yards, the fewest allowed by Penn State in a Big Ten game since allowing 68 to Indiana in 2014. at Ohio State (10/17): Made one tackle on punt coverage. vs. Maryland (10/24): Had one tackle. Illinois (10/31): Made two tackles. Michigan (11/21): Had one pass breakup. at Michigan State (11/28): Tied a season high with five tackles. vs. Georgia (1/2): Made one tackle.

#### > 2014 > TRUE FRESHMAN SEASON

**Season:** Appeared in six games...Participated on all four special teams units and on defense...Was one of nine true freshmen to make their debut in 2014.

Maryland (11/1): Made his collegiate debut on special teams. at Indiana (11/8): Made his first career tackle on the kickoff coverage team in the third quarter. **Temple (11/15):** Saw his most extensive action, playing 27 snaps. at Illinois (11/22): Provided the key block on a fake punt that helped spring Brad Bars for a 32-yard run and a first down.

#### > HIGH SCHOOL

A three-year letterman at Mt. Lebanon High School for head coach Mike Melnyk...Recorded 40 catches for 728 yards and seven receiving touchdowns as a senior, earning first-team Class AAAA all-state and All-Southeastern Conference honors...Added 103 yards rushing and one score, along with 59 stops at safety to attain *Pittsburgh Post-Gazette* Fab 22 and *Pittsburgh Tribune-Review* Terrific 25 honors...Invited to play in the Big 33 Classic following his senior season...A record-breaking junior campaign included a Blue Devils' school record for receiving yards (1,048) and receiving touchdowns (13) in a season, all on just 45 catches...Garnered second-team Class AAAA all-state, first-team all-conference and *Pittsburgh Post-Gazette* South Fab 22 honors as a junior...Compiled 273 yards on 11 catches against Woodland Hills in 2012 for the fifth-best receiving yardage performance in PIAA history and school marks in both categories...Rated a three-star recruit by all four major recruiting services and was ranked as a Top 12 recruit in the state of Pennsylvania by *ESPN* (8th), *Rivals* (12th) and 247Sports (9th)...Was a standout for the track and field team and lettered once in basketball...Won the WPIAL 100-meter title as a senior (10.81) and finished fifth at the 2014 PIAA Class AAAA Track and Field Championships...Helped the 4x100 relay team advance to the state championships as a junior and senior.

#### > PERSONAL

Full name is Troy Stephen Apke...Son of Steven and Susan Apke...Has one older brother, Sam, and two older sisters, Chelsea and Tess...Is the fifth member of his immediate family to compete in college athletics...His father and mother both attended the University of Pittsburgh and competed in football and track and field, respectively...Chelsea played basketball at Washington & Jefferson, attaining first-team All-PAC and third-team all-region honors...Tess was a two-time All-NEC selection as a member of the Robert Morris softball program, earning first-team All-NEC accolades in 2014...Majoring in criminology...Born April 11, 1995 in Pittsburgh, Pennsylvania.

#### **APKE'S CAREER STATISTICS**

	UT-AT	TT	FR	FC	Т	PBU	SACK	TFL
2014	2-0	2	-	-	-	-	-	-
2015	14-12	26	1	-	-	1	-	-
2016	11-17	28	-	1	1	-	-	-
CAREER	27-29	56	1	1	1	1	-	-

#### > APKE'S CAREER HIGHS

Tackles	
Forced Fumbles	
Fumble Recoveries	
Interceptions	1; lowa, 11/5/16
Long Interception Return	10 yards; lowa, 11/5/16
Pass Breakups	1; Michigan, 11/21/15



# **JOE ARCANGELO**

4

Tight End | 6-4 | 247
Junior/Sophomore
Clarks Summit, Pa./Abington Heights
Major: Economics

- Joined the team as a run-on during the Spring 2017.
- Played in six games, primarily on special teams, for Bucknell in 2015.
- · Owns a 3.78 cumulative GPA following the spring semester.

#### ➤ 2015 ➤ TRUE FRESHMAN SEASON (AT BUCKNELL)

Saw time in six games, primarily on special teams...Earned a spot on the Patriot League Academic Honor Roll.

# > HIGH SCHOOL

A three-time letterwinner for head coach Joe Repshis at the Abington Heights High School...Was a team captain his senior year...Helped the Comets to the 2012 District 2 Championship with a 10-3 record... Guided Abington Heights to a runner-up finish in District 2 in 2013...Selected to all-region second team as a defensive end as a senior...Named to the Lackawanna Football Conference Coaches' All-Star second team as a tight end in 2014...Invited to the Pennsylvania East/West Game...Caught 12 passes for 203 yards as a senior...Was considered one of the top blocking tight ends in the Lackawanna Football Conference...Rated a two-star prospect by 247Sports...Rated as the No. 73 recruit in Pennsylvania by 247Sports.

#### > PERSONAL

Full name is Joseph Michael Arcangelo...Son of Karen and Michael Arcangelo...Has one brother, Matthew, and one sister, Kristen...Parents and sister attended Penn State...Hobbies include hanging with friends, reading and lifting...Born October 28, 1996 in Clarks Summit, Pennsylvania.



# **ALEX BARBIR**

90

Kicker | 5-9 | 195 Sophomore/Freshman Cumming, Ga./South Forsyth Major: Division of Undergraduate Studies

- · Will compete with Tyler Davis as the kickoff/field goal specialist.
- Cousin, Danny Barbir, plays soccer and is a member of the under-23 team for West Bromwich Albion in England.
- · One of three returning Nittany Lions from Georgia.

#### > 2016 > TRUE FRESHMAN SEASON

Redshirt season.

#### > HIGH SCHOOL

Four-year letterman for head coach Jeff Arnette at South Forsyth High School...Helped the War Eagles reach state elite eight as a senior...Converted 14-of-19 field goal attempts during junior and senior seasons...Had 125-of-140 kickoff attempts go for touchbacks during his junior and senior years...Two-time all-state selection...Three-time all-county and All-Region 6 selection...Converted on a school-record 56-yard field goal in his junior year...Played in Elite Jr. Classic and Offense-Defense All-American Bowl...Ranked as a One on One Kicking Camps five-star kicker...Rated a three-star prospect by all four major recruiting services – ESPN, Rivals, Scout and 247Sports...At kicker nationally, ranked seventh by 247Sports, No. 15 by ESPN and No. 17 by Scout...Ranked as the second-best kicker in the state of Georgia and sixth-best in the south by Scout...Also earned one letter each in track and soccer.

#### > PERSONAL

Full name is Alex Daniel Barbir...Son of Daniel and Hope Barbir...Has two brothers, Joshua and Timothy... Cousin, Danny Barbir, plays soccer and is a member of the under-23 team for West Bromwich Albion in England...Played soccer with Danny for the Lehigh Valley United...Plans on majoring in law...Born August 17, 1997 in Lawrenceville, Georgia.



Junior running back Saquon Barkley set sophomore season records for rushing yards (1,496), all-purpose yards (1,972), points (132) and rushing touchdowns (18).



# SAQUON BARKLEY

26



- Set the program record for rushing yards by a freshman (1,076) and sophomore (1,496), while ranking 12th on the career rushing yards list (2,572).
- Claimed the Big Ten Offensive Player of the Year, Big Ten Running Back of the Year and Chicago Tribune
   Silver Football for the conference's best player as sophomore.
- Became the first Penn State player to rush for 200 yards in a game since 2002.
- Combination of strength and speed with a 4.33 40-yard dash and 4.00 pro agility to go along with a 390 power clean and 600-pound squat. He was also one of just three players to squat 600 pounds in 2015.
- Has added more than 15 pounds of muscle since arriving in July 2015.
- Is one of four Mr. PA Football winners on the team (Miles Sanders, 2015; Michael Shuster, 2015; Lamont Wade, 2016).
- · Is one of 17 returning Nittany Lions from eastern of Pennsylvania.

#### > CAREER NOTES AND RECORDS

Career: Ranks 12th on Penn State's career rushing list with 2,572 yards...ls just the eighth player in Penn State history with multiple 1,000-yard seasons...Sits tied for No. 10 on the career rushing touchdowns chart (25), trailing the 26 rushing scores by Matt Suhey (1976-79) and Larry Johnson (1999-2002) for No. 9...Ranks tied for No. 12 with 10 career 100-yard games (five in 2015, five in 2016), including two 200-yard efforts...Has 80 rushes of 10 or more yards in his career (34 in 2015, 46 in 2016)...Had a streak of 14 consecutive games with at least one rush of 20 yards snapped at Rutgers (11/19), a streak that was the second-longest in college football in the last 20 years (19 - LaMichael James, Oregon (2008-10)).

Season: Finished No. 5 on Penn State's single-season rushing yardage chart with 1,496 yards in 2016... Broke the sophomore rushing record formerly held by Evan Royster (1,236; 2008) with 1,496 yards in 2016...Owns the sophomore scoring record and ranked No. 4 on the single-season scoring list with 132 points, passing Kevin Kelly's sophomore mark of 96 points (2006)...Barkley and Tyler Davis (128) became the first set of teammates to score 100 points in the same season in Penn State history...Broke the sophomore rushing touchdowns record with his 14th score of 2016 at Rutgers (11/19) in the third quarter and finished with 18 rushing scores...Became the first Nittany Lion since Zach Zwinak (12; 2013) to score 10-plus touchdowns in a season...His 22 overall touchdowns (18 rushing, 4 receiving) are No. 4 on the single-season charts...The 22 total touchdowns are the most since Larry Johnson scored 23 in 2002...His 18 rushing touchdowns tied Richie Anderson (1992) for No. 5 on Penn State's single-season charts...Finished No. 2 on Penn State's single-season all-purpose yards list with 1,927 yards in 2016, the highest total since Larry Johnson's school-record 2,655 yards in 2002...Broke Penn State's freshman (true or redshirt) season record with 1,076 rushing yards in 2015, surpassing D.J. Dozier's mark of 1,002 set in 1983...His 2015 season effort ranks 17th on the Penn State single-season rushing charts...Finished tied for first place on the Penn State true freshman season rushing touchdown (Dozier, 7) and 100yard rushing games lists (Dozier, 5)...Broke Penn State freshman (true or redshirt) season record for all-purpose yards with 1,237, surpassing the mark set by Dozier (1,191; 1983).

**Game:** Produced the fourth 300-plus all-purpose yard game in Penn State history with 306 yards against USC (1/2/17) in the 2017 Rose Bowl...Became the 15th different Penn Stater with a 200-yard rushing game vs. Maryland (10/8/16) with 202 yards, which ranks No. 24 on Penn State's single-game rushing charts...His 207 yards rushing at Purdue (10/29/16) rank No. 21 on the single-game charts and are the most since Larry Johnson's 279 yards vs. Michigan State in 2002...Twice broke the Penn State sophomore record for all-purpose yards, first with 277 (207 rushing, 70 receiving) at Purdue (10/29/16) and again vs. USC (1/2/17) in the Rose Bowl with 306 (194 rushing, 55 receiving, 54 kick return)...Tallied 30 points at Pitt (9/10/16), which is tied for No. 4 in Penn State history (fifth occasion).

# ➤ 2016 ➤ SOPHOMORE SEASON

Awards: Earned second-team All-American honors from *The Sporting News* and *College Sports Madness...*Named third-team All-American by the *Associated Press, Athlon* and *Phil Steele...*Selected to *Campus Insiders* Sophomore All-America first team...Earned All-Bowl Team honors from *Associated Press* (all-purpose), *Sports Illustrated, Athlon Sports* and *NCAA.com...*Named to the *ESPN.com* Big Ten All-Bowl Team...Shared the illustrious *Chicago Tribune* Silver Football for the Big Ten's best player with J.T. Barrett of Ohio State...Is the first Penn State running back and fourth Nittany Lion overall to win the Silver Football, joining Daryll Clark (2009), Michael Robinson (2005) and Kerry Collins (1994)...Named the Graham-George Big Ten Offensive Player of the Year and Ameche-Dayne Big Ten Running Back of the Year...Is the eighth sophomore to win Offensive Player of the Year in Big Ten history, most recently by Ohio State's Braxton Miller in 2012...Is one of 17 running backs to win Offensive Player of the Year (Melvin Gordon, WIS; Ezekiel Elliott, OSU)...Is the fourth Nittany Lion to win Big Ten Offensive Player of the Year, joining Kerry Collins (1994), Curtis Enis (1997) and Michael Robinson (2005)...Is the first Penn State player to

win Running Back of the Year (award established in 2011)...Is the first sophomore to win Running Back of the Year in Big Ten history...Unanimous All-Big Ten first team selection by the media panel...Earned All-Big Ten first team from the conference coaches...Is the first Penn State running back to earn All-Big Ten first team honors since Evan Royster in 2009...Named to the All-Big Ten first team by ESPN. com, Phil Steele and Athlon Sports...Named Pro Football Focus All-Big Ten second team...Selected to the All-ECAC Offense first team...Selected one of 18 semifinalists for the Maxwell Award and among 10 semifinalists for the Doak Walker Award...Named to the Big Ten Preseason Honor Roll...Named to the Rotary Lombardi Award Preseason Watch Lists...Named to the Dante Hall Award Watch List...Named Big Ten Offensive Player of the Week on Oct. 10 after his 200-yard rushing performance vs. Maryland... Named CBS National Player of the Week and Big Ten Offensive Player of the Week after totaling 277 all-purpose yards at Purdue (10/29)...Became Penn State's first two-time B1G Offensive Player of the Week since Daryll Clark won the award twice in 2009...Named to the Pro Football Focus National Team of the Week following his performance at Purdue (10/29)...Named Rose Bowl Game Big Ten Offensive Player of the Week after piling up 211 all-purpose yards vs. lowa (11/5)...Honored as team MVP at the annual Nittany Lion Football Banquet.

Season: Started all 14 games...Became the first Penn State player since Larry Johnson in 2002 (289 yards vs. Michigan State and 327 yards at Indiana) to post back-to-back game with 200-plus all-purpose yards, gaining 211 vs. Iowa (11/5) and 277 at Purdue (10/29)...Became the first Penn Stater with multiple 200-yard rushing games in a season since Larry Johnson (4) in 2002 when he rushed for 202 yards versus Maryland (10/8) and 207 yards at Purdue (10/29)...Six rushing touchdowns in the first three games of the season were the most by a Penn State player since Evan Royster (6) in 2008...Seven combined offensive touchdowns (6 rushing, 1 receiving) were the most by a Penn State player since Lydell Mitchell had seven to begin the 1971 season.

**Final Rankings:** Led the Big Ten and was No. 5 in the FBS in total touchdowns (22)...No. 9 nationally and No. 1 in the Big Ten in rushing touchdowns (18) and total points (132)...Paced the Big Ten and was No. 12 nationally in scoring (9.4 ppg)...No. 1 in the Big Ten and No. 21 nationally in all-purpose yards (140.86 ypg)...No. 2 in the Big Ten and No. 14 in the FBS in total rushing yards (1,496)...No. 2 in the Big Ten and No. 24 in the FBS in rushing yards per game (106.9 ypg)...No. 4 in the Big Ten and No. 58 nationally in yards per carry (5.50 ypc).

Kent State (9/3): Posted his first 100-yard game of the season and sixth for his career with 105 yards on 22 carries...Made one catch for 17 vards...Scored his first touchdown of the season on a 7-vard burst to the pylon off the right side in the second quarter...Was the coaching staff's Offensive Player of the Week. at Pitt (9/10): Accounted for 147 all-purpose yards...Carried 20 times for 85 yards and four touchdowns...Caught two passes for 45 yards and a touchdown...Returned one kickoff for 17 yards... Had rushing scores of 3, 1, 1 and 2 yards in the game...Caught a 40-yard touchdown grab in the third quarter...Accounted for 30 points in the game...The 30 points are tied for No. 4 in Penn State history (fifth occasion)...First Nittany Lion with 30 points since Ki-Jana Carter vs. Michigan State in 1994...His 30 points are the most by a Big Ten player since Melvin Gordon had 30 tallies against Bowling Green in 2014...The four rushing touchdowns are the most by a Nittany Lion since Larry Johnson had four vs. Michigan State in 2002. Temple (9/17): Carried nine times for 68 yards and one touchdown... Touchdown run covered 55 yards...Caught two passes for seven yards. at Michigan (9/24): Carried the ball 15 times for 59 yards...Made five receptions for a career-high 77 yards...The 77 receiving yards are the most for a running back since Stephfon Green had one catch for 80 yards and a touchdown against Michigan in 2008...Totaled 136 all-purpose yards...Led Penn State in rushing and receiving, the first player to do so since 2014 (Akeel Lynch; at Illinois). Minnesota (10/1): Rushed for 63 yards on 20 carries...Juked his way to a 25-yard touchdown run on the first play of overtime to help Penn State reclaim the Governor's Victory Bell...Caught one pass. Maryland (10/8): Logged his first career 200yard rushing game and became the 15th Penn Stater to eclipse the 200-yard mark with 202 yards and one touchdown on 31 carries...Scored on a 45-yard burst late in the second quarter...His 202 rushing yards were the most since Larry Johnson's 279 yards vs. Michigan State in 2002...The 202 yards rushing rank No. 24 on the single-game Penn State charts, tied with John Cappelletti (vs. Maryland; 1972)...Was the coaching staff's Offensive Player of the Week. Ohio State (10/22): Carried the ball 12 times for 99 yards...Posted three carries of 10 yards or more, including a 37-yard tote in the fourth quarter that set up Trace McSorley's 2-yard touchdown run. at Purdue (10/29): Totaled a then-Penn State sophomorerecord 277 all-purpose yards (207 rushing, 70 receiving), which ranks No. 15 all-time at Penn State...The 207 yards rushing is a career high...His 207 rushing yards marked his second 200-yard rushing effort of the year and the first time since 2002 a Penn Stater posted multiple 200-yard rushing games in a single season (4; Larry Johnson)...Posted seven rushes of 10 yards or more, including a career-long 81-yard touchdown run in the fourth quarter...The 81-yard run is the ninth-longest rush in school history and eighth-longest touchdown rush in the Penn State record books...Caught three passes for 70 yards... Was the coaching staff's Offensive Player of the Week. Iowa (11/5): Carried the ball 18 times for 167 yards and one touchdown...Caught one pass for 44 yards and a touchdown...Accumulated 211 total yards in the game, making him the first Penn State player with back-to-back games of 200-plus total yards since Larry Johnson in 2002...Hauled in a 44-yard touchdown catch in the fourth quarter, a careerlong reception and the longest TD catch by a running back since Evan Royster in 2009 (49 yards; vs. Syracuse)...Broke a 57-yard touchdown run in the second quarter, his longest career scoring rush at Beaver Stadium...Was the coaching staff's Offensive Player of the Week. at Indiana (11/12): Carried the ball a career-high 33 times for 58 yards and two scores...Scored both touchdowns in the fourth quarter, coming on runs of 4 and 2 yards...Caught two passes for 34 yards, including a long of 32. at Rutgers (11/19): Toted the ball 16 times for 92 yards and one touchdown...His third-quarter rushing score of 1-yard came following a Penn State blocked punt...Caught two passes for 25 yards. **Michigan State (11/26):** Carried 12 times for 14 yards...Caught two passes for 11 yards...Did not play in the fourth quarter. **vs. Wisconsin (12/3):** Totaled 103 all-purpose yards...Rushed 19 times for 83 yards and one touchdown...Scored on 1-yard plunge in the third quarter to knot the game at 28-28...Caught two passes for 20 yards...Hauled in an 18-yard touchdown grab for the go-ahead score early in the fourth quarter. **vs. USC (1/2):** Set the Penn State sophomore record and ranks No. 3 all-time on the single-game charts with 306 all-purpose yards - marking just the fourth game in Penn State history of 300-plus all-purpose yards...Totaled three touchdowns in the game...Rushed for a Penn State bowl-record 194 yards and two touchdowns on 25 attempts...His 79-yard rushing score in the third quarter is the second-longest offensive scoring play in Penn State bowl history, behind Ki-Jana Carter's 83-yard rushing TD in the 1995 Rose Bowl...Had a 24-yard touchdown run in the second quarter...Caught five passes for 55 yards and one score...Hauled in an over-the-shoulder touchdown pass near the end of the third quarter...Returned two kickoffs for 57 yards.

#### ➤ 2015 ➤ TRUE FRESHMAN SEASON

Awards: Named second-team All-Big Ten by both the coaches and media...Named to Football Writers Association of America (FWAA), Sporting News and USA Today's Freshman All-America team...Earned ESPN.com True Freshman All-America honors...Selected BTN.com Big Ten Freshman of the Year and earned BTN.com All-Freshman Team laurels...Named Athlon Sports Big Ten Offensive Freshman of the Year...Selected as the ECAC Rookie of the Year...Garnered second-team All-Big Ten honors from the Associated Press and Athlon Sports...Earned ESPN.com Big Ten All-Freshman team accolades...Named Sports on Earth's Best Offensive Freshman...Selected as Big Ten Co-Freshman of the Week (Sept. 14) after his performance against Buffalo...Claimed second-straight Big Ten Co-Freshman of the Week (Sept. 21) honor after his effort versus Rutgers...Four-time ECAC Freshman of the Week selection (9/22, 10/20, 11/3. 11/10).

**Final Rankings:** Ranked 34th in the FBS and fourth in the Big Ten in yards per carry (5.9 ypc)...Ranked 34th in the NCAA and third in the conference with 97.8 rushing yards per game, which was skewed by having just one carry in the season opener vs. Temple and missing nearly three quarters in the San Diego State game...Ranked second in the nation among true freshmen running backs with 1,076 yards... Ranked 64th nationally and fifth in the Big Ten in all-purpose yards per game (112.45)...Ranked 11th in the FBS and No. 1 in the Big Ten in rushes of 20 or more yards (16)...Tied for 24th in the FBS and second in the conference in rushes of 30 or more yards (6).

Season: Appeared in 11 games with six starts, missing two games due to injury...Made his first career start at Maryland (10/24)...Was one of seven freshmen (3 redshirt, 4 true) to start a game...Was one of five true freshmen to see action...Had five 100-yard rushing performances...Had 34 rushes of 10 or more yards with season-long runs of 56 yards at Ohio State and vs. Michigan...Logged runs of 54 and 40 yards against Rutgers...Had 310 yards in back-to-back games against Buffalo and Rutgers, which was the highest total by a true freshman RB in a two-game span since D.J. Dozier had 359 in 1983 (vs. Rutgers and Alabama)...Is only the second true freshman to have back-to-back 100-yard games, joining Dozier, who had four consecutive 100-yard games in 1983...Is the first PSU RB to have back-to-back games (Buffalo & Rutgers) with a 100-yard rushing quarter since Larry Johnson in 2002 against Indiana and Michigan State.

at Temple (9/5): Rushed one time for one yard. Buffalo (9/12): Rushed 12 times for a team-best 115 yards and his first career touchdown...Carried the ball eight times for 101 yards in the fourth quarter...Became the first true freshman to rush for more than 100 yards in a game since Silas Redd had 131 yards on 11 carries and one touchdown against Northwestern in 2010...Scored his first career touchdown on a 9-yard scamper in the fourth quarter...Had a 33-yard burst on Penn State's first play of the fourth quarter...Teamed with Brandon Polk to become the first true freshmen duo to score touchdowns in the same game since Justin King and Derrick Williams both had touchdown receptions in 2005 at Northwestern...Named Big Ten Co-Freshman of the Week. **Rutgers (9/19):** Ran for a team-best 195 yards and two touchdowns...His 195 rushing yards were the most by a Penn State true freshman since Eric McCoo had 206 against Michigan State in 1998...Had 119 yards rushing on seven carries in the fourth quarter...Teamed with Akeel Lynch (120 yards) to mark the first Big Ten Conference game that Penn State had two 100-yard rushers since Evan Royster (134) and Silas Redd (131) topped the mark vs. Northwestern in 2010...Was a part of a backfield that rushed for 330 yards, the most by Penn State since the Nittany Lions ran for 338 at Illinois in 2009...Became the first Penn State back to rush for more than 100 in a guarter in back-to-back games since Larry Johnson in 2002...Selected as Big Ten Co-Freshman of the Week. **San Diego State (9/26):** Caught his first career pass, a 22-yard touchdown reception on a screen pass to open the scoring in the first quarter...Was the first Penn State player to have a touchdown on his first career reception since Jesse James (Navy; 2012)...His receiving touchdown was the first by a PSU running back since Bill Belton (Akron; 2014)...Gained 62 yards on eight rushes...Played the first quarter and just one series in the second quarter before leaving the game with an injury... Paired with Mark Allen to become the first Penn State running back duo to have touchdown receptions in the same game since 2006 at Minnesota (Tony Hunt & Matt Hahn). at Ohio State (10/17): Rushed for 194 yards on 26 carries...Posted a season-long 56-yard rush in the fourth quarter...Posted his third 100-yard rushing game of the season to tie him for second on the Penn State true freshman list with Eric McCoo and Curtis Enis...His 194 rushing yards rank third on the true freshman rushing list, behind his 195 yards vs. Rutgers and McCoo's 206 yards vs. Michigan State in 1998...Was just the second player to rush for more than 175 yards at Ohio Stadium since 2000 (Indiana's Tevin Coleman; 2014). vs. Maryland

(10/24): Made his first career start...Gained 65 yards on 20 carries...Scored his fourth rushing TD of the season in the first quarter — a 6-yard scamper. Illinois (10/31): Ran the ball 20 times for 84 yards, including a long of 13 yards...Caught three passes for 58 yards...Scored on a 7-yard touchdown run early in the fourth quarter, hurdling two defenders to get into the end zone. at Northwestern (11/7): Posted his fourth 100-yard rushing game of the season with 120 yards on 25 carries...Scored two rushing touchdowns...Had 50 receiving yards on a career-high six catches...Led the team with 170 all-purpose yards. Michigan (11/21): Rushed for 68 yards on 15 carries...Tied a season-long with a 56-yard run in the first quarter...Caught two passes for 19 yards. at Michigan State (11/28): Broke the Penn State freshman (true or redshirt) rushing record with his fifth 100-yard rushing effort of the season...Gained 103 yards on 17 carries...Caught three passes for minus-one yard...Broke D.J. Dozier's freshman season rushing record with his performance. vs. Georgia (1/2): Carried the ball 17 times for 69 yards...Caught five passes for 13 yards...Ranked second on the team with 82 all-purpose yards.

#### > HIGH SCHOOL

Three-year letterman and team captain his senior year at Whitehall High School for head coach Brian Gilbert...First-team all-state (AAAA) by *Pennsylvania Football News.*..Selected as 2014 Mr. PA Football for Class AAA/AAAA...Participated in The Opening, held on Nike's campus in summer 2014...Played in Offense-Defense Bowl...Rushed for 1,856 yards, 8.6 yards per carry and recorded 31 total touchdowns his senior year...Had three interceptions and five tackles for loss as a senior...Two-time All-Lehigh Valley Conference selection...Helped lead Whitehall to league titles as a sophomore and junior...Rushed for 1,506 yards and recorded 27 touchdowns as a junior...Tallied 284 rushing yards and five total scores as a sophomore...Rated a four-star prospect by 247Sports, ESPN, Rivals and Scout...Ranked as the ninth-best running back in the nation and the top prospect in Pennsylvania by 247Sports...Rated by Scout among the top five prospects in the state...Lettered in basketball and track...Won the gold medal in the eastern Pennsylvania Conference boys 100 meters.

#### > PERSONAL

Full name is Saquon Barkley...Son of Alibay Barkley and Tonya Johnson...Has two brothers, Rashard Johnson and Ali Barkley, and two sisters, Shaquona and Aliyah Barkley...Father participated in boxing in college...Brother, Rashard, played football and wrestled...Great uncle is former WBC middleweight champion Iran Barkley...Hobbies include working out, hanging out with friends and reading...Majoring in journalism...Born February 7, 1997 in Bronx, New York.

### BARKLEY'S CAREER STATISTICS

	AttYds.	Avg.	TD	LG	RecYds.	Avg.	TD	LG
2015	182-1,076	5.9	7	56	20-161	8.1	1	32
2016	272-1,496	5.5	18	81	28-402	14.4	4	44
CAREER	454-2,572	5.7	25	81	48-563	11.7	5	44

### BARKLEY'S KICKOFF RETURN STATISTICS

	No.	Yds	AVG	TD	LG
2015	-	-	-	-	-
2016	3	74	24.7	0	33
CAREER	3	74	24.7	0	33

RAR	KIFVS	CARFFR	HIGHS

Rushing Attempts	33; at Indiana, 11/12/16
Rushing Yards	207; at Purdue, 10/29/16
Rushing Touchdowns	4; at Pitt, 9/10/16
Longest Rush	81 yards; at Purdue, 10/29/16
Receptions	6; at Northwestern, 11/7/15
Receiving Yards	77; at Michigan, 9/24/16
Receiving Touchdowns	1; Four Times: Last vs. USC, 1/2/17
Longest Reception	44 yards; lowa, 11/5/16
Kick Returns	2; vs. USC, 1/2/17
Kick Return Yards	57; vs. USC, 1/2/17
Long Kick Return	33 yards; vs. USC, 1/2/17
All-Purpose Yards	306; vs. USC, 1/2/17

# **RYAN BATES**

52



Offensive Line | 6-4 | 310 Junior/Sophomore Warrington, Pa./Archbishop Wood Major: Labor & Employment Relations

- · One of two offensive linemen to start every game last season (Brian Gaia).
- Attended Archbishop Wood High School in suburban Philadelphia, alongside linebacker Jake Cooper.
- Serving as the secretary for Penn State's Uplifting Athletes, helping the chapter raise more than \$1.2 million for kidney cancer treatment and research since the first Penn State Lift for Life was held in 2003.
- One of 17 returnees from eastern Pennsylvania and one of 11 returning Nittany Lions from the greater Philadelphia area.

#### > 2016 > REDSHIRT FRESHMAN SEASON

**Awards:** Selected as a Freshman All-American by the Football Writers Association of American and *USA Today...* Named honorable mention *Campus Insiders* Freshman All-America...Named to the *ESPN.com* Big Ten All-Bowl Team...Named to the *BTN.com* and *ESPN.com* All-Big Ten Freshman Teams...Named to the *Pro Football Focus* Big Ten Team of the Week following his performance vs. lowa (11/5).

**Season:** Started all 14 games...One of 18 first-time starters in 2016...One of 27 freshmen (22 redshirt, 5 true) to appear in 2016...One of two offensive linemen to start all 14 games (Brian Gaia)...Started games at left guard and left tackle.

**Kent State (9/3):** Made his first career start in his first career game...Helped pave the way for Saguon Barkley's 105-yard rushing effort and protected Trace McSorley, who posted his first career 200-yard passing game. at Pitt (9/10): Part of an offensive line that cleared the way for Saquon Barkley's four rushing touchdowns...Blocked for Trace McSorley's 332 passing yards, which ranks tied for No. 16 in Penn State single-game history. **Temple (9/17):** Part of a line that didn't allow a sack...Paved the way for three rushing touchdowns...Protected Trace McSorley in his third career 200-yard passing effort. at Michigan (9/24): Helped Saguon Barkley move into the top-30 on the career rushing list...Protected Trace McSorley, who threw a touchdown pass in his fifth straight game. Minnesota (10/1): Helped Penn State to 471 yards of total offense, the most since racking up an identical total vs. Rutgers in 2015...Protected Trace McSorley to the tune of 408 yards of total offense (335 passing, 73 rushing), the third-highest total in school history...Opened up the left side on Saquon Barkley's game-winning 25-yard touchdown run in overtime. Maryland (10/8): Paved the way for 372 total rushing yards, the third-highest total for a Penn State team in Big Ten play and fourth-most in any game for Penn State in the last 20 years...Guided the offense to 524 total yards, the most since 2014 vs. UCF (511) and the most in Big Ten play since 2012 vs. Indiana (546). Ohio State (10/22): Cleared the way for Saquon Barkley's 99 rushing yards. at Purdue (10/29): Helped Penn State gain more than 500 total yards, ending the game with 511...Blocked for Saguon Barkley's 207 rushing yards and Trace McSorley's 228 yards passing...Had a key downfield block that helped spring Barkley on his 81-yard touchdown run... Helped Penn State score eight offensive touchdowns in the game...Integral part of Penn State scoring 62 points, its most points since scoring 66 vs. Coastal Carolina in 2006 and the most in a Big Ten game since tallying 63 vs. Illinois in 2005. lowa (11/5): Blocked for a 167-yard rushing effort by Saquon Barkley and a 240-yard passing night for Trace McSorley...Helped Penn State to 599 yards of total offense, the most since recording 661 yards at Rutgers (1995) and the highest total offense output by Penn State against a Big Ten team since 653 yards against Michigan State (1994)...Overall, Penn State rushed for 359 yards... His efforts enabled the Nittany Lions to go 7-of-14 on third down and the offense did not have a single three-and-out in the game. at Indiana (11/12): Helped protect Trace McSorley during his 332-yard passing game...Started at left guard before moving to left tackle after Paris Palmer left the game. at Rutgers (11/19): Helped Penn State pile up its eighth game of 400-plus yards and fourth game in 2016 with at least 500 yards...Protected Trace McSorley to the tune of 210 yards passing. Michigan State (11/26): Instrumental in Penn State gaining 463 yards of total offense...Helped Trace McSorley pile up 389 yards of total offense, the fifth-most in program history...McSorley threw for 376 yards - the sixthhighest total in school history - with four touchdown passes and rushed for 13 yards. vs. Wisconsin (12/3): Helped Penn State score 38 points, the most scored by a Wisconsin opponent since 2014 (Ohio State; 59)...Protected quarterback Trace McSorley, who threw for 384 yards, which ranks No. 4 in Penn State history and broke the Big Ten Championship Game passing record...Also gave McSorley time to connect on a Big Ten Championship Game-record four passing touchdowns...Paved the way for Saquon Barkley's 83 yards rushing, which enabled him to break Evan Royster's Penn State sophomore rushing record. vs. USC (1/2): Helped Penn State become the first team in Rose Bowl history with a 175-yard rusher and receiver in a game (Chris Godwin; 187 receiving yards and Saquon Barkley; 194 rushing yards)...Barkley and Godwin broke the Penn State bowl records for rushing yards and receiving yards in a bowl game, respectively...Penn State's 465 yards of total offense are fourth in the school's bowl history and the most since the 1996 Outback Bowl (487)...Protected Trace McSorley to the tune of 254 yards, including a Penn State bowl-record-tying four touchdown passes.

#### ➤ 2015 ➤ TRUE FRESHMAN SEASON

Redshirt season.

#### > HIGH SCHOOL

Three-year letterman and a senior team captain at Archbishop Wood High School with fellow Nittany Lion Jake Cooper for head coach Steve Devlin...Won back-to-back PIAA Class AAA state titles in 2013 and 2014 with a combined record of 28-2...2014 *Pennsylvania Football News* Lineman of the Year... First-team All-Philadelphia Catholic League in 2013 and 2014...Played in Under Armour All-American Game at Tropicana Field in St. Petersburg, Florida...Rated four-star prospect by *247Sports*, *ESPN*, *Rivals* and *Scout*...Ranked 13th-best offensive tackle in the nation and 129th overall prospect by *ESPN*...Rated among top five prospects in Pennsylvania by *247Sports*, *ESPN* and *Rivals*.

#### > PERSONAL

Full name is Ryan William Bates...Son of Norman Bates and Theresa Strocen-Bates...Has one sister, Anna...Enjoys playing basketball...Majoring in labor & employment relations...Born February 14, 1997 in Langhorne, Pennsylvania.



# SAEED BLACKNALL

13

Wide Receiver | 6-3 | 208 Senior/Senior Manalapan, N.J./Manalapan Maior: Telecommunications

- Poised to be a leader in the wide receiver room with the departure of Chris Godwin.
- Tallied six catches of 20 or more yards in 2016, including 40- and 70-yard touchdown catches in the Big Ten Championship Game.
- Presented the 2016 Red Worrell Award for the offensive player who has best demonstrated exemplary conduct, loyalty, interest, attitude and improvement during spring practice.
- Clocked as the team's fifth-fastest 40-yard dash during winter testing (4.39).
- On pace to graduate in December with a degree in telecommunications.
- $\bullet \quad \text{Interned with Penn State football video production department during the summer.} \\$
- Is one of 12 returning Nittany Lions hailing from New Jersey.

### ➤ 2016 ➤ JUNIOR SEASON

Awards: Named Academic All-Big Ten for the second time in his career.

**Season:** Appeared in nine games with seven starts...Owned six catches of 20-plus yards in 2016... Posted career highs with 15 receptions, 347 yards and three touchdown catches.

Kent State (9/3): Made two catches for 24 yards...Had a 21-yard grab on the left sideline on the first play of Penn State's third scoring drive of the game. Ohio State (10/22): Made a great back-shoulder catch for 37 yards to set up first-and-goal at the OSU 2-yard line, which led to a Trace McSorley 2-yard touchdown scamper. at Purdue (10/29): Caught one pass for 42 yards...His 42-yard reception came on the first play of a drive that eventually ended in a 29-yard field goal by Tyler Davis. lowa (11/5): Made his lone catch in the first quarter, a 19-yard touchdown grab to open the scoring. at Indiana (11/12): Caught a 43-yard pass from Trace McSorley near the end of the third quarter to set up Penn State's third score of the game. Michigan State (11/26): Had three catches for 29 yards...Converted a second-andlong with a 16-yard catch on Penn State's first touchdown drive of the game...Made an 8-yard grab on third-and-3 during Penn State's opening drive of the second half, a drive it scored the go-ahead touchdown on. vs. Wisconsin (12/3): Posted career highs in catches (6), receiving yards (155) and touchdown catches (2)...All six of his catches gained at least 10 yards...Hauled in a 40-yard touchdown pass for his first score of the game late in the second quarter...Had a career-long 70-yard catch-and-run for a touchdown on the first play of Penn State's first second half possession...The 70-yard reception is the third-longest passing play in Big Ten Championship Game history...His 155 receiving yards are a Big Ten Championship Game record, surpassing Ohio State's Devin Smith's 137 yards in 2014...Was the coaching staff's Offensive Co-Player of the Week with Trace McSorley.

#### ➤ 2015 ➤ SOPHOMORE SEASON

Awards: Named Academic All-Big Ten for the first time in his career.

Season: Appeared in 13 games with three starts.

San Diego State (9/26): Collected his first career 100-yard receiving game with a career-high 101 yards on four grabs...Had a career-long 46-yard reception in the second quarter to help set up the Joey Julius 24-yard field goal. Army (10/3): Made his second career start. vs. Maryland (10/24): Caught one pass for 38 yards...Reception was a part of a two-play, 75-yard touchdown drive, in the second quarter that was capped by a 37-yard touchdown reception by Chris Godwin. Michigan (11/21): Only catch was a 25-yard touchdown reception in the second quarter for his second career TD reception...His first two career touchdown catches came in White Out games. at Michigan State (11/28): Made a season-long 59-yard catch in the third quarter that led to Penn State's second touchdown of the game... Totaled 77 yards on his one reception, recovering his own fumble for 18 yards on his 59-yard catch. vs. Georgia (1/2): Made one catch for seven yards.

#### > 2014 > TRUE FRESHMAN SEASON

**Awards:** Earned Dean's List accolades in the 2015 spring semester.

**Season:** Appeared in all 13 games with one start during his true freshman season...One of nine true freshmen to make their debut in 2014 and was among seven true freshmen to start a game...Made 11 catches for 112 yards and one touchdown during his first season on the field.

**UCF** (8/30): Made his collegiate debut in the Croke Park Classic in Dublin, Ireland. **UMass** (9/20): Collected his first career reception, a 12-yard grab in the third quarter that set up Penn State's final score in the 48-7 win...Ended the game with two catches for 21 yards. **Northwestern** (9/27): Added a 5-yard reception. **at Michigan** (10/11): Made his first career start. **Ohio State** (11/25): Hauled in four passes for 34 yards, including an acrobatic 24-yard touchdown grab in the fourth quarter to cut the Buckeyes' lead to 17-14. **at Indiana** (11/8): Made one catch. **Michigan State** (11/29): Tallied one reception. **Boston College** (12/27): Registered one catch for 15 yards.

#### > HIGH SCHOOL

Lettered four times at wide receiver for Manalapan High School and head coach Ed Gurrerri...One of the top prospects in New Jersey, helped the Braves to a combined 32-5 record during his final three seasons and compiled nearly 2,000 receiving yards and 35 touchdowns...Two-time first-team all-state selection, while earning first-team all-region, all-district and All-Shore Conference honors his last three years... Selected to play in the Semper Fidelis All-American game and the USA U-19 All-American Game...Caught 52 passes for 707 yards and 15 TDs as a senior...Added nine rushes for 65 yards and one touchdown and received team MVP honors...Piled up 1,359 all-purpose yards as a junior and accounted for 16 TDs... Caught 40 passes for 743 yards, had 10 carries for 114 yards and returned kicks for 502 yards...Added 200 receiving yards and three scores during his sophomore season, also seeing action at running back and safety...Rated a four-star recruit by all four major recruiting services and was ranked among the top 150 recruits nationally by ESPN, Scout and 247Sports...Rated a Top 5 recruit in the state of New Jersey by ESPN (3rd), Rivals (4th) and 247Sports (3rd) and was among the top 25 nationally at the wide receiver position...Lettered three times in track and field.

#### > PERSONAL

Full name is Saeed Raashad Blacknall...Son of Chris and Lynda Blacknall...Has one younger brother, Symir...Enjoys listening to music, working with DJ programs to mix songs and strength conditioning... Former Nittany Lion safety Lee Rubin is a family friend...Majoring in telecommunications...Born March 17, 1996 in Long Branch, New Jersey.

#### **BLACKNALL'S CAREER STATISTICS**

	AttYds.	Avg.	TD	LG	RecYds.	Avg.	TD	LG
2014	1-(-1)	(-1.0)	-	(-1)	11-112	10.2	1	24
2015	-	-	-	-	8-248	31.0	1	59
2016	-	-	-	-	15-347	23.1	3	70
CAREER	1-(-1)	(-1.0)	-	(-1)	34-707	20.8	5	70

$\rightarrow$	RI I	JUK NA	2'11	CAREER	HICHC

Receptions	6; vs. Wisconsin, 12/3/16
	2; vs. Wisconsin, 12/3/16
3	70 yards; vs. Wisconsin, 12/3/16
	1; vs. Boston College, 12/27/14
Rushing Yards	1; vs. Boston College, 12/27/14



# **WILL BLAIR**

Safety | 5-11 | 219 Sophomore/Freshman Lancaster, Pa./Hempfield Major: Division of Undergraduate Studies

- Joined the team as a run-on in August 2016.
- Multi-sport athlete in high school, playing football, lacrosse and basketball.
- Earned all-conference accolades in high school in both football and lacrosse.
- One of 18 returning Nittany Lions from eastern Pennsylvania.

#### ➤ 2016 ➤ TRUE FRESHMAN SEASON

Redshirt season.

#### > HIGH SCHOOL

Three-year letterman and 2015 team captain at Hempfield High School for head coach Ron Zeiber... Was a two-time team MVP...Named all-conference first team on both offense and defense for three seasons...Selected Class AAAA All-State by the Pennsylvania football writers as a running back in 2015... Garnered Lancaster-Lebanon League Section One Back of the Year after rushing for 1,792 yards and 23 touchdowns as a senior...Grabbed 10 receptions for 102 yards and a touchdown as a senior...Had 90 tackles and an interception on defense in 2015...Selected to the Lancaster-Lebanon League All-Star game...Recorded 540 rushing yards and seven touchdowns on offense to go along with 85 tackles, six forced fumbles and three fumble recoveries in his junior season...Had 737 rushing yards, 376 receiving yards and 10 total touchdowns (8 rushing, 2 receiving) as a sophomore...Lettered four times in lacrosse and twice in basketball...Captured first team all-league accolades in lacrosse as a junior and second team honors as a senior.

#### > PERSONAL

Full name is William White Blair...Son of Christine and Steven Blair...Has two brothers, Jack and Patrick... Brother, Jack, graduated from Penn State...Plans to major in business...Would like to work in the front office of an NFL team...Born November 20, 1997 in Lancaster, Pennsylvania.



Senior Saeed Blacknall had career highs in receptions (15), yards (347) and touchdowns (3) in 2016. He broke the Big Ten Championship game record with 155 receiving yards in the title tilt. His 70-yard touchdown reception against the Badgers is the third-longest in Big Ten Championship game history.

# MANNY BOWEN

Linebacker | 6-1 | 226 Junior/Junior Barnegat, N.J./Barnegat Major: Media Studies

- Continued to grow his role in the linebacking corps, starting 12 of 13 games last season.
- Had six games with six or more tackles in 2016.
- · Has gained nearly seven pounds of muscle since coming on campus in June 2015.
- One of 12 returning Nittany Lions from New Jersey.

#### ➤ 2016 ➤ SOPHOMORE SEASON

Awards: Named Academic All-Big Ten.

Season: Appeared in 13 games with 12 starts...One of 18 first-time starters in 2016...Made his first career start at Pitt (9/10).

Kent State (9/3): Totaled one tackle...Added his first career pass breakup. at Pitt (9/10): Made his first career start...Collected five tackles, all solo...Posted his first career solo tackle for loss in the first quarter. Temple (9/17): Notched three tackles...Logged his first career sack with a takedown of Phillip Walker in the second quarter...Had one pass breakup...A part of a front seven that limited Temple to just 38 rushing yards, the fewest since holding Illinois to 37 yards on the ground in 2015. at Michigan (9/24): Totaled seven tackles, including a stop behind the line of scrimmage on Michigan's first offensive play of the game. Minnesota (10/1): Contributed seven tackles (five solo)...Made a career-best 2.0 tackles for loss, including a fourth-quarter takedown behind the line on third down to force a Minnesota field goal. Maryland (10/8): Made his first career start at middle linebacker...Totaled five stops...A part of a defense that allowed 11 first downs...Helped limit Maryland to 14 points - all in the first half - 170 rushing yards and 270 yards of total offense, after the Terps entered averaging 43.2 points, 300.0 rushing and 466.2 yards of total offense per game. Ohio State (10/22): Notched his first double-digit tackle effort with 12 stops...Added one tackle for loss and one guarterback hurry...Helped the defense hold Ohio State scoreless in two quarters for the first time since Michigan State in 2015, which was Ohio State's last loss...Helped the defense to a season-high 11.0 tackles for loss, the most TFLs since posting 11.0 vs. Maryland in 2015...The 11.0 tackles for loss were the most yielded by the Buckeyes since giving up 11.0 vs. Alabama (2015). at Purdue (10/29): Totaled six tackles - five solo...Helped the defense hold Purdue to just 46 yards rushing, the second opponent held under 50 yards rushing in 2016. lowa (11/5): Made four tackles...Helped the defense hold lowa to just 30 yards rushing, which was 137.9 yards below the Hawkeyes' season average (167.9 ypg) entering the game...It was the fewest rushing yards allowed by Penn State since holding Massachusetts to three yards in 2014...It marked the first time Penn State held consecutive opponents to 46 yards rushing or fewer since 2007 (Notre Dame, zero yards; FIU, minus-3 yards)...It was the first time since Penn State joined the Big Ten that it held consecutive conference opponents to 50 yards or less of rushing. at Indiana (11/12): Made a pair of stops...Had a second-guarter tackle for loss. at Rutgers (11/19): Had one assisted tackle...Helped hold Rutgers to just 87 yards of total offense, the fewest given up by Penn State in its Big Ten history and the fewest since 2006 vs. Temple (74)...The five first downs allowed are the fewest in B1G play in Penn State history and fewest since 2006 vs. Temple (2). Michigan State (11/26): Logged nine tackles...Sacked Tyler O'Conner for a loss of nine yards in the second quarter. vs. Wisconsin (12/3): Totaled six tackles... Combined with Malik Golden on a second-quarter tackle for loss.

### ➤ 2015 ➤ TRUE FRESHMAN SEASON

Awards: Selected as ECAC FBS Rookie of the Week (Oct. 4)...Earned Dean's List accolades in the 2015

Season: Appeared in 13 games...Was one of five true freshmen to see action...Led the team with 13 special teams tackles, including a team-best eight on kickoff coverage.

Rutgers (9/19): Recorded two tackles for his first career stats...Notched half-tackle for loss. Army (10/3): Made his first career fumble recovery in the second quarter, which led to a Penn State field goal...Recorded a season-high six tackles, five being solo...Was a part of a defensive that limited Army to one pass attempt, the fewest by a Penn State opponent since at least 1966, and one completion, the fewest since 1976 (Ohio State)...The one completion tied for the fewest by a team in FBS in 2015 (by Georgia Southern vs. Western Michigan & by Boston College vs. Syracuse)...The one pass attempt was the fewest by an FBS team in 2015...Helped hold Army to just 32 passing yards, the fewest against the Nittany Lions in the Big Ten era (since 1993)...Was the coaching staff's Special Teams Player of the Week. Indiana (10/10): Made one tackle. at Ohio State (10/17): Made one tackle on punt coverage. vs. Maryland (10/24): Registered two tackles. Illinois (10/31): Had one tackle. at Northwestern (11/7): Made two tackles. at Michigan State (11/28): Forced his first career fumble in the fourth guarter...Recorded three tackles.

#### > HIGH SCHOOL

Played at Barnegat High School for Rob Davis...Recorded 51 tackles, including 10 TFL, in 2014...Also contributed on offense with 204 yards rushing, 313 yards receiving and five total touchdowns...Rated a four-star prospect by all four major recruiting services: 247Sports, ESPN, Rivals and Scout...Scout ranked him among the top 10 prospects in New Jersey...Rated as the 14th-best linebacker in the class by ESPN.

#### > PERSONAL

Full name is Richard Emmanuel Bowen...Son of Richard Bowen and Monica Clarke...Has two brothers, Buddy and Josh, and two sisters, Livi and Niessa...Majoring in media studies...Born November 21, 1996 in Lakewood, New Jersey.

#### **BOWEN'S CAREER STATISTICS**

	UT-AT	TT	FR	FC	ı	PBU	SACK	TFL
2015	12-6	18	1	1	-	-	-	0.5-2
2016	35-33	68	-	-	-	2	2.0-16	8.5-30
CAREER	47-39	86	1	1	-	2	2.0-16	9.0-32

#### **DOWEN'S CAREER HIGHS**

Tackles	12; Ohio State, 10/22/16
Sacks	1.0; Twice: Last Michigan State, 11/26/16
Tackles for Loss	2.0; Minnesota, 10/1/16
Fumble Recoveries	1; Army, 10/3/15
	1; Twice: Last Temple, 9/17/16



# **NICK BOWERS**

83

Tight End | 6-4 | 268 Junior/Sophomore Kittanning, Pa./Kittanning Major: Labor & Employment Relations

- Is primed to add depth to the tight end position after missing the 2016 season due to injury.
- Has added nearly 14 pounds of muscle to his frame since he arrived on campus.
- Is a third-generation collegiate football player, joining his grandfather (Wilbur; Duquesne) and father (Brad; Edinboro).
- Made an appearance on SportsCenter's "Top 10" in 2016 with his dunk jumping over teammate Tyler Shoop.
- Among six returning Nittany Lions from western Pennsylvania.

### > 2016 > REDSHIRT FRESHMAN SEASON

Missed the season due to injury.

#### ➤ 2015 ➤ TRUE FRESHMAN SEASON

Redshirt season.

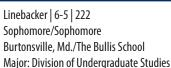
### > HIGH SCHOOL

Four-year letterman at Kittanning High School for head coach Frank Fabian...Team captain senior year... First-team all-state (AA) by Pennsylvania Football News...All-Allegheny Conference selection for offense (2013 and 2014) and defense (2013)... Tallied 32 receptions, 503 yards and nine touchdowns as a senior... Had 54 receptions for a school-record 856 yards and eight touchdowns as a junior...Also rushed for 407 yards and seven scores in 2013, leading the Wildcats to a 9-1 record and their first undefeated regularseason since 1976...Rated a three-star prospect by 247Sports, ESPN, Rivals and Scout...Ranked among the top 25 tight ends in the nation by ESPN (14th) and 247Sports (18th)...Also lettered in basketball and track and field...Owns the school record in the shot put.

#### > PERSONAL

Full name is Nicholas Lee Bowers...Son of Brad and Kathy Bowers...Has one sister, Ali...Father, Brad, grandfather, Wilbur, and uncle, Curt, played football in college...Grandfather, Lee Rettig, played basketball in college...Two cousins attended Penn State...Hobbies include comic books, fishing and hunting...Majoring in labor and employment relations...Wants to work in the environmental field after college...Born May 26, 1996 in Kittanning, Pennsylvania.

# **CAM BROWN**



Called into action as a true freshman after injuries decimated the linebacking corps.

- Played high school football with tight end Jonathan Holland.
- Led the linebacking corps in winter workouts in the 40-yard dash (4.69).
- Had 10 tackles at Michigan, marking the most stops for a true freshman linebacker since Khairi Fortt notched 11 tackles vs. Illinois in 2010.
- One of 10 returning Nittany Lions from Maryland.

#### ➤ 2016 ➤ TRUE FRESHMAN SEASON

Awards: Selected to the BTN.com and ESPN.com All-Big Ten Freshman Team.

Season: Appeared in 12 games with two starts...Ranked No. 5 on the team in special teams tackles (6)...Made his first collegiate start vs. Minnesota (10/1)...One of 18 first-time starters in 2016...One of 27 freshmen (22 redshirt, 5 true) to appear in 2016.

at Pitt (9/10): Made his first collegiate appearance...Notched his first tackle on defense in the third quarter. Temple (9/17): Appeared mostly on special teams...Played three defensive snaps. at Michigan (9/24): Made 10 tackles - four solo...His 10 stops are the most for a true freshman linebacker since Khairi Fortt notched 11 tackles vs. Illinois in 2010...Last true freshman with double-digit tackles was Marcus Allen (10, vs. Ohio State) in 2014...Posted his first career tackle for loss in the third quarter. Minnesota (10/1): Ranked second on the team with nine tackles - six solo. Ohio State (10/22): Blocked his first career kick, a fourth-guarter punt that led to a 34-yard Tyler Davis field goal...The block was one of two blocked kicks in the game (Marcus Allen - FG) and helped Penn State block two kicks in a game for the first time since blocking two against FIU in the 2007 season opener (FG & punt). at Purdue (10/29): Made three stops...Was the coaching staff's Special Teams Player of the Week. lowa (11/5): Logged three stops, including two on kickoff coverage. at Rutgers (11/19): Made three assisted tackles, including a combined sack of Gio Rescigno in the fourth quarter...One stop came on kickoff coverage... Aided the Nittany Lions in compiling nine tackles for loss, the eighth time in 2016 they recorded at least 9.0 stops behind the line of scrimmage. vs. USC (1/2): Made four tackles.

### > HIGH SCHOOL

Three-year letterman for head coach Pat Cilento at The Bullis School...Three-time team captain...Played with Nittany Lion tight end Jonathan Holland...Helped lead the Bulldogs to back-to-back Interstate Athletic Conference titles in 2014 and 2015...Played in the 2016 Semper Fidelis All-American Bowl... Was selected as the Maryland MVP in the Big 33 Game...Recorded 260 tackles in three seasons...Named all-conference first team as a junior...Had an interception and caught 16 receptions for 350 yards and six touchdowns as a senior...Rated a four-star prospect by 247Sports, ESPN and Scout, and three stars by Rivals...Ranked in ESPN300 at 240th overall, 26th in the region, eighth in the state of Maryland and No. 13 at outside linebacker...Ranked as the second-best outside linebacker in Maryland and the East by Scout, as well as, No. 263 overall and No. 15 at position...Ranked No. 22 at position and No. 10 in Maryland by 247Sports...Ranked No. 28 at position and No. 13 in Maryland by Rivals...Also a member of the track and field team.

### > PERSONAL

Full name is Cameron Courtney Brown...Son of Desmond Brown and Susan Giscombe...Has two brothers, D. Greyson and Brandon, and two sisters, Simone and Candice...Cousin, Andre Davis, was a wide receiver at Virginia Tech and for nine seasons in the NFL...Hobbies include watching movies and playing basketball...Considering finance or kinesiology as majors...Born April 1, 1998 in Silver Spring, Maryland.

### **BROWN'S CAREER STATISTICS**

	UT-AT	TT	FR	FC	I	PBU	SACK	TFL
2016	14-19	33	-	-	-	-	0.5-1	1.5-2
CAREER	14-19	33	-	-	-	-	0.5-1	1.5-2

#### > BROWN'S CAREER HIGHS

Tackles	10; at Michigan, 9/24/16
Sacks	0.5; at Rutgers, 11/19/16
Tackles for Loss	
Blocked Kicks	1 (punt); Ohio State, 10/22/16



# TORRENCE BROWN

19

Defensive End | 6-3 | 254 Senior/Junior Tuscaloosa, Ala./Tuscaloosa Academy Major: Recreation, Parks & Tourism Management

- Made four starts and is primed to challenge for a permanent starting position with Garrett Sickels and Evan Schwan moving on to the NFL.
- · Was a multi-sport athlete in high school, lettering in football and basketball.
- Helped his high school to the basketball state championship and was named AISA Player of the Year as a senior.
- Added more than 10 pounds of muscle to his frame.
- Is among a trio of returnees from Alabama, which includes fellow defensive lineman Parker Cothren
  and cornerback Christian Campbell.

#### ➤ 2016 ➤ SOPHOMORE SEASON

**Season:** Appeared in all 14 games with four starts...One of 18 first-time starters in 2016...Made his first collegiate start vs. Temple (9/17).

Final Rankings: No. 3 in the Big Ten and tied for No. 30 in the FBS with two fumble recoveries.

Kent State (9/3): Combined on three tackles. at Pitt (9/10): Collected a career-high six stops...Tied a career-best 2.0 tackles for loss with a pair of solo TFLs in the third quarter...Forced his first career fumble in the fourth quarter that led to a Tyler Davis field goal. **Temple (9/17):** Made four tackles...Forced his second fumble of the season in the fourth quarter...Had 1.0 tackle for loss, which included combining with Robert Windsor on a fourth-quarter sack...A part of a front seven that limited Temple to just 38 rushing yards, the fewest since holding Illinois to 37 yards on the ground in 2015. at Michigan (9/24): Notched three stops...Made 1.0 tackle for loss for five yards in the first quarter. Minnesota (10/1): Made one tackle. Maryland (10/8): Made one tackle...Recovered Koa Farmer's forced fumble in the second quarter for his second career fumble recovery. **Ohio State (10/22):** Made three stops, including combining with Jason Cabinda on a tackle for loss in the second quarter...Helped the defense hold Ohio State scoreless in two quarters for the first time since Michigan State in 2015, which was Ohio State's last loss...Helped the defense to a season-high 11.0 tackles for loss, the most TFLs since posting 11.0 vs. Maryland in 2015...The 11.0 tackles for loss were the most yielded by the Buckeyes since giving up 11.0 vs. Alabama (2015). at Purdue (10/29): Made three stops...Helped the defense hold Purdue to just 46 yards rushing, the second opponent held under 50 yards rushing in 2016. at Indiana (11/12): Scored his first career touchdown on a fourth-quarter fumble recovery, returning it nine yards for the final score of the game for Penn State... Was a part of a defense that forced a season-high five turnovers, the most since forcing five against Maryland in 2015...Penn State's five fumble recoveries were its most since recovering five versus FIU in 2007. at Rutgers (11/19): Had two tackles...Posted a tackle for loss in the fourth quarter, a stop of RU running back Justin Goodwin for a 1-yard loss...Aided the Nittany Lions in compiling nine tackles for loss, the eighth time in 2016 they recorded at least 9.0 stops behind the line of scrimmage. Michigan State (11/26): Made two stops...Combined with Jason Cabinda on a third-quarter tackle for loss. vs. Wisconsin (12/3): Made three tackles...Forced a first quarter fumble. vs. USC (1/2): Totaled two tackles.

### ➤ 2015 ➤ REDSHIRT FRESHMAN SEASON

Season: Appeared in 13 games...Was one of 17 redshirt freshmen to see action.

at Temple (9/5): Recovered his first career fumble in the second quarter. Rutgers (9/19): Made two tackles...Logged his first career TFL and sack...Made 1.0 TFL, which included combining with Antoine White for a sack in the fourth quarter. Army (10/3): Made a season-best four tackles...Recorded 1.0 tackle for loss. Illinois (10/31): Made three tackles...Had 2.0 tackles for loss. Michigan (11/21): Recorded two tackles...Collected 1.0 sack for a loss of three yards...Logged 1.5 tackles for loss...Helped Penn State record at least one sack in its 33rd consecutive games, the Nittany Lions' longest streak since sacks became an official statistic in 2000, including 11 consecutive games with multiple sacks...Helped hold Michigan to less than 100 yards rushing, the fifth Penn State opponent that failed to reach 100 rushing yards (87 on 30 carries).

#### > 2014 > TRUE FRESHMAN SEASON

Redshirt season.

#### > HIGH SCHOOL

A four-year letterman at Tuscaloosa Academy for head coach Robert Johnson...Played defensive end, linebacker, running back and tight end...Was a two-time team MVP, attaining the honor as a sophomore and senior...Was selected team captain as a senior...Recorded 105 tackles, with three sacks, during his senior season...Earned first-team all-state honors in 2013...Ran for 746 yards and nine touchdowns and caught three touchdown passes during his final prep season...Helped Tuscaloosa Academy get off to a strong start during his junior season en route to winning the 2012 Alabama Independent School Association (AISA) Class 3A State Championship...Suffered a knee injury in the third game of his junior campaign...As a sophomore, Brown scored 12 touchdowns on offense and added 110 tackles and two fumble recoveries on defense...Helped the Knights post a 9-2 record as a sophomore...Was selected to play in the AISA All-Star Game and the NUC All-American Senior game...Rated a three-star recruit by ESPN, Rivals and 247Sports...Ranked among the top 50 prospects in Alabama by ESPN and 247Sports...
Also lettered in basketball, helping the Knights to the 2013-14 AISA State Championship...Was named the AISA Player of the Year in basketball following his senior season.

#### > PERSONAL

Full name is Torrence Curtis Brown...Son of Joel and April Brown...Has one younger sister, LeJasmyne... Enjoys strength conditioning, listening to music and spending time with his family and friends... Majoring in recreation, parks and tourism management...Born April 29, 1996 in Tuscaloosa, Alabama.

### **BROWN'S CAREER STATISTICS**

	UT-AT	TT	FR	FC	Т	PBU	SACK	TFL
2015	5-6	11	-	1	-	-	1.5-4	5.5-14
2016	16-17	33	3	2	-	-	0.5-4	6.0-18
CAREER	21-23	44	3	3	-	-	2.0-8	11.5-32

#### > BROWN'S CAREER HIGHS

Tackles	
Sacks	1.0; Michigan, 11/21/15
	2.0; Twice: Last at Pitt, 9/10/16
Forced Fumbles	1; Twice: Last Temple, 9/17/16
	1: Three Times: Last at Indiana. 11/12/16

Note: Has one career touchdown - a 9-yard fumble recovery for a score at Indiana (11/12/16).



# RYAN BUCHHOLZ

d.

Defensive End | 6-6 | 273 Junior/Sophomore Malvern, Pa./Great Valley Major: Media Studies

- Looking to compete for time at defensive end after the Garrett Sickels and Evan Schwan moved on to the NFL.
- Is the third member of his immediate family to play collegiate football, joining brothers, Carl, who played fullback at Maryland and Erik, who played guard at James Madison.
- One of 18 returnees from eastern Pennsylvania and one of 11 returning Nittany Lions from the Philadelphia area.

### > 2016 > REDSHIRT FRESHMAN SEASON

Awards: Named Academic All-Big Ten.

Season: Appeared in 13 games...One of 27 freshmen (22 redshirt, 5 true) to appear in 2016.

Kent State (9/3): Made two tackles, including his first career sack...Combined with Brandon Bell for his first career stop in the first quarter...Sacked Kent State quarterback Mylik Mitchell to end KSU's final drive of the game for a loss of seven yards...Penn State's seven sacks were the most since logging seven at Northwestern in 2011. at Pitt (9/10): Made two stops - both solo. Temple (9/17): Had one tackle... Combined with Parker Cothren on a second-quarter tackle for loss...A part of a front seven that limited Temple to just 38 rushing yards, the fewest since holding Illinois to 37 yards on the ground in 2015. at Michigan (9/24): Made one tackle. Maryland (10/8): Made two assisted tackles. Ohio State (10/22): Made a career-high three tackles, including two solo. at Purdue (10/29): Took down Purdue quarterback David Blough on the first play of the fourth quarter for his second career sack, his lone stop of the game. lowa (11/5): Made one tackle, a solo sack of C.J. Beathard for a loss of seven yards in the fourth quarter. at Indiana (11/12): Made two tackles. Michigan State (11/29): Dropped running back LJ Scott for a loss of five yards for his only tackle of the game in the first quarter.



#### ➤ 2015 ➤ TRUE FRESHMAN SEASON

Redshirt season.

#### > HIGH SCHOOL

Three-year letterman and two-year team captain at Great Valley High School for head coach Dan Ellis... First-team all-state (AAA) by *Pennsylvania Football News...MaxPreps* Medium School All-American and All-Southeastern Pennsylvania in 2014...Recorded 28 tackles for loss, 10 sacks and four forced fumbles in 2014, while leading Great Valley to a 12-2 record, a district title and the PIAA Class AAA quarterfinals... Selected to play in the 2015 Big 33 Classic...Rated a four-star prospect by *Rivals* and a three-star player by *247Sports*, *ESPN* and *Scout*...Ranked as the 15th-best defensive end in the nation and the seventh-best player in Pennsylvania by *247Sports* and *Scout* ranked among the top 15 prospects in the state... Lettered four years in basketball, helping lead Great Valley to the PIAA Class AAAA quarterfinals in 2013.

#### > PERSONAL

Full name is Ryan Peter Buchholz...Son of Larry and Rebecca Buchholz...Has two brothers, Carl and Erik, and one sister, Hannah...Carl wrestled at Rutgers and Maryland and played football his senior year at Maryland...Erik played football at James Madison...Cousin, Dan, played football at Duquesne...Majoring in media studies...Born April 8, 1997 in West Chester, Pennsylvania.

#### **BUCHHOLZ'S CAREER STATISTICS**

	UT-AT	TT	FR	FC	ı	PBU	SACK	TFL
2016	10-6	16	-	-	-	-	3.0-20	4.5-26
Career	10-6	16		-	-		3.0-20	4.5-26

#### > BUCHHOLZ'S CAREER HIGHS

Tackles	3; Ohio State, 10/22/16
Sacks	1.0; Three Times: Last Iowa, 11/5/16
Tackles for Loss	1.0; Four Times: Last Michigan State, 11/26/16



# JABARI BUTLER

20

Cornerback | 5-11 | 181 Junior/Junior Potomac, Md./Bishop Gorman (Nev.)/Abilene Christian University Major: Telecommunications

- Transferred from Abilene Christian University in January 2017 and will have to sit out the 2017 season due to NCAA transfer rules.
- Named Southland Freshman of the Year and first-team all-conference as a freshman at Albilene Christian in 2015.
- Ran the fastest 40-yard dash (4.34) among cornerbacks during winter conditioning.

# > 2016 > SOPHOMORE SEASON (AT ABELIENE-CHRISTIAN)

Awards: Selected preseason All-Southland Conference first team.

**Season:** Saw time in six games with two starts.

at Air Force (9/3): Had four solo tackles. Northern Colorado (9/10): Made five stops and recovered a fumble. at Houston Baptist (9/17): Registered two tackles. at Stephen F. Austin (9/24): Tallied on tackle and had pass breakup. Central Arkansas (10/1): Made one stop. Lamar (10/8): Had one tackle.

### > 2015 > TRUE FRESHMAN SEASON (AT ABELIENE-CHRISTIAN)

**Awards:** Selected Southland Conference Freshman of the Year...Named first-team All-Southland Conference...Tabbed Southland Conference Defensive Player of the Week (Nov. 2, 2015) after collecting two interceptions, two pass breakups and three tackles against McNeese State...Finished sixth in the voting for FCS National Freshman of the Year.

**Season:** Led the team with six interceptions and 114 interception return yards...Had 40 tackles on the season to finish fifth on the team...Registered a team-best nine pass breakups...Appeared in 11 games, starting the final 10 games of the season.

Houston Baptist (9/19): Had three tackles...Grabbed two interceptions and returned them for 56 yards. Stephen F. Austin (9/26): Registered three solo tackles. at Central Arkansas (10/3): Accounted for two stops. at Lamar (10/10): Made three solo tackles...Pulled in one interception. Sam Houston State (10/17): Made six stops, including five solo. at Incarnate World (10/25): Had three tackles...Nabbed an interception. McNeese State (10/31): Recorded two interceptions with 61 return yards...Had three solo tackles and two pass breakups en route to winning Southland Defensive Player of the Week. at Northwestern State (11/7): Tallied a career-high nine tackles...Recovered a fumble and returned it 21 yards. Southeastern Louisiana (11/14): Registered five tackles. at Northern Colorado (11/21): Had three stops.

#### > HIGH SCHOOL

A two-time letterwinner for head coach Tony Sanchez at the Bishop Gorman High School in Las Vegas, Nevada...Also played one season at Churchill High School in Potomac, Maryland...Was a two-time Nevada State Champion and 2014 *USA Today* National Champion with Bishop Gorman...Guided the Gaels to the Nevada State Championship and a National Championship in 2014 with a perfect 15-0 record... Helped Bishop Gorman to a 13-2 record and a Nevada State Championship in 2013...Selected first-team All-City by the Las Vegas Sun as a senior...Earned All-District honors as a junior and a senior...Had three interceptions, 11 pass breakups and 31 tackles as a senior...Recorded four interceptions, 10 pass breakups and 36 tackles as a junior...Rated a three-star prospect *ESPN* and *Rivals* and a two-star recruit by *Scout*... Rated as the 11th-ranked player in Nevada by *ESPN*...Ranked No. 7 in the state of Nevada by *Rivals*...Ran track for four years in high school... Set the 100-meter record at Bishop Gorman as a sophomore (10.85)... Set the Churchill 100-meter record (10.65)...Named team MVP at Churchill High School.

#### > PERSONAL

Full name is Jabari Jamaal Joseph Butler...Son of Yvette and Duane Butler...Has one brother, Khari, and one sister, Aliyah...Father played football and ran track and field at Long Beach State University... Hobbies include watching movies, reading, traveling and playing video games...Majoring in telecommunications...Born April 12, 1997.



# **JASON CABINDA**

40

Linebacker | 6-1 | 234 Senior/Senior Flemington, N.J./Hunterdon Central Maior: Economics

- Earned third-team All-Big Ten honors from the coaches in 2016 after an honorable mention appearance as a sophomore.
- Led the linebacker unit in winter conditioning in the pro agility (4.15), vertical jump (34"), broad jump (10'6"), power clean (370) and squat (520).
- Spent summer of 2016 interning in the Penn State Customer Relations office.
- Serving as the co-president for Penn State's Uplifting Athletes, helping the chapter raise more than \$1.2 million for kidney cancer treatment and research since the first Penn State Lift for Life was held in 2003.
- On pace to graduate in December with a degree in economics.
- Among the 42 student-athletes on the Lott IMPACT Trophy preseason watch list for distinguished young men who represent the qualities embodied by Hall of Famer Ronnie Lott – Integrity, Maturity, Performance, Academics, Community and Tenacity.
- · Is among 12 returnees from the state of New Jersey.

#### **> 2016 > JUNIOR SEASON**

**Awards:** Named All-Big Ten third team by the conference coaches...Selected All-Big Ten honorable mention by the media panel...Selected to the Bednarik Award, Butkus Award and Lott IMPACT Trophy Preseason Watch Lists...Awarded a Helmet Sticker by *ESPN*'s "College Football Final" following 13-tackle effort vs. Ohio State (10/22)...Named to the *Pro Football Focus* Big Ten Team of the Week after his showing at Rutgers (11/19).

**Season:** Started nine games...Posted eight-or-more tackles in eight of the nine games he played in 2016...Logged eight-or-more stops in 11 of his last 13 games dating back to 2015.

**Kent State (9/3):** Made a team-high 11 tackles for his fourth career double-digit tackle game. **Ohio State (10/22):** Returned after missing five games to make 13 tackles, including a career-high-tying 2.0 tackles for loss...His fourth-quarter takedown of J.T. Barrett for a loss of 13 yards to force fourth-and-23 on the Buckeyes final drive...Broke up one pass...Helped the defense hold Ohio State scoreless in two quarters for the first time since Michigan State in 2015, which was Ohio State's last loss...Helped the defense to a season-high 11.0 tackles for loss, the most TFLs since posting 11.0 vs. Maryland in 2015...The 11.0 tackles for loss were the most yielded by the Buckeyes since giving up 11.0 vs. Alabama (2015)...The 6.0 sacks given up by Ohio State are the most since yielding 7.0 against Virginia Tech (2014). **at Purdue (10/29):** Boasted a game-high nine tackles - six solo...Helped the defense hold

Purdue to just 46 yards rushing, the second opponent held under 50 yards rushing in 2016. **lowa** (11/5): Posted nine tackles...Made a leaping stop of C.J. Beathard to end lowa's opening drive on a fourth-and-1 attempt, combining with Brandon Bell on the stop...Helped the defense hold lowa to just 30 yards rushing, which was 137.9 yards below the Hawkeyes' season average (167.9 ypg) entering the game...It was the fewest rushing yards allowed by Penn State since holding UMass to three yards in 2014...It marked the first time Penn State held consecutive opponents to 46 yards rushing or fewer since 2007 (Notre Dame, zero yards; FIU, minus-3 yards)...It was the first time since Penn State joined the Big Ten that it held consecutive conference opponents to 50 yards or less of rushing. **at Indiana** (11/12): Totaled nine tackles, including eight solo...Had a solo tackle for loss in the third quarter. **at Rutgers** (11/19): Had three solo stops and a career-high two pass breakups...Helped hold Rutgers to just 87 yards of total offense, the fewest given up by Penn State in its Big Ten history and the fewest since 2006 vs. Temple (2). **Michigan State** (11/26): Totaled eight stops...Combined with Torrence Brown on a third-quarter tackle for loss. **vs. Wisconsin** (12/3): Logged eight tackles. **vs. USC** (1/2): Logged a game-high 11 tackles, including seven solo.

#### ➤ 2015 ➤ SOPHOMORE SEASON

**Awards:** Named honorable-mention All-Big Ten by both the coaches and media...Selected as an ECAC first-team All-Star.

Final Rankings: Led the team and ranked 15th in the Big Ten with 7.7 tackles per game.

Season: Started all 13 games...Started at the mike and will linebacker spots...Had three 10-plus tackle efforts in 2015.

at Temple (9/5): Ranked second on the team with seven tackles...Recorded one pass breakup. Buffalo (9/12): Started in the mike linebacker spot...Recorded six tackles...Had one pass breakup. Rutgers (9/19): Recorded six tackles, including 0.5 tackle for loss...Also broke up one pass...Part of a defense that held Rutgers to just three points, the fewest in a Big Ten opener since limiting Minnesota to three points in 1994...Helped hold Rutgers to 43 rushing yards, the fewest since giving up just 33 yards to Maryland in 2014. San Diego State (9/26): Recorded four tackles, including a half-tackle for loss. Army (10/3): Made a career-high 14 tackles...Recorded his first career sack and forced fumble on the same play in the first quarter...Notched 2.0 sacks total in the game for a loss of 33 yards...Sacked Army quarterback A.J. Schurr on fourth-and-5 on the Black Knights final drive of the game to seal the victory... Was a part of a defensive that limited Army to one pass attempt, the fewest by a Penn State opponent since at least 1966, and one completion, the fewest since 1976 (Ohio State)...The one completion tied for the fewest by a team in FBS in 2015 (by Georgia Southern vs. Western Michigan & by Boston College vs. Syracuse)... Helped hold Army to just 32 passing yards, the fewest against the Nittany Lions in the Big Ten era (since 1993)...Was the coaching staff's Defensive Player of the Week. Indiana (10/10): Tied for the team lead with nine tackles...Added one pass breakup...Helped snap Indiana's string of nine games in which the Hoosiers scored 20-plus points...Part of a defense that held Indiana to 234 yards of total offense, the fewest allowed by PSU since giving up 221 at Indiana in 2014...Played a major role in limiting IU to just 79 rushing yards, the second-straight B1G opponent with less than 80 yards rushing vs. Penn State. at Ohio State (10/17): Recorded five tackles. vs. Maryland (10/24): Notched 10 tackles for his second career 10-plus tackle game...Also had one quarterback hurry. Illinois (10/31): Recorded a team-high seven tackles...Part of a defense that recorded its first Big Ten shutout since blanking Minnesota in 2009 (20-0)...Helped hold Illinois to just 167 yards (37 rushing, 130 passing), the fewest allowed since holding Minnesota to 138 yards (37 rushing, 101 passing) in 2009...As a unit, the defense forced a punt on 12 of Illinois' 15 possessions, with two ending with a turnover on downs and the other halted by an interception. at Northwestern (11/7): Grabbed his first career interception in the third quarter... Recorded three tackles...Had a half-sack. Michigan (11/21): Recorded eight tackles...Helped hold Michigan to less than 100 yards rushing, the fifth Penn State opponent that failed to reach 100 rushing yards (87 on 30 carries). at Michigan State (11/28): Led all players with 13 tackles. vs. Georgia (1/2): Piled up eight tackles - three solo...Made 1.5 tackles for loss, including a combined stop behind the line with Garrett Sickels on fourth-and-2 in the fourth quarter to give Penn State the ball with a chance to tie the game with under two minutes remaining.

# > 2014 > TRUE FRESHMAN SEASON

Awards: Named honorable-mention Big Ten All-Freshman Team by BTN.com.

**Season:** Appeared in nine games with one start...Made his first career start at Illinois...One of three true freshmen to start on defense...Was among 16 Nittany Lions to make their first career start in 2014...Was one of nine true freshmen to make their debut during the season...Made 17 tackles (seven solo) and logged 0.5 tackle for loss (minus-1)...Was a main cog in a defense that held 11 of 13 opponents to under 300 yards of total offense and limited nine opponents to 20 or fewer points in regulation.

Northwestern (9/27): Made his debut and ranked second on the team with eight tackles (three solo). Maryland (11/1): Totaled two tackles...Helped the defense hold Maryland to 194 yards of total offense, the fewest total yards allowed against a Big Ten opponent since Minnesota (138) in 2009. at Indiana (11/8): Made one stop. at Illinois (11/22): Made his first career start...Posted five stops...Logged first career tackle for loss late in the third quarter...Was part of a defense that limited the Illini to just 68 rushing yards and 2-of-16 on third down conversions. Boston College (12/27): Closed the season with one tackle.

#### > HIGH SCHOOL

A three-year letterman and starter at linebacker and running back for head coach Matthew Perotti at Hunterdon Central High School...Named team captain as a senior...Is the school record-holder with 50 career touchdowns from his running back position...Named first-team all-metro, the MSG Varsity Tri-State Player of the Year and second-team all-state as a running back and linebacker during his senior season...Missed four games during his senior season due to appendicitis, but still racked up 1,258 yards and 17 touchdowns in eight games...Led the Red Devils to the NJSIAA Group IV State Championship in 2013...As a junior, gained 1,793 rushing yards and scored 24 touchdowns...Tallied 687 yards and seven scores as a sophomore...Was a three-time all-county, all-area, All-West Jersey and All-Skyland Conference selection...Was invited to play in the Chesapeake Bowl and the North-South Offense/ Defense all-star games...Named a three-star prospect by all four major recruiting services and was a Top 100 national recruit as a multi-position player...Also earned three letters in basketball...Attained all-area and all-county honors in basketball...Was a three-year member of the Honor Roll and earned the school's Bradshaw Award for academic and athletic success.

#### > PERSONAL

Full name is Jason W. Cabinda...Son of De-Gaulle and Natalie Cabinda...Has older twin sisters, Linda and Loretta...Enjoys playing basketball, finding new music and watching *ESPN's* "30 for 30" documentary series...Majoring in economics...Interested in a career in investment banking...Born March 17, 1996 in Buena Park. California.

#### CABINDA'S CAREER STATISTICS

	UT-AT	TT	FR	FC	Т	PB	SACK	TFL
2014	7-10	17	-	-	-	-	-	0.5-1
2015	39-61	100	1	-	1	5	2.5-33	5.5-37
2016	36-45	81	-	-	-	3	1.0-13	4.0-20
CAREER	82-116	198	1	-	1	8	3.5-46	10.0-58

### > CABINDA'S CAREER HIGHS

Tackles	14; Army, 10/3/15
Sacks	2.0; Army, 10/3/15
Tackles for Loss	2.0; Twice: Last Ohio State, 10/22/16
Forced Fumbles	1; Army, 10/3/15
Interceptions	1; at Northwestern, 11/7/15
Pass Breakups	2; at Rutgers, 11/19/16



The leader of the Nittany Lion defense, senior linebacker Jason Cabinda finished third on the team with 81 tackles, despite missing five games due to injury.





# CHRISTIAN CAMPBELL

Cornerback | 6-1 | 191 Senior/Senior Phenix City, Ala./Central Major: Journalism

- · Will compete for time in the cornerback slot.
- · Had a career-high 32 tackles in 12 appearances last season.
- Put in work in the weight room in the off-season, gaining 12 pounds of muscle and losing 3.0 percent body fat
- · Led the team with a 39" vertical and 11'6" broad jump during winter workouts.
- One of three returnees from Alabama, which includes defensive linemen Torrence Brown and Parker Cothren

#### ➤ 2016 ➤ JUNIOR SEASON

**Season:** Appeared in 12 games with two starts...Made his first start of the season and second of his career vs. Temple (9/17).

Kent State (9/3): Recorded three stops...Notched a tackle for loss in the third quarter on a wide receiver screen. at Pitt (9/10): Had two tackles, both solo...Had Penn State's only pass breakup. Temple (9/17): Had two tackles. at Michigan (9/24): Totaled two tackles...Had one pass breakup. Minnesota (10/1): Made three tackles in the first half, before leaving the game midway through the second quarter. at Purdue (10/29): Made three tackles...Pulled in his second career interception in the fourth quarter to set up Penn State's final score of the game. Iowa (11/5): Logged two solo hits. at Indiana (11/12): Had one tackle...Posted a career-high two pass breakups...Recovered his first career fumble on a muffed punt at the IU 6-yard line in the second quarter, which led to a Penn State touchdown. at Rutgers (11/19): Totaled three stops. Michigan State (11/29): Made two tackles... Added a pass breakup in the fourth quarter. vs. Wisconsin (12/3): Collected a pair of stops. vs. USC (1/2): Totaled a career-high six tackles - including three on kickoff coverage...Had one pass breakup.

#### ➤ 2015 ➤ SOPHOMORE SEASON

**Season:** Appeared in eight games, missing the last five games due to injury...Tied for fifth on the team with seven special teams tackles (V. Walker).

at Temple (9/5): Logged three tackles. **Buffalo** (9/12): Posted three stops...Recorded one pass breakup. **San Diego State** (9/26): Made two tackles. **Indiana** (10/10): Made a career-high five tackles...Added one pass breakup. at **Ohio State** (10/17): Made two tackles...Registered his second career tackle for loss in the fourth quarter...The 10.0 tackles for loss were the most surrendered by Ohio State in 2015. vs. **Maryland** (10/24): Made one tackle.

### > 2014 > TRUE FRESHMAN SEASON

Season: Appeared in 10 games with one start...Made his debut against Rutgers on special teams...One of three true freshmen to start on defense...Was among 16 Nittany Lions to make their first career start in 2014...Was one of nine true freshmen to make their debut during the season...Saw time on special teams and on defense...Recorded 10 tackles (nine solo), one interception and two pass breakups.

at Rutgers (9/13): Made his collegiate debut...Posted his first career tackle on the final kickoff of the game. UMass (9/20): Logged one stop, a fourth-quarter tackle on UMass' final drive. Northwestern (9/27): Recorded a pair of tackles. Maryland (11/1): Made one tackle on special teams. at Indiana (11/8): Registered his first career tackle for loss with a second-quarter stop for a 1-yard loss. Temple (11/15): Made his first start...Collected his first career interception in the third quarter to help Penn State become bowl eligible...Notched a season-high three tackles and added a pass breakup...Helped hold Temple to eight first downs on the day, the fewest for a Penn State opponent since Indiana State had eight in 2011. Boston College (12/27): Made one tackle.

#### > HIGH SCHOOL

A two-year letterman at Central High School for head coach Woodrow Lowe, a former All-American and NFL player...Earned first-team all-city honors during his senior season...Compiled 58 tackles, two interceptions, two forced fumbles and eight pass breakups from his safety position during his final prep season...As a junior, notched 81 tackles, three interceptions and five pass breakups for the Red Devils...Played in the Alabama-Mississippi All-Star Classic following his senior season...Rated a three-star prospect by all four major recruiting services...Ranked as a Top 30 recruit in the state of Alabama by 247Sports.

### > PERSONAL

Full name is Christian Campbell...Son of Leonard and Pamela Campbell...Has one sister, Sharnae... Majoring in journalism...Born November 27, 1995 in Phenix City, Alabama.

#### CAMPBELL'S CAREER STATISTICS

	UT-AT	TT	FR	FC	I	PBU	SACK	TFL
2014	9-1	10	-	-	1	2	-	1.0-1
2015	6-10	16	-	-	-	2	-	1.0-2
2016	17-14	31	1	-	1	6	-	1.0-4
CAREER	35-25	57	1	-	2	10	-	3.0-7

#### > CAMPBELL'S CAREER HIGHS

Tackles	6; vs. USC, 1/2/17
Tackles for Loss	
Fumble Recoveries	1; at Indiana, 11/12/16
Interceptions	1; Twice: Last at Purdue, 10/29/16
Pass Breakups	2; at Indiana, 11/12/16

# **COLIN CASTAGNA**

4

Defensive End | 6-4 | 257 Junior/Junior Barrington, III./Barrington Major: Kinesiology

- Joined the program as a run-on as an early enrollee at the start of the 2015 spring semester.
- Led the defensive end unit in power clean (355), squat (505) and bench press (455) in winter conditioning.
- Was a standout volleyball player in high school, earning league MVP honors as a senior.
- One of three returnees from Illinois and the Chicagoland area.

#### ➤ 2016 ➤ SOPHOMORE SEASON

Season: Appeared in seven games.

at Michigan (9/24): Made his season debut. at Purdue (10/29): Made his first career tackle in the fourth quarter, a tackle for loss. at Rutgers (11/19): Had one tackle.

### ➤ 2015 ➤ TRUE FRESHMAN SEASON

Season: Made collegiate debut at Michigan State (11/28).

### > HIGH SCHOOL

A three-year letterman at Barrington High School for head coach Joe Sanchez...Selected as team captain and earned team MVP honors during his senior season...Paced the Broncos with 142 tackles, 20 tackles for loss and 16 sacks during his senior season to earn first-team all-state, all-region, all-area and all-conference...Selected the Mid-Suburban League West Defensive Player of the Year...Helped BHS to a 9-2 record and the Mid-Suburban League championship during his final prep season...Garnered All-MSL and All-Northwest Illinois during his junior campaign...Was selected to play in the USA Football All-Star Game following his senior season...Also lettered three times in volleyball...Earned second-team all-state in volleyball and was the Mid-Suburban League MVP after helping the Broncos to a third place finish in the state as a senior...Was a two-time All-MSL selection in volleyball.

#### > PERSONAL

Full name is Colin William Castagna...Son of Gary and Teresa Castagna...Has one brother, Aaron, and one sister, Alina...Majoring in kinesiology and would like to pursue a career as a physical therapist...Born Sept. 22, 1995 in Glen Ellyn, Illinois.

# **CASTANGA'S CAREER STATISTICS**

	UT-AT	TT	FR	FC	- 1	PBU	SACK	TFL
2015	-	-	-	-	-	-	-	-
2016	1-1	2	-	-	-	-	-	1.0-2
CAREER	1-1	2	-	-	-	-	-	1.0-2

### > CASTAGNA'S CAREER HIGHS

Tackles	1; Twice: Last at Rutgers, 11/19/16
Tackles for Loss	1.0: at Purdue, 10/29/16



# **IRVIN CHARLES**

П

Wide Receiver | 6-4 | 223 Junior/Sophomore Sicklerville, N.J./Paul VI Major: Recreation, Parks & Tourism Management

- $\bullet \quad \text{Made great strides in 2016 and is primed to contend for playing time with the departure of Chris Godwin.}\\$
- Saw time in all 14 games on offense and special teams in 2016.
- Has added nearly 19 pounds of muscle since he arrived on campus in the summer of 2015.
- Is one of 12 returning Nittany Lions from New Jersey.

#### > 2016 > REDSHIRT FRESHMAN SEASON

**Season:** Appeared in all 14 games...One of 27 freshmen (22 redshirt, 5 true) to appear in 2016...Saw time on offense and special teams...Made four special teams tackles.

Kent State (9/3): Made his collegiate debut. Minnesota (10/1): Made his first career reception, an 80-yard touchdown catch in the third quarter...Is the first Penn State wide receiver to catch a touchdown for his first career reception since Justin King's 59-yard scoring grab on his first reception vs. Cincinnati in 2005...The 80-yard catch is the longest for a Penn State player since Derek Moye's 80-yarder from Rob Bolden vs. Illinois on Oct. 9, 2010. Maryland (10/8): Made a big special teams tackle on a punt return late in the third quarter. Ohio State (10/22): Made a solo stop on kickoff return in the third quarter. at Purdue (10/29): Made one reception, a 26-yarder which set up Penn State with first-and-goal from the Purdue 2-yard line in the fourth quarter. at Indiana (11/12): Made two tackles, including one on kickoff coverage...Returned one kickoff for 11 yards. at Rutgers (11/19): Posted one special teams tackle.

#### ➤ 2015 ➤ TRUE FRESHMAN SEASON

Redshirt season.

#### > HIGH SCHOOL

Two-year letterman and two-year captain at Paul VI High School for head coach John Doherty...First-team all-conference and All-South Jersey as a senior...Accounted for 774 yards and 12 total touchdowns in 2014...Compiled 940 total yards and 14 total scores as a junior...Four-star prospect by *Rivals* and *Scout* and three-star player by *247Sports* and *ESPN*...Ranked among the top 10 prospects in the state by *247Sports*, *ESPN* and *Rivals*...Also ran track.

#### > PERSONAL

Full name is Irvin DeVonta Charles...Son of Irvin and Tawanda Charles...Has two sisters, Shakenah and Nadiyah...Hobbies include writing, working out and sports...Majoring in recreation, parks and tourism management...Born April 13, 1997 in Sicklerville, New Jersey.

### CHARLES' CAREER STATISTICS

	AttYds.	Avg.	TD	LG	RecYds.	Avg.	TD	LG
2016	-	-	-	-	2-106	53.0	1	80
CAREER	-	-	-	-	2-106	53.0	1	80

> CHARLES' CAREER HIGHS	
Receptions	1; Twice: Last at Purdue, 10/29/16
Receiving Yards	80; Minnesota, 10/1/16
Receiving Touchdowns	1; Minnesota, 10/1/16
Longest Reception	80; Minnesota, 10/1/16

Note: Has five tackles, including four on special teams in 2016...Has one kickoff return for 11 yards at Indiana (11/12/16).



# TYRELL CHAVIS

56

Defensive Tackle | 6-3 | 295 Senior/Senior

Richmond, Va./Fork Union Military Academy/Nassau C.C. Major: African American Studies

- Was in the defensive line rotation in 2016, appearing in all 14 games, and is expected to challenge for additional playing time this season.
- Attended Fork Union Military Academy, the same school that former Nittany Lion quarterback Christian Hackenberg attended.
- · Is one of seven returning Nittany Lions from Virginia.

#### **➤ 2016 ➤ JUNIOR SEASON**

Season: Appeared in all 14 games.

Kent State (9/3): Made his Penn State debut...Totaled two tackles. at Pitt (9/10): Had one stop. at Michigan (9/24): Tied a career high with two stops. Minnesota (10/1): Made one tackle. Maryland (10/8): Recorded his first career tackle for loss late in the third quarter for his only stop of the game. Ohio State (10/22): Made one tackle. lowa (11/5): Notched one tackle. at Indiana (11/12): Made one tackle. Michigan State (11/26): Made one tackle. vs. USC (1/2): Had two tackles.

#### > 2014-15 > NASSAU COMMUNITY COLLEGE

Helped Nassau Community College to the Northeast Football Conference Championship with a perfect 10-0 record...Selected All-Northeast Football Conference first team at defensive tackle as a sophomore...Collected all-conference second team accolades as a freshman... Was the Sept. 22, 2014 Northeast Football Conference Special Teams Player of the Week...Recorded 39 tackles, including 26 solo, with 12.0 tackles for loss and 6.0 sacks in his sophomore season...Forced two fumbles in 2015...Had a season-high 3.0 sacks against Monroe College...Made 23 tackles with 6.0 tackles for loss, a forced fumble and one pass breakup as a freshman... Ranked as the No. 3 recruit in Virginia, No. 4 defensive tackle and No. 38 player overall by 247Sports...Rated as the No. 12 Junior College prospect by Scout...Ranked 32nd in the ESPN JC50, including being the No. 4 DT.

#### > 2013 > VIRGINIA

Redshirt season.

### > HIGH SCHOOL

Played a post-graduate season at Fork Union Military Academy under head coach John Shuman...Saw time on both sides of the ball as an offensive guard and defensive tackle for head coach Stu Brown at Varina High School...Earned All-District first team honors as an offensive lineman as a senior...Was an All-Region first team selection on both the offensive and defensive lines in his final season at Varina... Selected as a Touchdown Club of Richmond first-team defensive lineman...Claimed All-Metro first team accolades on both the offensive and defensive line...Was a four-star recruit with a rating of the No. 9 prep player in the country by 247Sports...Three-star prospect by Rivals and ESPN.

### > PERSONAL

Full name is Tyrell D. Chavis...Son of Marie Chavis...Has one brother, Robert Chavis...Majoring in African American studies...Born June 15, 1994 in Richmond, Virginia.

# **CHAVIS' CAREER STATISTICS**

	UT-AT	TT	FR	FC	I	PBU	SACK	TFL
2016	2-11	13	-	-	-	-	-	1.0-2
CAREER	2-11	13	-	-	-	-	-	1.0-2

### > CHAVIS' CAREER HIGHS

Tackles	2; Three Times: Last vs. USC, 1/2/17
Tackles for Loss	1.0; Maryland, 10/8/16





# **JAKE COOPER**

33

Linebacker | 6-1 | 225 Junior/Junior Doylestown, Pa./Archbishop Wood Major: Telecommunications

- Stepped into a starting role for two games in 2016, but missed essentially the final nine games of the season due to injury.
- Following in the footsteps of his parents as collegiate athletes, father played football and mother played volleyball in college.
- Was high school teammates with current Nittany Lion teammate Ryan Bates at Archbishop Wood.
- One of 18 returning Nittany Lions from eastern Pennsylvania and one of 11 returnees from the Philadelphia area.

#### ➤ 2016 ➤ SOPHOMORE SEASON

Awards: Named Academic All-Big Ten.

**Season:** Appeared in six games with two starts...Made his first start of the season and second of his career vs. Temple (9/17)...Missed nine games due to injury, including the final six games of the season.

at Pitt (9/10): Made two stops. Temple (9/17): Collected five tackles...A part of a front seven that limited Temple to just 38 rushing yards, the fewest since holding Illinois to 37 yards on the ground in 2015. at Michigan (9/24): Tied a career high with six tackles. Minnesota (10/1): Notched two tackles.

#### ➤ 2015 ➤ TRUE FRESHMAN SEASON

**Season:** Appeared in 12 games with one start...Made his first career start vs. Georgia in the TaxSlayer Bowl...Was one of seven freshmen (3 redshirt, 4 true) to start a game...Was one of five true freshmen to see action.

**Buffalo (9/12):** Made three stops, including his first career sack in the fourth quarter. **Rutgers (9/19):** Broke up one pass. **Army (10/3):** Made two tackles. **Indiana (10/10):** Had one tackle. **vs. Maryland (10/24):** Made two tackles, including 1.0 tackle for loss. **vs. Georgia (1/2):** Made a career-high six stops (three solo)...Had 0.5 tackle for loss.

#### > HIGH SCHOOL

Four-year letterman and two-year captain at Archbishop Wood High School with fellow Nittany Lion Ryan Bates for head coach Steve Devlin...Three-time first-team All-Philadelphia Catholic League...Rated a three-star prospect by 247Sports, ESPN, Rivals and Scout...Selected for Offense-Defense All-American Game, Team USA U-19 Team and Big 33 Classic...Won back-to-back PIAA Class AAA state titles in 2013 and 2014...The Vikings went 28-2 overall during the last two years...Named first-team all-state (AAA) by Pennsylvania Football News...Recorded 149 tackles, seven sacks, two interceptions and two fumble recoveries as a linebacker as a senior...Offensively, had nine catches for 337 yards and six touchdowns as a tight end in 2014...Compiled 152 tackles, three fumble recoveries and returned two interceptions for touchdowns as a junior in 2013...Had 103 tackles as a sophomore in 2012...Also wrestled two years in high school.

#### > PERSONAL

Full name is Jacob Noah Cooper...Son of Michael and Yolanda Cooper...Has two brothers, Greb and Ganz, and a sister, Dempsey...Father played football and mother played volleyball in college...Majoring in telecommunications...Would like to become a sports broadcaster...Born November 27, 1995 in Doylestown, Pennsylvania.

# **COOPER'S CAREER STATISTICS**

	UT-AT	TT	FR	FC	- 1	PBU	SACK	TFL
2015	9-5	14	-	-	-	1	1.0-11	2.5-15
2016	4-11	15	-	-	-	-	-	-
CAREER	13-16	29	-	-	-	1	1.0-11	2.5-15

### > COOPER'S CAREER HIGHS

Tackles	6; Twice: Last at Michigan, 9/24/16
Sacks	1.0; Buffalo, 9/12/15
Tackles for Loss	1.0; Twice: Last vs. Maryland, 10/24/15
Pass Breakups	1; Rutgers, 9/19/15



# **CURTIS COTHRAN**

J

Defensive Tackle | 6-5 | 295 Senior^/Senior Newtown, Pa./Council Rock North Major: Criminology

- Made the transition from defensive end to defensive tackle in the spring of 2016.
- Appeared in 10 games last season with eight starts in his first season at defensive tackle.
- On pace to graduate in August with a degree in criminology.
- One of 18 returning Nittany Lions from eastern Pennsylvania and one of 11 returnees from the Philadelphia area.

#### ➤ 2016 ➤ JUNIOR SEASON

Season: Appeared in 10 games with eight starts...One of 18 first-time starters in 2016...Made his first career start vs. Ohio State (10/22).

Minnesota (10/1): Made one tackle. Maryland (10/8): Had one assisted stop. Ohio State (10/22): Had one assisted stop...Helped the defense hold Ohio State scoreless in two quarters for the first time since Michigan State in 2015, which was Ohio State's last loss. lowa (11/5): Made three tackles, including a half-tackle for loss...Helped the defense hold lowa to just 30 yards rushing, which was 137.9 yards below the Hawkeyes' season average (167.9 ypg) entering the game...It was the fewest rushing yards allowed by Penn State since holding Massachusetts to three yards in 2014...It marked the first time Penn State held consecutive opponents to 46 yards rushing or fewer since 2007 (Notre Dame, zero yards; FIU, minus-3 yards)...It was the first time since Penn State joined the Big Ten that it held consecutive conference opponents to 50 yards or less of rushing. at Indiana (11/22): Had one tackle. at Rutgers (11/19): Posted two tackles...Helped hold Rutgers to just 87 yards of total offense, the fewest given up by Penn State in its Big Ten history and the fewest since 2006 vs. Temple (74)...The five first downs allowed are the fewest in B1G play in Penn State history and fewest since 2006 vs. Temple (2). Michigan State (11/26): Logged four tackles, including 1.0 tackle for loss...Combined with Evan Schwan on a third-quarter sack of Tyler O'Connor. vs. Wisconsin (12/3): Made a career-high five tackles...Had a career-best three solo tackles for loss in the game...Made a stop behind the line of scrimmage on Bradrick Shaw to force a field goal attempt - which Wisconsin missed - on the Badgers' opening drive of the third quarter, leading to Trace McSorley's 70-yard touchdown pass to Saeed Blacknall...Was the coaching staff's Defensive Co-Player of the Week with Brandon Bell. vs. USC (1/2): Made three tackles.

#### ➤ 2015 ➤ SOPHOMORE SEASON

Season: Appeared in all 13 games.

at Temple (9/5): Made one tackle...Combined with Tarow Barney for a TFL in the fourth quarter... Helped Penn State pile up 15.0 TFL, its most since posting 15.0 vs. Michigan on Sept. 22, 2007. Buffalo (9/12): Made one stop. Rutgers (9/19): Recorded two tackles...Notched a fourth quarter sack of Chris Laviano. San Diego State (9/26): Had two tackles...Collected his second sack in as many games with a 7-yard takedown in the fourth quarter as part of a five-sack performance for the Nittany Lion defense. Army (10/3): Made a season-best four stops. Indiana (10/10): Had one tackle. at Ohio State (10/17): Logged one tackle, which was a first-quarter tackle for loss...Helped the Penn State defense accumulate 10.0 tackles for loss...The 10.0 tackles for loss were the most surrendered by Ohio State in 2015. Illinois (10/31): Made two tackles...Had 0.5 tackle for loss...His TFL was a combined sack with Parker Cothren. at Northwestern (11/7): Recorded one tackle. Michigan (11/21): Recorded one tackle.

### > 2014 > REDSHIRT FRESHMAN SEASON

**Season:** Appeared in one game...Made his collegiate debut against UMass...Recorded one solo tackle during the season.

UMass (9/20): Made his first career stop with a 2-yard tackle for loss in the fourth quarter.

#### ➤ 2013 ➤ TRUE FRESHMAN SEASON

Redshirt season.

### > HIGH SCHOOL

A three-year letterman at defensive end for coach Adam Collachi at Council Rock North High School... Was selected team captain as a senior... Was selected second-team all-league as a junior and third-team as a sophomore... Selected to play in the Chesapeake Bowl and the East-West Game... Earned PIAA Class AAAA first-team all-state and All-Suburban One League honors as a senior... Made 37 tackles (27 solo) with 10 sacks and 15 tackles for loss... Totaled 18 career sacks... Added 11 quarterback hurries, two pass deflections, one forced fumble and a fumble recovery during his final prep season... Recorded four sacks, forced two fumbles and blocked a kick as a junior... Ranked among the nation's Top 40 prep defensive ends by *Rivals* (21st), *Scout* (35th) and *247Sports* (36th)... Also lettered in track and field.

#### > PERSONAL

Full name is Curtis Alexander Cothran...Son of Gregory and Janice Cothran...Has one brother, Gregory, and one sister, Tamika...Enjoys music...Majoring in criminology...Born February 24, 1995 in Philadelphia, Pennsylvania.

#### COTHRAN'S CAREER STATISTICS

	UT-AT	TT	FR	FC	ı	PBU	SACK	TFL
2014	1-0	1	-	-	-	-	-	1.0-2
2015	5-11	16	-	-	-	-	2.5-27	4.0-31
2016	11-10	21	-	-	-	-	0.5-5	4.5-15
CAREER	17-21	38	-	-	-	-	3.0-32	9.5-48

#### > COTHRAN'S CAREER HIGHS

Tackles	5; vs. Wisconsin, 12/3/16
Sacks	1.0; Twice: Last San Diego State, 9/26/15
Tackles for Loss	



# PARKER COTHREN

41

Defensive Tackle | 6-4 | 302 Senior^/Senior Huntsville, Ala./Hazel Green Major: Recreation, Parks & Tourism Management

- One of the veteran members of the defensive line and started 13 games in 2016.
- Collected All-Big Ten honorable mention accolades from the coaches for the first time in his career last season.
- On pace to graduate in August with a degree in recreation, parks and tourism management.
- Among a trio of returnees from Alabama, which include fellow defensive lineman Torrence Brown and cornerback Christian Campbell.

#### ➤ 2016 ➤ JUNIOR SEASON

Awards: Earned All-Big Ten honorable mention from the conference coaches.

Season: Started 13 games...One of 18 first-time starters in 2016.

Kent State (9/3): Made his first career start...Made two tackles...Combined with Antoine White for a fourth-quarter sack...Penn State's seven sacks were the most since logging seven at Northwestern in 2011. at Pitt (9/10): Made one stop. Temple (9/17): Totaled a career-high seven tackles...Added a career-best 2.5 tackles for loss...Combined with Ryan Buchholz for a second-quarter sack...A part of a front seven that limited Temple to just 38 rushing yards, the fewest since holding Illinois to 37 yards on the ground in 2015...Was the coaching staff's Defensive Co-Player of the Week with Brandon Smith. at Michigan (9/24): Had one tackle. Minnesota (10/1): Had two tackles...Combined with Brandon Smith for a tackle for loss in the first quarter. Maryland (10/8): Logged two tackles... A part of a defense that allowed 11 first downs...Helped limit Maryland to 14 points - all in the first half - 170 rushing yards and 270 yards of total offense, after the Terps entered averaging 43.2 points, 300.0 rushing and 466.2 yards of total offense per game. Ohio State (10/22): Notched one tackle, a combined tackle for loss with Jason Cabinda in the first quarter...Helped the defense hold Ohio State scoreless in two quarters for the first time since Michigan State in 2015, which was Ohio State's last loss...Helped the defense to a season-high 11.0 tackles for loss, the most TFLs since posting 11.0 vs. Maryland in 2015...The 11.0 tackles for loss were the most yielded by the Buckeyes since giving up 11.0 vs. Alabama (2015). at Indiana (11/22): Had one tackle. at Rutgers (11/19): Ranked second on the team with four tackles... Combined with Koa Farmer on a tackle for loss in the second quarter...Helped hold Rutgers to just 87 yards of total offense, the fewest given up by Penn State in its Big Ten history and the fewest since 2006 vs. Temple (74)...The five first downs allowed are the fewest in B1G play in Penn State history and fewest since 2006 vs. Temple (2)...Aided the Nittany Lions in compiling nine tackles for loss, the eighth time in 2016 they recorded at least 9.0 stops behind the line of scrimmage...Was the coaching staff's Defensive Player of the Week, along with the entire defensive backs unit. Michigan State (11/26): Sacked Tyler O'Conner in the fourth quarter for his lone stop of the game. vs. Wisconsin (12/3): Had two tackles. vs. USC (1/2): Made two stops.

#### ➤ 2015 ➤ SOPHOMORE SEASON

Season: Appeared in all 13 games.

Buffalo (9/12): Recorded two tackles. Rutgers (9/19): Made one tackle. San Diego State (9/26): Made two tackles. Army (10/3): Recorded one tackle. Indiana (10/10): Made one tackle. at Ohio State (10/17): Had one tackle. Illinois (10/31): Made one tackle...Had 0.5 tackle for loss...His TFL was a combined sack with Curtis Cothran. at Northwestern (11/7): Blocked an extra point attempt in the second quarter. Michigan (11/21): Recorded one tackle. at Michigan State (11/28): Made two tackles. vs. Georgia (1/2): Had one tackle.

#### > 2014 > REDSHIRT FRESHMAN SEASON

**Awards:** Selected honorable-mention Big Ten All-Freshman Team by *BTN.com...*Named Academic All-Big Ten for the first time in his career.

**Season:** Appeared in all 13 games...Made 11 tackles (eight solo) and recorded 2.5 tackles for loss (minus-6), including a 0.5 sack...Was a main cog in a defense that held 11 of its 13 opponents to under 300 yards of total offense and limited nine opponents to 20 or fewer points in regulation.

UCF (8/30): Made his collegiate debut during a goal line stand on the Knights' second drive of the game in the Croke Park Classic in Dublin, Ireland. Akron (9/6): Made his first career tackle, a combined sack with Carl Nassib, in the first quarter. at Rutgers (9/13): Made two stops. UMass (9/20): Recorded a season-high three tackles, including 1.0 tackle for loss...Helped the Nittany Lions hold the Minutemen to just three yards rushing, the lowest total allowed by Penn State since 2007 against Notre Dame (zero rushing yards). at Michigan (10/11): Made two tackles, including one tackle for loss. Ohio State (10/25): Collected one stop. Temple (11/15): Recorded one tackle...Helped limit Temple to just 61 rushing yards and eight first downs, the fewest for a Penn State opponent since Indiana State had eight in 2011. at Illinois (11/22): Made one tackle...Helped limit the Illini to 68 rushing yards and 2-of-16 on third down conversions.

#### ➤ 2013 ➤ TRUE FRESHMAN SEASON

Redshirt season.

#### > HIGH SCHOOL

A three-year letterman and standout at three positions for coach Matt Putnam at Hazel Green High School...Was a two-time captain...Lined up at defensive end, defensive tackle and offensive tackle during his career...Earned AHSAA 6A all-state honors during his final prep season...Was an AHSAA 6A All-Region 8 selection as a junior...As a senior, totaled 32 tackles with one forced fumble...Tallied 69 tackles, 5.0 sacks, two forced fumbles and one fumble recovery as a junior...As a sophomore, logged 64 tackles, 1.5 sacks, one forced fumble and one fumble recovery...Also lettered three times in basketball.

#### > PERSONAL

Full name is Parker John-Oliver Cothren...Son of Greg and Gayle Cothren...Has two older brothers, Hudson and Mason, and an older sister, Maddie...Brother, Hudson, played baseball at the University of Alabama-Huntsville...Majoring in recreation, parks and tourism management...Born January 23, 1994 in Huntsville, Alabama.

#### COTHREN'S CAREER STATISTICS

	UT-AT	TT	FR	FC	Т	PBU	SACK	TFL
2014	8-3	11	-	-	-	-	0.5-1	2.5-6
2015	4-9	13	-	-	-	1	0.5-2	0.5-2
2016	9-17	26	-	-	-	-	2.0-6	5.5-13
CAREER	21-29	50	-	-	-	1	3.0-9	8.5-21

#### > COTHREN'S CAREER HIGHS

Tackles	7; Temple, 9/17/16
Sacks	1.0; Michigan State, 11/26/16
Tackles for Loss	2.5; Temple, 9/17/16
Pass Breakups	1; Michigan, 11/21/15
	, J.,





# DANNY DALTON

80

Tight End | 6-4 | 235 Sophomore/Freshman Marshfield, Mass./Marshfield Major: Communications

- · Joined the Nittany Lions as an early enrollee in the spring of 2016.
- Was rated as the top overall player in Massachusetts by all four major recruiting outlets ESPN, Rivals, Scout and 247Sports.
- · Joins junior Jonathan Thomas as the only Nittany Lions from Massachusetts.

#### ➤ 2016 ➤ TRUE FRESHMAN SEASON

Redshirt season.

#### > HIGH SCHOOL

A three-year letterman for head coach Lou Silva at Marshfield High School...Was a team captain his senior season...Selected for Semper Fidelis All-American Bowl...Named Massachusetts Gatorade Player of the Year as a senior...Was selected to the Parade All-America honorable mention team as a senior...Selected first-team All-State in 2014 and 2015...Was a Boston Globe and Boston Herald All-Scholastic choice as a junior and senior...Collected Atlantic Coast League All-Star honors as a junior and senior...Claimed ESPNBoston.com All-Star honors in 2014 and 2015...Was ESPNBoston.com's Defensive Player of the Year as a senior...Had 49 catches for 702 yards and 11 touchdowns as a senior to lead the Rams to the ACL title and D2 South Sectional Championship with an 11-1 record...As a junior, had 51 catches for 766 yards and nine scores as Marshfield finished 12-1 mark en route to the D2 Massachusetts State Championship...Set school season records for receptions (51), receiving yards (766), receiving touchdowns (11)...Broke school career records for receptions (135), receiving yards (2,002) and receiving touchdowns (23)...Recorded three interceptions, including returning one for a touchdown, 57 tackles, 4.0 sacks and six pass deflections as a linebacker in 2015...Rated as the top overall player in the state of Massachusetts by all four major recruiting services - ESPN, Rivals, Scout and 247Sports...Rated a three-star prospect by all four recruiting services - ESPN, Rivals, Scout and 247Sports...Was the eighth-ranked tight end according to 247Sports... Rated as the No. 14 tight end by ESPN...Ranked 21st overall and fourth among East tight ends by Scout... Ranked as the No. 30 tight end by Rivals...Also played lacrosse for three years, basketball for two and track for one year...Was an ACL All-Star in lacrosse as a sophomore and a junior.

#### > PERSONAL

Full name is Daniel Padraic Dalton...Son of Marybeth and Tom Dalton...Has an older sister, Meghan, and a younger brother, Bobby...Hobbies include reading...Majoring in communications...Born September 3, 1997 in Newtown. Massachusetts.



# DAE'LUN DARIEN

87

Wide Receiver | 6-4 | 210 Sophomore/Freshman Baltimore, Md./Dunbar Major: Division of Undergraduate Studies

- Benefitted from time in the weight room and on the scout team during his redshirt season in 2016.
- Multi-sport athlete in high school, participating in basketball and track & field, in addition to football.
- One of 10 returning Nittany Lions from Maryland.

### ➤ 2016 ➤ TRUE FRESHMAN SEASON

Redshirt season

#### > HIGH SCHOOL

Two-time letterwinner for head coach Lawrence Smith at Dunbar...Team captain as a senior...Helped the Owls to the State Championship game as a junior...Dunbar finished with a 10-4 record in 2014... The Owls were 10-3 in 2015...Selected to the Small School All-State first team as a senior...Claimed MarylandPreps.com All-Metro first team honors in 2015...Invited to the Big 33, Maryland Bowl and Offense-Defense All-Star games...Registered a 35-yard touchdown catch for Maryland's only offensive score in the Big 33 Game...Had 50 catches for 700 yards as a senior...Was a three-star recruit according to ESPN, Rivals and 247Sports and a two-star prospect by Scout...Rated as the No. 23 prospect in Maryland by ESPN...Ranked as the 24th-best player in Maryland by 247Sports...Ranked 31st among Maryland prospects by Rivals...Also participated in basketball and track and field.

#### > PERSONAL

Full name is Dae'lun Dyrai Darien...Son of Sabrina Hill and Lawrence Darien...Has two older brothers, Donyae Darien and Demitric Darien, and one younger brother, Dashawn Darien...Hobbies include playing with his nephews...Considering majoring in sports management...Born September 2, 1998 in East Baltimore, Maryland.



# **DESI DAVIS**

Cornerback | 5-11 | 181 Senior/Junior Ardmore, Pa./Harriton Major: Psychology

- Earned a spot with the Nittany Lions after an impressive showing during the 2014 spring run-on tryouts.
- After playing wide receiver during 2014 spring practice, shifted to the defensive backfield prior to the 2014 campaign to add depth to the unit.
- Has been a solid contributor on the scout team each of the last three years and was honored as the Scout Team Defensive Player of the Year in 2016.
- On pace to graduate in December with a degree in psychology.
- One of 18 returning Nittany Lions from eastern Pennsylvania and one of 11 returnees from the greater Philadelphia area.

#### ➤ 2016 ➤ SOPHOMORE SEASON

**Awards:** Named the Scout Team Defensive Player of the Year at the annual Nittany Lion Football Banquet.

#### > 2015 > REDSHIRT FRESHMAN SEASON

Did not see any game action.

#### ➤ 2014 ➤ TRUE FRESHMAN SEASON

Redshirt season.

### **2013**

Davis attended classes on the University Park campus, but did not compete in football...Made the squad during run-on tryouts during the 2014 spring semester.

#### > HIGH SCHOOL

A three-year letterman for head coach Matthew Barr at Harriton High School...Selected a team captain as a senior...Was a dual-threat at wide receiver and running back...Carried the ball 30 times during his senior season for 208 yards (6.9 avg.) and scored one touchdown on the ground...Also made 16 catches for 200 yards (12.5) and a pair of scores for the Rams...Received the Perseverance Award following his senior season...Also lettered three times in track and field...Was a New Balance Indoor Nationals qualifier during the indoor season...Advanced to the district meet as a junior and senior...Ranks third in school history in the 100 meters and second in the 400 meters.

#### ➤ PFRSONAI

Full name is Desmond Larnell Davis Jr....Son of Desmond Sr. and Monique Davis...Has two brothers, Ashton and Deion, and two sisters, Ashley and Aja...Enjoys playing video games, swimming and playing basketball and golf...Is a psychology major and intends on pursuing a career as a psychiatrist...Born June 25, 1995 in Upper Darby, Pennsylvania.



TYLER DAVIS

95

Kicker/Punter | 5-11 | 189 Senior/Senior St. Charles, III./St. Charles Major: Economics

- Won the Vlade Award for the nation's most accurate kicker in 2016, after making 22-of-24 field goal attempts and 62-of-62 extra point attempts.
- Spent two years as a part of the U.S. Soccer Development Academy and was named the Chicago Sun-Times Player of the Year in soccer as a junior.
- Began his collegiate career as a soccer player at Bradley University, scoring the game-winning goal in overtime during his second collegiate game.
- · On pace to graduate in December with a degree in economics.
- · Is among three returning Nittany Lions from Illinois and the Chicagoland area.

#### > CAREER NOTES & RECORDS

Career: Ranks No. 12 on Penn State's career field goals made charts with 30...Owns the school record for consecutive field goals made with 18, breaking Sam Ficken's mark of 15 straight makes between the 2012 and 2013 seasons...Had his consecutive field goals made streak snapped on a first quarter blocked kick vs. Ohio State...The 18-straight made field goals were tied for the longest streak in the Big Ten since Brad Craddock (UMD) converted 24-straight in from 2013-14...The 18 consecutive field goals are tied for the fourth-longest streak in Big Ten history.

Season: Tied the Penn State single-season record with 62 converted extra points attempts, equaling Brett Conway's mark from 1994...Joins Brett Conway (62; 1994) and Kevin Kelly (60; 2008) as the only place kickers with 50-plus made extra points in a single season...Tied for No. 2 on Penn State's single-season field goals made charts (22), trailing only Sam Ficken's 24 makes from 2014...Finished No. 5 on the PSU single-season scoring charts (128 points)...Davis and Saquon Barkley (132) became the first set of teammates to score 100 points in the same season...Tied the Big Ten single-season kick scoring record with 128 points, equaling the mark set by Ohio State's Sean Nuemberger in 2014.

### ➤ 2016 ➤ JUNIOR SEASON

Awards: Earned the Vlade Award (most accurate collegiate kicker) from the Columbus Touchdown Club...Named All-Big Ten first team by the conference coaches...Earned All-Big Ten second team from the media...Is the first Nittany Lion kicker to earn first team honors since Kevin Kelly in 2008...Selected to Phil Steele's All-Big Ten first team...Earned a spot on the Athlon Sports All-Big Ten second team...Named Pro Football Focus All-Big Ten second team...Selected to the All-ECAC first team...Named one of 20 semifinalists for the Lou Groza Award...Named one of three Lou Groza Award Stars of the Week on Oct. 3, 2016, following his effort vs. Minnesota, which included a game-tying field goal in the final seconds of regulation...Earned Big Ten Co-Special Teams Player of the Week (McCarron - lowa) following a 4-for-4 effort on field goal attempts and a career-high 15 points at Rutgers (11/19)...Earned the John Bruno Memorial Award (outstanding member of special teams) at the annual Nittany Lion Football Banquet.

Season: Started all 14 games at place kicker...Off to the best kicking start in Penn State history.

**Final Rankings:** Led the Big Ten and was No. 8 nationally with a .917 field goal percentage...No. 2 in the B1G and No. 17 in the FBS in field goals per game (1.57 fgpg)...No. 2 in the Big Ten and No. 19 nationally in scoring (9.1 ppg)...No. 2 in the Big Ten and No. 11 nationally in total points (128)...Had the third-most extra point makes among kicker with a perfect percentage.

Kent State (9/3): Converted on all five kicks for nine points... Was 3-for-3 on extra points... Connected on field goals of 29 and 28 yards. at Pitt (9/10): Connected on a 38-yard field goal in the fourth quarter...Nailed all four extra point attempts. Temple (9/17): Tallied 10 points...Knocked in both field goal attempts and all four extra points...Converted field goals of 30 and a season-long 40 yards...Was the coaching staff's Special Teams Player of the Week. at Michigan (9/24): Connected on a 21-yard field goal in the third guarter...Converted his only extra point attempt. Minnesota (10/1): Converted three field goals (19, 27, 40 yards) to push his streak to 17 straight makes to begin his career and set the school record...Made both extra point attempts to account for 11 points...Was the coaching staff's Special Teams Player of the Week. Maryland (10/8): Handled five PAT attempts and converted his only field goal of the game for eight points...Connected on a 30-yard field goal in the second guarter to extend his school-record streak to 18 straight makes. Ohio State (10/22): Had his consecutive field goals made streak snapped on a blocked first-quarter attempt from 39 yards...Converted a field goal in the fourth quarter from 34 yards out...Hit all three extra point attempts. at Purdue (10/29): Converted all 10 of his kicks...Scored 14 points, with a pair of field goals and a career-best eight extra points... Connected on field goals of 29 and 33 yards. lowa (11/5): Converted all five extra point attempts and was 2-of-3 on field goals...Scored 11 points...His unsuccessful field goal attempt was blocked in the first quarter...Converted field goals of 30 and 37 yards. at Indiana (11/12): Converted all seven kicks on the afternoon...Hit his only field goal attempt, a 39-yarder...Was 6-for-6 on extra points. at Rutgers (11/19): Connected on all seven kicks in wet and windy conditions...Converted field goals of 32, 34, 40 and 32 yards...His four made field goals are a career high total...Made all three extra point attempts...

The 15 points scored are a career high. **Michigan State (11/26):** Scored nine points with one field goal and six extra points...Connected on a 35-yard field goal in the second quarter. **vs. Wisconsin (12/3):** Tallied eight points in the game...Converted his only field goal attempt, a 24-yard attempt...Hit all five extra points. **vs. USC (1/2):** Converted all seven extra point attempts...Hit eight kickoffs for an average of 57.6 yards and one touchback

#### ➤ 2015 ➤ SOPHOMORE SEASON

**Season:** Appeared in seven games with five starts...Made his Penn State debut against Army (10/3) after transferring from Bradley in 2014...Finished perfect on the season, going 8-for-8 on field goals and 11-for-11 on extra points.

Army (10/3): Had on 62-yard kickoff. Indiana (10/10): Connected on his first career field goal — a 30-yard attempt in the fourth quarter...Also converted his first extra point attempt. Illinois (10/31): Converted both field goal attempts and all three extra point attempts...Knocked through field goals of 42 yards in the second quarter and 28 yards in the third quarter...Averaged 61.2 yards on five kickoffs. at Northwestern (11/7): Connected on all three extra point attempts...Averaged 56.8 yards on four kickoffs. Michigan (11/21): Connected on a season-high three field goal attempts (3-for-3) and his only extra point attempt...Converted field goal tries from 23, 24 and 18 yards. at Michigan State (11/28): Connected on his only field goal (29 yards) in the second quarter...Converted his lone extra point attempt. vs. Georgia (1/2): Was successful on his only field goal attempt (34 yards) in the second quarter...Also connected on both extra point attempts.

#### > 2014 > REDSHIRT FRESHMAN SEASON

Redshirt season...Joined the program as a run-on during the 2014 season.

#### > 2013 > FRESHMAN SEASON - BRADLEY UNIVERSITY

Appeared in 12 games as a member of the Bradley soccer program...Was one of four true freshmen on Bradley's 2013 roster...Started the season-opener...Scored the game-winning, golden goal in the 95th minute versus UMass on Sept. 1.

#### > HIGH SCHOOL

Did not compete in football as a prep...Lettered twice in soccer for head coach Eric Wilson at St. Charles North High School...Also spent time as a part of the U.S. Soccer Development Academy...Ranked as the No. 10 recruit in the Midwest Region in 2013 by *TopDrawerSoccer*...One of only eight juniors to earn a spot on the 2001 Illinois High School Soccer Coaches Association all-state team...Set the St. Charles North season school record with 25 goals as a junior...Named the *Chicago Sun-Times* and *Kane County Chronicle* Area Player of the Year after his junior season...Was the lone freshman to earn a starting spot on the varsity as a freshman in 2009...A car accident forced him to the sidelines as a sophomore in 2010.

#### > PERSONAL

Full name is Tyler Dale Davis...Son of Tim and Sharon Davis...Has one brother, Joe...Majoring in economics and would like to own his own company one day...Born September 29, 1994 in St. Charles, Illinois.

### DAVIS' SCORING STATISTICS

	FGM-A	%	0-19	20-29	30-39	40-49	<b>50</b> +	LG	XP	PTS
2015	8-8	100.0	2-2	3-3	2-2	1-1	-	42	11-11	35
2016	22-24	.917	1-1	6-6	12-14	3-3	-	40	62-62	128
CAREER	30-32	.938	3-3	9-9	14-16	4-4	-	42	73-73	163

# DAVIS' KICKOFF STATISTICS

	No.	Yds.	Avg.	TB	OB	
2015	10	595	59.5	3	1	
2016	8	461	57.6	1	1	
CAREER	18	1,056	58.7	4	2	

### > DAVIS' CAREER HIGHS

Points Scored	15; at Rutgers,11/19/16
PATs Made	
Field Goals Made	
Field Goals Attempted	
Longest Field Goal	
Luligest Ficia dual	17 / 10/ 10/ 10/ 10/ 10/ 10/ 10/ 10/ 10/ 1





# FRANK DI LEO

39

Linebacker | 5-9 | 219 Junior/Sophomore Elmhurst, Ill./Saint Ignatius College Prep Major: Business Administration

- Joined the Nittany Lions after a solid performance during 2016 spring tryouts.
- · Has a 3.38 cumulative GPA through the spring semester.
- · Was a multi-sport athlete in high school, earning letters in football, track & field and baseball.
- Is among three returning Nittany Lions from Illinois and the Chicagoland area.

#### > 2016 > REDSHIRT FRESHMAN SEASON

Season: Appeared in one game...Made his collegiate debut vs. Michigan State (11/26)...One of 27 freshmen (22 redshirt, 5 true) to appear in 2016.

#### > HIGH SCHOOL

Three-year letterman at Saint Ignatius College Prep for head coach John O'Connor...Selected as a team captain a junior and senior...Three-time all-conference selection in the Chicago Catholic League... Registered 93 tackles, including a team-best 11 for a loss, with two interceptions and seven pass breakups as a senior...Also accounted for 11 touchdowns with one passing score...Had 84 tackles with five behind the line of scrimmage as a junior...Helped the Wolfpack to the Chicago Catholic League Red Division title as a sophomore with 76 tackles, three interceptions and four pass breakups...The title was the first for Saint Ignatius since 1946...Lettered in track & field once as a sprinter and was a two-time letterman in baseball for the Wolfpack.

#### > PERSONAL

Full name is Frank Anthony Di Leo...Son of Theresa and Frank...Has two brothers, Rocco and Luca, and one sister, Annamarie...Hobbies include taking pizza orders at their family restaurant and playing catch...Majoring in business administration with plans to become a restaurant owner or pursing real estate as a career...Born January 9, 1997 in Elmhurst, Illinois.



# JOE Dumond

45

Linebacker | 5-10 | 232 Sophomore/Sophomore Philadelphia, Pa./St. Joseph's Prep Major: Division of Undergraduate Studies

- Joined the Nittany Lions as a run-on in the summer of 2016.
- · Made his collegiate debut in the Big Ten East-clinching win over Michigan State.
- Attended St. Joseph's Prep alongside junior cornerback John Reid.
- One of 18 returning Nittany Lions from eastern Pennsylvania and one of 11 returnees from the Philadelphia area.

#### ➤ 2016 ➤ TRUE FRESHMAN SEASON

**Season:** Appeared in one game...Made his collegiate debut vs. Michigan State (11/26)...One of 27 freshmen (22 redshirt, 5 true) to appear in 2016.

### > HIGH SCHOOL

Four-year letterman and 2015 team captain at St. Joe's Prep for head coach Gabe Infante...Played with fellow Nittany Lion, John Reid, for the Hawks...Was *Pennsylvania Football News* All-State AAAA first team honoree in 2015...Selected *EasternPAFootball.com*'s Class AAAA Defensive Player of the Year in 2015... Was a first team All-Southeastern Region selection as a senior and a second team honoree as a junior... Selected to the PSFCA East-West Football Game...Collected all-conference accolades on both sides of the ball as a junior and a senior...Selected as the All-Catholic League Class AAAA MVP by *Philly.com.*...Named 2015 Class 4A *EasternPAFootball.com* Defensive Player of the Year... Claimed a 2015 Pennsylvania Mini Max Award from the Maxwell Football Club...Helped the Hawks to back-to-back State Championships in 2013 and 2014.

#### > PERSONAL

Full name is Joseph Thomas DuMond...Son of Susan and Joseph DuMond...Has one brother, Matthew... Enjoys going down to the shore...Born December 10, 1997 in Philadelphia, Pennsylvania.



# **NICK EURY**

40

Running Back | 5-9 | 215 Sophomore/Freshman Shavertown, Pa./Lake-Lehman Major: Division of Undergraduate Studies

- Joined the team as a run-on in the summer of 2016.
- Played at Lake-Lehman High School, alongside sophomore offensive lineman Connor McGovern.
- · Was a multi-sport athlete in high school, lettering in football, track & field and baseball.
- · One of five returning Nittany Lions from northeast Pennsylvania.

#### ➤ 2016 ➤ TRUE FRESHMAN SEASON

Redshirt season.

#### > HIGH SCHOOL

Two-year letterman and 2015 team captain at Lake-Lehman High School for head coach Jerry Gilsky... Played with fellow Nittany Lion, Connor McGovern, for the Black Knights...Had 1,868 rushing yards and 24 touchdowns as a senior...Averaged 10.5 yards per carry in 2015...Returned one punt and two kickoffs for touchdowns as a senior...Had seven touchdowns (6 rushing, 1 receiving) with 222 rushing yards on 12 carries as the Black Knights topped Hanover Area in 2015...Also ran track and played baseball at Lake-Lehman...Was a member of the District Champion 4x100 team as a senior.

#### > PERSONAL

Full name is Nicholas Eury...Son of Donna and Dave Eury...Has two brothers, David and Jake, and one sister, Jackie...Sister graduated from Penn State in 2015...Plans to major in business or finance...Would like to become a financial advisor...Enjoys hunting, playing video games and hanging out with friends... Born October 20, 1997 in Wilkes-Barre, Pennsylvania.



# **KOA FARMER**

7

Linebacker | 6-1 | 231 Senior/Junior Lake View Terrace, Calif./Notre Dame Major: Criminology & Sociology

- One of the most athletic and versatile members of the Nittany Lions' defensive unit.
- Moved from safety to linebacker in the spring of 2016.
- Was presented with the 2017 Jim O'Hora Award, which is presented annually to a defensive player for
  "exemplary conduct, loyalty, interest, attitude and improvement" during spring practice.
- Following in the footsteps of his father, Jamal, who played football at Hawaii and Cal State Northridge
  and was the Western Athletic Conference Newcomer of the Year in 1989, setting the then-NCAA
  freshman scoring record with 18 rushing touchdowns.
- On pace to graduate in December with degrees in criminology and sociology.
- For the second-straight summer, shadowed various federal and local agencies, including the FBI, ATF, DEA and Metropolitan Police Department under the direction of Dr. Jenny Smith, the director of the department of forensic sciences in Washington D.C.
- Lone returnee from California and the only Nittany Lion to hail from the West Coast.

### ➤ 2016 ➤ SOPHOMORE SEASON

**Awards:** Named to the *Pro Football Focus* National Team of the Week following his performance at Purdue (10/29).

**Season:** Appeared in all 14 games with two starts...Moved from safety to linebacker following the Temple game...Made his first career start vs. Maryland (10/8) at linebacker and his second in a homecoming game vs. USC at the Rose Bowl (1/2)...One of 18 first-time starters in 2016.

**Kent State (9/3):** Made his first career tackle in the fourth quarter, a combined stop with Jason Cabinda. **at Michigan (9/24):** Made three tackles. **Minnesota (10/1):** Had three tackles...Made his first career tackle for loss on a combined stop with Shareef Miller. **Maryland (10/8):** Notched a career-high five tackles...Logged his first career sack and forced fumble on the same play in the second quarter...Combined with Brandon Smith on a third-quarter TFL to give him a career-high 1.5 tackles for loss on the day...A part of a defense that allowed 11 first downs...Helped limit Maryland to 14 points - all in the first half - 170 rushing yards and 270 yards of total offense, after the Terps entered averaging 43.2 points, 300.0 rushing and 466.2 yards of total offense per game. **Ohio State (10/22):** Made two tackles, one on special teams and one on defense. **at Purdue (10/29):** Made three stops...Added his first career

pass breakup in the second quarter...Returned one kickoff for three yards. **lowa (11/5):** Totaled three stops, including a fourth-quarter sack of C.J. Beathard on third-and-2. **at Indiana (11/12):** Had three tackles. **at Rutgers (11/19):** Made one stop, a combined tackle for loss with Parker Cothren in the second quarter...Aided the Nittany Lions in compiling nine tackles for loss, the eighth time in 2016 they recorded at least 9.0 stops behind the line of scrimmage. **Michigan State (11/26):** Made two tackles. **vs. Wisconsin (12/3):** Recorded a fourth-quarter sack of Bart Houston for his lone stop. **vs. USC (1/2):** Posted two stops in a game played less than 20 miles from his hometown.

#### > 2015 > REDSHIRT FRESHMAN SEASON

**Season:** Appeared in 12 games...Was one of 17 redshirt freshmen to see action.

at Temple (9/5): Returned five kickoffs for 128 yards...Led the team with 128 all-purpose yards...Posted four kickoff returns of 20-plus yards, including a long return of 35 yards on his first career return. San Diego State (9/26): Returned one kickoff for 26 yards. Army (10/3): Returned one kickoff for 14 yards. Illinois (10/31): Returned one kickoff for a career-long 57 yards...Was the coaching staff's co-Special Teams Player of the Week with Nick Scott. at Northwestern (11/7): Returned two kickoffs for 56 yards, including a long of 37 yards in the second quarter. Michigan (11/21): Returned four kickoffs for an average of 15.2 yards, including a long of 20 yards. at Michigan State (11/28): Returned four kickoffs for an average of 15.7 yards...Had a long return of 31 yards in the second quarter.

#### ➤ 2014 ➤ TRUE FRESHMAN SEASON

Redshirt season.

#### > HIGH SCHOOL

A three-year letterman for head coach Kevin Rooney at Notre Dame High School...Totaled 38 receptions for 487 yards, rushed for 483 yards and scored 18 total touchdowns, playing wide receiver, running back and quarterback as a senior...Recorded 62 tackles, four interceptions, two sacks and three forced fumbles from his safety position as a senior...Earned all-state, CIF All-Section, All-Serra League and Serra League MVP distinction during his final prep season...Was chosen as the *Daily News* All-Area Defensive Player of the Year and was a *MaxPreps.com* second-team all-state pick as a senior...Was an All-Serra League selection during his junior campaign after making 28 catches for 502 yards and five touchdowns, and adding three interceptions on defense...Rated as a four-star prospect by *Rivals* and *247Sports* and a three-star recruit by *ESPN* and *Scout*...Ranked among the top 30 players in California and was among the top 50 nationally at three positions — linebacker (43rd; *Scout*), athlete (21st; *Rivals*) and safety (38th; *247Sports*)...Was a four-year letterman in track...Helped the Knights win the 2012 CIF State Championship...Lettered in basketball as a sophomore...Was a three-time recipient of the school's Student-Athlete of the Year award and earned Cum Laude honors as a junior and senior...Received Academic All-Serra League honors all four years...Was named to the CIF Honor Roll.

#### > PERSONAL

Full name is Joshua-Kekoa Jamal Farmer...Son of Jamal and Shirley Farmer...Has one younger sister, Ka'ena...Father played football at Hawaii and Cal State Northridge...Father was the Western Athletic Conference Newcomer of the Year in 1989 and set the then-NCAA freshman scoring record with 18 rushing touchdowns...Enjoys boogie boarding...Majoring in criminology and sociology...Would like to pursue a career as a pathologist...Born February 21, 1996 in Glendale, California.



Koa Farmer moved from safety to linebacker during the 2016 season and excelled with a career-high 29 tackles. He was also selected as the 2017 Jim O'Hora Award winner, presented annually to a defensive player for "exemplary conduct, loyalty, interest, attitude and improvement" during spring practice.

### FARMER'S CAREER STATISTICS

	UT-AT	TT	FR	FC	Т	PBU	SACK	TFL
2015	-	-	-	-	-	-	-	-
2016	14-15	29	1	-	-	1	3.0-13	4.5-16
CAREER	14-15	29	1	-	-	1	3.0-13	4.5-16

### FARMER'S KICKOFF RETURN STATISTICS

	No.	Yds	AVG	TD	LG
2015	18	405	22.5	0	57
2016	-	-	-	-	-
CAREER	18	405	22.5	0	57

### > FARMER'S CAREER HIGHS

Tackles	5; Maryland, 10/8/16
Sacks	1.0; Three Times: Last vs. Wisconsin, 12/3/16
Tackles for Loss	1.5; Maryland, 10/8/16
Forced Fumbles	1; Maryland, 10/8/16
Pass Breakups	1; at Purdue, 10/29/16
Kick Returns	5; at Temple, 9/5/15
Kick Return Yards	128; at Temple, 9/5/15
Long Kick Return	57 yards; vs. Illinois, 10/31/15



# **BILLY FESSLER**

16

Quarterback | 5-11 | 190 Senior/Junior Erie, Pa./Erie Cathedral Prep Major: Finance

- Has played an integral role on the scout team during the past three seasons, helping the Nittany Lion defense prepare for each opponent.
- Saw his first collegiate action as a holder on all placements in four games last season.
- Is a member of the Athletic Director's Leadership Institute.
- Excels in the classroom with a 3.44 cumulative GPA in finance following the spring semester.
- Is a three-time Dean's List honoree.
- One of six returning Nittany Lions from western Pennsylvania.

#### ➤ 2016 ➤ SOPHOMORE SEASON

Season: Appeared in four games...Held on all placements from Nov. 12-26.

at Purdue (10/29): Made his collegiate debut in the fourth quarter. at Indiana (11/12): Was the coaching staff's Special Teams Player of the Week

# > 2015 > REDSHIRT FRESHMAN SEASON

Did not see any game action... Earned Dean's List accolades in the 2015 fall and 2016 spring semesters.

#### > 2014 > TRUE FRESHMAN SEASON

Redshirt season...Earned Dean's List accolades in the 2014 fall semester.

### > HIGH SCHOOL

A four-year letterman at Erie Cathedral Prep, playing for head coach Mike Mischler...Named first-team All-District 10 and first-team All-Region 6 as a standout scholastic athlete...Selected as the Erie Athlete of the Year and Scholar-Athlete of the Year after leading Cathedral Prep to the 2012 PIAA Class AAAA State Championship and a 14-0 season...Owns the school record for most passing yards and touchdowns in a game...Helped lead Cathedral Prep to three District 10 championships in his four years...Selected to play in the East-West and North-South all-star games in western Pennsylvania...Lettered in basketball and baseball.

#### > PERSONAL

Full name is William Gallagher Fessler...Son of Alison and Jim Fessler...Has three younger brothers, Charlie, Henry and James...Mother, Alison, is a Penn State graduate...Majoring in finance...Born August 6, 1995 in Erie, Pennsylvania.





WILL FRIES

7

Offensive Line | 6-6 | 305 Sophomore/Freshman Cranford, N.J./Cranford Major: Division of Undergraduate Studies

- Gained valuable experience during his redshirt season and is in position to challenge for playing time during the 2017 campaign.
- · Was a multi-sport athlete in high school, earning letters in football, track & field and basketball.
- One of 12 returning Nittany Lions from New Jersey.

#### ➤ 2016 ➤ TRUE FRESHMAN SEASON

Redshirt season.

#### > HIGH SCHOOL

Three-year letterman for head coach Erik Rosenmeier at Cranford High School...Team captain as a senior...Helped lead the Cougars to the Mid-State 38 Conference Championship in 2014 and North 2 Group 3 State Championship in 2015...Played on both the offensive and defensive lines...Selected to the 2016 Semper Fidelis All-American Bowl...Rated a four-star prospect by *Rivals* and a three-star prospect by *ESPN*, *247Sports* and *Scout*...Ranked No. 17 at offensive guard and No. 9 prospect in New Jersey by *Rivals*...Ranked as the No. 38 offensive tackle, No. 11 prospect in state and No. 52 in region by *ESPN*... Ranked as the No. 47 offensive guard overall, seventh in the East and second in New Jersey by *Scout*....Also a four-year letterman for the track and field team in the shot put and discus and a one-year letterman in basketball...Academic Honor Roll all four years.

#### > PERSONAL

Full name is William Connor Fries...Son of Harold and Maureen Fries...Has two sisters, Mallory and Kristen, and a brother, Matthew...Hobbies include fishing and working out...Plans on majoring in finance...Born April 4, 1998 in Staten Island, New York.



# **ALEX GELLERSTEDT**

51

Offensive Line | 6-6 | 303
Sophomore/Freshman
Dublin, Ohio/Dublin Coffman
Major: Division of Undergraduate Studies

- Joined the Nittany Lions as an early enrollee in the spring of 2016.
- Gained valuable experience on the scout team last year and will challenge for playing time in 2017.
- Earned Associated Press All-Ohio Division I first team honors as a senior at Dublin Coffman High School in suburban Columbus, Ohio.
- Is one of three returning Nittany Lions from the state of Ohio, joining fellow redshirt freshmen T.J.
   Johnson and Antonio Shelton

#### > 2016 > TRUE FRESHMAN SEASON

Redshirt season.

### > HIGH SCHOOL

Two-year letterman for head coach Mark Crabtree at Dublin Coffman High School...Served as team captain as senior...Helped lead the Rocks to the Ohio Capital Conference title in 2014...Earned All-Ohio Division I first team honors from the *Associated Press* as a senior...Also earned Ohio-South All-Region and *Columbus Dispatch* All-City honors in 2015...Started his high school career as a defensive lineman... Consensus three-star tackle...Ranked No. 34 prospect in Ohio and No. 73 offensive tackle by *247Sports*... Ranked as the 43rd-best offensive tackle in the country and 17th-ranked recruit in Ohio by *ESPN*...Rated as the 46th-ranked player in Ohio by *Rivals*...Ranked by *Scout* as 58th-best offensive tackle prospect, 16th offensive tackle in the Midwest and third-ranked offensive tackle in Ohio...Also played power forward for the Dublin Coffman basketball team as a sophomore and junior.

#### > PERSONAL

Full name is Alexander Konrad Gellerstedt...Son of Stephanie and Steve Gellerstedt...Has one brother, Jack...Hobbies include fishing and playing basketball...Planning to major in accounting...Born February 14, 1998 in Cleveland, Ohio.



# MIKE GESICKI

88

Tight End/H-Back | 6-6 | 257 Senior/Senior Manahawkin, N.J./Southern Regional Major: Advertising & Public Relations

- Had a stellar junior campaign, breaking the Penn State record for receptions (48), yardage (679) and touchdowns (5) by a tight end in a season.
- Described by Assistant Athletics Director of Performance Enhancement Dwight Galt as a "freak" for his efforts in the weight room.
- · On pace to graduate in December with a degree in advertising and public relations.
- · Is one of 12 returning Nittany Lions hailing from New Jersey.

#### > CAREER NOTES & RECORDS

**Season:** Owns the single-season record for receptions by a tight end with 48, passing Andrew Quarless (41; 2009), and yardage by a tight end at 679, besting Mickey Shuler's single-season record of 600 receiving yards (1977)...Tied the Penn State season record for touchdown catches for a tight end (5).

#### ➤ 2016 ➤ JUNIOR SEASON

Awards: Earned third-team All-American honors from *College Sports Madness...*Named All-Big Ten second team by the media panel...Selected All-Big Ten honorable mention by the conference coaches... First Penn State tight end to earn All-Big Ten first or second team honors since Kyle Carter (first team) in 2012...Selected to the *Athlon Sports* All-Big Ten second team...Named to *Phil Steele's* All-Big Ten third team...Earned All-ECAC honorable mention honors...Selected to the Mackey Award Preseason Watch List and Mackey Midseason Watch List...Named Academic All-Big Ten for the second time in his career.

**Season:** Started all 14 games...Had four or more catches in seven of the last 12 games...Doubled his career receiving yardage total entering the season.

**Final Rankings:** Led the Big Ten and was tied for No. 7 nationally in receptions by a tight end (48)... Ranked No. 1 in the B1G and No. 7 in FBS in receiving yards by a tight end (679)...Led the Big Ten and was tied for No. 13 in FBS in touchdowns by a tight end (5).

Kent State (9/3): Made three receptions including a touchdown grab...Totaled 49 yards receiving. at Pitt (9/10): Caught four passes for 47 yards. Temple (9/17): Logged 62 receiving yards on two catches...Hauled in a 52-yarder with a one-handed grab in the third quarter. at Michigan (9/24): Grabbed a career-high five passes for 23 yards. Minnesota (10/1): Tied a career high with five grabs for 70 yards...Hauled in a career-long 53-yard reception to set up first-and-goal, eventually leading to a Trace McSorley touchdown run. Maryland (10/8): Pulled in four receptions for 26 yards and one touchdown...Capped Penn State opening drive with a 5-yard catch-and-run that ended in a dive into the end zone. Ohio State (10/22): Caught four passes for 46 yards...Had a 16-yard grab on Penn State's fourth quarter touchdown drive...Pulled in a 26-yarder on his first catch of the game on Penn State's opening drive. at Purdue (10/29): Made one catch, a 23-yard grab on third-and-10 on Penn State's opening drive, which eventually ended in a Saguon Barkley touchdown run. Iowa (11/5): Pulled down four catches for 65 yards...Caught three passes on Penn State's third scoring drive of the game, including a 43-yard catch-and-run that set up Trace McSorley's 1-yard touchdown run. at Indiana (11/12): Tied a career high with five catches for a career-best 88 yards...Made a 45-yard reception in the first quarter. at Rutgers (11/19): Tied his career high for the second-straight week with five grabs...Totaled a game-high 47 receiving yards. Michigan State (11/26): Pulled in two passes for 65 yards and one touchdown...Made a leaping 45-yard grab and fell backwards into the end zone for a touchdown in the third quarter. vs. Wisconsin (12/3): Caught three passes for 58 yards and one touchdown...Hauled in a 33-yard touchdown grab to open the scoring for Penn State in the first quarter, his first TD reception outside of Beaver Stadium. vs. USC (1/2): Made one catch for 11 yards..Lone reception was an 11-yard touchdown grab with 54 seconds remaining in the second quarter to pull Penn State within six points at the half.

### ➤ 2015 ➤ SOPHOMORE SEASON

Awards: Named Academic All-Big Ten for the first time in his career.

Season: Appeared in 12 games with eight starts.

**Buffalo (9/12):** Tied for second on the team with three catches...Gained 14 yards. **Rutgers (9/19):** Made one catch for six yards. **San Diego State (9/26):** Had two catches for 11 yards. **Army (10/3):** Made one catch, 33-yard reception for his first career touchdown in the third quarter...Reception capped a three-play touchdown drive to end the third quarter, all three plays were completions by Christian Hackenberg. **Indiana (10/10):** Caught two passes for 21 yards...Notched a 16-yard grab during Penn State's third scoring drive of the game. **Illinois (10/31):** Caught two passes for 26 yards...Both catches came during Penn State scoring drives...Had a long catch of 17 yards. **at Northwestern (11/7):** Made one catch for five yards. **Michigan (11/21):** Made one catch for nine yards.

#### ➤ 2014 ➤ TRUE FRESHMAN SEASON

**Awards:** Named to the *BTN.com* Big Ten All-Freshman Team... Earned Dean's List accolades in the 2015 spring semester.

**Season:** Appeared in all 13 games with one start at tight end during his true freshman campaign... Made 11 catches for 114 yards...One of nine true freshmen to make their debut in 2014 and was among seven true freshmen to start a game...Began his career with one catch in each of his first three games and caught at least one pass in nine of Penn State's 13 games.

**UCF** (8/30): Collected his first career catch, a 9-yard reception in the opening quarter, of his first collegiate game. **Akron** (9/6): Made an 11-yard grab in the win. **at Rutgers** (9/13): Tallied a 7-yard catch on the second Penn State scoring drive in the 13-10 come-from-behind win. **Northwestern** (9/27): Made one catch for six yards. **at Michigan** (10/11): Pulled down a season-high two receptions (10 yards). **Ohio State** (10/25): Tallied one catch for three yards in the double-overtime contest. **Maryland** (11/1): Made his first career start. **at Indiana** (11/8): Rumbled into Indiana territory with a 28-yard reception for his only catch in the game. **at Illinois** (11/22): Caught one ball for seven yards. **Michigan State** (11/29): Tied his season high with two snags for 33 yards, including a season-long 30-yard reception.

#### > HIGH SCHOOL

Was one of the nation's most highly-touted tight end prospects after earning four varsity letters for coach Chuck Donahue at Southern Regional High School...Ended his superlative career as the Rams' alltime leading receiver with 1,817 yards on 103 receptions, with 16 touchdown catches...As a senior, made 33 catches for 530 yards and four scores to garner Under Armour All-America, all-state and first-team All-Shore honors...Played in the U.S. Army All-American Game following his senior season...His junior season featured a NJSIAA state runner-up finish and 50 catches for 954 yards and nine TDs...Named first-team All-Shore as a junior...Made 16 grabs for 276 yards and three scores to help the Rams to an 8-2 record and the school's first Shore Conference title since 1972 as a sophomore...Played on the defensive side of the ball and corralled six interceptions and 23 tackles...Rated as a four-star recruit by Rivals, Scout and 247Sports and a three-star prospect by ESPN...Rated as the top tight end recruit in the class of 2014 by 247Sports and was a Top 15 tight end prospect nationally according to ESPN, Rivals and Scout...Also was rated a Top 15 recruit in the state of New Jersey by ESPN, Rivals and 247Sports...A prep basketball and volleyball standout, earning a total of 12 letters in the three sports...Ended his career as the Rams' all-time leading scorer in basketball (1,867 points)...Named MVP of the East/West Basketball All-Star Game and was the champion of the 2014 state dunk contest...Helped Southern Regional to the NJSIAA State Championship...Was named the 2013 New Jersey Player of the Year.

#### > PERSONAL

Full name is Michael William Gesicki...Son of Michael and Donna Gesicki...Has two older sisters, Ashley and Kelsey...Enjoys playing sports, strength & conditioning, spending time with family and friends and going to the beach...Majoring in advertising and public relations...Born October 3, 1995 in Lakewood, New Jersey.

#### **GESICKI'S CAREER STATISTICS**

	AttYds.	Avg.	TD	LG	RecYds.	Avg.	TD	LG
2014	-	-	-	-	11-114	10.4	-	30
2015	-	-	-	-	13-125	9.6	1	33
2016	-	-	-	-	48-679	14.1	5	53
CAREER	-	-	-	-	72-918	12.8	6	53

### ➤ GESICKI'S CAREER HIGHS

Receptions	5; Four Times: Last at Rutgers, 11/19/16
Receiving Yards	88; at Indiana, 11/12/16
Receiving Touchdowns	
Longest Reception	53 yards; Minnesota, 10/1/16



**y**:



Punter | 6-2 | 196 Sophomore/Sophomore Smyrna, Ga./The Westminster Schools Major: Kinesiology

- Earned the starting punter role as a true freshman, garnering ESPN.com True Freshman All-American honors.
- Was presented with the President's Freshman Award, given annually to undergraduate degree candidates who have earned a 4.0 cumulative GPA based on at least 12 graded Penn State credits completed in their first semester of admission.
- Owns a perfect 4.0 cumulative GPA in the Schreyer Honors College following the spring semester.
- Twin brother, Tyler, is a long snapper at Northwestern University.
- One of three Nittany Lion returnees from Georgia.

#### > CAREER NOTES & RECORDS

**Season:** Broke the Penn State freshman season punting average record with 42.8 yards per punt, surpassing the record set by Jeremy Kapinos in 2003 (41.9)...Ranks No. 7 on Penn State's single-season chart.

**Game:** Set the Penn State freshman record for punting average in a game with five kicks for an average of 50.8 yards in the Rose Bowl against USC.

#### ➤ 2016 ➤ TRUE FRESHMAN SEASON

**Awards:** Selected to the *ESPN.com* True Freshman All-America Team...Named *Campus Insiders* Freshman All-America honorable mention...Named to the *ESPN.com* Big Ten All-Bowl Team...Earned All-Big Ten honorable mention from the conference coaches & media panel...Named to the *BTN.com* and *ESPN.com* All-Big Ten Freshman Team...Was a candidate for the Ray Guy Award, given to the nation's top collegiate punter...Earned The President's Freshman Award, which recognizes Penn State students for academic excellence...Had perfect 4.0 grade-point averages in both the fall and spring semesters.

Season: Started all 14 games at punter...Became just the third true freshman to start at punter since 1946 (1979, Ralph Giacomarro; 2014, Daniel Pasquariello)...One of 18 first-time starters in 2016...One of 27 freshmen (22 redshirt, 5 true) to appear in 2016...Had seven kicks downed inside the opponent's 10-yard line.

Final Rankings: No. 30 in the NCAA and No. 3 in the Big Ten in punting average (42.8 ypp).

Kent State (9/3): Hit six punts for 282 yards...Averaged 47.0 yards per punt, which is the sixth-best performance by a freshman in Penn State history...Booted a long punt of 58 yards...Pinned two punts inside the 20...Was the coaching staff's Special Teams Player of the Week. at Pitt (9/10): Punted five times - four in the first half - for 233 yards...Averaged 46.6 yards per punt...His 69-yard punt in the fourth quarter was a career long and Penn State's longest punt since Anthony Fera had a 69-yard punt (vs. Purdue, 2011)...The 69-yard punt is the second-longest punt by a freshman in Penn State history behind Fera's 74-yarder (2010)...Pinned the Panthers inside their own 20-yard line on three occasions, including two inside the 10...Pinned Pitt at its own 1-yard line with his first punt of the game. Temple (9/17): Hit three punts, including just one in the second half, averaging 35.0 yards per punt...Pinned Temple at its own 1-yard line on his first punt...Had two punts downed inside the Temple 20. at Michigan (9/24): Punted six times for an average of 45.0 yards...Pinned Michigan inside its own 10-yard line on a third guarter punt. Minnesota (10/1): Punted six times for an average of 39.2 yards...Dropped one punt inside the Minnesota 20. Maryland (10/8): Hit three punts for an average of 34.0 yards...Downed two punts inside the Maryland 20...Pinned Maryland at its own 7-yard line on his second punt of the afternoon...Had a punt blocked in the second quarter...Did not handle punting duties in the second half. Ohio State (10/22): Hit a career-high seven punts for 264 yards...Pinned three punts inside the OSU 20, including his sixth punt inside an opponent's 10-yard line in the first quarter... Four punts were fair caught by the Buckeyes. at Purdue (10/29): Punted three times for an average of 41.3 yards...Had one punt of 50-plus yards. lowa (11/5): Averaged 40.5 yards on two punts...Had two punts inside the lowa 20-yard line...One punt was downed at the lowa 11-yard line and one was fair caught at the 14-yard line. at Indiana (11/12): Booted six punts for an average of 38.8 yards... Had three kicks end in fair catches...Hit a long punt of 50 yards. at Rutgers (11/19): Hit three punts for an average of 47.7 yards...Knocked one punt inside the RU 20-yard line...Had one punt of 50 yards... One punt was fair caught. Michigan State (11/26): Averaged 46.8 yards per punt on four kicks...Had two punts downed inside the MSU 20-yard line, including one at the Spartan 2-yard line...Recorded one 50-plus yard punt with a 54-yard effort on his second kick of the game...Was the coaching staff's Special Teams Player of the Week. vs. Wisconsin (12/3): Hit a pair of punts for an average of 49.0 yards per punt...Had one punt land inside the Wisconsin 20-yard line...Was the coaching staff's Special Teams Player of the Week. vs. USC (1/2): Averaged 50.8 yards per punt, which is sixth-best in Penn State history...Had a long punt of 65 yards, which ranks No. 3 by a freshman punter in school history...Had one punt downed inside the USC 20-yard line...Made his first career tackle on a first quarter punt.



#### > HIGH SCHOOL

Three-year letterwinner for head coach Gerry Romberg at Westminster High School...Helped Westminster School to its first Class AAA Georgia State Championship since 1978 by kicking three field goals, including a 53-yard boot, and had two punts of 60 yards in the air in the final...Set a school record with a 56-yard field goal in a win over Adairsville...Rated as a five-star punter and a five-star kicker by the Kohl's Professional Camp...Named to the MaxPreps 2015 Medium Schools All-American first team as a punter...Earned first-team All-State honors as a placekicker in 2015...Claimed first-team South Fulton All-Metro and first-team Atlanta All-Metro by the Atlanta Journal Constitution as a senior... Was a firstteam All-Region 4-AAA Punter and first team Atlanta All-Metro by the Atlanta Journal Constitution in 2014...Claimed second-team All-State accolades in 2014...Claimed Touchdown Club of Atlanta All Metro All-Star Team honors as a senior...Invited to the Offense-Defense All-American Bowl...Selected for the Florida-Georgia High School All-Star Game...Had 41 punts with an average of 45.2 yards per punt...Had 19 punts downed inside the 20 as a senior...Was 54-for-54 on extra points in 2015...Has the three longest field goals in Westminster history (56, 53, 52)...Was 16-for-26 on field goals as a senior...Rated a fourstar prospect by Scout and a three-star prospect by Rivals, ESPN and 247Sports...Was the third-ranked punter in the country by 247Sports...Ranked as the No. 3 punter in the country and No. 2 punter in the South region by Scout...Rated the No. 8 kicker/punter by ESPN...Was a four-time letterwinner in soccer and a two-time letterman basketball at Westminster...Helped the Wildcats to the 2013 Georgia State High School Association Class AA Soccer Championship and a runner-up finish in 2014...Was a member of the National Honor Society...Was an AP Scholar and a member of the Discipline Council...Earned Honor Roll accolades.

#### > PERSONAL

Full name is Blake Thomas Gillikin...Son of Taryn and Walt Gillikin...Has a twin brother, Tyler...Mother was a swimmer at the University of Kansas...Father was a swimmer at the University of North Carolina...Tyler is a long snapper at Northwestern...Hobbies include skiing and traveling...Majoring in kinesiology...ls enrolled in Schreyer's Honors College...Born January 21, 1998 in Atlanta, Georgia.


#### **GILLIKIN'S PUNTING STATISTICS**

	Punts	Yards	Avg.	I-20	FC	50+	LG	BLK
2016	61	2,611	42.8	21	18	10	69	1
CAREER	61	2,611	42.8	21	18	10	69	1

#### ➤ GILLIKIN'S CAREER HIGHS

Punt Attempts	7; Ohio State, 10/22/16
Punt Yards	
Punt Average	50.8; vs. USC, 1/2/17
Longest Punt	

Note: Has one career tackle; vs. USC (1/2/17).



Blake Gillikin averaged 42.8 yards per punt in 2016, which ranks No. 7 on Penn State's single-season chart. He also posted a perfect 4.0 grade-point average during the fall semester in the Schreyer Honors College.



# **KEVIN GIVENS**

30

Defensive Tackle | 6-1 | 281 Junior/Sophomore Altoona, Pa./Altoona Area Major: Criminology

- Started six games as a redshirt freshman, earning All-Big Ten freshman team honors from BTN.com and ESPN.com.
- Grew up just 40 miles away from State College in Altoona.
- Showed well in the weight room during winter workouts, leading the defensive tackle group in agility
  (4.28), vertical jump (31.5"), power clean (375), squat (605) and bench press (420). He also cleared
  10 feet in the broad jump.
- One of seven Nittany Lion returnees from central Pennsylvania.

#### ➤ 2016 ➤ REDSHIRT FRESHMAN SEASON

**Awards:** Named to *Campus Insiders* Freshman All-America second team...Selected to the *BTN.com* and *ESPN.com* All-Big Ten Freshman Team...Named to the *Pro Football Focus* Big Ten Team of the Week following his performance vs. No. 2 Ohio State (10/22).

**Season:** Appeared in all 14 games with six starts...One of 18 first-time starters in 2016...One of 27 freshmen (22 redshirt, 5 true) to appear in 2016.

Final Rankings: No. 3 in the Big Ten and tied for No. 30 in the FBS with two fumble recoveries.

Kent State (9/3): Started his first career game...Made three stops...Recorded his first career tackle in the first quarter, a combined stop with Christian Campbell. Temple (9/17): Collected two tackles... Recorded his first career tackle for loss, a third-quarter solo takedown behind the line...A part of a front seven that limited Temple to just 38 rushing yards, the fewest since holding Illinois to 37 yards on the ground in 2015. at Michigan (9/24): Tied a career high with three stops. Minnesota (10/1): Recorded a career-high-tying three tackles...Had one tackle for loss, including a combined sack with Robert Windsor in the fourth quarter. Maryland (10/8): Had one tackle...Made the first full sack of his career with a solo takedown of Tyrrell Pigrome in the fourth quarter...A part of a defense that allowed 11 first downs...Helped limit Maryland to 14 points - all in the first half - 170 rushing yards and 270 yards of total offense, after the Terps entered averaging 43.2 points, 300.0 rushing and 466.2 yards of total offense per game. Ohio State (10/22): Made two tackles...Combined with Evan Schwan on a fourth down sack of J.T. Barrett to seal Penn State's first win over a top-2 team since 1990 (at No. 1 Notre Dame) and the first at home since 1982 (No. 2 Nebraska)...Helped the defense to a season-high 11.0 tackles for loss, the most TFLs since posting 11.0 vs. Maryland in 2015...The 11.0 tackles for loss were the most yielded by the Buckeyes since giving up 11.0 vs. Alabama (2015)...The 6.0 sacks given up by Ohio State are the most since yielding 7.0 against Virginia Tech (2014). at Purdue (10/29): Recovered his first career fumble in the fourth quarter...Helped Penn State force four turnovers. lowa (11/5): Made three hits, including a third-quarter sack of C.J. Beathard. at Indiana (11/12): Logged one tackle... Combined with Garrett Sickels on a first quarter sack of Richard Lagow...Broke up his first career pass in the fourth quarter...Recovered the second of Penn State's five fumbles...Was a part of a defense that forced a season-high five turnovers, the most since forcing five against Maryland in 2015...Penn State's five fumble recoveries were its most since recovering five versus FIU in 2007...Helped the Nittany Lion defense generate nine tackles for loss, marking the seventh time in 2016 the unit posted at least 9.0 TFL in a game.  $\textbf{at Rutgers (11/19):} \ \ \text{Notched two stops...} \ \ \text{Made a solo tackle for loss in the second quarter...}$ Aided the Nittany Lions in compiling nine tackles for loss, the eighth time in 2016 they recorded at least 9.0 stops behind the line of scrimmage. Michigan State (11/26): Made two tackles...Sacked Tyler O'Conner for a loss of eight yards on the final play of the third quarter. vs. Wisconsin (12/3): Had two solo stops...Made a solo stop on third down to force a Badger punt in the fourth quarter. vs. USC (1/2): Had two tackles.

### ➤ 2015 ➤ TRUE FRESHMAN SEASON

Redshirt season.

### > HIGH SCHOOL

Played 40 miles away from State College at Altoona Area High School for head coach John Franco... As a linebacker and defensive end, helped the Mountain Lions reach their first state playoff game as a member of the WPIAL...Earned *Pennsylvania Football News* first-team all-state (AAAA) honors as a senior...Named to PFN's #TeamPA Defensive All-Star Team...Named to the *Pittsburgh Post-Gazette* Fabulous 22 team...Also played as a fullback, rushing for 317 yards on 39 carries (8.1 avg.) as a senior... Recorded 115 tackles as a junior to earn All-WPIAL accolades...Rated a three-star prospect by *247Sports*, *ESPN, Rivals* and *Scout*...Ranked as the 16th-best prospect in the state by *247Sports*...Selected to play in the 2015 Big 33 Classic.

#### > PERSONAL

Full name is Kevin Rashawn Givens...Son of Ralphia Guthrie...Majoring in criminology...Born March 1, 1997 in Newark, New Jersey.

#### **GIVENS' CAREER STATISTICS**

	UT-AT	TT	FR	FC	ı	PBU	SACK	TFL
2016	12-14	26	-	2	-	1	4.5-28	7.0-33
CAREER	12-14	26	-	2	-	1	4.5-28	7.0-33

#### > GIVEN'S CAREER HIGHS

Tackles	
Sacks	1.0; Three Times: Last Michigan State, 11/26/16
Tackles for Loss	
Fumble Recoveries	1; Twice: Last at Indiana, 11/12/16
Pass Breakup:	1; at Indiana, 11/12/16



# STEVEN GONZALEZ

74

Offensive Line | 6-4 | 339 Junior/Sophomore Union City, N.J./Union City Major: History

- Gained valuable experience as a redshirt freshman, earning three starts in 11 appearances, with the
  offensive line battling through injuries.
- Will challenge for playing time on a veteran offensive line.
- Is one of 12 returning Nittany Lions from New Jersey.

#### ➤ 2016 ➤ REDSHIRT FRESHMAN SEASON

**Season:** Appeared in 11 games with three starts...One of 18 first-time starters in 2016...One of 27 freshmen (22 redshirt, 5 true) to appear in 2016...Made his first career start at Rutgers (11/19).

Kent State (9/3): Made his first career appearance. at Indiana (11/12): Saw his most extensive action of the season after Paris Palmer left the game in the first guarter. at Rutgers (11/19): Helped Penn State pile up its eighth game of 400-plus yards and the fourth game in 2016 with at least 500 yards... Protected Trace McSorley to the tune of 210 yards passing. Michigan State (11/26): Instrumental in Penn State gaining 463 yards of total offense...Helped Trace McSorley pile up 389 yards of total offense, the sixth-most in program history...McSorley threw for 376 yards - the fifth-highest total in school history - with four touchdown passes and rushed for 13 yards. vs. Wisconsin (12/3): Helped Penn State score 38 points, the most scored by a Wisconsin opponent since 2014 (Ohio State; 59)... Protected quarterback Trace McSorley, who threw for 384 yards, which ranks No. 4 in Penn State history and broke the Big Ten Championship Game passing record...Also gave McSorley time to connect on a Big Ten Championship Game-record four passing touchdowns...Paved the way for Saguon Barkley's 83 yards rushing, which enabled him to break Evan Royster's Penn State sophomore rushing record. vs. USC (1/2): Helped Penn State become the first team in Rose Bowl history with a 175-yard rusher and receiver in a game (Chris Godwin; 187 receiving yards and Saguon Barkley; 194 rushing yards)...Barkley and Godwin broke the Penn State bowl records for rushing yards and receiving yards in a bowl game, respectively...Penn State's 465 yards of total offense are fourth in the school's bowl history and the most since the 1996 Outback Bowl (487)...Protected Trace McSorley to the tune of 254 yards, including a Penn State bowl-record-tying four touchdown passes.

#### ➤ 2015 ➤ TRUE FRESHMAN SEASON

Redshirt season.

### > HIGH SCHOOL

Three-year letterman and two-year captain at Union City High School for head coach Wilbur Valdez... Named first-team All-New Jersey by MSGVarsity.com, becoming first player in school history to earn all-state honors...Selected first-team all-conference as a senior...Recorded 60 pancake blocks on the offensive line and 30 tackles and 10 sacks at defensive tackle in 2014...Set a school record with 5.0 sacks in a game...Rated a four-star prospect by 247Sports and ESPN and a three-star player by Rivals and Scout...Ranked as the seventh-best offensive guard and 79th overall prospect in the class by 247Sports, as well as a Top 5 prospect in New Jersey...Rated as a Top 5 prospect in the state by ESPN, seventh by Scout and 11th by Rivals.

#### > PERSONAL

Full name is Steven Jorge Gonzalez...Son of Jorge Gonzalez and Marlene Monzon...Has two brothers, Jorge and Jorge Luis, and three sisters, Karissa Prieto, Diana Gonzalez and Jennifer Gonzalez...Majoring in history...Would like to work in the sports industry...Born May 11, 1997 in Union City, New Jersey.



# STEVEN GRAMPP

81

Tight End/H-Back | 6-3 | 234 Sophomore/Freshman East Stroudsburg, Pa./East Stroudsburg North Major: Engineering

- Joined the Nittany Lions as a run-on in late August 2016.
- One of five Nittany Lion returnees from northeastern Pennsylvania.

#### > 2016 > TRUE FRESHMAN SEASON

Redshirt season.

#### > HIGH SCHOOL

Three-year letterman and 2015 team captain at East Stroudsburg North High School for head coach Chuck Dailey...Earned all-league honors as an offensive tackle one season.

#### > PERSONAL

Full name is Steve Joseph Grampp...Son of Nelly and Steve Grampp...Has two brothers, Mike and Kyle... Majoring in engineering...Born October 10, 1997 in East Stroudsburg, Pennsylvania.



# **GRANT HALEY**

Cornerback | 5-9 | 185 Senior/Senior Atlanta, Ga./The Lovett School Major: Advertising & Public Relations

- Teamed with Marcus Allen to make one of the most memorable plays in Penn State history as he scooped up Allen's blocked field goal and ran 60 yards for the game-winning touchdown against No. 2 Ohio State in 2016.
- Is the most experienced member of the cornerback room with 22 career starts.
- Owns a 3.38 cumulative grade-point average following the spring semester and took home CoSIDA Academic All-District honors for the first time in his career.
- · Is a two-time Academic All-Big Ten selection.
- Is a member of the Athletic Director's Leadership Institute.
- On pace to graduate in December with a degree in advertising and public relations.
- Was a standout baseball player in high school and had Scouting workouts with Major League Baseball teams before opting to concentrate on playing collegiate football.
- · One of three Nittany Lion returnees from Georgia.

### > CAREER NOTES & RECORDS

**Career:** Became the first player in school history to return a blocked field goal for a touchdown vs. Ohio State (10/22), taking it back 60 yards following a Marcus Allen block.

**Season:** Broke the Penn State season record with 32 kickoff returns in 2014 (Chaz Powell, 27; 2011), a mark since topped by Miles Sanders (33; 2016)...His 659 kickoff return yards in 2014 rank third on the school season list behind Powell (733 yards; 2011) and Sanders (688; 2016).



#### ➤ 2016 ➤ JUNIOR SEASON

**Awards:** Named CoSIDA Academic All-District...Earned Co-Big Ten Special Teams Player of the Week (Marcus Allen, PSU) and Rose Bowl Game Big Ten Player of the Week after returning a blocked field goal for the game-winning touchdown vs. No. 2 Ohio State (10/22)...Named Academic All-Big Ten for the second time in his career.

Season: Appeared in 12 games with 11 starts.

Minnesota (10/1): Totaled a career-high-tying seven stops. Maryland (10/8): Posted two tackles... Part of a defense that allowed a 11 first downs...Helped limit Maryland 14 points - all in the first half -170 rushing yards and 270 yards of total offense, after the Terps entered averaging 43.2 points, 300.0 rushing and 466.2 yards of total offense per game. Ohio State (10/22): Made three assisted tackles... Returned Marcus Allen's blocked field goal for 60 yards and the game-wining score with 4:27 to play in the fourth quarter...The return marked the first field goal return for a touchdown in Penn State history... Helped the defense hold Ohio State scoreless in two quarters for the first time since Michigan State in 2015, which was Ohio State's last loss. at Purdue (10/29): Made three tackles...Helped the defense hold Purdue to just 46 yards rushing, the second opponent held under 50 yards rushing in 2016. lowa (11/5): Totaled three tackles...Helped the defense hold lowa to just 30 yards rushing, which was 137.9 yards below the Hawkeyes' season average (167.9 ypg) entering the game...It was the fewest rushing yards allowed by Penn State since holding Massachusetts to three yards in 2014...It marked the first time Penn State held consecutive opponents to 46 yards rushing or fewer since 2007 (Notre Dame, zero yards; FIU, minus-3 yards)...It was the first time since Penn State joined the Big Ten that it held consecutive conference opponents to 50 yards or less of rushing. at Indiana (11/12): Made three solo stops...Broke up a career-high-tying two passes. at Rutgers (11/19): Made a pair of stops, including a solo tackle for loss in the third quarter...Aided the Nittany Lions in compiling nine tackles for loss, the eighth time in 2016 they recorded at least 9.0 stops behind the line of scrimmage. Michigan State (11/26): Logged four tackles...Combined with Evan Schwan on a fourth-quarter tackle for loss. vs. Wisconsin (12/3): Made five tackles - four solo...Had three tackles on Wisconsin's final drive...Made the final Penn State stop of the game on fourth-and-1 from the Penn State 24, holding first-team All-Big Ten running back Corey Clement to no gain. vs. USC (1/2): Equaled his career high with seven tackles - five solo - and two pass breakups...Made two stops on punt coverage.

# ➤ 2015 ➤ SOPHOMORE SEASON

**Awards:** Named All-Big Ten honorable mention from the media...Earned Academic All-Big Ten accolades.

**Season:** Started 11 games...Appeared in his first game of the season vs. Rutgers (9/19) after missing the first two games due to injury...Forced his first career fumble at Northwestern (11/7).

Rutgers (9/19): Grabbed the second interception of his career late in the second quarter...Recorded two tackles...Part of a defense that held Rutgers to just three points, the fewest in a Big Ten opener since limiting Minnesota to three points in 1994...Helped hold Rutgers to 43 rushing yards, the fewest since giving up just 33 yards to Maryland in 2014. San Diego State (9/26): Logged three stops, all solo tackles. Army (10/3): Recorded four tackles...Was a part of a defensive that limited Army to one pass attempt, the fewest by a Penn State opponent since at least 1966, and one completion, the fewest since 1976 (Ohio State)...The one completion tied for the fewest by a team in FBS in 2015 (by Georgia Southern vs. Western Michigan & by Boston College vs. Syracuse)...The one pass attempt was the fewest by an FBS team in 2015...Helped hold Army to just 32 passing yards, the fewest against the Nittany Lions in the Big Ten era (since 1993). **Indiana (10/10):** Made three tackles...Helped snap Indiana's string of nine games in which the Hoosiers scored 20-plus points...Part of a defense that held Indiana to 234 yards of total offense, the fewest allowed by PSU since giving up 221 at Indiana in 2014...Led a secondary that limited the Hoosiers' 155 passing yards, the fewest allowed by Penn State in a Big Ten game since allowing 68 to Indiana in 2014. at Ohio State (10/17): Had four stops...Added one pass breakup. vs. Maryland (10/24): Recorded two tackles...Added one pass breakup...Collected his second interception of the season and third of his career to end Maryland's first drive of the game...Grabbed one of three Penn State interceptions, its most in a game since picking off Rutgers five times in the Big Ten opener (9/13/14)...Helped the Nittany Lions force a season-high five turnovers. **Illinois (10/31):** Made two stops...Had 1.0 tackle for loss...Part of a defense that recorded its first Big Ten shutout since blanking Minnesota in 2009 (20-0)...Helped hold Illinois to just 167 yards (37 rushing, 130 passing), the fewest allowed since holding Minnesota to 138 yards (37 rushing, 101 passing) in 2009...As a unit, the defense forced a punt on 12 of Illinois' 15 possessions, with two ending with a turnover on downs and the other halted by an interception. at Northwestern (11/7): Tallied four tackles...Forced his first career fumble in the first quarter. Michigan (11/21): Had six tackles...Notched two pass breakups... Helped hold Michigan to less than 100 yards rushing, the fifth Penn State opponent that failed to reach 100 rushing yards (87 on 30 carries). at Michigan State (11/28): Made five tackles...Recorded one pass breakup. vs. Georgia (1/2): Made a career-high seven tackles (six solo)...Added his second career tackle for loss in the fourth quarter.

#### ➤ 2014 ➤ TRUE FRESHMAN SEASON

**Awards:** BTN.com Big Ten All-Freshman Team honorable mention selection...Earned Dean's List accolades in the 2014 fall semester.

Season: Appeared in all 13 games, seeing time on defense and special teams...Made his first career start in the New Era Pinstripe Bowl against Boston College...Served as the team's primary kickoff returner... Averaged 20.6 yards per return, with a long return of 44 yards...Broke the Penn State season record with 32 kickoff returns (Chaz Powell, 27; 2011) and his 659 kickoff return yards rank second on the school season list (Powell, 733 yards; 2011)...On defense, logged 18 tackles (12 solo)...Grabbed one interception and returned it for a touchdown against Temple, which was the first defensive touchdown scored by a Penn State true freshman since Paul Posluszny returned an interception against Indiana on the same date (Nov. 15) in 2003...One of three true freshmen to start on defense...Was among 16 Nittany Lions to make their first career start in 2014...Was one of nine true freshmen to make their debut during the season.

UCF (8/30): Made his collegiate debut at the Croke Park Classic in Dublin, Ireland...Returned four kickoffs for 118 yards...Opened the second half with a season-long 44-yard return. Akron (9/6): Returned one kickoff for 18 yards...Added his first two career tackles, making his first career stop on the punt coverage unit in the first quarter. at Rutgers (9/13): Made one tackle...Returned two kickoffs for 36 yards to earn the coaching staff's Special Teams Player of the Week. UMass (9/20): Made a season-high three stops, including two on special teams...Returned one kickoff for 25 yards. Northwestern (9/27): Returned four kickoffs for 67 yards, including a 21-yarder...Added one tackle. at Michigan (10/11): Returned two kickoffs for a 16.0-yard average, including a long of 20 yards. **Ohio State (10/25):** Recorded a pair of tackles in the double-overtime game...Returned two kickoffs for a 17.5 average, including a long of 22 yards. Maryland (11/1): Tied his season best with three stops...Added four kickoff returns for a 19.0 average. at Indiana (11/8): Collected two special teams tackles...Also returned one kickoff... Was selected the coaches' Special Teams Player of the Week. Temple (11/15): Grabbed his first career interception and returned it 30 yards for a touchdown to help Penn State become bowl eligible...His pick-six was the first defensive touchdown scored by a Penn State true freshman since Paul Posluszny returned an interception against Indiana on the same date in 2003...Added three stops...Helped limit Temple to just 61 rushing yards and eight first downs, the fewest for a Penn State opponent since Indiana State had eight in 2011...Returned three kickoffs for 72 yards, including a 31-yard return, to earn the coaches' Special Teams Player of the Week for the third time. at Illinois (11/22): Returned one kickoff for 21 yards...Posted one pass breakup. Michigan State (11/29): Made one tackle...Returned five kickoffs for a 21.4-yard average. Boston College (12/27): Made his first career start at cornerback in the New Era Pinstripe Bowl at Yankee Stadium...Helped limit the Eagles to just 97 yards passing... Returned two kickoffs for a 19.0-yard average, with a long return of 24 yards.

#### > HIGH SCHOOL

A four-year letterman as a standout two-way player for head coach Mike Muschamp at The Lovett School...A two-year team captain...Named the *Associated Press* Georgia Class 2A Offensive Player of the Year and the South Fulton All-Area Offensive Player of the Year as a senior...Compiled more than 1,500 rushing yards and 27 touchdowns as a running back and added six interceptions at cornerback during his final prep season...Led the Lions to the Georgia Class AA State Championship...Was named to the *MaxPreps* Small School All-America second-team in 2013...Selected to play in the Georgia Rising Senior Bowl and the Georgia East-West Bowl...Selected all-state as a junior and was a three-time team MVP... Rated as a three-star prospect by all four major recruiting services...Ranked among the nation's Top 50 defensive backs by 2475ports and ESPN...Also lettered four times in baseball, twice in basketball and twice in track and field...Earned a bronze medal on the National Latin Exam.

#### > PERSONAL

Full name is Grant Dennis Haley...Son of Leon Haley Jr. and Carla Neal-Haley...Has one younger brother, Wesley, and one younger sister, Nichelle...Mother was a member of the Penn State track and field team... Majoring in advertising and public relations...Would like to pursue a career in sports broadcasting or network television administration...Born January 6, 1996 in Southfield, Michigan.

### HALEY'S DEFENSIVE STATISTICS

	UT-AT	TT	FR	FC	Т	PBU	SACK	TFL
2014	12-6	18	-	-	1	2	-	-
2015	27-15	42	1	-	2	7	-	2.0-10
2016	23-16	39	-	-	-	4	-	1.5-4
CAREER	62-37	99	1	-	3	13	-	3.5-14

### HALEY'S KICKOFF RETURN STATISTICS

	Returns	Yards	Avg.	TD	LG
2014	32	659	20.6	0	44
2015	0	0	0	0	0
2016	-	-	-	-	-
CAREER	32	659	20.6	0	44

#### > HALEY'S CAREER HIGHS

Tackles	
	·
Tackles for Loss	1.0; Twice: Last at Rutgers, 11/19/16
Forced Fumbles	1; at Northwestern, 11/7/15
Interceptions	1; Three Times: Last vs. Maryland, 10/24/15
Long Interception Return	
Pass Breakups	2; Three Times: Last vs. USC,1/2/17
Kick Returns	5; vs. Michigan State, 11/29/14
Kick Return Yards	118; vs. UCF, 8/30/14
Long Kick Return	44 yards; vs. UCF, 8/30/14
Rush Attemnts	1; at Michigan, 10/11/14
•	2; at Michigan, 10/11/14

Note: Has two career touchdowns - returned a blocked kick 60 yards for a touchdown vs. Ohio State in 2016 and returned an interception 30 yards for a score against Temple in 2014.



# DAESEAN HAMILTON

5

Wide Receiver | 6-1 | 204 Graduate/Senior Fredericksburg, Va./Mountain View Major: Telecommunications (2nd degree)

- Enters the season as the team's active leader in career receptions with 161 catches for 1,985 yards.
- Is tied for fourth on Penn State's all-time receptions list.
- Shared the 2016 Frank Patrick Memorial "Total Commitment" Award with Brandon Smith. The award
  goes to the squad members who consistently follow through with their responsibilities in all facets of
  the football program and does so in an exemplary manner.
- Added nearly 15 pounds of muscle and lost 3 percent body fat during the offseason.
- Spent the summer interning in the video production department of the State College Spikes, the St. Louis Cardinals' Short-Season A affiliate.
- Graduated in December with his degree in advertising and public relations and is one of five Nittany Lions to have their degree.
- On pace to graduate in December with his second degree in telecommunications.
- · Born in Okinawa, Japan while his parents served in the United States Marine Corps.
- · Is one of seven returning Nittany Lions from Virginia.

#### > CAREER NOTES & RECORDS

Career: Caught at least one pass in 34-straight games to begin his career, a streak that was snapped vs. lowa (11/5)...Has at least one catch in 38 of 40 career games...Ranks tied for No. 4 on Penn State's all-time receptions list with 161 catches...Ranks 10th on Penn State's all-time receiving yardage list (1,985)...Has 16 career games with five-plus receptions...Is one of just 14 Nittany Lions with 100-plus career receptions, joining former teammate Chris Godwin (154; 2014-16) and current assistant coach Terry Smith (108; 1989-91)...Hamilton and Godwin were just the second set of teammates with 100-plus career receptions, joining Derrick Williams, Jordan Norwood and Deon Butler (2005-08).

Season: His 82 catches in 2014 rank second on Penn State's single-season charts, trailing only Allen Robinson (97 in 2013)...Broke the Penn State freshman season records for receptions and receiving yards in 2014...In just the sixth game of the season, broke the Penn State freshman record for receptions in a season with his second of seven catches at Michigan, passing Deon Butler's mark of 37 from the 2005 season...Set the program freshman record for receiving yards in a season against Maryland, passing Butler's mark of 691 yards in 2005...One of just six Penn State freshmen to record a 100-yard receiving game and his four 100-yard efforts are the most by a Penn State freshman, surpassing Butler's two from 2005.

**Game:** Broke the Penn State freshman records for receptions (14) and receiving yards (165) in a game in 2014... Broke the Penn State game reception record with 14 catches against No. 13 Ohio State.

#### **> 2016 > JUNIOR SEASON**

**Awards:** Named Academic All-Big Ten for the third time in his career.

Season: Appeared in all 14 games with 13 starts.

Kent State (9/3): Had two catches for nine yards and one touchdown. at Pitt (9/10): Hauled in a game-high eight receptions for 82 yards...Caught the 2-point conversion pass from Trace McSorley that pulled Penn State within three points with 5:00 to play in the game...Had one tackle. **Temple** (9/17): Collected two catches for 50 yards...Closed the third quarter with a 45-yard catch-and-run to set up a 30-yard Tyler Davis field goal...Recovered a Temple on-side kick attempt late in the fourth quarter. at Michigan (9/24): Made one catch for 11 yards...Gained 11 yards and a first down on Penn State's touchdown drive in the fourth quarter. Minnesota (10/1): Pulled down three passes for 17 yards. Maryland (10/8): Made two grabs for 35 yards. Ohio State (10/22): Had one catch for 34 yards on Penn State's first scoring drive. at Purdue (10/29): Made one catch for 14 yards. at Indiana (11/12): Caught three passes for 85 yards...Hauled in a career-long 54-yard catch to set up the first rushing touchdown of the game for Saquon Barkley. at Rutgers (11/19): Caught two passes for 35 yards. Michigan State (11/26): Got Penn State's second scoring drive started with a leaping grab for 16 yards on the sideline for his only catch of the game. vs. Wisconsin (12/3): Pulled down a game-high eight catches, which ranks second in Big Ten Championship Game history (9; Keshawn Martin, MSU)... Totaled 118 yards receiving on the night for his fifth career 100-yard game...Caught all eight targets, with five of his catches going for first downs...Had receptions of 38 and 25 yards on Penn State's goahead scoring drive in the fourth quarter.

#### ➤ 2015 ➤ SOPHOMORE SEASON

Awards: Named honorable-mention All-Big Ten from the media...Named Academic All-Big Ten.

Season: Appeared in 13 games with 12 starts.

at Temple (9/5): Made one catch for five yards. Buffalo (9/12): Tied for second on the team with three catches for 15 yards...Caught a 5-yard touchdown pass to begin the fourth quarter. Rutgers (9/19): Made a team-high five grabs for 86 yards...Caught a 48-yard pass from Christian Hackenberg in the second quarter, the longest pass play of the season for Penn State. San Diego State (9/26): Tied for game high with five receptions (Godwin)...Totaled 40 yards on his five receptions. Army (10/3): Grabbed one pass for 12 yards...Made his lone catch on third-and-4 to move the chains prior to Nick Scott's 11-yard touchdown run. Indiana (10/10): Caught two passes for 49 yards...Had a 39-yard touchdown reception in the second quarter. at Ohio State (10/17): Caught two passes for 13 yards, including an 8-yard touchdown pass in the third quarter. vs. Maryland (10/24): Caught five passes for 96 yards and one touchdown...Had three catches of 20-plus yards...Made a 20-yard touchdown grab midway through the third guarter...Hauled in a 38-yard reception on Penn State's first scoring drive of the game...Had a 24-yard reception that helped set up Joe Julius' 40-yard field goal late in the second quarter. Illinois (10/31): Caught four passes for 54 yards...Had three third down catches to extend two of Penn State's scoring drive...Grabbed a 19-yard pass to convert on third-and-16 on the opening drive of the third quarter, leading to the Nick Scott completion to Christian Hackenberg for a touchdown. at Northwestern (11/7): Grabbed three passes for 56 yards and one touchdown...Made a 32-yard reception on a reverse pass from fellow wide receiver Geno Lewis, diving into the end zone for the score. Michigan (11/21): Caught one pass for five yards. at Michigan State (11/28): Grabbed eight passes for 78 yards. vs. Georgia (1/2): Grabbed five passes for 71 yards and one touchdown...Caught a 20-yard touchdown pass in the back of the end zone in the fourth quarter to pull Penn State within seven points with 6:14 to play.

# > 2014 > REDSHIRT FRESHMAN SEASON

**Awards:** Selected to the *College Football News* (second team) and *Athlon Sports* (third team) Freshman All-America teams...Tabbed second-team All-Big Ten by the media and honorable-mention All-Big Ten by the coaches...Named All-Big Ten second team by *Phil Steele's College Football*...Selected to the Big Ten All-Freshman Team by *BTN.com*, *ESPN.com* and *247Sports*...Was an Academic All-Big Ten honoree for the first time in his career.

Season: Started all 13 games in his first season on the field...Led the Big Ten in receptions from start to finish

**Final Rankings:** Led the Big Ten with 82 receptions, ranked fourth with 69.2 receiving yards per game and fifth with 889 receiving yards...Paced the conference and finished 28th nationally with 6.3 receptions per game...Only freshman averaging more than 5.8 catches per game in the NCAA and was one of six freshmen that averaged 70.0 or more receiving yards per game.

**UCF** (8/30): Started his first career game in the Croke Park Classic in Dublin, Ireland...Broke the Penn State freshman record for receiving yards (165) and catches (11)...Selected Big Ten Co-Freshman of the Week... Became the first Nittany Lion freshman since 2005 to eclipse 100 receiving yards in a game (Deon Butler and Jordan Norwood)...His 165-yard performance ranks tied for 13th in Penn State history...Hamilton and Geno Lewis became the eighth pair of teammates to record 100-plus receiving yards in the same game and the first tandem to log 150-plus yards in the same game in school history...Of his 165 receiving yards, 107 came in the first half, including a 44-yard catch to set up first-and-goal from the UCF 3-yard line. **Akron** (9/6): Led the team with seven catches (69 yards) in the win. **at Rutgers** (9/13): Hauled in a team-high eight passes for 103 yards...Caught a 47-yard pass in the third quarter that led to a field goal...Combined



with Geno Lewis to give Penn State multiple games with two receivers over 100 yards for the first time since 1994 (Bobby Engram and Freddie Scott; three times). **UMass (9/20):** Ranked second on the team with four catches for 65 yards, including a 35-yard reception that set up a Penn State touchdown in the second quarter. Northwestern (9/27): Led the team with 100 yards receiving and six catches, including a 51-yard reception in the second quarter. at Michigan (10/11): Caught his first career touchdown pass on a 10-yard scoring strike in the second quarter, highlighting a seven-catch, 58-yard effort...With his second of seven receptions at Michigan, moved past Deon Butler's school freshman record for catches in a season. **Ohio State (10/25):** Broke the Penn State game receptions record and in the process his own freshmen receptions record with 14 catches for 126 yards to earn his second Big Ten Freshman of the Week award... Made three catches on the Nittany Lions' 77-yard game-tying drive late in regulation to force overtime. Maryland (11/1): Rewrote the program record for yards in a season by a freshman in a five-catch, 42-yard performance, finishing the game with 728 yards, passing Deon Butler's mark of 691 in 2005. at Indiana (11/8): Caught two passes (33 yards) in the win. Temple (11/15): Tallied a team-high four grabs (26 yards). Michigan State (11/29): Hauled in six passes for 55 yards. Boston College (12/27): One of three receivers with seven catches, which tied him for second in the Penn State bowl game record books... Accounted for 51 yards and made his second touchdown catch of the season, a 16-yard grab in traffic midway through the fourth quarter, to tie the game at 21-21.

# ➤ 2013 ➤ TRUE FRESHMAN SEASON

Redshirt season due to a wrist injury.

#### > HIGH SCHOOL

One of the top playmakers in Virginia, a four-year letterman at wide receiver for head coach Lou Sorrentino at Mountain View High School...As a senior, named honorable-mention all-state and earned first-team all-district, all-area and all-region honors...Made 64 catches for 1,073 yards and 10 touchdowns as a senior to earn Commonwealth District Offensive Player of the Year...A two-time team captain...Garnered honorable-mention all-state, as well as first-team all-district, all-area and all-region as a junior...Invited to play in the Chesapeake Bowl and the U.S. Army All-American Game...Ranked a four-star recruit by ESPN and a three-star prospect by Rivals, Scout and 247Sports...Ranked among the top 20 recruits in the state of Virginia and was a Top 60 wide receiver, according to all four recruiting services...Graduated with honors and earned an advanced diploma from Mountain View, while attaining Academic All-Conference during his career...Lettered three times in basketball.

#### > PERSONAL

Full name is DaeSean Kameron Hamilton...Son of Johnie and Madgeline Hamilton...Has two brothers, Ahmad and Darius, and two sisters, Danielle and Jasmine...Both parents were members of the United States Marine Corps...Enjoys strength conditioning, video games and reading...Graduated in December with his degree in advertising and public relations...Is working on his second degree in telecommunications...Born March 10, 1995 in Okinawa, Japan.

### HAMILTON'S CAREER STATISTICS

	AttYds.	Avg.	TD	LG	RecYds.	Avg.	TD	LG
2014	8-32	4.0	-	11	82-899	11.0	2	51
2015	-	-	-	-	45-580	12.9	6	48
2016	1-(-12)	(-12.0)	-	-	34-506	14.9	1	54
CAREER	9-20	2.2	-	11	161-1,985	12.3	9	54

>	HAMILTON'	S CA	RFFR	HIGHS
	HALILLIUM	JUH	nlln	IIIUII3

Desentions	14. Ohio Stato 10/25/14
Receptions  Receiving Yards	
Receiving Touchdowns	
Longest Reception	54 yards; at Indiana, 11/12/16
Rushing Attempts	3; at Illinois, 11/22/14
Rushing Yards	14; at Illinois, 11/22/14
Longest Rush	11 yards; at Illinois, 11/22/14
All-Purpose Yards	165; vs. UCF, 8/30/14
Tackles	1; Twice: Last at Pittsburgh, 9/10/16

Note: Has two career tackles



Wide receiver DaeSean Hamilton returns for his senior season. He ranks tied for No. 4 on Penn State's all-time receptions list with 161 catches and No. 10 in career receiving yardage with 1,985 yards.



# **CODY HODGENS**

8

Wide Receiver | 5-7 | 171 Graduate/Senior Wesley Chapel, Fla./Robinson Major: Educational Leadership (master's)

- Joined the team as a graduate transfer the summer of 2016.
- Graduated from Florida International in May 2016 with his degree in physical education and sports
  and fitness and is one of five Nittany Lions to have their degree.
- On pace to graduate in December with his master's degree in educational leadership.
- Brother, Blake, is a sophomore pitcher on the Penn State baseball team.
- Joins Amani Oruwariye as the lone returning Nittany Lions from Florida.

### > 2016 > JUNIOR SEASON

**Season:** Appeared in one game...Made his Penn State debut vs. Michigan State (11/26)...Earned Dean's List accolades in the 2016 fall semester...Posted a perfect 4.0 GPA in the 2017 spring semester.

### > 2015 > SOPHOMORE SEASON (AT FLORIDA INTERNATIONAL)

Appeared in two games...Made season debut versus Old Dominion (10/24).

#### > 2014 > REDSHIRT FRESHMAN SEASON (AT FLORIDA INTERNATIONAL)

Appeared in two games...Registered one reception for 16 yards versus Wagner (9/6)...Made season debut versus Bethune-Cookman (8/30)...Missed the final 10 games of the season due to injury...Named to the 2014-15 C-USA Commissioner's Academic Honor Roll.

### ➤ 2013 ➤ TRUE FRESHMAN SEASON (AT FLORIDA INTERNATIONAL)

Redshirt Season.

# > HIGH SCHOOL

Four-year letterman and 2012 team captain at Robinson High School for head coach Mike Depue... Selected as 2013 Tampa Bay Times All-Hillsborough County honorable mention...Named 2012 Florida High School Football Class 5A Elite Team honorable mention...Selected as one of the Top 10 punters in the Tampa Bay Area by *BigCountyPreps.com.*...Was a wide receiver, kicker and punter in high school... Helped the Knights to the 2012 Regional Championship and the Class 5A State Semifinal...Grabbed 13 receptions for 243 yards as a senior...As a punter in 2012, had 30 attempts for a 37.6 average...Named team Wide Receiver of the Year in 2012...Was the 2010 Student-Athlete of the Year...Also played soccer and baseball and ran track...Member of the National Honor Society...Graduated with a 5.2 GPA from the honor's program.

#### > PERSONAL

Full name is Cody Austin Hodgens...Son of Jenna and Bud Hodgens...Has one brother, Blake...Blake is a member of the Penn State baseball team...Father played football at East Tennessee State...Mother was a swimmer at Penn State...Earned his degree in physical education and sports and fitness at Florida International in 2016...Working on his master's in educational leadership...Enjoys boating and golfing... Born July 28, 1995 in Tampa, Florida.



# JONATHAN HOLLAND

18

Tight End/H-Back | 6-4 | 240 Junior/Sophomore Brandywine, Md./The Bullis School Major: Labor & Employment Relations

- Made significant strides during spring practice and is in line to become a contributor for the tight ends.
- Added 12 pounds of muscle and trimmed 5 percent body fat since arriving on campus in July 2015.
- Led all receivers in the Blue-White Game with eight catches for 62 yards for the Blue squad.
- Attended The Bullis School with sophomore linebacker Cam Brown.
- Is one of 10 returning Nittany Lions from Maryland.

#### > 2016 > REDSHIRT FRESHMAN SEASON

**Season:** Appeared in 12 games, primarily on special teams...One of 27 freshmen (22 redshirt, 5 true) to appear in 2016.

Kent State (9/3): Made his collegiate debut.

#### ➤ 2015 ➤ TRUE FRESHMAN SEASON

Redshirt season.

#### > HIGH SCHOOL

Three-year letterman and captain his senior year at the Bullis School for head coach Patrick Cilento... Played with fellow Nittany Lion Cam Brown...Named first-team Associated Press all-state honoree... Selected as second-team All-Metro by the Washington Post in 2014...Led the Bulldogs to IAC titles in 2013 and 2014, while claiming all-conference honors both years...Selected to play in the Crab Bowl and Big 33 Classic...Recorded 51 tackles, five for loss, and three sacks at defensive end...Caught 22 passes for 311 yards and four touchdowns as a senior in 2014...Rated a four-star prospect by ESPN and a three-star player by 247Sports, Rivals and Scout...Ranked as a Top 5 prospect in Maryland and a Top 300 overall prospect in the class by ESPN...Ranked as 18th-best tight end in the nation and 12th-best prospect in the state by Rivals...Also wrestled in high school.

#### > PERSONAL

Full name is Jonathan Kacela Holland...Son of Robert and LaShawne Holland...Has a brother, Adam, and a sister, Zoe Lynn...Hobbies include ceramics...Majoring in labor and employment relations...Would like to become an entrepreneur...Born December 13, 1996 in Laurel, Maryland.



# IMMANUEL IYKE

96

Defensive Tackle | 6-2 | 280 Junior/Sophomore Hackettstown, N.J./Parsippany Hills Major: Telecommunications

- · Joined the Nittany Lions as a run-on in the summer of 2016.
- $\bullet \ \ \text{Will add depth to the defensive tackle position after a productive redshirt season on the scout team.}$
- Served in the United State Marines for nearly five years, rising to the rank of corporal.
- Was born in Benin City, Edo, Nigeria.
- · Is one of 12 returning players on the roster from New Jersey.

# ➤ 2016 ➤ REDSHIRT FRESHMAN SEASON

**Season:** Appeared in one game...Made his collegiate debut vs. Michigan State (11/26)...One of 27 freshmen (22 redshirt, 5 true) to appear in 2016...A former United States Marine, lyke led the team onto the field carrying the American flag on Nov. 5 vs. lowa during Penn State's Military Appreciation Game.

#### > HIGH SCHOOL

Earned one letter at Parsippany Hills High School under head coach Dave Albano...Claimed all-district first team accolades as a senior...Named to the All-Northwest Jersey National Division Football Second Team as a linebacker in 2010...Was honorable mention all-region as a senior.

### > PERSONAL

Full name is Immanuel lyke...Son of Bennita and Timmi lyke...Has one sister, Glory...Majoring in telecommunications...Served in the United State Marines for nearly five years, rising to the rank of corporal...Born May 25, 1992 in Benin City, Edo, Nigeria.



# STERLING JENKINS

**7**6

Offensive Line | 6-8 | 326 Junior/Sophomore Pittsburgh, Pa./Baldwin Major: English

- · Saw time on special teams as a redshirt freshman.
- At 6-feet-8, is equal with Charlie Shuman as the tallest player on the team.
- Is a relative of Chappie Hill, who was a letterman on the 1956 Penn State football team
- Is one of six returning players on the roster from western Pennsylvania.

#### > 2016 > REDSHIRT FRESHMAN SEASON

Season: Appeared in 11 games...One of 27 freshmen (22 redshirt, 5 true) to appear in 2016.

Kent State (9/3): Made his collegiate debut.

#### ➤ 2015 ➤ TRUE FRESHMAN SEASON

Redshirt season.

#### > HIGH SCHOOL

Played for head coach Pete Wagner at Baldwin High School...Earned prep All-American honors as an offensive tackle...Played in the Under Armour All-American Game at Tropicana Field in St. Petersburg, Florida...Rated as a four-star prospect by all four of the major recruiting services: 247Sports, ESPN, Rivals and Scout...Ranked as the top player in the state of Pennsylvania by ESPN and Scout...Ranked fourth among offensive line prospects by Scout and ninth by ESPN...Tabbed as the No. 57 player nationally by Scout and No. 105 by ESPN.

#### > PERSONAL

Full name is Sterling Alexander Jenkins...Son of Adam Jenkins and Suzanne Hall...Has three brothers, Jadyn, C.J. and Malcolm, and three sisters, Angeleia, Adma and Ava...Relative, Chappie Hill, was a letterman on the 1956 Penn State football team...Enjoys biking, reading and playing video games... Majoring in English...Born December 5, 1996 in Pittsburgh, Pennsylvania.



Former Marine Immanuel lyke led the Nittany Lions onto the field during the team's Military Appreciation game against Inwa





# JAN JOHNSON

36

Linebacker | 6-2 | 226 Junior/Sophomore Mohnton, Pa./Governor Mifflin Major: Psychology

- Wrestled at heavyweight in eight duals for the 2016 NCAA Champion Penn State wrestling team.
- Comes from a family of Penn State athletes as his father (1981-84) and uncle (1979-82) wrestled and mother (1983-86) and aunt (1986-89) swam for the Nittany Lions.
- · One of 18 returning Nittany Lions from eastern Pennsylvania.

#### > 2016 > REDSHIRT FRESHMAN SEASON

**Season:** Appeared in one game...One of 27 freshmen (22 redshirt, 5 true) to appear in 2016...Was one of three Penn State linebackers to suffer a season-ending injury...Earned Dean's List accolades in the 2016 fall semester.

**at Michigan (9/24):** Made his collegiate debut in the second quarter...Totaled his first two career tackles...Left the game in the second quarter with a season-ending injury.

#### ➤ 2015 ➤ TRUE FRESHMAN SEASON

Redshirt season...Was a member of Penn State's National Championship wrestling team...Wrestled at heavyweight in eight duals.

#### > HIGH SCHOOL

Four-year letterman for head coach Dominic Vecchio at Governor Mifflin High School...Was team captain his senior year...Helped lead the Mustangs to four consecutive Berks County Championships...Played linebacker for three years and quarterback for two seasons...Named to 2014 Pennsylvania Football Writers' All-State Team Class AAAA...Selected to the Big 33 Classic and the Berks County All-Star game... Had 1,200 rushing yards with 20 touchdowns and 900 passing yards with 12 touchdowns as a senior... Accounted for 800 rushing yards and 600 passing yards as a junior...Totaled 900 rushing yards, 850 passing yards and 16 touchdowns as a sophomore...Also lettered in wrestling (four times), track & field (three times) and lacrosse (one time) at Governor Mifflin...Was a two-time Class AAA State Champion, a two-time District 3 Champion in wrestling and a four-time Berks County Champion in wrestling at the 145-pound weight class.

### > PERSONAL

Full name is Jan Curtis Johnson Jr....Son of Jan and Theresa Johnson...Has two sisters, Gabriella and Rachel...Father was a wrestler at Penn State from 1981-84 and mother was a swimmer for the Nittany Lions from 1983-86...Also has an uncle, Joel Johnson, who wrestled at Penn State (1979-82) and an aunt, Deborah Hayes, who was a swimmer at Penn State (1986-89)...Aunt, Kerry Johnson, attend Penn State... Enjoys hunting and fishing...Majoring in psychology...Born April 9, 1996 in Reading, Pennsylvania.

### JOHNSON'S CAREER STATISTICS

	UT-AT	TT	FR	FC	ı	PBU	SACK	TFL
2016	1-1	2	-	-	-	-	-	-
CAREER	1-1	2	-	-	-	-	-	

#### > JOHNSON'S CAREER HIGHS



# **JUWAN JOHNSON**

Wide Receiver | 6-4 | 227 Junior/Sophomore Glassboro, N.J./Glassboro

- Major: Telecommunications

  Had an outstanding spring and is primed to join the rotation in a deeply-talented receiving corps.
- Presented the 2017 Red Worrell Award for the offensive player who has best demonstrated exemplary conduct, loyalty, interest, attitude and improvement during spring practice.
- Saw extensive time on special teams, finishing second on the team with nine special teams tackles, eight of which came on kickoffs.
- Had a game-high 81 yards and a touchdown on seven catches for the Blue team in the Blue-White Game.
- Is one of 12 returning Nittany Lions from New Jersey.

#### ➤ 2016 ➤ REDSHIRT FRESHMAN SEASON

Awards: Named Academic All-Big Ten.

**Season:** Appeared in all 14 games, primarily on special teams...One of 18 first-time starters in 2016... Made his first career start at Purdue (10/29)...One of 27 freshmen (22 redshirt, 5 true) to appear in 2016...Ranked second on the team with nine special teams tackles (8 kickoff, 1 punt).

Kent State (9/3): Made his collegiate debut. at Pitt (9/10): Collected his first collegiate reception, a 27-yard grab from Trace McSorley on Penn State's final scoring drive of the game. Minnesota (10/1): Made one special teams tackle. Maryland (10/8): Had one special teams tackle. at Purdue (10/29): Made two special teams tackles. at Indiana (11/12): Had one stop on kickoff return. at Rutgers (11/19): Blocked a third-quarter punt that set up Penn State's first touchdown of the game...Made one tackle on special teams...Returned one punt for 20 yards...Was the coaching staff's Special Teams Player of the Week. Michigan State (11/26): Lone reception came in the fourth quarter, going for 43 yards. vs. Wisconsin (12/3): Made one solo stop on kickoff coverage. vs. USC (1/2): Made two special teams tackles.

#### > 2015 > TRUE FRESHMAN SEASON

Redshirt season.

#### > HIGH SCHOOL

Played at Glassboro High School for head coach Mark Maccarone...Recorded 42 catches for 804 yards and nine touchdowns as well as two rushing touchdowns as a senior in 2014...Made 22 stops as a defensive back...Participated in The Opening, an all-star prospect camp held on the Nike campus, in 2014 and the 2015 U.S. Army All-American Bowl...Rated as a four-star prospect and a Top 5 player in New Jersey by all four major recruiting services: 247Sports, ESPN, Rivals and Scout...Ranked as a Top 25 receiver in the class by 247Sports, ESPN and Rivals and the 134th overall player in the class by Rivals...Also played basketball.

#### > PERSONAL

Full name is Juwan Perry Johnson...Son of George and Ida Johnson...Has two older brothers, Darreus and George Jr....Majoring in telecommunications...Born September 13, 1996 in Stratford, New Jersey.

# JOHNSON'S CAREER STATISTICS

	AttYds.	Avg.	TD	LG	RecYds.	Avg.	TD	LG
2016	-	-	-	-	2-70	35.0	-	43
CAREER	-	-	-	-	2-70	35.0	-	43

### > JOHNSON'S CAREER HIGHS

Receptions	1; Twice: Last Michigan State, 11/26/16
•	
	43 yards; Michigan State, 11/26/16
Tackles	2; Twice: Last vs. USC, 1/2/17
Blocked Punt	1: at Rutgers, 11/19/16

Note: Has nine career tackles.



Juwan Johnson had a stellar spring and was named the 2017 Red Worrell Award for the offensive player who has best demonstrated exemplary conduct, loyalty, interest, attitude and improvement during spring practice.



# T.J. JOHNSON

18

Cornerback | 6-2 | 185 Sophomore/Freshman Cleveland, Ohio/Euclid Major: Liberal Arts

- · Was a valuable member of the scout team during his redshirt season in 2016.
- Had five tackles, including 1.5 stops for a loss, and an interception, which he returned for six yards, for the white team in the 2017 Blue-White Game.
- One of three returning Nittany Lions from Ohio.

#### > 2016 > TRUE FRESHMAN SEASON

Redshirt season.

### > HIGH SCHOOL

Named to All-Ohio Division I first team as a senior...Selected to the *Cleveland.com* Football All-Star first team...Earned Northeast Ohio Lakes All-District football first team honors in 2015...Had 31 tackles, five interceptions and 13 passes defended in 2015...Registered 50 tackles and an interception as a junior... Rated as a three-star recruit by *ESPN*, *Scout* and *247Sports*, while earning two stars from *Rivals*...Ranked as No. 38 recruit in Ohio and No. 59 cornerback overall by *Rivals*...Ranked as the 39th-best recruit in Ohio and No. 87 cornerback by *247Sports*...Rated No. 72 prospect in the state of Ohio by *ESPN*.

#### > PERSONAL

Full name is Anthony Terrence Johnson Jr....Son of Naomi Rembert and Anthony Johnson-Motley Sr.... Has three brothers, Ricardo Rembert, Carl Johnson and Darius Lewis, and two sisters, Kiara Johnson and Carrington Johnson-Motley...Hobbies include working out, playing basketball and playing the trumpet...Majoring in liberal arts...Would like to become a sports agent or sports analyst on television or radio...Born April 10, 1997 in Cleveland, Ohio.



# **ELLISON JORDAN**

43

Defensive Tackle | 6-0 | 290 Sophomore/Freshman Upper Marlboro, Md./Gilman School Major: Division of Undergraduate Studies

- Was a multi-sport athlete at the Gilman School, earning letters in football track & field and wrestling.
- · Is among 10 returning Nittany Lions from Maryland.
- One of three Nittany Lions to hail from Upper Marlboro, Maryland (Marcus Allen, Tariq Castro-Fields).

#### ➤ 2016 ➤ TRUE FRESHMAN SEASON

Redshirt season.

#### > HIGH SCHOOL

Was a four-time letterwinner for head coach Biff Poggi at the Gilman School...Served as team captain as a senior...Played in the Under Armour All-American Game...Helped the Greyhounds to the Maryland Interscholastic Athletic Association A Conference Championship...Gilman finished 10-1, ranking No. 1 in Maryland and No. 13 in the USA Today Top 25 in 2015...Garnered 2015 Maryland State Defensive Player of the Year honors...Named as the 2015 Baltimore Sun All-Metro Defensive Player of the Year...Selected as VarsitySportsNetwork.com Defensive Player of the Year as a senior...Was a MaxPreps Freshman All-America second team selection...Claimed MaxPreps Sophomore All-America second team honors...Twotime consensus all-state selection (2015, 2014)...Garnered first-team all-state accolades in 2013...Was a three-time Baltimore Sun All-Metro first team selection... Earned first-team All-Maryland Interscholastic Athletic Association (MIAA) honors as a sophomore, junior and senior...Set the Gilman School record with 52 career sacks...Registered 71 tackles, 17 sacks, 19 TFLs, three forced fumbles and a safety as a senior...Had 60 tackles, including 16 sacks as a junior...Tallied 50 tackles, 11 sacks and a forced fumble as a sophomore...Set the school record for sacks in a game with 5.5 against Friendship Collegiate as a junior...Selected to play in the Maryland Crab Bowl...Rated as a four-star recruit by all four major recruiting services - ESPN, Rivals, Scout and 247Sports...Ranked as 10th-best player in Maryland and 30th-best defensive tackle by 247Sports...Ranked 155th among the ESPN300...Rated as the seventhranked player in Maryland and 20th-ranked defensive tackle by ESPN...Ranked as the No. 1 defensive tackle in Maryland, the No. 9 defensive tackle overall and No. 71 overall recruit by Scout...Ranked as the No. 11 player in Maryland and the No. 40 defensive tackle by *Rivals*...Was a member of the track & field team for two years and wrestled for one year...Won the JV championship for the shot put and discus as a freshman...Helped the Greyhounds to the MIAA Championship as a sophomore.

#### > PERSONAL

Full name is Ellison Omari Jordan...Son of Deborah and Ronald Jordan...Has one brother, Terrence...Hobbies include watching movies, playing video games, chilling with friends and family and, most importantly, eating...Considering finance and communication as majors...Born April 25, 1997 in Washington, D.C.



# DANIEL JOSEPH

4

Defensive End | 6-3 | 250 Sophomore/Freshman Brampton, Ontario, Canada/Lake Forest Academy (III.) Major: Division of Undergraduate Studies

- Was a two-sport athlete at Lake Forest Academy, playing football and basketball.
- Comes from a football family, brother, Faith Ekakite, played defensive line at lowa and was the No. 1
  pick of the Winnipeg Blue Bombers in the 2017 CFL Draft and cousin, Ese Mrabure-Ajufo, played for
  the BC Lions of the Canadian Football League in 2015.
- · Is one of two Nittany Lions hailing from Canada, joining incoming freshman Jonathan Sutherland.

### ➤ 2016 ➤ TRUE FRESHMAN SEASON

Redshirt season.



#### > HIGH SCHOOL

Won three letters for head coach Robin Bowkett at Lake Forest Academy...Selected as captain his senior year...Invited to the Semper Fidelis All-American Bowl...Selected to the 2015 *News-Gazette* All-State special mention team...Named 2015 *Chicago Tribune's* All-State special mention...Was the Catholic Red Division Defensive MVP in 2015...Selected as Team MVP as a senior...Had 72 tackles, 2.0 sacks, 25 tackles for loss and two interceptions as a defensive lineman and had 10 receiving touchdowns as as tight end... Caught 26 pass for 498 yards and eight touchdowns as a tight end during his junior season...Rated a four-star prospect by *ESPN* and *247Sports* and a three-star prospect by *247Sports* and *Scout*...Ranked by *ESPN* as the No. 1 player in Illinois, No. 6 regional player and No. 11 defensive end in the country... Rated as the third-ranked player in Illinois and 11th-ranked strong-side defensive end in the country by *247Sports*...Ranked as the No. 13 recruit in Illinois by *Rivals* and the No. 7 defensive end in the Midwest by *Scout*...Played varsity basketball for four years...Served as team captain his senior year.

#### > PERSONAL

Full name is Daniel Joseph...Son of Grace Ekakitie and Charles Joseph...Has two brothers, Love Joseph and Faith Ekakite and one sister, Anniemarie Joseph...Brother, Faith Ekakite, played defensive line at lowa and was the No. 1 pick of the Winnipeg Blue Bombers in the 2017 CFL Draft...Cousin, Ese Mrabure-Ajufo, played for the BC Lions of the Canadian Football League in 2015...Hobbies include watching "Grey's Anatomy" and "Friday Night Lights," cooking, going for walks and watching movies...Intends on majoring in business with a concentration in accounting or finance...Would like to work as a consultant for a firm in Chicago or be an accountant or personal management advisory for businesses...Born March 12, 1997 in Toronto, Ontario, Canada.



# HUNTER KELLY

68

Offensive Line | 6-2 | 298 Sophomore/Freshman Langhorne, Pa./Neshaminy Major: Division of Undergraduate Studies

- Joined the Nittany Lions as a run-on in the summer of 2016.
- Was active in his high school theatre group and was inducted into the Pennsylvania Thespian Society in December 2015.
- Attended the same high school as Head Coach James Franklin.
- Posted a 3.37 cumulative GPA through the spring semester.
- Is one of 18 returning Nittany Lions from eastern Pennsylvania and one of 11 returnees from the greater Philadelphia area.

#### > 2016 > TRUE FRESHMAN SEASON

Redshirt season.

# > HIGH SCHOOL

Four-year letterman and 2015 team captain at Neshaminy High School for head coach Steve Wilmont... Attended the same high school as head coach James Franklin...Earned second team all-district honors as a senior and third team accolades as a junior...Claimed first team all-conference honors as a senior after appearances on the second (junior) and honorable mention (sophomore) teams the previous two years...Was *Pennsylvania Football News* Honorable Mention all-state selection as a senior and earned fourth team all-Southeastern Pennsylvania honors...Earned Distinguished Honor Roll all four years of high school...Was a Gold Team All-Academic honoree in 2015 and claimed Silver Team All-Academic accolades in 2014...Helped Neshaminy to the District One Championship in 2013 with a 13-2 record.

#### > PERSONAL

Full name is Hunter Daniel Kelly...Son of Dawn and Dan Kelly...Has one sister, Sierra...Mother attended Penn State...Enjoys acting and singing...Born May 21, 1998 in Langhorne, Pennsylvania.



# **ISAAC LUTZ**

N.

Wide Receiver | 5-11 | 181 Sophomore/Freshman Reading, Pa./Berks Catholic Major: Division of Undergraduate Studies

- Joined the team as a run-on in the summer of 2016.
- Was a two-sport athlete at Berks Catholic and earned all-conference honors in both football and haskethall
- Posted a 3.84 cumulative GPA in his first year on campus, earning Dean's List honors in both semesters.
- One of 18 Nittany Lion returnees from eastern Pennsylvania.

#### > 2016 > TRUE FRESHMAN SEASON

Redshirt season...Earned Dean's List accolades in the 2016 fall and 2017 spring semesters.

#### > HIGH SCHOOL

Four-year letterman and two-time team captain at Berks Catholic High School for head coach Rick Keeley...Was a two-time all-league selection...Named all-county by *Penn Live* twice...Selected Class 2A All-State as a junior and senior...Played in the East vs. West all-star game...Garnered 2015 Pennsylvania Mini Max Award honors...Established 20 program records during his career...Produced 32 touchdowns as a senior to lead the Saint Bernard to a 12-2 record...Had 565 rushing yards and 12 touchdowns in 2014... Grabbed 28 receptions for 495 yards and 10 scores as a junior...Defensively, had 60 tackles and four interceptions as a junior...Also played basketball...Captured All-Berks accolades in basketball as junior and senior.

#### > PERSONAL

Full name is Isaac Matthew Lutz...Son of Tiffany and Jason Lutz...Has three brothers, Blake, Cooper and Lincoln, and one sister, Morgan...Brother, Blake, is a senior at Lebanon Valley College where he is a football and track athlete...Uncle, Jared Sadlowski, played baseball at Penn State and is among the all-time leaders in games played, hits, doubles, home runs and RBI...Planning to major in business... Born May 4, 1998 in Reading, Pennsylvania.



# **BRENDAN MAHON**

70

Offensive Line | 6-4 | 312 Senior^/Senior Randolph, N.J./Randolph Major: Landscape Contracting

- Is the most experienced member of the offensive line unit with 29 career starts.
- Came into his own in 2016, earning weekly honors from Pro Football Focus three times before being sidelined with an injury.
- Primed to be a leader of the offensive line unit in 2017.
- On pace to graduate in December with a degree in landscape contracting.
- Is one of 12 returning Nittany Lions from New Jersey.

#### > 2016 > JUNIOR SEASON

**Awards:** Selected *Pro Football Focus* All-Big Ten first team...Named to the *Pro Football Focus* National Team of the Week following his performance vs. Minnesota (10/1)...Named to the *Pro Football Focus* Big Ten Team of the Week after his showing vs. Maryland (10/8)...Named to the *Pro Football Focus* National Team of the Week following his performance vs. No. 2 Ohio State (10/22).

**Season:** Started nine games.

**Kent State (9/3):** Helped pave the way for Saquon Barkley's 105-yard rushing effort and protected Trace McSorley, who posted his first career 200-yard passing game. **at Pitt (9/10):** Part of an offensive line that cleared the way for Saquon Barkley's four rushing touchdowns...Blocked for Trace McSorley's 332 passing yards, which ranks tied for No. 16 in Penn State single-game history. **Temple (9/17):** Part of a line that didn't allow a sack...Paved the way for three rushing touchdowns...Protected Trace McSorley in his third career 200-yard passing effort. **at Michigan (9/24):** Helped Saquon Barkley move into the top-30 on the career rushing list...Protected Trace McSorley, who threw a touchdown pass in his fifth straight game. **Minnesota (10/1):** Helped Penn State to 471 yards of total offense, the most since racking up an identical total vs. Rutgers in 2015...Protected Trace McSorley to the tune of 408 yards of total offense (335 passing, 73 rushing), the third highest total in school history...Opened up the left side on Saquon Barkley's game-winning 25-yard touchdown run in overtime. **Maryland (10/8):** 

Started at left tackle before moving to right tackle following Andrew Nelson's second quarter injury...
Paved the way for 372 total rushing yards, the third-highest total for a Penn State team in Big Ten play and fourth-most in any game for Penn State in the last 20 years...Guided the offense to 524 total yards, the most since 2014 vs. UCF (511) and the most in Big Ten play since 2012 vs. Indiana (546). **Ohio State** (10/22): Cleared the way for Saquon Barkley's 99 rushing yards. **at Purdue** (10/29): Helped Penn State gain more than 500 total yards, ending the game with 511...Blocked for Saquon Barkley's 207 rushing yards and Trace McSorley's 228 yards passing...Helped Penn State score eight offensive touchdowns in the game...Integral part of Penn State scoring 62 points, its most points since scoring 66 vs. Coastal Carolina in 2006 and the most in a Big Ten game since tallying 63 vs. Illinois in 2005. **lowa** (11/5): Made the start, but left the game after the third play and did not return.

#### ➤ 2015 ➤ SOPHOMORE SEASON

**Season:** Appeared in 13 games with 11 starts...Started games at left guard and right tackle.

at Temple (9/5): Helped Akeel Lynch run for 78 yards and one touchdown. Buffalo (9/12): Aided Penn State in piling up 200 yards rushing...Was a part of an offensive line that did not allow a sack for the first time since the 2013 season finale victory at Wisconsin. Rutgers (9/19): Paved the way for a pair of 100-yard rushers: Saquon Barkley (195 yards) and Akeel Lynch (120)...Helped Barkley and Lynch become first Penn State tandem to rush for 100-yard since Lynch (108) and Bill Belton (108) passed the century mark against Eastern Michigan...Helped the backfield collect a pair of 100-yard rushers in a Big Ten game for the first time since 2010 (Northwestern) when Evan Royster (134) and Silas Redd (131) topped the mark...The 330 yards rushing by Penn State were the most since the Nittany Lions ran for 338 at Illinois in 2009...The Nittany Lions rushed for 200 or more yards in consecutive games for the first time since 2009 at Illinois (338) and vs. Eastern Illinois (285)...The 471 yards of total offense were the most since Penn State had 511 in 2014 against UCF in the Croke Park Classic. San Diego State (9/26): Helped protect Christian Hackenberg, who threw for 296 yards and three touchdowns. Indiana (10/10): Protected Christian Hackenberg during his 17th career 200-yard passing game (262 yards), which allowed him to become the second quarterback in Penn State history to amass 7,000 yards passing in a career...Helped Penn State control the ball for 35:35, its most in a Big Ten game since having 36:29 against Purdue in 2013. at Ohio State (10/17): Helped pave the way for Saquon Barkley's 194 yards rushing, the third-highest total by a true freshman...Protected Christian Hackenberg who threw for 120 yards and one touchdown. vs. Maryland (10/24): Entered as the full-time right tackle after an injury in the second half...Protected Christian Hackenberg to the tune of 315 yards and three touchdown passes...Helped the offense pile up 363 yards of total offense...The offense posted nine pass plays of 20-plus yards, including all three touchdown passes. Illinois (10/31): Started on the offensive line that helped Christian Hackenberg throw for 266 yards and break a tie with Matt McGloin for the most 200yard passing games in school history with his 19th career 200-yard passing effort. at Northwestern (11/7): Blocked for 100-yard rusher Saquon Barkley and 200-yard passer Christian Hackenberg...The 205 yards passing by Hackenberg extended his school record to 20 such contests. Michigan (11/21): Helped protect Christian Hackenberg, who threw his school-record-tying 46th career touchdown pass...Blocked for Saquon Barkley, who rushed for 68 yards, including a 56-yard scamper. at Michigan State (11/28): Blocked for Saquon Barkley's fifth 100-yard rushing effort of the season...Barkley broke the Penn State freshman season rushing record and surpassed the 1,000-yard mark for the season...Protected Christian Hackenberg for his school-record extending 21st career 200-yard passing effort...Hackenberg also tossed two touchdown passes to take over the top spot on PSU's career passing touchdowns list with his 47th and 48th career scoring strikes, breaking a tie with Matt McGloin (46; 2009-12).

#### > 2014 > REDSHIRT FRESHMAN SEASON

**Season:** Appeared in 12 games and made his first nine career starts at left guard...Was instrumental in protecting quarterback Christian Hackenberg in the passing game and blocking for the trio of successful running backs: Bill Belton, Akeel Lynch and Zach Zwinak...Helped Hackenberg amass 2,977 yards and 12 touchdowns, including six 200-yard passing games.

UCF (8/30): Made his first career start in the Croke Park Classic in Dublin, Ireland...Helped the Nittany Lions register 511 yards of total offense, including a school-record 454 yards passing by Christian Hackenberg. Akron (9/6): Helped the Nittany Lions total 425 yards of total offense, including 319 yards passing by Christian Hackenberg, who broke the school record with 773 yards passing in consecutive games. at Rutgers (9/13): Protected Christian Hackenberg, allowing him to throw for 309 yards in the 13-10 come-from-behind win. Northwestern (9/27): Part of the O-Line unit that helped Christian Hackenberg log his fourth 200-yard passing game of the season, as he threw for 216 yards. at Michigan (10/11): Made his sixth career start. Ohio State (10/25): Earned the start...Blocked for Christian Hackenberg, who completed 31 passes for 224 yards, helping the Nittany Lions take the No. 13 Buckeyes to double-overtime. Maryland (11/1): Helped the Nittany Lions to five scoring drives in a start against Maryland. at Indiana (11/8): Suited up and made the start at left guard...Opened up holes for Belton's 137-yard rushing effort, including opening the running lane up the middle on Belton's 92-yard touchdown run, the longest rushing touchdown in school history by one player. **Temple** (11/15): Helped Penn State rush for a season-high 254 yards, including 130 yards from Lynch and 92 yards from Belton. Michigan State (11/29): Saw time on the offensive line. Boston College (12/27): Helped Penn State's offense gain 453 total yards, including 371 yards through the air...Instrumental in helping Christian Hackenberg break or tie nine Penn State bowl records with his 34-of-50, 371-yard, four-touchdown performance.

#### ➤ 2013 ➤ TRUE FRESHMAN SEASON

Redshirt season.

#### > HIGH SCHOOL

Cornerstone of the offensive line for coach Joe Lusardi at Randolph High School...A two-time all-state selection, while also earning all-metro, all-county and All-Northwest Jersey Conference accolades as a junior and senior...As a sophomore, helped the Rams to the Group 4 State Championship...Team captain for the East squad in the 2013 U.S. Army All-American Game, where he roomed with future Nittany Lion teammate Garrett Sickels...Ranked a four-star recruit by *ESPN*, *Rivals* and *247Sports* and was a member of the *ESPN300*...Consensus Top 20 offensive line recruit and was rated the No. 4 overall recruit in New Jersey by *Rivals*...Tabbed the top offensive lineman in the state by *The Newark Star-Ledger* following the 2012 season.

#### > PERSONAL

Full name is Robert Brendan Mahon...Son of Robert and Jeni Mahon...Has two older sisters, Ashley and Chelsea...Enjoys hunting and fishing...Majoring in landscape contracting and wants to have his own business upon graduation...Born January 17, 1995 in Livingston, New Jersey.



Offensive lineman Brendan Mahon was selected All-Big Ten first team by Pro Football Focus, despite missing five games due to injury. He leads the veteran offensive line with 29 career starts.



# **COLTON MAXWELL**

8

Wide Receiver | 6-0 | 187 Sophomore/Freshman Northampton, Pa./Northampton Major: Business Administration

- After a successful tryout, joined the team as a run-on in September 2016.
- Was a two-sport athlete at Northampton, earning letters in football and track & field.
- Helped set the school record in the 4x100 and 4x200 at Northampton.
- Is among 18 returning Nittany Lions from eastern Pennsylvania.

### ➤ 2016 ➤ TRUE FRESHMAN SEASON

Added as a run-on in September...Redshirt season.

#### > HIGH SCHOOL

A three-time letterwinner for head coach Mark Scisly at the Northampton High School...Was a team captain as a senior...Ran track for four years...Was a league and district runner-up in the 400-meters... Set the school record in the 4x100 and 4x200.

#### > PERSONAL

Full name is Colton Donald Maxwell...Son of Donna and James Maxwell...Has two brothers, James and Schyler, and one sister, Kelly...Brother, James, also attends Penn State...Hobbies include snowboarding and dirtbiking...Majoring in business administration...Born December 28, 1997 in Milwaukee, Wisconsin.





# **CONNOR McGOVERN**

66

Offensive Line | 6-5 | 307 Sophomore/Sophomore Larksville, Pa./Lake-Lehman Major: Agribusiness Management

- · Was an early enrollee for the Nittany Lions in 2016.
- · Appeared in 13 games with nine starts on the offensive line as a true freshman.
- Slated to move from guard to center, following the graduation of Brian Gaia.
- Became only the third offensive lineman in Big Ten history to claim a weekly award after claiming Big Ten Freshman of the Week honors in November 2016.
- Played at Lake-Lehman High School, alongside redshirt freshman running back Nick Eury.
- · Is one of five returning Nittany Lions hailing from northeastern Pennsylvania.

#### > 2016 > TRUE FRESHMAN SEASON

**Awards:** Named *BTN.com* All-Big Ten Freshman Team honorable mention...Named Big Ten Freshman of the Week following his efforts in helping Penn State pile up 599 yards of total offense vs. lowa (11/5)... Is only the third offensive lineman in Big Ten history to claim a weekly award and first since 2004...Is the first offensive lineman to earn B1G FOTW.

**Season:** Appeared in 13 games with nine starts...Made his first collegiate start vs. Minnesota (10/1)... One of 18 first-time starters in 2016...One of 27 freshmen (22 redshirt, 5 true) to appear in 2016.

Kent State (9/3): Made his collegiate debut. Temple (9/17): Part of a line that didn't allow a sack... Paved the way for three rushing touchdowns...Protected Trace McSorley in his third career 200-yard passing effort. at Michigan (9/24): Helped Saquon Barkley move into the top-30 on the career rushing list...Protected Trace McSorley, who threw a touchdown pass in his fifth straight game. Minnesota (10/1): Helped Penn State to 471 yards of total offense, the most since racking up an identical total vs. Rutgers in 2015...Protected Trace McSorley to the tune of 408 yards of total offense (335 passing, 73 rushing), the third-highest total in school history...Opened up the left side on Saguon Barkley's gamewinning 25-yard touchdown run in overtime. Maryland (10/8): Paved the way for 372 total rushing yards, the third-highest total for a Penn State team in Big Ten play and fourth-most in any game for Penn State in the last 20 years...Guided the offense to 524 total yards, the most since 2014 vs. UCF (511) and the most in Big Ten play since 2012 vs. Indiana (546). Ohio State (10/22): Cleared the way for Saquon Barkley's 99 rushing yards. at Purdue (10/29): Helped Penn State gain more than 500 total yards, ending the game with 511...Blocked for Saquon Barkley's 207 rushing yards and Trace McSorley's 228 yards passing...Helped Penn State score eight offensive touchdowns in the game...Integral part of Penn State scoring 62 points, its most points since scoring 66 vs. Coastal Carolina in 2006 and the most in a Big Ten game since tallying 63 vs. Illinois in 2005. lowa (11/5): Blocked for a 167-yard rushing effort by Saguon Barkley and a 240-yard passing night for Trace McSorley...Helped Penn State to 599 yards of total offense, the most since recording 661 yards at Rutgers (1995) and the highest total offense output by Penn State against a Big Ten team since 653 yards against Michigan State (1994)...Overall, Penn State rushed for 359 yards...His efforts enabled the Nittany Lions to go 7-of-14 on third down and the offense did not have a single three-and-out in the game. at Indiana (11/12): Helped protect Trace McSorley during his 332-yard passing game. Michigan State (11/26): Instrumental in Penn State gaining 463 yards of total offense...Helped Trace McSorley pile up 389 yards of total offense, the fifthmost in program history...McSorley threw for 376 yards - the sixth-highest total in school history - with four touchdown passes and rushed for 13 yards. vs. Wisconsin (12/3): Helped Penn State score 38 points, the most scored by a Wisconsin opponent since 2014 (Ohio State; 59)...Protected quarterback Trace McSorley, who threw for 384 yards, which ranks No. 4 in Penn State history and broke the Big Ten Championship Game passing record...Also gave McSorley time to connect on a Big Ten Championship Game-record four passing touchdowns...Paved the way for Saguon Barkley's 83 yards rushing, which enabled him to break Evan Royster's Penn State sophomore rushing record. vs. USC (1/2): Helped Penn State become the first team in Rose Bowl history with a 175-yard rusher and receiver in a game (Chris Godwin; 187 receiving yards and Saquon Barkley; 194 rushing yards)...Barkley and Godwin broke the Penn State bowl records for rushing yards and receiving yards in a bowl game, respectively...Penn State's 465 yards of total offense are fourth in the school's bowl history and the most since the 1996 Outback Bowl (487)...Protected Trace McSorley to the tune of 254 yards, including a Penn State bowlrecord-tying four touchdown passes.

#### > HIGH SCHOOL

Four-year letterman for head coach Jerry Gilsky at Lake-Lehman High School...Was a two-time team captain...Played with Nittany Lion running back Nick Eury at Lake-Lehman...Selected to the 2016 Army All-American Game...Named to Scout All-America team...Finalist for Pennsylvania Mr. Football...Earned Wyoming Valley Football Conference first team All-League honors in 2013, 2014 and 2015...Selected as the Wyoming Valley Football Conference Most Valuable Player as a senior...Earned first-team all-state honors as a senior...Played in the 2015 UNICO All-Star Game...Named to the 2015 WNEP Dream Team... Selected as team MVP in 2015...Helped the Black Knights to the Wyoming Valley Football Conference title in 2015 with a 10-2 record... Was also a member of the squad that won the Wyoming Valley Football Conference title and the District 2 Championship in 2013 with a 9-3 mark...Ranked as a four-start recruit by all four major recruiting services - ESPN, Rivals, Scout and 247Sports...Ranked as the No. 3 center in the country and No. 7 overall prospect in Pennsylvania by 247Sports...Rated as the fourth-best center in the country and the eight-best overall player in Pennsylvania by ESPN...Ranked as the top offensive guard in Pennsylvania and the No. 2 guard in the East by Scout...Rated No. 2 among centers in the country and No. 6 among overall prospects in Pennsylvania by Rivals...Also earned two letters each in basketball and track and field...Was an all-conference selection in basketball as a junior...Was District 2 shot put champion in 2015...Set school strength records in bench press, squat, deadlift and power clean...Part of National Honor Society in grades 7-12.

#### > PERSONAL

Full name is Connor James McGovern...Son of Maureen and Jim McGovern...Has two brothers, AJ and Tyler...Mother, Maureen, played basketball at King's College...Father, Jim, played football at Colgate... Hobbies include weightlifting and Xbox...Majoring in agribusiness management...Born November 3, 1997 in Larksville, Pennsylvania.



# **JOSH McPHEARSON**

39

Running Back | 5-10 | 197
Senior^/Senior
Columbia, Md./Annapolis Area Christian
Major: Telecommunications

- Has made several transitions during his time at Penn State, starting as a running back, then moving to wide receiver in 2016, before returning to running back in spring of 2017.
- Was a key member of the scout team in 2016, earning the Scout Team Special Teams Player of the Year.
- Shared the 2017 Frank Patrick Memorial "Total Commitment" Award with Trace McSorley and Tommy Stevens. The award goes to squad members who consistently follow through with their responsibilities in all facets of the football program and do so in exemplary manner.
- On pace to graduate in December with a degree in telecommunications.
- Spent the summer of 2016 interning with television station WPSU.
- Has seven siblings, including brother, Zech, who is a redshirt freshman cornerback for the Nittany Lions.
- Is one of 10 returning Nittany Lions from Maryland.

### > 2016 > JUNIOR SEASON

**Awards:** Named the Scout Team Special Teams Player of the Year at the annual Nittany Lion Football

Season: Appeared six games...Made his Penn State debut against Maryland (10/8).

 $\textbf{Maryland (10/8):} \ \text{Made his first tackle on kickoff coverage in the fourth quarter.}$ 

#### ➤ 2015 ➤ SOPHOMORE SEASON

Sat out the 2015 season.

#### ➤ 2013 ➤ NASSAU COMMUNITY COLLEGE

Played in 11 games as a running back at Nassau Community College in 2013...Ran the ball 65 times for 487 yards and four touchdowns.

### > HIGH SCHOOL

Played at Annapolis Area Christian School for head coach Kenny Lucas...Earned first-team all-state honors and was runner-up for Offensive Player of the Year accolades...Invited to the Maryland Crab Bowl and Chesapeake Bowl...First-team all-conference in the MIAA...As a senior, led the Eagles to a 10-2 record while rushing for 1,863 yards on 166 carries (12.2 avg.) and 27 touchdowns...Compiled 2,227 all-purpose yards...Also ran track while he was at DeMatha High School and won the WCAC 100-meter dash with a time of 10.81.

## > PERSONAL

Full name is Joshua David James McPhearson...Son of Gerrick and Kim McPhearson...Has six brothers, Gerrick, Derrick, Emmanuel, Jeremiah, Matthew and Zechariah, and a sister, Kimberly...Father, Gerrick Sr., played defensive back at Boston College and went on to play for the New England Patriots...Brother, Zech, is a member of the Penn State football team...Brother, Gerrick Jr., played football at Maryland and was selected by the New York Giants in the seventh round of the 2006 NFL Draft...Brother, Derrick, played football at Illinois and played minor league baseball in the Brewers organization...Brother, Emmanuel, played football at New Mexico...Brother, Jeremiah, played football at Indiana (Pa.)...Brother, Matthew, was selected by the Arizona Diamondbacks in the fourth round of the 2013 Major League Baseball Draft...Enjoys reading...Majoring in telecommunications...Born April 27, 1994 in Columbia, Maryland.

#### McPHEARSON'S CAREER STATISTICS

	UT-AT	TT	FR	FC	ı	PBU	SACK	TFL
2016	0-1	1	-	-	-	-	-	_
CAREER	0-1	1	-	-	-	-	-	-

#### ➤ McPHEARSON'S CAREER HIGHS

ackles .......1; Maryland, 10/8/16



## ZECH McPHEARSON

14

Cornerback | 5-11 | 181 Sophomore/Freshman Columbia, Md./Riverdale Baptist School Major: Division of Undergraduate Studies

- Poised to add depth to the cornerback position for the Nittany Lions in 2017 after a productive redshirt season on the scout team.
- · Played with incoming freshman Tariq Castro-Fields at Riverdale Baptist School.
- · Has seven siblings, including brother, Josh, who is a senior running back for the Nittany Lions.
- Posted a 3.44 cumulative GPA through the spring semester.
- Is one of 10 returning Nittany Lions from Maryland.

## ➤ 2016 ➤ TRUE FRESHMAN SEASON

Redshirt season.

## > HIGH SCHOOL

Three-year letterman for head coach Caesar Nettles at Riverdale Baptist School...Played with Nittany Lion teammate Tariq Castro-Fields at Riverdale Baptist...Was named team captain as a senior...Earned team MVP honors as a senior...Selected to the 2016 Semper Fidelis Bowl...Helped the Crusaders to the 2013 Independent Athletics Conference Championship and an 11-0 record...Named first team All-State at cornerback by Maryland Pigskin as a senior...Named the Capitol Area District MVP as a senior...Notched first-team All-Capitol Area Conference as a junior and senior...Ended his prep career with 14 interceptions and 37 pass breakups...Gained more than 1,000 all-purpose yards during his junior and senior seasons, scoring 17 touchdowns...Rated at least four interceptions in each of his varsity prep seasons...Rated as a four-star prospect by ESPN. Hand 247Sports, while earning a three-star rating from Rivals and Scout...Was an ESPN 300 recruit, ranking No. 129 nationally...Rated the No. 6 recruit in Maryland and the No. 12 cornerback prospect as the No. 1 cornerback prospect in the state of Maryland and No. 33 cornerback nationally by Scout... Ranked as the No. 19 prospect in Maryland and No. 39 cornerback in the nation by Rivals...Also lettered four times in baseball...Guided the Crusader baseball team to back-to-back National Association of Christian Athletes National Championships in 2014 and 2015...Six-time Honor Roll student.

## > PERSONAL

Full name is Zechariah McPhearson...Son of Kim and Gerrick McPhearson...Has six brothers, Gerrick Jr., Derrick, Emmanuel, Jeremiah, Matthew and Josh, and a sister, Kimberly...Father, Gerrick Sr., played defensive back at Boston College and went on to play for the New England Patriots...Brother, Josh, is a running back at Penn State...Brother, Gerrick Jr., played football at Maryland and was selected by the New York Giants in the seventh round of the 2006 NFL Draft...Brother, Derrick, played football at Illinois and played minor league baseball in the Brewers organization...Brother, Emmanuel, played football at New Mexico...Brother, Jeremiah, played football at Indiana (Pa.)...Brother, Matthew, was selected by the Arizona Diamondbacks in the fourth round of the 2013 Major League Baseball Draft...Enjoys photography and baseball...Plans to major in business... Would like to develop viable strip malls in urban areas across the United States...Born March 21, 1998 in Baltimore, Maryland.







- Was named the Penn State starter in late August and never looked back, breaking the Penn State single-season records for passing yards (3,614), passing touchdowns (29) and total offense (3,979).
- Has thrown a touchdown pass in a school-record 15 consecutive games.
- Threw TD passes to 10 different receivers in 2016, marking the first time since 1971 a Penn State quarterback found 10-plus pass catchers for scores.
- Shared the 2017 Frank Patrick Memorial "Total Commitment" Award with Josh McPhearson and Tommy Stevens. The award goes to squad members who consistently follow through with their responsibilities in all facets of the football program and do so in exemplary manner.
- Named Academic All-Big Ten for the second time in his career in 2016.
- Led Briar Woods High School to four-straight State Championship games, winning three of them. He
  was high school teammates with Nittany Lion wideout Brandon Polk.
- Serving as the co-president for Penn State's Uplifting Athletes, helping the chapter raise more than \$1.2 million for kidney cancer treatment and research since the first Penn State Lift for Life was held in 2003.
- Is a member of the Athletic Director's Leadership Institute.
- Spent the summer interning for Merrill Lynch and Bank of America in State College.
- Is one of seven returning Nittany Lions from Virginia.

## > CAREER NOTES & RECORDS

Career: One of five quarterbacks in Penn State history with multiple 300-yard passing games in a career, joining Christian Hackenberg (9), Matt McGloin (6), Kerry Collins (4) and Daryll Clark (3)...His five 300-yard passing games rank No. 3 on the Penn State career charts...Owns 11 200-yard passing games to rank tied for No. 6 on the career ledger...Has thrown at least one touchdown pass in 15-straight games, breaking Kerry Collins' the school record streak of 14 from 1993-94...Became the first Penn State quarterback with three consecutive games scoring both a rushing touchdown and passing touchdown since Matt McGloin in 2012 (vs. Temple, at Illinois, vs. Northwestern)...With 396 passing yards in two bowl games, McSorley ranks No. 6 on the Penn State bowl career charts...The six career touchdown passes in bowl games rank No. 2 on the Penn State career bowl list, trailing only Tony Sacca's seven career scoring passes in three bowl games.

Season: Owns Penn State's single-season passing yards (3,614), passing touchdowns (29) and total offense records (3,979)...Ranked No. 6 on the completions charts (224) and No. 5 on the Penn State single-season pass attempts (387) list...ls No. 2 in Penn State single-season pass efficiency rating at 156.9 (Kerry Collins, 172.86; 1994)...His 9.34 yards per pass attempt are No. 3 in a single-season at Penn State...Owns the Penn State record for 300-yard passing games in a single-season record with five in 2016...Tied the Penn State record for 200-yard passing games in a season with 11 in 2016 to equal the mark set by Matt McGloin in 2012...Became just the fourth Penn State quarterback to lead his team to 10 wins (11-3) in his first year as the starting quarterback, joining Daryll Clark in 2008 (11-2), Tom Shuman in 1973 (12-0) and Chuck Burkhart in 1968 (11-0)...Broke the sophomore season passing record previously held by Christian Hackenberg (2,977; 2014) with 3,614 passing yards.

**Game:** Became just the third Penn State quarterback to register more than 400 yards of total offense in a game, logging 408 total offense yards (335 passing, 73 rushing) vs. Minnesota (10/1)...Set Big Ten Championship Game records for passing yards (384) and passing touchdowns (4).



Trace McSorley had a record-setting season for the Nittany Lions, breaking the Penn State record for passing yards (3,614), passing touchdowns (29) and total offense (3,979). He has thrown a touchdown pass in each of his last 15 games to break Kerry Collins' school record.



## ➤ 2016 ➤ SOPHOMORE SEASON

Awards: Named to the ESPN.com Big Ten All-Bowl Team...Earned Grange-Griffin Most Valuable Player award as MVP of the Big Ten Championship Game...Selected All-Big Ten second team by the conference coaches & media panel...First Penn State quarterback to earn All-Big Ten first or second team honors since Daryll Clark (first team) in 2009...Named to Phil Steele's and the Athlon Sports All-Big Ten second team...Earned Big Ten Breakout Player distinction from Athlon Sports...Named honorable mention Campus Insiders Sophomore All-America...Named Pro Football Focus Big Ten Team of the Week after his showing vs. Maryland (10/8)...Named to the Pro Football Focus Big Ten Team of the Week after his showing at Rutgers (11/19)...Was named the Big Ten Offensive Player of the Week, the Rose Bowl Game Big Ten Player of the Week, earned a Helmet Sticker from ESPN's "College Football Final" and was one of eight quarterbacks named to the Manning Award Stars of the Week list following his effort vs. Michigan State (11/26)...Named Academic All-Big Ten for the second time in his career...Named Most Valuable Offensive Player at the annual Nittany Lion Football Banquet.

Season: Started all 14 games...One of 18 first-time starters in 2016...Is the first Penn State quarterback with three-straight games throwing four touchdown passes since Todd Blackledge in 1982 (vs. Temple, Maryland and Rutgers)...Threw TD passes to 10 different receivers, marking the first time since 1971 a Penn State quarterback found 10-plus pass catchers for scores...His seven rushing touchdowns were the most by a Penn State quarterback since Daryll Clark had seven in 2009...His 365 rushing yards in 2016 were the most by a Penn State quarterback since Michael Robinson (806 yards) in 2005.

**Final Rankings:** Led all FBS passers in yards per completion (16.13 ypc)...Paced the Big Ten and was No. 13 in the FBS in passing efficiency (156.9)...No. 1 in the Big Ten and No. 25 nationally in total offense (284.2 ypg)...Finished atop the Big Ten and No. 18 in the FBS with 29 passing touchdowns...Led the Big Ten and No. 13 in the FBS in total passing yards (3,614)...No. 29 nationally and No. 3 in the Big Ten in passing yards per game (258.1)...No. 6 in the FBS and No. 1 in the Big Ten in yards per pass attempt (9.34 ypa)...Had seven games with a passing and rushing touchdown in 2016, ranked second nationally to Lamar Jackson of Louisville (9).

Kent State (9/3): Made his first collegiate start...Recorded his first career 200-yard passing game... Completed 16-of-31 passes for 209 yards and two touchdowns...Ran the ball 14 times for 47 yards... Connected with DaeSean Hamilton and Mike Gesicki on touchdown passes. at Pitt (9/10): Recorded his first career 300-yard passing game with 332 yards - a total that ranks No. 16 on Penn State's singlegame passing charts...Became just the 12th quarterback in Penn State history to register a 300-yard passing game and accounted for the 30th 300-yard game in Penn State history...Was 24-of-35 passing... Connected with Saquon Barkley on a 40-yard touchdown pass, his only scoring throw of the game...Had 17 completions of 10-plus yards, including seven of 20-plus yards...Completed passes to eight different pass catchers in the game...Rushed nine times, including a scamper of 17 yards. **Temple (9/17):** Recorded his third 200-yard passing game with 287 yards on 18-of 24 passing...Hooked up on 52-yard scoring strike pass to Chris Godwin in the first quarter...Later completed a 52-yard strike to Mike Gesicki in the third quarter...Netted his first career rushing touchdown with a 2-yard scamper in the second quarter...Had nine rushes for eight yards. at Michigan (9/24): Completed 16-of-27 passes for 121 yards and one touchdown...Completed a long pass of 30 yards to Saquon Barkley. Minnesota (10/1): Completed 19 passes on a career-high 41 attempts for 335 yards...Passing total marks the second 300yard passing game of his career and the 335 passing yards are No. 15 in a single-game in Penn State history...Accounted for 408 yards of total offense -- 335 passing and 73 rushing -- to mark the thirdhighest total in school history, the most since Christian Hackenberg posted a school-record 454 yards against UCF in the 2014 Croke Park Classic vs. UCF...The 80-yard touchdown completion to Irvin Charles is a career long...Led the team with 73 rushing yards on only eight attempts...Was the first Penn State quarterback to lead the team in rushing since Michael Robinson (90 yards, 1 TD) at Michigan State on Nov. 19, 2005...Was the coaching staff's Offensive Player of the Week. Maryland (10/8): Threw for 152 yards and two touchdowns on 10-of-19 passing...Connected with Mike Gesicki on a 5-yard touchdown pass on Penn State first drive of the game and later found DeAndre Thompkins for a 70-yard scoring strike...Rushed 18 times for a career-high 81 yards...His 81 rushing yards are the most by a quarterback since Daryll Clark had 83 against Illinois in 2009. Ohio State (10/22): Completed 8-of-23 passes for 154 yards and a touchdown...Rushed a career-high 19 times for 63 yards and one touchdown. at Purdue (10/29): Threw three touchdown passes on 12-of-23 passing for 228 yards...Threw scoring strikes of 38, 21 and 1 yards...Ran five times for two yards. lowa (11/5): Completed 11-of-18 passes for 240 yards... Compiled his sixth career 200-yard passing game...Rushed for 40 yards on 14 carries and one rushing touchdown...Logged his fourth career game with a rushing and passing touchdown. at Indiana (11/12): Accounted for 345 yards of total offense and three touchdowns in the game...Completed 16of-30 passes for 332 yards and two touchdowns...Completed eight passes longer than 20 yards in the game...Carried the ball eight times for 13 yards and one score. at Rutgers (11/19): Posted his eighth 200-yard passing game of the season with 210 yards through the air on 17-of-33 passing...Connected with Mark Allen on a fourth-quarter touchdown pass of 27 yards...Carried the ball 11 times for 55 yards. Michigan State (11/29): Completed 17-of-23 for 376 yards and a career-high four touchdowns... Rushed for 13 yards on 10 carries...The 376 passing yards rank No. 6 on the single-game charts...His 389 yards of total offense rank tied for No. 5 in a single-game at Penn State... Was the coaching staff's Offensive Player of the Week. vs. Wisconsin (12/3): Set a Big Ten Championship Game record with career-best 384 passing yards and a career-high-tying four touchdown passes...The 384 yards rank No. 4 on Penn State's single-game list...Completed 22-of-31 passes in the game...His 70-yard completion to Saeed Blacknall is the third-longest pass play in Big Ten Championship Game history...Was the coaching staff's Offensive Co-Player of the Week with Saeed Blacknall. vs. USC (1/2): Completed 18-of-29 passes for 254 yards and four touchdowns...The four touchdown passes tied a career high and equaled the Penn State bowl game record, also accomplished by Tony Sacca (1992 Fiesta), Wally Richardson (1996 Outback) and Christian Hackenberg (2014 Pinstripe)...The 254 yards passing rank No. 3 in Penn State single-game bowl history...Rushed for 13 yards on six carries with one touchdown...Rushed for a 3-yard touchdown in the third quarter...The five touchdowns responsible for (4 passing, 1 rushing) are tied for the most in Rose Bowl history and break the Penn State bowl record.

#### ➤ 2015 ➤ REDSHIRT FRESHMAN SEASON

Awards: Selected Academic All-Big Ten.

**Season:** Appeared in seven games...Made his collegiate debut vs. Rutgers...Threw his first career touchdown pass to Geno Lewis in the TaxSlayer Bowl vs. Georgia (1/2)...Was one of 17 redshirt freshmen to see action.

Indiana (10/10): Attempted his first career pass – a 4-yard completion to Gregg Garrity...Rushed once for a 5-yard gain. vs. Maryland (10/24): Played one snap. Illinois (10/31): Threw three passes (0-for-3) and ran the ball three times for 15 yards. Michigan (11/21): Attempted one pass. at Michigan State (11/28): Completed 5-of-8 passes for 39 yards. vs. Georgia (1/2): Saw his first career extended action after Christian Hackenberg left the game in the second quarter due to injury...Completed 14-of-27 passes for 142 yards and two touchdown passes...Connected with Geno Lewis on a 17-yard touchdown pass for his first career scoring strike...Hooked up with DaeSean Hamilton for a 20-yard touchdown pass...Found Chris Godwin on a 21-yard completion, for his longest completion of the season...Ran for 31 yards on seven carries...Selected as Penn State's TaxSlayer Bowl MVP.

#### ➤ 2014 ➤ TRUE FRESHMAN SEASON

Redshirt season...Earned Dean's List accolades in the 2014 fall semester.

#### > HIGH SCHOOL

A rare four-year starter at quarterback, helped coach Charlie Pierce's Briar Woods High School team to four Virginia State Championship games, winning three times...Led the Falcons to a 55-5 record, amassing more than 12,000 yards of total offense and 150 career touchdowns...Made nearly 100 tackles and eight interceptions during his junior and senior seasons...Served as a team captain as a junior and senior... Owns almost all of his school's passing records and grabbed nine career interceptions...As a senior, named Virginia Class 5A first-team all-state, All-Northern Region and All-Potomac District at quarterback and defensive back...Named the Northern Virginia Region and Potomac District Offensive Player of the Year after throwing for 3,252 yards and 36 scores and adding 892 rushing yards and 13 TDs...Selected to play in the Chesapeake Bowl after his senior season...Junior season featured a 15-0 record, a third consecutive state title and the Virginia Division 4 Class 5A Player of the Year honor...Threw for 2,605 yards and 33 touchdowns and ran for 745 yards and nine scores as a junior...Other honors in his junior season included first-team and Region II Player of the Year, first-team All-Dulles District at quarterback and second-team all-district at defensive back...Sophomore season was capped by a state title (14-1), 2,064 passing yards, 23 passing touchdowns, 264 rushing yards and 10 rushing TDs...As a freshman, guided the Falcons to a 13-2 record and a state title...He threw for 2,201 yards with 19 scores and ran for 165 yards and six scores...Played with current Nittany Lion wideout Brandon Polk at Briar Woods...Rated a three-star recruit by all four major recruiting services... Was a Top 25 recruit out of the state of Virginia according to ESPN, Rivals and 247Sports...Lettered in basketball and lacrosse.

## > PERSONAL

Full name is Richard Thomas McSorley III...Son of Rick and Andrea McSorley...Has one younger sister, Micaela...Father played football at the University of Richmond and an uncle, Jeff McSorley, played football at Marshall University...Enjoys playing organized and pick-up sports and video games... Majoring in accounting...Born August 23, 1995 in Centreville, Virginia.

## McSORLEY'S PASSING STATISTICS

	C-A	Yds.	%	TD-INT	YPG	LG
2015	20-40	185	50.0	2-0	26.4	21
2016	224-387	3,614	57.9	29-8	258.1	80
CAREER	244-427	3,799	57.1	31-8	180.9	80

## McSORLEY'S OFFENSIVE STATISTICS

	AttYds.	Avg.	TD	LG	RecYds.	Avg.	TD	LG
2015	13-43	3.3	-	14	-	-	-	-
2016	146-365	2.5	7	26	-	-	-	-
CAREER	159-408	2.6	7	26	-	-	-	-

#### ➤ McSORLEY'S CAREER HIGHS

Pass Completions	24; at Pitt, 9/10/16
Pass Attempts	41; Minnesota, 10/1/16
Passing Yards	
Passing Touchdowns	4; Twice: Last vs. Wisconsin, 12/3/16
Long Pass	80 yards; Minnesota, 10/1/16
Rush Attempts	19; Ohio State, 10/22/16
Rush Yards	81; Maryland, 10/8/16
Rushing Touchdowns	
Long Rush	26 yards; Minnesota, 10/1/16
Total Offense Yards	
All-Purpose Yards	81; Maryland, 10/8/16



## MICHAL MENET

62

Offensive Line | 6-4 | 301 Sophomore/Freshman Birdsboro, Pa./Exeter Township Senior Major: Division of Undergraduate Studies

- Will compete for playing time and add depth to the offensive line for the Nittany Lions in 2017 after a
  productive redshirt season on the scout team.
- Was two-sport athlete at Exeter Township Senior, earning all-conference honors in both football and haskethall
- · Is one of 18 returning players on the roster from eastern Pennsylvania.

## ➤ 2016 ➤ TRUE FRESHMAN SEASON

Redshirt season.

## > HIGH SCHOOL

Four-year letterman for head coach Matt Bauer at Exeter Township Senior High School...Was a two-time team captain...Helped the Eagles to the Berks Inter-County Football Conference title in 2015 with an 11-1 record... Selected to the 2016 Under Armour All-American Game...Earned first-team All-State AAAA honors following his sophomore, junior and senior seasons...Selected as the Berks Inter-County Football Conference Offensive and Defensive Lineman of the Year as a junior and a senior...Earned Conference Most Valuable Player honors as a senior...Three-time Berks Inter-County Football Conference first-team All-League selection (2013, 2014, 2015)...Selected to the MaxPreps Junior All-American Team in 2014...Named the PA Preps Underclassman Offensive Lineman MVP in 2014...Played on both sides of the ball for the Eagles...Registered 75 tackles, 7.5 sacks, two forced fumbles and two blocked punts in 2015...Totaled 71 tackles, 6.5 sacks and two forced fumbles as a junior...Posted 74 tackles, 11.5 sacks and a fumble recovery as a sophomore...Ranked as a fivestar recruit by Scout and 247Sports and a four-start recruit by ESPN and Rivals...Rated as a top-100 recruit nationally, a top-five recruit in the state of Pennsylvania and a top-two recruit on the offensive line by the four major recruiting services...Rated 58th in the ESPN300...Ranked as the No. 2 offensive guard in the country and No. 2 overall prospect in Pennsylvania by ESPN...Ranked as the No. 1 offensive tackle in Pennsylvania and the No. 2 tackle in the nation by Scout...Rated No. 1 among offensive guards in the country and No. 2 among overall prospects in Pennsylvania by 247Sports...Ranked as the No. 3 prospect in Pennsylvania and No. 5 offensive guard nationally by Rivals...Also earned three letters in basketball...Earned all-conference basketball honors as a sophomore and junior...Made the All-Academic team four consecutive years.

## > PERSONAL

Full name is Michal James Menet...Son of Sherry Graffius and Brian Menet...Has two brothers, Christian Menet and Joseph Schlaffer...Would like to major in business or engineering...Born August 8, 1997 in Reading, Pennsylvania.



## JARVIS MILLER

9

Linebacker | 6-2 | 222 Junior/Sophomore Suffield, Conn./Windsor Locks/Suffield/East Granby Major: Criminology

- Shifted from safety to linebacker during the 2016 season.
- · Spent significant time on special teams in 2016, contributing five tackles on kickoffs.
- · Earned his black belt in karate when he was five years old.
- Is the only Nittany Lion from Connecticut.

#### > 2016 > REDSHIRT FRESHMAN SEASON

**Season:** Appeared in al 14 games, primarily on special teams...One of 27 freshmen (22 redshirt, 5 true) to appear in 2016...Moved to linebacker following the Minnesota (10/1) game.

**Kent State (9/3):** Made his collegiate debut. **at Pitt (9/10):** Made his first career stop on kickoff coverage in the fourth quarter. **Maryland (10/8):** Made one tackle. **at Rutgers (11/19):** Made two tackles - both on kickoff coverage. **vs. USC (1/2):** Made one tackle on kickoff coverage.

## ➤ 2015 ➤ TRUE FRESHMAN SEASON

Redshirt season.

#### > HIGH SCHOOL

Played at Windsor Locks/Suffield/East Granby High School for head coach Jason Qua...Earned first-team All-Hartford Courant as a senior after recording 81 tackles and six interceptions on defense and rushing for 1,714 yards and 21 touchdowns on offense...Totaled 161 tackles and seven interceptions as a defensive back and over 3,300 yards of total offense and 38 touchdowns as a running back during his scholastic career...Ranked as a three-star prospect and Top 6 prospect in the state of Connecticut by all four major recruiting services: 247Sports, ESPN, Rivals and Scout...Ranked as the third-best player in the state by 247Sports...Finished third at the Nike SPARQ Combine in New Jersey in February 2013.

#### > PERSONAL

Full name is Jarvis Kamran Miller...Son of Marvin and JoAnn Miller...Has one sister, Andrea...Hobbies include karate...Earned a black belt in karate at five years old...Majoring in criminology...Born July 29, 1997 in Springfield, Massachusetts.

## MILLER'S CAREER STATISTICS

	UT-AT	TT	FR	FC	I	PBU	SACK	TFL
2016	2-3	5	-	-	-	-	-	-
CAREER	2-3	5	-	-	•	-	-	-

## ➤ MILLER'S CAREER HIGHS

Tackles ......2; at Rutgers, 11/19/16





## SHAREEF MILLER

48

Defensive End | 6-5 | 255 Junior/Sophomore Philadelphia, Pa./George Washington Major: Rehabilitation Human Services

- Had a successful redshirt freshman campaign, appearing in all 14 games, and should contend for a starting spot with Garrett Sickels and Evan Schwan moving on to the NFL.
- · Added 17 pounds of muscle, while losing 3 percent body fat since June 2015.
- One of 18 returning Nittany Lions from eastern Pennsylvania and one of 11 returnees from the greater Philadelphia area.

## > 2016 > REDSHIRT FRESHMAN SEASON

**Awards:** Selected *BTN.com* All-Big Ten Freshman Team honorable mention...Named to the *Pro Football Focus* Big Ten Team of the Week after his showing at Indiana (11/12).

Season: Appeared in all 14 games...One of 27 freshmen (22 redshirt, 5 true) to appear in 2016.

Kent State (9/3): Made his collegiate debut...Totaled five tackles...Made his first collegiate tackle in the second quarter...Picked up his first career sack in the third quarter with a 10-yard takedown of Justin Agner to force a punt...Sacked Agner later in the third quarter for his second of the game...Penn State's seven sacks were the most since logging seven at Northwestern in 2011. at Pitt (9/10): Had one assisted tackle. Minnesota (10/1): Made four stops...Had 1.5 tackles for loss, including a solo takedown behind the line of scrimmage in the fourth quarter. Maryland (10/8): Made two tackles, including one tackle for loss...Made a solo stop behind the line in the fourth quarter. Ohio State (10/22): Made four tackles...Had one tackle for loss, a third quarter stop of Mike Weber behind the line...Helped the defense hold Ohio State scoreless in two guarters for the first time since Michigan State in 2015, which was Ohio State's last loss...Helped the defense to a season-high 11.0 tackles for loss, the most TFLs since posting 11.0 vs. Maryland in 2015...The 11.0 tackles for loss were the most yielded by the Buckeyes since giving up 11.0 vs. Alabama (2015). at Purdue (10/29): Made one tackle. at Indiana (11/12): Recorded four tackles...Forced the third fumble of the game by Indiana, his first career forced fumble, which was recovered by Malik Golden...Was a part of a defense that forced a season-high five turnovers, the most since forcing five against Maryland in 2015...Penn State's five fumble recoveries were its most since recovering five versus FIU in 2007. at Rutgers (11/19): Had a quarterback hurry in the third quarter. Michigan State (11/26): Made two tackles. vs. USC (1/2): Notched one stop.

## ➤ 2015 ➤ TRUE FRESHMAN SEASON

Redshirt season.

## > HIGH SCHOOL

Played his final prep year at George Washington High School for head coach Ronald Cohen...Earned *Philadelphia Inquirer* first-team All-Southeastern Pennsylvania after helping George Washington to a 4-2 record in the Philadelphia Public League AAAA...Also earned first-team All-Southeastern Pennsylvania accolades as a junior at Frankford High School...Selected to play in the 2015 Big 33 Classic...Rated as a three-star prospect and a Top 15 player in the state by all four major recruiting services: *247Sports, ESPN, Rivals* and *Scout*...Ranked a Top 50 defensive end by *247Sports, ESPN* and *Rivals*.

## > PERSONAL

Full name is Shareef Abdul Miller...Son of Tekeya Cook...Has five siblings: Najier, Destiny, Sharde, Tayda and Jaydua...Majoring in rehabilitation human services...Born March 14, 1997 in Philadelphia, Pennsylvania.

## **MILLER'S CAREER STATISTICS**

	UT-AT	TT	FR	FC	ı	PBU	SACK	TFL
2016	13-9	22	1	-	-	-	2.0-18	5.5-27
CAREER	13-9	22	1	-	-		2.0-18	5.5-27

## **► MILLER'S CAREER HIGHS**

Tackles	5; Kent State, 9/3/16
Sacks	2.0; Kent State, 9/3/16
Tackles for Loss	2.0; Kent State, 9/3/16
Forced Fumbles	1; at Indiana, 11/12/16



## RYAN MONK

Defensive Tackle | 6-1 | 282

91

Junior/Sophomore Dallas, Pa./Dallas

Major: Rehabilitation & Human Services

- Will vie for playing time at defensive tackle after another solid season as a scout team contributor.
- Was a mutli-sport athlete in high school, earning letters in football and wrestling.
- Collected 140 wins, two district championships and a regional championship as a wrestler in the 285-pound weight class at Dallas High School.
- Part of an athletic family with grandfather (wrestling at Penn State), mother (field hockey at Misercordia), brother (football at Lock Haven) and aunt (basketball at Pitt) playing collegiate sports.
- · One of five returning Nittany Lions from Northeast Pennsylvania.

## ➤ 2016 ➤ REDSHIRT FRESHMAN SEASON

Season: Appeared in five games...One of 27 freshmen (22 redshirt, 5 true) to appear in 2016.

Kent State (9/3): Made his collegiate debut.

## ➤ 2015 ➤ TRUE FRESHMAN SEASON

Redshirt season

## > HIGH SCHOOL

Four-year letterman for head coach Bob Zarula at Dallas High School...Was a two-time team captain... Earned honorable-mention all-state AAA honors as a senior...Was a three-time All-Wyoming Valley Conference selection...Claimed WVC Big School Defensive MVP as a senior...Two-time first-team all-district in junior and senior years...As a senior, had 60 tackles, 7.0 sacks, 11.0 tackles for loss, three blocked field goals and a forced fumble...Recorded 45 tackles, 3.0 sacks, 11.0 tackles for loss, a forced fumble and a blocked punt as a junior...Had 42 tackles, 4.0 sacks, 9.0 TFLs, two forced fumbles and a fumble recovery during his sophomore season...Played on the offensive line as a freshman, helping a rushing attack that averaged 10.2 yards per carry...Helped the Mountaineers to a 10-2 record and a WVC Championship as a freshman...Earned four letters as a wrestler in the 285-pound weight class... Was 140-34 during his wrestling career, including two WVC championships (2014, 2015), two district titles (2014, 2015), a regional championship (2015), a PIAA AAA hax hird-place finish (2014).

## > PERSONAL

Full name is Ryan Daniel Monk...Son of Holly and Dan Monk...Has two brothers, Robert and Jim... Grandfather, Francis Fry, wrestled at Penn State (1947-48)...Mother, Holly, played field hockey at Misercordia (1980-81)...Brother, Robert, played football at Lock Haven (2008-09)...Aunt, Robin Cumming, played basketball at Pitt (1975-79)...Enjoys fishing and spending time with family and friends...Majoring in rehabilitation & human services...Born October 3, 1996 in Wilkes-Barre, Pennsylvania.



Shareef Miller earned BTN.com All-Freshman team honors last season after recording 22 tackles, 2.0 sacks and 5.5 tackles for loss



## **AYRON MONROE**

23

Safety | 5-11 | 207 Junior/Sophomore Largo, Md./Saint Johns College H.S. Major: Information Sciences & Technology

- Was a standout on special teams as a redshirt freshman, leading the team with 12 special teams tackles in 10 games.
- Paced the safeties in winter conditioning in the 40-yard dash (4.54) and broad jump (10'9"). His broad jump ranked third on the team.
- Comes from a football family as his father played at Virginia State and his brother, Andre, played at Maryland, where he was second in the Big Ten in sacks as a senior.
- · One of 10 returning Nittany Lions from Maryland.

#### > 2016 > REDSHIRT FRESHMAN SEASON

**Season:** Appeared in 10 games...Made his collegiate debut vs. Minnesota (10/1)...One of 27 freshmen (22 redshirt, 5 true) to appear in 2016...Led the team with 12 special teams tackles...Had 10 stops on kickoff coverage and two on punt coverage.

Minnesota (10/1): Made his collegiate debut...Registered one tackle on special teams. Maryland (10/8): Made three special teams tackles...Was the coaching staff's Special Teams Co-Player of the Week with Nick Scott. Ohio State (10/22): Assisted on tackles on back-to-back kickoffs to end the second quarter and begin the third quarter...Was the coaching staff's Special Teams Co-Player of the Week with Von Walker. at Purdue (10/29): Logged his lone stop on punt coverage. Iowa (11/5): Both tackles came on kickoff coverage. Michigan State (11/26): Made his first career pass breakup. vs. Wisconsin (12/3): Tallied a pair of assisted stops on kickoff coverage. vs. USC (1/2): Made one stop on punt coverage.

#### ➤ 2015 ➤ TRUE FRESHMAN SEASON

Redshirt season.

## > HIGH SCHOOL

Played at St. John's College Prep for head coach Joe Patterson...Led St. John's College Prep to a 6-4 mark in the competitive Washington Catholic athletic Conference (WCAC)...Earned first-team All-WCAC and All-Metro honorable-mention honors...Participated in the 2015 Semper Fidelis All-American Bowl... Recorded five pass breakups, three forced fumbles and an interception as a senior...Also blocked a punt and returned it for a touchdown in 2014...Rated a three-star prospect by all four major recruiting services - 247Sports, ESPN, Rivals and Scout...Ranked as a Top 6 player in Washington, D.C., by 247Sports, ESPN and Rivals...Rated the 21st-best safety by 247Sports, 40th at safety by ESPN and 55th at the position by Rivals.

#### > PERSONAL

Full name is Ayron Keith Monroe...Son of Andre and Emilie Monroe...Has two brothers, Andre Jr. and Avery...Father played football at Virginia State University...Brother, Andre Jr., played football at Maryland (2010-14)...Andre Jr. was a freshman All-American in 2011 and ranked second in the Big Ten in sacks as senior in 2014...Majoring in information sciences & technology...Born March 22, 1997 in Washington, D.C.

## MONROE'S CAREER STATISTICS

	UT-AT	TT	FR	FC	I	PBU	SACK	TFL
2016	3-9	12	-	-	-	1	-	-
CAREER	3-9	12	-	-	-	1	-	-

## > MONROE'S CAREER HIGHS

Tackles	3; Maryland, 10/8/16
Pass Breakups	1; Michigan State, 11/26/16



## ANDREW NELSON

59

Offensive Line | 6-6 | 305 Graduate/Senior Hershey, Pa./Hershey Major: Nutritional Sciences (2nd degree)

- · Returns to the starting lineup as an anchor for the Penn State offensive line.
- Started six games in 2016 (missed eight due to injury) and has 27 career starts (8 in 2015; 13 in 2014).
- Serving as the vice president for Penn State's Uplifting Athletes, helping the chapter raise more than \$1.2 million for kidney cancer treatment and research since the first Penn State Lift for Life was held in 2003.
- Is a member of the Athletic Director's Leadership Institute.
- · Graduated in May with his degree in kinesiology and is one of five Nittany Lions to have their degree.
- Is one of seven returning Nittany Lions from central Pennsylvania.

## > 2016 > JUNIOR SEASON

Awards: Named Academic All-Big Ten for the third time.

**Season:** Started six games...Was injured vs. Maryland (10/8) and missed the final eight games.

**Kent State (9/3):** Helped pave the way for Saquon Barkley's 105-yard rushing effort and protected Trace McSorley, who posted his first career 200-yard passing game. **at Pitt (9/10):** Part of an offensive line that cleared the way for Saquon Barkley's four rushing touchdowns...Blocked for Trace McSorley's 332 passing yards, which ranks tied for No. 16 in Penn State single-game history. **Temple (9/17):** Part of a line that didn't allow a sack...Paved the way for three rushing touchdowns...Protected Trace McSorley in his third career 200-yard passing effort. **at Michigan (9/24):** Helped Saquon Barkley move into the top-30 on the career rushing list...Protected Trace McSorley, who threw a touchdown pass in his fifth straight game. **Minnesota (10/1):** Helped Penn State to 471 yards of total offense, the most since racking up an identical total vs. Rutgers in 2015...Protected Trace McSorley to the tune of 408 yards of total offense (335 passing, 73 rushing), the third-highest total in school history. **Maryland (10/8):** Paved the way for 372 total rushing yards, the third-highest total for a Penn State team in Big Ten play and fourth-most in any game for Penn State in the last 20 years...Guided the offense to 524 total yards, the most since 2014 vs. UCF (511) and the most in Big Ten play since 2012 vs. Indiana (546).

## ➤ 2015 ➤ SOPHOMORE SEASON

Awards: Named Academic All-Big Ten for the second time in his career.

**Season:** Appeared in nine games with eight starts, missing four games due to injury...Started games at left and right tackle.

at Temple (9/5): Helped Akeel Lynch run for 78 yards and one touchdown. Buffalo (9/12): Started at left tackle. Indiana (10/10): Returned to the lineup after missing three games... Started at right tackle... Protected Christian Hackenberg during his 17th career 200-yard passing game (262 yards), which allowed him to become the second quarterback in Penn State history to amass 7,000 yards passing in a career... Helped Penn State control the ball for 35:35, its most in a Big Ten game since having 36:29 against Purdue in 2013. at Ohio State (10/17): Helped pave the way for Saguon Barkley's 194 yards rushing, the thirdhighest total by a true freshman...Protected Christian Hackenberg who threw for 120 yards and one touchdown. vs. Maryland (10/24): Protected Christian Hackenberg to the tune of 315 yards and three touchdown passes...Helped the offense pile up 363 yards of total offense...The offense posted nine pass plays of 20-plus yards, including all three touchdown passes. **Michigan (11/21):** Helped protect Christian Hackenberg, who threw his school-record-tying 46th career touchdown pass...Blocked for Saquon Barkley, who rushed for 68 yards, including a 56-yard scamper. at Michigan State (11/28): Blocked for Saquon Barkley's fifth 100-yard rushing effort of the season...Barkley broke the Penn State freshman season rushing record and surpassed the 1,000-yard mark for the season...Protected Christian Hackenberg for his school-record extending 21st career 200-yard passing effort...Hackenberg also tossed two touchdown passes to take over the top spot on PSU's career passing touchdowns list with his 47th and 48th career scoring strikes, breaking a tie with Matt McGloin (46; 2009-12).

## > 2014 > REDSHIRT FRESHMAN SEASON

**Awards:** Named second-team Freshman All-America by *Athlon Sports* and *Scout*, and honorable-mention Freshman All-America by *College Football News*...Big Ten All-Freshman Team selection by *BTN. com*, *ESPN.com* and *247Sports*...Earned Academic All-Big Ten honors for the first time.

Season: Started all 13 games during his first season on the field, including 11 starts at right tackle and two starts at left tackle...Instrumental in protecting quarterback Christian Hackenberg in the passing game and blocking for the trio of successful running backs: Bill Belton, Akeel Lynch and Zach Zwinak... Helped Hackenberg amass 2,977 yards and 12 touchdowns, including six 200-yard passing games.

UCF (8/30): Made his first career start in his first career game in the Croke Park Classic in Dublin, Ireland...Helped the Nittany Lions gain 511 yards of total offense, including a school-record 454 yards passing by Christian Hackenberg. Akron (9/6): Helped the Nittany Lions total 425 yards of total offense, including 319 yards passing by Christian Hackenberg, who broke the school record with 773 yards passing in consecutive games. at Rutgers (9/13): Protected Christian Hackenberg, which allowed him to throw for 309 yards in the 13-10 come-from-behind win. Northwestern (9/27): Part of the O-Line unit that helped Christian Hackenberg log his fourth 200-yard passing game of the season as he threw for 216 yards. Ohio State (10/25): Blocked for Christian Hackenberg, who completed 31 passes for 224 yards, helping the Nittany Lions take the No. 13 Buckeyes to double-overtime. Maryland (11/1): Made the start at left tackle...Paced the Nittany Lions to five scoring drives. at Indiana (11/8): Made the start at left tackle...Opened holes for Belton's 137-yard rushing effort, including a 92-yard touchdown run, the longest rushing touchdown in school history by one player. Temple (11/15): Returned to his right tackle spot...Helped Penn State rush for a season-high 254 yards, including 130 yards from Lynch and 92 yards from Belton. at Illinois (11/22): Led the way for Lynch, helping him gain a career-best 137 rushing yards, including a rushing score. **Boston College (12/27):** Helped Penn State's offense gain 453 total yards, including 371 yards through the air...Instrumental in helping Christian Hackenberg break or tie nine Penn State bowl records with his 34-of-50, 371-yard, four-touchdown performance.

## ➤ 2013 ➤ TRUE FRESHMAN SEASON

Redshirt season...Earned Dean's List accolades in the 2013 fall semester.

#### > HIGH SCHOOL

A three-year letterman at Hershey High School, playing for head coach Mark Painter...A third-team all-state selection during his senior season...Was invited to play in the Big 33 Classic and the Chesapeake Bowl...Was a Top 30 prospect on the offensive line and was rated a four-star recruit by *ESPN* and earned a three-star ranking from *Rivals* and *Scout*...Lettered in track and field, wrestling and volleyball.

## > PERSONAL

Full name is David Andrew Nelson...Son of Dave and Dawn Nelson...Has two sisters, Kate and Brooke... Five of his family members have attended Penn State, including his father and his sister, Brooke...Enjoys hunting and fishing...Graduated in May with a degree in kinesiology...Working on a second degree in nutritional sciences...Wants to pursue a career as a physical therapist...Born January 5, 1995 in Baltimore, Maryland.



Andrew Nelson returns from an injury and will be a leader on the offensive line with 27 career starts.



## **AMANI ORUWARIYE**

Cornerback | 6-1 | 205 Senior/Junior Tampa, Fla./Gaither Major: Telecommunications

- Expected to vie for time in the secondary as his length makes him a tough matchup on the outside.
- · Is a member of the Athletic Director's Leadership Institute.
- On pace to graduate in December with a degree in telecommunications.
- One of two returning Nittany Lions from the state of Florida, joining wide receiver Cody Hodgens.

#### ➤ 2016 ➤ SOPHOMORE SEASON

Season: Appeared in 11 games.

Kent State (9/3): Made two tackles...Recorded his first career interception in the third quarter and returned it 30 yards for a touchdown...It was the first interception return for a touchdown since 2014 vs. Temple (Haley). at Pitt (9/10): Logged two solo stops. Temple (9/17): Made one assisted tackle. at Michigan (9/24): Made three stops. at Purdue (10/29): Logged one tackle. lowa (11/5): Logged two solo stops. at Indiana (11/12): Made one tackle...Had one pass breakup. at Rutgers (11/19): Had three tackles. Michigan State (11/26): Logged a career-high seven stops - including four solo stops. vs. USC (1/2): Made one stop on kickoff coverage.

## ➤ 2015 ➤ REDSHIRT FRESHMAN SEASON

Season: Appeared in 13 games...Was one of 17 redshirt freshmen to see action.

Rutgers (9/19): Recorded his first career tackle on kickoff coverage to start the third quarter. Army (10/3): Made two tackles. vs. Maryland (10/24): Made one tackle. Illinois (10/31): Made one tackle...Had one pass breakup.

#### ➤ 2014 ➤ TRUE FRESHMAN SEASON

Redshirt season.

## > HIGH SCHOOL

A three-year letterman at Gaither High School for head coach Jason Stokes...Named team MVP from his defensive back position as a senior...Recorded 47 tackles, two tackles for loss, four interceptions and nine pass breakups as a senior to earn first-team all-district honors...Was invited to play in the Hillsborough County All-Star Game following his senior season...On special teams, blocked four kicks during his senior season...As a junior, totaled 43 tackles, three interceptions and three blocked kicks...Helped the Cowboys win the 2012 Class 7-A District Championship...Made 31 stops with five interceptions as a sophomore... Helped lead Gaither to a pair of playoff wins as a sophomore...Rated a three-star recruit by all four major recruiting services...Ranked as a Top 100 recruit in Florida by *Rivals* and *247Sports*.

## > PERSONAL

Full name is Amani Horatio Oruwariye...Son of Alfred and Karen Oruwariye...Has two older brothers, Alfred and Aaron...Enjoys tubing, playing video games and spending time with family and friends... Majoring in telecommunications...Born February 9, 1996 in St. Petersburg, Florida.

## **ORUWARIYE'S DEFENSIVE STATISTICS**

	UT-AT	TT	FR	FC	I	PBU	SACK	TFL
2015	1-4	5	-	-	-	1	-	-
2016	13-10	23	-	-	1	1	-	-
CAREER	14-14	28	-	-	-	2	-	-

## > ORUWARIYE'S CAREER HIGHS

Tackles	
Interceptions	1; Kent State, 9/3/16
Long Interception Return	30 yards; Kent State, 9/3/16
Pass Breakups	1; Twice: Last at Indiana, 11/12/16

Note: Has one career touchdown - a 30-yard interception return vs. Kent State.



## TOM PANCOAST

89

Tight End/H-Back | 6-3 | 236 Senior^/Senior West Chester, Pa./Unionville Major: Economics

- · Enters 2017 looking to work into the tight end rotation for the Nittany Lions.
- Spent significant time on special teams in 2016.
- On pace to graduate in December with a degree in economics.
- Has seven sisters, including two who ran track for Penn State.
- One of 18 returning Nittany Lions from eastern Pennsylvania and one of 11 returnees from the greater Philadelphia area.

#### ➤ 2016 ➤ JUNIOR SEASON

Season: Appeared in all 14 games.

#### ➤ 2015 ➤ SOPHOMORE SEASON

Season: Appeared in one game...Made his collegiate debut vs. Illinois (10/31).

## > 2014 > REDSHIRT FRESHMAN SEASON

Did not see any game action.

#### ➤ 2013 ➤ TRUE FRESHMAN SEASON

Redshirt season.

#### > HIGH SCHOOL

Was a three-year starter for coach Pat Clark's Unionville High School squad, playing safety and quarterback during his career...Was a team captain as a senior...Named a three-time all-league honoree, earning first-team All-Ches-Mont League accolades at safety and quarterback as a senior, first-team honors at safety as a junior and honorable-mention recognition as a sophomore...Named the Ches-Mont League Player of the Year as a senior and first-team All-Southeast Pennsylvania at safety...Invited to play in the Valor Bowl after his senior season and earned MVP honors after leading the East squad to a 33-25 win...Lettered three times in basketball, twice in track and field and once in lacrosse at Unionville.

## > PERSONAL

Full name is Thomas Matthew Pancoast Jr....Son of Tom and Susan Pancoast...Has seven sisters: Alex, April, Becky, Faith, Mattie, Samantha and Susie...Mother, Susan, was a member of the Nittany Lion women's track and field team and competed in throwing events...Sisters, Mattie and Susie, attended Penn State...Majoring in economics...Born June 21, 1994 in West Chester, Pennsylvania.



## DANIEL PASQUARIELLO

92

Punter | 6-1 | 196 Graduate/Senior Melbourne, Victoria, Australia/Xavier College HS Major: Labor Studies & Employment Relations (2nd degree)

- Traveled more than 10,000 miles from his hometown in Australia to attend college at Penn State.
- Boasts a 3.52 cumulative GPA following the spring semester and is a three-time Dean's List recipient.
- $\bullet \ \ \text{Graduated in December with his degree in economics and is one of five Nittany Lions with their degree.}$
- · Is a member of the Athletic Director's Leadership Institute.
- Spent the summer interning at Geller & Company in New York City.

## > CAREER NOTES & RECORDS

**Career:** Ranks 13th on Penn State's career punting list with a 38.7 career yards per punt average.

## > 2016 > JUNIOR SEASON

Season: Appeared in one game... Earned Dean's List accolades in the 2017 spring semester.

**Maryland (10/8):** Hit two punts for an average of 37.5 yards...Pinned two punts inside the Maryland 20...Both punts came in the second half.

## **UNRIVALED**

## ➤ 2015 ➤ SOPHOMORE SEASON

**Awards:** Named Academic All-Big Ten for the first time in his career...Earned Dean's List accolades in the 2015 fall semester.

Season: Appeared in 11 games with nine starts at punter.

at Temple (9/5): Tied his career high with nine punts (at Indiana; 2014)...Averaged 39.0 yards per punt...Hit a pair of 50-plus yard punts, including a 55-yarder on his first kick of the game...Placed three kicks inside the 20. Buffalo (9/12): Hit three punts for an average of 38.3 yards per punt...Hit a 55-yard punt on his first punt of the second quarter. Army (10/3): Hit a 35-yard punt in the fourth quarter, forcing Army to start their final drive of the game inside their 25-yard line. **Indiana (10/10):** Had seven punts for an average of 44.3 yards...Had three punts of 50-plus yards (54, 50, 51)...Had one punt inside the IU 10-yard line. at Ohio State (10/17): Hit three punts for an average of 35.3...Pinned Ohio State inside its own 5-yard line on his first punt of the game. vs. Maryland (10/24): Booted six punts for an average of 39.0 yards...Hit one 50-yard punt, a 55-yarder in the first quarter. Illinois (10/31): Averaged 41.0 yards on five punts...Had two punts downed inside the 20-yard line. at Northwestern (11/7): Averaged 41.6 yards on nine punts...Pinned the Wildcats inside their own 10-yard line once...Had a 60yard punt in the first quarter. Michigan (11/21): Hit six punts for an average of 37.5 yards...Had one punt downed inside the Michigan 10-yard line. at Michigan State (11/28): Booted three punts for an average of 46.7 yards...Had one punt downed at the Michigan State 5-yard line. vs. Georgia (1/2): Punted six times for an average of 36.5 yards per punt...Had two punts downed inside the UGA 15-yard line, including one that pinned the Bulldogs at their own 5-yard line.

## ➤ 2014 ➤ TRUE FRESHMAN SEASON

**Awards:** BTN.com, ESPN.com and 247Sports Big Ten All-Freshman Team...Earned Dean's List accolades in the 2014 fall semester.

**Season:** Appeared in nine games...Made his Penn State debut against Massachusetts...Was one of nine true freshmen to make their debut in 2014...Served as the starting punter in six games...Punted 47 times for a 37.3-yard average, with a long of 63 yards...Had 13 punts downed inside the 20.

UMass (9/20): Made his collegiate debut against the Minutemen...Punted twice for a 43.5-yard average...Had a long punt of 45 yards...Had one punt downed inside the 20-yard line. Northwestern (9/27): Hit a 40-yarder on his only punt. Ohio State (10/25): Booted four punts for an average of 31.5 yards. Maryland (11/1): Made the first start of his career...Hit eight punts for an average of 36.8 yards...Posted a long kick of 47 yards. at Indiana (11/8): Booted a career-high nine punts for a 37.3 average...Had a long punt of 48 yards...Saw five punts downed inside the 20. Temple (11/15): Had two of his five punts downed inside the 20...Averaged 38.0 yards per punt to help Penn State become bowl eligible. at Illinois (11/22): Punted seven times for a 39.1-yard average...Hit his second 49-yard punt of the year...Also made the first tackle of his career. Michigan State (11/29): Hit five punts for a 40.0-yard average...Booted a career-long 63-yard punt, the longest by a Penn State punter since Alex Butterworth's 66-yard boot against Michigan in 2013...Pinned three punts inside the 20. Boston College (12/27): Averaged 34.5 yards per kick on six punts in the New Era Pinstripe Bowl at Yankee Stadium...Landed two punts inside the 20.

#### > HIGH SCHOOL

Trained at Prokick Australia with Nathan Chapman and John Smith...Attended Xavier College, a private day and boarding school in Melbourne, Australia.

## > PERSONAL

Full name is Daniel James Pasquariello...Son of Don and Tania Pasquariello...Has one younger brother, Marc...Enjoys music and playing the guitar...Graduated in December with a degree in economics... Working on a second degree in labor studies & employment relations...Intends on pursuing a career in investment banking, finance or accounting...Born March 2, 1995 in Melbourne, Australia.

## PASQUARIELLO'S CAREER STATISTICS

	Punts	Yards	Avg.	I-20	FC	50+	LG	BLK
2014	47	1,754	37.3	13	11	1	63	-
2015	58	2,314	39.9	12	10	9	60	-
2016	2	75	37.5	2	1	-	38	-
CAREER	107	4,143	38.7	27	22	10	63	-

## > PASQUARIELLO'S CAREER HIGHS

Punt Attempts	9; Twice: Last at Northwestern, 11/7/15
Punt Yards	374; at Northwestern, 11/7/15
Longest Punt	63 yards; vs. Michigan State, 11/29/14
Tackles	1: Twice: Last at Temple 0/5/15



## **JOHN PETRISHEN**

16

Safety | 6-0 | 208 Junior/Sophomore Lower Burrell, Pa./Pittsburgh Central Catholic Major: Communications Arts & Sciences

- Comes from a Penn State football family as great grandfather, Pop Ellwood, and great uncle, Bill (W.T.)
   Ellwood, both played for the Nittany Lions.
- · Was a multi-sport athlete in high school, lettering in football, basketball and track & field.
- · One of six returning Nittany Lions from western Pennsylvania.

## > 2016 > REDSHIRT FRESHMAN SEASON

Did not see any game action.

#### ➤ 2015 ➤ TRUE FRESHMAN SEASON

Redshirt season.

#### > HIGH SCHOOL

Three-year letterman and one-year captain at Pittsburgh Central Catholic High School for head coach Terry Totten...Named first-team all-state (AAAA) by *Pennsylvania Football News*...Selected first-team All-WPIAL in 2014 after leading the Vikings to the WPIAL final...*Pittsburgh Post-Gazette* Fab 22 team honoree and MVP...Selected to play in the Big 33 Classic...Helped lead Vikings to a 26-3 record the last two seasons, including a WPIAL title and PIAA Class AAAA runner-up in 2013...Made 59 tackles and four interceptions as a defensive back and rushed for 381 yards in 2014...Recorded 59 hits and three interceptions as a junior...One of the top returners in WPIAL history, returned seven punts and a kickoff for touchdowns in his last two years of high school...Rated a three-star prospect by *247Sports*, *ESPN*, *Rivals* and *Scout*...Ranked as the second-best safety in Pennsylvania by *Scout*...Lettered three years in basketball and one year in track.

## > PERSONAL

Full name is Johnny Nicholas Petrishen...Son of John and Jami Petrishen...Has one sister, Jordan...Great grandfather, Pop Ellwood, and great uncle, Bill Ellwood, played football at Penn State...Great uncle, Charlie Gondak, played football at William & Mary...Cousin, Philip Murphy, played football at Alabama... Majoring in communications arts & sciences...Born June 1, 1996 in Pittsburgh, Pennsylvania.



## BRANDON POLK

10

Wide Receiver | 5-9 | 181 Junior/Sophomore Ashburn, Va./Briar Woods Major: Criminology

- Appeared in the first three games of 2016 before being sidelined with an injury. Was granted a
  medical redshirt.
- Expected to challenge for a central role in the receiving rotation with the departure of Chris Godwin.
- Played with Nittany Lion quarterback Trace McSorley at Briar Woods High School.
- Was a Virginia State Champion in the 200-meter dash as a sophomore.
- Is one of seven returning Nittany Lions from Virginia.

## > 2016 > SOPHOMORE SEASON

Season: Appeared in three games...Missed the final 11 games of the season due to injury...Given a medical redshirt.

**at Pitt (9/10):** Made one catch for four yards. **Temple (9/17):** Had one catch for 14 yards...Returned the opening kickoff for 35 yards, a career long effort.

## ➤ 2015 ➤ TRUE FRESHMAN SEASON

**Season:** Appeared in 13 games with three starts...Started his first career game in the season opener at Temple...Was one of seven freshmen (3 redshirt, 4 true) to start a game...Was one of five true freshmen to see action...With DeAndre Thompson scoring a rushing TD vs. Rutgers, the duo was the first Penn State wide receiver pair with rushing scores in the same season since 2008 when Derrick Williams and Chaz Powell both had rushing touchdowns...Was the first Penn State wide receiver to have rushing and receiving touchdowns in the same season since Derrick Williams had three rushing touchdowns and four receiving touchdowns in the 2008 season.

at Temple (9/5): Rushed for 50 yards on two carries...Caught one pass for no gain...Took the handoff on the jet sweep on Penn State's first play from scrimmage and raced 33 yards down the right sideline...Had a 17-yard rush in the second quarter. Buffalo (9/12): Rushed three times for 45 yards and his first career touchdown... Took his first rush of the game 33 yards over the left side of the offensive line for a score...Also rushed for 20 yards on a third quarter carry...Teamed with Saquon Barkley to become the first true freshmen duo to score touchdowns in the same game since Justin King and Derrick Williams both had touchdown receptions in the 2005 at Northwestern. Rutgers (9/19): Rushed one time for six yards. San Diego State (9/26): Had one rush for a 1-yard gain. Army (10/3): Rushed one time for 14 yards. Indiana (10/10): Caught his first career touchdown pass, a 39-yard reception along the visiting sideline in the first quarter to open the scoring... Had two receptions for 45 yards...Returned one kickoff for 21 yards. at Ohio State (10/17): Caught one pass for four yards and rushed once for six yards...Returned four kickoffs for 79 yards (19.7 ypr), with a long of 30 yards. vs. Marvland (10/24): Rushed once for eight yards in a start. Illinois (10/31): Caught one pass for six yards...Rushed three times. Michigan (11/21): Had one rush for five yards. at Michigan State (11/28): Had one rush for 25 yards...His 25-yard rush came in the first quarter on Penn State's first scoring drive. vs. Georgia (1/2): Returned three kickoffs for 69 yards, including a long return of 33 yards in the second quarter...Had three rushes for 10 yards and caught one pass for one yard.

## > HIGH SCHOOL

Three-year letterman at Briar Woods High School for head coach Charlie Pierce...Named All-Loudoun Athlete of the Year in 2014 after averaging 11.8 yards per catch (26 receptions, 303 yards) and 9.3 yards per carry (28 carries, 260 yards) with five total touchdowns...Averaged 20.8 yards per punt return...Has longest touchdown run in school history (91 yards)...In 2013, teamed with Nittany Lion quarterback Trace McSorley to lead the Falcons to the Virginia 5A State Championship game...Had 635 yards receiving, eight touchdowns and 232 yards rushing as a junior...Rated a four-star prospect by 247Sports and Scout and a three-star player by ESPN and Rivals...Rated as the top receiver in the state and the 17th-best wideout in the nation by Rivals...Participated in track...Ran the 100-meter and 400-meter races, with personal-bests of 10.65 in the 100 and 21.75 in the 200...Was a Virginia State Champion in the 200-meter dash as a sophomore.

#### > PERSONAL

Full name is Brandon Polk...Son of Ed and Sharon Polk...Has a brother, Kyle, and a sister, Leah...Hobbies include playing basketball, listening to music and playing video games...Majoring in criminology...Born December 10, 1996 in Ashburn, Virginia.

## **POLK'S CAREER STATISTICS**

	AttYds.	Avg.	TD	LG	RecYds.	Avg.	TD	LG
2015	18-159	8.8	1	33	6-57	9.5	1	39
	10-137	0.0		33			- '	
2016	-	-	-		2-18	9.0	-	14
CAREER	18-159	8.8	1	33	8-75	9.4	1	39

## POLK'S KICKOFF RETURN STATISTICS

	Returns	Yards	Avg.	TD	LG
2015	10	209	20.9	0	33
2016	-	-	-	-	-
CAREER	10	209	20.9	0	33

## > POLK'S CAREER HIGHS

Rushing Attempts	3; Three Times: Last vs. Georgia, 1/2/16
Rushing Yards	
Rushing Touchdowns	1; Buffalo, 9/12/15
Longest Rush	33 yards; at Temple, 9/5/15
Receptions	2; Indiana, 10/10/15
Receiving Yards	
Receiving Touchdowns	1; Indiana, 10/10/15
Longest Reception	39 yards; Indiana, 10/10/15
All-Purpose Yards	89; at Ohio State, 10/17/15
Kick Returns	4; at Ohio State, 10/17/15
Kick Return Yards	79; at Ohio State, 10/17/15
Long Kick Return	33 yards; at Ohio State, 10/17/15



## **JOHN REID**

2

Cornerback | 5-10 | 187 Junior/Junior Mount Laurel, N.J./St. Joseph's Prep (Pa.) Major: Data Sciences

- Gained All-Big Ten honorable mention accolades in 2016 and was Campus Insiders Sophomore All-America honorable mention.
- Turned in the squad's fastest pro agility time (4.00) and led the cornerback corps in power clean (320), squat (490) and bench press (370) during winter conditioning.
- Enjoys working on computers and built a computer from scratch when he was in high school.
- Spent the summer interning for Intel in the datacenter engineering group in Oregon.
- Attended St. Joseph's Prep alongside sophomore linebacker Joe DuMond.
- One of 12 returnees from New Jersey.

## ➤ 2016 ➤ SOPHOMORE SEASON

**Awards:** Named All-Big Ten honorable mention by the conference coaches and media panel...Named *Campus Insiders* Sophomore All-America honorable mention...Named to the *Pro Football Focus* Big Ten Team of the Week after his showing vs. Maryland (10/8)...Named to the *Pro Football Focus* National Team of the Week following his performance at Purdue (10/29).

Season: Started all 14 games.

Finals Rankings: No. 39 in the NCAA and No. 3 in the Big Ten in punt return average (7.5 ypr).

Kent State (9/3): Totaled four tackles...Combined with Antoine White for his first career sack, a takedown of Mylik Mitchell in the fourth quarter...Returned four punts for 22 yards...Posted a long return of 21 yards in the third quarter...Penn State's seven sacks were the most since logging seven at Northwestern in 2011. at Pitt (9/10): Tied his career high with five stops...Recovered his second career fumble in the fourth guarter, helping lead to a Tyler Davis field goal...Returned four punts for 61 yards... Broke a career-long 59 yard return in the first quarter, the longest punt return for the Nittany Lions since Derrick Williams' 63-yard return for a TD at Wisconsin in 2008. **Temple (9/17):** Sealed the game with an interception of Phillip Walker, returning it 14 yards...Logged four tackles...Combined with Parker Cothren on a tackle for loss in the third quarter...Returned five punts for 32 yards, including a 29-yarder in the first quarter. at Michigan (9/24): Posted three tackles. Minnesota (10/1): Registered one tackle...Added one pass breakup...Returned two punts. Maryland (10/8): Tied his career high with five tackles...Had a career-high tying two pass breakups...Logged one tackle for loss on a second quarter stop behind the line of scrimmage on a wide receiver screen in the second quarter...A part of a defense that allowed 11 first downs...Helped limit Maryland to 14 points - all in the first half - 170 rushing yards and 270 yards of total offense, after the Terps entered averaging 43.2 points, 300.0 rushing and 466.2 yards of total offense per game...Returned one punt for eight yards. Ohio State (10/22): Made three stops...Added two pass breakups...Returned two punts for four yards with a long of nine yards...Helped the defense hold Ohio State scoreless in two quarters for the first time since Michigan State in 2015, which was Ohio State's last loss. at Purdue (10/29): Made one tackle...Had one pass breakup...Helped the defense hold Purdue to just 46 yards rushing, the second opponent held under 50 yards rushing in 2016... Was the coaching staff's Defensive Player of the Week. lowa (11/5): Made two solo tackles... Helped the defense hold lowa to just 30 yards rushing, which was 137.9 yards below the Hawkeyes' season average (167.9 ypg) entering the game...It was the fewest rushing yards allowed by Penn State since holding Massachusetts to three yards in 2014...It marked the first time Penn State held consecutive opponents to 46 yards rushing or fewer since 2007 (Notre Dame, zero yards; FIU, minus-3 yards)...lt was the first time since Penn State joined the Big Ten that it held consecutive conference opponents to 50 yards or less of rushing, at Indiana (11/12): Made two tackles...Returned three punts for 32 yards.... Had a long return of 19 yards in the first quarter. at Rutgers (11/19): Totaled three tackles...Made a career-high two solo tackles for loss - both coming in the third quarter...Helped hold Rutgers to just 87 yards of total offense, the fewest given up by Penn State in its Big Ten history and the fewest since 2006 vs. Temple (74)...The five first downs allowed are the fewest in B1G play in Penn State history and fewest since 2006 vs. Temple (2)...Aided the Nittany Lions in compiling nine tackles for loss, the eighth time in 2016 they recorded at least 9.0 stops behind the line of scrimmage. Michigan State (11/26): Had one tackle. vs. Wisconsin (12/3): His lone stop was a tackle for loss in the first quarter...Returned one punt for five yards. vs. USC (1/2): Totaled one tackle...Added two pass breakups.

## ➤ 2015 ➤ TRUE FRESHMAN SEASON

**Awards:** Named to *ESPN.com*'s Big Ten All-Freshman team...Earned Dean's List accolades in the 2015 fall semester.

**Season:** Appeared in 13 games with two starts...Started his first career game in the season opener at Temple...Was one of seven freshmen (3 redshirt, 4 true) to start this season...Was one of five true freshmen see action.

at Temple (9/5): Made five tackles, including a pair of solo stops. Buffalo (9/12): Recorded one tackle. Rutgers (9/19): Grabbed his first career interception in the third quarter, returning it 44 yards... Recorded his first fumble recovery in the fourth quarter and returned it 19 yards...Made two tackles... Part of a defense that held Rutgers to just three points, the fewest in a Big Ten opener since limiting Minnesota to three points in 1994...Helped limit Rutgers to 43 rushing yards, the fewest since giving up just 33 yards to Maryland last season...Was the coaching staff's Defensive Player of the Week. San Diego State (9/26): Recorded two solo tackles...Had one pass breakup. Army (10/3): Was a part of a defensive that limited Army to one pass attempt, the fewest by a Penn State opponent since at least 1966, and one completion, the fewest since 1976 (Ohio State)...The one completion tied for the fewest by a team in FBS in 2015 (by Georgia Southern vs. Western Michigan & by Boston College vs. Syracuse)... The one pass attempt was the fewest by an FBS team in 2015...Helped hold Army to just 32 passing vards, the fewest against the Nittany Lions in the Big Ten era (since 1993). **Indiana (10/10):** Grabbed the second interception of his career in the fourth quarter...Recorded one tackle...Helped snap Indiana's string of nine games in which the Hoosiers scored 20-plus points...Part of a defense that held Indiana to 234 yards of total offense, the fewest allowed by PSU since giving up 221 at Indiana in 2014...Led a secondary that limited the Hoosiers' 155 passing yards, the fewest allowed by Penn State in a Big Ten game since allowing 68 to Indiana in 2014. at Ohio State (10/17): Made four tackles. vs. Maryland (10/24): Had three tackles...Forced his first career fumble to help the Nittany Lions force a season-high five turnovers. Illinois (10/31): Made two tackles. at Northwestern (11/7): Recorded one tackle. Michigan (11/21): Registered one tackle...Had one pass breakup. at Michigan State (11/28): Tied a career high with five tackles. vs. Georgia (1/2): Collected two tackles...Had two pass breakups.

#### > HIGH SCHOOL

Helped lead St. Joseph's Prep School to back-to-back PIAA Class AAAA Championships in 2013 and 2014, while playing both sides of the ball for head coach Gabe Infante...Played with current Nittany Lion linebacker Joe DuMond at St. Joe's...Honored as All-Catholic League MVP, first-team All-Catholic League on offense and defense, CBS Philly's Player of the Year, *Pennsylvania Football News* Defensive Player of the Year and first-team all-state in 2014...Earned CBS Philly's Player of the Year accolades as a junior...As a senior, had 699 receiving yards (19.4 ypc) and 12 touchdowns on offense and a pick-six on defense...Recorded 12 touchdowns and four interceptions as a junior in 2013...Rated a four-star prospect by all four major recruiting services: 247Sports, ESPN, Rivals and Scout...Ranked among the top five prospects in the state by 247Sports, ESPN and Rivals...Rated as the top cornerback in Pennsylvania by Scout as well as the 13th-best cornerback and 95th overall player nationally...Tabbed as the 16th-best corner by ESPN and Rivals.

## > PERSONAL

Full name is John Earl Reid...Son of John Reid and Lakita Purcell...Has two brothers, Aaron and Amari, and two sisters, Ariayana and Michaela...Majoring in data sciences...Born May 15, 1996 in Mount Laurel, New Jersey.

## **REID'S CAREER STATISTICS**

	UT-AT	TT	FR	FC	Т	PBU	SACK	TFL
2015	18-11	29	1	1	2	5	-	1.0-2
2016	23-13	36	-	1	1	9	0.5-3	5.0-19
CAREER	41-24	65	1	2	3	114	0.5-3	6.0-21

## **REID'S PUNT RETURN STATISTICS**

	Returns	Yards	Avg.	TD	LG
2015	-	-	-	-	-
2016	22	166	7.5	-	59
CAREER	22	166	7.5	-	59

## > REID'S CAREER HIGHS

Tackles	5; Three Times: Last Maryland, 10/8/16
Sacks	0.5; Kent State, 9/3/16
Tackles for Loss	2.0; at Rutgers, 11/19/16
Forced Fumbles	1; vs. Maryland, 10/24/15
Fumble Recoveries	1; Twice: Last at Pitt, 9/10/16
Interceptions	1; Three Times: Last Temple, 9/17/16
Long Interception Return	44 yards; Rutgers, 9/19/15
Pass Breakups	2; Four Times: Last vs. USC, 1/2/17
Punt Returns	5; Temple, 9/17/16
Punt Return Yards	61; at Pitt, 9/10/16
Longest Punt Return	59 yards; at Pitt, 9/10/16
All-Purpose Yards	61; at Pitt, 9/10/16





## **ANDRE ROBINSON**

6

Running Back | 5-9 | 216 Junior/Sophomore Mechanicsburg, Pa./Bishop McDevitt Major: Economics

- · Will vie for time in the running back rotation after a solid redshirt freshman campaign.
- Has a nose for the end zone, scoring six times (5 rushing, 1 receiving) on 31 touches (29 rushing, 2 receiving) in 2016.
- Is one of seven returning Nittany Lions from central Pennsylvania.

## > 2015 > REDSHIRT FRESHMAN SEASON

Season: Appeared in 12 games...One of 27 freshmen (22 redshirt, 5 true) to appear in 2016.

Kent State (9/3): Made his collegiate debut...Rushed one time for a loss of two yards. at Pitt (9/10): Had one rush for four yards. Temple (9/17): Rushed a career-high six times for 24 yards...Scored first career touchdown on a 3-yard plunge in the first quarter. at Michigan (9/24): Had one carry for three yards. Minnesota (10/1): Registered his first career reception for two yards in the second quarter. at Purdue (10/29): Registered a career-high two rushing touchdowns...Scored on each of his two carries, totaling 23 yards...Had a career-long 19-yard touchdown run in the fourth quarter. lowa (11/5): Carried three times for 18 yards. at Indiana (11/12): Carried the ball twice for eight yards. at Xutgers (11/19): Gained 20 yards on six carries, scoring his fourth touchdown of the season on a 2-yard run in the third quarter. Michigan State (11/26): Rushed three times for a team- and career-high 32 yards and a score...Caught one pass for a career-high 40 yards and a touchdown...Logged a receiving and rushing touchdown in the game - both coming in the fourth quarter...Scampered for a 14-yard scoring run in the fourth quarter...Caught his lone pass and went 40 yards for his first career touchdown reception. vs. Wisconsin (12/3): Carried three times for seven yards. vs. USC (1/2): Gained four yards on his lone carry.

#### > 2015 > TRUE FRESHMAN SEASON

Redshirt season...Earned Dean's List accolades in the 2015 fall semester.

#### > HIGH SCHOOL

Played at Bishop McDevitt High School for head coach Jeff Weachter...Helped lead the Crusaders to the PIAA Class AAA semifinals...Earned second-team all-state honors by *Pennsylvania Football News*... Rushed for 1,465 yards (8.2 avg.) and 17 touchdowns in nine games as a senior...Also had 15 receptions for 160 yards and two scores in 2014...Honored as 2013 PIAA Class AAA Player of the Year by the Pennsylvania Football Writers Association with 2,338 yards (9.0 avg.) and 29 touchdowns...Accumulated 5,657 yards, 8.1 per carry and 80 rushing touchdowns during his prep career...Rated as a four-star player by *247Sports*, *ESPN* and *Scout* and a three-star prospect by *Rivals*...Ranked as the third-best player in Pennsylvania and the 16th-best running back, while *ESPN* rated him seventh in the state and 30th nationally among running backs by *Scout*.

## > PERSONAL

Full name is Andre David Robinson...Son of Jennifer Mellinger...Majoring in economics...Born September 30, 1996 in Harrisburg, Pennsylvania.

## ROBINSON'S CAREER STATISTICS

	AttYds.	Avg.	TD	LG	RecYds.	Avg.	TD	LG
2016	29-141	4.9	5	19	2-42	21.0	1	40
CAREER	29-141	4.9	5	19	2-42	21.0	1	40

## > ROBINSON'S CAREER HIGHS

	6; Twice: Last at Rutgers, 11/19/16
Rushing Yards	
Rushing Touchdowns	2; at Purdue, 10/29/16
Longest Rush	19 yards; at Purdue, 10/29/16
Receptions	1; Twice: Last Michigan State, 11/26/16
Receiving Yards	
Receiving Touchdowns	
Longest Recentions	40 yards: Michigan State 11/26/16



## MILES SANDERS

Running Back | 5-11 | 209

Sophomore/Sophomore
Pittsburgh, Pa./Woodland Hills
Major: Division of Undergraduate Studies

- Owns the Penn State season record with 33 kickoff returns in 2016, passing teammate Grant Haley's mark of 32 from 2014.
- Ranks second on the school's single-season kickoff return yardage list with 688 yards in 2016, just behind Chaz Powell (733 yards; 2011).
- Is one of four Mr. PA Football winners on the team (Saquon Barkley, 2014; Michael Shuster, 2015; Lamont Wade, 2016).
- · Among six returning Nittany Lions from western Pennsylvania.

## > CAREER NOTES & RECORDS

**Season:** Owns the Penn State season record with 33 kickoff returns in 2016, passing teammate Grant Haley's mark of 32 from 2014...His 688 kickoff return yards in 2016 rank No. 2 on the school season list behind Chaz Powell (733 yards; 2011).

## > 2016 > TRUE FRESHMAN SEASON

**Awards:** Selected *BTN.com* All-Big Ten Freshman Team honorable mention.

Season: Appeared in 13 games...One of 27 freshmen (22 redshirt, 5 true) to appear in 2016.

Final Rankings: No. 84 in the NCAA and No. 7 in the Big Ten in kickoff return average (20.8 ypr).

Kent State (9/3): Made his collegiate debut...Returned two kickoffs for 36 yards...Posted a long kickoff return of 19 yards in the second quarter. at Pitt (9/10): Returned two kickoffs for 50 yards...Had a long return of 33 yards. Temple (9/17): Carried three times for 27 yards...Made his first career carry early in the second quarter, gaining six yards...Had a long rush of 19 yards in the second quarter...Returned one kickoff for 31 yards. at Michigan (9/24): Carried twice for 14 yards...Made his first career reception for three yards on Penn State's fourth guarter touchdown drive...Returned three kickoffs for 67 yards. Maryland (10/8): Carried the ball just once in the game, scoring his first career touchdown on a 25yard burst in the fourth quarter...Returned three kickoffs for 50 yards. Ohio State (10/22): Returned four kickoffs for a career-best 89 yards...Had a long return of 27 yards in the in the third quarter... Rushed once for minus-10 yards. at Purdue (10/29): Caught his first career touchdown pass on his lone reception, a 21-yard catch-and-run in the third quarter...Carried the ball three times for six yards... Returned two kickoffs for 24 yards. lowa (11/5): Set a career high with five carries and 34 yards... Returned two kicks for 72 yards, including a career-long return of 48 yards on the opening kickoff... Totaled 106 all-purpose yards. at Indiana (11/12): Returned three kickoffs for 57 yards...Had a long return of 31 yards on the games opening kickoff...Carried the ball once for minus-2 yards. at Rutgers (11/19): Totaled 97 all-purpose yards...Rushed for a career-high 85 yards on five attempts...Returned one kickoff for 12 yards. Michigan State (11/26): Rushed four times for five yards...Returned three kickoffs for 63 yards. vs. Wisconsin (12/3): Returned four kickoffs for 83 yards...Had a long return of 29 yards on the games opening kickoff. vs. USC (1/2): Returned three kickoffs for 54 yards...Had a long return of 23 yards in the first quarter.

## > HIGH SCHOOL

A four-year letterwinner for head coach George Novak at Woodland Hills High School in Pittsburgh... Named a team captain in 2015...Helped lead the Wolverines to an 11-1 mark and a WPIAL runnerup finish to eventual PIAA AAAA State Champion Pittsburgh Central Catholic in 2015...Helped lead Woodland Hills to 39 victories during his career, finishing a stellar career at Woodland Hills with 4,573 yards on 508 carries and 59 touchdowns...A four-year starter, ranks fifth in WPIAL Class AAAA history with 4,573 rushing yards...Participated in the Under Armour All-America Game as a representative on the Armour team in Orlando...Named to Scout All-America team...Selected as 2015 Mr. PA Football for Class AAA/AAAA...Tabbed as PIAA Class AAA All-State first team in 2014 and 2015...Named to the Pittsburgh Post-Gazette Fabulous 22 Team and earned the Post-Gazette's East Player of the Year honors in 2015...Selected to the Pittsburgh Tribune-Review's Terrific 25 in 2015...Was named the Pennsylvania MVP of the Big 33 Game after scoring three touchdowns...Invited to Nike's "The Opening" and Rivals Five Star Challenge in the summer of 2015...Selected to the Daily News Dynamic 33 in 2015...Rushed for more than 1,000 yards in three consecutive seasons...Tallied 1,523 yards and 16 touchdowns while averaging 11.2 yards per carry as a senior...Tallied 1,132 yards on just 97 carries and scored 18 touchdowns as a junior...Rushed for 1,064 yards and 14 rushing touchdowns as a sophomore in 2013...Scored 12 touchdowns and rushed for 641 yards as a freshman in 2012...Rated the No. 1 running back in the nation by Rivals, Scout and 247Sports...Consensus No. 1 prospect in Pennsylvania by all four major recruiting outlets - ESPN, Rivals, Scout and 247Sports...Tabbed as a five-star prospect by Scout and 247Sports... Rated a four-star prospect by ESPN and Rivals...Ranked as the No. 20 overall prospect by 247Sports, No. 25 on the Scout 300 list, No. 39 on the Rivals 100 2016 list and No. 43 overall prospect on the ESPN 300 list for the Class of 2016...Also ran track for Woodland Hills, competing in the 100, 200 and 4x100 relay.

## > PERSONAL

Full name is Miles Sanders...Son of Marlene Sanders...Has one older brother, Brian, and one younger brother, Kobe...Hobbies include playing video games, training and watching Netflix...Intends to major in kinesiology to pursue a career as an athletic trainer or head coach...Born May 1, 1997 in Pittsburgh, Pennsylvania.

#### SANDERS' CAREER STATISTICS

	AttYds.	Avg.	TD	LG	RecYds.	Avg.	TD	LG
2016	25-184	7.4	1	57	2-24	12.0	1	21
CAREER	25-184	7.4	1	57	2-24	12.0	1	21

## SANDERS' KICKOFF RETURN STATISTICS

	Returns	Yards	Avg.	TD	LG
2016	33	688	20.8	-	48
CAREER	33	688	20.8	-	48

#### > SANDERS' CAREER HIGHS

Rushing Attempts	5; Twice: Last at Rutgers, 11/19/16
Rushing Yards	85; at Rutgers, 11/19/16
Rushing Touchdowns	1; Maryland, 10/8/16
Longest Rush	57 yards; at Rutgers, 11/19/16
Receptions	1; Twice: Last at Purdue, 10/29/16
Receiving Yards	21; at Purdue, 10/29/16
Receiving Touchdowns	1; at Purdue, 10/29/16
	21 yards; at Purdue, 10/29/16
Kickoff Returns	4; Three Times: Last vs. Wisconsin, 12/3/16
Kickoff Return Yards	89; Ohio State, 10/22/16
Longest Kickoff Return	48 yards; lowa, 11/5/16
All-Purnose Yards	106: lowa, 11/5/16



## NICK SCOTT

4

Safety | 5-11 | 199 Senior/Junior Fairfax, Va./Fairfax Major: Psychology

- Made the move from running back to safety during the spring of 2016.
- Excelled in his role on special teams and was named the 2015 John Bruno Memorial Award winner for the team's outstanding member of special teams.
- Was a multi-sport athlete in high school, earning letters in football, track & field and basketball.
- Finished tops among the safeties during winter conditioning in pro agility (4.04; third on team), vertical jump (35"), power clean (325), squat (500) and bench press (370).
- · One of seven returning Nittany Lions from Virginia.

## ➤ 2016 ➤ SOPHOMORE SEASON

**Season:** Appeared in 13 games...Wore No. 25 in the regular season final to honor injured senior Von Walker...Ranked No. 3 on the team in special teams tackles (8).

Kent State (9/3): Made one tackle...Returned two kickoffs for 52 yards, including a long of 30 in the second quarter. at Pitt (9/10): Made one stop, an assisted special team stop with Troy Apke...Returned two kickoffs for 43 yards...Had a long return of 29 yards. Temple (9/17): Returned one kickoff for 17 yards. Minnesota (10/1): Returned one kickoff for 26 yards. Maryland (10/8): Logged a career-high three stops, all coming on special teams...Was the coaching staff's Special Teams Co-Player of the Week with Ayron Monroe. Michigan State (11/26): Lone stop came on kickoff coverage...Added his first career pass breakup in the fourth quarter. vs. Wisconsin (12/3): Made an assisted tackle on kickoff coverage. vs. USC (1/2): Logged his lone hit on a kickoff coverage.

## ➤ 2015 ➤ REDSHIRT FRESHMAN SEASON

**Season:** Appeared in 13 games with one start...Was one of 17 redshirt freshmen to see action...Was one of seven freshmen (3 redshirt, 4 true) to start...Made his first career start vs. Indiana (10/10)...Selected as the John Bruno Memorial Award winner for the team's outstanding member of special teams.

at Temple (9/5): Made two tackles on special teams...Combined with Matt Zanellato for the stop on the game's opening kickoff...Made a solo stop on a first quarter punt. Buffalo (9/12): Returned his first career kickoff...Took the opening kickoff 58 yards...His 58-yard kick return was the longest for a Penn State player since Chaz Powell had a 92-yard return against Purdue in 2011...Made one special teams tackle on a kickoff coverage. **Rutgers (9/19):** Rushed one time for five yards...Returned two kickoffs for 57 yards (28.0 ypr), with a long of 34 yards. San Diego State (9/26): Completed his first career passing attempt for 32 yards to Chris Godwin...Was the longest completion by a non-quarterback since RB Eric McCoo threw a 63-yard touchdown pass against Illinois in 2001...The completion was the first for a non-quarterback since 2011 (Curtis Drake; Nebraska)...Rushed six times for nine yards...Returned three kickoffs for 72 yards...All three kickoff returns were for 20-plus yards (20, 24, 28). Army (10/3): Rushed 12 times for 54 yards – with no negative yard carries – and one touchdown...Scored his first career touchdown on Penn State's second series of the game with an 11-yard rush...Caught a screen pass for 22 yards in the fourth quarter for his first career reception...Made one special teams tackle...Was the coaching staff's Offensive Player of the Week. Indiana (10/10): Led the team with eight rushes for a career-high 57 yards...Had a career-long 35-yard rush on the second play of the game...Caught three passes for 21 yards, including a 10-yard grab during Penn State's first touchdown drive. at Ohio State (10/17): Returned three kicks for 38 yards, including a long of 19...Carried the ball once for three yards. vs. Maryland (10/24): Returned four kickoffs for 85 yards (21.2 ypr), with a long return of 27 yards... Had one carry for one yard. Illinois (10/31): Completed his second career pass, a 14-yard touchdown pass to Christian Hackenberg on a throw-back pass...Had one tackle on special teams...Was the coaching staff's co-Special Teams Player of the Week with Koa Farmer. at Michigan State (11/28): Made two special teams tackles. vs. Georgia (1/2): Carried one time for four yards.

## ➤ 2014 ➤ TRUE FRESHMAN SEASON

Redshirt season.

## > HIGH SCHOOL

A four-year letterman during his high school career...Played his freshman and sophomore seasons at Brookline (Mass.) High School for head coach Kevin Mahoney and played his final two seasons at Fairfax High School for head coach Kevin Simonds...Played running back, quarterback, wide receiver, linebacker, safety and returned kicks during his career...As a senior, rushed for 1,582 yards on 182 carries and threw for 511 yards with three touchdowns...Had 11 catches for 129 yards and compiled a total of 25 touchdowns as a senior team captain...All-state selection as a senior and also earned a first-team nod on the all-metro, all-region and all-conference teams, while being named the Liberty District Outstanding Athlete of the Year...As a junior, ran for 981 yards and 12 touchdowns...Rated as a three-star prospect by all four major recruiting services...Rated as a Top 100 running back and a Top 25 athlete on the national lists...Rated a Top 20 recruit coming out of the state of Virginia according to *Rivals* and *247Sports*... Lettered twice in track and field and once in basketball.



Nick Scott finished third on the team with eight special teams tackles in 2016



## > PERSONAL

Full name is Nicholas Michael Scott...Son of Irvin and Lakisha Scott...Has two older brothers, Irvin and Leon...Brother, Irvin, played cornerback at Holy Cross from 2010-13...Has been a volunteer with KEEN Greater D.C. (Kids Enjoy Exercise Now), helping elementary age disabled students enjoy sports and exercise...Majoring in psychology and is interested in a possible career as a sports psychologist...Born May 17, 1995 in Lancaster, Pennsylvania.

## SCOTT'S OFFENSIVE STATISTICS

	AttYds.	Avg.	TD	LG	RecYds.	Avg.	TD	LG
2015	30-133	4.4	1	35	4-43	10.8	0	22
2016	-	-	-	-	-	-	-	-
CAREER	30-133	4.4	1	35	4-43	10.8	0	22

Note: Is 2-for-2 passing in his career for 46 yards and one touchdown pass.

## SCOTT'S DEFENSIVE STATISTICS

	UT-AT	TT	FR	FC	ı	PBU	SACK	TFL
2015	5-3	8	-	-	-	-	-	-
2016	3-5	8	-	-	-	1	-	-
CAREER	8-8	16	-	-	-	1	-	-

## SCOTT'S KICKOFF RETURN STATISTICS

	No.	Yds.	Avg.	TD	LG
2015	13	310	23.8	-	58
2016	6	138	23.0	-	30
CAREER	19	448	23.6	-	58

## > SCOTT'S CAREER HIGHS

Tackles	3; Maryland, 10/8/15
Pass Breakups	
Rushing Attempts	
Rushing Yards	
Rushing Touchdowns	1; Army, 10/3/15
Longest Rush	
Receptions	3; Indiana, 10/10/15
Receiving Yards	22; Army, 10/3/15
Longest Reception	
Pass Attempts	1; Twice: Last Illinois, 10/31/15
Pass Completions	1; Twice: Last Illinois, 10/31/15
Passing Yards	
Passing Touchdowns	
Long Pass	32 yards ; San Diego State, 9/26/15
Kick Returns	85; Maryland, 10/24/15
All-Purpose Yards	12; Army, 10/3/15

## ANTONIO SHELTON



Defensive Tackle | 6-2 | 291 Sophomore/Freshman Westerville, Ohio/Westerville-North Major: Communications

- Will vie for time as part of the defensive tackle rotation after a successful season on the scout team.
- · Among three redshirt freshmen from Ohio (Alex Gellerstedt, T.J. Johnson).

## ➤ 2016 ➤ TRUE FRESHMAN SEASON

Redshirt season.

## > HIGH SCHOOL

Was a three-time letterwinner for head coach Rodger Elander at Westerville-North High School...Served as a team captain in 2015...Named to *Associated Press* All-Ohio Division II second team as a senior... Selected to the 2015 American Family Insurance ALL-USA Ohio Football second team...Earned first-team All-Central honors from the *Associated Press* as a senior...Had 54 tackles, 10.5 sacks and two forced fumbles his senior year...Recorded 31 tackles, 3.0 sacks and one forced fumble as a junior...Rated as a three-star recruit by all four major recruiting services - *ESPN, Rivals, Scout* and *247Sports.*..Is the 52nd-ranked player in the state of Ohio by *Rivals.*..Rated as the third-best defensive tackle in Ohio and the 11th-ranked defensive tackle in the Midwest by *Scout.*..Ranked as the No. 60 player in Ohio by *ESPN.*.. Rated as the No. 69 player in Ohio by *247Sports.*..Lettered one year in wrestling.

## > PERSONAL

Full name is Antonio Valentino Shelton II...Son of Kathryn Gresham and Antonio Shelton Sr...Has four brothers, Shay, Wes, Jordan and Andre...Hobbies include writing music, watching music videos and filming...Majoring in communications...Born on August 1, 1997 in Columbus, Ohio.



## TYLER SHOOP

82

Wide Receiver | 5-11 | 184 Junior/Sophomore Nashville, Tenn./Father Ryan

Major: Recreation, Parks & Tourism Management

- Made good strides as a key member of the scout team offense during the 2016 season.
- Made his first collegiate appearance in the Big Ten East-clinching win against Michigan State.
- Is the lone Nittany Lion on the roster from Tennessee.

## > 2016 > REDSHIRT FRESHMAN SEASON

**Season:** Appeared in one game...Made his collegiate debut vs. Michigan State (11/26)...One of 27 freshmen (22 redshirt, 5 true) to appear in 2016.

## ➤ 2015 ➤ TRUE FRESHMAN SEASON

Redshirt season.

## > HIGH SCHOOL

Three-year letterman for head coach Bruce Lussier at Father Ryan High School...Had 30 catches and five touchdowns as a junior...Registered 35 catches for 330 yards and four scores as a senior...Also participated in track & field, earning two letters.

## > PERSONAL

Full name is Tyler James Shoop...Son of Bob and Maura Shoop...Has one brother, Jay...Father is the defensive coordinator at the University of Tennessee...Father played football and baseball at Yale University...Brother plays football at Tennessee...Enjoys playing video games and hanging out with friends...Majoring in recreation, parks and tourism management...Would like to be a coach...Born May 19, 1997 in Bryn Mawr, Pennsylvania.



## TROY SHORTS

36

Safety | 5-10 | 193 Junior/Sophomore Sicklerville, N.J./Woodbury Major: Media Studies

- Joined the Nittany Lions as a run-on prior to the 2015 season.
- · Hails from the same hometown as former Nittany Lion running back Bill Belton.
- · One of 12 returning Nittany Lions from the state of New Jersey.

#### ➤ 2016 ➤ REDSHIRT FRESHMAN SEASON

**Season:** Appeared in one game...Made his collegiate debut vs. Michigan State (11/26)...One of 27 freshmen (22 redshirt, 5 true) to appear in 2016.

#### ➤ 2015 ➤ TRUE FRESHMAN SEASON

Redshirt season.

#### > HIGH SCHOOL

Three-year letterman for head coach Al Mailahn at Woodbury High School...Two-time team captain and two-time Team MVP...Earned first team All-Colonial Conference honors as a senior...Claimed third team All-State accolades as a senior...Was invited to the Adam Taliaferro All-Star Game...Named the South Jersey Back of the Week three times during his career...Helped the Thundering Herd to a 10-2 record as a sophomore.

#### > PERSONAL

Full name is Troy Jonathan Shorts Jr....Son of Angelic and Troy Shorts Sr....Has one sister, Dominique Merchant, and one brother, Julian...Father attended Penn State...Cousin, Darrell Bush, was a track athlete at Ohio State in 2016...Bush was 2014 NCAA Indoor Champion in the 4x400 relay and four-time All-American at LSU, prior to transferring to OSU...Enjoys playing pick-up basketball...Majoring in media studies...Born March 6, 1997 in Sicklerville, New Jersey.



Charlie Shuman represented SAAB as a dancer for THON in 2017, the 46-hour student-run dance marathon which is committed to enhancing the lives of children and families impacted by childhood cancer.



## CHARLIE SHUMAN

70

Offensive Line | 6-8 | 307 Senior/Junior Pittsford, N.Y./Pittsford Sutherland Major: Kinesiology

- Represented SAAB as a dancer for THON in 2017, the 46-hour student-run dance marathon which is committed to enhancing the lives of children and families impacted by childhood cancer.
- Earned a 3.61 cumulative GPA through the spring semester as a kinesiology major.
- Is a five-time Dean's List recipient.
- Selected as the treasurer for the Student-Athlete Advisory Board (SAAB) for 2017-18.
- Is a member of the Athletic Director's Leadership Institute.
- · Spent the summer interning at Drayer Physical Therapy.
- · Is one of three returning Nittany Lions from New York.
- · Joins Jake Zembiec as Nittany Lions to hail from Rochester, New York.

## ➤ 2016 ➤ SOPHOMORE SEASON

Did not see any game action...Earned Dean's List accolades in the 2016 fall and 2017 spring semesters.

#### > 2015 > REDSHIRT FRESHMAN SEASON

Did not see any game action...Earned Dean's List accolades in the 2015 fall and 2016 spring semesters.

#### ➤ 2014 ➤ TRUE FRESHMAN SEASON

Redshirt season...Earned Dean's List accolades in the 2014 fall semester.

#### > HIGH SCHOOL

A three-year letterman at Pittsford Sutherland High School under the direction of Keith Molinich... Named first-team all-state as a senior while helping lead the team to a Monroe County Division I title... A team captain during his senior season, tabbed as an All-Greater Rochester honoree... Selected to play in the Eddie Meath All-Star Game and the New York vs. New Jersey All-Star Game... Recipient of the Panther Pride Award for his leadership and service in the community.

## > PERSONAL

Full name is Charlie William Shuman...Son of John and Cindy Shuman...Has one younger sister, Hope... Grandfather, Bill Shuman, ran track at Penn State in the 1940s...Enjoys fishing, camping and assisting with fundraising efforts...Helped create the foundation "Big Helping Little" in Rochester, New York while he was in high school..."Big Helping Little" helps raise awareness and funds for rare diseases...Majoring in kinesiology...Interested in pursuing a career in physical therapy...Born October 6, 1995 in Pittsford, New York



## MICHAEL SHUSTER

1

Quarterback | 6-2 | 210 Sophomore/Freshman Camp Hill, Pa./Camp Hill Major: Business Administration

- Is one of four Mr. PA Football winners on the team (Saquon Barkley, 2014; Miles Sanders, 2015; Lamont Wade, 2016).
- Posted a 3.72 cumulative GPA in his first year on campus and earned Dean's List honors in both samesters
- Is the grandson of former Nittany Lion Dick Hoak, who played 10 years for the Steelers and when on to coach the Steeler running backs from 1972-2007.
- $\,$  ls one of seven returning Nittany Lions from central Pennsylvania.

## ➤ 2016 ➤ TRUE FRESHMAN SEASON

Redshirt season...Earned Dean's List accolades in the 2016 fall and 2017 spring semesters.



## > HIGH SCHOOL

Four-year letterman and was captain as a senior at Camp Hill High School for head coach Frank Gay... Named first-team Class A All-State by three services as a junior and senior...Selected as small school Mr. PA Football 2015 for Class A/AA...Won the 2016 John Travers Award for the Pennsylvania high school student-athletes that excel in competition, in the classroom and in the community...Claimed a 2015 Pennsylvania Mini Max Award from the Maxwell Football Club...Registered 2,683 passing yards and 33 touchdowns as a senior to lead the Lions to their second-straight District 3 Class A title and an 11-2 record...Guided Camp Hill to a District 3 Championship with a 10-3 record as a junior with 3,484 passing yards and 42 touchdowns...Finished his career with 9,717 passing yards and 108 touchdowns, both of which rank fourth all-time in Pennsylvania...Lettered four years in basketball and baseball...Helped the Lion basketball team a runner-up finish in the District 3 tournament as a senior...Was a Mid-Penn Conference all-star as a right fielder as a junior when Camp Hill won the District 3 title.

#### > PERSONAL

Full name is Michael Hoak Shuster...Son of Kelly and Bob Shuster...Has two brothers, Jonathan and Daniel...Both parents attended Penn State...Maternal grandfather, Dick Hoak, played football at Penn State from 1956-60...Hoak played 10 seasons with the Pittsburgh Steelers (1961-70) and then became the longest-tenured coach in Steelers' history, serving as the running backs coach from 1972-2007... Majoring in business administration with plans to work on Wall Street...Born March 15, 1998 in Harrisburg, Pennsylvania.



## SHANE SIMMONS

34

Defensive End | 6-3 | 250 Sophomore/Freshman Laurel, Md./DeMatha Major: Division of Undergraduate Studies

- Likely to challenge for time in the defensive end rotation with Garrett Sickels and Evan Schwan
  moving on to the NFL.
- Added six pounds of muscle and trimmed 4 percent body fat since coming to campus in July 2016.
- Attended DeMatha Catholic High School in Maryland, along with junior running back Mark Allen.
- Is one of 10 returning Nittany Lions from Maryland.

## ➤ 2016 ➤ TRUE FRESHMAN SEASON

Redshirt season.

## > HIGH SCHOOL

A four-year letterwinner for head coach Elijah Brooks at DeMatha Catholic...Played with Mark Allen at DeMatha Catholic...Named team captain as a senior in 2015...Helped lead the Stags to an 11-1 mark and their third-straight Washington Catholic Athletic Conference (WCAC) title in 2015...Selected to play in Under Armour All-America Game in Orlando...Voted captain of Team Armour at the All-America Game...Invited to play in the U.S. All-America Game...Named All-USA Defense second team by USA Today...Named U.S. Army National Player of the Year in 2013...Washington Post All-Met Defensive Player of the Year...Two-time consensus all-state pick in Maryland in 2014 and 2015...Two-time first-team Washington Post All-Met honoree...First-team All-WCAC as a junior and senior in 2014 and 2015...Invited to Nike's "The Opening" in 2015...Had 82 tackles, 16 sacks, 23 tackles for loss and forced three fumbles as a senior...Played both ways for DeMatha, also lining up as a tight end...A consensus four-star recruit by all four major recruiting outlets - ESPN, Rivals, Scout and 247Sports...Tabbed as the No. 14 prospect on the ESPN300 list for the 2016 class...Ranked as the No. 1 prospect in the state of Maryland by ESPN... Named as the No. 6 defensive end in the nation by Rivals...Ranked No. 75 in the Scout 100 list...Ranked as the No. 9 defensive end in the 2016 class by Scout...Rated the No. 41 prospect in the nation and No. 1 in the state of Maryland by 247Sports...Earned Dean's List honors in the first quarter of 2015 Honor Roll student.

## > PERSONAL

Full name is Shane Mychal Simmons...Son of Walter and Jennifer Simmons...Hobbies include hanging out with friends and family in his spare time...Has aspirations of one day owning his own business...Born on June 26, 1997 in Laurel, Maryland.



## **ZACH SIMPSON**

6/

Offensive Line | 6-3 | 301 Junior/Sophomore Hollidaysburg, Pa./Hollidaysburg Area Major: Economics

- · Hails from just 40 miles outside of the University Park campus in Hollidaysburg.
- · Saw time in 12 games, primarily on kickoff return.
- Is one of seven returning Nittany Lions from central Pennsylvania.

#### > 2016 > REDSHIRT FRESHMAN SEASON

Season: Appeared in 12 games, primarily on kickoff return...One of 27 freshmen (22 redshirt, 5 true) to appear in 2016.

Temple (9/17): Made his collegiate debut on special teams.

#### ➤ 2015 ➤ TRUE FRESHMAN SEASON

Redshirt season.

#### > HIGH SCHOOL

Was a three-year letterwinner at Hollidaysburg Area High School for head coach Home DeLattre...Was a captain for the Golden Tigers as a senior...Was a two-year all-conference first team honoree...Selected to the PSFCA East/West All-Star Game...Named team MVP as a senior...Was a two-year letterwinner as a first baseman for the baseball team...Earned one letter for the basketball team.

#### > PERSONAL

Full name is Zachary Benjamin Simpson...Son of Sheri and Randy Simpson...Has an older brother, Brandon...Brother and uncle, John Cottle Jr., attended Penn State...Majoring in economics...Born June 22, 1997 in Altoona, Pennsylvania.



## **BRANDON SMITH**

4

Linebacker | 6-0 | 227 Graduate/Senior Winfield, Pa./Lewisburg

Major: Health Policy & Administration (2nd degree)

- Turned down offers from Penn and Princeton in order to fulfill his dream of running out of the tunnel at Beaver Stadium and playing at Penn State.
- Shared the 2016 Frank Patrick Memorial "Total Commitment" Award with DaeSean Hamilton. The award goes to the squad members who consistently follow through with their responsibilities in all facets of the football program and do so in exemplary manner.
- Earned a perfect 4.0 GPA in the 2017 spring semester to boost his cumulative GPA to a 3.81.
- Is a seven-time Dean's List honoree and was a 2016-17 Big Ten Distinguished Scholar.
- Graduated in December with his degree in kinesiology and is one of five Nittany Lions to have their degree.
- · Among seven returning Nittany Lions from central Pennsylvania.

## **> 2016 > JUNIOR SEASON**

**Awards:** Named CoSIDA Academic All-District...Was a finalist for the Pop Warner Award...Selected Big Ten Defensive Player of the Week on Oct. 10 after his 14-tackle effort vs. Maryland...Selected as a Big Ten Distinguished Scholar...Named Academic All-Big Ten...Earned Dean's List accolades in the 2016 fall semester and a perfect 4.0 GPA in the 2017 spring semester.

**Season:** Appeared in all 14 games with two starts...Made his first career start at Michigan (9/24)...One of 18 first-time starters in 2016...Played just three defensive snaps in his career (all in 2016) and just 44 career snaps prior to playing 68 snaps vs. Temple (9/17).

Temple (9/17): Made eight tackles - four solo - after entering the game midway through the second quarter...Combined with Torrence Brown for his first career tackle for loss...Logged first career pass breakup...A part of a front seven that limited Temple to just 38 rushing yards, the fewest since holding Illinois to 37 yards on the ground in 2015...Was the coaching staff's Defensive Co-Player of the Week with Parker Cothren. at Michigan (9/24): Made two tackles...Had a career-high 1.0 tackle for loss, a solo stop behind the line of scrimmage in the first quarter...Missed the final three quarters after being disqualified from the game near the start of the second quarter. Minnesota (10/1): Notched seven stops...Had one pass breakup. Maryland (10/1): Earned Big Ten Defensive Player of the Week on Oct. 10

after logging a career-high 14 tackles...Made his first career interception in the first quarter...Combined with Koa Farmer on a third-quarter tackle for loss and Jordan Smith on a fourth-quarter takedown behind the line of scrimmage...Was the coaching staff's Defensive Player of the Week. Ohio State (10/22): Totaled four tackles...Helped the defense hold Ohio State scoreless in two quarters for the first time since Michigan State in 2015, which was Ohio State's last loss. at Purdue (10/29): Pulled in his second career interception, returning it 22 yards to set up Penn State's opening score of the second half... Logged four tackles. Iowa (11/5): Ranked second on the team with four tackles...Helped the defense hold lowa to just 30 yards rushing...It was the fewest rushing yards allowed by Penn State since holding Massachusetts to three yards in 2014...It marked the first time Penn State held consecutive opponents to 46 yards rushing or fewer since 2007 (Notre Dame, zero yards; FIU, minus-3 yards)...It was the first time since Penn State joined the Big Ten that it held consecutive conference opponents to 50 yards or less of rushing. at Indiana (11/12): Notched three tackles...Added a pass breakup on fourth-and-goal at the IU 1-yard line. at Rutgers (11/19): Made three stops...Combined with Cam Brown on a fourth-quarter sack of Gio Rescigno...Aided the Nittany Lions in compiling nine tackles for loss, the eighth time in 2016 they recorded at least 9.0 stops behind the line of scrimmage. Michigan State (11/26): Made five tackles... Combined with Curtis Cothran for a tackle for loss in the fourth quarter.

### ➤ 2015 ➤ SOPHOMORE SEASON

**Season:** Appeared in three games...Made his collegiate debut against Indiana (10/10)...Named Scout Team Co-Defensive Player of the Year with defensive tackle Ryan Monk...Earned Dean's List accolades in the 2015 fall and 2016 spring semesters..

Illinois (10/31): Made his first career tackle

#### > 2014 > REDSHIRT FRESHMAN SEASON

Did not see any game action...Earned Dean's List accolades in the 2015 spring semester.

#### ➤ 2013 ➤ TRUE FRESHMAN SEASON

Redshirt season...Earned a perfect 4.0 GPA in the 2013 fall semester and Dean's List accolades in the 2014 spring semester.

## > HIGH SCHOOL

A four-year letterman for head coach Jeremy Winn at Lewisburg High School...A standout at linebacker and running back for the Green Dragons...A three-time first-team Class AA all-state performer and a four-time All-Heartland athletics Conference honoree...Garnered first-team All-HAC during each of his final three seasons...Named *Sunbury Daily Item* Offensive and Defensive Player of the Year as a senior...Ran for 1,095 yards on 145 carries (7.6) and scored 19 rushing touchdowns, while also making 30 catches and scoring four touchdowns as a senior...Totaled 122 tackles, with six for loss, and grabbed two interceptions his final year...Recorded 135 tackles, three interceptions and 4.5 sacks as a junior...Earned eastern Pennsylvania Player of the Year following his junior campaign...As a sophomore, earned *Williamsport Sun-Gazette* Linebacker of the Year award after compiling more than 100 stops...A member of the National Honor Society, National Art Honor Society and French National Honor Society...Also lettered in wrestling and track and field...Qualified for the PIAA State Championships in the javelin and 300 hurdles.

## > PERSONAL

Full name is Brandon Smith...Son of Jeffrey and Deborah Smith...Has two brothers, Jared and Tyler, and one sister, Bethany...Married to wife, Andrea...Brother, Tyler, attended Penn State...Brother, Jared, played football for one season at Susquehanna University...Enjoys Bible study and fishing...Brought a 3.81 cumulative grade-point average into the summer semester...Graduated in December with a degree in kinesiology and is working on a second degree in health policy & administration...Would like to pursue a career as a pediatric oncologist...Born May 23, 1994 in Lewisburg, Pennsylvania.

## **SMITH'S CAREER STATISTICS**

	UT-AT	TT	FR	FC	ı	PBU	SACK	TFL
2014					DNP			
2015	0-1	1	-	-	-	-	-	-
2016	21-33	54	-	-	2	3	0.5-2	4.0-7
CAREER	21-34	55	-	-	2	3	0.5-2	4.0-7

## > SMITH'S CAREER HIGHS

Tackles	14; Maryland, 10/8/16
	1.0; Twice: Last Maryland, 10/8/16
	1; Twice: Last at Purdue, 10/29/16
Pace Readune	1: Three Times: Last at Indiana 11/12/16



## TOMMY STEVENS

Quarterback | 6-4 | 224 Junior/Sophomore Indianapolis, Ind./Decatur Central Major: Telecommunications

- Enrolled in classes in January 2015 after playing at Decatur Central High School outside of Indianapolis. He was a finalist for Indiana Gatorade Player of the Year.
- Shared the 2017 Frank Patrick Memorial "Total Commitment" Award with Trace McSorley and Josh McPhearson. The award goes to squad members who consistently follow through with their responsibilities in all facets of the football program and do so in exemplary manner.
- Went 17-for-24 for 216 yards and three touchdowns in the Blue-White Game in April 2017.
- Is the lone returning Nittany Lion on the roster from the state of Indiana.
- · Joined by incoming freshman Mac Hippenhammer as Nittany Lions from Hoosier state.

## ➤ 2016 ➤ REDSHIRT FRESHMAN SEASON

**Season:** Appeared in seven games...One of 27 freshmen (22 redshirt, 5 true) to appear in 2016.

Kent State (9/3): Made his collegiate debut. Maryland (10/1): Saw snaps at quarterback in the fourth quarter, but did not throw a pass...Carried the ball four times for 36 yards. at Purdue (10/29): Attempted his first passes as a collegiate quarterback, completing his first career pass to Irvin Charles for 26 yards...Was 1-of-2 passing...Rushed five times for 31 yards, including an 18-yard rush in the fourth quarter. lowa (11/5): Ran five times for a career-best 70 yards...Lined up at wide receiver and took the handoff on the jet sweep, rumbling 13 yards for his first career touchdown in the fourth quarter...Added a career-long 45-yard rush in the fourth quarter. at Indiana (11/12): Had one first-quarter rush for no gain. at Rutgers (11/19): Rushed six times for 62 yards...Scampered for a 12-yard touchdown run in the fourth quarter...Had a long rush of 31 yards. Michigan State (11/26): Completed his only pass attempt for 10 yards in the fourth quarter.

#### ➤ 2015 ➤ TRUE FRESHMAN SEASON

Redshirt season.

#### > HIGH SCHOOL

Played for head coach Justin Dixson at Decatur Central High School in Indiana...Finalist for Indiana Gatorade Player of the Year...Two-time all-conference, all-area and all-county selection...Honored as a 2014 All-State 5A selection as a defensive back after making 25 tackles and recording two interceptions... Averaged 172 passing yards and completed 60 percent of his attempts, while throwing 16 touchdown passes as a senior...A dual-threat quarterback, rushed for 842 yards on 172 carries, averaging 4.9 yards per carry while scoring 10 touchdowns...Rated a three-star prospect by all four major recruiting services -247Sports, ESPN, Rivals and Scout...Ranked as the No. 17 dual-threat quarterback and the seventh-best player in Indiana by 247Sports...Rivals tabbed him as the 18th-ranked dual-threat quarterback and the No. 5 player in Indiana.

## > PERSONAL

Full name is Thomas Mason Stevens...Son of Tom and Misty Stevens...Has two sisters, Kayla and Livia, and two brothers, Cameron and Aycen...Majoring in telecommunications...Born December 15, 1996 in Indianapolis, Indiana.

## STEVENS' PASSING STATISTICS

	C-A	Yds.	%	TD-INT	YPG	LG
2016	2-3	36	66.7	-	5.1	26
CAREER	2-3	36	66.7	-	5.1	26

## STEVENS' OFFENSIVE STATISTICS

	AttYds.	Avg.	TD	LG	RecYds.	Avg.	TD	LG
2016	21-198	9.4	2	45	-	-	-	-
CAREER	21-198	9.4	2	45	-	-	-	-



# ▶ STEVENS' CAREER HIGHS Pass Completions 1; Twice: Last Michigan State, 11/26/16 Pass Attempts 2; at Purdue, 10/29/16 Passing Yards 26; at Purdue, 10/29/16 Long Pass 26 yards; at Purdue, 10/29/16 Rushing Attempts 6; at Rutgers, 11/19/16 Rushing Yards 70; lowa, 11/5/16 Rushing Touchdowns 1; Twice: Last at Rutgers, 11/19/16 Longest Rush 45 yards; lowa, 11/5/16 All-Purpose Yards 70; lowa, 11/5/16 Total Offense 70; lowa, 11/5/16



## GARRETT TAYLOR

17

Safety | 6-0 | 194 Junior/Sophomore Richmond, Va./Saint Christopher's Major: Advertising & Public Relations (Smeal Business Cert.)

- Made the transition from cornerback to safety in the spring of 2017.
- Earned a 3.37 cumulative GPA through the spring semester.
- · Is a two-time Dean's List recipient.
- Was a multi-sport athlete in high school, lettering in football, track & field and basketball at St. Christopher's.
- · One of seven returning Nittany Lions to matriculate from the state of Virginia.

#### > 2016 > REDSHIRT FRESHMAN SEASON

Awards: Named Academic All-Big Ten... Earned Dean's List accolades in the 2016 fall semester.

Season: Appeared in 12 games...One of 27 freshmen (22 redshirt, 5 true) to appear in 2016.

**Kent State (9/3):** Made his collegiate debut. **Maryland (10/1):** Made his first collegiate tackle in the second quarter on kickoff coverage. **Ohio State (10/22):** Made a solo stop on punt return in the second quarter to pin Ohio State at its own 11-yard line to start the drive. **at Rutgers (11/19):** Recovered Juwan Johnson's blocked punt in the third quarter at the Rutgers 10-yard line, which led to Penn State's first touchdown of the game.

## ➤ 2015 ➤ TRUE FRESHMAN SEASON

Redshirt season...Earned Dean's List accolades in the 2016 spring semester.

#### > HIGH SCHOOL

Four-year letterman and a team captain his senior year at St. Christopher's High School for head coach Lance Clelland...Missed his senior season due to injury but was selected for the 2015 Under Armour All-American Game and U.S. Army All-American Bowl...Collected 47 tackles, 35 solo, two fumble recoveries, a forced fumble and an interception as a junior...Named all-state (VISAA Division I) and All-Metro in 2013...Had 24 tackles and four picks as a sophomore...Consensus four-star player, ranking as the 86th-best prospect in the nation by *Rivals*, fourth-best player in the state and the eighth-best cornerback... Rated as the top cornerback in Virginia by *Scout*, while ranking as the fourth-best player in the state and 10th among cornerbacks by *ESPN*...Ran track for four years and played basketball for one year at St. Christopher's.

## > PERSONAL

Full name is Garrett Benjamin Taylor...Son of Irving and Sandy Taylor...Has a brother, Aaron, and a sister, Austin...Sister played basketball at Neumann University...Hobbies include fishing...Majoring in advertising & public relations...Born November 7, 1996 in Richmond, Virginia.

## TAYLOR'S CAREER STATISTICS

	UT-AT	TT	FR	FC	ı	PBU	SACK	TFL
2016	1-1	2	-	-	-	1	-	-
CAREER	1-1	2	-	-	-	1	-	-

## ► TAYLOR'S CAREER HIGHS

Tackles	. 1; Twice: Last Ohio State, 10/22/16
Pass Breakups	1; at Rutgers, 11/19/16



## JOHNATHAN THOMAS

20

Running Back | 5-11 | 211 Senior/Junior Peabody, Mass./St. John's Prep Major: Sociology

- Returns to the running back unit after moving to linebacker for the 2016 campaign.
- · Earned Dean's List accolades in the 2015 spring semester.
- Joins redshirt freshman tight end Danny Dalton as the returning Nittany Lions from Massachusetts.

#### ➤ 2016 ➤ SOPHOMORE SEASON

Season: Appeared in five games.

#### ➤ 2015 ➤ REDSHIRT FRESHMAN SEASON

Season: Appeared in three games...Made his collegiate debut against Army (10/3)...Was one of 17 redshirt freshmen to see action.

**Army (10/3):** Rushed seven times for 28 yards...First career rush came in the first quarter — a 2-yard carry. **Indiana (10/10):** Rushed twice for nine yards. **Illinois (10/31):** Carried twice for five yards.

## > 2014 > TRUE FRESHMAN SEASON

Redshirt season...Earned Dean's List accolades in the 2015 spring semester.

#### > HIGH SCHOOL

A four-year letterman for coach Jim O'Leary at St. John's Prep...Rushed for 762 yards and eight touchdowns during the first four games of his senior season, but a knee injury sidelined him for the rest of 2013...Returned an interception 107 yards for a touchdown that was selected the No. 1 play on ESPN SportsCenter's Top 10 Plays on Sept. 20, 2013...Named to the Boston Globe and Salem News all-star teams after his senior campaign and earned an invitation to the Semper Fidelis All-American Game... Compiled 1,812 rushing yards, 153 receiving yards and 18 total touchdowns at running back as a junior... Added 25 tackles and two interceptions as a defensive back...ESPNBoston.com all-state selection as a junior after leading the Eagles to the MIAA Division I State Championship...Finalist for ESPNBoston. com's Mr. Football, presented to the top player in Massachusetts, in 2012 and was the only junior on the list...Named All-Catholic Conference and All-Area Offensive Player of the Year as a junior...Ran for 1,100 yards and 16 touchdowns as a sophomore, helping the Eagles to the second of three straight Catholic Conference championships...Rated as a four-star prospect by ESPN and a three-star recruit by 247Sports, Rivals and Scout...Ranked among the top 50 running backs in the nation by 247Sports, Rivals and ESPN...Ranked as the top player in the state of Massachusetts by 247Sports and ESPN...Lettered once in basketball...Honor Roll student and a Community of Concern Student Mentor Leader at St. John's Prep, which is the alma mater of former Penn State head football coach Bill O'Brien.

## > PERSONAL

Full name is Johnathan Thomas...Son of Nathan and Ann-Marie Thomas...Has one older brother, Nathan...Earned a "WOW" Award for his volunteer work at the Spaulding Rehabilitation Hospital... Enjoys playing sports and keeping fit, music and spending time with his family and friends...Majoring in sociology...Born June 7, 1995 in Philadelphia, Pennsylvania.

## THOMAS' CAREER STATISTICS

	AttYds.	Avg.	TD	LG	RecYds.	Avg.	TD	LG
2015	11-42	3.8	0	11	0-0	0.0	0	0
2016	0-0	0.0	0	0	0-0	0.0	0	0
CAREER	11-42	3.8	0	11	0-0	0.0	0	0

➤ THOMAS'	CAREER I	HIGHS
111011110	OILLIE I	110110

	7; vs. Army, 10/3/15
•	28; vs. Army, 10/3/15
Long Nush	
Total Offense Yards	28; vs. Army, 10/3/15
All-Purpose Yards	28; vs. Army, 10/3/15



## **Deandre Thompkins**

3

Wide Receiver | 5-11 | 189 Senior/Junior Hubert, N.C./Swansboro Major: Psychology

- Has the type of game-changing speed and big play ability that can play a key role on the Nittany Lion offense in 2017.
- Led the wide receivers in 40-yard dash (4.34; tied for second on team), pro agility (4.08; fourth on team), vertical jump (35.5") and broad jump (10'8")
- On pace to graduate in December with a degree in psychology.
- Is the lone returning Nittany Lion from North Carolina.

#### ➤ 2016 ➤ SOPHOMORE SEASON

**Season:** Appeared in 13 games with seven starts...Made his first career start at Pitt...One of 18 first-time starters in 2016.

Final Rankings: No. 70 nationally and No. 4 in the Big Ten in yards per reception (16.30 ypr).

Kent State (9/3): Made one catch for 43 yards. at Pitt (9/10): Made his first collegiate start...Made three receptions for 87 receiving yards...On Penn State's third scoring drive, made a 14-yard grab on third-and-8 and a 39-yard catch to set up first-and-goal from the Pitt 2-yard line...Had a 34-yard catch and run on fourth-and-16 in the fourth quarter. Temple (9/17): Made three grabs for 36 yards. at Michigan (9/24): Made three catches...Netted minus-1 yards...Had two tackles. Minnesota (10/1): Made a career-high four catches...Totaled 72 yards on the day...Made a then-career-long 53 yard reception in the first quarter. Maryland (10/1): Led all players with a career-high 91 receiving yards on four receptions...Hauled in a career-long 70-yard catch for his first career touchdown catch to end the third quarter. lowa (11/5): Had one catch for 25 yards...Returned one punt for two yards...Returned his first career kickoff for five yards. at Rutgers (11/19): Tied his career high with four catches...Totaled 40 yards receiving. Michigan State (11/26): Caught two passes for 38 yards. vs. USC (1/2): Made two grabs for nine yards.

## ➤ 2015 ➤ REDSHIRT FRESHMAN SEASON

**Season:** Appeared in 13 games...Was one of 17 redshirt freshmen to see action...Combined with Brandon Polk (vs. Buffalo) to become the first Penn State wide receiver pair with rushing touchdowns in the same season since 2008 when Derrick Williams and Chaz Powell both had rushing scores.

**Final Rankings:** Ranked 38th in the FBS and seventh in the Big Ten with 7.7 yards per punt return.

at Temple (9/5): Had one rush for no gain. Buffalo (9/12): Logged four punt returns for 71 yards (14.2 ypr)...Ran back his first career punt 58 yards to set up Penn State's first score of the game...His 58-yard return was the longest by a Nittany Lion since Derrick Williams' 63-yard punt return for a touchdown at Wisconsin in 2008...The 58-yard return was also the longest non-scoring punt return since Mike Archie had a 62-yard return at Michigan State in 1993. Rutgers (9/19): Scored his first career touchdown on a 6-yard rush in the second quarter...Returned three punts for 20 yards (6.7 ypr). San Diego State (9/26): Returned four punts for 17 yards...Had a long punt return of 10 yards in the second quarter. Army (10/3): Returned one punt for 25 yards. Indiana (10/10): Had two rushing attempts for 11 yards...Returned five punts for 32 yards (6.4 ypr) with a long return of 19 yards in the fourth quarter. vs. Maryland (10/24): Made his first career reception — a 2-yard grab — in the second quarter. Illinois (10/31): Caught two passes for 31 yards...Grabbed a career-long 31-yard reception on Penn State's first scoring drive. at Northwestern (11/7): Returned two punts for nine yards...Had a long punt return of eight yards. Michigan (11/21): Had one punt return for one yard.

## ➤ 2014 ➤ TRUE FRESHMAN SEASON

Redshirt season.

## > HIGH SCHOOL

A two-time letterman at Swansboro High School for coach Tim Laspada...Played multiple positions, spending time at running back and receiver, along with returning kickoffs and punts...Was invited to The Opening on the Nike campus...Played in the Under Armour All-America Game...Rushed for 699 yards and nine touchdowns, while making 28 receptions for 269 yards and four scores...Helped the Pirates to an 8-4 record and an appearance in the NCHSAA 3A playoffs as a senior team captain...Amassed more than 2,000 all-purpose yards during his junior season and gained nearly 1,500 all-purpose yards as a senior...Saw time in the secondary where he totaled 100 tackles, two interceptions and recovered seven fumbles...Rated a four-star recruit by ESPN, Rivals and 247Sports...Ranked 66th in the ESPN300...Was a Top 10 recruit in North Carolina by ESPN (5th) and 247Sports (10th)...Was rated among the nation's Top 40 prep wide receivers by three of the major recruiting services.

## > PERSONAL

Full name is DeAndre Lewis Thompkins...Son of Shawn and Jawanna Thompkins...Has one younger brother, Tayshawn...Mother, Jawanna, played softball at Florida A&M University...Enjoys playing the guitar and watching movies...Majoring in psychology to pursue a career in neuropsychology...Born October 1, 1995 in Pensacola, Florida.

## THOMPKINS' CAREER STATISTICS

	AttYds.	Avg.	TD	LG	RecYds.	Avg.	TD	LG
2015	5-12	2.4	1	6	3-33	11.0	-	31
2016	-	-	-	-	27-440	16.3	1	70
CAREER	5-12	2.4	1	6	30-473	15.8	1	70

#### THOMPKINS' PUNT RETURN STATISTICS

	No.	Yards	Avg.	TD	LG
2015	23	178	7.7	0	58
2016	1	2	2.0	0	2
CAREER	24	180	7.5	0	58

Note: Has one kickoff return for five yards (vs. lowa, 11/5/16).

## > THOMPKINS' CAREER HIGHS

Rush Attempts	
Rush Yards	11; Indiana, 10/10/15
Rushing Touchdowns	1; Rutgers, 9/19/15
	6 yards; Indiana, 10/10/15
Receptions	4; Three Times: Last at Rutgers, 11/19/16
Receiving Yards	91; Maryland, 10/8/16
Receiving Touchdowns	1; Maryland, 10/8/16
	70 yards; Maryland, 10/8/16
Punt Returns	5; Indiana, 10/10/15
Punt Return Yards	71; Buffalo, 9/12/15
	58 yards; Buffalo, 9/12/15
Total Offense Yards	91; Maryland, 10/8/16
	91; Maryland, 10/8/16



DeAndre Thompkins has the type of game-changing speed and big play ability that can play a key role on the Nittany Lion offense.





## SHAKA TONEY

18

Defensive End | 6-3 | 218 Sophomore/Freshman Philadelphia, Pa./Imhotep Charter Major: Division of Undergraduate Studies

- · Was a multi-sport athlete at Imhotep Charter, earning letters in football and track & field.
- Led all defensive ends in winter conditioning in the 40-yard dash (4.54), vertical jump (38"; second on team) and broad jump (10'6").
- One of 18 returning Nittany Lions from eastern Pennsylvania and one of 11 returnees from the Philadelphia area.

#### > 2016 > TRUE FRESHMAN SEASON

Redshirt season.

#### > HIGH SCHOOL

A four-year letterwinner for head coach Albie Crosby at Imhotep Institute Charter School in Philadelphia...Elected team captain as a senior in 2015...Helped lead the Panthers to the school's first PIAA AAA State Championship in 2015 during an undefeated season (15-0)...Guided Imhotep to Philadelphia's first PIAA football title at any classification...Helped Imhotep to win four consecutive Philadelphia Public League Championships...Guided the Panthers to PIAA District 12 Championships in 2012, 2013 and 2015...Helped Imhotep to a PIAA runner-up finish in 2013...Named Pennsylvania Football News Class AAA Defensive Player of the Year in 2015...Selected EasternPAFootball.com Class AAA Defensive Player of the Year as a senior... Earned PIAA Class AAA first-team All-State honors as a senior... Named to the Philadelphia Daily News All-City first team in 2015...Earned Daily News All-City third team honors in 2014...Tabbed as Big 33 Game selection...Made 97 tackles and tallied a school-record 21 sacks in 2015...Finished with 11 pass break-ups as a senior...Recorded 80 tackles, 20 tackles for loss and 15 sacks as a junior in 2014...Tallied 79 tackles, 20 sacks and returned an interception for a touchdown as a sophomore...Made 40 tackles and tallied eight sacks as a freshman in 2013...Rated as a three-star prospect by all four major recruiting outlets - ESPN, Rivals, Scout and 247Sports...Tabbed as the No. 2 outside linebacker in the 2016 class by Scout...Rated the No. 20 prospect in Pennsylvania by 247Sports... Ran track at Imhotep Charter, competing in the 400 and 4x100 relay...Instrumental in helping the 4x100 relay team to a Philadelphia public league title in 2015.

## > PERSONAL

Full name is Shaka Felton Toney...Son of Deborah Toney-Moore and Anthony George Toney (deceased)... Has one older brother, Eli, and two older sisters, Nettie and Noel...Hobbies include small architecture projects with clay...Born on January 7, 1998 in Philadelphia, Pennsylvania.



## MITCHELL VALLONE

32

Safety | 5-9 | 199 Senior^/Senior Johnsonburg, Pa./Elk County Catholic Major: Toxicology

- Joined the Nittany Lions in the fall of 2016 as a run-on.
- Played three seasons at Ashland University and was a two-time GLIAC All-Academic Team choice.
- Was a multi-sport athlete at Elk County Catholics, lettering in football, basketball and baseball.
- Had six tackles for the white team in the 2017 Blue-White Game.
- · Is one of seven returning Nittany Lions from central Pennsylvania.

## ➤ 2016 ➤ JUNIOR SEASON

Added as a run-on in September...Did not see any game action.

## ➤ 2013-15 ➤ ASHLAND UNIVERSITY

Did not see any game action...Two-time Great Lakes Intercollegiate Athletic Conference Football All-Academic Team choice

## > HIGH SCHOOL

A four-time letterwinner for head coach Travis Skrzypek at the Elk County Catholic High School...Named team captain as a junior and senior...Selected All-Allegheny Mountain League All-Star as a senior... Named Team MVP as a senior...Invited to the Big 33 All-Star game...Earned three varsity letters in basketball and one in baseball.

## > PERSONAL

Full name is Mitchell Stephen Vallone...Son of Renee and Robert Vallone...Has one sister, Sara...Had two aunts who attended Penn State...Hobbies include hunting and fishing...Majoring in toxicology...Born October 7, 1994 in St. Mary's, Pennsylvania.



## **KYLE VASEY**

96

Long Snapper | 6-2 | 237 Senior/Junior Hawley, Pa./Wallenpaupack Major: Rehabilitation & Human Services

- Will look to compete for the starting long snapping job with the graduation of Tyler Yazujian and Zach Ladonis.
- Is the first Division I FBS commit in Wallenpaupak High School history.
- Honored as the Coaches Special Team Award recipient at the 2016 Blue-White Game for being the specialist who demonstrated loyalty, interest, attitude and improvement in spring practice.
- One of five returnees from northeastern Pennsylvania.

## ➤ 2016 ➤ SOPHOMORE SEASON

Did not see any game action.

## ➤ 2015 ➤ REDSHIRT FRESHMAN SEASON

Did not see any game action.

## ➤ 2014 ➤ TRUE FRESHMAN SEASON

Redshirt season

## > HIGH SCHOOL

A four-year letterman in high school, playing one year for head coach Mark Watson at Wallenpaupack (Pa.) Area High School and two years for head coach Mike Columbo at Delaware Valley (Frenchtown, N.J.) High School...Was the first Division I FBS commit in WAHS school history...Logged 43 tackles and nine sacks playing on special teams and defense during his senior season...Helped the Terriers to back-to-back Skyland Conference championships in three seasons at Delaware Valley...Notched 20 tackles with three sacks in two varsity seasons at DVHS...Selected to compete in the Dream Game at Scranton Memorial Stadium following his senior season...Also lettered once in baseball as a first baseman and pitcher.

## > PERSONAL

Full name is Kyle Franklin Vasey...Son of Bruce and Shelley Vasey...Has twin brothers, Chad and Danny... Enjoys fishing, skiing, hiking and spending time with his family...Majoring in rehabilitation and human services...Born April 20, 1996 in Flemington, New Jersey.



## **JASON VRANIC**

51

Linebacker | 6-0 | 222 Senior/Senior Wheatfield, N.Y./Niagara-Wheatfield/Erie C.C. Major: Kinesiology

- Joined the squad as a run-on in January 2016 after spending two seasons at Erie Community College.
- Collected NJCAA All-America honorable mention accolades as a true freshman with a team-best 77 tackles, including 20.5 stops behind the line of scrimmage.
- Had seven tackles, including 1.5 tackles for loss, for the white team in the 2017 Blue-White Game.
- Is one of three returning Nittany Lions on the roster from New York.

#### ➤ 2016 ➤ JUNIOR SEASON

Missed season due to injury.

## > 2015 > SOPHOMORE > ERIE COMMUNITY COLLEGE

Led the team in tackles for the second-straight season with 69 stops, including 39 solo...Had one sack for a 4-yard loss...Registered 12.5 tackles for loss...Forced one fumble and grabbed two interceptions...Had four games with nine or more tackles.

## > 2014 > TRUE FRESHMAN > ERIE COMMUNITY COLLEGE

Was honorable-mention NJCAA All-America...Had a team-high 77 tackles, including 20.5 tackles for loss...Registered 5.0 sacks...Had one forced fumble, three fumble recoveries and one interception... Recorded eight or more tackles in the last seven games of the season, including two double-digit performances.

## > HIGH SCHOOL

Played two seasons for head coach Brent Tylec at Niagara-Wheatfield...Was a team captain both seasons...Selected as the Section VI Class A North Defensive Player of the Year and first team all-conference as a senior...Played in the Kennsington Lions All-Star game...Had 104 tackles, 8.0 sacks, two forced fumbles, three fumble recoveries and one interception as a senior...Also rushed for 534 yards and eight touchdowns as a senior...Collected 70 tackles, including 4.0 sacks, and a forced fumble as a junior in 2012...Also wrestled for three seasons in high school...Was the 2014 Section VI Champion in the 182 weight class.

## > PERSONAL

Full name is Jason Darko Vranic...Son of Erica and Darko Vranic...Has an older sister, Samantha, and older brother, Alex...Hobbies include working out, paint ball and off-roading...Majoring in kinesiology...Born January 2, 1996 in Buffalo, New York.



## CHRISTOPHER WELDE

-31

Wide Receiver | 5-7 | 172 Junior/Sophomore Newtown, Pa./Council Rock North Major: Mechanical Engineering

- Joined the Nittany Lions in the fall of 2016 as a run-on.
- Was among the team leaders in the pro agility in winter conditioning with a time of 4.14.
- Earned Dean's list honors in the 2017 spring semester with a 3.90 GPA and owns a 3.94 cumulative GPA through the spring semester.
- One of 18 returning Nittany Lions from eastern Pennsylvania and one of 11 returnees from the Philadelphia area.

### ➤ 2016 ➤ SOPHOMORE SEASON

Added as a run-on in September...Did not see any game action.

#### > HIGH SCHOOL

A three-time letterwinner for head coach Adam Collachi at the Council Rock High School North...Was team captain as a senior...Selected as a 2014 Mini Max High School Award winner...Was invited to the Bucks County Lions Football All-Star Classic...Selected as the team's Most Outstanding Offensive Player in 2014...Accounted for 837 rushing yards, 406 receiving yards and 445 return yards with 16 total touchdowns as a senior...Registered 427 rushing yards and 213 return yards with four total touchdowns as a junior...Ran indoor track for three years and outdoor track for two...Played baseball...Was a state qualifier in track all five seasons...Set the school record in the 55-, 60- and 110-meters...Was a member of the National Honor Society and the Science National Honor Society.

#### > PERSONAL

Full name is Christopher Michael Welde...Son of Michelle and Joel Welde...Has a younger brother, Michael, and older sister, Brittany...Father, Joel, played football at the University of Dayton...Hobbies include drawing, listening to music and working out...Majoring in mechanical engineering...Born February 9, 1997 in New Haven, Connecticut.



The Nittany Lions won their fourth Big Ten Championship and first since 2008 with a come-from-behind 38-31 win over Wisconsin in the Big Ten Championship game at Lucas Oil Stadium in Indianapolis.





## ROBERT WINDSOR

54

Defensive Tackle | 6-4 | 295 Junior/Sophomore Fond Du Lac, Wis./Fond Du Lac Major: Telecommunications

- Will compete for time at defensive tackle after a strong redshirt freshman campaign, including one start.
- · Was a multi-sport athlete in high school, lettering in football and basketball.
- Is the lone returning Nittany Lion to hail from the state of Wisconsin.
- · One of eight returnees from the Midwest.

## > 2016 > REDSHIRT FRESHMAN SEASON

Awards: Selected BTN.com All-Big Ten Freshman Team honorable mention.

**Season:** Appeared in all 14 games with one start...One of 18 first-time starters in 2016...One of 27 freshmen (22 redshirt, 5 true) to appear in 2016...Made his first career start at Purdue (10/29).

Kent State (9/3): Made his collegiate debut. at Pitt (9/10): Collected a career-high four tackles... Combined with Malik Golden on a TFL in the second quarter. Temple (9/17): Had two tackles... Combined with Torrence Brown on a sack of Phillip Walker in the fourth quarter, his first career quarterback takedown... A part of a front seven that limited Temple to just 38 rushing yards, the fewest since holding Illinois to 37 yards on the ground in 2015. Minnesota (10/1): Had two tackles...Combined with Kevin Givens on a fourth-quarter sack. Maryland (10/1): Collected three tackles, including a pair of fourth quarter stops. Ohio State (10/22): Logged two tackles...Made the push up front to open gap on Marcus Allen's blocked field goal in the fourth quarter, which was returned by Grant Haley for the game-winning touchdown. at Purdue (10/29): Made his first career start...Totaled three tackles... Helped the defense hold Purdue to just 46 yards rushing, the second opponent held under 50 yards rushing in 2016. Iowa (11/5): Posted three tackles. at Rutgers (11/19): Made one tackle. Michigan State (11/26): Had one tackle. vs. USC (1/2): Logged one tackle.

#### ➤ 2015 ➤ TRUE FRESHMAN SEASON

Redshirt season

## > HIGH SCHOOL

Three-year letterman at Fond du Lac High School for head coach Mike Gnewuch...Earned first-team all-state honors by the Wisconsin Football Coaches Association and the *Associated Press*...Named *Action Reporter Media* 2014 Defensive Player of the Year, Valley Football Association South Defensive Co-Player of the Year and Defensive Lineman of the Year...Recorded 56 tackles, 13 TFL and 5.5 sacks as a senior... Selected second-team Valley Football Association South after compiling 42 tackles, 22 for loss and four sacks in nine games as a junior...Rated a three-star prospect by *247Sports*, *ESPN*, *Rivals* and *Scout*... Played two years of basketball.

## > PERSONAL

Full name is Robert Browning Windsor...Son of Richard and Nancy Windsor...Has two brothers, Andrew and Brian, and a sister, Mary...Father attended Penn State...Cousin, Matthew Vogrich, played basketball at Michigan...Cousin, Charlie Stahl, ran cross country and track & field at Princeton...Hobbies include fishing, hunting and video games...Majoring in telecommunications...Born January 15, 1997 in Green Bay, Wisconsin.

## WINDSOR'S CAREER STATISTICS

	UT-AT	TT	FR	FC	- 1	PBU	SACK	TFL
2016	9-14	23	-	-	-	-	1.0-6	1.5-6
CAREER	9-14	23	-	-	-	-	1.0-6	1.5-6

## > WINDSOR'S CAREER HIGHS

Tackles	
Sacks	
Tackles For Loss	0.5; Three Times: Last Minnesota, 10/1/16



## CHASZ WRIGHT

7

Offensive Line | 6-7 | 345 Senior/Junior Woodbridge, Va./Milford Academy Major: Telecommunications

- Appeared in all 14 games, earning the start in the final five due to injuries on the offensive line. Will
  be a contender for time in the offensive line rotation.
- Cousin, James Wright, was a four-year letterman at LSU and was selected by the Cincinnati Bengals in the 2014 NFL Draft.
- · On pace to graduate in December with a degree in telecommunications.
- · Is one of seven returning Nittany Lions from Virginia.

### ➤ 2016 ➤ SOPHOMORE SEASON

**Season:** Appeared in all 14 games, starting the final five games of the season...One of 18 first-time starters in 2016...Made his first career at Indiana (11/12).

lowa (11/5): Saw the most extensive action of his career, after entering the game at left tackle on the third offensive play of the game after Brendan Mahon left the game...Blocked for a 167-yard rushing effort by Saquon Barkley and a 240-yard passing night for Trace McSorley...Helped Penn State to 599 yards of total offense, the most since recording 661 yards at Rutgers (1995) and the highest total offense output by Penn State against a Big Ten team since 653 yards against Michigan State (1994)...Overall, Penn State rushed for 359 yards. at Indiana (11/12): Helped protect Trace McSorley during his 332yard passing game. at Rutgers (11/19): Helped Penn State pile up its eighth game of 400-plus yards and fourth game in 2016 with at least 500 yards...Protected Trace McSorley to the tune of 210 yards passing. Michigan State (11/26): Instrumental in Penn State gaining 463 yards of total offense... Helped Trace McSorley pile up 389 yards of total offense, the sixth-most in program history...McSorley threw for 376 yards - the fifth-highest total in school history - with four touchdown passes and rushed for 13 yards. vs. Wisconsin (12/3): Helped Penn State score 38 points, the most scored by a Wisconsin opponent since 2014 (Ohio State; 59)...Protected guarterback Trace McSorley, who threw for 384 yards, which ranks No. 4 in Penn State history and broke the Big Ten Championship Game passing record...Also gave McSorley time to connect on a Big Ten Championship Game-record four passing touchdowns... Paved the way for Saquon Barkley's 83 yards rushing, which enabled him to break Evan Royster's Penn State sophomore rushing record. vs. USC (1/2): Made one tackle following a Trace McSorley interception in the first quarter...Helped Penn State become the first team in Rose Bowl history with a 175-yard rusher and receiver in a game (Chris Godwin; 187 receiving yards and Saquon Barkley; 194 rushing yards)...Barkley and Godwin broke the Penn State bowl records for rushing yards and receiving yards in a bowl game, respectively...Penn State's 465 yards of total offense are fourth in the school's bowl history and the most since the 1996 Outback Bowl (487)...Protected Trace McSorley to the tune of 254 yards, including a Penn State bowl-record-tying four touchdown passes.

## ➤ 2015 ➤ REDSHIRT FRESHMAN SEASON

Season: Appeared in 10 games... Was one of 17 redshirt freshmen to see action... Saw time on special teams.

## ➤ 2014 ➤ TRUE FRESHMAN SEASON

Redshirt season.

## > HIGH SCHOOL

A three-year letterman at C.D. Hylton High School for head coach Tony Lily...A two-way player for the Bulldogs, earning first-team all-district honors his last three years...Garnered second-team all-region during his sophomore and junior campaigns...Attended Milford Academy (New Berlin, N.Y.) in 2013 and helped the Falcons to a 9-3 record...The anchor on the offensive line, helped the offense pile up 2,247 yards rushing and more than 2,700 yards passing...Milford Academy averaged 37.9 points per game with 18 rushing touchdowns and 25 passing scores...Posted nine tackles (five solo), with three tackles for loss in two games on the defensive line, before anchoring the offensive line the remainder of the season... Rated a three-star recruit by all four of the major recruiting services...Ranked as the No. 2 prospect in the state of Virginia by 2475ports.

## > PERSONAL

Full name is Chasz Earl Wright...Son of Charles and Kimberly Wright...Has one younger sister, Kaylen... Cousin, James Wright, was a four-year letterman at LSU and was selected by the Cincinnati Bengals in the 2014 NFL Draft...Cousin, Jordan Mickey, was an All-SEC pick in basketball at LSU as a freshman in 2013-14...Majoring in telecommunications...Would like to pursue a career in a video department with an NFL franchise...Born March 18, 1995 in Las Vegas, Nevada.

Note: Has one career tackle (vs. USC, 1/2/17).

## RETURNING NITTANY LIONS/NITTANY LION NEWCOMERS



## **JAKE ZEMBIEC**

7

Quarterback | 6-3 | 213 Sophomore/Freshman Rochester, N.Y./Aquinas Institute Major: Division of Undergraduate Studies

- · Joined the Nittany Lions in the spring of 2016 as an early enrollee.
- Was named the 2015 New York Gatorade Player of the Year, selected to play in the 2016 Semper Fidelis All-American Bowl and was an Elite 11 Finalist.
- Earned a perfect 4.0 GPA in the 2017 spring semester to bolster his cumulative GPA to a 3.78.
- Has received Dean's List recognition all three semesters on campus.
- · Is one of three returning Nittany Lions from New York.
- · Joins Charlie Shuman as Nittany Lions to hail from Rochester, New York.

#### ➤ 2016 ➤ TRUE FRESHMAN SEASON

Redshirt season...Earned Dean's List accolades in the 2016 spring, 2016 fall and 2017 spring semesters.

## > HIGH SCHOOL

A four-time letterwinner for head coach Chris Battaglia at the Aguinas Institute...Two-time team captain...Led the Little Irish to New York State Class AA State Championships as a sophomore and a senior with perfect 13-0 records in each season...Chosen for the 2016 Semper Fidelis All-American Bowl...Was a 2015 Elite 11 Finalist...Selected for Offense-Defense All-American Bowl...Selected as the 2015 New York State Gatorade Player of the Year...Named 2015 American Family Insurance ALL-USA New York Football Offensive Player of the Year, as selected by USA Today...Two time New York State Player of the Year (2013, 2015) as selected by the New York State Sports Writers Association...Named All-Greater Rochester Player of the Year in 2013 and 2015...Set the Section V record for season passing yards (3,030), passing touchdowns (37), as well as career passing yards (6,375) and passing touchdowns (76)...Threw four touchdown passes and was 18-for-23 for 462 yards in a 44-19 win over Saratoga Springs in the 2015 State Championship game...Two-time All-Greater Rochester selection...Connected on 184-of-269 attempts (68.4 percent) for 3,030 yards and 37 touchdowns as a senior...Was 132-of-223 for 1,932 yards and 26 touchdowns as a sophomore...Was 91-for-136 for 1,427 yards and 15 touchdowns in six postseason games as a senior...Missed junior season due to a wrist injury...Tabbed a four-star recruit by ESPN and Rivals...Earned three stars from Scout and 247Sports...Rated the No. 10 quarterback in the country and No. 1 player in New York State by Rivals...Ranked as the 18th-best quarterback recruit in the country and the No. 2 overall player out of New York by ESPN...Maintained an A average throughout high school.

#### > PERSONAL

Full name is Jake Thomas Zembiec...Son of Maureen and Thomas Zembiec...Has a younger sister, Abigail...Volunteered at the Breast Cancer Coalition of Rochester and Muddy's Buddies, which supports children whose lives have been touched by cancer...Born September 10, 1997 in Rochester, New York.

## **NITTANY LION NEWCOMERS**



## DAMION BARBER

90

Defensive End | 6-3 | 245 Freshman/Freshman Harrisburg/Harrisburg Major: Division of Undergraduate Studies

## ➤ HIGH SCHOOL

Three-year letterman for head coach Calvin Everett at Harrisburg High School...Served as 2016 team captain...Guided the Cougars to an 11-4 record and an appearance in the 2016 PIAA Class 5A State Championship game...Named first-team All-State by the Pennsylvania Football Writers in 2016...Named to EasternPAFootball.com's All-State first team as a senior...Selected to PennLive's 2016 All-Star High School Team...Named Pennsylvania Football News' 2016 Class 5A Defensive Player of the Year...Selected to Pennsylvania Football News' Class 5A All-State in 2016...Selected as the Mid-Penn Commonwealth Co-Defensive Player of the Year as a senior...Was a three-time all-conference honoree...Was a candidate for Pennsylvania's 2016 Mr. Football Class 4A-6A...Tallied 67 tackles as a senior...Led the Mid-Penn League with 27 tackles for loss and was second in the league with 13 sacks in 2016...Recorded 13 sacks and 47 tackles in 2015...Had 38 career sacks with double-digit totals each of the last three years...Rated a fourstar prospect by 247Sports and Scout, and three stars by ESPN and Rivals...Rated as the No. 7 player in Pennsylvania, No. 7 strong-side defensive end in the country and No. 190 player overall by 247Sports... Ranked No. 65 in the region, No. 11 in the state of Pennsylvania and No. 43 at defensive end by ESPN... Ranked as the top defensive end in Pennsylvania, No. 6 defensive end in the East and No. 28 defensive end in the country by Scout...Rated as the No. 287 overall prospect by Scout...Ranked No. 32 at position and No. 10 in Pennsylvania by Rivals...Was a four-year letterwinner for the basketball team...Lettered in track & field three times.

### > PERSONAL

Full name is Damion Lamar Barber Jr....Son of Maria and Lamont Lewis and Damion Barber Sr....Has one brother, Quinton Sullivan, and one sister, Tatiana Barber...Plans to major in criminal justice or broadcasting...Born September 17, 1998.



## **COREY BOLDS**

92

Defensive Tackle | 6-3 | 285 Freshman/Freshman Paterson, N.J./Paramus Catholic Major: Division of Undergraduate Studies

## > HIGH SCHOOL

Four-year letterman for head coach Dan Sabella at Paramus Catholic...Was team captain his senior season...Helped the Paladins win the NJSIAA Non-Public Group 4 Championship with a 10-2 record in 2016...Had eight tackles in the title game...Paramus Catholic finished ranked No. 1 in New Jersey and No. 36 in the country in 2016...Part of a Paramus Catholic team that finished as the NJSIAA Non-Public Group 4 runner-up in 2014...Named to NJ.com's All-State third team as a senior...Selected to NJ.com's All-Non Public first team in 2016...Earned a spot on NorthJersey.com's All-North Jersey defense first team...Finished with 79 tackles, including four tackles for loss, as a senior...Tabbed a four-star recruit by ESPN...Earned three stars from 247Sports, Rivals and Scout...Ranked as the No. 11 player in New Jersey and No. 35 defensive tackle by 247Sports...Ranked as No. 3 in New Jersey, No. 13 in the East and No. 67 overall among defensive tackles by Scout...Rated the No. 46 defensive tackle in the country and No. 18 player in New Jersey by Rivals...Ranked the No. 8 player in New Jersey, No. 34 defensive tackle and No. 52 prospect in the region by ESPN.

## > PERSONAL

Full name is Corey Izel Bolds Jr....Son of Tanya Thompson and Corey Bolds Sr...Has two brothers, LaQuon Bolds and Jordan Glascow...Hobbies include playing basketball...Intends on majoring in criminology or sports management...Would like to pursue a career in forensics...Born September 28, 1998 in Paterson, New Jersev.



## NITTANY LION NEWCOMERS



## **ELLIS BROOKS**

13

Linebacker | 6-1 | 220 Freshman/Freshman Mechanicsville, Va./Benedictine College Prep Major: Division of Undergraduate Studies

#### > HIGH SCHOOL

Four-year letterman for head coach Greg Lilly at Benedictine College Preparatory...Two-time team captain...Helped the Cadets to the VISAA State Championship game with a 9-3 record in 2016...Led Benedictine to back-to-back VISAA Division I State Championships in 2014 and 2015 with identical 10-2 records...Went 29-7 in his final three seasons at Benedictine...Participated in the Under Armour All-America Game...Started the UA All-America Game for Team Highlight and tied for the team lead with six tackles, including four solo...Selected first-team USA Today All-State as a senior...Named VISAA firstteam All-State selection three times...Earned first-team All-Region honors as a senior and second team accolades as a junior...Selected Richmond Times-Dispatch All-Metro first team as a senior after earning second team honors as a junior...Claimed all-conference laurels three times...Selected to participate in the I-64 Bowl and the Big River Rivalry...Recorded 54 tackles, 14 tackles for loss and 5.0 sacks as a senior...Had 51 rushes for 345 yards and seven touchdowns in 2016...Rated a four-star recruit by ESPN, Rivals and Scout and a three-star prospect by 247Sports...Ranked as the No. 18 player in Virginia and No. 29 inside linebacker by 247Sports...Ranked as No. 1 in Virginia, No. 4 in the East and No. 15 overall among inside linebackers by Scout...Rated the No. 201 overall prospect, No. 6 inside linebacker in the country and No. 8 player in Virginia by *Rivals...*Rated as the No. 215 overall prospect by *ESPN...*Ranked the No. 5 player in Virginia, No. 8 inside linebacker and No. 23 prospect in the region by ESPN...Lettered in baseball, basketball and track & field...Was promoted to first lieutenant.

#### > PERSONAL

Full name is Ellis Madison Brooks...Son of Jessica and Keith Brooks Sr....Has two brothers, Adam Randolph and Keith Brooks Jr., and one sister, Alexis Brooks...Former Nittany Lion quarterback Michael Robinson is a close family friend...Hobbies include playing Madden and fishing...Would like to major in business with aspirations of owning his own business...Born June 12, 1999 in Richmond, Virginia.



## **DJ BROWN**

24

Cornerback | 5-10 | 175 Freshman/Freshman College Park, Ga./Creekside Major: Division of Undergraduate Studies

## > HIGH SCHOOL

Four-year letterman for head coach Will Rogers at Creekside High School...Served as team captain as a junior...The Seminoles claimed regional championships in 2014 and 2015 with identical 8-2 records... Selected to play in for the U.S. U19 National Team the inaugural North American Championship (formerly the International Bowl) in Orlando...Named All-Region honorable mention in three consecutive seasons (2014, 2015, 2016)...Selected as the team's Defensive Player of the Year...Registered 136 career tackles, 27 pass breakups, 17 interceptions and four forced fumbles in his high school career...Had 53 tackles, five interceptions and nine pass breakups as a junior to help Creekside to an 8-2 record...Rated a three-team prospect by all four major recruiting outlets - 247Sports, ESPN, Rivals and Scout...Ranked the No. 92 cornerback by ESPN...Ranked as the No. 9 cornerback in Georgia, No. 29 in the South and No. 78 in the country at cornerback by Scout...Ranked No. 121 cornerback and No. 122 prospect in Georgia by 247Sports...Ranked No. 56 at position and No. 58 in Georgia by Rivals...Lettered twice in track & field while running the 100 and 200...Was a member of the National Honor Society...Belonged to the Beta Club, Creekside Ambassadors Club and Spanish Club.

## > PERSONAL

Full name is DJ Brown...Son of Vivian and Dwayne Brown...Has one younger brother, Blake...Hobbies include reading, playing video games and listening to music...Intends on majoring in forensic science or criminology...Would like to work for a state or Federal organization as an investigator or psychologist... Born October 15, 1998.



## **JOURNEY BROWN**

3:

Running Back | 5-11 | 194 Freshman/Freshman Meadville, Pa./Meadville

Major: Division of Undergraduate Studies

#### > HIGH SCHOOL

Four-year letterman for head coach Ray Collins at Meadville High School...Helped the Bulldogs win 11-straight games before falling in PIAA 5A State Quarterfinals in 2016...Named first-team All-State by the Pennsylvania Football Writers as a senior...Selected to Pennsylvania Football News' 5A All-State first team in 2016...Named WesternPAFootball.net first team as a junior...Was a three-time all-region honoree, claiming first team honors in 2015 and 2016 and second team accolades in 2014...Was a candidate for Pennsylvania's 2016 Mr. Football Class 4A-6A...Rushed for 2,791 yards and 45 touchdowns in 2016...Led the state in total touchdowns (51) and scoring (320) in 2016...Finished 16th in the state with 2,971 all-purpose yards as a senior...Averaged 12.8 yards per carry as a senior...Accounted for 2,300 yards and 39 touchdowns as a junior...Tallied 1,600 yards and 22 scores as a sophomore...Broke all Meadville High School rushing records, finishing his career with 7,027 yards and 106 touchdowns... Set the Pennsylvania high school single-game rushing record with 722 yards and 10 touchdowns in a 107-90 win over DuBois in 2015...Broke the 90-year-old Pennsylvania single-game scoring record with 68 points against DuBois, besting the mark of 66 points by Shippensburg's Galen Warren in 1925...Rated a three-star prospect by all four major recruiting outlets - 247Sports, ESPN, Rivals and Scout...Ranked No. 53 running back and No. 16 prospect in Pennsylvania by 247Sports...Ranked as the No. 19 prospect in Pennsylvania, No. 85 running back and No. 143 in the East region by ESPN...Rated as the No. 15 recruit in Pennsylvania by Rivals...Played basketball and ran track for the Bulldogs...Won the 2016 PIAA Class AAA State Championship in the 100-meter with a time of 10.73 in the final...Ran the fastest time in Pennsylvania and 10th-best time in the country with a 6.87 mark in the 60-meter dash in the 2016-17 indoor season...Finished 11th in the 2016 PIAA Class AAA State Championship in the long jump...Won his second-straight 100-meter outdoor PIAA Class AA State Championship with a state-record time of 10.43 seconds, breaking the record set in 1985 by U.S. Olympian Leroy Burrell.

## > PERSONAL

Full name is Journey Jay Brown...Son of Buffy Brown and Larry Quinn...Has two sisters, Bailey Brown and Music Brown...Born March 19, 1999 in Meadville, Pennsylvania.



## TARIQ CASTRO-FIELDS

E

Cornerback | 6-0 | 185 Freshman/Freshman Upper Marlboro, Md./Riverdale Baptist School Major: Division of Undergraduate Studies

## > HIGH SCHOOL

Played for head coach Caesar Nettles at Riverdale Baptist...Served as team captain as a senior...Played with Nittany Lion teammate Zech McPhearson at Riverdale Baptist...Helped the Crusaders to the 2013 Independent Athletics Conference Championship and an 11-0 record...Selected first-team *USA Today* All-State as a senior...Named *Washington Post* All-Met first team in 2106...Selected DMVelite All-Maryland honorable mention in 2015...Participated in The Opening's regional camp where he was named the top defensive back...Selected to participate in the Crab Bowl...Tabbed a four-star recruit by *247Sports*, *Rivals* and *Scout* and a three-star prospect from *ESPN*...Ranked as the No. 5 player in Maryland, No. 26 cornerback and No. 236 overall prospect by *247Sports*...Ranked as No. 2 in Maryland, No. 3 in the East and No. 29 overall among cornerbacks by *Scout*...Ranked No. 283 overall prospect on the *Scout* 300 list... Rated the No. 26 safety in the country and No. 4 player in Maryland by *Rivals*...Ranked the No. 10 player in Maryland, No. 40 cornerback and No. 61 prospect in the region by *ESPN*...Lettered in track & field three years...Had the fastest 4x400 time in the state of Maryland during the indoor season of his sophomore year.

#### > PERSONAL

Full name is Tariq Quinton Castro-Fields...Son of Erlinda Fields...Has one brother, Darrell...Undecided on a major...Born January 14, 1999 in Alexandria, Virginia.



## **SEAN CLIFFORD**

14

Quarterback | 6-2 | 211 Freshman/Freshman Saint Xavier/Cincinnati, Ohio Major: Division of Undergraduate Studies

## > HIGH SCHOOL

Four-year letterman for head coach Steve Specht at St. Xavier High School...Two-time team captain... Is the first player in program history to be a two-time team captain...Led the Bombers to the Division I Ohio State Championship with a double overtime win over St. Ignatius as a senior...St. X is the first 5-loss team (10-5) in OHSAA history to win a state title in any division...Guided the Bombers to three consecutive Greater Catholic South titles in three seasons as a starting quarterback...Invited to the Under Armour All-American Game and the Army All-American Game...Attended the 2017 Under Armour Game, but was unable to play due to injury...Was a 2016 Elite 11 Finalist...Named Most Accurate Passer at Elite 11 competition in June...Selected MaxPreps/JJHuddle first-team All-State in 2016...Garnered All-Greater Catholic League accolades as a junior...Earned All-City and All-District first team laurels as a senior... Tabbed Team MVP as a senior...Was 123-for-216 (56.2 percent) for 1,426 yards and nine touchdowns through the air and had 152 rushes for 571 yards and 12 scores as a senior...Accounted for 1,746 passing yards, 225 rushing yards and 18 total touchdowns (12 passing, 6 rushing) in 2015...Accumulated 832 passing yards, 314 rushing yards and 11 total touchdowns (9 passing, 2 rushing) as a sophomore... Finished career ranked fourth in St. Xavier history with 4,004 career passing yards...Broke the school record for rushing yards (1,110) and rushing touchdowns (20) by a quarterback...ls a consensus four-star prospect by all four recruiting services – 247Sports, ESPN, Rivals and Scout...Ranked as the 80th overall prospect by ESPN...Rated as the No. 1 prospect in Ohio, No. 3 pro-style quarterback in the country and No. 4 player in the region by ESPN...Is the 11th-ranked pro-style quarterback and 18th-ranked player in the state of Ohio according to 247Sports...Ranked as the top quarterback in Ohio, No. 2 QB in the Midwest and No. 24 overall quarterback by Scout...Ranked as the No. 161 overall recruit by Rivals, as well as the No. 8 quarterback and No. 5 prospect in Ohio...Lettered in basketball as a freshman and track and field as a junior.

## > PERSONAL

Full name is Sean Burke Clifford...Son of Kelly Burke and John Clifford...Has one younger brother, Liam Clifford...Cousin, Ann White, is currently attending Penn State...Hobbies include youth quarterback training, golf and playing basketball...Intends to major in business with plans to go into sports management...Born July 14, 1998 in Barrington, Illinois.



## **BRELIN FAISON-WALDEN**

25

Linebacker | 6-1 | 212 Freshman/Freshman Greensboro, N.C./Grimsley Major: Division of Undergraduate Studies

## > HIGH SCHOOL

A four-year letterman for head coaches Darryl Brown and Pat Neal at Grimsley High School...Was a team captain his junior and senior seasons...Selected for Shrine Bowl of the Carolinas and helped North Carolina to a 17-10 win over South Carolina...Named to *USA Today* North Carolina All-State first team as a senior...Earned Metro 4-A All-Conference first team accolades as a senior...Selected as Grimsley High School team MVP as a senior...Registered 75 tackles, 5.0 sacks and one interception his senior season...Rated a four-star prospect by *Rivals* and earned three stars from *247Sports*, *ESPN* and *Scout*... Ranked No. 19 at his position and No. 5 in North Carolina by *Rivals*...Ranked as the second-best safety in North Carolina, 18th in the East and No. 33 in the country at safety by *Scout*...Ranked No. 33 at outside linebacker and No. 20 in North Carolina by *247Sports*...Ranked No. 38 at safety and No. 18 in North Carolina by *ESPN*...Lettered in track & field and wrestling one time each.

## > PERSONAL

Full name is Brelin Faison-Walden...Son of Angelia Faison and Shawn Walden...Has an older sister, Kendra Bass...Cousin, Jimmy Walden, was a running back at East Carolina in the early 1980s and was on two NFL rosters...Cousin, Keenan Allen, is a wide receiver for the NFL's San Diego Chargers and played collegiately at the University of California-Berkeley...Hobbies include playing football...Intends on majoring in psychology with plans on working for the government...Born January 20, 1999 in Greensboro, North Carolina.



## BRAILYN FRANKLIN

44

Linebacker | 6-1 | 204 Freshman/Freshman Arlington, Texas/Battlefield (Va.) Major: Division of Undergraduate Studies

#### > HIGH SCHOOL

Two-year letterman for head coach Jared Van Acker at Battlefield High School in Virginia...Won a varsity letter as a sophomore at Bowie High School in Texas...The Bobcats went 9-3 and won the Cedar Run Conference 8 Championship in 2015...Named first-team All-State by USA Today and VHSL as a senior... Selected second-team All-State by VHSCA as a junior...Earned All-Met honors from the Washington Post in 2016...Was a two-time first-team All-NOVA Region selection in 2015 and 2016...Named 2016 Cedar Run Conference 8 Player of the Year...Claimed all-conference first team accolades in junior and senior seasons...Selected as the Battlefield High School Defensive Lineman of the Year as a junior and senior... Inducted into the Northern Virginia Football Hall of Fame in 2016...Tallied 42 tackles, 29 tackles for loss, eight sacks, two blocked kicks and four forced fumbles as a senior...Had a touchdown as a wide receiver, running back, quarterback, linebacker, defensive lineman, kick returner and punt returner in 2016... Recorded 32 tackles, 22 tackles for loss, 17 sacks and three pass deflections as a junior...Rated a threestar prospect by all four major recruiting outlets – 247Sports, ESPN, Rivals and Scout...Ranked No. 57 at outside linebacker and No. 24 prospect in Virginia by Rivals...Ranked as the No. 67 outside linebacker and No. 29 prospect in Virginia by ESPN...Ranked as the No. 71 athlete and No. 26 prospect in Virginia by 247Sports...Ranked No. 52 at outside linebacker overall, No. 8 in the East and No. 2 in Virginia by Scout... Was a three-time letterwinner in track & field...Participated in wrestling and cross country...Won the Principal's Award in 2015...Was a Math Award nominee in 2016.

#### > PERSONAL

Full name is Brailyn Isaiah-Lawrence Franklin...Son of LaTamra Sells and Angelic and Broderick Franklin... Has one brother, Desmond Davis, and three sisters, Keran Franklin, Kynnedi Franklin and Kai Franklin... Hobbies include snowboarding, DJing, shooting pool, dancing and drawing...Planning to major in sports psychology...Would like to become a sports psychologist after a career in the NFL...Would also like to host football camps and give back to the community...Born February 10, 1999.



## YETUR GROSS-MATOS

99

Defensive End | 6-5 | 242 Freshman/Freshman Spotsylvania, Va./Chancellor Major: Division of Undergraduate Studies

## > HIGH SCHOOL

Four-year letterman for head coach Bob Oliver at Chancellor High School... Capped his high school career by helping the Chargers go 9-3 as a senior... Selected second-team *USA Today* All-State as a senior... Named Conference 19-Battlefield District Defensive Player of the Year and Co-Player of the Year as a senior... Garnered Region 4A first team honors in 2016... Selected to the all-conference first team in 2015 and 2016... Named Chancellor's defensive MVP in 2016... Logged 272 tackles, forced six fumbles and broke up five passes in three seasons for the Chargers... Registered 130 tackles, including 21 tackles for loss, as a senior... Totaled 18.5 sacks in his senior season for a combined three-year total of 37 sacks to become the career sacks leader at Chancellor... Rated as a four-star prospect by all four major recruiting outlets – *247Sports*, *ESPN*, *Rivals* and *Scout*... Was an *ESPN300* recruit, ranking No. 247th nationally... Rated the No. 7 recruit in Virginia, No. 28 prospect in the region and the No. 17 defensive end nationally by *ESPN*... Ranked No. 5 in Virginia, No. 5 nationally at strong-side defensive end and No. 186 overall by *247Sports*... Ranked as No. 3 in Virginia, No. 4 in the East and No. 24 overall among defensive ends by *Scout*... Rated No. 264 on the *Scout* 300 list... Rated as the No. 136 overall recruit by *Rivals*... Ranked as the No. 5 prospect in Virginia and No. 5 strong-side defensive end in the nation by *Rivals*... Also lettered in basketball and track.

#### > PERSONAL

Full name is Yetur Akkub Gross-Matos...Son of Sakinah and Robert Matos...Has one brother, Robby, and two sisters, Qeturah and Cristina...Hobbies include drawing and music...Has career ambitions to serve underprivileged youth in some capacity...Born February 26, 1998 in New Jersey.



## NITTANY LION NEWCOMERS



## **KJ HAMLER**

1

Wide Receiver | 5-9 | 170
Freshman/Freshman
Pontiac, Mich./IMG Academy (Fla.)
Major: Division of Undergraduate Studies

#### > HIGH SCHOOL

Played for head coach Kevin Wright at IMG Academy in 2016...Two-year letterman at Orchard Lake St. Mary's, which is also the alma mater of Nittany Lion great Allen Robinson, in Michigan...Missed the 2016 season due to injury, but IMG Academy went 12-0 and won the national championship...Competed at The Opening in 2016...Won the MVP award at the *Rivals* Camp Series in 2016...Helped Orchard Lake St. Mary's to the Division 3 State Championship in his sophomore and junior years...Guided the Eaglets to the 2014 and 2015 district and regional championships, as well as the 2015 Catholic Prep Bowl title... Earned All-State Division 3 first team accolades as a junior...Rated a four-star prospect by *ESPN*, *Rivals* and *Scout* and a three-star prospect by *247Sports*...Ranked No. 55 at wide receiver and No. 58 in Florida by *247Sports*...Ranked as No. 7 in Florida, No. 21 in the South and No. 54 overall among wide receivers by *Scout*...Ranked No. 45 at wide receiver and No. 48 in Florida by *Rivals*...Ranked No. 59 at wide receiver and No. 60 in Florida by *ESPN*...Ran track for two seasons and was the Team MVP...Earned the Screaming Eagle Award.

#### > PERSONAL

Full name is Kahlee Jacoby Hamler...Son of Latonya Gooding and Thomas Hamler...Has one older sister, Michelle Hamler...Hobbies include drawing...Born July 8, 1999 in Pontiac, Michigan.



## FRED HANSARD

<u>53</u>

Defensive Tackle | 6-3 | 302
Freshman/Freshman
Burlington, N.J./The Hun School
Major: Division of Undergraduate Studies

#### > HIGH SCHOOL

Three-year letterman for head coach Todd Smith at The Hun School...Two-time team captain...Guided the Raiders to their third-straight Mid-Atlantic Prep League Championship with a perfect 8-0 record in 2016...Helped The Hun School to a perfect 8-0 record and a Mid-Atlantic Prep League title in 2015...Led the Raiders to the MAPL Championship with a 7-1 record...Went 23-1 in three seasons at The Hun School...Selected to play in for the U.S. U19 National Team at the inaugural North American Championship (formerly the International Bowl) in Orlando...Selected first-team USA Today All-State as a senior...Earned a spot on the Prep "A" All-State first team in 2014, 2015 and 2016...Named All-Mid-Atlantic Prep League Defensive Player of the Year as a senior...Tabbed NJ.com All-Prep A Defensive Player of the Year and first team honoree as a senior...Selected to Times of Trenton All-Area first team three times...Was on the All-MAPL first team in junior and senior seasons...Named Team MVP as a senior... Recorded 59 tackles, 8.5 sacks, 14 tackles for loss with two forced fumbles as a senior...Had 39 tackles, 9.0 tackles for loss, 5.0 sacks and three forced fumbles as a junior...Tallied 41 tackles, 16 tackles for loss, 5.0 sacks and two pass deflections as a sophomore...Returned a fumble recovery 52 yards for a touchdown in 2014...Rated a four-star prospect by ESPN, Rivals and Scout and a three-star prospect by 247Sports...Ranked No. 137 overall, No. 8 at defensive tackle and No. 2 prospect in New Jersey by Rivals... Ranked No. 143 in the ESPN300...Ranked as the No. 12 defensive tackle, No. 4 prospect in New Jersey and No. 16 in region by ESPN...Ranked as the No. 32 defensive tackle and No. 13 in New Jersey by 247Sports... Ranked No. 19 at defensive tackle overall, second in the East and No. 1 in New Jersey by Scout.

## > PERSONAL

Full name is Frederick Josiah Hansard...Son of Roxanne and Frederick James Hansard...Hobbies include football and basketball...Interested in majoring in communications with career aspirations to become a sports broadcaster...Born May 14, 1998 in Staten Island, New York.



## MAC HIPPENHAMMER

12

Wide Receiver | 5-11 | 175 Freshman/Freshman Fort Wayne, Ind./R. Nelson Snider Major: Division of Undergraduate Studies

#### > HIGH SCHOOL

Four-year letterman for head coach Kurt Tippmann at Snider High School...Helped the Panthers to the league championship and an ISHAA regional title with a 12-1 record and perfect 9-0 league record... Led Snider to a 64-61 victory over New Palestine in the 2015 ISHAA State Championship game with six receptions, 190 all-purpose yards (109 rec., 71 KR, 10 PR) and a touchdown in the title contest...In 2015, the Panthers went 13-1 and won their first state championship since 1992 and second overall...Guided the Panthers to the Summit Athletic Conference championship and an ISHAA regional title with a 10-3 overall record and 6-1 mark in league play...Posted a 53-4 record in four seasons at Snider...Selected Associated Press All-State first team as a senior... Selected as an IFCA Top 50 honoree in 2015 and 2016... Named to Indiana Football Coaches Association's first-team All-State in 2015...Was a three-time All-5AC selection...Tallied 620 receiving yards, 350 rushing yards, 1,720 all-purpose yards and scored 18 total touchdowns as a senior...Returned three kickoffs and one punt for touchdowns in 2016...Had 953 receiving yards, 1,727 all-purpose yards and 13 total touchdowns in 2015...Broke the Snider High School record with 67 receptions as a junior...Registered 1,521 all-purpose as a sophomore...Finished his career with 1,788 receiving yards, 3,744 all-purpose yards and 24 total touchdowns...Broke the Snider High School career record for receptions...Rated as a three-star recruit by all four major recruiting outlets — 247Sports, ESPN, Rivals and Scout...Ranked as No. 5 recruit in Indiana and No. 61 wide receiver overall by Rivals...Ranked as the fifth-best recruit in Indiana and No. 68 wide receiver by 247Sports...Ranked as the top wide receiver in Indiana, No. 9 in the Midwest and No. 65 wide receiver overall by Scout... Rated No. 8 player in the state of Indiana and No. 79 regional prospect by ESPN...Earned three letters for playing shortstop for the Snider baseball team...Helped the Panthers to the 2017 Class 4A sectional championship...He batted .431 with 19 runs scored and 15 stolen bases in 2017.

## > PERSONAL

Full name is Mac Elijah Hippenhammer...Son of Joan and Dave Hippenhammer...Has one brother, Alex, and one sister, Casey...Anticipating on majoring in business...Born November 5, 1998 in Virginia.



## DES HOLMES

7

Offensive Line | 6-5 | 325
Freshman/Freshman
Norristown, Pa./Cardinal O'Hara
Major: Division of Undergraduate Studies

## > HIGH SCHOOL

Four-year letterman for head coach BJ Hogan at Cardinal O'Hara High School...Served as team captain in his senior year...Helped the Lions to the Catholic League Blue Division title with a 10-1 mark in his senior season...Named *Pennsylvania Football News'* 2016 Class 4A Lineman of the Year...Selected to *Pennsylvania Football News'* Class 4A All-State first team as a senior...Earned Pennsylvania Football Writers first-team All-State honors, as well as *USA Today* All-State first team accolades...Earned All-Southeastern and All-Delco first team selections as a senior...Garnered first-team All-Philadelphia and first-team All-Catholic honors in 2016...Rated as a three-star recruit by all four major recruiting services — *247Sports, ESPN, Rivals* and *Scout.*...Ranked as 13th-best player in Pennsylvania and 64th-best offensive tackle by *247Sports*...Rated as the No. 14 player in Pennsylvania, No. 94 prospect in the region and No. 62 offensive tackle by *ESPN*...Ranked as the No. 2 offensive tackle in Pennsylvania, the No. 14 offensive tackle in the East and No. 107 overall at position by *Scout.*..Ranked as the No. 16 player in Pennsylvania by *Rivals.*...Played basketball for the Lions...Named to the Cardinal O'Hara honor roll.

## > PERSONAL

Full name is Gillis Desmond Holmes...Son of Deborah Walker-Holmes and G. Lee Holmes Jr....Has one brother, J. Lee Holmes...Hobbies are hanging out with friends and playing basketball...Planning to pursue a career in the financial field...Born July 28, 1999.



## DONOVAN JOHNSON

3

Cornerback | 5-9 | 175
Freshman/Freshman
Detroit, Mich./Cass Tech
Major: Division of Undergraduate Studies

#### > HIGH SCHOOL

Four-year letterman for head coach Thomas Wilcher at Cass Tech High School...Named team captain in 2016...Helped the Technicians to a perfect 14-0 record and the MHSAA Division I Championship in his senior season...Guided the Technicians to three city titles, four consecutive district and regional titles... Led Cass Tech to a 50-5 record in four seasons...Selected as a 2016 Army All-American...Had one tackle for the East squad in the Army All-American Game...Selected first-team USA Today All-State in 2016... Selected to the Detroit News All-State Dream Team as a senior...Named the captain of the Detroit Free Press All-Division I team in 2016...Named Associated Press All-State honorable mention as a specialist in 2016...Earned first-team All-Region, All-District and All-Conference honors in his senior year...Garnered second-team All-City and All-Conference accolades in his junior season...Earned back-to-back Cass Tech MVP honors in 2015 and 2016...Rated a four-star prospect by Rivals and Scout and a three-star prospect by 247Sports and ESPN...Ranked as the No. 18 player in Michigan and No. 78 cornerback in the country by ESPN...Rated as a the seventh-ranked player in Michigan and 34th-ranked cornerback in the country by 247Sports...Ranked as the No. 224 overall recruit by Rivals, as well as No. 4 prospect in Michigan and No. 18 in the country among cornerbacks...Rated No. 2 in Michigan, No. 3 in the Midwest and No. 37 overall among cornerbacks by Scout...Earned four varsity letters in track and field...Received All-State honors in the 4x100 in 2015 and 2016 and in the 4x200 in 2016.

#### > PERSONAL

Full name is Donovan Ivan Johnson...Son of Evangeline and Darryl Johnson...Has one brother, Darrell... Hobbies are football and track...Undecided on a major...Born April 8, 1999 in Livonia, Michigan.



## ROBBIE MARTIN

72

Offensive Line | 6-4 | 280 Freshman/Freshman Sparta, N.J./Saint Joseph Regional Major: Division of Undergraduate Studies

## > HIGH SCHOOL

Three-year letterman for head coach Augie Hoffmann at Saint Joseph Regional High School...Played on the East team in the 2016 Blue/Grey All-American Bowl in Dallas Texas...Helped the Green Knights to a 9-2 record and the NJSIAA Non-Public Group III Championship in 2016...Saint Joseph's finished No. 1 in New Jersey, No. 6 in the East and No. 18 in the country according to HSFB America...Had a combined 26-9 record in four seasons...Named to NJ.com's second-team All-State as a senior...Selected second-team USA Today All-State in 2016...Garnered second-team All-Region accolades in 2016...Collected first-team All-North Jersey Super Football Conference honors in 2016...Was a three-time all-conference first team selection...Registered 16 pancake blocks in seven games as a senior...Ranked as a three-star recruit by all four major recruiting services – 247Sports, ESPN, Rivals and Scout....Ranked as the No. 18 overall prospect in New Jersey and the No. 48 offensive tackle in the country by 247Sports...Rated as the No. 63 offensive tackle, No. 95 regional prospect and No. 20 player in New Jersey by ESPN...Ranked as No. 1 in New Jersey, No. 6 in the East and No. 53 overall among offensive guards by Scout...Rated No. 20 among prospects in New Jersey and No. 39 offensive guard overall by Rivals.

## > PERSONAL

Full name is Robert Francis Martin...Son of Jacqueline Allen and Gregory Martin...Has one older sister, Marissa...Hobbies include fishing...Considering a career in law enforcement...Born October 26, 1998 in New Jersey.



## MIKE MIRANDA

73

Offensive Line | 6-3 | 291
Freshman/Freshman
Stow, Ohio/Stow-Munroe Falls
Major: Division of Undergraduate Studies

#### > HIGH SCHOOL

Four-year letterman for head coach Mark Nori at Stow-Munroe High School...Was a team captain his senior year...Helped Stow-Munroe Falls to a 10-2 record and a state playoff appearance as a senior... Guided the Bulldogs to a 13-1 record and a bid in the state semifinals as a junior...Had a 41-7 record in four years of high school football...Selected as Offensive Player of the Year in the Suburban League as a senior...Earned All-State first team honors as a senior and second team accolades as a junior...Was named *Beacon Journal* Top 25 in 2015 and 2016...Selected All-Ohio Inland Division first team as a junior and senior and was a second team choice as a sophomore...Rated a four-star prospect by *ESPN* and a three-star prospect by *247Sports*, *Rivals* and *Scout*...Ranked No. 277 among the *ESPN300*...Rated as the 10th-ranked player in Ohio and 21st-ranked offensive guard by *ESPN*...Ranked No. 40 in the country among offensive guards by *Scout*...Ranked No. 6 in Ohio, No. 12 in the Midwest and No. 40 in the country among offensive guards by *Scout*...Ranked No. 19 in the country at offensive guard and No. 15 in Ohio by *Rivals*... Played baseball as a freshman and sophomore...Was a letterman on the basketball team as a freshman.

#### > PERSONAL

Full name is Michael Ray Miranda...Son of Teresa and Raymond Miranda...Has one brother, Chris... Hobbies include video games and cooking...Intends on majoring in business management...Born March 14. 1999.



## CAM SULLIVAN-BROWN

81

Wide Receiver | 5-11 | 191 Freshman/Freshman Bowie, Md./Saint Vincent Pallotti Major: Division of Undergraduate Studies

## > HIGH SCHOOL

Four-year letterman for head coach lan Thomas at Saint Vincent Pallotti High School...Served as team captain during senior season...Led the Panthers to a 10-2 mark in his senior season on the way to an MIAA "B" Championship...Guided Pallotti to a 10-3 record and an MIAA "C" Championship as a sophomore...Garnered USA Today All-State second team honors as a senior...Earned All-Maryland second team honors as a sophomore...Garnered Baltimore Sun All-Metro first team accolades in 2016...Claimed all-conference first team honors in his sophomore, junior and senior seasons...Named to the Prince George's Sentinel second team in 2014 and the Baltimore All-Metro first team in 2016...Invited to the Maryland Crab Bowl and the Big 33 Football Classic...Owns the school career record for receptions and receiving yards, totaling 149 catches and 2,846 yards in four seasons...Rated as a three-star recruit by all four major recruiting services — 247Sports, ESPN, Rivals and Scout...Is the 10th-ranked player in the state of Maryland and the No. 68 wide receivers by Scout...Ranked as No. 1 in Maryland, No. 5 in the East and No. 90 overall among wide receivers by Scout...Ranked as the No. 12 player in Maryland and No. 83 wide receiver by 247Sports...On track to graduate Saint Vincent Pallotti with high honors.

## > PERSONAL

Full name is Cameron Sullivan-Brown...Son of Linda Esquivel and Roderick Brown...Has one brother, Roderick...Hobbies include basketball and video games...Intends to major in broadcast journalism... Plans to pursue a career in radio or television...Born December 13, 1998.





## JONATHAN SUTHERLAND 26

Safety | 5-11 | 191 Freshman/Freshman Ottawa, Ontario/Episcopal (Va.) Major: Division of Undergraduate Studies

#### > HIGH SCHOOL

A two-time letterwinner for head coach Panos Voulgaris at Episcopal High School in Virginia...Named team captain as a senior in 2016...Helped lead the Maroon to an 8-1 mark and the outright Interstate Athletic Conference Championship in 2016...Guided Episcopal to the IAC crown in 2015 with a 7-1-1 record...Earned All-State first team honors as a junior and a senior...Selected first-team *USA Today* All-State as a senior...Selected as the 2016 Interstate Athletic Conference Defensive Player of the Year... Garnered first-team All-IAC accolades as a junior and a senior...Named second-team All-Met by The *Washington Post* as a senior...Participated in The Opening regional in Washington D.C....Rated a four-star recruit by *ESPN*, *Rivals* and *Scout*, and a three-star prospect by *247Sports*...Ranked as the No. 12 prospect in the state of Virginia, No. 37 player in the region and No. 23 safety by *ESPN*...Named as the No. 27 defensive back and the No. 12 overall prospect in Virginia in the nation by *Rivals*...Ranked No. 152 in the *Scout* 300 list...Ranked as No. 2 in Virginia, No. 3 in the East and No. 16 overall among safeties by *Scout*... Rated the No. 19 prospect in Virginia and No. 50 safety in the 2017 class by *247Sports*.

#### > PERSONAL

Full name is Jonathan Anthony Sutherland...Son of Sylvie and Everton Sutherland...Has one brother, Liam...Hobbies include snowboarding...Plans to major in business...Has aspirations of being the CEO of a company...Born on August 9, 1998 in Ottawa, Ontario, Canada.



## C.J. THORPE

61

Offensive Line | 6-3 | 314
Freshman/Freshman
Glenshaw, Pa./Central Catholic
Major: Division of Undergraduate Studies

## > HIGH SCHOOL

Four-year letterman for head coach Terry Totten at Central Catholic high school...Served as team captain in senior season...Helped the Vikings to a runner-up finish in the PIAA 6A State Championship with a 14-2 record in 2016...Guided the Vikings to district and state titles with a 15-1 record in his junior season...Named Under Armour and Army All-American...Played in the Under Armour All-American Game...Selected first-team USA Today All-State as a senior...Named Pennsylvania Football News' 2016 Class 6A Lineman of the Year...Selected to Pennsylvania Football News' Class 6A All-State first team as a senior...Earned first-team All-State honors in junior and senior seasons...Garnered second-team All-State honors as a sophomore and honorable mention distinction as a freshman...Was a candidate for Pennsylvania's 2016 Mr. Football Class 4A-6A...Named to Pittsburgh Post-Gazette's Fabulous 22 team in 2016...Named to the All-District 6A first team in junior and senior seasons, earning second team honors as a sophomore and honorable mention accolades as a freshman...Invited to the USA Football All-Star Game and the Big 33 Football Classic...Rated a four-star recruit by all four recruiting services - 247Sports, ESPN, Rivals and Scout...Ranked No. 78 in the Rivals 100, as well as the No. 4 prospect in Pennsylvania and No. 5 offensive guard in the nation by Rivals...Ranked No. 132 in the ESPN300...Ranked as the No. 3 player in Pennsylvania, No. 8 prospect in the region and No. 5 offensive guard by ESPN... Rated No. 166 on the Scout 300 list...Ranked No. 1 in Pennsylvania, No. 3 in the East and No. 10 overall among offensive guards by Scout...Ranked as the No. 5 recruit in Pennsylvania, the No. 6 offensive guard and No. 111 player overall by 247Sports...Earned three letters in track and field...Claimed a spot on the honor roll for three years.

## > PERSONAL

Full name is Christopher Neal Thorpe Jr....Son of Nikki and Chris Thorpe...Has one sister, Christin, and one brother, Niko...Father, Chris Thorpe, played for the Nittany Lion football team from 1985-88 as a linebacker and halfback...Brother, Niko Thorpe, plays football at Fordham...Cousin, Geno Thorpe, played basketball for one season at Penn State and is currently playing for South Florida...Cousins, Summer and Aja Thorpe, run track at Notre Dame and Yale, respectively...Cousin, LaRue Bradley, played football at Trinity...Planning to major in history or political science...Intends to pursue a career in the field of law... Born March 3, 1999 in Pittsburgh, Pennsylvania.



## LAMONT WADE

38

Cornerback | 5-9 | 193 Freshman/Freshman Clairton, Pa./Clairton

Major: Division of Undergraduate Studies

#### > HIGH SCHOOL

A four-time letterwinner for head coach Wayne Wade at the Clairton High School...Two-time team captain...Led the Bears to the Pennsylvania State Championship game with a 14-1 record as a senior... Returned interceptions for touchdowns in three consecutive playoff games to lead the Bears to the 2016 WPIAL Championship...Guided Clairton to three consecutive WPIAL titles...Posted a 51-5 record in four seasons in high school...Participated in the 2017 Under Armour All-American game...Was selected as a captain of Team Armour...Invited to the 2017 Army All-American game...Participated in The Opening...Named 2016 Gatorade Player of the Year in Pennsylvania...Is a finalist for Pennsylvania's 2016 Mr. Football Class 1A-3A...Selected as the 2016 Pennsylvania Sports Writers Class A Player of the Year...Named Pittsburgh Post-Gazette WPIAL Co-Player of the Year...Earned a spot on the Pittsburgh Post-Gazette's Fabulous 22 team...Selected All-State first team for three consecutive seasons...Named USA Today All-State first team as a senior...Selected Pennsylvania Football News' Class 1A Offensive Player of the Year...Named to Pennsylvania Football News' Class 1A All-State first team on offense...Was a three-time All-Region first team choice his final three years and was a second team selection as a freshman...Ran for 2,368 yards and 40 touchdowns as a running back and grabbed four interceptions as a cornerback in his senior season...Was tied for eighth in the state in scoring with 192 points as a senior...Finished his career with 7,079 rushing yards, which is third in WPIAL history, and a WPIAL-record 117 career touchdowns...Had 14 career interceptions...Rated a five-star prospect by Rivals and Scout and four-star prospect by 247Sports and ESPN...Ranked No. 11 in the country by Rivals...Rated as the No. 1 cornerback in the 2017 recruiting class, as well as the No. 1 prospect in Pennsylvania by Rivals... Ranked No. 17 overall, No. 3 cornerback and No. 1 in Pennsylvania in the 2017 class by Scout...Ranked No. 85 overall, No. 11 at cornerback and No. 3 in Pennsylvania by 247Sports...Ranked 112th among the ESPN300...Rated as the fourth-ranked player in Pennsylvania, 12th-ranked prospect in the region and 10th-ranked cornerback by ESPN...Multi-sport athlete, participating in basketball, baseball and track and field for two seasons apiece...Was the 2016 WPIAL long jump champion...Helped the Bears to the Eastern A Championship in basketball in 2016.

## > PERSONAL

Full name is Lamont Carlton Wade...Son of Joy and Carlton Wade Sr....Has one older brother, Carlton Wade Jr., and one younger sister, Iyanna...Cousin, Courtney Fisher, attends Penn State...Hobbies include playing and listening to music...Born January 14, 1999 in Clairton, Pennsylvania.



Lamont Wade was an early enrollee for the Nittany Lions. He is one of four Mr. PA Football award winners on the team, joining Saquon Barkley, Miles Sanders and Michael Shuster.



- **22** Years of collegiate and professional coaching
  - Bowl appearances in his first 6 seasons.
    One of 7 head coaches to accomplish the feat at an Autonomy 5 school
- 44 Players coached to the NFL in 6 seasons as a head coach
- Or more student-athletes with a 3.0 GPA or better in five consecutive semesters
- **6,100** Player hours of community service in the last 3 years
  - 5 Top 25 recruiting classes in the last 5 years
  - **4-0** Record in first four Penn State games, joining Dick Harlow as the only Penn State coach to win their first 4 games
    - Wins at Vanderbilt are tied with Dan McGugin (1904-06) for the most by a coach in his first 3 seasons

# JOURNEY TO PENN STATE























5 1996

1997

19

1999

2000-04

2005

2006-07

2008-10

2011 12



## **CAREER AT A GLANCE**

- Franklin enters his seventh year as a collegiate head coach, leading his first six squads to a bowl game with victories in three.
- Franklin is one of 12 current FBS head coaches to lead his teams to a bowl game in each of his first six seasons as a head coach.
- He owns a 49-30 career record, with five consecutive winning seasons.
- Franklin has led his teams to one Top 10 finish (Penn State) and three Top 25 finishes (2 at Vanderbilt; 1 at Penn State).
- Franklin has 22 years of coaching experience at the collegiate and NFL level.
- In his first six years as a head coach, Franklin mentored 44 players that have gone on to the NEL ranks
- Franklin has secured Top 25 recruiting classes each of his last five seasons, including backto-back Top 20 classes at Penn State.

## NITTANY LIONS ON THE FIELD

- Franklin was named the 16th head football coach in the storied history of the Nittany Lion program on January 11, 2014.
- The Nittany Lions surged in 2016, winning nine consecutive games en route to the Big Ten Championship, a Rose Bowl berth and an 11-3 overall record.
- Penn State finished the season ranked No. 5 in the College Football Playoff rankings and No. 7 in the Associated Press and Amway Coaches polls. It was Penn State's highest finish in the polls since 2005.
- The Nittany Lions claimed their fourth overall Big Ten Championship and first outright title since 1994 with a thrilling 38-31 comeback win over Wisconsin in the Big Ten Championship Game.
- In 2016, Franklin was honored as the Sporting News National Coach of the Year and the Woody Hayes National Coach of the Year, as well as the Dave McLain Big Ten Coach of the Year and Associated Press Big Ten Coach of the Year.
- Franklin was also a finalist for the Paul "Bear" Bryant, Eddie Robinson and Associated Press
  National Coach of the Year awards.
- The 2016 season brought record-breaking performances from the Nittany Lions as the
  offense set marks for total offense (6,056), passing yards (3,650), points scored (526) and
  double-digit comeback wins (4).
- The Nittany Lions' +14.4 scoring improvement in 2016 ranked fourth in FBS and second among Autonomy 5 schools.
- Sophomore running back Saquon Barkley was selected as the Graham-George Big Ten
  Offensive Player of the Year, Big Ten Running Back of the Year and Chicago Tribune Silver
  Football winner for the conference's top player. He is the fourth Nittany Lion to win the
  Silver Football and first since 2009.
- First-year starting quarterback Trace McSorley was named the Grange-Griffin Big Ten Championship Game MVP, as well as earning Maxwell Club Tri-State Player of the Year and All-Big Ten second team honors. He was the first Penn State quarterback to win allconference honors since Daryll Clark in 2009.

- Not to be outdone, the Nittany Lion defense finished seventh in FBS in tackles for loss (8.1) and 19th in sacks (2.86).
- Penn State posted back-to-back 40-sack seasons for the first time since 2005-07.
- Franklin guided the Nittany Lions to a 7-6 record in 2015 and a berth in the TaxSlayer Bowl.
- Under Franklin's tutelage, Carl Nassib claimed a trio of national awards Lombardi Award, Lott IMPACT Trophy and Ted Hendricks Award — and became Penn State's 13th unanimous Consensus All-American.
- Nassib also led the nation in sacks with a school-record 15.5 in 2015.
- The 2015 season also saw Christian Hackenberg break every Penn State career passing record, including passing yards, passing touchdowns and completions, and true freshman Saguon Barkley break the freshman season rushing record with a 1,000-yard campaign.
- Barkley was named the Big Ten Network's Freshman of the Year and claimed second team All-Big Ten honors, while wide receiver Chris Godwin (second team) and defensive tackles Austin Johnson (second team) and Anthony Zettel (third team) also earned All-Big Ten accolades.
- Franklin's first season was bookended with a pair of thrilling victories for the Nittany
  Lions. The Penn State head coach's inaugural season began with a final-play 26-24 victory
  over UCF in Dublin, Ireland in Penn State's first-ever international game and ended with
  a comeback, a 31-30 overtime win over Boston College in the New Era Pinstripe Bowl in
  Yankee Stadium. The Nittany Lions overcame a 14-point deficit late in the third quarter,
  tying the largest comeback in Penn State's bowl history.
- With the Pinstripe Bowl win, Franklin became just the third Penn State coach to lead the team to at least seven wins in his first season, joining Dick Harlow (1915) and Bill O'Brien (2012).
- Franklin guided the Nittany Lions to a 4-0 start, joining Harlow as the only first-year Penn State coaches to win their initial four games.
- In Franklin's first season at Penn State, he helped Mike Hull to the Butkus-Fitzgerald Big Ten Linebacker of the Year award to carry on the "Linebacker U" tradition.
- Zettel earned All-Big Ten first team honors, while receiver DaeSean Hamilton garnered All-Big Ten second team accolades after pulling in 82 catches for 899 yards.

## **NITTANY LIONS IN THE CLASSROOM**

- Tyler Yazujian collected a berth on the CoSIDA Academic All-America® first team in 2016 after an appearance on the second team in 2015.
- The 2015 fall semester saw the Nittany Lions post a record 56 squad members with at least a 3.0 grade-point average (GPA), marking the fifth consecutive semester (including summer sessions) the Nittany Lions have had more than 50 student-athletes with a 3.0 GPA or better.
- The 56 Nittany Lions with a 3.0 GPA or higher surpasses the mark of 55 set by the 2008 fall semester for the most 3.0 students in a semester in football program history.
- Additionally, 22 Nittany Lions earned Academic All-Big Ten recognition in 2015.



- A total of 23 Nittany Lions posted a 3.5 GPA or higher in the 2015 fall semester, with 19 earning Dean's List recognition for having 3.5 GPA or higher with 12 credits earned in undergraduate work.
- The Nittany Lion freshmen were impressive in the 2015 fall semester with 14 posting a 3.0 or higher.
- During Franklin's first fall semester on campus, the football student-athletes set program records with 25 student-athletes earning Dean's List recognition (3.5 GPA) and 57 players owning a cumulative 3.0 GPA or higher after the 2014 fall semester.
- Additionally, 51 squad members compiled at least a 3.0 GPA in the fall of 2014, the third-highest semester total in program history.
- The spring of 2015 saw continued success in the classroom with 51 student-athletes compiling at least a 3.0 GPA, marking the first time in program history with 50 or more 3.0s in a spring semester.

## NITTANY LIONS IN THE COMMUNITY

- In the last three years, the Nittany Lions have completed more than 6,100 hours of community service.
- The Nittany Lions' community service activities include: Uplifting Athletes, THON, Pennsylvania Special Olympics Summer Games, State College Area Food Bank and Penn State Hershey Children's Hospital visits.
- The football team's 2,100 hours of community service in 2014-15 equated to nearly 40 percent of the 5,300 community service hours by Penn State student-athletes.
- The engaging and enthusiastic Franklin is a popular speaker and media interview subject.
  He was a guest analyst on ESPN's coverage from the site of college football's National
  Championship game, spending a day appearing on various ESPN platforms in 2013 and
  2014. In 2015, Franklin joined the FOX studio crew for pregame, halftime and postgame
  coverage of the Biq Ten Championship Game.
- In February 2015, Franklin was the lone college head coach among the speakers and panelists at the prestigious MIT Sloan Sports Analytics Conference in Boston. He was a panelist for the session, "The Formula to Win: College Football Analytics," which was moderated by ESPN reporter Rachel Nichols.

## RECRUITING SUCCESS

- Franklin's recruiting classes in the last three years have been ranked an average of 17.0, which is a significant jump from the 40.8 average from 2012-14.
- Fifty-six of the 91 signees under Franklin are from within a 350-mile radius of State College.
- In 2017, the newest set of Nittany Lions finished in the Top 15 in the country, ranking as high as 12th by Rivals.
- The 3.57 average star ranking for the 2017 class was the highest since 2010 (3.89) according to Scout
- Penn State signed Rivals No. 1 Pennsylvania recruit in back-to-back years (2017 Lamont Wade; 2016 – Miles Sanders) for the first time since 2004 (Anthony Morelli) and 2005 (Justin King).

- The Class of 2016 at Penn State finished in the Top 20, ranking as high as 18th by ESPN, and featured a pair of five-star recruits.
- In 2016, Franklin secured the No. 1 player in the state of Pennsylvania (Sanders) for the first time since Jared Odrick (2006).
- The Nittany Lions laid claim to the No. 1 running back in the state of Pennsylvania in 2015 (Saquon Barkley) and 2016 (Sanders).
- In February 2015, the Nittany Lions' highly-regarded class of 25 signees was ranked in the Top 15 nationally by the four major recruiting services.
- Franklin and his staff organized a Top 25 recruiting class in short order after being hired at Penn State in January 2014.
- While at Vanderbilt, Franklin assembled a recruiting class that finished as high as 19th in 2014
- In each of his three seasons in Nashville, Franklin signed classes that finished in the Top 50 nationally. Prior to Franklin's arrival, the Commodores average class rank was 64.6 since 2000 (based on 247Sports composite).

## **HELPING THE COMMODORES GET THEIR WINGS**

- Franklin directed Vanderbilt to consecutive Top 25 finishes for the first time in the 124-year history of the program (No. 23/24 – 2013 & No. 23/20 – 2012).
- The Commodores finished 23rd in the final 2012 Associated Press poll, marking their first AP final ranking since 1948.
- Franklin's 24 wins tied Dan McGugin for the most by a Vanderbilt coach in his first three seasons.
- Franklin led Vanderbilt to a bowl game in each of his three seasons in Nashville, with the
  last two years resulting in wins over North Carolina State (Music City Bowl) and Houston
  (BBVA Compass Bowl). The Commodores had played in four bowl games all-time in the 121
  seasons prior to his arrival, none in consecutive years.
- Vanderbilt has posted four nine-win seasons in program history, with Franklin's last two teams comprising half of the total.

## THE FRANKLIN FILE

BORN: Langhorne, Pa.

**UNDERGRADUATE:** East Stroudsburg, 1995 (Bachelor's degree in psychology)

Playing career: Quarterback, 1991-94

**GRADUATE:** Washington State, 1999 (Master's degree in educational leadership)

FAMILY: Wife: Fumi; daughters: Shola & Addison

NAMED PENN STATE HEAD COACH: January 11, 2014

## COACHING CAREER:

Penn State, 2014-present - Head Coach

Vanderbilt, 2011-13 - Head Coach

Maryland, 2008-10 - Assistant Head Coach/Offensive Coordinator/Quarterbacks

Kansas State, 2006-07 - Offensive Coordinator/Quarterbacks

Green Bay Packers, 2005 - Wide Receivers

Maryland, 2000-04 - Wide Receivers/Recruiting Coordinator

Idaho State, 1999 - Wide Receivers

Washington State, 1998 - Graduate Assistant/Tight Ends

James Madison, 1997 - Wide Receivers

East Stroudsburg, 1996 - Graduate Assistant/Secondary

Kutztown, 1995 - Wide Receivers

#### COACHING CAREER RECORD:

Y	ear	School	Record	Conference Fin	ish Bowl
2(	011	Vanderbilt	6-7	T-4th (East)	Liberty: Lost to Cincinnati, 31-24
2	012	Vanderbilt	9-4	4th (East)	Music City: Beat N.C. State, 38-24
2	013	Vanderbilt	9-4	4th (East)	BBVA Compass: Beat Houston, 41-24
2(	014	Penn State	7-6	6th (East)	Pinstripe: Beat Boston College, 31-30 (OT)
20	015	Penn State	7-6	4th (East)	TaxSlayer: Lost to Georgia, 24-17
2	016	Penn State	11-3	T-1st (East); B1G Cha	mpions Rose: Lost to USC, 52-49
Te	otals		49-30	1 B1G Champion	ship Bowls: Won 3, Lost 3



## **COACHING STAFF**



- Over the last 20 games during the 2012-13 seasons, the Commodores' 16-4 record was second-best in the SEC to Alabama's 17-3 mark.
- Franklin guided the Commodores to a 6-6 regular-season record and earned a berth in the Liberty Bowl during his first season after inheriting a Vanderbilt team that finished 2-10 in both 2009 and 2010, including a combined 1-15 SEC mark.
- The 2011 bowl berth was Vanderbilt's second since 1983 and running back Zac Stacy broke the Commodores' season record with 1,193 rushing yards.
- The Commodores had a breakthrough campaign in 2012 under Franklin, finishing on a seven-game winning streak (longest since 1948) to post a 9-4 mark, Vanderbilt's most wins in 97 years, and a berth in the Music City Bowl, which VU defeated N.C. State, 38-24.
- A victory at Missouri sparked an 8-1 finish, which included three consecutive SEC road wins for the first time in program history.
- The Commodores were 5-3 in SEC play, winning five SEC games for the first time since 1935, and posted two shutouts for the first time since 1968.
- Franklin was among five finalists for the Bear Bryant National Coach of the Year award in 2012.
- Stacy became the first player in Vanderbilt history to rush for 1,000 yards in consecutive seasons, gaining 1,141 yards to finish his career with a school-record 3,143 yards and 30 rushing touchdowns.
- Wide receiver Jordan Matthews broke the Vanderbilt season receiving record with 1,363 yards on 94 catches.
- Vanderbilt continued its historic rise under Franklin during the 2013 season, capping a school-record second consecutive 9-4 campaign with a 41-24 win over Houston in the BBVA Compass Bowl.
- The Commodores defeated Florida, Georgia and Tennessee in the same season for the first time in program history, winning in Gainesville and Knoxville.
- Franklin helped Matthews develop into a two-time All-American and the SEC's career leader in receptions (262) and receiving yardage (3,759). Matthews broke the SEC season record with 112 receptions for 1,477 yards and seven touchdowns in 2013, becoming the first SEC receiver to make 100 catches in a season.

## RISING UP THE RANKS

- Franklin began his coaching career as the wide receivers coach at Kutztown (Pa.) University (1995) and was a graduate assistant coach at his alma mater, East Stroudsburg (Pa.) University in 1996, working with the secondary.
- He then was the wide receivers coach at James Madison (1997), a graduate assistant (tight
  ends) at Washington State in 1998 and the wide receivers coach at Idaho State (1999).
- In 2000, Franklin was named the wide receivers coach at Maryland under head coach Ron Vanderlinden, who would go on to coach the Penn State linebackers from 2001-13.

- Franklin continued in that role under new head coach Ralph Friedgen in 2002 and '03 and helped the Terps to three consecutive 10-win seasons, including an appearance in the 2002 FedEx Orange Bowl. In 2003, Franklin added duties as recruiting coordinator and directed back-to-back recruiting classes ranked in the Top 25 nationally. Franklin and former Nittany Lion head coach Bill O'Brien (running backs) were Maryland assistant coaches in 2003 and '04 under Friedgen.
- After five successful years at Maryland, Franklin was named wide receivers coach on Mike Sherman's Green Bay Packers staff in 2005. During that season, Green Bay ranked third in the NFL in receptions (383) and seventh in receiving yards (3,766). Donald Driver was among the top receivers in the NFL, ranking second in receptions and eighth in receiving yards, with a then-career-high 86 catches for 1,221 yards.
- Franklin served as the offensive coordinator and quarterbacks coach at Kansas State during
  the 2006-07 seasons under head coach Ron Prince. In 2006, he helped the Wildcats to
  their first winning season in four years. Franklin coached quarterback Josh Freeman and
  oversaw an offense that produced a 3,000-yard passer (Freeman), 1,500-yard receiver (AllAmerican wide receiver Jordy Nelson) and 1,000-yard rusher (James Johnson) during the
  2007 season, a first in school history. Freeman would go on to become the Wildcats' highest
  NFL offensive draft pick since 1954 when the Tampa Bay Buccaneers selected him 17th
  overall in the 2009 NFL Draft.
- Franklin returned to Maryland in 2008 as the Terps' assistant head coach and offensive coordinator. He helped the Terrapins to victories in the 2008 Humanitarian Bowl and the 2010 Military Bowl. The 2010 squad was among the national leaders in scoring offense at 32.2 points per game and was led by ACC Rookie of the Year quarterback Danny O'Brien. He threw for 2,438 yards, 22 touchdowns and only eight interceptions in 2010, with All-ACC receiver Torrey Smith making 67 catches for 1,055 yards and 12 scores.
- In 1998, Franklin began his participation in the NFL's Minority Coaching Fellowship Program, starting with a stint with the Miami Dolphins and working with Hall of Fame quarterback Dan Marino. Franklin also worked with Donovan McNabb of the Philadelphia Eagles (1999) and Minnesota Vikings (2008) in the NFL program.

## **PLAYING CAREER**

- Franklin was a four-year letterman at quarterback and a two-time All-PSAC selection at East Stroudsburg.
- He set seven school records as a senior to earn team MVP honors and was a Harlon Hill Trophy nominee as the NCAA Division II Player of the Year.
- Among the season records he set were for total offense (3,128 yards), passing yards (2,586) and touchdown passes (19).
- Franklin graduated having broken or tied 23 school records.
- Franklin was inducted into the East Stroudsburg Athletics Hall of Fame October 15, 2016.

## PERSONAL

- Franklin graduated from East Stroudsburg in 1995 with a degree in psychology and earned a master's degree in educational leadership from Washington State University.
- · Franklin graduated from Neshaminy High School in Langhorne.
- Franklin and his wife, Fumi, have two daughters, Shola and Addison.



## FRANKLIN YEAR-BY-YEAR RESULTS

20	11	6-7, 2-6 [T-4th SEC]
S	9	at Elon
S	10	Connecticut
S	17	Mississippi*
S	24	at South Carolina [12]*L3-21
0	8	at Alabama [2]*L0-34
0	15	Georgia*L28-33
0	22	Army
0	29	Arkansas [8]*L28-31
N	5	at Florida*
N	12	Kentucky* W38-8
N	19	at Tennessee*L21-27 (OT)
N	26	Wake Forest
		Liberty Bowl (Memphis, Tenn.)
D	31	Cincinnati
SE	<b>C:</b> Tied :	for third in East Division

_		
20	12	9-4, 5-3 (4th SEC)
S	3	South Carolina [9]*L13-17
S	10	at NorthwesternL13-23
S	17	Presbyterian W58-0
S	24	at Georgia [5]*L3-48
0	8	at Missouri*
0	15	Florida [4]*L17-31
0	22	Auburn*
0	29	UMass
N	5	at Kentucky* W40-0
N	12	at Mississippi* W
N	19	Tennessee* W41-18
N	26	at Wake Forest W
		Music City Bowl (Nashville, Tenn.)
D	31	[23] NC State W
SE	<b>C:</b> Fou	rth in East Division

20	13	9-4, 4-4 [T-4th SEC]
Α	29	Mississippi* L
S	7	Austin Peay W 38-3
S	14	at South Carolina*L25-35
S	21	at UMass W24-7
S	28	UAB W52-24
0	5	Missouri*
0	19	Georgia [15]* W31-27
0	26	at Texas A&M [16]*L24-56
N	9	at Florida*
N	16	Kentucky* W22-6
N	23	at Tennessee* W14-10
N	30	Wake Forest
	В	BVA Compass Bowl (Birmingham, Ala.)
J	4	Houston
SE	C: Tied	for fourth in East Division

	<b>at</b> P	ENN STATE			
20	14	7-6, 4-4 [3rd B1G]			
		Croke Park Classic (Dublin, Ireland)			
Α	30	UCF W26-24			
S	6	Akron W21-3			
S	13	at Rutgers* W13-10			
S	20	UMass			
S	27	Northwestern*L6-29			
0	11	at Michigan*			
0	25	Ohio State [13]*L 24-31 (20T)			
N	1	Maryland*			
N	8	at Indiana* W13-7			
N	15	Temple W30-13			
N	22	at Illinois*L14-16			
N	29	Michigan State*L10-34			
		Pinstripe Bowl (New York, N.Y.)			
D	27	Boston College W31-30 (OT)			
Big	Big Ten: Third in Leaders Division				

2015		7-6, 4-4 [4th B1G]				
S	5	at Temple				
S	12	Buffalo W27-14				
S	19	Rutgers* W28-3				
S	26	San Diego State W 37-21				
0	3	Army				
0	10	Indiana* W29-7				
0	17	at Ohio State [1]* L				
0	24	Maryland*				
		(Baltimore, M&T Bank Stadium)				
0	31	Illinois* W39-0				
N	7	at Northwestern [21]* L				
N	21	Michigan [13]*L16-28				
N	28	at Michigan State*L16-55				
		TaxSlayer Bowl (Jacksonville, Fla.)				
J	2	GeorgiaL17-24				
Big	Big Ten: Fourth in East Division					

20	16	11-3, 8-1 [1st B1G]	
S	3	Kent State W33-13	
S	10	at Pittsburgh L	
S	17	Temple	
S	24	at Michigan* [4] L	
0	1	Minnesota*	
0	8	Maryland*	
0	22	Ohio State* [2] W24-21	
0	29	[24] at Purdue* W	
N	5	[20] lowa*	
N	12	[12] at Indiana* W45-31	
N	19	[9] at Rutgers* W39-0	
Ν	26	[8] Michigan State* W45-12	
	Big Te	n Championship Game (Indianapolis, Ind.)	
D	3	[8] vs. Wisconsin [6] W38-31	
		Rose Bowl (Pasadena, Calif.)	
J	2	[5] vs. USC [9]L49-52	
Big	g Ten:	Tied for first in East Division	
Final Rankings: CFP 5th, AP 7th, Coaches 7th			

FRANKLIN RECORDS VS. OPPONENTS											
Akron	1	0	Florida	1	2	Minnesota	1	0	South Carolina	0	3
Alabama	0	1	Georgia	1	3	Mississippi	2	1	Temple	2	1
Arkansas	0	1	Houston	1	0	Missouri	1	1	Tennessee	2	1
Army	2	0	Illinois	1	1	NC State	1	0	Texas A&M	0	1
Auburn	1	0	Indiana	3	0	Northwestern	0	3	UAB	1	0
Austin Peay	1	0	lowa	1	0	Ohio State	1	2	UCF	1	0
Boston College	1	0	Kent State	1	0	Pittsburgh	0	1	UMass	3	0
Buffalo	1	0	Kentucky	3	0	Presbyterian	1	0	USC	0	1
Cincinnati	0	1	Maryland	2	1	Purdue	1	0	Wake Forest	3	0
Connecticut	1	0	Michigan	0	3	Rutgers	3	0	Wisconsin	1	0
Elon	1	0	Michigan State	1	2	San Diego State	1	0	Total	49	30

## **COACHING STAFF**

STATISTICAL HIGHS & LOWS UNDER JAMES FRANKLIN				
Penn State Total Offense Highs	Opponent First Down Lows	Penn State Rushing Attempts Lows	Opponent Passing Attempt Highs	Opponent Passing Completion Lows
599lowa, 2016	5 at Rutgers, 2016	22Michigan State, 2014	55Purdue, 2016	1 Army, 2015
549 at Rutgers, 2016	8Temple, 2014	22Michigan, 2015	54vs. USC, 2016	7at Rutgers, 2016
524Maryland, 2016	11vs. UCF, 2014	25Northwestern, 2014	46Akron, 2014	10San Diego St., 2015
511vs. UCF, 2014	11 Maryland, 2016	27 at Temple, 2015	46Michigan State, 2016	10 Maryland, 2016
511Purdue, 2016	12at Michigan, 2014	28vs. UCF, 2014	44Illinois, 2015	11vs. Boston College, 2014
471Rutgers, 2015	12Illinois, 2015	28at Michigan, 2016	43 Ohio State, 2016	11at Pitt, 2016
471Minnesota, 2016	13UMass, 2014	28Minnesota, 2016	42at Illinois, 2014	12vs. UCF, 2014
465vs. USC, 2016	13 at Indiana, 2014	29vs. Boston College, 2014	42Rutgers, 2015	12Ohio State, 2014
464UMass, 2014	13San Diego St., 2015	29vs. Wisconsin, 2016	41Minnesota, 2016	12vs. Georgia, 2015
463Michigan State, 2016	13Temple, 2016	30at Northwestern, 2015	41 at Indiana, 2016	13 at Indiana, 2014
				13Michigan State, 2014
Opponent Total Offense Highs	Penn State Rushing Yardage Highs	Opponent Rushing Attempts Lows	Penn State Passing Attempt Lows	13 at Ohio State, 2015
575vs. USC, 2016	372 Maryland, 2016	20Temple, 2014	13 at Ohio State, 2015	
515at Michigan, 2016	359lowa, 2016	25Akron, 2014	16at Illinois, 2014	Penn State Scoring Highs
469Minnesota, 2016	340 at Rutgers, 2016	26Purdue, 2016	18lowa, 2016	62Purdue, 2016
466vs. Maryland, 2015	330Rutgers, 2015	26lowa, 2016	19 Rutgers, 2015	49vs. USC, 2016
454 at Indiana, 2016	257Purdue, 2016	27at Illinois, 2014	19Army, 2015	45 at Indiana, 2016
436at Michigan State, 2015	254Temple, 2014	27Illinois, 2015	19 Maryland, 2016	45Michigan State, 2016
432at Pitt, 2016	228UMass, 2014	28UMass, 2014	23Ohio State, 2016	41lowa, 2016
429 at Ohio State, 2015	211vs. USC, 2016	28vs. Temple, 2016	24Temple, 2016	39Illinois, 2015
415vs. Wisconsin, 2016	200Buffalo, 2015	29vs. UCF, 2014	24Michigan State, 2016	39at Pitt, 2016
413 Ohio State, 2016	195 at Ohio State, 2015	30Maryland, 2014	25at Temple, 2015	39 at Rutgers, 2016
Dann State Total Offense Laure	Onnonent Bucking Vendene Highs	30Michigan, 2015	25Purdue, 2016	38Maryland, 2016
Penn State Total Offense Lows	Opponent Rushing Yardage Highs	Dann State Dassins Vandana Iliaha	Onn an ant Bassin a Attament Laura	38vs. Wisconsin, 2016
180at Temple, 2015	341at Pitt, 2016	Penn State Passing Yardage Highs	Opponent Passing Attempt Lows	Onnanant Cassina Highs
191at Michigan, 2016	326at Michigan, 2016 315at Ohio State, 2015	454vs. UCF, 2014	1Army, 2015	Opponent Scoring Highs
207Michigan, 2015		386Michigan State, 2016	15at Pitt, 2016 16Maryland, 2016	55at Michigan State, 2015
214at Michigan, 2014 219Maryland, 2014	285vs. Boston College, 2014 261Army, 2015	384vs. Wisconsin, 2016 371vs. Boston College, 2014	17at Rutgers, 2016	52vs. USC, 2016 49at Michigan, 2016
233Michigan State, 2014	241vs. Maryland, 2015	335Minnesota, 2016	19Ohio State, 2014	42at Pitt, 2016
240	241vs. Wisconsin, 2016	332at Pitt, 2016	19 at Ohio State, 2015	38at Ohio State, 2015
264Army, 2015	228Minnesota, 2016	332 at Indiana, 2016	20vs. Boston College, 2014	34Michigan State, 2014
265at Illinois, 2014	227at Northwestern, 2015	328San Diego St., 2015	21at Temple, 2015	31Ohio State, 2014
266Northwestern, 2014	219Ohio State, 2014	319Akron, 2014	21vs. Wisconsin, 2016	31at Indiana, 2016
200111111111111111111111111111111111111	217	315vs. Maryland, 2015	22vs. UCF, 2014	31vs. Wisconsin, 2016
Opponent Total Offense Lows	Penn State Rushing Yardage Lows	3 13 13 13	22	30vs. Boston College, 2014
87 at Rutgers, 2016	16Ohio State, 2014	Opponent Passing Yardage Highs	Penn State Passing Completion Highs	30vs. Maryland, 2015
167Illinois, 2015	38Michigan State, 2014	453vs. USC, 2016	34vs. Boston College, 2014	, ,
194 Maryland, 2014	42Maryland, 2014	344 at Indiana, 2016	32vs. UCF, 2014	Penn State Scoring Lows
221 at Indiana, 2014	48 at Maryland, 2015	295Purdue, 2016	31Ohio State, 2014	6Northwestern, 2014
234Indiana, 2015	50Northwestern, 2014	286vs. Temple, 2016	27at Michigan State, 2015	10Michigan State, 2014
234lowa, 2016	51vs. Wisconsin, 2016	263UMass, 2014	25 at Rutgers, 2014	10 at Temple, 2015
242San Diego St., 2015	54at Michigan, 2014	258Northwestern, 2014	24at Pitt, 2016	10 at Ohio State, 2015
246vs. UCF, 2014	57vs. UCF, 2014	256Michigan, 2015	22 Akron, 2014	10at Michigan, 2016
248Temple, 2014	64 at Rutgers, 2014	251 Rutgers, 2015	22Northwestern, 2014	13 at Rutgers, 2014
256at Michigan, 2014	70Michigan, 2015	248at Michigan State, 2015	22San Diego St., 2015	13at Michigan, 2014
	70at Michigan, 2016	245 Ohio State, 2016	22Indiana, 2015	13 at Indiana, 2014
Penn State First Down Highs			22Illinois, 2015	14at Illinois, 2014
28 Maryland, 2016	Opponent Rushing Yardage Lows	Penn State Passing Yardage Lows	22at Northwestern, 2015	16at Michigan State, 2015
27Akron, 2014	3UMass, 2014	93at Illinois, 2014	22vs. Georgia, 2015	
25vs. Boston College, 2014	24vs. UCF, 2014	103at Temple, 2015	22vs. Wisconsin, 2016	Opponent Scoring Lows
25 at Rutgers, 2016	30lowa, 2016	112Temple, 2014	One and Province Completion High	0Illinois, 2015
24vs. UCF, 2014	33Maryland, 2014	120at Ohio State, 2015	Opponent Passing Completion Highs	0at Rutgers, 2016
24Purdue, 2016 24lowa, 2016	37lllinois, 2015 38vs. Temple, 2016	121at Michigan, 2016 128Buffalo, 2015	36Purdue, 2016 33vs. USC, 2016	3Rutgers, 2015 3Akron, 2014
23UMass, 2014	39at Rutgers, 2016	137Michigan, 2015	28Ohio State, 2016	7UMass, 2014
23Illinois, 2015	43Rutgers, 2015	141Rutgers, 2015	27 Rutgers, 2015	7 at Indiana, 2014
23vs. USC, 2016	46Purdue, 2016	152 Maryland, 2016	26at Illinois, 2014	7Indiana, 2014
23	61Temple, 2014	154Ohio State, 2016	25Michigan, 2015	10at Rutgers, 2014
Opponent First Down Highs			25Temple, 2016	12Michigan State, 2016
33vs. USC, 2016	Penn State Rushing Attempts Highs	Opponent Passing Yardage Lows	25Michigan State, 2016	13Temple, 2014
31Minnesota, 2016	62 Maryland, 2016	32Army, 2015	24Akron, 2014	13 Kent State, 2016
26Michigan State, 2016	52lowa, 2016	48 at Rutgers, 2016	24Buffalo, 2015	· · · · · · · · · · · · · · · · · · ·
25 at Ohio State, 2015	49 at Rutgers, 2016	68 at Indiana, 2014	24Minnesota, 2016	
			24 at Indiana, 2016	
25at Michigan, 2016	47Temple, 2014	74 Ohio State, 2014		
		74 Ohio State, 2014 91at Pitt, 2016	· · · · · · · · · · · · · · · · · · ·	
25at Michigan, 2016	47Temple, 2014		Penn State Passing Completion Lows	
25at Michigan, 2016 24at Michigan State, 2015	47Temple, 2014 47at Illinois, 2014	91at Pitt, 2016	Penn State Passing Completion Lows 7 at Ohio State, 2015	
25        at Michigan, 2016           24        at Michigan State, 2015           22        at Northwestern, 2015           22        vs. Wisconsin, 2016           21        vs. Maryland, 2015	47Temple, 2014 47at Illinois, 2014 45UMass, 2014 45at Indiana, 2016 41Maryland, 2014	91at Pitt, 2016 97vs. Boston College, 2014 100Maryland, 2016 114at Ohio State, 2015	Penn State Passing Completion Lows           7at Ohio State, 2015           8at Illinois, 2014	
25    at Michigan, 2016       24    at Michigan State, 2015       22    at Northwestern, 2015       22    vs. Wisconsin, 2016       21    vs. Maryland, 2015       20    Rutgers, 2015	47         Temple, 2014           47         at Illinois, 2014           45         UMass, 2014           45         at Indiana, 2016           41         Maryland, 2014           41         Rutgers, 2015	91	Penn State Passing Completion Lows           7	
25    at Michigan, 2016       24    at Michigan State, 2015       22    at Northwestern, 2015       22    vs. Wisconsin, 2016       21    vs. Maryland, 2015       20    Rutgers, 2015       20    Purdue, 2016	47Temple, 2014 47at Illinois, 2014 45UMass, 2014 45at Indiana, 2016 41Maryland, 2014	91at Pitt, 2016 97vs. Boston College, 2014 100Maryland, 2016 114at Ohio State, 2015	Renn State Passing Completion Lows           7         at Ohio State, 2015           8         at Illinois, 2014           8         Ohio State, 2016           10         Rutgers, 2015	
25    at Michigan, 2016       24    at Michigan State, 2015       22    at Northwestern, 2015       22    vs. Wisconsin, 2016       21    vs. Maryland, 2015       20    Rutgers, 2015	47         Temple, 2014           47         at Illinois, 2014           45         UMass, 2014           45         at Indiana, 2016           41         Maryland, 2014           41         Rutgers, 2015           40         at Ohio State, 2015	91at Pitt, 2016 97vs. Boston College, 2014 100Maryland, 2016 114at Ohio State, 2015 129Kent State, 2016 130Illinois, 2015	Renn State Passing Completion Lows           7	
25    at Michigan, 2016       24    at Michigan State, 2015       22    at Michigan State, 2015       22    vs. Wisconsin, 2016       21    vs. Maryland, 2015       20    Rutgers, 2015       20    Purdue, 2016       20    at Indiana, 2016	47. Temple, 2014 47. at Illinois, 2014 45. UMass, 2014 45. at Indiana, 2016 41. Maryland, 2014 41. Rutgers, 2015 40. at Ohio State, 2015  Opponent Rushing Attempts Highs	91	Renn State Passing Completion Lows           7	
25at Michigan, 2016 24at Michigan State, 2015 22at Northwestern, 2015 22vs. Wisconsin, 2016 21vs. Maryland, 2015 20Rutgers, 2015 20Purdue, 2016 20at Indiana, 2016  Penn State First Down Lows	47	91	Penn State Passing Completion Lows 7	
25at Michigan, 2016 24at Michigan State, 2015 22at Northwestern, 2015 22st. Wisconsin, 2016 21st. Wisconsin, 2016 20	47	91	Penn State Passing Completion Lows 7	
25at Michigan, 2016 24at Michigan State, 2015 22at Northwestern, 2015 22vs. Wisconsin, 2016 21vs. Maryland, 2015 20	47	91	Renn State Passing Completion Lows           7         at Ohio State, 2015           8         at Illinois, 2014           8         Ohio State, 2016           10         Rutgers, 2015           10         Army, 2015           10         Maryland, 2016           11         at Temple, 2015           11         lowa, 2016           12         at Indiana, 2014	
25at Michigan, 2016 24at Michigan State, 2015 22at Northwestern, 2015 22vs. Wisconsin, 2016 21vs. Maryland, 2015 20	47	91	Penn State Passing Completion Lows 7	
25at Michigan, 2016 24at Michigan State, 2015 22at Northwestern, 2015 22vs. Wisconsin, 2016 21vs. Maryland, 2015 20	47	91	Renn State Passing Completion Lows           7         at Ohio State, 2015           8         at Illinois, 2014           8         Ohio State, 2016           10         Rutgers, 2015           10         Army, 2015           10         Maryland, 2016           11         at Temple, 2015           11         lowa, 2016           12         at Indiana, 2014	

48.....Minnesota, 2016

47.....at Northwestern, 2015

46.....vs. Boston College, 2014

14.....Michigan, 2015

15..... at Indiana, 2014

15.....at Illinois, 2014

15......Buffalo, 2015

## **COACHING HONORS**

2016 Sporting News National Coach of the Year Woody Hayes National Coach of the Year Maxwell Club Tri-State Coach of the Year College Sports Madness National Coach of the Year Eddie Robinson Coach of the Year Finalist Paul "Bear" Bryant Coach of the Year Finalist Associated Press Coach of the Year Finalist George Munger College Coach of the Year Semifinalist Big Ten Dave McClain Coach of the Year (media vote) Associated Press Big Ten Coach of the Year Athlon Sports Big Ten Coach of the Year ECAC Division I FBS Coach of the Year The Dodd Trophy Coach of the Week. (Oct. 24) 2012 Paul "Bear" Bryant Coach of the Year Finalist

## **ALL-AMERICANS** AS A HEAD COACH

2016	Saquon Barkley3rd Team	2013	Jordan Matthews 1st Team
2015	Carl Nassib 1st Team (Consensus)	2012	Jordan Matthews 3rd Team
2014	Mike Hull 2nd Team	2011	Casey Hayward 2nd Team

## **AWARD WINNERS** AS A HEAD COACH

2016	Saquon Barkley Graham-George Big Ten Offensive Player of the Year Saquon Barkley Ameche-Dayne Big Ten Running Back of the Year Saquon Barkley Chicago Tribune Silver Football Award Tyler Davis Vlade Award
2015	Carl Nassib.       Rotary Lombardi Award         Carl Nassib.       Ted Hendricks Award         Carl Nassib.       Lott IMPACT Award         Carl Nassib.       CBS Sports National Defensive Player of the Year         Carl Nassib.       Nagurski-Woodson Big Ten Defensive Player of the Year         Ben Kline.       Allstate AFCA Good Works Teams
2014	Mike Hull Butkus-Fitzgerald Big Ten Linebacker of the Year

## **ALL-CONFERENCE SELECTIONS AS A HEAD COACH**

2016	Saquon Barkley 1st Team Tyler Davis 1st Team Trace McSorley 2nd Team Garrett Sickels 2nd Team Mike Gesicki 2nd Team Evan Schwan 3rd Team Jason Cabinda 3rd Team Marcus Allen 3rd Team Chris Godwin 3rd Team Brandon Bell HM Parker Cothren HM	2014	Mike Hull
2015	Brian Gaia	2013	Kenny Ladler
2013	Saquon Barkley 2nd Team Chris Godwin 2nd Team Austin Johnson 2nd Team Anthony Zettel 3rd Team	2012	Jordan Matthews 1st Team Richard Kent 2nd Team Zac Stacy
	Marcus Allen	2011	Tim Fugger 2nd Team Casey Hayward 2nd Team Zac Stacy 2nd Team  HM - honorable mention

## **BOWL GAMES AS A COACH**

ı	Dovet dill 120 110 11 00110	••		
	As a Head Coach:			
	2017 Rose Bowl	. Penn State	. L	52-49
	2016 TaxSlayer Bowl	. Penn State	. L	24-17
	2014 Pinstripe Bowl	. Penn State	.W	31-30 (OT)
	2014 BBVA Compass Bowl	. Vanderbilt	.W	41-24
	2012 Music City Bowl	. Vanderbilt	.W	38-24
	2011 Liberty Bowl	. Vanderbilt	. L	31-24
	As an Assistant Coach:			
	2010 Military Bowl	. Maryland	.W	51-20
	2008 Humanitarian Bowl	. Maryland	.W	42-35
	2006 Texas Bowl	. Kansas State	. L	37-10
	2002 Orange Bowl	. Maryland	. L	56-23
	2002 Peach Bowl	. Maryland	.W	30-3
	2004 Gator Bowl	. Maryland	.W	41-7

## NFL DRAFT PICKS

2009

2007

NLLI	JUAL I LICKO			
<b>As a He</b> 2017	Chris Godwin	3	84	Houston Texans Tampa Bay Buccaneers Arizona Cardinal
2016	Christian Hackenberg Carl Nassib	2 6	51 65 202 204	Tennessee TitansNew York JetsCleveland BrownsDetroit LionsMiami DolphinsMinnesota Vikings
2015	Adrian Amos	5	142	Tampa Bay Buccaneers Chicago Bears Pittsburgh Steelers
2014	Wesley Johnson	5	173	Philadelphia Eagles Pittsburgh Steelers Houston Texans
2013	•			St. Louis Rams Seattle Seahawks
2012	, ,			Green Bay PackersIndianapolis Colts
<b>As an A</b> 2010	Assistant Coach: Bruce Campbell	4	106	Oakland Raiders

Darrius Heyward-Bey...... 1................ Oakland Raiders

 Jaimie Thomas
 7
 236
 Indianapolis Colts

 Dan Gronkowski
 7
 255
 Detroit Lions



## ASSOCIATE HEAD COACH/DEFENSIVE COORDINATOR/LINEBACKERS COACH

# **BRENT PRY**

@CoachPry\_LBU

## THE PRY FILE

## **COACHING EXPERIENCE**

## PENN STATE (2014-)

- Associate Head Coach/Defensive Coordinator/Linebackers (2016-)
- Assistant Head Coach/Co-Defensive Coordinator/Linebackers (2014-15)

## **VANDERBILT (2011-13)**

- Assistant Head Coach/Co-Defensive Coordinator/Linebackers (2013)
- Co-Defensive Coordinator/Linebackers (2011-12)

## **GEORGIA SOUTHERN (2010)**

Defensive Coordinator/Safeties

## **MEMPHIS (2007-09)**

• Defensive Line

#### **LOUISIANA-LAFAYETTE (2002-06)**

- AssistantHeadCoach/DefensiveCoordinator/ Linebackers (2004-06)
- Defensive Coordinator/Linebackers (2002-03)

## WESTERN CAROLINA (1998-2001)

- Defensive Backs/Special Teams (2000-01)
- Defensive Line (1998-99)

#### VIRGINIA TECH (1995-97)

· Graduate Assistant/Defensive Line

## EAST STROUDSBURG (1993-94)

• Outside Linebackers/Defensive Backs

## **BUFFALO (1992)**

• Undergraduate Assistant Coach

## PERSONAL

Years at Penn State: Fourth

Hometown: Altoona, Pennsylvania

**Education:** University of Buffalo, 1993 B.A. History

Family:

Wife: Amy

Son: Colby; Daughters: Madeline, Catherine

## **BOWL GAMES AS A COACH**

2017 Rose Bowl	Penn State
2016 TaxSlayer Bowl	Penn State
2014 Pinstripe Bowl	Penn State
2014 BBVA Compass Bowl	Vanderbilt
2012 Music City Bowl	Vanderbilt
2011 Liberty Bowl	Vanderbilt
2007 New Orleans Bowl	Memphis
2008 St. Petersburg Bowl	Memphis
1998 Gator Bowl	Virginia Tech
1996 Orange Bowl	Virginia Tech
1995 Sugar Bowl	Virginia Tech

## COACHING ACCOMPLISHMENTS

- A native of Altoona, Pa., Brent Pry's coaching career has spanned 26
  years and began during James Franklin's final two seasons as an All-PSAC
  quarterback at East Stroudsburg University.
- Pry has helped each program he's coached to success, including 11 bowl appearances, with Top 25 finishes in total defense in six of his last seven seasons (two at Penn State; three at Vanderbilt; 1 at Georgia Southern).
- He has played an instrumental role in working with Top 10 defenses at Penn State, Vanderbilt, Virginia Tech, Georgia Southern and Western Carolina.
- Pry was promoted to associate head coach and defensive coordinator at Penn State Jan. 10, 2016.
- In his first season as defensive coordinator, Pry helped the Nittany Lions
  to the 2016 Big Ten Championship by guiding a defense that finished
  37th in FBS total defense (367.9), seventh in tackles for loss (8.1) and
  19th in sacks (2.86) despite a significant number of injuries to the
  linebacking corps.
- As co-defensive coordinator for Penn State, Pry helped direct a unit that had back-to-back Top 15 finishes in total defense. In 2015, the Nittany Lions finished 14th, giving up 324.5 yards per game. Under Pry's tutelage in 2014, the Penn State defense finished second in FBS in total defense, allowing just 278.7 yards per game, improving 46 spots from the 2013 season when the Lions finished 48th while giving up 381.3 yards per game.
- In 2014, Pry was a finalist for Football Scoop's Linebackers Coach of the Year to continue the "Linebacker U" tradition.
- Mike Hull earned the Big Ten Butkus-Fitzgerald Linebacker of the Year award and eight All-America honors in 2014. Hull led the Big Ten with 140 tackles, tied for fourth in school season history.
- Pry tutored the Vanderbilt linebackers and was co-defensive coordinator from 2011-13. The linebackers led the team in tackles for loss during each of Pry's three seasons and he helped Chris Marve earn All-SEC honors in 2011.
- While at Georgia Southern in 2010, his defensive unit helped the Eagles to a win over No. 1 Appalachian State and an appearance in the NCAA FCS semifinals.
- A member of the Memphis staff from 2007-09, Pry's defensive line corps helped the Tigers to back-to-back bowl appearances.
- He also coached at Louisiana-Lafayette (2002-06), boosting the Ragin'
  Cajuns to their first Sun Belt Conference championship, Western Carolina
  (1998-2001) and Virginia Tech (1995-97), helping the Hokies to three
  bowl games as a graduate assistant, including a win in the 1995 Sugar
  Bowl.
- Pry coached the East Stroudsburg outside linebackers and defensive backs in 1993-94. Pry's father, Jim, has been a college football coach for 40 years and was Franklin's offensive coordinator at East Stroudsburg.





## PRY BY THE NUMBERS

**26** Years of Collegiate Coaching Experience

**10** Years at a Power Five Program

**11** Bowls Games Coached

14 NFL Players Coached

**2** Super Bowl Champions Coached

## PROMINENT PLAYERS COACHED

- Mike Hull (Penn State) Miami Dolphins; 2014 Big Ten Linebacker of the Year
- · Zach Cunningham (Vanderbilt) Houston Texans; 2017 NFL Draft second round pick
- Brandon Bell (Penn State) Cincinnati Bengals
- Clinton McDonald (Memphis) Tampa Bay Buccaneers; Super Bowl XLVIII Champion
- Dontari Poe (Memphis) Atlanta Falcons; Kansas City Chiefs (2012-16);
   2012 NFL Draft first round pick
- Charles Tillman (Louisiana-Lafayette) NFL (2003-15); Two-time Pro Bowler
- Ike Taylor (Louisiana-Lafayette) Two-time Super Bowl Champion; Pittsburgh Steelers (2003-14)
- Chris Marve (Vanderbilt) Three-time All-SEC
- C.C. Brown (Louisana-Lafayette) NFL (2005-11); Two-Time All-Sun Belt
- Michael Adams (Louisana-Lafayette) NFL (2007-14)
- Antwain Spann (Louisana-Lafayette) NFL (2005-09)
- Darius Eubanks (Georgia Southern) NFL (2013-15)
- Brent Russell (Georgia Southern) 2010 Consensus All-American
- Lavelle Westbrooks (Georgia Southern) 2014 NFL Draft seventh round pick
- Laron Scott (Georgia Southern) NFL (2012-13); CFL (2014)

## ACCOMPLISHMENTS AS A PLAYER

Lettered as a defensive back at the University of Buffalo, before suffering
a career-ending injury, which launched his coaching career as an
undergraduate student in 1992.

## OFFENSIVE COORDINATOR/OUARTERBACKS COACH

# **JOE MOORHEAD**

@BallCoachJoeMo

## COACHING ACCOMPLISHMENTS

- In his 20th year in college coaching, Joe Moorhead is in his second season
  as offensive coordinator and quarterbacks coach after spending four
  seasons as the head coach of the Fordham Rams.
- Moorhead was named the 2016 National Offensive Coordinator of the Year by 247Sports.
- Moorhead's offensive juggernaut, which broke the Penn State record for total offense (6,056) and passing yards (3,650) and tied the school record for points scored (526), helped the Nittany Lions to the 2016 Big Ten Championship.
- Penn State improved its scoring average by 14.4 points from 2015 to 2016, which ranked fourth in FBS and second among Autonomy 5 schools.
- The Nittany Lions scored 30 or more points in 11 games in 2016, which was the most since the 1994 squad did it in all 12 contests.
- Offensive general Trace McSorley threw for a school-record 29 touchdown passes en route to earning All-Big Ten second team honors, Big Ten Championship Game MVP and Maxwell Club Tri-State Player of the Year.
- After inheriting a program that went 1-10, Moorhead steadily built Fordham into a Football Championship Subdivision (FCS) playoff regular, along the way, leading the Rams to their best season in program history in 2013 and the Patriot League title in 2014.
- Moorhead earned a 38-13 record as the Rams' head coach with three consecutive berths in the FCS playoffs.
- During his tenure, Moorhead produced the highest ranking in program history (No. 5 in 2013), highest final ranking in program history (No. 9 in 2013 and 2014), the first two wins over FBS schools in program history and the first two wins over Top 10 opponents in school history.
- Moorhead guided the 2014 Jerry Rice Award for the NCAA FCS Rookie of the Year, three consecutive Patriot League Offensive Players of the Year, 11 All-Americans, five CoSIDA Academic All-Americans and 55 All-Patriot League performers (37 first team, 18 second team) while with the Rams.
- Under Moorhead, the Rams were consistently one of the top offensive teams in FCS. The Moorhead-led offense set 16 school records (individual and team) in 2013 and 2014.
- In 2014, Moorhead led the Rams to their first Patriot League title since 2007 with a perfect 6-0 mark in league play and an 11-3 record overall.
- In one of the most impressive seasons in school history, Moorhead guided the Rams to a 12-2 record in 2013, which included the program's first win over an FBS opponent (Temple) and the school's first two wins over Top 10 opponents (Villanova, Lehigh).
- For his efforts, Moorhead was named the 2013 AFCA Regional Co-Coach of the Year and Patriot League Coach of the Year. He was also a finalist for the Eddie Robinson Award and the Liberty Mutual Coach of the Year.
- Before returning to take the helm at his alma mater, Moorhead spent three seasons at Connecticut, including two as the offensive coordinator. He helped lead the Huskies to 2010 Big East Championship and a berth in the 2011 Fiesta Bowl.
- Additionally, Moorhead was at Akron for five seasons, Georgetown for four seasons and a pair of seasons as a graduate assistant at Pitt.





## MOORHEAD BY THE NUMBERS

**19** Years of Collegiate Coaching Experience

4 Years as a Head Coach

**31** Penn State Offensive School Records Set in 2016

**16** Offensive School Records Set at Fordham

15 All-Americans Coached

**55** All-Patriot League Players Coached

## PROMINENT PLAYERS COACHED

- Domenik Hixon (Akron) NFL (2006-13); 2006 NFL Draft fourth round pick
- Andy Allenman (Akron) NFL (2007-10); 2007 NFL Draft third round pick
- Jordan Todman (Connecticut) NFL (2011-16); All-American; 2011 NFL Draft sixth round pick;
- Marcus Easley (Connecticut) NFL (2010-16); 2010 NFL Draft fourth round pick
- Ryan Griffin (Connecticut) Tampa Bay Buccaneers; 2013 NFL Draft sixth round pick
- Greg Wilson (Fordham) CFL's Calgary Stampeders; NFL (2014)
- Michael Nebrich (Fordham) Two-time Patriot League Offensive POY; Two-time All-American
- Dan Light (Fordham) Two-time All-American; NFL (2014)
- Chase Edmonds (Fordham) 2014 Jerry Rice Award winner (top FCS rookie);
   2015 Patriot Offensive POY; Three-time Consensus All-American
- Tebucky Jones Jr. (Fordham) NFL (2015); Two-time All-American

## ACCOMPLISHMENTS AS A PLAYER

- As a collegiate player at Fordham, Moorhead was a three-year starting quarterback and team captain as a senior.
- He was a second-team All-Patriot League selection in 1995 after finishing 13th in FCS in total offense.
- Was inducted into the Fordham Athletic Hall of Fame as part of the 2017 class.

## THE MOORHEAD FILE

## **COACHING EXPERIENCE**

## PENN STATE (2016-)

Offensive Coordinator/Quarterbacks

#### FORDHAM (2012-15)

Head Coach

## **CONNECTICUT (2009-11)**

- Offensive Coordinator/Quarterbacks (2011)
- Quarterbacks (2009-10)

## **AKRON (2004-08)**

- Offensive Coordinator/Quarterbacks (2006-08)
- Assistant Head Coach/Pass Game & Recruiting Coordinator/Wide Receivers (2005)
- Wide Receivers/Recruiting Coordinator/ Punt Return (2004)

## **GEORGETOWN (2000-03)**

- Offensive Coordinator/Quarterbacks (2003)
- Pass Game Coordinator/Quarterbacks (2002)
- Quarterbacks (2001)
- Running Backs (2000)

## PITTSBURGH (1998-99)

- Graduate Assistant/Defense (1999)
- Graduate Assistant/Recruiting (1998)

## **PERSONAL**

Years at Penn State: Second

Hometown: Pittsburgh, Pennsylvania

**Education:** Fordham University, 1996 B.A. English

## Family:

Wife: Jennifer

Daughter: Kyra; Sons: Mason, Donovan

# BOWL/PLAYOFF GAMES AS A COACH

Penn State
Fordham
Fordham
Fordham
Connecticut
Connecticut
Akron



## SPECIAL TEAMS COORDINATOR/RUNNING BACKS COACH

# **CHARLES HUFF**

@CoachHuff

## THE HUFF FILE

## **COACHING EXPERIENCE**

## **PENN STATE (2014-)**

• Special Teams Coordinator/Running Backs

## **WESTERN MICHIGAN (2013)**

• Running Backs

## **BUFFALO BILLS (2012)**

Assistant Running Backs

## VANDERBILT (2011)

· Offensive Quality Control

## **HAMPTON (2010)**

• Offensive Line

## MARYLAND (2009)

Assistant Offensive Line

## **TENNESSEE STATE (2006-08)**

- Special Teams Coordinator/Tight Ends
- Offensive Line

## **PERSONAL**

Years at Penn State: Fourth

Hometown: Denton, Maryland

**Education:** Hampton University, 2005 B.S. in Physical Education

## **BOWL GAMES AS A COACH**

2017 Rose Bowl	Penn State
2016 TaxSlayer Bowl	Penn State
2014 Pinstripe Bowl	Penn State
2011 Liberty Bowl	Vanderbilt

#### COACHING ACCOMPLISHMENTS

- Charles Huff is in his 13th season of coaching and fourth at Penn State as the special teams coordinator and running backs coach.
- Huff was a versatile player and team captain at Hampton University, playing multiple positions on offense, which has greatly assisted him during his college and NFL coaching career.
- In the 2016 Big Ten Championship season, Huff mentored a pair of Penn State record breakers in sophomore running back Saquon Barkley, junior kicker Tyler Davis and true freshman punter Blake Gillikin.
- Barkley broke the Penn State sophomore record for rushing yards (1,496), all-purpose yards (1,972) and points scored (132) on the way to winning Big Ten Graham-George Offensive Player of the Year and Big Ten Ameche-Dayne Running Back of the Year.
- Davis collected All-Big Ten first team honors after tying the Big Ten season record for kicking points (128) and breaking the school record for field goals by a junior (22) and consecutive field goals made (18). Davis also won the Vlade Award for the nation's most accurate kicker, given by the Touchdown Club of Columbus.
- Huff guided freshman punter Blake Gillikin, who was All-Big Ten honorable mention and ESPN.com True Freshman All-America, after averaging 42.8 yards per punt to rank seventh on Penn State's season list.
- In 2015, Huff was instrumental in the breakout season of Barkley. The Freshman All-American broke the Penn State freshman season rushing record with 1,076 yards en route to being named the Big Ten Network's Big Ten Freshman of the Year.
- In 2014, he guided Sam Ficken to All-Big Ten and Lou Groza Award semifinalist accolades, connecting on a Penn State season record 24 field goals (in 29 attempts).
- Huff spent the 2013 season at Western Michigan as the running backs coach and helped the unit nearly double its rushing yards from 2012.
   The Broncos ran for 1,394 yards in 2013 after running for just 735 yards the year before.
- Huff spent the 2012 season with the Buffalo Bills as assistant running backs coach, helping C.J. Spiller to his first career 1,000-yard rushing campaign and first Pro Bowl invitation. The Bills topped 2,000 rushing yards as a team for the first time in 13 seasons and ranked sixth in the NFL with 2,217 yards in 2012.
- Huff was a member of James Franklin's 2011 staff at Vanderbilt as the
  offensive quality control coach and they worked together at Maryland in
  2009, when Huff was the assistant offensive line coach.
- He also worked at Hampton (2010) as the offensive line/running game coordinator.
- Huff was the tight ends/special teams coach at Tennessee State (2007-08), working with NFL first-round draft pick Dominique Rodgers-Cromartie.
- From Denton, Maryland, Huff began his coaching career as the Tennessee State offensive line coach in 2006 and also had duties in football operations in 2007-08.





## **HUFF BY THE NUMBERS**

11 Years of Coaching Experience

**5** Years at a Power Five Program

**8** Penn State Rushing Records Set by Saquon Barkley

4 NFL Draft Picks Coached

**24** Field Goals by Sam Ficken in 2014 (School Record)

## PROMINENT PLAYERS COACHED

- Dominique Rodgers-Cromartie (Tennessee State) New York Giants; 2008 NFL Draft first round pick
- Cecil Newton (Tennessee State) NFL (2009-12); 2006 All-OVC first team
- Kenrick Ellis (Hampton) NFL (2011-15); 2011 NFL Draft third round pick; 2009 All-MEAC first team
- Carey Spear (Vanderbilt) NFL (2014-15); 2012 All-SEC second team
- Sam Ficken (Penn State) 2014 All-Big Ten second team; Lou Groza Award semifinalist
- C.J. Spiller (Buffalo Bills) 1st Pro Bowl appearance; 1,000-yard rushing season

## ACCOMPLISHMENTS AS A PLAYER

- Huff played tight end, fullback, center and guard at Hampton and was a team captain in 2005, helping the Pirates to an unbeaten regular season.
- He lettered all four years at Hampton University, playing center, fullback, guard and tight end.
- Huff helped the Pirates to the Black College National Championship in 2004 and 2005.
- He helped Hampton compile a 10-2 record in 2004, an 11-1 mark in 2005, and appearances in the NCAA I-AA Playoffs both seasons.
- Huff played for legendary head coach Joe Taylor at Hampton University.

#### CO-DEFENSIVE COORDINATOR/SAFETIES COACH

# TIM BANKS

@CoachTimBanks

#### COACHING ACCOMPLISHMENTS

- Banks is in his second season with the Nittany Lions as the co-defensive coordinator and safeties coach after spending four seasons at Illinois.
- In his first season at Penn State, Banks helped the Nittany Lions to the Big Ten Championship by guiding a unit that finished 37th in FBS total defense (367.9), seventh in tackles for loss (8.1) and 19th in sacks (2.86).
- Under Banks' tutelage, junior safety Marcus Allen garnered 2016 All-Big Ten third team honors after leading the team with 110 tackles, including 6.0 tackles for loss, and two fumble recoveries.
- Allen also blocked the field goal attempt that led to Grant Haley's scoopand-score for the game-winning touchdown against No. 2 Ohio State.
- As the co-defensive coordinator and secondary coach at Illinois in 2015, Banks led the Fighting Illini to a 15th-place finish in FBS in passing yards allowed (184.4) and 21st in team passing efficiency defense (112.24).
- He helped the Fighting Illini to the Zaxby's Heart of Dallas Bowl in 2014.
- Three players from the 2012 Illini defense were selected in the 2013 NFL Draft - Akeem Spence (4th round; Tampa Bay Buccaneers), Terry Hawthorne (5th round; Pittsburgh Steelers) and Michael Buchanan (7th round; New England Patriots).
- Prior to his time in Champaign, Banks spent the 2010 and 2011 seasons as the co-defensive coordinator and defensive backs coach at Cincinnati, helping the Bearcats to the 2011 Big East Co-Championship.
- During his tenure, the Bearcats made significant improvement on defense, including finishing sixth in rushing defense the country, ninth in turnover margin and second in sacks in 2011.
- The defensive success helped propel Cincinnati to a win in the 2011 AutoZone Liberty Bowl.
- Banks coached 2011 Big East Co-Defensive Player of the Year and 2012 NFL Draft second round pick Derek Wolfe, as well as first-team All-Big East selections Drew Frey and JK Schaefer.
- Following the 2011 season, he was nominated for the Broyles Award for Assistant Coach of the Year.
- Additionally, Banks spent three seasons as the defensive coordinator at his alma mater, Central Michigan, helping the Chippewas win two Mid-American Conference titles and three bowl appearances.
- Banks spent four seasons at Maryland, serving as the inside linebackers coach from 2003-05 and the defensive backs coach in 2006.
- Under Banks' guidance, linebacker D'Qwell Jackson was a two-time All-Atlantic Coast Conference first team selection (2004-05), ACC Defensive Player of the Year (2005) and a Bednarik Award finalist (2005).
- Banks and Franklin worked together for two seasons (2003-04) at Maryland when Franklin was the wide receivers coach and Banks was the inside linebackers coach.
- Banks has also made coaching stops at Memphis as the defensive backs coach (2002) and outside linebackers coach (2001), Bowling Green as the defensive backs coach (2000) and running backs coach (1999), Ferris State as the defensive backs coach (1997-98) and Bowling Green as a graduate assistant (1996).





## **BANKS BY THE NUMBERS**

**22** Years of Collegiate Coaching Experience

11 Years at a Power Five/BCS Program

**8** Bowls Games Coached

**10** Years as a Defensive Coordinator

10 NFL Draft Picks Coached

#### PROMINENT PLAYERS COACHED

- Clayton Fejedelem (Illinois) Cincinnati Bengals; 2016 NFL Draft seventh round pick; Led Big Ten in tackles in 2015; All-Big Ten second team
- JiHad Ward (Illinois) Oakland Raiders; 2016 NFL Draft second round pick
- Akeem Spence (Illinois) Detroit Lions; 2013 NFL Draft fourth round pick
- Mike Buchanan (Illinois) 2013 NFL Draft seventh round pick; NFL (2013-15); Two-time All-Big Ten
- Derek Wolfe (Cincinnati) Denver Broncos; All-American; Super Bowl 50 Champion;
   2012 NFL Draft second round pick; Co-Big East Defensive Player of the Year
- John Hughes (Cincinnati) NFL (2012-16); 2012 NFL Draft third round pick
- J.K. Schaffer (Cincinnati) NFL (2012-14); Two-time All-Big East; 2011 Big East Football Scholar-Athlete of the Year
- · Jahleel Addae (CMU) Los Angeles Chargers; Three-time All-MAC
- Frank Zombo (CMU) Kansas City Chiefs; Second in CMU history with 25.5 sacks
- Nick Bellore (CMU) Detroit Lions; Three-time All-MAC first team
- Josh Wilson (Maryland) NFL (2007-15); 2007 NFL Draft second round pick;
- D'Qwell Jackson (Maryland) NFL (2006-16); 2014 NFL Pro Bowl; 2006 NFL Draft second round nick
- Erin Henderson (Maryland) NFL (2008-16); Two-time All-ACC

#### ACCOMPLISHMENTS AS A PLAYER

- Banks was a four-year letterwinner at Central Michigan.
- A cornerback, he was a two-time All-MAC second team selection (1993-94) and was a co-captain on the Chippewas' 1994 MAC Championship team.
- He led CMU in tackles in 1993 with 105 stops.

## THE BANKS FILE

#### **COACHING EXPERIENCE**

#### **PENN STATE (2016-)**

• Co-Defensive Coordinator/Safeties

#### **ILLINOIS (2012-15)**

Defensive Coordinator/Secondary

#### **CINCINNATI (2010-11)**

Co-Defensive Coordinator/Defensive Backs

#### **CENTRAL MICHIGAN (2007-09)**

Defensive Coordinator

#### **MARYLAND (2003-06)**

- Defensive Backs (2006)
- Inside Linebackers (2003-05)

#### **MEMPHIS (2001-02)**

- Defensive Backs (2002)
- Outside Linebackers (2001)

#### **BOWLING GREEN (1999-2000)**

- Defensive Backs (2000)
- Running Backs (1999)

#### **FERRIS STATE (1997-98)**

• Defensive Backs

#### **BOWLING GREEN (1996)**

• Graduate Assistant

#### **PERSONAL**

Years at Penn State: Second

Hometown: Detroit, Michigan

**Education:** Central Michigan University, 1995 B.A. Industrial Management

Family:

Wife: Robin

#### **BOWL GAMES AS A COACH**

2017 Rose Bowl	Penn State
2014 Zaxby's Heart of Dallas	s BowlIllinois
2011 Liberty Bowl	Cincinnat
2010 GMAC Bowl	Cincinnat
2008 Motor City Bowl	Central Michigar
2007 Motor City Bowl	Central Michigar
2006 Champs Sports Bowl.	Maryland
2004 Gator Bowl	Marvland



#### OFFENSIVE RECRUITING COORD./ASSISTANT SPECIAL TEAMS COORD./WIDE RECEIVERS COACH

# **JOSH GATTIS**

@Coach\_Gattis

## THE GATTIS FILE

#### **COACHING EXPERIENCE**

#### PENN STATE (2014-)

Offensive Recruiting Coordinator/Wide Receivers

#### VANDERBILT (2012-13)

 Offensive Recruiting Coordinator/ Wide Receivers

#### **WESTERN MICHIGAN (2011)**

Wide Receivers

#### **NORTH CAROLINA (2010)**

Offensive Graduate Assistant/Wide Receivers

#### **PERSONAL**

Years at Penn State: Fourth

Hometown: Durham, North Carolina

**Education:** Wake Forest University, 2006 B.S. in Sociology

#### Family:

Wife: Tessa Son: Jace; Daughter: Reece (due in Sept.)

#### **BOWL GAMES AS A COACH**

2017 Rose Bowl	Penn State
2016 TaxSlayer Bowl	Penn State
2014 Pinstripe Bowl	Penn State
2014 BBVA Compass Bowl	Vanderbilt
2012 Music City Bowl	Vanderbilt
2011 Little Caesars Pizza Bowl '	Western Michigan
2010 Music City Bowl	North Carolina

#### COACHING ACCOMPLISHMENTS

- Josh Gattis is in his fourth season as Penn State's offensive recruiting coordinator and wide receivers coach. He also works closely with Charles Huff as assistant special teams coordinator.
- He is entering his eighth season in the coaching ranks and is in his sixth year as a member of James Franklin's staff.
- In his role as the offensive recruiting coordinator, Gattis has helped the Nittany Lions secure four consecutive Top 25 classes, including Top 15 classes in two of the last three seasons.
- Gattis' receivers were an impressive group that helped the Nittany Lions claim the 2016 Big Ten Championship, led by junior Chris Godwin, who claimed All-Big Ten accolades for the second-straight season with an appearance on the third team in 2016.
- Godwin broke the Penn State junior record and was second on the program's season charts with 11 touchdowns catches. He also finished sixth in Penn State history with 982 receiving yards in his junior season.
- He finished his career ranked fourth on Penn State's receiving yardage chart (2,404) and touchdowns (18), as well as sixth in receptions (153).
- Gattis guided a strong group of wideouts in 2015 with Godwin (second team) and DaeSean Hamilton (honorable mention) earning All-Big Ten honors.
- Godwin became the third player in Penn State history (Bobby Engram & Allen Robinson) to have 1,000 receiving yards in a season with 69 catches for 1,101 yards.
- Under Gattis' tuteldge, Hamilton has moved into Penn State's career Top 10 in receptions (T-4th; 161 rec.) and receiving yards (10th; 1,985).
- Named the 2015 Scout.com Big Ten Recruiter of the Year, Gattis was instrumental in Penn State signing a Top 15 recruiting class in 2015.
- In 2014, Gattis mentored Hamilton, who led the Big Ten in receptions en route to all-conference accolades, Freshman All-America honors and Big Ten All-Freshman team awards. Hamilton's 82 receptions in 2014 rank second in Penn State season annals.
- Gattis has coached a pair of All-America wideouts.
- He helped Western Michigan's Jordan White earn the All-America honors in 2011 when he led the NCAA with 140 receptions for 1,911 yards. White's totals broke the Western Michigan and Mid-American Conference records and he broke the MAC career receiving yardage record.
- Gattis joined Franklin's staff at Vanderbilt in 2012 and tutored Jordan Matthews to All-America accolades twice. Matthews ended his career as the Southeastern Conference's career leader in receptions (262) and receiving yards (3,759), while also owning the SEC season mark with 107 catches, set in 2013.
- Matthews also is the only player in SEC history to record two seasons of at least 90 catches and the only player with 100-plus receptions in a season.
- Gattis broke into coaching as a graduate assistant at North Carolina (2010) on the offensive staff.





# **GATTIS BY THE NUMBERS**

- **7** Years of Collegiate Coaching Experience
- **2** Conference Career Receiving Record Holders Coached
- **7** Bowls Games Coached (every year as a coach)
- 4 All-America Honors for Wide Receivers Coached
- **8** All-Conference Honors for Wide Receivers Coached
  - 4 NFL Draft Picks as a Wide Receivers Coach

#### PROMINENT PLAYERS COACHED

- $\bullet \quad \text{Chris Godwin (Penn State)} \textit{Tampa Bay Buccaneers; 2017 NFL Draft third round pick}$
- Jordan White (Western Michigan) 2012 NFL Draft seventh round choice; 2011 Consensus All-American
- Jordan Matthews (Vanderbilt) Philadelphia Eagles; 2014 NFL Draft second round pick; Two-time All-American
- Greg Little (North Carolina) NFL (2011-16); 2011 NFL Draft second round pick
- Chleb Ravenell (Western Michigan) All-MAC third team
- Dwight Jones (North Carolina) NFL (2012-14); All-ACC second team
- Johnathan Krause (Vanderbilt) Tennessee Titans; Super Bowl XLIX Champion

#### ACCOMPLISHMENTS AS A PLAYER

- Gattis was a three-year starter and two-time All-ACC safety. He earned All-ACC first team honors in 2006 and second team accolades in 2005.
- As a senior in 2006, helped the Demon Deacons to an 11-3 record, the ACC Championship and a berth in the 2007 Orange Bowl. The ACC title was Wake's second in program history (1970).
- Gattis grabbed 12 career interceptions and forced six fumbles for the Demon Deacons.
- He played in the 2007 Senior Bowl.
- Gattis was a fifth-round selection by the Jacksonville Jaguars in the 2007 NFL Draft and played with the Chicago Bears (2007-08).

OFFENSIVE LINE COACH

# **MATT LIMEGROVER**

@CLimegrover

#### COACHING ACCOMPLISHMENTS

- Matt Limegrover is in for his second season as offensive line coach for the Nittany Lions and has 26 years of collegiate coaching experience.
- Limegrover's offensive line battled injuries, but was the cornerstone for Penn State's record-breaking offense and 2016 Big Ten Championship run.
- In 2016, the Nittany Lions broke the Penn State record for total offense (6,056) and passing yards (3,650) and tied the school record for points scored (526).
- Senior center Brian Gaia claimed All-Big Ten honorable mention laurels, while redshirt-freshman lineman Ryan Bates was named to the USA Today and FWAA Freshman All-America teams.
- Limegrover spent five seasons at Minnesota as the offensive coordinator and offensive line coach. He held the title of assistant head coach his last two seasons with the Gophers.
- During Limegrover's tenure, the Golden Gopher offense had steady growth, increasing their scoring average by 10 points from 2011-14.
- He helped Minnesota to three consecutive bowls and eight wins in 2013 and 2014 after a 3-9 mark in 2011.
- In 2014, Minnesota had its first offensive lineman receive All-Big Ten first team honors since 2005 when Zac Epping claimed the recognition.
- Limegrover spent 16 seasons working under former Minnesota head coach Jerry Kill, following him along four stops at Minnesota, Northern Illinois, Southern Illinois and Emporia State.
- Limegrover started his time with Kill as the offensive line coach at Emporia State for two seasons (1999-2000) and then served as the offensive coordinator and offensive line coach under Kill at Southern Illinois (2001-07) and Northern Illinois (2008-10).
- During his tenure at Northern Illinois, Limegrover produced seven All-Mid-American Conference offensive linemen during his time with the Huskies, including two first team selections in 2010.
- Limegrover helped Northern Illinois to three consecutive bowl appearances and the 2010 MAC West title.
- The Huskie line gave up only 15 sacks in 2009. NIU also led the MAC and ranked 19th nationally in rushing with 202.42 yards per game that year.
- At Southern Illinois, Limegrover helped the Salukis win three conference championships and guided an offense that ranked in the Top 10 in scoring in the NCAA for six consecutive seasons (2002-07).
- Limegrover also made coaching stops at Ferris State (1997-98) as the
  offensive line coach and run game coordinator, Northwestern (1995-96)
  as a graduate assistant and his alma mater, the University of Chicago
  (1991-94) serving in a variety of roles, spanning interim head coach,
  offensive coordinator, offensive line coach and tight ends coach.
- Limegrover was part of two Big Ten Championship teams while at Northwestern.





# LIMEGROVER BY THE NUMBERS

**26** Years of Collegiate Coaching Experience

**16** Years as an Offensive Coordinator

**10** Bowl Appearances as a Coach

**6** Straight Seasons Finishing in the FCS Top 10 in Scoring

**3** Big Ten Championships Won

#### PROMINENT PLAYERS COACHED

- Jonah Pirsig (Minnesota) 2015 All-Big Ten
- Tommy Olson (Minnesota) 2014 All-Big Ten; Three-time Academic All-Big Ten
- Caleb Bak (Minnesota) 2013 All-Big Ten
- Zac Epping (Minnesota) Two-time All-Big Ten
- Maxx Williams (Minnesota) Baltimore Ravens; 2015 NFL Draft second round pick; Kwalick-Clark Big Ten Tight End of the Year; All-American
- Scott Wedige (Northern Illinois) NFL (2012-13); All-American; Two-time All-MAC first team selection
- Jason Schepler (Northern Illinois) NFL (2012-13); Academic All-American; All-MAC selection
- Braden Jones (Southern Illinois) NFL (2007-08)
- Elmer McDaniel (Southern Illinois) 2003 All-American; All-Gateway Conference selection
- Will Justice (Southern Illinois) 2006 All-American; Two-time All-Gateway Conference selection
- Darren Marquez (Southern Illinois) NFL (2008); CFL (2009); Gateway Conference All-Newcomer team

#### ACCOMPLISHMENTS AS A PLAYER

- Limegrover played offensive line at the University of Chicago from 1987-90.
- He was an honorable mention All-UAA lineman as a senior.

# THE LIMEGROVER FILE

#### **COACHING EXPERIENCE**

#### **PENN STATE (2016-)**

Offensive Line

#### MINNESOTA (2011-15)

- Assistant Head Coach/Offensive Coordinator/Offensive Line (2014-15)
- Offensive Coordinator/Offensive Line (2011-13)

#### **NORTHERN ILLINOIS (2008-10)**

Offensive Coordinator/Offensive Line

#### SOUTHERN ILLINOIS (2001-07)

Offensive Coordinator/Offensive Line

#### **EMPORIA STATE (1999-2000)**

• Offensive Line

#### **NORTHWESTERN (1995-96)**

Graduate Assistant

#### UNIVERSITY OF CHICAGO (1991-94)

- Interim Head Coach (1994)
- Offensive Coordinator/Offensive Line (1993)
- Offensive Line (1992)
- Tight Ends (1991)

#### PERSONAL

Years at Penn State: Second

Hometown: Pittsburgh, Pennsylvania

Education: University of Chicago, 1994 B.A. Public Policy Studies Northwestern University, 2000

M.A. Liberal Studies

#### Family:

Wife: Ann

Daughter: Emma; Son: T.J.

# BOWL/PLAYOFF GAMES AS A COACH

2016 Rose Bowl	Penn State
2015 Quick Lane Bowl	Minnesota*
2015 Citrus Bowl	Minnesota
2013 Texas Bowl	Minnesota
2012 Meineke Car Care Bowl	Minnesota
2010 Humanitarian Bowl	Northern Illinois*
2009 International Bowl	Northern Illinois
2008 Independence Bowl	Northern Illinois
2007 FCS First, Second, Semifinals	Southern Illinois
2006 First, Second Rounds	Southern Illinois
2005 First, Second Rounds	Southern Illinois
1997 Citrus Bowl	Northwestern
1995 Rose Bowl	Northwestern

\* - did not coach



#### PASSING GAME COORDINATOR/TIGHT ENDS COACH

# **RICKY RAHNE**

@RickyRahne

# THE RAHNE FILE

#### **COACHING EXPERIENCE**

#### PENN STATE (2014-)

- Passing Game Coordinator/Tight Ends (2016-)
- Passing Game Coordinator/Quarterbacks (2014-15)

#### **VANDERBILT (2011-13)**

Quarterbacks

#### KANSAS STATE (2006-10)

- Tight Ends (2009-10)
- Running Backs (2007-08)
- Offensive Graduate Assistant (2006)

#### CORNELL (2005)

Running Backs

#### HOLY CROSS (2004)

Assistant Defensive Line

#### **PERSONAL**

Years at Penn State: Fourth

Hometown: Morrison, Colorado

**Education:** Cornell University, 2002

B.S. in Industrial & Labor Relations

#### Family:

Wife: Jennifer Sons: Ryder, Jake

#### **BOWL GAMES AS A COACH**

2017 Rose BowlPenr	n State
2016 TaxSlayer BowlPeni	ı State
2014 Pinstripe BowlPenr	n State
2014 BBVA Compass BowlVan	derbilt
2012 Music City BowlVan	derbilt
2011 Liberty BowlVan	derbilt
2010 Pinstripe BowlKansa	s State
2006 Texas BowlKansa	s State

#### COACHING ACCOMPLISHMENTS

- Ricky Rahne is in his fourth season as the Nittany Lions' passing game coordinator and second as tight ends coach after spending his first two seasons at Penn State as guarterbacks coach.
- Rahne made a strong impression on James Franklin when they coached together at Kansas State in 2006-07 and he joined the Vanderbilt staff as quarterbacks coach in 2011.
- In 2016, Rahne's tight end corps played an integral role in the Nittany Lions claiming their first Big Ten Championship since 1994.
- Rahne's tight end protege Mike Gesicki collected All-Big Ten second team accolades after setting the Penn State record for receptions (48), receiving yards (679) and touchdown catches (5) by a tight end. The tight end receiving yardage record was set by All-American Ted Kwalick in 1977.
- Rahne worked with Christian Hackenberg, helping him break every major Penn State career passing records.
- Hackenberg is the only 8,000-yard passer in program history and finished his career as Penn State's leader in career 300-yard passing games (9), 200-yard passing games (21), passing yards (8,457), attempts (1,235), completions (693), passing touchdowns (48) and total offense (8,215).
- Rahne's passing attacks helped Vanderbilt wide receivers set SEC records and running backs post a pair of 1,000-yard seasons from 2011-13.
- In 2013, Austyn Carta-Samuels completed a superlative 68.7 percent of his passes (193-of-281), good for third nationally among FBS Autonomy 5 quarterbacks. He entered the Top 10 in Vanderbilt season history with 2,383 yards of total offense, despite missing three games.
- In 2012, Jordan Rodgers posted the fourth-highest passing yardage total in school history and logged the eighth-highest total offense yardage.
- Rahne spent five seasons at Kansas State, serving as the offensive graduate assistant (2006), where he worked with quarterback Josh Freeman, helping him become a first-round NFL draft choice.
- He also served as the Wildcats' running backs (2007-08) and tight ends coach (2009-10) and helped the Wildcats earn two bowl berths.
- A former pupil, tight end Jeron Masturd, spent three seasons with the NFL's Miami Dolphins and Oakland Raiders.
- Masturd was an All-Big 12 first team selection in 2009 and graduated as K-State's all-time leader in receiving yards and receptions by a tight end.
- Rahne also has coached at Cornell, his alma mater, and Holy Cross, where he worked with Sean Spencer.



## RAHNE BY THE NUMBERS

**13** Years of Collegiate Coaching Experience

11 Years at a Power Five Program

**8** Bowls Games Coached

**2** NFL Draft Picks Coached

**16** Passing Records Set While at Cornell

#### PROMINENT PLAYERS COACHED

- Christian Hackenberg (Penn State) New York Jets; 2016 NFL Draft second round pick
- Jeron Mastrud (Kansas State) NFL (2010-13); 2009 All-Big 12 first team
- Luke Siwula (Cornell) Two-time All-Ivy League (2006-07)
- Josh Freeman (Kansas State) NFL (2009-15); 2009 NFL Draft first round pick; Two-time All-American honorable mention
- Jordan Rodgers (Vanderbilt) NFL (2013); CFL (2015)
- James Johnson (Kansas State) NFL (2008-11); 2007 All-Big 12 second team

#### ACCOMPLISHMENTS AS A PLAYER

- Rahne was a three-year starter at quarterback at Cornell University.
- He left as Cornell's all-time leader in completions (678), passing yards (7,710), touchdown passes (54) and total offense (7,994). His records were broken during the 2013 season.
- Rahne earned honorable-mention All-America laurels in 2000 and was a two-time honorable-mention All-lvy League pick.
- He was named Cornell's Pop Warner Team MVP three times and finished his career ranked third on the lvy League all-time passing yardage list.
- Rahne was inducted into the Cornell Athletics Hall of Fame in 2014.



#### ASSISTANT HEAD COACH/DEFENSIVE RECRUITING COORDINATOR/CORNERBACKS COACH

# TERRY M. SMITH

@CoachTerryPSU

#### COACHING ACCOMPLISHMENTS

- A standout wide receiver at Penn State, Terry M. Smith is in his fourth season as the Nittany Lions' defensive recruiting coordinator and cornerbacks coach.
- Smith added the title of assistant head coach following the 2015 season.
- From Aliquippa, Pa., Smith returned to his alma mater in 2014 after successful high school and college coaching stops and playing professional football.
- In his role as the defensive recruiting coordinator, Smith has helped the Nittany Lions secure four consecutive Top 25 classes, including Top 15 classes in two of the last three seasons.
- The cornerbacks made several key plays to help the Nittany Lions to the 2016 Big Ten Championships. Grant Haley scooped up the blocked field goal attempt and returned it 60 yards for the game-winning touchdown in the upset win over No. 2 Ohio State. Haley made the game-sealing tackle on fourth-and-1 on Wisconsin's final drive of the Big Ten Championship Game.
- Under Smith's guidance, sophomore John Reid earned All-Big Ten honorable mention accolades after leading the Nittany Lions with 10 passes defended.
- The cornerback room was also successful in the classroom in 2016 as Haley earning CoSIDA Academic All-District accolades. Haley and Garrett Taylor also garnered Academic All-Big Ten honors.
- Smith's second season saw the secondary rank eighth in the FBS in passing yards allowed (173.5).
- Cornerbacks Trevor Williams and Grant Haley each earned honorablemention All-Big Ten accolades in 2015.
- In his first year back at Penn State, he helped develop a secondary that boosted the Nittany Lions to second nationally in pass efficiency defense.
- Smith was the wide receivers coach at Temple in 2013 and helped the Owls' passing game reach new heights.
- Temple set a school record for passing yards (2,996) and tied the school standard with 23 receiving touchdowns in 2013, with future New York Jet Robby Anderson gaining a school game-record 249 yards.
- A standout player at Gateway High School near Pittsburgh, Smith was a highly successful head coach at his alma mater from 2002-12, compiling a record of 101-30 and posting four WPIAL AAAA runner-up finishes.
- He has mentored six NFL players, including former Nittany Lions Trevor Williams, Jordan Lucas, Justin King and Lydell Sargeant.
- Smith coached in three U.S. Army All-America and Semper Fidelis All-America games.
- Smith also coached at Duquesne University (four years) and Hempfield (Pa.) High School after completing his playing career, which spanned the National Football League, Arena Football League and Canadian Football League.





# **SMITH BY THE NUMBERS**

**21** Years of Coaching Experience

**101** Wins as Head Coach at Gateway High School

No. 8 Ranking in NCAA in Passing Yards Allowed in 2015

8 NFL Players Coached

No. 13 Rank in PSU history in career receiving yards

#### PROMINENT PLAYERS COACHED

- Jordan Lucas (Penn State) Miami Dolphins; 2016 NFL Draft sixth round pick
- Trevor Williams (Penn State) Los Angeles Chargers
- Robby Anderson (Temple) New York Jets
- Nate Hairston (Temple) Indianapolis Colts; 2017 NFL Draft fifth round pick
- Justin King (Gateway) NFL (2008-13); 2008 NFL Draft fourth round pick
- Lydell Sargeant (Gateway) NFL (2009)
- Mortty Ivy (Gateway) Saskatchewan Roughriders; NFL (2009-12)
- Dayonne Nunley (Gateway) Three-time All-MAC (2011-13)
- Dorian Bell (Gateway) 2012 All-American third-team
- Delbert Tyler (Gateway) Two-time All-MEAC (2012-13)
- Montae Nicholson (Gateway) Washington Redskins; 2017 NFL Draft fourth round pick

#### ACCOMPLISHMENTS AS A PLAYER

- Smith was a four-year letterman and three-year starter at wide receiver at Penn State.
- He still dots the Penn State record books, ranking tied for eighth in career receiving touchdowns (15), 13th in career receiving yardage (1,825) and 13th in career receptions (108).
- He helped Penn State play in three consecutive bowl games, including wins over BYU in the 1989 Holiday Bowl and Tennessee in the 1991 Fiesta Bowl, compiling an 11-2 record and No. 3 final ranking in the polls.

# THE SMITH FILE

#### **COACHING EXPERIENCE**

#### PENN STATE (2014-)

- Assistant Head Coach/Defensive Recruiting Coordinator/Cornerbacks (2016-)
- Defensive Recruiting Coordinator/ Cornerbacks (2014-15)

#### **TEMPLE (2013)**

Wide Receivers

#### **GATEWAY HIGH SCHOOL (2001-12)**

- Athletics Director (2003-12)
- Head Coach (2002-12; 101-30 record)
- Offensive Coordinator (2001)

#### DUQUESNE (1997-2000)

Passing Game Coordinator

#### **HEMPFIELD HIGH SCHOOL (1996)**

Assistant Coach

#### **PERSONAL**

Years at Penn State: Fourth

Hometown: Aliquippa, Pennsylvania

Education: Penn State University, 1991

B.S. in Business Management

#### Family:

Wife: Alison Son: Justin King; Daughter: Haley

#### **BOWL GAMES AS A COACH**

2017 Rose Bowl	Penn State
2016 TaxSlayer Bowl	Penn State
2014 Pinstripe Bowl	Penn State



#### RUN GAME COORDINATOR/DEFENSIVE LINE COACH

# **SEAN SPENCER**

@SpenceChaos

## THE SPENCER FILE

#### **COACHING EXPERIENCE**

#### PENN STATE (2014-)

- Run Game Coordinator/Defensive Line (2016-)
- Defensive Line (2014-15)

#### **VANDERBILT (2011-13)**

Defensive Line

#### **BOWLING GREEN (2009-10)**

Defensive Line

#### MASSACHUSETTS (2007-08)

• Special Teams Coordinator/ Defensive Line

#### **HOFSTRA (2006)**

Defensive Line

#### VILLANOVA (2005)

Linebackers

#### HOLY CROSS (2004)

· Defensive Line

#### MASSACHUSETTS (2001-03)

Defensive Line

#### TRINITY (1998-2000)

 Running Backs/Passing Game Coordinator/ **Defensive Line** 

#### SHIPPENSBURG (1996-97)

Running Backs

#### WESLEYAN (1995)

Tight Ends

#### **PERSONAL**

Years at Penn State: Fourth

Hometown: Hartford, Connecticut

Education: Clarion University, 1995 B.S. in Political Science

Family:

Allyson

Daughter: Alysia

### **BOWL/PLAYOFF GAMES** AS A COACH

2017 Rose Bowl	Penn State
2016 TaxSlayer Bowl	Penn State
2014 Pinstripe Bowl	Penn State
2014 BBVA Compass Bowl	Vanderbilt
2012 Music City Bowl	Vanderbilt
2011 Liberty Bowl	Vanderbilt
2009 Humanitarian Bowl	. Bowling Green
2007 FCS First & Second Round	UMass
2003 FCS First Round	UMass

#### COACHING ACCOMPLISHMENTS

- Sean Spencer is in his fourth season as the Nittany Lions' defensive line coach. He added the title of run game coordinator in 2016.
- The Wild Dogs reloaded after graduating three players to the NFL and did not miss a step in 2016, finishing seventh in FBS in tackles for loss (8.1) and 19th in sacks (2.86) to play a pivotal role in Penn State's Big Ten Championship run.
- The Nittany Lions posted back-to-back 40-sack seasons (2015, 2016) for the first time since 2005-07.
- Junior defensive end Garrett Sickels (second team) and senior defensive end Evan Schwan (third team) collected All-Big Ten laurels after tying for the team lead with 6.0 sacks apiece. Sickels had 12.5 tackles for loss, while Schwan had 8.5 hits behind the line.
- Spencer's influence was front and center in 2015 as the defensive line paced a defense that led the FBS in sacks (3.54 spg), was sixth in tackles for loss (8.2) and 14th in total defense (324.5).
- Under Spencer's guidance former walk-on Carl Nassib burst onto the national scene, winning the Rotary Lombardi Award, Lott IMPACT Trophy, Hendricks Award and Woodson-Nagurski Big Ten Defensive Player of the Year while breaking the Penn State single-season sacks record with 15.5 in 2015. Nassib also became Penn State's 13th unanimous Consensus All-American.
- Defensive tackles Austin Johnson (second team) and Anthony Zettel (third team) garnered 2015 All-Big Ten honors.
- Spencer was selected a finalist for Football Scoop's Defensive Line Coach of the Year in 2014, as he led a unit that helped Penn State finish No. 3 in the FBS rushing defense (100.5) and second in total defense (278.7).
- Spencer mentored Zettel to first-team All-Big Ten honors in 2014 after recording 17.0 tackles for loss, including 8.0 sacks, and a team-best tying three interceptions.
- During his 2011-13 tenure at Vanderbilt, Spencer's defensive lines helped Vanderbilt finish in the Top 25 in total defense all three years.
- The Commodores recorded 28, 31 and 28 sacks under Spencer, with the defensive line posting 42.5 tackles for loss in 2013.
- Spencer mentored defensive end Caleb Azubike, who set a Vanderbilt true freshman record with four sacks in 2012 and was named to the ESPN. com SEC All-Freshman team.
- Spencer coached the Bowling Green defensive line in 2009-10, where he mentored Chris Jones to All-Mid-American Conference honors and helped the Falcons to the 2009 Humanitarian Bowl, despite not returning a single starter on the defensive line.
- Spencer has had two stints at Massachusetts, coaching the defensive line in 2007-08 and in 2001-03, also coordinating the special teams during his second stint with the Minutemen.
- He also has coached at Hofstra (2006), Villanova (2005), Holy Cross (2004), where he worked with Ricky Rahne, Trinity College (1998-2000), Shippensburg (1996-97) and Weslevan (1995).





## SPENCER BY THE NUMBERS

- **23** Years of Collegiate Coaching Experience
- NO. I Rank in NCAA in Sacks Per Game in 2015
  - **3** Players Selected in 2016 NFL Draft
- **3** National Awards Won by Carl Nassib in 2015
  - 5 All-Americans Coached

#### PROMINENT PLAYERS COACHED

- Carl Nassib (Penn State) Cleveland Browns; 2016 NFL Draft third round pick; Lombardi, Lott & Hendricks Award winner: Consensus All-American
- Austin Johnson (Penn State) Tennessee Titans; 2016 NFL Draft second round pick; 2015 All-Big Ten second team
- Anthony Zettel (Penn State) Detroit Lions; 2016 NFL Draft sixth round pick; Two-time All-Big Ten honoree
- Garrett Sickels (Penn State) Indianapolis Colts
- Evan Schwan (Penn State) New York Giants
- · Chris Jones (Bowling Green) San Francisco 49ers; 2012 All-American first team
- Valdamar Brower (Massachusetts) 2002 All-American second team; 2001
- David Burris (Massachusetts) 2007 All-American honorable mention
- Tim Fugger (Vanderbilt) 2012 NFL Draft seventh round pick; 2011 All-SEC second team
- Rob Lohr (Vanderbilt) CFL (2014); NFL (2013)
- Brian Hulea (Villanova) 2005 All-American first team
- Keron Williams (Massachusetts) CFL (2006-13); 2005 All-Atlantic 10 first team

#### ACCOMPLISHMENTS AS A PLAYER

- Spencer was a three-year starter at safety at Clarion (Pa.) University.
- He was named to the 1992 NCAA Division II Preseason All-America team by The Sporting News.

#### ASSISTANT ATHLETICS DIRECTOR, PERFORMANCE ENHANCEMENT

# **DWIGHT GALT**

#### COACHING ACCOMPLISHMENTS

- In his fourth year with the Nittany Lions, Dwight Galt was promoted to Assistant Athletics Director, Performance Enhancement in March 2015.
- He oversees the performance enhancement regimen for all of Penn State's 31 varsity programs and works directly with the football program.
- With more than 32 years of strength and conditioning experience at the collegiate level. Galt worked with James Franklin at Maryland for eight years, before joining him at Vanderbilt from 2011-13.
- Galt has played a significant role in the Nittany Lions' 2016 Big Ten Championship run, as well as a trio of nine-plus win seasons under Franklin (1 at Penn State; 2 at Vanderbilt).
- Galt and his performance enhancement staff design and administer dynamic and diverse strength and power training, speed enhancement, flexibility, conditioning, and agility training programs to maximize each athlete's athleticism.
- To bridge the gap between preparation and competition, Galt and his staff also focus on sport specificity, nutrition, and injury prevention to aggressively prepare each athlete for competition.
- He has helped train more than 30 former student-athletes who are active in the National Football League.
- Galt-trained athletes have consistently impressed NFL scouts, including tight end Vernon Davis, defensive end Shawn Merriman and receiver Darrius Heyward-Bey.
- Galt worked with a pair of Maryland's ACC Championship football teams and also served as the conditioning coach for the Terps' men's basketball program.
- From 1993-2011, Galt was responsible for the strength and conditioning for the student-athletes in all 27 Maryland sports.
- Galt is a prestigious Master Strength and Conditioning Coach (MSCC), certified with the Collegiate Strength and Conditioning Coaches' Association.
- One of his twin sons, Dwight Galt IV, is in his sixth year at Penn State
  as a Performance Enhancement coach with the football program. His
  other twin son, Tommy, is the offensive line coach at Fordham after
  spending two seasons as a graduate assistant football coach with the
  Nittany Lions.



## **GALT BY THE NUMBERS**

**32** Years of Collegiate Coaching Experience

**29** Years at a Power Five Program

**31** Number of Varsity Sports Galt Oversees

**30+** Active NFL Players Coached

#### PROMINENT PLAYERS COACHED

- Vernon Davis (Maryland) Washington Redskins; 2006 NFL Draft sixth overall pick; Super Bowl 50 Champion; Consensus All-American
- Shawne Merriman (Maryland) NFL (2005-12); 2005 NFL Defensive Rookie of the Year; Three-time All-Pro; 2005 NFL Draft first round pick; All-ACC selection
- E.J. Henderson (Maryland) NFL (2003-11); 2003 NFL Draft second round pick; Two-time ACC Defensive POY; Two-time Consensus All-American
- Torrey Smith (Maryalnd) Philadelphia Eagles; 2011 NFL Draft second round pick; Super Bowl XLVII Champion; Two-time All-ACC selection
- D'Qwell Jackson (Maryland) NFL (2006-2016); 2014 NFL Pro Bowl; 2006 NFL Draft second round pick
- Darrius Heyward Bey (Maryland) Pittsburgh Steelers; 2009 NFL Draft seventh overall pick; All-ACC selection
- Jordan Matthews (Vanderbilt) Philadelphia Eagles; 2014 NFL Draft second round pick; Two-time All-American
- Casey Hayward (Vanderbilt) Los Angeles Chargers; 2012 NFL Draft second round pick; All-SEC selection
- Carl Nassib (Penn State) Cleveland Browns; 2016 NFL Draft third round pick: Lombardi, Lott & Hendricks Award winner: Consensus All-American
- Austin Johnson (Penn State) Tennessee Titans; 2016 NFL Draft second round pick; 2015 All-Big Ten second team
- Christian Hackenberg (Penn State) New York Jets; 2016 NFL Draft second round pick
- Chris Godwin (Penn State) Tampa Bay Buccaneers; 2017 NFL Draft third round pick



#### **COACHING EXPERIENCE**

#### **PENN STATE (2014-)**

- Assistant Athletics Director, Performance Enhancement (2015-)
- Director of Performance Enhancement (2014)

#### **VANDERBILT (2011-13)**

• Director of Performance Enhancement

#### **MARYLAND (1989-2011)**

- Director of Strength & Conditioning (1993-2011)
- Assistant Strength & Conditioning Coach (1989-93)

#### **PERSONAL**

Years at Penn State: Fourth

**Hometown:** Silver Spring, Maryland

Education: University of Maryland

B.S. in Business Mangement, 1981 M.S. in Exercise Physiology, 1989

#### Family:

Wife: Janice Daughters: Angie, Teri Sons: Dwight IV, Tommy



#### SUPPORT STAFF



JEMAL GRIFFIN CHIEF OF STAFF

- Jemal Griffin is in his fourth year as Chief of Staff for Penn State Football.
- Griffin's primary responsibilities include the day-to-day management of the football program and its administrative staff, oversight of the football budget and handling all football contracts. In addition, he serves as the team's liaison to the athletic and university administration.
- Griffin served in a similar capacity with James Franklin at Vanderbilt for three years.
- He also worked with Franklin at Maryland, serving as the Director
  of Football Operations from 2008-10 where he was responsible
  for the daily management of the Maryland football program,
  including team travel, budget management, team housing,
  fundraising and special events.
- He served as Maryland's assistant recruiting coordinator in 2006-07. During that time, the Terps landed nine prep All-Americans and 31 others ranked among the nation's top 100 at their positions.
- Prior to joining the Terps, Griffin spent six years on the staff at
  Woodlawn High School in Baltimore. He started as a defensive
  backs coach in 2000 and was promoted in 2001 to assistant
  head coach/offensive coordinator. Griffin coached two prep AllAmericans, as well as numerous all-state players at Woodlawn.
  The school won two Baltimore County titles and two Maryland
  4A North Region titles during his tenure.
- A native of Baltimore, Griffin earned his degree in management from Coppin State University, where he was a four-year starter on the baseball team and was named to the MEAC All-Tournament team as a senior.
- He was honored by the Mid-Eastern Athletic Conference (MEAC) as the 2017 Distinguished Alumni for Coppin State University.
- Griffin and his wife, Carla, are the parents of two sons, Brandon and Joshua, and a daughter, Billie Grace. Brandon is an inside linebacker on the Morgan State University football team.





KEVIN THRELKEL DIRECTOR OF FOOTBALL ADMINISTRATION

- Kevin Threlkel is in his fourth year as Penn State's Director of Football Administration.
- In his capacity, Threlkel handles daily internal operations, team travel logistics, preseason camp and serves as the team's liaison to the Nittany Lion Club, Penn State Alumni Association and the Penn State Football Letterman's Club.
- Threlkel served as the Assistant Director of Football Operations under James Franklin at Vanderbilt for three years from 2011-13.
- Prior to Vanderbilt, Threlkel was at the University of Maryland for two seasons, serving as the football operations intern in 2009 and program management specialist in 2010.
- The ties between Threlkel and Franklin date to Kansas State in 2006 and 2007, when the Wildcat undergraduate worked as the team's offensive and recruiting assistant.
- During 2008 and the spring of 2009, Threlkel served as a development assistant with the Ahearn Fund, Kansas State's athletic development organization.
- A native of Hays, Kansas, Threlkel earned his bachelor's degree in business management from Kansas State University in December 2007 and obtained a master's degree in counseling and student development from Kansas State University in May 2009.



MICHAEL HAZEL DIRECTOR OF FOOTBALL OPERATIONS

- Michael Hazel is in his fourth year as the Nittany Lions' Director of Football Operations.
- His primary responsibilities include overseeing football's external operations, facilities and handling of Coach Franklin's public appearances.
- Additionally, he serves as the program's liaison to marketing, strategic communications and high school coaches.
- Hazel was a finalist for the Football Scoop Director of Operations of the Year in 2015 and 2016.
- Hazel also was a member of James Franklin's staff at Vanderbilt
  University, serving as Director of Football Operations for three
  years. Hazel was a member of the Vanderbilt football staff from
  2004-14, serving four seasons as Director of Football Operations,
  six as Assistant Director of Football Operations and one as a
  defensive graduate assistant.
- At Vanderbilt, Hazel was a part of more than half of the institution's bowl games, including the school's first bowl game in 26 years in 2008 and unprecedented back-to-back bowl victories the last two seasons.
- Before joining Vanderbilt, Hazel spent three seasons as a
  defensive graduate assistant at his alma mater, Elon University.
  Hazel was a four-year letterman at Elon, playing linebacker and
  contributing on special teams. He helped Elon to a 28-16 record
  as the program transitioned to Division I-AA and was an eighttime member of the Elon Athletic Director's Honor Roll.
- Hazel, a native of Easley, South Carolina, and a graduate of Wren High School, holds two master's degrees. He earned an M.Ed. in organizational leadership from Vanderbilt in 2007 and an MBA from Elon University in 2004. Hazel received his bachelor's degree in corporate communications from Elon in 2001.
- Hazel and his wife, Molly, have a son, Ezra, and reside in State College.



ANDY
FRANK
DIRECTOR OF
PLAYER PERSONNEL

- Andy Frank is in his fourth year as the Director of Player Personnel for the football program. He oversees all aspects of the program's recruiting department.
- Frank has helped the Nittany Lions secure Top 25 recruiting classes each of the last four years, including Top 15 classes in two of the last three seasons.
- Frank was a member of James Franklin's Vanderbilt staff, serving as the Player Personnel Coordinator for three years.
- In his role at Vanderbilt, Frank oversaw the two highest ranked recruiting classes in Vanderbilt history (2012 ranked No. 29; 2013 ranked No. 19 nationally by Rivals.com).
- Frank was a member of the Vanderbilt staff from 2005-13, serving in several capacities, including defensive graduate assistant (2005-07), defensive quality control (2008), Assistant Recruiting Coordinator (2009), Assistant Director of Football Operations (2010) and Player Personnel Coordinator (2011-13).
- Before arriving at Vanderbilt, Frank worked four years for an engineering firm while also serving as an assistant football coach at Lincoln High School in Warren, Michigan.
- A native of Sterling Heights, Michigan, he played running back at Stevenson High School. He then went on to play defensive back and special teams at Princeton University.
- He earned a bachelor of science degree in engineering from Princeton in 2001 and a master's in education from Vanderbilt in 2007.



WILL FLAHERTY DIRECTOR OF PLAYER DEVELOPMENT & COMMUNITY RELATIONS

- Will Flaherty is in his first full season as the Director of Player Development and Community Relations and his second season overall with the Nittany Lions.
- Flaherty's primary responsibilities include assisting in all aspects of on-campus recruiting, planning all appearances and speaking requests for the players, coordinating the team's extensive community outreach initiatives, creating professional development programs for the players and overseeing the transition/application process to Penn State.
- Prior to moving into his current role, Flaherty was an assistant recruiting coordinator for the Nittany Lions beginning in August 2016.
- As an assistant recruiting coordinator, he assisted with oncampus prospect visits, maintained statistics and information on prospective student-athletes and assisted in the planning of the coaches' off-campus recruiting visit schedule.
- Prior to coming to Penn State, Flaherty spent three seasons as the defensive line coach, recruiting coordinator and co-academic coordinator at lowa Western Community College.
- Flaherty also spent five seasons as co-defensive coordinator and running backs coach at Our Lady of Good Counsel High School in Olney, Maryland. During that time span, he helped 34 studentathletes earn full scholarships and had eight players participate in the Army or Under Armour All-American games.
- Flaherty gained familiarity with James Franklin and members of the Penn State coaching staff when he spent nearly three years at the University of Maryland as an offensive/special teams intern.
- He graduated from Maryland with his degree in kinesiology in May 2013.



TIM BREAM ASSISTANT ATHLETIC DIRECTOR, SPORTS MEDICINE SUPPORT SERVICES/HEAD ATHLETIC TRAINER

 Tim Bream is in his sixth year at Penn State and was promoted to Assistant Athletic Director, Sports Medicine Support Services in March 2015.

FOR FOOTBALL

- He is responsible for overseeing sports medicine support and athletic training services for all 31 Penn State varsity sports, including football, and the university's approximately 800 student-athletes.
- Bream returned to his alma mater after 19 years with the National Football League's Chicago Bears. He had served as the head athletic trainer with Chicago since 1997 after spending the four previous years with the Bears as an assistant athletic trainer.
- Prior to working in the NFL, Bream held athletic trainer positions at several schools, including Richmond, where he was the director of sports medicine and head athletic trainer (1998-92), Vanderbilt (1986-88), Syracuse (1984-86) and West Virginia (1983-84).
- Bream has also worked with the United States Olympic Committee medical staffs, including the 1991 World University Games in England and the 1992 Winter Olympics in Albertville, France.
- Bream graduated from Penn State with a bachelor's degree in health and physical education, with an emphasis in athletic training. A native of Gettysburg, Pennsylvania, he earned his master's degree in physical education with an emphasis in sports science from West Virginia.
- He has served as an instructor and lecturer in collegiate and professional settings, co-authored articles for national publications and been a presenter at numerous national athletic training seminars and symposia.
- Bream has two daughters, Rebecca and Elizabeth.



JAY TAKACH ASSISTANT ATHLETICS DIRECTOR, EQUIPMENT SERVICES

- Takach is in his third year as the assistant athletics director for equipment services.
- He came to Happy Valley after serving 10 years at the University of Houston, including his last nine as the assistant athletics director for equipment operations.
- In his role with equipment operations, Takach managed the dayto-day relationship with Nike and supervised a staff of two fulltime assistants and 13 managers that handled the equipment needs for Houston's 17 sports.
- A native of Houston, Takach spent three years at Virginia Tech before joining the Cougars' staff. He was responsible for inventory, away game travel, equipment maintenance and student manager supervision while with the Hokies.
- During his time at Houston and Virginia Tech, Takach was part of 12 teams that competed in bowl games.
- Takach earned a bachelor's degree in marketing from Michigan State in 2000.
- He also received his master's degree in health and physical education from Virginia Tech.



KULKA
ASSISTANT DIRECTOR, FOOTBALL
ACADEMIC SUPPORT SERVICES &
ACADEMIC COUNSELOR

 In his 25th year with the Penn State football program, both as a player and academic counselor, Todd Kulka is in his 14th year directing the Penn State Football Academic Support Center.

TODD

- Kulka works with the underclassmen in their transition from high school to college and assists the upperclassmen in selecting and finishing their degree programs and with their transition into their career path.
- Kulka coordinates the structured study program, provides counseling and advising, tracks and monitors grades and eligibility and assists with on-campus recruiting.
- A 1995 Penn State graduate, Kulka is in his 20th year on the academic support staff. He was a graduate assistant for three years and received his master's degree in education from Penn State in 2000, moving into a full-time academic counselor position in 2000.
- The Nittany Lions have earned 19 first-team CoSIDA Academic All-America honors during Kulka's tenure as director, including Penn State's first three-time recipient Stefen Wisniewski (2008-10) and first Campbell Trophy recipient John Urschel (2013).
- Penn State football broke its program record for the second consecutive year with an NCAA Graduation Success Rate of 91 percent, tied with Rutgers for the No. 7 graduation rate among all 120 Football Bowl Subdivision (FBS) teams, according to the NCAA in October 2012.
- Kulka and his wife, Meghan, have three children, McKenna (9), Connor (7), and Cole (5).



MOLLY TYE ACADEMIC COUNSELOR

- Molly Tye is in her fourth year as an academic counselor working with the Penn State football program.
- In her role at Penn State, Tye supports the academic progress of student-athletes on the football team, communicates with students about degree programs, registration procedures and graduation requirements and monitors student-athlete eligibility and progresstoward-degree according to NCAA, B1G and PSU requirements.
- Additionally, Tye organizes the Summer Bridge program for incoming freshmen football student-athletes including arranging guest speakers, planning orientation, and scheduling study hall.
- She is a member of the President's Commission on Racial and Ethnic Diversity (CORED).
- She joined the Nittany Lions staff in May 2014, after serving as assistant athletics director for Student-Athlete Support at Bethune-Cookman University since 2011.
- At B-CU, Tye directly oversaw the academic support of the Wildcats football team, helping them maintain the highest APR score in the Mid-Eastern Athletic Conference during her tenure. Under her leadership, the B-CU football program received a national award for improvement in the team's APR score.
- Tye began her career at Virginia Tech, serving as an academic coordinator in the Student-Athlete Academic Support Services unit.
- She then was a senior academic advisor at Howard University for two years, working closely with members of the football and men's and women's basketball teams.
- From Lawrence, Kansas, Tye graduated from the University of Kansas and earned a master's degree from Howard University, both in social work. She is an N4A certified academic advisor.

# GRADUATE ASSISTANT COACHES



Sean Cascarano
Offensive Graduate Assistant



Mark Dupuis
Offensive Graduate Assistant



Matt Fleischacker
Defensive Graduate Assistant



**Kevin Smith**Defensive Graduate Assistant



# **FOOTBALL SUPPORT STAFF**

#### **VIDEO STAFF**



**Jevin Stone** Video Director



**Blake Newsock** Assistant Video Director, Productions

#### PERFORMANCE ENHANCEMENT STAFF



**Alvin Futrell** Performance Enhancement Coach



**Dwight Galt IV** Assistant Director of Performance Enhancement



Barry Gant Jr. Assistant Director of Performance Enhancement



Assistant Director of Performance Enhancement

#### **SPORTS SCIENCE & NUTRITION STAFF**



**Dave Hamilton** Assistant AD, Applied Health and Performance Science



**Farrell Frankel** Assistant Sports Nutritionist



**Superman Berrow** Football Athletic Trainer



Madeleine Scaramuzzo Football Athletic Trainer



**SPORTS MEDICINE STAFF** 

**Wes Sohns** Football Athletic Trainer



Dr. Scott Lynch Director of Athletic Medicine



Dr. Peter Seidenberg Team Physician

#### **RECRUITING STAFF**



E.J. Barthel **Recruiting Coordinator** 



Mike Villagrana Recruiting Coordinator



**Kenny Sanders** Assistant Director of Player Personnel



**Justin King** 



**Andrew Goodman** 



**Samuel Williams** Special Teams/Recruiting Assistant for Quality Control



Lauren Geppert Administrative Support Assistant

#### **EQUIPMENT STAFF**



**Stewart Carter** Assistant Equipment Manager

#### SOCIAL MEDIA/COMMUNICATIONS STAFF



Lauren Campbell Social Community Manager



Kristina Petersen Associate Director of Strategic Communications/ Primary Football Contact

### **ADMINISTRATIVE SUPPORT STAFF**



**Wally Richardson** Director of Football Letterman's Club



**Angie Hummel** Administrative Support Assistant



Dianna Weaver Administrative Support Assistant

# FOREVER BLUE & WHITE Athletics Endowments

**Join Penn State's proud athletic tradition.** This is an opportunity to link your name in perpetuity with the accomplishments of all of Penn State's athletic teams.

By endowing a specific playing or coaching position on a team of your choice, you will help ensure that the University always will have funds available for expenses such as room and board, tuition and books; and that Penn State will be able to employ a first-rate coaching staff that will set a positive example for our young men and women.

As of March 2017, 27 benefactors already have seized the chance to endow a football position for the White Squad (see diagram below). Most of the Blue Squad remains available.

This program is open to all positions on any of Penn State's 31 intercollegiate athletic teams in consideration of a gift of \$300,000 and for a minimum commitment of \$50,000 you can establish a named endowed scholarship to support the team of your choice.

Coaching endowments also are available in all 31 sports, with gift levels for assistant coaches starting at \$500,000 and head coaches starting at \$1 million. Patrick and Candace Malloy previously created the Malloy Paterno Head Football Coach Endowment at Penn State.

The Malloys' gift will provide important resources for the football program. Income from the Malloy Paterno Head Football Coach Endowment will be directed, at the head coach's discretion and with approval from the Director of Athletics, to purposes ranging from academic support and special medical care for team members, to expenses associated with recruitment of student-athletes and coaching expenses, excluding salary supplements. Penn State Intercollegiate Athletics receives no state support for its programs and must cover the cost of fielding 31 varsity teams from ticket revenues and private giving.

The University invests endowed gifts in perpetuity and uses a portion of the annual income for the purposes intended by the donor. The remaining income is added to the principal to protect it from inflation and ensure its growth.

For more information on becoming a part of Penn State's proud athletic tradition, please call the Nittany Lion Club Office of Major Gifts at 814-863-GIFT (4438).





# **2016 RESULTS & STATISTICS**

Date	PSU Rank	Opponent	Score	Attendance	Big Ten	<b>Overall</b>
Sept. 3		KENT STATE	W, 33-13	94,378	0-0	1-0
Sept. 10		at Pittsburgh	L, 39-42	69,983	0-0	1-1
Sept. 17		TEMPLE	W, 34-27	100,420	0-0	2-1
Sept. 24		at Michigan * (4/5)	L, 10-49	110,319	0-1	2-2
0ct. 1		MINNESOTA *	W, 29-26 (OT)	95,332	1-1	3-2
0ct. 8		MARYLAND *	W, 38-14	100,778	2-1	4-2
Oct. 22		OHIO STATE * (2/2)	W, 24-21	107,280	3-1	5-2
Oct. 29	24/-	at Purdue *	W, 62-24	33,153	4-1	6-2
Nov. 5	20/23/12	IOWA *	W, 41-14	106,194	5-1	7-2
Nov. 12	12/14/10	at Indiana *	W, 45-31	40,678	6-1	8-2
Nov. 19	9/10/8	at Rutgers *	W, 39-0	51,366	7-1	9-2
Nov. 26	8/8/7	MICHIGAN STATE *	W, 45-12	97,418	8-1	10-2
Dec. 3	8/8/7	vs. Wisconsin § (6/5/6)	W, 38-31	65,018	8-1	11-2
Jan. 2	5/5/5	vs. USC % (9/9/9)	L, 49-52	95,128	8-1	11-3

 $(\$) \textit{ Big Ten Championship Game; Indianapolis, Ind.; (\%) Rose \textit{Bowl; Pasadena, Calif.; (*) Big Ten Conference game; Rankings - AP/Coaches/CFP.}$ 

TEAM STATISTICS	Penn State	Opponent
SCORING	526	356
Points Per Game	37.6	25.4
Points Off Turnovers	83	69
FIRST DOWNS	285	274
Rushing	122	109
Passing	134	140
Penalty	29	25
RUSHING YARDAGE	2406	2118
Yards Gained Rushing	2903	2603
Yards Lost Rushing	497	485
Rushing Attempts	540	551
Average Per Rush	4.5	3.8
Average Per Game	171.9	151.3
TDs Rushing	34	22
PASSING YARDAGE	3650	3033
Comp-Att-Int	226-391-8	292-472-10
Average Per Pass	9.3	6.4
Average Per Catch	16.2	10.4
Average Per Game	260.7	216.6
TDs Passing	200.7	18
TOTAL OFFENSE	6056	5151
Total Plays	931	1023
	6.5	
Average Per Play		5.0
Average Per Game	432.6	367.9
KICK RETURNS: #-Yards	49-965	50-941
PUNT RETURNS: #-Yards	30-194	21-146
INT RETURNS: #-Yards	10-126	8-142
KICK RETURN AVERAGE	19.7	18.8
PUNT RETURN AVERAGE	6.5	7.0
INT RETURN AVERAGE	12.6	17.8
FUMBLES-Lost	22-12	22-11
PENALTIES-Yards	68-622	101-884
Average Per Game	44.4	63.1
PUNTS-Yards	64-2686	80-3215
Average Per Punt	42.0	40.2
Net punt average	37.8	36.5
KICKOFFS-Yards	101-6236	74-4372
Average Per Kick	61.7	59.1
Net Kick Average	41.0	39.6
TIME OF POSSESSION/Game	27:44	32:16
3RD-DOWN CONVERSIONS (Pct.)	56/172 (33%)	84/219 (38%)
4TH-DOWN CONVERSIONS (Pct.)	10/20 (50%)	8/21 (38%)
SACKS BY-Yards	40-270	24-161
MISC YARDS	72	-2
TOUCHDOWNS SCORED	66	42
FIELD GOALS-ATTEMPTS	22-24	20-28
RED ZONE SCORES	(58-67) 87%	(43-48) 90%
RED ZONE TOUCHDOWNS	(37-67) 55%	(29-48) 60%
PAT-ATTEMPTS	(62-62) 100%	(40-41) 98%
ATTENDANCE	701800	305503
SCORE BY QUARTERS 1 2	3 4 OT	Total Average
	J , VI	Aveluge

PASSING	G	Rating	C-A-I	Pct.	Yards	TD	LP	Avg./G
McSorley, Trace	14	156.92	224-387-8	57.9	3614	29	80	258.1
Stevens, Tommy	7	167.47	2-3-0	66.7	36	0	26	5.1
TEAM	9	0.00	0-1-0	0.0	0	0	0	0.0
Penn State	14	156.60	226-391-8	57.8	3650	29	80	260.7
Opponents	14	124.19	292-472-10	61.9	3033	18	67	216.6

#### Ctatictician's Note

 $Passing\ rating\ formula: [\ (8.4\ x\ yards) + (330\ x\ touchdowns) --- (200\ x\ interceptions) + (100\ x\ completions)\ ]/attempts.$ 

RUSHING	G	Att.	Yards	Avg./Att.	TD	LG	Avg./G
Barkley, Saquon	14	272	1496	5.5	18	81	106.9
McSorley, Trace	14	146	365	2.5	7	26	26.1
Stevens, Tommy	7	21	198	9.4	2	45	28.3
Sanders, Miles	13	25	184	7.4	1	57	14.2
Robinson, Andre	12	29	141	4.9	5	19	11.8
Allen, Mark	13	29	115	4.0	1	17	8.8
Godwin, Chris	14	1	13	13.0	0	13	0.9
Paye, Irvine	1	1	7	7.0	0	7	7.0
Hamilton, DaeSean	14	1	-12	-12.0	0	0	-0.9
TEAM	9	15	-101	-6.7	0	0	-11.2
Penn State	14	540	2406	4.5	34	81	171.9
Opponents	14	551	2118	3.8	22	74	151.3

RECEIVING	G	No.	Yards	Avg./Rec.	TD	LG	Avg./G
Godwin, Chris	14	59	982	16.6	11	72	70.1
Gesicki, Mike	14	48	679	14.1	5	53	48.5
Hamilton, DaeSean	14	34	506	14.9	1	54	36.1
Barkley, Saquon	14	28	402	14.4	4	44	28.7
Thompkins, DeAndre	13	27	440	16.3	1	70	33.8
Blacknall, Saeed	9	15	347	23.1	3	70	38.6
Allen, Mark	13	4	24	6.0	1	27	1.8
Charles, Irvin	14	2	106	53.0	1	80	7.6
Johnson, Juwan	14	2	70	35.0	0	43	5.0
Robinson, Andre	12	2	42	21.0	1	40	3.5
Sanders, Miles	13	2	24	12.0	1	21	1.8
Polk, Brandon	3	2	18	9.0	0	14	6.0
Paye, Irvine	1	1	10	10.0	0	10	10.0
Penn State	14	226	3650	16.2	29	80	260.7
Opponents	14	292	3033	10.4	18	67	216.6

TOTAL OFFENSE	G	Plays	Rushing	Passing	Total	Avg./G
McSorley, Trace	14	533	365	3614	3979	284.2
Barkley, Saquon	14	272	1496	0	1496	106.9
Stevens, Tommy	7	24	198	36	234	33.4
Sanders, Miles	13	25	184	0	184	14.2
Robinson, Andre	12	29	141	0	141	11.8
Allen, Mark	13	29	115	0	115	8.8
Godwin, Chris	14	1	13	0	13	0.9
Paye, Irvine	1	1	7	0	7	7.0
Hamilton, DaeSean	14	1	-12	0	-12	-0.9
TEAM	9	16	-101	0	-101	-11.2
Penn State	14	931	2406	3650	6056	432.6
Opponents	14	1023	2118	3033	5151	367.9

KICKOFF RETURNS	No.	Yards	Avg./Ret.	TD	LG
Sanders, Miles	33	688	20.8	0	48
Scott, Nick	6	138	23.0	0	30
Barkley, Saquon	3	74	24.7	0	33
Polk, Brandon	1	35	35.0	0	35
Charles, Irvin	1	11	11.0	0	11
Pancoast, Tom	1	11	11.0	0	11
Thompkins, DeAndre	1	5	5.0	0	5
Farmer, Koa	1	3	3.0	0	0
Buchholz, Ryan	1	0	0.0	0	0
Hamilton, DaeSean	1	0	0.0	0	0
Penn State	49	965	19.7	0	48
Opponents	50	941	18.8	0	84

PUNT RETURNS	No.	Yards	Avg./Ret.	TD	LG
Reid, John	22	166	7.5	0	59
Garrity, Gregg	4	32	8.0	0	18
Johnson, Juwan	1	20	20.0	0	0
Brown, Cam	1	0	0.0	0	0
Thompkins, DeAndre	1	2	2.0	0	2
Oruwariye, Amani	1	-26	-26.0	0	0
Penn State	30	194	6.5	0	59
Opponents	21	146	7.0	0	53

68

88

126

160

166

72

526

356

37.6

25.4

Penn State

Opponents

ALL-PURPOSE YARDAGE	G	Rushing	Receiving	Punt Returns	KO Returns	Int. Returns	Total	Avg./G
Barkley, Saquon	14	1496	402	0	74	0	1972	140.9
Godwin, Chris	14	13	982	0	0	0	995	71.1
Sanders, Miles	13	184	24	0	688	0	896	68.9
Gesicki, Mike	14	0	679	0	0	0	679	48.5
Hamilton, DaeSean	14	-12	506	0	0	0	494	35.3
Thompkins, DeAndre	13	0	440	2	5	0	447	34.4
McSorley, Trace	14	365	0	0	0	0	365	26.1
Blacknall, Saeed	9	0	347	0	0	0	347	38.6
Stevens, Tommy	7	198	0	0	0	0	198	28.3
Robinson, Andre	12	141	42	0	0	0	183	15.2
Reid, John	14	0	0	166	0	14	180	12.9
Allen, Mark	13	115	24	0	0	0	139	10.7
Scott, Nick	13	0	0	0	138	0	138	10.6
Charles, Irvin	14	0	106	0	11	0	117	8.4
Johnson, Juwan	14	0	70	20	0	0	90	6.4
Polk, Brandon	3	0	18	0	35	0	53	17.7
Garrity, Gregg	9	0	0	32	0	0	32	3.6
Bell, Brandon	10	0	0	0	0	24	24	2.4
Smith, Brandon	14	0	0	0	0	22	22	1.6
Campbell, Christian	13	0	0	0	0	18	18	1.4
Paye, Irvine	1	7	10	0	0	0	17	17.0
Pancoast, Tom	14	0	0	0	11	0	11	0.8
Apke, Troy	14	0	0	0	0	10	10	0.7
Golden, Malik	13	0	0	0	0	8	8	0.6
Oruwariye, Amani	11	0	0	-26	0	30	4	0.4
Farmer, Koa	14	0	0	0	3	0	3	0.2
TEAM	9	-101	0	0	0	0	-101	-11.2
Penn State	14	2406	3650	194	965	126	7341	524.4
Opponents	14	2118	3033	146	941	142	6380	455.7

			•••••	Points After	Touchdown	•••••			
SCORING	TD	FG	Kick	Rush	Rec.	Pass	DXP	Saf	Points
Barkley, Saquon	22	0-0	0-0	0-0	0	0-0	0	0	132
Davis, Tyler	0	22-24	62-62	0-0	0	0-0	0	0	128
Godwin, Chris	11	0-0	0-0	0-0	0	0-0	0	0	66
McSorley, Trace	7	0-0	0-0	0-1	0	1-1	0	0	42
Robinson, Andre	6	0-0	0-0	0-0	0	0-0	0	0	36
Gesicki, Mike	5	0-0	0-0	0-0	0	0-0	0	0	30
Blacknall, Saeed	3	0-0	0-0	0-0	0	0-0	0	0	18
Stevens, Tommy	2	0-0	0-0	0-0	0	0-0	0	0	12
Allen, Mark	2	0-0	0-0	0-0	0	0-0	0	0	12
Sanders, Miles	2	0-0	0-0	0-0	0	0-0	0	0	12
Hamilton, DaeSean	1	0-0	0-0	0-0	1	0-0	0	0	8
Brown, Torrence	1	0-0	0-0	0-0	0	0-0	0	0	6
Haley, Grant	1	0-0	0-0	0-0	0	0-0	0	0	6
Thompkins, DeAndre	1	0-0	0-0	0-0	0	0-0	0	0	6
Oruwariye, Amani	1	0-0	0-0	0-0	0	0-0	0	0	6
Charles, Irvin	1	0-0	0-0	0-0	0	0-0	0	0	6
Fessler, Billy	0	0-0	0-0	0-0	0	0-1	0	0	0
Penn State	66	22-24	62-62	0-1	1	1-2	0	0	526
Opponents	42	20-28	40-41	0-0	1	1-1	0	1	356

PUNTING	No.	Yards	Average	LG	TB	FC	I-20	50+	Blk.	
Gillikin, Blake	61	2611	42.8	69	6	18	22	13	0	
Pasquariello, Daniel	2	75	37.5	38	0	1	2	0	0	
TEAM	1	0	0.0	0	0	0	0	0	1	
PENN STATE	64	2686	42.0	69	6	19	24	13	1	
Opponents	80	3215	40.2	61	5	30	16	8	2	

FIELD GOALS	FG	Pct.	1-19	20-29	30-39	40-49	50+	LG	Blk.	
Davis, Tyler	22-24	91.7	1-1	6-6	12-14	3-3	0-0	40	2	

KICKOFFS	No.	Yards	Average	TB	OB	
Julius, Joe	93	5775	62.1	45	4	
Davis, Tyler	8	461	57.6	1	1	
Penn State	101	6236	61.7	46	5	
Opponents	74	4372	59.1	19	3	



INTERCEPTIONS	No.	Yards	Average	TD	LG
Smith, Brandon	2	22	11.0	0	22
Bell, Brandon	2	24	12.0	0	24
Oruwariye, Amani	1	30	30.0	1	30
Campbell, Christian	1	18	18.0	0	18
Reid, John	1	14	14.0	0	14
Apke, Troy	1	10	10.0	0	10
Golden, Malik	1	8	8.0	0	8
Smith, Jordan	1	0	0.0	0	0
Penn State	10	126	12.6	1	30
Opponents	8	142	17.8	0	34

FUMBLE RETURNS	No.	Yards	Average	TD	LG
Brown, Torrence	1	9	9.0	1	9
Allen, Marcus	1	6	6.0	0	6
Reid, John	1	4	4.0	0	4
Haley, Grant	0	0	0.0	1	0
Penn State	3	19	6.3	2	9
Opponents	4	50	12.5	2	20

DEFENSE	G-GS	Solo	Assist	Total	TFL-Yards	Sacks-Yards	IntYards	PBU	QBH	FR-Yards	FF
Allen, Marcus	14-14	57	53	110	6.0-15	0	0	3	0	2-6	1
Bell, Brandon	10-10	40	48	88	7.5-39	4.0-33	2-24	3	1	0	3
Cabinda, Jason	9-9	36	45	81	4.0-20	1.0-13	0	3	1	0	0
Golden, Malik	13-13	48	27	75	6.0-15	0	1-8	3	0	1-0	1
Bowen, Manny	13-12	35	33	68	8.5-30	2.0-16	0	2	3	0	0
Smith, Brandon	14-2	21	33	54	4.0-7	0.5-2	2-22	3	0	0	0
Sickels, Garrett	14-12	23	24	47	12.5-59	6.0-42	0	0	4	0	0
Haley, Grant	12-11	23	16	39	1.5-4	0	0	4	0	0	0
Reid, John	14-14	23	13	36	5.0-19	0.5-3	1-14	9	0	1-4	0
Brown, Cam	13-2	14	19	33	1.5-2	0.5-1	0	0	0	0	0
Brown, Torrence	14-4	16	17	33	6.0-18	0.5-4	0	0	0	2-9	3
Schwan, Evan	13-12	16	16	32	8.5-47	6.0-43	0	2	2	0	1
Campbell, Christian	13-3	17	14	31	1.0-4	0	1-18	6	0	1-0	0
Farmer, Koa	14-2	14	15	29	4.5-16	3.0-13	0	1	1	0	1
Apke, Troy	14-1	11	17	28	0	0	1-10	0	0	1-0	0
Cothren, Parker	13-13	9	17	26	5.5-13	2.0-6	0	0	0	0	0
Givens, Kevin	14-6	12	14	26	7.0-33	4.5-28	0	1	0	2-0	0
Oruwariye, Amani	11-0	13	10	23	0	0	1-30	1	0	0	0
Windsor, Robert	14-1	9	14	23	1.5-6	1.0-6	0	0	1	0	0
Miller, Shareef	14-0	13	9	22	5.5-27	2.0-18	0	0	1	0	1
Cothran, Curtis	10-8	11	10	21	4.5-15	0.5-5	0	0	0	0	0
Smith, Jordan	13-0	12	7	19	1.0-5	0	1-0	4	0	1-0	0
White, Antoine	14-0	6	11	17	1.5-10	1.5-10	0	0	1	0	0
Buchholz, Ryan	13-0	10	6	16	4.5-26	3.0-20	0	0	1	0	0
Cooper, Jake	6-2	4	11	15	0	0	0	0	1	0	0
Wartman-White, Nyeem	3-3	8	6	14	3.5-8	0.5-4	0	2	0	0	0
Chavis, Tyrell	14-0	2	11	13	1.0-2	0	0	0	0	0	0
Monroe, Ayron	10-0	3	9	12	0	0	0	1	0	0	0
Johnson, Juwan	14-1	7	2	9	0	0	0	0	0	0	0
Scott, Nick	13-0	3	5	8	0	0	0	1	0	0	0
Walker, Von	11-0	6	1	7	0	0	0	0	0	0	0
Charles, Irvin	14-0	5	0	5	0	0	0	0	0	0	0
Miller, Jarvis	14-0	2	3	5	0	0	0	0	0	0	0
Julius, Joe	13-0	2	1	3	0	0	0	0	0	0	0
Castagna, Colin	7-0	1	1	2	1.0-2	0	0	0	0	0	0
Dowrey, Derek	14-6	1	1	2	0	0	0	0	0	0	0
Johnson, Jan	1-0	1	1	2	0	0	0	0	0	0	0
Taylor, Garrett	12-0	1	1	2	0	0	0	1	0	0	0
Thompkins, DeAndre	13-7	2	0	2	0	0	0	0	0	0	0
Bates, Ryan	14-14	1	0	1	0	0	0	0	0	0	0
Bentley, Gordon	8-0	1	0	1	0	0	0	0	0	0	0
Gillikin, Blake	14-0	1	0	1	0	0	0	0	0	0	0
Hamilton, DeAndre	14-13	1	0	1	0	0	0	0	0	0	0
McPhearson, Josh	6-0	0	1	1	0	0	0	0	0	0	0
Wright, Chasz	14-5	1	0	1	0	0	0	0	0	0	0
Penn State											
reiiii State	14-0	542	542	1084	113-442	40-270	10-126	50	17	11-19	11

JUU	טאוווע	SUMI	IAIII								
Plays \	Yds	Time	Result	Qtr.	Scoring Play	Play	s Yds	Time	Result	Qtr.	Scoring Play
KENT S	TATE (	6)				IOW	A (7)				
	79	3:23	TD	1	Hamilton 4-yard pass from McSorley (McSorley rush failed)	6	52	2:17	TD	1	Blacknall 19-yard pass from McSorley (Davis, T. kick
	13	0:41	TD	2	Barkley 7-yard run (Davis, T. kick)	6	80	3:07	TD	2	Barkley 57-yard run (Davis, T. kick
	49	4:18	FG	2	Davis, T. 29-yard field goal	4	62	1:21	TD	2	McSorley 1-yard run (Davis, T. kick)
	-	-	TD	3	Oruwariye 30-yard interception return (Davis, T. kick)	10	63	4:13	FG	2	Davis, T. 30-yard field goa
	49	2:39	FG	3	Davis, T. 28-yard field goal	11	31	4:20	FG	3	Davis, T. 37-yard field goa
	67	2:38	TD	4	Gesicki 30-yard pass from McSorley (Davis, T. kick)	1	44	0:08	TD	4	Barkley 44-yard pass from McSorley (Davis, T. kick
						6	58	3:26	TD	4	Stevens 13-yard run (Davis, T. kick)
ITT (6	5 <b>)</b> 15	0:09	TD	1	Barkley 3-yard run (Davis, T. kick)	INDI	IANA (7)				
	83	2:35	TD	2	Barkley 1-yard run (Davis, T. kick)	7	60	3:32	TD	1	McSorley 10-yard run (Davis, T. kick
	46	0:39	TD	3	Barkley 40-yard pass from McSorley (Davis, T. kick)	1	6	0:06	TD	2	Godwin 6-yard pass from McSorley (Davis, T. kick
	68	2:04	TD	4	Barkley 1-yard run (Davis, T. kick)	4	70	2:04	TD	3	Godwin 21-yard pass from McSorley (Davis, T. kick
	-9	1:31	FG	4	Davis, T. 38-yard field goal	5	74	2:06	TD	4	Barkley 4-yard run (Davis, T. kick
	60	1:30	TD	4	Barkley 2-yard run (Hamilton pass from McSorley)	7	57	2:53	TD	4	Barkley 2-yard run (Davis, T. kick
				•	, - ,, ,	4	0	1:42	FG	4	Davis, T. 39-yard field goa
EMPL	F (6)					-	-	-	TD	4	Brown, T. 9-yard fumble recovery (Davis, T. kick
	55	0:42	TD	1	Godwin 52-yard pass from McSorley (Davis, T. kick)						
	69	5:57	TD	1	Robinson 3-yard run (Davis, T. kick)	RUT	GERS (8)				
	53	3:14	TD	2	McSorley 2-yard run (Davis, T. kick)	11	46	4:14	FG	1	Davis, T. 32-yard field go
	48	3:50	FG	3	Davis, T. 40-yard field goal	11	64	2:27	FG	1	Davis, T. 34-yard field go
	71	4:05	FG	4	Davis, T. 30-yard field goal	7	6	1:41	FG	2	Davis, T. 40-yard field go
	75	0:50	TD	4	Barkley 55-yard run (Davis, T. kick)	3	10	1:20	TD	3	Barkley 1-yard run (Davis, T. kick
						8	41	3:54	FG	3	Davis, T. 32-yard field go
ICUIC	CAN /2					6	63	2:01	TD	3	Robinson 2-yard run (Fessler pass failed
	<b>3AN (2</b> 71	2:01	FG	2	Davis, T. 21-yard field goal	12	95	5:54	TD	4	Allen, Mark 27-yard pass from McSorley (Davis, T. kicl
	71 75	6:20	TD	3 4	Godwin 8-yard pass from McSorley (Davis, T. kick)	4	74	2:03	TD	4	Stevens 12-yard run (Davis, T. kicl
					,						
INNE	SOTA (	(6)					HIGAN S				
	73	3:49	FG	2	Davis, T. 19-yard field goal	10	60	4:24	FG	2	Davis, T. 35-yard field goa
	80	0:52	TD	3	Charles 80-yard pass from McSorley (Davis, T. kick)	10	78	4:57	TD	2	Barkley 1-yard run (Davis, T. kick
	33	0:57	FG	3	Davis, T. 27-yard field goal	5	52	2:11	TD	3	Godwin 34-yard pass from McSorley (Davis, T. kick
	85	2:06	TD	3	McSorley 6-yard run (Davis, T. kick)	5	69	1:51	TD	3	Gesicki 45-yard pass from McSorley (Davis, T. kicl
	53	0:52	FG	4	Davis, T. 40-yard field goal	2 4	62	0:49	TD	3	Godwin 59-yard pass from McSorley (Davis, T. kick
	25		TD	OT	Barkley 25-yard run	4	42 83	1:49 0:46	TD TD	4 4	Robinson 14-yard run (Davis, T. kick
						4	63	0.40	Iυ	4	Robinson 40-yard pass from McSorley (Davis, T. kick
	AND (	-				WIS	CONSIN (	(6)			
	84	2:27	TD	1	Gesicki 5-yard pass from McSorley (Davis, T. kick)	5	75	1:56	TD	1	Gesicki 33-yard pass from McSorley (Davis, T. kick
	42	4:46	FG	2	Davis, T. 30-yard field goal	8	90	1:27	TD	2	Blacknall 40-yard pass from McSorley (Davis, T. kick
	67	4:18	TD	2	McSorley 9-yard run (Davis, T. kick)	1	70	0:11	TD	3	Blacknall 70-yard pass from McSorley (Davis, T. kick
	70	0:26	TD	2	Barkley 45-yard run (Davis, T. kick)	8	63	3:17	TD	3	Barkley 1-yard run (Davis, T. kick
	70	0:42	TD	3	Thompkins 70-yard pass from McSorley (Davis, T. kick)	4	81	1:30	TD	4	Barkley 18-yard pass from McSorley (Davis, T. kicl
	51	2:25	TD	4	Sanders 25-yard run (Davis, T. kick)	9	58	4:38	FG	4	Davis, T. 24-yard field go
יחוט כ	TATE (	4)									
	74	1:00	TD	2	Godwin 20-yard pass from McSorley (Davis, T. kick)	USC					
	90	1:20	FG	4	McSorley 2-yard run (Davis, T. kick)	9	70	3:37	TD	2	Barkley 24-yard run (Davis, T. kick
	12	2:09	FG	4	Davis, T. 34-yard field goal	4	71	1:31	TD	2	Godwin 30-yard pass from McSorley (Davis, T. kick
	-	-	TD	4	Haley 60-yard blocked FG return (Davis, T. kick)	13	75	5:22	TD	2	Gesicki 11-yard pass from McSorley (Davis, T. kick
				•	, , ,,	1	79	0:17	TD	3	Barkley 79-yard run (Davis, T. kick
ווחחוו	JE (10)					1	72	0:11	TD	3	Godwin 72-yard pass from McSorley (Davis, T. kick
			TD	1	Parklay 2 yard run (Davic T kick)	1	3	0:05	TD	3	McSorley 3-yard run (Davis, T. kicl
	85 82	3:27 1:09	TD TD	1	Barkley 3-yard run (Davis, T. kick) Godwin 38-yard pass from McSorley (Davis, T. kick)	8	82	4:46	TD	3	Barkley 7-yard pass from McSorley (Davis, T. kicl
				2							
	72	4:21	FG	2	Davis, T. 33-yard field goal						
	24	1:18	TD	3	Godwin 1-yard pass from McSorley (Davis, T. kick)						
	24	0:39	TD	3	Robinson 4-yard run (Davis, T. kick)						
	61	1:42	FG	3	Davis, T. 29-yard field goal						
	40	1:14	TD	3	Sanders 21-yard pass from McSorley (Davis, T. kick)						
	81	0:13	TD	4	Barkley 81-yard run (Davis, T. kick)						
	58	3:07	TD	4	Allen, Mark 1-yard run (Davis, T. kick)						
	28	2:16	TD	4	Robinson 19-yard run (Davis, T. kick)						



First Decess   19		ver:	Æ	TEL	-4 111/211	Ann.	,,,,,,	0011	at Birn	IOU.			HCI.	unc	
Pubbly   9   5   0   3   7   21   5   11   15   3   5   4   3   7   7   21   5   11   15   15   15   16   16   16	First Dawns														US( 23
Penning   9															8
Prompty															12
Interruption   145   74															3
Publish plant programmer   Section   Company															21
Money Provide   13.3   2.4   3.1   2.5   4.9   6.0   3.1   6.8   6.9   1.7   6.9   2.3   1.8															33
Publish placebooms															6.
Transformer  Trans															3
Table   1															22
Net Park Parking   209   332   287   121   233   132   134   244   240   332   230   386   384   240															1
Compelence   16															2
Attempts															1
Interceptors	<u> </u>														2
Varie Price Price   Color   13   13   15   15   12   15   15   15   15   15	<u>'</u>														
Variable Procuragetion   13.1   13.8   15.9   7.6   17.6   17.5   17.5   17.5   21.8   20.8   12.4   21.4   17.5				<u> </u>											8
Probably Computer   Prob	<u>'</u>														14
Value   President   Value															- 1-
Figs.   69   65   61   55   70   81   60   61   70   75   82   87   60   72   72   72   72   72   72   72   7															
VarisherPerign   5.1   6.2   6.6   3.5   6.7   6.5   4.6   8.1   8.6   5.5   5.7   8.1   7.2   1.1															6
Semilestant   2-1   5-3   5-2   1-1   0-0   2-1   2-1   1-0   0-0   0-0   1-1   0-0   2-2   2-1   2-															7.
Freedite-Funds   5-53   4-35   7-62   2-13   5-65   7-79   1-5   1-191   9-86   5-40   3-15   1-15   1-325   5-75   1-15   1-191   9-86   5-40   3-15   1-15   1-325   5-75   1-15   1-191   9-86   5-40   3-15   1-15   1-326   5-75   1-15   1-191															1
Vantablanch   6,202   5-223   3-105   6-270   6-235   6-177   7-264   3-124   2-81   6-233   3-143   4-187   2-98   5-270   7-270															
Verbole Problem   Vario   Va															
Met March Per Part   43   41.4   23.3   38.0   33.7   25.3   38.3   34.0   40.5   35.5   43.0   46.8   46.9   4															5-2
Morison   1															50
September   Sept															43
Description   Teach															
Fair Catch															3
Glooffs-Parker Facts Per Kiderf Facts Pe															
Second Columb   Second Colum				•			•								- (
The truth's Per Roboff   40.1   32.3   43.0   44.0   44.8   42.0   41.8   43.9   42.4   42.4   36.2   45.0   41.1   4   Touthback   6   4   6   0   3   2   1   5   3   3   4   4   4   4   4   4   4   4															8-4
Foundhacks															57
Part Returns															40
Your Part   Your															1
Touchdowns															1
Yards Per Return   5.5   15.2   1.0   0.0   1.0   8.0   3.0   0.0   2.0   8.8   20.0   0.0   5.0   1															1
Name															(
Yards	Yards Per Return			1.0								20.0		5.0	18
Touchdowns															5
Yards Per Return   22.0   22.0   20.8   22.3   13.0   16.7   22.2   9.0   25.7   15.8   12.0   21.0   20.8   22.8   22.8   22.8   11.0   1.0   0   0   0   0   0   0   0   0   0	Yards		110		67	26			27	77	79	12	63	83	11
Tarkereptions   2	Touchdowns	0	0	0	0	0	0	0	0		0	0	0	0	(
Yards	Yards Per Return	22.0	22.0	20.8	22.3	13.0	16.7	22.2	9.0	25.7	15.8	12.0	21.0	20.8	22
Touchdowns	Interceptions	2	1	1	0	1	1	0	2	1	0	0	0	0	•
Fumble Recoveries 1 1 1 0 0 0 0 1 0 0 1 0 0 0 1 0 0 0 0	Yards	30	8	14	0	0	0	0	40	10	0	0	0	0	2
Returns Fards 1-6 1-4 1-9 1-9 1-9	Touchdowns	1	0	0	0	0	0	0	0	0	0	0	0	0	(
Touchdowns	Fumble Recoveries	1	1	0	0	0	1	0	2	0	5	0	1	0	(
Miscellaneous Yards   0	Returns-Yards	1-6	1-4	-	-	-	-	-	-	-	1-9	-	-	-	
Possession Times	Touchdowns	0	0	0	0	0	0	1	0	0	1	0	0	0	(
1st Quarter         6:34         4:57         10:05         6:30         6:58         9:08         7:45         4:57         8:27         9:06         8:21         6:08         5:05         4           2nd Quarter         8:05         6:21         7:29         4:04         6:07         10:02         5:32         7:23         8:46         8:58         6:31         7:02         7:16         1           3rd Quarter         5:47         4:31         5:56         6:16         5:10         8:12         4:53         5:46         7:46         5:48         8:34         4:51         3:344         5           4th Quarter         6:38         8:42         5:03         7:21         4:56         7:38         4:42         7:07         10:04         9:47         10:16         7:35         6:58         6:58         6:37         4:51         3:44         5         5:6         6:58         7:61         4:51         3:44         5         7:61         4:51         3:44         5         5:6         6:58         6:38         6:34         4:51         3:44         5         6:58         6:38         7:07         10:04         4:01         10:06         9:07         0:01	Miscellaneous Yards	0	0	0	0	0	0	72	0	0	0	0	0	0	(
2nd Quarter         8:05         6:21         7:29         4:04         6:07         10:02         5:32         7:23         8:46         8:58         6:31         7:02         7:16         11           3rd Quarter         5:47         4:31         5:56         6:16         5:10         8:12         4:53         5:46         7:46         5:48         8:34         4:51         3:44         5           4th Quarter         6:38         8:42         5:03         7:21         4:56         7:38         4:42         7:07         10:04         9:47         10:16         7:35         6:58         6:58           3rd-Down Conversions         5-of-14         2-of-19         2-of-12         4-of-15         5-of-13         2-of-9         7-of-14         4-of-14         10-of-19         4-of-10         3:of-10         4-of-14         10-of-19         4-of-10         3:of-10         4-of-13         1-of-1         1-of-11         1-of-11         1-of-14         4-of-14         10-of-19         4-of-10         3:of-10         4:of-14         11-of-11         1-of-14         1-of-12         1-of-14         1-of-12         1-of-14         1-of-12         1-of-12         1-of-22         1-of-22         1-of-22         1-of-22	Possession Times	27:04	24:31	28:33	24:11	23:11	35:00	22:52	25:13	35:03	33:39	33:42	25:36	23:03	26
3rd Quarter   5:47	1st Quarter	6:34	4:57	10:05	6:30	6:58	9:08	7:45	4:57	8:27	9:06	8:21	6:08	5:05	4:
3rd Quarter   5:47		8:05	6:21	7:29	4:04	6:07		5:32	7:23	8:46		6:31	7:02		10
4th Quarter         6:38         8:42         5:03         7:21         4:56         7:38         4:42         7:07         10:04         9:47         10:16         7:35         6:58         6           3rd-Down Conversions         5-0f-14         2-of-10         2-of-9         2-of-12         4-of-15         5-of-13         2-of-13         2-of-9         7-of-14         4-of-10         10-of-10         4-of-10         3-of-10         4-of-14           4th-Down Conversions         0-of-1         1-of-1         2-of-2         2-of-3         1-of-2         1-of-1         1-of-1         1-of-1         0-of-2         1-of-2         0-of-0         0-of-3															5:
Grid-Down Conversions         5-of-14         2-of-10         2-of-9         2-of-12         4-of-15         5-of-13         2-of-13         2-of-9         7-of-14         4-of-14         10-of-19         4-of-10         3-of-10         4-of-14           4th-Down Conversions         0-of-1         1-of-1         2-of-2         2-of-3         1-of-2         1-of-1         0-of-1         1-of-2         0-of-0         0-of-3															6:
Red Zone Scoring 4-5 5-5 4-6 2-2 3-3 3-4 3-4 8-8 5-7 5-5 7-8 3-4 3-3 3-5 Touchdowns 2-5 4-5 2-6 1-2 1-3 2-4 2-4 6-8 3-7 4-5 3-8 2-4 2-3 3-7 Field Goals 2-5 1-5 2-6 1-2 2-3 1-4 1-4 2-8 2-7 1-5 4-8 1-4 1-3 (0.5 5 1 1 1 1 1 1 1 1 1 1 1 1 1 1 1 1 1 1	3rd-Down Conversions	5-of-14	2-of-10	2-of-9	2-of-12	4-of-15	5-of-13	2-of-13	2-of-9	7-of-14	4-of-14	10-of-19	4-of-10	3-of-10	4-0
Touchdowns 2-5 4-5 2-6 1-2 1-3 2-4 2-4 6-8 3-7 4-5 3-8 2-4 2-3 5-5 1-5 1-5 2-6 1-2 2-3 1-4 1-4 2-8 2-7 1-5 4-8 1-4 1-3 (0.5 1-2 1-3 1-3 1-4 1-4 1-4 1-5 1-5 1-5 1-5 1-5 1-5 1-5 1-5 1-5 1-5	4th-Down Conversions	0-of-1	1-of-1	2-of-2	2-of-3	1-of-2	1-of-1	0-of-1	1-of-1	1-of-1	0-of-2	1-of-2	0-of-0	0-of-3	0-0
Field Goals 2-5 1-5 2-6 1-2 2-3 1-4 1-4 2-8 2-7 1-5 4-8 1-4 1-3 ( Sacks By-Yards 7-54 0-0 3-19 0-0 2-8 4-27 6-38 1-6 4-22 3-37 3-15 4-29 2-12 1 PAT Kicks 3-3 4-4 4-4 1-1 2-2 5-5 3-3 8-8 5-5 6-6 3-3 6-6 5-5 7 Field Goals 2-2 1-1 2-2 1-1 3-3 1-1 1-2 2-2 2-3 1-1 4-4 1-1 1-1 (  Total Points 33 39 34 10 29 38 24 62 41 45 39 45 38 1 1 1 1 1 1 1 1 1 1 1 1 1 1 1 1 1 1	Red Zone Scoring	4-5	5-5	4-6	2-2	3-3	3-4	3-4	8-8	5-7	5-5	7-8	3-4	3-3	3-
Sacks By-Yards         7-54         0-0         3-19         0-0         2-8         4-27         6-38         1-6         4-22         3-37         3-15         4-29         2-12         1           PAT Kicks         3-3         4-4         4-4         1-1         2-2         5-5         3-3         8-8         5-5         6-6         3-3         6-6         5-5         7           Field Goals         2-2         1-1         2-2         1-1         3-3         1-1         1-2         2-2         2-3         1-1         4-4         1-1         1-1         1-1         0           Fotal Points         33         39         34         10         29         38         24         62         41         45         39         45         38           Touchdowns Rushing         1         4         3         0         2         3         1         5         3         3         3         2         1           Touchdowns Passing         2         1         1         1         1         2         1         3         2         2         1         4         4         4         4         4         4         4<	Touchdowns	2-5	4-5	2-6	1-2	1-3	2-4	2-4	6-8	3-7	4-5	3-8	2-4	2-3	3-
PAT Kicks 3-3 4-4 4-4 1-1 2-2 5-5 3-3 8-8 5-5 6-6 3-3 6-6 5-5 7 Field Goals 2-2 1-1 2-2 1-1 3-3 1-1 1-2 2-2 2-3 1-1 4-4 1-1 1-1 (0.00000000000000000000000000000000000	Field Goals	2-5	1-5	2-6	1-2	2-3	1-4	1-4	2-8	2-7	1-5	4-8	1-4	1-3	0
PAT Kicks 3-3 4-4 4-4 1-1 2-2 5-5 3-3 8-8 5-5 6-6 3-3 6-6 5-5 7  Field Goals 2-2 1-1 2-2 1-1 3-3 1-1 1-2 2-2 2-3 1-1 4-4 1-1 1-1 (0.00000000000000000000000000000000000	Sacks Bv-Yards	7-54	0-0	3-19	0-0	2-8			1-6				4-29		1
Field Goals 2-2 1-1 2-2 1-1 3-3 1-1 1-2 2-2 2-3 1-1 4-4 1-1 1-1 (0.00000000000000000000000000000000000		3-3	4-4	4-4	1-1	2-2	5-5	3-3	8-8	5-5		3-3	6-6	5-5	7
Fotal Points   33   39   34   10   29   38   24   62   41   45   39   45   38   45   45   45   45   45   45   45   4															0
Touchdowns Rushing         1         4         3         0         2         3         1         5         3         3         3         2         1           Touchdowns Passing         2         1         1         1         1         2         1         3         2         2         1         4         4           Touchdown Returns         0         <		·-			<u> </u>	- <del>-</del>	<u> </u>			<u> </u>	<u> </u>		<u> </u>	<u> </u>	
Touchdowns Rushing         1         4         3         0         2         3         1         5         3         3         3         2         1           Touchdowns Passing         2         1         1         1         1         2         1         3         2         2         1         4         4           Touchdown Returns         0         <	Total Points	33	39	34	10	29	38	24	62	41	45	39	45	38	4
Touchdowns Passing         2         1         1         1         1         2         1         3         2         2         1         4         4           Touchdown Returns         0															
Touchdown Returns         0															
Other Touchdowns         1         0															
Safeties         0<															
Kick PAT-Attempts         3-3         4-4         4-4         1-1         2-2         5-5         3-3         8-8         5-5         6-6         3-3         6-6         5-5         2           2pt PAT-Attempts         0-1         1-1         0-0 </td <td></td>															
2pt PAT-Attempts         0-1         1-1         0-0															7
Field Goals-Attempts 2-2 1-1 2-2 1-1 3-3 1-1 1-2 2-2 2-3 1-1 4-4 1-1 1-1 (															7
· · · · · · · · · · · · · · · · · · ·															0
															0

Rushing Passing Penalty  Net Yards Rushing  Rushing Attempts  Average Per Rush  Rushing Touchdowns  Yards Gained	KSU 16													
Rushing Passing Penalty  Net Yards Rushing Rushing Attempts Average Per Rush Rushing Touchdowns	16	at PITT	TEM	at MICH	MINN	UMD	OSU	at PUR	IOWA	at IND	at RU	MSU	WIS	USC
Passing Penalty  Net Yards Rushing  Rushing Attempts  Average Per Rush  Rushing Touchdowns		19	13	25	31	11	19	20	14	20	5	26	22	33
Penalty  Net Yards Rushing  Rushing Attempts  Average Per Rush  Rushing Touchdowns	8	13	2	14	13	8	9	4	2	5	3	11	11	6
Net Yards Rushing Rushing Attempts Average Per Rush Rushing Touchdowns	6	6	9	10	14	3	9	12	8	15	2	14	9	23
Rushing Attempts Average Per Rush Rushing Touchdowns	2	0	2	1	4	0	1	4	4	0	0	1	2	4
Average Per Rush Rushing Touchdowns	150	341	38	326	228	170	168	46	30	110	39	109	241	122
Rushing Touchdowns	41	56	28	49	48	38	40	26	26	41	33	42	49	34
	3.7	6.1	1.4	6.7	4.8	4.5	4.2	1.8	1.2	2.7	1.2	2.6	4.9	3.6
Yards Gained	0	3	3	6	1	1	1	1	0	2	0	0	3	1
	219	359	70	340	247	212	220	82	56	164	84	151	271	128
Yards Lost	69	18	32	14	19	42	52	36	26	54	45	42	30	6
Net Yards Passing	129	91	286	189	241	100	245	295	204	344	48	234	174	453
Completions	14	11	25	21	24	10	28	36	18	24	7	25	16	33
Attempts	28	15	34	35	41	16	43	55	26	41	17	46	21	54
Interceptions	2	1	1	0	1	1	0	2	1	0	0	0	0	1
Yards Per Attempt	4.6	6.1	8.4	5.4	5.9	6.2	5.7	5.4	7.8	8.4	2.8	5.1	8.3	8.4
Yards Per Completion	9.2	8.3	11.4	9.0	10.0	10.0	8.8	8.2	11.3	14.3	6.9	9.4	10.9	13.7
Passing Touchdowns	0	3	0	1	1	1	1	2	2	2	0.5	0	0	5
Total Offensive Yards	279	432	324	515	469	270	413	341	234	454	87	343	415	575
Plays	69	71	62	84	89	54	83	81	52	82	50	88	70	88
Yards Per Play	4.0	6.1	5.2	6.1	5.3	5.0	5.0	4.2	4.5	5.5	1.7	3.9	5.9	6.5
Fumbles-Lost	2-1	2-1	0-0	0.1	0-0	1-1	2-0	3-2	0-0	5.5 5-5	3-0	1-1	2-0	0.5
Penalties-Yards	6-47	10-79	13-118	7-80	8-83	5-54	2-0 8-45	8-76	4-24	5-5 8-80	6-50	4-23	4-40	
Penaities-yards	6-4/	5-213	6-225	7-80 1-44	6-239	7-279	8-45 8-318	5-234	6-241	5-218	12-410	5-232	4-40	10-85 4-177
Yards Per Punt	41.0	42.6	37.5	44.0	39.8	39.9	39.8	46.8	40.2	43.6	34.2	46.4	34.8	44.2
Net Yards Per Punt	37.3	30.4	36.5	44.0	32.8	38.7	37.9	42.8	39.8	36.6	30.8	42.4	33.5	39.8
Inside 20	0	1	1	0	3	0	3	0	1	1	3	1	2	0
50+ Yard Kicks	0	0	0	0	1	0	2	2	0	0	1	1	0	1
Touchbacks	0	0	0	0	2	0	0	1	0	0	1	1	0	0
Fair Catch	1	0	0	1	1	6	2	3	2	0	6	3	2	3
Kickoffs-Yards	4-242	7-430	6-295	8-518	6-351	3-177	5-300	5-226	3-194	6-344	1-58	5-288	6-386	9-563
Yards Per Kickoff	60.5	61.4	49.2	64.8	58.5	59.0	60.0	45.2	64.7	57.3	58.0	57.6	64.3	62.6
Net Yards Per Kickoff	38.5	38.6	31.2	40.8	41.7	42.3	37.2	39.8	39.0	40.0	46.0	40.0	42.2	41.9
Touchbacks	0	2	1	5	3	0	1	0	0	1	0	1	2	3
Punt Returns	2	1	0	2	1	4	2	2	0	1	2	0	1	3
Yards	2	1	0	54	13	25	-4	22	0	0	14	0	0	19
Touchdowns	0	0	0	0	0	0	0	0	0	0	0	0	0	0
Yards Per Return	1.0	1.0	0.0	27.0	13.0	6.2	-2.0	11.0	0.0	0.0	7.0	0.0	0.0	6.3
Kickoff Returns	1	3	0	3	3	5	5	5	4	4	5	3	3	6
Yards	22	98	0	27	52	84	80	97	78	77	97	53	62	114
Touchdowns	0	0	0	0	0	0	0	0	0	0	0	0	0	0
Yards Per Return	22.0	32.7	0.0	9.0	17.3	16.8	16.0	19.4	19.5	19.2	19.4	17.7	20.7	19.0
Interceptions	0	1	1	1	0	0	0	0	0	2	0	0	0	3
Yards	0	0	17	22	0	0	0	0	0	50	0	0	0	53
	0	0	0	0								0		
Touchdowns					0	0	0	0	0	0	0	0	0	0
Fumble Recoveries	1	3	2	1	0	0	1	•	0	0	1		1	0
Returns-Yards	1-20	1-9	-	1-9	-	-	-	-	-	-	-	-	1-12	-
Touchdowns	11	0	0	0	0	0	0	0	0	0	0	0	11	0
Miscellaneous Yards	0	0	0	0	0	0	-2	0	0	0	0	0	0	0
Possession Times	32:56	35:29	31:27	35:49	36:49	25:00	37:08	34:47	24:57	26:21	26:18	34:24	36:57	33:21
1st Quarter	8:26	10:03	4:55	8:30	8:02	5:52	7:15	10:03	6:33	5:54	6:39	8:53	9:55	10:34
2nd Quarter	6:55	8:39	7:31	10:56	8:53	4:58	9:28	7:37	6:14	6:02	8:29	7:58	7:44	4:46
3rd Quarter	9:13	10:29	9:04	8:44	9:50	6:48	10:07	9:14	7:14	9:12	6:26	10:09	11:16	9:35
Jiu Quai lei	8:22	6:18	9:57	7:39	10:04	7:22	10:18	7:53	4:56	5:13	4:44	7:25	8:02	8:26
4th Quarter	5-of-17	4-of-12	3-of-13	11-of-16	6-of-17	4-of-13	9-of-22	9-of-21	2-of-10	8-of-17	1-of-14	9-of-20	5-of-12	8-of-1
	0-of-1	0-of-0	2-of-3	2-of-4	1-of-1	0-of-2	1-of-2	1-of-1	1-of-2	0-of-2	0-of-0	0-of-2	0-of-1	0-of-0
4th Quarter	2-3	6-6	4-4	6-6	4-5	1-2	2-2	2-2	1-1	3-4	0-1	4-4	3-3	5-5
4th Quarter  3rd-Down Conversions				6-6		1-2	0-2	2-2	1-1	3-4	0-1	0-4	2-3	4-5
4th Quarter  3rd-Down Conversions  4th-Down Conversions	0-3	6-6	3-4	0-0	1-5	1 4								
4th Quarter 3rd-Down Conversions 4th-Down Conversions Red Zone Scoring		6-6 0-6	3-4 1-4	0-6	3-5	0-2	2-2	0-2	0-1	0-4	0-1	4-4	1-3	1-5
4th Quarter 3rd-Down Conversions 4th-Down Conversions Red Zone Scoring Touchdowns Field Goals	0-3 2-3	0-6		0-6	3-5	0-2					0-1 <b>1-1</b>		1-3	1-5
4th Quarter 3rd-Down Conversions 4th-Down Conversions Red Zone Scoring Touchdowns Field Goals Sacks By-Yards	0-3 2-3 <b>1-11</b>	0-6 <b>4-33</b>	1-4 <b>0-0</b>	0-6 <b>6-27</b>	3-5 <b>0-0</b>	0-2 <b>3-30</b>	1-1	1-10	1-7	3-23	1-1	1-8	1-3 <b>1-7</b>	1-5 <b>1-3</b>
4th Quarter 3rd-Down Conversions 4th-Down Conversions Red Zone Scoring Touchdowns Field Goals Sacks By-Yards PAT Kicks	0-3 2-3 1-11 1-1	0-6 <b>4-33</b> <b>6-6</b>	1-4 <b>0-0</b> <b>3-3</b>	0-6 <b>6-27</b> <b>7-7</b>	3-5 <b>0-0</b> <b>2-2</b>	0-2 3-30 2-2	1-1 1-2	1-10 3-3	1-7 2-2	3-23 4-4	1-1 0-0	1-8 0-0	1-3 1-7 4-4	1-5 <b>1-3</b> <b>5-5</b>
4th Quarter 3rd-Down Conversions 4th-Down Conversions Red Zone Scoring Touchdowns Field Goals Sacks By-Yards PAT Kicks	0-3 2-3 <b>1-11</b>	0-6 <b>4-33</b>	1-4 <b>0-0</b>	0-6 <b>6-27</b>	3-5 <b>0-0</b>	0-2 <b>3-30</b>	1-1	1-10	1-7	3-23	1-1	1-8	1-3 <b>1-7</b>	1-5 <b>1-3</b> <b>5-5</b>
4th Quarter 3rd-Down Conversions 4th-Down Conversions Red Zone Scoring Touchdowns Field Goals Sacks By-Yards PAT Kicks Field Goals	0-3 2-3 1-11 1-1 2-3	0-6 4-33 6-6 0-1	1-4 0-0 3-3 2-2	0-6 <b>6-27</b> <b>7-7</b> <b>0-0</b>	3-5 0-0 2-2 4-4	0-2 3-30 2-2 0-0	1-1 1-2 2-3	1-10 3-3 1-2	1-7 2-2 0-0	3-23 4-4 1-1	1-1 0-0 0-1	1-8 0-0 4-4	1-3 1-7 4-4 1-2	1-5 1-3 5-5 3-5
4th Quarter 3rd-Down Conversions 4th-Down Conversions Red Zone Scoring Touchdowns Field Goals Sacks By-Yards PAT Kicks Field Goals	0-3 2-3 1-11 1-1 2-3	0-6 4-33 6-6 0-1	1-4 0-0 3-3 2-2	0-6 6-27 7-7 0-0	3-5 0-0 2-2 4-4	0-2 3-30 2-2 0-0	1-1 1-2 2-3	1-10 3-3 1-2	1-7 2-2 0-0	3-23 4-4 1-1	1-1 0-0 0-1	1-8 0-0 4-4	1-3 1-7 4-4 1-2	1-5 1-3 5-5 3-5
4th Quarter 3rd-Down Conversions 4th-Down Conversions Red Zone Scoring Touchdowns Field Goals Sacks By-Yards PAT Kicks Field Goals Total Points Touchdowns Rushing	0-3 2-3 1-11 1-1 2-3 13	0-6 4-33 6-6 0-1 42	1-4 0-0 3-3 2-2 27	0-6 6-27 7-7 0-0	3-5 0-0 2-2 4-4 26	0-2 3-30 2-2 0-0	1-1 1-2 2-3 21	1-10 3-3 1-2 24	1-7 2-2 0-0 14	3-23 4-4 1-1 31 2	1-1 0-0 0-1 0	1-8 0-0 4-4 12 0	1-3 1-7 4-4 1-2 31	1-5 1-3 5-5 3-5 52
4th Quarter 3rd-Down Conversions 4th-Down Conversions Red Zone Scoring Touchdowns Field Goals Sacks By-Yards PAT Kicks Field Goals Total Points Touchdowns Rushing Touchdowns Passing	0-3 2-3 1-11 1-1 2-3 13 0	0-6 4-33 6-6 0-1 42 3	1-4 0-0 3-3 2-2 27 3 0	0-6 6-27 7-7 0-0 49 6	3-5 0-0 2-2 4-4 26 1	0-2 3-30 2-2 0-0 14 1	1-1 1-2 2-3 21 1	1-10 3-3 1-2 24 1	1-7 2-2 0-0 14 0 2	3-23 4-4 1-1 31 2	1-1 0-0 0-1 0 0	1-8 0-0 4-4 12 0	1-3 1-7 4-4 1-2 31 3 0	1-5 1-3 5-5 3-5 52 1
4th Quarter 3rd-Down Conversions 4th-Down Conversions Red Zone Scoring Touchdowns Field Goals Sacks By-Yards PAT Kicks Field Goals  Total Points Touchdowns Rushing Touchdowns Passing Touchdown Returns	0-3 2-3 1-11 1-1 2-3 13 0 1	0-6 4-33 6-6 0-1 42 3 3 0	1-4 0-0 3-3 2-2 27 3 0	0-6 6-27 7-7 0-0 49 6 1	3-5 0-0 2-2 4-4 26 1 0	0-2 3-30 2-2 0-0 14 1 0	1-1 1-2 2-3 21 1 1	1-10 3-3 1-2 24 1 2	1-7 2-2 0-0 14 0 2	3-23 4-4 1-1 31 2 2	1-1 0-0 0-1 0 0 0	1-8 0-0 4-4 12 0 0	1-3 1-7 4-4 1-2 31 3 0	1-5 1-3 5-5 3-5 52 1 5
4th Quarter 3rd-Down Conversions 4th-Down Conversions Red Zone Scoring Touchdowns Field Goals Sacks By-Yards PAT Kicks Field Goals Total Points Touchdowns Rushing Touchdowns Passing	0-3 2-3 1-11 1-1 2-3  13 0 0 1	0-6 4-33 6-6 0-1 42 3	1-4 0-0 3-3 2-2 27 3 0	0-6 6-27 7-7 0-0 49 6	3-5 0-0 2-2 4-4 26 1	0-2 3-30 2-2 0-0 14 1	1-1 1-2 2-3 21 1	1-10 3-3 1-2 24 1	1-7 2-2 0-0 14 0 2	3-23 4-4 1-1 31 2	1-1 0-0 0-1 0 0	1-8 0-0 4-4 12 0	1-3 1-7 4-4 1-2 31 3 0	1-5 1-3 5-5 3-5 52 1
4th Quarter 3rd-Down Conversions 4th-Down Conversions Red Zone Scoring Touchdowns Field Goals Sacks By-Yards PAT Kicks Field Goals  Total Points Touchdowns Rushing Touchdowns Passing Touchdown Returns	0-3 2-3 1-11 1-1 2-3 13 0 1	0-6 4-33 6-6 0-1 42 3 3 0	1-4 0-0 3-3 2-2 27 3 0	0-6 6-27 7-7 0-0 49 6 1	3-5 0-0 2-2 4-4 26 1 0	0-2 3-30 2-2 0-0 14 1 0	1-1 1-2 2-3 21 1 1	1-10 3-3 1-2 24 1 2	1-7 2-2 0-0 14 0 2	3-23 4-4 1-1 31 2 2	1-1 0-0 0-1 0 0 0	1-8 0-0 4-4 12 0 0	1-3 1-7 4-4 1-2 31 3 0	1-5 1-3 5-5 3-5 52 1 5
4th Quarter 3rd-Down Conversions 4th-Down Conversions Red Zone Scoring Touchdowns Field Goals Sacks By-Yards PAT Kicks Field Goals  Total Points Touchdowns Rushing Touchdowns Passing Touchdown Returns Other Touchdowns	0-3 2-3 1-11 1-1 2-3  13 0 0 1	0-6 4-33 6-6 0-1 42 3 0 0	1-4 0-0 3-3 2-2 27 3 0	0-6 6-27 7-7 0-0 49 6 1 0	3-5 0-0 2-2 4-4 26 1 0 0	0-2 3-30 2-2 0-0  14 1 0 0	1-1 1-2 2-3 21 1 0 0	1-10 3-3 1-2 24 1 2 0	1-7 2-2 0-0 14 0 2 0	3-23 4-4 1-1 31 2 2 0	1-1 0-0 0-1 0 0 0 0	1-8 0-0 4-4 12 0 0 0	1-3 1-7 4-4 1-2 31 3 0	1-5 1-3 5-5 3-5 52 1 5 0
4th Quarter 3rd-Down Conversions 4th-Down Conversions Red Zone Scoring Touchdowns Field Goals Sacks By-Yards PAT Kicks Field Goals  Total Points Touchdowns Rushing Touchdowns Passing Touchdown Returns Other Touchdowns Safeties	0-3 2-3 1-11 1-1 2-3  13 0 0 1 0 0	0-6 4-33 6-6 0-1 42 3 3 0 0	1-4 0-0 3-3 2-2 27 3 0 0 0	0-6 6-27 7-7 0-0 49 6 1 0	3-5 0-0 2-2 4-4 26 1 0 0	0-2 3-30 2-2 0-0 14 1 1 0 0	1-1 1-2 2-3 21 1 0 0	1-10 3-3 1-2 24 1 2 0 0	1-7 2-2 0-0 14 0 2 0 0	3-23 4-4 1-1 31 2 2 0 0	1-1 0-0 0-1 0 0 0 0 0 0	1-8 0-0 4-4 12 0 0 0 0	1-3 1-7 4-4 1-2 31 3 0 0 1	1-5 1-3 5-5 3-5 52 1 5 0 0
4th Quarter 3rd-Down Conversions 4th-Down Conversions Red Zone Scoring Touchdowns Field Goals Sacks By-Yards PAT Kicks Field Goals  Total Points Touchdowns Rushing Touchdowns Passing Touchdown Returns Other Touchdowns Safeties Kick PAT-Attempts	0-3 2-3 1-11 1-1 2-3  13 0 0 1 0 0 1-1	0-6 4-33 6-6 0-1 42 3 3 0 0 0 6-6	1-4 0-0 3-3 2-2 27 3 0 0 0 0 3-3	0-6 6-27 7-7 0-0 49 6 1 0 0	3-5 0-0 2-2 4-4 26 1 0 0 0 2-2	0-2 3-30 2-2 0-0 14 1 0 0 0 2-2	1-1 1-2 2-3 21 1 1 0 0 1 1-2	1-10 3-3 1-2 24 1 2 0 0 0 0 3-3	1-7 2-2 0-0 14 0 2 0 0 0 0	3-23 4-4 1-1 31 2 2 0 0 0 0 4-4	1-1 0-0 0-1 0 0 0 0 0 0 0	1-8 0-0 4-4 12 0 0 0 0 0 0	1-3 1-7 4-4 1-2 31 3 0 0 1 0 4-4	1-5 1-3 5-5 3-5 52 1 5 0 0 0 5-5



# INDIVIDUAL GAME-BY-GAME

RUSHING														
(ATT-YDS-TD)	KSU	at PITT	TEM	at MICH	MINN	UMD	OSU	at PUR	IOWA	at IND	at RU	MSU	WIS	USC
Allen, Mark		1-2-0	6-17-0	1-0-0		7-31-0	DNP	1-1-1	5-30-0		5-26-0	2-8-0		1-0-0
Barkley, Saquon	22-105-1	20-85-4	9-68-1	15-59-0	20-63-1	31-202-1	12-99-0	18-207-2	20-167-1	33-58-2	16-92-1	12-14-1	19-83-1	25-194-2
Godwin, Chris							1-13-0							
Hamilton, DaeSean			1-(-12)-0											
McSorley, Trace	14-47-0	9-(-17)-0	9-8-1	9-(-6)-0	8-73-1	18-81-1	19-63-1	5-2-0	14-40-1	8-13-1	11-55-0	10-13-0	6-(-20)-0	6-13-1
Paye, Irvine	DNP	DNP	DNP	DNP	DNP	DNP	DNP	DNP	DNP	DNP	DNP	1-7-0	DNP	DNP
Robinson, Andre	1-(-2)-0	1-4-0	6-24-1	1-3-0		DNP	DNP	2-23-2	3-18-0	2-8-0	6-20-1	3-32-1	3-7-0	1-4-0
Sanders, Miles			3-27-0	2-14-0	DNP	1-25-1	1-(-10)-0	3-6-0	5-34-0	1-(-2)-0	5-85-0	4-5-0		
Stevens, Tommy		DNP	DNP	DNP	DNP	4-36-0	DNP	5-31-0	5-70-1	1-0-0	6-61-1		DNP	DNP
TEAM	1-(-5)-0		3-(-16)-0			1 -(-3)-0	4-(-43)-0	4-(-13)-0				1-(-2)-0	1-(-19)-0	

RECEIVING														
(REC-YDS-TD)	KSU	at PITT	TEM	at MICH	MINN	UMD	OSU	at PUR	IOWA	at IND	at RU	MSU	WIS	USC
Allen, Mark		1-4-0	1-1-0				DNP				1-27-1			1-(-8)-0
Barkley, Saquon	1-17-0	2-45-1	2-7-0	5-77-0	1-(-3)-0			3-70-0	1-44-1	2-34-0	2-25-0	2-11-0	2-20-1	5-55-1
Blacknall, Saeed	2-24-0	DNP	DNP	DNP	DNP		1-35-0	1-42-0	1-19-1	1-43-0		3-29-0	6-155-2	DNP
Charles, Irvin					1-80-1			1-26-0						
Gesicki, Mike	3-49-1	4-47-0	2-62-0	5-23-0	5-70-0	4-26-1	4-46-0	1-23-0	4-65-0	5-88-0	5-47-0	2-64-1	3-58-1	1-11-1
Godwin, Chris	7-67-0	4-36-0	7-117-1	1-8-1	4-97-0		2-39-1	5-58-2	4-87-0	5-82-2	3-36-0	5-135-2	3-33-0	9-187-2
Hamilton, DaeSean	2-9-1	8-82-0	2-50-0	1-11-0	3-17-0	2-35-0	1-34-0	1-14-0		3-85-0	2-35-0	1-16-0	8-118-0	
Johnson, Juwan		1-27-0										1-43-0		
Paye, Irvine	DNP	DNP	DNP	DNP	DNP	DNP	DNP	DNP	DNP	DNP	DNP	1-10-0	DNP	DNP
Polk, Brandon		1-4-0	1-14-0	INJ	INJ	INJ	INJ	INJ	INJ	INJ	INJ	INJ	INJ	INJ
Robinson, Andre					1-2-0	DNP	DNP					1-40-1		
Sanders, Miles				1-3-0	DNP			1-21-1						
Thompkins, DeAndre	1-43-0	3-87-0	3-36-0	3-(-1)-0	4-72-0	4-91-1		DNP	1-25-0		4-40-0	2-38-0		2-9-0

## **PASSING**

Trace McSorley							
	C-A-I	Pct.	Yards	TD	Long	Sack-Yards	Efficiency
KENT STATE	16-31-0	51.6	209	2	43	1-11	129.54
at Pitt	24-35-1	68.6	332	1	40	4-33	151.97
TEMPLE	18-24-1	75.0	287	1	52	0-0	180.87
at Michigan	16-27-1	59.3	121	1	30	6-27	101.72
MINNESOTA	19-41-0	46.3	335	1	80	0-0	123.02
MARYLAND	10-19-0	52.6	152	2	70	3-30	154.57
OHIO STATE	8-23-0	34.8	154	1	35	1-1	105.37
at Purdue	12-23-0	52.2	228	3	42	1-10	178.49
IOWA	11-18-0	61.1	240	2	45	1-7	209.78
at Indiana	16-30-2	53.3	332	2	54	3-23	154.96
at Rutgers	17-33-0	51.5	210	1	28	0-0	114.97
MICHIGAN STATE	17-23-0	73.9	376	4	59	1-8	268.63
vs. Wisconsin	22-31-0	71.0	384	4	70	1-7	217.60
vs. USC	18-29-3	62.1	254	4	72	1-3	160.47

Tommy Stevens							
ř	C-A-I	Pct.	Yards	TD	Long	Sack-Yards	Efficiency
KENT STATE							
at Pitt	DNP						
TEMPLE	DNP						
at Michigan	DNP						
MINNESOTA	DNP						
MARYLAND							
OHIO STATE	DNP						
at Purdue	1-2-0	50.0	26	0	26	0-0	159.20
IOWA							
at Indiana							
at Rutgers							
MICHIGAN STATE	1-1-0	100.0	10	0	10	0-0	184.00
vs. Wisconsin	DNP						
vs. USC	DNP						

## **KICKING** & PUNTING

KICKOFFS								
Season	КО	Total Yards	TB	ОВ	Kick Avg.	Returns	Rtn. Yds.	Yds./ Rtn.
Julius, Joe	93	5775	45	4	62.1			
Davis, Tyler	8	461	1	1	57.6			
						50	0/1	10 0

Season	КО	Total Yards	ТВ	OB	Kick Avg.	Returns	Rtn. Yds.	Yds./ Rtn.
KENT STATE	7	453	6	0	64.7	1	22	22.0
at Pitt	7	424	4	0	60.6	3	98	33.0
TEMPLE	7	451	6	1	64.4	0	0	0.00
at Michigan	3	159	0	0	53.0	3	27	9.00
MINNESOTA	6	372	3	0	62.0	3	52	17.3
MARYLAND	7	428	2	0	61.1	5	84	16.8
OHIO STATE	6	356	1	0	59.3	5	80	16.0
at Purdue	11	705	5	1	64.1	5	97	19.4
IOWA	7	450	3	0	64.3	4	78	19.5
at Indiana	8	491	3	1	61.4	4	77	19.3
at Rutgers	9	523	4	0	58.1	5	97	19.4
MICHIGAN STATE	8	513	4	1	64.1	3	53	17.7
vs. Wisconsin	7	450	4	0	64.3	3	62	20.7
vs. USC	8	461	1	0	57.6	6	114	19.0

#### PUNTING

Season	No.	Total Yds	Avg.	Long	FC	120	50+	Blk
Gillikin, Blake	61	2611	42.8	69	18	22	13	0
Pasquariello, Daniel	2	75	37.5	38	1	2	0	0
Team	1	0	0.0	0	0	0	0	1

Game	No.	Total Yds	Avg.	Long	FC	120	50+	Blk
KENT STATE	6	282	47.0	58	1	2	1	0
at Pitt	5	233	46.6	69	1	3	2	0
TEMPLE	3	105	35.0	41	0	2	0	0
at Michigan	6	270	45.0	61	3	1	1	0
MINNESOTA	6	235	39.2	56	1	1	1	0
MARYLAND	6	177	29.5	44	1	4	0	1
OHIO STATE	7	264	37.7	47	3	3	0	0
at Purdue	3	124	41.3	52	0	0	1	0
IOWA	2	81	40.5	42	1	2	0	0
at Indiana	6	233	38.8	50	4	1	0	0
at Rutgers	3	143	47.7	50	1	1	1	0
MICHIGAN STATE	4	187	46.8	54	1	2	1	0
vs. Wisconsin	2	98	49.0	53	1	1	1	0
vs. USC	5	254	50.8	65	1	1	3	0

INDIVIDUAL G	AME-	BY-GAM	1E													
TACKLES																
	UT AT		VCII	-4 DITT	TEM	MICH		ı ıımı	OCII	-4 DUD	IOWA	-A IND	-4 DII	MCII	wic	шсе
UT-AT-TT) llen, Marcus	<b>UT-AT</b> 57-53	<b>TT</b> 110	<b>KSU</b> 2-3	at PITT 4-4	<b>TEM</b> 6-2	<b>at MICH</b> 7-0	MINN 8-14		<b>OSU</b> 2-4	<b>at PUR</b> 5-1	1-2	at IND 5-5	at RU 1-0	<b>MSU</b> 2-5	WIS 6-5	<b>USC</b> 5-4
ell, Brandon	40-48	88	3-5	5-4	DNP	DNP	DNP	DNP	7-11	3-1	1-2	5-3	3-2	3-15	10-3	0-1
abinda, Jason	36-45	81	5-6	DNP	DNP	DNP	DNP	DNP	3-10	6-3	1-8	8-1	3-0	0-8	3-5	7-4
olden, Malik	48-27	75	3-0	3-3	3-6	8-3	DNP	3-3	3-3	5-3	0-1	6-0	1-0	2-3	4-2	7-0
owen, Manny	35-33	68	0-1	5-0	2-1	3-4	5-2	1-4	4-8	5-1	1-3	2-0	0-1	4-5	3-3	DNP
mith, Brandon	21-33	54			4-4	1-1	2-5	2-12	1-3	3-1	2-2	1-2	2-1	3-2		
ickels, Garrett	23-24	47	1-5	3-0	2-1	1-1	0-1	1-0	3-6	3-0	0-3	1-2	1-0	4-4	2-1	1-0
aley, Grant	23-16	39			DNP	DNP	2-5	1-1	0-3	2-1	2-1	3-0	2-0 3-0	2-2	4-1	5-2
eid, John rown, Cam	23-13 14-19	36 33	2-2 DNP	3-2 0-1	2-2	1-2 4-6	1-0 6-3	3-2	1-2	1-0 1-2	2-0 2-1	2-0	0-3	0-1	1-0	1-0 1-3
rown, Torrence	16-17	33	0-3	5-1	1-3	2-1	1-0	0-1	1-2	2-1	Z-1		1-1	0-2	2-1	1-1
chwan, Evan	16-16	32	2-2		DNP		3-0	2-2	1-2	1-1	1-1	1-2	1-0	0-3	1-2	3-1
ampbell, Christian	17-14	31	1-2	2-0	1-1	2-0	1-2	DNP		1-2	2-0	1-0	1-2	1-1	1-1	3-3
armer, Koa	14-15	29	0-1			2-1	2-1	1-4	1-1	2-1	3-0	0-3	0-1	0-2	1-0	2-0
pke, Troy	11-17	28	1-0	0-1		1-3	3-3	1-1		0-1	0-1	3-0	1-1	1-6		
othren, Parker	9-17	26	0-2	0-1	2-5	0-1	0-2	1-1	0-1	DNP		1-0	3-1	1-0	1-1	0-2
ivens, Kevin	12-14	26	0-3		1-1	2-1	1-2	1-0	0-2		2-1	0-1	1-1	1-1	2-0	1-1
ruwariye, Amani	13-10 9-14	23	0-2 0-1	2-0 2-2	0-1 0-2	2-1	DNP	DNP	DNP 0-2	1-0 2-1	2-0 1-2	1-0	1-2 1-0	4-3 0-1		0-1
/indsor, Robert Niller, Shareef	13-9	22	4-1	0-1	0-2		1-1	2-1 2-0	2-2	1-0	1-2	2-1	1-0	1-1		0-1
othran, Curtis	11-10	21	DNP	DNP	DNP	DNP	0-1	0-1	0-1	1-0	2-1	1-0	1-1	0-4	5-0	2-1
mith, Jordan	12-7	19	0-1	DNP			2-2	0-1			1-0	2-0	2-1		2-1	3-0
/hite, Antoine	6-11	17	1-4	1-2		3-1	1-1	0-1			0-1				0-1	
uchholz, Ryan	10-6	16	1-1	2-0	0-1	0-1		0-2	2-1	1-0	1-0	2-0	DNP	1-0		
ooper, Jake	4-11	15		0-2	1-4	2-4	1-1	DNP	DNP		INJ	INJ	INJ	INJ	INJ	INJ
/artman-White, Nyeem	8-6	14	1-4	7-2		INJ	INJ	INJ	INJ	INJ	INJ	INJ	INJ	INJ	INJ	INJ
havis, Tyrell	2-11	13	0-2	0-1		0-2	0-1	1-0	0-1		0-1	0-1		0-1		1-1
onroe, Ayron	3-9 7-2	12 9	DNP 	DNP	DNP 	DNP 	1-0 1-0	1-2 0-1	0-2	0-1 1-1	1-1	1-0	1-0		0-2 1-0	0-1 2-0
ohnson, Juwan cott, Nick	3-5	8	0-1	0-1			1-0	1-2		DNP		1-0	1-0	1-0	0-1	1-0
alker, Von	6-1	7		1-0			1-0	1-0	2-0		1-0	0-1		INJ	INJ	INJ
narles, Irvin	5-0	5						1-0	1-0			2-0	1-0			
iller, Jarvis	2-3	5		1-0				0-1					1-1			0-1
ılius, Joe	2-1	3	1-0			1-0			0-1							DNP
astagna, Colin	1-1	2	DNP	DNP	DNP		DNP		DNP	1-0	DNP	DNP	0-1			
owrey, Derek	1-1	2								0-1		1-0				
ohnson, Jan	1-1	2	DNP	DNP	DNP	1-1	INJ	INJ	INJ	INJ	INJ	INJ	INJ	INJ	INJ	INJ
aylor, Garrett	1-1 2-0	2				2-0		0-1	1-0	DNP	DNP 	DNP				
nompkins, DeAndre ates, Ryan	1-0	1			1-0	2-0										
entley, Gordon	1-0	1	DNP	DNP	1-0	DNP			DNP			DNP	1-0		DNP	
illikin, Blake	1-0	1														1-0
amilton, DaeSean	1-0	1		1-0												
AcPhearson, Josh	0-1	1	DNP	DNP	DNP	DNP	DNP	0-1	DNP			DNP			DNP	
/right, Chasz	1-0	1														1-0
TFL & SACKS																
FL (Sacks)		KSU	at PI1		EM .	at MICH	MINN	UMD	OSU	at PUR	IOWA	at IND	at RU	MSU	WIS	USC
llen, Marcus ell, Brandon			1.0 (-		0 (-) DNP	DNP	1.0 (-) DNP	1.0 (-)	1 0 /1 0\	10(-)	0.5 (-)	1.5 (-)	1.0 (1.0)	0.5 (-)	1.0 (1.0)	
owen, Manny			1.0 (-		) (1.0)	1.0 (-)	2.0 (-)	DNP 	1.0 (1.0) 1.0 (-)	1.0 (-)	0.5 (-)	2.5 (1.0) 1.0 (-)	1.0 (1.0)	0.5 (-) 1.0 (1.0)	1.0 (1.0) 0.5 (-)	DNP
rown, Cam		DNP	1.0 (-			1.0 (-)	2.0 (-)		1.0 (-)			1.0 (-)	0.5 (0.5)	1.0 (1.0)	0.5 (-)	
rown, Torrence			2.0 (-		(0.5)	1.0 (-)			0.5 (-)				1.0 (-)	0.5 (-)		
ıchholz, Ryan		1.0 (1.0)			5 (-)					1.0 (1.0)	0.5 (0.5)		DNP	1.0 (-)		
binda, Jason			DNP		ONP	DNP	DNP	DNP	2.0 (1.0)		0.5 (-)	1.0 (-)		0.5 (-)		
mpbell, Christian		1.0 (-)						DNP								
ostagna, Colin		DNP	DNP		ONP		DNP		DNP	1.0 (-)	DNP	DNP				
thran, Curtis		DNP	DNP		ONP	DNP					0.5 (-)			1.0 (0.5)	3.0 (-)	
thren, Parker		0.5 (0.5)			(0.5)		0.5 (-)		0.5 (-)	DNP			0.5 (-)	1.0 (1.0)		
avis, Tyrell								1.0 (-)			0.5 (0.5)				1.0 (1.0)	
rmer, Koa					0 ( )		0.5 (-)	1.5 (1.0)			1.0 (1.0)		0.5 (-)	1.0 (1.0)	1.0 (1.0)	
vens, Kevin olden, Malik			15/-		0 (-)	10(-)	1.0 (0.5) DNP	1.0 (1.0)	0.5 (0.5)	10(-)	1.0 (1.0)	0.5 (0.5)	1.0 (-)	1.0 (1.0)	0.5 (-)	10/-
aley, Grant			1.5 (-		ONP	1.0 (-) DNP	DNP 			1.0 (-)			1.0 (-) 1.0 (-)	0.5 (-)	0.5 (-)	1.0 (-
iller, Shareef		2.0 (2.0)				DINP	1.5 (-)	1.0 (-)	1.0 (-)				1.0 (-)	0.5 (-)		
id, John		0.5 (0.5)			5 (-)		1.5 (-)	1.0 (-)	1.0 (-)				2.0 (-)		1.0 (-)	
hwan, Evan		1.0 (-)			ONP		1.0 (1.0)	1.0 (1.0)	1.0 (1.0)		1.0 (1.0)	0.5 (0.5)	1.0 (1.0)	1.0 (0.5)	1.0 (-)	
ckels, Garrett		1.5 (1.0)			(0.5)		0.5 (-)	1.0 (1.0)	3.5 (2.5)	1.0 (-)	0.5 (-)	2.0 (1.0)	1.0 (-)	1.0 (-)		
nith, Brandon					5 (-)	1.0 (-)	0.5 (-)	1.0 (-)					0.5 (0.5)	0.5 (-)		
nith, Jordan		0.5 (-)	DNP					0.5 (-)								
artman-White, Nyeem		0.5 (0.5)	3.0 (-			INJ	INJ	INJ	INJ	INJ	INJ	INJ	INJ	INJ	INJ	INJ
hite, Antoine		1.5 (1.5)														
/indsor, Robert			0.5 (-		(0.5)		0.5 (0.5)									
eam Total		10.0 (7.0)	9.0 (-	9.0	(3.0)	5.0 (-)	9.0 (2.0)	10.0 (4.0)	11.0 (6.0)	5.0 (1.0)	6.0 (4.0)	9.0 (3.0)	11.0 (3.0)	10.0 (4.0)	8.0 (2.0)	1.0 (-)



# INDIVIDUAL GAME-BY-GAME

ALL-PURPOSI	E YARDS	3													
	TOTAL	KSU	at PITT	TEM	at MICH	MINN	UMD	OSU	at PUR	IOWA	at IND	at RU	MSU	WIS	USC
Barkley, Saquon	1972	122	147	75	136	60	202	99	277	211	92	117	25	103	306
Godwin, Chris	995	67	36	117	8	97		52	58	87	82	36	135	33	187
Sanders, Miles	896	36	50	58	84	DNP	75	79	51	106	55	97	68	83	54
Gesicki, Mike	679	49	47	62	23	70	26	46	23	65	88	47	64	58	11
Hamilton, DaeSean	494	9	82	38	11	17	35	34	14		85	35	16	118	
Thompkins, DeAndre	447	43	87	36	-1	72	91		DNP	32		40	38		9
McSorley, Trace	365	47	-17	8	-6	73	81	63	2	40	13	55	13	-20	13
Blacknall, Saeed	347	24	DNP	DNP	DNP	DNP		35	42	19	43		29	155	DNP
Stevens, Tommy	198		DNP	DNP	DNP	DNP	36	DNP	31	70		61		DNP	DNP
Robinson, Andre	183	-2	4	24	3	2	DNP	DNP	23	18	8	20	72	7	4
Reid, John	180	22	61	46		2	8	4			32			5	
Allen, Mark	139		6	18			31	DNP	1	30		53	8		-8
Scott, Nick	138	52	43	17		26			DNP						
Charles, Irvin	117					80			26		11			-	
Johnson, Juwan	90		27									20	43		
Polk, Brandon	53		4	49	INJ	INJ	INJ	INJ	INJ	INJ	INJ	INJ	INJ	INJ	INJ
Garrity, Gregg	32	DNP	DNP	DNP	DNP	DNP		11			3				18
Bell, Brandon	24			DNP	DNP	DNP	DNP								24
Smith, Brandon	22								22						
Campbell, Christian	18						DNP		18						
Paye, Irvine	17	DNP	DNP	DNP	DNP	DNP	DNP	DNP	DNP	DNP	DNP	DNP	17	DNP	DNP
Pancoast, Tom	11										11				
Apke, Troy	10									10					
Golden, Malik	8		8			DNP									
Oruwariye, Amani	4	30		(-26)		DNP	DNP	DNP							
Farmer, Koa	3								3						
TEAM	(-101)	(-5)		(-16)			(-3)	(-43)	(-13)				(-2)	(-19)	

n	г	n		$I \cap$	11	IP	ח	т	n	λ	ח
ĸ	ю	ш		411	ш	116	u	F		и	ν
ш	и.	ш	•		ш	ш.	m		ь.	н	

		PENN STATE	
Opponent	Series	Result	Pct.
KENT STATE	5	2 TD, 2 FG, 1 TO on downs	80%
at Pitt	5	4 TD, 1 FG	100%
TEMPLE	6	2 TD, 2 FG, 1 Fumble, 1 Half	66.7%
at Michigan	2	1 TD, 1 FG	100%
MINNESOTA	3	1 TD, 2 FG	100%
MARYLAND	4	2 TD, 1 FG, 1 Fumble	75%
OHIO STATE	4	2 TD, 1 FG, 1 FG Blocked	75%
at Purdue	8	6 TD, 2 FG	100%
IOWA	7	3 TD, 2 FG, 1 FG Blocked, 1 Half	71%
at Indiana	5	4 TD, 1 FG	100%
at Rutgers	8	3 TD, 4 FG, 1 TO on downs	88%
MICHIGAN STATE	4	2 TD, 1 FG, 1 Half	75%
vs. Wisconsin	3	2 TD, 1 FG	100%
vs. USC	3	3 TD	100%
TOTAL	67	37 TD, 21 FG, 2 Downs, 2 Fumbles,	86.6%
		3 End of Half, 2 FG Blocked	

Opponent	Series	Result	Pct.
KENT STATE	3	2 FG, 1 INT	66.7%
at Pitt	6	6 TD	100%
TEMPLE	4	3 TD, 1 FG	100%
at Michigan	6	6 TD	100%
MINNESOTA	5	1 TD, 3 FG, 1 INT	80%
MARYLAND	2	1, TD, 1 Fumble	50%
OHIO STATE	2	2 FG	100%
at Purdue	2	2 TD	100%
IOWA	1	1 TD	100%
at Indiana	4	3 TD, 1 TO on downs	75%
at Rutgers	1	1 Missed FG	0%
MICHIGAN STATE	4	4 FG	100%
vs. Wisconsin	3	2 TD, 1 FG	100%

4TD, 1FG

29 TD, 14 FG, 2 INT,

100%

89.6%

OPPONENT

1 Fumble, 1 Downs, 1 Missed FG

48

<b>GAME</b> LEADERS						
Opponent	Rushing	Rushing	Receptions	Receiving	All-Purpose	Tackles
	Attempts	Yards		Yards	Yards	
KENT STATE	22 - Barkley	105 - Barkley	7 - Godwin	67 - Godwin	122 - Barkley	11 - Cabinda
at Pitt	20 - Barkley	85 - Barkley	8 - Hamilton	82 - Hamilton	147 - Barkley	9 - Wartman-White
TEMPLE	9 - Barkley	68 - Barkley	7 - Godwin	117 - Godwin	117 - Godwin	9 - Golden
at Michigan	15 - Barkley	59 - Barkley	5 - Barkley & Gesicki	77 - Barkley	136 - Barkley	11 - Golden
MINNESOTA	20 - Barkley	73 - McSorley	5 - Gesicki	97 - Godwin	97 - Godwin	22 - Allen
MARYLAND	31 - Barkley	202 - Barkley	4 - Thompkins & Gesicki	91 - Thompkins	202 - Barkley	14 - Smith, B.
OHIO STATE	19 - McSorley	99 - Barkley	4 - Gesicki	46 - Gesicki	99 - Barkley	18 - Bell
at Purdue	18 - Barkley	207 - Barkley	5 - Godwin	70 - Barkley	277 - Barkley	9 - Cabinda
IOWA	20 - Barkley	167 - Barkley	4 - Godwin & Gesicki	87 - Godwin	211 - Barkley	8 - Cabinda
at Indiana	33 - Barkley	58 - Barkley	5 - Godwin & Gesicki	88 - Gesicki	92 - Barkley	10 - Allen, Marcus
at Rutgers	16 - Barkley	92 - Barkley	5 - Gesicki	47 - Gesicki	117 - Barkley	5 - Bell
MICHIGAN STATE	12 - Barkley	32 - Robinson	5 - Godwin	135 - Godwin	135 - Godwin	18 - Bell
vs. Wisconsin	19 - Barkley	83 - Barkley	8 - Hamilton	155 - Blacknall	155 - Blacknall	13 - Bell
vs. USC	25 - Barkley	194 - Barkley	9 - Godwin	187 - Godwin	306 - Barkley	11 - Cabinda

vs. USC

TOTAL

PENN STAT	F: 21	GAINFD			· · · ·	OPPONEN1	T: 20 (	GAINFD	<u> </u>	· <u></u> -	
TYPE	QTR	PLAYER	PLAYS/ YDS	1st DOWNS	RESULT	TYPE	QTR	PLAYER	PLAYS/ YDS	1st DOWNS	RESULT
KENT STATE (3)						KENT STATE (1)					
Fumble	2	Washington by Allen, Marcus	2/13	1	TD	Fumble	2	McSorley by Refuge	-	-	TD
Interception	3	Oruwariye of Agner	-	-	TD						
Interception	3	Bell of Agner	6/20	1	Punt						
PITT (2)						PITT (4)					
Interception	2	Golden of Peterman	5/23	-	Punt	Fumble	1	McSorley by Caprara	1/(-6)	1	TD
Fumble	4	Conner by Reid	1/2	-	FG	Fumble	2	McSorley by Whitehead	2/15	1	TD
						Fumble	3	Barkley by Caprara	7/18	1	Missed FG
						Interception	4	Lewis of McSorley	7/40	-	End of Game
TEMPLE (1)						TEMPLE (3)					
Interception	4	Reid of Walker	2/4	-	End of Game	Fumble	2	Sanders by Williams	7/41	-	Punt
						Interception Fumble	3	Randall of McSorley Oruwariye by Randall	1/0 0/(-26)	-	TD TD
						TUITIBLE	- 4	Ordivariye by Naridari	0/(-20)		10
MICHIGAN (0)						MICHIGAN (2) Interception	4	McCray of McSorley	4/31	1	TD
						Fumble	4	Sanders by Hill	2/(-3)	-	End of Game
						TUITIBLE	- 4	Saliders by Tilli	2/(-3)		Lifu of daille
MINNESOTA (1)						MINNESOTA (0)					
Interception	4	Smith, J. of Leidner	6/23	1	Punt						
MARYLAND (2)						MARYLAND (1)					
Interception	1	Smith, B. of Hills	12/42	3	FG	Fumble	3	Barkley by Likely	7/62	2	TO on Downs
Fumble	1	Hills by Brown, T.	3/(-7)	-	Punt						
OHIO STATE (0)						OHIO STATE (1)					
						Fumble	1	Reid by McLaurin	5/22	1	FG
PURDUE (4)						PURDUE (0)					
Interception	3	Smith, B. of Blough	4/24	1	TD						
Fumble	3	Marshall by Smith, J.	2/24	1	TD						
Fumble	4	Blough by Givens	7/58	3	TD						
Interception	4	Campbell of Sindelar	4/28	1	TD						
IOWA (1)						IOWA (0)					
Interception	4	Apke of Beathard	1/44	1	TD	(-,					
INDIANA (5)						INDIANA (2)					
Fumble	1	Paige by Allen, Marcus	3/(-2)	_	Punt	Interception	2	Fant of McSorley	5/32	2	TD
Fumble	2	Williams by Givens	4/5	_	Punt	Interception	3	Fields of McSorley	7/28	2	TO on Downs
Fumble	2	Michell by Golden	7/11	1	Punt			,			
Fumble	2	James by Campbell	1/6	-	TD						
Fumble	4	Lagow by Brown, T.	-	-	TD						
RUTGERS (0)						RUTGERS (1)	- 1	Considerate: Corre	4 // ¬\		Min. IFC
						Fumble	1	Sanders by Gray	4/(-7)	-	Missed FG
MICHIGAN STATE Fumble	: <b>(1)</b> 3	O'Connor by Apke	2/62	1	TD	MICHIGAN STATE	E (0)				
		o comion by reprice	2,02	<u> </u>							
WISCONSIN (0)						WISCONSIN (2)					
אויכטועטנוע (ט)						Fumble	2	Team by Connelly	1/12	-	TD
						Fumble	2	McSorley by Watt	3/3	-	Punt
1166 (1)						1166 (2)					
USC (1) Interception	3	Bell of Darnold	1/3		TD	USC (3) Interception	1	McSorley by Marshall	4/2	_	Missed FG
стесрион		557 OF PARTION	1/3		10	Interception	1	McSorley by Jackson	5/51	2	TD
						Interception	4	McSorley by McQuay	3/5	-	FG



## TURNOVERS BY PLAYER

FUMBLES														
(#-Lost)	KSU	at PITT	TEM	at MICH	MINN	UMD	OSU	at PUR	IOWA	at IND	at RU	MSU	WIS	USC
Barkley, Saquon		1-1				1-1								
Farmer, Koa								1-0						
McSorley, Trace	2-1	4-2	2-0										1-1	1-0
Oruwariye, Amani			1-1		DNP	DNP	DNP							
Reid, John							1-1							
Sanders, Miles			1-1	1-1	DNP	1-0					1-1			
TEAM			1-0				1-0					1-1		

FORCED FUMBLES														
	KSU	at PITT	TEM	at MICH	MINN	UMD	OSU	at PUR	IOWA	at IND	at RU	MSU	WIS	USC
Allen, Marcus	1													
Bell, Brandon			DNP	DNP	DNP	DNP				1	1		1	
Brown, Torrence		1	1										1	
Farmer, Koa						1								
Golden, Malik					DNP					1				
Miller, Shareef										1				
Schwan, Evan			DNP								1			

FUMBLES RECOV	ERED													
(#-Yards)	KSU	at PITT	TEM	at MICH	MINN	UMD	OSU	at PUR	IOWA	at IND	at RU	MSU	WIS	USC
Allen, Marcus	1-6									1-0				
Apke, Troy												1-0		
Brown, Torrence						1-0				1-9				
Campbell, Christian						DNP				1-0				
Givens, Kevin								1-0		1-0				
Golden, Malik					DNP					1-0				
Reid, John		1-4												
Smith, Jordan		DNP						1-0						

INTERCEPTIONS														
(#-Yards)	KSU	at PITT	TEM	at MICH	MINN	UMD	OSU	at PUR	IOWA	at IND	at RU	MSU	WIS	USC
Apke, Troy									1-10					
Bell, Brandon	1-0	DNP	DNP	DNP	DNP	DNP								1-24
Campbell, Christian						DNP		1-18						
Golden, Malik		1-8			DNP									
Oruwariye, Amani	1-30				DNP	DNP	DNP							
Reid, John			1-14											
Smith, Brandon						1-0		1-22						
Smith, Jordan		DNP			1-0									

## **SCORING BREAKDOWN**

#### **PENN STATE DRIVES**

**Totals:** 88 scoring drives (64 TD, 22 FG) **Special Teams/Defensive Touchdown:** 3

Oruwariye - 30-yard Interception Return; KSU Haley - 60-yard Blocked FG Return; OSU

Brown, T. - 9-yard Fumble Recovery; IND

LONGEST DRIVES BY:

13,3x Last: vs. USC (1/2) Plays: 12, 3x Last: at Rutgers (11/19)

95 at Rutgers (11/19) Yards: Last: vs. Wisconsin (12/3) 90, 2x

at Michigan (9/24) Time: 6:20 5:57 TEMPLE (9/17)

#### **OPPONENT DRIVES**

Totals: 60 scoring drives (40, TD, 20 FG) Special Teams/Defensive Touchdown: 1 Connelly, R. - 12-yard Fumble Recovery; WIS

#### **LONGEST DRIVES BY:**

Plays:	14, 2x 13, 3x	Last: Wisconsin (12/3) Last: Michigan State (11/26)
Yards:	99 87	Pitt (9/10) Minnesota (10/1)
Time:	8:00 6:15	Wisconsin (12/3) Michigan (9/24)

## LONG PLAY BREAKDOWN

#### **BY** YARDAGE

#### **OFFENSE**

35

\*34

34

34

\*33

33

32

32

31

\*30

\*30

30

29

29

28

28

\*27

27

27

26

26

26

26

26

26

26

25

25

25

Pass

Pass

Pass

Pass

Pass

Rush

Pass

Pass

Rush

Pass

Pass

Pass

Rush

Pass

Rush

Pass

Pass

Pass

Rush

Pass

Pass

Pass

Pass

Pass

Rush

Pass

Rush

Pass

Rush

OFFEI	N2E		
Yards	Type	Player(s)	Opponent
*81	Rush	Barkley, Saquon	Purdue
*80	Pass	Charles, Irvin from McSorley, Trace	Minnesota
*79	Rush	Barkley, Saquon	USC
*72	Pass	Godwin, Chris from McSorley, Trace	USC
*70	Pass	Blacknall, Saeed from McSorley, Trace	Wisconsin
*70	Pass	Thompkins, DeAndre from McSorley, Trace	Maryland
*59	Pass	Godwin, Chris from McSorley, Trace	Michigan State
57	Rush	Sanders, Miles	Rutgers
*57	Rush	Barkley, Saquon	lowa
*55	Rush	Barkley, Saquon	Temple
54	Pass	Hamilton, DaeSean from McSorley, Trace	Indiana
53	Pass	Thompkins, DeAndre from McSorley, Trace	Minnesota
53	Pass	Gesicki, Mike from McSorley, Trace	Minnesota
*52	Pass	Godwin, Chris from McSorley, Trace	Temple
52	Pass	Gesicki, Mike from McSorley, Trace	Temple
45	Rush	Stevens, Tommy	lowa
45	Pass	Gesicki, Mike from McSorley, Trace	Indiana
45	Pass	Godwin, Chris from McSorley, Trace	lowa
*45	Rush	Barkley, Saquon	Maryland
45	Pass	Hamilton, DaeSean from McSorley, Trace	Temple
*45	Pass	Gesicki, Mike from McSorley, Trace	Michigan State
*44	Pass	Barkley, Saquon from McSorley, Trace	Iowa
43	Pass	Blacknall, Saeed from McSorley, Trace	Indiana
43	Pass	Gesicki, Mike from McSorley, Trace	lowa
43	Pass	Thompkins, DeAndre from McSorley, Trace	Kent State
43	Pass	Johnson, Juwan from McSorley, Trace	Michigan State
42	Pass	Blacknall, Saeed from McSorley, Trace	Purdue
*40	Pass	Robinson, Andre from McSorley, Trace	Michigan State
*40	Pass	Barkley, Saquon from McSorley, Trace	Pitt
*40	Pass	Blacknall, Saeed from McSorley, Trace	Wisconsin
39	Pass	Thompkins, DeAndre from McSorley, Trace	Pitt
*38	Pass	Godwin, Chris from McSorley, Trace	Purdue
38	Pass	Hamilton, DaeSean from McSorley, Trace	Wisconsin
37	Pass	Barkley, Saquon from McSorley, Trace	Purdue
37	Rush	Barkley, Saquon	Ohio State
36	Pass	Godwin, Chris from McSorley, Trace	Minnesota

Blacknall, Saeed from McSorley, Trace

Hamilton, DaeSean from McSorley, Trace

Thompkins, DeAndre from McSorley, Trace

Godwin, Chris from McSorley, Trace

Gesicki, Mike from McSorley, Trace

Barkley, Saquon from McSorley, Trace

Godwin, Chris from McSorley, Trace

Gesicki, Mike from McSorley, Trace

Godwin, Chris from McSorley, Trace

Godwin, Chris from McSorley, Trace

Allen, Mark from McSorley, Trace

Johnson, Juwan from McSorley, Trace

Charles, Irvin from Stevens, Tommy

Gesicki, Mike from McSorley, Trace

Godwin, Chris from McSorley, Trace

Godwin, Chris from McSorley, Trace

Gesicki, Mike from McSorley, Trace

Hamilton, DaeSean from McSorley, Trace

Hamilton, DaeSean from McSorley, Trace

Hamilton, DaeSean from McSorley, Trace

Barkley, Saquon from McSorley, Trace

Barkley, Saquon

Stevens, Tommy

Barkley, Saquon

Barkley, Saquon

Barkley, Saquon

McSorley, Trace

Barkley, Saquon

McSorley, Trace

*25	Rush	Sanders, Miles	Maryland
25	Pass	Thompkins, DeAndre from McSorley, Trace	lowa
25	Pass	Thompkins, DeAndre from McSorley, Trace	Michigan Stat
24	Pass	Gesicki, Mike from McSorley, Trace	Pitt
24	Pass	Hamilton, DaeSean from McSorley, Trace	Pitt
23	Pass	Godwin, Chris from McSorley, Trace	Temple
23	Rush	Barkley, Saquon	Minnesota
23	Pass	Gesicki, Mike from McSorley, Trace	Purdue
22	Rush	Sanders, Miles	Rutgers
22	Rush	Barkley, Saquon	Purdue
22	Rush	Barkley, Saquon	Wisconsin
22	Pass	Godwin, Chris from McSorley, Trace	Rutgers
21	Pass	Barkley, Saquon from McSorley, Trace	Purdue
21	Pass	Hamilton, DaeSean from McSorley, Trace	Maryland
21	Rush	Barkley, Saquon	Indiana
21	Pass	Blacknall, Saeed from McSorley, Trace	Kent State
*21	Pass	Sanders, Miles from McSorley, Trace	Purdue
*21	Pass	Godwin, Chris from McSorley, Trace	Indiana
21	Pass	Gesicki, Mike from McSorley, Trace	Indiana
20	Rush	Barkley, Saquon	Maryland
20	Pass	Godwin, Chris from McSorley, Trace	Michigan State
20	Pass	Godwin, Chris from McSorley, Trace	Minnesota
*20	Pass	Godwin, Chris from McSorley, Trace	Ohio State
20	Rush	Barkley, Saquon	Purdue

#### **DEFENSE**

Yards	Type	Player(s)	Opponent
*30	INT	Oruwariye, Amani	Kent State
24	INT	Bell, Brandon	USC
22	INT	Smith, Brandon	Purdue

Ohio State

Ohio State

Wisconsin

Michigan

Indiana

Rutgers

USC

Pitt

USC

Kent State

Michigan

Kent State

Rutgers

Rutgers

Ohio State

Ohio State Kent State

Purdue

Indiana

Indiana

Rutgers Maryland

Wisconsin

Maryland

Minnesota

Pitt

Minnesota

Pitt

Michigan State

<b>SPECI</b>	AL TEA	MS	
Yards	Туре	Player(s)	Opponent
*60	FGR	Haley, Grant	Ohio State
59	PR	Reid, John	Pitt
48	KR	Sanders, Miles	lowa
35	KR	Polk, Brandon	Temple
33	KR	Sanders, Miles	Pitt
33	KR	Barkley, Saquon	USC
31	KR	Sanders, Miles	Indiana
31	KR	Sanders, Miles	Temple
30	KR	Scott, Nick	Kent State
29	KR	Sanders, Miles	Wisconsin
29	PR	Reid, John	Temple
29	KR	Scott, Nick	Pitt
27	KR	Sanders, Miles	Indiana
27	KR	Sanders, Miles	Ohio State
26	KR	Sanders, Miles	Ohio State
26	KR	Scott, Nick	Minnesota
25	KR	Sanders, Miles	Michigan
24	KR	Sanders, Miles	Michigan
24	KR	Sanders, Miles	lowa
24	KR	Sanders, Miles	Michigan State
24	KR	Sanders, Miles	Purdue
24	KR	Barkley, Saquon	USC
23	KR	Sanders, Miles	Wisconsin
23	KR	Sanders, Miles	Maryland
23	KR	Sanders, Miles	USC
22	KR	Scott, Nick	Kent State
22	KR	Sanders, Miles	Michigan State
21	KR	Sanders, Miles	Ohio State
21	PR	Reid, John	Kent State
20	KR	Sanders, Miles	USC



# LONG PLAY BREAKDOWN

# LONG PLAYS BY THE NUMBERS

<b>BY YARD</b>	AGE		BY TYPE				
Yards	No.	TD	Type	No.	TD		
100+	0	0	Rushing	26	8		
90-99	0	0	Passing	65	20		
80-89	2	2	Punt returns	3	0		
70-79	4	4	Kick returns	26	0		
60-69	0	0	Interceptions	3	1		
50-59	10	4	Fumble returns	0	0		
40-49	16	6	Other	1	1		
30-39	25	6	TOTAL	124	30		
20-29	66	7					

20+ YARD PI	.AYS	BY PLAY	/EK					
Player	No.	TD	R	P	KR	PR	IR	FR
Barkley, Saquon	27	9	19	6	2	0	0	0
Sanders, Miles	23	2	3	1	19	0	0	0
Godwin, Chris	18	8	0	18	0	0	0	0
Gesicki, Mike	12	3	0	12	0	0	0	0
Hamilton, DaeSean	9	0	0	9	0	0	0	0
Thompkins, DeAndre	7	1	0	7	0	0	0	0
Blacknall, Saeed	6	2	0	6	0	0	0	0
Scott, Nick	4	0	0	0	4	0	0	0
Reid, John	3	0	0	0	0	3	0	0
Charles, Irvin	2	1	0	2	0	0	0	0
McSorley, Trace	2	0	2	0	0	0	0	0
Johnson, Juwan	2	0	0	2	0	0	0	0
Stevens, Tommy	2	0	2	0	0	0	0	0
Allen, Mark	1	1	0	1	0	0	0	0
Bell, Brandon	1	0	0	0	0	0	1	0
Haley, Grant	1	1	0	0	0	0	0	1
Oruwariye, Amani	1	1	0	0	0	0	1	0
Polk, Brandon	1	0	0	0	1	0	0	0
Robinson, Andre	1	1	0	1	0	0	0	0
Smith, Brandon	1	0	0	0	0	0	1	0
TOTAL	124	30	26	65	26	3	3	1

## LONGEST PLAYS OF THE YEAR

Rushing		
81	Barkley, Saquon	at Purdue (10/29/2016)
Rushing T	ouchdown	
81	Barkley, Saquon	at Purdue (10/29/2016)
Passing		
80	Charles, Irvin from McSorley, Trace	vs. Minnesota (10/1/2016)
Passing To	ouchdown	
80	Charles, Irvin from McSorley, Trace	vs. Minnesota (10/1/2016)
Punt Retu	rn	
59	Reid, John	at Pitt (9/17/2016)
Kick Retu	rn	
48	Sanders, Miles	vs. Iowa (11/5/2016)
Intercepti	ion Return	
30	Oruwariye, Amani	vs. Kent State (9/3/2016)
Fumble Re	eturn	
9	Brown, Torrence	at Indiana (11/12/2016)
Field Goal	Return	
60	Haley, Grant	vs. Ohio State (10/22/2016)
Punt		
69	Gillikin, Blake	at Pitt (9/17/2016)
Field Goal		
40	Davis, Tyler	vs. Minnesota (10/1/2016)

PENN STA	TE	124 PL <i>P</i>	YS]	
Play	#	Long	Play	Opponent
Passing:	65	80*	Charles, Irvin from McSorley, Trace	Minnesota
KR:	26	48	Sanders, Miles	lowa
Rushing:	26	81*	Barkley, Saquon	Purdue
INT:	3	30*	Oruwariye, Amani	Kent State
PR:	3	59	Reid, John	Pitt
FR:	-	-	-	-
Other:	1	60*	Haley, Grant	Ohio State
Opp.	#	Long	Play	Туре
KENT STATE	9	43	Thompkins, DeAndre from McSorley	Pass
at Pitt	10	59	Reid, John	PR
TEMPLE	8	55*	Barkley, Saquon	Rush
at Michigan	4	33	Barkley, Saquon	Rush
MINNESOTA	10	80*	Charles, Irvin from McSorley	Pass
MARYLAND	8	70*	Thompkins, DeAndre from McSorley	Pass
OHIO STATE	10	60*	Haley, Grant	FGR
at Purdue	12	81*	Barkley, Saquon	Rush
IOWA	8	57*	Barkley, Saquon	Rush
at Indiana	11	54	Hamilton, DaeSean from McSorley	Pass
at Rutgers	7	57	Sanders, Miles	Rush
MICHIGAN STATE	9	59*	Godwin, Chris from McSorley	Pass
vs. Wisconsin	8	70*	Blacknall, Saeed from McSorley	Pass
vs. USC	10	79*	Barkley, Saquon	Rush

Play	#	Long	Play	Opponent
Passing:	33	66*	Johnson, Ty from Hills, Perry	Maryland
Rushing:	22	74*	Samuel, Curtis	Ohio State
KR:	15	84	Henderson, Quadree	Pit
FR:	1	20*	Refuge, Elcee	Kent State
INT:	2	34	Fant, Rashard	Indiana
PR:	2	53	Peppers, Jabrill	Michigar
Орр.	#	Long	Play	Туре
Kent State	5	37	James, Raekwon from Mitchell, Mylik	Pass
at Pitt	9	84	Henderson, Quadree	KI
TEMPLE	1	67	Deloatch, Romond	Pas
at Michigan	8	53	Peppers, Jabrill	KI
MINNESOTA	4	37*	Brooks, Shannon	Rusl
MARYLAND	6	66*	Johnson, Ty from Hills, Perry	Pas
OHIO STATE	6	74*	Samuel, Curtis	Rush
at Purdue	5	62*	Yancey, DeAngelo from Blough, David	Pas
IOWA	5	36*	Smith, Jerminic from Beathard, C.J.	Pas
at Indiana	9	52	Patrick, Camion from Diamont, Zander	Pas
at Rutgers	1	51	Goodwin, Justin	K
MICHIGAN STATE	3	39	Shelton, R.J. from Terry, Damion	Pas
vs. Wisconsin	6	67*	Clement, Corey	
vs. USC	16	36	Smith-Schuster from Darnold, Sam	Pas

<sup>\* -</sup> touchdown scored on play

at Rutgers (11/19/2016) vs. Temple (9/17/2016)

Davis, Tyler Davis, Tyler

40

40

OFFENSIVE ST	TARTERS										
OPPONENT	LT	LG	C	RG	RT	TE	QB	RB	WR (X)	WR (H)	WR (Z)
KENT STATE	Mahon	Bates	Gaia	Dowrey	Nelson	Gesicki	McSorley	Barkley	Godwin	Hamilton	Blacknall
at Pittsburgh	Mahon	Bates	Gaia	Dowrey	Nelson	Gesicki	McSorley	Barkley	Godwin	Hamilton	Thompkins
TEMPLE	Mahon	Bates	Gaia	Dowrey	Nelson	Gesicki	McSorley	Barkley	Godwin	Hamilton	Thompkins
at Michigan	Mahon	Bates	Gaia	Dowrey	Nelson	Gesicki	McSorley	Barkley	Godwin	Hamilton	Thompkins
MINNESOTA	Mahon	Bates	Gaia	McGovern	Nelson	Gesicki	McSorley	Barkley	Godwin	Hamilton	Thompkins
MARYLAND	Mahon	Bates	Gaia	McGovern	Nelson	Gesicki	McSorley	Barkley	Godwin	Hamilton	Thompkins
OHIO STATE	Palmer	Bates	Gaia	McGovern	Mahon	Gesicki	McSorley	Barkley	Godwin	Hamilton	Thompkins
at Purdue	Palmer	Bates	Gaia	McGovern	Mahon	Gesicki	McSorley	Barkley	Johnson	Godwin	Blacknall
IOWA	Palmer	Bates	Gaia	McGovern	Mahon	Gesicki	McSorley	Barkley	Godwin	Hamilton	Blacknall
at Indiana	Palmer	Bates	Gaia	McGovern	Wright	Gesicki	McSorley	Barkley	Godwin	Hamilton	Blacknall
at Rutgers	Bates	Gonzalez	Gaia	Dowrey	Wright	Gesicki	McSorley	Barkley	Godwin	Hamilton	Blacknall
MICHIGAN STATE	Bates	Dowrey	Gaia	McGovern	Wright	Gesicki	McSorley	Barkley	Godwin	Hamilton	Blacknall
vs. Wisconsin	Bates	Gonzalez	Gaia	McGovern	Wright	Gesicki	McSorley	Barkley	Godwin	Hamilton	Blacknall
vs. USC	Bates	Gonzalez	Gaia	McGovern	Wright	Gesicki	McSorley	Barkley	Godwin	Hamilton	Thompkins

<b>DEFENSIVE</b> S'	TARTERS										
OPPONENT	DE	DT	DT	DE	SLB	MLB	WLB	СВ	FS	SS	СВ
KENT STATE	Schwan	Givens	Cothren	Sickels	Bell	Cabinda	Wartman-White	Reid	Allen, Marcus	Golden	Haley
at Pittsburgh	Schwan	Givens	Cothren	Sickels	Bell	Wartman-White	Bowen	Reid	Allen, Marcus	Golden	Haley
TEMPLE	Brown, T.	Givens	Cothren	Sickels	Cooper	Wartman-White	Bowen	Reid	Allen, Marcus	Golden	Campbell
at Michigan	Brown, T.	Givens	Cothren	Sickels	Cooper	Smith, B.	Bowen	Reid	Allen, Marcus	Golden	Campbell
MINNESOTA	Schwan	Givens	Cothren	Sickels	Brown, C.	Smith, B.	Bowen	Reid	Allen, Marcus	Apke	Campbell
MARYLAND	Schwan	Givens	Cothren	Sickels	Brown, C.	Bowen	Farmer	Reid	Allen, Marcus	Golden	Haley
OHIO STATE	Schwan	Cothran	Cothren	Brown, T.	Bell	Cabinda	Bowen	Reid	Allen, Marcus	Golden	Haley
at Purdue	Schwan	Cothran	Windsor	Brown, T.	Bell	Cabinda	Bowen	Reid	Allen, Marcus	Golden	Haley
IOWA	Schwan	Cothran	Cothren	Sickels	Bell	Cabinda	Bowen	Reid	Allen, Marcus	Golden	Haley
at Indiana	Schwan	Cothran	Cothren	Sickels	Bell	Cabinda	Bowen	Reid	Allen, Marcus	Golden	Haley
at Rutgers	Schwan	Cothran	Cothren	Sickels	Bell	Cabinda	Bowen	Reid	Allen, Marcus	Golden	Haley
MICHIGAN STATE	Schwan	Cothran	Cothren	Sickels	Bell	Cabinda	Bowen	Reid	Allen, Marcus	Golden	Haley
vs. Wisconsin	Schwan	Cothran	Cothren	Sickels	Bell	Cabinda	Bowen	Reid	Allen, Marcus	Golden	Haley
vs. USC	Schwan	Cothran	Cothren	Sickels	Bell	Cabinda	Farmer	Reid	Allen, Marcus	Golden	Haley

CAREER STARTS									
Player	<b>'13</b>	<b>'14</b>	<b>'15</b>	'16	Total	Player	<b>'13</b>	<b>'14</b>	'15
Gaia, Brian (G/C)	-	12	13	14	39	Blacknall, Saeed (WR)	-	1	3
Hamilton, DaeSean (WR)	-	13	12	13	38	McGovern, Connor (G)	-	-	-
Allen, Marcus (S)	-	7	12	14	33	Cothran, Curtis (DT)	-	-	-
Bell, Brandon (LB)	1	10	11	10	32	Laurent, Wendy (C)	-	3	5
Mahon, Brendan (G/T)	-	9	11	9	29	Thompkins, DeAndre (WR)	-	-	-
Godwin, Chris (WR)	-	3	11	14	28	Givens, Kevin (DT)	-	-	-
Nelson, Andrew (T/G)	-	13	8	6	27	Wright, Chasz (T)	-	-	-
Wartman-White, Nyeem (LB)	8	12	1	3	24	Brown, Torrence (DE)	-	-	-
Sickels, Garrett (DE)	-	-	12	12	24	Campbell, Christian (CB)	-	1	-
Cabinda, Jason (LB)	-	1	13	9	23	Cooper, Jake (LB)	-	-	1
Gesicki, Mike (TE/H)	-	1	8	14	23	Gonzalez, Steven (G)	-	-	-
Haley, Grant (CB)	-	-	11	11	22	Polk, Brandon (WR)	-	-	3
Barkley, Saquon (RB)	-	-	6	14	20	Walker, Von (LB)	-	1	2
Golden, Malik (S)	-	-	4	13	17	Apke, Troy (S)	-	-	1
Reid, John (CB)	-	-	2	14	16	Brown, Cam (LB)	-	-	-
Palmer, Paris (T)	-	-	11	4	15	Farmer, Koa (LB)	-	-	-
Bates, Ryan (G)	-	-	-	14	14	Smith, Brandon (LB)	-	-	-
McSorley, Trace (QB)	-	-	-	14	14	Allen, Mark (RB)	-	-	1
Cothren, Parker (DT)	-	-	-	13	13	Johnson, Juwan (WR)	-	-	-
Bowen, Manny (LB)		-	-	12	12	Scott, Nick (S)	-	-	1
Dowrey, Derek (G)	-	1	5	6	12	Windsor, Robert (DT)	-	-	-
Schwan, Evan (DE)	-	-	-	12	12				



'16

**Total**11
9

1 1 1

#### THE LAST TIME.

#### PENN STATE

100+ Yards Rushing: 150+ Yards Rushing: 200+ Yards Rushing: 300+ Yards Rushing: 30-34 Rushing Attempts: 35+ Rushing Attempts:

Three Touchdowns Rushing: Four Touchdowns Rushing:

Five Touchdowns Rushing: 60+ Yard Run:

70+ Yard Run: 80+ Yard Run:

90+ Yard Run: Two Players Rush For 100 Yards: Four Rushing TD in One Quarter:

300+ Yards Passing: 350+ Yards Passing: 400+ Yards Passing: 20-24 Pass Completions: 25-29 Pass Completions:

30-34 Pass Completions: 35+ Pass Completions: 30-39 Pass Attempts: 40-49 Pass Attempts: 50+ Pass Attempts:

Four Touchdown Passes: Five Touchdown Passes: Four Interceptions Thrown:

300+ Yards Total Offense: 350+ Yards Total Offense: 400+ Yards Total Offense:

100+ Yards Receiving: 150+ Yards Receiving: 200+ Yards Receiving: Two Players w/ 100 Yards Receiving:

Two Players w/ 150 Yards Receiving: Back-to-Back 100 Yards Receiving Games:

Three Straight 100-yard Receiving Games:

60+ Yard Reception: 70+ Yard Reception: 80+ Yard Reception: Three Touchdowns Receiving: Four Touchdowns Receiving:

10+ Receptions:

50+ Yard Reception:

150+ All-Purpose Yards: 200+ All-Purpose Yards: 250+ All-Purpose Yards: Five Touchdowns Scored:

Kickoff Return For Touchdown: Rushing, Receiving & Kickoff Return TDs: 100-Yard Kickoff Return: Punt Return For Touchdown: 80-Yard Punt Return: Zero Punts in a Game:

Multiple Interceptions: 90-Yard Interception Return: Interception Return For Touchdown: Five Interceptions in a Game (Team): Fumble Return For Touchdown: Blocked Field Goal: Blocked Field Goal For Touchdown:

**Blocked Extra Point: Blocked Punt:** 

Blocked Punt For Touchdown: Safety:

50-Yard Field Goal: Four Field Goals: Five Field Goals:

194, Saquon Barkley vs. USC, 2016 ^ 194, Saquon Barkley vs. USC, 2016 ^ 207, Saquon Barkley at Purdue, 2016 327, Larry Johnson at Indiana, 2002 33, Saquon Barkley at Indiana, 2016 35, Zach Zwinak vs. Nebraska, 2013 Saguon Barkley (4) at Pitt, 2016

Saguon Barkley at Pitt, 2016 Ki-Jana Carter vs. Michigan State, 1994 79, Saquon Barkley vs. USC, 2016 ^

79, Saguon Barkley vs. USC, 2016 ^ 81, Saguon Barkley at Purdue, 2016 92, Bill Belton at Indiana, 2014

Saquon Barkley (195) & Akeel Lynch (120) vs. Rutgers, 2015 vs. UMass, 2014 (2nd; Belton (2), Zwinak (2))

> 384, Trace McSorley vs. Wisconsin, 2016 & 384, Trace McSorley vs. Wisconsin, 2016 & 454, Christian Hackenberg vs. UCF, 2014 # 22, Trace McSorley vs. Wisconsin, 2016 & 25, Christian Hackenberg at Rutgers, 2014 34, Christian Hackenberg vs. Boston College, 2014 % 35, Matt McGloin vs. Northwestern, 2012 31, Trace McSorley vs. Wisconsin, 2016 & 41, Trace McSorley vs. Minnesota, 2016 50, Christian Hackenberg vs. Boston College, 2014 % Trace McSorley vs. USC, 2016 ^ Rashard Casey vs. Louisiana Tech, 2000

364, Trace McSorley (384 P, -20 R) vs. Wisconsin, 2016 & 364, Trace McSorley (384 P, -20 R) vs. Wisconsin, 2016 & 408, Trace McSorley (335 P, 73 R) vs. Minnesota, 2016

Zack Mills at Boston College, 2004

187, Chris Godwin vs. USC, 2016 ^ 187, Chris Godwin vs. USC, 2016 ^ 216, Deon Butler vs. Northwestern, 2006 Saeed Blacknall (155) & DaeSean Hamilton (118) vs. Wisconsin, 2016 &

Geno Lewis (173) & DaeSean Hamilton (165) vs. UCF, 2014 # Chris Godwin, 2015 (103 at Ohio State; 135 vs. Maryland) Allen Robinson, 2013 (133 vs. Syracuse: 129 vs. Eastern Michigan: 143 vs. UCF)

14, DaeSean Hamilton vs. Ohio State, 2014 72, Chris Godwin from Trace McSorley vs. USC, 2016 ^ 72, Chris Godwin from Trace McSorley vs. USC, 2016 ^ 72, Chris Godwin from Trace McSorley vs. USC, 2016 ^

80, Irvin Charles from Trace McSorley vs. Minnesota, 2016 Allen Robinson vs. Indiana, 2012 Bobby Engram vs. Minnesota, 1993

306, Saquon Barkley vs. USC, 2016 ^ 306, Saquon Barkley vs. USC, 2016 ^ 306, Saquon Barkley vs. USC, 2016 ^ 5 (4 rushing, 1 receiving) Saquon Barkley at Pitt, 2016

> 95, Chaz Powell vs. Indiana State, 2011 Derrick Williams vs. Illinois, 2008 100, Chaz Powell vs. Youngstown State, 2010 63, Derrick Williams at Wisconsin, 2008 81, Bryant Johnson vs. Michigan State, 2002 Purdue, 2013

2, Trevor Williams, at Rutgers, 2014 99, Michael Mauti, at Illinois, 2012 30, Amani Oruwariye vs. Kent State, 2016 at Rutgers, 2014 9 yards, Torrence Brown at Indiana, 2016 Marcus Allen vs. Ohio State, 2016 60 yards, Grant Haley vs. Ohio State, 2016 (Marcus Allen block) Parker Cothren at Northwestern, 2015

Juwan Johnson at Rutgers, 2016 0 yards, Michael Yancich vs. Ohio State, 2012 (Mike Hull block) Devon Still (sack in end zone) at Minnesota, 2010

> 50, Sam Ficken vs. Temple, 2014 Tyler Davis at Rutgers, 2016 Collin Wagner vs. Temple, 2010

#### OPPONENT

100+ Yards Rushing: 150+ Yards Rushing: 200+ Yards Rushing: 30-34 Rushing Attempts: 35+ Rushing Attempts: Three Touchdowns Rushing: Four Touchdowns Rushing: 50+ Yard Run:

60+ Yard Run: 70+ Yard Run:

Two Players Rush For 100 Yards:

300+ Yards Passing:

500+ Yards Passing: 25-29 Pass Completions: 30-44 Pass Completions: 45+ Pass Completions:

400+ Yards Passing:

30-39 Pass Attempts: 40-49 Pass Attempts: 50+ Pass Attempts:

60+ Pass Attempts: Four Touchdown Passes: Five Touchdown Passes:

Four Interceptions Thrown: Five Interceptions Thrown:

300+ Yards Total Offense: 400+ Yards Total Offense 500+ Yards Total Offense:

100+ Yards Receiving: 150+ Yards Receiving:

200+ Yards Receiving: 10+ Receptions:

70+ Yard Reception: 80+ Yard Reception:

90+ Yard Reception: Three Touchdown Receptions:

Kickoff Return For Touchdown:

90-Yard Kickoff Return: 100-Yard Kickoff Return: Punt Return For Touchdown:

70-Yard Punt Return: 80-Yard Punt Return:

Interception Return For Touchdown: Fumble Return For Touchdown:

Blocked Punt: Blocked Punt For Touchdown:

Blocked Field Goal: Blocked Extra Point: Safety

Defensive Extra Point:

50-Yard Field Goal: Four Field Goals:

^ - Rose Bowl \$ - Outback Bowl \* - TicketCity Bowl

# - Croke Park Classic (Dublin, Ireland)

% - Pinstripe Bowl I - Orange Rowl

& - Big Ten Championship Game (OR) - Opponent Record

164, Corey Clement, Wisconsin, 2016 & 164, Corey Clement, Wisconsin, 2016 & 203, BenJarvus Green-Ellis, Indiana, 2003 30, Jeremy Langford, Michigan State, 2014 44, Mike Hart, Michigan, 2007 (OR) Trevor Siemian, Northwestern, 2014 Montee Ball, Wisconsin, 2011 67, Corey Clement, Wisconsin, 2016 & 67, Corey Clement, Wisconsin, 2016 & 74, Curtis Samuel, Ohio State, 2016

Rodney Smith (104) & Shannon Brooks (100), Minnesota, 2016

453, Sam Darnold, USC, 2016 ^ 453, Sam Darnold, USC, 2016 ^ 532, Case Keenum, Houston, 2011 (OR) \* 28, J.T. Barrett, Ohio State, 2016 33, Sam Darnold, USC, 2016 ^ 45, Case Keenum, Houston, 2011 (OR) \* 34, Wilton Speight, Michigan, 2016 40, Richard Lagow, Indiana, 2016 53, Sam Darnold, USC, 2016 ^ 61, Brian Hoyer, Michigan State, 2006 Sam Darnold (5), USC, 2016 ^ Sam Darnold, USC, 2016 ^ P.J. Walker, Temple, 2014 Gary Nova, Rutgers, 2014

473, Sam Darnold (453 P, 20 R), USC, 2016 ^ 473, Sam Darnold (453 P, 20 R), USC, 2016 ^ 542, C. Keenum (532 P, 10 R), Houston, 2011 (OR) \*

164, Deonta Burnett & 133, JuJu Smith-Schuster, USC, 2017 ^ 164, Deonta Burnett, USC, 2017 ^ 228, Patrick Edwards, Houston, 2011 \* 13, Deonta Burnett, USC, 2017 ^ 75, Jalen Fitzpatrick from P.J. Walker, Temple, 2014 80, D. Barnes from K. Hess, Youngstown State, 2010 99, Thomas Lewis from John Paci, Indiana, 1993 Deonta Burnett, USC, 2017 ^

> 96, Solomon Vault, Northwestern, 2015 96, Solomon Vault, Northwestern, 2015 100, Rashaad Penny, San Diego State, 2015 75, Venric Mark, Northwestern, 2012 75, Venric Mark, Northwestern, 2012 87, Willie Reid, Florida State, 2005!

13, Malik McDowell, Michigan State, 2015 12, Ryan Connelly, Wisconsin, 2016 & Lorenzo Harrison, Maryland, 2016 27, Lerentee McCray, Florida, 2011 \$ Josey Jewell, Iowa, 2016 Rob Bain (2X), Illinois, 2015 Team (snap out of the end zone on punt), Ohio State, 2016 99, D.J. Johnson, Iowa, 2002

> 50, Derek Dimke, Illinois, 2010 Michael Geiger, Michigan State, 2016

RUSHING TACKLES	
Allen, Marcus	74
Bell, Brandon	57
Cabinda, Jason	55
Bowen, Manny	39
Golden, Malik	39
Smith, Brandon	36
Sickels, Garrett	30
Brown, Torrence	24
Schwan, Evan	22
Cothren, Parker	21
Windsor, Robert	21
Brown, Cam	18
Miller, Shareef	17
Reid, John	17
Apke, Troy	16
Cothran, Curtis	16
Givens, Kevin	16
Campbell, Christian	15
White, Antoine	13
Buchholz, Ryan	12
Chavis, Tyrell	12
Farmer, Koa	12
Cooper, Jake	11
Haley, Grant	11
Wartman-White, Nyeem	11
Oruwariya, Amani	10
Smith, Jordan	10
Castagna, Colin	2

TACKI E BDEVKDUMM

PASSING TACKLES	
Allen, Marcus	35
Golden, Malik	35
Bell, Brandon	26
Bowen, Manny	26
Haley, Grant	26
Cabinda, Jason	25
Reid, John	18
Smith, Brandon	16
Campbell, Christian	13
Farmer, Koa	9
Oruwariye, Amani	9
Smith, Jordan	9
Brown, Cam	8
Apke, Troy	7
Sickels, Garrett	7
Brown, Torrence	5
Cooper, Jake	4
Cothran, Curtis	4
Givens, Kevin	4
Cothren, Parker	2
Miller, Shareef	2
Schwan, Evan	2
Wartman-White, Nyeem	2
Buchholz, Ryan	1
Chavis, Tyrell	1
Johnson, Jan	1
White, Antoine	1
TOTAL	298

SPECIAL TEAMS TACKLES	Total	КО	Punt
Monroe, Ayron	12	10	2
Johnson, Juwan	9	8	1
Scott, Nick	8	6	2
Walker, Von	7	6	1
Brown, Cam	6	6	0
Apke, Troy	5	4	1
Farmer, Koa	5	5	0
Miller, Jarvis	5	5	0
Charles, Irvin	4	2	2
Oruwariye, Amani	4	4	0
Smith, Jordan	4	3	1
Campbell, Christian	3	3	0
Julius, Joe	3	3	0
Haley, Grant	2	0	2
Taylor, Garrett	2	1	1
Bell, Brandon	1	1	0
Bentley, Gordon	1	0	1
Bowen, Manny	1	0	1
Dowrey, Derek	1	0	1
Gillikin, Blake	1	0	1
McPhearson, Josh	1	1	0
Smith, Brandon	1	1	0
Sickels, Garrett	1	0	1
TOTALS	87	69	18

#### **NATIONAL NITS**

Johnson, Jan **TOTAL** 

Below is a list of Penn State players that rank among the top-100 individuals and top-50 teams in the most recent season statistical rankings. *Rankings listed NCAA/Big Ten* 

#### • S Marcus Allen

- Fumbles Recovered 2 (30/3)
- Total Tackles 7.9 (93/16)

#### RB Saquon Barkley

- All-Purpose 140.86 (21/1)
- Points Responsible For 132 (60/5)
- Points Responsible For Per Game 9.4 (87/8)
- Rush Yards Per Carry 5.50 (58/4)
- Rushing Touchdowns 18 (7/1)
- Rushing Yards 1,496 (14/2)
- Rushing Yards Per Game 106.9 (24/2)
- Scoring 9.4 (12/1)
- Total Points Scored 132 (7/1)
- Total Touchdowns 22 (5/1)

#### • DE Torrence Brown

• Fumbles Recovered - 2 (30/3)

#### K Tyler Davis

- Field Goal Percentage .917 (8/1)
- Field Goals Per Game 1.57 (17/2)
- Points Responsible For 128 (67/8)
- Points Responsible For Per Game 9.1 (98/9)
- Scoring 9.1 (19/2)
- Total Points Scored 128 (11/2)

#### P Blake Gillikin

• Punting - 42.8 (30/3)

#### • DT Kevin Givens

634

DACCINIC TACICIFC

Fumbles Recovered - 2 (30/3)

#### • WR Chris Godwin

- Receiving TDs 11 (22/2)
- Receiving Yards 982 (40/3)
- Receiving Yards Per Game 70.1 (63/4)
- Total Touchdowns 11 (94/9)
- Yards Per Reception 16.64 (54/3)

#### • QB Trace McSorley

- Completion Percentage .579 (76/6)
- Completions Per Game 16.0 (70/6)
- Passing Efficiency 156.9 (13/1)
- Passing TDs 29 (18/1)
- Passing Yards 3,614 (13/1)
- Passing Yards Per Game 258.1 (29/3)
- Passing Yards Per Completion 16.13 (1/1)
- Points Responsible For 218 (16/1)
- Points Responsible For Per Game 15.6 (27/1)
- Total Offense 284.2 (25/1)
- Yards Per Pass Attempt 9.34 (6/1)

#### CB John Reid

• Punt Returns - 7.5 (39/3)

#### RB Miles Sanders

- Combined Kick Returns 688 (30/3)
- Kickoff Returns 20.8 (84/7)

#### WR DeAndre Thompkins

• Yards Per Reception - 16.30 (70/4)

#### • TFAM

- Fewest Penalties 68 (39/7)
- Fewest Penalties Per Game 4.86 (21/5)
- Fewest Penalty Yards 622 (41/7)
- Fewest Penalty Yards Per Game 44.43 (41/6)
- First Down Offense 285 (47/2)
- Passes Had Intercepted 8 (21/4)
- Passing Offense 260.7 (36/3)
- Passing Yards per Completion 16.15 (5/1)
- Red Zone Offense .866 (43/5)
- Sacks Allowed 1.71 (41/5)
- Scoring Offense 37.6 (21/3)
- Team Passing Efficiency 156.6 (14/1)
- Total Offense 432.6 (49/2)
- Winning Percentage .786 (8/2)
- 4th Down Conversion Pct Defense .381 (22/4)
- Blocked Kicks 3 (23/4)
- Blocked Punts 2 (8/3)
- Defensive TDs 3 (19/2)
- Fumbles Recovered 11 (24/2)
- Kickoff Return Defense 18.82 (28/4)
- Passing Yards Allowed 216.6 (50/11)
- Rushing Defense 151.3 (48/8)
- Scoring Defense 25.4 (47/8)
- Team Passing Efficiency Defense 124.19 (44/9)
- Team Sacks 2.86 (19/3)
- Team Tackles for Loss 8.1 (7/2)
- Total Defense 367.9 (37/8)



#### **AWARDS & HONORS**

#### MARCUS ALLEN, SAFETY

All-Big Ten Third Team (Coaches), Honorable Mention (Media) Phil Steele All-Big Ten Third Team Athlon Sports All-Big Ten Third Team Big Ten Co-Special Teams Player of the Week (Oct. 24) Big Ten Co-Defensive Player of the Week (Oct. 3) Rose Bowl Game Big Ten Player of the Week (Oct. 3)

#### SAQUON BARKLEY, RUNNING BACK

Sporting News All-America Second Team Associated Press All-America Third Team Athlon Sports All-America Third Team Phil Steele All-America Third Team Campus Insiders Sophomore All-America First Team Maxwell Award Semifinalist (Nat'l Player of the Year) Doak Walker Award Semifinalist (Ton RR)

Big Ten Graham-George Offensive Player of the Year Big Ten Ameche-Dayne Running Back of the Year Chicago Tribune Silver Football All-Big Ten First Team Associated Press All-Big Ten First Team ESPN.com All-Big Ten Team Phil Steele All-Big Ten First Team Athlon Sports All-Big Ten First Team ECAC Division I FBS All-Star First Team Pro Football Focus All-Big Ten Second Team College Sports Madness All-America Second Team

Rose Bowl Game Big Ten Player of the Week (Nov. 7) CBS National Player of the Week (Oct. 30) Big Ten Offensive Player of the Week (Oct. 10 & Oct. 31) Associated Press All-Bowl Team (all-purpose) Sports Illustrated All-Bowl Team Athlon Sports All-Bowl Team NCAA com All-Bowl Team ESPN.com Big Ten All-Bowl Team Big Ten Preseason Honors List

#### RYAN BATES, OFFENSIVE LINE

FWAA Freshman All-America Team USA Today Freshman All-America Team Campus Insiders Freshman All-America Team Honorable Mention BTN.com Big Ten All-Freshman Team ESPN.com Big Ten All-Freshman Team ESPN.com Big Ten All-Bowl Team

#### BRANDON BELL, LINEBACKER

All-Big Ten Honorable Mention Athlon Sports All-Big Ten Third Team Walter Camp National Defensive Player of the Week (Nov. 28) Big Ten Defensive Player of the Week (Oct. 24) College Sports Madness Ntl. Defensive Player of the Week (Oct. 23) Bednarik Award National Defensive Player of the Week (Oct. 27)

#### **GORDON BENTLEY, WIDE RECEIVER**

Big Ten Distinguished Scholar Academic All-Big Ten

#### SAEED BLACKNALL, WIDE RECEIVER

Academic All-Big Ten

#### MANNY BOWEN, LINEBACKER

Academic All-Big Ten

#### CAM BROWN, LINEBACKER

BTN.com All-Freshman Team ESPN.com All-Freshman Team

#### RYAN BUCHHOLZ, DEFENSIVE TACKLE

Academic All-Big Ten

#### JASON CABINDA, LINEBACKER

All-Big Ten Third Team (Coaches), Honorable Mention (Media) Phil Steele All-Big Ten Third Team

#### JAKE COOPER, LINEBACKER

Academic All-Big Ten

#### PARKER COTHREN, DEFENSIVE TACKLE

All-Big Ten Honorable Mention (Coaches)

#### TYLER DAVIS, KICKER

Vlade Award (Most Accurate Kicker) Lou Groza Semifinalist (Top Kicker) All-Big Ten First Team (Coaches), Second Team (Media) Phil Steele All-Big Ten First Team Associated Press All-Big Ten Second Team Athlon Sports All-Big Ten Second Team Pro Football Focus All-Big Ten Second Team ECAC Division I FBS All-Star First Team Big Ten Co-Special Teams Player of the Week (Nov. 21) Lou Groza Ntl. Collegiate Place Kicker Award "Stars of the Week" (Oct. 3)

#### JAMES FRANKLIN, HEAD COACH

Sporting News Coach of the Year Woody Hayes Coach of the Year Maxwell Club Tri-State Coach of the Year Athlon Sports Big Ten Coach of the Year College Sports Madness Coach of the Year Eddie Robinson Coach of the Year Finalist Paul "Bear" Bryant Coach of the Year Finalist Associated Press Coach of the Year Finalist Big Ten Dave McClain Coach of the Year (media vote) Associated Press Big Ten Coach of the Year ECAC Division LEBS Coach of the Year George Munger College Coach of the Year Semifinalist The Dodd Trophy Coach of the Week. (Oct. 24)

#### BRIAN GAIA, CENTER

All-Big Ten Honorable Mention Pro Football Focus Team of the Week, Center (Nov. 14) Academic All-Big Ten

#### GREGG GARRITY, WIDE RECEIVER

Academic All-Big Ten

#### MIKE GESICKI, TIGHT END

All-Big Ten Second Team (Media), Honorable Mention (Coaches) Phil Steele All-Big Ten Third Team Athlon Sports All-Big Ten Second Team College Sports Madness All-America Second Team ECAC Division I FBS All-Star Honorable Mention

#### BLAKE GILLIKIN, PUNTER

All-Big Ten Honorable Mention FSPN com True Freshman All-America Team Campus Insiders Freshman All-America Team Honorable Mention BTN.com Big Ten All-Freshman Team ESPN.com Big Ten All-Freshman Team ESPN.com Big Ten All-Bowl Team

#### **KEVIN GIVENS, DEFENSIVE TACKLE**

Campus Insiders Freshman All-America Second Team BTN.com Big Ten All-Freshman Team ESPN.com Big Ten All-Freshman Team

#### CHRIS GODWIN, WIDE RECEIVER

All-Big Ten Third Team (Media), Honorable Mention (Coaches) Phil Steele All-Big Ten Third Team Athlon Sports All-Big Ten Third Team Pro Football Focus All-Big Ten Second Team NCAA.com All-Bowl Team Sports Illustrated All-Bowl Team Athlon Sports All-Bowl Second Team Associated Press All-Bowl Team Honorable Mention ESPN.com Big Ten All-Bowl Team Academic All-Big Ten

#### **CHRIS GULLA, PUNTER**

Academic All-Big Ten

#### GRANT HALEY, CORNERBACK

Big Ten Co-Special Teams Player of the Week (Oct. 24) Rose Bowl Game Big Ten Player of the Week (Oct. 24) CoSIDA Academic All-District™ Academic All-Big Ten

#### DAESEAN HAMILTON, WIDE RECEIVER

Academic All-Big Ten

#### **CHARLES HUFF, SPECIAL TEAMS COACH**

Coaching Search Special Teams Coach of the Week (Oct. 24)

#### **JUWAN JOHNSON, WIDE RECEIVER**

Academic All-Big Ten

**ZACH LADONIS, SN**ASSOCIATED PRESSPER Academic All-Big Ten

MATT LIMEGROVER OFFENSIVE LINE COACH Coaching Search Offensive Line Coach of the Week (Nov. 7)

#### BRENDAN MAHON, TACKLE

Pro Football Focus All-Big Ten First Team Pro Football Focus Team of the Week (Oct. 5) Pro Football Focus Team of the Week (Oct. 25)

#### CONNOR McGOVERN, GUARD

BTN.com All-Freshman Team Honorable Mention Big Ten Freshman of the Week (Nov. 7)

#### TRACE McSORLEY, QUARTERBACK

Grange-Griffin Most Valuable Player (B1G Championship) Campus Insiders Sophomore All-America Team Honorable Mention Maxwell Club Tri-State Player of the Year All-Big Ten Second Team Associated Press All-Big Ten Second Team Phil Steele All-Big Ten Second Team Athlon Sports All-Big Ten Second Team Athlon Sports Big Ten Breakout Player of the Year Pro Football Focus All-Big Ten Second Team ECAC Division | FBS All-Star Honorable Mention CFPA National Performer of the Week (Dec. 4) Big Ten Offensive Player of the Week (Nov. 28) Rose Bowl Game Big Ten Player of the Week (Nov. 28) Manning Stars of the Week (Nov. 28) ESPN.com Big Ten All-Bowl Team Academic All-Big Ten

#### **SHAREEF MILLER, DEFENSIVE END**

BTN.com Big Ten All-Freshman Team Honorable Mention

#### JOE MOORHEAD, OFFENSIVE COORDINATOR

247Sports Offensive Coordinator of the Year Athlon Sports Big Ten Offensive Coordinator of the Year Football Scoop Offensive Coordinator of the Year Finalist Frank Broyles Award Nominee (Top Assistant Coach)

#### ANDREW NELSON, TACKLE

Academic All-Big Ten

#### PARIS PALMER, TACKLE

Pro Football Focus Team of the Week (Nov. 1)

#### BRENT PRY, DEFENSIVE COORDINATOR

Athlon Sports Coordinator of the Week, Defense (Oct. 23)

#### JOHN REID, CORNERBACK

Campus Insiders Sophomore All-America Team Honorable Mention All-Big Ten Honorable Mention

MILES SANDERS, RUNNING BACK

BTN.com Big Ten All-Freshman Team Honorable Mention

#### **EVAN SCHWAN, DEFENSIVE END**

All-Big Ten Third Team

Phil Steele All-Big Ten Third Team

#### **GARRETT SICKELS, DEFENSIVE END**

All-Big Ten Second Team (Coaches), Third Team (Media) Phil Steele All-Big Ten Third Team Athlon Sports All-Big Ten Third Team ECAC Division I FBS All-Star Honorable Mention

#### **BRANDON SMITH, LINEBACKER**

Pon Warner Award Finalist Big Ten Defensive Player of the Week (Oct. 10) CoSIDA Academic All-District™ Big Ten Distinguished Scholar Academic All-Big Ten

#### SEAN SPENCER, DEFENSIVE LINE COACH

Coaching Search Defensive Line Coach of the Week (Oct. 24)

#### GARRETT TAYLOR, CORNERBACK

Academic All-Big Ten

#### ROBERT WINDSOR, DEFENSIVE TACKLE

BTN.com Big Ten All-Freshman Team Honorable Mention

#### TYLER YAZUJIAN, SNASSOCIATED PRESSPER

CoSIDA Academic All-America™ First Team CoSIDA Academic All-District™ Big Ten Sportsmanship Award Campbell Trophy Semifinalist (Top Scholar-Athlete) Big Ten Distinguished Scholar Academic All-Big Ten

#### TFΔM

Lambert Trophy Athlon Sports Team of the Week (Oct. 23) FWAA Team of the Week (Oct. 24) United States Sports Academy's Game of the Week (Dec. 5)

#### STATE COLLEGE QUARTERBACK CLUB AWARDS

#### Lions' Pride Outstanding Senior Player Award

Brandon Bell, linebacker

#### Most Valuable Player

Saquon Barkley, running back

#### Most Valuable Offensive Player

Trace McSorley, quarterback

#### Most Valuable Defensive Player

Garrett Sickels, defensive end

CAssociated Presstain's Award

Brandon Bell, linebacker Brian Gaia, offensive lineman

Von Walker, linebacker

#### Ridge Riley Award

Gregg Garrity, wide receiver

#### Dick Maginnis Memorial Award

Brian Gaia, offensive lineman

#### **Bob Mitinger Memorial Award**

Von Walker, linebacker

#### Reid-Robinson Award Evan Schwan, defensive end

John Rruno Memorial Award

#### Tyler Davis, kicker Iron Lion Award

Derek Dowrey, offensive lineman

#### Outstanding Run-on Award

Tom Devenney, offensive lineman

#### Quarterback Club Special Awards

Malik Golden, safety Jordan Smith, cornerback Paris Palmer, offensive lineman

#### Football Letterman's Club Joe and Sue Paterno

Post-Graduate Scholarship

Gordon Bentley, wide receiver

#### Nittany Lion Club Academic Achievement Award

Tyler Yazujian, long snAssociated Pressper

#### **Highest Academic Average**

Gordon Bentley, wide receiver

#### **Public Service Award**

Charlie Shuman, offensive lineman

#### Scout Team Special Teams Player of the Year

Josh McPhearson, wide receiver

#### Scout Team Defensive Player of the Year

Shaka Toney, defensive end Desi Davis, cornerback

#### Scout Team Offensive Player of the Year

Alex Gellerstedt, offensive lineman Irvine Pave, running back

#### Football Support Staff Member of the Year

Jevin Stone, video director

# **2016 SEASON NOTES**

#### **BIG TEN CHAMPIONS**

- Penn State defeated Wisconsin, 38-31, in the Big Ten Championship Game Dec. 3 in Lucas Oil Stadium to win its first Big Ten Championship since 2008 and fourth overall (1994, 2005).
- It was Penn State's first appearance in the Big Ten Championship Game since the game's inception in 2011.
- Finishing at 8-1 in Big Ten play during the regular season, Penn State clinched a share of the Big Ten East Division title with Ohio State. It was the first divisional title for the Nittany Lions since sharing the Leaders Division crown with Wisconsin in 2011.

#### WINNING BIG

- Penn State earned eight Big Ten wins for just the second time in program history with the other being the 8-0 conference mark in 1994.
- The Nittany Lions won eight consecutive Big Ten games for the first time since 1994.
- The Nittany Lions finished Big Ten play at 8-1 for the first time, as Penn State had never played nine Big Ten games in a season.
- Penn State's 8-1 Big Ten record represents its third one-loss Big Ten season (7-1; 2005 & 2008).

#### SUSTAINED EXCELLENCE

- Penn State and Wisconsin are the only Big Ten teams that have posted a winning season the last 12 consecutive years.
- Penn State is one of eight teams (USC, LSU, Florida State, Wisconsin, Oklahoma, Oregon, Virginia Tech) in the Autonomy Five that has had a winning record each of the last 12 years.
- Overall in the FBS, Penn State is one of nine teams with a winning record in each of the last 12 years (Boise State).

#### SUCCESS IN THE CLASSROOM

- The Penn State football team continued to excel in the classroom during the 2016 fall semester with 51 squad members earning at least a 3.0 grade-point average.
- The fall effort marks the seventh time in the last eight semesters (including summer sessions) the Nittany Lions have had more than 50 student-athletes with a 3.0 GPA or better.
- The Lions have had 50 or more student-athletes with a 3.0 GPA or higher in each of the last three fall semesters.
- A total of 19 Nittany Lions posted a 3.5 GPA or higher in the fall semester, with 15 earning Dean's List recognition for having 3.5 GPA or higher with 12 credits earned in undergraduate work.
- Overall, 48 football student-athletes own a 3.0 cumulative GPA or higher after the fall semester, with 16 posting a 3.5 cumulative GPA or higher.
- The 2016-17 academic year also saw true freshman punter Blake Gillikin and graduate student Cody Hodgens posted perfect 4.0 GPAs in both the fall and the spring semesters.
- Gillikin is enrolled in the Schreyer Honors College.
- In addition to Gillikin and Hodgens, Brandon Smith and Jake Zembiec earned perfect 4.0 GPAs in the spring semester.
- Additionally, 19 Nittany Lions earned Academic All-Big Ten recognition last fall.
- Three Nittany Lions earned Big Ten Distinguished Scholar accolades for 2016-17: Gordon Bentley, Brandon Smith and Tyler Yazuiian.
- The Nittany Lion freshmen were impressive in the fall semester with 15 posting a 3.0 or higher.



Senior safety Marcus Allen made arguably the defining play of the Penn State football season when he blocked Ohio State's field goal attempt in the fourth quarter, which was picked up by Grant Haley and returned 60 yards for the game-winning touchdown.

#### LIONS EXCELLING AT THE NEXT LEVEL

- A total of 31 Penn State football alumni populated the rosters of 22 National Football League teams in 2016.
- Of those 31 Nittany Lions playing in the NFL, two Sean Lee and Cameron Wake – were selected to the NFL Pro Bowl in Orlando.
- Wake made his fifth Pro Bowl appearance and fourth in the last five years.
- He also collected his fourth career Associated Press All-NFL honor (2010, 2012, 2014, 2016) with a second team appearance after ranking sixth in the NFL with 11.5 sacks.
- Lee made his second consecutive Pro Bowl appearance and earned his first All-Pro honor after finishing fourth in the NFL in total tackles with a career-high 145 stops.
- He reached the 100-tackle mark for the third time in his career and second-straight season (105 in 2011; 128 in 2015).

#### COMEBACKS

- Penn State had arguably one of its most exciting seasons, posting a program-high four double-digit comebacks in 2016.
- The comeback trend started vs. Minnesota. Penn State trailed by 10 at halftime (13-3) but rallied to win 29-26 in overtime.
- Against Ohio State, Penn State trailed by 14 points entering the fourth quarter, but scored 17 unanswered to win.
- The Ohio State win marked the first time that PSU won when trailing going into the fourth quarter by 14 points since at least 1967. The Nittany Lions trailed Michigan State by 13 points (37-24) in 1993 entering the fourth quarter. Penn State won the game, 38-37.
- The Nittany Lions trailed by 10 points (24-14) in the third quarter at Indiana, but rallied to outscore the Hoosiers 31-7 over the final 16:09 for their third double-digit comeback of the season.
- The Nittany Lions' rallied from 21 points down with 5:31 remaining in the second quarter in the Big Ten Championship Game. The Lions scored a touchdown before halftime to trail by 14 points at the break, and then outscored Wisconsin, 24-3 in the second half.
- The Big Ten Championship Game comeback was the biggest for Penn State since rallying from a 21-0 deficit in the second quarter for a 35-21 win over Northwestern on Nov. 6, 2010.

#### SECOND HALF SUCCESS

- The Nittany Lion offense ranked second in FBS in second half scoring (23.29) and third in fourth quarter scoring (11.86).
- Penn State led FBS in second half scoring differential (+14.00) and fourth quarter scoring differential (+6.71).
   Courtesy of SportSource Analytics
- Penn State outscored its opponents in the second half, 326-130.
- In the final nine games of the season, Penn State outscored opponents 149-39 in the fourth quarter.
- Just 133 of the 356 points allowed by Penn State were after halftime.
- Seven of Penn State's 11 wins were either one possession games at halftime (six occasions) or Penn State was down by two scores (Big Ten Championship Game). In total Penn State was trailing at halftime on four occasions.
- Penn State shut out four teams in the second half: Kent State, Maryland, Rutgers (entire game) and Michigan State.
- Only two teams outscored Penn State in the second half last season: Temple and Michigan. Those games were the third and fourth of the season.

#### 3,500 & 1,000

- Penn State was one of 11 FBS teams to boast a 3,500-yard passer (Trace McSorley) and a 1,000-yard rusher (Saquon Barkley) in 2016. Furthermore, Penn State was one of six teams in the Autonomy Five and the only Big Ten school to accomplish the feat last year.
- McSorley owns the Penn State season passing yards record at 3,614. Only two other Penn State quarterbacks eclipsed 3,000 yards passing in a single season: Matt McGloin (3,266 yds; 2012) and Daryll Clark (3,003 yds; 2009).
- Barkley tallied 1,496 rushing yards to rank fifth in program history. It was also the highest total by a Penn State back since Larry Johnson's record-breaking campaign in 2002.
- Penn State's had two other seasons with a 3,000-yard passer also featured a 1,000-yard rusher. Zach Zwinak rushed for 1,000 yards in 2012 and Evan Royster totaled 1,169 yards in 2009.



#### BARKLEY TABBED ALL-AMERICAN

- Saquon Barkley was named to the Sporting News All-America second team and the Associated Press, Athlon and Phil Steele All-America third teams
- He is the first Penn State running back to garner All-America accolades since Larry Johnson captured first team laurels in 2002.
- He is also the first offensive player to take home All-America honors since Allen Robinson (first team) and John Urschel (third team) in 2013.

#### BARKLEY CLAIMS BIG AWARDS

- Saquon Barkley was the 2016 Graham-George Big Ten Offensive Player of the Year and the 2016 Ameche-Dayne Big Ten Running Back of the Year.
- Barkley is the fourth Lion to win Big Ten Offensive Player of the Year honors, joining Kerry Collins (1994), Curtis Enis (1997) and Michael Robinson (2005).
- Barkley is the first Penn State player to win Running Back of the Year (award established in 2011) and the first sophomore to win it in Big Ten history.
- Barkley is the eighth sophomore to win Offensive Player of the Year in Big Ten history, most recently by Ohio State's Braxton Miller in 2012.
- He is one of 17 running backs to win Offensive Player of the Year in Big Ten history.
- Barkley is the third-straight running back to win Offensive Player of the Year (Melvin Gordon, WIS; Ezekiel Elliott, OSU).

#### DAVIS WINS VLADE AWARD

- Tyler Davis was recognized as the NCAA's most accurate kicker, as he was named the winner of the 2016 Vlade Award presented by The Touchdown Club of Columbus.
- The award is named for former Ohio State kicker Vlade Janakievski, who was one of the most accurate placekickers in Ohio State football history.
- In 2016, Davis was perfect on 62 PAT attempts and accurate on 91.7 percent (22-of-24) of field goal tries, with both of his failed conversions coming on blocks.

#### FRANKLIN CLAIMS COACH OF THE YEAR HONORS

- Penn State head coach James Franklin was named the Sporting News National Coach of the Year, as well as the Woody Hayes National Coach of the Year.
- He is the second Penn State head coach to win the Sporting News honor, joining Joe Paterno, who claimed the award in 2005.
- Franklin joins Paterno as Penn State coaches to win the Woody Hayes Award. Paterno was a four-time recipient in 1978, 1982, 1986 and 2005.
- Franklin was also selected as the College Sports Madness
  National Coach of the Year. Additionally, he was a finalist for
  the 2016 Eddie Robinson Coach of the Year award as presented
  by the Football Writers Association of America and the Paul
  "Bear" Bryant Coach of the Year Award.
- Franklin earned his first conference Coach of the Year accolade, winning Big Ten Coach of the Year from the Associated Press and the conference's media.
- Franklin's Dave McLain Big Ten Coach of the Year marks the fifth time a Penn State head coach has won the honor, joining Paterno (1994, 2005, 2008) and Bill O'Brien (2012).

#### **ALL-BIG TEN TEAM - OFFENSE**

- Sophomore Saquon Barkley was named to the All-Big Ten first team by the coaches and media, which made him a unanimous first team choice. It is his second career All-Big Ten honor (second team in 2015).
- Sophomore quarterback Trace McSorley garnered All-Big Ten second team accolades from both the coaches and the media. It was his first all-conference selection. McSorley is the first Penn State quarterback to earn All-Big Ten first or second team honors since Daryll Clark (first team) in 2009.
- Junior tight end Mike Gesicki was a second team selection by the media and honorable mention pick by the coaches. It's his first all-conference selection. He is the first Penn State tight end to earn All-Big Ten first or second team honors since Kyle Carter (first team) in 2012.
- Junior wide receiver Chris Godwin was an All-Big Ten third team honoree for the media and honorable mention for the coaches. It's his second career All-Big Ten honor (second team in 2015)
- Senior center Brian Gaia made the honorable mention list for the coaches and media for his first all-conference honors.

#### **ALL-BIG TEN TEAM - DEFENSE**

- On defense, junior defensive end Garrett Sickels garnered second-team All-Big Ten accolades from the coaches and third-team honors from the media to lead the unit.
- Senior defensive end Evan Schwan was also a first-time allconference pick, as he was selected to the All-Big Ten third team by both the coaches and media,
- Linebacker Jason Cabinda and safety Marcus Allen each claimed third team honors from the coaches and were named to the media's honorable mention team. It's their second allconference selection, after an appearance on the honorable mention team (coaches and media) last season.
- Also on the Big Ten honorable mention squad were senior linebacker Brandon Bell, junior defensive tackle Parker Cothren and sophomore cornerback John Reid. It was the first selection for all three.

#### ALL-BIG TEN TEAM - SPECIAL TEAMS

- Kicker Tyler Davis was selected to the All-Big Ten first team by the coaches and second team by the media. It was his first all-conference selection, and he is the first Nittany Lion kicker to earn first team honors since Kevin Kelly in 2008.
- True freshman punter Blake Gillikin was recognized as an honorable mention. He ranked third in the Big Ten with a punt average of 42.8 yards per punt and was also named an ESPN. com True Freshman All-American.
- Senior long snapper Tyler Yazujian was Penn State's sportsmanship selection.

#### BARKLEY WINS CHICAGO TRIBUNE SILVER FOOTBALL

- RB Saquon Barkley added the illustrious Chicago Tribune Silver Football for the Big Ten's best player to his résumé. He shared the honor with Ohio State quarterback J.T. Barrett.
- Barkley is the fourth Lion to win the Silver Football and is the first since Daryll Clark shared the honor with Michigan defensive end Brandon Graham in 2009.
- Barkley is the first Penn State running back to win the award, joining quarterbacks Clark, Michael Robinson (2005) and Kerry Collins (1994) as Penn Staters to win the accolade.

#### RECORD BREAKDOWN TV Games ABC......3-1 BTN 6-0 ESPN.....1-2 FOX......1-0 Opponent Scoring First.....5-3 Leading at the Half ......5-0 Trailing at the Half......4-3 Tied at the Half ......2-0 Leading after Third Quarter ......8-1 Trailing after Third Quarter.....3-2 Tied after Third Quarter ......0-0 Scoring less than 20 points ......0-1 Scoring 20-29 points.....2-0 Scoring 30-39 Points......5-1

Allowing 10 points or less	1-0
Allowing 11-20 points	4-0
Allowing 21-30 points	4-0
Allowing 31+ points	
Rushing for less than 100 yards	3-1
Rushing for 100-199 yards	4-1
Rushing for 200-299 yards	1-1
Rushing for 300+ yards	3-0
Passing for less than 200 yards	1-1
Passing for 200-299 yards	6-1
Passing for 300-399 yards	
Passing for 400+ yards	
Totaling less than 300 yards total offense	1-1
300-399 yards of total offense	1-0
400-499 yards of total offense	5-2
500+ yards of total offense	4-0
Allowing less than 100 yards rushing	4-0
Allowing more than 100 yards rushing	
Allowing less than 300 yards total offense	
Allowing 300+ yards total offense	
Having a 100-yard rusher.	4-1
Not having a 100-yard rusher	
Opponent having a 100-yard rusher	

No turnovers       4-0         1-3 turnovers       6-1         3+ turnovers       1-2         No takeaways       3-1         1 or 2 takeaways       5-2         3 or more takeaways       3-0         More than 2000 of control       4-0	
3 or more takeaways3-0	
More than 30:00 of possession         4-0           Less than 30:00 of possession         7-3	

#### PENN STATE'S WINS VS. LOSSES (AVG.)

	Wins	Losses
Points Scored	38.9	32.7
First Downs	20.9	18.3
Total Offense	454.0	354.0
Rushing Yards	186.5	118.3
Passing Yards	267.5	235.7
Time of Possession	28:27	25:07
3rd Down Conv. Pct.	34%	25%
Points Allowed	19.4	47.7
Total Offense Allowed	329.9	507.3
Rushing Yards Allowed	120.8	263.0
Passing Yards Allowed	209.1	244.3



Led by junior running back Saquon Barkley and junior quarterback Trace McSorley, the Penn State offense set 21 season school records in 2016, including team marks for passing yards, points scored and total offense.

#### FRESHMEN ALL-AMERICANS

- A pair of Nittany Lions earned freshman All-America honors.
- Offensive lineman Ryan Bates was named to the USA Today
  Freshman All-America team, as well as the Football Writers
  Association of America Freshman All-America squad.
- Bates was one of two offensive linemen to start every game this season for the Nittany Lions.
- Punter Blake Gillikin was named to the ESPN.com True Freshman All-America team. He ranked third in the Big Ten with a punt average of 42.8 yards per punt.

#### BTN.COM ALL-FRESHMAN TEAM

- Four Nittany Lions were named to the BTN.com All-Freshman Team: G/T Ryan Bates, LB Cam Brown, P Blake Gillikin and DT Kevin Givens.
- An additional four were named honorable mentions: G Connor McGovern, DE Shareef Miller, RB Miles Sanders and DT Robert Windsor.

#### YAZUJIAN NAMED ACADEMIC ALL-AMERICA

- For a second consecutive season, Tyler Yazujian was named to the CoSIDA Academic All-America™ team. He was a first team selection in 2016 after earning second team honors in 2015.
- Penn State football student-athletes have earned 65 CoSIDA Academic All-America selections all-time, the second-highest total among all Football Bowl Subdivision (FBS) institutions, trailing only Nebraska.
- A trio of Nittany Lions Yazujian, Grant Haley, and Brandon Smith – were selected to the CoSIDA Academic All-District™.

#### BARKLEY IN THE RECORD BOOKS

- Running back Saquon Barkley has placed his name in the Penn State record books in two short seasons.
- His 1,496 rushing yards during his sophomore campaign rank fifth on the Penn State single-season charts.
- Barkley is in 12th place on Penn State's career rushing yardage list with 2,572 yards.
- Barkley's two rushing touchdowns in the Rose Bowl brought his season total to 18, which ranks tied for fifth place in the Penn State record books
- With 25 career rushing scores, Barkley is tied for 10th place in program history with Lenny Moore (1953-55), D.J. Dozier (1983-86) and Tony Hunt (2003-06).
- Barkley ranks tied for 12th with 10 career 100-yard games (five in 2015, five in 2016), including two 200-yard efforts.
   He is one of just eight Nittany Lions to post multiple 200-yard rushing games.

#### **BREAKING RECORDS**

 The Nittany Lions had a record-breaking 2016. All totaled, 33 school records were eclipsed or tied during the Big Ten Championship season.

#### TEAM

- Passing yards 3,650 yards (3,278 in 2012)
- Total offense 6,056 yards (5,863 in 2008)
- Points scored 526 points (tied record set in 1994)
- Passing touchdowns 29 touchdowns (25 in 2009)
- First downs via penalty 29 (28 in 2014)

#### TRACE McSORLEY

- Season passing yards 3,614 (3,266; Matt McGloin, 2012)
- Season passing touchdowns 29 (24; Daryll Clark, 2009 & McGloin, 2012)
- Season total offense 3,979 (3,215; McGloin, 2012)
- Season touchdowns responsible for 36 (31; Clark, 2009)
- Consecutive games with a TD pass in a season 14 (12; McGloin, 2012)
- Consecutive games with a TD pass over multiple seasons 15 (14; Kerry Collins, 1993-94)
- 300-yard passing games in a season 5 (4; McGloin, 2012 & Christian Hackenberg, 2013 & 2014)
- 200-yard passing games in a season 11 (tied record set by McGloin in 2012)
- Career yards per attempt 8.90 (8.69; John Hufnagel, 1970-72)
- Career completion percentage 57.1 (56.5; McGloin, 2009-12)
- Career interception percentage 1.87 (2.02; Wally Richardson, 1992, 1994-96)
- Career passing efficiency 152.09 (145.57; Mike McQueary, 1994-97)

#### **SAQUON BARKLEY**

- Sophomore season rushing yards 1,496 (1,236; Evan Royster, 2008)
- Receiving yards by a RB in a season 402 (349; Larry Johnson, 2002)
- All-purpose yards in a game by a sophomore 306 vs. USC (265; Charlie Pittman vs. West Virginia, 1967)
- Sophomore season all-purpose yards 1,972 (1,363; Curt Warner, 1980)
- Rushing touchdowns by a sophomore 18 (13; Bull McCleary, 1907; Harry Robb, 1917 & Curtis Enis, 1996)
- Points in a season by a sophomore 132 (96; Kevin Kelly, 2006)

#### TYLER DAVIS

- Field goal accuracy in a season 91.7 (22-24) (83.3 (10-12);
   Brett Conway, 1994 & Joe Julius, 2015).
- Consecutive field goals made 18 (15; Sam Ficken, 2012-13)
- Extra point accuracy in a season 100.0 (62-62) (tied with eight others)
- Extra point accuracy in a career 100.0 (73-73) (tied with Herb Menhardt, 54-54 from 1978-80 & Collin Wagner, 83-83 from 2007-10)
- Kicking points in a season 128 (120; Kevin Kelly, 2008)
- Big Ten record kicking points in a season 128 (tied record by Ohio State's Sean Nuernberger, 2014)

#### MIKE GESICK

- Receiving yards in a season by a TE 679 (600; Mickey Shuler, 1977)
- Receptions in a season by a TE 48 (41; Andrew Quarless, 2009)
- Touchdown receptions in a season by a TE 5 (tied record set by Bob Parsons, 1971; Dan Natale, 1972 & Jesse James, 2012)

#### **BLAKE GILLIKIN**

- Freshman season punting yardage average 42.8 (41.9; Jeremy Kapinos, 2003)
- Freshman game punting yardage average 50.8 vs. USC (48.8; Chris Gulla vs. Akron, 2014)

#### McSORLEY = McRECORDS

- In addition to setting Penn State records for passing yards in a season, passing touchdowns in a season and total offense in a season, Trace McSorley ranks sixth on Penn State's singleseason pass completions list (224) and fifth in season pass attempts (387).
- McSorley had one of the most productive games by a Nittany Lion ever against Minnesota. He accounted for 408 yards of total offense -- 335 passing and 74 rushing -- to mark the third-highest total in school history. It was the most yards of total offense since Christian Hackenberg posted a school-record 454 yards against UCF in the 2014 Croke Park Classic vs. UCF. McSorley also had his longest career completion, an 80-yard touchdown to **Irvin Charles**.
- McSorley set Big Ten Championship Game records for passing yards (384) and passing touchdowns (4).
- He became the first Penn State quarterback with three consecutive games with both a rushing touchdown and passing touchdown since Matt McGloin in 2012 (vs. Temple, at Illinois, vs. Northwestern).
- McSorley had four passing touchdowns in each of the final three games of the season. He joins Todd Blackledge (1982

   vs. Temple, Maryland, Rutgers) as the only Penn State quarterback to have at least four passing scores in threestraight games.

#### **BIG DEFENSIVE PERFORMANCES**

- Penn State did not allow a touchdown in its last two regularseason Big Ten Conference games (Michigan State and Rutgers). The Nittany Lions yielded four field goals in the first half against the Spartans and shutout the Scarlet Knights.
- It is the first time since 2009 that Penn State has held teams out of the end zone in back-to-back games. It held Eastern Illinois to three points (October 10; 52-3) before shutting out Minnesota (October 17; 20-0) on Homecoming.
- Moreover, the last time Penn State held back-to-back Big Ten opponents without a touchdown was Oct. 21, 2006 (vs. Illinois; 26-12) and Oct. 28, 2006 (at Purdue; 12-0).
- Penn State shutout Rutgers 39-0 for its first shutout since a 39-0 home victory over Illinois in 2015. The last time Penn State shutout an opponent in back-to-back seasons was 2009 and 2010.
- The 39-point shutout win was Penn State's largest road shutout victory since joining the Big Ten in 1993.
- It was the largest road shutout since blanking Navy, 39-0, in 1973.
- It was Penn State's seventh Big Ten shutout (against 6 different teams) and the first time doing so in consecutive seasons:

#### **Big Ten Shutouts**

1993, 31-0 at lowa

1998, 27-0 vs. Illinois

2002, 49-0 vs. Northwestern

2006, 12-0 at Purdue

2009, 20-0 vs. Minnesota

2015, 39-0 vs. Illinois

#### 2016, 39-0 at Rutgers

- The Nittany Lions allowed just 87 yards of offense to the Scarlet Knights, the fewest given up in a Big Ten game by a Penn State team.
- The 87 yards allowed were the fewest in a game overall since giving up 74 yards versus Temple in 2006.
- Penn State gave up just five first downs to Rutgers, the fewest surrendered in a Biq Ten game in program history.
- The five first downs allowed were the fewest in any game since giving up two first downs versus Temple in 2006.
- Penn State posted its first first-half shutout of the season at Rutgers.



# KENT STATE





33 PENN STATE

**BEAVER STADIUM** BTN

ATTN: 94,378

# UNRIVALED

SCORING SUMMARY							
		1	2	3	4	ОТ	F
KS	U	3	10	0	0	_	13
PS	U	6	10	10	7	-	33
1st 5:25 KSU 11-64/4:31/3-0 Shane Hynes 26 yd field goal							
1:56 PSU 9-79/3:23/3-6 DaeSean Hamilton 4 yd pass from McSorley (PAT rush fail)							
2nd	11:3 Shar	-	KSU 13 yd field goa	al		10-49	9/5:23/6-6
8:02 PSU 2-13/0:41/6-13 Saquon Barkley 7 yd rush (Davis kick)							
	6:12 KSU 13-13 Elcee Refuge 20 yd fumble recovery (Hynes kick)						
	1:47 PSU 12-49/4:18/13-16 Tyler Davis 29 yd field goal						
3rd 14:05 PSU 13-23 Amani Oruwariye 30 yd INT return (Davis kick)							13-23
	4:22 Tylei		PSU yd field goal			8-49/2	:39/13-26
4th	1:53		PSU 0 yd pass fron	n McSorley (I	Davis kick)	8-67/2	:38/13-33

#### **TEAM** STATS

	KSU	PSU
First Downs	16	19
Rushing Yards	150	145
Passing Yards	129	209
Passing (C-A-Int)	14-28-2	16-31-0
Total Offense	279	354
Plays	69	69
Fumbles (#-Lost)	2-1	2-1
Penalties (#-Yards)	6-47	5-55
Possession Time	32:56	27:04
3rd-Down Conv.	5-17	5-14
Red Zone	2-3	4-5
Touchdowns	0	2
Field goals	2	2

#### **OTHER**

JIIILII	
Time of Game	3:27
Kent State	0-1, 0-0 MAC
Penn State	1-0, 0-0 B1G

#### **GAME RECAP**

UNIVERSITY PARK, Pa. - The Penn State defense shut down Kent State in the second half, led by six sacks and an Amani Oruwariye interception return for a touchdown, as the Nittany Lions defeated the Golden Flashes in their 2016 season opener, 33-13, in Beaver Stadium.

Penn State held a 16-13 lead at the half, but Oruwariye's 30-yard picksix set the tone for the final two quarters, as the Nittany Lion defense held Kent State to just 118 yards the rest of the way. Linebacker Brandon Bell added an interception in Penn State territory, and seven different Lions combined for seven sacks for the game - the most by Penn State in a single game since the Northwestern game in 2011.

Sophomore quarterback Trace McSorley enjoyed a successful first career start at the helm of Penn State's new-look offense. He threw touchdown passes to DaeSean Hamilton and Mike Gesicki, connecting on 16-of-31 pass attempts for 209 yards, while also adding 47 yards on the ground. Classmate Saquon Barkley led the rushing attack, totaling 105 yards on 22 carries with one touchdown.

Penn State improves to 107-21-2 in season openers and has won 13 of its last 15. Six Nittany Lions made their first career starts (OG Ryan Bates, QB Trace McSorley, DE Evan Schwan, DT Kevin Givens, DT Parker Cothren, P Blake Gillikin), while 19 played in their first collegiate game for Penn State

#### **Turning Point**

After a back-and-forth first half, Oruwariye's interception return for a touchdown - Penn State's first since 2014 - gave the Nittany Lions their first two-score lead of the game.

#### **Difference Makers**

#### Penn State

- · Defense Limited Kent State's three quarterbacks to 129 yards passing and 14 completions on 28 attempts with two interceptions. Seven different Kent State rushers were limited to 150 yards on 41 attempts. The Nittany Lions did not allow a touchdown on defense against Kent State for at least the fourth consecutive game.
- QB Trace McSorley McSorley completed 16-of-31 pass attempts for 209 yards (both career highs) and two touchdowns in his first start. He connected on a career-long pass of 43 yards to DeAndre Thompkins and was sacked just once. McSorley also added 47 yards rushing on 14 carries - the most by a Penn State quarterback in a game since Kevin Newsome had 49 yards rushing against Eastern Illinois in 2009.
- RB Saquon Barkley Rushed for 105 yards and a touchdown on 22 carries and also caught one pass for 17 yards. It was his sixth career 100-yard rushing game.

- WR Chris Godwin Godwin continued his consistent play catching seven passes for 67 yards. He has caught at least four passes in 13 of his last 16 games, and at least six in five of his last six games.
- TE Mike Gesicki Gesicki enjoyed a career day, matching his career high of three receptions while totaling a career-best 42 yards receiving and making his second career touchdown reception.
- · CB Amani Oruwariye Returned an interception 30-yards for a touchdown and made two tackles. The interception and touchdown were career firsts.
- LB Brandon Bell Second on the team with eight tackles and made an interception at the Penn State 13 at the end of the third quarter.
- DE Shareef Miller Had 2.0 sacks and five tackles in first career game.
- S Marcus Allen Forced the third fumble of his career and recovered the second of his career in the second quarter, leading to a Barkley touchdown

#### Kent State

- S Nate Holley Made a game-high 17 tackles.
- DE Terrance Waugh Stripped McSorley of the ball in the second quarter, leading to a fumble recovery for a touchdown. Also made seven tackles

#### **Key Drives**

PENN STATE 1st Qtr, 5:19-1:56 - TOUCHDOWN

The Nittany Lions answered a Kent State field goal with a touchdown drive after taking over at their own 21. Barkley and McSorley picked up a first down on the ground, and then McSorley found Godwin along the sidelines for a 26-yard pick-up to the Kent State 41. Back-to-back rushes by Barkley netted 13 more vards and another first down. McSorley then found Godwin for seven and rushed for nine more himself to reach the Kent State 12. Barkley rushed to the four and then McSorley connected with Hamilton in the end zone on a slant over the middle for a touchdown. PENN STATE 2nd Qtr, 8:43-8:02 - TOUCHDOWN

After Marcus Allen forced and recovered a fumble in Kent State territory. Barkley rushed for six yards and then scampered down the right sideline, diving inside the pylon to complete a 7-yard touchdown run for

#### The Rest

Kent State tied the game midway through the second quarter with a fumble recovery for a touchdown, but a pair of Tyler Davis field goals, Oruwariye's pick six and Gesicki's touchdown iced the win.

#### **INDIVIDUAL STATISTICS**

#### **RUSHING**

Kent State-Rankin, Justin 13-82; Price, Kavious 2-31; Mitchell, Mylik 10-27; Agner, Justin 12-7; Matthews, Will 2-6; Holley, Nick 1-4; Bollas, George 1-minus 7.

Penn State-Barkley, Saquon 22-105; McSorley, Trace 14-47; Robinson, Andre 1-minus 2; TEAM 1-minus 5.

#### PASSING

Kent State-Agner, Justin 8-15-2-64; Mitchell, Mylik 6-12-0-65; Bollas, George 0-1-0-0.

Penn State-McSorley, Trace 16-31-0-209.

#### RECEIVING

Kent State-Holley, Nick 4-45; James, Raekwon 2-44; Rankin, Justin 2-15; White, Kris 1-12; Washington, Myles 1-9; Fackler, Brice 1-7; Calhoun, Ernest 1-4; Harrell, Trey 1-minus 3; Price, Kavious 1-minus

Penn State-Godwin, Chris 7-67; Gesicki, Mike 3-49; Blacknall, Saeed 2-24; Hamilton, DaeSean 2-9; Thompkins, DeAndre 1-43; Barkley, Saquon 1-17.

#### **TOP TACKLERS (T-UA-A)**

Kent State-Holley, Nate 17-5-12; McRae, Juantez 8-4-4; Waugh, Terence 7-4-3; Monday, Demetrious 6-6-0; Cuthbert, Nick 6-2-4. Penn State-Cabinda, Jason 11-5-6; Bell, Brandon 8-3-5; Sickels, Garrett 6-1-5; Miller, Shareef 5-4-1; Allen, Marcus 5-2-3; Wartman-White, Nyeem 5-1-4; White, Antoine 5-1-4.

# PENN STATE 39



Putt.

49 PITI

HEINZ FIELD ESPN SEPT. 10, 2016 ATTN: 69,983

# CAMEDAY PITTSBURGH US. PENN STATE

# SCORING SUMMARY 1 2 3 4 07 F PSU 7 7 7 18 39

PS	U	7	7	7	18	-	39
	П						
1st	8:03 Geor		Pitt I yd run (Blev	witt kick)		10-9	9/4:43/0-7
	7:16		Pitt			2-12	/0:38/0-14
	Quad	dree Hend		ass from Pete	erman (Blewitt	kick)	
	2:42		PSU			1-15	/0:09/7-14
			y 3 yd run (D	avis kick)			
2nd	13:3	-	Pitt			9-74	/4:04/7-21
				n Peterman	(Blewitt kick)		
	11:5		Pitt			3-30	/1:07/7-28
			B yd run (Blev	witt kick)			
	0:42	-	PSU			8-83/2	2:35/14-28
			y 1 yd run (D	avis kick)			
3rd	11:5		PSU			2-46/0	0:39/21-28
				from McSorl	ley (Davis kick)		
	7:24		Pitt			11-75/4	4:30/21-35
			1 yd run (Ble	witt kick)			
4th	13:4	=	PSU			7-68/2	2:04/28-35
			y 1 yd run (D	avis kick)			
	12:0		PSU			49/	1:31/31-35
			/d field goal				
	10:2		Pitt		(01		1:40/31-42
				om Peterma	n (Blewitt kick		20/20 42
	5:00		PSU	-1.			1:30/39-42
	Sagu	ion Barkle	v 2 vd run (H	amilton pas	s from McSorle	·V)	

#### **TEAM STATS**

	PSU	PITT
First Downs	20	19
Rushing Yards	74	341
Passing Yards	332	91
Passing (C-A-Int)	24-35-1	11-15-1
Total Offense	406	432
Plays	66	71
Fumbles (#-Lost)	5-3	2-1
Penalties (#-Yards)	4-35	10-79
Possession Time	24:31	35:29
3rd-Down Conv.	2-10	4-12
Red Zone	5-5	6-6
Touchdowns	4	6
Field goals	1	0

#### **OTHER**

Time of Game	3:44
Penn State	1-1, 0-0 B1G
Pittsburgh	2-0, 0-0 ACC

#### **GAME RECAP**

**PITTSBURGH** - A 332-yard passing day for quarterback Trace McSorley and five total touchdowns by running back Saquon Barkley wasn't enough to overcome the strong rushing attack of Pitt in a 42-39 setback for the Nittany Lions in Heinz Field. The 69,983 in attendance marked the largest crowd ever at a city of Pittsburgh sporting event.

Barkley scored a career high five touchdowns and totaled 147 all-purpose yards, but the Pitt rushing attack, led by 117 yards from James Connor, was too much to overcome. Barkley's five touchdowns including four of the rushing variety, accounted for 30 points in the game. The 30 points rank tied for No. 4 in school history and is the first 30-point game for Penn State since Ki-Jana Carter had 30 points against Michigan State on Nov. 26, 1994. He is the first Big Ten player since Wisconsin's Melvin Gordon scored 30 points vs. Bowling Green in 2014.

The 81 points scored were the most combined points in the history of the 97-game Penn State-Pitt series.

#### **Turning Point**

Pitt led by as many as 21 points in the first half, but the game was in the hands of the Penn State offense trailing by three points with 3:56 remaining. After driving to the Pitt 32, McSorley's pass was intercepted in the end zone by Ryan Lewis and Pitt was able to kneel out the clock for the win.

#### **Difference Makers**

#### Penn State

- RB Saquon Barkley Toted the ball 20 times for 85 yards, caught
  two passes for 45 yards and returned one kickoff for 17 yards to
  total 147 all-purpose yards. Netted five total touchdowns four
  rushing to become the first Big Ten player since 2014 (Melvin
  Gordon, vs. Bowling Green) to account for 30 points in a game. Is
  the first Nittany Lion with 30 points since Ki-Jana Carter (1994, vs.
  Michigan State) and his total is tied for No. 4 in single game scoring
  at Penn State.
- QB Trace McSorley Set career-highs for completions (24), attempts (35) and passing yards (332). The 332 passing yards are No. 13 on the Penn State single season charts and mark his first career 300yard passing game.
- WR DaeSean Hamilton Brought in eight passes for 82 yards and caught a two-point conversion from McSorley in the fourth quarter.
- WR DeAndre Thompkins Entered the season with three career grabs for 33 yards and made three catches for 87 yards vs. the Panthers. Now has four catches for 130 yards through two games in 2016.

- LB Nyeem Wartman-White Posted nine tackles, including a careerhigh 3.0 tackles-for-loss. Of his nine hits, seven were of the solo variety.
- DE Torrence Brown A career-high six tackles and 2.0 tackles-forloss were not enough for Brown vs. Pitt, as he added his first career forced fumble against the Panthers.
- CB John Reid Recovered his second career fumble and added a career-high-tying five stops. Also returned four punts for 61 yards - including a career-long 59 yard scamper.

#### Pitt

- RB James Conner Gained 117 yards on 22 carries and added a team-high-tying four catches for 29 yards, scoring one on the ground and once through the air.
- Pitt Rushing Attack The Panthers watched as eight different players rushed the ball, with seven of them averaging more than 4.0 yards per carry.
- WR Quadree Henderson Henderson was effective through the air and on the ground, catching three passes for a team-high 47 yards, returning two kickoffs for 96 yards - including an 84-yarder that set up the eventual winning score - and rushing for 58 yards.

#### **Key Drives**

PENN STATE, 4th Qtr, 6:30-5:00 - TOUCHDOWN

Starting near midfield, Penn State drove it down to the Pitt two yard line, in large part on the arm of McSorley. A 27 yard completion to Juwan Johnson kick started the drive and a 19-yard connection with Hamilton pushed the Nittany Lions just three yards from paydirt. Barkley capitalized on the short yardage, needing two carries for his fourth rushing score of the game. Down four points after the touchdown, Penn State went for the two-point conversion, and McSorley found Hamilton on a scramble to make it a three-point game.

PENN STATE, 4th Qtr, 3:56-1:15 - INTERCEPTION

Penn State took the field with 3:56 to play and a chance to tie the game or take the lead for the first time. A Barkley rush for 11 yards started the drive and two plays later it looked as if McSorley had Hamilton down the home sideline for a score, but the ball fell to the turf. After a Pitt sack made it 4th-and-16, McSorley found Thompkins across the middle for a 34-yard gain to move the Nittany Lions to the Pitt 32. After a Barkley ush for one yard, McSorley looked towards the end zone, but his pass - intended for Irvin Charles - was intercepted by Ryan Lewis. Pitt knelled three times to run out the clock on the ensuing drive.

#### **INDIVIDUAL STATISTICS**

#### RUSHING

Penn State-Barkley, Saquon 20-85; Robinson, Andre 1-4; Allen, Mark 1-2; McSorley, Trace 9-minus 17.

PITT-Conner, James 22-117; Henderson, Quadree 4-58; Peterman, Nathan 8-52; Ollison, Qadree 9-36; Hall, Darrin 4-33; Whitehead, Jordan 1-28; Aston, George 4-14; Ford, Dontez 1-6; TEAM 3-minus 3.

#### PASSING

Penn State-McSorley, Trace 24-35-1-332. PITT-Peterman, Nathan 11-15-1-91.

#### RECEIVING

Penn State-Hamilton, DaeSean 8-82; Gesicki, Mike 4-47; Godwin, Chris 4-36; Thompkins, DeAndre 3-87; Barkley, Saquon 2-45; Johnson, Juwan 1-27; Allen, Mark 1-4; Polk, Brandon 1-4.

PITT-Conner, James 4-29; Orndoff, Scott 4-15; Henderson, Quadree

#### **TOP TACKLERS (T-UA-A)**

Penn State-Wartman-White, Nyeem 9-7-2; Bell, Brandon 9-5-4; Allen, Marcus 8-4-4; Brown, Torrence 6-5-1; Golden, Malik 6-3-3; Bowen, Manny 5-5-0; Reid, John 5-3-2.

PITT-Lewis, Ryan 9-9-0; Whitehead, Jordan 7-4-3; Idowu, Oluwaseun 6-4-2; Webb, Terrish 5-5-0; Maddox, Avonte 5-4-1.



# TEMPLE 27





34 PENN STATE

BEAVER STADIUM BTN SEPT. 17, 2016 ATTN: 100,420

# PANDER & TOPAL | SEPTEMBER OF THE STATE OF LINE STATE OF LINE STATE FOOTBALL



SCOR	<b>ing</b> sui	MMAR	RY			
	1	2	3	4	ОТ	F
TEM	1 7	3	7	10	-	27
PSU	J 14	7	3	10	-	34
1st	9:35	PSU			2-55	5/0:42/0-7
	Chris Godwin 5		om McSorley	(Davis kick)		
	8:54 Jahad Thomas	R vd run (lo	nos kirk)		2-75	5/0:41/7-7
	2:50	PSU	iles kick)		13-69/	5:57/7-14
	Andre Robinso		Davis kick)		15 05,	3.3777
2nd	7:15	PSU			9-53/	3:14/7-21
	Trace McSorley 2 yd run (Davis kick)					
	0:04	TEM			6-52/0	:34/10-21
	Austin Jones 45 yd field goal					
3rd	9:03	PSU			6-48/3	:50/10-24
	Tyler Davis 40					
	1:56	TEM			4-9/2	:09/17-24
	Phillip Walker	, .	nes kick)			
4th	12:45	PSU			7-71/4	:05/17-27
	Tyler Davis 30	yd field goal TFM			2.4/4	44/24 27
	8:10				3-1/1	:44/24-27
	Jahad Thomas 7:20	2 ya run (Jo PSII	nes kick)		2 75/0	:50/24-34
	7:20 Saquon Barkle	. 50	(Davic kick)		2-75/0	.50/24-34
	2:10	TFM	(Davis Kick)		12_48/5	:10/27-34
	Austin Jones 3		al		12=40/3	.10/2/-34
		· , a new yo				

#### **TEAM** STATS

	TEM	PSU
First Downs	13	21
Rushing Yards	38	116
Passing Yards	286	287
Passing (C-A-Int)	25-34-1	18-24-1
Total Offense	324	403
Plays	62	61
Fumbles (#-Lost)	1-0	5-2
Penalties (#-Yards)	13-118	7-62
Possession Time	31:27	28:33
3rd-Down Conv.	3-13	2-9
Red Zone	4-4	4-6
Touchdowns	3	2
Field goals	1	2

#### OTHER

OIILL	
Time of Game	3:26
Penn State	2-1, 0-0 B1G
Temple	1-2, 0-0 AAC

#### **GAME** RECAP

UNIVERSITY PARK, Pa. - Trace McSorley connected on 18-of-24 passes for 287 yards and a touchdown, including a pair of 52-yard throws, and the Penn State defense held Temple to 38 yards rushing, as the Nittany Lions defeated Temple, 34-27, in front of a "Stripe Out" crowd.

Penn State led Temple by as many as two touchdowns in the first half, as Chris Godwin totaled 111 yards and a touchdown in the first 30 minutes. The Owls capitalized on Nittany Lion miscues in the second half to pull within three, 27-24, midway through the fourth quarter, but running back Saquon Barkley answered for Penn State by breaking off a 55-yard touchdown run with 7:20 remaining.

Penn State jumped out to a 21-7 lead in the first half. A 52-yard touchdown strike to Godwin for the game's first score was quickly answered by a 67-yard reception by Temple's Romond Deloatch, setting up an 8-yard touchdown run for running back Jahad Thomas. However, Penn State went back ahead with 2:50 remaining in the first quarter, as running back Andre Robinson capped a 13-play, 69-yard drive with three consecutive runs, including a 3-yard plunge into the end zone for his first career touchdown. McSorley capped a drive midway through the second quarter with a dive into the end zone for a 21-7 advantage.

Temple assembled a field goal drive just before the break to head into the locker room trailing 21-10.

The Nittany Lions restored their 14-point lead with a 40-yard Tyler Davis field goal just under six minutes into the second half. However, Penn State allowed a 9-yard touchdown drive and a 1-yard touchdown drive with only a Davis field goal in between after turnovers gave the Owls short fields.

Penn State's lead was down to 27-24, but Barkley's touchdown scamper resulted in a 34-24 lead that proved to be enough, as Temple could only muster a field goal for the final margin.

The 106 points scored by Penn State through three games is the most by a Nittany Lion team since the 2008 squad put up 166 points in that span (Coastal Carolina - 66; Oregon State - 45; at Syracuse - 55).

#### **Turning Point**

Temple appeared to have the momentum after an interception late in the third quarter and a fumble on a punt return midway through the fourth quarter resulted in two short touchdown drives. With the Penn State lead down to just three points, Barkley restored the Nittany Lions' two-score advantage with a 55-yard touchdown down run with 7:20 to go.

#### **Difference Makers**

#### Penn State

 LB Brandon Smith - The junior entered the game with just one tackle, but he made eight tackles, including on assisting on a stop behind the line, and broke up a pass for a career day.

- Rushing Attack Barkley, McSorley and Andre Robinson each rushed for a touchdown, marking the first time since last season's Rutgers contest that three different Lions rushed across the goal line.
- Run Defense Penn State only yielded 38 yards on the ground for their best performance against the run since limiting Illinois to 37 yards last season.

#### Templ

- SS Delvon Randall Randall setup both of Temple's second half touchdown drives. In the third quarter, he picked off McSorley at the Penn State 26 and returned it to the 9. The ensuing Temple offensive possession resulted in a touchdown and shrunk Penn State's lead to 24-17. Randall also recovered a fumble on a punt return at the Penn State 1 in the fourth quarter, setting up another touchdown drive that oulled the Owls within a field goal. 27-24.
- RB Jahad Thomas Thomas was both Temple's leading receiver and rusher in his first game of the season. On the ground, Thomas scored two touchdowns and totaled 52 yards on 14 carries. He also caught six passes for 48 yards.

#### **Key Drives**

PENN STATE 1st Qtr, 8:47-2:50 - TOUCHDOWN

Penn State used the ground game for its next score rushing eight times for 47 yards on the drive. Once Penn State broke into the red zone, Robinson took it from there, rushing 12 yards to the Temple 6, before back-to-back 3-yard rushes resulting in his first career touchdown and 14-7 lead.

PENN STATE 2nd Qtr, 10:29-7:15 - TOUCHDOWN

After Robinson converted a fourth-and-1 at Temple's 44 with a 1-yard rush, McSorley connected with Godwin for 23-yard gain to the Temple 20. After a 2-yard Robinson rush, Polk hauled in a 14-yard pass at the 4. McSorley then took it himself after a holding penalty took out the intended receiver. McSorley just continued to roll right on the play and dove for the pylon for his first career rushing score and a 21-7 lead. TEMPLE 4th Qtr, 7:20-2:10 - FIELD GOAL

Penn State only yielded three double-digit plays, the longest being a 13-yard reception on third-and-19, as Temple burned 5 minutes and 11 seconds to move within one score.

#### The Rest

DaeSean Hamilton recovered an onside kick but Penn State went three-and-out, giving Temple the ball after a punt with 37 seconds remaining. Walker's second pass attempt was intercepted by John Reid though to end the game.

#### **INDIVIDUAL STATISTICS**

#### RUSHING

Temple-Thomas, Jahad 14-52; Sharga, Nick 3-4; Simpson, Cortrelle 1-minus 1; Armstead, Ryquell 2-minus 4; Walker, Phillip 8-minus 13. Penn State-Barkley, Saquon 9-68; Sanders, Miles 3-27; Robinson, Andre 6-24; Allen, Mark 6-17; McSorley, Trace 9-8; Hamilton, DaeSean 1-minus 12; TEAM 3-minus 16.

#### **PASSING**

Temple-Walker, Phillip 25-34-1-286.
Penn State-McSorley, Trace 18-24-1-287.

#### RECEIVING

Temple-Thomas, Jahad 6-48; Kirkwood,Keith 5-57; Yancy, Brodrick 4-31; Ellick, Marshall 3-41; Jennings, Adonis 3-23; Deloatch, Romond 1-67; Myarick, Chris 1-15; Armstead, Ryquell 1-2; Sharga, Nick 1-2. Penn State-Godwin, Chris 7-117; Thompkins, DeAndre 3-36; Gesicki, Mike 2-62; Hamilton, DaeSean 2-50; Barkley, Saquon 2-7; Polk, Brandon 1-14; Allen, Mark 1-1.

#### **TOP TACKLERS (T-UA-A)**

Temple-Chandler, Sean 8-4-4; Reddick, Haason 7-5-2; Randall, Delvon 7-3-4; Williams, Avery 6-1-5; Marshall, Stephaun 5-2-3.

Penn State-Golden, Malik 9-3-6; Allen, Marcus 8-6-2; Smith, Brandon 8-4-4; Cothren, Parker 7-2-5; Cooper, Jake 5-1-4; Reid, John 4-2-2; Brown, Torrence 4-1-3.

# PENN STATE





49 MICHIGAN

MICHIGAN STADIUM ABC SEPT. 24, 2016 ATTN: 110,319

#### **GAME** RECAP

ANN ARBOR, Mich. - Saquon Barkley totaled 136 all-purpose yards for Penn State, but an all-around performance by No. 4/5 Michigan gave the Wolverines a 49-10 victory over the Nittany Lions in the Big Ten football opener for both teams in Michigan Stadium.

Michigan built a 28-0 lead in the first half, while Penn State's lone touchdown came in the second half, an 8-yard completion from quarterback Trace McSorley to wide receiver Chris Godwin.

Barkley posted a career-high 77 yards receiving on five receptions and rushed for 59 yards on 15 carries. McSorley completed 16-of-27 pass attempts for 121 yards and a touchdown with one interception.

Seven different Michigan rushers totaled 329 yards and six touchdowns, led by De'Veon Smith's 107 yards and a touchdown on 12 attempts and Karan Higdon's 81 yards and two touchdowns on nine attempts.

Penn State was playing short-handed as all three starting linebackers - Brandon Bell, Jason Cabinda and Nyeem Wartman-White-were unavailable due to injury. The Nittany Lions' starting linebacker trio featured just three career combined starts as opposed to the 63 represented by the opening day trio. Starting middle linebacker Brandon Smith was then disqualified on the first play of the second quarter for targeting and his replacement, Jan Johnson, suffered a season-ending injury in the second quarter.

Safety Malik Golden led Penn State with a career-high 11 tackles, including eight solo and one for loss. True freshman linebacker Cam Brown made 10 stops in his first significant action. Sophomore linebacker Manny Bowen also had a career high of seven stops, while safety Marcus Allen had seven solo stops and two pass breakups.

#### **Turning Point**

Michigan's defense was able to pin Penn State in its own end and stop the Nittany Lions on fourth down near midfield early, giving its offense short fields. Michigan took advantage of the field position for touchdowns on each of their first three drives for a 21-0 lead early in the second quarter.

#### Difference Makers

#### Penn State

- RB Saquon Barkley Barkley totaled 136 all-purpose yards as Penn State's leading rusher and receiver. He rushed 15 times for 59 yards and caught five passes for a career-high 77 yards.
- S Malik Golden Golden made a career-high 11 tackles, including eight solo and one for loss.
- LB Cam Brown The true freshman playing just his second game made 10 stops in his first significant action.
- WR Chris Godwin- Godwin scored Penn State's Ione touchdown on an 8-yard pass reception.

 QB Trace McSorley- McSorley completed 16-of-27 passes for 121 yards and a touchdown with one interception. He has thrown at least one touchdown in each of the last five games, dating back to the TaxSlayer Bowl.

#### Michiga

- Michigan Rushing Attack Seven different rushers combined for 326 yards on 49 attempts, with five different rushers combining for six touchdowns.
- Michigan Defense Held Penn State to 199 total yards and five different players totaled six sacks.
- QB Wilton Speight Speight completed 15-of-24 passes for 152 yards and a touchdown in the first half and finished with 21 completions on 34 attempts for 189 yards.
- LB Ben Gedeon Gedeon made 11 tackles including 1.5 for loss.
- LB/DB Jabrill Peppers Peppers returned a punt 53 yards, setting up a touchdown drive.

#### **Key Drives**

MICHIGAN 1st Qtr, 13:02-9:51 - TOUCHDOWN

The Wolverines started their first offensive possession at the Penn State 24 after Jabrill Peppers returned a 61-yard Blake Gillikin punt 53 yards to the 9, only to have a personal foul move the ball back to the 24. QB Wilton Speight went 4-for-5 on passing attempts, guiding Michigan to the 1-yard line. Khalid Allen then punched it in on fourth-and-1 for the touchdown. *MICHIGAN 1st Qtr, 7:27-3:57 - TOUCHDOWN* 

Michigan once again benefited from good field position as is defense stopped Penn State on fourth down at the Michigan 46. Speight once again engineered the drive, completing 4-of-5 passes for 45 yards, including a long of 25 to Jake Butt to convert a third-and-6 and move Michigan inside the red zone at the 14. De'Veon Smith rushed it in from two yards out for the touchdown and a 14-0 lead.

PENN STATE 2:42 (3rd Qtr)-11:22 (4th Qtr) - TOUCHDOWN

McSorley rushed for a yard on fourth-and-1 at his own 35 and a pass interference penalty on third-and-14 moved Penn State to midfield. McSorley then found Gesick on third-and-7 for a 12-yard gain to the Michigan 39. Another pass interference put Penn State just outside the red zone at the 21. An 11-yard reception by DaeSean Hamilton, a 2-yard rush by Barkley setup an 8-yard touchdown completion to Chris Godwin, but Michigan still led, 35-10.

#### The Rest

Michigan added a pair of rushing touchdowns late, taking advantage of an interception, for the final margin.

# TEAM STATS

**SCORING SUMMARY** 

0

**PSU** 

0

MICH

De'Veon Smith 2 yd run (Allen kick)

Karan Higdon 2 yd run (Allen kick)

Tyler Davis 21 yd field goal

Chris Evans 3 yd run (Allen kick)

Karan Higdon 40 yd run (Allen kick)

Ty Isaac 3 yd run (Allen kick)

Deven Asiasi 3 yd pass from Speight (Allen kick)

Chris Godwin 8 yd pass from McSorley (Davis kick)

Khalid Hill 1 yd run (Allen kick)

3

7

10

7-41/3:11/0-7

9-54/3:30/0-14

9-64/3:14/0-21

13-80/7-01/0-28

8-71/2:01/3-28

9-80/3:42/3-35

13-75/6:20/10-35

10-76/5:11/10-42

4-31 yards/1:13/10-49

	PSU	MICH
First Downs	12	25
Rushing Yards	70	326
Passing Yards	121	189
Passing (C-A-Int)	16-27-1	21-35-0
Total Offense	191	515
Plays	55	84
Fumbles (#-Lost)	1-1	0-0
Penalties (#-Yards)	2-13	7-80
Possession Time	24:11	35:49
3rd-Down Conv.	2-12	11-16
Red Zone	2-2	6-6
Touchdowns	1	6
Field goals	1	0

#### **OTHER**

Time of Game	3:20
Penn State	2-2, 0-1 B1G
Michigan	4-0, 1-0 B1G

#### **INDIVIDUAL STATISTICS**

#### RUSHING

Penn State-Barkley, Saquon 15-59; Sanders, Miles 2-14; Robinson, Andre 1-3; Allen, Mark 1-0; McSorley, Trace 9-minus 6.

Michigan-Smith, De'Veon 12-107; Higdon, Karan 9-81; Isaac, Ty 11-74; Evans, Chris 8-56; Speight, Wilton 2-9; Hill, Khalid 2-2; McDoom, Eddie 2-1; TEAM 3-minus 4.

#### **PASSING**

Penn State-McSorley, Trace 16-27-1-121.

Michigan-Speight, Wilton 21-34-0-189; O'Korn, John 0-1-0-0.

#### RECEIVING

Penn State-Barkley, Saquon 5-77; Gesicki, Mike 5-23; Thompkins, DeAndre 3-minus 1; Hamilton, DaeSean 1-11; Godwin, Chris 1-8; Sanders, Miles 1-3.

Michigan-Darboh, Amara 7-44; Butt, Jake 4-42; Smith, De'Veon 3-16; Perry, Grant 2-22; Chesson, Jehu 1-18; Hill, Khalid 1-15; Poggi, Henry 1-15; Evans, Chris 1-14; Asiasi, Devin 1-3.

#### **TOP TACKLERS (T-UA-A)**

Penn State-Golden, Malik 11-8-3; Brown, Cam 10-4-6; Allen, Marcus 7-7-0; Bowen, Manny 7-3-4; Cooper, Jake 6-2-4.

Michigan-Gedeon, Ben 11-3-8; Thomas, Dymonte 8-7-1; Hurst, Maurice 6-3-3; Peppers, Jabrill 5-3-2; Godin, Matt 4-3-1.



# MINNESOTA 26



29

PENN STATE

BEAVER STADIUM BTN OCT. 1, 2016 ATTN: 95,332



#### **SCORING SUMMARY** F 10 3 MINN 10 26 **PSU** 0 3 17 3 6 29 MINIM 10-53/4:08/3-0 Emmit Carpenter 37 yd field goal 7-73/3:49/3-3 Tyler Davis 19 yd field goal 9-63/4:41/10-3 Drew Wolitarsky 9 yd pass from Leidner (Carpenter kick) 9-70/1:12/13-3 Emmit Carpenter 35 yd field goal 3-80/0:52/13-10 Irvin Charles 80 yd pass from McSorley (Davis kick) 5-33/0-57/13-13 Tyler Davis 27 yd field goal 6-85/2:06/13-20 Trace McSorley 6 yd run (Davis kick) 8-87/3:58/20-20 Shannon Brooks 37 yd run (Carpenter kick) 11-58/4:40/23-20 Emmit Carpenter 37 yd field goal 8-53/0:52/23-23 Tyler Davis 40 yd field goal 4--3/0:00/26-23 Emmit Carpenter 46 yd field goal 1-25/0:0026-29 Saquon Barkley 25 yd run

	MINN	PSU
First Downs	31	19
Rushing Yards	228	136
Passing Yards	241	335
Passing (C-A-Int)	24-41-1	19-42-0
Total Offense	469	471
Plays	89	70
Fumbles (#-Lost)	0-0	0-0
Penalties (#-Yards)	8-83	5-65
Possession Time	36:47	23:13
3rd-Down Conv.	6-17	4-15
Red Zone	4-5	3-3
Touchdowns	1	1
Field goals	3	2

**TEAM STATS** 

OTHER	
Time of Game	3:51
Minnesota	3-1, 0-1 B1G
Penn State	3-2, 1-1 B1G

#### **GAME RECAP**

UNIVERSITY PARK, Pa. - Saquon Barkley broke through the Minnesota defense on Penn State's first offensive snap in overtime, allowing the Nittany Lions to reclaim the Governor's Victory Bell with a 29-26 win over the Golden Gophers in Big Ten football action in Beaver Stadium.

Penn State was also led by sophomore quarterback Trace McSorley, who accounted for 408 yards of total offense - 335 passing and 74 rushing - to mark the third-highest total in school history.

Minnesota led 13-3 at halftime, but the Nittany Lions rallied with 17 points on three consecutive possessions in the third quarter. Minnesota fought back as running back Shannon Brooks broke free for 37 yards to tie the game with 13:29 to go, and Emmit Carpenter scored the go-ahead points with a 37-yard field goal with 54 seconds remaining in regulation.

Penn State started at its own 25 after a touchback, and got rolling on third-and-10 on a 20-yard pass to Chris Godwin. A 7-yard reception by DeAndre Thompkins to the Minnesota 48 and a spike by McSorley stopped the clock with 20 seconds. The Nittany Lions looked to throw the ensuing play, but the Gophers left the left side of the field open and McSorley scrambled for 26 yards out-of-bounds to the Minnesota 22 with 11 seconds remaining.

McSorley took one shot at the end zone, but his pass for Godwin fell incomplete. After a Minnesota timeout. Davis drilled a 40-yard field goal with two seconds remaining to force overtime.

Penn State won the coin toss and elected to play on defense first. Nittany Lion defensive end Evan Schwann sacked quarterback Mitch Leidner on second down for a 4-yard loss, and pressure from Garrett Sickels forced an incompletion and fourth down. Carpenter drilled a 46-yard field goal attempt down the middle to give Minnesota a 23-20 lead.

The lead was short-lived though, as Barkley found a hole, juked a Minnesota defender and outran the rest for a touchdown on Penn State's first snap.

Penn State totaled 471 yards of total offense, it's most since racking up an identical total against Rutgers in 2015.

#### **Turning Point**

Minnesota seemed to have all of the momentum after scoring 10 points in the final 2:06 of the second quarter. Both teams traded punts to start the third quarter, but then Penn State scored on its next three consecutive possessions. Wide receiver Irvin Charles broke a tackle for an 80-yard touchdown reception to cut the deficit to three, Tyler Davis connected on a 27-yard field goal to tie it, and then quarterback Trace McSorley used his feet on a 6-yard touchdown for Penn State's first lead, 20-13, with 2:27 to go in the third quarter.

#### Difference Makers

#### Penn State

- QB Trace McSorley McSorley connected on 19-of-41 pass attempts for a career-high 335 yards. He also had a team-high and careerhigh 73 on the ground on eight attempts.
- RB Saquon Barkley Barkley rushed for 63 yards on 20 attempts.
   Minnesota contained him for much of the second half, but Barkley's
   25-yard touchdown run was his longest of the game and clinched the victory
- TE Mike Gesicki Gesicki finished with five catches for 73 yards, including a career-long 53-yard reception that setup McSorley's third quarter touchdown run.
- WR Chris Godwin Caught four passes for 97 yards, with his biggest being a 36-yard reception to setup a third quarter field goal and a 20-yard reception on the game-tying drive in the final minute of the fourth.
- S Marcus Allen Allen made a career-high 22 stops in the game, the most by a Penn State player since Paul Posluszny made 22 stops at Northwestern in 2005
- K Tyler Davis Converted all three field goal attempts, matching his season high of 40 yards to force overtime. He has now made 17 consecutive field goals for a Penn State record.
- CB Jordan Smith Smith earned his first career interception in the third quarter, picking off Leidner in the end zone. It was the first time this season Minnesota had broken into the red zone and failed to see the season Minnesota had broken into the red zone and failed

#### Minnesota

- QB Mitch Leidner Leidner completed 24-of-40 passes for 241 yards and one touchdown.
- RBs Shannon Brooks and Rodney Smith Brooks and Smith both broke 100 yards rushing each. Smith rushed for 104 yards on 23 carries, and Smith rushed for 100 yards on 14 carries and found the end zone once.
- · WR Brian Smith Smith caught seven passes for 101 yards.
- WR Drew Wolitarsky Wolitarsky caught seven passes for 69 yards and a touchdown.

#### **INDIVIDUAL STATISTICS**

#### RUSHING

Minnesota-Smith, Rodney 23-104; Brooks, Shannon 14-100; McCrary, Kobe 4-18; Leidner, Mitch 7-6.

Penn State-McSorley, Trace 8-73; Barkley, Saquon 20-63.

#### PASSING

Minnesota-Leidner, Mitch 24-40-1-241; TEAM 0-1-0-0.
Penn State-McSorley, Trace 19-41-0-335; TEAM 0-1-0-0.

#### RECEIVING

Minnesota-Smith, Brian 7-101; Wolitarsky, Drew 7-69; Smith, Rodney 4-39; Johnson, Tyler 2-17; Beebe, Colton 2-10; Brooks, Shannon 1-3; Wozniak, Nate 1-2.

Penn State-Gesicki, Mike 5-70; Godwin, Chris 4-97; Thompkins, DeAndre 4-72; Hamilton, DaeSean 3-17; Charles, Irvin 1-80; Robinson, Andre 1-2; Barkley, Saquon 1-minus 3.

#### TOP TACKLERS (T-UA-A)

Minnesota-Travis, Damarius 9-4-5; Winfield, Antoine 8-6-2; Celestin, Jonathan 8-4-4; Myrick, Jalen 6-5-1; Lynn, Jack 5-2-3; McGhee, Duke 5-0-5.

Penn State-Allen, Marcus 22-8-14; Brown, Cam 9-6-3; Bowen, Manny 7-5-2; Haley, Grant 7-2-5; Smith, Brandon 7-2-5; Apke, Troy 6-3-3

# MARYLAND 4





38 PENN STATE

BEAVER STADIUM BTN OCT. 8, 2016 ATTN: 100,778



SCOI	RIN	<b>G</b> SUI	MMAR'	Y			
		1	2	3	4	ОТ	F
ME	)	7	7	0	0	-	14
PS	U	7	17	7	7	-	38
1st	1st 12:33 PSU 7-84/2:270-7 Mike Gesicki 5 yd pass from McSorley (Davis kick)						
7:13 UMD 5-81/1:43/7-7							
	Ty Johnson 66 yd pass from Hills (Greene kick)						
2nd	12:2		PSU			12-42/	4:46/7-10
	Tyler Davis 30 yd field goal						
	6:06 PSU 10-67/4:18/7-17						
			y 9 yd run (Da	vis kick)			
	0:52		UMD			3-37/1	:03/14-17
			e 7 yd run (Gre	eene kick)			
	0:15		PSU			3-70/0	):26/14-24
	Saq	uon Barkle	y 45 yd run (C	avis kick)			
3rd	0:00		PSU			2-70 yards/0	):42/14-31
			npkins 70 yd p	ass from M	Sorley (Davi	s kick)	
4th	5:15	5	PSU			5-51/2	2:25/14-38
	Mile	es Sanders	25 vd run (Da	vis kick)			

## **TEAM** STATS

	MD	PSU
First Downs	11	28
Rushing Yards	170	372
Passing Yards	100	152
Passing (C-A-Int)	10-16-1	10-19-0
Total Offense	270	524
Plays	54	81
Fumbles (#-Lost)	1-1	2-1
Penalties (#-Yards)	5-54	7-50
Possession Time	25:00	35:00
3rd-Down Conv.	4-13	5-13
Red Zone	1-2	3-4
Touchdowns	1	2
Field goals	0	1

## OTHER

Time of Game	3:14
Maryland	4-1, 1-1 B1G
Penn State	4-2, 2-1 B1G

## **GAME** RECAP

**UNIVERSITY PARK, Pa.** - Running back Saquon Barkley and quarterback Trace McSorley combined for 283 of Penn State's 372 rushing yards to lead the Nittany Lions past Maryland, 38-14.

It was Penn State's most prolific rushing game against an FBS or Big Ten opponent since posting 390 against Michigan State in 2002, and the 372 yards rank as its third-most against a Big Ten opponent.

Barkley posted a career-high 202 yards and a touchdown on a career-high 31 carries to lead Penn State, while McSorley set career highs on the ground with 18 carries for 81 yards and a touchdown. He also added two more touchdowns through the air, including a 70-yarder to DeAndre Thompkins, and finished the game completing 10-of-19 attempts for 152 yards.

The Nittany Lions essentially flipped the script on offense. Entering the contest, Penn State was only averaging 108.2 yards rushing per game while Maryland was averaging 300.0, but the Lions held the Terrapins to just 170 yards on the ground. Maryland was also averaging 466.2 yards of total offense to Penn State's 365.0, but the Nittany Lions held the advantage in the category, 524-270. Maryland was also averaging 43.2 points per game and just 14.5 points allowed.

Penn State's 524 yards of total offense was its most since 2013 against Eastern Michigan (574), as the Nittany Lions ran 81 plays to Maryland's 54. A total of 62 of Penn State's plays were on the ground - it's the most ever in a Big Ten game.

Penn State never trailed, receiving the opening kickoff and marching 84 yards on seven plays for an eventual 5-yard touchdown reception by tight end Mike Gesicki, largely on the feet of Barkley and McSorley. A short pass from Maryland quarterback Perry Hills to Ty Johnson turned into a 66-yard touchdown reception to tie the game at 7-7 midway through the first quarter, but a Tyler Davis field goal and rushing touchdowns by McSorley and Barkley overcame Maryland's only other score in the second quarter, and the Lions never looked back from a 24-14 halftime lead.

### **Turning Point**

Maryland looked to have the momentum moving into the halftime break after covering 37 yards on three plays for a touchdown, pulling within three points and leaving just 41 seconds on the clock after the kickoff. However, Saquon Barkley needed only three plays to cover 70 yards. He rushed for 25 yards on his first carry and was stuffed for no gain on the next, but he broke free for a 45-yard touchdown run on the next to give Penn State a 24-14 lead. The Nittany Lions shutout Maryland in the second half and added two more touchdowns.

### **Difference Makers**

### Penn State

- QB Trace McSorley McSorley totaled 233 yards of total offense and accounted for three touchdowns. He gained a career-high 81 yards on a career-high 18 carries with one touchdown, while also throwing a 70-yard touchdown pass to DeAndre Thompkins and a 5-yard touchdown pass to Mike Gesicki. McSorley completed 10-of-19 passed for 152 yards. Four of McSorley's carries were for 12 or more yards, including a long of 25, and his 81 rushing yards were the most by a Penn State QB since Daryll Clark rushed for 83 against Illinois in 2009.
- RB Saquon Barkley Barkley received a career-high 31 carries for 202 yards and a 45-yard touchdown. Six of his carries went for 13 or more yards.
- LB Brandon Smith Smith came off the bench to make a career-high 14 tackles and his first career interception.
- WR DeAndre Thompkins Thompkins matched his career high with four receptions and set a career high with 91 yards receiving, including a career-best 70-yard touchdown grab.
- Penn State Defense Ten different Lions combined for 10.0 tackles for loss. Linebacker Koa Farmer, who made his first career start, led with 1.5 TFLs. a forced fumble and a sack.

### **Kev Drives**

PENN STATE, 1st Qtr, 15:00-12:33 - TOUCHDOWN

Penn State marched down the field on its opening drive with big plays. McSorley opened the drive with a 21-yard completion to DaeSean Hamilton. The ground game then took over as Barkley followed a 3-yard rush with a 17-yarder. McSorley then found space for 17 yards and Barkley followed with a 20-yard rush to the Maryland 6-yard line. After a rush for no gain, McSorley connected with Gesicki for a 5-yard touchdown completion.

PENN STATE, 2nd Otr. 10:24-6:06 - TOUCHDOWN

Penn State's two pass attempts on the drive fell incomplete, but it's nine rushing plays were good enough. McSorley got the drive rolling on the second play with a 25-yard run to the Maryland 43. Mark Allen gained 10 yards on two rushes for a first down, and two runs each by McSorley and Barkley advanced the ball to the 14. A Barkley touchdown run on third-and-7 was called back on a holding penalty, but a pass interference penalty on the next play gave Penn State first-and-goal at the nine. McSorley called his own number on the next snap and threaded his way through the Maryland defense for a touchdown.

## **INDIVIDUAL STATISTICS**

### RUSHING

Maryland-Harrison, Lorenzo 6-76; Pigrome, Tyrrell 10-39; Morgan, Teldrick 2-24; Hills, Perry 9-16; Johnson, Ty 5-11; Edmunds, Trey 3-8; Goins, Kenneth 1-2; TEAM 1-minus 1; Funk, Jake 1-minus 5.

Penn State-Barkley, Saquon 31-202; McSorley, Trace 18-81; Stevens, Tommy 4-36; Allen, Mark 7-31; Sanders, Miles 1-25; TEAM 1-minus 3.

### PASSING

Maryland-Pigrome, Tyrrell 5-9-0-28; Hills, Perry 5-7-1-72. Penn State-McSorley, Trace 10-19-0-152

### RECEIVING

Maryland-Moore, D.J. 4-15; Johnson, Ty 2-69; Jacobs, Levern 2-13; Morgan, Teldrick 2-3.

Penn State-Thompkins, DeAndre 4-91; Gesicki, Mike 4-26; Hamilton, DaeSean 2-35.


### TOP TACKLERS (T-UA-A)

Maryland-Cockerille, Shane 13-7-6; Woods, Josh 9-5-4; Braglio, Roman 8-5-3; Keihn, Melvin 8-2-6; Carter, Jermaine 7-3-4; Savage, Darnell 6-5-1; Opara, Kingsley 6-3-3.

Penn State-Smith, Brandon 14-2-12; Allen, Marcus 7-3-4; Golden, Malik 6-3-3; Reid, John 5-3-2; Farmer, Koa 5-1-4; Bowen, Manny 5-1-4.



# OHIO STATE 21



24 PENN STATE

BEAVER STADIUM ABC OCT. 22, 2016 ATTN: 107,280

# LINITARY AXLE D

SCORIN	<b>G</b> SUL	MMAR	Y			
	1	2	3	4	ОТ	F
OSU	0	12	9	0	-	21
PSU	0	7	0	17	-	24
2nd 14:55 OSU 5-22/0:43/3-0 Tyler Durbin 33 yd field goal						
4:5 Ma	-	OSU 26 vd nass fro	om Barrett (	(Durhin kick fa		8/5:09/9-0
Marcus Baugh 26 yd pass from Barrett (Durbin kick failed)  1:14 OSU 9-58/2:22/12-0						
Tyle	er Durbin 3	0 yd field goal				
0.0	0:09 PSU 7-74/1:00/12 -7					
		20 yd pass fror	m McSorley	(Davis kick)		
3rd 10:		OSU			3-82/	/1:24/19-7
		74 yd run (Du	rbin kick)			
8:3		OSU				21-7
	AM safety					
4th 13:		PSU			5-90/1	1:20/21-14
Trace McSorley 2 yd run (Davis kick)						
9:3	-	PSU			6-12/2	2:09/21-17
		yd field goal				
4:2		PSU	. (0			21-24
Grant Haley 60 yd blocked FG return (Davis kick)						

## **TEAM STATS**

	OSU	PSU
First Downs	19	13
Rushing Yards	168	122
Passing Yards	245	154
Passing (C-A-Int)	28-43-0	8-23-0
Total Offense	413	276
Plays	83	60
Fumbles (#-Lost)	2-0	2-1
Penalties (#-Yards)	8-45	1-5
Possession Time	37:19	22:41
3rd-Down Conv.	9-22	2-13
Red Zone	2-2	3-4
Touchdowns	0	2
Field goals	2	1

## **OTHER**

Time of Game	3:32
Ohio State	6-1, 3-1 B1G
Penn State	5-2, 3-1 B1G

## **GAME** RECAP

UNIVERSITY PARK, Pa. - Grant Haley returned a field goal blocked by Marcus Allen 60 yards for the game-winning touchdown, as Penn State erased a 14-point deficit in the fourth quarter to defeat No. 2 Ohio State, 24-21 in front of a Penn State White Out crowd of 107,280 in Beaver Stadium. The Buckeyes had won 78 straight games when leading by 14 or more points in the fourth quarter.

Penn State used big plays on offense and a pair of special teams plays to score 17 points in the fourth quarter.

It marked the first time Penn State defeated a Top 2 team since winning at No. 1 Notre Dame in 1990, and the first win at home over a Top 2 team since downing No. 2 Nebraska, 27-24, in 1982. The victory was also Penn State's first over a ranked opponent since 2013 (Wisconsin).

Penn State also snapped Ohio State's streak of 20 consecutive road wins, and it was the first road loss under head coach Urban Meyer.

Ohio State punted to start the fourth quarter and pinned the Nittany Lions on their own 10, but the Nittany Lions covered 90 yards on just five plays, highlighted by running back Saquon Barkley breaking free for 37 yards, and then quarterback Trace McSorley finding wide receiver Saeed Blacknall down the left sideline for 35 yards to the 2. McSorley rushed it himself on second-and-goal to pull within a touchdown, 21-14.

The Lion defense forced an Ohio State three-and-out and freshman linebacker Cam Brown blocked the Buckeyes' punt, setting up a Tyler Davis field goal with 9:33 remaining, cutting the deficit to just four.

Ohio State reached the Penn State 28 on its ensuing possession and attempted a 45-yard field goal, but it was blocked by Allen and Haley scooped it and scored, running 60-yards down the sideline to give Penn State a 24-21 lead.

The Buckeyes took over from their own 11 with 4:21 remaining, but did not get past their own 42. Jordan Smith broke up a deep pass on second-and-10 from the 42, and then Jason Cabinda sacked quarterback J.T. Barrett for a loss of 13 yards on third down. On fourth-and-23, Evan Schwan and Kevin Givens sacked Barrett again to seal the win.

Ohio State had not relinquished the lead until Haley's touchdown score. The first quarter was scoreless as Ohio State was limited to two first downs and Penn State had four. It was the first time Ohio State had been held scoreless all season. The Buckeyes used a field goal to get on the scoreboard at the start of the second quarter, and extended the lead to 12-0 on a 26-yard touchdown pass to tight end Marcus Baugh and another field goal.

Penn State managed to get on the scoreboard just before the halftime break. The Lions drove 74 yards on seven plays in just one minute, as Chris Godwin hauled in a 20-yard touchdown reception with just nine seconds remaining.

Ohio State took a 19-7 lead early in the third quarter on a 74-yard touchdown run by Curtis Samuel and a safety on a bad snap extended the lead to 21-7 before Penn State rallied in the fourth.

### **Difference Makers**

### Penn State

- S Marcus Allen and CB Grant Haley Allen and Haley teamed up for the game-winning touchdown, as Allen's field goal block was scooped up by Haley, who took it 60 yards for a touchdown.
- QB Trace McSorley McSorley rushed and threw for a touchdown for a third consecutive game. He completed 8-of-23 passing attempts for 154 yards, and rushed for 63 yards on 19 attempts.
- RB Saquon Barkley Barkley totaled 99 yards on 12 carries with a long of 37.
- LB Brandon Bell Bell returned from injury and led the Nittany Lions with 18 tackles, including a sack.
- LB Jason Cabinda Cabinda, playing in his first game since the season opener due to injury, made 13 tackles, a sack and 2.0 tackles for loss.
- DE Garrett Sickels Sickels made a career-high nine tackles, 2.5 sacks and 3.5 TFLs, all in the second half.
- Defense Led by Sickels, defense had a season-high 11.0 tackles for loss. It was also the most TFLs for Penn State since Maryland (11.0) last season.

### **Key Drives**

PENN STATE, 1st Qtr, 1:09-0:09 - TOUCHDOWN

Not content to run the clock out, Penn State drove 74-yards on seven plays in exactly one minute, as Chris Godwin hauled in a 20-yard touchdown pass. A 19-yard completion to Godwin on third-and-8 from Penn State's 28 moved the Nittany Lions to midfield at the 47, and then after a 1-yard sack, McSorley found DaeSean Hamilton down the right sideline for 34 yards to the 20. After an incompletion, McSorley found Godwin who out-fought his defender for the ball.

OHIO STATE, 4th Qtr, 9:28-4:27 - BLOCKED FG RETURNED FOR TOUCHDOWN

Ohio State started at its own 13, but methodically moved down the field, aided by a 34-yard reception by Noah Brown to the Penn State 42. The drive stalled at the 28 though, and Marcus Allen blocked the 45-yard field goal attempt and returned it 60 yards for the game-winning touchdown.

## **INDIVIDUAL STATISTICS**

### RUSHING

Ohio State-Weber, Mike 21-71; Samuel, Curtis 2-71; Barrett, J.T. 17-26. Penn State-Barkley, Saquon 12-99; McSorley, Trace 19-63; Godwin, Chris 1-13; Sanders, Miles 1-minus 10; TEAM 4-minus 43.

### PASSING

Ohio State-Barrett, J.T. 28-43-0-245.
Penn State-McSorley, Trace 8-23-0-154.

### RECEIVING

Ohio State-Samuel, Curtis 8-68; Weber, Mike 8-36; Baugh, Marcus 5-55; Brown, Noah 3-45; Wilson, Dontre 2-16; McLaurin, Terry 1-19; Campbell, Parris 1-6.

Penn State-Gesicki, Mike 4-46; Godwin, Chris 2-39; Blacknall, Saeed 1-35; Hamilton, DaeSean 1-34.

### TOP TACKLERS (T-UA-A)

Ohio State-Hooker, Malik 7-2-5; McMillan, Raekwon 6-5-1; Hubbard, Sam 6-4-2; Holmes, Jalyn 4-2-2; Baker, Jerome 4-2-2.

Penn State-Bell, Brandon 19-8-11; Cabinda, Jason 12-2-10; Bowen, Manny 11-4-7; Sickels, Garrett 9-3-6; Allen, Marcus 7-2-5; Golden, Malik 6-3-3.

# PENN STATE 62



24 PURDUE

ROSS-ADE STADIUM ABC/ESPN2 OCT. 29, 2016 ATTN: 33,157

# PURDUE VS. PENN STATE OSCIEMANZO FOR CLIP GAME 1 PUANTS GAM PROTORIO PUANTS GAM PROTORIO REAL PUANTS GAM PROTORIO REAL REAL PUANTS GAM PROTORIO PUANTS GAM PUANTS GAM PUANTS PUA

### **SCORING SUMMARY** F 7 24 21 10 **PSU** 62 8-85/3:27/7-0 Saquon Barkley 3 yd run (Davis kick) 10-77/5:07/7-7 Markell Jones 1 yd run (Dellinger kick) 14:32 PHR 13-55 5:24 7 - 14 Cameron Posey 1 yd pass from Blough (Dellinger kick) 5-82/1-59/14-14 Chris Godwin 38 yd pass from McSorley (Davis kick) 6:57 PUR 12-50/5:36/14-17 J.D. Dellinger 42 yd field goal 11-72/4:21/17-17 Tyler Davis 33 yd field goal 4-24/1:18/24-17 Chris Godwin 1 yd pass from McSorley (Davis kick) 2-24/0:39/31-17 Andre Robinson 4 yd run (Davis kick) 6-61/1:42/34-17 Tyler Davis 29 yd field goal 4-75/1-49/34-24 DeAngelo Yancey 62 yd pass from Blough (Dellinger kick) 1:18 PSIJ 3-40/1:14/41-24 s Sanders 21 yd pass from McSorley (Davis kick) 1-81/0:13/48-24 aquon Barkley 81 yd run (Davis kick) 7-58/3:07/55-24 Mark Allen 1 yd run (Davis kick) 4-28/2:16/62-24 Andre Robinson 19 yd run (Davis kick)

## **TEAM STATS**

	PSU	PUR
First Downs	24	20
Rushing Yards	257	46
Passing Yards	254	295
Passing (C-A-Int)	13-25-0	36-55-2
Total Offense	511	341
Plays	63	81
Fumbles (#-Lost)	1-0	3-2
Penalties (#-Yards)	11-91	8-76
Possession Time	25:13	34:47
3rd-Down Conv.	2-9	9-21
Red Zone	8-8	2-2
Touchdowns	6	2
Field goals	2	0

## OTHER

OIIILI	
Time of Game	3:33
Penn State	6-2, 4-1 B1G
Purdue	3-5, 1-4 B1G

## **GAME RECAP**

**WEST LAFAYETTE, Ind.** - After heading into halftime tied at 17, No. 24 Penn State scored 17 straight to open the third quarter and outscored Purdue 45-7 in the second half on its way to a 66-24 victory inside Ross-Ade Stadium.

The Nittany Lions had six scoring drives of under two minutes on their way to the first 60-point scoring game since the 2008 season (66 vs. Coastal Carolina). Their 62 points scored are the most against a Big Ten opponent since 2005 when Penn State claimed a 63-10 victory at Illinois.

Saquon Barkley racked up career highs with 207 rushing yards and 277 (207 rushing, 70 receiving) all-purpose yards. His 277 all-purpose yards are a Penn State sophomore record and his 207 rushing yards make him first Penn Stater since Larry Johnson (four times, 2002) to eclipse the 200-yard mark twice in the same season since 2002. The rushing total ranks No. 21 on the school single game rushing charts and are the most by a Nittany Lion since Larry Johnson had 279 against Michigan State in 2002.

The backfield carried the load for Penn State, as six Nittany Lions combined for 257 yards on just 38 carries, led by Barkley's 207 yards on 18 totes (11.5 ypc). Barkley and redshirt-freshman Andre Robinson each scored twice on the ground, with Mark Allen adding another rushing score in the fourth quarter. Miles Sanders added his first career receiving touchdown to give the backfield six total scores on the day.

The defense and special teams forced four turnovers in the game, the most by Penn State since pressuring Maryland into five turnovers in 2015. Brandon Smith and Christian Campbell each pulled down their second career interceptions, with Kevin Givens and Jordan Smith each posting their first career fumble recoveries. Jason Cabinda led the charge with a game-high nine tackles.

### **Turning Point**

Brandon Smith started the second half at middle linebacker and pulled down his second career interception on the third play from scrimmage. Smith returned the interception 22 yards and four plays later, Trace McSorley found Chris Godwin for a 1-yard touchdown pass to make it 24-17 in favor of the Blue and White. The Nittany Lions would go on to outscore Purdue by 38 points, 45-7, in the second half.

## **Difference Makers**

### Penn State

 RB Saquon Barkley – Carried 18 times for a career-high 207 yards and two touchdowns, while adding 70 yards receiving on three catches. The 207 rushing yards rank No. 21 on Penn State's single game rushing charts and are his second 200-yard effort of the season. His 277 all-purpose yards mark a career high, as well, and set the Penn State sophomore record. He had an 81-yard touchdown run in the fourth quarter.

- Penn State RBs The quartet of Barkley, Mark Allen, Andre Robinson
  and Miles Sanders combined for 328 yards of total offense (237
  rushing, 91 receiving) and six touchdowns. Barkley and Robinson
  each rushed for two scores, while Sanders caught a 21-yard
  touchdown pass and Allen rumbled in from 1-yard out for a score.
- Trace McSorley Posted his fifth career 200-yard passing game with 228 yards through the air. He is tied for 14th with Doug Strang (1982-83) in the Penn State career ledger and ninth in the season ledger, also with Strang (1983).
- WR Chris Godwin Caught five passes for 58 yards, including two
  touchdown grabs, which tie a career high (Michigan State, 2015).
  His two scoring grabs give him 12 for his career and move him into
  the No. 10 spot on the career touchdown receptions list. He also
  moved into the Top 10 in career receiving yardage (1,844), passing
  current assistant head coach and cornerbacks coach Terry Smith
  (1988-91) and Jack Curry (1965-67) to move into 10th.
- LB Jason Cabinda Posted a game-high nine tackles six solo to give him at least nine stops in all three games he has appeared in this season.
- LB Brandon Smith Nabbed his second career interception and returned it 22 yards to set up Penn State's first touchdown of the season half. Also added four tackles.
- Fumble Recoveries Jordan Smith and Kevin Givens each posted their first career fumble recoveries in the game. Smith fell on a muffed punt in the third quarter, while Givens corralled his fumble recovery early in the fourth quarter.

### Purdue

- QB David Blough Accounted for 281 yards through the air on 34of-50 passing with two touchdown passes and one interception.
   Connected with DeAngelo Yancey for a 62-yard scoring strike in the third quarter.
- RB Markell Jones Compiled 105 yards of total offense with 46 rushing yards and 59 receiving yards. Added a rushing touchdown in the game.
- WR DeAngelo Yancey Caught two passes for 66 yards, including the 62-yard catch-and-run down the sidelines for Purdue's lone second half score
- Purdue Pass Catchers Eleven different players caught passes for Purdue, including eight grabs from Cameron Posey, seven by Cole Herdman and six for Markell Jones.

## **INDIVIDUAL STATISTICS**

### RUSHING

Penn State-Barkley, Saquon 18-207; Stevens, Tommy 5-31; Robinson, Andre 2-23; Sanders, Miles 3-6; McSorley, Trace 5-2; Allen, Mark 1-1; TEAM 4-minus 13.

Purdue-Jones, Markell 7-46; Worship, Richie 6-23; Marshall, Bilal 5-1; Kimbrough 2-0; Fuller, Tario 1-minus 2; Sindelar 2-minus 2; Blough, David 3-minus 20.

### PASSING

Penn State-McSorley, Trace 12-23-0-228; Stevens, Tommy 1-2-0-26. Purdue-Blough, David 34-50-1-281; Sindelar 0-3-1-0; Marshall, Bilal 2-2-0-14.

### RECEIVING

Penn State-Godwin, Chris 5-58; Barkley, Saquon 3-70; Blacknall, Saeed 1-42; Charles, Irvin 1-26; Gesicki, Mike 1-23; Sanders, Miles 1-21; Hamilton, DaeSean 1-14. Purdue-Posey, Cameron 8-50; Herdman, Cole 7-33; Jones, Markell 6-59; Marshall, Bilal 4-26; Kimbrough, Malik 3-8; Yancey, DeAngelo 2-66; Hopkins, Brycen 2-16; Yancey, David 1-19; Phillips, Grergory 1-10; Worship, Richie 1-7; Mahounqou, Anthony 1-1.

### **TOP TACKLERS (T-UA-A)**

Penn State-Cabinda, Jason 9-6-3; Golden, Malik 8-5-3; Allen, Marcus 6-5-1; Bowen, Manny 6-5-1; Bell, Brandon 5-3-2; Smith, Brandon 4-3-1. Purdue-Bailey, Markus 7-6-1; Bentley, Ja'Whaun 6-6-0; Hunte, Da'Wan 5-3-2; Clark, Leroy 4-4-0; Robinson, Gelen 4-1-3.



# IOWA



PENN STATE

BEAVER STADIUM BTN NOV. 5, 2016 ATTN: 106,194

# UNRIVALED

### **SCORING SUMMARY PSU** 7 17 3 14 41 6-52/2:17/0 - 7 12:43 PSU 1st Saeed Blacknall 19 yd pass from McSorley (Davis kick) 6-80/3:07/0-14 Saquon Barkley 57 yd run (Davis kick) 4-62/1:21/0-21 Trace McSorley 1 yd run (Davis kick) 7-75/3:40/7 - 21 Akrum Wadley 12 yd pass from Beathard (Duncan kick) 10-63/4:13/7-24 Tyler Davis 30 yd field goal 11-31/4:20/7-27 Tyler Davis 37 yd field goal 1-44/0:08/7-34 Saquon Barkley 44 yd pass from McSorley (Davis kick) 6-58/3:26/7-41 Tommy Stevens 13 yd run (Davis kick) 9-81/2:54/14-41 Jerminic Smith 36 yd pass from Beathard (Duncan kick)

## **TEAM STATS**

OTHER

lowa Penn State

Time of Game

	IOWA	PSU
First Downs	14	24
Rushing Yards	30	359
Passing Yards	204	240
Passing (C-A-Int)	18-26-1	11-18-0
Total Offense	234	599
Plays	52	70
Fumbles (#-Lost)	0-0	0-0
Penalties (#-Yards)	4-24	9-86
Possession Time	24:57	35:03
3rd-Down Conv.	2-10	7-14
Red Zone	1-1	5-7
Touchdowns	1	3
Field goals	0	2

5-4, 3-3 B1G

## **GAME RECAP**

UNIVERSITY PARK, Pa. - No. 12 Penn State led from the game's opening drive to the finish, as another 200-plus all-purpose yard performance by Saquon Barkley and a staunch run defense that yielded just 30 yards carried Penn State to a 41-14 victory over lowa.

Penn State totaled 599 yards of total offense, its most since totaling 661 against Rutgers in 1995, and its most in a Big Ten game since totaling 653 against Michigan State in 1994. Barkley paced a Penn State rushing attack that totaled 359 yards, as he rushed for 167 yards, including a 57yard touchdown run. He also added a 44-yard touchdown reception to total 211 all-purpose yards.

The Nittany Lions defense limited lowa to just 234 yards, including just 30 on the ground. The last time Penn State held a Big Ten team to 30 yards rushing or fewer was Indiana in 2012 (24 yards). It was also the fewest rushing yards allowed by Penn State since holding Massachusetts to three yards in 2014.

It marked the second consecutive week Penn State held the opposition to 46 yards or less.

### **Turning Point**

Penn State took control of the game from the start, building a 21-0 lead by the midpoint of the second quarter. Wide receiver Saeed Blacknall pulled in a 19-yard touchdown reception on the game's opening drive, and then the Nittany Lions found the end zone on consecutive drives in the second quarter. Barkley broke free for a 57-yard touchdown run on Penn State's first drive of the second quarter, and after an lowa threeand-out, three consecutive completions to tight end Mike Gesicki placed the Lions at the 1, where McSorley took it across the goal line himself.

### **Difference Makers**

## Penn State

- RB Saguon Barkley Barkley totaled 211 all-purpose vards rushing 20 times for 169 yards and a 57-yard touchdown and catching a career-long 44-yard touchdown reception on wheel route. He now has 1,055 rushing yards for the season and he is the eighth Penn State player to have multiple 1,000-yard rushing seasons in his career. It was his fourth 100-yard rushing game of the season.
- QB Trace McSorley McSorley was successful in the air and on the ground, completing 11-of-18 pass attempts for 240 yards and two touchdowns, while adding 40 yards and a touchdown on 14 keepers on the ground. It was his sixth 200-yard passing game of the season.
- WR Chris Godwin Godwin caught four passes for 87 yards.
- TE Mike Gesicki Gesicki caught four passes for 65 yards, with three coming consecutively on one drive in the second quarter, setting up a 1-yard touchdown run for McSorley. Gesicki caught a 43-yard pass that was originally ruled a 44-yard touchdown, but the officials ruled his knee was down at the 1 after a review.

- QB Tommy Stevens Stevens totaled 71 yards and a touchdown on five carries, all in the fourth quarter.
- Penn State Defense The Nittany Lions held Iowa to just 234 yards of offense, and just 30 yards on the ground.
- · LB Jason Cabinda Cabinda led Penn State with eight tackles and made a key fourth down stop in the fourth quarter to prevent the Hawkeyes from gaining early momentum.
- DT Kevin Givens, LB Koa Farmer, DE Evan Schwan The trio accounted for three of Penn State's four sacks as the Nittany Lions also totaled six tackles for loss.

- · QB C.J. Beathard Beathard totaled 204 yards and two touchdowns on 18 completions on 26 attempts. He was intercepted once and sacked four times.
- · WR Jerminc Smith Smith tied for the team lead with five receptions and a touchdown, totaling a team-best 85 yards receiving.
- · DB Brandon Snyder Snyder posted a game-high 12 tackles (eight solo), as well as two behind the line.
- · LB Josey Jewell Jewell made 10 tackles and blocked a field goal in the first quarter.

PENN STATE, 1st Qtr, 15:00-12:43 - TOUCHDOWN

A career-long 48-yard kickoff return by Miles Sanders gave Penn State the ball at its own 48 to start the game. Barkley rushed for 19 yards over three carries and McSorlev broke-off a 14-vard run on third-and-2 to the lowa 19. On the very next play, McSorley went to the air and four Saeed Blacknall in the back corner of the end zone for a 19-vard touchdown

PENN STATE, 2nd Qtr, 9:19-7:58 - TOUCHDOWN

The drive was all Mike Gesicki until his apparent touchdown was overturned on video review. Starting at the Penn State 38, McSorley connected with Gesicki for 13 yards and five yards before finding him wide open down the right sideline. Gesicki lunged for the end zone and it was called a touchdown on the field, but moved back to the 1 on review. McSorley took it himself for a 21-0 lead.

PENN STATE, 4th Otr. 14:49-14:41 - TOUCHDOWN

Troy Apke's first career interception gave Penn State the ball on the lowa 44. On the first play, McSorley connected with Saguon Barkley on a wheel route down the right sideline, and Barkley scampered into the end zone untouched for the 44-yard score and 34-7 advantage.

## **INDIVIDUAL STATISTICS**

### RUSHING

lowa-Wadley, Akrum 9-28; Daniels, LeShun 10-18; Beathard, C.J. 7-minus 16.

Penn State-Barkley, Saguon 20-167; Stevens, Tommy 5-70; McSorley, Trace 14-40; Sanders, Miles 5-34; Allen, Mark 5-30; Robinson, Andre 3-18.

### PASSING

Iowa-Beathard, C.J. 18-26-1-204. Penn State-McSorley, Trace 11-18-0-240.

### RECEIVING

lowa-Smith, Jerminic 5-85; Wadley, Akrum 5-32; McCarron, Riley 4-42; Daniels, LeShun 2-36; Kittle, George 2-9.

Penn State-Godwin, Chris 4-87; Gesicki, Mike 4-65; Barkley, Saquon 1-44; Thompkins, DeAndre 1-25; Blacknall, Saeed 1-19.

### TOP TACKLERS (T-UA-A)

lowa-Snyder, Brandon 12-8-4; Jewell, Josey 10-5-5; Bower, Bo 7-5-2; Johnson, Jaleel 6-4-2; Taylor, Miles 5-3-2; Hesse, Parker 5-2-3. Penn State-Cabinda, Jason 9-1-8; Bowen, Manny 4-1-3; Smith, Brandon 4-1-3: Eight Tied with 3

## 45 PENN STATE





INDIANA

MEMORIAL STADIUM ABC/ESPN2 NOV. 12, 2016 ATTN: 40,678

SCOR	<b>ING</b> SUL	MMAR	Y			
	1	2	3	4	ОТ	F
PSU	7	7	7	24	-	45
IND	0	14	10	7	-	31
1st	11:28 Trace McSorley	PSU / 10 yd run (D	avis kick)		7-60	)/3:32/7-0
2nd	12:13 Ricky Jones 5 y	IND vd pass from L	.agow (Oake	s kick)	8-60	//2:40/7-7
	4:43 PSU 1-6/0:06/14-7 Chris Godwin 6 yd pass from McSorley (Davis kick)					
	1:00 Devine Reddin	IND g 12 yd run (f	Dakes kick)		5-32/1	:05/14-14
3rd	11:38 Griffin Oakes 4	IND 7 yd field goa	nl		9-52/3	:22/14-17
	3:13 Devine Reddin	IND 1g 6 yd run (O	akes kick)		5-74/1	:41/14-24
	1:09 Chris Godwin 2	PSU 21 yd pass fro	m McSorley	(Davis kick)	4-70/2	:04/21-24
4th	12:23 Saquon Barkle	PSU y 4 yd run (Da	avis kick)		5-74/2	:06/28-24
	11:06 IND 7-75/1:17/28-31 Nick Westbrook 40 yd pass from Lagow (Oakes kick)					
	3:58 PSU 7-57/2:53/35-31 Saguon Barkley 2 yd run (Davis kick)					
	1:07 Tyler Davis 39	PSU yd field goal			4-0/1	:42/38-31
	0:29 Torrence Brow	PSU n 9 yd fumble	recovery (D	avis kick)		45-31

## **TEAM STATS**

	PSU	IND
First Downs	18	20
Rushing Yards	77	110
Passing Yards	332	344
Passing (C-A-Int)	16-30-2	24-41-0
Total Offense	409	454
Plays	75	82
Fumbles (#-Lost)	0-0	5-5
Penalties (#-Yards)	5-40	8-80
Possession Time	33:39	26:21
3rd-Down Conv.	4-14	8-17
Red Zone	5-5	3-4
Touchdowns	4	3
Field goals	1	0

## **NTHFR**

O I IIIIII	
Time of Game	3:40
Penn State	8-2, 6-1 B1G
Indiana	5-5, 3-4 B1G

### **GAME** RECAP

BLOOMINGTON, Ind. - Trailing by 10 points late in the third quarter, No. 10 Penn State outscored Indiana, 31-7, in the final 16:09, to earn a 45-31 victory in Big Ten football action in Memorial Stadium. The win extended Penn State's winning streak to six games, marking the first time since 1994 that it has won six straight against conference opponents in the same season.

Trace McSorley led the Penn State comeback, completing 6-of-9 pass attempts for 183 yards and a touchdown after Indiana went ahead 24-14 with 3:13 remaining in the third quarter. He finished the day with 332 yards passing and two passing touchdowns, completing 16-of-30 passing attempts. He also scored the game's first touchdown on the ground.

Despite being limited to 58 yards rushing on a career-high 33 carries, Saquon Barkley scored two touchdowns in the fourth quarter, including the game-winner. Aiding McSorley were three receivers totaling 80-plus yards receiving. Chris Godwin caught five receptions for 82 yards and two touchdowns to lead the group, while tight end Mike Gesicki caught five passes for a career-high 88 yards and DaeSean Hamilton caught three passes for 83 yards, including a 54-yard catch that set up a touchdown run in the fourth quarter.

Turnovers were a factor, as Penn State was able to recover all five of Indiana's fumbles, including four in the first half. The fifth fumble was scooped up by Torrence Brown, who returned it nine yards for a touchdown to seal the win. The Lions had a pair of turnovers of their own on a pair of McSorley interceptions.

The game featured five lead changes and two ties.

Penn State answered after Indiana went ahead by 10 late in the third quarter. McSorley flipped the field on the second play of the ensuing possession, finding Saeed Blacknall for 43 yards to the Indiana 31. After a 10-yard rush by the Lions and an Indiana offsides penalty, McSorley hit Godwin in the end zone for a 21-yard touchdown, slicing the deficit to

The Penn State defense forced a three-and-out and Penn State scored promptly, as a 54-yard toss to Hamilton on a flea-flicker highlighted the drive, putting Barkley to in position to score from just four yards out and give Penn State a 28-24 lead.

Indiana answered with a 40-yard touchdown pass from Richard Lagow to Nick Westbrook to retake the lead 31-28, but it would be the Hoosiers' last score.

After both teams traded punts, Penn State took over from its own 43 with 6:51 remaining, McSorley and Barkley led the Lions down the field. and Barkley scored from two yards out for the game-winning score. A field goal and fumble return for a touchdown put the game out of reach.

## Difference Makers

- QB Trace McSorley McSorley posted his third 300-yard passing game of the season, throwing for 332 yards, which is tied for 14th on Penn State's single game list, and two touchdowns. He also rushed for 13 vards and a touchdown
- RB Saquon Barkley Barkley totaled 92 all-purpose yards, rushing a career-high 33 times for 58 yards and catching two passes for 34 yards, including a 32-yarder that ignited the game-opening touchdown drive. His two rushing touchdowns in the fourth quarter proved to be decisive in the game.
- WR Chris Godwin Godwin caught five passes for 82 yards and two touchdowns. He became the eighth player in Penn State history to reach 2.000-career receiving yards.
- Fumble Forcers and Recoverees Brandon Bell and safety Malik Golden both recovered and forced a fumble each. Bell's forced fumble led to defensive end Torrence Brown's scoop-and-score. Brown was joined by cornerback Christian Campbell and defensive tackle Kevin Givens in recovering fumbles.
- LB Brandon Bell In addition to factoring in on two turnovers, Bell tied for second on the team with nine tackles, including 2.5 stops behind the line and the sack-fumble that led to Brown's touchdown.
- DF Garrett Sickels Sickels matched Bell's 2.5 stops behind the line and factored in on 1.5 sacks. Penn State totaled nine TFLs and three

### Indiana

- QB Richard Lagow Lagow led a Hoosier passing attack that totaled 344 yards, as he completed 23-of-40 passes for 292 yards and two touchdowns without an interception. Zander Diamont completed a 52-vard pass on his lone attempt.
- RB Devine Redding Redding totaled 108 yards and two touchdowns on 23 carries.
- Receivers Eight different Hoosiers caught a pass, with all eight catching at least two balls. Mitchell Paige led in receptions with six for 43 yards, while Camion Patrick led in yardage with 91 on three catches. Nick Westbrook caught three passes for 85 yards and a 40-yard score in the fourth quarter, while Ricky Jones caught three passes for 32 yards and a touchdown.
- LBs Tegray Scales and Marcus Oliver Scales and Oliver tallied 3.5 and 3.0 tackles for loss, respectively, as Indiana totaled 16 for the
- DB Tony Fields Fields posted eight tackles, including 1.5 for loss, and hauled in an interception.

## **INDIVIDUAL STATISTICS**

Penn State-Barkley, Saquon 33-58; McSorley, Trace 8-13; Robinson, Andre 2-8; Stevens, Tommy 1-0; Sanders, Miles 1-minus 2. Indiana-Redding, Devine 23-108; Natee, Tyler 6-27; Rodriguez, Alex 5-8; Paige, Mitchell 1-5; Brookins, Ricky 1-2; Williams, D. 2-minus 3; Lagow, Richard 3-minus 37.

### PASSING

Penn State-McSorley, Trace 16-30-2-332. Indiana-Lagow, Richard 23-40-0-292; Diamont, Zander 1-1-0-52.

Penn State-Gesicki, Mike 5-88; Godwin, Chris 5-82; Hamilton, DaeSean 3-85; Barkley, Saquon 2-34; Blacknall, Saeed 1-43. Indiana-Paige, Mitchell 6-43; Patrick, Camion 3-91; Westbrook, Nick 3-85; Jones, Ricky 3-32; Redding, Devine 3-8; Hale, Donavan 2-45;

## TOP TACKLERS (T-UA-A)

Timian, Luke 2-35; Brookins, Ricky 2-5.

Penn State-Allen, Marcus 10-5-5; Cabinda, Jason 9-8-1; Bell, Brandon 9-6-3; Golden, Malik 6-6-0.

Indiana-Fields, Tony 8-8-0; Scales, Tegray 8-6-2; Oliver, Marcus 7-6-1; Dutra, Chase 4-4-0; Gooch, Greg 4-3-1



# PENN STATE 39







HIGH POINT SOLUTIONS STADIUM **BTN**  NOV. 19, 2016 ATTN: 51,366



### **SCORING SUMMARY** 3 16 14 39 **PSU** 6 RU 0 0 11-46/4:14/3-0 1st PSU Tyler Davis 32 yd field goal 11-64/2:27/6-0 Tyler Davis 34 yd field goal 7-6/1:41/9-0 Tyler Davis 40 yd field goal 3-10/1-20/16-0 Saquon Barkley 1 yd run (Davis kick) 8-41/3:54/19-0 Tyler Davis 32 yd field goal 6-63/2:01/25-0 Andre Robinson 2 yd run (Fessler pass failed) 12-95/5:54/32-0 Mark Allen 27 yd pass from McSorley (Davis kick) 4-74/2:03/39-0 Tommy Stevens 12 yd run (Davis kick)

## **TEAM** STATS

	PSU	RU
First Downs	25	5
Rushing Yards	339	39
Passing Yards	210	48
Passing (C-A-Int)	17-33-0	7-17-0
Total Offense	549	87
Plays	82	50
Fumbles (#-Lost)	1-1	3-0
Penalties (#-Yards)	3-15	6-50
Possession Time	33:42	26:18
3rd-Down Conv.	10-19	1-14
Red Zone	7-8	0-1
Touchdowns	3	0
Field goals	4	0

## **OTHER**

Time of Game	3:09
Penn State	9-2, 7-1 B1G
Rutgers	2-9, 0-8 B1G

## **GAME** RECAP

**PISCATAWAY**, **N.J.** — No. 8 Penn State held Rutgers to 87 yards and five first downs as the Nittany Lions shutout the Scarlet Knights, 39-0, in Big Ten football action in High Point Solutions Stadium.

It was Penn State's first shutout since blanking Illinois last season and is the largest road shutout victory since joining the Big Ten in 1993. The 87 yards and five first downs allowed are both Big Ten records for Penn State.

Penn State used the leg of Tyler Davis, a productive rushing attack and another strong game from quarterback Trace McSorley, as the Nittany Lions totaled 549 yards of offense against Rutgers.

The 549 yards of offense are the sixth-most in a Big Ten game by Penn State. It was Penn State's fourth game with 500 or more yards off offense this season for its most since 2009

Davis kicked a career-high four field goals, including three in the first half to give Penn State a 9-0 lead at the halftime break. Running back Saquon Barkley totaled 92 yards and a touchdown to lead six rushers that totaled 339 yards. McSorley completed 17-of-33 pass attempts for 210 yards and a touchdown and also rushed for 55 yards on 11 carries for 265 yards of total offense.

The Nittany Lions were unable to find the end zone in the first half, but Barkley scored the Nittany Lions' first touchdown of the of the game early in the third quarter after a blocked punt by Juwan Johnson. Davis added another field goal and Andre Robinson rushed into the end zone from two yards out for a 25-0 lead at the end of the third quarter.

Running back Mark Allen scampered down the sideline for a 27-yard touchdown reception with 7:59 remaining, and quarterback Tommy Stevens scored from 12 yards out with 4:07 remaining for the game's final score

### **Turning Point**

Rutgers started with the ball in the second half, but the Penn State defense forced a three-and-out, and then Juwan Johnson blocked the ensuing punt. Garrett Taylor recovered it at the Rutgers 10-yard line, setting up the first Nittany Lion touchdown drive of the game. Penn State scored 30 points in the second half to put the game out of reach.

### **Difference Makers**

### Penn State

Q8 Trace McSorley — Trace McSorley totaled 265 yards of total
offense, completing 17-of-33 passes for 210 yards and a touchdown
and also rushing for 55 yards, with a long of 28, on 11 carries. It was
his eighth game with 200 or more passing yards of the season and
12th consecutive with a touchdown pass.

- RB Saquon Barkley Barkley totaled 117 all-purpose yards, rushing
  16 times for 92 yards and a touchdown and catching two passes for
  25 yards. It was his 14th rushing touchdown of the season, giving
  him the Penn State sophomore record and the most for a Nittany
  Lion since Larry Johnson had 20 in 2002. However, Barkley had his
  streak of 14 consecutive games with at least one run of 20+ yards
  snapped. It was the second-longest streak in college football in
  the last 20 years (LaMichael James 19), according to the Big Ten
  Network.
- K Tyler Davis Davis scored 15 of Penn State's 39 points, converting a career-high four field goal attempts and three extra points. Four of Penn State's first five scores were field goals.
- Rushing Attack Led by Barkley, Penn State totaled 339 yards rushing. In addition to Barkley and McSorley, Miles Sanders was second on the ledger with a career-high 85 yards on five carries, including career-long run of 57 yards. Tommy Stevens rushed for 61 yards on six carries and a touchdown. Mark Allen added 26 yards on five carries and Andre Robinson rushed for 20 yards and a touchdown on six carries.
- TE Mike Gesicki Gesicki led all receivers with five catches for 47
  yards. It gave him a Penn State tight end record for receptions in
  a season with 42.
- LB Brandon Bell Bell led the Nittany Lion defense with five tackles and a strip-sack. It was his sixth career forced fumble and second this season.
- Defense Over 20 different Nittany Lions recorded a tackle, as the Nittany Lions held Rutgers to five first downs and 87 yards of offense (48 pass, 39 rush).

### Kev Drive

PENN STATE, 3rd Qtr, 13:53-12:33 - TOUCHDOWN

After Juwan Johnson blocked a Rutgers punt, Penn State's first drive of the second half started at the Rutgers 10. McSorley rushed for 5 yards, and then Barkley rushed for 4 and then into the end zone from 1-yard out. PENN STATE, 3rd Qtr, 5:33-3:32 - TOUCHDOWN

Barkley started the drive off with an 18-yard run to the Rutgers 45, and two plays later, Godwin caught a 22-yard reception to move Penn State to the 14. Barkley rushed to the 5, and Andre Robinson took it from there for the touchdown.

### The Rest

Mark Allen added a 27-yard touchdown reception with 7:59 remaining to cap a 12-play, 95-yard drive, and Tommy Stevens rushed for a 12-yard touchdown with 4:07 remaining to end a four-play, 74-yard drive that included Miles Sanders' 57-yard run.

## INDIVIDUAL STATISTICS

### **RUSHING**

Penn State-Barkley, Saquon 16-92; Sanders, Miles 5-85; Stevens, Tommy 6-61; McSorley, Trace 11-55; Allen, Mark 5-26; Robinson, Andra 6-20

Rutgers-Goodwin, Justin 10-20; Oden, Tylin 7-19; Rescigno, Giovanni 9-10; Martin, Robert 2-5; Bailey, Dacoven 1-2; TEAM 2-minus 8; Hicks, Josh 2-minus 9.

### PASSING

Penn State-McSorley, Trace 17-33-0-210; Stevens, Tommy 0-0-0-0. Rutgers-Rescigno, Giovanni 7-16-0-48; Oden, Tylin 0-1-0-0.

### RECEIVING

Penn State-Gesicki, Mike 5-47; Thompkins, DeAndre 4-40; Godwin, Chris 3-36; Hamilton, DaeSean 2-35; Barkley, Saquon 2-25; Allen,

Rutgers-Patton, Andre 4-29; Harris, Jawuan 1-19; Tsimis, John 1-3; Goodwin, Justin 1-minus 3.

### TOP TACKLERS (T-UA-A)

Penn State-Bell, Brandon 5-3-2; Cothren, Parker 4-3-1; Cabinda, Jason 3-3-0; Reid, John 3-3-0; Smith, Brandon 3-2-1; Smith, Jordan 3-2-1; Oruwariye, Amani 3-1-2; Brown, Cam 3-0-3.

Indiana-Rutgers-Hampton, Saquan 11-7-4; Morris, Trevor 10-6-4; Cioffi, Anthony 10-6-4; Roberts, Deonte 8-3-5; Hamilton, Darius 7-4-3; Pinnix-Odrick, Julian 6-4-2; Wharton, Isaiah 5-2-3.

# MICHIGAN STATE 12





45 PENN STATE

BEAVER STADIUM ESPN

NOV. 26, 2016 ATTN: 97,418

# THE STATE IS NOT AS A STATE OF THE STATE OF

SCOI	RIN	<b>G</b> SUN	MMAR	Y			
		1	2	3	4	ОТ	F
MS	U	6	6	0	0	-	12
PS	U	0	10	21	14	-	45
1st		hael Geigei	MSU 28 yd field <u>c</u>	goal			5/4:33/3-0
	2:44 Mic		MSU r 36 yd field o	goal		11-49	9/4:19/6-0
2nd	13: Tyle		PSU /d field goal			10-60	0/4:24/6-3
	7:17 Mic		MSU r 33 yd field g	goal		13-59	9/5:54/9-3
	2:14 Saq		PSU y 1 yd run (D	avis kick)		10-78/	4:57/9-10
	0:10 Mic	*	MSU r 21 yd field o	goal		14-72/2	:04/12-10
3rd	11:0	)2	PSU 4 yd pass fro		(Davis kick)	5-52/2	:11/12-17
	7:03	3	PSU 5 yd pass fror			5-69/1	:51/12-24
	2:0: Chri		PSU 19 yd pass fro	m McSorley	(Davis kick)	2-62/0	:49/12-31
4th	6:33 And		PSU n 14 yd run (	Davis kick)		4-42/1	:49/12-38
	3:40	)	PSU		ey (Davis kick		:46/12-45

	MSU	PSU
First Downs	26	18
Rushing Yards	109	77
Passing Yards	234	386
Passing (C-A-Int)	25-46-0	18-24-0
Total Offense	343	463
Plays	88	57
Fumbles (#-Lost)	1-1	3-0
Penalties (#-Yards)	4-23	1-15
Possession Time	34:24	25:36
3rd-Down Conv.	9-20	4-10
Red Zone	4-4	3-4
Touchdowns	0	2
Field goals	4	1

**TEAM STATS** 

OTHER	
Time of Game	3:31
Michigan State	3-9, 1-8 B1G
Penn State	10-2, 8-1 B1G

## **GAME** RECAP

UNIVERSITY PARK, Pa. - It was a historic Saturday night in Beaver Stadium, led by a 376-yard, four-touchdown passing performance by quarterback Trace McSorley and a second-half shutout on defense, No. 7 Penn State defeated Michigan State, 45-12, to clinch a share of the Big Ten East Division title and earn a trip to the Big Ten Championship in Indianapolis.

It's Penn State's second Big Ten divisional championship and it will be its first championship game appearance since the conference adopted the format in 2011. Penn State owns three overall Big Ten titles and two divisional crowns since joining the conference in 1993.

The victory extended Penn State's winning streak to eight for its longest since tallying nine in a row in 2008. It's also Penn State's sixth 10-win regular season since joining the Big Ten and its first since 2009. Penn State has eight Big Ten wins for just the second time, and the Nittany Lions also finished the regular season 7-0 at home for the first time since 2008.

Penn State trailed Michigan State, 12-10 at halftime, but true to form, the Nittany Lions rallied in the second half, outscoring the Spartans, 35-0.

McSorley led an offensive onslaught in the third quarter on Penn State's first three offensive possessions, throwing touchdown passes of 34 yards to Chris Godwin, 45 yards to Mike Gesicki and 59 yards again to Godwin to build a 31-12 lead.

Senior linebacker Brandon Bell led the Penn State defense with 18 tackles. The unit surrendered 256 yards and four field goals in the first half, but yielded just 87 yards and no scores in the second half. The Nittany Lion defense held opponents without a touchdown in back-to-back games for the first time since 2009 and the first time since 2006 in Big Ten games.

### **Turning Point**

The Penn State defense failed to get a stop in the first half, but did not allow a touchdown, and the Nittany Lions only trailed by two at the break. The defense forced a three-and-out after Michigan State received the kickoff to open the second half, and it was all Penn State from there, as McSorley threw touchdowns on the Lions' next three drives to open a 31-12 lead

### **Difference Makers**

### Penn State

QB Trace McSorley - McSorley completed 17-of-23 passes for a career-high 376 yards and a personal-best four touchdowns, going 10-for-14 for 265 yards and the four touchdowns after halftime. He extended his consecutive games with a touchdown pass streak to 13, dating back to last season's TaxSlayer Bowl, and his 12-straight

- games this season ties a program record first set by Matt McGloin in 2012. It was his fourth 300-yard passing game of the season, tying a program mark held by Matt McGloin (2012) and Christian Hackenberg (2013 and 2014).
- WR Chris Godwin Godwin enjoyed his first 100-plus receiving yard game since the Temple game in September and the eighth of his career, finishing with five catches for 135 yards. He had touchdowns of 34 and 59 yards, and his nine touchdowns this season break the Penn State record for touchdown receptions by a junior.
- TE Mike Gesicki Gesicki hauled in a pair of passes to total 64 yards, including a 45-yard touchdown in the third quarter. With the 64 yards, he set a Penn State record for receiving yards in a season by tight end with 610.
- RB Andre Robinson Robinson scored the game's final two touchdowns, scoring a 14-yard rush and a career-long 40-yard reception. He led Penn State with 32 rushing yards on three carries.
- RB Saquon Barkley In the second quarter, Barkley scored Penn State's first touchdown of the game, leaping over a Michigan State defender for a 1-yard score. It was his 22nd career rushing touchdown to give him sole possession of 15th place on the Penn State career list. His 14 rushing yards in the game gave him 1,219 for the season, moving him into 12th place all-time at Penn State
- LB Brandon Bell Bell tied his career high for tackles of 18. His other 18-tackle game came against Ohio State earlier this season.
- Pass Rush Defensive tackles Kevin Givens and Parker Cothren and linebacker Manny Bowen recorded a sack each, while defensive linemen Curtis Cothran and Evan Schwan combined for a sack.

## **Key Drives**

PENN STATE, 3rd Qtr, 13:13-11:02 - TOUCHDOWN

Michigan State received the kickoff to start the half but was stopped for the first time, going three-and-out after a third-down sack by Curtis Cothran and Evan Schwan moved the Spartans back to their own 8. The ensuing punt went 44 yards to the Penn State 48. The Lions advanced to the 34 over the next four plays, and then McSorley found a wide-open Chris Godwin in the end zone on a play-action pass to give Penn State a lead it would not relinquish.

PENN STATE, 3rd Qtr, 2:54-2:05 - TOUCHDOWN

With Penn State leading 24-12, Michigan State appeared poised to make it a one-score game, but a botched snap was recovered by Troy Apke at the Penn State 41. After Barkley carried the ball for three yards, McSorley found Godwin behind the secondary on a post route for a 59-yard touchdown.

## **INDIVIDUAL STATISTICS**

### RUSHING

Michigan State-Scott, LJ 16-59; Holmes, Gerald 6-23; Shelton, R.J. 3-15; Terry, Damion 4-13; Williams, Delton 3-10; Corley, Donnie 2-8; O'Connor, Tyler 8-minus 19.

Penn State-Robinson, Andre 3-32; Barkley, Saquon 12-14; McSorley, Trace 10-13; Allen, Mark 2-8; Paye, Irvine 1-7; Sanders, Miles 4-5; TEAM 1-minus 2.

### **PASSING**

Michigan State-O'Connor, Tyler 17-33-0-118; Terry, Damion 7-12-0-101; Shelton, R.J. 1-1-0-15.

Penn State-McSorley, Trace 17-23-0-376; Stevens, Tommy 1-1-0-10.

### RECEIVING


Michigan State-Price, Josiah 6-63; Shelton, R.J. 5-74; Corley, Donnie 4-33; Madaris, Monty 4-30; Lyles, Jamal 2-13; Holmes, Gerald 2-5; Terry, Damion 1-15; Williams, Delton 1-1.

Penn State-Godwin, Chris 5-135; Blacknall, Saeed 3-29; Gesicki, Mike 2-64; Thompkins, DeAndre 2-38; Barkley, Saquon 2-11; Johnson, Juwan 1-43; Robinson, Andre 1-40; Hamilton, DaeSean 1-16; Paye, Irvine 1-10.

### TOP TACKLERS (T-UA-A)

Michigan State-Nicholson, Montae 8-5-3; Bullough, Riley 8-2-6; Frey, Chris 6-4-2; Dowell, Andrew 6-1-5; Miller, Grayson 5-3-2.

Penn State-Bell, Brandon 18-3-15; Bowen, Manny 9-4-5; Sickels, Carrett 94, 4: Chinda Jason 8-0, 8: Orumania Amani 74, 2: Allon





# **BIG CHAMPIONSHIP**

# WISCONSIN 3



38 PENN STATE

LUCAS OIL STADIUM FOX DEC. 3, 2016 ATTN: 65.018

# CHAMPIONSHIP US (CHAMPIONSHIP)

### **SCORING SUMMARY** F WIS 14 14 0 31 7 7 10 **PSU** 14 38 WIS 14-81/8-00/7-0 Austin Ramesh 1 yd run (Endicott kick) 2-72/0:45/14-0 WIS Corey Clement 67 yd run (Endicott kick) 5-75/1:56/14-7 Mike Gesicki 33 yd pass from McSorley (Davis kick) Ryan Connelly 12 yd fumble recovery (Endicott kick) 5-42/2:31/28-7 Dare Ogunbowale 7 yd run (Endicott kick) 8-90/1-27/28-14 Saeed Blacknall 40 yd pass from McSorley (Davis kick) 1-70/0:11/28-21 Saeed Blacknall 70 yd pass from McSorley (Davis kick) 8-63/3:17/28-28 Saquon Barkley 1 yd run (Davis kick) 9-70/4:06/31-28 Andrew Endicott, A. 23 yd field goal 4-81/1:30/31-35 Saquon Barkley 18 yd pass from McSorley (Davis kick) 9-58/4-38/31-38 Tyler Davis 24 yd field goal

## **TEAM STATS**

	WIS	PSU
First Downs	22	21
Rushing Yards	241	51
Passing Yards	174	384
Passing (C-A-Int)	16-21-0	22-31-0
Total Offense	415	435
Plays	70	60
Fumbles (#-Lost)	2-0	2-2
Penalties (#-Yards)	4-40	3-25
Possession Time	36:57	23:03
3rd-Down Conv.	5-12	3-10
Red Zone	3-3	3-3
Touchdowns	2	2
Field goals	1	1

## **OTHER**

JIIILN	
Time of Game	3:29
Wisconsin	10-3, 7-2 B1G
Penn State	11-2, 8-1 B1G

## **GAME** RECAP

INDIANAPOLIS - No. 7 Penn State stayed true to form with a sensational second half, as quarterback Trace McSorley led a thrilling 21-point comeback to defeat No. 6 Wisconsin, 38-31, to win the 2016 Big Ten Championship

McSorley threw for a Big Ten Championship Game-record 384 yards and a record four touchdown passes, including three in the final 31 minutes, to lead Penn State to its fourth Big Ten Championship and first since 2008. Accordingly, McSorley was named the Grange-Griffin Most Valuable Player.

Penn State fell behind 28-7 with 5:15 remaining in the second quarter but rallied for its fourth double-digit comeback of the season – a program first – and its largest since rallying from 21 points down against Northwestern in 2010. The Lions continued their second-half success, outscoring Wisconsin, 24-3 in the second half. The win also extended the Nittany Lions' winning streak to nine games, its longest since 2008, and gave Penn State its sixth 11-win season in the Big Ten era.

DaeSean Hamilton and Saeed Blacknall were McSorley's top targets, as Hamilton caught eight passes for 118 yards and Blacknall caught six passes for a Big Ten Championship Game record 155 yards and two touchdowns. Blacknall had a 40-yard touchdown reception with 58 seconds remaining in the first half to bring the Lions within two touchdowns, 28-14, and then he caught a 70-yard touchdown on Penn State's first play of the second half to bring the Lions within one score, 28-21

Saquon Barkley, who finished with 83 yards on 19 carries, scored the game-clinching touchdowns, rushing for a yard to the goal line with 4:22 remaining in the third quarter to tie the game at 28-28, and then hauling in the go-ahead score on an over-the-shoulder 18-yard touchdown pass with 13:41 to go to put the Lions ahead for good, 35-31.

Tyler Davis added a field goal with 5:14 remaining for a 38-31 lead, and the Nittany Lions withstood the Badgers' last offensive push, as Grant Haley stopped Wisconsin's Corey Clement on fourth-and-1 at the Penn State 24 with 1:01 remaining.

### **Turning Point**

The Nittany Lions turned the momentum in their favor late in the first half, driving 90 yards on eight plays in just 1:27. McSorley found Blacknall for a 40-yard touchdown to cap the drive and pull Penn State within two scores before the halftime break. Penn State had to kickoff to start the second half, but stopped Wisconsin at the Penn State 30 and Andrew Endicott missed wide right on a 48-yard field goal attempt. McSorley then found Blacknall for a 70-yard touchdown on Penn State's first play from scrimmage, and the comeback was on.

## Difference Makers

### Penn State

- QB Trace McSorley McSorley completed 22-of-31 passes for a Big Ten Championship Game-record 384 yards and a record four touchdowns. It ranks as the fourth-most prolific single game passing yardage effort in Penn State history. Despite losing 20 yards rushing on the night, including 18 on the game's final play as he ran out the clock, his 364 yards of total offense were a Big Ten Championship Game record. It marked the second week in a row throwing for at least 376 yards and two touchdowns for McSorley. He also set the Penn State season passing yards record, reaching 3,360 to pass the record of 3,266 set by Matt McGloin in 2012 and the season passing touchdowns record, reaching 25 to pass the record of 24 set by Daryll Clark (2009) and McGloin (2012).
- WR Saeed Blacknall Touchdowns of 40 and 70 yards highlighted a six-catch, Big Ten Championship Game-record 155 yards receiving.
- WR DaeSean Hamilton Hamilton kept the chains moving all night, catching eight passes for 118 yards.
- RB Saquon Barkley Barkley rushed for 83 yards on 19 carries, bringing his season total to a Penn State sophomore record 1,302 yards, and scored the game's last two touchdowns with one on the ground and one through the air.
- TE Mike Gesicki Gesicki caught Penn State's first score on a 33-yard play and finished with three catches for 58 yards.
- CB Grant Haley Haley sealed Penn State's win with a fourth-down tackle with 1:01 remaining and made five tackles on the night.
- LB Brandon Bell Bell made a game-high 13 tackles (10 solo), forced
  a fumble and recorded one sack. The 13 tackles and 10 solo tackles
  tie the Big Ten Championship Game record.

### **Key Drive**

PENN STATE, 3rd-4th Qtr, 0:11-13:41 - TOUCHDOWN

McSorley opened the drive with a 38-yard completion to Hamilton on the final play of the third quarter and a 25-yard completion to Hamilton again to start the fourth quarter to move Penn State to the Wisconsin 18. Barkley was stopped at the line on a rush, but then McSorley hit him in stride with an 18-yard touchdown pass for the qo-ahead score, 35-31.

### The Rest

Tyler Davis kicked a 24-yard field goal with 5:14 remaining and Grant Haley brought down Corey Clement on fourth-and-1 at the Penn State 24 with 1:01 remaining.

## **INDIVIDUAL STATISTICS**

### RUSHING

Wisconsin-Clement, Corey 21-164; Shaw, Bradrick 15-62; Ogunbowale, Dare 6-26; Peavy, Jazz 1-5; Ramesh, Austin 1-1; Cephus, Quintez 1-minus 3; Houston, Bart 4-minus 14.

Penn State-Barkley, Saquon 19-83; Robinson, Andre 3-7; TEAM 1-minus 19; McSorley, Trace 6-minus 20.

### PASSING

Wisconsin-Houston, Bart 16-21-0-174. Penn State-McSorley, Trace 22-31-0-384.

### RECEIVING

Wisconsin-Peavy, Jazz 4-53; Ogunbowale, Dare 4-28; Clement, Corey 3-43; Fumagalli, Troy 3-30; Steffes, Eric 1-14; Penniston, Kyle 1-6.

Penn State-Hamilton, DaeSean 8-118; Blacknall, Saeed 6-155; Gesicki, Mike 3-58; Godwin, Chris 3-33; Barkley, Saquon 2-20.

### **TOP TACKLERS (T-UA-A)**

Wisconsin-Connelly, Ryan 8-6-2; Biegel, Vince 8-6-2; Musso, Leo 6-4-2; Tindal, Derrick 5-4-1; Watt, T.J. 4-3-1; Dixon, D'Cota 4-3-1; Fdwards T.I. 4-1-3

Penn State-Bell, Brandon 13-10-3; Allen, Marcus 11-6-5; Cabinda, Jason 8-3-5; Golden, Malik 6-4-2; Bowen, Manny 6-3-3; Cothran, Curtis 5-5-0; Haley, Grant 5-4-1.

# ROSE BOWL

USC





49 PENN STATE

ROSE BOWL STADIUM ESPN

JAN. 2, 2017 ATTN: 95.128

# BIG

### **SCORING** SUMMARY F 13 8 17 14 52 USC 21 0 49 **PSU** 0 28 1st 5-51/1:44/7-0 Deonta Burnett 26 yd pass from Darnold (Boermeester kick) 4:42 USC 12-53/4:52/10-0 Matt Boermeester 22 yd field goal 10-54/3:00/13-0 permeester 44 yd field goal PSU Saguon Barkley 24 yd rush (Davis kick) rmeester kick) 4-71/1:31/20-14 5-60/1:25/20-7 6-75/2:23/27-14 rreus Rogers 3 yd pass from Darnold (Boermeester kick) 4 PSII 13-75/5:22/27-21 Mike Gesicki 11 yd pass from McSorley (Davis kick) 1-79/0:17/27-28 Saquon Barkley 79 yd rush (Davis kick) 11:27 PSU 1-72/0:11/27-35 Godwin 72 yd pass from McSorley (Davis kick) 6 PSU 1-3/0:05/27-42 Trace McSorley 3 yd rush (Davis kick) 10-65/3:39/35-42 6:47 JuJu Smith-Schuster 13 yd pass from Darnold (Boermeester kick) 8-82/4:46/35-49 10-83/4:29/42-49 ald Jones 3 yd rush (Boermeester kick) 3-80/0:39/49-49 1:20 USC Deonta Burnett 27 yd pass from Darnold (Boermeester kick) 3-5/0:27/52-49 Matt Boermeester 46 yd field goal

## **TEAM STATS**

	USC	PSU
First Downs	33	23
Rushing Yards	122	211
Passing Yards	453	254
Passing (C-A-Int)	33-54-1	18-29-3
Total Offense	575	465
Plays	88	62
Fumbles (#-Lost)	0-0	1-0
Penalties (#-Yards)	10-85	5-65
Possession Time	33:21	26:39
3rd-Down Conv.	8-15	4-10
Red Zone	5-5	3-3
Touchdowns	4	3
Field goals	1	0

## **NTHFR**

7 1 11 <u>2</u> 1	
Time of Game	4:12
USC	10-3, 7-2 Pac-12
Penn State	11-3, 8-1 B1G

## **GAME RECAP**

PASADENA, Calif. - Penn State running back Saquon Barkley totaled a career-high 306 all-purpose yards and scored three touchdowns and wide receiver Chris Godwin caught nine passes for a career-high 187 yards and two touchdowns, but No. 9 USC rallied in the fourth quarter to win the 103rd annual Rose Bowl Game on a 46-yard field goal as time

With 101 combined points, it was the highest-scoring game in the storied history of the Rose Bowl, and both teams trailed by double-digit margins in the thriller.

No. 5 Penn State trailed USC by 13, 27-14, with 6:16 remaining in the second quarter, but scored touchdowns on four consecutive offensive plays from its final play of the first half to its first three plays of the second half, building a 42-27 lead.

Tight end Mike Gesicki caught an 11-yard touchdown pass to start the run and pull Penn State within six before the halftime break. Barkley crisscrossed the field and eluded multiple Trojan defenders for a 79-yard touchdown run on the Nittany Lions' first offensive play of the third quarter, giving Penn State its first lead of the game, 28-27. On Penn State's next possession, quarterback Trace McSorley connected with Godwin for a 72-yard touchdown pass down the sideline. A Brandon Bell interception that he returned 24 yards to the USC 3 then set up a McSorley touchdown run for a game-high 15-point advantage.

The drives ranked as three of the 12 fastest scoring drives in Rose Bowl history, with McSorley's five-second touchdown run setting a record.

Both teams would trade touchdowns before the quarter ended. resulting in a 49-35 Penn State lead, but USC would score 17 points in the fourth quarter to inch back in front.

The USC defense was able to keep Penn State off of the scoreboard in the fourth quarter and defensive back Leon McQuay III intercepted a McSorley pass with 50 seconds remaining, setting up the Trojans' gamewinning field goal by Matt Boermeester. USC scored twice in the final 1:20 of the game.

### **Difference Makers**

### Penn State

• RB Saguon Barkley – Barkley rushed for 194 yards, setting a Penn State bowl record, and two touchdowns on 25 carries, caught five passes for 55 yards and a touchdown and returned two kickoffs for 57 yards to total a career-high 306 all-purpose yards. Barkley's 79-yard rushing touchdown was the seventh-longest in Rose Bowl history and second-longest scoring run in Penn State bowl history. His 18 points scored are tied for second in Penn State bowl history with Ki-Jana Carter's 1995 Rose Bowl performance.

- WR Chris Godwin Godwin caught nine passes for a career-high 187 yards and two touchdowns. His 72-yard touchdown reception was his second in a bowl game after he did the same in last season's TaxSlayer Bowl, tying a Penn State record. The other 72yard touchdown catch in Penn State bowl history was from Tom Shuman to Chuck Herd in the 1974 Orange Bowl. Godwin's 187yard performance is his third 100-yard game of the season and the ninth of his career. He has registered a 100-yard effort in each of his three bowl games (140 in 2014 Pinstripe Bowl; 133 in 2016 TaxSlayer Bowl) to extend his Penn State bowl career record to 460 yards, which is 188 yards more than second-place Bobby Engram at
- QB Trace McSorley McSorley completed 18-of-29 passes for 254 yards and four touchdowns, but was intercepted three times. He also rushed six times for 13 yards and a touchdown. McSorley's 72-yard touchdown pass to is tied for the third-longest scoring pass in Rose Bowl history and tied for the longest in Penn State bowl history. His five touchdowns responsible for (4 passing, 1 rushing) are tied for the most in Rose Bowl history and break the Penn State bowl record. McSorley he has thrown for a touchdown pass in 15 consecutive games, breaking the school record of 14 set by Kerry Collins over the 1993 and 1994 seasons.
- LB Brandon Bell Bell made an interception and returned it 24 yards to the USC 3-yard line, setting up a Nittany Lion touchdown drive early in the third quarter.

### USC

- QB Sam Darnold Darnold completed 33-of-53 pass attempts for 453 yards and a Rose Bowl record five touchdowns. He threw one
- DB Leon McQuay III McQuay hauled in USC's third interception of the night at the USC 35 and returned it 32 yards to the Penn State 33, setting up Matt Boermeester's game-winning 46-yard field goal.

### **Key Drives**

PENN STATE 2nd Qtr, 6:16-0:54 - TOUCHDOWN

McSorley completed 6-of-7 passes for 47 yards, including an 11-yard touchdown pass to Mike Gesicki. Gesicki's catch was another just barely in-bounds in the back right corner of the end zone.

USC 4th Otr. 0:27-0:00 - FIELD GOAL

After a Leon McQuay interception, USC took over from the Penn State 33. Ronald Jones rushed for five yards and Matt Boermeester kicked a game-winning 46-yard field goal.

## **INDIVIDUAL STATISTICS**

### RUSHING

USC-Jones, Ronald 20-55; Davis, Justin 6-43; Darnold, Sam 5-20; Jackson, Adoree 2-2; Smith-Schuster, JuJu 1-2.

Penn State-Barkley, Saquon 25-194; McSorley, Trace 6-13; Robinson, Andre 1-4; Allen, Mark 1-0.

## PASSING

USC-Darnold, Sam 33-53-1-453

Penn State-McSorley, Trace 18-29-3-254.

### RECEIVING

USC-Burnett, Deonta 13-164; Smith-Schuster, JuJu 7-133; Rogers, Darreus 5-42; Imatorbhebhe, Daniel 2-25; Jones, Ronald 2-3; Greene, Jalen 1-28; Jackson, Adoree 1-24; Ware, Aca'Cedri 1-20.

Penn State-Godwin, Chris 9-187; Barkley, Saguon 5-55; Thompkins, DeAndre 2-9; Gesicki, Mike 1-11; Allen, Mark 1-minus-8.

## **TOP TACKLERS (T-UA-A)**

USC-Tu'ikolovatu, Stevie 8-6-2; McQuay, Leon 7-0-7; Green, Rasheem 5-4-1; Jackson, Adoree 4-0-4.

Penn State-Cabinda, Jason 11-7-4; Allen, Marcus 9-5-4; Golden, Malik, 7-0-7; Haley, Grant 7-5-2; Campbell, Christian 6-3-3; Schwan, Evan 4-3-1; Brown, Cam 4-1-3.



# **2016 SEASON IN REVIEW**

# 2016 BIG TEN RECAP

DI	IG TEN CONFERENCE	STA	INDINGS															
			CON	IFERENCE	GAMES								ALL GAN	IES				
EAST	DIVISION	V	V L	Pct.	P	F	PA		W	L	Pct.	Н	A	N		PF	PA	
Penn S			8 1	.889	20		127		11	3	.786	7-0	3-2	1-1			356	
Ohio St			8 1	.889	22		87		11	2	.846	7-0	4-1	0-1			201	
Michig			7 2	.778	26		76		10	3	.769	8-0	2-2	0-1			183	
Indian			4 5 3 6	.444	15		187 231		6	7	.462	4-3 4-2	2-3 2-4	0-1 0-1			354 384	
Maryla Michia	ıan State		1 8	.111	13		146		3	9	.250	2-5	1-4	0-1			333	
Rutger			0 9	.000	4		288		2	10	.167	2-5	0-5	0-0			450	
nutger			,	.000			.00			10	.107		0 3	- 0 0		100	150	
WEST	DIVISION	٧	V L	Pct.	P	F	PA		W	L	Pct.	Н	Α	N		PF	PA	
Wiscor	nsin		7 2	.778	18	9	73		11	3	.786	5-1	4-1	2-1		397	218	
lowa			6 3	.667	21	3	168		8	5	.615	4-3	4-1	0-1		324	245	
Nebras	ska		6 3	.667	19	1 :	214		9	4	.692	7-0	2-3	0-1		345	311	
Minne	sota		5 4	.556	24		200		9	4	.692	6-1	2-3	1-0			287	
	vestern		5 4	.556	25		221		7	6	.538	3-4	3-2	1-0			289	
Illinois			2 7	.222	15		298		3	9	.250	2-5	1-4	0-0			383	
Purdue	2		1 8	.111	20	6 .	383		3	9	.250	2-5	1-4	0-0		295	459	
RUSHI		G	ATT.	YARDS	AVG.	TD	LONG	AVG./G	SCORING		J., D., (42)	G	TD	FG	ХР	2XP	PTS.	PTS
1. <b>2.</b>	Justin Jackson, Northwestern	13 <b>14</b>	298 <b>272</b>	1524 <b>1496</b>	5.1 <b>5.5</b>	15 <b>18</b>	68 <b>81</b>	117.2 <b>106.9</b>	-		ley, Penn State (12) Penn State	14	22	22	62	0	132 128	9
3.	Saquon Barkley, Penn State (24) Corey Clement, Wisconsin	13	314	1375	4.4	15	68	105.9			Ohio State	13	0	17	63	0	114	8
4.	Rodney Smith, Minnesota	13	240	1158	4.8	16	70	89.1			Michigan	13	0	19	53	0	110	
5.	Devine Redding, Indiana	13	253	1122	4.4	7	36	86.3			nter, Minnesota	13	0	22	43	0	109	
	Derme neuamy, maiana						- 50	00.5	J. L	ca.pc	ntery mininesota						,	
PASSII	NG AVG./GAME	G	C-A-I	PCT.	YARDS	TD	LONG	AVG./G	SCORING (K	ICK)		G		PATS	FGS	PTS	. PT:	S./G
1.	David Blough, Purdue	12	295-517-21	57.1	3352	25	89	279.3	1. Tyle	r Davis,	Penn State	14	6	2-62	22-24	128	В	9.1
2.	Richard Lagow, Indiana	13	253-438-17	57.8	3362	19	79	258.6	2. Tyler	Durbin,	Ohio State	13	6	3-65	17-22	114	4	8.8
3.	Trace McSorley, Penn State (29)		224-387-8	57.9	3614	29	80	258.1	-	•	Michigan	13		3-53	19-23	110		8.5
4.	Clayton Thorson, Northwestern	13	280-478-9	58.6	3182	22	58	244.8			nter, Minnesota	13		13-44	22-24	109		8.4
5	Wilton Speight, Michigan	12	204-331-7	61.6	2538	18	56	211.5	5. Mich	iael Geig	er, Michigan State	12	3	10-30	15-19	7.	5	6.3
PASS F	EFFICIENCY	G	C-A-I	PCT.	YARDS	TD	LONG	RATING	PUNT RETU	RN AVF	RAGE	G	NO.	YARDS	TD	LOI	NG	AV
1.		14	224-387-8	57.9	3614	29	80	156.9		McCarr		13	7	148	1		55	21
2.	Perry Hills, Maryland	11	122-197-4	61.9	1464	12	66	140.4	2. Jabr	il Pepper	s, Michigan	12	21	310	1		54	14
3.	Wilton Speight, Michigan	12	204-331-7	61.6	2538	18	56	139.8	3. T. Mo	organ, M	aryland	13	15	161	1		83	10
4.	J.T. Barrett, Ohio State	13	233-379-7	61.5	2555	24	79	135.3	4. Desr	nond Kir	ıg, Iowa	13	26	264	0		44	10
5.	Tyler O'Connor, Michigan State	11	154-262-9	58.8	1970	16	86	135.2										
									KICK RETUR			G	NO.	YARDS	TD	LOI		AV
	TIONS/GAME	<b>G</b>	REC.	YARDS	TD 12	LC	NG	REC./G			h, Minnesota	13	8	263	1		94	32
1.	Austin Carr, Northwestern Curtis Samuel, Ohio State	13	90	1247	12		58	6.9		s campo nond Kir	ell, Ohio State	13	21	584	0		91	27
2. 3.	Drew Wolitarsky, Minnesota	13	74 66	865 860			79 35	5.7			s, Michigan	13 12	10	750 260	0		77 55	27 26
4.	Mitchell Paige, Indiana	13	58	646	4		42	4.5			lt, Northwestern	13	23	560	1		95	24
5.	R.J. Shelton, Michigan State	12	53	789	5		86	4.4	J. 5010	+41	,			500	<u>'</u>			
	Amara Darboh, Michigan	13	57	862	7		46	4.4	ALL-PURPO:	SE YARD	S	G	RUSH	RCV	PR	KR	YARDS	YDS.
	Malik Turner, Illinois	11	48	712	6		68	4.4			kley, Penn State (21)	14	1496	402	0	74	1972	140
8.	Chris Godwin, Penn State	14	59	982	11		72	4.2			n, Northwestern	13	1524	219	0	0	1743	134
											l, Ohio State	13	771	865	19	0	1655	127
		_	REC.	YARDS	TD	LONG	AVG./C	AVG./G			h, Minnesota	13	1158	188	0	263	1609	123
	VING YARDS	G		12/17	12	58	13.9	95.9	5. Core	y Clemei	nt, Wisconsin	13	1375	132	28	4	1539	118
1.	Austin Carr, Northwestern	13	90	1247		00												
1.	Austin Carr, Northwestern DeAngelo Yancey, Purdue	13 12	49	951	10	88 70	19.4	79.3	DIINTING			•		NO	VADDC	LONA		NG.
1. 2. 3.	Austin Carr, Northwestern DeAngelo Yancey, Purdue Nick Westbrook, Indiana	13 12 13	49 54	951 995	10 6	79	18.4	76.5	PUNTING 1 Cam	eron loh	nston Ohio State	<b>G</b>		NO.	YARDS 2614	LONG		<b>VG.</b> 46.7
1. 2. 3. 4.	Austin Carr, Northwestern DeAngelo Yancey, Purdue Nick Westbrook, Indiana Chris Godwin, Penn State	13 12 13 <b>14</b>	49 54 <b>59</b>	951 995 <b>982</b>	10 6 <b>11</b>	79 <b>72</b>	18.4 <b>16.6</b>	76.5 <b>70.1</b>	1. Cam		nston, Ohio State Michigan	13		56	2614	7(	0 -	46.7
1. 2. 3.	Austin Carr, Northwestern DeAngelo Yancey, Purdue Nick Westbrook, Indiana	13 12 13	49 54	951 995	10 6	79	18.4	76.5	1. Cam 2. Kenr	ny Allen,	nston, Ohio State Michigan in, Penn State (30)						0 ·	
1. 2. 3. <b>4.</b> 5.	Austin Carr, Northwestern DeAngelo Yancey, Purdue Nick Westbrook, Indiana Chris Godwin, Penn State	13 12 13 <b>14</b>	49 54 <b>59</b>	951 995 <b>982</b>	10 6 <b>11</b>	79 <b>72</b> 79	18.4 <b>16.6</b>	76.5 <b>70.1</b>	<ol> <li>Cam</li> <li>Kenr</li> <li>Blake</li> </ol>	ny Allen, c <b>e Gillik</b>	Michigan	13 13		56 54	2614 2340	70 67	0	46.7 43.3
1. 2. 3. <b>4.</b> 5.	Austin Carr, Northwestern DeAngelo Yancey, Purdue Nick Westbrook, Indiana Chris Godwin, Penn State Curtis Samuel, Ohio State	13 12 13 <b>14</b> 13	49 54 <b>59</b> 74	951 995 <b>982</b> 865	10 6 11 7	79 <b>72</b> 79	18.4 <b>16.6</b> 11.7	76.5 <b>70.1</b> 66.5	<ol> <li>Cam</li> <li>Kenr</li> <li>Blake</li> <li>Hunt</li> </ol>	ny Allen, c <b>e Gillik</b>	Michigan in, Penn State (30) ander, Northwestern	13 13 <b>14</b>		56 54 <b>61</b>	2614 2340 <b>2611</b>	70 65	0 4 7 4 9 4	46.7 43.3 1 <b>2.8</b>
1. 2. 3. 4. 5.	Austin Carr, Northwestern DeAngelo Yancey, Purdue Nick Westbrook, Indiana Chris Godwin, Penn State Curtis Samuel, Ohio State OFFENSE	13 12 13 <b>14</b> 13	49 54 <b>59</b> 74	951 995 <b>982</b> 865 <b>PASS</b>	10 6 11 7 PLA	79 <b>72</b> 79	18.4 16.6 11.7	76.5 70.1 66.5 YDS./G	<ol> <li>Cam</li> <li>Kenr</li> <li>Blake</li> <li>Hunt</li> </ol>	ny Allen, <b>ce Gillik</b> ter Niswa	Michigan in, Penn State (30) ander, Northwestern	13 13 <b>14</b> 13		56 54 <b>61</b> 73	2614 2340 <b>2611</b> 3015	70 69 69	0 4 7 4 9 4	46.7 43.3 <b>12.8</b> 41.3
1. 2. 3. 4. 5. TOTAL	Austin Carr, Northwestern DeAngelo Yancey, Purdue Nick Westbrook, Indiana Chris Godwin, Penn State Curtis Samuel, Ohio State OFFENSE Trace McSorley, Penn State (25)	13 12 13 14 13 <b>G</b>	49 54 <b>59</b> 74 <b>RUSH</b> 365	951 995 <b>982</b> 865 <b>PASS</b> <b>3614</b>	10 6 11 7 PLA 5	79 <b>72</b> 79 <b>YS</b> <b>33</b>	18.4 16.6 11.7 TOTAL 3979	76.5 70.1 66.5 YDS./G 284.2	<ol> <li>Cam</li> <li>Kenr</li> <li>Blake</li> <li>Hunt</li> </ol>	ny Allen, ke Gillik ter Niswa Coluzzi,	Michigan in, Penn State (30) ander, Northwestern Iowa	13 13 <b>14</b> 13	N	56 54 <b>61</b> 73	2614 2340 <b>2611</b> 3015	70 69 69	0 4 7 4 9 4 2 4	46.7 43.3 <b>12.8</b> 41.3 41.1
1. 2. 3. 4. 5. TOTAL 1. 2.	Austin Carr, Northwestern DeAngelo Yancey, Purdue Nick Westbrook, Indiana Chris Godwin, Penn State Curtis Samuel, Ohio State  OFFENSE Trace McSorley, Penn State (25) David Blough, Purdue	13 12 13 14 13 <b>G</b> 14	49 54 <b>59</b> 74 <b>RUSH</b> <b>365</b>	951 995 <b>982</b> 865 <b>PASS</b> <b>3614</b> 3352	10 6 11 7 PLA 5 5	79 <b>72</b> 79 <b>YS 33</b> 97	18.4 16.6 11.7 TOTAL 3979 3365	76.5 70.1 66.5 YDS./G 284.2 280.4	<ol> <li>Cam</li> <li>Kenr</li> <li>Blai</li> <li>Hunt</li> <li>Ron</li> </ol>	ny Allen, ke Gillik ter Niswa Coluzzi, S MADE	Michigan in, Penn State (30) ander, Northwestern Iowa	13 13 14 13 13	N	56 54 <b>61</b> 73 75	2614 2340 <b>2611</b> 3015 3080	70 63 69 6.	0 4 7 4 9 4 2 4 8 4	46.7 43.3 <b>12.8</b> 41.3 41.1
1. 2. 3. 4. 5. TOTAL 1. 2. 3.	Austin Carr, Northwestern DeAngelo Yancey, Purdue Nick Westbrook, Indiana Chris Godwin, Penn State Curtis Samuel, Ohio State  OFFENSE Trace McSorley, Penn State (25) David Blough, Purdue J.T. Barrett, Ohio State	13 12 13 14 13 <b>G</b> 14 12 13	49 54 <b>59</b> 74 <b>RUSH</b> <b>365</b> 13	951 995 <b>982</b> 865 <b>PASS</b> <b>3614</b> 3352 2555	10 6 11 7 PLA 5 5 5	79 72 79  YS 33 97	18.4 16.6 11.7 TOTAL 3979 3365 3400	76.5 <b>70.1</b> 66.5 <b>YDS./G</b> <b>284.2</b> 280.4 261.5	<ol> <li>Cam</li> <li>Kenr</li> <li>Blai</li> <li>Huni</li> <li>Ron</li> <li>Emn</li> <li>Tyle</li> </ol>	ny Allen, xe Gillik ter Niswa Coluzzi, S MADE nit Carpe r Davis,	Michigan in, Penn State (30) ander, Northwestern lowa nter, Minnesota Penn State (17)	13 13 14 13 13 13 <b>G</b> 13 14	N	56 54 <b>61</b> 73 75 <b>IADE</b> 22	2614 2340 2611 3015 3080 ATT. 24	70 6. 6. 6. 5. PCT 91	0	46.7 43.3 12.8 41.3 41.1 16.69 1.57
1. 2. 3. 4. 5. TOTAL 1. 2. 3. 4.	Austin Carr, Northwestern DeAngelo Yancey, Purdue Nick Westbrook, Indiana Chris Godwin, Penn State Curtis Samuel, Ohio State  OFFENSE Trace McSorley, Penn State (25) David Blough, Purdue J.T. Barrett, Ohio State  Clayton Thorson, Northwestern	13 12 13 14 13  G 14 12 13 13	49 54 <b>59</b> 74 <b>RUSH</b> <b>365</b> 13 845 98	951 995 982 865 PASS 3614 3352 2555 3182	10 6 11 7 PLA 5 5 5	79 72 79 YS 33 97 84	18.4 16.6 11.7 TOTAL 3979 3365 3400 3280	76.5 70.1 66.5 YDS./G 284.2 280.4 261.5 252.3	<ol> <li>Cam</li> <li>Kenr</li> <li>Blai</li> <li>Huni</li> <li>Ron</li> </ol> FIELD GOAL: <ol> <li>Emn</li> <li>Tyle</li> <li>Kenr</li> </ol>	ny Allen, ke Gillik ter Niswa Coluzzi, S MADE nit Carpe r Davis, ny Allen,	Michigan in, Penn State (30) ander, Northwestern lowa nter, Minnesota	13 13 14 13 13 13	N	56 54 <b>61</b> 73 75	2614 2340 <b>2611</b> 3015 3080 <b>ATT.</b> 24	70 63 69 63 58 <b>PCT</b> 91	0	46.7 43.3 12.8 41.3 41.1 1E/G

## **2016 SEASON IN REVIEW**

LIELV	GOAL PERCENTAGE	G	MAD	E	ATT.	LONG	<b>5</b>	PCT.
1.	Tyler Davis, Penn State (8)	14	2		24	40		91.7
	Emmit Carpenter, Minnesota	13	2		24	5		91.7
3.	Drew Brown, Nebraska	13	1.	2	14	5	1	85.7
4.	Kenny Allen, Michigan	13	1	9	23	5	1	82.6
5.	Keith Duncan, Iowa	13		9	11	4	1	81.8
PAT K	ICKING PERCENTAGE	G	MAD	E	ATT.	PCT	:	
1.	Tyler Davis, Penn State	14	6.	2	62	100.0	0	
	Kenny Allen, Michigan	13	5	3	53	100.	0	
	Drew Brown, Nebraska	13	3	8	38	100.	0	
	Michael Geiger, Michigan State	12	3	0	30	100.	0	
	C. McLaughlin, Illinois	11	2	6	26	100.	0	
TACKI	IFS	G	SOLO	AST.	TOT	AI A	VG./G	SACK
1.	Tegray Scales, Indiana	13	93	33		26	9.7	J/(ci
2.	Josey Jewell, Iowa	13	58	66		24	9.5	1
3.	S. Cockerille, Maryland	12	52	56		08	9.0	
4.	Hardy Nickerson, Illinois	12	38	69		07	8.9	
5.	Tre Watson, Illinois	12	38	64		02	8.5	
	Trevor Morris, Rutgers	12	54	48		02	8.5	
7.	Riley Bullough, Michigan State	9	20	56		76	8.4	
8.	Godwin Igwebuike, Northwestern	13	78	30	1	08	8.3	
9.	Ben Gedeon, Michigan	13	38	68	1	06	8.2	4
	J. Carter, Maryland	13	58	48		06	8.2	
11.	Markus Bailey, Purdue	12	61	36		97	8.1	
12.	Chris Frey, Michigan State	12	40	56		96	8.0	0
	Marcus Oliver, Indiana	12	65	31		96	8.0	
14.	Deonte Roberts, Rutgers	12	35	60		95	7.9	
	Marcus Allen, Penn State	14	57	53	1	10	7.9	
SACKS	<u> </u>		G	SOL	) /	AST.	YARDS	AVG./
1.	Taco Charlton, Michigan		11		3	3	52	0.8
2.	T.J. Watt, Wisconsin		14	1		3	84	0.8
							٠.	
3	I Odeniaho Northwestern		13	1	)	0	70	0.7
3.	I. Odenigbo, Northwestern		13 12	1		0	70 58	
4.	C. Phillips, Illinois		12	!	9	0	58	0.7
4. 5.	C. Phillips, Illinois J. Aniebonam, Maryland		12 13		9	0 4	58 74	0.7 0.6
4.	C. Phillips, Illinois		12		9	0	58	0.7 0.6 <b>0.</b> 4
4. 5. <b>11.</b> <b>15.</b>	C. Phillips, Illinois J. Aniebonam, Maryland Evan Schwan, Penn State Garrett Sickels, Penn State	G	12 13 13 14		9 7 <b>4</b> <b>3</b>	0 4 4 6	58 74 <b>43</b> <b>42</b>	0.7 0.6 <b>0.</b> 4
4. 5. <b>11.</b> <b>15.</b>	C. Phillips, Illinois J. Aniebonam, Maryland Evan Schwan, Penn State Garrett Sickels, Penn State	<b>G</b>	12 13 13 14 SOLO	AST.	9 7 4 3 YARDS	0 4 4 6	58 74 43 42	0.7 0.6 0.4 0.4
4. 5. 11. 15. TACKI	C. Phillips, Illinois J. Aniebonam, Maryland Evan Schwan, Penn State Garrett Sickels, Penn State LES FOR LOSS Tegray Scales, Indiana	13	12 13 13 14 SOLO 20	<b>AST.</b> 7	9 7 4 3 YARDS 69	0 4 4 6	58 74 <b>43</b> <b>42</b> AL 3.5	0.7 0.6 0.4 0.4 AVG./
4. 5. <b>11.</b> <b>15.</b> <b>TACKI</b> 1. 2.	C. Phillips, Illinois J. Aniebonam, Maryland Evan Schwan, Penn State Garrett Sickels, Penn State LES FOR LOSS Tegray Scales, Indiana C. Phillips, Illinois	13 12	12 13 13 14 SOLO 20 19	<b>AST.</b> 7 2	9 7 4 3 YARDS 69 89	0 4 4 6	58 74 43 42 AL 3.5 20	0.7 0.6 0.4 0.4 AVG./ 1.8
4. 5. 11. 15. TACKI 1. 2. 3.	C. Phillips, Illinois J. Aniebonam, Maryland Evan Schwan, Penn State Garrett Sickels, Penn State LES FOR LOSS Tegray Scales, Indiana C. Phillips, Illinois J. Peppers, Michigan	13 12 12	12 13 13 14 SOLO 20 19	AST. 7 2 10	9 7 7 4 4 3 3 YARDS 69 89 65	0 4 4 6	58 74 43 42 AL 3.5 20	0.7 0.6 0.4 0.4 AVG./ 1.6 1.3
4. 5. 11. 15. TACKI 1. 2. 3. 4.	C. Phillips, Illinois J. Aniebonam, Maryland Evan Schwan, Penn State Garrett Sickels, Penn State LES FOR LOSS Tegray Scales, Indiana C. Phillips, Illinois J. Peppers, Michigan Marcus Oliver, Indiana	13 12 12 12	12 13 13 14 SOLO 20 19 11 13	AST. 7 2 10 5	9 7 4 3 YARDS 69 89 65 71	0 4 4 6 TOT 2	58 74 43 42 FAL 3.5 20 16 5.5	0.7 0.6 0.4 0.4 AVG./ 1.6 1.3
4. 5. 11. 15. TACKI 1. 2. 3.	C. Phillips, Illinois J. Aniebonam, Maryland Evan Schwan, Penn State Garrett Sickels, Penn State LES FOR LOSS Tegray Scales, Indiana C. Phillips, Illinois J. Peppers, Michigan	13 12 12	12 13 13 14 SOLO 20 19	AST. 7 2 10	9 7 7 4 4 3 3 YARDS 69 89 65	0 4 4 6 TOT 2.	58 74 43 42 AL 3.5 20	0.7 0.4 0.4 0.4 AVG., 1.6 1.3
4. 5. 11. 15. 1. 2. 3. 4. 5.	C. Phillips, Illinois J. Aniebonam, Maryland Evan Schwan, Penn State Garrett Sickels, Penn State LES FOR LOSS Tegray Scales, Indiana C. Phillips, Illinois J. Peppers, Michigan Marcus Oliver, Indiana Dawuane Smoot, Illinois Garrett Sickels, Penn State	13 12 12 12 12	12 13 13 14 SOLO 20 19 11 13 12 8	AST. 7 2 10 5 6	9 7 4 4 3 <b>YARDS</b> 69 89 65 71 52 <b>59</b>	0 4 4 6 TOT 2:	58 74 43 42 7AL 3.5 20 16 5.5 15	0.7 0.6 0.4 0.4 AVG./ 1.8 1.1 1.2 0.8
4. 5. 11. 15.  TACKI 1. 2. 3. 4. 5.	C. Phillips, Illinois J. Aniebonam, Maryland Evan Schwan, Penn State Garrett Sickels, Penn State LES FOR LOSS Tegray Scales, Indiana C. Phillips, Illinois J. Peppers, Michigan Marcus Oliver, Indiana Dawuane Smoot, Illinois Garrett Sickels, Penn State	13 12 12 12 12	12 13 13 14 SOLO 20 19 11 13 12 8	AST. 7 2 10 5 6 9	9 7 4 3 3 YARDS 69 89 65 71 52 59	0 4 4 6 6 TOT 2:	58 74 43 42 AL 3.5 20 16 5.5 15 2.5	0.7 0.6 0.4 0.4 AVG./ 1.8 1.3 1.2 0.8
4. 5. 11. 15. 1. 2. 3. 4. 5. 15. 1. 1. 1. 1. 1. 1. 1. 1. 1. 1. 1. 1. 1.	C. Phillips, Illinois J. Aniebonam, Maryland Evan Schwan, Penn State Garrett Sickels, Penn State LES FOR LOSS Tegray Scales, Indiana C. Phillips, Illinois J. Peppers, Michigan Marcus Oliver, Indiana Dawuane Smoot, Illinois Garrett Sickels, Penn State ES DEFENDED Rashard Fant, Indiana	13 12 12 12 12	12 13 13 14 SOLO 20 19 11 13 12 8	AST. 7 2 10 5 6 9	9 7 4 4 3 8 YARDS 69 89 65 71 52 59	1: 12	74 43 42 7AL 3.5 20 16 5.5 15 2.5	0.7 0.4 0.4 0.4 1.8 1.6 1.3 1.2 0.8
4. 5. 11. 15. 1. 2. 3. 4. 5. 15.  PASSI 1. 2.	C. Phillips, Illinois J. Aniebonam, Maryland Evan Schwan, Penn State Garrett Sickels, Penn State LES FOR LOSS Tegray Scales, Indiana C. Phillips, Illinois J. Peppers, Michigan Marcus Oliver, Indiana Dawuane Smoot, Illinois Garrett Sickels, Penn State ES DEFENDED Rashard Fant, Indiana Blessuan Austin, Rutgers	13 12 12 12 12	12 13 13 14 SOLO 20 19 11 13 12 8	AST. 7 2 10 5 6 9 PBB 1 1.	9 7 4 3 <b>YARDS</b> 69 89 65 71 52 <b>59</b>	1: 12 NT. 3	74 43 42 7AL 3.5 20 16 5.5 15 2.5 TOTAL 20 15	0.2 0.4 0.4 0.4 1.8 1.6 1.2 0.8 AVG./
4. 5. 11. 15. 1. 2. 3. 4. 5. 15. 1. 1. 1. 1. 1. 1. 1. 1. 1. 1. 1. 1. 1.	C. Phillips, Illinois J. Aniebonam, Maryland Evan Schwan, Penn State Garrett Sickels, Penn State LES FOR LOSS Tegray Scales, Indiana C. Phillips, Illinois J. Peppers, Michigan Marcus Oliver, Indiana Dawuane Smoot, Illinois Garrett Sickels, Penn State ES DEFENDED Rashard Fant, Indiana Blessuan Austin, Rutgers C. Stribling, Michigan	13 12 12 12 12	12 13 13 14 SOLO 20 19 11 13 12 8 G G 13	AST. 7 2 10 5 6 9 PBB 11 1.	9 7 4 3 <b>YARDS</b> 69 89 65 71 52 <b>59</b>	1: 12 NT. 3 1 4	58 74 43 42 42 42 16 5.5 15 20 16 2.5 <b>TOTAL</b> 20 15	0.2 0.4 0.4 0.4 1.8 1.6 1.2 0.8 AVG., 1
4. 5. 11. 15. 15. 1. 2. 3. 4. 5. 15. 1. 2. 3. 3.	C. Phillips, Illinois J. Aniebonam, Maryland Evan Schwan, Penn State Garrett Sickels, Penn State LES FOR LOSS Tegray Scales, Indiana C. Phillips, Illinois J. Peppers, Michigan Marcus Oliver, Indiana Dawuane Smoot, Illinois Garrett Sickels, Penn State ES DEFENDED Rashard Fant, Indiana Blessuan Austin, Rutgers C. Stribling, Michigan Jourdan Lewis, Michigan	13 12 12 12 12	12 13 13 14 SOLO 20 19 11 13 12 8 G 13 11 13	AST. 7 2 10 5 6 9 PBB 11 1. 1.	9 7 7 4 4 8 9 6 5 7 1 5 2 5 9 1 7 7 4 4 8 3 1 1	1: 12: 11: 12: 13: 14: 2:	58 74 43 42 42 42 42 42 42 42 42 42 42 42 42 42	0.7 0.6 0.4 0.4 1.6 1.3 1.2 0.8 AVG./ 1
4. 5. 11. 15.  TACKI 1. 2. 3. 4. 5. 15.  PASSI 1. 2.	C. Phillips, Illinois J. Aniebonam, Maryland Evan Schwan, Penn State Garrett Sickels, Penn State LES FOR LOSS Tegray Scales, Indiana C. Phillips, Illinois J. Peppers, Michigan Marcus Oliver, Indiana Dawuane Smoot, Illinois Garrett Sickels, Penn State ES DEFENDED Rashard Fant, Indiana Blessuan Austin, Rutgers C. Stribling, Michigan	13 12 12 12 12	12 13 13 14 SOLO 20 19 11 13 12 8 G G 13	AST. 7 2 10 5 6 9 PBI 1 1. 1.	9 7 7 4 4 8 9 6 5 7 1 5 2 5 9 1 7 7 4 4 8 3 1 1	1: 12 NT. 3 1 4	58 74 43 42 42 42 16 5.5 15 20 16 2.5 <b>TOTAL</b> 20 15	0.7 0.7 0.6 0.4 0.4 AVG./ 1.8 1.6 1.3 1.2 0.8 AVG./ 1. 1. 1. 1.

NTEF	RCEPTIONS	G	NO.	YARDS	TD	LONG	AVG./
1.	Malik Hooker, Ohio State	13	7	181	3	48	0.
2.	Leo Musso, Wisconsin	14	5	16	0	16	0.
	Kieron Williams, Nebraska	13	5	44	1	23	0.
	Montre Hartage, Northwestern	13	5	70	0	66	0.
5.	D'Cota Dixon, Wisconsin	14	4	45	0	40	0.
	Markus Bailey, Purdue	12	4	44	0	39	0.
	Gareon Conley, Ohio State	13	4	0	0	0	0
	C. Stribling, Michigan	13	4	60	1	51	0
	M Lattimore, Ohio State	13	4	61	1	40	0
	Nathan Gerry, Nebraska	11	4	18	0	10	0
	Sojourn Shelton, Wisconsin	14	4	48	0	40	0
ORC	ED FUMBLES		G	NO.	AV	G./G	
1.	Marcus Oliver, Indiana		12	5		0.4	
2.	Stanley Green, Illinois		10	3		0.3	
	Tai'yon Devers, Minnesota		11	3		0.3	
	Tre Watson, Illinois	12		3	0.3		
	Tyquan Lewis, Ohio State		13	3		0.2	
	Brandon Snyder, Iowa		13	3		0.2	
	Torrence Brown, Penn State	1	14	3		0.2	
UMF	BLES RECOVERED		G	NO.	AV	G./G	
1.	Jonathan Crawford, Indiana		13	4		0.3	
2.	Gaelin Elmore, Minnesota		13	3		0.2	
3.	K.J. Gray, Rutgers		10	2		0.2	
	Antoine Winfield, Minnesota		10	2		0.2	
	Darnell Davis, Rutgers		12	2		0.2	
	Jalyn Holmes, Ohio State		13	2		0.2	
	Scott Ekpe, Minnesota		13	2		0.2	
	Steven Richardson, Minnesota		13	2		0.2	
	Brandon Snyder, Iowa		13	2		0.2	
	Julian Huff, Minnesota		13	2		0.2	
	C. Burkett, Maryland		13	2		0.2	
	Matt Nelson, Iowa		13	2		0.2	
	Marcus Allen, Penn State		14	2		0.1	
	Torrence Brown, Penn State		14	2		0.1	
	Kevin Givens, Penn State						



The Nittany Lions won their fourth Big Ten Championship and first since 2008 with a come-from-behind 38-31 win over Wisconsin in the Big Ten Championship Game at Lucas Oil Stadium in Indianapolis.

# () - national ranking

Scoring

<b>BIG TEN</b> TEAM STA	AT RANKINGS
TEAM OFFENSE	
Rushing Offense	7th, 171.9
Passing Offense	3rd, 260.7
Total Offense	2nd, 432.6
Passing Efficiency	1st, 156.6 (14)
Red Zone Offense	5th, 86.6

8th, 151.3
11th, 216.6
8th, 367.9
8th, 25.4
2nd, 2.9 (19)
2nd, 8.1 (7)
8th, 10

SPECIAL TEAMS	
Punting	3rd, 37.8
Punt Return Average	11th, 6.5
Kickoff Return Average	10th, 19.7
Kickoff Coverage	2nd, 41.0
Field Goal Percentage	T-1st, 91.7
Blocked Kicks	4th, 3 (23)
Turnover Margin	8th, +0.07



3rd, 37.6 (21)

## **BIG TEN CHAMPIONS**









2008

Since its inception in 1896, the pursuit and attainment of academic excellence has been a priority for every Big Ten member institution. But maintaining the conference's standard of competing at the highest level in athletics also endures as an important component of the Big Ten experience. Striking that balance between academics and athletics is integral to the Big Ten's identity. Recognized as one of intercollegiate sports' most successful undertakings, the Big Ten strives for success from its students not only on the field and in the

## classroom, but around the world as well. PREMIER ACADEMIC INSTITUTIONS

- The Big Ten Academic Alliance is an academic consortium of all 14 Big Ten universities, which is widely considered to be the model for effective and voluntary collaboration among top research universities.
- Every Big Ten Academic Alliance institution ranks among the top 78 universities in the nation according to the 2014 Academic Ranking of World Universities, including six in the top 25.
- The Big Ten leads all conferences with more than 1,700 Academic All- Americans, including 47 honorees during the 2016-17 academic year.
- Big Ten Academic Alliance schools annually conduct \$10 billion in funded research, \$5 billion more than any other conference.

### A HISTORY OF ATHLETIC SUCCESS

- Big Ten schools have won at least seven national championships in seven of the last nine academic years and at least five in each of the last 20 years.
- In the last four full academic years, current Big Ten institutions have claimed 28 team national championships in 15 different sports.
- Over the last 11 full academic years, current Big Ten institutions have won 82 team national titles in 23 different sports.

### **BROAD-BASED PROGRAMMING**

- The Big Ten will administer over \$200 million in direct financial support to more than 9,500 students competing in intercollegiate athletics for more than 11,000 participation opportunities on 350 teams in 42 different sports.
- The Big Ten sponsors 28 official conference sports, 14 for men and 14 for women, including the addition of men's ice hockey and men's and women's lacrosse the last three years.
- The Big Ten leads the nation in total students competing in intercollegiate athletics and participation opportunities, and sponsors more official sports than all conferences except the Ivy League.
- Almost 1,400 Big Ten competitors have participated in the Olympics, winning more than 600 medals, including nearly 300 gold. In the 2016 Olympic Games, 159 representatives from Big Ten institutions including current or former students and coaches were members to Olympic teams. Big Ten Olympians collected 47 medals in Rio.

## **LEADERS IN INNOVATION**

- Took part in the nation's first bowl game, winning the 1902 Rose Bowl Game, and signed an exclusive contract with the Tournament of Roses in 1946, making it the first bowl with permanent conference affiliations.
- Formed the Big Ten Advisory Commission in 1972, enlisting former students that competed in conference athletics to serve as liaisons to the NCAA's Diversity and Inclusion Department, the Big Ten Student- Athlete Advisory Commission and other organizations.
- Became the first conference to voluntarily adopt male and female participation goals after launching its Gender Equity Action Plan in 1992.
- Implemented the first collegiate football system of instant replay in 2004, which the NCAA approved for use among all conferences in 2006.
- Launched the Big Ten Network (BTN) in 2007, the first national conference-owned television network.
- Began partnering with the Ivy League to study the effects of head injuries in sports in 2012.
- Accepted Johns Hopkins University as the conference's first sport affiliate members in men's and women's lacrosse in 2013 and 2015, respectively.

### **EXTENSIVE TELEVISION EXPOSURE**

- Through the Big Ten's current media agreements with BTN, ABC/ ESPN, CBS and FOX, nearly 1,400 Big Ten events are produced and distributed nationally and globally on an annual basis.
- BTN is in more than 60 million homes across the United States and Canada. BTN2Go is BTN's digital extension, delivering live and on- demand programming to computers, smartphones and tablets. BTN Plus within BTN2Go streams hundreds of additional events each season.

### COMMUNITY INVOLVEMENT

- For more than 25 years, through the Big Ten's SCORE (Success Comes Out of Reading Everyday) program, the conference has partnered with Chicago elementary schools to improve reading performance.
- Surrounding the Big Ten Football Championship Game and Basketball Tournaments, the conference has held numerous community initiatives, such as the Big Ten Career Expo, SaturDAY of Service and Youth Football Clinics. In addition, the Big Ten has hosted a downtown 5K, collaborated with a local breast cancer awareness group and provided unique event experiences for military veterans.

EAST DIVISION



Big Ten Headquarters & Conference Center 5440 Park Place; Rosemont, III. 60018 Telephone: 847-696-1010 www.bigten.org

Commissioner Deputy Commissioner, CFO/C00	James E. Delany
· '	
D	Brad Traviolia
Deputy Commissioner, Public Affairs	Diane Dietz
Senior Associate Commissioner, Television Administrati	on Mark D. Rudner
Associate Commissioner, Finance	Julie Suderman
Associate Commissioner, Football Operations	Scott Chipman
Associate Commissioner, Men's Basketball	Rick Boyages
Associate Commissioner, Policy	Chad Hawley
Associate Commissioner, Sports Administration	Wendy Fallen
Associate Commissioner, Technology	Mike McComiskey
Assistant Commissioner, Branding	Robin Jentes
Assistant Commissioner, Communications	Jason Yellin
Assistant Commissioner, Compliance	Gil Grimes
Director, Building Services	Brenda Hilton
Director, Communications	Adam Augustine
Director, Communications	Brett McWethy
Director, Human Resources	Kimberly Smith
Director, Information Technology	Brandon Winbush
Director, Video Services	Tony Buyniski
Associate Director, Communications	Chris Masters
Associate Director, Football/Basketball Operations	Davon Robb
Associate Director, Sports Administration	Natalie Lutz
Assistant Director, Accounting	Satvik Patel
Assistant Director, Basketball/Football Operations	Marc VandeWettering
Assistant Director, Branding	Chris Althoff
Assistant Director, Branding	Doron Tamari
Assistant Director, Communications	Bryson Jones
Assistant Director, Compliance	Jennifer Dominguez
Assistant Director, Policy	Fred Krauss
Assistant Director, Sports Administration	Ella Forrest
Assistant Director, Sports Administration	Jasmine Green
Assistant Director, Video Services	Matt Braunscheidel
Production Coordinator / Building Manager	W. T. Robinson
Executive Assistant to the Commissioner	Barbara Greenbaum
Executive Assistant to the commissioner	
Administrative Assistant	Sandra Morgan Linda Arnold
Administrative Assistant	Sue Immekus
Administrative Assistant	Janelle McDaniel
Administrative Assistant	Mary Jo O'Donohue
Administrative Assistant	Madeline Russell
Bob Hammel Communications Intern	Megan Rowley
C. D. Henry Intern	Marcy Silva
Video Intern	Joseph Hamata

New York City Office 900 Third Ave., 36th Floor; New York, N.Y. 10022 Telephone: 212-243-3290

### Big Ten Staff - New York Assistant Commissioner, MBB/WBB Operations Jessica Palermo Assistant Commissioner, Public Affairs Kerry Kenny Administrative Assistant Alec Fisher

WEST DIVISION

























### LAND GRANT TROPHY

The Land Grant Trophy, established in 1993, is awarded to the winner of the Penn State-Michigan State game. It honors the universities as the nation's two pioneer land-grant schools. Each was founded in 1855: Michigan State on February 12 and Penn State on February 22. The schools were the prototypes after which the land-grant system was patterned.

The trophy features images of the schools' landmark buildings - Penn State's Old Main and Michigan State's Beaumont Tower - and replicas of the Nittany Lion and the Spartan, the schools' mascots.

1993	Penn State, 38-37
1994	Penn State, 59-31
1995	Penn State, 24-20
1996	Penn State, 32-29
1997	Michigan State, 49-14
1998	Penn State, 51-28
1999	Michigan State, 35-28
2000	Penn State, 42-23
2001	Penn State, 42-37
2002	Penn State, 61-7
2003	Michigan State, 41-10
2004	Penn State, 37-13
2005	Penn State, 31-22
2006	Penn State, 17-13
2007	Michigan State, 35-31
2008	Penn State, 49-18
2009	Penn State, 42-14
2010	Michigan State, 28-22
2014	Michigan State, 34-10
2015	Michigan State, 55-16
2016	Penn State, 45-12

### **GOVERNOR'S VICTORY BELL**

Commissioned in 1993 by Pennsylvania Governor Robert Casey and Minnesota Governor Arne Carlson, the Governor's Victory Bell is presented to the winner of the Penn State-Minnesota contest.

Acting Governor Mark Singel of Pennsylvania and Carlson of Minnesota established the Governor's Victory Bell on Sept. 4, 1993, the date of the first Minnesota-Penn State game.

The trophy features a brass bell bearing the medallion of the Big Ten Conference, the state seals of Minnesota and Pennsylvania and the athletic logos of each institution.

993 Penn State, 38-20	1993	
994 Penn State, 56-3	1994	
997 Penn State, 16-15	1997	
998 Penn State, 27-17	1998	
999 Minnesota, 24-23	1999	
000 Minnesota, 25-16	2000	
003 Minnesota, 20-14	2003	
Minnesota, 16-7	2004	
005 Penn State, 44-14	2005	
DO6 Penn State, 28-27 (OT)	2006	
009 Penn State, 20-0	2009	
D10 Penn State, 33-21	2010	
013 Minnesota, 24-10	2013	
D16 Penn State, 29-26 (OT)	2016	





Land Grant Trophy Governor's Victory Bell

### BROWN, KWALICK BIG TEN TROPHIES

The BigTen initiated the presentation of 18 trophies following the 2011 season and honors some of its all-time premier football student-athletes with the newly named awards, including Penn State's Courtney Brown and Ted Kwalick.

The Big Ten awards the Smith-Brown Defensive Lineman of the Year, recognizing the Nittany Lions' Brown and Michigan State's Bubba Smith. Brown was a consensus first-team All-American in 1999, breaking school records in career tackles for loss (70), career sacks (33) and season TFL (29). The 1999 Big Ten Defensive Player of the Year, Brown was a three-time all-conference selection. Brown was the first overall pick in the 2000 National Football League Draft by the Cleveland Browns.

The conference also presents the Kwalick-Clark Tight End of the Year, honoring Penn State's Kwalick and Iowa's Dallas Clark. Kwalick was a first-team All-American in 1967 and '68 and finished fourth in balloting for the 1968 Heisman Trophy. A first-round draft choice by the San Francisco 49ers and a three-time All-Pro, Kwalick was inducted into the National Football Foundation College Football Hall of Fame in 1989.



Courtney Brown (from left), Devon Still and Ted Kwalick at the 2011 Big Ten Awards Gala.

## **BIG TEN CHAMPIONSHIP GAME**



Lucas Oil Stadium, in downtown Indianapolis, Ind., is the site of the Big Ten Conference Championship game from 2011-21.

The winners of the East and West divisions will play in the Big Ten Conference Championship game in primetime on Saturday, December 2, at Lucas Oil Stadium in Indianapolis. FOX Sports is the official television partner of the Big Ten Championship game. Kickoff time is 8 p.m. for the contest.

Lucas Oil Stadium will be the site for the 2011-21 Big Ten Championship games.

The winner of the Big Ten Championship game will play in either the Rose Bowl game or the College Football Playoff.

The winning team in the Big Ten Football Championship game will receive the Stagg Championship Trophy. The trophy pays homage to Amos Alonzo Stagg, who won 199 games at the University of Chicago when the Maroons were Big Ten members.

### Big Ten Championship Game Dates

December 2, 2017 December 1, 2018 December 7, 2019



# **BIG TEN CONFERENCE**

# **BIG TEN STANDINGS SINCE 1993**

1993		Big	Ter	1				
Ohio State	6	1	1	.813	10	1	1	.875
Wisconsin	6	1	1	.813	10	1	1	.875
Penn State	6	2	0	.750	10	2	0	.833
Indiana	5	3	0	.625	8	4	0	.667
Michigan	5	3	0	.625	8	4	0	.667
Illinois	5	3	0	.625	5	6	0	.455
Michigan St.	4	4	0	.500	6	6	0	.500
lowa	3	5	0	.375	6	6	0	.500
Minnesota	3	5	0	.375	4	7	0	.364
Northwestern	0	8	0	.000	2	9	0	.182
Purdue	0	8	0	.000	1	10	0	.091

1994		Big	Ter	1	<b>Overall</b>			
Penn State	8	0	0	1.000	12	0	0	1.000
Ohio State	6	2	0	.750	9	4	0	.692
Michigan	5	3	0	.625	8	4	0	.667
Wisconsin	4	3	1	.563	7	4	1	.625
Illinois	4	4	0	.500	7	5	0	.583
Michigan St.	4	4	0	.500	5	6	0	.455
lowa	3	4	1	.438	5	5	1	.500
Indiana	3	5	0	.375	6	5	0	.545
Purdue	2	4	2	.375	4	5	2	.455
Northwestern	2	6	0	.250	3	7	1	.318
Minnesota	1	7	0	.125	3	8	0	.273

1995	995 Big Ten			n	<b>Overall</b>			
Northwestern	8	0	0	1.000	10	2	0	.833
Ohio State	7	1	0	.875	11	2	0	.846
Michigan	5	3	0	.625	9	4	0	.692
Penn State	5	3	0	.625	9	3	0	.750
Michigan St.	4	3	1	.563	6	5	1	.542
lowa	4	4	0	.500	8	4	0	.667
Illinois	3	4	1	.438	5	5	1	.500
Wisconsin	3	4	1	.438	4	5	2	.455
Purdue	2	5	1	.313	4	6	1	.409
Minnesota	1	7	0	.125	3	8	0	.273
Indiana	0	8	0	.000	2	9	0	.182

1996		Big	Ten	C	Overall			
Ohio State	7	1	.875	11	1	.917		
Northwestern	7	1	.875	9	3	.750		
Penn State	6	2	.750	11	2	.846		
lowa	6	2	.750	9	3	.750		
Michigan	5	3	.625	8	4	.667		
Michigan State	5	3	.625	6	6	.500		
Wisconsin	3	5	.375	8	5	.615		
Purdue	2	6	.250	3	8	.273		
Minnesota	1	7	.125	4	7	.364		
Indiana	1	7	.125	3	8	.273		
Illinois	1	7	.125	2	9	.182		

1997		Big Ten			Overall				
Michigan	8	0	1.000	12	0	1.000			
Ohio State	6	2	.750	10	3	.769			
Penn State	6	2	.750	9	3	.750			
Purdue	6	2	.750	9	3	.750			
Wisconsin	5	3	.625	8	5	.615			
lowa	4	4	.500	7	5	.583			
Michigan State	4	4	.500	7	5	.583			
Northwestern	3	5	.375	5	7	.416			
Minnesota	1	7	.125	3	9	.250			
Indiana	1	7	.125	2	9	.250			
Illinois	0	8	.000	0	11	.000			

1998		Big 1	Ten 💮	Overall			
Ohio State	7	1	.875	11	1	.917	
Wisconsin	7	1	.875	11	1	.917	
Michigan	7	1	.875	10	3	.769	
Purdue	6	2	.750	9	4	.692	
Penn State	5	3	.625	9	3	.750	
Michigan State	4	4	.500	6	6	.500	
Minnesota	2	6	.250	5	6	.455	
Indiana	2	6	.250	4	7	.364	
Illinois	2	6	.250	3	8	.273	
lowa	2	6	.250	3	8	.273	
Northwestern	0	8	.000	3	9	.250	

1999		Big '	Ten	(	Over	all
Wisconsin	7	1	.875	10	2	.833
Michigan	6	2	.750	10	2	.833
Michigan State	6	2	.750	10	2	.833
Minnesota	5	3	.625	8	4	.667
Penn State	5	3	.626	10	3	.769
Illinois	4	4	.500	8	4	.667
Purdue	4	4	.500	7	5	.583
Ohio State	3	5	.375	6	6	.500
Indiana	3	5	.375	4	7	.363
Northwestern	1	7	.125	3	8	.273
lowa	0	8	.000	1	10	.090

2000		Big '	Ten	C	Overall			
Purdue	6	2	.750	8	4	.667		
Michigan	6	2	.750	9	3	.750		
Northwestern	6	2	.750	8	4	.667		
Ohio State	5	3	.625	8	4	.667		
Minnesota	4	4	.500	6	6	.500		
Penn State	4	4	.500	5	7	.471		
Wisconsin	4	4	.500	9	4	.692		
lowa	3	5	.375	3	9	.250		
Illinois	2	6	.250	5	6	.455		
Indiana	2	6	.250	3	8	.273		
Michigan State	2	6	.250	5	6	.455		

2001	Big Ten			<b>Overall</b>			
Illinois	7	1	.875	10	2	.833	
Michigan	6	2	.750	8	4	.667	
Ohio State	5	3	.625	7	5	.583	
lowa	4	4	.500	7	5	.583	
Purdue	4	4	.500	6	6	.500	
Penn State	4	4	.500	5	6	.455	
Indiana	4	4	.500	5	6	.455	
Michigan State	3	5	.375	7	5	.583	
Wisconsin	3	5	.375	5	7	.417	
Northwestern	2	6	.250	4	7	.364	
Minnesota	2	6	.250	4	7	.364	

2002		Big	Ten	(	)ver	all	_
Ohio State	8	0	1.000	14	0	1.000	
lowa	8	0	1.000	11	2	.846	
Michigan	6	2	.750	10	3	.769	
Penn State	5	3	.625	9	4	.692	
Purdue	4	4	.500	7	6	.538	
Illinois	4	4	.500	5	7	.417	
Minnesota	3	5	.375	8	5	.615	
Wisconsin	2	6	.250	8	6	.571	
Michigan State	2	6	.250	4	8	.333	
Indiana	1	7	.125	3	9	.250	
Northwestern	1	7	.125	3	9	.250	

2003		Big '	Ten	Overall			
Michigan	7	1	.875	10	3	.769	
Ohio State	6	2	.750	11	2	.846	
Purdue	6	2	.750	9	4	.692	
lowa	5	3	.625	10	3	.769	
Michigan State	5	3	.625	8	5	.615	
Minnesota	5	3	.625	10	3	.769	
Northwestern	4	4	.500	6	7	.462	
Wisconsin	4	4	.500	7	6	.538	
Penn State	1	7	.125	3	9	.250	
Indiana	1	7	.125	2	10	.167	
Illinois	0	8	.000	1	11	.083	

2004	Big Ten			0verall			
lowa	7	1	.875	10	2	.833	
Michigan	7	1	.875	9	3	.750	
Wisconsin	6	2	.750	9	3	.750	
Northwestern	5	3	.625	6	6	.500	
Ohio State	4	4	.500	8	4	.667	
Purdue	4	4	.500	7	5	.583	
Michigan State	4	4	.500	5	7	.417	
Minnesota	3	5	.375	7	5	.583	
Penn State	2	6	.250	4	7	.364	
Illinois	1	7	.125	3	8	.273	
Indiana	1	7	.125	3	8	.273	

2005	Big Ten			Overall		
Penn State	7	1	.875	11	1	.917
Ohio State	7	1	.875	10	2	.833
Wisconsin	5	3	.625	10	3	.769
lowa	5	3	.625	7	5	.583
Michigan	5	3	.625	7	5	.583
Northwestern	5	3	.625	7	5	.583
Minnesota	4	4	.500	7	5	.583
Purdue	3	5	.375	5	6	.455
Michigan State	2	6	.250	5	6	.455
Indiana	1	7	.125	4	7	.364
Illinois	0	8	.000	2	9	.182

2006		Big	Ten	(	Overall			
Ohio State	8	0	1.000	12	1	.923		
Wisconsin	7	1	.875	12	1	.923		
Michigan	7	1	.875	11	2	.846		
Penn State	5	3	.625	9	4	.692		
Purdue	5	3	.625	8	6	.571		
Minnesota	3	5	.375	6	7	.462		
Indiana	3	5	.375	5	7	.417		
lowa	2	6	.250	6	7	.462		
Northwestern	2	6	.250	4	8	.333		
Michigan State	1	7	.125	4	8	.333		
Illinois	1	7	.125	2	10	.167		

2007		Big Ten			Overall		
Ohio State	7	1	.875	11	2	.846	
Illinois	6	2	.750	9	4	.692	
Michigan	6	2	.750	9	4	.692	
Wisconsin	5	3	.625	9	4	.692	
Penn State	4	4	.500	9	4	.692	
lowa	4	4	.500	6	6	.500	
Indiana	3	5	.375	7	6	.538	
Michigan State	3	5	.375	7	6	.538	
Purdue	3	5	.375	8	5	.615	
Northwestern	3	5	.375	6	6	.500	
Minnesota	0	8	.000	1	11	.083	

2008		Big '	Гen	Overall 0		
Penn State	7	1	.875	11	2	.846
Ohio State	7	1	.875	10	3	.769
Michigan State	6	2	.750	9	4	.692
lowa	5	3	.625	9	4	.692
Northwestern	5	3	.625	9	4	.692
Minnesota	3	5	.375	7	6	.538
Wisconsin	3	5	.375	7	6	.538
Illinois	3	5	.375	5	7	.417
Purdue	2	6	.250	4	8	.333
Michigan	2	6	.250	3	9	.250
Indiana	1	7	.125	3	9	.250

			_					
2009		Big '	len	(	0verall			
Ohio State	7	1	.875	11	2	.846		
lowa	6	2	.750	11	2	.846		
Penn State	6	2	.750	11	2	.846		
Wisconsin	5	3	.625	10	3	.769		
Northwestern	5	3	.625	8	5	.615		
Michigan State	4	4	.500	6	7	.462		
Purdue	4	4	.500	5	7	.417		
Minnesota	3	5	.375	6	7	.462		
Illinois	2	6	.250	3	9	.250		
Michigan	1	7	.125	5	7	.417		
Indiana	1	7	.125	4	8	.333		

2010		Big 1	Геп	Overall			
Ohio State	7	1	.875	12	1	.923	
Michigan State	7	1	.875	11	2	.846	
Wisconsin	7	1	.875	11	2	.846	
lowa	4	4	.500	8	5	.615	
Penn State	4	4	.500	7	6	.538	
Illinois	4	4	.500	7	6	.538	
Michigan	3	5	.375	7	6	.538	
Northwestern	3	5	.375	7	6	.538	
Purdue	2	6	.250	4	8	.333	
Minnesota	2	6	.250	3	9	.250	
Indiana	1	7	.125	5	7	.417	

2011		Big Ten			0verall		
Leaders Division							
Wisconsin	6	2	.750	11	3	.786	
Penn State	6	2	.750	9	4	.692	
Purdue	4	4	.500	7	6	.538	
Ohio State	3	5	.375	6	7	.462	
Illinois	2	6	.250	7	6	.538	
Indiana	0	8	.000	1	11	.083	
Legends Division							
Michigan State	7	1	.875	11	3	.786	
Michigan	6	2	.750	11	2	.846	
Nebraska	5	3	.625	9	4	.692	
lowa	4	4	.500	7	6	.538	
Northwestern	3	5	.375	6	7	.462	
Minnesota	2	6	.250	3	9	.250	

2012		Big	Ten	0verall		
Leaders Division						
Ohio State	8	0	1.000	12	0	1.000
Penn State	6	2	.750	8	4	.667
Wisconsin	4	4	.500	8	6	.571
Purdue	3	5	.375	6	7	.462
Indiana	2	6	.250	4	8	.333
Illinois	0	8	.000	2	10	.167
Legends Division						
Nebraska	7	1	.875	10	4	.714
Michigan	6	2	.750	8	5	.615
Northwestern	5	3	.625	10	3	.769
Michigan State	3	5	.375	7	6	.538
Minnesota	2	6	.250	6	7	.462
lowa	2	6	.250	4	8	.333


2013		Big	Ten	(	Overall			
Leaders Division		_						
Ohio State	8	0	1.000	12	2	.857		
Wisconsin	6	2	.750	9	4	.692		
Penn State	4	4	.500	7	5	.583		
Indiana	3	5	.375	5	7	.417		
Illinois	1	7	.125	4	8	.333		
Purdue	0	8	.000	1	11	.083		
Legends Division								
Michigan State	8	0	1.000	13	1	.929		
Nebraska	5	3	.625	9	4	.692		
lowa	5	3	.625	8	5	.615		
Minnesota	4	4	.500	8	5	.615		
Michigan	3	5	.375	7	6	.538		
Northwestern	1	7	.125	5	7	.417		

2014		Big	Ten	0	Overall			
East Division								
Ohio State	8	0	1.000	14	1	.933		
Michigan State	7	1	.875	11	2	.846		
Maryland	4	4	.500	7	6	.538		
Rutgers	3	5	.375	8	5	.615		
Michigan	3	5	.375	5	7	.417		
Penn State	2	6	.250	7	6	.438		
Indiana	1	7	.125	4	8	.333		
West Division								
Wisconsin	7	1	.875	11	3	.786		
Nebraska	5	3	.625	9	4	.692		
Minnesota	5	3	.625	8	5	.615		
lowa	4	4	.500	7	6	.538		
Illinois	3	5	.375	6	7	.462		
Northwestern	3	5	.375	5	7	.417		
Purdue	1	7	.125	3	9	.250		

2015		Big Ten			Overall		
East Division							
Michigan State	7	1	.875	12	2	.857	
Ohio State	7	1	.875	12	1	.923	
Michigan	6	2	.750	10	3	.769	
Penn State	4	4	.500	7	6	.538	
Indiana	1	7	.250	6	7	.462	
Rutgers	1	7	.250	4	8	.333	
Maryland	1	7	.250	3	9	.250	
West Division							
lowa	6	0	1.000	12	2	.857	
Northwestern	6	2	.750	10	3	.769	
Wisconsin	6	2	.750	10	3	.769	
Nebraska	3	5	.375	6	7	.462	
Minnesota	2	6	.250	6	7	.462	
Illinois	2	6	.250	5	7	.417	
Purdue	1	7	.125	2	10	.167	

2016		Big Ten			Overall		
East Division							
Penn State	8	1	.889	11	3	.786	
Ohio State	8	1	.889	11	2	.846	
Michigan	7	2	.778	10	3	.769	
Indiana	4	5	.444	6	7	.462	
Maryland	3	6	.333	6	7	.462	
Michigan State	1	8	.111	3	9	.250	
Rutgers	0	9	.000	2	10	.167	
West Division							
Wisconsin	7	2	.778	11	3	.786	
lowa	6	3	.667	8	5	.615	
Nebraska	6	3	.667	9	4	.692	
Minnesota	5	4	.556	9	4	.692	
Northwestern	5	4	.556	7	6	.538	
Illinois	2	7	.222	3	9	.250	
Purdue	2	7	.222	3	9	.250	

NITTANY LIONS HISTORY & RECORDS



Season:

Career:

# **RUSHING RECORDS**

	RUS	HING YARDAGE			
Game:	327	Larry Johnson at Indiana	2002		
By a senior:	327	Larry Johnson at Indiana	2002		
By a junior:	256	Curt Warner at Syracuse	1981		
By a sophomore:	241	Curtis Enis vs. USC	1996		
By a freshman:	208	Shelly Hammonds at Boston C	oll. 1990		
By a true fresh.:	206	Eric McCoo vs. Michigan St.	1998		
Half:	279 Larry Johnson vs. Michigan St.				
		(19 carries, 1st half)			
Season:	2087	Larry Johnson	2002		
By a senior:	2087	Larry Johnson	2002		
By a junior:	1539	Ki-Jana Carter	1994		
By a sophomore:	1496	Saquon Barkley	2016		
By a freshman:	1076	Saquon Barkley	2015		
Career:	3932	Evan Royster	2007-10		
	RUSH	ING ATTEMPTS			
Game:	41	John Cappelletti vs. NC State	1973		

John Cappelletti

Evan Royster

286

	RUS	HING AVERAGE	
Game:	44.0	Blair Thomas vs. Syracuse	1986
Season:	8.4	Blair Thomas	1986
Career:	7.2	Ki-Jana Carter	1992-94
10	O-YAF	RD RUSHING GAMES	
Season:	9	Ki-Jana Carter	1994
Career:	18	Curt Warner	1979-82
Consecutive Games:	8	Curtis Enis	1997
20	O-YAI	RD RUSHING GAMES	
Season:	4	Larry Johnson	2002
Career:	4	Larry Johnson	1999-2002
Consecutive Games:	3	John Cappelletti	1973

	RUSHI	NG TOUCHDOWNS	
Game:	6	Harry Robb vs. Gettysburg	1917
Half:	4	Leroy Thompson vs. Rutgers	1990
		Ki-Jana Carter vs. Michigan St.	1994
		Larry Johnson vs. Michigan St	. 2002
Season:	26	Lydell Mitchell	1971
By a senior:	26	Lydell Mitchell	1971
By a junior:	23	Ki-Jana Carter	1994
By a sophomore:	18	Saquon Barkley	2016
By a freshman:	7	D.J. Dozier	1983
		Saquon Barkley	2015
Career:	38	Lydell Mitchell	1969-71

## CAREER RUSHING YARDAGE [1,000-YARD RUSHERS]

1973

2007-10

	Yards	Att.	TD	Player	Years
1.	3932	686	29	Evan Royster	2007-10
2.	3398	649	24	Curt Warner	1979-82
3.	3320	654	25	Tony Hunt	2003-06
4.	3301	606	21	<b>Blair Thomas</b>	1985-87, 89
5.	3256	565	36	Curtis Enis	1995-97
6.	3227	624	25	D.J. Dozier	1983-86
7.	2953	460	26	Larry Johnson	1999-2002
8.	2934	501	38	Lydell Mitchell	1969-71
9.	2829	395	34	Ki-Jana Carter	1992-94
10.	2818	633	26	Matt Suhey	1976-79
11.	2639	519	29	John Cappelletti	1972-73
12.	2572	454	25	Saquon Barkley	2015-pres.
13.	2518	497	18	Eric McCoo	1998-2001
14.	2380	382	23	Lenny Moore	1953-55
15.	2236	454	30	Charlie Pittman	1967-69
16.	2108	456	21	Zach Zwinak	2011-14
17.	2072	448	20	Booker Moore	1977-80
18.	2042	399	14	Jon Williams	1980-83
19.	2002	380	24	Franco Harris	1969-71
20.	1756	363	29	Richie Anderson	1989-92
21.	1694	305	14	Mike Archie	1992-95
22.	1678	321	9	Silas Redd	2010-11
23.	1657	323	12	Rodney Kinlaw	2004-07
	1657	355	14	Bill Belton	2011-14
25.	1637	369	20	Michael Robinson	2002-05
26.	1496	372	15	Fran Rogel	1947-49
27.	1485	264	12	Roger Kochman	1959-62
28.	1480	242	14	Bob Campbell	1966-68
29.	1422	296	11	Tom Donchez	1971-74
30.	1362	313	11	Steve Geise	1975-77
31.	1351	285	14	Stephfon Green	2008-11
32.	1321	260	11	Gary Brown	1987-90
33.	1318	207	5	Akeel Lynch	2013-15
34.	1246	265	11	Steve Smith	1983-86
35.	1215	334	12	Leroy Thompson	1987-90
36.	1166	241	19	Aaron Harris	1996-99
37.	1156	215	5	Stephen Pitts	1992-95
38.	1130	276	12	Mike Guman	1976-79
39.	1103	245	8	Tony Mumford	1981-84
40.	1098	223	5	Tim Manoa	1983-86
41.	1095	222	3	Bob Torrey	1976-78
42.	1060	228	10	Duane Taylor	1973-77
43.	1058	257	14	Woody Petchel	1973-75

## **CAREER LEADERS**



3932 yards



3398 yards



Tony Hunt 3320 yards

## SEASON RUSHING YARDAGE [1,000-YARD RUSHERS]

	Yards	Att.	TD	Player	Year
1.	2087	271	20	Larry Johnson	2002
2.	1567	254	26	Lydell Mitchell	1971
3.	1539	198	23	Ki-Jana Carter	1994
4.	1522	286	17	John Cappelletti	1973
5.	1496	272	18	Saquon Barkley	2016
6.	1414	268	11	Blair Thomas	1987
7.	1386	277	11	Tony Hunt	2006
8.	1363	228	19	Curtis Enis	1997
9.	1341	264	5	Blair Thomas	1989
10.	1329	243	10	Rodney Kinlaw	2007
11.	1241	244	7	Silas Redd	2011
12.	1236	191	12	Evan Royster	2008
13.	1210	224	13	Curtis Enis	1996
14.	1169	205	6	Evan Royster	2009
15.	1117	233	12	John Cappelletti	1972
16.	1082	136	11	Lenny Moore	1954
17.	1076	182	7	Saquon Barkley	2015
18.	1047	174	6	Tony Hunt	2005
19.	1044	171	8	Curt Warner	1981
20.	1041	198	8	Curt Warner	1982
21.	1026	155	7	Ki-Jana Carter	1993
22.	1014	208	6	Evan Royster	2010
23.	1002	174	7	D.J. Dozier	1983
24.	1000	203	6	Zach Zwinak	2012

## **SEASON LEADERS**

Season	Player	Yards	Att.	Avg.	TD
1946	Elwood Petchel	373	71	5.0	7
1947	Fran Rogel	499	110	4.6	7
1948	Fran Rogel	602	152	4.0	5
1949	Fran Rogel	395	110	3.6	3
1950	Tony Orsini	563	146	3.9	5
1951	Ted Shattuck Bob Pollard	579 341	135 110	4.3 3.1	4 2
1952 1953	Lenny Moore	601	108	5.6	7
1954	Lenny Moore	1082	136	8.0	11
1955	Lenny Moore	697	138	5.1	5
1956	Billy Kane	544	105	5.0	7
1957	Dave Kasperian	469	122	3.8	7
1958	Dave Kasperian	381	98	3.9	5
1959	Richie Lucas	325	99	3.3	6
1960	Jim Kerr	389	93	4.2	6
1961	Roger Kochman Roger Kochman	666 652	129	5.2 5.4	6 4
1962 1963	Gary Klingensmith	450	120 102	5.4 4.4	3
1964	Tom Urbanik	625	134	4.4	8
1965	Dave McNaughton	884	193	4.6	7
1966	Bob Campbell	482	79	6.1	5
1967	Charlie Pittman	580	119	4.9	6
1968	Charlie Pittman	950	186	5.1	14
1969	Charlie Pittman	706	149	4.7	10
1970	Lydell Mitchell	751	134	5.6	6
1971	Lydell Mitchell	1567	254	6.2	26
1972	John Cappelletti	1117	233	4.8 5.3	12 17
1973 1974	John Cappelletti Tom Donchez	1522 880	286 195	5.5 4.5	17 7
1974	Woody Petchel	621	148	4.3	5
1976	Steve Geise	560	116	4.8	3
1977	Matt Suhey	638	139	4.6	8
1978	Matt Suhey	720	184	3.9	7
1979	Matt Suhey	973	185	5.3	6
1980	Curt Warner	922	196	4.7	6
1981	Curt Warner	1044	171	6.1	8
1982	Curt Warner D.J. Dozier	1041 1002	198	5.3	8 7
1983 1984	D.J. Dozier	691	174 125	5.8 5.5	4
1985	D.J. Dozier	723	154	4.7	4
1986	D.J. Dozier	811	171	4.7	10
1987	<b>Blair Thomas</b>	1414	268	5.3	11
1988	Gary Brown	689	136	5.1	6
1989	BlairThomas	1341	264	5.1	5
1990	Leroy Thompson	573	152	3.8	8
1991	Richie Anderson	779	152	5.1	10
1992 1993	Richie Anderson Ki-Jana Carter	900 1026	195 155	4.6 6.6	18 7
1993	Ki-Jana Carter	1539	198	7.8	23
1995	Curtis Enis	683	113	6.0	4
1996	Curtis Enis	1210	224	5.4	13
1997	Curtis Enis	1363	228	6.0	19
1998	Eric McCoo	822	127	6.5	3
1999	Eric McCoo	739	148	5.0	4
2000	Eric McCoo	692	140	4.9	5
2001	Larry Johnson	337	71 271	4.7	2
2002 2003	Larry Johnson Austin Scott	2087 436	271 100	7.7 4.4	20 5
2003	Tony Hunt	777	169	4.6	7
2005	Tony Hunt	1047	174	6.0	6
2006	Tony Hunt	1386	277	5.0	11
2007	Rodney Kinlaw	1329	243	5.5	10
2008	Evan Royster	1236	191	6.5	12
2009	Evan Royster	1169	205	5.7	6
2010	Evan Royster	1014	208	4.9	6
2011	Silas Redd	1241	244	5.1	7
2012 2013	Zach Zwinak Zach Zwinak	1000 989	203 210	4.9 4.7	6 12
2013	Akeel Lynch	989 678	210 147	4.7 4.6	12 4
2015	Saguon Barkley	1076	182	5.9	7
2016	Saquon Barkley	1496	272	5.5	18

## GAME RUSHING YARDAGE [200-YARD RUSHERS]


	Yards	Att.	TD	Player/Game	Year
1.	327	28	4	Larry Johnson at Indiana	2002
2.	279	31	1	Larry Johnson vs. Illinois	2002
	279	19	4	Larry Johnson vs. Michigan State	2002
4.	257	23	2	Larry Johnson vs. Northwestern	2002
5.	256	26	1	Curt Warner at Syracuse	1981
6.	250		_	Shorty Miller vs. Carnegie Tech	1913
7.	243	14	2	Bob Pollard at Rutgers	1951
8.	241	27	3	Curtis Enis vs. USC	1996
9.	239	24	2	Bob Campbell vs. Syracuse	1968
10.	238	28	0	Curt Warner at Nebraska	1981
11.	227	27	5	Ki-Jana Carter vs. Michigan State	1994
12.	225	23	2	Matt Suhey vs. Army	1979
13.	220	41	3	John Cappelletti vs. NC State	1973
14.	214	35	1	Blair Thomas vs. Notre Dame	1987
15.	211	29	2	Lydell Mitchell at Iowa	1971
	211	23	1	Curtis Enis vs. Ohio State	1997
	211	22	0	Eric McCoo vs. Ohio State	1999
18.	210	20	3	Ki-Jana Carter at Minnesota	1994
19.	209	24	5	Lydell Mitchell vs. Maryland	1971
20.	208	24	2	Shelly Hammonds at Boston College	1990
21.	207	18	2	Saquon Barkley at Purdue	2016
22.	206	28	1	Eric McCoo vs. Michigan State	1998
23.	204	25	4	John Cappelletti vs. Ohio	1973
24.	202	37	0	John Cappelletti at Maryland	1973
	202	31	1	Saquon Barkley vs. Maryland	2016
26.	201	36	1	Bill Belton vs. Illinois	2013

## CAREER RUSHING TOUCHDOWNS

1.	38	Lydell Mitchell	1969-71
2.	36	Curtis Enis	1995-97
3.	34	Ki-Jana Carter	1992-94
4.	30	Charlie Pittman	1967-69
5.	29	John Cappelletti	1972-73
	29	Richie Anderson	1989-92
	29	Evan Royster	2007-10
8.	26	Matt Suhey	1976-79
	26	Larry Johnson	1999-2002
10.	25	Saquon Barkley	2015-pres.
	25	D.J. Dozier	1983-86
	25 25	D.J. Dozier Tony Hunt	1983-86 2003-06
13.			
13.	25	Tony Hunt	2003-06
13. 15.	25 24	Tony Hunt Franco Harris	2003-06 1969-71
	25 24 24	Tony Hunt Franco Harris Curt Warner	2003-06 1969-71 1979-82
15.	25 24 24 23	Tony Hunt Franco Harris Curt Warner Lenny Moore	2003-06 1969-71 1979-82 1953-55
15.	25 24 24 23 21	Tony Hunt Franco Harris Curt Warner Lenny Moore Blair Thomas	2003-06 1969-71 1979-82 1953-55 1985-89
15. 16.	25 24 24 23 21 21	Tony Hunt Franco Harris Curt Warner Lenny Moore Blair Thomas Zach Zwinak	2003-06 1969-71 1979-82 1953-55 1985-89 2011-14
15. 16.	25 24 24 23 21 21 20	Tony Hunt Franco Harris Curt Warner Lenny Moore Blair Thomas Zach Zwinak Booker Moore	2003-06 1969-71 1979-82 1953-55 1985-89 2011-14 1977-80

## SEASON RUSHING TOUCHDOWNS

0.	22100	n noomna rooon	2011110
1.	26	Lydell Mitchell	1971
2.	23	Ki-Jana Carter	1994
3.	20	Larry Johnson	2002
4.	19	Curtis Enis	1997
5.	18	Saquon Barkley	2016
	18	Richie Anderson	1992
7.	17	John Cappelletti	1973
8.	14	Charlie Pittman	1968
9.	13	Curtis Enis	1996
	13	Bill McCleary	1907
	13	Harry Robb	1917
	13	Curtis Enis	1996
13.	12	John Cappelletti	1972
	12	Evan Royster	2008
	12	Zach Zwinak	2013
16.	11	Lenny Moore	1954
	11	<b>Blair Thomas</b>	1987
	11	Tony Hunt	2006
19.	10	Charlie Pittman	1969
	10	D.J. Dozier	1986
	10	Richie Anderson	1991
	4.0	D I 1/: I	2007





## 100 YARDS RUSHING IN A GAME

By Two Players	
Chuck Peters (156), Steve Rollins (122)	vs. Syracuse, 193
Larry Cooney (144), Floyd Lang (118)	at Bucknell, 194
Ted Shattuck (160), Paul Anders (123)	vs. Boston, 195
Bob Pollard (243), Paul Anders (126)	at Rutgers, 195
Lenny Moore (143), Billy Kane (133)	at Pennsylvania, 19
Buddy Torris (144), Roger Kochman (133)	vs. Holy Cross, 190
Bob Campbell (112), Charlie Pittman (106)	vs. Kansas State, 19
Franco Harris (107), Charlie Pittman (104)	at Pittsburgh, 19
Franco Harris (133), Lydell Mitchell (112)	vs. Ohio, 19
Lydell Mitchell (211), Franco Harris (145)	at lowa, 19
ydell Mitchell (177), Franco Harris (104)	vs. TCU, 19
Lydell Mitchell (209), Walt Addie (117)	vs. Maryland, 19
Steve Geise (110), Mike Guman (107)	vs. Army, 19
Steve Geise (145), Mike Guman (102)	vs. NC State, 19
Steve Geise (108), Matt Suhey (105)	vs. Utah State, 19
Matt Suhey (225), Booker Moore (103)	vs. Army, 19
Booker Moore (166), Matt Suhey (124)	vs. West Virginia, 19
Mike Meade (107), Curt Warner (105)	vs. Boston College, 19
Tony Mumford (128), David Clark (113)	vs. William & Mary, 19
D.J. Dozier (143), Steve Smith (126)	vs. Boston College, 19
Blair Thomas (154), John Greene (124)	vs. Cincinnati, 19
Blair Thomas (115), Gerry Collins (104)	at Syracuse, 19
Leroy Thompson (125), Gary Brown (105)	vs. Temple, 19
Richie Anderson (129), Brian O'Neal (105)	vs. Pittsburgh, 19
Mike Archie (107), Ki-Jana Carter (104)	vs. USC, 19
Ki-Jana Carter (159), Mike Archie (120)	at Maryland, 19
Tony Hunt (137), Austin Scott (116)	
ony Hunt (114), Michael Robinson (112)	vs. Minnesota, 20
Tony Hunt (151), Michael Robinson (125)	vs. Wisconsin, 20
Stephfon Green (120), Evan Royster (105)	at Illinois, 20
Evan Royster (134), Silas Redd (131)	vs. Northwestern, 20
Bill Belton (108), Akeel Lynch (108)	
Saguon Barkley (195), Akeel Lynch (120)	3 .

Season	Yards	Att.	Avg.	TD	Season	Yards	Att.	Avg.	TD
Evan Royste	er				D.J. Dozier				
2007	513	82	6.3	5	1983	1002	174	5.8	7
2008	1236	191	6.5	12	1984	691	125	5.5	4
2009	1169	205	5.7	6	1985	723	154	4.7	4
2010	1014	208	4.9	6	1986	811	171	4.7	10
Career	3932	686	5.7	29	Career	3227	624	5.2	25
Curt Warne	r				Larry Johns	on			
1979	391	84	4.7	2	1999	171	43	3.9	1
1980	922	196	4.7	6	2000	358	75	4.8	3
1981	1044	171	6.1	8	2001	337	71	4.7	2
1982	1041	198	5.3	8	2002	2087	271	7.7	20
Career	3398	649	5.2	24	Career	2953	460	6.4	26
Tony Hunt					Lydell Mitch	hell			
2003	110	34	3.2	1	1969	616	113	5.5	6
2004	777	169	4.6	7	1970	751	134	5.6	6
2005	1047	174	6.0	6	1971	1567	254	6.2	26
2006	1386	277	5.0	11	Career	2934	501	5.9	38
Career	3320	654	5.1	25	Ki-Jana Car	ter			
Blair Thoma	ıs				1992	264	42	6.3	4
1985	42	14	3.0	0	1993	1026	155	6.6	7
1986	504	60	8.4	5	1994	1539	198	7.8	23
1987	1414	268	5.3	11	Career	2829	395	7.2	34
1989	1341	264	5.1	5	Matt Suhey	,			
Career	3301	606	5.4	21	1976	487	125	3.9	5
Curtis Enis					1977	638	139	4.6	8
1995	683	113	6.0	4	1978	720	184	3.9	7
1996	1210	224	5.4	13	1979	973	185	5.3	6
1997	1363	228	6.0	19	Career	2818	633	4.5	26
Career	3256	565	5.8	36					

## By Three Players

Bill Rettig (109), Dave McNaughton (105), Mike Irwin (100) .....at Maryland, 1965 Franco Harris (136), Lydell Mitchell (120), Charlie Pittman (106) .....ss. Boston College, 1969

## **LONGEST RUNS**

Yards	Player/Game
*92	Blair Thomas vs. Syracuse, 1986
92	Bill Belton at Indiana, 2014
	Bill Suter at Navy, 1894
87	Bob Campbell vs. Syracuse, 1968
	Bob Riggle at West Virginia, 1964
84	Chafie Fields vs. Texas, 1996
84	Larry Johnson vs. Illinois, 2002
83	Ki-Jana Carter vs. Oregon, 1994
81	Saquon Barkley at Purdue, 2016
80	Chuck Peters vs. Syracuse, 1938
80	Ron Younker vs. Virginia, 1954
80	Lenny Moore at Rutgers, 1955
80	Kevin Baugh vs. Colgate, 1980
80	David Clark vs. William & Mary, 1984
80	Gary Brown at Syracuse, 1987
80	Ki-Jana Carter at Minnesota, 1994
80	Ki-Jana Carter at Indiana, 1994
79	Sparky Brown vs. Bucknell, 1942
79	Lenny Moore at Pittsburgh, 1953
79	Saquon Barkley vs. USC, 2016
78	Shorty Miller vs. Carnegie Tech, 1912
78	Elwood Petchel at Fordham, 1947
78	Curtis Enis vs. Wisconsin, 1997
78	Larry Johnson vs. Michigan State, 2002

*77D	
	ick Jones at Boston, 1953
77Cordell Mitchel	l vs. Bowling Green, 1998
*77 Eri	c McCoo vs. Purdue, 1998
77 T	ony Hunt vs. Akron, 2004
*76Dav	vid Clark at Rutgers, 1985
75Bob Hi	ggins at Pittsburgh, 1919
75 Bol	Pollard at Rutgers, 1951
75John 9	Sacca vs. Cincinnati, 1991
75Akee	el Lynch vs. Rutgers, 2015
*73Walt	Addie vs. Maryland, 1972
72Ha	rry Wilson vs. Navy, 1923
71 Bol	Pollard at Rutgers, 1951
71 Lydell Mi	tchell vs. Maryland, 1969
*non-scoring play.	
Special Note:	
109Fritz	Barrett vs. Geneva, 1911
(field measured 110	yards in length at the time?
Class Breakdown	
<b>By a senior:</b> 92, Bill Belton at Indiana, 2	2014
By a junior: 86, Bob Riggle at West Virg	inia, 1964

**By a sophomore:** 92, Blair Thomas vs. Syracuse, 1986 **By a freshman:** 80, Kevin Baugh vs. Colgate, 1980;

Gary Brown at Syracuse, 1987



# 100-YARD RUSHING GAMES

		TDGame, Seaso
Curt Warner		
100	12	2 vs. Rutgers, 197
149	10	2vs. Colgate, 198
100	22	2 at Maryland, 198
146	24	0vs. Miami (Fla.), 198
155	18	1vs. Ohio State, 198
122	17	3vs. Cincinnati, 198
238	28	0at Nebraska, 198
117	22	2vs. Temple, 198
105	22	2vs. Boston College, 198
256	26	1at Syracuse, 198
104	21	0at Pittsburgh, 198
145	26	2vs. USC, 198
148	25	2vs. Syracuse, 198
183	28	3at Boston College, 198
106	19	2vs. NC State, 198
143	25	0at Notre Dame, 198
118	22	0vs. Pittsburgh, 198
117	18	2vs. Georgia, 198
Ki-Jana Carl	ter [17]	
120	15	1vs. Minnesota, 199
104	21	0vs. USC, 199
144	19	1at lowa, 199
159	13	3 at Maryland, 199
127	19	0vs. Michigan, 199
123	24	0at Ohio State, 199
138	23	2vs. Indiana, 199
210	20	3at Minnesota, 199
119	17	1vs. USC, 199
122	15	3vs. Rutgers, 199
165	26	0at Michigan, 199
137	19	4vs. Ohio State, 199
192		1 at Indiana, 199
	20	
110	22	2at Illinois, 199
107	12	3 vs. Northwestern, 199
227	27	5vs. Michigan State, 199
156	21	3vs. Oregon, 199
Curtis Enis (	17]	
132	14	3vs. Temple, 199
145	15	0 at Rutgers, 199
146	25	
146 241	25 27	3vs. USC, 199
146	25 27 23	3vs. USC, 199
146 241	25 27	3vs. USC, 199 1vs. Louisville, 199
146 241 104	25 27 23	3vs. USC, 199 1vs. Louisville, 199 2at Wisconsin, 199
146 241 104 115	25 27 23 28 21	3vs. USC, 199 1vs. Louisville, 199 2at Wisconsin, 199 1vs. Northwestern, 199
146 241 104 115 167 114	25 27 23 28 21 21	3vs. USC, 199 1st Louisville, 199 2at Wisconsin, 199 1vs. Northwestern, 199 1at Michigan, 199
146 241 104 115 167 114 165	25 27 23 28 21 21 28	3vs. USC, 199 1vs. Louisville, 199 2at Wisconsin, 199 1vs. Northwestern, 199 1at Michigan, 199 1vs. Michigan State, 199
146 241 104 115 167 114 165 108	25 27 23 28 21 21 28 14	3
146 241 104 115 167 114 165 108 211	25 27 23 28 21 21 21 28 14 23	3
146 241 104 115 167 114 165 108 211	25 27 23 28 21 21 28 14 23 26	3
146 241 104 115 167 114 165 108 211 112	25 27 23 28 21 21 28 14 23 26 27	3
146 241 104 115 167 114 165 108 211	25 27 23 28 21 21 28 14 23 26	3
146 241 104 115 167 114 165 108 211 112	25 27 23 28 21 21 28 14 23 26 27	3
146 241 104 115 167 114 165 108 211 112 153 103	25 27 23 28 21 21 28 14 23 26 27 18	3
146 241 104 115 167 114 165 108 211 112 153 103 186	25 27 23 28 21 21 28 14 23 26 27 18 37	3
146 241 104 115 167 114 165 108 211 112 153 103 186 138 106	25 27 23 28 21 21 22 28 14 23 26 27 18 37 17	3
146 241 104 115 167 114 165 108 211 112 153 103 186 138 106  Blair Thoma	25 27 23 28 21 21 28 14 23 26 27 18 37 17 16 s [17]	3
146 241 104 115 167 114 165 108 211 112 153 103 186 138 106   Blair Thoma 132	25 27 23 28 21 21 28 14 23 26 27 18 37 17 16 s [17]	3
146 241 104 115 167 114 165 108 211 112 153 103 186 138 106  Blair Thoma 132 154	25 27 23 28 21 21 28 14 23 26 27 18 37 17 16 <b>s [17]</b> 3 22	3
146 241 104 115 167 114 165 108 211 112 153 103 186 138 106  Blair Thoma 132 154 164	25 27 23 28 21 21 28 14 23 26 27 18 37 17 16 <b>s [17]</b> 3 22 30	3
146 241 104 115 167 114 165 108 211 112 153 103 186 138 106  Blair Thoma 132 154 164 167	25 27 23 28 21 21 28 14 23 26 27 18 37 17 16 <b>s [17]</b> 3 22 30 24	3
146 241 104 115 167 114 165 108 211 112 153 103 186 138 106  Blair Thoma 132 154 164	25 27 23 28 21 21 28 14 23 26 27 18 37 17 16 <b>s [17]</b> 3 22 30	3
146 241 104 115 167 114 165 108 211 112 153 103 186 138 106  Blair Thoma 132 154 164 167	25 27 23 28 21 21 28 14 23 26 27 18 37 17 16 <b>s [17]</b> 3 22 30 24	3
146 241 104 115 167 114 165 108 211 112 153 103 186 138 106  Blair Thoma 132 154 164 167 116	25 27 23 28 21 21 22 28 14 23 26 27 18 37 16 <b>s [17]</b> 3 22 22 30 22	3
146 241 104 115 167 114 165 108 211 112 153 103 186 138 106  Blair Thoma 132 154 164 167 116 181	25 27 23 28 21 21 22 28 14 22 23 26 27 18 37 16 16 3 2 2 3 2 2 3 2 3 2 3 7 16 16 2 3 3 7 16 2 3 3 3 3 3 4 3 2 3 3 3 3 3 3 2 3 3 3 3	3
146 241 104 115 167 114 165 108 211 112 153 103 186 138 106  Blair Thoma 132 154 164 167 116 181 138 214	25 27 23 28 21 21 21 22 28 24 27 18 37 17 16 8 [17] 3 22 30 24 20 22 30 22 30 23 30 24 30 25 30 26 30 27 30 30 30 30 30 30 30 30 30 30 30 30 30	3
146 241 104 115 167 114 165 108 211 112 153 103 186 138 106  Blair Thoma 132 154 167 116 181 138 214	25 27 23 28 21 21 22 28 21 24 23 26 27 16 8 <b>[17]</b> 3 22 30 24 20 36 21 21 21 21 21 22 23 26 27 27 27 28 29 20 20 20 20 20 20 20 20 20 20 20 20 20	3
146 241 104 115 167 114 165 108 211 112 153 103 186 138 106  Blair Thoma 132 154 164 167 116 181 138 214 138 214	25 27 23 28 21 21 22 28 21 24 22 30 26 27 18 37 17 16 <b>s [17]</b> 3 22 30 22 30 26 27 37 26 27 37 26 27 37 26 27 37 27 37 28 37 37 37 37 37 37 37 37 37 37 37 37 37	3
146 241 104 115 167 114 165 108 211 112 153 103 186 138 106  Blair Thoma 132 154 164 167 116 181 138 214 138 118	25 27 23 28 21 21 28 24 26 27 18 37 17 16 <b>s [17]</b> 3 22 30 24 20 36 25 37 17 16 27 18 37 17 16 27 28 29 20 20 21 21 21 22 23 24 25 26 27 27 27 27 27 27 27 27 27 27	3
146 241 104 115 167 114 165 108 211 112 153 103 186 138 106  Blair Thoma 132 154 164 167 116 181 138 214 138 118 115 160	25 27 23 28 21 21 22 28 14 22 23 26 27 18 37 16 37 17 16 30 24 20 20 20 21 21 23 26 27 27 28 29 20 20 20 20 20 20 20 20 20 20	3
146 241 104 115 167 114 165 108 211 112 153 103 186 138 106  Blair Thoma 132 154 164 167 116 181 138 214 138 118	25 27 23 28 21 21 28 24 26 27 18 37 17 16 <b>s [17]</b> 3 22 30 24 20 36 25 37 17 16 27 18 37 17 16 27 28 29 20 20 21 21 21 22 23 24 25 26 27 27 27 27 27 27 27 27 27 27	3
146 241 104 115 167 114 165 108 211 112 153 103 186 138 106  Blair Thoma 132 154 164 167 116 181 138 214 138 118 115 160	25 27 23 28 21 21 22 28 14 22 23 26 27 18 37 16 37 17 16 30 24 20 20 20 21 21 23 26 27 27 28 29 20 20 20 20 20 20 20 20 20 20	3
146 241 104 115 167 114 165 108 211 112 153 103 186 138 106  Blair Thoma 132 154 167 116 181 138 214 138 118 118 115 160 150	25 27 23 28 21 21 21 22 26 27 16 3 3 22 20 36 21 21 23 26 27 16 3 22 20 36 21 17 16 21 21 21 21 21 21 21 21 21 21 21 21 21	3
146 241 104 115 167 114 165 108 211 112 153 103 186 138 106  Blair Thoma 132 154 164 167 116 181 138 214 138 118 115 160 150 125	25 27 23 28 21 21 22 28 21 24 22 32 26 27 16 8 <b>[17]</b> 3 22 30 24 20 36 25 27 27 17 3 3 22 27 27 3 3 26 27 27 27 27 27 27 27 27 27 27 27 27 27	0. vs. Ohio State, 199 3. vs. USC, 199 1

Yards	Att.	TDGame, Season
Tony Hunt		
137	8	1vs. Akron, 2004
125	16	3vs. UCF, 2004
140	15	1vs. USF, 2005
114	21	2vs. Minnesota, 2005
102	14	0at Michigan, 2005
129	24	0vs. Purdue, 2005
151	24	2vs. Wisconsin, 2005
143	18	1vs. Youngstown State, 2006
135	24	0 at Ohio State, 2006
137	28	3vs. Northwestern, 2006
144	31	2at Minnesota, 2006
142	31	1at Purdue, 2006
167	16	3vs. Temple, 2006
130	29	0vs. Michigan State, 2006
158	31	0
	_	_
Lydell Mit 123	CNEII LIE 19	1at Kansas State, 1969
123	13	
114		0vs. Boston College, 1969
	6	1vs. Maryland, 1969
147	19	1vs. Navy, 1970
112	18	3vs. Ohio, 1970
110	14	0vs. Pittsburgh, 1970
103	16	4at Navy, 197
211	29	2at lowa, 197
161	22	2vs. Army, 197
177	22	4vs. TCU, 197
128	24	2at West Virginia, 197
209	24	5 vs. Maryland, 197
129	29	4vs. NC State, 197
181	21	3at Pittsburgh, 197
146	27	0vs. Texas, 197
Evan Roys	tor [15]	
126	21	1vs. Purdue, 200
141	17	3vs. Oregon State, 2009
101	13	0at Syracuse, 2008
139	19	
141	18	0vs. Illinois, 200
174	18	1at Purdue, 200
134	19	1vs. Michigan, 200
105	17	1vs. Temple, 2009
137	23	1at Illinois, 2009
100	20	0vs. Minnesota, 2009
118	15	0at Michigan, 200
114		1at Northwestern, 200
	13	0at Michigan State, 200
187	26	0vs. Temple, 201
150	29	2vs. Michigan, 201
134	25	0vs. Northwestern, 201
John Capp	oelletti (	13]
124	21	1 at Illinois, 197
162	24	1vs. Syracuse, 197
154	34	0at West Virginia, 197
129	22	1vs. NC State, 197.
107	22	2at Boston College, 197
104	23	1at Navy, 197
187	34	2at Air Force, 197.
151	17	0vs. Army, 197
130	24	4vs. West Virginia, 197
202	37	0 at Maryland, 197
220	41	3vs. NC State, 197
204	25	4vs. Ohio, 197
161	37	1vs. Oilid, 197
		1VS. FICESDUIGH, 157
Lenny Mo	ore [12]	
125	16	1vs. TCU, 195
109	11	2vs. Fordham, 195
120	13	1at Pittsburgh, 195
124	17	1at Illinois, 195
123	13	2 vs. Virginia, 195
	17	1vs. West Virginia, 195
139	19	1at TCU, 195
139	12	
139 109	15	3 at Pennsylvania 195
139 109 143	15 9	
139 109 143 126	9	2 vs. Holy Cross, 195
139 109 143 126 171	9 12	2vs. Holy Cross, 195- 2vs. Rutgers, 195-
139 109 143 126	9	3

Yards	Att.	TDGame, Season
		IDdaille, Seasoil
D.J. Dozier	[II] 8	0vs. lowa, 1983
102	o 27	0at Temple, 1983
196	27	2 at Rutgers, 1983
163	17	1vs. Alabama, 1983
113	16	1at Boston College, 1983
159	22	1vs. Syracuse, 1984
108	20	1at West Virginia, 1984
143	21	1vs. Boston College, 1984
125 112	17 20	0vs. West Virginia, 1985
112	25	1at Cincinnati, 1985 2vs. Maryland, 1986
		2 vs. maryland, 1700
Zach Zwin		
100	19	2at Illinois, 2012
121 134	28 21	1vs. Northwestern, 2012
134	21	0at Purdue, 2012 1at Nebraska, 2012
135	29	1vs. Indiana, 2012
179	36	1vs. Wisconsin, 2012
128	21	3vs. UCF, 2013
150	26	1at Minnesota, 2013
149	26	3vs. Purdue, 2013
149	35	0vs. Nebraska, 2013
115	22	0at Wisconsin, 2013
Charlie Pit	tman [1	n]
137	24	1vs. West Virginia, 1967
106	15	3 at Maryland, 1967
124	19	0vs. Florida State, 1967
161	18	1vs. Navy, 1968
106	25	1vs. Kansas State, 1968
125	25	1at West Virginia, 1968
123	26	3vs. Miami (Fla.), 1968
177	19	2at Navy, 1969
106 104	24 25	0vs. Boston College, 1969 2at Pittsburgh, 1969
		•
Saquon Ba	rkley (1	0]
115	12	1vs. Buffalo, 2015
195	21	2vs. Rutgers, 2015
194 120	26 25	0at Ohio State, 2015
103	17	2at Northwestern, 2015 0at Michigan State, 2015
105	22	1vs. Kent State, 2016
202	31	1vs. Maryland, 2016
207	18	2 at Purdue, 2016
167	20	1vs. lowa, 2016
194	25	2vs. USC, 2016
Eric McCoo	[9]	
163	18	0vs. Purdue, 1998
127	11	1vs. Northwestern, 1998
206	28	1vs. Michigan State, 1998
130	13	1at lowa, 1999
211	22	0vs. Ohio State, 1999
107	16	0vs. Minnesota, 1999
131 106	17 16	1vs. Louisiana Tech, 2000
100	9	0vs. Purdue, 2000 0at Michigan, 2000
Richie And		
100	15	1vs. West Virginia, 1991
136	26	2vs. Notre Dame, 1991
167 103	27 12	2at Pittsburgh, 1991 2vs. Temple, 1992
138	20	3vs. Maryland, 1992
116	27	1vs. Miami (Fla.), 1992
133	24	3at West Virginia, 1992
129	18	1vs. Pittsburgh, 1992
Larry Johr	eor [0	
123	<b>150N LO</b> . 19	2vs. Nebraska, 2002
147	17	2vs. Nebraska, 2002 2vs. Louisiana Tech, 2002
111	14	1at Wisconsin, 2002
257	23	2vs. Northwestern, 2002
279	31	1vs. Illinois, 2002
188	31	1vs. Virginia, 2002
327	28	4 at Indiana, 2002
279	19	4vs. Michigan State, 2002



# RECORDS

Yards	Att.	TDGame, Seaso
Matt Suh	ey [8]	
119	23	1vs. Stanford, 197
100	13	2 at Rutgers, 197
105	21	0vs. Utah State, 197
225	23	2vs. Army, 197
124	20	0vs. West Virginia, 197
110	27	0vs. Miami (Fla.), 197
111	13	1vs. Pittsburgh, 197
112	19	0vs. Tulane, 197
Silas Red	la [7]	
131	11	1vs. Northwestern, 201
104	12	2vs. Indiana State, 201
129	29	0 at Indiana, 201
142	28	0vs. lowa, 201
131	28	1vs. Purdue, 201
164	18	1 at Northwestern, 201
137	30	1vs. Illinois, 201
Bob Cam	nhell (	f]
137	14	2at Pittsburgh, 196
112	18	1vs. Kansas State, 196
104	17	2vs. Army, 196
104	17	0at Pittsburgh, 196
239	24	2vs. Syracuse, 196
101	18	0vs. Kansas, 196
Dodnou I	/inlaw	[e]
Rodney I	23	1vs. Buffalo, 200
168	28	2vs. lowa, 200
115	23	1vs. Wisconsin, 200
168	27	1at Temple, 200
125	28	2at Michigan State, 200
143	21	0vs. Texas A&M, 200
Franco H		
136	22	3vs. Boston College, 196
107	13	1at Pittsburgh, 196
133	19	1vs. Ohio, 197 4at Iowa, 197
145 104	28 17	1vs. TCU, 197
Akeel Ly	nch (5	
108	13	1 vs. Eastern Michigan, 201
123	14	0vs. Kent State, 201
130	18	1vs. Temple, 201
137 120	28 10	1at Illinois, 201 1vs. Rutgers, 201
Mike Ard		
107	10	0vs. USC, 199
120	11	1at Maryland, 199
134	30 27	2vs. Illinois, 199
173		2 at Northwestern, 199
Bill Belto	n [4]	
103	16	3at lowa, 201
108	9	2 vs. Eastern Michigan, 201
201	36	1vs. Illinois, 201
137	16	1 at Indiana, 201
Tom Don	chez (	4]
119	29	0vs. Stanford, 197
166	35	0vs. Navy, 197
120	24	1vs. Syracuse, 197
116	25	1 vs. Baylor, 197
Steve Ge	ise [4]	
110	16	0vs. Army, 197
145	12	1vs. NC State, 197
108	23	1vs. Utah State, 197
111	26	1vs. Arizona St., 197
Roger V-	ch	
Roger Ko	cnmar 8	
		1at West Virginia, 195
111	14 21	1vs. Syracuse, 196 1vs. California, 196
105	41	
105 107		
105 107 133	26	
105 107 133 <b>Dave Mc</b>	<sup>26</sup> Naught	on [4]
105 107 133 <b>Dave Mc</b> 137	26 <b>Naught</b> 27	on [4] 2at Syracuse, 196
105 107 133 <b>Dave Mc</b> 137 116	26 <b>Naught</b> 27 22	on [4]  2at Syracuse, 196  1at California, 196
105 107 133 <b>Dave Mc</b> 137	26 <b>Naught</b> 27	3vs. Holy Cross, 196  on [4]  2at Syracuse, 196  1at California, 196  1vs. Kent State, 196  1at Maryland, 196

Yards	Att.	TDGame, Season
Booker N		
103 166	24 18	1vs. Army, 1979 3vs. West Virginia, 1979
100	11	0vs. Syracuse, 1980
112	21	0at West Virginia, 1980
Fran Rog	el [4]	-
117	16	1vs. West Virginia, 1947
110	30	0at Pittsburgh, 1948
110	21	0 at Washington State, 1948
112	26	2at West Virginia, 1949
Austin S		
100 116	21 11	3vs. Kent State, 2003
110	26	2vs. Akron, 2004 2vs. Florida St., 2005
116	28	2 vs. Notre Dame, 2007
Jon Will	iame [	4]
140	27	1vs. West Virginia, 1981
192	27	1vs. Notre Dame, 1981
196	27	2vs. West Virginia, 1983
107	9	1vs. Brown, 1983
Chuck Pe	eters (3	•
156	11	2vs. Syracuse, 1938
102 105	20 17	0vs. Pittsburgh, 1939 1at Lehigh, 1940
		3 .
Stephen		
132 164	12 17	0at lowa, 1995 0vs. Michigan, 1995
118	15	0vs. Auburn, 1995
Tom Urba	רו לוייי	1
109	29 29	2vs. Maryland, 1964
122	19	1at Houston, 1964
107	20	2vs. Pittsburgh, 1964
Paul And	lers [2]	1
123	17	0vs. Boston, 1951
126	22	0at Rutgers, 1951
Gary Bro	wn [2]	
102	17	1vs. Maryland, 1988
105	16	1vs. Temple, 1990
David Cla	ırk [2]	
113	6	1vs. William & Mary, 1984
107	9	0at Rutgers, 1985
Bruce Gil		
110	13	2vs. Boston, 1956
145	19	2vs. Marquette, 1958
Stephfon		
132 120	9 13	1vs. Temple, 2008
		1at Illinois, 2009
Mike Gui	_	]
107 102	25 9	4vs. Army, 1976 1vs. NC State, 1976
		1vs. NC state, 1970
Billy Kan		1
133 130	7 20	1 at Pennsylvania, 1954 1vs. West Virginia, 1956
		Tilliani, 1750
Tony Ors 105	<b>ini [2]</b> 21	1vs. Temple, 1950
103	17	1vs. Rutgers, 1950
	-4-L-1	
Woody P	29	1vs. West Virginia, 1975
139	24	2vs. vvcsc virginia, 1975
Johnny l	Dotrolla	**
119	21	2vs. West Virginia, 1940
110	23	2 at South Carolina, 1941
110		
	Robins	un (E.)
	Robins	
Michael		0vs. Minnesota, 2005 0vs. Wisconsin, 2005
<b>Michael</b> 112 125	18 16	0vs. Minnesota, 2005 0vs. Wisconsin, 2005
Michael 112 125 Leroy Th	18 16	0vs. Minnesota, 2005 0vs. Wisconsin, 2005 <b>n</b> [2]
<b>Michael</b> 112 125	18 16 ompso	0vs. Minnesota, 2005 0vs. Wisconsin, 2005
Michael 112 125 Leroy Th 125 132	18 16 <b>compso</b> 18 26	0vs. Minnesota, 2005 0vs. Wisconsin, 2005 <b>n [2]</b> 1vs. Temple, 1990
Michael 112 125 Leroy Th	18 16 <b>compso</b> 18 26	0vs. Minnesota, 2005 0vs. Wisconsin, 2005 <b>n [2]</b> 1vs. Temple, 1990

Yards	Att.	TDGame, Season
Buddy To	orris (2	
108	21	1at West Virginia, 1961
144	22	2vs. Holy Cross, 1961
Wally Tr		2]
154 105	8 9	1at Syracuse, 1948
	-	1vs. West Virginia, 1948
		se" Wilson [2]
115 162	16 34	1vs. Navy, 1923 1at Pennsylvania, 1923
		1 at Pellisylvalla, 1923
Don Abb	ey	2
119	18	3at Boston College, 1967
Walt Ad		
117	8	1vs. Maryland, 1971
Punk Be		1
160	17	0at Harvard, 1915
Pat Botu		
122	27	0at Nebraska, 1958
Sparky E	Brown	
108	13	2vs. Syracuse, 1942
Joel Cole	es	
151	12	0vs. NC State, 1980
Gerry Co		
104	19	0at Syracuse, 1989
Larry Co	oney	
144	4	1at Bucknell, 1945
Tom Don		
113	10	1vs. Stanford, 1975
Jeff Dur		
102	3	2 at Fordham, 1947
Chris Eb	erly	
110	15	1at Indiana, 1996
Chafie Fi	ields	
110	3	1vs. Arizona, 1999
John Gre	ene	
124	11	2 vs. Cincinnati, 1987
Shelly H	ammon	ıds
208	24	2at Boston College, 1990
Aaron H	arris	
152	11	1vs. lowa, 1996
Mike Irv	/in	
100	6	1at Maryland, 1965
Larry Jo	<b>e</b> 5	3vs. Bucknell, 1946
112	J	Jvs. buckliell, 1940

Yards	Att.	TDGame, Season
Dick Jone	s	
101	5	2 at Boston, 1953
Floyd Lan	g	
118	_	2at Bucknell, 1945
Dan Lucy	k	
133	23	0vs. California, 1966
Mike Mea		
107	13	1vs. Boston College, 1981
Shorty M	iller	
250	_	5vs. Carnegie Tech, 1913
Zack Mills		
138	15	1vs. Ohio State, 2001
Cordell M	itchell 6	
	•	2vs. Bowling Green, 1998
J.T. Morri	i <b>s</b> 13	2vs. Cincinnati, 1991
		Z VS. Cilicilliau, 1991
Tony Mun	ntord 16	1vs. William & Mary, 1984
		1 vs. william & wary, 1904
Brian O'No 105	<b>eal</b> 14	4vs. Pittsburgh, 1992
Elwood Po	• •	1
115	20	0at Pittsburgh, 1946
Bob Pollar	rd	,
243	14	2at Rutgers, 1951
Bill Rettig		
109	16	0at Maryland, 1965
Bob Riggl	е	
172	13	2at West Virginia, 1964
Steve Roll	ins	
122	16	0vs. Syracuse, 1938
Tony Saco	a	
113	6	0vs. Pittsburgh, 1990
Ted Shatt		
160	21	0vs. Boston, 1951
Steve Sm		
126	23	2vs. Boston College, 1984
Duane Ta		0 4011 6111 4075
113	16	0at Ohio State, 1975
Joe Tepsi 135	<b>C</b> 15	1vs. Syracuse, 1945
133	13	1vs. syracuse, 1945



# **PASSING RECORDS**

	PASS	SING YARDAGE			
Game:	454	Christian Hackenberg vs. UCF	2014		
By a senior:	395	Matt McGloin vs. Indiana	2012		
By a junior:	352	Kerry Collins at Michigan State	1993		
By a sophomore:	454	Christian Hackenberg vs. UCF	2014		
By a freshman:	340 Christian Hackenberg at Indiana 201				
First Half:	254	Daryll Clark vs. Akron 20			
Second Half:	310	Zack Mills vs. Iowa	2002		
Consecutive Games:	773	Christian Hackenberg	2014		
		vs. UCF (454) and vs. Akron (319	9)		
Season:	3614	Trace McSorley	2016		
By a senior:	3271	Matt McGloin	2012		
By a junior:	2592	Daryll Clark	2008		
By a sophomore:	3614	Trace McSorley	2016		
By a freshman:	2955	Christian Hackenberg	2013		
Career:	8457	Christian Hackenberg 20	13-15		
	CO	MPLETIONS			
Game:	35	Matt McGloin vs. Northwestern	2012		
Season:	270	Matt McGloin	2012		
		Christian Hackenberg	2014		

Consecutive:

	COMPLE	TION PERCENTAGE	
Game:	91.7	Pete Liske at Oregon	1963
Season:	66.7	Kerry Collins	1994
Career:	57.1	Trace McSorley	2015-pres.
	56.5	Matt McGloin	2009-12
	PAS	S ATTEMPTS	
Game:	55	Christian Hackenberg at	Indiana 2013
Season:	484	Christian Hackenberg	2014
Career:	1235	Christian Hackenberg	2013-15
	YARDS	S PER ATTEMPT	
Season:	10.15	Kerry Collins	1994
Career:	8.90	Trace McSorley	2015-pres.
	8.69	John Hufnagel	1970-72
	TO	OUCHDOWNS	
Game:	5	Tony Sacca vs. Georgia	Tech 1991
		Rashard Casey vs. Louisi	ana Tech 2000
Season:	29	Trace McSorley	2016
Career:	48	Christian Hackenberg	2013-15

TOUC	HDOWN PA	SS IN CONSECUTIVE GA	MES	
In One Season: 14 Over Two Seasons: 15		Trace McSorley Trace McSorley	2016 2015-pres.	
	IN	TERCEPTIONS		
Game:	5	Matt McGloin vs. Florida	2010 Outback	
Season:	15	Vince O'Bara	1950	
		Christian Hackenberg	2014	
Career:	41	Todd Blackledge	1980-82	
	PASS E	FFICIENCY RATING		
Season:	172.86	Kerry Collins	1994	
Career:	152.09	Trace McSorley	2015-pres.	
	145.57	Mike McQueary	1994-97	

# CAREER PASSING YARDAGE [3,000-YARD PASSERS]

1994

Kerry Collins at Minnesota

	Yards	Cmp.	Att.	TD	Int.	Player	Years
1.	8457	693	1235	48	31	Christian Hackenberg	2013-15
2.	7212	606	1082	41	39	Zack Mills	2001-04
3.	6390	513	894	46	22	Matt McGloin	2009-12
4.	5869	401	824	41	24	Tony Sacca	1988-91
5.	5742	444	738	43	16	Daryll Clark	2006-09
6.	5382	371	665	37	32	Chuck Fusina	1975-78
7.	5304	370	657	39	21	Kerry Collins	1991-94
8.	5275	460	821	31	19	Anthony Morelli	2004-07
9.	4812	341	658	41	41	Todd Blackledge	1980-82
10.	4419	378	692	27	14	Wally Richardson	1992, 94-96
11.	3799	244	427	31	8	Trace McSorley	2015-pres.
12.	3710	263	495	19	17	Kevin Thompson	1996-99
13.	3545	225	408	26	17	John Hufnagel	1970-72
14.	3531	248	505	23	21	Michael Robinson	2002-05
15.	3469	262	547	18	24	John Shaffer	1983-86
16.	3046	242	459	20	13	Rashard Casey	1997-2000



## **CAREER LEADERS**



8457 yards



Zack Mills 7212 yards



Matt McGloin 6390 yards

## **SEASON PASSING YARDAGE**

Olifon Infome impre								
Yards	Cmp.	Att.	TD	Int.	Player	Year		
3614	224	387	29	8	Trace McSorley	2016		
3271	270	446	24	5	Matt McGloin	2012		
3003	232	381	24	10	Daryll Clark	2009		
2977	270	484	12	15	Christian Hackenberg	2014		
2955	231	392	20	10	Christian Hackenberg	2013		
2679	176	264	21	7	Kerry Collins	1994		
2651	234	402	19	10	Anthony Morelli	2007		
2592	192	321	19	6	Daryll Clark	2008		
2525	192	359	16	6	Christian Hackenberg	2015		
2488	169	292	21	5	Tony Sacca	1991		
2424	208	386	11	8	Anthony Morelli	2006		
2417	188	333	17	10	Zack Mills	2002		
2350	162	311	17	10	Michael Robinson	2005		
2221	142	246	15	9	Chuck Fusina	1977		
2218	161	292	22	14	Todd Blackledge	1982		
2211	146	255	17	9	Mike McQueary	1997		
2198	193	335	18	6	Wally Richardson	1995		
2039	115	216	15	8	John Hufnagel	1972		
2001	163	309	14	8	Rashard Casey	2000		
1944	134	259	19	7	Doug Strang	1983		
1916	133	242	13	9	Kevin Thompson	1999		
1866	122	249	10	9	Tony Sacca	1990		
1859	137	242	11	12	Chuck Fusina	1978		
1732	145	279	7	8	Wally Richardson	1996		
1722	155	268	9	12	Zack Mills	2004		
	3614 3271 3003 2977 2955 2679 2651 2592 2525 2488 2424 2417 2350 2221 2218 2211 2198 2039 2001 1944 1916 1866 1859 1732	3614 224 3271 270 3003 232 2977 270 2955 231 2679 176 2651 234 2592 192 2525 192 2488 169 2424 208 2417 188 2350 162 2221 142 2218 161 2211 146 2198 193 2039 115 2001 163 1944 134 1916 133 1866 122 1859 137 1732 145	3614         224         387           3271         270         446           3003         232         381           2977         270         484           2957         231         392           2679         176         264           2651         234         402           2592         192         321           2525         192         359           2488         169         292           2424         208         386           2417         188         333           2350         162         311           2221         142         246           2211         146         255           2198         193         335           2039         115         216           2001         163         309           1944         134         259           1916         133         242           1859         137         242           1732         145         279	3614 224 387 29 3271 270 446 24 3003 232 381 24 2977 270 484 12 2955 231 392 20 2679 176 264 21 2651 234 402 19 2592 192 321 19 2592 192 321 19 2525 192 359 16 2488 169 292 21 2424 208 386 11 2417 188 333 17 2350 162 311 17 2221 142 246 15 2218 161 292 22 2211 146 255 17 2198 193 335 18 2039 115 216 15 2001 163 309 14 1944 134 259 19 1916 133 242 13 1866 122 249 10 1859 137 242 11 1732 145 279 7	3614         224         387         29         8           3271         270         446         24         5           3003         232         381         24         10           2977         270         484         12         15           2955         231         392         20         10           2679         176         264         21         7           2651         234         402         19         10           2592         192         321         19         6           2525         192         359         16         6           2488         169         292         21         5           2424         208         386         11         8           2417         188         333         17         10           2250         162         311         17         10           2221         142         246         15         9           2218         161         292         22         14           2211         146         255         17         9           2198         193         335	3614 224 387 29 8 Trace McSorley  3271 270 446 24 5 Matt McGloin 3003 232 381 24 10 Daryll Clark 2977 270 484 12 15 Christian Hackenberg 2955 231 392 20 10 Christian Hackenberg 2679 176 264 21 7 Kerry Collins 2651 234 402 19 10 Anthony Morelli 2592 192 321 19 6 Daryll Clark 2552 192 359 16 6 Christian Hackenberg 2488 169 292 21 5 Tony Sacca 2424 208 386 11 8 Anthony Morelli 2417 188 333 17 10 Zack Mills 2350 162 311 17 10 Michael Robinson 2221 142 246 15 9 Chuck Fusina 2218 161 292 22 14 Todd Blackledge 2211 146 255 17 9 Mike McQueary 2198 193 335 18 6 Wally Richardson 2039 115 216 15 8 John Hufnagel 2001 163 309 14 8 Rashard Casey 1944 134 259 19 7 Doug Strang 1966 122 249 10 9 Tony Sacca 1859 137 242 11 12 Chuck Fusina 1732 145 279 7 8 Wally Richardson		

## **SEASON LEADERS**

### Yards Att. TD Season Player Cmp. Int. Elwood Petchel **Elwood Petchel** Elwood Petchel Owen Dougherty Vince O'Bara Bob Szajna Tony Rados Tony Rados Don Bailey Bobby Hoffman Milt Plum Al Jacks Richie Lucas Richie Lucas Galen Hall Galen Hall Pete Liske Pete Liske Gary Wydman Jack White Tom Sherman Tom Sherman **Chuck Burkhart** Chuck Burkhart Mike Cooper John Hufnagel John Hufnagel Tom Shuman Tom Shuman John Andress Chuck Fusina Chuck Fusina Chuck Fusina Dayle Tate Todd Blackledge Todd Blackledge Todd Blackledge **Doug Strang** Doug Strang John Shaffer John Shaffer Matt Knizner Tony Sacca Tony Sacca Tony Sacca Tony Sacca John Sacca **Kerry Collins** Kerry Collins

## GAME PASSING YARDAGE [300-YARD PASSERS]

	Yards	Cmp.	Att.	TD	Int.	Player/Game	Year
1.	454	32	47	1	2	Christian Hackenberg vs. UCF	2014
2.	399	23	44	4	2	Zack Mills vs. Iowa	2002
3.	395	22	32	4	1	Matt McGloin vs. Indiana	2012
4.	384	22	31	4	0	Trace McSorley vs. Wisconsin	2016
5.	379	22	53	2	0	Michael Robinson vs. Wisconsin	2003
6.	376	17	23	4	0	Trace McSorley vs. Michigan State	2016
7.	371	34	50	4	0	Christian Hackenberg vs. Boston Coll.	2014
8.	366	21	36	2	0	Mike McQueary vs. Pittsburgh	1997
9.	358	26	41	2	2	Todd Blackledge at Miami (Fla.)	1981
10.	353	29	40	3	1	Daryll Clark vs. Akron	2009
11.	352	23	42	3	1	Kerry Collins at Michigan State	1993
12.	341	16	26	4	0	Daryll Clark vs. Michigan State	2008
13.	340	30	55	3	0	Christian Hackenberg at Indiana	2013
14.	339	21	30	4	0	Christian Hackenberg at Wisconsin	2013
15.	335	19	41	1	0	Trace McSorley vs. Minnesota	2016
16.	332	24	35	1	1	Trace McSorley at Pitt	2016
	332	16	30	2	2	Trace McSorley at Indiana	2016
18.	328	14	16	2	0	Kerry Collins vs. Rutgers	1994
19.	327	27	45	2	1	Matt McGloin vs. Ohio State	2012
20.	321	22	36		0	Matt McGloin at Purdue	2012
21.	319	22	36	3	2	Christian Hackenberg vs. Akron	2014
22.	318	24	36	1	1	Matt McGloin vs. Temple	2012
23.	317	28	54	1	0	Kerry Collins at BYU	1992
24.	315	22	36	2	2	Chuck Fusina at NC State	1977
	315	22	31	2	0	Matt McGloin vs. Indiana	2010
	315	13	29	3	0	Christian Hackenberg vs. Maryland	2015
27.	312	23	43	2	1	Matt McGloin vs. Michigan State	2010
28.	311	23	33	1	1	Christian Hackenberg vs. E. Michigan	2013
29.	310	19	27	4	0	Daryll Clark at Michigan State	2009
30.	309	25	44	0	1	Christian Hackenberg at Rutgers	2014
31.	305	23	44	3	2	Christian Hackenberg vs. Michigan	2013
32.	303	21	37	3	0	John Sacca at Rutgers	1992
33.	302	27	51	1	1	Rashard Casey vs. Iowa	2000
34.	300	24	38	1	1	Kerry Collins at Illinois	1994

## **TOP 10 CAREER PASSERS**

			101	10	0111	LLII IIIO	OLITO				
Season	Yards	Cmp.	Att.	TD	Int.	Season	Yards	Cmp.	Att.	TD	Int
Christian	Hackenb	erg				Chuck Fus	sina				
2013	2955	231	392	20	10	1975	42	4	9	0	1
2014	2977	270	484	12	15	1976	1260	88	168	11	10
2015	2525	192	359	16	6	1977	2221	142	246	15	9
Career	8457	693	1235	48	31	1978	1859	137	242	11	12
Zack Mills	;					Career	5382	371	665	37	32
2001	1669	127	230	9	12	Kerry Coll	lins				
2002	2417	188	333	17	10	1991	95	3	6	1	1
2003	1404	136	251	6	5	1992	925	64	137	4	2
2004	1722	155	268	9	12	1993	1605	127	250	13	11
Career	7212	606	1082	41	39	1994	2679	176	264	21	7
Matt McG	loin					Career	5304	370	657	39	21
2009	0	0	2	0	0	Anthony	Morelli				
2010	1548	118	215	14	9	2004	45	5	13	0	1
2011	1571	125	231	8	5	2005	155	13	20	1	(
2012	3271	270	446	24	5	2006	2424	208	386	11	8
Career	6390	513	894	46	19	2007	2651	234	402	19	10
Tony Sacc	a					Career	5275	460	821	31	19
1988	821	54	146	4	5	Todd Blad	:kledge				
1989	694	56	137	6	5	1980	1037	76	159	7	13
1990	1866	122	249	10	9	1981	1557	104	207	12	14
1991	2488	169	292	21	5	1982	2218	161	292	22	14
Career	5869	401	824	41	24	Career	4812	341	658	41	41
Daryll Cla	rk					Wally Ric	hardson				
2006	116	14	27	0	0	1992	312	24	45	2	(
2007	31	6	9	0	0	1993		Redshir	t		
2008	2592	192	321	19	6	1994	177	16	33	0	0
2009	3003	232	381	24		1995	2198	193	335	18	6
Career	5742	444	738	43	16	1996	1732	145	279	7	8
						Career	4419	378	692	27	14

Wally Richardson

Wally Richardson

Mike McQueary

Kevin Thompson

Kevin Thompson Rashard Casey

Zack Mills

Zack Mills

Zack Mills

Zack Mills

Michael Robinson

Anthony Morelli

Anthony Morelli

Daryll Clark

Daryll Clark

Matt McGloin

Matt McGloin

Matt McGloin

Trace McSorley

Christian Hackenberg

Christian Hackenberg

Christian Hackenberg

## **LONGEST PASS PLAYS**

/ards	Players/Gam
92	Bob Higgins from Bill Hess at Pittsburgh, 191
86	Jim Scott from Steve Joachim at Navy, 197
82	Eric Hamilton from Matt Knizner vs. Pittsburgh, 198
82	Freddie Scott from Kerry Collins vs. Rutgers, 199
80	Paul Johnson from Tom Sherman at Maryland, 196
80	Dean DiMidio from Doug Strang vs. Alabama, 198
80	Stephfon Green from Pat Devlin vs. Michigan, 200
80	Derek Moye from Rob Bolden vs. Illinois, 201
	Irvin Charles from Trace McSorley vs. Minnesota, 201
79	John Greene from Lance Lonergan vs. Maryland, 198
79	Chafie Fields from Kevin Thompson at Miami (Fla.), 199
79	Chaz Powell from Daryll Clark vs. Iowa, 200
79	Geno Lewis from Christian Hackenberg vs. UCF, 201
78	Chafie Fields from Kevin Thompson at Purdue, 199
	Tom Cherry from Chuck Burkhart at UCLA, 196
76	Jimmy Scott from John Hufnagel at Boston College, 197
	Chuck Herd from Tom Shuman vs. West Virginia, 197
*75	Dick Barvinchak from John Andress at Iowa, 197
75	David Daniels from Tom Bill vs. Temple, 198
	Derek Moye from Matt McGloin at Indiana, 201
73	Matt Kranchick from Michael Robinson vs. Wisconsin, 200
72	Les Walters from Milt Plum vs. Boston, 195
72	Chuck Herd from Tom Shuman vs. LSU, 197
72	Scott Fitzkee from Chuck Fusina vs. Miami (Fla.), 197
	Chris Godwin from Christian Hackenberg vs. Boston College, 201
72	Chris Godwin from Trace McSorley vs. USC, 201

*Man	-scoring	n	au
IVUII	-scoriiia	UI	uv.

		GAME COMPLETIONS	
1.	35	Matt McGloin vs. Northwestern	2012
2.	34	Christian Hackenberg vs. Boston C	oll. 2014
3.	33	Wally Richardson vs. Wisconsin	1995
4.	32	Christian Hackenberg vs. UCF	2014
5.	31	Christian Hackenberg vs. Ohio Sta	te 2014
6.	30	Christian Hackenberg at Indiana	2013
7.	29	Zack Mills vs. Purdue	2004
	29	Daryll Clark vs. Akron	2009
9.	28	Kerry Collins at BYU	1992
10.	27	Rashard Casey vs. Iowa	2000
	27	Zack Mills vs. Ohio State	2003
	27	Matt McGloin vs. Ohio	2012
	27	Matt McGloin vs. Ohio State	2012
	9	SEASON COMPLETIONS	
1.	270	Matt McGloin	2012
	270	Christian Hackenberg	2014
3.	234	Anthony Morelli	2007
4.	232	Daryll Clark	2009
5.	231	Christian Hackenberg	2013
6.	224	Trace McSorley	2016
7.	208	Anthony Morelli	2006
8.	192	Daryll Clark	2008
	192	Christian Hackenberg	2015
10.	193	Wally Richardson	1995
11.	188	Zack Mills	2002
12.	176	Kerry Collins	1994
13.	169	Tony Sacca	1991
14.	163	Rashard Casey	2000
15.	162	Michael Robinson	2005
	(	CAREER COMPLETIONS	
1.	693	Christian Hackenberg	2013-15
2.	606	Zack Mills	2001-04
3.	513	Matt McGloin	2009-12
4.	460	Anthony Morelli	2004-07
5.	444	Daryll Clark	2006-09
6.	401	Tony Sacca	1988-91
7.	378	Wally Richardson 1	992, 94-96
8.	371	Chuck Fusina	1975-78
			4004 04
9.	370	Kerry Collins	1991-94

	GAI	ME PASSING ATTEMPTS	
1.	55	Christian Hackenberg at Indiana	201
2.	54	Kerry Collins at BYU	199
3.	51	Rashard Casey vs. Iowa	200
	51	Matt McGloin vs. Northwestern	201
5.	50	Christian Hackenberg vs. Boston Co	oll. 201
6.	49	Zack Mills vs. Purdue	200
	49	Christian Hackenberg vs. Ohio Sta	te 201
8.	48	Wally Richardson vs. Wisconsin	199
	48	Matt McGloin vs. Ohio	201
10.	47	Christian Hackenberg vs. UCF	201
11.	46	Zack Mills at Minnesota	200
12.	45	Wally Richardson at Michigan St	. 199
	45	Matt McGloin vs. Ohio State	201
	45	Christian Hackenberg vs. Michigan	St. 201
15.	44	Zack Mills vs. Iowa	200
	44	Christian Hackenberg vs. Michiga	an 201
	44	Christian Hackenberg at Rutgers	
	SE <i>I</i>	ASON PASSING ATTEMPTS	
1.	484	Christian Hackenberg	201
2.	446	Matt McGloin	201
3.	402	Anthony Morelli	200
4.	392	Christian Hackenberg	201
5.	387	Trace McSorley	201
6.	386	Anthony Morelli	200
7.	381	Daryll Clark	200
8.	359	Christian Hackenberg	201
9.	335	Wally Richardson	199
10.	333	Zack Mills	200
11.	321	Daryll Clark	200
12.	311	Michael Robinson	200
13.	292	Todd Blackledge	198
	292	Tony Sacca	199
15.	279	Wally Richardson	199
	CAF	REER PASSING ATTEMPTS	
1.	1235	Christian Hackenberg	2013-1
2.	1082	Zack Mills	2001-0
3.	894	Matt McGloin	2009-1
4.	824	Tony Sacca	1988-9
5.	821	Anthony Morelli	2004-0
6.	814	Zack Mills	2001-0
7.	738	Daryll Clark	2006-0
8.	692	,	992, 94-9
9.	665	Chuck Fusina	1975-7
10.	658	Todd Blackledge	1980-8

		GAME TD PASSES	
	5	Tony Sacca vs. Georgia Tech	1991
	5	Rashard Casey vs. La. Tech	2000
3.	4	Tom Sherman vs. Pittsburgh	1967
	4	Chuck Fusina vs. Syracuse	1978
	4	Todd Blackledge vs. Temple	1982
	4	Todd Blackledge vs. Maryland	1982
	4	Todd Blackledge vs. Rutgers	1982
	4	John Sacca vs. Minnesota	1993
	4	Kerry Collins vs. Rutgers	1993
	4	Wally Richardson vs. Auburn	1995
	4	Zack Mills vs. Iowa	2002
	4	Michael Robinson at Illinois	2005
	4	Anthony Morelli vs. Buffalo	2007
	4	Daryll Clark vs. Michigan State	2008
	4	Matt McGloin vs. Northwestern	2010
	4	Matt McGloin vs. Navy	2012
	4	Matt McGloin vs. Indiana	2012
	4	Christian Hackenberg at Wiscons	
	4	Christian Hackenberg vs. Boston G	
	4	Trace McSorley vs. Michigan St	
	4	Trace McSorley vs. Wisconsin	2016
	4	•	2016
_	4	Trace McSorley vs. USC	2016
	•	SEASON TD PASSES	
	<b>29</b> 24	Trace McSorley Daryll Clark	<b>2016</b> 2009
	24	Matt McGloin	2009
	22	Todd Blackledge	1982
	21	Tony Sacca	1991
	21	Kerry Collins	1994
	20	Christian Hackenberg	2013
	19	Doug Strang	1983
	19	Anthony Morelli	2007
	19	Daryll Clark	2008
		CAREER TD PASSES	
	48	Christian Hackenberg	2013-15
	46	Matt McGloin	2009-12
	43	Daryll Clark	2006-09
		,	
	41	Todd Blackledge	1980-82
	41	Tony Sacca	1988-91
,	41	Zack Mills	2001-04
	39	Kerry Collins	1991-94
	37	Chuck Fusina	1975-78
	31	Anthony Morelli	2004-07
_	31	•	015-pres.
_		EASON TD PASS PCT.	
	8.08	Tom Shuman	1973
	7.95	Kerry Collins	1994
	7.85	Kevin Thompson	1999
	7.53	Todd Blackledge	1982
	7.49	Trace McSorley	2016
	7.41	Pete Liske	1962
	7.35	John Hufnagel	1971
	7.34	Doug Strang	1983
	7.19	Tony Sacca	1991
	6.94	John Hufnagel	1972
_	C	CAREER TD PASS PCT.	
	9.14	Elwood Petchel	1946-48
	7.67	Tom Shuman	1972-74
	7.07 <b>7.26</b>		1972-74 .015-pres
· !.			
	7.17	Mike McQueary	1994-97
	6.76	Galen Hall	1959-61
	6.76	Pete Liske	1961-63
	6.48	John Sacca	1992-93
	6.37	John Hufnagel	1970-72
	6.23	Todd Blackledge	1980-82
	5.94	Kerry Collins	1991-94
	SE	ASON YARDS/ATTEMPT	
	10.15	Kerry Collins	1994
		,	
!.	9.44	John Hufnagel	1972
•	9.33	Trace McSorley	2016
	9.03	Chuck Fusina	1977
	9.00	Milt Plum	1956
	8.71	John Hufnagel	1971
	8.67	Mike McQueary	1997
	8.54	Tom Shuman	1973
		Tom Shuman Tony Sacca	1973 1991

CAREER YARDS/ATTEMPT							
1.	8.90	Trace McSorley	2015-pres.				
2.	8.89	Mike McQueary	1994-97				
3.	8.69	John Hufnagel	1970-72				
4.	8.09	Chuck Fusina	1975-78				
5.	8.07	Kerry Collins	1991-94				
6.	7.91	Tom Shuman	1972-74				
7.	7.78	Daryll Clark	2006-09				
8.	7.49	Kevin Thompson	1996-99				
9.	7.46	Tom Sherman	1965-67				
10.	7.31	Todd Blackledge	1980-82				
		SON PASSING EFFICIEN					
1.	172.86	Kerry Collins	1994				
<b>2.</b> 3.	156.92	Trace McSorley	2016				
3. 4.	151.84	John Hufnagel	1971				
4. 5.	149.76	Tony Sacca John Hufnagel	1991				
5. 6.	148.04 146.38	Chuck Fusina	1972 1977				
o. 7.	145.03	Mike McQueary	1977				
7. 8.	143.73	Tom Shuman					
o. 9.			1973				
9. 10.	143.44 142.64	Daryll Clark Daryll Clark	2008 2009				
	CAR	EER PASSING EFFICIEN	ICY				
1.	152.09	Trace McSorley	2015-pres.				
2.	145.57	Mike McQueary	1994-97				
3.	140.83	John Hufnagel	1970-72				
4.	140.41	Daryll Clark	2006-09				
5.	137.33	Kerry Collins	1991-94				
6.	136.68	Tom Shuman	1972-74				
7.	132.48	Chuck Fusina	1975-78				
8.	128.32	Matt McGloin	2009-12				
9.	127.71	Pete Liske	1961-63				
10.	127.00	Tom Bill	1987-90				
11.	121.88	Kevin Thompson	1996-99				
12.	121.83	Galen Hall	1959-61				
13.	121.44	Christian Hackenberg	2013-15				
14.	121.32	Todd Blackledge	1980-82				
15.	119.63	Tom Sherman	1965-67				
	SEA	SON INTERCEPTION PO	CT.				
1.	1.12	Matt McGloin	2012				
2.	1.46	Kerry Collins	1992				
3.	1.67	Christian Hackenberg	2015				
4.	1.71	Tony Sacca	1991				
5.	1.79	Wally Richardson	1995				
6.	1.86	Daryll Clark	2008				
7.	1.94	John Sacca	1992				
8.	1.96	John Shaffer	1986				
9.	2.07	Trace McSorley	2016				
10.	2.07	Anthony Morelli	2006				
11.	2.47	Pete Liske	1962				
12.	2.48	Anthony Morelli	2007				
13.	2.55	Christian Hackenberg	2013				
14.	2.59	Rashard Casey	2000				
15.	2.62	Daryll Clark	2009				
CAREER INTERCEPTION PCT.							
	UAII						
1.	1.87	Trace McSorley	-				
2.	<b>1.87</b> 2.02	Wally Richardson	1992, 94-96				
2. 3.	<b>1.87</b> 2.02 2.10	Wally Richardson Matt McGloin	1992, 94-96 2009-12				
2. 3. 4.	1.87 2.02 2.10 2.14	Wally Richardson Matt McGloin Anthony Morelli	1992, 94-96 2009-12 2004-07				
2. 3. 4. 5.	1.87 2.02 2.10 2.14 2.17	Wally Richardson Matt McGloin Anthony Morelli Daryll Clark	1992, 94-96 2009-12 2004-07 2006-09				
2. 3. 4.	1.87 2.02 2.10 2.14 2.17 2.31	Wally Richardson Matt McGloin Anthony Morelli Daryll Clark John Sacca	1992, 94-96 2009-12 2004-07 2006-09 1992-93				
2. 3. 4. 5. 6.	1.87 2.02 2.10 2.14 2.17 2.31 2.31	Wally Richardson Matt McGloin Anthony Morelli Daryll Clark John Sacca Anthony Morelli	1992, 94-96 2009-12 2004-07 2006-09 1992-93 2004-07				
2. 3. 4. 5. 6.	1.87 2.02 2.10 2.14 2.17 2.31 2.31 2.51	Wally Richardson Matt McGloin Anthony Morelli Daryll Clark John Sacca Anthony Morelli Christian Hackenberg	1992, 94-96 2009-12 2004-07 2006-09 1992-93 2004-07 2013-15				
2. 3. 4. 5. 6.	1.87 2.02 2.10 2.14 2.17 2.31 2.31 2.51 2.82	Wally Richardson Matt McGloin Anthony Morelli Daryll Clark John Sacca Anthony Morelli Christian Hackenberg Pete Liske	1992, 94-96 2009-12 2004-07 2006-09 1992-93 2004-07 2013-15 1961-63				
2. 3. 4. 5. 6. 8. 9.	1.87 2.02 2.10 2.14 2.17 2.31 2.31 2.51 2.82 2.83	Wally Richardson Matt McGloin Anthony Morelli Daryll Clark John Sacca Anthony Morelli Christian Hackenberg Pete Liske Rashard Casey	1992, 94-96 2009-12 2004-07 2006-09 1992-93 2004-07 2013-15 1961-63				
2. 3. 4. 5. 6. 8. 9. 10.	1.87 2.02 2.10 2.14 2.17 2.31 2.31 2.51 2.82 2.83 3.20	Wally Richardson Matt McGloin Anthony Morelli Daryll Clark John Sacca Anthony Morelli Christian Hackenberg Pete Liske Rashard Casey Kerry Collins	1992, 94-96 2009-12 2004-07 2006-09 1992-93 2004-07 2013-15 1961-63 1997-2000				
2. 3. 4. 5. 6. 8. 9. 10. 11.	1.87 2.02 2.10 2.14 2.17 2.31 2.31 2.51 2.82 2.83 3.20 3.29	Wally Richardson Matt McGloin Anthony Morelli Daryll Clark John Sacca Anthony Morelli Christian Hackenberg Pete Liske Rashard Casey Kerry Collins Tom Shuman	1992, 94-96 2009-12 2004-07 2006-09 1992-93 2004-07 2013-15 1961-63 1997-2000 1991-94				
2. 3. 4. 5. 6. 8. 9. 10. 11. 12.	1.87 2.02 2.10 2.14 2.17 2.31 2.31 2.51 2.82 2.83 3.20 3.29 3.43	Wally Richardson Matt McGloin Anthony Morelli Daryll Clark John Sacca Anthony Morelli Christian Hackenberg Pete Liske Rashard Casey Kerry Collins Tom Shuman Kevin Thompson	1992, 94-96 2009-12 2004-07 2006-09 1992-93 2004-07 2013-15 1961-63 1997-2000 1991-94 1972-74 1996-99				
2. 3. 4. 5. 6. 8. 9. 10. 11.	1.87 2.02 2.10 2.14 2.17 2.31 2.31 2.51 2.82 2.83 3.20 3.29	Wally Richardson Matt McGloin Anthony Morelli Daryll Clark John Sacca Anthony Morelli Christian Hackenberg Pete Liske Rashard Casey Kerry Collins Tom Shuman	2015-pres. 1992, 94-96 2009-12 2004-07 2006-09 1992-93 2004-07 2013-15 1961-63 1997-2000 1991-94 1972-74 1996-99 1994-97 2001-04				



# 200-YARD PASSING GAMES

	Att.	TD Game, Seasor
Christian H	ackenb	erg [21]
278	31	2vs. Syracuse, 2013
311	33	1 vs. Eastern Michigan, 2013
262	28	1vs. UCF, 201
340	55	3at Indiana, 201
305	44	3vs. Michigan, 201
		3 .
240	32	1vs. Illinois, 201
212	23	1 vs. Purdue, 201
217	33	2vs. Nebraska, 201
339	30	4at Wisconsin, 201
454	47	1vs. UCF, 201
319	36	3vs. Akron, 201
309	44	0at Rutgers, 201
216	45	0vs. Northwestern, 201
224	49	1 vs. Ohio State, 201-
371	50	4 vs. Boston College, 201-
296	35	3vs. San Diego State, 201
262	39	2vs. Indiana, 201
315	29	3vs. Maryland, 201
266	29	•
		2vs. Illinois, 201
205	40	0at Northwestern, 201
257	39	2at Michigan State, 201
Matt McGlo	in [10]	
		4
250	28	1vs. Michigan, 201
225	29	4vs. Northwestern, 201
315	31	2vs. Indiana, 201
312	43	2vs. Michigan State, 201
211	41	1vs. Florida, 201
220	17	3vs. Eastern Michigan, 201
204	22	1at Indiana, 201
260	48	2 vs. Ohio, 201
231	21	4vs. Navy, 201
318	36	1vs. Temple, 2012
211	30	1 at Illinois, 2012
282	51	2vs. Northwestern, 2012
289		•
	38	2at lowa, 201
327	45	2 vs. Ohio State, 201
321	36	2at Purdue, 201
240	37	1at Nebraska, 2012
395	32	4vs. Indiana, 201
200	37	1vs. Wisconsin, 2012
		,,
Kerry Collir	ıs [16]	
249	30	2 at West Virginia, 199.
317	54	1 at BYU, 1992
222	25	4vs. Rutgers, 1993
444		
	79	ys Indiana 199
215	29	
215 278	30	1at Northwestern, 199
215 278 352	30 42	1at Northwestern, 199. 3at Michigan State, 199.
215 278 352 260	30 42 23	1at Northwestern, 199. 3at Michigan State, 199. 3at Minnesota, 199
215 278 352	30 42	1at Northwestern, 199. 3at Michigan State, 199. 3at Minnesota, 199
215 278 352 260	30 42 23	1        at Northwestern, 199           3        at Michigan State, 199           3        at Minnesota, 199           2        vs. USC, 199
215 278 352 260 248	30 42 23 33	1at Northwestern, 199. 3at Michigan State, 199 3at Minnesota, 199. 2s. USC, 199. 2s. Rutgers, 199.
215 278 352 260 248 328 286	30 42 23 33 16 19	1at Northwestern, 199. 3at Michigan State, 199 3at Minnesota, 199. 2vs. USC, 199. 2vs. Rutgers, 199. 3at Temple, 199.
215 278 352 260 248 328 286 231	30 42 23 33 16 19 32	1        at Northwestern, 199.           3         at Michigan State, 199.           3         at Minnesota, 199.           2         vs. USC, 199.           2         vs. Rutgers, 199.           3         at Temple, 199.           3        at Michigan, 199.
215 278 352 260 248 328 286 231 265	30 42 23 33 16 19 32 23	1at Northwestern, 199. 3at Michigan State, 199. 3at Minnesota, 199. 2vs. UsC, 199. 2vs. Rutgers, 199. 3at Temple, 199. 3at Michigan, 199. 2vs. Ohio State, 199.
215 278 352 260 248 328 286 231	30 42 23 33 16 19 32	1at Northwestern, 199. 3at Michigan State, 199. 3at Minnesota, 199. 2vs. USC, 199. 2vs. Rutgers, 199. 3at Temple, 199. 3at Michigan, 199. 2vs. Ohio State, 199. 2at Indiana, 199.
215 278 352 260 248 328 286 231 265	30 42 23 33 16 19 32 23	1at Northwestern, 199. 3at Michigan State, 199. 3at Minnesota, 199. 2vs. USC, 199. 2vs. Rutgers, 199. 3at Temple, 199. 3at Michigan, 199. 2vs. Ohio State, 199. 2at Indiana, 199.
215 278 352 260 248 328 286 231 265 213	30 42 23 33 16 19 32 23 32	1at Northwestern, 199. 3at Michigan State, 199. 3at Minnesota, 199. 2vs. USC, 199. 2vs. Rutgers, 199. 3at Temple, 199. 3at Temple, 199. 2vs. Ohio State, 199. 2at Ildiana, 199. 1at Illinois, 199.
215 278 352 260 248 328 286 231 265 213 300	30 42 23 33 16 19 32 23 32 38	1at Northwestern, 199. 3at Michigan State, 199 3at Minnesota, 199. 2vs. USC, 199. 2vs. Rutgers, 199. 3at Temple, 199. 3at Michigan, 199. 2vs. Ohio State, 199. 2at Indiana, 199. 1at Illinois, 199. 1at Illinois, 199.
215 278 352 260 248 328 286 231 265 213 300 289 200	30 42 23 33 16 19 32 23 32 38 24 30	1at Northwestern, 199. 3at Michigan State, 199 3at Minnesota, 199. 2vs. USC, 199. 2vs. Rutgers, 199. 3at Temple, 199. 3at Michigan, 199. 2vs. Ohio State, 199. 2at Indiana, 199. 1at Illinois, 199. 1at Illinois, 199.
215 278 352 260 248 328 286 231 265 213 300 289 200	30 42 23 33 16 19 32 23 32 38 24 30	1at Northwestern, 199. 3at Michigan State, 199 3at Minnesota, 199. 2vs. USC, 199. 2vs. Rutgers, 199. 3at Temple, 199. 3at Michigan, 199. 2vs. Ohio State, 199. 2at Indiana, 199. 1at Illinois, 199. 1at Illinois, 199.
215 278 352 260 248 328 286 231 265 213 300 289 200 Zack Mills	30 42 23 33 16 19 32 23 32 38 24 30	1at Northwestern, 199. 3at Michigan State, 199 3at Minnesota, 199. 2vs. USC, 199. 2vs. Rutgers, 199. 3at Temple, 199. 3at Michigan, 199. 2vs. Ohio State, 199. 2at Ildiana, 199. 1at Illinois, 199. 1vs. Michigan State, 199. 0vs. Oregon, 199.
215 278 352 260 248 328 286 231 265 213 300 289 200 Zack Mills	30 42 23 33 16 19 32 23 32 38 24 30	1at Northwestern, 199. 3at Michigan State, 199 3at Minnesota, 199. 2vs. USC, 199. 2vs. USC, 199. 3at Temple, 199. 3at Michigan, 199. 2vs. Ohio State, 199. 2at Indiana, 199. 1at Illinois, 199. 1vs. Michigan State, 199. 0vs. Oregon, 199.
215 278 352 260 248 328 286 231 265 213 300 289 200 Zack Mills	30 42 23 33 16 19 32 23 32 38 24 30 [16] 24 38	1      at Northwestern, 199.         3       at Michigan State, 199.         2      vs. USC, 199.         2      vs. USC, 199.         2      vs. Rutgers, 199.         3      at Temple, 199.         2      vs. Ohio State, 199.         2      at Illinois, 199.         1      at Illinois, 199.         1      vs. Michigan State, 199.         0      vs. Oregon, 199.         1      vs. Michigan, 199.         1      vs. Michigan, 199.         1      vs. Michigan, 199.         2      vs. Michigan, 200.
215 278 352 260 248 328 286 231 265 213 300 289 200 Zack Mills	30 42 23 33 16 19 32 23 32 38 24 30 <b>[16]</b> 24 38 32	1at Northwestern, 199. 3at Michigan State, 199. 3at Minnesota, 199. 2vs. USC, 199. 2vs. Rutgers, 199. 3at Temple, 199. 3
215 278 352 260 248 328 286 231 265 213 300 289 200 Zack Mills   240 244 280 280	30 42 23 33 16 19 32 23 32 38 24 30 <b>[16]</b> 24 38 32 33	1at Northwestern, 199. 3at Michigan State, 199. 3at Minnesota, 199. 2vs. USC, 199. 2vs. Rutgers, 199. 3at Temple, 199. 3at Michigan, 199. 2vs. Ohio State, 199. 2
215 278 352 260 248 328 286 231 265 213 300 289 200 Zack Mills	30 42 23 33 16 19 32 23 32 38 24 30 <b>[16]</b> 24 38 32	1at Northwestern, 199. 3at Michigan State, 199. 3at Minnesota, 199. 2vs. USC, 199. 2vs. Rutgers, 199. 3at Temple, 199. 3at Michigan, 199. 2vs. Ohio State, 199. 2
215 278 352 260 248 328 286 231 265 213 300 289 200 Zack Mills   240 244 280 280	30 42 23 33 16 19 32 23 32 38 24 30 <b>[16]</b> 24 38 32 33	1at Northwestern, 199. 3at Michigan State, 199. 2vs. USC, 199. 2vs. USC, 199. 3at Minnesota, 199. 3at Michigan, 199. 2vs. Ohio State, 199. 2vs. Ohio State, 199. 1at Illinois, 199. 1vs. Michigan State, 199. 0vs. Oregon, 199. 1vs. Michigan State, 200. 2vs. Michigan, 200. 2vs. Michigan, 200. 2vs. Ohio State, 200. 2vs. Southern Mississippi, 200. 1at Michigan State, 200.
215 278 352 260 248 328 286 231 265 213 300 289 200 Zack Mills   240 244 280 280 280	30 42 23 33 16 19 32 23 38 24 30 [16] 24 38 32 33 24 19	1at Northwestern, 199. 3at Michigan State, 199 2vs. USC, 199. 2vs. USC, 199. 3at Temple, 199. 3at Temple, 199. 3at Michigan, 199. 2vs. Ohio State, 199. 2at Indiana, 199. 1at Illinois, 199. 1vs. Michigan State, 199. 0vs. Oregon, 199. 1vs. Miami (Fla.), 200 0vs. Michigan, 200 2vs. Ohio State, 200 2vs. Ohio State, 200 1at Michigan, 200 2vs. Southern Mississippi, 200 1at Michigan State, 200 0vs. Nebraska, 200
215 278 352 260 248 328 286 231 265 213 300 289 200 Zack Mills   240 244 280 280 280 249 399	30 42 23 33 16 19 32 23 38 24 30 [16] 24 38 32 33 32 32 38 24 39 24 38 30 24 30 24 31 32 24 38 30 24 30 30 30 30 30 30 30 30 30 30 30 30 30	1at Northwestern, 199. 3at Michigan State, 199. 2
215 278 352 260 248 328 286 231 265 213 300 289 200 Zack Mills   240 244 280 280 240 259 399 287	30 42 23 33 16 19 32 23 38 24 30 [16] 24 38 32 24 32 33 32 24 32 32 32 32 32 32 32 32 32 32 32 32 32	1at Northwestern, 199. 3at Michigan State, 199. 2
215 278 352 260 248 328 286 231 265 213 300 289 200 Zack Mills ( 240 244 280 280 240 259 399 399 287 264	30 42 23 33 16 19 32 23 32 24 30 [16] 24 38 32 24 30 24 31 24 32 24 32 24 32 24 32 24 32 24 32 24 32 24 32 24 32 24 32 24 32 32 24 32 32 32 32 32 32 32 32 32 32 32 32 32	1at Northwestern, 199. 3at Michigan State, 199. 2vs. USC, 199. 2vs. USC, 199. 3at Minnesota, 199. 2vs. USC, 199. 3at Temple, 199. 3at Michigan, 199. 2vs. Ohio State, 199. 2at Illinois, 199. 1at Illinois, 199. 1vs. Michigan State, 199. 0vs. Oregon, 199. 1vs. Michigan, 200. 2vs. Ohio State, 200. 2vs. Ohio State, 200. 2vs. Ohio State, 200. 3vs. Miami (Fla.), 200. 4vs. Nebraska, 200. 5vs. Nebraska, 200. 6vs. Nebraska, 200. 7vs. lowa, 200. 8vs. lowa, 200. 9at Michigan, 200.
215 278 352 260 248 328 286 231 265 213 300 289 200 Zack Mills   240 244 280 280 240 259 399 287	30 42 23 33 16 19 32 23 38 24 30 [16] 24 38 32 24 32 33 32 24 32 32 32 32 32 32 32 32 32 32 32 32 32	1at Northwestern, 199. 3at Michigan State, 199. 2vs. USC, 199. 2vs. USC, 199. 3at Minnesota, 199. 2vs. USC, 199. 3at Temple, 199. 3at Michigan, 199. 2vs. Ohio State, 199. 2at Illinois, 199. 1at Illinois, 199. 1vs. Michigan State, 199. 0vs. Oregon, 199. 1vs. Michigan, 200. 2vs. Ohio State, 200. 2vs. Ohio State, 200. 2vs. Ohio State, 200. 3vs. Miami (Fla.), 200. 4vs. Nebraska, 200. 5vs. Nebraska, 200. 6vs. Nebraska, 200. 7vs. lowa, 200. 8vs. lowa, 200. 9at Michigan, 200.
215 278 352 260 248 328 286 231 265 213 300 289 200 Zack Mills ( 240 244 280 280 240 259 399 399 287 264	30 42 23 33 16 19 32 23 38 24 30 [16] 24 38 32 24 30 24 31 24 32 24 32 24 32 24 32 24 32 24 32 24 32 24 32 24 32 24 32 24 32 32 32 32 32 32 32 32 32 32 32 32 32	1at Northwestern, 199. 3at Michigan State, 199. 2vs. USC, 199. 2vs. USC, 199. 3at Minnesota, 199. 2vs. USC, 199. 3at Temple, 199. 3at Michigan, 199. 2vs. Ohio State, 199. 2at Indiana, 199. 1at Illinois, 199. 1vs. Michigan State, 199. 0vs. Oregon, 199. 1vs. Michigan State, 200. 2vs. Michigan, 200. 2vs. Ohio State, 200. 2vs. Southern Mississippi, 200. 1at Michigan, 200. 0vs. Nebraska, 200. 4vs. Iowa, 200. 0vs. Iowa, 200. 2vs. Iowa, 200. 2at Michigan, 200. 2vs. Virginia, 200.
215 278 352 260 248 328 286 231 265 213 300 289 200 <b>Zack Mills</b> ( 240 244 280 280 240 259 399 287 264 227	30 42 23 33 31 16 19 32 23 38 24 30 [16] 24 38 32 24 30 24 19 22 33 24 19 21 19 19 21 21 21 21 21 21 21 21 21 21 21 21 21	1at Northwestern, 199. 3at Michigan State, 199. 2
215 278 352 260 248 328 286 231 265 213 300 289 200  Zack Mills   240 244 280 280 240 259 399 287 264 227 253 230	30 42 23 33 16 19 32 23 38 24 30 30 [16] 24 19 22 33 22 31 21 19 19 19 19 19 19 19 19 19 19 19 19 19	1at Northwestern, 199. 3at Minnesota, 199. 2
215 278 352 260 248 328 286 231 265 213 300 289 200 Zack Mills   240 244 280 280 240 240 259 399 287 264 227 253 230 251	30 42 23 31 16 19 32 23 38 24 30 [16] 24 38 32 33 24 19 23 21 19 47 36 41	1at Northwestern, 199: 3at Michigan State, 199: 2
215 278 352 260 248 328 286 231 265 213 300 289 200  Zack Mills   240 244 280 280 240 259 399 287 264 227 253 230	30 42 23 33 16 19 32 23 38 24 30 30 [16] 24 19 22 33 21 19 19 19 19 19 19 19 19 19 19 19 19 19	2

Yards	Att.	TD Game, Season
Daryll Clark	[14]	
215	23	2vs. Oregon State, 200
220	26	0at Purdue, 200
244	25	1at Wisconsin, 200
240	36	2vs. Indiana, 200
341	26	4vs. Michigan State, 200
273	36	2vs. USC, 200
353	40	3vs. Akron, 200
240	31	3vs. Syracuse, 200
234	19	3vs. Eastern Illinois, 200
287	32	1vs. Minnesota, 200
230	27	4at Michigan, 200
274	31	1at Northwestern, 200
310	27	4 at Michigan State, 200
216	35	1vs. LSU, 2010 Capital Or
01 1 5 .	[44]	•
Chuck Fusin		
261	25	2 at West Virginia, 197
219	19	2 at Temple, 197
212	27	2at Miami (Fla.), 197
245	23	1vs. Houston, 197
286	29	2vs. Maryland, 197
230	32	1 vs. Kentucky, 197
315	36	2 at NC State, 197
249	22	3vs. Temple, 197
211	24	1 at Kentucky, 197
293	27	3vs. Syracuse, 197
234	29	1vs. Maryland, 197
		,
Anthony Mo		
206	32	3vs. Akron, 200
288	33	0vs. Northwestern, 200
281	34	2at Minnesota, 200
220	37	2vs. Michigan State, 200
295	38	3vs. FIU, 200
202	27	4vs. Buffalo, 200
298	38	1at Illinois, 200
233	31	1vs. lowa, 200
216	28	1vs. Wisconsin, 200
210	35	1vs. Purdue, 200
260	33	3 at Temple, 200
Tony Sacca	[11]	
215	27	0vs. Syracuse, 198
206	20	2vs. BYU, 198
243	32	0vs. Texas, 199
243	34	1at USC, 199
277	34	3at Notre Dame, 199
206	24	5vs. Georgia Tech, 199
236	40	1at USC, 199
292		
211	22 21	1vs. Boston College, 199 2at Temple, 199
263	38	
		2at Miami (Fla.), 199
220	28	0vs. Rutgers, 199
Trace McSo	rley (11	1]
209	31	2vs. Kent State, 201
332	35	1at Pitt, 201
287	24	1vs. Temple, 201
335	41	1vs. Minnesota, 201
228	23	3at Purdue, 201
240	18	2vs. lowa, 201
332	30	2at Indiana, 201
210	33	1at Rutgers, 201
376	23	4vs. Michigan State, 201
384	31	4vs. Wisconsin, 201
254	29	4vs. USC, 201
	_	_
Todd Blackle		
358	41	2at Miami (Fla.), 198
262	23	2at Pittsburgh, 198
203	25	4vs. Temple, 198
262	30	4vs. Maryland, 198
213	24	4vs. Rutgers, 198
295	39	3vs. Nebraska, 198
234	36	2at Alabama, 198
	27	1at Alabana, 198
1/11		at poston conede, 170
243 228	23	1vs. Georgia, 198

Yards	Att.	TD Game, Season
Wally Richa	rdson	
252	26	3at Rutgers, 1995
259	48	1vs. Wisconsin, 1995
281	29	2at Purdue, 1995
202	24	2at lowa, 1995
220	45	2at Michigan State, 1995
217	24	4vs. Auburn, 1996 Outback
246	28	0at Wisconsin, 1996
201	22	2vs. Northwestern, 1996
281	31	1vs. Michigan State, 1996
Michael Rol		•
379	43	2vs. Wisconsin, 2003
220	17	3vs. Cincinnati, 2005
274	23	3vs. Central Michigan, 2005
271	36	3at Northwestern, 2005
239	34	0at Michigan, 2005
213	29	0vs. Purdue, 2005
238	28	2vs. Wisconsin, 2005
253	39	1vs. Florida State, 2005
John Hufna		
220	19	1at Tennessee, 1971
202	20	1 at Illinois, 1972
290	30	1vs. Maryland, 1972
212	19	1vs. NC State, 1972
271	22	2 at Boston College, 1972
260	30	3vs. Pittsburgh, 1972
Mike McQu	earv (6	]
366	36	2vs. Pittsburgh, 1997
219	18	3at Louisville, 1997
266	21	3 at Illinois, 1997
222	23	0at Northwestern, 1997
253	24	2at Purdue, 1997
269	19	3vs. Wisconsin, 1997
		3vs. wisconsiii, 1997
Doug Stranç		3vs. lowa, 1983
254	36	
241	21	3vs. Alabama, 1983
220	26	3vs. West Virginia, 1983
274	24	3vs. Notre Dame, 1983
246	23	2at Pittsburgh, 1983
Rob Bolden		2
239	29	2vs. Youngstown State, 2010
217	27	1vs. Kent State, 2010
223	28	0vs. Temple, 2010
212	37	0at lowa, 2010
Kevin Thom	ipson (	4]
246	32	1at Minnesota, 1998
269	26	1vs. Illinois, 1998
232	29	0vs. Pittsburgh, 1999
263	37	1vs. Michigan, 1999
Rashard Ca		
208	24	2vs. Illinois, 2000
302	51	1vs. lowa, 2000
218	18	3vs. Michigan State, 2000
John Sacca	[3]	
303	37	3at Rutgers, 1992
288	41	1vs. Boston College, 1992
274	32	4vs. Minnesota, 1993
	an [3]	
Tom Sherm		2vs. Boston College, 1966
Tom Sherm 221	26	
	26 32	1at Navy, 1967
221		1at Navy, 1967 4vs. Pittsburgh, 1967
221 214 209	32 24	1at Navy, 1967
214 209 <b>Matt Knizne</b>	32 24 er [2]	1at Navy, 1967 4vs. Pittsburgh, 1967
221 214 209	32 24	1at Navy, 1967
221 214 209 <b>Matt Knizne</b> 200 215	32 24 er [2] 27 26	1at Navy, 1967 4vs. Pittsburgh, 1967 1vs. Temple, 1987
221 214 209 <b>Matt Knizne</b> 200 215 <b>Matt Senne</b>	32 24 er [2] 27 26 ca [2]	1
221 214 209 <b>Matt Knizne</b> 200 215	32 24 er [2] 27 26	1at Navy, 1967 4vs. Pittsburgh, 1967 1vs. Temple, 1987

Galen Hall (at Pittsburgh, 1961); Dan Lonergan (vs. Nebraska, 1983); Tony Rados (vs. West Virginia, 1953); John Shaffer (vs. Temple, 1985); Tom Shuman (vs. Baylor, 1975); Jack White (at California, 1965)

# **RECEIVING RECORDS**

	]	RECEPTIONS	
Game:	14	DaeSean Hamilton vs. Ohio St.	2014
By a senior:	11	O.J. McDuffie vs. Boston College	1992
By a junior:	13	Freddie Scott vs. Wisconsin	199
By a sophomore:	11	Deon Butler vs. Northwestern	200
		Chris Godwin at Michigan State	201
By a freshman:	14	DaeSean Hamilton vs. Ohio St.	201
Season:	97	Allen Robinson	201
By a senior:	63	O.J. McDuffie	199
		Bobby Engram	199
By a junior:	97	Allen Robinson	201
By a sophomore:	77	Allen Robinson	201
By a freshman:	82	DaeSean Hamilton	201
By a wide receiver:	97	Allen Robinson	201
By a tight end:	48	Mike Gesicki	201
By a running back:	41	Larry Johnson	200
Career:	179	Deon Butler 20	05-0
By a wide receiver:	179	Deon Butler 20	05-0
By a tight end:	87	Andrew Quarless 20	06-0
By a running back:	88	Tony Hunt 20	03-0

	RECE	IVING YARDAGE	
Game:	216	Deon Butler vs. Northwestern	200
By a senior:	212	O.J. McDuffie vs. Boston Colleg	e 199
By a junior:	187	Chris Godwin vs. USC	201
By a sophomore:	216	Deon Butler vs. Northwestern	200
By a freshman:	165	DaeSean Hamilton vs. UCF	201
Season:	1432	Allen Robinson	201
By a senior:	1084	Bobby Engram	199
By a junior:	1432	Allen Robinson	201
By a sophomore:	1101	Chris Godwin	201
By a freshman:	899	DaeSean Hamilton	201
By a wide receiver:	1432	Allen Robinson	201
By a tight end:	679	Mike Gesicki	201
By a running back:	402	Saquon Barkley	201
Career:	3026	Bobby Engram 1991	, 93-9
By a wide receiver:	3026	Bobby Engram 1991	, 93-9
By a tight end:	1343	Ted Kwalick 1	966-6
By a running back:	799	Tony Hunt 2	003-0
R	ECEIVI	NG YARDAGE AVG.	

	Т	OUCHDOWNS	
Game:	4	Bobby Engram vs. Minnesota	1993
By a senior:	3	Bobby Engram at Rutgers	1995
•		Joe Jurevicius at Louisville	1997
		Tony Johnson vs. Indiana	2003
By a junior:	2	15 times	
		Last: Chris Godwin vs. USC	2016
By a sophomore:	4	Bobby Engram vs. Minnesota	1993
By a freshman:	2	Kyle Brady vs. Cincinnati	1991
•		Deon Butler vs. Central Mich.	2005
		Deon Butler vs. Wisconsin	2005
Season:	13	Bobby Engram	1993
By a senior:	11	Bobby Engram	1995
By a junior:	11	Chris Godwin	2016
By a sophomore:	13	Bobby Engram	1993
By a freshman:	9	Deon Butler	2005
By a wide receiver:	13	Bobby Engram	1993
By a tight end:	5	Bob Parsons	1971
		Dan Natale	1972
		Jesse James	2012
		Mike Gesicki	2016
By a running back:	5	Curt Warner	1982
Career:	31	Bobby Engram 199°	, 93-95
By a wide receiver:	31	Bobby Engram 199°	, 93-95
By a tight end:	11	Jesse James 2	2012-14
By a running back:	9	Eric McCoo 199	8-2001

## CAREER RECEIVING YARDAGE

Season:

Career:

	Yards	Rec.	TD	Player	Years
1.	3026	167	31	Bobby Engram	1991, 93-95
2.	2771	179	22	Deon Butler	2005-08
3.	2479	177	17	Allen Robinson	2011-13
4.	2421	154	18	Chris Godwin	2014-16
5.	2395	144	18	Derek Moye	2008-11
6.	2015	158	13	Jordan Norwood	2005-08
7.	2008	110	10	Bryant Johnson	1999-2002
8.	2006	109	25	Kenny Jackson	1980-83
9.	1988	125	16	O.J. McDuffie	1988-92
10.	1985	161	9	DaeSean Hamilton	2014-pres.
11.	1894	94	15	Joe Jurevicius	1994-97
12.	1837	117	5	Jack Curry	1965-67
13.	1825	108	15	Terry Smith	1988-91
14.	1743	161	9	Derrick Williams	2005-08
15.	1702	107	11	Tony Johnson	2000-03
16.	1520	93	11	Freddie Scott	1993-95
17.	1437	88	8	Chafie Fields	1996-99
18.	1343	86	10	Ted Kwalick	1966-68
19.	1263	65	11	Scott Fitzkee	1975-78
20.	1222	69	9	David Daniels	1988-90
21.	1132	71	5	Eddie Drummond	1998-2001
22.	1058	56	7	Jimmy Cefalo	1974-77
23.	1038	67	8	Dan Natale	1972-74
24.	1016	66	4	Mickey Shuler	1975-77
25.	952	58	4	Gregg Garrity	1980-82

## **CAREER LEADERS**



36.1 Jimmy Scott (12-433, 3 TD) 1972

30.7 Jimmy Scott (23-705, 6 TD) 1971-73

Bobby Engram 3026 yards



Deon Butler 2771 yards



Allen Robinson 2479 yards

## CAREER RECEIVING TOUCHDOWNS

1.	31	Bobby Engram	1991, 93-95
2.	25	Kenny Jackson	1980-83
3.	22	Deon Butler	2005-08
4.	18	Derek Moye	2008-11
	18	Chris Godwin	2014-16
6.	17	Allen Robinson	2011-13
7.	16	O.J. McDuffie	1988-92
8.	15	Terry Smith	1988-91
	15	Joe Jurevicius	1994-97
10.	13	Jordan Norwood	2005-08

## SEASON RECEIVING TOUCHDOWNS

1.	13	Bobby Engram	1993
2.	11	Bobby Engram	1995
	11	Allen Robinson	2012
	11	Chris Godwin	2016
4.	10	Joe Jurevicius	1997
5.	9	O.J. McDuffie	1992
	9	Freddie Scott	1994
	9	Deon Butler	2005
8.	8	Terry Smith	199
	8	Derek Moye	2010



# **RECORDS**

## CAREER RECEPTIONS

	Rec.	Yards	Avg.	TD	Player	Years
1.	179	2771	15.5	22	Deon Butler	2005-08
2.	177	2474	14.0	17	Allen Robinson	2011-13
3.	167	3026	18.1	31	Bobby Engram	1991, 93-95
4.	161	1743	10.8	9	Derrick Williams	2005-08
	161	1985	12.3	9	DaeSean Hamilton	2014-pres.
6.	158	2015	12.7	13	Jordan Norwood	2005-08
7.	154	2421	15.7	18	Chris Godwin	2014-16
8.	144	2395	16.6	18	Derek Moye	2008-11
9.	125	1988	15.9	16	O.J. McDuffie	1988-92
10.	117	1837	15.7	5	Jack Curry	1965-67
11.	110	2008	18.3	10	Bryant Johnson	1999-2002
12.	109	2006	18.4	25	Kenny Jackson	1980-83
13.	108	1825	16.9	15	Terry Smith	1988-91
14.	107	1702	15.9	11	Tony Johnson	2000-03
15.	94	1894	20.1	15	Joe Jurevicius	1994-97
16.	93	1520	16.3	11	Freddie Scott	1993-95
17.	90	1181	12.9	8	Geno Lewis	2013-15
18.	88	1437	16.3	8	Chafie Fields	1996-99
19.	88	799	9.1	3	Tony Hunt	2003-06
20.	87	1146	13.2	8	Andrew Quarless	2006-09







## **SEASON RECEIVING YARDAGE**

	Yards	Rec.	TD	Player	Year
1.	1432	97	6	Allen Robinson	2013
2.	1101	69	5	Chris Godwin	2015
3.	1084	63	11	Bobby Engram	1995
4.	1029	52	7	Bobby Engram	1994
5.	1018	77	11	Allen Robinson	2012
6.	982	59	11	Chris Godwin	2016
6.	977	63	9	O.J. McDuffie	1992
7.	973	47	9	Freddie Scott	1994
8.	917	48	4	Bryant Johnson	2002
9.	899	82	2	DaeSean Hamilton	2014
10.	885	53	8	Derek Moye	2010
11.	873	48	13	Bobby Engram	1993
12.	869	41	4	Joe Jurevicius	1996
13.	866	51	3	Bryant Johnson	2001
14.	846	55	8	Terry Smith	1991
15.	817	39	10	Joe Jurevicius	1997
16.	810	47	7	Deon Butler	2008
17.	790	46	6	O.J. McDuffie	1991
18.	785	48	6	Derek Moye	2009
19.	751	55	2	Geno Lewis	2014
20.	697	41	7	Kenny Jackson	1982

## **SEASON RECEPTIONS**

	Rec.	Yards	Avg.	TD	Player	Year
1.	97	1432	14.8	6	Allen Robinson	2013
2.	82	899	11.0	2	DaeSean Hamilton	2014
3.	77	1013	13.2	11	Allen Robinson	2012
4.	69	1101	16.0	5	Chris Godwin	2015
5.	63	977	15.5	9	O.J. McDuffie	1992
	63	1084	17.2	11	Bobby Engram	1995
7.	59	982	16.6	11	Chris Godwin	2016
8.	55	846	15.4	8	Terry Smith	1991
	55	529	9.6	3	Derrick Williams	2007
	55	751	13.7	2	Geno Lewis	2014
11.	53	885	16.7	8	Derek Moye	2010
12.	52	1029	19.8	7	Bobby Engram	1994
13.	51	866	17.0	3	Bryant Johnson	2001
14.	48	873	18.2	13	Bobby Engram	1993
	48	917	19.1	4	Bryant Johnson	2002
	48	637	13.3	2	Deon Butler	2006
	48	785	16.4	6	Derek Moye	2009
	48	679	14.1	5	Mike Gesicki	2016

## GAME RECEIVING YARDAGE

	Yards	Rec.	TD	Player/Game	Year
1.	216	11	0	Deon Butler vs. Northwestern	2006
2.	212	11	1	O.J. McDuffie vs. Boston College	1992
3.	203	9	1	Bobby Engram at Purdue	1995
4.	200	8	1	Bobby Engram vs. Rutgers	1994
5.	197	10	3	Allen Robinson vs. Indiana	2012
6.	187	9	2	Chris Godwin vs. USC	2016
7.	177	5	2	Chafie Fields at Miami (Fla.)	1999
8.	175	8	3	Bobby Engram at Rutgers	1995
9.	173	12	2	Allen Robinson at Indiana	2013
	173	12	1	Allen Robinson at Ohio State	2013
	173	8	1	Geno Lewis vs. UCF	2014
12.	169	8	1	Bobby Engram vs. Michigan St.	1994
13.	165	10	1	Terry Smith at USC	1991
	165	8	4	Bobby Engram vs. Minnesota	1993
	165	11	0	Allen Robinson vs. Illinois	2013
	165	11	0	DaeSean Hamilton vs. UCF	2014
17.	158	5	2	Kenny Jackson at Pittsburgh	1981
	158	6	2	Derek Moye at Indiana	2011
19.	156	4	1	Joe Jurevicius at Indiana	1996
20.	155	9	2	Len Krouse at Syracuse	1940
	155	6	2	Saeed Blacknall vs. Wisconsin	2016

## **SEASON RECEIVING YARDAGE LEADERS**

Season	n Player	Rec.	Yards	Avg.	TD	-
	•					-
1946	Sam Tamburo	7	126	18.0	1	
1947	Jeff Durkota	6	110	18.5	3	
1948	Sam Tamburo	17	301	17.7	3	
1949	Robert Hicks	10	196	19.6	2	
1950 1951	John Smidansky Don Malinak	23 14	383 138	16.7 9.9	2	
1951	Jesse Arnelle	33	291	8.8	2	
1953	Jim Garrity	30	349	11.6	1	
1954	Jack Sherry	11	160	14.5	1	
1955	Billy Kane	9	184	20.4	2	
1956	Billy Kane	16	232	14.4	0	
1957	Les Walters	24	440	18.3	5	
1958	Maurice Schleicher	9	127	14.1	0	
1959	Dick Hoak	14	167	11.9	0	
1960	Jim Kerr	13	163	12.5	2	
1961	Jim Schwab	16	257	16.1	0	
1962	Junior Powell	32	303	9.5	3	
1963	Dick Anderson	21	229	10.9	2	
1964	Bill Huber	25	347	13.9	1	
1965	Jack Curry	42	572	13.6	2	
1966 1967	Jack Curry Jack Curry	34 41	584 681	17.2 16.6	1 2	
1967	Ted Kwalick	31	403	13.0	2	
1966	Greg Edmonds	20	403 246	12.3	0	
1970	Greg Edmonds	38	506	13.3	6	
1971	Bob Parsons	30	489	15.6	5	
1972	Dan Natale	30	460	15.3	5	
1973	Gary Hayman	30	525	17.5	3	
1974	Jerry Jeram	17	259	15.2	2	
1975	Dick Barvinchak	17	327	19.2	0	
1976	Mickey Shuler	21	281	12.9	3	
1977	Mickey Shuler	33	600	18.2	1	
1978	Scott Fitzkee	37	630	17.0	6	
1979	Brad Scovill	26	331	12.7	3	
1980	Kenny Jackson	21	386	18.4	5 1	
1981 1982	Gregg Garrity Kenny Jackson	23 41	415 697	18.0 17.0	7	
1983	Kevin Baugh	36	547	15.2	5	
1984	Herb Bellamy	16	306	19.1	2	
1985	Ray Roundtree	15	285	19.0	2	
1986	D.J. Dozier	26	287	11.0	2	
1987	Blair Thomas	23	300	13.0	2	
1988	Michael Timpson	22	342	15.6	2	
1989	David Daniels	22	362	16.5	4	
1990	David Daniels	31	538	17.4	4	
1991 1992	Terry Smith O.J. McDuffie	55 63	846 977	15.4 15.5	8 9	
1992	Bobby Engram	48	873	18.2	13	
1994	Bobby Engram	52	1029	19.8	7	
1995	Bobby Engram	63	1084	17.2	11	
1996	Joe Jurevicius	41	869	21.2	4	
1997	Joe Jurevicius	39	817	20.9	10	
1998	Corey Jones	27	368	13.6	2	
1999	Chafie Fields	39	692	17.7	5	
2000	Tony Stewart	38	451	11.9	2	
2001	Bryant Johnson	51	866	17.0	3	
2002 2003	Bryant Johnson	48	917	19.1	4 4	
2003	Tony Johnson Tony Hunt	32 39	445 334	13.9 8.6	0	
2004	Deon Butler	37	691	18.7	9	
2006	Deon Butler	48	637	13.3	2	
2007	Derrick Williams	55	529	9.6	3	
2008	Deon Butler	47	810	17.2	7	
2009	Derek Moye	48	785	16.4	6	
2010	Derek Moye	53	885	16.7	8	
2011	Derek Moye	40	654	16.4	3	
2012	Allen Robinson	77	1018	13.2	11	
2013	Allen Robinson	97	1432	14.8	6	
2014	DaeSean Hamilton Chris Godwin	82 60	899 1101	11.0 16.0	2 5	
2015 2016	Chris Godwin	69 59	1101 982	16.0 16.6	5 11	
2010	CITIO GOGWIII	3)	702	10.0	- 11	

## 100 YARDS RECEIVING IN A GAME

By Two Players	
Jon Williams (119), Gregg Garrity (104) at Miami (Fla.)	1981
David Daniels (154), Terry Smith (100) vs. Florida State	1990
Bobby Engram (200), Freddie Scott (108) vs. Rutgers	1994
Bobby Engram (136), Freddie Scott (115) at Temple	1994
Bobby Engram (169), Freddie Scott (145) vs. Michigan State	1994
Bryant Johnson (146), Tony Johnson (111) vs. Iowa	2002
Matt Kranchick (136), Tony Johnson (122) vs. Wisconsin	2003
Jordan Norwood (113), Deon Butler (110) at Syracuse	2008
DaeSean Hamilton (165), Geno Lewis (173) vs. UCF	2014
Geno Lewis (109), DaeSean Hamilton (103) at Rutgers	2014
Saeed Blacknall (155), DaeSean Hamilton (118) vs. Wisconsin	2016



	TOP 10 CAREER RECEIVERS								
Season	Rec.	Yards	Avg.	TD	Season	Rec.	Yards	Avg.	TD
Bobby Eng	Bobby Engram					rwood			
1991	4	40	10.0	0	2005	32	422	13.2	0
1993	48	873	18.2	13	2006	45	472	10.5	2
1994	52	1029	19.8	7	2007	40	484	12.1	5
1995	63	1084	17.2	11	2008	41	637	15.5	6
Career	167	3026	18.1	31	Career	158	2015	12.7	13
Deon Butle	er				Bryant Jol	nnson			
2005	37	691	18.7	9	1999	7	140	20.0	2
2006	48	637	13.3	2	2000	4	85	21.3	1
2007	47	633	13.5	4	2001	51	866	17.0	3
2008	47	810	17.2	7	2002	48	917	19.1	4
Career	179	2771	15.5	22	Career	110	2008	18.3	10
Allen Robii	nson				Kenny Jac	kson			
2011	3	29	9.7	0	1980	21	386	18.4	5
2012	77	1018	13.2	11	1981	19	440	23.2	6
2013	97	1432	14.8	6	1982	41	697	17.0	7
Career	177	2479	14.0	17	1983	28	483	17.3	7
Chris Godw	/in				Career	109	2006	18.4	25
2014	25	321	12.8	2	O.J. McDuf	ffie			
2015	69	1101	16.0	5	1988	4	42	10.5	0
2016	59	982	16.6	11	1989	11	164	14.9	1
Career	154	2421	15.7	18	1990	1	15	15.0	0
Derek Moy	e				1991	46	790	17.2	6
2008	3	71	23.7	1	1992	63	977	15.5	9
2009	48	785	16.4	6	Career	125	1988	15.9	16
2010	53	885	16.7	8	DaeSean H	lamilton			
2011	40	654	16.4	3	2014	82	899	11.0	2
Career	144	2395	16.6	18	2015	45	580	12.9	6
					2016	34	506	14.9	1
					Career	161	1985	12.3	9




# 100-YARD RECEIVING GAMES

Yards	Rec.	TDGame, Season
Bobby Eng	jram (16)	
165	8	4vs. Minnesota, 1993
107	8	1vs. Rutgers, 1993
112	6	2vs. Indiana, 1993
132	8	1at Northwestern, 1993
106	3	2 at Michigan State, 1993
107	7	1vs. Tennessee, 1993
200	8	1vs. Rutgers, 1994
136	4	0 at Temple, 1994
102	6	1vs. Ohio State, 1994
169	8	1vs. Michigan State, 1994
106	7	0vs. Texas Tech, 1995
175	8	3at Rutgers, 1995
203	9	1 at Purdue, 1995
150	7	2at lowa, 1995
109	8	2 at Michigan State, 1995
113	4	2vs. Auburn, 1995
Allen Rob	inson [10	1
136	5	3vs. Navy, 2012
197	10	3vs. Indiana, 2012
133	7	1vs. Syracuse, 2013
129	7	1vs. Syracuse, 2012
143	9	1vs. Eastern Michigan, 2013
		•
173	12	2at Indiana, 2013
173	12	1 at Ohio State, 2013
165	11	0vs. Illinois, 2013
106	8	0vs. Nebraska, 2013
122	8	0at Wisconsin, 2013
Joe Jurev	icius [9]	
104	3	2vs. Northern Illinois, 1996
135	5	0at Wisconsin, 1996
156	4	1at Indiana, 1996
131	3	1vs. Northwestern, 1996
117	8	0at Michigan, 1996
108	7	1vs. Pittsburgh, 1997
150	4	3at Louisville, 1997
101	4	2vs. Wisconsin, 1997
117	8	0at Michigan State, 1997
Chris God	win [9]	
140	7	1vs. Boston College, 2014
103	3	0 at Ohio State, 2015
135	4	1vs. Maryland, 2015
104	8	0at Northwestern, 2015
109	11	2 at Michigan State, 2015
133	6	0vs. Georgia, 2015
117	7	1 vs. Temple, 2016
135	5	2vs. Michigan State, 2016
187	9	2 vs. USC, 2016
Bryant Io	hnson [8]	1
149	6 6	1vs. Miami (Fla.), 200
104	5	0vs. Michigan, 2001
129	8	
	-	0at Northwestern, 2001
132	10	1vs. Southern Mississippi, 2001
107	5	0 at Michigan State, 2001
147	8	0vs. Nebraska, 2002
146	8	2vs. lowa, 2002
138	7	1at Michigan, 2002
O.J. McDu	ffie [7]	
132	6	0vs. Boston College, 1991
104	8	0at Miami (Fla.), 1991
118	6	0vs. Temple, 1992
129	8	2at Rutgers, 1992
212	11	1vs. Boston College, 1992
112	8	1vs. Pittsburgh, 1992
111	6	0vs. Stanford, 1992
Deon Butl	er [6]	
108	5 (U)	) us Cantral Michigan 2001
100		2vs. Central Michigan, 2005
125	5	2vs. Wisconsin, 2005
125		
216	11	
216 110	7	0vs. Northwestern, 2006 2at Syracuse, 2008
216		

	Rec.	TDGame, Seaso
Kenny Ja	ckson [6]	
158	5	2 at Pittsburgh, 198
104	4	2 at Boston College, 198
122	7	0vs. NC State, 198
114	6	0at Notre Dame, 198
101	7 4	2vs. Notre Dame, 198
108		2at Pittsburgh, 198
Derek Mo	ye [6]	
138	6	1vs. Akron, 200
120	6	1vs. Minnesota, 200
123	6	1at Northwestern, 200
106 112	3 7	1vs. Illinois, 20
158	6	0 at Temple, 20°
		1at mulana, 20
Freddie S		
133	7	1at Minnesota, 19
133	6 3	1vs. USC, 199
108 115	4	1vs. Rutgers, 199
145	6	3 at Temple, 199 1vs. Michigan State, 199
110	13	1vs. Wisconsin, 19
		1
Terry Sm		
102	4	0vs. Texas, 19
100 165	5 10	1vs. Florida State, 199 1at USC, 199
144	8	1at USC, 199
114	6	0at Pittsburgh, 199
	Hamilton (	
165	11	0vs. UCF, 20
103 100	8 6	0at Rutgers, 20
126	14	0vs. Northwestern, 20 0vs. Ohio State, 20
118	8	0vs. Wisconsin, 20
		V
Ted Kwali		
109	8	0at Navy, 196
128 119	3	1at Boston College, 196
121	5	1at Syracuse, 196 1at Pittsburgh, 196
		_
	orwood [4	
110	6	0vs. Florida State, 200
116	8	1vs. Oregon State, 200
113	5 5	2at Syracuse, 200 0vs. Michigan State, 200
127		0 vs. Michigan State, 200
Jack Curi	ry [3]	
148	10	1vs. California, 196
140	9	1vs. Ohio, 190
103	7	1vs. Pittsburgh, 196
David Dar	niels [3]	
	n	2vs. Temple, 198
126	3	2 V3. ICITIPIC, 170
	9	1vs. Pittsburgh, 199
126	-	1vs. Pittsburgh, 199
126 119 154	9 7	1vs. Pittsburgh, 199
126 119 154	9	1vs. Pittsburgh, 199 1vs. Florida State, 199 1]
126 119 154 <b>Eddie Dru</b>	9 7 I <b>mmond [3</b>	1vs. Pittsburgh, 199 1vs. Florida State, 199 1] 0vs. Pittsburgh, 199
126 119 154 <b>Eddie Dru</b> 115	9 7 I <b>mmond [3</b> 4	1vs. Pittsburgh, 199 1vs. Florida State, 199 1] 0vs. Pittsburgh, 199 1vs. Michigan, 199
126 119 154 <b>Eddie Dru</b> 115 106 107	9 7 I <b>mmond [3</b> 4 6 6	1vs. Pittsburgh, 199 1vs. Florida State, 199 1] 0vs. Pittsburgh, 199 1vs. Michigan, 199
126 119 154 Eddie Dru 115 106 107	9 7 I <b>mmond (3</b> 4 6 6 6	1vs. Pittsburgh, 199 1vs. Florida State, 199 1] 0vs. Pittsburgh, 199 1vs. Michigan, 199 2at Michigan State, 199
126 119 154 <b>Eddie Dru</b> 115 106 107 <b>Chafie Fie</b> 129	7 7 Immond [3 4 6 6 6 8 Blds [3]	1vs. Pittsburgh, 19: 1vs. Florida State, 19: 1] 0vs. Pittsburgh, 19: 1vs. Michigan, 19: 2at Michigan State, 19:
126 119 154 <b>Eddie Dru</b> 115 106 107 <b>Chafie Fie</b> 129 115	7 7 Immond [3 4 6 6 6 8 Blds [3]	1vs. Pittsburgh, 19: 1vs. Florida State, 19: 1] 0vs. Pittsburgh, 19: 1vs. Michigan, 19: 2at Michigan State, 19: 1at Illinois, 19: 0vs. Illinois, 19:
126 119 154 Eddie Dru 115 106 107 Chafie Fie 129 115 177	9 7 Immond [3 4 6 6 8 8 8 8 9 9 9 9 9 9 9 9 9 9 9 9 9 9	1vs. Pittsburgh, 19: 1vs. Florida State, 19: 1] 0vs. Pittsburgh, 19: 1vs. Michigan, 19: 2at Michigan State, 19: 1at Illinois, 19: 0vs. Illinois, 19:
126 119 154 Eddie Dru 115 106 107 Chafie Fie 129 115 177 Gary Hayi	9 7 Immond [3 6 6 8lds [3] 6 3 5	1vs. Pittsburgh, 199 1vs. Florida State, 199 1] 0vs. Pittsburgh, 199 1vs. Michigan, 199 2at Michigan State, 199 1at Illinois, 199 0vs. Illinois, 199 2at Miami (Fla.), 199
126 119 154 Eddie Dru 115 106 107 Chafie Fie 129 115 177 Gary Hayi	9 7 mmond [3 4 6 6 6 8 elds [3] 6 3 5 man [3]	1vs. Pittsburgh, 199 1vs. Florida State, 199 1] 0vs. Pittsburgh, 199 1vs. Michigan, 199 2at Michigan State, 199 1at Illinois, 199 0vs. Illinois, 199 2at Miami (Fla.), 199
126 119 154 Eddie Dru 115 106 107 Chafie Fie 129 115 177 Gary Hayı 113 122	9 7 mmond [3 4 6 6 8 8 8 8 8 9 8 9 8 9 9 9 9 9 9 9 9 9	1vs. Pittsburgh, 199 1vs. Florida State, 199 1] 0vs. Pittsburgh, 199 1vs. Michigan, 199 2at Michigan State, 199 1at Illinois, 199 0vs. Illinois, 199 2at Miami (Fla.), 199 1at Navy, 191 1at Navy, 191 1at Air Force, 197
126 119 154 Eddie Dru 115 106 107 Chafie Fie 129 115 177 Gary Hayı 113 122 112	9 7 7 mmond [3 4 6 6 6 6 8 8 8 8 8 8 8 8 8 8 8 8 8 8 8	1vs. Pittsburgh, 199 1vs. Florida State, 199 1] 0vs. Pittsburgh, 199 1vs. Michigan, 199 2at Michigan State, 199 1at Illinois, 199 0vs. Illinois, 199 2at Miami (Fla.), 199 1at Navy, 191 1at Navy, 191 1at Air Force, 197
126 119 154 Eddie Dru 115 106 107 Chafie Fie 129 115 177 Gary Hayı 113 122 112	9 7 7 mmond [3 4 6 6 6 6 8 8 8 8 8 8 8 8 8 8 8 8 8 8 8	1vs. Pittsburgh, 19: 1vs. Fittsburgh, 19: 1vs. Fittsburgh, 19: 1vs. Michigan, 19: 2at Michigan State, 19: 1at Illinois, 19: 0vs. Illinois, 19: 2at Miami (Fla.), 19: 1at Navy, 19: 1at Navy, 19: 1at Air Force, 19: 0vs. NC State, 19:
126 119 154 Eddie Dru 115 106 107 Chafie Fie 129 115 177 Gary Hayr 113 122 112 Tony John	9 7 7 mmond [3] 6 6 8 6 6 6 8 6 8 5 5 6 6 6 6 6 6 6 6 8 6 7 5 6 6 6 6 6 6 6 6 6 6 6 6 6 6 6 6 6	1vs. Pittsburgh, 19: 1vs. Florida State, 19: 1] 0vs. Pittsburgh, 19: 1vs. Michigan, 19: 2at Michigan State, 19: 1at Illinois, 19: 0vs. Illinois, 19: 2at Miami (Fla.), 19: 1at Navy, 19: 1at Air Force, 19: 0vs. NC State, 19: 0vs. NC State, 19:
126 119 154 Eddie Dru 115 106 107 Chafie Fie 129 115 177 Gary Hayr 113 122 112 Tony John	9 7 7 mmond [3 6 6 8 6 8 6 8 7 8 8 8 8 8 8 8 8 8 8 8 8	1vs. Pittsburgh, 19: 1vs. Firtsburgh, 19: 1vs. Firtsburgh, 19: 1vs. Michigan, 19: 2at Michigan State, 19: 1at Illinois, 19: 0vs. Michigan State, 19: 1at Miami (Fla.), 19: 1at Navy, 19: 1at Air Force, 19: 0vs. NC State, 19: 0vs. NC State, 19:
126 119 154 Eddie Dru 115 106 107 Chafie Fie 129 115 177 Gary Hayr 113 122 112 Tony John	9 7 7 mmond [3] 6 6 8 6 6 6 8 6 8 5 5 6 6 6 6 6 6 6 6 8 6 7 5 6 6 6 6 6 6 6 6 6 6 6 6 6 6 6 6 6	1vs. Pittsburgh, 19: 1vs. Firtsburgh, 19: 1vs. Firtsburgh, 19: 1vs. Michigan, 19: 2at Michigan State, 19: 1at Illinois, 19: 0vs. Michigan State, 19: 1at Miami (Fla.), 19: 1at Navy, 19: 1at Air Force, 19: 0vs. NC State, 19: 0vs. NC State, 19:
126 119 154 Eddie Dru 115 106 107 Chafie Fie 129 115 177 Gary Hayr 113 122 112 Tony John 132 111	9 7 mmond [3 6 6 3 5 man [3] 5 6 6 7	1vs. Pittsburgh, 19: 1vs. Firtsburgh, 19: 1vs. Firtsburgh, 19: 1vs. Michigan, 19: 2at Michigan State, 19: 1at Illinois, 19: 0vs. Michigan State, 19: 1at Miami (Fla.), 19: 1at Navy, 19: 1at Air Force, 19: 0vs. NC State, 19: 0vs. NC State, 19:
126 119 154 Eddie Dru 115 106 107 Chafie Fie 129 115 177 Gary Hayr 113 122 112 Tony John 132 111	9 7 mmond [3 6 6 3 5 man [3] 5 6 6 7	1
126 119 154 Eddie Dru 115 106 107 Chafie Fie 129 115 177 Gary Hayr 113 122 112 Tony John 132 111 122 Jimmy Co	9 7 7 mmond [3 6 6 8 6 8 6 8 7 8 8 8 8 8 8 8 8 8 8 8 8	1
126 119 154 Eddie Dru 115 106 107 Chafie Fie 129 115 177 Gary Hayr 113 122 111 132 Tony Johr 132 111 122 Jimmy Cd	9 7 7 8 8 8 8 8 8 8 8 8 8 8 8 8 8 8 8 8	1
126 119 154 Eddie Dru 115 106 107 Chafie Fie 129 115 177 Gary Hayr 113 122 111 132 111 122 Jimmy Cd	9 7 7 8 8 8 8 8 8 8 8 8 8 8 8 8 8 8 8 8	1vs. Pittsburgh, 199 1vs. Florida State, 199

Yards	Rec.	TDGame, Season
Geno Lew	is [2]	
173	8	1vs. UCF, 2014
109	6	0at Rutgers, 2014
Ray Roun	dtree [2]	
114	4	2 vs. Alabama, 1987
107	4	1vs. Rutgers, 1987
Mickey Sl	uler [2]	
101	4	0at Rutgers, 1977
100	4	0vs. Houston, 1977
Devon Sm	ith [2]	
104	3	1 vs. Eastern Michigan, 2011
110	6	1at Northwestern, 2011
Les Walte	rs [2]	
100	2	2vs. Boston, 1956
103	4	2at Syracuse, 1957
Saeed Bla	cknall [2	1
101	4	0vs. San Diego State, 2015
155	6	2vs. Wisconsin, 2016
Kevin Bau	ıαh	
103	8	0 at Boston College, 1983
Justin Bro		<b>3,</b>
106	JWII 6	0vs. Michigan State, 2010
	U	0 vs. Michigan State, 2010
Tom Dono		1
113	4	1 vs. Maryland, 1978
Greg Edm		
115	7	2at Wisconsin, 1970
Eric Hami	lton	
107	3	1vs. Pittsburgh, 1986
Maurice I	lumphrev	1
121	5	1vs. Indiana, 2003
Tony Hunt	ŀ	
110	7	0at Minnesota, 2004
Matt Kran	ahiak	
136	4	1vs. Wisconsin, 2003
	•	1 vs. wisconsiii, 2005
Len Krous		2 .5 4040
155	9	2at Syracuse, 1940
Brandon 1		elder
129	6	1 at Purdue, 2012
Bob Parso	ns	
110	5	0vs. TCU, 1971
Jimmy So	ott	
116	3	1at Tennessee, 1972
Derrick W	lilliame	
104	7 minarus 7	0 at Temple, 2007
	•	at ichipie, 2007
Jon Willia	ams 8	1 M:: (FL ) 4001
119	δ	1at Miami (Fla.), 1981



# **TOTAL OFFENSE RECORDS**

TOTAL OFFENSE YARDAGE					
Game:	456	Christian Hackenberg vs. UCF	2014		
By a senior:	370	Mike McQueary vs. Pittsburgh	1997		
By a junior:	350	Kerry Collins at Michigan State	e 1993		
By a sophomore:	456	Christian Hackenberg vs. UCF	2014		
By a freshman:	418	Zack Mills vs. Ohio State	2001		
Season:	3979	Trace McSorley	2016		
By a senior:	3215	Matt McGloin	2012		
By a junior:	2445	Christian Hackenberg	2015		
By a sophomore:	3979	Trace McSorley	2016		
By a freshman:	2887	Christian Hackenberg	2013		
Career:	8215	Christian Hackenberg	2013-15		

	TOUCHDOW	INS RESPONSIBLE FOR	
Game:	6	Harry Robb vs. Gettysburg	1917
		Michael Robinson at Illinois	2005
Season: 36 Trace McSorley			
Career:	65	Daryll Clark	2006-09
	OFF	ENSIVE PLAYS	
Game:	62	Rashard Casey vs. Iowa	2000
Season:	577	Christian Hackenberg	2014
Career:	1443	Christian Hackenberg	2013-15
cuicci.	1113	emistra macricino er g	_0.5 .



## **CAREER TOTAL OFFENSE**

	Yards	Rush	Pass	Player	Years
1.	8215	-242	8457	Christian Hackenberg	2013-15
2.	7796	584	7212	Zack Mills	2001-04
3.	6361	619	5742	Daryll Clark	2006-09
4.	6325	-65	6390	Matt McGloin	2009-12
5.	6000	131	5869	Tony Sacca	1988-91
6.	5300	-4	5304	Kerry Collins	1991-94
7.	5168	1637	3531	Michael Robinson	2002-05
8.	5162	-220	5382	Chuck Fusina	1975-78
9.	5154	-121	5275	Anthony Morelli	2004-07
10.	4911	99	4812	Todd Blackledge	1980-82
11.	4212	667	3545	John Hufnagel	1970-72
12.	4207	408	3799	Trace McSorley	2015-pres.
13.	4182	-237	4419	Wally Richardson	1992, 94-96
14.	3716	670	3046	Rashard Casey	1997-2000
15.	3604	-106	3710	Kevin Thompson	1996-99
16.	3398	3398	0	Curt Warner	1979-82
17.	3341	-128	3469	John Shaffer	1983-86
18.	3301	3301	0	Blair Thomas	1985-87, 89
19.	3256	3256	0	Curtis Enis	1995-97
20.	3227	3227	0	D.J. Dozier	1983-86

## **SEASON TOTAL OFFENSE**

	Yards	Rush	Pass	Player	Year
1.	3979	212	3614	Trace McSorley	2016
2.	3220	-51	3271	Matt McGloin	2012
3.	3214	211	3003	Daryll Clark	2009
4.	3156	806	2350	Michael Robinson	2005
5.	2887	-68	2955	Christian Hackenberg	2013
6.	2883	-94	2977	Christian Hackenberg	2014
7.	2874	282	2592	Daryll Clark	2008
8.	2660	-19	2679	Kerry Collins	1994
9.	2638	-13	2651	Anthony Morelli	2007
10.	2618	201	2417	Zack Mills	2002
11.	2445	-80	2525	Christian Hackenberg	2015
12.	2427	-61	2488	Tony Sacca	1991
13.	2336	-88	2424	Anthony Morelli	2006
14.	2316	315	2001	Rashard Casey	2000
15.	2201	162	2039	John Hufnagel	1972
16.	2191	-27	2218	Todd Blackledge	1982
17.	2184	-27	2211	Mike McQueary	1997
18.	2168	-53	2221	Chuck Fusina	1977
19.	2077	-121	2198	Wally Richardson	1995
20.	2003	137	1866	Tony Sacca	1990
21.	1923	7	1916	Kevin Thompson	1999
22.	1912	-32	1944	Doug Strang	1983
23.	1856	187	1669	Zack Mills	2001
24.	1794	72	1722	Zack Mills	2004
25.	1761	145	1616	Tom Sherman	1967

## **CAREER LEADERS**



8215 yards





6361 yards

## **GAME TOTAL OFFENSE**

	Yards	Rush	Pass	Player/Game	Year
1.	456	2	454	Christian Hackenberg vs. UCF	2014
2.	418	138	280	Zack Mills vs. Ohio State	2001
3.	408	73	335	Trace McSorley vs. Minnesota	2016
4.	398	19	379	Michael Robinson vs. Wisconsin	2003
5.	389	-10	399	Zack Mills vs. Iowa	2002
	389	13	376	Trace McSorley vs. Michigan St.	2016
7.	371	0	371	Christian Hackenberg vs. Boston Coll.	2014
8.	370	4	366	Mike McQueary vs. Pittsburgh	1997
9.	369	67	302	Rashard Casey vs. Iowa	2000
10.	364	-20	384	Trace McSorley vs. Wisconsin	2016
11.	363	92	271	John Hufnagel at Boston College	1972
	363	125	238	Michael Robinson vs. Wisconsin	2005
	363	-32	395	Matt McGloin vs. Indiana	2012
14.	360	2	358	Todd Blackledge at Miami (Fla.)	1981
15.	358	5	353	Daryll Clark vs. Akron	2009
16.	350	-2	352	Kerry Collins at Michigan State	1993
17.	345	4	341	Daryll Clark vs. Michigan State	2008
	345	11	332	Trace McSorley at Indiana	2016
19.	343	4	339	Christian Hackenberg at Wisconsin	2013
20.	339	18	321	Matt McGloin at Purdue	2012





## **SEASON LEADERS**

Season	Player	Yard	s Play	s TDR
1946		660	106	8
1947		581	80	8
1948		737	158	12
1949		521	81	5
1950		692	140	5
1951		579	137	4
1952	,	876	205	11
1953	,		190	11
1954 1955	,		136 138	10 5
1956	,	745	111	6
1957		675	125	5
1958	Richie Lucas	701	145	9
1959	Richie Lucas	1238	216	10
1960		680	112	6
1961			137	11
1962 1963		1292 1131	231 217	16
1964			248	10 2
1965		1342	283	9
1966		1058	207	11
1967	Tom Sherman	1761	274	14
1968	Chuck Burkhart	1182	218	6
1969	Chuck Burkhart	773	171	2
1970	,	751	134	6
1971	,		254	26
1972 1973	•	2201	318 288	21 17
1973	• • •	1539 1397	200	17
1975		978	203	4
1976		1172	198	14
1977	Chuck Fusina	2168	275	16
1978	Chuck Fusina	1743	293	13
1979		1187	234	8
1980		1144	236	9
1981 1982	-	1576 2191	252 334	17 25
1983	•	1912	319	23
1984	, ,	1019	209	8
1985	5 5	1323	279	12
1986	John Shaffer	1443	257	12
1987		1414	269	11
1988	,	809	188	4
1989 1990		1341	266 300	5 11
1991	•	2003 2427	376	25
1992		1179	180	9
1993			276	13
1994	Kerry Collins	2660	276	21
1995		2077	375	18
1996	,		308	7
1997		2184	308	18
1998 1999			264 274	8 13
2000		2316	421	19
2001	•		304	12
2002	Zack Mills	2618	420	20
2003		1528	314	7
2004		1794	319	13
2005		3156	474	28
2006 2007		2336	425 450	11 19
2007	•	2638 2874	400	29
2009		3214	465	31
2010		1554	228	16
2011		1571	255	8
2012		3220	505	29
2013		rg2887	441	24
2014		rg2883	577	12
2015		rg2445	425	18
2016	nace wicsuriey	3979	533	36

## CAREER TDs RESPONSIBLE FOR

	38	Trace McSorley	2015-pres.
10.	38	Lydell Mitchell	1969-71
9.	39	Kerry Collins	1991-94
	43	Michael Robinson	2002-05
7.	43	Chuck Fusina	1975-78
6.	47	Tony Sacca	1988-91
5.	49	Matt McGloin	2009-12
4.	51	Todd Blackledge	1980-82
3.	52	Zack Mills	2001-04
2.	54	Christian Hackenberg	2013-15
1.	65	Daryll Clark	2006-09

## SEASON TDs RESPONSIBLE FOR

1.	36	Tue se McCaulau	2016
1.	30	Trace McSorley	2016
2.	31	Daryll Clark	2009
3.	29	Daryll Clark	2008
	29	Matt McGloin	2012
5.	28	Michael Robinson	2005
6.	26	Lydell Mitchell	1971
7.	25	Todd Blackledge	1982
	25	Tony Sacca	1991
9.	24	Christian Hackenberg	2013
	24	Doug Strang	1983
11.	23	Ki-Jana Carter	1994
12.	21	Kerry Collins	1994
	21	John Hufnagel	1972
14.	20	Zack Mills	2002
	20	Larry Johnson	2002

		TOP :	10 CA	REER	TOTAL	OFFENS	E		
Season	Yards	Rush	Pass	TDR	Season	Yards	Rush	Pass	TDR
Christian H	lackenber	g			Kerry Coll	ins			
2013	2887	-68	2955	24	1991	90	-5	95	1
2014	2883	-94	2977	12	1992	937	12	925	4
2015	2445	-80	2525	18	1993	1613	8	1605	13
Career	8215	-242	8457	54	1994	2660	-19	2679	21
Zack Mills					Career	5300	-4	5304	39
2001	1856	187	1669	12	Michael R	obinson			
2002	2618	201	2417	20	2002	382	263	119	6
2003	1528	124	1404	7	2003	1288	396	892	8
2004	1794	72	1722	13	2004	342	172	170	1
Career	7796	584	7212	52	2005	3156	806	2350	28
Daryll Clar	k				Career	5168	1637	3531	43
2006	164	48	116	3	Chuck Fus	ina			
2007	109	78	31	2	1975	79	37	42	0
2008	2874	282	2592	29	1976	1172	-88	1260	14
2009	3214	211	3003	31	1977	2168	-53	2221	16
Career	6361	619	5742	65	1978	1743	-116	1859	13
Matt McGlo	oin				Career	5162	-220	5382	43
2009	0	0	0	0	Anthony	Morelli			
2010	1554	6	1548	16	2004	33	-12	45	0
2011	1551	-20	1571	8	2005	147	-8	155	2
2012	3220	-51	3271	29	2006	2336	-88	2424	11
Career	6325	-65	6390	53	2007	2638	-13	2651	19
Tony Sacca	1				Career	5154	-121	5275	32
1988	809	-12	821	4	Todd Blac	kledge			
1989	761	67	694	7	1980	1144	107	1037	9
1990	2003	137	1866	11	1981	1576	19	1557	17
1991	2427	-61	2488	25	1982	2191	-27	2218	25
Career	6000	131	5869	47	Career	4911	99	4812	51



# **ALL-PURPOSE RECORDS**

	YARDAGE										
Game:	341	Curt Warner at Syracuse	1981	Season:	2655	Larry Johnson	2002	Career:	5045	Larry Johnson	1999-2002
By a senior:	327	Larry Johnson at Indiana	2002	By a senior:	2655	Larry Johnson	2002				
By a junior:	341	Curt Warner at Syracuse	1981	By a junior:	1772	Blair Thomas	1987				
By a sophomore:	306	Saquon Barkley vs. USC	2016	By a sophomore:	1972	Saquon Barkley	2016				
By a freshman:	280	Curt Warner vs. Rutgers	1979	By a freshman:	1237	Saquon Barkley	2015				

## CAREER ALL-PURPOSE YARDAGE

	Yards	Rush	Rec.	Ret.	Player	Years
1.	5045	2953	681	1411	Larry Johnson	1999-2002
2.	4982	3398	662	922	Curt Warner	1979-82
3.	4512	3301	477	734	Blair Thomas	1985-87, 89
4.	4502	3932	562	8	Evan Royster	2007-10
5.	4231	3320	799	112	Tony Hunt	2003-06
6.	4156	594	1743	1819	Derrick Williams	2005-08
7.	4043	155	3026	862	Bobby Engram	1991, 93-95
8.	4034	3256	506	272	Curtis Enis	1995-97
9.	3904	2934	470	500	Lydell Mitchell	1969-71
10.	3895	3227	613	55	D.J. Dozier	1983-86
11.	3817	330	1988	1499	O.J. McDuffie	1988-92
12.	3735	2639	207	889	John Cappelletti	1971-73
13.	3549	2818	328	403	Matt Suhey	1976-79
14.	3543	2380	89	1074	Lenny Moore	1953-55
15.	3436	2518	726	192	Eric McCoo	1998-2001

## SEASON ALL-PURPOSE YARDAGE

	Yards	Rush	Rec.	Ret.	Player	Year
1.	2655	2087	349	219	Larry Johnson	2002
2.	1972	1496	402	74	Saquon Barkley	2016
3.	1831	133	977	721	O.J. McDuffie	1992
4.	1772	1414	300	58	<b>Blair Thomas</b>	1987
5.	1754	1567	154	33	Lydell Mitchell	1971
6.	1743	1539	123	81	Ki-Jana Carter	1994
7.	1645	1386	259	0	Tony Hunt	2006
8.	1607	1522	69	16	John Cappelletti	1973
9.	1578	1363	215	0	Curtis Enis	1997
10.	1535	1341	118	76	<b>Blair Thomas</b>	1989
11.	1501	1210	291	0	Curtis Enis	1996
12.	1486	1082	44	360	Lenny Moore	1954
13.	1475	1329	128	18	Rodney Kinlaw	2007
14.	1474	1117	138	219	John Cappelletti	1972
15.	1407	94	1084	229	Bobby Engram	1995



## **CAREER LEADERS**







Curt Warner 4982 vards



4512 yards

## GAME ALL-PURPOSE YARDAGE

	Yards	Rush	Rec.	Ret.	Player/Game	Year
1.	341	256	20	65	Curt Warner at Syracuse	1981
2.	327	327	0	0	Larry Johnson at Indiana	2002
3.	306	194	55	57	Saquon Barkley vs. USC	2016
4.	302	115	0	187	Harry Wilson vs. Navy	1923
5.	297	279	0	18	Larry Johnson vs. Illinois	2002
6.	295	88	49	158	Bob Campbell at Navy	1967
7.	289	279	10	0	Larry Johnson vs. Michigan St.	2002
8.	282	0	112	170	Gary Hayman vs. NC State	1973
	282	132	0	150	Stephen Pitts vs. Iowa	1995
10.	280	100	71	109	Curt Warner vs. Rutgers	1979
	280	43	212	25	O.J. McDuffie vs. Boston College	1992
12.	278	162	42	74	Harry Wilson at Pennsylvania	1923
	278	243	0	35	Bob Pollard at Rutgers	1951
	278	238	26	14	Curt Warner at Nebraska	1981
15.	277	207	70	0	Saquon Barkley at Purdue	2016
16.	269	186	83	0	Curtis Enis at Purdue	1997
17.	265	137	45	83	Charlie Pittman vs. West Virginia	a 1967
18.	259	239	20	0	Bob Campbell vs. Syracuse	1968
	259	167	51	41	Blair Thomas vs. Temple	1987
20.	258	241	17	0	Curtis Enis vs. USC	1996
	258	211	47	0	Eric McCoo vs. Ohio State	1999

## CAREER TOUCHDOWNS

1. 2. 3.	41 38 34 34	Lydell Mitchell Curtis Enis Larry Johnson Ki-Jana Carter	1969-71 1995-97 1999-2002 1992-94
5. 6.	33 32	Curt Warner Charlie Pittman	1979-82 1967-69
0.	32	Bobby Engram	1991, 93-95
8.	31	Ritche Anderson	1989-92
9.	30	John Cappelletti	1972-73
	30	Saquon Barkley	2015-pres.

## **SEASON TOUCHDOWNS**


1.	29	Lydell Mitchell	1971
2.	23	Larry Johnson	2002
	23	Ki-Jana Carter	1994
4.	22	Saquon Barkley	2016
5.	20	Curtis Enis	1997
6.	19	Richie Anderson	1992
7.	17	John Cappelletti	1973
8.	14	Charlie Pittman	1968
9.	13	Bobby Engram	1993
	13	E.M. "Bull" McCleary	1907
	13	Harry Robb	1917
	13	Curtis Enis	1996
	13	Harry Wilson	1923
14.	11	Bobby Engram	1995
	11	Allen Robinson	2012
	11	Lenny Moore	1954

# **RECORDS**

## **SEASON LEADERS**

Season	Player Yard	s Rush	Rec.	Ret.
1946	Elwood Petchel495	373	0	122
1947	Larry Joe656		0	306
1948	Wally Triplett734		90	220
1949	Bill Luther605	200	0	405
1950	Tony Orsini745		29	153
1951	Ted Shattuck833		80	174
1952	Bob Pollard589		84	164
1953	Lenny Moore		8	404
1954 1955	Lenny Moore1486 Lenny Moore1044		44 37	360 310
1956	Billy Kane1085		232	333
1957	Dave Kasperian830		108	253
1958	Dave Kasperian624		107	141
1959	Jim Kerr710		122	268
1960	Jim Kerr799	389	163	247
1961	Roger Kochman1154	666	226	262
1962	Roger Kochman1176		254	270
1963	Gary Klingensmith871	450	173	248
1964	Don Kunit		94	223
1965	Mike Irwin974		217	359
1966 1967	Bob Campbell		139 60	221 287
1968	Charlie Pittman		196	116
1969	Charlie Pittman919		127	86
1970	Lydell Mitchell1271	751	110	410
1971	Lydell Mitchell1754	1567	154	33
1972	John Cappelletti1474	1117	138	219
1973	John Cappelletti1607	1522	69	16
1974	Tom Donchez1056		176	0
1975	Woody Petchel697		14	72
1976	Mike Guman 601	470	127	44
1977	Jimmy Cefalo872	72 720	507 111	293
1978 1979	Matt Suhey1131 Matt Suhey1127		99	300 55
1980	Curt Warner		92	350
1981	Curt Warner		106	79
1982	Curt Warner1376		335	0
1983	Kevin Baugh1224	7	547	670
1984	D.J. Dozier796	691	50	55
1985	D.J. Dozier810		87	0
1986	D.J. Dozier1098		287	0
1987	Blair Thomas		300	58
1988	Gary Brown		152	427
1989 1990	Blair Thomas		118 245	76 17
1991	0.J. McDuffie		790	475
1992	0.J. McDuffie1831	133	977	721
1993	Bobby Engram1324		873	436
1994	Ki-Jana Carter1743		123	81
1995	Bobby Engram1407	94	1084	229
1996	Curtis Enis1501	1210	291	0
1997	Curtis Enis1578		215	0
1998	Eric McCoo956		35	99
1999	Eric McCoo1028		249	40
2000 2001	Eric McCoo980		288 136	0 509
2001	Larry Johnson982 Larry Johnson2655		349	219
2002	Tony Johnson541		445	96
2004	Tony Hunt 1223		334	112
2005	Tony Hunt1253		206	0
2006	Tony Hunt1645		259	0
2007	Rodney Kinlaw1475		128	18
2008	Derrick Williams1412		485	684
2009	Evan Royster1364		187	8
2010	Evan Royster1216		202	0
2011	Silas Redd1281	1241	40	0
2012	Zach Zwinak1177		177	0
2013	Allen Robinson		1432	0
2014	DaeSean Hamilton		899 161	0
2015	Saquon Barkley1237 Saquon Barkley1972		161 402	0 74
2016	Jayuuii barkiey 19/2	1490	402	/4

Season	Yards	Rush	Rec.	Ret.	Season	Yards	Rush	Rec.	Re
Larry John	ison				Derrick W	illiams			
1999	475	171	74	230	2005	668	105	289	27
2000	933	358	122	453	2006	955	145	440	37
2001	982	337	136	509	2007	1121	101	529	49
2002	2655	2087	349	219	2008	1412	243	485	684
Career	5045	2953	681	1411	Career	4156	594	1743	181
Curt Warn	er				Bobby En	gram			
1979	1013	391	129	493	1991	90	0	40	5
1980	1364	922	92	350	1993	1324	15	873	43
1981	1229	1044	106	79	1994	1222	46	1029	14
1982	1376	1041	335	0	1995	1407	94	1084	22
Career	4982	3398	662	922	Career	4043	155	3026	86.
Blair Thon	nas				Curtis Eni	s			
1985	259	42	0	217	1995	955	683	0	27
1986	946	504	59	383	1996	1501	1210	291	(
1987	1772	1414	300	58	1997	1578	1363	215	(
1989	1535	1341	118	76	Career	4034	3256	506	27.
Career	4512	3301	477	734	Lydell Mit	chell			
Evan Roys	ter				1969	879	616	206	5
2007	531	513	18	0	1970	1271	751	110	410
2008	1391	1236	155	0	1971	1754	1567	154	3.
2009	1364	1169	187	8	Career	3904	2934	470	50
2010	1216	1014	202	0	D.J. Dozie	r			
Career	4502	3932	562	8	1983	1191	1002	189	(
Tony Hunt					1984	796	691	50	5
2003	110	110	0	0	1985	810	723	87	,
2004	1223	777	334	112	1986	1098	811	287	(
2005	1253	1047	206	0	Career	3895	3227	613	5.
2006	1645	1386	259	0					
Career	4231	3320	799	112					



# **PUNT RETURN RECORDS**

PUNT RETURNS					
Game:	9	Bruce Branch at Illinois	1999		
Season:	41	Bruce Branch	1998		
		Bruce Branch	1999		
		Bryant Johnson	2002		
Career:	109	Bruce Branch	1998-2001		

PUNT RETURN YARDAGE					
Game:	145	Matt Suhey vs. NC State	1978		
Season:	528	Bryant Johnson	2002		
Career:	1171	Bruce Branch	1998-2001		
	PUNT RETU	RN YARDAGE AVERAGE			
Game:	31.7	Derrick Williams vs. Temple (3 returns)	2006		
Season:	21.4	Don Jonas	1960		
Career:	17.6	Ron Younker	1953-54		


TOUCHDOWNS						
Game:	1	by many players;	2007			
BL L L .		Last: Derrick Williams vs. Notre	,			
Blocked punt re	turn:	Mike Yancich vs. Ohio State	2012			
Season:	2	Jimmy Cefalo	1977			
		O.J. McDuffie	1991			
		Bruce Branch	1999			
Career:	4	Bruce Branch	1998-2001			

## CAREER PUNT RETURN AVERAGE (Min. 15 Returns)

	Avg.	Ret.	Yards	TD	Player	Years
1.	17.6	16	281	0	Ron Younker	1953-54
2.	16.5	17	280	1	Wally Triplett	1946-48
3.	15.9	17	271	2	Don Jonas	1958-61
4.	15.8	24	378	1	Lenny Moore	1953-55
5.	15.3	15	229	0	Dick Hoak	1958-60
6.	14.0	24	337	1	Mike Archie	1992-95
7.	13.7	18	247	2	Jimmy Cefalo	1974-77
8.	13.2	47	619	2	Dennis Onkotz	1967-69
9.	13.0	23	300	1	Joe Vargo	1963-64
10.	12.8	56	717	2	Gary Hayman	1972-73
11.	12.6	84	1059	3	O.J. McDuffie	1988-92

## SEASON PUNT RETURN AVERAGE (Min. 6 Returns)

	Avg.	Ret.	Yards	TD	Player	Year
1.	21.4	7	150	1	Don Jonas	1960
2.	19.2	23	442	1	Gary Hayman	1973
3.	17.5	13	228	1	Lenny Moore	1953
4.	17.0	35	396	_	Shorty Miller	1912
5.	16.1	12	193	0	Ron Younker	1954
6.	16.0	14	224	0	Bob Pollard	1951
7.	15.7	6	94	0	Dick Hoak	1959
8.	15.2	13	197	1	Matt Suhey	1978
9.	14.6	19	278	1	O.J. McDuffie	1989
10.	14.2	11	156	1	Mike Irwin	1965
11.	13.7	18	247	2	Jimmy Cefalo	1977



## **CAREER LEADERS**









15.9 average

## **LONGEST PUNT RETURNS**

Yards	Player/Game
100	Jim Boring vs. Johns Hopkins, 1933
92	Mark Robinson vs. Rutgers, 1982
90	Bruce Branch vs. Indiana, 1999
85	Wally Triplett vs. West Virginia, 1948
85	Mike Guman at West Virginia, 1978
84	O.J. McDuffie at Syracuse, 1989
	Gary Hayman vs. NC State, 1973
	Bryant Johnson vs. Michigan State, 2002
	Fritz Andrews vs. Lehigh, 1935
	Bill Luther vs. Syracuse, 1949
	Bruce Branch vs. Michigan, 1999
	Joe Vargo at Houston, 1964
	Derrick Williams vs. Notre Dame, 2007
	Don Bailey at Syracuse, 1952
	Mike Smith vs. West Virginia, 1970
	Jimmy Cefalo vs. Kentucky, 1977
	Derrick Williams vs. Temple, 2006
	Mike Irwin vs. West Virginia, 1965
	Bruce Branch vs. Bowling Green, 1998
	Dennis Onkotz at Pittsburgh, 1969
	Bruce Branch at Illinois, 2001
70	Dexter Very at Pennsylvania, 1911

\*Non-scoring play.





# **RECORDS**

## **SEASON LEADERS**

Season	Player Ret.	Yards	Avg.	TD
1946	Robert Williams16	164	10.3	0
1947	Robert Williams20	214	10.7	0
1948	Elwood Petchel14	144	10.3	0
1949	Bill Luther18	241	13.4	0
1950	George Jacob8	51	6.4	0
1951	Bob Pollard14	224	16.0	1
1952	Don Bailey	213	13.3	0
1953	Lenny Moore	228	17.5	1
1954 1955	Ron Younker 12 Lenny Moore 4	193 45	16.1 11.3	0
1956	Billy Kane15	135	9.0	0
1957	Dave Kasperian6	62	10.3	0
1958	Dick Hoak9	135	15.0	0
1959	Dick Hoak6	94	15.7	0
1960	Don Jonas7	150	21.4	1
1961	Al Gursky5	49	9.8	0
1962	Junior Powell5	33	6.6	0
1963	Junior Powell	222	12.3 12.3	0
1964 1965	Joe Vargo	233 156	14.2	1 1
1966	Mike Irwin11	112	10.2	0
1967	Dennis Onkotz5	86	17.2	1
1968	Dennis Onkotz18	208	11.6	0
1969	Dennis Onkotz24	325	13.5	1
1970	Mike Smith21	200	9.5	1
1971	John Cappelletti28	274	9.8	0
1972	Gary Hayman33	275	8.3	1
1973	Gary Hayman23	442	19.2	1
1974 1975	Jim Eaise	187 81	6.9 7.4	0
1975	Gary Petercuskie11 Rich Mauti	208	12.2	0
1977	Jimmy Cefalo18	247	13.7	2
1978	Matt Suhey13	197	15.2	1
1979	Mike Guman14	102	7.3	0
1980	Kevin Baugh5	88	17.6	1
1981	Kevin Baugh10	101	10.1	0
1982	Kevin Baugh29	315	10.8	0
1983	Kevin Baugh	167	9.3	0
1984 1985	Kevin Woods13 Michael Timpson13	77 164	6.8 12.6	0
1986	Jim Coates	309	8.6	0
1987	Michael Timpson	162	10.8	1
1988	Michael Timpson16	162	10.1	1
1989	0.J. McDuffie19	278	14.6	1
1990	Tisen Thomas29	380	13.1	0
1991	O.J. McDuffie33	358	10.8	2
1992	0.J. McDuffie	398	13.3	0
1993	Bobby Engram	402	12.2	0
1994	Mike Archie	126	11.5	0
1995 1996	Bobby Engram19 Chris Campbell24	187 242	9.8 10.1	1
1997	Chris Eberly25	176	7.0	0
1998	Bruce Branch41	446	10.9	1
1999	Bruce Branch41	464	11.3	2
2000	Rod Perry14	65	4.6	0
2001	Bruce Branch22	245	11.1	1
2002	Bryant Johnson41	528	12.9	1
2003	Calvin Lowry26	240	9.2	0
2004	Calvin Lowry	232 340	8.3 10.6	0
2005 2006	Calvin Lowry32  Derrick Williams25	340	12.0	1
2007	Derrick Williams23	254	11.0	1
2008	Derrick Williams18	169	9.4	1
2009	Drew Astorino7	55	7.9	0
2010	Justin Brown15	77	5.1	0
2011	Justin Brown27	220	8.1	0
2012	Jesse Della Valle15	114	7.6	0
2013	Jesse Della Valle	156	8.7	0
2014	Jesse Della Valle	129	7.6	0
2015	DeAndre Thompkins23 John Reid22	178 166	7.7 7.5	0
2016	JUIIII NEIU	166	7.5	U



TOP 10 CAREER PUNT RETURNERS									
Season	Avg.	Ret.	Yards	TD	Season	Avg.	Ret.	Yards	TD
Ron Younk	er				Mike Arch	ie			
1953	22.0	4	88	0	1992	44.5	2	89	1
1954	16.1	12	193	0	1993	26.0	3	78	0
Career	17.6	16	281	0	1994	11.5	11	126	0
Wally Tripl	ett				1995	5.5	8	44	0
1946	14.4	5	72	0	Career	14.0	24	337	1
1947	10.6	7	74	0	Jimmy Cet	falo			
1948	26.8	5	134	1	1974	_	0	0	0
Career	16.5	17	280	1	1975	_	0	0	0
Don Jonas					1976	_	0	0	0
1958	17.0	5	85	1	1977	13.7	18	247	2
1960	21.4	7	150	1	Career	13.7	18	247	2
1961	7.2	5	36	0	Dennis On	kotz			
Career	15.9	17	271	2	1967	17.2	5	86	1
Lenny Mod	aro.				1968	11.6	18	208	0
1953	17.5	13	228	1	1969	13.5	24	325	1
1954	15.0	7	105	0	Career	13.2	47	619	2
1955	11.3	4	45	0	Joe Vargo				
Career	15.8	24	378	1	1963	16.8	4	67	0
Dick Hoak					1964	12.3	19	233	1
1958	15.0	9	135	0	Career	13.0	23	300	1
1959	15.7	6	94	0	Gary Hayr	nan			
1960	13.7	0	0	0	1972	8.3	33	275	1
Career	15.3	15	229	0	1973	19.2	23	442	1
curcu	15.5	15	227		Career	12.8	56	717	2



# **KICKOFF RETURN RECORDS**

KICKOFF RETURNS					
Game:	7	Gary Brown at West Virginia	1988		
Season:	33	Miles Sanders	2016		
Career:	73	Chaz Powell	2008-11		
	KICKOFF	RETURN YARDAGE			
Game:	201	Gary Brown vs. Texas	1990		
Season:	733	Chaz Powell	2011		
Career:	1866	Chaz Powell	2008-11		

KICKOFF RETURN YARDAGE AVERAGE					
Game:	47.5	A.J. Wallace vs. Akron (2 returns)	2006		
Season:	43.0	Gary Brown	1990		
Career:	29.6	Larry Joe	1946-48		

	TOUCHDOWNS					
Game:	1	by many players				
	Last: Chaz Powell vs. Indiana St., 20					
Season:	2	Chuck Peters 1940				
		Curt Warner 1980				
Career:	3	Curt Warner 1979-82				

## CAREER KICKOFF RETURN AVERAGE (Min. 16 Returns)

	Avg.	Ret.	Yards	TD	Player	Years
1.	29.6	16	473	1	Larry Joe	1946-48
2.	28.8	32	922	3	Curt Warner	1979-82
3.	28.4	17	483	1	Charlie Pittman	1967-69
4.	26.9	18	484	1	Gary Hayman	1972-73
5.	26.3	25	658	1	Blair Thomas	1985-87, 89
6.	25.7	23	591	1	Roger Kochman	1959-62
7.	25.6	73	1866	2	Chaz Powell	2008-11
8.	24.6	19	468	0	Lydell Mitchell	1969-71
9.	24.4	25	609	0	Shelly Hammonds	1990-93
10.	24.3	23	560	0	Lenny Moore	1953-55
11.	24.2	38	920	0	Gary Brown	1987-90
12.	24.0	47	1128	1	A.J. Wallace	2006-09
13.	23.9	22	526	0	Leroy Thompson	1987-90

## **SEASON KICKOFF RETURN AVERAGE** (Min. 8 Returns)

	Avg.	Ret.	Yards	TD	Player	Year
1.	43.0	8	344	0	Gary Brown	1990
2.	35.0	10	350	2	Curt Warner	1980
3.	32.6	9	293	1	Larry Joe	1947
4.	31.9	12	383	1	Blair Thomas	1986
5.	29.6	8	237	1	Gary Hayman	1973
	29.6	8	237	0	Rodney Kinlaw	2005
7.	29.0	17	493	1	Curt Warner	1979
8.	28.8	9	259	0	Chaz Powell	2008
9.	28.7	10	287	1	Charlie Pittman	1967
10.	28.0	8	224	1	Rich Mauti	1975
11.	27.4	9	247	0	Bob Riggle	1965
12.	27.1	27	733	1	Chaz Powell	2011
13.	26.7	17	454	1	Larry Johnson	2001
14.	26.5	16	424	0	Shelly Hammonds	1993



## **CAREER LEADERS**







Curt Warner



Charlie Pittman 28.4 average

## LONGEST KICKOFF RETURNS

Yards	Player/Game
101	
100	Fritz Barrett vs. Carnegie Tech, 1910
100	Roger Kochman vs. Syracuse, 1959
	Rich Mauti at Temple, 1975
100	Chaz Powell vs. Youngstown State, 2010
98	Thomas Evans vs. Marshall, 1930
98	Gary Hayman at Maryland, 1973
97	Larry Johnson at Illinois, 2001
97	
96	Chuck Peters at Lehigh, 1940
95	Shorty Miller at Pennsylvania, 1911
95	
95	Harry Wilson vs. Navy, 1923
95	Cy Lungren vs. Marietta, 1926
	Larry Joe vs. Bucknell, 1947
	Curt Warner vs. Pittsburgh, 1979
*95	
95	

\*Non-scoring play




# RECORDS

## **SEASON LEADERS**

	OLIIOON LLIIDI			
Season	Player Ret.	Yards	Avg.	TD
1940	Chuck Peters5	261	52.2	2
1946	Robert Williams3	77	25.7	0
1947	Larry Joe9	293	32.6	1
1948	Larry Joe6	147	24.5	0
1949	Owen Dougherty8	132	16.5	0
1950	Earle Mundell9	227	25.2	0
1951	Ted Shattuck9	168	18.7	0
1952	Richard Jones13	303	23.3	0
1953 1954	Lenny Moore5	136	27.2 35.5	0
1954	Lenny Moore4 Billy Kane13	142 273	33.3 21.0	0
1956	Billy Kane	197	28.1	0
1957	Dave Kasperian6	191	31.9	0
1958	Dave Kasperian2	90	45.0	0
1959	Dick Hoak6	215	35.8	0
1960	Jim Kerr8	158	19.8	0
1961	Roger Kochman10	229	22.9	0
1962	Roger Kochman10	218	21.8	0
1963	Gary Klingensmith10	245	24.5	0
1964	Don Kunit9	223	24.8	0
1965	Bob Riggle9	247	27.4	0
1966	Mike Irwin16	285	17.9	0
1967	Bob Campbell5	179	35.8	0
1968	Charlie Pittman4	110	27.5	0
1969	Paul Johnson12	316	26.3	1
1970	Lydell Mitchell	410	25.6	0
1971	John Cappelletti	355	23.7	0
1972	Gary Hayman10	247	24.7	0
1973	Gary Hayman8	237	29.6	1
1974	Jimmy Cefalo9 Rich Mauti8	159	17.7	0 1
1975 1976	Rich Mauti	224 217	28.0 16.7	0
1970	Booker Moore6	155	25.8	0
1978	Matt Suhey5	103	20.6	0
1979	Curt Warner 17	493	29.0	1
1980	Curt Warner	350	35.0	2
1981	Jon Williams8	133	16.6	0
1982	Kevin Baugh18	404	22.4	0
1983	Kevin Baugh26	503	19.3	0
1984	Jim Coates12	277	23.1	0
1985	Blair Thomas9	217	24.1	0
1986	Blair Thomas12	383	31.9	1
1987	Leroy Thompson10	245	24.5	0
1988	Gary Brown22	427	19.4	0
1989	Bobby Samuels10	197	19.7	0
1990	Gary Brown8	344	43.0	0
1991	Richie Anderson9	222	24.7	0
1992	O.J. McDuffie	323	23.1	0
1993	Shelly Hammonds	424	26.5	0
1994 1995	Mike Archie11 Stephen Pitts17	240 364	21.8 21.4	0
1996	Kenny Watson16	376	23.5	0
1997	Chris Eberly22	530	24.1	0
1998	Eddie Drummond7	117	16.7	0
1999	Kenny Watson22	522	23.7	0
2000	Larry Johnson18	444	24.7	0
2001	Larry Johnson17	454	26.7	1
2002	Larry Johnson11	219	19.9	0
2003	Calvin Lowry16	300	18.8	0
2004	Rodney Kinlaw10	198	19.8	0
2005	Rodney Kinlaw8	237	29.6	0
2006	A.J. Wallace16	388	24.2	0
2007	A.J. Wallace22	581	26.4	1
2008	Derrick Williams20	515	25.8	2
2009	Chaz Powell16	371	23.2	0
2010	Chaz Powell21	503	24.0	1
2011	Chaz Powell27	733	27.1	1
2012	Bill Belton9	140	15.6	0
2013	Geno Lewis	491	22.3	0
2014	Grant Haley	659	20.6	0
2015	Koa Farmer	405 600	22.5	0
2016	Miles Sanders33	688	20.8	0

Season	Avg.	Ret.	Yards	TD	Season	Avg.	Ret.	Yards	TD
Larry Joe					Roger Koo	hman			
1946	33.0	1	33	0	1959	48.0	3	144	1
1947	32.6	9	293	1	1961	22.9	10	229	0
1948	24.5	6	147	0	1962	21.8	10	218	0
Career	29.6	16	473	1	Career	25.7	23	591	1
Curt Warn	er				Chaz Powe	ell			
1979	29.0	17	493	1	2008	28.8	9	259	0
1980	35.0	10	350	2	2009	23.2	16	371	0
1981	15.8	5	79	0	2010	24.0	21	503	1
1982	_	0	0	0	2011	27.1	27	733	1
Career	28.8	32	922	3	Career	25.6	73	1866	2
Charlie Pittman				Lydell Mit	chell				
1967	28.7	10	287	1	1969	25.0	1	25	0
1968	27.5	4	110	0	1970	25.6	16	410	0
1969	28.7	3	86	0	1971	16.5	2	33	0
Career	28.4	17	483	1	Career	24.6	19	468	0
Gary Hayman				Shelly Har	mmonds				
1972	24.7	10	247	0	1990	25.0	3	75	0
1973	29.6	8	237	1	1991	18.3	6	110	0
Career	26.9	18	484	1	1992	_	0	0	0
Blair Thom	ac				1993	26.5	16	424	0
1985	24.1	9	217	0	Career	24.4	25	609	0
1986	31.9	12	383	1	Lenny Mo	ore			
1987	14.5	4	58	0	1953	27.2	5	136	0
1989	_	0	0	0	1954	31.8	5	159	0
Career	26.3	25	658	1	1955	20.4	13	265	0
					Career	24.3	23	560	0



# **PUNTING RECORDS**

		PUNTS		
Game:	14	Joe Colone at Cornell	1942	
By a senior:	12	by four players;		
		Last: Scott Fitzkee at Temple, 197		
By a junior:	11	Jeremy Kapinos vs. Florida St	. 2005	
By a sophomore:	12	2 Bob Parsons vs. Missouri		
By a freshman:	14	Joe Colone at Cornell	1942	
Season:	79	John Bruno Jr.	1984	
By a senior:	68	George Reynolds	1983	
By a junior:	71	David Royer	2001	
By a sophomore:	79	John Bruno Jr.	1984	
By a freshman:	71	Ralph Giacomarro	1979	
Career:	251	Jeremy Kapinos	2003-06	

PUNTING YARDAGE				
Game:	453	Doug Helkowski at Alabama	1988	
Season:	3273 John Bruno Jr.			
By a senior:	<b>a senior:</b> 2899 George Reynolds			
By a junior:	By a junior: 2880 David Royer			
By a sophomore:	3273	John Bruno Jr.	1984	
By a freshman:	2850	Jeremy Kapinos	2003	
Career: 10,476 Jeremy Kapinos 2				

PUNTING YARDAGE AVG.					
Game:	54.8	Ralph Giacomarro at Syracuse (4 punts)	1981		
By a senior:	52.4	Bob Campbell vs. Miami (Fla. (5 punts)	) 1968		
By a junior: 54		Ralph Giacomarro at Syracuse (4 punts)	1981		
By a sophomore:	52.0	Jeremy Kapinos vs. Purdue (5 punts)	2004		
By a freshman:	50.8	Blake Gillikin vs. USC (5 punts)	2016		
Season:	43.6	Ralph Giacomarro	1981		
By a senior:	43.3	Jeremy Boone	2009		
By a junior:	43.6	Ralph Giacomarro	1981		
By a sophomore:	43.3	Ralph Giacomarro	1980		
By a freshman:	42.8	Blake Gillikin	2016		
Career:	43.1	Jeremy Boone	2007-09		

# **CAREER PUNTING AVERAGE** (Min. 45 Punts)

	Avg.	Punts	Yards	Player	Years	_
1.	43.1	151	6512	Jeremy Boone	2007-09	
2.	43.0	72	3096	George Reynolds	1980-83	
3.	42.8	61	2611	Blake Gillikin	2016-pres.	
4.	41.8	225	9402	Ralph Giacomarro	1979-82	
5.	41.8	186	7782	Pat Pidgeon	1996-99	
6.	41.7	204	8508	John Bruno Jr.	1984-86	
	41.7	251	10476	Jeremy Kapinos	2003-06	
	41.7	110	4590	Anthony Fera	2010-11	
9.	40.5	62	2511	Chris Clauss	1987	
10.	40.0	193	7711	David Royer	1999-2002	
11.	39.0	241	9391	Doug Helkowski	1988-91	
12.	38.9	153	5948	Bob Parsons	1969-71	
13.	38.7	107	4143	Daniel Pasquariello	2014-pres.	
14.	38.6	56	2163	Chris Bahr	1973-75	
15.	38.4	79	3035	Joe Colone	1946-48	
	38.4	119	4568	Darrell Kania	1994-96	

# **SEASON PUNTING AVERAGE** (Min. 30 Punts)

	Avg.	Punts	Yards	Player	Years
1.	43.6	55	2395	Ralph Giacomarro	1981
2.	43.3	52	2252	Ralph Giacomarro	1980
	43.3	53	2296	Jeremy Boone	2009
4.	43.0	59	2538	Jeremy Boone	2007
	43.0	39	1678	Jeremy Boone	2008
6.	42.9	60	2575	John Bruno Jr.	1985
7.	42.8	61	2611	Blake Gillikin	2016
8.	42.6	68	2899	George Reynolds	1983
	42.6	55	2341	Pat Pidgeon	1997
	42.6	59	2512	Pat Pidgeon	1998
11.	42.0	64	2685	Anthony Fera	2011
12.	41.9	68	2850	Jeremy Kapinos	2003
13.	41.8	61	2549	Jeremy Kapinos	2004
14.	41.7	61	2555	Jeremy Kapinos	2006

## **CAREER LEADERS**







George Reynolds 43.0 average



Blake Gillikin 42.8 average

# **GAME PUNTING AVERAGE** (Min. 4 Punts)

	Avg.	Punts	Yards	Player/Game	Year
1.	54.8	4	219	Ralph Giacomarro at Syracuse	1981
2.	52.4	5	262	Bob Campbell vs. Miami (Fla.)	1968
3.	52.0	5	260	Jeremy Kapinos vs. Purdue	2004
4.	51.4	5	257	Jeremy Boone vs. Texas A&M	2007
5.	51.0	4	204	Doug Helkowski vs. Texas	1990
6.	50.8	5	254	Blake Gillikin vs. USC	2016
7.	50.5	6	303	Jeremy Kapinos at Ohio State	2004
	50.5	6	303	Jeremy Kapinos at Ohio State	2006
9.	49.5	4	198	Jeremy Boone at Illinois	2009
10.	48.8	5	244	Chris Gulla vs. Akron	2014
11.	48.7	6	292	Jeremy Kapinos vs. Boston College	2003
12.	48.5	4	194	Chris Bahr vs. Alabama	1975
13.	48.4	5	242	Ralph Giacomarro vs. Miami (Fla.)	1980
14.	48.3	4	193	Ralph Giacomarro vs. Alabama	1981
	48.3	4	193	Ralph Giacomarro vs. Pittsburgh	1982





#### SEASON LEADERS

Season	Player	Punts	Yards	Avg.	Blk.
1946	Joe Colone		1120	37.3	0
1947	Joe Colone		1120	40.0	0
1948	Joe Colone		795	37.9	0
1949	Bill Luther		1180	34.8	1
1950	Vince O'Bara		1638	32.1	1
1951 1952	Art Betts		1855 1904	35.2 36.7	1 2
1952	Ted Kemmerer Don Eyer		330	33.0	2
1954	Don Bailey		898	34.5	0
1955	Jim Hochberg	10	436	43.6	0
1956	Milt Plum		1297	39.3	0
1957	Richie Lucas		750	35.7	0
1958 1959	Richie Lucas Dick Pae		1083 492	37.3 35.1	0
1960	Chuck Raisig		1389	34.7	0
1961	Pete Liske		880	36.7	0
1962	Chuck Raisig	34	1408	41.4	0
1963	Frank Hershey		1632	35.5	0
1964 1965	Frank Hershey		2128 1658	37.3 37.7	0
1966	Wayne Corbett Wayne Corbett		2365	37.7 37.5	2
1967	Bob Campbell		541	45.1	0
1968	Steve Brezna	46	1739	37.8	1
1969	Bob Parsons		2353	40.6	1
1970	Bob Parsons		2009	37.2	0
1971 1972	Bob Parsons Brian Masella		1586 2085	38.7 37.9	0
1973	Brian Masella		1757	36.6	0
1974	Brian Masella		2201	39.3	0
1975	Chris Bahr	56	2163	38.6	0
1976	Scott Fitzkee		2087	35.4	0
1977	Scott Fitzkee		1699	38.6	0
1978 1979	Scott Fitzkee Ralph Giacomarro		2335 2822	35.9 39.8	0 1
1980	Ralph Giacomarro		2252	43.3	2
1981	Ralph Giacomarro		2395	43.6	0
1982	Ralph Giacomarro		1933	41.1	2
1983	George Reynolds		2899	42.6	1
1984 1985	John Bruno Jr John Bruno Jr		3273 2575	41.4 42.9	0 1
1986	John Bruno Jr.		2660	40.9	0
1987	Chris Clauss	62	2511	40.5	0
1988	Doug Helkowski	68	2668	39.2	3
1989	Doug Helkowski		2175	38.2	4
1990 1991	Doug Helkowski Doug Helkowski		2327 2221	39.4 39.0	2
1992	Jamie Dreese		1599	41.0	1
1993	V.J. Muscillo		2014	36.6	0
1994	Darrell Kania	23	849	36.9	0
1995	Darrell Kania		1682	37.4	0
1996	Darrell Kania		2037	39.9 42.6	0
1997 1998	Pat Pidgeon Pat Pidgeon		2341 2512	42.6 42.6	0 1
1999	Pat Pidgeon		2276	41.4	0
2000	David Royer	62	2411	38.9	2
2001	David Royer		2880	40.6	0
2002	David Royer		2053	41.1	0
2003 2004	Jeremy Kapinos  Jeremy Kapinos		2850 2549	41.9 41.8	2
2005	Jeremy Kapinos		2522	41.3	0
2006	Jeremy Kapinos		2555	41.9	0
2007	Jeremy Boone		2538	43.0	0
2008	Jeremy Boone		1678	43.0	0
2009 2010	Jeremy Boone Anthony Fera		2296 1905	43.3 41.4	3 1
2010	Anthony Fera		2685	42.0	1
2012	Alex Butterworth		1905	37.4	0
2013	Alex Butterworth	51	2000	39.2	0
2014	Daniel Pasquariello		1754	37.3	0
2015	Daniel Pasquariello		2314	39.9 42.8	0
2016	Blake Gillkin	01	2611	42.8	0

#### **LONGEST PUNTS**

rds	Player/Game
89	Coop French at Iowa, 1930
78	Jeremy Kapinos at Ohio State, 2004
76	Chris Clauss vs. Rutgers, 1987
74	Anthony Fera at Iowa, 2010
73	Milt Plum at Ohio State, 1956
71	Joe Colone at Syracuse, 1946
71	John Bruno Jr. vs. Boston College, 1985
70	Coop French at Iowa, 1930
	Joe Colone at Syracuse, 1946
70	Jeremy Kapinos vs. Purdue, 2004
70	Jeremy Boone at Illinois, 2007
69	Bob Parsons at Colorado, 1970
69	Anthony Fera vs. Purdue, 2011
69	Blake Gillkin at Pitt, 2016
68	Jeremy Kapinos at Ohio State, 2006
68	Beremy Boone at Indiana, 2007
67	Joe Colone vs. Navy, 1947
67	Art Betts vs. Michigan State, 1951
67	Wayne Corbett at Pittsburgh, 1965
66	Frank Hershey vs. Maryland, 1964
66	Jeremy Boone at Illinois, 2009
66	Alex Butterworth vs. Michigan, 2013
65	
65	Tom Cherry vs. UCLA, 1967
65	Bob Parsons vs. Colorado, 1969
45	Blake Gillkin vs. USC, 2016

#### Avg. Punts Yards Blk. Avg. Punts Yards Blk. Jeremy Boone John Bruno Jr. 43.0 2007 59 2538 1984 41.4 79 3273 0 2008 43.0 39 1985 1678 0 42.9 60 2575 1 2009 43.3 53 2296 1986 40.9 65 2660 Career 43.1 151 6512 Career 41.7 204 8508 Anthony Fera George Reynolds 1981 43 2010 41.4 46 1905 43.0 51.3 3 154 0 2011 42.0 64 2685 1983 42.6 68 2899 Career 41.7 110 4590 Career 43.0 72 3096 Jeremy Kapinos Blake Gillkin 2003 41.9 68 2850 2 2016 42.8 61 2611 2004 41.8 61 2549 0 41.3 61 Career 42.8 61 2611 2005 2522 0 2006 41.9 61 2555 0 Ralph Giacomarro 41.7 251 10476 2 Career 39.8 71 2822 1979 1980 43.3 52 Chris Clauss 2252 2 1981 43.6 55 2395 1987 40.5 62 1982 41.1 47 1933 Career 40.5 62 2511 0 9402 Career 41.8 225 David Royer Pat Pidgeon 1999 36.7 10 367 0 1996 38.4 653 2000 38.9 62 2411 42.6 1997 55 2341 0 2001 40.6 71 2880 0

2002

Career

1998

1999

Career

42.6

41.4

41.8

59

55

186

2512

2276

7782

1

0

41.1

40.0

50

193

2053

7711

0

**TOP 10 CAREER PUNTERS** 

# **KICKING RECORDS**

FIELD GOALS				
Game:	5	Brian Franco at Nebraska	1981	
		Massimo Manca vs. Notre Da	me 1985	
		Travis Forney vs. Michigan S	t. 1998	
		Collin Wagner vs. Temple	2010	
In Consecutive Ga	mes: 31	Kevin Kelly	2006-08	
Half:	4	Matt Bahr vs. SMU	1978	
Season:	24	Sam Ficken	2014	
Career:	78	Kevin Kelly	2005-08	

FIELD GOAL ATTEMPTS				
Game:	6	Massimo Manca at West Virginia	1986	
		Travis Forney vs. Michigan St.	1998	
		Collin Wagner vs. Temple	2010	
In Consecutive	Games: 41	Kevin Kelly 2	005-08	
Season:	34	Kevin Kelly	2006	
Career:	107	Kevin Kelly 2	005-08	

<sup>\* -</sup> NCAA record

	LIELD (	JUAL ACCURACY	
Game:	100.0	Brian Franco (5-5) vs. Neb	raska 1981
(Minimum 5 Attempts)		Massimo Manca (5-5) vs. Notre	Dame 1985
Season:	91.7	Tyler Davis (22-24)	2016
(Minimum 10 Attempts)			
Career:	77.6	Nick Gancitano (38-49)	1981-83
(Minimum 40 Attempts)			
<b>Consecutive Made:</b>	18	Tyler Davis	2015-16
50-Yd Career Pct.:	40.0	Chris Bahr (6-15)	1973-75
	EX	TRA POINTS	
Game:	10	Charles Atherton vs. Getty	sburg 1894

Travis Forney vs. Akron

Brett Conway

**Tyler Davis** 

Kevin Kelly

183

1999

1994

2016

2005-08

	XTRA	POINT ATTEMPTS	
Game:	10	Charles Atherton vs. Gettysbu	rg 1894
		Travis Forney vs. Akron	1999
Season:	63	Brett Conway	1994
Career:	185	Kevin Kelly	2005-08
E	XTRA	POINT ACCURACY	
Game:	100.0	Charles Atherton (10-10)	1894
(Minimum 10 PAT)		vs. Gettysburg	
		Travis Forney (10-10) vs. Akro	n 1999
Season:	100.0	Matt Bahr (31-31)	1978
(Minimum 30 PAT)		Massimo Manca (37-37)	1986
		Brett Conway (37-37)	1995
		Brett Conway (39-39)	1996
		Travis Forney (44-44)	1999
		Kevin Kelly (60-60)	2008
		Collin Wagner (46-46)	2009
		Collin Wagner (34-34)	2010
		Tyler Davis (62-62)	2016
Career:	100.0	Herb Menhardt (54-54)	1978-80
		Collin Wagner (83-83)	2007-10
		Tyler Davis (73-73) 201	5-pres.
Consecutive Made:	119	Brett Conway	1994-96

## **CAREER FIELD GOALS**

Season:


Career:

ĺ		FG	FGA	Pct.	LG	Player	Years
	1.	78	107	72.9	53	Kevin Kelly	2005-08
	2.	54	75	72.0	54	Sam Ficken	2011-14
	3.	50	80	62.5	50	Craig Fayak	1990-93
	4.	47	63	74.6	50	Travis Forney	1996-99
	5.	45	61	73.7	52	Brett Conway	1993-96
	6.	40	59	67.6	53	Massimo Manca	1982, 84-86
	7.	39	61	63.9	50	Matt Bahr	1976-78
		39	61	63.9	51	Robbie Gould	2001-04
	9.	38	49	77.6	48	Nick Gancitano	1981-84
	10.	36	48	75.0	49	Collin Wagner	2007-10
	11.	35	63	55.6	55	Chris Bahr	1973-75
	12.	30	32	93.8	42	Tyler Davis	2015-pres.
	13.	29	41	70.7	54	Herb Menhardt	1978-80
	14.	27	42	64.3	49	Ray Tarasi	1986-89

## **SEASON FIELD GOALS**

	FG	FGA	Pct.	LG	Player	Year
1.	24	29	82.8	50	Sam Ficken	2014
2.	22	27	81.5	50	Matt Bahr	1978
	22	34	64.7	49	Kevin Kelly	2006
	22	24	91.7	40	Tyler Davis	2016
5.	21	26	80.8	53	Massimo Manca	1985
	21	26	80.8	47	Travis Forney	1999
7.	20	29	68.9	50	Travis Forney	1998
	20	26	76.9	53	Kevin Kelly	2007
	20	24	83.3	52	Kevin Kelly	2008
	20	25	80.0	49	Collin Wagner	2010
11.	19	23	82.6	49	Ray Tarasi	1989
12.	18	33	54.6	55	Chris Bahr	1975
13.	18	24	75.0	52	Brett Conway	1996
14.	17	21	81.0	48	Nick Gancitano	1983
	17	26	65.4	50	Craig Fayak	1991
	17	22	77.3	51	Robbie Gould	2002

#### **CAREER LEADERS**



**Kevin Kelly** 78 field goals



Sam Ficken 54 field goals



Craig Fayak 50 field goals

#### **GAME FIELD GOALS**

		•		LD GOTTLO	
	FG	FGA	LG	Player/Game	Year
1.	5	5	48	Brian Franco at Nebraska	1981
	5	5	50	Massimo Manca vs. Notre Dame	1985
	5	6	40	Travis Forney vs. Michigan State	1998
	5	6	45	Collin Wagner vs. Temple	2010
5.	4	4	50	Chris Bahr at Pittsburgh	1974
	4	5	37	Matt Bahr vs. Rutgers	1978
	4	5	41	Matt Bahr at Ohio State	1978
	4	4	41	Matt Bahr vs. SMU	1978
	4	4	37	Matt Bahr vs. NC State	1978
	4	4	35	Massimo Manca vs. Maryland	1982
	4	4	31	Nick Gancitano vs. Pittsburgh	1982
	4	5	50	Massimo Manca vs. Alabama	1985
	4	6	42	Massimo Manca at West Virginia	1986
	4	4	49	Ray Tarasi vs. West Virginia	1989
	4	4	48	Craig Fayak at Pittsburgh	1991
	4	4	42	Brett Conway at Purdue	1995
	4	6	50	Travis Forney at Minnesota	1998
	4	4	51	Robbie Gould at Wisconsin	2002
	4	4	33	Kevin Kelly vs. Purdue	2005
	4	4	36	Kevin Kelly vs. Northwestern	2006
	4	4	26	Collin Wagner vs. LSU	2009
	4	4	36	Sam Ficken vs. UCF	2014
	4	4	48	Sam Ficken vs. Maryland	2014
	4	4	40	Tyler Davis at Rutgers	2016

# **50-YARD FIELD GOALS**

Yards	Player
55	Chris Bahr at Temple, 1975
	Chris Bahr at Ohio State, 1975
55	Chris Bahr at Syracuse, 1975
54	Herb Menhardt at NC State, 1979
54	Sam Ficken vs. Kent State, 2013
53	Massimo Manca vs. Notre Dame, 1985
53	Kevin Kelly vs. Iowa, 2007
52	Chris Bahr vs. West Virginia, 1975
52	Eric Etze at Notre Dame, 1988
52	Brett Conway vs. Temple, 1996
52	Kevin Kelly at Syracuse, 2008
51	Pete Mauthe at Pittsburgh, 1912
51	Brett Conway vs. Michigan, 1995

Yards	Player
51	Ryan Primanti vs. Illinois, 2000
51	Robbie Gould at Wisconsin, 2002
50	Chris Bahr at Syracuse, 1973
	Chris Bahr at Pittsburgh, 1974
50	Matt Bahr vs. Syracuse, 1978
50	Massimo Manca vs. Alabama, 1985
	Massimo Manca vs. Notre Dame, 1985
50	Craig Fayak at Alabama, 1990
	Travis Forney at Minnesota, 1998
	Robbie Gould vs. Virginia, 2002
50	Kevin Kelly at Wisconsin, 2008
	Sam Ficken vs. Temple, 2014

# **SCORING RECORDS**

		POINTS	
Game:	36	Harry Robb vs. Gettysburg	1917
By a senior:	32	Charles Atherton vs. Gettysburg	1894
By a junior:	30	Ki-Jana Carter vs. Michigan State	1994
By a sophomore:	36	Harry Robb vs. Gettysburg	1917
By a freshman:	24	Mike Guman vs. Army	1976
Season:	174	Lydell Mitchell	1971
By a senior:	174	Lydell Mitchell	1971
By a junior:	138	Ki-Jana Carter	1994
By a sophomore:	132	Saquon Barkley	2016
By a freshman:	99	Kevin Kelly	2005
Career:	425	Kevin Kelly 20	05-08

	1	TOUCHDOWNS	
Game:	6	Harry Robb vs. 0	Gettysburg 1917
In Consecutive Games:	14	Curtis Enis	1996 (3) - 1997 (11)
Season:	29	Lydell Mitchell	1971
Career:	41	Lydell Mitchell	1969-71

KICKING POINTS  Game: 19 Travis Forney vs. Michigan State 199 Season: 128* Tyler Davis 201								
Game:	19	Travis Forney vs. N	Michigan State 1998					
Season:	128*	Tyler Davis	2016					
Career:	417	Kevin Kelly	2005-08					


<sup>\* -</sup> Big Ten record

## **CAREER SCORING**

	Points	TD	PAT	FG	Player	Years
1.	425	1	*183	78	Kevin Kelly	2005-08
2.	282	0	132	50	Craig Fayak	1990-93
3.	276	0	141	45	Brett Conway	1993-96
4.	271	0	109	54	Sam Ficken	2011-14
5.	258	0	117	47	Travis Forney	1996-99
6.	246	41	0	0	Lydell Mitchell	1969-71
7.	232	0	115	39	Robbie Gould	2001-04
8.	230	38	**0	0	Curtis Enis	1995-97
9.	206	0	86	40	Massimo Manca	1982, 84-86
	206	34	**0	0	Larry Johnson	1999-2002
11.	204	34	0	0	Ki-Jana Carter	1992-94
12.	198	33	0	0	Curt Warner	1979-82
13.	192	32	0	0	Charlie Pittman	1967-69
	192	32	0	0	Bobby Engram	1991, 93-95
15.	191	0	74	39	Matt Bahr	1976-78
	191	0	83	36	Collin Wagner	2007-10
*Also score	d one two-poin	t conversion	run; **also sco	ored one tw	o-point conversion reception.	



#### **CAREER LEADERS**



Kevin Kelly 425 points



Craig Fayak 282 points



Brett Conway 276 points

## **SEASON SCORING**

	Points	TD	PAT	FG	Player	Year
1.	174	29	0	0	Lydell Mitchell	1971
2.	140	23	**0	0	Larry Johnson	2002
3.	138	23	0	0	Ki-Jana Carter	1994
4.	132	22	0	0	Saquon Barkley	2016
5.	128	0	62	22	Tyler Davis	2016
6.	122	20	**0	0	Curtis Enis	1997
7.	120	0	60	20	Kevin Kelly	2008
8.	119	11	_	_	Pete Mauthe	1909
9.	116	19	*0	0	Richie Anderson	1992
10.	110	1	44	20	Kevin Kelly	2007
11.	107	0	44	21	Travis Forney	1999
12.	102	17	0	0	John Cappelletti	1973
13.	100	0	28	24	Sam Ficken	2014
14.	99	0	*49	16	Kevin Kelly	2005
15.	97	0	31	22	Matt Bahr	1978
16.	96	0	30	22	Kevin Kelly	2006
17.	94	0	34	20	Collin Wagner	2010
18.	93	0	42	17	Craig Fayak	1991
	93	0	39	18	Brett Conway	1996
20.	92	0	62	10	Brett Conway	1994

# **GAME SCORING**

	Points	TD	PAT	FG	Player/Game	Year
1.	36	6	0	0	Harry Robb vs. Gettysburg	1917
2.	33	4	9	0	Carl Forkum at Pittsburgh	1903
3.	*32	3	10	0	Charles Atherton vs. Gettysburg	1894
4.	30	5	0	0	Shorty Miller vs. Carnegie Tech	1913
	30	5	0	0	Lydell Mitchell at Navy	1971
	30	5	0	0	Lydell Mitchell vs. Maryland	1971
	30	5	0	0	Ki-Jana Carter vs. Michigan State	1994
	30	5	0	0	Saquon Barkley at Pitt	2016
9.	28	4	4	0	Johnny Roepke vs. Gettysburg	1927
10.	25	4	1	0	Tom Sherman vs. California	1966
11.	24	4	0	0	John Cappelletti vs. West Virginia	1973
	24	4	0	0	John Cappelletti vs. Ohio	1973
	24	4	0	0	Mike Guman vs. Army	1976
	24	4	0	0	Leroy Thompson vs. Rutgers	1990
	24	4	0	0	Richie Anderson vs. Maryland	1992
	24	4	0	0	Brian O'Neal vs. Pittsburgh	1992
	24	4	0	0	Bobby Engram vs. Minnesota	1993
	24	4	0	0	Ki-Jana Carter vs. Ohio State	1994
	24	4	0	0	Bobby Engram at Rutgers	1995
	24	4	0	0	Curtis Enis at Purdue	1997
	24	4	0	0	Larry Johnson vs. Michigan State	2002

\*Prior to 1897, four points were awarded for touchdowns and two points for extra points.

#### TOP 10 CARFFR SCORERS

Season	Points	TD	PAT	FG	Season	Points	TD	PAT	1
Kevin Kelly	у				Lydell Mito	:hell			
2005	99	0	*49	16	1969	36	6	0	
2006	96	0	30	22	1970	36	6	0	
2007	110	1	44	20	1971	174	29	0	
2008	120	0	60	20	Career	246	41	0	
Career	425	1	*183	78	Robbie Go	uld			
Craig Faya	k				2001	47	0	29	
1990	74	0	29	15	2002	93	0	42	
1991	93	0	42	17	2003	49	0	22	
1992	36	0	21	5	2004	43	0	22	
1993	79	0	40	13	Career	232	0	115	- 3
Career	282	0	132	50	Curtis Enis				
Brett Conv	vav				1995	24	4	0	
1993	6	0	3	1	1996	84	14	0	
1994	92	0	62	10	1997	122	20	**0	
1995	85	0	37	16	Career	230	38	**0	
1996	93	0	39	18	Massimo N	lanca			
Career	276	0	141	45	1982	34	0	19	
Sam Ficker	n				1984	2	0	2	
2011	4	0	1	1	1985	91	0	28	2
2012	81	0	39	14	1986	79	0	37	1
2013	86	0	41	15	Career	206	0	86	4
2014	100	0	28	24	Larry John	con			
Career	271	0	109	54	Larry John 1999	<b>3011</b> 12	2	0	
Travis Forn	iev				2000	24	4	0	
1996	3	0	3	0	2001	30	5	0	
1997	59	0	41	6	2002	140	23	**0	
1998	89	0	29	20	Career	206	34	**0	
1999	107	0	44	21		e two-point conv		n·	
Career	258	0	117	47		ne two-point com			

## **SEASON LEADERS**

	OL	NOUN LLADLII	,		
Season	Player	Points	TD	PAT	FG
1946	Elwood Petchel	42	7	0	0
1947	Fran Rogel	36	6	0	0
1948	Wally Triplett	36	6	0	0
1949	Vince O'Bara	31	5	1-2	0
1950	Tony Orsini		5	0	0
1951	Ted Shattuck		5	0	0
1952	Bill Leonard		0	21-23	
			-		2
1953	Jim Garrity		4	17-19	1
1954	Lenny Moore	78	13	0	0
1955	Lenny Moore	30	5	0	0
	Milt Plum	30	3	12-14	0
1956	Billy Kane	42	7	0	0
1957	Dave Kasperian		8	0	0
1958	Dave Kasperian		7	**0	0
1959				•	
1939	Richie Lucas		6	0	0
	Jim Kerr		6	0	0
1960	Jim Kerr	52	8	**0	0
1961	Roger Kochman	56	9	*0	0
1962	Roger Kochman	48	8	0	0
1963	Ron Coates		0	18-19	5-13
1964	Tom Urbanik		8	0	0
1965	Mike Irwin		7	0	0
1703			7	-	
1066	Dave McNaughton		•	0	0
1966	Tom Sherman		5	*7-10	6-8
1967	Don Abbey	88	9	*23-26	3-14
1968	Charlie Pittman	84	14	0	0
1969	Charlie Pittman	66	11	0	0
1970	Franco Harris		8	0	0
1971	Lydell Mitchell		29	0	0
1972	,		13	0	0
	John Cappelletti				
1973	John Cappelletti		17	0	0
1974	Tom Donchez		8	0	0
1975	Chris Bahr	73	0	19-20	18-33
1976	Mike Guman	48	8	0	0
1977	Matt Bahr	81	0	39-41	14-24
1978	Matt Bahr		0	31-31	22-27
1979	Herb Menhardt		0	28-28	14-20
1980			0	26-26	15-21
	Herb Menhardt		-		
1981	Brian Franco		0	36-37	15-21
1982	Curt Warner		13	0	0
1983	Nick Gancitano	85	0	34-36	17-21
1984	Nick Gancitano	49	0	19-19	10-14
1985	Massimo Manca	91	0	28-28	21-26
1986	Massimo Manca	79	0	37-37	14-23
1987	Blair Thomas		13	*0	0
1988			7	*0	
	Gary Brown			-	0
1989	Ray Tarasi		0	20-21	19-23
1990	Craig Fayak		0	29-30	15-21
1991	Craig Fayak		0	42-46	17-26
1992	Richie Anderson	116	19	*0	0
1993	Craig Fayak	79	0	40-42	13-23
1994	Ki-Jana Carter		23	0	0
1995	Brett Conway	85	0	37-37	16-24
1996	Brett Conway		0	39-39	18-24
1997	Curtis Enis		20	*0	0-0
1998	Travis Forney		0	29-30	20-29
1999	Travis Forney		0	44-44	21-26
2000	Ryan Primanti	64	0	22-25	14-20
2001	Eric McCoo	54	9	0	0
2002	Larry Johnson	140	23	*0	0
2003	Robbie Gould		0	22-24	9-16
2004	Robbie Gould		0	22-23	7-13
2005	Kevin Kelly		0	*49-50	16-23
	,				
2006	Kevin Kelly		0	30-31	22-34
2007	Kevin Kelly		1	44-45	20-26
2008	Kevin Kelly		0	60-60	20-24
2009	Collin Wagner		0	46-46	15-22
2010	Collin Wagner		0	34-34	20-25
2011	Anthony Fera		0	20-20	14-17
2012	Sam Ficken		0	39-41	14-21
2013	Sam Ficken		0	41-42	15-23
2013	Sam Ficken		0	28-28	24-29
2015	Joey Julius		0	20-24	10-12
2016	Saquon Barkley		22	0	0
*Also scored one tw	o-point conversion; **also sco	red two two-point conversio	ns.		

# **DEFENSIVE RECORDS**

		TACKLES	
Game:	24	Greg Buttle at West Virginia	1974
		Bill Banks at NC State	1977
Season:	165	Greg Buttle	1974
Season Solo Tackles:	86	Greg Buttle	1974
Season Assisted Tkls.:	84	Sean Lee	2007
Career:	419	Dan Connor	2004-07
	QUAR	TERBACK SACKS	
Game:	4	Terry Killens vs. Indiana	1995
		Jimmy Kennedy at Wisconsir	2002
		Tamba Hali vs. Wisconsin	2005
Season:	15.5	Carl Nassib	2015

33 Courtney Brown

	TAC	CKLES FOR LOSS		
Game:	6	Courtney Brown vs. Wisconsin	1997	
Season:	29	Courtney Brown 1999		
Career:	70	Courtney Brown 1996-99		
	FUM	BLES RECOVERED		
Game:	3	Dave Robinson vs. Maryland	1962	
Season:	5	Tom Odell	1975	
	FU	MBLES CAUSED		
Season:	son: 7 Michael Haynes 20		2002	

BLOCKED PUNTS			
Season:	3	Jack Ham	1968
		Andre Collins	1989
Career:	4	Jack Ham	1968-70
		Andre Collins	1986-89
		SAFETIES	
Game:	3	Mike Reid vs. Maryland	1966
Season:	3	Mike Reid	1966
Career:	3	Mike Reid	1966, 68-69

#### **CAREER TACKLES**

1996-99

Total	Colo	Noninto	Dlaver	Years
IUIAI	2010	ASSISIS	riayei	IEdis
419	227	192	Dan Connor	2004-07
372	210	162	Paul Posluszny	2003-06
343	185	158	Greg Buttle	1973-75
325	154	171	Sean Lee	2005-07, 09
315	157	158	Brian Gelzheiser	1991-94
294	159	135	Mike Hull	2011-14
287	165	122	Dennis Onkotz	1967-69
274	144	130	John Skorupan	1970-72
274	186	88	Shane Conlan	1983-86
273	181	92	Brandon Short	1996-99
261	116	145	Glenn Carson	2010-13
257	147	110	Andre Collins	1986-89
257	158	99	Drew Astorino	2008-11
256	176	80	Trey Bauer	1984-87
255	158	97	Jim Nelson	1994-97
	372 343 325 315 294 287 274 274 273 261 257 257	419 227 372 210 343 185 325 154 315 157 294 159 287 165 274 144 274 186 273 181 261 116 257 147 257 158 256 176	419 227 192 372 210 162 343 185 158 325 154 171 315 157 158 294 159 135 287 165 122 274 144 130 274 186 88 273 181 92 261 116 145 257 147 110 257 158 99 256 176 80	419 227 192 Dan Connor 372 210 162 Paul Posluszny 343 185 158 Greg Buttle 325 154 171 Sean Lee 315 157 158 Brian Gelzheiser 294 159 135 Mike Hull 287 165 122 Dennis Onkotz 274 144 130 John Skorupan 274 186 88 Shane Conlan 273 181 92 Brandon Short 261 116 145 Glenn Carson 257 147 110 Andre Collins 257 158 99 Drew Astorino 256 176 80 Trey Bauer

## **SEASON TACKLES**

	Total	Solo	Assists	Player	Years
1.	165	86	79	Greg Buttle	1974
2.	145	69	76	Dan Connor	2007
3.	144	85	59	Shawn Mayer	2002
4.	140	76	64	Greg Buttle	1975
	140	75	65	Mike Hull	2014
6.	138	54	84	Sean Lee	2007
7.	130	68	62	Andre Collins	1989
8.	126	72	54	Ed O'Neil	1972
	126	51	75	Brian Gelzheiser	1994
10.	118	74	44	Dennis Onkotz	1967
11.	116	64	52	Paul Posluszny	2005
	116	69	67	Paul Posluszny	2006
	116	45	71	Josh Hull	2009
14.	115	60	55	Gary Gray	1971
15.	113	57	56	Brian Gelzheiser	1993
	113	70	43	Dan Connor	2006

#### **CAREER LEADERS**



419 tackles





Greg Buttle 343 tackles

#### **GAME TACKLES**

Total	Player/Game	Year
24	Greg Buttle at West Virginia	1974
24	Bill Banks at NC State	1977
23	Greg Buttle at NC State	1974
22	Ron Crosby vs. Ohio	1974
22	Paul Posluszny at Northwestern	2005
22	Marcus Allen vs. Minnesota	2016
21	Buddy Tesner at West Virginia	1974
21	Lance Mehl at Ohio State	1978
21	Scott Radecic at Pittsburgh	1983
21	Trey Bauer vs. Rutgers	1985
20	Ed O'Neil at Boston College	1972
20	Tom Hull vs. Iowa	1973
20	Jim Rosecrans at NC State	1974
20	Jim Rosecrans at West Virginia	1974
20	Rick Donaldson at NC State	1977
	24 24 23 22 22 22 21 21 21 21 20 20 20	Greg Buttle at West Virginia Bill Banks at NC State Greg Buttle at NC State Ron Crosby vs. Ohio Paul Posluszny at Northwestern Marcus Allen vs. Minnesota Buddy Tesner at West Virginia Lance Mehl at Ohio State Scott Radecic at Pittsburgh Trey Bauer vs. Rutgers Ed O'Neil at Boston College Tom Hull vs. Iowa Jim Rosecrans at NC State Jim Rosecrans at West Virginia

# **CAREER TACKLES FOR LOSS**

(since 1975)

	TFL	Player	Years
1.	70	Courtney Brown	1996-99
2.	51	Brandon Short	1996-99
3.	45	Larry Kubin	1977-80
4.	43	Bruce Clark	1976-79
	43	Justin Kurpeikis	1997-2000
6.	42	Michael Haynes	1999-2002
7.	41	Shane Conlan	1983-86
8.	39	LaVar Arrington	1997-99
	39	Jimmy Kennedy	1999-2002
10.	38	Anthony Zettel	2012-15
11.	36	Matt Millen	1976-79
	36	Tamba Hali	2002-05
13.	34	Paul Posluszny	2003-06
	34	Dan Connor	2004-07
15.	33	Anthony Adams	1999-2002

# **SEASON TACKLES FOR LOSS**

(since 1975)

	TFL	Player	Year
1.	29	Courtney Brown	1999
2.	23	Michael Haynes	2002
	23	Courtney Brown	1998
	23	Larry Kubin	1979
5.	21.5	Maurice Evans	2007
6.	20	Aaron Maybin	2008
	20	LaVar Arrington	1999
	20	Bruce Clark	1978
9.	19.5	Carl Nassib	2015
10.	18	Justin Kurpeikis	2000
	18	Brad Scioli	1998
12.	17	Anthony Zettel	2014
	17	Devon Still	2011
	17	NaVorro Bowman	2009
	17	Tamba Hali	2005
	17	LaVar Arrington	1998
	17	Larry Kubin	1978

#### **SEASON TACKLE LEADERS**

Season	Player, Pos.	Total	Solo	Assists
1969	Dennis Onkotz, lb	97	50	47
1970	Gary Gray, Ib	96	50	46
1971	Gary Gray, Ib	115	60	55
1972	Ed O'Neil, lb	126	72	54
1973	Mike Hartenstine, dt	104	57	47
1974	Greg Buttle, lb	165	86	79
1975	Greg Buttle, lb	140	76	64
1976	Kurt Allerman, lb	87	57	30
1977	Rick Donaldson, Ib	86	42	44
1978	Lance Mehl, lb	96	46	50
1979	Lance Mehl, lb	99	68	31
1980	Chet Parlavecchio, lb	72	42	30
1981	Chet Parlavecchio, lb	70	42	28
1982	Scott Radecic, Ib	71	48	23
1983	Harry Hamilton, Ib	100	53	47
1984	Ray Isom, db	82	55	27
1985	Rogers Alexander, Ib		54	48
1986	Shane Conlan, lb	79	63	16
1987	Brian Chizmar, s	69	57	12
1988	Andre Collins, Ib	110	63	47
1989	Andre Collins, Ib	130	68	62
1990	Mark D'Onofrio, lb	71	45	26
1991	Lee Rubin, s	60	45	15
1992	Phil Yeboah-Kodie, lb	63	40	23
1993	Brian Gelzheiser, lb	113	57	56
1994	Brian Gelzheiser, lb	126	51	75
1995	Gerald Filardi, lb	112	55	57
1996	Gerald Filardi, lb	96	37	59
1997	Jim Nelson, lb	91	70	21
1998	Brandon Short, Ib	67	49	18
1999	Brandon Short, Ib	103	62	41
2000	James Boyd, s	109	84	25
2001	Shawn Mayer, s	97	56	41
2002	Shawn Mayer, s	144	85	59
2003	Gino Capone, lb	100	49	51
2004	Paul Posluszny, lb	104	52	52
2005	Paul Posluszny, lb	116	64	52
2006	Paul Posluszny, lb	116	69	47
2007	Dan Connor, Ib	145	69	76
2008	NaVorro Bowman, lb	106	61	45
2009	Josh Hull, lb	116	45	71
2010	Chris Colasanti, lb	112	39	73
2011	Gerald Hodges, lb		60	46
2012	Gerald Hodges, lb	109	45	64
2013	Glenn Carson, lb	90	43	47
2014	Mike Hull, lb	140	75	65
2015	Jason Cabinda, Ib	100	39	61
2016	Marcus Allen, s		57	53

# **CAREER SACK LEADERS**

(since 1975)

	Sacks	Player	Years		Sacks	Player	Year
1.	33	Courtney Brown	1996-99	1.	15.5	Carl Nassib	2015
2.	30	Larry Kubin	1977-80	2.	15	Michael Haynes	2002
3.	25.5	Michael Haynes	1999-2002		15	Larry Kubin	1979
4.	24.5	Tyoka Jackson	1990-93	4.	13.5	Courtney Brown	1999
5.	22	Matt Millen	1976-79	5.	12.5	Maurice Evans	2007
				6.	12	Aaron Maybin	2008
6.	21	Todd Atkins	1992-95		12	Larry Kubin	1978
7.	20	Rich McKenzie	1989-92	8.	11.5	Courtney Brown	1998
	20	Anthony Zettel	2012-15	9.	11	Tamba Hali	2005
9.	19	Bruce Clark	1976-79		11	Mark D'Onofrio	1989
	19	LaVar Arrington	1997-99		11	Terry Killens	1995
	19	Jay Alford	2003-06	12.	10	Brad Scioli	1998
2.	18	Don Graham	1983-86	13.	9.5	Eric Rivotti	1991
۷.	18	Bob White	1983-86	14.	9	LaVar Arrington	1999
					9	Don Graham	1986
4.	17	Justin Kurpeikis	1997-2000		9	Justin Kurpeikis	1999
	17	Maurice Evans	2006-08		9	Matt Millen	1978

**SEASON SACK LEADERS** 

(since 1975)

## **SEASON SACK LEADERS**

Season	Player	Sacks
1975	Ron Coder	5
1976	Tony Petruccio	7
1977	Bruce Clark	6
	Matt Millen	6
1978	Larry Kubin	12
1979	Larry Kubin	15
1980	Gene Gladys	6
1981	Walker Lee Ashley.	6
1982	Walker Lee Ashley.	
1983	Rogers Alexander	6
1984	Bob White	7
1985	Don Graham	7
1986	Don Graham	9
1987	Pete Curkendall	7
1988	Quintus McDonald	7
1989	Mark D'Onofrio	11
1990	Rich McKenzie	6
1991	Tyoka Jackson	9.5
1992	Rich McKenzie	6
1993	Tyoka Jackson	8
1994	Willie Smith	
1995	Terry Killens	11
1996	Brandon Noble	8
1997	Chris Snyder	7
1998	Courtney Brown	11.5
1999	Courtney Brown	13.5
2000	Michael Haynes	6
	Jimmy Kennedy	6
	Justin Kurpeikis	
2001	Michael Haynes	4
2002	Michael Haynes	

2003     Lavon Chisley     4       Cameron (Derek) Wake     4       2004     Scott Paxson     3       Paul Posluszny     3       Matthew Rice     3       2005     Tamba Hali     11       2006     Jay Alford     8       2007     Maurice Evans     12.5       2008     Aaron Maybin     12       2009     Jared Odrick     7       2010     Devon Still     4       2011     Jack Crawford     6.5       2012     Deion Barnes     6       2013     C.J. Olaniyan     5       2014     Anthony Zettel     8       2015     Carl Nassib     15.5       2016     Garrett Sickels     6       Evan Schwan     6	Season	Player	Sacks
2004       Scott Paxson       3         Paul Posluszny       3         Matthew Rice       3         2005       Tamba Hali       11         2006       Jay Alford       8         2007       Maurice Evans       12.5         2008       Aaron Maybin       12         2009       Jared Odrick       7         2010       Devon Still       4         2011       Jack Crawford       6.5         2012       Deion Barnes       6.6         2013       C.J. Olaniyan       5         2014       Anthony Zettel       8         2015       Carl Nassib       15.5         2016       Garrett Sickels       6	2003	Lavon Chisley	4
Paul Posluszny     3       Matthew Rice     3       2005     Tamba Hali     11       2006     Jay Alford     8       2007     Maurice Evans     12.5       2008     Aaron Maybin     12       2009     Jared Odrick     7       2010     Devon Still     4       2011     Jack Crawford     6.5       2012     Deion Barnes     6       2013     C.J. Olaniyan     5       2014     Anthony Zettel     8       2015     Carl Nassib     15.5       2016     Garrett Sickels     6		Cameron (Derek) Wa	ıke 4
Matthew Rice       3         2005       Tamba Hali       11         2006       Jay Alford       8         2007       Maurice Evans       12.5         2008       Aaron Maybin       12         2009       Jared Odrick       7         2010       Devon Still       4         2011       Jack Crawford       6.5         2012       Deion Barnes       6         2013       C.J. Olaniyan       5         2014       Anthony Zettel       8         2015       Carl Nassib       15.5         2016       Garrett Sickels       6	2004	Scott Paxson	3
2005       Tamba Hali       11         2006       Jay Alford       8         2007       Maurice Evans       12.5         2008       Aaron Maybin       12         2009       Jared Odrick       7         2010       Devon Still       4         2011       Jack Crawford       6.5         2012       Deion Barnes       6         2013       C.J. Olaniyan       5         2014       Anthony Zettel       8         2015       Carl Nassib       15.5         2016       Garrett Sickels       6		Paul Posluszny	3
2006       Jay Alford       8         2007       Maurice Evans       12.5         2008       Aaron Maybin       12         2009       Jared Odrick       7         2010       Devon Still       4         2011       Jack Crawford       6.5         2012       Deion Barnes       6         2013       C.J. Olaniyan       5         2014       Anthony Zettel       8         2015       Carl Nassib       15.5         2016       Garrett Sickels       6		Matthew Rice	3
2007       Maurice Evans       12.5         2008       Aaron Maybin       12         2009       Jared Odrick       7         2010       Devon Still       4         2011       Jack Crawford       6.5         2012       Deion Barnes       6         2013       C.J. Olaniyan       5         2014       Anthony Zettel       8         2015       Carl Nassib       15.5         2016       Garrett Sickels       6	2005	Tamba Hali	11
2008       Aaron Maybin       12         2009       Jared Odrick       7         2010       Devon Still       4         2011       Jack Crawford       6.5         2012       Deion Barnes       6         2013       C.J. Olaniyan       5         2014       Anthony Zettel       8         2015       Carl Nassib       15.5         2016       Garrett Sickels       6	2006	Jay Alford	8
2009       Jared Odrick       7         2010       Devon Still       4         2011       Jack Crawford       6.5         2012       Deion Barnes       6         2013       C.J. Olaniyan       5         2014       Anthony Zettel       8         2015       Carl Nassib       15.5         2016       Garrett Sickels       6	2007	Maurice Evans	12.5
2010     Devon Still     4       2011     Jack Crawford     6.5       2012     Deion Barnes     6       2013     C.J. Olaniyan     5       2014     Anthony Zettel     8       2015     Carl Nassib     15.5       2016     Garrett Sickels     6	2008	Aaron Maybin	12
2011       Jack Crawford	2009	Jared Odrick	7
2012       Deion Barnes       6         2013       C.J. Olaniyan       5         2014       Anthony Zettel       8         2015       Carl Nassib       15.5         2016       Garrett Sickels       6	2010	Devon Still	4
2013       C.J. Olaniyan       5         2014       Anthony Zettel       8         2015       Carl Nassib       15.5         2016       Garrett Sickels       6	2011	Jack Crawford	6.5
2014         Anthony Zettel	2012	Deion Barnes	6
2015         Carl Nassib	2013	C.J. Olaniyan	5
2016 Garrett Sickels 6	2014	Anthony Zettel	8
	2015	Carl Nassib	15.5
Evan Schwan6	2016	Garrett Sickels	6
		Evan Schwan	6

Note: Sacks and tackles for loss did not become an NCAA statistic until 2000.

## TOP 10 CAREER TACKLERS

Season	Tackles	Solo	Assists	Season	Tackles	Solo	Assists
Dan Conno	or			Mike Hull			
2004	85	50	35	2011	18	6	12
2005	76	38	38	2012	58	34	24
2006	113	70	43	2013	78	44	34
2007	145	69	76	2014	140	75	65
Career	419	227	192	Career	294	159	135
Paul Poslu	szny			Dennis On	kotz		
2003	36	25	11	1967	118	74	44
2004	104	52	52	1968	72	41	31
2005	116	64	52	1969	97	50	47
2006	116	69	47	Career	287	165	122
Career	372	210	162	John Skoru	upan		
Greg Buttl	e			1970	91	45	46
1973	38	23	15	1971	77	36	41
1974	165	86	79	1972	106	63	43
1975	140	76	64	Career	274	144	130
Career	343	185	158	Shane Con	lan		
Sean Lee				1983	27	18	9
2005	11	6	5	1984	77	48	29
2006	90	47	43	1985	91	57	34
2007	138	54	84	1986	79	63	16
2008	Med	lical reds	nirt	Career	274	186	88
2009	86	47	39	Brandon S	hort		
Career	325	154	171	1996	48	28	20
Brian Gelz	haisar			1997	55	42	13
1991	32	19	13	1998	67	49	18
1992	44	30	14	1999	103	62	41
1993	113	57	56	Career	273	181	92
1994	126	51	75		2,3		
Career	315	157	158				



# **INTERCEPTION RECORDS**

INTERCEPTIONS					
Game:	4	Mike Smith vs. Ohio	1970		
Season:	10	Neal Smith	1969		
		Pete Harris	1978		
Career:	19	Neal Smith	1967-69		

INTERCEPTION RETURN YARDAGE						
Game:	108	Mark Robinson at Pittsburgh	1981			
Season:	207*	Alan Zemaitis	2003			
Career:	299	Darren Perry	1988-91			

*_	Rin	Ton	reco	rn

TOUCHDOWNS				
Game:	2	Jeff Hite vs. Maryland	1974	
Season:	2	Dennis Onkotz	1967	
		Jeff Hite	1974	
		Scott Radecic	1982	
		Darren Perry	1991	
		Rich Gardner	2002	
Career:	3	Dennis Onkotz	1967-69	
		Darren Perry	1988-91	

# **CAREER INTERCEPTIONS**

	Int.	Yards	TD	Player	Years
1.	19	152	1	Neal Smith	1967-69
2.	15	183	0	Pete Harris	1976-78, 80
	15	299	3	Darren Perry	1988-91
4.	13	106	1	Kim Herring	1993-96
5.	12	211	1	Junior Powell	1961-63
	12	30	0	Derek Bochna	1990-93
	12	135	0	Brian Miller	1993-96
	12	269	1	Alan Zemaitis	2002-05
	12	234	0	Anthony Scirrotto	2005-08
10.	11	143	0	Don Eyer	1951-53
	11	275	3	Dennis Onkotz	1967-69
12.	10	136	1	Lenny Moore	1953-55
	10	91	0	Milt Plum	1954-56
	10	66	0	Dick Gingrich	1964-65
	10	172	0	Buddy Ellis	1971-73
	10	121	0	Ray Isom	1983-86


# **SEASON INTERCEPTIONS**

	Int.	Yards	TD	Player	Years
1.	10	78	1	Neal Smith	1969
	10	155	0	Pete Harris	1978
3.	8	67	0	Don Eyer	1952
	8	101	0	Jack Sherry	1952
	8	74	0	Neal Smith	1968
6.	7	72	0	Milt Plum	1956
	7	66	0	Dick Gingrich	1965
	7	125	1	Darren Perry	1990
	7	64	0	Kim Herring	1996
10.	6	43	0	Bob Pollard	1951
	6	96	1	Lenny Moore	1954
	6	56	0	Tim Montgomery	1967
	6	179	2	Dennis Onkotz	1967
	6	97	0	Sherrod Rainge	1989
	6	139	1	Leonard Humphries	1990
	6	122	2	Darren Perry	1991
	6	120	1	David Macklin	1998
	6	35	0	Alan Zemaitis	2005
	6	122	0	Anthony Scirrotto	2006

## **CAREER LEADERS**



Neal Smith 19 interceptions



Pete Harris



Darren Perry 15 interceptions

## LONGEST INTERCEPTION RETURNS

Yards	Player
*99	Michael Mauti at Illinois, 2012
98	Wayne Berfield at Boston, 1958
91	Mark Robinson at Pittsburgh, 1981
*90	Alan Zemaitis at Purdue, 2003
85	Tom Silvano vs. Gettysburg, 1934
	Scott Radecic at West Virginia, 1982
83	Yaacov Yisrael at Iowa, 2003
82	Coop French at Pennsylvania, 1929
*82	Pete Curkendall vs. Maryland, 1986
*80	Buddy Torris at Holy Cross, 1960
80	Aaron Collins vs. Indiana, 1995

\*Non-scorina play



## **SEASON LEADERS**

	OLAJUN LLADI	110		
Season	Player Int.	Yards	Avg.	TD
1946	Elwood Petchel 4	40	10.0	0
1947	Bill Luther5	65	13.0	0
1948	Elwood Petchel4	15	3.8	0
1949	Bill Luther4	80	20.0	0
1950	Bill Leonard3	94	31.3	1
.,,,,	Chan Johnson3	55	18.3	0
1951	Bob Pollard6	43	7.2	0
1952	Jack Sherry8	101	14.3	0
1732	Don Eyer8	67	8.4	0
1953	Lenny Moore3	40	13.3	0
1954	Lenny Moore6	96	16.0	1
1954	Sam Valentine	40	20.0	0
1733	Milt Plum2	9	4.5	0
1956	Milt Plum7	72	10.3	0
1950	Paul North2	10	5.0	0
1937		0		
1000	Dave Kasperian2	-	0.0	0
1958	Jim Kerr5	122	24.4	1
1959	Richie Lucas5	114	22.8	0
1960	Don Jonas	45	15.0	0
1961	Junior Powell3	2	0.7	0
1962	Junior Powell5	140	28.0	1
1963	Don Caum 4	81	20.3	0
	Junior Powell4	69	17.3	0
1964	Frank Hershey3	41	13.7	0
	Dick Gingrich3	20	6.7	0
	Mike Irwin3	16	5.6	0
1965	Dick Gingrich7	66	9.4	0
1966	Bob Capretto3	6	2.0	0
	Tim Montgomery3	4	1.3	0
	John Runnells3	3	1.0	0
	John Sladki 3	0	0.0	0
1967	Dennis Onkotz6	179	29.8	2
	Tim Montgomery6	56	9.3	0
1968	Neal Smith8	74	9.3	0
1969	Neal Smith10	78	7.8	1
1970	Mike Smith5	89	19.8	1
1971	Gary Gray5	11	2.2	0
1972	Buddy Ellis3	61	20.3	0
1973	Jim Bradley4	59	14.8	0
1974	Jeff Hite3	104	34.7	2
127 1	Greg Buttle3	7	2.3	0
1975	Tom Odell4	30	7.5	0
1976	Bill Crummy3	52	17.3	0
1770	Matt Millen3	27	9.0	0
1977	Gary Petercuskie2	11	5.5	0
17//	Tom DePaso 2	7	3.5	0
		0	0.0	0
	Pete Harris	0	0.0	0
1070				
1978	Pete Harris	155	15.5	0
1979	Giuseppe Harris	40	13.3	0
1980	Paul Lankford4	33	8.3	0
1981	Roger Jackson5	19	3.8	0
1982	Scott Radecic4	142	35.5	2
4000	Mark Robinson4	89	22.3	0
1983	Michael Zordich3	19	6.3	0
1984	Chris Sydnor5	14	2.8	0
1985	Ray Isom4	39	9.8	0
1986	Duffy Cobbs4	-6	-1.5	0
1987	Brian Chizmar3	18	6.0	0
1988	Sherrod Rainge3	39	13.0	0
1989	Sherrod Rainge6	97	16.2	0
1990	Darren Perry7	125	17.9	1
1991	Darren Perry6	122	20.3	2
1992	Derek Bochna3	10	3.3	0
1993	Tony Pittman5	40	8.0	0
1994	Brian Miller4	25	6.3	0
1995	Brian Miller5	28	5.6	0
1996	Kim Herring7	64	9.1	0
1997	Aaron Collins3	61	20.3	1
1998	David Macklin6	120	20.0	1
	· · · · · · · · · · · · · · · · ·	0		

## **SEASON LEADERS**

Season	Player Int.	Yards	Avg.	TD
1999	Askari Adams3	108	36.0	2
	Derek Fox3	34	11.3	0
	James Boyd3	0	0.0	0
2000	Shamar Finney3	63	21.0	1
	Bhawoh Jue3	31	10.3	0
	James Boyd3	24	8.0	0
2001	Shamar Finney2	44	22.0	0
	Bruce Branch2	31	15.5	0
2002	Bryan Scott4	47	11.8	0
	Shawn Mayer4	7	1.8	0
2003	Alan Zemaitis4	207	51.8	1
2004	Calvin Lowry4	74	18.5	0
	Anwar Phillips4	47	11.8	0
2005	Alan Zemaitis6	35	5.9	0
2006	Anthony Scirrotto6	122	20.3	0
2007	Anthony Scirrotto3	98	32.7	0
2008	Lydell Sargeant4	55	13.8	0
2009	A.J. Wallace3	14	4.7	0
2010	D'Anton Lynn3	58	19.3	0
	Nick Sukay3	19	6.3	0
2011	Nick Sukay3	18	6.0	0
2012	Michael Mauti3	125	41.7	0
2013	Jordan Lucas3	37	12.3	0
	Ryan Keiser3	2	0.6	0
2014	Anthony Zettel3	52	17.3	1
	Adrian Amos3	35	11.7	0
2015	John Reid2	44	22.0	0
	Grant Haley2	0	0.0	0
2016	Brandon Bell2	24	12.0	0
	Brandon Smith2	22	11.0	0

## **TOP 10 CAREER INTERCEPTION LEADERS**

Season	Int.	Yards	Avg.	TD	Season	Int.	Yards	Avg.	TD
Neal Smith					Brian Mille	r			
1967	1	0	0.0	0	1994	4	25	6.3	0
1968	8	74	9.3	0	1995	5	28	5.6	(
1969	10	78	7.8	1	1996	3	82	27.3	(
Career	19	152	8.0	1	Career	12	135	11.3	C
Pete Harris					Alan Zema	itis			
1977	2	0	0.0	0	2002	0	0	_	(
1978	10	155	15.5	0	2003	4	207	51.8	1
1980	3	28	9.3	0	2004	2	27	13.5	(
Career	15	183	12.2	0	2005	6	35	5.9	(
Darren Peri	w				Career	12	269	22.4	1
1988	1	9	9.0	0	Anthony So	cirrotto			
1989	1	43	43.0	0	2005	1	0	0.0	(
1990	7	125	17.9	1	2006	6	122	20.3	(
1991	6	122	20.3	2	2007	3	98	32.7	(
Career	15	299	19.9	3	2008	2	14	7.0	(
Kim Herring	n				Career	12	234	19.5	(
1994	2	21	10.5	0	Don Eyer				
1995	4	21	5.3	1	1951	3	76	25.3	(
1996	7	64	9.1	0	1952	8	67	8.4	(
Career	13	106	8.2	1	1953	0	0	_	(
Junior Pow	ell				Career	11	143	13.0	(
1961	3	2	0.7	0	Dennis Onl	cotz			
1962	5	140	28.0	1	1967	6	179	29.8	2
1963	4	69	17.3	0	1968	4	83	20.8	1
Career	12	211	17.6	1	1969	1	13	13.0	(
Derek Boch	na				Career	11	275	25.0	3
1990	2	0	0.0	0					
1991	3	7	2.3	0					
1992	3	10	3.3	0					
1993	4	13	3.3	0					
Career	12	30	2.5	0					



# YEAR-BY-YEAR OFFENSIVE TEAM STATISTICS

							-/ * * *	011	LITT			U	71110	1100			
Year	G	Points	Scoring Avg.	First Downs	Rushi Yards	ng TD	Passi Yards	ing TD	Total Offense	Yards Per Game	Fumbles- Lost	INT	Sacks-Yds. Allowed	3rd Down Eff.	4th Down Eff.	Red Zone	TOP
1947	9	319	35.4	-	2713	-	562	7	3275	363.9	-	10	-	-	-	-	-
1948	9	217	24.1	-	1945	-	833 774	13	2778 3429	308.7	-	15	-	-	-	-	-
1949 1950	9	162 141	18.0 15.7	-	2655 1480	-	867	8	2347	381.0 260.8	-	25 19	-	-	-	-	-
1951	9	155	17.2		1867		960	5	2827	314.1	34-22	10	-	-			_
1952	10	172	17.2	-	-	-	-	-	-	-	-	-	-	-	-	-	-
1953	9	207	23.0	-	-	-	-	-	-	-	-	-	-	-	-	-	-
1954	9	211	23.4	139	2423	22	675	8	3098	344.2	33-24	9	-	-	-	-	-
1955	9	163	18.1	116	1700	20	755	4	2455	272.8	19-11	15	-	-	-	-	-
1956	9	177	19.7	-	-	-	1107	- 11	-	- 217.0	-	-	-	-	-	-	-
1957 1958	9	167 237	18.6 23.7	179	2429	-	1187 841	11 6	2860 3270	317.8 327.0	36-22	8 10	-	-	-	-	-
1959	10	255	25.5	176	2084		1164	7	3248	324.8	21-9	9		_	_	_	
1960	9	187	20.8	-	2000	-	914	10	2914	323.8		11	-	-	-	-	-
1961	10	231	23.1	-	-	-	-	-	-	-	-	-	-	-	-	-	-
1962	10	249	24.9	-	-	-	-	-	-	-	-	-	-	-	-	-	-
1963	10	165	16.5	154	1689	-	1284	11	2973	297.3	26-10	6	-	-	-	-	-
1964	10	189	18.9	-	-	-	-	-	-	-	-	-	-	-	-	-	-
1965 1966	10	202 193	20.2 19.3	169	1807	- 17	1354	7	3161	316.1	- 34-19	9	-	-	-	-	-
1967	10	282	28.2	177	1738	18	1735	13	3473	347.3	24-9	9		-	-		
1968	10	339	33.9	198	2739	33	1286	8	4025	402.5	18-7	7	-	-	-	-	-
1969	10	312	31.2	177	2412	35	1025	1	3437	343.7	21-7	11	-	-	-	-	-
1970	10	300	30.0	210	2769	31	1103	8	3872	387.2	25-14	14	-	-	-	-	-
1971	10	454	45.4	249	3347	42	1648	18	4995	499.5	35-17	10	-	-	-	-	-
1972	11	358	32.5	211	2230	27	2195	18	4425	402.3	35-27	9	-	-	-	-	-
1973	11	431	39.2	237	2994	38	1552	14	4546	413.3	35-16	7	-	-	-	-	-
1974 1975	11 11	281 234	25.5 21.3	225 178	2766 2334	21	1381 1091	12 3	4147 3425	377.0 311.4	23-18 30-14	<u>6</u> 5	-	69-179	31-47	-	40:58
1976	11	232	21.1	206	2151	18	1610	11	3761	341.9	22-9	 11		80-182	18-38		39:50
1977	11	348	31.6	239	2360	22	2286	17	4646	422.4	18-12	10	-	102-179	-	-	-
1978	11	326	29.6	310	2525	21	1963	13	4181	380.1	16-6	14	-	81-193	-	-	35:58
1979	11	248	22.5	196	2469	19	1337	8	3806	346.0	16-9	13	24-186	76-191	-	-	42:11
1980	11	290	26.4	208	2661	21	1332	10	3993	363.0	30-16	15	32-203	69-136	-	-	32:44
1981	11	345	31.4	212	2699	28	1725	14	4424	402.2	19-10	16	20-149	62-158	-	-	30:43
1982	11 12	368 307	33.5	244	2283 2242	21 16	2369 2208	9	4652	422.9	18-10	16	30-227 28-210	57-155 72-173	-	-	29:56 28:56
1983 1984	11	209	25.6 19.0	192	2121	19	1471	20 6	4450 3592	370.8 326.5	31-14 17-8	12 17	27-242	65-166	-	-	28:23
1985	11	265	24.1	185	2059	17	1467	9	3526	320.5	17-9	11	26-212	57-164			29:24
1986	11	326	29.6	229	2647	28	1737	10	4384	396.6	19-10	7	36-244	66-168	-	-	31:49
1987	11	276	25.1	221	2381	23	1743	9	4124	374.8	13-7	16	31-249	66-165	-	-	30:09
1988	11	231	21.0	199	2186	17	1753	9	3569	324.5	23-10	12	28-195	-	-	-	29:24
1989	11	209	19.0	193	2353	11	1305	9	3658	332.5	20-9	9	25-161	69-170	-	-	28:57
1990	11	280	25.5	201	1999	21	2134	11	4133	375.5	18-8	9	33-249	70-172	-	-	31:17
1991 1992	12 11	432 388	36.0 35.3	247	2456 2360	27 34	2642 2391	23 15	5098 4751	424.8 431.9	36-13 17-8	7 5	33-234 13-63	73-169 60-165	- 14-19	-	33:55 31:05
1993	11	357	32.5	242	2597	27	1985	18	4582	416.5	19-6	13	8-60	70-170	2-12		30:36
1994	11	526	47.8	273	2760	45	2962	23	5722	520.2	11-4	7	5-37	64-122	4-8	56-60	27:22
1995	11	356	32.4	252	2292	21	2329	20	4623	420.3	17-9	6	26-178	78-171	10-17	39-47	31:27
1996	12	362	30.2	241	2440	29	2120	10	4560	380.0	23-10	10	19-150	69-180	4-6	-	30:04
1997	11	360	32.7	227	2295	30	2353	17	4648	422.5	21-14	10	25-179	65-146	4-10	31-35	28:22
1998	11	291	26.5	193	2067	22	1859	6	3926	356.9	22-14	9	26-154	52-161	4-8	-	29:26
1999 2000	12 12	393 264	32.8 22.0	236 212	2238 1707	21 15	2776 2201	19 15	5014 3908	417.8 325.7	24-13 21-11	13 9	40-221 33-207	65-179 59-172	5-8 6-18	-	29:36 28:05
2000	11	248	22.5	207	1317	16	2487	13	3804	345.8	8-5	18	31-209	59-172	4-6		28:01
2002	13	446	34.3	277	2972	36	2536	17	5508	423.7	18-6	11	18-116	75-169	4-10	-	29:12
2003	12	233	19.4	213	1464	14	2296	11	3760	313.3	22-12	10	19-136	64-176	7-12	-	27:22
2004	11	195	17.7	187	1429	14	1989	10	3418	310.7	15-8	19	19-136	58-156	4-15	-	28:51
2005	12	413	34.4	261	2553	29	2505	18	5058	421.5	23-12	10	14-99	73-166	6-6	-	29:33
2006	13	290	22.3	243	1950	16	2599	12	4549	349.9	26-15	9	23-194	70-186	6-18	38-51	29:28
2007 2008	13 13	394 506	30.3 38.9	289 300	2519 2676	27 36	2682 3160	19 24	5201 5836	400.1 448.9	26-16 24-10	10 6	20-131 13-100	89-194 90-173	11-14 5-13	53-59 61-66	30:52 31:44
2009	13	375	28.8	273	2207	20	3083	25	5290	406.9	18-7	10	17-103	88-182	3-13	43-49	32:37
2010	13	319	24.5	250	1853	16	2986	19	4839	372.2	14-4	17	12-123	79-189	8-17	39-48	30:48
2011	13	251	19.3	238	2142	18	2301	10	4443	341.8	31-13	12	14-116	70-192	10-18	32-42	30:04
2012	12	349	29.1	270	1727	18	3283	24	5010	417.5	16-8	5	21-183	84-195	19-34	44-56	31:22
2013	12	344	28.7	270	2088	22	3110	21	5198	381.3	21-12	10	22-135	59-172	13-24	41-51	30:00
2014	13	268	20.6	249	1325	13	3034	13	4359	335.3	15-11	15	44-277	85-215	7-19	33-40	31:16
2015	13	301	23.2	214	1741	15	2788	20	4529	348.4	18-12	6	39-230	51-185	12-23	42-45	29:30
2016	14	526	37.6	285	2406	34	3650	29	6056	432.6	22-12	8	24-161	56-172	10-20	58-67	27:44

Note: NCAA did not include bowl games in season statistics until 2002

# YEAR-BY-YEAR DEFENSIVE TEAM STATISTICS

Year	G	Points	Scoring Avg.	First Downs	Rushi Yards	ng TD	Passi Yards	ng TD	Total Offense	Yards Per Game	Fumbles- Lost	INT	Sacks-Yds. Allowed	3rd Down Eff.	4th Down Eff.	Red Zone	TOP
1947	9	40	4.4	- DOWIIS	-	-	-	-	-	-	-	-	- Alloweu	-	-	- LUITE	-
1948	9	55	6.1	-	-	-	-	-	-	-	-	-	-	-	-	-	-
1949	9	175	19.4	-	-	-	-	-	-	-	-	-	-	-	-	-	-
1950 1951	9	155 161	17.2 17.9	-	1607	-	799	7	- 2406	267.3	25-13	- 16	-	-	-	-	-
1952	10	149	14.9		1607		799	-	2406	207.3	23-13	16					
1953	9	148	16.4	-	-	-	-	-	-	-	-	-	-	-	-	-	
1954	9	99	11.0	111	1086	-	879	4	1965	218.3	24-16	15	-	-	-	-	-
1955	9	150	16.7	125	1762	17	170	4	2467	274.1	29-17	8	-	-	-	-	-
1956	9	60	6.7	-	-	-	-	-	-	-	-	-	-	-	-	-	-
1957 1958	9	167 97	18.6 9.7	126	1417	-	881	-	2298	229.8	- 27-16	- 27	-	-	-	-	-
1959	10	112	11.2	149	1559		1077		2636	263.6	29-12	22					
1960	9	113	12.6	-	-	-	-	-	-	-	-	-	-	-	-	-	
1961	10	143	14.3	-	-	-	-	-	-	-	-	-	-	-	-	-	-
1962	10	119	11.9	-	-	-	-	-	-	-	-	-	-	-	-	-	-
1963	10	114	11.4	151	1561	-	1074	-	2636	263.6	25-12	15	-	-	-	-	-
1964 1965	10	111 151	11.1 15.1	-	-	-	-	-	-	-	-	-	-	-	-	-	-
1966	10	208	20.8	156	1552	20	1328	9	2880	288.0	23-11	19					
1967	10	141	14.1	187	1640	7	1710	10	3350	335.0	17-12	25	-	-	-	-	-
1968	10	106	10.6	146	831	6	1739	9	2570	257.0	25-17	25	-	-	-	-	-
1969	10	87	8.7	119	1209	7	962	3	2121	217.1	16-9	11	-	-	-	-	-
1970	10	163	16.3	153	1008	12	1648	7	2656	265.6	25-21	26	-	-	-	-	-
1971	10	131	11.9	159	1292	3	1532	10	2824	256.6	20-12	28	-	-	-	-	-
1972 1973	11 11	175 120	15.9 10.9	175 125	1264 848	10 6	1975 1405	13 7	3239 2253	294.5 204.8	31-20 27-12	17 19	-	-	-	-	-
1974	11	122	11.1	157	1322	8	1574	8	2896	262.4	22-15	15					
1975	11	110	10.0	187	2007	9	1207	3	3214	292.3	31-15	13	-	74-193	18-39	-	36:56
1976	11	153	13.9	196	1998	12	1580	7	3578	325.2	33-22	7	-	68-178	23-43	-	36:18
1977	11	157	14.3	192	1355	12	1901	7	3256	296.0	28-15	17	-	78-179	-	-	-
1978	11	97	8.8	141	1156	4	1644	6	2243	203.9	24-14	28	-	46-168	-	-	24:02
1979	11	171 139	15.5 12.6	157 170	1438 1531	8	1595 1544	14 7	3033 3075	275.7 279.5	25-14 32-17	14 17	47-297	52-162 43-159	-	-	36:26 27:16
1980 1981	11	152	13.8	182	1494	4	1862	13	3356	305.1	37-22	20		63-173			27:10
1982	11	173	15.7	220	1630	22	2384	11	4014	364.9	38-23	20	-	77-164	-	-	30:04
1983	12	302	25.2	268	2148	19	3039	18	5187	432.3	46-21	13	-	77-161	-	-	31:04
1984	11	230	20.9	229	1660	18	2326	9	3986	362.4	31-15	16	-	70-178	-	-	31:37
1985	11	128	11.6	195	1619	8	1731	5	3350	304.6	34-19	18	-	71-178	-	-	30:26
1986	11	123	11.2	186	767	5	2350	7	3117	285.0	31-15	20	-	49-168	-	-	28:11
1987 1988	11	209	19.0 18.3	200 197	1341 1622	11 12	2335 2064	13 9	3676 3686	334.2 335.1	22-8 24-13	10	- 28-195	62-179	-	-	29:51 30:26
1989	11	130	11.8	208	1533	7	2004	6	3614	328.5	26-11	18	25-173	61-174			31:03
1990	11	155	14.1	181	1040	8	2023	9	3063	278.5	22-8	23	33-251	60-174	-	-	28:43
1991	12	167	13.9	189	1120	9	2246	13	3366	280.5	36-16	26	33-234	54-17	-	-	26:05
1992	11	210	19.1	211	1814	8	2110	17	3924	356.7	20-7	13	24-200	49-164	6-14	-	28:55
1993	11	202	18.4	211	1316	12	2556	15	3872	352.0	29-11	21	38-300	63-171	7-19	-	29:24
1994 1995	11 11	232 245	21.1	232	1656 1318	10 13	2556 2606	18 16	4212 3924	382.9 356.7	24-12 15-6	11 17	32-271 37-270	64-166 65-161	7-19 9-13	26-38 31-32	32:38 28:33
1995	12	188	15.7	215	1822	10	2606	11	4129	356.7	25-13	17	37-270	63-189	13-27	31-32	28:33
1997	11	233	21.2	235	2001	13	2392	15	4393	399.4	13-4	12	35-203	65-178	9-19	30-38	31:38
1998	11	169	15.4	181	1070	7	2170	9	3240	294.5	18-7	17	47-287	61-197	5-14	-	30:34
1999	12	234	19.5	205	1399	14	2446	14	3845	320.4	21-7	17	47-325	54-192	6-15	-	30:24
2000	12	293	24.4	229	1867	14	2498	16	4365	363.8	14-7	17	31-204	95-212	6-14	-	31:55
2001	11	281	25.5	150	2268	19	2612	13	4880	443.6	12-6	6	23-154	74-172	4-16	-	31:59
2002	13 12	226 255	17.4 21.2	251 241	1492 2509	11 13	2799 1840	15 14	4291 4349	330.1 362.4	19-11 14-6	20 10	35-254 19-111	99-209 81-195	3-10 11-18	-	30:38 32:35
2003	11	168	15.3	182	1422	9	1785	5	3207	291.5	12-8	16	19-111	67-172	8-13		31:09
2005	12	204	17.0	209	1116	12	2540	11	3656	304.7	16-9	16	41-272	71-207	9-18	_	30:27
2006	13	187	14.4	204	1137	8	2561	10	3698	284.5	23-12	13	40-279	61-190	11-23	22-28	30:30
2007	13	228	17.5	228	1219	9	2788	14	4007	308.2	32-17	11	46-322	73-202	7-17	27-39	28:56
2008	13	187	14.4	206	1212	12	2429	10	3641	280.1	19-7	16	33-203	60-186	13-24	21-24	28:15
2009	13	159	12.2	192	1168	6	2400	10	3568	274.5	11-9	14	37-223	61-192	5-15	19-28	27:23
2010	13 13	308 218	23.7 16.8	234	2153 1733	14 13	2356 2478	19 12	4509 4211	346.8 323.9	18-7 16-12	10 14	17-86 31-213	51-161 79-206	8-20 7-17	34-37 33-36	29:12 29:51
2011	12	229	19.1	230	1/33	10	2700	15	4211	353.4	19-12	10	34-209	79-200	10-27	27-42	28:38
2013	12	314	26.2	233	1728	16	2848	18	4576	381.3	17-7	13	28-200	66-181	6-14	31-37	30:00
2014	13	242	18.6	190	1302	15	2317	14	3619	278.4	13-5	16	31-206	61-202	5-19	32-39	28:44
2015	13	284	21.8	234	1963	19	2255	14	4218	324.5	35-12	10	46-344	70-192	2-13	32-35	30:30
2016	14	356	25.4	274	2118	22	3033	18	5151	367.9	22-11	10	40-270	84-219	8-21	43-48	32:16

**Note:** NCAA did not include bowl games in season statistics until 2002.

(-) Statistic is not available.

# YEAR-BY-YEAR SPECIAL TEAMS STATISTICS

			I E/III		I E/III (				OIMI				
<b>Year</b> 1947	<b>G</b>	Kick Returns	Yards-Avg.	TD	Punt Returns	Yards-Avg.	TD	Kickoffs	YdsAvg.	Punt	YdsAvg.	FG-FGA	XP-XPA
1947	9	14 14	375-26.8 317-22.6	-	57 37	634-11.1 481-13.0	-		-	53 45	1654-29.0 1551-34.5	0	32-47 25-32
1946	-	33	561-17.0-		39	453-11.6			-	58	2086-36.0	0	23-32
1950	9	35	758-21.7		34	230-6.8			-	52	1653-31.8	0	15-21
1951	9		730-21.7		-	-				54	1902-35.2	-	- 13-21
1952	-		<u>-</u>							-	-		
1953	_	_	_	_	_	_	_	_	_	_			
1954	9	22	429-19.5		29	389-13.4				43	1465-34.1	0	20-31
1955		-	-	_	-	-	_	-	-	-	-	-	
1956	_	-	_	_	_	-	_	-	-	_	_	_	
1957	9	29	533-18.4	-	15	116-7.7	-	-	-	35	1203-34.4	0	19-24
1958	10	23	487-21.2	-	34	424-12.5	-	-	-	53	1848-34.9	0	7-13
1959	10	26	666-25.6	-	39	401-10.3	-	-	-	44	1476-33.5	2	23-30
1960	9	24	444-18.5	-	30	31310.4	-	-	-	40	1389-34.7	0	11-17
1961	-	-	-	-	-	-	-	-	-	-	-	-	-
1962	-	-	-	-	-	-	-	-	-	-	-	-	-
1963	10	30	605-20.2	-	31	355-11.5	-	-	-	48	1726-35.9	5-13	18-19
1964	-	-	-	-	-	-	-	-	-	-	-	-	-
1965	-	-	-	-	-	-	-	-	-	-	-	-	-
1966	10	38	608-16.0	0	19	177-9.3	0	-	-	63	2365-37.5	6-8	9-12
1967	10	26	579-22.3	1	25	195-7.8	2	-	-	25	1935-37.2	3-17	24-28
1968	10	22	447-20.4	1	42	518-12.3	1	-	-	57	2082-36.5	6-14	27-38
1969	10	16	427-26.7	1	50	566-11.3	2	-	-	59	2353-39.9	7-14	35-39
1970	10	27	622-23.0	0	33	362-11.0	2	-	-	54	2009-37.2	2-8	32-38
1971	10	27	546-20.2	0	38	390-10.3	1	-	-	42	1628-38.7	5-13	59-62
1972	11	24	476-19.8	0	51	520-10.2	11	-	-	58	2178-37.6	9-17	43-44
1973	11	24	473-19.7	1	49	672-13.7	1	-	-	52	1923-37.0	11-20	42-50
1974	11	21	398-19.0	0	38	210-5.5	0	-	-	60	2351-39.2	9-15	30-33
1975	11	23	535-23.3	1	34	279-8.2	0	-	-	56	2163-38.6	18-33	20-21
1976 1977	11	25	434-17.4	0	24 32	258-10.5	5	-	-	62	2179-35.1	11-23	23-24
1977	11 11	19 20	373-19.6 418-20.9	0	46	422-13.2 591-12.9	3	-	-	51 71	1952-38.3 2578-36.3	14-24 22-27	40-42 36-36
1976	11	34	803-23.6	1	28	191-6.8	0		-	71	2833-39.3	14-20	28-28
1980	11	22	586-26.6	2	42	328-7.8	1			55	2335-42.5	17-23	31-31
1981	11	27	453-16.8	0	26	246-9.4	0	66	4020-61.6	56	2438-43.5	15-21	36-38
1982	11	25	520-20.4	0	38	500-13.2	1	74	4191-56.6	52	2048-39.4	16-23	42-43
1983	12	42	718-17.1	0	32	324-10.1	1	65	3730-57.4	68	2899-42.6	17-21	34-36
1984	11	33	621-18.8	0	30	162-18.8	0	44	2676-60.8	79	3273-41.4	10-15	21-22
1985	11	25	569-22.8	0	34	305-9.0	0	-	-	61	2579-42.3	21-26	28-28
1986	11	30	738-24.6	1	47	375-8.0	0	-	-	66	2668-40.4	14-23	40-40
1987	11	41	713-17.4	0	44	396-9.1	2	-	-	62	2511-40.5	8-16	34-34
1988	11	41	766-18.7	0	29	253-8.4	2	-	-	70	2668-38.1	9-19	24-26
1989	11	30	534-17.8	0	32	396-12.4	2	-	-	61	2229-36.5	19-23	20-22
1990	11	25	685-27.4	0	49	536-10.9	0	-	-	64	2491-38.9	15-24	31-32
1991	12	30	542-18.1	0	47	440-9.4	2	-	-	59	2296-38.9	17-26	47-52
1992	11	32	640-20.0	0	33	497-15.1	1	-	-	63	2457-39.0	8-14	38-44
1993	11	31	645-20.8	0	38	546-14.4	0	-	-	56	2047-36.6	14-24	43-45
1994	11	28	574-20.5	0	28	340-12.1	1	-	-	38	1402-36.9	10-14	64-65
1995	11	42	814-19.4	0	31	300-9.6	1	-	-	45	1682-37.4	16-24	42-42
1996	12	30	610-20.3	0	40	364-9.1	3	-	-	69	2690-39.0	18-24	42-42
1997	11	43	886-20.6	0	31	199-6.4	0	-	-	55	2341-42.6	6-8	44-47
1998	11	26	434-16.7	0	45	476-10.6	1	-	-	60	2512-41.9	20-29	29-30
1999	12	39	826-21.2	0	53	577-10.9	2	-	-	69	2740-39.7	21-26	46-46
2000	12	42	894-21.3	0	28	124-4.4	0	-	-	64	2415-37.7	14-23	24-27
2001	11	36	712-19.8	1	25	311-12.4	3	-	-	72	2913-40.5	6-10	30-31
2002	13	26	480-18.5	0	44	538-12.2	11	-	-	52	2137-41.1	17-22	45-51
2003	12	31	474-15.3	0	33	305-9.2	1	-	-	70	2857-40.8	11-21	26-29
2004	11	31	542-17.5	0	30	238-7.9	0	-	- 4542.50.0	62	2586-41.7	7-13	22-23
2005	12	28	612-21.9	0	38	401-10.6	1	76 61	4542-59.8	61	2522-41.3	16-23	49-51
2006	13	32	678-21.2	1	36	369-10.2	1	61	3653-59.9	62	2585-41.7	22-34	30-31
2007 2008	13 13	42 37	883-21.0 908-24.5	2	29 25	291-10.0 259-10.4	1	78 94	5041-64.6 6224-66.2	60 42	2573-42.9 1774-42.2	20-26 21-25	46-48 63-63
2008	13	38	729-19.2	1	25	144-5.0	1	76	4789-63.0	59	2419-41.0	15-22	46-46
2009	13	57	1224-21.5	1	32	272-8.5	1	68	4409-64.8	59	2362-40.0	20-25	35-35
2010	13	43	981-22.8	1	41	312-7.6	0	55	3575-65.0	72	2993-41.6	16-24	27-28
2011	12	30	542-18.1	0	30	182-6.1	1	69	4247-61.6	51	1905-37.4	14-21	39-41
2012	12	36	689-19.1	0	23	184-8.0	0	67	4079-60.9	55	2086-37.9	15-23	41-42
2013	13	35	731-20.9	0	19	130-6.8	0	62	3722-60.0	77	2818-36.6	24-29	28-28
2015	13	43	942-21.9	0	31	221-7.1	0	66	4020-60.9	81	3182-39.3	18-21	31-35
2016	14	49	965-19.7	0	30	194-6.5	0	101	6236-61.7	64	2686-42.0	22-24	62-62
		12	700 1717	-	30	.,, 0.,,		.01	0200 0117	31	2000 12.0	1	

Note: NCAA did not include bowl games in season statistics until 2002.

(-) Statistic is not available.

# **TEAM SEASON RECORDS - OFFENSE**

		SCORIN	NG AVE	RAGE - HI	IGH	RUS	SHING Y	ARDS A	AVERAGE	- LOW		POIN'	TS SCO	RED - HIG	GH		RUSH	ING Y	ARDS	- LO	W
		Year	G	Points	Avg.		Year	G	Yards	Avg.		Year	G	Avg.	Points		Year	G	A	vg.	Yards
	1.	1994	11	526	47.8	1.	2014	13	1325		1.	1994	11	47.8	526	1.	2001	11	1	19.7	1317
																1					
		1973	11	431	39.2	3.	2003	12	1464	122.0	3.	2008	13	38.9	506	3.	2004	11	1	29.9	1429
	4.	2008	13	506		4.	2004	11		129.9	4.	1971	10	45.4	454	4.	2003	12	1	22.0	
	5.	2016	14	526	37.6	5.	2015	13	1741	133.9	5.	2002	13	34.3	446	5.	2000	12	1	42.3	1707
	6.	1991	12	432	36.0	6.	2000	12	1707	142.3	6.	1991	12	36.0	432	6.	2012	12	1	44.8	1737
	7.	1992	11	388	35.3	7.	2010	13	1853	142.5	7.	1973	11	39.2	431	7.	1967	11	1	58.0	1738
	8.	2005	12	413	34.4	8.	2012	12	1737	144.8	8.	2005	12	34.4	413	8.	2015	13	1	33.9	1741
PASSING   VARIAGE   LOW	9.					9.		13		150.0											
Total   Tota	10.	1968	10	339	33.9	10.	1967	11	1738	158.0	10.	1999	12	32.8	393	10.	2006	13	1	50.0	1950
1. 2004   11   195   177   1. 2012   12   3383   27.56   1. 2004   11   177   196   1. 2012   12   27.65   3282   3283   3194   11   2029   19.0   3. 2016   14   36.05   26.07   19.04   1. 2021   12   27.65   3282   3110   3292   4. 1984   11   19.0   209   2. 2008   13   24.61   3110   3292   4. 1984   11   19.0   209   2. 2008   13   24.61   3110   3292   4. 1984   11   19.0   209   2. 2008   13   24.61   3110   3292   4. 1984   11   19.0   209   2. 2008   13   24.61   3110   32.61   3		SCORIN	IG AVE	RAGE - LO	)W	PAS	SSING Y	ARDS A	AVERAGE	- HIGH		POIN	TS SCO	RED - LO	W		PASS	ING Y	ARDS	- HIG	iH
2. 1988   11   209		Year	G	Points	Avg.		Year	G	Yards	Avg.		Year	G	Avg.	Points		Year	G	A	vg.	Yards
2. 1988   11   209	1.	2004	11	195	17.7	1.	2012	12	3283	273.6	1.	2004	11	17.7	195	1.	2016	14			3650
3. 1984   11   299   190   3. 2016   14   3650   2607   1984   11   190   209   3. 2008   3   243.1   3160   5. 2008   12   233   194   5. 2008   13   3160   243.1   5. 1976   11   21.0   231   21.0   231   5. 2008   12   233   194   5. 2008   13   3160   243.1   5. 1976   11   21.0   231   21.0   231   7. 1988   11   231   21.0   231   21.0   231   21.0   231   21.0   231   21.0   231   21.0   231   21.0   7. 1988   11   231   21.0   231   23.0   23.1																					
S. 2008   12   233   194   5. 2008   13   3160   2431,   5. 1976   11   211   232   5. 2009   13   2324   3083		2011	13			4.		12			4.		11			4.		12			
7.   1988   11   231   21.0   7.   2014   13   3014   2334   7.   1975   11   213   234   7.   2010   13   2297   2960   9.   10   2010   13   2396   2297   2001   11   22.5   248   9.   2015   13   2145   2788   10.   2000   12   264   22.0   10.   2011   11   2487   2261   10.   2011   13   193   251   10.   10.   10.   1999   12   2313   2776						5.	2008	13	3160							5.	2009	13	2	37.2	
R.   1976   11   232   21.1   R.   1999   12   2776   2313   R.   1979   11   22.5   248   R.   1994   11   269.3   296.2	6.	2014	13	268	20.6	6.	2009	13	3083	237.2	6.	2003	12	19.4	233	6.	2014	13	2	33.4	3034
9, 1975   11   244   213   9, 2010   13   2986   229.7   2001   11   22.5   248   9, 2015   13   2145   2788	7.	1988	11	231	21.0	7.	2014	13	3034	233.4	7.	1975	11	21.3	234	7.	2010	13	2	29.7	2986
TOTAL OFFENSE AVERAGE   HIGH   PASSING YARDS AVERAGE   LOW   Vear   G   Nards   Navg.   Vear   G   Navg.   Vear	8.	1976	11	232	21.1						8.	1979	11	22.5	248						
TOTAL OFFENSE AVERAGE - HIGH   PASSING YARDS AVERAGE - LOW   TOTAL OFFENSE - HIGH																					
Year   G   Yards   Avg.   Vear   G   Yards   Avg.   1. 1975   11 1991   99.2   10. 210.5   1. 2016   14 432.6   6056   1. 1969   10 102.5   102.5	10.	2000	12	264	22.0	10.	2001	11	2487	226.1	10.	2011	13	19.3	251	10.	1999	12	2	31.3	2776
1.   1994   11   5722   520.2   1.   1975   11   1091   99.2   2.   2008   13   448.9   58.6   2.   1975   11   99.2   109.5   102.5	TO	TAL OFF	FENSE	AVERAGE	- HIGH	PAS	SSING Y	ARDS A	VERAGE	- LOW		TOTA	L OFFE	ENSE - HIC	GH		PASS	ING Y	ARDS	- LOT	N
2.   1971   10   4995   4995   2.   1969   10   1025   102.5   2.   2008   13   448.9   5836   2.   1975   11   99.2   1091     3.   2008   13   5836   448.9   3.   1970   10   1103   1103   3.   1970   10   1203   1103   3.   1970   10   1203   1103     5.   1992   11   4751   431.9   5.   1980   11   1332   121.1   5.   2009   13   406.9   5290   5.   1989   11   118.6   1305     6.   1991   12   5098   442.8   6.   1979   11   1332   121.1   5.   2009   13   406.9   5290   5.   1989   11   118.6   1305     7.   2002   13   5508   423.7   7.   1974   11   1331   121.5   6.   2007   13   406.9   5290   5.   1989   11   121.1   1332     7.   2002   13   5508   423.7   7.   1974   11   1331   125.5   7.   2013   12   381.3   5198   7.   1979   11   121.5   1337     8.   1982   11   4662   422.9   8.   1988   10   1266   126.6   88.   1911   1467   133.4   9.   2005   12   421.8   5098   8.   1974   11   133.7   1471      TOTAL OFFENSE AVERAGE - LOW		Year	G	Yards	Avg.		Year	G	Yards	Avg.		Year	G	Avg.	Yards		Year	G	A	vg.	Yards
3. 2008 13 5836 4489 33. 1970 10 1103 1103 1103 4. 2016 14 6056 432.6 4. 1989 11 1305 118.6 5. 1992 11 4751 431.9 5. 1980 11 1332 121.1 5. 2009 13 423.7 5508 4. 1989 11 118.6 1305 18.6 5. 1992 11 4751 431.9 5. 1980 11 1332 121.1 5. 2009 13 406.9 5290 5. 1989 11 118.6 1305 18.6 6. 1999 112 5098 424.8 6. 1979 11 1337 121.5 6. 2007 13 406.1 5201 6. 1980 11 121.1 1332 121.1 132.5 7. 2002 13 5508 424.8 6. 1979 11 1337 121.5 6. 2007 13 406.1 5201 6. 1980 11 121.1 1332 121.1 132.1 132.5 7. 2013 12 3508 423.7 7. 1974 11 1381 125.5 7. 2013 12 331.3 5198 7. 1979 11 121.5 1337 121.5 6. 2007 13 400.1 5201 6. 1980 11 121.1 1332 121.1 132.1 132.5 7. 2013 12 32.6 12.6 12.6 12.6 12.6 12.6 12.6 12.6 1	1.	1994	11	5722	520.2	1.	1975	11	1091	99.2	1.	2016	14	432.6	6056	1.	1969	10	1	02.5	1025
A.   2016	2.	1971	10	4995	499.5	2.	1969	10	1025	102.5	2.	2008	13	448.9	5836	2.	1975	11	9	9.2	1091
Second   1						3.		10		110.3											
Completion   Com												2002	13	423.7							
7.																					
R.   1982   11   4652   422.9   8.   1968   10   1286   128.6   8.   1991   12   424.8   5098   9.   1985   11   133.4   1467     10.   1997   11   4648   422.5   9.   1985   11   1467   133.4   9.   2005   12   421.5   5058   9.   1985   11   133.4   1467     10.   1997   11   4648   422.5   9.   1985   11   1467   133.4   9.   2005   12   421.5   5058   9.   1985   11   133.4   1467     10.   1997   11   4646   422.4   9.   1998   11   1471   133.7   1371     10.   2014   13   3418   310.7   1.   1978   11   310   1.   1978   11   310   1.   1978   13   3418   3418   3418   1.   1205   341.4   2.   2008   13   300   2.   1975   11   311.4   3485   340.5   34																					
Part																					
TOTAL OFFENSE AVERAGE - LOW   FIRST DOWNS - HIGH   TOTAL OFFENSE - LOW   FIRST DOWNS - HIGH   TOTAL OFFENSE - LOW   TOTAL OFFENSE																					
TOTAL OFFENSE AVERAGE - LOW   FIRST DOWNS - HIGH   TOTAL OFFENSE - LOW   Vear   G   Narg.   Vear   G   Na																					
Vear   C   Vards   Avg.   Vear   C   First Downs   Vear   C   First Downs   Vear   C   Avg.   Vards   Rushing Att.:   643   1973 (11 games)	10.	19//	11	4040	422.4	10.	1904	11	14/1	133./	10.	2012	12	417.9	2010	10.	1904	11	'	33./	14/1
1.   2004   11   3418   310.7   1.   1978   11   310   1.   2004   11   310.7   3418   2.   2008   13   300   2.   1975   11   311.4   3425   311.4   2.   2008   13   300   2.   1975   11   311.4   3425   311.4   2.   2008   13   300   2.   1975   11   311.4   3425   3437   3437   3437   3437   3437   3437   3438	TO	TAL OFF	ENSE	AVERAGE	- LOW		FIRS	T DOW	NS - HIGH	I		TOTA	L OFFE	NSE - LO	W	1	OTHER (	OFFEI	NSIVE	RECO	IRDS
2. 1975 11 3425 311.4 2. 2008 13 300 2. 1975 11 311.4 3425 3. 2003 12 3760 313.3 3. 2007 13 289 3. 1969 10 343.7 3437 4. 1985 11 3569 320.5 4. 2016 14 285 4. 1967 10 343.3 3473 5. 1988 11 3569 324.5 5. 2002 13 277 5. 1985 11 320.5 3526 6. 2000 12 3908 325.7 6. 1994 11 273 6. 1988 11 324.5 3569 7. 1984 11 2121 326.5 7. 2009 13 273 7. 1984 11 326.5 3592 6. 2001 12 3908 325.7 6. 1994 11 273 6. 1988 11 324.5 3569 9. 2014 13 4359 335.3 9. 2013 12 270 8. 1989 11 332.5 3658 9. 2014 13 4359 335.3 9. 2013 12 270 9. 2003 12 313.3 3760 10. 2011 13 4443 341.8 10. 2005 12 261 10. 1976 11 341.9 3761		Year	G	Yards	Avg.		Year	G	First Do	wns		Year	G	Avg.	Yards	Rushi	ng Att.:		643	1973 (	11 games)
3. 2003 12 3760 313.3 3. 2007 13 289 3. 1969 10 343.7 3437   4. 1985 11 3526 320.5 4. 2016 14 285 4. 1967 10 347.3 3473   5. 1988 11 3569 324.5 5. 2002 13 277 5. 1985 11 320.5 3569   6. 2000 12 3908 325.7 6. 1994 11 273 6. 1988 11 326.5 3569   8. 1989 11 3658 332.5 8. 2012 12 270 8. 1989 11 332.5 3569   9. 2014 13 3658 332.5 8. 2012 12 270 9. 2003 12 313.3 3760   9. 2014 13 4439 341.8 10. 2005 12 261 10. 1976 11 341.9 3761    FIRST DOWNS - LOW    RUSHING YARDS AVERAGE - HIGH    FIRST DOWNS - LOW    RUSHING YARDS AVERAGE - HIGH    1. 1971 10 3347 334.7 1. 1969 10 177   1. 1971 10 3347 334.7 1. 1969 10 177   2. 1970 10 2769 276.9 1967 11 177   2. 1970 10 2739 273.9 3. 1975 11 178   3. 1968 10 2739 273.9 3. 1975 11 178   3. 1968 10 2739 273.9 3. 1975 11 178   3. 1968 10 2739 273.9 3. 1975 11 178   3. 1968 10 2739 273.9 4. 1985 11 185   4. 1970 10 2769 276.9 6. 1984 11 192   6. 1994 11 2760 250.9 6. 1984 11 192   6. 1994 11 2661 241.9 1998 11 193   7. 1986 11 2661 241.9 1998 11 193   7. 1986 11 2661 241.9 1998 11 193   7. 1986 11 2661 241.9 1998 11 193   7. 1968 10 2412 241.2 9. 1979 11 196   9. 2008 13 205.8 2676   Pass Completions: 276 2014 (13 games)   Pass Attempts: 497 2014 (13 games)   Pass Completions: 276 2014 (13 games)   Pass Attempts: 497 2014 (13 games)   Pass Attempts: 497 2014 (13 games)   Pass Completions: 276 2014 (13 games)   Pass Attempts: 497 2014 (13 games)   Pass Completions: 276 2014 (13 games)   Pass Completions: 276 2014 (13 games)   Pass Co	1.	2004	11	3418	310.7	1.	1978	11	310	)	1.	2004	11	310.7	3418						1994
3. 2003 12 3760 313.3 3. 2007 13 289 3. 1969 10 343.7 3437 Pass Completions: 276 2014 (13 games)   4. 1985 11 3526 320.5 4. 2016 14 285 4. 1967 10 347.3 347.3 3473 Pass Completions: 276 2014 (13 games)   5. 1988 11 3569 324.5 5. 2002 13 277 5. 1985 11 320.5 3526   6. 2000 12 3908 325.7 6. 1994 11 273 6. 1988 11 326.5 3592   7. 1984 11 2121 326.5 7. 2009 13 273 7. 1984 11 326.5 3592   8. 1989 11 3658 332.5 8. 2012 12 270 8. 1989 11 332.5 3658   9. 2014 13 4359 335.3 9. 2013 12 270 9. 2003 12 313.3 3760   9. 2014 13 4433 341.8 10. 2005 12 261 10. 1976 11 341.9 3761   FIRST DOWNS - LOW    RUSHING YARDS AVERAGE - HIGH   FIRST DOWNS - LOW    RUSHING YARDS AVERAGE - HIGH   FIRST DOWNS - LOW    RUSHING YARDS - HIGH    FIRST DOWNS - LOW    RUSHING YARDS - HIGH    FIRST DOWNS - LOW    RUSHING YARDS - HIGH    FIRST DOWNS - LOW    RUSHING YARDS - HIGH    FIRST DOWNS - LOW    RUSHING YARDS - HIGH    FIRST DOWNS - LOW    RUSHING YARDS - HIGH    FIRST DOWNS - LOW    RUSHING YARDS - HIGH    FIRST DOWNS - LOW    RUSHING YARDS - HIGH    FIRST DOWNS - LOW    RUSHING YARDS - HIGH    FIRST DOWNS - LOW    RUSHING YARDS - HIGH    FIRST DOWNS - LOW    RUSHING YARDS - HIGH    FIRST DOWNS - LOW    RUSHING YARDS - HIGH    FIRST DOWNS - LOW    RUSHING YARDS - HIGH    FIRST DOWNS - LOW    RUSHING YARDS - HIGH    FURDLE - LOW    FURDLE - LOW	2.	1975	11	3425	311.4	2.	2008	13	300	)	_		11			Rushi	ng Avg., I	Low:	2.9		2014
5. 1988 11 3569 324.5 5. 2002 13 277 5. 1985 11 320.5 3526 6. 2000 12 3908 325.7 6. 1994 11 273 6. 1988 11 324.5 3569 7. 2009 13 273 7. 1984 11 326.5 3592 Completion Pct.: 64.9 1994 1994 11 3658 332.5 8. 2012 12 270 8. 1989 11 332.5 3658 Int. Thrown: 19 2004 1995 10 2011 13 4443 341.8 10. 2005 12 261 10. 1976 11 341.9 3761 10 2011 13 3443 347. 1. 1969 10 177 1. 1971 10 3347 3347 1. 1969 10 177 1. 1971 10 3347 3347 1. 1969 10 177 1. 1971 10 3347 3347 1. 1969 10 177 1. 1971 10 3347 3347 1. 1969 10 177 1. 1971 10 2769 276.9 3. 1968 10 2739 273.9 3. 1975 11 178 3. 2002 13 228.6 2972 4. 1985 11 185 4. 1970 10 276.9 276.9 5. 1974 11 2766 251.5 5. 2004 11 187 5. 1974 11 2766 251.5 5. 2004 11 187 5. 1974 11 2760 250.9 6. 1984 11 192 6. 1994 11 2699 245.4 7. 1988 11 193 7. 1968 10 273.9 273.9 10 2412 241.2 9. 1979 11 196 9. 2008 13 205.8 2676 Penalty: 29 2016 10 10 10 10 10 10 10 10 10 10 10 10 10		2003	12					13								1	•			2014 (	-
6. 2000 12 3908 325.7 6. 1994 11 273 6. 1988 11 324.5 3569 7. 1984 11 2121 326.5 7. 2009 13 273 7. 1984 11 326.5 3592 8. 1989 11 3658 332.5 8. 2012 12 270 8. 1989 11 332.5 3658 9. 2014 13 4359 335.3 9. 2013 12 270 9. 2003 12 313.3 3760 10. 2011 13 4443 341.8 10. 2005 12 261 10. 1976 11 341.9 3761    RUSHING YARDS AVERAGE - HIGH   FIRST DOWNS - LOW   FIRST DOWNS - LOW	4.	1985	11	3526	320.5	4.	2016	14	285	5	4.	1967	10	347.3	3473	1	•				
7. 1984 11 2121 326.5 7. 2009 13 273 7. 1984 11 326.5 3592 Comp. Pct., Low: 41.8 1966 8. 1989 11 3658 332.5 8. 2012 12 270 8. 1989 11 332.5 3658 Int. Thrown: 19 2004 9. 2014 13 4359 335.3 9. 2013 12 270 9. 2003 12 313.3 3760 Fumbles: 40 1965 10. 2011 13 4443 341.8 10. 2005 12 261 10. 1976 11 341.9 3761 Fumbles Low: 8 2001 Fumbles Low: 9. 1972 Fumbles Low: 9. 1972 Fumbles Low: 9. 1972 Fumbles Low: 1994 Turovers: 36 1972 Fumbles Low: 1994 Turovers: 36 1972 Fumbles Low: 11 1994 Total Plays: 948 2014 For Low: 11 1994 Total Plays: 948 2014 Total Plays; Low: 637 1960 First Downs Fumbles Low: 17 1994 Total Plays; Low: 637 1960 First Downs Fumbles Low: 1994 Total Plays; Low: 637 1960 First Downs Fumbles Low: 1994 Total Plays; Low: 637 1960 First Downs Fumbles Low: 1994 Total Plays; Low: 637 1960 First Downs Fumbles Low: 1994 Total Plays; Low: 637 1960 First Downs Fumbles Low: 1994 Total Plays; Low: 637 1960 First Downs Fumbles Low: 1994 Total Plays; Low: 637 1960 First Downs Fumbles Low: 1994 Total Plays; Low: 637 1960 First Downs Fumbles Low: 1994 Total Plays; Low: 637 1960 First Downs Fumbles Low: 1994 Total Plays; Low: 637 1960 First Downs Fumbles Low: 1994 Total Plays; Low: 637 1960 First Downs Fumbles Low: 1994 Total Plays; Low: 637 1960 First Downs Fumbles Low: 1994 Total Plays Low: 637 1960 First Downs Fumbles Low: 1994 Total Plays Low: 1994 Total	5.	1988	11	3569	324.5	5.	2002	13			5.	1985	11	320.5	3526	1				2014 (	-
8. 1989 11 3658 332.5 8. 2012 12 270 8. 1989 11 332.5 3658   Int. Thrown: 19 2004 9. 2014 13 4359 335.3 9. 2013 12 270 9. 2003 12 313.3 3760   Fumbles: 40 1965 10. 2011 13 4443 341.8 10. 2005 12 261 10. 1976 11 341.9 3761   Fumbles Lost: 25 1972	6.	2000	12	3908	325.7	6.	1994	11	273	3	6.	1988	11	324.5	3569						
9. 2014 13 4359 335.3 9. 2013 12 270 9. 2003 12 313.3 3760 Fumbles; 40 1965  10. 2011 13 4443 341.8 10. 2005 12 261 10. 1976 11 341.9 3761    Vear	7.	1984	11	2121	326.5	7.	2009	13			7.		11		3592	Comp	. Pct., Lov	w:			1966
The color of the																1					
RUSHING YARDS AVERAGE - HIGH   FIRST DOWNS - LOW   RUSHING YARDS - HIGH   Fumbles Lost; Low: 4   1994   1994   1994   11   2766   251.5   5. 2004   11   193   11   269   245.4   7. 1981   11   269   245.4   7. 1981   11   269   245.4   7. 1989   11   193   8. 1981   11   245.4   269   Penalty: 2   298   1074   1076   1076   1077   107																1					
Part   Fund   First   First   First   First   Fund   Fund   First   Fund   Fun	10.	2011	13	4443	341.8	10.	2005	12	261		10.	1976	11	341.9	3761		•				
Turnovers, Low:   11   1994	RUS	SHING Y	ARDS	AVERAGE	- HIGH		FIRS	T DOW	NS - LOW	I		RUSH	ING YA	RDS - HIO	GH			Low:	4		
1.       1971       10       3347       334.7       1.       1969       10       177       1.       1971       10       334.7       334.7       334.7       2014         2.       1970       10       2769       276.9       1967       11       177       2.       1973       11       272.2       2994         3.       1968       10       2739       273.9       3.       1975       11       178       3.       2002       13       228.6       2972       4.       1985       11       185       4.       1970       10       276.9       2769       769 </th <th></th> <th>Year</th> <th>G</th> <th>Yards</th> <th>Avg.</th> <th></th> <th>Year</th> <th>G</th> <th>First Do</th> <th>wns</th> <th></th> <th>Year</th> <th>G</th> <th>Avg.</th> <th>Yards</th> <th>1</th> <th></th> <th></th> <th></th> <th></th> <th></th>		Year	G	Yards	Avg.		Year	G	First Do	wns		Year	G	Avg.	Yards	1					
2. 1970 10 2769 276.9 1967 11 177 2. 1973 11 272.2 2994 3. 1968 10 2739 273.9 3. 1975 11 178 3. 2002 13 228.6 2972 4. 1973 11 2994 272.2 4. 1985 11 185 4. 1970 10 276.9 2769 5. 1974 11 2766 251.5 5. 2004 11 187 5. 1974 11 251.5 2766 6. 1994 11 2760 250.9 6. 1984 11 192 6. 1994 11 250.9 2760 7. 1981 11 2699 245.4 7. 1989 11 193 7. 1968 10 273.9 2739 78 78 78 79 79 79 79 79 79 79 79 79 79 79 79 79	1.	1971	10	3347	334.7	1.	1969	10	177	,	1	1971	10	334 7	3347	1		<b>/</b> :			
3. 1968 10 2739 273.9 3. 1975 11 178 3. 2002 13 228.6 2972 4. 1973 11 2994 272.2 4. 1985 11 185 4. 1970 10 276.9 2769 5. 1974 11 2766 251.5 5. 2004 11 187 5. 1974 11 251.5 2766 6. 1994 11 2760 250.9 6. 1984 11 192 6. 1994 11 250.9 2760 7. 1981 11 2699 245.4 7. 1989 11 193 7. 1968 10 273.9 2739 8. 1980 11 2661 241.9 1998 11 193 8. 1981 11 245.4 2699 9. 1969 10 2412 241.2 9. 1979 11 196 9. 2008 13 205.8 2676    Total Play, Low. 637 1900   First Downs   Rushing, Low: 84 2014   Passing: 157 2012   Passing, Low: 49 1969   Penalty: 29 2016						"										1	•				
4. 1973 11 2994 272.2 4. 1985 11 185 4. 1970 10 276.9 2769 5. 1974 11 2766 251.5 5. 2004 11 187 5. 1974 11 251.5 2766 6. 1994 11 2760 250.9 6. 1984 11 192 6. 1994 11 250.9 2760 7. 1981 11 2699 245.4 7. 1989 11 193 7. 1968 10 273.9 2739 8. 1980 11 2661 241.9 1998 11 193 8. 1981 11 245.4 2699 9. 1969 10 2412 241.2 9. 1979 11 196 9. 2008 13 205.8 2676 Penalty: 29 2016						3.										1		w:	63/		1960
5. 1974 11 2766 251.5 5. 2004 11 187 5. 1974 11 251.5 2766   6. 1994 11 2760 250.9 6. 1984 11 192 6. 1994 11 250.9 2760   7. 1981 11 2699 245.4 7. 1989 11 193 7. 1968 10 273.9 2739   8. 1980 11 2661 241.9 1998 11 193 8. 1981 11 245.4 2699   9. 1969 10 2412 241.2 9. 1979 11 196 9. 2008 13 205.8 2676   Rushing: 173 1971   Rushing, Low: 84 2014   Passing: 157 2012   Passing, Low: 49 1969   9. 2016   Penalty: 29 2016																1			177		1071
6. 1994 11 2760 250.9 6. 1984 11 192 6. 1994 11 250.9 2760 7. 1981 11 2699 245.4 7. 1989 11 193 7. 1968 10 273.9 2739 8. 1980 11 2661 241.9 1998 11 193 8. 1981 11 245.4 2699 9. 1969 10 2412 241.2 9. 1979 11 196 9. 2008 13 205.8 2676 Rushing, Low: 84 2014 Passing: 157 2012 Passing, Low: 49 1969 9. 1969 10 2412 241.2 9. 1979 11 196 9. 2008 13 205.8 2676 Penalty: 29 2016																	-	_			
7. 1981 11 2699 245.4 7. 1989 11 193 7. 1968 10 273.9 2739 Passing: 157 2012 8. 1980 11 2661 241.9 1998 11 193 8. 1981 11 245.4 2699 9. 1969 10 2412 241.2 9. 1979 11 196 9. 2008 13 205.8 2676 Penalty: 29 2016		1994														1	-	r:			
9. 1969 10 2412 241.2 9. 1979 11 196 9. 2008 13 205.8 2676 Penalty: 29 2016	7.	1981	11	2699	245.4	7.	1989	11	193	3							-				
5. 1909 10 2412 241.2 9. 1979 11 190 9. 2000 13 203.0 2070 December Level 5. 1067 1074	8.	1980	11	2661	241.9		1998	11	193	3	8.	1981	11	245.4	2699		•	:			
10. 1986 11 2647 240.6   10. 1968 10 198   10. 1980 11 241.9 2661   <b>Penaity, Low:</b> 5 1967, 1974								11			9.	2008	13	205.8	2676	1					
	10.	1986	11	2647	240.6	10.	1968	10	198	3	10.	1980	11	241.9	2661	Pena	aity, LOW	•	5	ı	90/, 19/4

# **TEAM SEASON RECORDS - DEFENSE**

1.   1999   10   87   8.7   1.   2013   12   25   2.   1978   11   11.99   10   8.7   9.7   2.   2013   11   2.   2.   2.   2.   1978   11   13.0   10   3.   2.   2.   2.   1978   11   10.0   3.   2.   2.   2.   1978   11   10.0   3.   2.   2.   2.   2.   2.   2.   2.		CCODIN	IC 3175	חגפר ונ	NTAT.					IIIOII	.00				.ITUL	ı	DIIOII	DIC VA	חחת ווונ	NTT
1.   1999   10   87						KU														ıH Yards
2.   1978   11   97   8.8   2.   2.001   11   228   266.2   2.   1978   11   8.8   97   10   13   13   14   14   14   15   15   15   15   15																			Avg.	
																			209.1 206.2	2509 2268
																			165.6	2153
																			179.0	2148
																			151.3	2118
																			182.5	2007
																			181.9	2001
		1985															1976		181.6	1998
Passing Variable   Passing V	9.	1989	11	130	11.8	9.	1967	10	1640	164.0	9.	1989	11	11.8	130	9.	2015	13	151.0	1963
Total   Color   Februs   No.   Feb	10.	1971	10	131	11.9	10.	2000	12	1867	155.6	10.	1971	10	11.9	131	10.	2000	12	155.6	1867
Year   G   Points   Ang.		SCORIN	IG AVE	RAGE - HI	GH	PA:	SSING Y	ARDS A	WERAGE	- LOW		POIN	rs sco	RED - HIO	GH		PASS	ING YA	RDS - LOV	N
1. 2013   12 314   26.2   1. 1969   10 962   96.2   96.3   96.2   96.3   96.2   96.3		Year	G	Points	Avg.							Year	G	Avg.	Points		Year	G	Avg.	Yards
2. 2001 11 281 255. 2, 1975 11 1207 109.7 2. 2013 12 26.2 314 2, 1975 11 1207 109.7 4. 1983 12 302 25.2 4, 1980 11 1544 140.4 4. 1983 12 25.2 302 4. 1971 10 13. 10 15. 1	1.	2013	12	314	26.2	1	1969	10	962		1.	2016	14	25.4	356	1.	1969	10	96.2	962
3. 2016   14   356   25.4   3, 1973   11   1405   127.7   3. 2010   13   23.7   308   3. 1973   11   120			11	281												2.	1975	11	109.7	1207
4. 1983 12 302 25.2 4. 1980 11 15.44 140.4 4. 1983 12 25.2 302 4. 1971 10 15 5. 2000 12 293 2.44 5. 1974 11 157.4 143.1 6. 2010 13 3080 23.7 6. 1976 11 1800 143.6 6. 2015 13 21.8 284 6. 1974 11 157. 1985 11 1245 2.23 7. 1979 11 1255 2. 132 18. 284 2. 16. 1974 11 1800 143.6 6. 2015 13 21.8 284 2. 18. 8 1978 11 1644 149.5 8. 2003 12 21.2 255 8. 1979 11 140 10 10 10 10 10 10 10 10 10 10 10 10 10	3.	2016	14	356	25.4						3.	2010	13	23.7	308	3.	1973	11	127.7	1405
5. 2000 12 293 24.4   6. 2010 13 308 23.7   7. 1995 11 245 2.23   7. 1997 11 1500 143.6   8. 2015 13 284 21.8   7. 1999 11 1505 145.0   8. 2015 13 284 21.8   7. 1999 11 1644 149.5   8. 2015 13 284 21.8   7. 1999 11 1644 149.5   8. 2015 13 284 21.8   7. 1999 11 1644 149.5   8. 2015 13 284 21.8   7. 1999 11 233 21.2   9. 1977 10 1525 153.2   10. 2003 12 255 21.2   10. 2003 12 255 21.2   10. 2003 12 1840 153.3   10. 2014 13 18.6   242 10. 1979 10 16 16 16 16 16 16 16 16 16 16 16 16 16	4.	1983	12	302	25.2						4.	1983	12	25.2	302	4.	1971	10	153.2	1532
6. 2010 13 308 23.7																5.	1980	11	140.4	1544
7.   1976   11   245   22.3   24.   8.   1978   11   1595   145.0   7.   2001   11   25.5   281   7.   1976   11   148.0   14.   1	6.	2010	13	308							6.	2015	13	21.8	284	6.	1974	11	143.1	1574
8. 2015 13 224 21.8 8. 1978 11 1644 1495 8. 2003 12 21.2 255 8. 1979 11 14 10. 2003 12 255 21.2 10. 2003 12 18164 1495 8. 2003 12 255 21.2 10. 2003 12 18164 1495 8. 2003 12 255 21.2 10. 2003 12 1816 1810 183.3 10. 2014 13 18.6 242 10. 1970 10 10 15 10 10 10 10 10 10 10 10 10 10 10 10 10			11												281	7.	1976	11	143.6	1580
9, 1997   11   233   21.2   9, 1997   10   223   245   9, 1978   11   14																	1979	11	145.0	1595
TOTAL OFFENSE AVERAGE   LOW   PASSING YARDS   No.   153.3   10.   2014   13   18.6   242   10.   1970   10   16   16   16   16   16   16   1																	1978	11	149.5	1644
Year   G   Yards   Avg.     Year   G   Yards   Avg.     Year   G   Avg.   Yards     Year   G   Avg.   Yards     Year   G   Avg.   Yards     Year   G   Avg.   Yards     Year   G   Avg.   Yards   Year   G   Avg.   Yards   Year   G   Avg.   Yards   Year   G   Avg.   Yards   Year   G   Avg.   Yards   Year   G   Avg.   Year   G   Avg.   Yards   Year   G   Avg.   Yards   Year   G   Avg.   Year   G   Year   Year   G   Year   G   Year   G   Year   G   Year   Year   Year   G   Year   Year   G   Year   Year   G   Year   Year   G   Year	10.	2003	12	255							10.	2014	13	18.6	242	10.	1970	10	164.8	1648
Year   G   Yards   Avg.     Year   G   Yards   Avg.     Year   G   Avg.   Yards     Year   G   Avg.   Yards     Year   G   Avg.   Yards     Year   G   Avg.   Yards     Year   G   Avg.   Yards   Year   G   Avg.   Yards   Year   G   Avg.   Yards   Year   G   Avg.   Yards   Year   G   Avg.   Yards   Year   G   Avg.   Year   G   Avg.   Yards   Year   G   Avg.   Yards   Year   G   Avg.   Year   G   Year   Year   G   Year   G   Year   G   Year   G   Year   Year   Year   G   Year   Year   G   Year   Year   G   Year   Year   G   Year	TO	TAL OFF	ENSE	AVERAGE	- LOW	PAS	SSING Y	ARDS A	WERAGE	- HIGH		TOTA	L OFFE	NSE - LO	W		PASS	ING YA	RDS - HIG	Н
1.   1978   11   2243   203.9     1.   1983   12   303.9   253.3     1.   1969   10   217.1   2121     1.   1983   12   252     2.   1973   11   2253   204.8     2.   2001   11   2612   237.5     2.   1978   11   203.9   2243     2.   2016   14   21     21     21     21     21     21     21     21     2     24       237.3     3.   1973   11   203.8   2253     3.   2013   12   225     4.   1971   10   2824   256.6   4.   1995   11   2606   236.9   4.   1968   10   257   2570   4.   2002   13   21     25     25																			Avg.	Yards
2.   1973   11   2253   2048   2.   2001   11   2612   237.5   2.   1978   11   2039   2243   2.   2016   14   21   23   24   24   21   25   25   25   25   25   25   25	1					1					1					1			253.3	3039
3.   1969   10   2121   217.1   3.   2013   12   2848   237.3   3.   1973   11   2048   2253   3.   2013   12   223     4.   1971   10   2824   256.6   4.   1995   11   2606   236.9   4.   1968   10   257   257   5.   1994   11   2556   232.4   5.   1970   10   265.6   265.6   5.   2007   13   21     5.   1968   10   2570   257   5.   1994   11   2556   232.4   6.   1971   10   256.6   2824   6.   2012   12   22     7.   1970   10   2656   265.6   7.   2012   12   2700   225.0   7.   1974   11   262.4   2896   7.   2001   11   238     8.   2009   13   3658   274.5   8.   1997   11   2384   216.7   9.   1990   11   275.5   3063   9.   2006   13   15     9.   1979   11   3033   275.7   9.   1982   11   2384   216.7   9.   1990   11   279.5   3075   10.   10.   1994   11   23     12.   2010   11   4880   443.6   1.   1969   10   119   1.   125   2.   2.   2016   14   33.1   12   1381   12   1381   12   1381   12   1381   12   1381   12   1381   12   1381   13   1436																			216.6	3033
4. 1971 10 2824 256.6   5. 1968 10 2570 257   5. 1994 11 2556 232.4   5. 1968 10 2570 257   5. 1994 11 2556 232.4   5. 1970 10 265.6 265.6   5. 2007 13 27.7   7. 1970 10 265.6 265.6   7. 2012 12 2700 225.0   7. 1970 10 265.6 265.6   7. 2012 12 2700 225.0   7. 1974 11 262.4 289.6   7. 2011 11 239 217.5   8. 2009 13 3568 274.5   8. 1997 11 2392 217.5   8. 1997 11 3033 68. 1995 11 238   10. 2014 13 3619 278.4   10. 2016 14 3033 216.6   10. 1980 11 279.5 3075   10. 10. 10. 10. 10. 10. 10. 10. 10. 10.																			237.3	2848
Second   S																				
6. 1974 11 2896 262.4 6. 1993 11 2556 232.4 6. 1971 10 256.6 282.4 6. 2012 12 22 7. 1970 10 2656 265.6 7. 2012 12 2700 225.0 7. 1974 11 262.4 2896 7. 2001 11 23 8. 2009 13 3568 274.5 8. 1997 11 2392 217.5 9. 1979 11 3033 275.7 9. 1982 11 2384 216.7 9. 1990 11 278.5 3063 9. 2006 13 15 10. 2014 13 3619 278.4 10. 2016 14 3033 216.6 10. 1980 11 279.5 3075 10. 1994 11 23  FIRST DOWNS - LOW  FIRST DOWNS - LOW  Year																			215.3	2799
Total Offense Average - High   First Downs   First Downs   First Downs   Total Offense - High   Total Offense -																			214.5	2788
R.   2009   13   3568   274.5   9.   1997   11   2392   217.5   9.   1999   11   275.7   3033   8.   1995   11   223   223   223   224   216.7   9.   1999   11   278.5   3063   9.   2006   13   15   15   10.   2016   14   3033   216.6   10.   1980   11   279.5   3075   10.   1994   11   23   23   23   23   23   23   24   24																			225.0	2700
9, 1979																			237.5	2612
TOTAL OFFENSE AVERAGE - HIGH   FIRST DOWNS - LOW   First Downs   TOTAL OFFENSE - HIGH   First Downs   First Downs   TOTAL OFFENSE - HIGH   First Downs   First Downs   TOTAL OFFENSE - HIGH   First Downs   First Downs   ToTAL OFFENSE - HIGH																			236.9	2606
TOTAL OFFENSE AVERAGE - HIGH   Year   G   First Downs   Year   G   First Downs   Year   G   Avg.   Yards   Year   G   Sacks																			197.0	2561
Year   G   Yards   Avg.   Year   G   First Downs   Year   G   Avg.   Yards   Year   G   Avg.   Yards   Year   G   Avg.   Yards   Year   G   Avg.   Yards   Year   G   State   Year   G	10.	2014	13	3619	278.4	10.	2016	14	3033	216.6	10.	1980	11	279.5	3075	10.	1994	11	232.4	2556
1.	TO	TAL OFF	ENSE	AVERAGE	- HIGH							TOTA	L OFFE	NSE - HIC	GH			SAC	CKS	
2. 1983 12 5187 432.3 2. 1973 11 125 2. 2016 14 367.9 5151 1999 12 44 4. 1994 11 4212 382.9 4. 1968 10 146 4. 2013 12 381.3 4576 4. 2007 13 46 5. 2013 12 4576 381.3 5. 2001 11 150 5. 2010 13 346.8 4509 2015 13 46 6. 2016 14 5151 367.9 6. 1970 10 153 6. 1997 11 399.4 4393 6. 2005 12 41 7. 1982 11 4014 364.9 7. 1974 11 157 7. 2000 12 363.8 4365 7. 2006 13 46 8. 2000 12 4365 363.8 8. 1979 11 157 8. 2003 12 362.4 4349 2016 14 40 9. 1984 11 3986 362.4 9. 1971 10 159 9. 2002 13 330.1 4291 9. 1996 12 36 10. 2003 12 4349 362.4 10. 1980 11 170 10. 2012 12 353.4 4241 10. 1993 11 38  RUSHING YARDS AVERAGE - LOW  FIRST DOWNS - HIGH    Vear   G   Yards   Avg.   Year   G   First Downs		Year	G	Yards	Avg.		Year	G	First D	owns		Year	G	Avg.	Yards		Year	G	Sacks	Yards
3. 1997 11 4393 399.4 4. 1968 10 146 4. 2013 12 381.3 4576 4. 2007 13 46 4. 1994 11 4212 382.9 4. 1968 10 146 4. 2013 12 381.3 4576 4. 2007 13 46 5. 2013 12 4576 381.3 5. 2001 11 150 5. 2010 13 346.8 4509 2015 13 46 6. 2016 14 5151 367.9 6. 1970 10 153 6. 1997 11 399.4 4393 6. 2005 12 41 7. 1982 11 4014 364.9 7. 1974 11 157 7. 2000 12 363.8 4365 7. 2006 13 46 8. 2000 12 4365 363.8 8. 1979 11 157 8. 2003 12 362.4 4349 2016 14 40 9. 1984 11 3986 362.4 9. 1971 10 159 9. 2002 13 330.1 4291 9. 1996 12 35 10. 2003 12 4349 362.4 10. 1980 11 170 10. 2012 12 353.4 4241 10. 1993 11 38  RUSHING YARDS AVERAGE - LOW  FIRST DOWNS - HIGH  RUSHING YARDS - LOW  1. 1986 11 767 69.7 1. 2016 14 274 1. 1986 11 69.7 767 1. 1971 10 28 2. 1973 11 848 77.1 2. 1983 12 268 2. 1968 10 83.1 83.1 1978 11 28 3. 1968 10 831 83.1 3. 2002 13 251 3. 1973 11 77.1 848 3. 1970 10 26 4. 2006 13 1137 87.5 4. 2003 12 241 4. 1970 10 100.8 1008 1991 12 26 5. 2009 13 1168 89.8 5. 1997 11 235 5. 1990 11 94.5 1040 5. 1967 10 256 6. 2005 12 1116 93.0 6. 2015 13 234 7. 2005 12 93.0 1116 7. 1990 11 23 8. 1991 12 1120 93.3 8. 2013 12 233 8. 1991 12 93.3 1120 8. 1993 11 21	1.	2001	11	4880	443.6						1.	1983	12	432.3	5187	1.	1998	11	47	287
3. 1997 11 4393 399.4 4. 1968 10 146 4. 2013 12 381.3 4576 4. 2007 13 46 4. 1994 11 4212 382.9 4. 1968 10 146 4. 2013 12 381.3 4576 4. 2007 13 46 5. 2013 12 4576 381.3 5. 2001 11 150 5. 2010 13 346.8 4509 2015 13 46 6. 2016 14 5151 367.9 6. 1970 10 153 6. 1997 11 399.4 4393 6. 2005 12 436.8 4509 7. 1982 11 4014 364.9 7. 1974 11 157 7. 2000 12 363.8 4365 7. 2006 13 40 9. 1984 11 3986 362.4 9. 1971 10 159 9. 2002 13 330.1 4291 9. 1996 12 36 10. 2003 12 4349 362.4 10. 1980 11 170 10. 2012 12 353.4 4241 10. 1993 11 38  RUSHING YARDS AVERAGE - LOW Year G Yards Avg.  1. 1986 11 767 69.7 1. 2016 14 274 1. 1986 11 69.7 767 1. 1979 11 0 28 2. 1973 11 848 77.1 2. 1983 12 268 2. 1968 10 83.1 831 1978 11 28 3. 1968 10 831 83.1 3. 2002 13 251 3. 1973 11 77.1 848 3. 1970 10 26 4. 2006 13 1137 87.5 4. 2003 12 241 4. 1970 10 100.8 1008 1991 12 266 6. 2005 12 1116 93.0 6. 2015 13 234 7. 2005 12 93.0 1116 7. 1990 11 23 8. 1991 12 1120 93.3 8. 2013 12 233 8. 1991 12 93.3 1120 8. 1993 11 21	2.	1983	12	5187	432.3												1999	12	47	325
4. 1994 11 4212 382.9   4. 1968 10 146   5. 2013 12 4576 381.3   6. 2016 14 5151 367.9   6. 1970 10 153   7. 1982 11 4014 364.9   7. 1974 11 157   7. 2000 12 363.8 4365   7. 2006 13 44   9. 1971 10 159   9. 1984 11 3986 362.4   9. 1971 10 159   9. 2002 13 330.1 4291   9. 1984 11 3986 362.4   10. 2003 12 4349 362.4   10. 1980 11 170   10. 2012 12 353.4 4241   10. 1980 11 388   10. 2003 12 4349 362.4   10. 1980 11 170   10. 2012 12 353.4 4241   10. 1980 11 2012 12 353.4   10. 2003 12 4389 362.4   10. 1980 11 170   10. 2012 12 353.4 4241   10. 1993 11 388   10. 2003 12 363.8   10. 2003 12 4349 362.4   10. 1980 11 170   10. 2012 12 353.4 4241   10. 1993 11 388   10. 2003 12 363.8   10. 2003 12 362.4   10. 1980 11 170   10. 2012 12 353.4 4241   10. 1993 11 388   10. 2003 12 363.8   10. 2003 12 362.4   10. 1980 11 170   10. 2012 12 353.4 4241   10. 1993 11 388   10. 2003 12 363.8   10. 2003 12 362.4   10. 1980 11 170   10. 2012 12 353.4 4241   10. 1993 11 388   10. 2003 12 363.8   10. 2005 12 363.	3.	1997	11	4393	399.4										4880		1979	11	47	297
5.         2013         12         4576         381.3         5.         2001         11         150         5.         2010         13         346.8         4509         2015         13         46           6.         2016         14         5151         367.9         6.         1970         10         153         6.         1997         11         399.4         4393         6.         2005         12         41           7.         1982         11         4014         364.9         7.         1974         11         157         7.         2000         12         363.8         4365         7.         2006         13         40           8.         2000         12         4365         363.8         8.         1979         11         157         8.         2003         12         363.8         4365         7.         2006         13         40           9.         1984         11         3986         362.4         9.         1971         10         159         9.         2002         13         330.1         4291         9.         1996         12         35           10.         2003         12	4.	1994	11	4212	382.9						4.				4576	4.	2007		46	322
6. 2016 14 5151 367.9 7. 1982 11 4014 364.9 8. 2000 12 4365 363.8 8. 1979 11 157 8. 2003 12 363.8 4365 7. 2006 13 40 9. 1984 11 3986 362.4 10. 2003 12 4349 362.4  FIRST DOWNS - HIGH  Year G Yards Avg.  FIRST DOWNS - HIGH  Year G First Downs  FIRST DOWNS - HIGH  Year G First Downs  FIRST DOWNS - HIGH  1. 1986 11 767 69.7 1. 2016 14 274 1. 1986 11 69.7 1. 1986 10 831 83.1 3. 2002 13 251 3. 1968 10 831 83.1 3. 2002 13 251 3. 1968 10 831 137 87.5 4. 2003 12 241 4. 1970 10 100.8 1	5.	2013	12	4576	381.3						5.						2015	13	46	344
7.         1982         11         4014         364.9         7.         1974         11         157         7.         2000         12         363.8         4365         7.         2006         13         40           8.         2000         12         4365         363.8         9.         1971         10         159         9.         2002         13         330.1         4291         9.         1996         12         39           10.         2003         12         4349         362.4         10.         1980         11         170         10.         2012         12         353.4         4241         10.         1993         11         38           RUSHING YARDS AVERAGE - LOW         FIRST DOWNS - HIGH         RUSHING YARDS - LOW         INTERCEPTION           1.         1986         11         767         69.7         1.         2016         14         274         1.         1986         11         69.7         767         1.         1971         10         28           2.         1973         11         848         77.1         2.         1983         12         268         2.         1968 <td>6.</td> <td>2016</td> <td>14</td> <td>5151</td> <td>367.9</td> <td></td> <td></td> <td></td> <td></td> <td></td> <td>6.</td> <td></td> <td></td> <td></td> <td>4393</td> <td>6.</td> <td></td> <td></td> <td>41</td> <td>272</td>	6.	2016	14	5151	367.9						6.				4393	6.			41	272
8. 2000       12 4365       363.8       8. 1979       11 157       8. 2003       12 362.4       4349       2016       14 40         9. 1984       11 3986       362.4       9. 1971       10 159       9. 2002       13 330.1       4291       9. 1996       12 35         10. 2003       12 4349       362.4       10. 1980       11 170       170       10. 2012       12 353.4       4241       10. 1993       11 38         RUSHING YARDS AVERAGE - LOW         FIRST DOWNS - HIGH         RUSHING YARDS - LOW         INTERCEPTION         1. 1986       11 767       69.7       1. 2016       14 274       1. 1986       11 69.7       767       1. 1971       10 28         2. 1973       11 848       77.1       2. 1983       12 268       2. 1968       10 83.1       83.1       1978       11 28         3. 1968       10 831       83.1       3. 2002       13 251       3. 1973       11 77.1       848       3. 1970       10 26         4. 2006       13 1137       87.5       4. 2003       12 241       4. 1970       10 100.8       1008       1991       12 26         5. 2009       13 1168       89.8			11	4014		7.		11											40	279
9. 1984 11 3986 362.4 10. 2003 12 4349 362.4    PRUSHING YARDS AVERAGE - LOW   TIRST DOWNS - HIGH   10. 1980 11 170   10. 2012 12 353.4 4241   10. 1993 11 38						8.		11											40	270
The color of the						9.	1971	10	15	9						9.			39	268
Year         G         Yards         Avg.           1.         1986         11         767         69.7         1.         2016         14         274         1.         1986         11         69.7         767         1.         1971         10         28           2.         1973         11         848         77.1         2.         1983         12         268         2.         1968         10         83.1         83.1         1978         11         28           3.         1968         10         831         83.1         3.         2002         13         251         3.         1973         11         77.1         848         3.         1970         10         26           4.         2006         13         1137         87.5         4.         2003         12         241         4.         1970         10         100.8         1008         1991         12         26           5.         2009         13         1168         89.8         5.         1997         11         235         5.         1990         11         94.5         1040         5.         1967         10         25						10.	1980	11	17	0									38	300
Year         G         Yards         Avg.           1.         1986         11         767         69.7         1.         2016         14         274         1.         1986         11         69.7         767         1.         1971         10         28           2.         1973         11         848         77.1         2.         1983         12         268         2.         1968         10         83.1         83.1         1978         11         28           3.         1968         10         831         83.1         3.         2002         13         251         3.         1973         11         77.1         848         3.         1970         10         26           4.         2006         13         1137         87.5         4.         2003         12         241         4.         1970         10         100.8         1008         1991         12         26           5.         2009         13         1168         89.8         5.         1997         11         235         5.         1990         11         94.5         1040         5.         1967         10         25	RUS	SHING Y	ARDS	AVERAGE	- LOW		FIRS	ST DOW	NS - HIG	H		RUSH	ING YA	RDS - LO	W		IN	ITERCE	PTIONS	
2.       1973       11       848       77.1       2.       1983       12       268       2.       1968       10       83.1       83.1       1978       11       28         3.       1968       10       831       83.1       3.       2002       13       251       3.       1973       11       77.1       848       3.       1970       10       26         4.       2006       13       1137       87.5       4.       2003       12       241       4.       1970       10       100.8       1008       1991       12       26         5.       2009       13       1168       89.8       5.       1997       11       235       5.       1990       11       94.5       1040       5.       1967       10       25         6.       2005       12       1116       93.0       6.       2015       13       234       6.       1998       11       97.3       1070       1968       10       25         7.       2008       13       1212       93.2       7.       2010       13       234       7.       2005       12       93.0       1116       7. </th <th></th> <th>INT</th> <th></th>																			INT	
3.     1968     10     831     83.1     3.     2002     13     251     3.     1973     11     77.1     848     3.     1970     10     26       4.     2006     13     1137     87.5     4.     2003     12     241     4.     1970     10     100.8     1008     1991     12     26       5.     2009     13     1168     89.8     5.     1997     11     235     5.     1990     11     94.5     1040     5.     1967     10     25       6.     2005     12     1116     93.0     6.     2015     13     234     6.     1998     11     97.3     1070     1968     10     25       7.     2008     13     1212     93.2     7.     2010     13     234     7.     2005     12     93.0     1116     7.     1990     11     23       8.     1991     12     1120     93.3     8.     2013     12     233     8.     1991     12     93.3     1120     8.     1993     11     21	1.	1986	11	767	69.7	1.	2016	14	27-	4	1.	1986	11	69.7	767	1.	1971	10	28	
4.       2006       13       1137       87.5       4.       2003       12       241       4.       1970       10       100.8       1008       1991       12       26         5.       2009       13       1168       89.8       5.       1997       11       235       5.       1990       11       94.5       1040       5.       1967       10       25         6.       2005       12       1116       93.0       6.       2015       13       234       6.       1998       11       97.3       1070       1968       10       25         7.       2008       13       1212       93.2       7.       2010       13       234       7.       2005       12       93.0       1116       7.       1990       11       23         8.       1991       12       1120       93.3       8.       2013       12       233       8.       1991       12       93.3       1120       8.       1993       11       21	2.	1973	11	848	77.1	2.	1983	12	26	8	2.	1968	10	83.1	831		1978	11	28	
5.     2009     13     1168     89.8     5.     1997     11     235     5.     1990     11     94.5     1040     5.     1967     10     25       6.     2005     12     1116     93.0     6.     2015     13     234     6.     1998     11     97.3     1070     1968     10     25       7.     2008     13     1212     93.2     7.     2010     13     234     7.     2005     12     93.0     1116     7.     1990     11     23       8.     1991     12     1120     93.3     8.     2013     12     233     8.     1991     12     93.3     1120     8.     1993     11     21	3.	1968	10	831	83.1	3.	2002	13	25	1	3.	1973	11	77.1	848	3.	1970	10	26	
5.     2009     13     1168     89.8     5.     1997     11     235     5.     1990     11     94.5     1040     5.     1967     10     25       6.     2005     12     1116     93.0     6.     2015     13     234     6.     1998     11     97.3     1070     1968     10     25       7.     2008     13     1212     93.2     7.     2010     13     234     7.     2005     12     93.0     1116     7.     1990     11     23       8.     1991     12     1120     93.3     8.     2013     12     233     8.     1991     12     93.3     1120     8.     1993     11     21	4.	2006	13	1137	87.5	4.	2003	12			4.				1008		1991	12	26	
6.     2005     12     1116     93.0     6.     2015     13     234     6.     1998     11     97.3     1070     1968     10     25       7.     2008     13     1212     93.2     7.     2010     13     234     7.     2005     12     93.0     1116     7.     1990     11     23       8.     1991     12     1120     93.3     8.     2013     12     233     8.     1991     12     93.3     1120     8.     1993     11     21	5.	2009	13	1168	89.8	5.	1997	11	23	5	5.				1040	5.	1967	10	25	
7.     2008     13     1212     93.2     7.     2010     13     234     7.     2005     12     93.0     1116     7.     1990     11     23       8.     1991     12     1120     93.3     8.     2013     12     233     8.     1991     12     93.3     1120     8.     1993     11     21				1116		6.												10	25	
8.     1991     12     1120     93.3     8.     2013     12     233     8.     1991     12     93.3     1120     8.     1993     11     21				1212			2010	13								7.	1990	11	23	
						1													21	
9. 2007 13 1219 93.8 9. 1994 11 232 9. 2006 13 87.5 1137 9. Four with 20 (Last: 200	9.	2007	13	1219	93.8	9.	1994	11	23		9.	2006	13	87.5	1137	9.				
10.     1990     11     1040     94.5     10.     2011     13     230     10.     1978     11     105.1     1156																		,	,	

# **TEAM SEASON RECORDS - SPECIAL TEAMS**

	PUNI	KE I UK	N AVEKA	liE
	Year	Ret.	Yards	Avg.
1.	1984	30	162	18.8
2.	1992	33	497	15.1
3.	1993	38	546	14.4
4.	1973	49	672	13.7
5.	1977	32	422	13.2
6.	1982	38	500	13.2
7.	1978	46	591	12.9
8.	1989	32	396	12.4
9.	2001	25	311	12.4
10.	1968	42	518	12.3

	PUNTING AVERAGE									
	Year	Punts	Yards	Avg.						
1.	1981	56	2438	43.5						
2.	2007	60	2573	42.9						
3.	1983	68	2899	42.6						
4.	1997	55	2341	42.6						
5.	1980	55	2335	42.5						
6.	1985	61	2579	42.3						
7.	2008	42	1774	42.2						
8.	2016	64	2686	42.0						
9.	1998	60	2512	41.9						
10.	2006	62	2585	41.7						

	KICKOFF	RETU	RN AVER	AGE
	Year	Ret.	Yards	Avg.
1.	1990	25	685	27.4
2.	1969	16	427	26.7
3.	1980	22	586	26.6
4.	1986	30	738	24.6
5.	2008	37	908	24.5
6.	1979	34	803	23.6
7.	1975	23	535	23.3
8.	1970	27	622	23.0
9.	2011	43	981	22.8
10.	1985	25	569	22.8

	FIELD (	GOAL PE	RCENTA	GE
	Year	FGM	FGA	Pct.
1.	2016	22	24	.917
2.	2015	18	21	.857
3.	2008	21	25	.840
4.	2014	24	29	.828
5.	1989	19	23	.826
6.	1978	22	27	.815
7.	1983	17	21	.810
8.	1985	21	26	.808.
	1999	21	26	.808
10.	2010	20	25	.800

## PUNT RETURN YARDAGE

	1 0111	112 1 01111	11111211	.GL
	Year	Ret.	Avg.	Yards
1.	1973	49	13.7	672
2.	1978	46	12.9	591
3.	1999	53	10.9	577
4.	1969	50	11.3	566
5.	1993	38	14.4	546
6.	2002	44	12.2	538
7.	1990	49	10.9	536
8.	1972	51	10.2	520
9.	1968	42	12.3	518
10.	1982	38	13.2	500

Year	Punts	Avg.	Yards
1984	79	41.4	3273
2015	81	39.3	3182
2011	72	41.6	2993
2001	72	40.5	2913
1983	68	42.6	2899
2003	70	40.8	2857
1979	72	39.3	2833
2014	77	36.6	2818
1999	69	39.7	2740
1996	69	39.0	2690
	1984 2015 2011 2001 1983 2003 1979 2014 1999	1984 79 2015 81 2011 72 2001 72 1983 68 2003 70 1979 72 2014 77 1999 69	1984 79 41.4 2015 81 39.3 2011 72 41.6 2001 72 40.5 1983 68 42.6 2003 70 40.8 1979 72 39.3 2014 77 36.6 1999 69 39.7

FIELD GOALS MADE									
	Year	FGM	FGA	Pct.					
1.	2014	24	29	.828					
2.	2006	22	34	.647					
3.	1978	22	27	.815					
4.	2016	22	24	.917					
5.	2008	21	25	.840					
6.	1985	21	26	.808					
	1999	21	26	.808					
8.	2010	20	25	.800					
9.	2007	20	26	.769					
10.	1998	20	29	.690					

OTHER SPECIAL	TEAMS	RECORDS
Field Goals, Low:	2	1970
Punts:	81	2015
Punts, Low:	36	1963
Touchdown Returns:	7	1967

# **TEAM GAME RECORDS, ADDITIONAL RECORDS & STREAKS**

PENALTIES

OFFENSIVE GAME RECORDS		
First Downs:	38	vs. West Virginia, 1962
Rushing Yardage:	622	vs. Lebanon Valley, 1924
Rushing Attempts:	83	vs. West Virginia, 1975
Passing Yardage:	454	vs. UCF, 2014
Pass Completions:	35	vs. Northwestern, 2012
Pass Attempts:	55	at Indiana, 2013
Completion Pct.:	91.7	vs. Oregon, 1963
Interceptions Thrown:	5	vs. Florida, 2010
Total Offense:	711	vs. Susquehanna, 1926
	706	vs. Cincinnati, 1991
Total Plays:	99	at West Virginia, 1966
		vs. Northwestern, 2012

Interceptions Thrown:	5	vs. Florida, 2010
Total Offense:	711	vs. Susquehanna, 1926
	706	vs. Cincinnati, 1991
Total Plays:	99	at West Virginia, 1966
		vs. Northwestern, 2012
DEFEN	ISIVE G	AME RECORDS
Points Allowed:	106	at Lehigh (Penn State 0), 1889
Points Allowed		
(Since 1920):	63 a	at Ohio State (Penn State 14), 2013

SPECIAL TEAMS GAME RECORDS		
<b>Punts, Low:</b> 0 Last: vs. Purdue, 2013		
Punt Returns:	12	vs. Rutgers, 1982
Punt Return Yardage:	256	vs. Rutgers, 1982

11

at Boston College, 1970

at Illinois, 1999

Passing, Season:

Passing, Season Low:

Interceptions Made:

Sacks Made:

DEFENSIVE SEASON RECURDS					
Shutouts, Season: 6 1947					
Consecutive Shutouts: 3 1940, 1947					
<b>Fewest Points Allowed, Season:</b> 27 1947 (9 games)					

Season (11 games):	84	1978
Season (12 games):	88	199°
Season, Low:	36	1963 (10 games
		1996 (12 games
PI	ENALTY YAR	DAGE
Game:	142.5	at Pittsburgh, 196
Season:	776	1978
Season, Low:	287	199
S	CORING REC	ORDS
Game:	109	vs. Lebanon Valley (7), 1920
Game Since 1920:	82	vs. Susquehanna (0), 192
	81	vs. Cincinnati (0), 199
Half:	56 (first)	at Illinois (3), 200
Quarter:	40 (second	) at Fordham (0), 194
Season:	526	1994 (11 games
	526	2016 (14 games
Season, Low:	67	1925 (9 games
Scoring In Consecutive		
Games, All Games:	197	Oct. 20, 2001-presen
Scoring In Consecutive		
Games, Regular-Seaso	<b>n:</b> 190	1966-8
TOU	CHDOWN RI	ECORDS
Season:	71	199-
Season, Low:	21	196
Rushing, Season:	45	199
Rushing, Season Low:	11	198

29

2016 (14 games)

WINNING STREAKS		
Consecutive Games:	23	Sept. 21 1968 to Sept. 19, 1970
Season:	12	1973, 1986, 1994
<b>Home Games Since 190</b>	<b>0:</b> 29	Oct. 4, 1919 to Oct. 11, 1924
Home Unbeaten Strea	<b>k:</b> 50	Oct. 26, 1889 to Oct. 26, 1907
LOSING STREAK		





# DIFFERENTIALS, STREAKS, MILESTONES & NCAA LEADERS

# POINT DIFFERENTIALS

# WINNING POINT DIFFERENTIAL 102 vs. Lebanon Valley (109-7), 1920 99 vs. St. Bonaventure (99-0), 1917 82 vs. Susquehanna (82-0), 1926 81 vs. Cincinnati (81-0), 1991 80 vs. Gettysburg (80-0), 1917 79 vs. Geneva (79-0), 1916 75 vs. Lebanon Valley (75-0), 1907 75 at Fordham (75-0), 1947 73 vs. Geneva (73-0), 1905 72 vs. Lafayette (72-0), 1894 71 vs. Villanova (71-0), 1912

71vs. Villanova (71-0), 1912
WINNING POINT DIFFERENTIAL (since 1920)
82vs. Susquehanna (82-0), 1926
81vs. Cincinnati (81-0), 1991
75at Fordham (75-0), 1947
68vs. Fordham (68-0), 1946
63at Maryland (70-7), 1993
60vs. Louisiana Tech (67-7), 2000
59vs. FIU (59-0), 2007
58vs. TCU (58-0), 1978
56at Pittsburgh (65-9), 1968
56vs. Coastal Carolina (66-10), 2008
55vs. Wake Forest (55-0), 1974
54vs. Bucknell (54-0), 1947
54vs. NC State (54-0), 1982
54vs. Michigan State (61-7), 2002
53 at Lehigh (59-6), 1938
53 at Navy (56-3), 1971
53 at Minnesota (56-3), 1994
53at Illinois (63-10), 2005

WINNING	POINT DIFFERENTIAL (since	1966
81	vs. Cincinnati (81-0),	1991
63	at Maryland (70-7),	1993
	vs. Louisiana Tech (67-7),	
59	vs. FIU (59-0),	2007
58	vs. TCU (58-0),	1978
	at Pittsburgh (65-9),	
56	vs. Coastal Carolina (66-10),	2008
55	vs. Wake Forest (55-0),	1974
54	vs. NC State (54-0),	1982
54	vs. Michigan State (61-7),	2002
53	at Navy (56-3),	1971
53	at Minnesota (56-3),	1994
53	at Illinois (63-10),	2005

LOSING POINT DIFFERENTIAL		
106	at Lehigh (106-0), 1889	
49	at Ohio State (63-14), 2013	
47	at Pennsylvania (47-0), 1899	
47	at Cornell (47-0), 1939	
45	at Cornell (45-0), 1897	
44	at Navy (44-0), 1900	
42	at Yale (42-0), 1899	
41	at Navy (55-14), 1944	
LOONIO DONIE DIEPERDENIELLI (		

LOSING	POINT DIFFERENTIAL (since 1920)
49	at Ohio State (63-14), 2013
47	at Cornell (47-0), 1939
41	at Navy (55-14), 1944
40	vs. Colgate (40-0), 1930
39	at Ohio State (45-6), 2000
39	at Michigan State (55-16), 2015
39	at Michigan, 2016
38	at UCLA (49-11), 1966
38	at Nebraska (44-6), 1983
38	at Wisconsin (45-7), 2011
37	at Notre Dame (44-7), 1984
35	at Army (42-7), 1949
35	at Michigan State (49-14), 1997
34	at Army (41-7), 1950
34	at Michigan State (42-8), 1966

49	LOSING PO	DINT DIFFERENTIAL (since 1966)
39	49	at Ohio State (63-14), 2013
39	39	at Ohio State (45-6), 2000
38	39	at Michigan State (55-16), 2015
38	39	at Michigan, 2016
38		
37       at Notre Dame (44-7), 1984         35       at Michigan State (49-14), 1997         34       at Michigan State (42-8), 1966         31       at Ohio State (38-7), 1996         31       at Colorado (41-13), 1970         28       at Colorado (41-13), 1970         28       at Ohio State (38-10), 2015         27       at Syracuse (48-21), 1987         27       at Michigan (27-0), 1998         26       vs. Michigan (34-8), 1997         25       at Nebraska (42-17), 1979	38	vs. Nebraska (44-6), 1983
35	38	at Wisconsin (45-7), 2011
34       at Michigan State (42-8), 1966         31       at Ohio State (38-7), 1996         31       at Michigan State (41-10), 2003         28       at Colorado (41-13), 1970         28       at Ohio State (38-10), 2015         27       at Syracuse (48-21), 1987         27       at Michigan (27-0), 1998         26       vs. Michigan (34-8), 1997         25       at Nebraska (42-17, 1979	37	at Notre Dame (44-7), 1984
31	35	at Michigan State (49-14), 1997
31at Michigan State (41–10), 2003 28at Colorado (41–13), 1970 28at Ohio State (38–10), 2015 27at Syracuse (48–21), 1987 27at Michigan (27–0), 1998 26vs. Michigan (34–8), 1997 25at Nebraska (42–17), 1979	34	at Michigan State (42-8), 1966
28	31	at Ohio State (38-7), 1996
28at Ohio State (38-10), 2015 27at Syracuse (48-21), 1987 27at Michigan (27-0), 1998 26vs. Michigan (34-8), 1997 25at Nebraska (42-17), 1979	31	at Michigan State (41-10), 2003
27       at Syracuse (48-21), 1987         27       at Michigan (27-0), 1998         26       vs. Michigan (34-8), 1997         25       at Nebraska (42-17), 1979		
27 at Michigan (27-0), 1998 26 vs. Michigan (34-8), 1997 25 at Nebraska (42-17), 1979		
26vs. Michigan (34-8), 1997 25at Nebraska (42-17), 1979		
25 at Nebraska (42-17), 1979		• • • • • • • • • • • • • • • • • • • •
, , , , , , , , , , , , , , , , , , , ,	26	vs. Michigan (34-8), 1997
25at Texas (28-3), 1984		' "
	25	at Texas (28-3), 1984

PUINTS IN A HALF		
56 (first)	at Illinois, 2005	
55 (first)	at Fordham, 1947	
50 (first)	at Louisville, 1997	

# **MILESTONES**

MILESTONE VICTORIES			
100	vs. Grove City, Oct. 2, 1909 (31-0)		
200	vs. Marietta, Oct. 9, 1926 (48-6)		
300	vs. Navy, Nov. 15, 1947 (20-7)		
400	at Oregon, Sept. 21, 1963 (17-7)		
500	vs. Ohio, Nov. 16, 1974 (35-16)		
600	vs. West Virginia, Oct. 26, 1985 (27-0)		
700	vs. Wisconsin, Sept. 28, 1996 (23-20)		
800	vs. Michigan St., Nov. 22, 2008 (49-18)		

MILESTONE LOSSES		
100	at Notre Dame, Oct. 16, 1926 (28-0	
200	vs. Syracuse, Oct. 25, 1958 (14-6	
300	at Ohio State, Oct. 3, 1998 (28-9	
	,,	

# NCAA LEADERS & RECORDS

#### PENN STATE NCAA SEASON LEADERS

#### Rushing Yardage Per Game:

160.5, Larry Johnson, 2002

#### **Rushing Touchdowns:**

26, Lydell Mitchell, 1971

#### Passing Efficiency:

148.0, John Hufnagel, 1972 172.8, Kerry Collins, 1994

#### All-Purpose Yardage Per Game:

204.2, Larry Johnson, 2002

#### **Passing Yards Per Completion:**

16.13, Trace McSorley, 2016

#### **Punt Return Average:**

19.2, Gary Hayman, 1973

#### Kickoff Return Average:

52.2, Chuck Peters (5 returns), 1940

#### Field Goals Per Game:

2.0, Matt Bahr (22-of-27), 1978

#### Field Goal Pct. (Min. 25 FGA):

81.5, Matt Bahr (22-of-27), 1978

#### Interceptions:

10, Pete Harris, 1978

#### Sacks:

15.5, Carl Nassib, 2015

#### **Forced Fumbles:**

6, Carl Nassib, 2015

#### PENN STATE NCAA RECORD HOLDERS

#### Most Four-Field Goal Games, Season:

4, Matt Bahr, 1978

# PENN STATE NCAA TEAM SEASON LEADERS coring Offense Average: 47.8; 1994

Scoring Offense Average: 47.8; 1994
Total Offense Average: 520.2; 1994
Rushing Defense Average: 17.0; 1947

54.5; 1978

Passing Defense Average:13.1; 1938Total Defense:76.8; 1947

203.9; 1978

Scoring Defense: 2.8; 1947

Sacks: 3.54; 2015

#### NCAA TEAM RECORDS SET BY PENN STATE

#### Fewest Yards Allowed, Game:

(-47), vs. Syracuse, Oct. 18, 1947 (-107 rushing, 60 passing, 49 plays)

#### Fewest Yards Allowed, Rushing Per Game:

17.0, 1947 (153 yards, 9 games)

#### Fewest Yards Allowed, Per Rush:

0.64, 1947 (153 yards, 240 rushes)

#### Fewest Yards Allowed, Passing Per Game:

13.1, 1938 (105 yards, 8 games)

#### Consecutive Non-Losing Seasons:

49, 1939-87

# **UNBEATEN STREAKS**

Games	Won	Tied	Seasons	Ended By
31	30	1	1967-70	Colorado, 41-13
30	25	5	1919-22	Navy, 14-0
20	20	0	1993-95	Wisconsin, 17-9
19	19	0	1977-78	Alabama, 14-7
19	18	1	1911-13	Washington & Jefferson, 17-0
17	15	2	1947-48	Pittsburgh, 7-0

# **OPPONENT RECORDS**

		RUSHING	
Yardage:	251	Ted Brown, NC State	1977
Attempts:	44	Mike Hart, Michigan	2007
Touchdowns:	4	Allen Pinkett, Notre Dame	1983
	•	Allen Pinkett, Notre Dame	1984
		T.J. Duckett, Michigan State	1999
		Montee Ball, Wisconsin	2011
Longest Run:	94	Frank Funair, Bucknell	1938
Longest num.	7	Trank runan, buckirch	1730
		PASSING	
Yardage:	532	Case Keenum, Houston	2011
Completions:	45	Case Keenum, Houston	2011
Completion Pct.:	84.6	Todd Norley (11-13), Syracuse	1984
Attempts:	69	Case Keenum, Houston	2011
Touchdowns:	5	Sam Darnold, USC	2016
	4	Boyce Smith, Vanderbilt	1957
		John Hogan, Pittsburgh	1972
		Terry Gregory, Temple	1976
		Glenn Foley, Boston College	1992
		Brad Banks, Iowa	2002
		Jeff Smoker, Michigan State	2003
		Brian Hoyer, Michigan State	2007
		Mark Sanchez, USC	2008
Interceptions:	6	Frank Harris, Boston College	1970
•		Steve Skiver, Ohio	1970
Longest Completion:	99	John Paci to Thomas Lewis, Indiana	1993
		RECEIVING	
Do continue.	16	-	1000
Receptions:	16	Skip Orszulak, Pittsburgh	1968
Yardage:	285	Thomas Lewis, Indiana	1993
Touchdowns:	3	Bill Wallace, Pittsburgh	1984
		Marco Battaglia, Rutgers	1995
		Devin Thomas, Michigan State	2007
		Da'Jon McKnight, Minnesota	2010
		Deonta Burnett, USC	2016
	TO	TAL OFFENSE	
Yardage:	542	Case Keenum, Houston	2011
	PL	INT RETURNS	
Returns:	7	Chris Anderson, Alabama	1990
neturis.	,	Willie Reid, Florida St.	2005
Yardage:	180	Willie Reid, Florida St.	2005
Longest:	91	Floyd Little, Syracuse	1965
		Troya Little, syracuse	.,,,,
	KIC	KOFF RETURNS	
Returns:	7	Bob Elflein, Navy	1970
v 1	40.5	Akeem Hunt, Purdue	2012
Yardage:	186	Derrick Mason, Michigan State	1994
Longest:	100	Tony Uansa, Pittsburgh	1928
		Kerry Marbury, West Virginia	1972
		Derrick Mason, Michigan State	1994
		Raheem Mostert, Purdue	2013
		Rashaad Penny, San Diego St.	2015
		PUNTING	
Punts:	24	Charles Robinson, Cornell	1942
Yardage:	936	Charles Robinson, Cornell	1942
Average:	68.0	Chris Schneider, Pittsburgh	1998
Longest:	81	Johnny Evans, NC State	1974
	٠.	Crain Jarrett Michigan State	1998

		SCORING	
Touchdowns:	4	Johnny Castan, Boston	195
		Allen Pinkett, Notre Dame	198
		Allen Pinkett, Notre Dame	198
		T.J. Duckett, Michigan State	199
		Montee Ball, Wisconsin	201
Extra Points:	9	Drew Basil, Ohio State	201
Kicking Points:	17	Joel Howells, Northwestern	200
	FI	ELD GOALS	
FG Made:	5	Adam Bailey, Minnesota	199
		Joel Howells, Northwestern	200
Longest FG:	57	Gary Homer, Ohio	197
	INT	ERCEPTIONS	
Interceptions:	3	Tom Myers, Syracuse	197
		Jamel Coleman, Purdue	199
		Eugene Wilson, Illinois	200
Yardage:	129	Ahmad Black, Florida	201
Longest:	100	Tom Pridemore, West Virginia	197
	FUM	BLE RETURN	
Longest:	100	Steve Smoke, Lehigh	193
	TE <i>A</i>	M RECORDS	
First Downs:	34	Alabama	198
Rushing Yardage:	452	Michigan State	199
<b>Rushing Attempts:</b>	75	Kentucky	197
Passing Yardage:	595	Boston College	198
Pass Completions:	45	Houston	201
Pass Attempts:	69	Houston	201
INT Thrown:	7	Boston College	197
Total Off. Yardage:	686	Ohio State	201
Total Off. Plays:	95	Northwestern	200
Punts:	24	Cornell	194
Penalty Yardage:	141	Nebraska	198
Fumbles Lost:	5	Syracuse	197

	OPPO	NENT RUSHING YARDAGE	
1.	251	Ted Brown, NC State	1977
2.	238	Sedrick Irvin, Michigan State	1997
3.	224	Tony Dorsett, Pittsburgh	1976
4.	220	Bobby Humphrey, Alabama	1987
5.	217	Allen Pinkett, Notre Dame	1983
6.	206	Paul Palmer, Temple	1985
7.	203	Marc Renaud, Michigan State	1997
	203	BenJarvus Green-Ellis, Indiana	2003
9.	200	Warren Heller, Pittsburgh	1930
	200	Anthony Davis, Wisconsin	2001
11.	192	Tyrone Wheatley, Michigan	1993
12.	191	Denard Robinson, Michigan	2010
13.	189	Jarvis Redwine, Nebraska	1980
	189	Allen Pinkett, Notre Dame	1984
	OPPO	INENT PASSING YARDAGE	
1.	532	Case Keenum, Houston	2011
2.	520	Doug Flutie, Boston College	1982
3.	478	Tim Schade, Minnesota	1993
4.	454	Cameron Coffman, Indiana	2012
5.	453	Sam Darnold, USC	2016
6.	447	Doug Flutie, Boston College	1984
7.	413	Mark Sanchez, USC	2008
8.	406	Luke McCown, Louisiana Tech	2002
9.	380	Doug Flutie, Boston College	1983
10.	379	John Paci, Indiana	1993
	379	Drew Brees, Purdue	1999
12.	378	Joe Germaine, Ohio State	1997
13.	374	Matt Sherman, Iowa	1995
14.	367	Rusty Hochberg, Rutgers	1983
15.	361	Drew Brees, Purdue	1998
16.	357	Jeff Smoker, Michigan State	2003
17.	356	Jeff Smoker, Michigan State	2001
18.	354	Bobby Hoying, Ohio State	1995
19.	347	Billy Dicken, Purdue	1997
	347	Bryan Cupito, Minnesota	2006
OPPONENT RECEIVING YARDAGE			
1.	285	Thomas Lewis, Indiana	1993
2.	229	Scott Nizolek, Boston College	1982
3.	228	Patrick Edwards, Houston	2011
4.	210	Andrew Baker, Rutgers	1983
5.	193	Omar Douglas, Minnesota	1993
6.	191	Charles Rogers, Michigan St.	2001
7.	190	Oscar Patrick, West Virginia	1968
	/ V s		





Craig Jarrett, Michigan State

# NATIONAL AWARDS

#### HEISMAN TROPHY

The Heisman Memorial Trophy annually recognizes the outstanding college football player whose performance best exhibits the pursuit of excellence with integrity. The winners of the trophy epitomize great ability combined with diligence, perseverance and hard work. The Heisman Trophy Trust's mission is to ensure the continuation and integrity of this award. Originally the Downtown Athletic Club of New York City Trophy, it was renamed after the death of John W. Heisman, then director of athletics at the Downtown Athletic Club, in October 1936. Heisman was a coach at Auburn, Clemson, Georgia Tech, Pennsylvania, Rice and Washington and Jefferson, among other colleges.

#### **Heisman Trophy Winner**

1973......John Cappelletti, rb

#### **Heisman Trophy Top 10 Finishes**

1959	Richie Lucas, qb (2)
1968	Ted Kwalick, te (4)
1969	Mike Reid, dt (5)
1971	Lydell Mitchell, rb (5)
1972	John Hufnagel, qb (6)
1978	Chuck Fusina, qb (2)
1982	Todd Blackledge, qb (6)
	Curt Warner, rb (10)
1986	D.J. Dozier, rb (8)
1989	Blair Thomas, rb (10)
1994	Ki-Jana Carter, rb (2)
	Kerry Collins, qb (4)
1997	Curtis Enis, rb (6)
1999	LaVar Arrington, lb (9)
2002	Larry Johnson, rb (3)
2005	Michael Robinson, gb (5)



John Cappelletti

#### BEDNARIK AWARD

The Bednarik Award for the College Defensive Player of the Year has been presented since 1994 by the Maxwell Football Club of Philadelphia in honor of Chuck Bednarik, a twoway standout at the University of Pennsylvania and with the National



Dan Connor

Football League Philadelphia Eagles (1949-62). The winner is chosen by a national selection committee comprised of coaches and the media, as well as members of the Maxwell Club.

#### **Bednarik Award Winners**

1999	LaVar Arrington, lb
2005	Paul Posluszny, lb
2006	Paul Posluszny, lb
2007	Dan Connor, lb

#### **Bednarik Award Finalists**

1999	Courtney Brown, de
2006	Dan Connor, Ib
2008	Aaron Maybin, de
2011	Devon Still, dt
2015	Carl Nassib, de

#### BILETNIKOFF AWARD

The **Biletnikoff** Award is presented to the annually season's outstanding college football receiver regardless of position (the defines award receiver as any player who catches a pass, hence tight ends, slot receivers



Bobby Engram

and backs, inside receivers, wide receivers, split ends and running backs are eligible). The award is named for Pro Football Hall of Famer Fred Biletnikoff, who was a standout for Florida State University and the National Football League Oakland Raiders. The award is sponsored by the Tallahassee Quarterback Club Foundation of Tallahassee, Florida. Established in 1994, Biletnikoff Award candidates must "display leadership and self-discipline, have a significant positive impact on his team's success as well as have a desire and commitment to be the best player he can be."

#### **Biletnikoff Award Winners**

.....Bobby Engram

**Biletnikoff Award Finalists** 

1995.....Bobby Engram

#### BRONKO NAGURSKI TROPHY

Bronko Nagurski Trophy is awarded annually to the nation's top defensive player. The award is named after the legendary Bronko Nagurski, who dominated college football at the University



of Minnesota as a bruising fullback and defensive tackle from 1927-29. He could have been an All-American at any position and was the best player wherever the coaches put him.

#### **Bronko Nagurski Trophy Finalists**

1999	LaVar Arrington, lb
	Courtney Brown, de
2005	Tamba Hali, de
2011	Devon Still, dt
2015	Carl Nassib, de

#### **BURLSWORTH TROPHY**

The Burlsworth Trophy was first awarded in 2010 and is presented each year to "college football's most outstanding player who began his career as a walkon." The trophy is presented to a young man who Matt McGloin embodies the values




that Brandon Burlsworth stood for. Brandon was a walk on football player at the University of Arkansas and completed his college career as an All-American and the 63rd overall pick in the NFL Draft. Tragically, he was killed in an auto accident just days after the draft. The Burlsworth Trophy is given by the Brandon Burlsworth Foundation, in conjunction with the Springdale (Arkansas) Rotary Club at a ceremony each December.

#### **Burlsworth Trophy Winners**

2012	Matt McGloin, qb
------	------------------

#### **Burlsworth Trophy Finalists**

.... Carl Nassib, de



Doak Walker Award, Maxwell Award and Walter Camp Award winner Larry

#### **BUTKUS AWARD**

The Butkus Award is awarded to the top linebacker at the high school, college and professional levels bv the Butkus Foundation. Established in 1985 by the Downtown Athletic Club of Orlando, the award



Paul Posluszny

was given the nation's top collegiate linebacker until 2008 when the award expanded to include high school and professional honorees. The award honors College Football Hall of Fame and Pro Football Hall of Fame member, Dick Butkus. The winner is chosen by a national media selection committee

#### **Butkus Award Winners**

1999LaVar	Arrington
2005Paul	Posluszny

#### **Butkus Award Finalists**

Duckus Amara i ilialis	
1986	Shane Conlan
1989	Andre Collins
1999	Brandon Short
2006	Paul Posluszny
	Dan Connor

#### DAVEY O'BRIEN AWARD

The Davey O'Brien National Quarterback Award® presented annually to the nation's best college quarterback and is the nation's oldest and most prestigious national quarterback award. The Davey O'Brien Award



honors candidates who exemplify Davey O'Brien's enduring character while exhibiting teamwork, sportsmanship and leadership in both academics and athletics.

#### **Davey O'Brien Award Winners**

1982	Todd Blackledge
1994	Kerry Collins

#### **Davey O'Brien Award Finalists**

.....John Schaffer

# NATIONAL AWARDS

#### DOAK WALKER AWARD

The prestigious Doak Walker Award was created in 1989 to recognize the nation's premier running back for his accomplishments on the field, achievement in the classroom and citizenship in the community. It is the



only major collegiate football award that requires all candidates to be on schedule to graduate within one year of other students of the same classification. The award is presented annually by the SMU Athletic Forum.

#### **Doak Walker Award Winners**

..... Larry Johnson

#### **Doak Walker Award Finalists**

1994......Ki-Jana Carter

#### JAMES E. SULLIVAN AWARD

The James E. Sullivan Award, presented by the Amateur Athletic Union (AAU), is aiven annually to America's top amateur athlete. presented First 1930, the Sullivan Award



John Urschel

honors an athlete who demonstrates the qualities of leadership, character, sportsmanship, and the ideals of amateurism. Notable past Sullivan Award recipients include: Bruce Jenner, Jackie Joyner-Kersey, Michelle Kwan, Greg Louganis, Peyton Manning, Michael Phelps, Wilma Rudolph, Mark Spitz and Charlie Ward.

#### James E. Sullivan Award Winner

2013......John Urschel

#### LOTT IMPACT TROPHY

Established by The Pacific Club IMPACT Foundation, The Lott IMPACT Trophy is awarded annually individuals who demonstrate excellence in the field of athletics and recognizes college

football's Defensive



Carl Nassib

Player of the Year who best exemplifies the IMPACT acronym: Integrity, Maturity, Performance, Academics, Community and Tenacity.

#### **Lott IMPACT Trophy Winners**

.. Carl Nassib, de

#### **Lott IMPACT Trophy Finalists**

2006.....Paul Posluszny, lb

#### MAXWELL AWARD

Each year the Maxwell Football Club presents the Maxwell Award for the College Player of the Year. Penn State's seven Maxwell Award winners lead the nation. The award is named



in honor of Robert W. "Tiny" Maxwell, who was an All-America guard at Chicago and Swarthmore, an outstanding professional player and a successful coach. He later worked as a newspaper city editor and sportswriter before his death in an automobile accident at the age of 37.

#### **Maxwell Award Winners**

959Richie Lucas, q	1959	
964Glenn Ressler,	1964	
969 Mike Reid, d	1969	
973John Cappelletti, ri	1973	
978 Chuck Fusina, q	1978	
994 Kerry Collins, q	1994	
002Larry Johnson, r	2002	

#### **Maxwell Award Finalists**

..Ki-Jana Carter, rb

#### **OUTLAND TROPHY**

The Outland Trophy is awarded to the best college football interior lineman (offensive or defensive) by the



Football Writers Association of America. It is named after John H. Outland. One of only a few players ever to be named All-America at two positions, Outland garnered consensus All-America honors in 1898 at tackle and consensus All-America honors at halfback in 1899.

#### **Outland Trophy Winners**

1969...... ..... Mike Reid, dt

#### **Outland Trophy Finalists**

2011......Devon Still, dt

#### RAY GUY AWARD

The Ray Guy Award is given annually to the nation's top collegiate punter. The winner is determined by a national voting body of sports writers, college coaches, sports information directors and past Ray Guy Award winners. Among the statistics used to identify the winner is net punting average, number of times a punt is downed or kicked out of bounds inside the opponents 20-yard line, total yardage punted, average returned yardage and percentage of punts not returned. The winner must display team leadership, self-discipline, and have a positive impact on the team's success.

#### **Ray Guy Award Finalists**

...... Jeremy Kapinos

#### RIMINGTON TROPHY

Rimington Trophy is presented annually to the most outstanding center in college football. The award is named in honor of former Nebraska center Dave Rimington, who was the only two-time winner of the Outland Trophy.



A.Q. Shipley

#### **Rimington Trophy Winners**

2008... .....A.Q. Shipley

#### **Rimington Trophy Finalists**

2012......Matt Stankiewitch

#### ROTARY LOMBARDI AWARD

From 1971-2015, the Rotary Lombardi Award has been presented annually to the nation's best college football lineman or linebacker (offense or defense) who, in addition to outstanding



performance and ability, best exemplifies the discipline of Vince Lombardi. In 2016, the award was open to all positions (offense and defense). The award was initiated in 1971 following the death of Vince Lombardi on Sept. 3, 1970.

#### **Rotary Lombardi Award Winners**

1978	Bruce Clark, dt
2015	Carl Nassib, de

#### **Rotary Lombardi Award Finalists**

1978	Matt Millen, dt
1981	Sean Farrell, g
1999	LaVar Arrington, lb
	Courtney Brown, de
2005	Paul Posluszny, lb
2006	Paul Posluszny, lb

#### TED HENDRICKS AWARD

The Ted Hendricks Award is given annually to the nation's top defensive end. The award is named in honor of Ted Hendricks, who was a three-time All-American at the University of Miami and is a Pro Carl Nassib Football Hall of Fame member.



#### **Ted Hendricks Award Winner** .....Carl Nassib

2015.....

**Ted Hendricks Award Finalists** 

2002	Michael Haynes
2005	Tamba Hal
2007	Maurice Evans
2008	Aaron Maybin

#### WALTER CAMP PLAYER OF THE YEAR TROPHY

The Walter Camp Trophy is awarded to the outstanding player of the year who has exemplified the qualities of self-discipline, unselfish team play, desire to excel, mature judgment and respect for leadership. He



must be a dedicated competitor who has made effective use of his athletic talent to enhance the great American game of college football. His standout performance on the playing field must be accompanied by an equally strong effort to contribute to the betterment of the life of all his fellow human beings. He must exhibit an awareness of the need to fulfill his role as a leader. He must espouse the ideals adhered to by Walter Camp, the "Father of American Football."

#### **Walter Camp Award Winners**

1972.....John Cappelletti, rb 2002.....Larry Johnson, rb

#### WUERFFEL TROPHY

The Wuerffel Trophy is presented by the All Sports Association of Fort Walton Beach, Florida to the college football player who best combines exemplary community service with athletic and academic achievement. The Wuerffel Trophy is named after Danny Wuerffel, the 1996 Heisman Trophy who led the Florida Gators to the 1996 National Championship and has received national recognition for his humanitarian and community service efforts with Desire Street Ministries, in New Orleans, Louisiana, and around the country.

#### **Wuerffel Trophy Finalists**

2010.....Stefen Wisniewski, c/g

#### ALLSTATE AFCA GOOD WORKS TEAM

The Allstate AFCA Good Works Team® is the most esteemed off-the-field honor in college football and is comprised of athletes who have used their limited free time to perform inspirational acts of service.

#### **Allstate Good Works Team Honorees**

1994	Wayne Holmes, g
2010	Stefen Wisniewski, c/g
2015	Ben Kline, Ib

#### SENIOR CLASS AWARD

An acronym for Celebrating Loyalty and Achievement for Staying in School®, the Senior CLASS Award focuses on the total student-athlete and encourages students to use their platform in athletics to make a positive impact as leaders in their communities. Student-athletes must have notable achievements in four areas of excellence: classroom, community, character and competition.

#### **Senior Class Award Winner**

2013..... ..... John Urschel, g

#### **Senior Class Award First Team**

.....Stefen Wisniewski, c/g



# NATIONAL COACH OF THE YEAR AWARDS

#### AFCA COACH OF THE YEAR

The AFCA's Coach of the Year award is the oldest of all Coach of the Year awards, it is one of only two Coach of the Year awards recognized by the NCAA in Football Bowl Subdivision and the only Coach of the Year award recognized in the NCAA's three other divisions. The NCAA does not select a "coach of the year" for college football. When a coach is referred to as "NCAA Coach of the Year," he is usually the AFCA Coach of the Year winner.

The current balloting procedure involves selection of 25 regional winners: five regional winners in each of the five divisions — FBS, FCS, Division II, Division III and NAIA. Following regional voting, five national winners — one from each division — are chosen. All schools with eligible AFCA head coaches are listed on the national ballots and members are not limited to voting for regional winners.

#### **AFCA Coach of the Year Winners**

1968	Joe Paterno
1978	Joe Paterno
1986	Joe Paterno
2005	Joe Paterno

#### **AFCA Regional Coach of the Year Winners**

1962	Rip Engle
1967	Joe Paterno
1968	Joe Paterno
1971	Joe Paterno
1972	Joe Paterno
1973	Joe Paterno
1977	Joe Paterno
1978	Joe Paterno
1982	Joe Paterno
1985	Joe Paterno
1994	Joe Paterno
2005	Joe Paterno

#### ASSOCIATED PRESS COACH OF THE YEAR

The Associated Press College Football Coach of the Year Award is an award that is given annually since 1998 to the National Coach of the Year. The award is voted on by the Associated Press (AP) voters that participate in the weekly college football AP Poll.

Associated Press Coach of the Year Winners
2005......Joe Paterno

**Associated Press Coach of the Year Finalists** 2016.....James Franklin

#### BEAR BRYANT COACH OF THE YEAR

The Paul "Bear" Bryant College Football Coaching Award honors a college football coach whose great accomplishments, both on and off the field, are legendary. The award recognizes the masters of coaching and allows them to take their deserved place in history beside other legends like Bear Bryant.

#### **Bear Bryant Coach of the Year Winners**

1986	Joe Paterno
2012	Rill O'Brien

#### **Bear Bryant Coach of the Year Finalists**

2016.....James Franklin

#### BOBBY DODD COACH OF THE YEAR

Named for legendary Georgia Tech coach Bobby

Dodd, The Dodd
Trophy was
established in
1976 to honor the
FBS football coach
whose program
represents three
pillars of success:
S c h o l a r s h i p,



Leadership and Integrity. The award honors the coach of a team with a successful season on the field and equally as important, stresses the importance of academic excellence and desire to give back to the community.

#### **Bobby Dodd Coach of the Year Winners**

1981	Joe Paterno
2005	Joe Paterno

#### EDDIE ROBINSON COACH OF THE YEAR

The Eddie Robinson Coach of the Year award

is given annually to a college football coach by the Football Writers Association of America. The award honors Eddie Robinson, former coach at Grambling State who holds the record for second-most Division I wins with 408



#### **Eddie Robinson Coach of the Year Winners**

1978	Joe Paterno
1982	Joe Paterno
1986	Ine Paterno

#### **Eddie Robinson Coach of the Year Finalists**

1997	Joe Paterno
2005	Joe Paterno
2008	Joe Paterno
2012	Bill O'Brien
2016	James Franklin

#### ESPN/HOME DEPOT COACH OF THE YEAR

The ESPN/Home Depot Coach of the Year Award is given annually to college football's top head coach. The award



is selected by ESPN and ABC college football analysts.

# ESPN/Home Depot Coach of the Year Winners

2005Joe Pat	erno
2012 Bill 0'l	Brien

#### GEORGE MUNGER COACH OF THE YEAR

The award, named for former University of Pennsylvania coach George Munger, is given annually to the National Coach of the Year by the Maxwell Football Club. Munger's devotion to ethics in athletics, and his commitment to education is the



standard for which all college coaches should strive. Voters for the Maxwell College Awards are NCAA Head College Football Coaches, members of the Maxwell Football Club & sportswriters and sportscasters from across the country.

#### George Munger Coach of the Year Winners

1990	Joe Paterno
1994	Joe Paterno
2005	Joe Paterno
2012	Bill O'Brien

#### SPORTING NEWS COACH OF THE YEAR

The Sporting News College Football Coach of the Year Award is an award that is given annually to the National Coach of the Year. The Sporting News established the award in 1963.

#### **Sporting News Coach of the Year Winners**

2005Joe	Paterno
2016James	Franklin

#### WALTER CAMP COACH OF THE YEAR

The Walter Camp Coach of the Year is selected by the nation's 129 Football Bowl Subdivision head coaches and sports information directors. The award has been presented yearly since 1967 during the Walter Camp Football Foundation's annual awards weekend, held on the campus of Yale University.

#### **Walter Camp Coach of the Year Winners**

1972	Joe Paterno
1982	Joe Paterno
1994	Joe Paterno
2005	Joe Paterno

#### WOODY HAYES AWARD

The Woody Hayes Award is given to the College Football Coach of Year by the Touchdown Club of Columbus. Named after the iconic Ohio State football coach Woody Hayes, the award has been presented yearly since 1977.

#### **Woody Hayes Coach of the Year Winners**

1978	Joe Paterno
1982	Joe Paterno
1986	Joe Paterno
2005	Joe Paterno
2016	James Franklin



Joe Paterno won every major National Coach of the Year award en route to an NCAA-record 409 win.



Bill O'Brien won a trio of National Coach of the Year Awards in 2012.

# **ALL-AMERICANS**



W.T. "Mother" Dunn Center; 1906



Percy W. "Red" Griffiths Guard; 1909



Bob Higgins End: 1915, 1919



Charley Way Halfback; 1920



Glenn Killinger Halfback; 1921



Harry "Light Horse" Wilson Halfback; 1923



Joe Bedenk Guard; 1923



**Leon Gajecki** Center; 1940



Steve Suhey Guard; 1947



Sam Tamburo End; 1948



Sam Valentine Guard; 1956



Richie Lucas Quarterback; 1959




Bob Mitinger End; 1961



Dave Robinson End; 1962



Roger Kochman Halfback; 1962



Glenn Ressler Center/Middle Guard; 1964



**Ted Kwalick** Tight End; 1967, 1968



**Dennis Onkotz** Linebacker; 1968, 1969



**Mike Reid** Defensive Tackle; 1969




Charlie Pittman Running Back; 1969



Neal Smith Safety; 1969



**Jack Ham** Linebacker; 1970



Dave Joyner Tackle; 1971



**Lydell Mitchell** Running Back; 1971



Charlie Zapiec Linebacker; 1971



**Bruce Bannon**Defensive End; 1972



**John Hufnagel** Quarterback; 1972



John Skorupan Linebacker; 1972



John Cappelletti Running Back; 1973



Randy Crowder Defensive Tackle; 1973


99 All-America First Team Selections 41 Consensus All-Americans 13 Unanimous Consensus All-Americans



# **ALL-AMERICANS**



**Ed O'Neil** Linebacker; 1973



John Nessel Tackle: 1974



Mike Hartenstine Defensive End; 1974



Chris Bahr Kicker: 1975



**Greg Buttle** Linebacker; 1975



Tom Rafferty Guard: 1975



**Kurt Allerman** Linebacker; 1976



Keith Dorney Tackle; 1977, 1978



Randy Sidler Middle Guard; 1977



Matt Bahr Kicker; 1978



**Bruce Clark**Defensive Tackle; 1978, 1979



**Chuck Fusina** Quarterback; 1978



Pete Harris Safety; 1978



Matt Millen
Defensive Tackle; 1978



**Bill Dugan** Tackle; 1980



Sean Farrell Guard; 1980, 1981



**Curt Warner** Running Back; 1981, 1982



Walker Lee Ashley Defensive End; 1982



Kenny Jackson Wide Receiver; 1982, 1983



Mark Robinson Safety; 1982



Michael Zordich Safety; 1985



Shane Conlan Linebacker; 1985, 1986



Chris Conlin Tackle; 1986



**D.J. Dozier** Running Back; 1986



**Tim Johnson** Defensive Tackle; 1986



Steve Wisniewski Guard; 1987, 1988



Andre Collins Linebacker; 1989



**Blair Thomas** Running Back; 1989



Darren Perry Safety; 1991



**0.J. McDuffie** Wide Receiver; 1992



**Lou Benfatti** Defensive Tackle; 1993



**Kyle Brady** Tight End; 1994



**Ki-Jana Carter** Running Back; 1994



Kerry Collins Quarterback; 1994



**Bobby Engram** Wide Receiver; 1994



**Jeff Hartings** Guard; 1994, 1995

# **ALL-AMERICANS**



Safety; 1996



**Curtis Enis** Running Back; 1997



LaVar Arrington Linebacker; 1998, 1999



**Courtney Brown** Defensive End; 1999



**Brandon Short** Linebacker; 1999



Michael Haynes Defensive End; 2002



Larry Johnson Running Back; 2002



**Jimmy Kennedy** Defensive Tackle; 2002



Tamba Hali Defensive End; 2005



Paul Posluszny Linebacker; 2005, 2006



Dan Connor Linebacker; 2006, 2007



Aaron Maybin Defensive End; 2008



A.Q. Shipley Center; 2008



Jared Odrick Defensive Tackle; 2009



Stefen Wisniewski Guard; 2010



Devon Still Defensive Tackle; 2011



Michael Mauti Linebacker; 2012



Allen Robinson Wide Receiver; 2013



Carl Nassib Defensive End; 2015

Hall of Fame linebacker Shane Conlan was a two-time first-team All-American.

#### SECOND TEAM

1911 Dexter Very, e
1912
1915 Bob Higgins, e
1917 Stan Czarnecki, g
1920 *George Brown, e
1920 Henry "Hinkey" Haines, hb
1921 *Ray Baer, g
1921
1921 Joe Lightner, b
1921
1924 Jules Prevost, t
1943 John Jaffurs, g
1948
1952 Jim Dooley, c
1954 *Lenny Moore, rb
1955 Lenny Moore, rb
1957 Les Walters, e
1959 Charlie Janerette, t
1962 *Chuck Sieminski, t
1967 Rich Buzin, t
1967 Tim Montgomery, s
1967
1968 Mike Reid, dt

1969 .	Steve Smear, dt
1973 .	Charlie Getty, t
1973 .	Mark Markovich, g
1973 .	Dan Natale, te
1974 .	Greg Murphy, de
	Mickey Schuler, te
	Lance Mehl, lb
1979 .	Irv Pankey, g
	Mike Munchak, g
	Chet Parlavecchio, lb
	Scott Radecic, lb
1986 .	Ray Isom, db
	Lou Benfatti, dt
1995 .	Bobby Engram, wr
2005 .	Levi Brown, t
2005 .	Alan Zemaitis, db
2006 .	Levi Brown, t
2008 .	Derrick Williams, wr
2009 .	NaVorro Bowman, Ib
2012 .	Jordan Hill, dt
2014 .	Mike Hull, lb
2016 .	Saquon Barkley, rb
*Selected	first-team by an agency not recognized by the NCAA.

#### THIRD TEAM

1898
1913 Eugene "Shorty" Miller, qb
1915 Bob "Punk" Berryman, b
1919
1922 Joe Bedenk, g
1927
1948
1948 Elwood Petchel, b
1974 Jack Baiorunos, c
1983
1985 Todd Moules, g
1985
1987 Trev Bauer, lb

1898	1987 Pete Curkendall, dt
1913 Eugene "Shorty" Miller, qb	1987 Blair Thomas, rb
1915 Bob "Punk" Berryman, b	1988 Eddie Johnson, db
1919 Charley Way, b	1990 Frank Giannetti, dt
1922 Joe Bedenk, g	1992 Troy Drayton, te
1927	1993
1948	1998
1948 Elwood Petchel, b	2000
1974 Jack Baiorunos, c	2006 Jay Alford, dt
1983 Harry Hamilton, lb	2006 Jeremy Kapinos, p
1985	2008
1985 Tim Johnson, dt	2009 Dennis Landolt, t
1987 Trey Bauer, lb	2013John Urschel, g

# NATIONAL ACADEMIC HONORS

#### **ACADEMIC ALL-AMERICANS**

Forty-two Penn State players have attained first-team Academic All-American recognition by the College Sports Information Directors of America (CoSIDA). A nominee must be a starter or an important reserve, carry at least a 3.3 cumulative grade-point average (on a 4.0 scale) for an entire academic career, and have completed at least one full year at their current institution.

First Team
1965Joe Bellas, t; John Runnells, lb
1966John Runnells, Ib
1967 Rich Buzin, t
1969Dennis Onkotz, lb; Charlie Pittman, rb
1971Dave Joyner, t
1972 Bruce Bannon, de
1973Mark Markovich, g
1976Chuck Benjamin, dt
1978 Keith Dorney, t
1982Todd Blackledge, qb;
Harry Hamilton, db; Scott Radecic, lb
1983Harry Hamilton, db
1984Lance Hamilton, db;
Carmen Masciantonio, Ib
1985Lance Hamilton, db
1986John Shaffer, qb
1994Jeff Hartings, g; Tony Pittman, cb
1995 Jeff Hartings, g
1999Travis Forney, k
2002
2004Andrew Guman, s
2005Paul Posluszny, lb
2006Paul Posluszny, Ib; Tim Shaw, de
2007Gerald Cadogan, t
2008Gerald Cadogan, t; Josh Hull, lb;
Andrew Pitz, sn; Mark Rubin, s
2009Josh Hull, Ib; Andrew Pitz, Is;
Stefen Wisniewski, c
2010 Chris Colasanti, lb; Pete Massaro, de;
Stefen Wisniewski, g
2012Pete Massaro, de; John Urschel, g
2013John Urschel, g
2016Tyler Yazujian, ls

#### 1971..... . Bruce Bannon, de Gary Gray, Ib 1972......Mark Markovich, g 1973...... Douglas Allen, lb Jack Balorunos, c 1974......Dan Natale, te 1975......Chris Bahr, k John Quinn, dt 1976......Kurt Allerman, lb 1978.....Scott Fitzkee, wr 1979 Mike Gusman, rh 1980...... John Walsh, db 1982...... Mark Robinson, db 1983......Scott Radecic, lb 1986......Brian Siverling, te 1993..... Craig Fayak, k 1999......Jordan Caruso, g 2000......Jordan Caruso, g 2003...... Dave Costlow, c 2006......Nolan McCready, s 2008......Stefen Wisniewski, g 2015... ....Tyler Yazujian, Is



Hall of Fame Scholar-Athlete Tony Pittman



Hall of Fame Scholar-Athlete Stefen Wisniewski



Hall of Fame Scholar-Athlete Aaron Collins

#### HALL OF FAME SCHOLAR-ATHLETES

The National Football Foundation and College Hall of Fame honors the nation's outstanding scholar-athletes annually with graduate school fellowships.

A recipient must be a senior and in his final year of eligibility, have shown outstanding football ability and performance, exhibited academic application and performance, demonstrated outstanding leadership and citizenship, and be a candidate for graduate study and must not have received his diploma.

Recipients of the prestigious honor receive an \$18,000 fellowship. Penn State is tied for third nationally with its 17 NFF honorees.

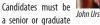
Dave Joyner, t	
Bruce Bannon, de	
Mark Markovich, g	
Jack Baiorunos, c	
Chuck Correal, c	
John Walsh, db	
Carmen Masciantonio, lb	
Lance Hamilton, db	
Brian Siverling, te	
Matt Johnson, dt	
Tony Pittman, cb	
Jeff Hartings, g	
Wally Richardson, qb	
Aaron Collins, Ib	
Paul Posluszny, lb	
Stefen Wisniewski, g	
John Urschel, g	

#### NACDA POSTGRADUATE SCHOLARSHIPS

1991	Rudy Glocker
1996	Wally Richardson
1999	Travis Forney
2000	Brandon Steele

#### WILLIAM V. CAMPBELL TROPHY

Considered the "Academic Heisman," the William V. Campbell Trophy is given annually the National Football Foundation to the nation's premier college football scholar-athlete. Candidates must be



student in their final year of eligibility, have a GPA of at least 3.2 on a 4.0 scale, have outstanding football ability as a first team player or significant contributor and have demonstrated strong leadership and citizenship. Twelve finalists for the Campbell Award receive an \$18,000 postgraduate scholarship as a member of the NFF National Scholar-Athlete Class with the winner earning a \$25,000 postgraduate scholarship.

William V. Campbell Trophy Winners 2013......John Urschel, q

#### NCAA POSTGRADUATE SCHOLARSHIPS

Forty-six Penn State student-athletes, including 18 football players, have received NCAA Postgraduate Scholarships. The award carries a \$7,500 scholarship for postgraduate study at the university or professional school of the student-athlete's choice.

To qualify for consideration, each recipient must have earned at least a "B" cumulative average (3.0 on Penn State's 4.0 grade-point scale) and also must have performed with distinction in his or her sport, thus epitomizing the term "student-athlete."

Penn State's recipients and year of graduation:

1966	Joe Bellas, football
1967	Steve Cohen, men's gymnastics
	John Runnells, football
1971	Tom Dunn, men's gymnastics
	Bob Holuba, football
1972	Dave Joyner, football
1973	Bruce Bannon, football
1974	Mark Markovich, football
1975	Jack Baiorunos, football
1979	Chuck Correal, football
	Mike Guman, football
1980	Doug King, men's swimming
	John Walsh, football
	Kevin Scott, men's soccer
1982	Mike Edelman, men's basketball
	Bobbi Millard, women's swimming
1983	Harry Hamilton, football
	Scott Lynch, wrestling
	Doug Strang, football
	Pam Loree, women's gymnastics
	Brian Siverling, football
	Jim Martin, wrestling
	Roger Duffy, football
	Craig Fayak, football
1995	Tony Pittman, football
	John Amaechi, men's basketball
Jak	te Bartholomy, men's track/cross country
1000	Kim Kelly, women's track/cross country
	Olga Kalinovskaya, women's fencing
1000	Joe Roemer, men's gymnasticsEllen Casey, women's gymnastics
2000	Travis Forney, football
2000	Andrea Garner, women's basketball
2002	Andrea Garner, women's basketbail
	Joe lorio, football
2003	Jose Palacios, men's gymnastics
	Martin Schierhorn, men's swimming
2004	Joanna Lohman, women's soccer
	Clint Keithley, men's tennis
2005	Deirdre Dlugonski, women's swimming
2006	Sarah Haupt, women's swimming
2000	Melissa Walbridge, women's volleyball
2013	Scott Rosenthal, men's gymnastics
_U 1J	Quentin Wright, wrestling
2015	Matt Brown, wrestling

#### NCAA SILVER ANNIVERSARY AWARD

1995	Mike Reid, d
1997	Dave Joyner,
2008	Todd Blackledge, ql

# **BIG TEN HONOREES**

		DIG IEN HONOKEES		
BIG TEN DAVE MCCLAIN	BIG TEN RICHTER-HOWARD	2005Levi Brown, t	1995Keith Conlin, t	ALL-BIG TEN THIRD TEAM
COACH OF THE YEAR (MEDIA)	RECEIVER OF THE YEAR	Tamba Hali, de	Brett Conway, k	2015 Anthony Zettel, dt
1994Joe Paterno	2012 Allen Robinson	Calvin Lowry, s	Andre Johnson, t	·
2005Joe Paterno	2013 Allen Robinson	Scott Paxson, dt Paul Posluszny, Ib	Terry Killens, de	2016 Evan Schwan, de Jason Cabinda, Ib
2008Joe Paterno	BIG TEN SMITH-BROWN	Alan Zemaitis, cb	1996 Aaron Collins, lb	Marcus Allen, s
2012 Bill O'Brien	DEFENSIVE LINEMAN OF THE YEAR		Brandon Noble, dt	Chris Godwin, wr
2016 James Franklin	1999Courtney Brown, de	2006Paul Posluszny, lb	Keith Olsommer, te	
BIG TEN HAYES-SCHEMBECHLER	2002 Jimmy Kennedy, dt	Anthony Scirrotto, s	1997Courtney Brown, de	ALL-BIG TEN HONORABLE MENTION
COACH OF THE YEAR (COACHES)	2005 Tamba Hali, de	2007Jeremy Boone, p	Aaron Collins, Ib	1993 Craig Fayak, k
2012 Bill O'Brien	2009Jared Odrick, dt	Dan Connor, Ib	Joe Jurevicius, wr	Derick Pickett, t
CHICAGO TRIBUNE	2011 Devon Still, dt	Maurice Evans, de	Jim Nelson, lb	Lee Rubin, s
SILVER FOOTBALL	BIG TEN BUTKUS-FITZGERALD	Justin King, cb A.Q. Shipley, c	1998 Kareem McKenzie, g	1994Brett Conway, k
(Big Ten's Best Player)	LINEBACKER OF THE YEAR		1999 Eric Cole, c/g	Chris Mazyck, dt
1994 Kerry Collins, qb	2012Michael Mauti	2008NaVorro Bowman, lb	Chafie Fields, wr	1995Todd Atkins, de
2005 Michael Robinson, qb	2014Mike Hull	Gerald Cadogan, t Daryll Clark, qb	David Macklin, cb	Kim Herring, s
2009 Daryll Clark, qb (shared)	BIG TEN THOMPSON-RANDEL EL	Kevin Kelly, k	2000Kareem McKenzie, t	Marco Rivera, g
2016 Saquon Barkley, rb (shared)	FRESHMAN OF THE YEAR	Aaron Maybin de	Tony Stewart, te	1996Gerald Filardi, Ib
CHICAGO TRIBUNE SILVER	1995Curtis Enis, rb (media)	Jared Odrick, dt	2002 Gino Capone, lb	Wally Richardson, qb
FOOTBALL NOMINEES	2012 Deion Barnes, de	Rich Ohrnberger, g	Shawn Mayer, s	
(Team Most Valuable Player)	2013 Christian Hackenberg, qb	Anthony Scirrotto, s	,	1997 Matt Fornadel, dt Shawn Lee, s
1993Lou Benfatti, dt		A.Q. Shipley, c	2003 Yaacov Yisrael, s	Mike McQueary, qb
1995 Bobby Engram, wr	ALL-BIG TEN FIRST TEAM	Derrick Williams, wr	Alan Zemaitis, cb	Pat Pidgeon, p
1996 Brandon Noble, dt	1993 Kyle Brady, te	2009 NaVorro Bowman, Ib	2004 Tamba Hali, de	Brandon Short, Ib
1997 Mike McQueary, qb	Bobby Engram, wr	Daryll Clark, qb	Paul Posluszny, lb	1998 Eric Cole, c
1998Brad Scioli, de	Jeff Hartings, g Tyoka Jackson, dt	Dennis Landolt, t	Alan Zemaitis, cb	Anthony King, cb
1999Courtney Brown, de	,	Jared Odrick, dt	2005Jay Alford, dt	Shawn Lee, s
2000 Justin Kurpeikis, de 2001 John Gilmore, te	1994 Kyle Brady, te	Evan Royster, rb Stefen Wisniewski, c	Tony Hunt, rb	Mac Morrison, lb
2002Larry Johnson, rb	Ki-Jana Carter, rb		Matthew Rice, de	Pat Pidgeon, p
2003 Sean McHugh, fb	Kerry Collins, qb Bobby Engram, wr	2010 Stefen Wisniewski, g	Michael Robinson, qb	1999 Askari Adams, s
2004Zack Mills, qb	Brian Gelzheiser, lb	2011Gerald Hodges, lb	2006Jay Alford, dt	John Blick, t
2006Paul Posluszny, lb	Jeff Hartings, g	Devon Still, dt	Levi Brown, t	Travis Forney, k
2007 Dan Connor, Ib	Brian Miller, cb	2012Kyle Carter, te	Dan Connor, Ib	Justin Kurpeikis, de
2008 Derrick Williams, wr	1995 Bobby Engram, wr	Jordan Hill, dt	Tony Hunt, rb	Eric McCoo, rb
2010Brett Brackett, wr	Jeff Hartings, g	Michael Mauti, lb	Jeremy Kapinos, p Justin King, cb	Mac Morrison, lb
2011Devon Still, dt 2012Michael Mauti, lb	Brian Miller, cb	Allen Robinson, wr		Pat Pidgeon, p
2013DaQuan Jones, dt	1996Brett Conway, k	Matt Stankiewitch, c	2007Sean Lee, lb	2000 Bhawoh Jue, cb
2014Mike Hull, lb	Curtis Enis, rb	John Urschel, g	Rich Ohrnberger, g	Jimmy Kennedy, dt
2015 Carl Nassib, de	Kim Herring, s	2013 DaQuan Jones, dt	2008 Deon Butler, wr	Ryan Primanti, k
	Brian Miller, cb	Allen Robinson, wr	Evan Royster, rb	2001 Anthony Adams, dt
BIG TEN GRAHAM-GEORGE OFFENSIVE PLAYER OF THE YEAR	1997 Curtis Enis, rb	John Urschel, g	Lydell Sargeant, cb	Bruce Branch, cb
	Phil Ostrowski, g	2014 Mike Hull, lb	Stefen Wisniewski, g	John Gilmore, te
1994 Kerry Collins, qb 1997 Curtis Enis, rb		Anthony Zettel, dt	2009Jeremy Boone, p	Bryant Johnson, wr
2005 Michael Robinson, qb	1998 LaVar Arrington, Ib Courtney Brown, de	2015 Carl Nassib, de	Josh Hull, Ib	2002 Anthony Adams, dt
2016Saquon Barkley, rb	David Macklin, cb		Sean Lee, lb	Gus Felder, t
	Brad Scioli, de	2016Saquon Barkley, rb Tyler Davis, k	2010 Ollie Ogbu, dt	Rich Gardner, cb Joe Iorio, c
BIG TEN NAGURSKI-WOODSON	Brandon Short, Ib	Tylci Davis, k	Evan Royster, rb	Tyler Lenda, g
DEFENSIVE PLAYER OF THE YEAR	Floyd Wedderburn, t	ALL-BIG TEN SECOND TEAM	2011Jack Crawford, de	Zack Mills, qb
1998LaVar Arrington, Ib 1999Courtney Brown, de	1999LaVar Arrington, lb	1993Lou Benfatti, dt	Anthony Fera, k/p	David Royer, p
2002 Michael Haynes, de	Courtney Brown, de	Derek Bochna, s	Silas Redd, rb	Bryan Scott, cb
2009Jared Odrick, dt	Kareem McKenzie, t	Ki-Jana Carter, rb	Nick Sukay, s	Casey Williams, te
2011Devon Still, dt	Brandon Short, lb	Brian Gelzheiser, Ib	2012Gerald Hodges, lb	2003 Gino Capone, Ib
2015 Carl Nassib, de	2000James Boyd, s	Shelly Hammonds, cb	2014 Sam Ficken, k	Rich Gardner, cb
BIG TEN AMECHE-DAYNE	Justin Kurpeikis, de	1994Todd Atkins, de	DaeSean Hamilton, wr	
RUNNING BACK OF THE YEAR	•	Bucky Greeley, c		2004Andrew Guman, s Jeremy Kapinos, p
2016 Saquon Barkley	2001 Jimmy Kennedy, dt	Tony Pittman, cb	2015Saquon Barkley, rb Chris Godwin, wr	, , ,
	2002 Michael Haynes, de	Marco Rivera, g	Austin Johnson, dt	2005 Deon Butler, wr
BIG TEN RIMINGTON-PACE	Bryant Johnson, wr	Freddie Scott, wr		Chris Harrell, s
OFFENSIVE LINEMAN OF THE YEAR	Larry Johnson, rb	Willie Smith, Ib Phil Yeboah-Kodie, Ib	2016 Trace McSorley, qb	Jeremy Kapinos, p
2008 A.Q. Shipley, c	Jimmy Kennedy, dt	r IIII IEDOAII-ROUIE, ID	Garrett Sickels, de	

	2013 Alltholly Zettel, ut
	2016. Evan Schwan, de Jason Cabinda, lb Marcus Allen, s Chris Godwin, wr
	ALL-BIG TEN HONORABLE MENTION
	1993.
	1994 Brett Conway, k Chris Mazyck, dt
	1995Todd Atkins, de Kim Herring, s Marco Rivera, g
:	1996Gerald Filardi, Ib Wally Richardson, qb
;	1997 Matt Fornadel, dt Shawn Lee, s Mike McQueary, qb Pat Pidgeon, p Brandon Short, Ib
	1998. Eric Cole, c Anthony King, cb Shawn Lee, s Mac Morrison, lb Pat Pidgeon, p
	1999 Askari Adams, s John Blick, t Travis Forney, k Justin Kurpeikis, de Eric McCoo, rb Mac Morrison, lb Pat Pidgeon, p
	2000 Bhawoh Jue, cb Jimmy Kennedy, dt Ryan Primanti, k
1	2001Anthony Adams, dt Bruce Branch, cb John Gilmore, te Bryant Johnson, wr
	2002. Anthony Adams, dt Gus Felder, t Rich Gardner, cb Joe Iorio, c Tyler Lenda, g Zack Mills, qb David Royer, p Bryan Scott, cb Casey Williams, te
	2003 Gino Capone, lb Rich Gardner, cb
,	2004Andrew Guman, s Jeremy Kapinos, p
r t	2005 Deon Butler, wr Chris Harrell, s Jeremy Kapinos, p



Mike Gesicki, te

# **HISTORY & HONORS**

# **BIG TEN HONOREES**

2006 Ed Johnson dt	2015 Marcus Allon s	2002 D Rich Gardner vs. Nebraska	2012 DMichael Mauti vs. Na
2006 Ed Johnson, dt	2015Marcus Allen, s		
Deon Butler, wr	Jason Cabinda, Ib	D Michael Haynes vs. Louisiana Tech	F Deion Barnes vs. Na
Tim Shaw, de	Grant Haley, cb	0 Zack Mills vs. Iowa	D Michael Mauti at Illino
A.Q. Shipley, c	DaeSean Hamilton, wr	D Jimmy Kennedy at Wisconsin	D Gerald Hodges vs. Northweste
A.Q. Shipley, C			
2007 Gerald Cadogan, t	Trevor Williams, cb	S Robbie Gould at Wisconsin	D Jordan Hill at lov
Josh Gaines, de	2016Brandon Bell, lb	O Larry Johnson vs. Northwestern	F Kyle Carter at lov
		D Shawn Mayer at Ohio State	<ol> <li>Matt McGloin vs. India</li> </ol>
Kevin Kelly, k	Parker Cothren, dt	0 Larry Johnson vs. Illinois	D Jordan Hill vs. Wiscons
Rodney Kinlaw, rb	Brian Gaia, c	,	
Anthony Scirrotto, s	Blake Gillikin, p	0 Larry Johnson at Indiana	S Sam Ficken vs. Wiscons
randing semiotors	-	O Larry Johnson vs. Michigan State	2012 C Cam Ficken us Curacu
2008 Jeremy Boone, p	John Reid, cb		2013 S Sam Ficken vs. Syracu
Tony Davis, cb		2004 S Jeremy Kapinos at Ohio State	F Christian Hackenberg vs. Syracu
	BIG TEN PLAYER OF THE WEEK	D Paul Posluszny at Indiana	F Christian Hackenberg vs. U
Josh Gaines, de	1002 O Rabbu Francos et Minnesste	,	D C.J. Olaniyan vs. Michiga
Dennis Landolt, t	1993 O Bobby Engram at Minnesota	2005 S Jeremy Kapinos vs. USF	F Christian Hackenberg vs. Michiga
Jordan Norwood, wr	0 Mike Archie vs. Illinois	D Paul Posluszny at Northwestern	
Mark Rubin, s	D Brian Gelzheiser vs. Illinois	D Paul Posluszny vs. Minnesota	O Bill Belton vs. Illino
		,	F Christian Hackenberg vs. Nebras
Tyrell Sales, Ib	1994 O Ki-Jana Carter at Minnesota	D Paul Posluszny vs. Ohio State	F Christian Hackenberg at Wiscons
2009Drew Astornio, s	S Brian Miller vs. Iowa	O Michael Robinson at Illinois	
	0 Kerry Collins at Michigan	D Tamba Hali vs. Wisconsin	2014 S Sam Ficken vs. U
Jack Crawford, de		D Alan Zemaitis at Michigan State	F DaeSean Hamilton vs. U
D'Anton Lynn, cb			D Trevor Williams at Rutge
Derek Moye, wr	0 Kerry Collins vs. Ohio State	2006 D Dan Connor vs. Akron	
Ollie Ogbu, dt	O Ki-Jana Carter at Indiana	S Jeremy Kapinos at Ohio State	F DaeSean Hamilton vs. Ohio Sta
3 .	0 Kerry Collins at Illinois	, ·	S Sam Ficken vs. Marylar
Andrew Quarless, te		D Paul Posluszny vs. Illinois	•
2010	1995 DKim Herring at Rutgers	S Jeremy Kapinos vs. Illinois	2015 F Saquon Barkley vs. Buffa
•	S Brett Conway at Purdue	D Dan Connor at Purdue	D Anthony Zettel vs. San Diego Sta
Quinn Barham, t	,	O Tony Hunt vs. Temple	F Saguon Barkley vs. Rutge
Chris Colasanti, Ib		o long nanc vs. temple	Juquon Bunney Vs. natge
D'Anton Lynn, cb	O Stephen Pitts vs. Michigan	2007 DSean Lee vs. FIU	2016 D Marcus Allen vs. Minneso
Derek Moye, wr	1000 0 Contin Foison UCC	D Dan Connor vs. Notre Dame	O Saquon Barkey vs. Marylar
•	1996 O Curtis Enis vs. USC		
Devon Still, dt	1997 0 Mike McQueary vs. Pittsburgh	D Maurice Evans at Indiana	D Brandon Smith vs. Marylar
Collin Wagner, k		D Sean Lee vs. Purdue	D Brandon Bell vs. Ohio Sta
2011	0 Joe Jurevicius at Louisville	D Dan Connor at Temple	S Marcus Allen vs. Ohio Sta
2011Drew Astorino, s	D Aaron Collins at Louisville		S Grant Haley vs. Ohio Sta
Quinn Barham, t	0 Curtis Enis vs. Ohio State	2008 0 Evan Royster vs. Oregon State	0 Saquon Barkley at Purdi
Jordan Hill, dt	D Shawn Lee vs. Ohio State	D NaVorro Bowman vs. Temple	o Saquon Barkiey at Fului
D'Anton Lynn, cb		S Derrick Williams vs. Illinois	F Connor McGovern vs. lov
	O Curtis Enis at Northwestern		S Tyler Davis at Rutge
Derek Moye, wr	O Curtis Enis at Purdue	,	O Trace McSorley vs. Michigan Sta
Chima Okoli, t	O Mike McQueary vs. Wisconsin	D Aaron Maybin at Wisconsin	,
Chaz Powell, cb	D Courtney Brown vs. Wisconsin	S Kevin Kelly vs. Michigan	DIS TEN DISTINGUISHED SCHOLADS
Nate Stupar, Ib	courties brown vs. Wisconsin	D Mark Rubin at Ohio State	BIG TEN DISTINGUISHED SCHOLARS
Johnnie Troutman, g	1998 D Defensive unit vs. Bowling Green	0 Daryll Clark vs. Michigan State	2008-09 Jesse Alfreno,
Johnnie noutman, g	D Brandon Short at Minnesota	O Daryli Clark vs. Michigali State	Jeremy Boone,
2012Adrian Amos, cb		2009 O Daryll Clark vs. Akron	
Deion Barnes, de	,	· ·	Josh Hull,
	D Courtney Brown vs. Purdue	· ·	Kevin Kelly
Mike Farrell, t	O Eric McCoo vs. Michigan State	S Jeremy Boone at Illinois	Andrew Pitz,
Matt McGloin, qb	D Courtney Brown vs. Michigan State	O Daryll Clark at Michigan	Nate Stupar,
Stephon Morris, cb			nate stupui,
•		D NaVorro Bowman vs. Indiana	Ctofon Wieniauski, s
	S Travis Forney vs. Michigan State	D NaVorro Bowman vs. Indiana	Stefen Wisniewski, c
Sean Stanley, de	, ,	O Daryll Clark at Michigan State	
Zach Zwinak, rb	1999 OChafie Fields vs. Arizona		2009-10Brett Brackett,
Zach Zwinak, rb	1999 OChafie Fields vs. Arizona D LaVar Arrington vs. Arizona	O Daryll Clark at Michigan State D NaVorro Bowman at Michigan State	2009-10Brett Brackett, Nate Stupar,
Zach Zwinak, rb 2013Adrian Amos, cb	1999 O	0 Daryll Clark at Michigan State D NaVorro Bowman at Michigan State 2010 F Rob Bolden vs. Youngstown State	2009-10Brett Brackett,
Zach Zwinak, rb  2013	1999 OChafie Fields vs. Arizona D LaVar Arrington vs. Arizona	0 Daryll Clark at Michigan State D NaVorro Bowman at Michigan State 2010 F Rob Bolden vs. Youngstown State S Collin Wagner vs. Temple	2009-10Brett Brackett, Nate Stupar, Stefen Wisniewski, c
Zach Zwinak, rb 2013Adrian Amos, cb	1999 O	0 Daryll Clark at Michigan State D NaVorro Bowman at Michigan State 2010 F Rob Bolden vs. Youngstown State	2009-10Brett Brackett, Nate Stupar, Stefen Wisniewski, c 2010-11Pete Massaro, 4
Zach Zwinak, rb  2013	1999 O Chafie Fields vs. Arizona D LaVar Arrington vs. Arizona S Pat Pidgeon vs. Arizona D Derek Fox at Miami (Fla.) D Brandon Short at Iowa	0 Daryll Clark at Michigan State D NaVorro Bowman at Michigan State 2010 F Rob Bolden vs. Youngstown State S Collin Wagner vs. Temple S Collin Wagner vs. Michigan	2009-10Brett Brackett, Nate Stupar, Stefen Wisniewski, c
Zach Zwinak, rb  2013. Adrian Amos, cb Glenn Carson, lb Sam Ficken, k Christian Hackenberg, qb	1999 O Chafie Fields vs. Arizona D LaVar Arrington vs. Arizona S Pat Pidgeon vs. Arizona D Derek Fox at Miami (Fla.) D Brandon Short at Iowa D LaVar Arrington at Purdue	0 Daryll Clark at Michigan State D NaVorro Bowman at Michigan State 2010 FRob Bolden vs. Youngstown State S Collin Wagner vs. Temple S Collin Wagner vs. Michigan D Michael Mauti vs. Northwestern	2009-10. Brett Brackett, Nate Stupar, Stefen Wisniewski, c 2010-11. Pete Massaro, Nate Stupar,
Zach Zwinak, rb  2013. Adrian Amos, cb Glenn Carson, lb Sam Ficken, k Christian Hackenberg, qb Ty Howle, c	1999 O Chafie Fields vs. Arizona D LaVar Arrington vs. Arizona S Pat Pidgeon vs. Arizona D Derek Fox at Miami (Fla.) D Brandon Short at Iowa	0 Daryll Clark at Michigan State D NaVorro Bowman at Michigan State 2010 F Rob Bolden vs. Youngstown State S Collin Wagner vs. Temple S Collin Wagner vs. Michigan	2009-10. Brett Brackett, Nate Stupar, Stefen Wisniewski, c  2010-11. Pete Massaro, Nate Stupar, 2011-12. Pete Massaro, c
Zach Zwinak, rb  2013. Adrian Amos, cb Glenn Carson, lb Sam Ficken, k Christian Hackenberg, qb Ty Howle, c Jesse James, te	1999 OChafie Fields vs. Arizona D LaVar Arrington vs. Arizona S Pat Pidgeon vs. Arizona D Derek Fox at Miami (Fla.) D Brandon Short at lowa D LaVar Arrington at Purdue D Courtney Brown at Illinois	0 Daryll Clark at Michigan State D NaVorro Bowman at Michigan State 2010 FRob Bolden vs. Youngstown State S Collin Wagner vs. Temple S Collin Wagner vs. Michigan D Michael Mauti vs. Northwestern	2009-10. Brett Brackett, Nate Stupar, Stefen Wisniewski, c 2010-11. Pete Massaro, Nate Stupar,
Zach Zwinak, rb  2013. Adrian Amos, cb Glenn Carson, lb Sam Ficken, k Christian Hackenberg, qb Ty Howle, c	1999 OChafie Fields vs. Arizona D LaVar Arrington vs. Arizona S Pat Pidgeon vs. Arizona D Derek Fox at Miami (Fla.) D Brandon Short at lowa D LaVar Arrington at Purdue D Courtney Brown at Illinois  2000 DBruce Branch vs. USC	0 Daryll Clark at Michigan State D NaVorro Bowman at Michigan State 2010 FRob Bolden vs. Youngstown State S Collin Wagner vs. Temple S Collin Wagner vs. Michigan D Michael Mauti vs. Northwestern S Andrew Dailey vs. Indiana 2011 SChaz Powell vs. Indiana State	2009-10. Brett Brackett, Nate Stupar, Stefen Wisniewski, c  2010-11. Pete Massaro, Nate Stupar,  2011-12. Pete Massaro, Nate Stupar,
Zach Zwinak, rb  2013. Adrian Amos, cb Glenn Carson, lb Sam Ficken, k Christian Hackenberg, qb Ty Howle, c Jesse James, te	1999 OChafie Fields vs. Arizona D. LaVar Arrington vs. Arizona S. Pat Pidgeon vs. Arizona D. Derek Fox at Miami (Fla.) D. Brandon Short at Iowa D. LaVar Arrington at Purdue D. Courtney Brown at Illinois  2000 DBruce Branch vs. USC D. James Boyd vs. Louisiana Tech	0 Daryll Clark at Michigan State D NaVorro Bowman at Michigan State 2010 FRob Bolden vs. Youngstown State S Collin Wagner vs. Temple S Collin Wagner vs. Michigan D Michael Mauti vs. Northwestern S Andrew Dailey vs. Indiana 2011 SChaz Powell vs. Indiana State O Matt McGloin vs. Eastern Michigan	2009-10. Brett Brackett, Nate Stupar, Stefen Wisniewski, c  2010-11. Pete Massaro, Nate Stupar,  2011-12. Pete Massaro, Nate Stupar, Brad Bars, c
Zach Zwinak, rb  2013. Adrian Amos, cb Glenn Carson, lb Sam Ficken, k Christian Hackenberg, qb Ty Howle, c Jesse James, te Jordan Lucas, cb C.J. Olaniyan, de	1999 OChafie Fields vs. Arizona D LaVar Arrington vs. Arizona S Pat Pidgeon vs. Arizona D Derek Fox at Miami (Fla.) D Brandon Short at lowa D LaVar Arrington at Purdue D Courtney Brown at Illinois  2000 DBruce Branch vs. USC	0 Daryll Clark at Michigan State D NaVorro Bowman at Michigan State 2010 FRob Bolden vs. Youngstown State S Collin Wagner vs. Michigan D Michael Mauti vs. Northwestern S Andrew Dailey vs. Indiana 2011 SChaz Powell vs. Indiana State O Matt McGloin vs. Eastern Michigan S Anthony Fera at Indiana	2009-10. Brett Brackett, Nate Stupar, Stefen Wisniewski, c  2010-11. Pete Massaro, Nate Stupar,  2011-12. Pete Massaro, Nate Stupar,
Zach Zwinak, rb  2013. Adrian Amos, cb Glenn Carson, lb Sam Ficken, k Christian Hackenberg, qb Ty Howle, c Jesse James, te Jordan Lucas, cb C.J. Olaniyan, de Donovan Smith, t	1999 OChafie Fields vs. Arizona D. LaVar Arrington vs. Arizona S. Pat Pidgeon vs. Arizona D. Derek Fox at Miami (Fla.) D. Brandon Short at Iowa D. LaVar Arrington at Purdue D. Courtney Brown at Illinois 2000 DBruce Branch vs. USC D. James Boyd vs. Louisiana Tech S. Ryan Primanti at Indiana	0 Daryll Clark at Michigan State D NaVorro Bowman at Michigan State 2010 FRob Bolden vs. Youngstown State S Collin Wagner vs. Temple S Collin Wagner vs. Michigan D Michael Mauti vs. Northwestern S Andrew Dailey vs. Indiana 2011 SChaz Powell vs. Indiana State O Matt McGloin vs. Eastern Michigan S Anthony Fera at Indiana S Anthony Fera vs. Purdue	2009-10. Brett Brackett, Nate Stupar, Stefen Wisniewski, c  2010-11. Pete Massaro, Nate Stupar,  2011-12. Pete Massaro, Nate Stupar, Brad Bars, c
Zach Zwinak, rb  2013. Adrian Amos, cb Glenn Carson, lb Sam Ficken, k Christian Hackenberg, qb Ty Howle, c Jesse James, te Jordan Lucas, cb C.J. Olaniyan, de	1999 OChafie Fields vs. Arizona D. LaVar Arrington vs. Arizona S. Pat Pidgeon vs. Arizona D. Derek Fox at Miami (Fla.) D. Brandon Short at Iowa D. LaVar Arrington at Purdue D. Courtney Brown at Illinois 2000 DBruce Branch vs. USC D. James Boyd vs. Louisiana Tech S. Ryan Primanti at Indiana 2001 OZack Mills vs. Ohio State	0 Daryll Clark at Michigan State D NaVorro Bowman at Michigan State 2010 FRob Bolden vs. Youngstown State S Collin Wagner vs. Michigan D Michael Mauti vs. Northwestern S Andrew Dailey vs. Indiana 2011 SChaz Powell vs. Indiana State O Matt McGloin vs. Eastern Michigan S Anthony Fera at Indiana	2009-10. Brett Brackett, Nate Stupar, Stefen Wisniewski, c  2010-11. Pete Massaro, Nate Stupar,  2011-12. Pete Massaro, Nate Stupar, 2012-13. Brad Bars, Mike Farrell Mike Hull,
Zach Zwinak, rb  2013. Adrian Amos, cb Glenn Carson, lb Sam Ficken, k Christian Hackenberg, qb Ty Howle, c Jesse James, te Jordan Lucas, cb C.J. Olaniyan, de Donovan Smith, t	1999 OChafie Fields vs. Arizona D. LaVar Arrington vs. Arizona S. Pat Pidgeon vs. Arizona D. Derek Fox at Miami (Fla.) D. Brandon Short at Iowa D. LaVar Arrington at Purdue D. Courtney Brown at Illinois 2000 DBruce Branch vs. USC D. James Boyd vs. Louisiana Tech S. Ryan Primanti at Indiana 2001 OZack Mills vs. Ohio State S. Robbie Gould vs. Ohio State	0 Daryll Clark at Michigan State D NaVorro Bowman at Michigan State 2010 FRob Bolden vs. Youngstown State S Collin Wagner vs. Temple S Collin Wagner vs. Michigan D Michael Mauti vs. Northwestern S Andrew Dailey vs. Indiana 2011 SChaz Powell vs. Indiana State O Matt McGloin vs. Eastern Michigan S Anthony Fera at Indiana S Anthony Fera vs. Purdue D Gerald Hodges at Northwestern	2009-10. Brett Brackett, Nate Stupar, Stefen Wisniewski, c  2010-11. Pete Massaro, Nate Stupar,  2011-12. Pete Massaro, Nate Stupar,  2012-13. Brad Bars, Mike Farrell
Zach Zwinak, rb  2013. Adrian Amos, cb Glenn Carson, lb Sam Ficken, k Christian Hackenberg, qb Ty Howle, c Jesse James, te Jordan Lucas, cb C.J. Olaniyan, de Donovan Smith, t  2014. Adrian Amos, s Deion Barnes, de	1999 OChafie Fields vs. Arizona D. LaVar Arrington vs. Arizona S. Pat Pidgeon vs. Arizona D. Derek Fox at Miami (Fla.) D. Brandon Short at Iowa D. LaVar Arrington at Purdue D. Courtney Brown at Illinois 2000 DBruce Branch vs. USC D. James Boyd vs. Louisiana Tech S. Ryan Primanti at Indiana 2001 OZack Mills vs. Ohio State	0 Daryll Clark at Michigan State D NaVorro Bowman at Michigan State 2010 FRob Bolden vs. Youngstown State S Collin Wagner vs. Temple S Collin Wagner vs. Michigan D Michael Mauti vs. Northwestern S Andrew Dailey vs. Indiana 2011 SChaz Powell vs. Indiana State O Matt McGloin vs. Eastern Michigan S Anthony Fera at Indiana S Anthony Fera vs. Purdue D Gerald Hodges at Northwestern D Gerald Hodges vs. Illinois	2009-10. Brett Brackett, Nate Stupar, Stefen Wisniewski, c  2010-11. Pete Massaro, Nate Stupar,  2011-12. Pete Massaro, Nate Stupar, 2012-13. Brad Bars, Mike Farrell Mike Hull,
Zach Zwinak, rb  2013. Adrian Amos, cb Glenn Carson, lb Sam Ficken, k Christian Hackenberg, qb Ty Howle, c Jesse James, te Jordan Lucas, cb C.J. Olaniyan, de Donovan Smith, t  2014. Adrian Amos, s Deion Barnes, de Jesse James, te	1999 OChafie Fields vs. Arizona DChafie Fields vs. Arizona SPat Pidgeon vs. Arizona DDerek Fox at Miami (Fla.) DBrandon Short at lowa DLaVar Arrington at Purdue DCourtney Brown at Illinois 2000 DBruce Branch vs. USC Bruce Branch at Illinois	0 Daryll Clark at Michigan State D NaVorro Bowman at Michigan State 2010 FRob Bolden vs. Youngstown State S Collin Wagner vs. Temple S Collin Wagner vs. Michigan D Michael Mauti vs. Northwestern S Andrew Dailey vs. Indiana 2011 SChaz Powell vs. Indiana State O Matt McGloin vs. Eastern Michigan S Anthony Fera at Indiana S Anthony Fera vs. Purdue D Gerald Hodges at Northwestern	2009-10. Brett Brackett, Nate Stupar, Stefen Wisniewski, c  2010-11. Pete Massaro, Nate Stupar, 2011-12. Pete Massaro, Nate Stupar, 2012-13. Brad Bars, Mike Farrell Mike Hull, John Urschel,
Zach Zwinak, rb  2013. Adrian Amos, cb Glenn Carson, lb Sam Ficken, k Christian Hackenberg, qb Ty Howle, c Jesse James, te Jordan Lucas, cb C.J. Olaniyan, de Donovan Smith, t  2014. Adrian Amos, s Deion Barnes, de Jesse James, te Austin Johnson, dt	1999 OChafie Fields vs. Arizona D. LaVar Arrington vs. Arizona S. Pat Pidgeon vs. Arizona D. Derek Fox at Miami (Fla.) D. Brandon Short at Iowa D. LaVar Arrington at Purdue D. Courtney Brown at Illinois 2000 DBruce Branch vs. USC D. James Boyd vs. Louisiana Tech S. Ryan Primanti at Indiana 2001 OZack Mills vs. Ohio State S. Robbie Gould vs. Ohio State	0 Daryll Clark at Michigan State D NaVorro Bowman at Michigan State 2010 FRob Bolden vs. Youngstown State S Collin Wagner vs. Temple S Collin Wagner vs. Michigan D Michael Mauti vs. Northwestern S Andrew Dailey vs. Indiana 2011 SChaz Powell vs. Indiana State O Matt McGloin vs. Eastern Michigan S Anthony Fera at Indiana S Anthony Fera vs. Purdue D Gerald Hodges at Northwestern D Gerald Hodges vs. Illinois	2009-10. Brett Brackett, Nate Stupar, Stefen Wisniewski, c  2010-11. Pete Massaro, Nate Stupar, 2011-12. Pete Massaro, Nate Stupar, 2012-13. Brad Bars, Mike Farrell Mike Hull, John Urschel,
Zach Zwinak, rb  2013. Adrian Amos, cb Glenn Carson, lb Sam Ficken, k Christian Hackenberg, qb Ty Howle, c Jesse James, te Jordan Lucas, cb C.J. Olaniyan, de Donovan Smith, t  2014. Adrian Amos, s Deion Barnes, de Jesse James, te	1999 OChafie Fields vs. Arizona DChafie Fields vs. Arizona SPat Pidgeon vs. Arizona DDerek Fox at Miami (Fla.) DBrandon Short at lowa DLaVar Arrington at Purdue DCourtney Brown at Illinois 2000 DBruce Branch vs. USC Bruce Branch at Illinois	0 Daryll Clark at Michigan State D NaVorro Bowman at Michigan State 2010 FRob Bolden vs. Youngstown State S Collin Wagner vs. Temple S Collin Wagner vs. Michigan D Michael Mauti vs. Northwestern S Andrew Dailey vs. Indiana 2011 SChaz Powell vs. Indiana State O Matt McGloin vs. Eastern Michigan S Anthony Fera at Indiana S Anthony Fera vs. Purdue D Gerald Hodges at Northwestern D Gerald Hodges vs. Illinois	2009-10. Brett Brackett, Nate Stupar, Stefen Wisniewski, c  2010-11. Pete Massaro, Nate Stupar, 2011-12. Pete Massaro, Nate Stupar, 2012-13. Brad Bars, Mike Farrell Mike Hull, John Urschel,
Zach Zwinak, rb  2013. Adrian Amos, cb Glenn Carson, lb Sam Ficken, k Christian Hackenberg, qb Ty Howle, c Jesse James, te Jordan Lucas, cb C.J. Olaniyan, de Donovan Smith, t  2014. Adrian Amos, s Deion Barnes, de Jesse James, te Austin Johnson, dt	1999 OChafie Fields vs. Arizona DChafie Fields vs. Arizona SPat Pidgeon vs. Arizona DDerek Fox at Miami (Fla.) DBrandon Short at lowa DLaVar Arrington at Purdue DCourtney Brown at Illinois 2000 DBruce Branch vs. USC Bruce Branch at Illinois	0 Daryll Clark at Michigan State D NaVorro Bowman at Michigan State 2010 FRob Bolden vs. Youngstown State S Collin Wagner vs. Temple S Collin Wagner vs. Michigan D Michael Mauti vs. Northwestern S Andrew Dailey vs. Indiana 2011 SChaz Powell vs. Indiana State O Matt McGloin vs. Eastern Michigan S Anthony Fera at Indiana S Anthony Fera vs. Purdue D Gerald Hodges at Northwestern D Gerald Hodges vs. Illinois	2009-10. Brett Brackett, Nate Stupar, Stefen Wisniewski, c 2010-11. Pete Massaro, Nate Stupar, 2011-12. Pete Massaro, Nate Stupar, 2012-13. Brad Bars, Mike Farrell Mike Hull, John Urschel, 2013-14. Kyle Baublitz, Matt Lehman, 2014-15. Chris Gulla,
Zach Zwinak, rb  2013. Adrian Amos, cb Glenn Carson, lb Sam Ficken, k Christian Hackenberg, qb Ty Howle, c Jesse James, te Jordan Lucas, cb C.J. Olaniyan, de Donovan Smith, t  2014. Adrian Amos, s Deion Barnes, de Jesse James, te Austin Johnson, dt Jordan Lucas, cb Angelo Manigro, c	1999 OChafie Fields vs. Arizona DChafie Fields vs. Arizona SPat Pidgeon vs. Arizona DDerek Fox at Miami (Fla.) DBrandon Short at lowa DLaVar Arrington at Purdue DCourtney Brown at Illinois 2000 DBruce Branch vs. USC Bruce Branch at Illinois	0 Daryll Clark at Michigan State D NaVorro Bowman at Michigan State 2010 FRob Bolden vs. Youngstown State S Collin Wagner vs. Temple S Collin Wagner vs. Michigan D Michael Mauti vs. Northwestern S Andrew Dailey vs. Indiana 2011 SChaz Powell vs. Indiana State O Matt McGloin vs. Eastern Michigan S Anthony Fera at Indiana S Anthony Fera vs. Purdue D Gerald Hodges at Northwestern D Gerald Hodges vs. Illinois	2009-10. Brett Brackett, Nate Stupar, Stefen Wisniewski, c 2010-11. Pete Massaro, Nate Stupar, 2011-12. Pete Massaro, Nate Stupar, 2012-13. Brad Bars, Mike Farrell Mike Hull, John Urschel 2013-14. Kyle Baublitz, Matt Lehman,
Zach Zwinak, rb  2013. Adrian Amos, cb Glenn Carson, lb Sam Ficken, k Christian Hackenberg, qb Ty Howle, c Jesse James, te Jordan Lucas, cb C.J. Olaniyan, de Donovan Smith, t  2014. Adrian Amos, s Deion Barnes, de Jesse James, te Austin Johnson, dt Jordan Lucas, cb	1999 OChafie Fields vs. Arizona DChafie Fields vs. Arizona SPat Pidgeon vs. Arizona DDerek Fox at Miami (Fla.) DBrandon Short at lowa DLaVar Arrington at Purdue DCourtney Brown at Illinois 2000 DBruce Branch vs. USC Bruce Branch at Illinois	0 Daryll Clark at Michigan State D NaVorro Bowman at Michigan State 2010 FRob Bolden vs. Youngstown State S Collin Wagner vs. Temple S Collin Wagner vs. Michigan D Michael Mauti vs. Northwestern S Andrew Dailey vs. Indiana 2011 SChaz Powell vs. Indiana State O Matt McGloin vs. Eastern Michigan S Anthony Fera at Indiana S Anthony Fera vs. Purdue D Gerald Hodges at Northwestern D Gerald Hodges vs. Illinois	2009-10. Brett Brackett, Nate Stupar, Stefen Wisniewski, c 2010-11. Pete Massaro, Nate Stupar, 2011-12. Pete Massaro, Nate Stupar, 2012-13. Brad Bars, Mike Farrell Mike Hull, John Urschel, 2013-14. Kyle Baublitz, Matt Lehman, 2014-15. Chris Gulla,
Zach Zwinak, rb  2013. Adrian Amos, cb Glenn Carson, lb Sam Ficken, k Christian Hackenberg, qb Ty Howle, c Jesse James, te Jordan Lucas, cb C.J. Olaniyan, de Donovan Smith, t  2014. Adrian Amos, s Deion Barnes, de Jesse James, te Austin Johnson, dt Jordan Lucas, cb Angelo Manigro, c	1999 OChafie Fields vs. Arizona DChafie Fields vs. Arizona SPat Pidgeon vs. Arizona DDerek Fox at Miami (Fla.) DBrandon Short at lowa DLaVar Arrington at Purdue DCourtney Brown at Illinois 2000 DBruce Branch vs. USC Bruce Branch at Illinois	0 Daryll Clark at Michigan State D NaVorro Bowman at Michigan State 2010 FRob Bolden vs. Youngstown State S Collin Wagner vs. Temple S Collin Wagner vs. Michigan D Michael Mauti vs. Northwestern S Andrew Dailey vs. Indiana 2011 SChaz Powell vs. Indiana State O Matt McGloin vs. Eastern Michigan S Anthony Fera at Indiana S Anthony Fera vs. Purdue D Gerald Hodges at Northwestern D Gerald Hodges vs. Illinois	2009-10. Brett Brackett, Nate Stupar, Stefen Wisniewski, c 2010-11. Pete Massaro, Nate Stupar, 2011-12. Pete Massaro, Nate Stupar, 2012-13. Brad Bars, Mike Farrell Mike Hull, John Urschel, 2013-14. Kyle Baublitz, Matt Lehman, 2014-15. Chris Gulla Tyler Yazujian, 2015-16. Jordan Dudas,
Zach Zwinak, rb  2013. Adrian Amos, cb Glenn Carson, lb Sam Ficken, k Christian Hackenberg, qb Ty Howle, c Jesse James, te Jordan Lucas, cb C.J. Olaniyan, de Donovan Smith, t  2014. Adrian Amos, s Deion Barnes, de Jesse James, te Austin Johnson, dt Jordan Lucas, cb Angelo Manigro, c	1999 OChafie Fields vs. Arizona DChafie Fields vs. Arizona SPat Pidgeon vs. Arizona DDerek Fox at Miami (Fla.) DBrandon Short at lowa DLaVar Arrington at Purdue DCourtney Brown at Illinois 2000 DBruce Branch vs. USC Bruce Branch at Illinois	0 Daryll Clark at Michigan State D NaVorro Bowman at Michigan State 2010 FRob Bolden vs. Youngstown State S Collin Wagner vs. Temple S Collin Wagner vs. Michigan D Michael Mauti vs. Northwestern S Andrew Dailey vs. Indiana 2011 SChaz Powell vs. Indiana State O Matt McGloin vs. Eastern Michigan S Anthony Fera at Indiana S Anthony Fera vs. Purdue D Gerald Hodges at Northwestern D Gerald Hodges vs. Illinois	2009-10. Brett Brackett, Nate Stupar, Stefen Wisniewski, c 2010-11. Pete Massaro, Nate Stupar, 2011-12. Pete Massaro, Nate Stupar, 2012-13. Brad Bars, Mike Farrell Mike Hull, John Urschel, 2013-14. Kyle Baublitz, Matt Lehman, 2014-15. Chris Gulla, Tyler Yazujian, 2015-16. Jordan Dudas, Ben Kline,
Zach Zwinak, rb  2013. Adrian Amos, cb Glenn Carson, lb Sam Ficken, k Christian Hackenberg, qb Ty Howle, c Jesse James, te Jordan Lucas, cb C.J. Olaniyan, de Donovan Smith, t  2014. Adrian Amos, s Deion Barnes, de Jesse James, te Austin Johnson, dt Jordan Lucas, cb Angelo Manigro, c	1999 OChafie Fields vs. Arizona DChafie Fields vs. Arizona SPat Pidgeon vs. Arizona DDerek Fox at Miami (Fla.) DBrandon Short at lowa DLaVar Arrington at Purdue DCourtney Brown at Illinois 2000 DBruce Branch vs. USC Bruce Branch at Illinois	0 Daryll Clark at Michigan State D NaVorro Bowman at Michigan State 2010 FRob Bolden vs. Youngstown State S Collin Wagner vs. Temple S Collin Wagner vs. Michigan D Michael Mauti vs. Northwestern S Andrew Dailey vs. Indiana 2011 SChaz Powell vs. Indiana State O Matt McGloin vs. Eastern Michigan S Anthony Fera at Indiana S Anthony Fera vs. Purdue D Gerald Hodges at Northwestern D Gerald Hodges vs. Illinois	2009-10. Brett Brackett, Nate Stupar, Stefen Wisniewski, c 2010-11. Pete Massaro, Nate Stupar, 2011-12. Pete Massaro, Nate Stupar, 2012-13. Brad Bars, Mike Farrell Mike Hull, John Urschel, 2013-14. Kyle Baublitz, Matt Lehman, 2014-15. Chris Gulla Tyler Yazujian, 2015-16. Jordan Dudas,
Zach Zwinak, rb  2013. Adrian Amos, cb Glenn Carson, lb Sam Ficken, k Christian Hackenberg, qb Ty Howle, c Jesse James, te Jordan Lucas, cb C.J. Olaniyan, de Donovan Smith, t  2014. Adrian Amos, s Deion Barnes, de Jesse James, te Austin Johnson, dt Jordan Lucas, cb Angelo Manigro, c	1999 OChafie Fields vs. Arizona DChafie Fields vs. Arizona SPat Pidgeon vs. Arizona DDerek Fox at Miami (Fla.) DBrandon Short at lowa DLaVar Arrington at Purdue DCourtney Brown at Illinois 2000 DBruce Branch vs. USC Bruce Branch at Illinois	0 Daryll Clark at Michigan State D NaVorro Bowman at Michigan State 2010 FRob Bolden vs. Youngstown State S Collin Wagner vs. Temple S Collin Wagner vs. Michigan D Michael Mauti vs. Northwestern S Andrew Dailey vs. Indiana 2011 SChaz Powell vs. Indiana State O Matt McGloin vs. Eastern Michigan S Anthony Fera at Indiana S Anthony Fera vs. Purdue D Gerald Hodges at Northwestern D Gerald Hodges vs. Illinois	2009-10. Brett Brackett, Nate Stupar, Stefen Wisniewski, c 2010-11. Pete Massaro, Nate Stupar, 2011-12. Pete Massaro, Nate Stupar, 2012-13. Brad Bars, Mike Farrell Mike Hull, John Urschel, 2013-14. Kyle Baublitz, Matt Lehman, 2014-15. Chris Gulla Tyler Yazujian, 2015-16. Jordan Dudas, Ben Kline, Tyler Yazujian,
Zach Zwinak, rb  2013. Adrian Amos, cb Glenn Carson, lb Sam Ficken, k Christian Hackenberg, qb Ty Howle, c Jesse James, te Jordan Lucas, cb C.J. Olaniyan, de Donovan Smith, t  2014. Adrian Amos, s Deion Barnes, de Jesse James, te Austin Johnson, dt Jordan Lucas, cb Angelo Manigro, c	1999 OChafie Fields vs. Arizona DChafie Fields vs. Arizona SPat Pidgeon vs. Arizona DDerek Fox at Miami (Fla.) DBrandon Short at lowa DLaVar Arrington at Purdue DCourtney Brown at Illinois 2000 DBruce Branch vs. USC Bruce Branch at Illinois	0 Daryll Clark at Michigan State D NaVorro Bowman at Michigan State 2010 FRob Bolden vs. Youngstown State S Collin Wagner vs. Temple S Collin Wagner vs. Michigan D Michael Mauti vs. Northwestern S Andrew Dailey vs. Indiana 2011 SChaz Powell vs. Indiana State O Matt McGloin vs. Eastern Michigan S Anthony Fera at Indiana S Anthony Fera vs. Purdue D Gerald Hodges at Northwestern D Gerald Hodges vs. Illinois	2009-10. Brett Brackett, Nate Stupar, Stefen Wisniewski, C 2010-11. Pete Massaro, Nate Stupar, 2011-12. Pete Massaro, Nate Stupar, 2012-13. Brad Bars, Mike Farrell Mike Hull, John Urschel, 2013-14. Kyle Baublitz, Matt Lehman, 2014-15. Chris Gulla, Tyler Yazujian, 2015-16. Jordan Dudas, Ben Kline,

Tyler Yazujian, sn

# HONOREES

1993Eric Clair, nt Craig Fayak, I	-
Craig Fayak, I	
Carl Gray, fb	
Jeff Hartings, g	
Clint Holes, db	
Rob Holmberg, It	
Pete Marczyk, g	
Tony Pittman, cb	
Wally Richardson, qt	)
1994 Aaron Collins, Ib	)
Carl Gray, fb	)
Bucky Greeley, o	-
Jeff Hartings, g	J
Pete Marczyk, g	J
Tony Pittman, cb	)
Wally Richardson, qt	)
1995Mike Carroll, Ib	)
Jeff Davis, s	
Carl Gray, fl	
Jeff Hartings, g	
Pete Marczyk,	
Wally Richardson, qb	
Bob Stephenson, to	
1996Mike Carroll, Ib	
Aaron Collins, It	
David Fleischhauer, d	
Pete Marczyk, g	
Jeff Nixon, fl	
Brandon Parmer, sr	
Wally Richardson, gb	
Rich Stankewicz,	
Bob Stephenson, to	
•	
1997Courtney Brown, de	
Brian Brozeski, w Aaron Collins, Ib	
Jason Collins, s	
Wes Dahlem, w	
Joe Dawkins, rb	
Travis Forney, F	
Aaron Gatten, It	
Anthony King, ch	
Justin Kurpeikis, de	
Phil Ostrowski, g	
Brandon Parmer, sr	
Matt Rhule, It	
Rich Stankewicz, o	
Bob Stephenson, te/fb	
•	
1998Brian Brozeski, w	
1998 Brian Brozeski, wi Mike Buzin, te	•
1998 Brian Brozeski, wi Mike Buzin, te Jordan Caruso, i	t
1998Brian Brozeski, w Mike Buzin, te Jordan Caruso, 1 Joe Dawkins, cb	)
1998Brian Brozeski, w Mike Buzin, te Jordan Caruso, t Joe Dawkins, ct Travis Forney, k	t
1998Brian Brozeski, wi Mike Buzin, te Jordan Caruso, i Joe Dawkins, ct Travis Forney, k Aaron Gatten, lt	t (
1998Brian Brozeski, wi Mike Buzin, te Jordan Caruso, i Joe Dawkins, ct Travis Forney, k Aaron Gatten, It Joe Hartings, g	t (
1998Brian Brozeski, wi Mike Buzin, te Jordan Caruso, t Joe Dawkins, ct Travis Forney, k Aaron Gatten, lt Joe Hartings, ç Anthony King, ct	
1998Brian Brozeski, wi Mike Buzin, te Jordan Caruso, t Joe Dawkins, ct Travis Forney, k Aaron Gatten, lt Joe Hartings, c Anthony King, ct Chad Kroell, qt	
1998Brian Brozeski, wi Mike Buzin, te Jordan Caruso, i Joe Dawkins, ct Travis Forney, k Aaron Gatten, Ik Joe Hartings, g Anthony King, ct Chad Kroell, qk Justin Kurpeikis, de	
1998Brian Brozeski, wi Mike Buzin, te Jordan Caruso, i Joe Dawkins, ct Travis Forney, l Aaron Gatten, lt Joe Hartings, c Anthony King, ct Chad Kroell, qt Justin Kurpeikis, de David McHenry, qt	
1998Brian Brozeski, wi Mike Buzin, te Jordan Caruso, i Joe Dawkins, ct Travis Forney, k Aaron Gatten, lt Joe Hartings, g Anthony King, ct Chad Kroell, qk Justin Kurpeikis, de David McHenry, qt Brandon Parmer, sr	
1998Brian Brozeski, wi Mike Buzin, te Jordan Caruso, i Joe Dawkins, ct Travis Forney, k Aaron Gatten, It Joe Hartings, g Anthony King, ct Chad Kroell, qk Justin Kurpeikis, de David McHenry, qt Brandon Parmer, sr Greg Ransom, g	
1998Brian Brozeski, wi Mike Buzin, te Jordan Caruso, i Joe Dawkins, ct Travis Forney, k Aaron Gatten, lt Joe Hartings, g Anthony King, ct Chad Kroell, qk Justin Kurpeikis, de David McHenry, qt Brandon Parmer, sr	

1999 Anthony Adams, dt
Brian Brozeski, wr
Jordan Caruso, t
Eric Cole, c/q
Shamar Finney, Ib
David Fleischhauer, dt
Travis Forney, k
Aaron Gatten, Ib
Michael Haynes, de
Anthony King, cb
Chad Kroell, gb
Jon Sandusky, s
Matt Schmitt, t
Rich Stankewicz, c
Andrew Stewart, wr
Gabe Tincher, g
2000 Mick Placear fb
2000 Mick Blosser, fb
Brian Brozeski, wr Gino Capone, Ib
Jordan Caruso, g
Steve Delich, wr
Aaron Gatten, Ib
Joe Hartings, g
Joe Iorio, c
Russ Manney, s
Rod Perry, wr
Matt Schmitt, c
Brandon Steele, Ib
Ricky Upton, rb
Casey Williams, te
,
2001Mick Blosser, fb
Gino Capone, Ib
David Costlow, c Aric Glass, wr
Chris Glass, wr
Joe Hartings, g
Tom Humphrey, cb
Joe lorio, c
Paul Jefferson, fb
Mike Lukac, te
Zack Mills, qb
Andy Ryland, Ib
Matt Schmitt, t
Casey Williams, te
Tom Williams, Ib
2002Gino Capone, lb
David Costlow, c
Paul Cronin, s
Chris Ganter, qb
Andrew Guman, s
Joe Iorio, c
Paul Jefferson, fb
Mike Lukac, te
Jon Nabavi, q
Jesse Neumyer, s
Terrence Phillips, wr
Michael Robinson, qb
Andy Ryland, Ib
Matt Schmitt, t
Scott Shirley, wr
Gio Vendemia, cb
Casey Williams, te
I

<b>BIG TEN</b>	ŀ
2003Gino Capone, Il	
David Costlow,	
Paul Cronin, : Chris Ganter, ql	
Andrew Guman,	
Mike Lukac, to	
Michael Pawlikowski, to	
Michael Robinson, ql Andy Ryland, II	
Adam Senk, fl	
Scott Shirley, w	
Gio Vendemia, cl Casey Williams, to	
2004 Mike Baird, w	
Chris Ganter, ql	
Jason Ganter, : Andrew Guman, :	
Paul Jefferson, fl	
Andy Kubic, II	
Nick Marmo, g	
Nolan McCready, : Zack Mills, ql	
Brendan Perretta, w	
Paul Posluszny, II	
Michael Robinson, ql	
Adam Senk, fl	
Tim Shaw, Il Gio Vendemia, cl	
Brent Wise, cl	
J.R. Zwierzynski, II	)
2005 Gerald Cadogan,	t
Joe Cianciolo, Il	
Dan Corrado, ql	
Josh Gaines, de Jason Ganter, :	
Andrew Kubic, II	
Nolan McCready,	
Mike Pawlikowski, de	
Paul Posluszny, II Curt Reese,	
Michael Robinson, ql	
John Royse, cl	)
Tyrell Sales, II	
Adam Senk, fl Tim Shaw, Il	
Pat Weber,	
Brent Wise, ch	
J.R. Zwierzynski, II	)
2006 Gerald Cadogan,	t
Joe Cianciolo, Il	
Paul Cianciolo, ql	
Jason Ganter, : Josh Hull, II	
Kevin Kelly, I	
Justin King, cl	)
Andy Kubic, II	
Lee Kuzemchak, Sean Lee, II	
Nolan McCready,	
Jordan Norwood, w	
Paul Posluszny, II	
Mark Rubin, w	
Tyrell Sales, II Tim Shaw, de	
Kevin Suhey, ql	
Patrick Weber,	

OHOHELO	
2007 Jeremy Boone, p	l
Brett Brackett, wr	
Gerald Cadogan, g	
Jason Ganter, s	
Joe Hughes, pk	
Josh Hull, Ib	
Kevin Kelly, k	
Justin King, cb	
Dennis Landolt, t	
Dan Lawlor, fb	
Sean Lee, Ib	
Jordan Lyons, te Chris Mauriello, sn/lb	
Ross Muir, g	
Jordan Norwood, wr	
Mark Rubin, wr	
Kevin Suhey, qb	
Joe Toriello, t	
Patrick Weber, c	
2008Jesse Alfreno, cb	
Drew Astorino, s	
Jeremy Boone, p	
Brett Brackett, wr	
Gerald Cadogan, g	
Paul Cianciolo, qb	
Chris Colasanti, Ib	
Pat Devlin, qb	
Josh Hull, Ib	
Kevin Kelly, k	
Dan Lawlor, fb	
Greg Miskinis, te	
Jordan Norwood, wr Andrew Pitz, sn	
Mark Rubin, wr	
Nate Stupar, Ib	
Stefen Wisniewski, g	
2009Jesse Alfreno, cb	
Quinn Barham, g	
Brandon Beachum, rb	
Jeremy Boone, p Brett Brackett, wr	
Chris Colasanti, Ib	
Josh Hull, Ib	
Kevion Latham, de	
Sean Lee, Ib	
Shelton McCullough, cb	
Andrew Pitz, sn	
Mickey Shuler, te	
Matt Stankiewitch, g	
Nate Stupar, Ib	
Stefen Wisniewski, c	
2010 Brett Brackett, wr	
Chris Colasanti, Ib	
Andrew Dailey, s	
Emery Etter, sn	
Mike Farrell, t	
Garry Gilliam, te	
Ty Howle, sn	
Kyle Johnson, s	
Kevion Latham, de	
Pete Massaro, de	
Shelton McCullough, cb	
Stephen Obeng-Agyapong, s	
David Soldner, k	
Nate Stupar, Ib	
Joe Suhey, rb	
John Urschel, g	
Jamie Van Fleet, Ib	ĺ

Mike Wallace, cb

Stefen Wisniewski, g

2011Drew Astorino, s
Quinn Barham, t
Brad Bars, de
Brandon Beachum, rb
Glenn Carson, Ib
Mike Farrell, t
Ty Howle, c
Mike Hull, Ib
Brian Irvin, te
Evan Lewis, k
J.D. Mason, te
Chima Okoli, t
Ken Pollock, Ib
Jon Rohrbaugh, sn
Ryan Scherer, wr
Matt Stankiewitch, c
Nate Stupar, Ib
Joe Suhey, rb
John Urschel, g
Jamie Van Fleet, Ib
2012Brad Bars, de
Kyle Baublitz, dt
Glenn Carson, Ib
Kyle Carter, te
Cody Castor, de
Jesse Della Valle, s
Miles Dieffenbach, g
Emery Etter, sn
Mike Farrell, t
Sam Ficken, k
Garry Gilliam, te
Ty Howle, c/g
Mike Hull, lb
Brian Irvin, te
Ryan Keiser, s
Alex Kenney, wr
Ben Kline, Ib
Christian Kuntz, wr
Matt Lehman, te
Evan Lewis, wr
Angelo Mangiro, g/c
Pete Massaro, de
Shane McGregor, qb
Matt Stankiewitch, c
Deron Thompson, rb
John Urschel, g
Jamie Van Fleet, Ib
Garrett Venuto, qb
2013Brad Bars, de
Kyle Baublitz, dt
Glenn Carson, Ib
Kyle Carter, te
Jesse Della Valle, s
Miles Dieffenbach, g
Sam Ficken, k
Brian Gaia, dt
Garry Gilliam, te
Jack Haffner, fb
Albert Hall, te
Ty Howle, c
Mike Hull, Ib
Ryan Keiser, s
Alex Kenney, wr
Ben Kline, Ib
Matt Lehman, te
Geno Lewis, wr
Akeel Lynch, rb
Angelo Mangiro, g

)11Drew Astorino, s	Carl Nassib, de
Quinn Barham, t	Stephen Obeng-Agyapong, s/lb
Brad Bars, de	Deron Thompson, rb
Brandon Beachum, rb	John Urschel, g
Glenn Carson, lb	Nyeem Wartman-White, Ib
Mike Farrell, t	
Ty Howle, c	2014Brad Bars, de
Mike Hull, Ib	Kyle Carter, te
Brian Irvin, te	Parker Cothren, dt
Evan Lewis, k	Jesse Della Valle, s
J.D. Mason, te	Miles Dieffenbach, g
Chima Okoli, t	Jordan Dudas, Ib
Ken Pollock, Ib	Sam Ficken, k
Jon Rohrbaugh, sn	Brian Gaia, g
Ryan Scherer, wr	Chris Gulla, p
Matt Stankiewitch, c	Albert Hall, t
Nate Stupar, Ib	DaeSean Hamilton, wr
Joe Suhey, rb	Mike Hull, Ib
John Urschel, g	Ryan Keiser, s
Jamie Van Fleet, Ib	Angelo Mangiro, c
•	Carl Nassib, de
)12Brad Bars, de	Andrew Nelson, t
Kyle Baublitz, dt	Deron Thompson, rb
Glenn Carson, lb	Von Walker, Ib
Kyle Carter, te	Tyler Yazujian, sn
Cody Castor, de	Matt Zanellato, wr
Jesse Della Valle, s	2015 Mark Allen, rb
Miles Dieffenbach, g	Matt Baney, Ib
Emery Etter, sn	Saeed Blacknall, wr
Mike Farrell, t	Kyle Carter, te/h
Sam Ficken, k	Jordan Dudas, Ib
Garry Gilliam, te	Brian Gaia, g/c
Ty Howle, c/g	Mike Gesicki, te/h
Mike Hull, Ib	Chris Godwin, wr
Brian Irvin, te	Chris Gulla, k/p
Ryan Keiser, s	Jack Haffner, Ib
Alex Kenney, wr	Grant Haley, cb
Ben Kline, Ib	Albert Hall, t
Christian Kuntz, wr	DaeSean Hamilton, wr
Matt Lehman, te	Colin Harrop, s
Evan Lewis, wr	Ben Kline, Ib
Angelo Mangiro, g/c	Geno Lewis, wr
Pete Massaro, de	Angelo Mangiro, c/g
Shane McGregor, qb	Andrew Nelson, t
Matt Stankiewitch, c	Daniel Pasquariello, p
Deron Thompson, rb	Troy Reeder, Ib
John Urschel, g	Dom Salomone, te/h
Jamie Van Fleet, Ib	Tyler Yazujian, sn
Garrett Venuto, qb	, ,
)13Brad Bars, de	2016 Gordon Bentley, wr
Kyle Baublitz, dt	Saeed Blacknall, wr
Glenn Carson, Ib	Manny Bowen, Ib
Kyle Carter, te	Ryan Buchholz, de
Jesse Della Valle, s	Jake Cooper, Ib
Miles Dieffenbach, g	Brian Gaia, c
Sam Ficken, k	Gregg Garrity, wr
Brian Gaia, dt	Mike Gesicki, te
Garry Gilliam, te	Chris Godwin, wr
Jack Haffner, fb	Chris Gulla, p
Albert Hall, te	Grant Haley, cb
Ty Howle, c	DaeSean Hamilton, wr
Mike Hull, Ib	Juwan Johnson, wr
Ryan Keiser, s	Zach Ladonis, Is
Alex Kenney, wr	Trace McSorley, qb
Ben Kline, Ib	Andrew Nelson, g/t
שכוו ולווווכ, וש	Brandon Smith, Ib

Garrett Taylor, cb Tyler Yazujian, Is

# **TEAM AWARDS**

#### **SPRING AWARDS**

#### COACHES SPECIAL TEAMS AWARD

The award is given to the specialist who demonstrated loyalty, interest, attitude & improvement in spring practice.

2014	Sam Fick	en
2015	Joey Juli	us
2016	Tyler Yazujia	an
2017	Kyle Vas	ey

#### JIM O'HORA AWARD

The Jim O'Hora Award is presented to a defensive player for "exemplary conduct, loyalty, interest, attitude improvement" during spring practice. The award honors Penn State assistant head Jim O'Hora



coach Jim O'Hora, a 31-year member of the

coaching staff.	•
1977	Joe Lally
1978	,
1979	Gene Gladvs
1980	Grover Edwards
1981	
1982	
1983	
1984	
1985CI	
1986	Mike Beckish
1987	Quintus McDonald
1988	Andre Collins
1989	Jorge Oquendo
1990	Keith Goganious
1991	
1992	Vin Stewart
1993	Tony Pittman
1994	Chris Mazyck
1995	Shino Prater
1996 Mat	tt Fornadel, Chris Snyder
1997	Mike Buzin
1998	
1999	Askari Adams
2000	Bruce Branch
2001	Michael Haynes
2002	
2003 Ar	
2004	Tim Shaw
2005	
2006	
2007	
2008	
2009	
2010	
2011	
2012	
2013Jor	
2014	
2015	
2016	
2017	Koa Farmer

#### FRANK PATRICK TOTAL COMMITMENT AWARD

The Frank Patrick Total Commitment is presented Award to a junior who consistently displays a total commitment to academics, off-season preparation, in-season commitment and



Frank Patrick

community service. The award honors Frank Patrick, a member of the Penn State coaching staff from 1949-73, who was instrumental in the academic advising of players and held an advisory role with the program after his retirement in

19/3.
1995 Jeff Davis, Carl Gray,
Jeff Hartings, Andre Johnson
1996 Jason Henderson, Wally Richardson
1997 Mike McQueary, Bob Stephenson
1998 Maurice Daniels, Chad Kroell,
Jon Sandusky
1999Courtney Brown, Justin Kurpeikis,
Brandon Steele, Andrew Stewart
2000Joe Hartings, Bob Jones,
Josh Mitchell
2001Shamar Finney, Matt Schmitt
2002Dave Costlow, Damone Jones,
Mike Lukac, Bryan Scott, Scott Shirley
2003Robbie Gould, Zack Mills
2004Adam Senk
2005 Tim Shaw
2006Patrick Weber
2007Ross Muir
2008Jeremy Boone, Josh Hull
2009Brett Brackett
2010Chris Colasanti, Andrew Szczerba
2011Mike Farrell, Ty Howle
2012John Urschel
2013 Miles Dieffenbach, Mike Hull
2014 Deion Barnes
2015 Adam Breneman, Dom Salomone
2016 DaeSean Hamilton, Brandon Smith
2017 Tommy Stevens, Josh McPhearson,
Trace McSorley

#### RED WORRELL AWARD

The Red Worrell Award is presented to an offensive player "for exemplary conduct, loyalty, interest, attitude improvement" and during spring practice.



Red Worrell

freshman fullback Robert T. "Red" Worrell, who was electrocuted at his home in Denbo, Pa., in December 1957.

The Worrell Award was restricted to offensive players with the inception of the Jim O'Hora Award for defensive players in 1977. Both offensive and defensive players were eligible for the Worrell Award from 1958 to 1976.

1958	Andy Stynchula
	Frank Korbini
1960	Bill Popp

1962         Ralph Baker           1963         Tom Urbanik           1964         Chuck Ehinger           1965         Ed Lenda           1966         Jim McCormick           1967         Tom McGrath           1968         Steve Smear           1969         Greg Edmonds           1970         Fran Ganter           1971         Mike Botts, Lydell Mitchell           1972         Larry Ludwig           1973         Greg Murphy           1974         Jeff Bleamer           1975         Dave Stutts           1976         Mickey Shuler           1977         Bob Bassett           1978         Kip Vernaglia           1979         Bill Dugan           1980         John Wojtowicz           1981         Vyto Kab           1982         George Herina           1983         Stan Short           1984         Steve Smith           1985         Rob Smith           1986         Mike Wolf           1987         Tim Freeman, John Greene           1988         Ed Monaghan, Odell Wilson           1989         Rob Luedeke           1990		Joe Galardi
1964		
1965.         Ed Lenda           1966.         Jim McCormick           1967.         Tom McGrath           1968.         Steve Smear           1969.         Greg Edmonds           1970.         Fran Ganter           1971.         Mike Botts, Lydell Mitchell           1972.         Larry Ludwig           1973.         Greg Murphy           1974.         Jeff Bleamer           1975.         Dave Stutts           1976.         Mickey Shuler           1977.         Bob Bassett           1978.         Kip Vernaglia           1979.         Bill Dugan           1980.         John Wojtowicz           1981.         Vyto Kab           1982.         George Herina           1983.         Stan Short           1984.         Steve Smith           1985.         Rob Smith           1986.         Mike Wolf           1987.         Tim Freeman, John Greene           1988.         Ed Monaghan, Odell Wilson           1989.         Rob Luedeke           1990.         Sam Gash           1991.         Todd Rucci           1992.         E.J. Sandusky	1963	Tom Urbanik
1966.         Jim McCormick           1967.         Tom McGrath           1968.         Steve Smear           1969.         Greg Edmonds           1970.         Fran Ganter           1971.         Mike Botts, Lydell Mitchell           1972.         Larry Ludwig           1973.         Greg Murphy           1974.         Jeff Bleamer           1975.         Dave Stutts           1976.         Mickey Shuler           1977.         Bob Bassett           1978.         Kip Vernaglia           1979.         Bill Dugan           1980.         John Wojtowicz           1981.         Vyto Kab           1982.         George Herina           1983.         Stan Short           1984.         Steve Smith           1985.         Rob Smith           1986.         Mike Wolf           1987.         Tim Freeman, John Greene           1988.         Ed Monaghan, Odell Wilson           1989.         Rob Luedeke           1990.         Sam Gash           1991.         Todd Rucci           1992.         E.J. Sandusky           1993.         Kyle Brady	1964	Chuck Ehinger
1966.         Jim McCormick           1967.         Tom McGrath           1968.         Steve Smear           1969.         Greg Edmonds           1970.         Fran Ganter           1971.         Mike Botts, Lydell Mitchell           1972.         Larry Ludwig           1973.         Greg Murphy           1974.         Jeff Bleamer           1975.         Dave Stutts           1976.         Mickey Shuler           1977.         Bob Bassett           1978.         Kip Vernaglia           1979.         Bill Dugan           1980.         John Wojtowicz           1981.         Vyto Kab           1982.         George Herina           1983.         Stan Short           1984.         Steve Smith           1985.         Rob Smith           1986.         Mike Wolf           1987.         Tim Freeman, John Greene           1988.         Ed Monaghan, Odell Wilson           1989.         Rob Luedeke           1990.         Sam Gash           1991.         Todd Rucci           1992.         E.J. Sandusky           1993.         Kyle Brady	1965	Ed Lenda
1967.         Tom McGrath           1968.         Steve Smear           1969.         Greg Edmonds           1970.         Fran Ganter           1971.         Mike Botts, Lydell Mitchell           1972.         Larry Ludwig           1973.         Greg Murphy           1974.         Jeff Bleamer           1975.         Dave Stutts           1976.         Mickey Shuler           1977.         Bob Bassett           1978.         Kip Vernaglia           1979.         Bill Dugan           1980.         John Wojtowicz           1981.         Vyto Kab           1982.         George Herina           1983.         Stan Short           1984.         Steve Smith           1985.         Rob Smith           1986.         Mike Wolf           1987.         Tim Freeman, John Greene           1988.         Ed Monaghan, Odell Wilson           1989.         Rob Luedeke           1990.         Sam Gash           1991.         Todd Rucci           1992.         E.J. Sandusky           1993.         Kyle Brady           1994.         Keith Olsommer	1966	lim McCormick
1968		
1969		
1970		
1971		
1972.         Larry Ludwig           1973.         Greg Murphy           1974.         Jeff Bleamer           1975.         Dave Stutts           1976.         Mickey Shuler           1977.         Bob Bassett           1978.         Kip Vernaglia           1979.         Bill Dugan           1980.         John Wojtowicz           1981.         Vyto Kab           1982.         George Herina           1983.         Stan Short           1984.         Steve Smith           1985.         Rob Smith           1986.         Mike Wolf           1987.         Tim Freeman, John Greene           1988.         Ed Monaghan, Odell Wilson           1989.         Rob Luedeke           1990.         Sam Gash           1991.         Todd Rucci           1992.         E.J. Sandusky           1993.         Kyle Brady           1994.         Keith Olsommer           1995.         Jason Henderson           1996.         Jason Sload           1997.         Ryan Fagan, Floyd Wedderburn           1998.         John Blick           1999.         Garrett Watkins		
1973		
1974		
1975.         Dave Stutts           1976.         Mickey Shuler           1977.         Bob Bassett           1978.         Kip Vernaglia           1979.         Bill Dugan           1980.         John Wojtowicz           1981.         Vyto Kab           1982.         George Herina           1983.         Stan Short           1984.         Steve Smith           1985.         Rob Smith           1986.         Mike Wolf           1987.         Tim Freeman, John Greene           1988.         Ed Monaghan, Odell Wilson           1989.         Rob Luedeke           1990.         Sam Gash           1991.         Todd Rucci           1992.         E.J. Sandusky           1993.         Kyle Brady           1994.         Keith Olsommer           1995.         Jason Sload           1997.         Ryan Fagan, Floyd Wedderburn           1998.         John Blick           1999.         Garrett Watkins           2000.         Tyler Lenda           2001.         Bryant Johnson           2002.         Matt Schmitt           2003.         Dave Costlow	1973	Greg Murphy
1976.         Mickey Shuler           1977.         Bob Bassett           1978.         Kip Vernaglia           1979.         Bill Dugan           1980.         John Wojtowicz           1981.         Vyto Kab           1982.         George Herina           1983.         Stan Short           1984.         Steve Smith           1985.         Rob Smith           1986.         Mike Wolf           1987.         Tim Freeman, John Greene           1988.         Ed Monaghan, Odell Wilson           1989.         Rob Luedeke           1990.         Sam Gash           1991.         Todd Rucci           1992.         E.J. Sandusky           1993.         Kyle Brady           1994.         Keith Olsommer           1995.         Jason Henderson           1996.         Jason Sload           1997.         Ryan Fagan, Floyd Wedderburn           1998.         John Blick           1999.         Garrett Watkins           2000.         Tyler Lenda           2001.         Bryant Johnson           2002.         Matt Schmitt           2003.         Dave Costlow		
1977.         Bob Bassett           1978.         Kip Vernaglia           1979.         Bill Dugan           1980.         John Wojtowicz           1981.         Vyto Kab           1982.         George Herina           1983.         Stan Short           1984.         Steve Smith           1985.         Rob Smith           1986.         Mike Wolf           1987.         Tim Freeman, John Greene           1988.         Ed Monaghan, Odell Wilson           1989.         Rob Luedeke           1990.         Sam Gash           1991.         Todd Rucci           1992.         E.J. Sandusky           1993.         Kyle Brady           1994.         Keith Olsommer           1995.         Jason Henderson           1996.         Jason Sload           1997.         Ryan Fagan, Floyd Wedderburn           1998.         John Blick           1999.         Garrett Watkins           2000.         Tyler Lenda           2001.         Bryant Johnson           2002.         Matt Schmitt           2003.         Dave Costlow           2004.         John Bronson		
1978	1976	Mickey Shuler
1979.         Bill Dugan           1980.         John Wojtowicz           1981.         Vyto Kab           1982.         George Herina           1983.         Stan Short           1984.         Steve Smith           1985.         Rob Smith           1986.         Mike Wolf           1987.         Tim Freeman, John Greene           1988.         Ed Monaghan, Odell Wilson           1989.         Rob Luedeke           1990.         Sam Gash           1991.         Todd Rucci           1992.         E.J. Sandusky           1993.         Kyle Brady           1994.         Keith Olsommer           1995.         Jason Henderson           1996.         Jason Sload           1997.         Ryan Fagan, Floyd Wedderburn           1998.         John Blick           1999.         Garrett Watkins           2000.         Tyler Lenda           2001.         Bryant Johnson           2002.         Matt Schmitt           2003.         Dave Costlow           2004.         John Bronson           2005.         BranDon Snow           2006.         Rodney Kinlaw	1977	Bob Bassett
1979.         Bill Dugan           1980.         John Wojtowicz           1981.         Vyto Kab           1982.         George Herina           1983.         Stan Short           1984.         Steve Smith           1985.         Rob Smith           1986.         Mike Wolf           1987.         Tim Freeman, John Greene           1988.         Ed Monaghan, Odell Wilson           1989.         Rob Luedeke           1990.         Sam Gash           1991.         Todd Rucci           1992.         E.J. Sandusky           1993.         Kyle Brady           1994.         Keith Olsommer           1995.         Jason Henderson           1996.         Jason Sload           1997.         Ryan Fagan, Floyd Wedderburn           1998.         John Blick           1999.         Garrett Watkins           2000.         Tyler Lenda           2001.         Bryant Johnson           2002.         Matt Schmitt           2003.         Dave Costlow           2004.         John Bronson           2005.         BranDon Snow           2006.         Rodney Kinlaw	1978	Kip Vernaglia
1980	1979	Bill Dugan
1981	1980	John Woitowicz
1982		
1983		
1984		
1985.         Rob Smith           1986.         Mike Wolf           1987.         Tim Freeman, John Greene           1988.         Ed Monaghan, Odell Wilson           1989.         Rob Luedeke           1990.         Sam Gash           1991.         Todd Rucci           1992.         E.J. Sandusky           1993.         Kyle Brady           1994.         Keith Olsommer           1995.         Jason Henderson           1996.         Jason Sload           1997.         Ryan Fagan, Floyd Wedderburn           1998.         John Blick           1999.         Garrett Watkins           2000.         Tyler Lenda           2001.         Bryant Johnson           2002.         Matt Schmitt           2003.         Dave Costlow           2004.         John Bronson           2005.         BranDon Snow           2006.         Rodney Kinlaw           2007.         Terrell Golden           2008.         James McDonald           2009.         Graham Zug           2010.         Quinn Barham, Brett Brackett           2011.         Devon Smith           2012.         Matt		
1986.         Mike Wolf           1987.         Tim Freeman, John Greene           1988.         Ed Monaghan, Odell Wilson           1989.         Rob Luedeke           1990.         Sam Gash           1991.         Todd Rucci           1992.         E.J. Sandusky           1993.         Kyle Brady           1994.         Keith Olsommer           1995.         Jason Henderson           1996.         Jason Sload           1997.         Ryan Fagan, Floyd Wedderburn           1998.         John Blick           1999.         Garrett Watkins           2000.         Tyler Lenda           2001.         Bryant Johnson           2002.         Matt Schmitt           2003.         Dave Costlow           2004.         John Bronson           2005.         BranDon Snow           2006.         Rodney Kinlaw           2007.         Terrell Golden           2008.         James McDonald           2009.         Graham Zug           2010.         Quinn Barham, Brett Brackett           2011.         Devon Smith           2012.         Matt Stankiewitch           2013.         <		
1987		
1988		
1989		
1990	1988	Ed Monagnan, Odeli Wilson
1991	1989	KOD Luedeke
1992		
1993		
1994		
1995	1993	Kyle Brady
1996	1994	Keith Uisommer
1997		
1998		
1999		
2000.         Tyler Lenda           2001.         Bryant Johnson           2002.         Matt Schmitt           2003.         Dave Costlow           2004.         John Bronson           2005.         BranDon Snow           2006.         Rodney Kinlaw           2007.         Terrell Golden           2008.         James McDonald           2009.         Graham Zug           2010.         Quinn Barham, Brett Brackett           2011.         Devon Smith           2012.         Matt Stankiewitch           2013.         Ty Howle           2014.         Brian Gaia           2015.         Brendan Mahon           2016.         Saeed Blacknall		
2001		
2002	2000	Iyler Lenda
2003		
2004		
2005		
2006.Rodney Kinlaw2007.Terrell Golden2008.James McDonald2009.Graham Zug2010.Quinn Barham, Brett Brackett2011.Devon Smith2012.Matt Stankiewitch2013.Ty Howle2014.Brian Gaia2015.Brendan Mahon2016.Saeed Blacknall		
2007		
2008James McDonald2009Graham Zug2010Quinn Barham, Brett Brackett2011Devon Smith2012Matt Stankiewitch2013Ty Howle2014Brian Gaia2015Brendan Mahon2016Saeed Blacknall		
2009		
2010Quinn Barham, Brett Brackett 2011Devon Smith 2012Matt Stankiewitch 2013Ty Howle 2014Brian Gaia 2015Brendan Mahon 2016Saeed Blacknall	2008	James McDonald
2011		
2012	2010	Quinn Barham, Brett Brackett
2012		
2014	2012	Matt Stankiewitch
2014	2013	Ty Howle
2015Brendan Mahon 2016Saeed Blacknall		
2016Saeed Blacknall		

#### SEASON AWARDS

#### JOHN BRUNO JR. MEMORIAL AWARD

The John Bruno Jr. Memorial Award is presented to the outstanding member of the Penn State special teams. The award honors former Nittany Lion John Bruno Jr., who died of cancer in 1992. Bruno



was the squad's punter from 1984-86 and his 41.7-yard career average was then the thirdhighest in school history. His 42.9 average in 1985 was third-highest in a season and included a career-best 71-yard effort against Boston College.

1992......Chris Cisar

1772	
1993	Shelly Hammonds, V.J. Muscillo
1994	Marlon Forbes
1995	Brian King
1996	Brett Conway
1997	Ahmad Collins
1998	Matt Joyner
1999	Travis Forney, Pat Pidgeon
2000	Brandon Steele
2001	Bruce Branch
2002	Bryant Johnson, David Royer
2003	David Kimball
2004	Derek Wake
2005	Ethan Kilmer, Calvin Lowry
2006	Jeremy Kapinos
2007	Patrick Weber
2008	Kevin Kelly
2009	Jeremy Boone
2010	Collin Wagner
2011	Chaz Powell
2012	Derek Day, Michael Yancich
2013	Pat Zerbe
2014	Sam Ficken
2015	Nick Scott
2016	Tyler Davis

#### **COACHES AWARD**

The Coaches' Award, initiated in 2012, honors a Penn State senior who "exhibits pride, dedication, commitment and exemplary leadership in addition to outstanding performance."

2012.....Gerald Hodges, Stephon Morris

#### FOOTBALL LETTERMAN'S CLUB AWARD JOE & SUE PATERNO POST-GRADUATE SCHOLARSHIP

The Football Letterman's Club Award Joe and Sue Paterno Post-Graduate Scholarship is a \$5,000 scholarship presented to a Penn State senior to provide recognition and financial assistance for graduate studies.

2012	Emery Etter
2013	Kyle Baublitz
2014	Ryan Keiser
2015	Matt Baney
2016	Gordon Bentley

John Greene Eddie Johnson

# TEAM AWARDS

#### MAGINNIS MEMORIAL AWARD

The Richard Maginnis Memorial Award is presented to the outstanding Penn State offensive lineman who exemplifies the spirit, dedication and commitment which Maginnis displayed as a



Dick Maginnis

member of the 1980-83 Nittany Lion teams.

The award was established by the members of the 1982 National Championship team in memory of Maginnis.

memory or ma	giiiiis.
1989	Tim Freeman
1990	Pat Duffy
1991	Paul Siever
1992	Greg Huntington
1993	Mike Malinoski, Derick Pickett
1994	Bucky Greeley
1995	Jeff Hartings
1996	Barry Tielsch
1997	Kevin Conlin, Phil Ostrowski
1998	Floyd Wedderburn
1999	John Blick
2000	Kareem McKenzie
2001	Greg Ransom
2002	Gus Felder, Tyler Lenda
2003	Dave Costlow
2004	Scott Davis
2005	Lance Antolick
2006	Levi Brown
2007	John Shaw
2008	A.Q. Shipley
	Dennis Landolt
2010	Stefen Wisniewski
2011	Quinn Barham, Johnnie Troutman
	Mike Farrell, Matt Stankiewitch
2013	Ty Howle, John Urschel
2014	Angelo Mangiro
2015	Angelo Mangiro
2016	Brian Gaia

#### MITINGER AWARD

The Robert B. Mitinger Jr. Award is presented to a squad member who exhibits courage, character and social responsibility. The award honors Robert Mitinger Jr., a Bob Mitinger former Nittany Lion



All-American end and State College community leader.

2004	Adam Taliaferro
2005	Tamba Hali
2006	Robert Price
2007	Rodney Kinlaw
2008	Deon Butler, Jordan Norwood
2009	Jerome Hayes
2010	Graham Zug
2011	Andrew Szczerba
2012	Michael Zordich
2013 Glenn C	arson, Eric Shrive, Malcolm Willis
2014	Ryan Keiser
2015	Angelo Mangiro
2016	Von Walker

#### **OUTSTANDING SENIOR PLAYER**

The Outstanding Senior Player Award is presented by the State College Quarterback Club to honor Penn State's top senior player. The honor previously was known as the Hall Foundation Athletic Award.

Chuck Fusina	1978
Matt Suhey	1979
Booker Moore	1980
Sean Farrell	1981
Curt Warner	1982
Kenny Jackson	1983
Nick Haden	1984
Michael Zordich	1985
Shane Conlan	1986
Matt Knizner	
Steve Wisniewski	1988
Blair Thomas	1989
Leroy Thompson	1990
Tony Sacca	1991
0.J. McDuffie	1992



#### **REID-ROBINSON AWARD**

The Reid-Robinson Award is presented to the outstanding senior defensive lineman. The award is named in honor of two of Penn State's most acclaimed defensive linemen, Mike Reid and Dave Robinson.

2012	Jordan Hill, Sean Stanley
2013	DaQuan Jones
2014	Anthony Zettel
2015	Austin Johnson
2016	Fyan Schwan





Dave Robinson

#### RIDGE RILEY AWARD

The Ridge Riley Award honors a senior member of the team for "sportsmanship, scholarship, leadership and friendship." Named in honor of the late executive director of the Penn State Alumni Association and author of the Football Letter for 38 years, the award is sponsored by Richard and Arlene Small, owners of Alumni Holidays, Inc.

1976	Chuck Benjamin
1977	Tom DePaso
1978	Paul Suhey
1979	Mike Guman
1980	John Walsh
1981	Leo Wisniewski
1982	Stuart McMunn
1983	Scott Radecic
1984	Carmen Masciantonio
1985	Lance Hamilton
1986	Brian Siverling
1987	Darryl Washington

1900	dilli dreene, caale Johnson
1989	Scott Gob
1990	Dave Brzenchek
1991	Al Golden
1992	E.J. Sandusky
1993	Lee Rubin
1994	Willie Smith
1995	Carl Gray
1996	Wally Richardson
1997	Matt Fornadel
1998	Shawn Lee
1999	Maurice Daniels
2000	Aaron Gatten
2001	Bob Jones
2002	Matt Schmitt
2003	Damone Jones
2004	Chris Ganter
2005	Charles Rush
2006	Tim Shaw
2007	Matt Hahn
2008	Gerald Cadogan
2009	Sean Lee
2010	Chris Colasanti
	Drew Astorino
2012	Pete Massaro, Matt McGloin
2013	Garry Gilliam, Stephen Obeng-Agyapong
2014	Miles Dieffenbach
2015	Trevor Williams
2016	Gregg Garrity

#### **RUN-ON AWARD**

The Run-on Award is presented to a Penn State run-on player who exemplifies total commitment, loyalty, hard work and courage to the football program.

2000	Nate Glunt
2001	Dave Benfatti
2002	Eric Dare, James Millon
	Scott Shirley
2004	Mike Baird, Tom Lundquist
2005	Mike Pawlikowski
2006	Andy Kubic
	Jason Ganter
	Greg Miskinis
2009	Tom Golarz, Patrick Mauti
2010	Jonathan Stewart
2011	Jon Rohrbaugh
2012	Michael Fuhrman, J.R. Refice
	Matt Lehman
2014	Cole Chiappialle, Von Walker
2015	Jordan Dudas, Albert Hall
	Tom Devenney



# **POSTSEASON ALL-STAR GAMES**

1942	Kenneth Schoonove
1944	John Chuckran, Donald Miltenberge
1945	Al Bellas, Bob Davis, Sam Tamburo
1946	Larry Joe, Bucky Walter
1949	Joe Drazenovich
1950	Bill Mathers, Vince O'Bara
1951	Len Bartek, Ed Hoove
1952	Don Barney, Jim Dooley, Bill Leonard, Bob Smith
1953	Fred Prender, Tony Rados, Pete Schoderbel
1954	Gene Danser, Jack Sherry
1955	Walt Mazu
1956	Dan Radakovich
1957	Paul North
1958	Dave Kasperian, Charles Ruslavage, Maurice Schleiche
1959	Earl Kohlhass, Andy Stynchula
1960	Stew Barbe
1963	Dick Anderson, Don Caun
1964	Billy Bowes, Ed Stuckrath, Gary Wydmar
1965	Robert Riggle
1970	Greg Edmonds, Robert Holuba
1984	Tony Mumford
1988	Keith Karpinski, Bob Mrosko
2000	Mike Cerimele, Titcus Pettigrev
2001	Eddie Drummond, Omar Easy, Shamar Finne
2003Ton	y Johnson, Matt Kranchick, Chris McKelvy, Deryck Tole:
<b>Coach:</b> Rip E	ngle1951, 52, 53, 54, 6

CASINO	DEI	INP	AII.	AVL5	CVME
CASINU	DEL	JUL	ALL	-oian	UAITE

2012......Drew Astorino, s; Quinn Barham, t; Stephfon Green, rb 2013......Mike Farrell, t

#### ECAC TEAM OF THE YEAR

Penn State was named the ECAC Team of the Year in 2009 as the top college football team in the East. The Nittany Lions have won an unprecedented 13 ECAC Team of the Year awards since becoming eligible for the honor.

1985	1994	1997	2005
1986	1995	1998	2008
1989	1996	2002	2009
1990			

#### LAMBERT-MEADOWLANDS TROPHY

Penn State won an unprecedented 30th Lambert-Meadowlands Trophy in 2016 as Eastern football's top team. Penn State has won more Lambert-Meadowlands trophies than any four schools combined.

In 1936, the Lambert brothers, Victor and Henry, of the distinguished New York City jewelry house that bears their name, established a memorial to their father, August — a trophy to be awarded to the outstanding Division I college football team in the East. In 1957, the Lambert Cup was instituted for Division II teams and, in 1966, the Lambert Bowl was added for Division III schools.

1947	1972	1985	1998
1961	1973	1986	2005
1962	1974	1989	2008
1964	1975	1990	2009
1967	1977	1991	2013
1968	1978	1994	2016
1969	1981	1996	
1971	1982	1997	

EAST-WES	T SHRINE GAME
1927	Bill Pritchard, b; Ken Weston,
	George Delp,
1930	Skip Stahley,
1941	Leon Gajecki,
	Len Krouse, b; Bill Smaltz, I
1944	Aldo Cenci, qb; John Jaffurs,
1946	Chuck Drazenovich, qb; Bronco Kosanovich,
1947	William Moore, t; Paul Weaver,
1949	Larry Cooney, b; John Finlay, t; John Simon,
1955	Don Bailey, qb; Jim Garrity, e; Otto Kneidinger, t
	Lenny Moore, b; Frank Reich,
1957	Ray Alberigi, fb; Milt Plum, qb; Sam Valentine,
	Babe Caprara, b; Les Walters,
1960	Jim Kerr, I
1963	Ralph Baker, c; Pete Liske, I
1965	Dick Gingrich, b; Glenn Ressler,
1966	Dave Rowe, 0
1971	Jack Ham, lb; Warren Koegel,
1978	Chuck Correal, c; Eric Cunningham, g; Keith Dorney,
	Mike Guman, rb; Irv Pankey,
	Bill Dugan, t; Booker Moore, rl
	Sean Farrell, g; Chet Parlavecchio, II
	Walker Lee Ashley, Ib; Joel Coles, rb; Bill Contz,
1984	Greg Gattuso, d
	Lance Hamilton, dl
1987	D.J. Dozier, rb; Don Graham, lb; Steve Smith, rl
1988	Pete Curkendall, d
1989	Eddie Johnson, d
1992	Leonard Humphries, cl
1994	Lou Benfatti, d
1997	Pete Marczyk,
1998	Jim Nelson, II
2001	Justin Kurpeikis, de; Kenny Watson, rl
	Bruce Branch, cb; Eric McCoo, rl
2005	Andrew Guman,
2008	Anthony Morelli, q
2009	Deon Butler, w
2010	Jeremy Boone, p; Daryll Clark, qb; Andrew Quarless, t
2011	Ollie Ogbu, dt; Evan Royster, rl
	Nick Sukay,
2013	Matt Stankiewitch,
	Carson, lb; Stephen Obeng-Agyapong, s; John Urschel,
	Miles Dieffenbach, o
	Kyle Carter, te; Anthony Zettel, d



Joe Paterno's teams won 24 Lambert Trophies.

HULA BOWL	
1949	Elwood Petchel, b; Sam Tamburo, e
1960	Richie Lucas, b
1961	Jim Kerr, b
1962	Bob Mitinger, e
1963	Roger Kochman, b; Dave Robinson, b
1964	Ralph Baker, c; Pete Liske, b; Harrison Rosdahl, c
1965	Glenn Ressler, g
	Joe Bellas, t
	Dave Rowe, t
1968	Rich Buzin, t; Bill Lenkaitis, c
	Jim Kates, mg; Dennis Onkotz, Ib
1971	Jack Ham, İb; Warren Koegel, c
1972	Dave Joyner, t; Lydell Mitchell, rb
1973Br	ruce Bannon, de; John Hufnagel, qb; John Skorupan, lb
1974	John Cappelletti, rb; Randy Crowder, dt
1976	Greg Buttle, lb; Tom Rafferty, g
1977	Brad Benson, t; Ron Crosby, lb
1978	Jimmy Cefalo, wr; Mickey Shuler, te; Randy Sidler, dt
	Matt Bahr, k; Scott Fitzkee, wr; Chuck Fusina, qb
	Lance Mehl, lb; Matt Suhey, rb
	Pete Kugler, dt
	Pete Speros, t; Curt Warner, rb
	Harry Hamilton, db; Kenny Jackson, wr
	Nick Haden, g
	Rogers Alexander, Ib
1987	Chris Conlin, t; Tim Manoa, fb; Keith Radecic, c
1988	Pete Giftopoulos, lb; Mark Sickler, t
	Steve Wisniewski, g
	Rich Schonewolf, dt
	Frank Giannetti, dt; Willie Thomas, s
	Shelly Hammonds, cb
	Terry Killens, de; Brian Milne, fb; Freddie Scott, wr
	Kim Herring, s
	Joe Jurevicius, wr
	Brad Scioli, de
	Justin Kurpeikis, de; Tony Stewart, te
	Gus Felder, t; Joe Iorio, c; Shawn Mayer, s
	Gino Capone, Ib; Yaacov Yisrael, s
	Derek Wake, Ib
2002	Calvin Lowry, s; Scott Paxson, dt; Matthew Rice, de
	Calvin Lowry, s; scott Paxson, dt; Matthew Rice, de
2007	ay Alloru, ut, Eu Jollilsoli, ut, 11M Shaw, ID



Davey O'Brien Award winner Kerry Collins

# **POSTSEASON ALL-STAR GAMES**

1976	Greg Buttle, lb; Tom Rafferty, g
1977	Brad Benson, t; Ron Crosby, de
1978	Jimmy Cefalo, wr; Neil Hutton, db
	Mickey Shuler, te; Randy Sidler, d
1979	Matt Bahr, k; Scott Fitzkee, wr; Chuck Fusina, ql
1980	Mike Guman, rb; Irv Pankey, to
1981	Pete Harris, db; Pete Kugler, dt; Booker Moore, rl
1982	Sean Farrell, g; Chet Parlavecchio, lb; Leo Wisniewski,
1983	Mike McCloskey, te; Ken Kelley, lb; Dave Paffenroth, d
1984	Kenny Jackson, wr; Scott Radecic, II
1986	Todd Moules, g; Michael Zordich, cl
1987	Shane Conlan, lb; Ray Isom, s
	Tim Johnson, de; Brian Siverling, to
1988	Marques Henderson, dl
1989	Keith Karpinski, lb; Steve Wisniewski, g
1990	Brian Chizmar, lb; Andre Collins, lb
	Roger Duffy, c; Blair Thomas, rl
1991	Frank Giannetti, dt; Leroy Thompson, rl
1992	Darren Perry, db; Paul Siever, g
1993	Reggie Givens, lb; O.J. McDuffie, w

2004	Dave Costlow, c; Sean McHugh, fb
2005	Zack Mills, qb

NFLPA CULLEGIATE BUWL		
2012	Jon Rohrbaugh, sn; Andrew Szczerba, te	
2013	. Pete Massaro, de; Sean Stanley, de; Michael Zordich, rb	

NORTH-SOUTH SHRINE GAME	
1957	Jack Farls, e; Joe Sabol, g
1960	Hank Oppermann, e

OLYMPIA GOLD BOWL	
1982	Mike Munchak, g


SENIOR BOWL HALL OF FAME	
1992	Franco Harris
2010	Larry Johnson
2016	Tamba Hali



 ${\it Austin Johnson participated in the 2016 Senior Bowl}$ 

SENIOR BO	DWL
1953	Don Barney, g; Jim Dooley, c; Stew Scheetz,
1954	Don Malinak, o
	Jim Garrity, o
1957	Walt Mazur, t; Milt Plum, I
	Les Walters, o
1959	Charles Ruslavage, c; Maury Schleicher,
1960	Andy Stynchula,
	Jim Smith,
1963	Charlie Sieminski, q
	Don Kunit, I
	Mike McBath, t; Tim Montgomery, dl
	Dave Bradley, t; Bob Campbell, rb; Ted Kwalick, to
	Chuck Burkhart, qb; Charlie Pittman, rb; Mike Reid, d
1972	Franco Harris, rl
	Gregg Ducatte, dl
1974	John Cappelletti, rb; Gary Hayman, wr; Phil LaPorta, t Mark Markovich, c; Ed O'Neil, Il
1976	Chris Bahr, I
1977	Kurt Allerman, lb; George Reihner,
1979	Chuck Correal, c; Eric Cunningham, g
	Keith Dorney, t; Bob Torrey, rl
1981	Herb Menhardt,
1982	Vyto Kab, te; Paul Lankford, db; Jim Romano,
	Ralph Giacomarro, J
1984	Kevin Baugh, wr; Ron Heller, t; Jon Williams, rl
1985	Tony Mumford, rb; Stan Short,
	Tim Manoa, fb; Bob White, d
1988	Trey Bauer, lb; Stan Clayton,
	Eddie Johnson, db; Quintus McDonald, II
1990	Andre Collins, lb; Sherrod Rainge, db
	Dave Szott, g; Blair Thomas, rl
1991	Gary Brown, rb; Matt McCartin,
	Keith Goganious, lb; Tony Sacca, ql
1993	John Gerak, g; Reggie Givens, lb; Greg Huntington,
1994	Lou Benfatti, dt; Tyoka Jackson, d
1995	Kerry Collins, qb; Brian Gelzheiser, II
1996	Mike Archie, rb; Keith Conlin, t; Bobby Engram, wr
	Andre Johnson, t; Marco Rivera, g; Jon Witman, fl
1997	Brett Conway, k; Brandon Noble, d
1998	Aaron Collins, lb; Mike McQueary, gb; Phil Ostrowski, o
1999	Cuncho Brown, te; Floyd Wedderburn,
	Chafie Fields, wr; David Macklin, cb; Brandon Short, II
	James Boyd, s; Rashard Casey, qb; Mike Cerimele, fb
	Bhawoh Jue, cb; Kareem McKenzie,
2003	Anthony Adams, dt; Michael Haynes, de
	Bryant Johnson, wr; Larry Johnson, rb; Bryan Scott, cl
	Rich Gardner, cl
	Tamba Hali, de; Anwar Phillips, cb; Michael Robinson, ql
	Levi Brown, t; Tony Hunt, rb; Paul Posluszny, II
	Derrick Williams, w
	Jared Odrick, d
	ack Crawford, de; D'Anton Lynn, cb; Johnnie Troutman, c
	Jordan Hill, d
	DaQuan Jones, d
	Adrian Amos, s; Deion Barnes, de
	Mike Hull, Ib; Donovan Smith,
2016	Austin Johnson, dt; Jordan Lucas, s; Carl Nassib, do

TEXAS VS. THE NATION ALL-STAR C	HALLENGE
2008	Rodney Kinlaw, rb
2009Gerald Cadogan, t; Jordan	Norwood, wr; Rich Ohrnberg, g;
Lydell Sa	rgeant, cb; Anthony Scirrotto, s
2013	Matt McGloin, qb
THE VILLAGES GRIDIRON CLASSIC	;
2000	Mac Morrison, lb
2001	Rashard Casey, qb
2004	Deryck Toles, lb
2005	Paul Jefferson, fb
CHEVROLET COACH OF THE YEAR	
1978	Joe Paterno
CHEVROLET OFFENSIVE PLAYER (	OF THE YEAR
1973	John Cappelletti, rb
1994	Kerry Collins, qb
2002	Larry Johnson, rb
CHEVROLET DEFENSIVE PLAYER (	OF THE YEAR
1974	Mike Hartenstine, dt
1070	Bruco Clark dt
1978	Druce Clark, ut



1974 Chevrolet Defensive Player of the Year Mike Hartenstine

# **COLLEGE FOOTBALL HALL OF FAME INDUCTEES**



Hugo Bezdek Inducted: 1954



Bill Bowes Inducted: 2016 (as New Hampshire head coach)



John Cappelletti Inducted: 1993



Shane Conlan Inducted: 2014



Keith Dorney Inducted: 2005



Rip Engle Inducted: 1974



Jack Ham Inducted: 1990



Dick Harlow Inducted: 1954



Bob Higgins Inducted: 1954



Glenn Killinger Inducted: 1971



Ted Kwalick Inducted: 1989



Richie Lucas Inducted: 1986



Pete Mauthe Inducted: 1957



Shorty Miller Inducted: 1974



Lydell Mitchell Inducted: 2004



Dennis Onkotz Inducted: 1995



Joe Paterno Inducted: 2007



Mike Reid Inducted: 1987



Glenn Ressler Inducted: 2001



Dave Robinson Inducted: 1997



Steve Suhey Inducted: 1985





Harry Wilson Inducted: 1973





Dexter Very Inducted: 1976



Curt Warner Inducted: 2009



# PRO FOOTBALL HALL OF FAME INDUCTEES





Jack Ham Linebacker Inducted: 1988

Penn State, 1968-70 Pittsburgh Steelers, 1971-82

A second-round draft choice in 1971, Jack Ham played on four Super Bowl title teams and was voted to the All-Pro team nine consecutive seasons in a career in which he made 32 pass interceptions. A unanimous choice for the NFL Team of the Decade for the 1970s, Ham was the 1975 National Football League Defensive Player of the Year.



August Michalske Guard Inducted: 1964

Penn State, 1923-25 New York Yankees (AFL), 1926 New York Yankees (NFL), 1927-28 Green Bay Packers, 1929-35, 37

August "Mike" Michalske, who was born in Cleveland, Ohio, joined the New York Yankees of the American Football League after a distinguished career with the Nittany Lions. When the Yankees switched to the National Football League in 1927, he played two more seasons in New York before being traded to the Green Bay Packers, where he was a member of three NFL championship teams (1929-31). Although only 6-0 and 206 pounds, Michalske was an outstanding lead guard on running plays and a feared defender, whose blitzing technique was ahead of its time. A member of the Pro Football Hall of Fame's All-Pro team of the 1920s, Michalske died on Oct. 26, 1983.



Mike Munchak Guard Inducted: 2001

Penn State, 1979-81 Houston Oilers, 1982-93

A standout guard for 12 years with the National Football League's Houston Oilers, Mike Munchak was a nine-time Pro Bowl choice in his career (1982-93). From Scranton, Pa., he was the eighth player selected and the first offensive lineman chosen in the 1982 draft. In his third year in the NFL (1984), he was named to the first of his seven American Football Conference all-star teams and was selected All-Pro for the first time. Munchak was the centerpiece of an offensive line which helped the Oilers to seven consecutive playoff appearances (1987-93), including AFC Central Division titles in 1991 and '93. He retired in 1993 after playing in 159 regular-season games. He joined the Oiler coaching staff in '94 and was head coach of the Tennessee Titans from 2011-13.



Franco Harris Fullback Inducted: 1990

Penn State, 1969-71 Pittsburgh Steelers, 1972-83 Seattle Seahawks, 1984

In 13 NFL seasons, Franco Harris rushed for 12,120 yards on 2,949 carries and scored 91 touchdowns. He ranks No. 13 in the NFL in all-time rushing. He topped the 1,000-yard mark eight times and totaled more than 100 yards rushing in 47 games. The Most Valuable Player in Super Bowl IX, Harris was elected to play in nine Pro Bowls. He was the 13th player chosen in the first round of the 1972 NFL Draft. Harris joined teammate Jack Ham on the Pro Football Hall of Fame All-Pro team of the 1970s.



Lenny Moore Running Back Inducted: 1975

Penn State, 1953-55 Baltimore Colts, 1956-67

Lenny Moore's high-stepping style as an offensive centerpiece of the Baltimore Colts' title teams of the late 1950s earned him the nickname "Spats." In 12 seasons, he was a five-time All-Pro, played in seven Pro Bowls and set an NFL record by scoring at least one touchdown in 18 consecutive games. He missed most of the 1963 season and was voted the 1964 Comeback Player of the Year, racking up more than 1,000 yards rushing and receiving and scoring 20 TDs. He had career-highs of 649 rushing yards (7.5 ypc) as a rookie in 1956, and 50 catches and 938 receiving yards in 1958. He scored 113 TDs and gained 12,451 yards of offense in his career. Moore was selected for the Hall of Fame All-Pro squad of the 1950s.



Dave Robinson Linebacker Inducted: 2013

Penn State, 1960-62 Green Bay Packers, 1963-72 Washington Redskins, 1973-74

Dave Robinson was enshrined on August 3, 2013. From Mount Laurel, N.J., Robinson was a 1962 first-team All-American and a three-year letterman, helping Penn State to a 24-8 record from 1960-62, including wins in the 1960 Liberty Bowl and the 1961 Gator Bowl as an offensive and defensive end. The Green Bay Packers selected Robinson in the first round of the 1963 NFL Draft (14th overall). He played linebacker for the Packers from 1963-72 and the Washington Redskins in 1973-74. A three-time Pro Bowl pick (1966-67, 1969) and two-time first-team All-Pro (1967, 1969), he was a starter on three NFL title (1965-67) and Super Bowl (I and II) winning teams. Named to the NFL's 1960s All-Decade team, he intercepted 27 passes in his 12-year career. Robinson, hor resides in Akron, Ohio, was enshrined into the National Football Foundation and College Hall of Fame in 1997 and the Green Bay Packers Hall of Fame in 1982.

#### HUGO BEZDEK

Born in Prague, Czechoslovakia on April 1, 1884, Hugo Bezdek was head coach at Penn State for 12 years (1918-29), compiling a 65-30-11 record, including undefeated seasons in 1920 and 1921. A four-year All-American at the University of Chicago, he played fullback in football and second base in baseball. Bezdek enjoyed a 24-year collegiate coaching career in which he also served as head coach at Oregon (1906, 1913-17) and Arkansas (1908-12). His 1917 Oregon squad defeated Pennsylvania, 14-0, in the Rose Bowl. He later managed the Pittsburgh Pirates Baseball Club (1917-19). Bezdek, who died in 1952, was named to the National Football Foundation College Football Hall of Fame in 1954 and the Helms Foundation College Hall of Fame in 1960.

#### **BILL BOWES**

Bowes was a team captain for Hall of Fame coach Rip Engle during the 1964 season. The 1962 squad finished 9-2 and ranked ninth in the AP and UPI polls, while the 1963 team was 7-3 en route to a final ranking of 16th in the UPI poll. In his senior season, Bowes and the Nittany Lions finished 6-4 and voted down the opportunity to play in the Gator Bowl despite a stunning 27-0 over secondranked Ohio State and a 28-0 win over Pitt to end the season. Following his graduation, Bowes served as a graduate assistant for the Nittany Lions for the 1965 season before joining the UNH coaching staff. A native of nearby Blanchard, Pennsylvania and Lock Haven High School, Bowes is the winningest coach in Yankee/ Atlantic 10 Conference history, posting a 175-106-5 record during his 27 seasons (1972-98) as the head coach at the University of New Hampshire. Bowes took the reigns for the Wildcats in 1972, becoming the youngest head coach in program history. He led UNH to four Yankee Conference championships and guided the Wildcats to the NCAA playoffs four times. Bowes was inducted into the National Football Foundation College Football Hall of Fame as a coach on December 6, 2016.

#### JOHN CAPPELLETTI

The 1973 Heisman Trophy winner, John Cappelletti helped the Nittany Lions to a perfect 12-0 season and No. 5 national ranking in both of the major polls. A consensus All-American, Cappelletti rushed for 1,522 yards and 17 touchdowns in 1973. The Upper Darby, Pennsylvania, native put together three straight 200-yard rushing games in the final month of the season, including a high of 220 against NC State. Cappelletti also received the Maxwell Trophy and was selected as Player of the Year by ABC-TV, United Press International, the Philadelphia Sports Writers Association, the Walter Camp Foundation and the Washington Touchdown Club. He played in the Hula and Senior bowl games. Cappelletti's career yardage total of 2,639 still ranks him No. 11 on the Lions' all-time rushing list. His 1973 rushing total is fourth on the school season rushing list to Larry Johnson (2,087), Lydell Mitchell (1,567) and Ki-Jana Carter (1,539). Cappelletti still holds a number of Penn State ground-gaining records. A first-round draft choice of the National Football League Los Angeles Rams, Cappelletti played 10 seasons in the professional ranks, six in Los Angeles and four with the San Diego Chargers. Cappelletti was inducted into the National Football Foundation College Football Hall of Fame on December 7, 1993.

# HALL OF FAME INDUCTEES

#### SHANE CONLAN

Shane Conlan, the leader of Penn State's outstanding defenses in 1985 and '86, was enshrined in the National Football Foundation College Football Hall of Fame in 2014. A two-time first-team All-American, Conlan became the 18th former Nittany Lion player and 23rd member of the Penn State football family to be inducted into the Hall of Fame. A senior co-captain in 1986, Conlan was instrumental in Penn State's 23-1 record his last two seasons, with two National Championship game appearances. Conlan capped his career by leading a superlative defensive effort in the 1987 Fiesta Bowl to earn the game's Most Valuable Defensive Player, recording eight tackles and two interceptions to lead Penn State past previously unbeaten Miami, 14-10, for the 1986 national title. A four-year letterman and a three-year starter for Hall of Fame coach Joe Paterno, Conlan was a consensus first-team All-American in 1986. The Buffalo Bills selected Conlan with the No. 8 overall pick in the first round of 1987 NFL Draft and he earned NFL Rookie of the Year and Defensive Rookie of the Year honors. Conlan played nine years in the NFL, attaining three Pro Bowl selections and helping the Bills win three consecutive AFC Championships.

#### KEITH DORNEY

Keith Dorney, a two-time All-American at tackle for the Nittany Lions in 1977 and 1978, was inducted into the National Football Foundation College Football Hall of Fame in December 2005. He is the 16th ex-Nittany Lion player so honored and the 20th member of the Penn State football family to earn college football's highest honor. Dorney was selected an All-American by the Football Writers in 1977 and in 1978 by the Associated Press, Football Writers, the Football Coaches, NEA, The Sporting News, United Press International, and Walter Camp. A native of Allentown, Pennsylvania, he played nine seasons with Detroit (1979-87) of the National Football League.



Halfback John Cappelletti led Penn State to a 12-0 season in 1973 and won the Heisman Trophy, Maxwell and Walter Camp awards as the nation's outstanding player. Cappelletti ran for 1,522 yards as a senior and is the only Nittany Lion to rush for 200 yards in three consecutive games. An emotional Cappelletti dedicated the Heisman Trophy to his younger brother, Joey, who was battling leukemia, during a moving acceptance speech that has become part of Penn State and college football lore. Cappelletti was inducted into the National Football Foundation College Football Hall of Fame in 1993.

#### RIP ENGLE

Charles A. "Rip" Engle achieved national prominence as Penn State's 13th head coach. A native of Salisbury, Pennsylvania, he was a four-sport standout at Western Maryland College, graduating in 1930. Engle began his coaching career at Waynesboro (Pennsylvania) High School, where he compiled an 86-17-5 mark in 11 years, including three unbeaten seasons and eight conference championships. He joined the staff at Brown in 1942 and was promoted to head coach two years later. Engle was named head coach at Penn State in 1950 and guided the Lions to a 104-48-4 record in 16 years, winning three of four bowl games and 104-48-4 record in 16 years, winning three of four bowl games stagg Award for his contributions to football. He was inducted into the National Football Foundation College Football Hall of Fame in 1974. Engle died March 7, 1983, in Bellefonte, Pennsylvania He was born March 26, 1906.

#### **JACK HAM**

An All-American in 1970, Jack Ham became the tenth Nittany Lion to be enshrined in the National Football Foundation College Football Hall of Fame when he was inducted in 1990. Ham is the only Penn State product in both the college and professional football halls of fame. A nine-time All-Pro linebacker for the National Football League Pittsburgh Steelers, Ham was enshrined at Canton in 1988. As a senior co-captain in 1970, Ham had 91 tackles and intercepted four passes. He still shares a pair of defensive records for blocked punts: four in his career, three in his final season. He had 251 career tackles (143 solo). A second-round draft choice of the Steelers in 1971, Ham developed into one of the NFL's most outstanding linebackers. He is a Penn State Distinguished Alumni Award recipient.

#### DICK HARLOW

A Penn State graduate, Dick Harlow served as the Nittany Lions' head coach for three seasons (1915-17), compiling a 20-8 record. A two-year letterman, he also was a member of the baseball and track teams. After leaving Penn State, Harlow was the head coach at Colgate (1922-25), Western Maryland (1926-34) and Harvard (1935-42, 45-47). At Harvard, Harlow was voted Coach of the Year in 1936 and a year later was chosen as the Ivy League Coach of the Year. He was named to the National Football Foundation College Football Hall of Fame in 1954. A native of Philadelphia, Pennsylvania, Harlow died in 1962. He was born Oct. 19, 1889.

#### **BOB HIGGINS**

Bob Higgins, a native of Corning, New York, came to Penn State as a student in 1914 and became one of only five players in the history of Nittany Lion football to earn five letters. An end on Walter Camp's All-America team in 1919, he served as captain as a senior. Higgins also lettered in baseball, boxing and wrestling and played two years of professional football with the Canton Bulldogs. His coaching career included stays at West Virginia Wesleyan and Washington University in St. Louis, before he returned to Penn State in 1928 as an assistant. Higgins was appointed the Lions' head coach in 1930 and compiled a 91-57-11 record in 19 seasons. His 1947 team was unbeaten in the regular-season and tied SMU, 13-13, in the 1948 Cotton Bowl. Higgins, who died in 1969, was elected to the National Football Foundation College Football Hall of Fame in 1954. He was born Nov. 24, 1893.

#### GLENN KILLINGER

Glenn Killinger was named to the 1921 Walter Camp All-America team at quarterback after leading Penn State to two straight undefeated seasons. He earned nine letters in football, basketball and baseball. He also coached at Penn State, Dickinson, Rensselaer, and Moravian and played professional football with the New York Giants. Killinger joined the faculty at West Chester (Pennsylvania) State College in 1934 and served in various capacities, including head football and baseball coach, athletic director, and dean of men. A native of Harrisburg, Pennsylvania, Killinger died July 25, 1988 in Stanton, Delaware. He was born Sept. 13, 1898.

#### TED KWALICK

Penn State's second two-time All-American, tight end Ted Kwalick was inducted into the National Football Foundation College Football Hall of Fame in 1989. In his three-year career (1966-68), Kwalick caught 86 passes for 1,343 yards and 10 touchdowns. After making a pair of All-America teams as a junior, Kwalick was a consensus choice as a senior, while finishing fourth in the Heisman Trophy voting. He played in the College All-Star and the Coaches All-America games and the Senior Bowl following his senior season. Kwalick was a 1969 first-round draft choice of the San Francisco 49ers and enjoyed a distinguished career with the 49ers, Oakland Raiders and, briefly, the Philadelphia Bell of the World Football League, before retiring in 1977. He was a member of the Raiders' Super Bowl XI championship team and was selected to play in three Pro Bowls. In nine NFL seasons, Kwalick averaged 15.3 yards per catch on 168 pass receptions.

#### RICHIE LUCAS

Richie Lucas, who was inducted into the National Football Foundation College Football Hall of Fame in 1986, enjoyed an outstanding Penn State career as a two-way player from 1957-59. He won the Maxwell Award, was a first-team All-American at quarterback and was second in the 1959 Heisman Trophy balloting. As a senior, the Glassboro, Pennsylvania, native led Penn State to a 9-2 record and a 7-0 victory over Alabama in the first Liberty Bowl. He led the team in rushing (325 yards) and passed for 913 yards and five touchdowns, completing 58 of 117 passes. He also punted 20 times for a 34.0-yard average and returned five interceptions for 114 yards. Following a brief professional football career, he entered athletic administration at Penn State. He retired in 1998 as an assistant athletic director.



Ted Kwalick was inducted into the National Football Foundation College Football Hall of Fame in 1989

#### PETE MAUTHE

Pete Mauthe lettered four years (1909-12) at fullback during which time Penn State posted a 26-2-4 record. Mauthe, captain of the 1912 team, also was an outstanding punter and placekicker. As a senior, he kicked a 52-yard field goal and scored 119 points, including 11 touchdowns. Born July 8, 1890 in Turkey City, Pennsylvania, he became president of a mining company in Youngstown, Ohio. Mauthe, who died in 1967, was inducted into the National Football Foundation College Football Hall of Fame in 1957. He was honored in 1964 as a distinguished alumnus of the University.

#### SHORTY MILLER

Eugene E. "Shorty" Miller, a 5-foot-5 quarterback who was inducted into the National Football Foundation College Football Hall of Fame in 1974, earned Walter Camp third-team All-America honors after leading Penn State to an 8-0 record in 1912. A four-year letterman, the Harrisburg, Pennsylvania, native also served as captain of the baseball team. He played several seasons of professional football with Massillon (Ohio) and later served as a highly respected college and professional football official. He died in 1966 after a career as a teacher, coach and administrator in the Harrisburg school system. Miller was born on Nov. 15, 1890.

#### LYDELL MITCHELL

Penn State's season and career touchdowns record-holder, Lydell Mitchell was inducted into the National Football Foundation College Football Hall of Fame on December 7, 2004. A product of Salem, New Jersey, Mitchell was a standout running back from 1969-71, helping the Nittany Lions to a 29-4 record. He earned first-team All-America accolades and finished fifth in Heisman Trophy balloting in 1971 after breaking three NCAA season records — most touchdowns (29), most rushing TDs (26) and points scored (174). Mitchell ran for 1,567 yards in 1971, a school season record that stood for more than 30 years. He still holds Penn State records for touchdowns in a season (29), TDs in a career (41) and rushing TDs in a career (38) and his 246 career points scored rank fifth. Mitchell played in the National Football League with Baltimore (1972-77), San Diego (1978-79) and the Los Angeles Rams (1980).

#### DENNIS ONKOTZ

One of only 12 Penn State players to be named first-team All-America in consecutive years, Dennis Onkotz was a defensive mainstay of the 1968-69 undefeated teams. A native of Northampton, Pennsylvania, Onkotz amassed 287 tackles, which still ranks sixth on the Lions' career list. His 11 interceptions are tied for 10th in school history. His three interception returns for touchdowns are a career record (since tied by Darren Perry). A versatile athlete who also returned punts, Onkotz's 13.2-yard average on 47 punt returns is No. 8 among the Nittany Lions' best-ever in that department. Onkotz made the 1969 Academic All-America team and was selected to play in the 1970 Hula Bowl. Chosen by the New York Jets in the third round of the 1970 NFL draft, Onkotz was forced to retire from professional football because of a severely broken leg suffered in his rookie season. Onkotz was inducted into the National Football Foundation College Football Hall of Fame on December 12, 1995.



Lydell Mitchell was inducted into the National Football Foundation College Football Hall of Fame in 2004.

#### JOE PATERNO


Joe Paterno's induction into the National Football Foundation College Football Hall of Fame took place on December 4, 2007, having been postponed from 2006 due to injuries he sustained in a sideline collision during a November game at Wisconsin. Paterno was scheduled to be among the first active players or coaches inducted into the Hall of Fame. He joined active coaches Bobby Bowden and John Gagliardi as inductees. Paterno and Bowden received the Gold Medal — the Foundation's highest and most prestigious honor — at the 2006 event via a video presentation. Paterno was the 21st member of the Penn State football family to gain induction into the Hall of Fame. From Brooklyn, New York, Paterno joined the Nittany Lions' coaching staff in 1950 soon after his graduation from Brown University. He was named head coach in 1966, introducing his "Grand Experiment" and rapidly turning Penn State into one of the nation's premier programs. A member of the coaching staff for 62 years, 46 as the head coach, Paterno is the winningest coach in the history of major college football, earning a 409-136-3 career record (74.9). Paterno was selected the American Football Coaches Association Coach of the Year an unprecedented five times and led the Nittany Lions to seven unbeaten, untied regular-seasons and two National Championships in his 46 seasons. Paterno died from lung cancer at the age of 85 on Jan. 22, 2012 in State College, Pennsylvania.



Joe Paterno was inducted into the College Football Hall of Fame in 2007.



## HISTORY & HONORS



Mike Reid was inducted into the College Football Hall of Fame in 1987.

#### MIKE REID

Mike Reid, the only Penn State player to win the Outland Trophy as the "outstanding interior lineman in college football," was inducted into the National Football Foundation College Football Hall of Fame in 1987. A bulwark of the 1968-69 teams, he was an All-American and All-East choice in 1969, when he recorded 87 tackles and returned an interception for a touchdown against Maryland. He also finished fifth in the Heisman Trophy balloting. Reid enjoyed a varied career at Penn State (1966-69), which included a lead role in the play "Guys and Dolls" and winning the 1967 Eastern heavyweight wrestling title. He starred with Cincinnati in the National Football League (1970-74), winning All-Pro honors twice, before retiring to devote full time to his music career. He has won numerous music awards, including the Grammy Award. Also a Penn State Distinguished Alumni Award recipient, he was named an NCAA Silver Anniversary Award recipient in 1995.

#### GLENN RESSLER

A dominant two-way lineman from 1962-64, Glenn Ressler was inducted into the National Football Foundation College Football Hall of Fame on December 11, 2001. A native of Dornsife, Pennsylvania, Ressler won three varsity letters, excelling at center and middle guard. In his senior season of 1964, he was a consensus All-American and was the choice of Philadelphia's Maxwell Football Club as the nation's most outstanding player. Ressler played in the East-West Shrine Classic and Hula Bowl following his senior season and graduated in 1965. He played for 10 seasons with the Baltimore Colts of the National Football League after being selected in the third round of the '65 draft. He was a member of the Colts' 1969 Super Bowl team and played on Baltimore's 1971 NFL Championship squad that defeated the Dallas Cowboys in Super Bowl V. Ressler was selected second-team All-NFL in 1968 by the New York Daily News.

#### DAVE ROBINSON


A dominant two-way end from 1960-62, Dave Robinson was inducted into the National Football Foundation College Football Hall of Fame on December 9, 1997. A product of Moorestown, New Jersey, Robinson was a three-year letterman playing on both sides of the ball for Coach Rip Engle. As a senior in 1962, he led Penn State to a 9-1 regular-season, made 17 receptions for 178 yards and was named a first-team All-America by the Associated Press, NEA, Football Writers (Look), Post and Time magazines. The first-team All-East choice also was named the nation's top collegiate lineman by the Philadelphia Sportswriters. Robinson was a first-round draft choice of the Green Bay Packers and became an integral member of Vince Lombardi's squad, helping the Packers to the 1965 NFL Championship and victories in Super Bowls I and II. He was named All-Pro three times, playing for Green Bay from 1963-72 and concluding his career with the Washington Redskins in 1973-74. Robinson was enshrined in the Pro Football Hall of Fame in 2013. He lives in Kent, Ohio.

#### STEVE SUHEY

Steve Suhey, whose Penn State career was interrupted by World War II, was inducted into the National Football Foundation College Football Hall of Fame in 1985. Born on Jan. 8, 1922 in Jamesville, New York, he enrolled in 1941 but left for three years of service in the Pacific with the Army Air Corps, before returning in 1946. He earned All-America honors as a member of the unbeaten 1947 team. He completed his degree while playing two years with Pittsburgh in the National Football League. He later coached at Waynesboro (Pennsylvania) High School before becoming a salesman for the L.G. Balfour Company until his death in 1977 on his 55th birthday. Suhey married the former Virginia Higgins, daughter of his collegiate coach, Bob Higgins. They had seven children, including Larry, Paul and Matt, who were all members of the 1976 Penn State football team.

#### DEXTER VERY

Dexter Very, who was named to the National Football Foundation College Football Hall of Fame in 1976, never missed a game in his Penn State career (1909-12). An end who also returned kickoffs, he was named a second-team All-American as a senior and was part of one of college football's earliest passing combinations. Born Nov. 27, 1889 in Fairdale, Pennsylvania, he lost just two bouts in four years as a Nittany Lion wrestler. Very, who died in 1980, went on to become a collegiate football official and business executive in the Pittsburgh area.



Dave Robinson is a member of both the College Football Hall of Fame and the Pro Football Hall of Fame.

#### **CURT WARNER**

Penn State's longtime career rushing leader, Curt Warner was inducted into the National Football Foundation College Football Hall of Fame on December 8, 2009. He was the 17th former Nittany Lion player and 22nd member of the Penn State football family to gain induction into the Hall of Fame. A two-time first-team All-American, the Pineville, West Virginia product made a tremendous impact on the program from 1979-82. He led Penn State in rushing his final three seasons, helping the Nittany Lions compile a 31-5 record, with three bowl wins, including the 1982 National Championship. Upon completion of his career, Warner owned 42 school records, including Penn State career records for rushing yardage (3,398, now second), 100-yard rushing games (18) and all-purpose yards in a game (341), among others. Warner averaged 5.2 yards per carry. He rewrote the school record by gaining 341 all-purpose yards in a victory at Syracuse in 1981, with a career-high 256 rushing yards. He gained a then-school record 4,982 career all-purpose yards. A two-time Fiesta Bowl Offensive Player of the Game, Warner is Penn State's career leader in bowl game rushing with 474 yards. The third player selected overall in the 1983 National Football League Draft, he had a productive eight-year career with the Seattle Seahawks and Los Angeles Rams. Warner owns an automobile dealership and lives in Camas, Washington.

#### HARRY WILSON

Harry "Light Horse" Wilson enjoyed an outstanding collegiate career and earned All-America recognition as a halfback at both Penn State (1921-23) and Army (1925-26). He led Penn State in scoring for two seasons (1922-23) and scored every touchdown for the Nittany Lions in the final six games of the 1923 season before leading Army in scoring for two consecutive years. Commissioned in 1928, he earned the Distinguished Flying Cross and the Air Medal with five oak leaf clusters after flying 45 combat missions as a pilot commander in the Army Air Corps in World War II. Born Aug. 6, 1902, he retired from the military in 1956. Wilson, who died on Oct. 26, 1990 in Rochester, New York, was inducted into the National Football Foundation College Football Hall of Fame in 1973.

# **ALL-AMERICANS**

#### W.T. [MOTHER] DUNN

Center, 1906, Youngstown, Ohio, selected by Walter Camp. Dunn, who earned All-America honors at the age of 29, died Nov. 19, 1962, in Hawaii, where he was a physician for many years.

#### **BOB HIGGINS**

End, 1915 and 1919, Corning, New York, selected by the International News Service (precursor to United Press International) in 1915 and Walter Camp in 1919. His 85-yard touchdown reception against Pittsburgh was immortalized in Knute Rockne's "Great Football Plays." Higgins served as Penn State's head coach from 1930-48. Upon his retirement, he lived in State College, Pennsylvania, until his death on June 6, 1969.

#### PERCY W. [RED] GRIFFITHS

Guard, 1920, Taylor, Pennsylvania, selected by the International News Service. Griffiths lettered in 1917 and was a stalwart lineman and letterman for Hugo Bezdek's 7-0-2 team of 1920. He also lettered in lacrosse in 1921 and graduated with a degree in chemistry. Griffiths coached football, basketball and baseball at Marietta (Ohio) College from 1921-27. He served as Marietta's mayor in 1938-39 and later represented Washington County and Ohio's 15th district as a Congressman. He retired to Clearwater, Florida, in 1952 and died there on June 12, 1983 at the age of 91.

#### **CHARLEY WAY**

Halfback, 1920, Downington, Pennsylvania, selected by Walter Camp. After a career with the Internal Revenue Service, he lived in Thorndale, Pennsylvania, until his death on Jan. 31, 1988.

#### GLENN KILLINGER

Halfback, 1921, Harrisburg, Pennsylvania, selected by Walter Camp. Killinger played professional football with the New York Giants (1926) before beginning a successful career as football and baseball coach, athletic director and dean at West Chester (Pa.) State College. He died July 25, 1988, in Stanton, Delaware.

#### HARRY (LIGHT HORSE) WILSON

Halfback, 1923, Sharon, Pennsylvania, selected by 500 Coaches and Percy Haughton. Wilson scored three touchdowns against both Pennsylvania and Navy. Wilson then transferred to Army, where he was picked as an All-American by Knute Rockne, Tad Jones, and Pop Warner in 1926. Wilson died in Rochester, New York, on Oct. 26, 1990.

#### JOE BEDENK

Guard, 1923, Mansfield, Pennsylvania, selected by Walter Camp. Bedenk later served as baseball coach (1931-62) and as head football coach (1949). After his retirement, he lived in State College, Pennsylvania, until his death on May 2, 1978.

#### LEON GAJECKI

Center, 1940, Colver, Pennsylvania, selected by NEA. Gajecki worked for Exxon and lived in Pitman, New Jersey, until is death on Nov. 2, 2000.

#### STEVE SUHEY

Guard, 1947, Cazenovia, New York, selected by Collier's, the Associated Press, and International News Service. Three of the sons of Steve and Ginger Higgins Suhey (daughter of All-American and Nittany Lion head coach Bob Higgins) played for Penn State. Suhey was a salesman and lived in State College, Pennsylvania, until his death on January 8, 1977.

#### SAM TAMBURO

End, 1948, New Kensington, Pennsylvania, selected by Collier's and International News Service. Tamburo, who played one season (1949) with the New York Bulldogs of the National Football League, resided in New Kensington, Pennsylvania, until his death in December 1998.

#### SAM VALENTINE

Guard, 1956, DuBois, Pennsylvania, selected by the Football Writers (LOOK). Valentine was a division manager for BMI, Inc., in Chicago and lived in Michigan City, Indiana, until his death on January 17, 1985.

#### RICHIE LUCAS

Quarterback, 1959, Glassport, Pennsylvania, selected by United Press International, Football Coaches, Football Writers (LOOK), Central Press Association, The Sporting News, NEA, The Football News, Movietone News, and Hearst Syndicate. Lucas led Penn State in rushing (325 yards) and passed for 913 yards and five touchdowns, completing 58 of 117 passes in 1959. He also punted 20 times for a 34.0-yard average and returned five interceptions for 114 yards. Lucas played two seasons (1960-61) with Buffalo of the American Football League before starting a career in athletic administration at Penn State. He retired in 1998 as an assistant athletic director. He was inducted into the National Football Foundation College Football Hall of Fame in 1986.

#### **BOB MITINGER**

End, 1961, Greensburg, Pennsylvania, selected by the Football Coaches. Mitinger, who played in the Hula Bowl, caught two passes for 81 yards in his best offensive game; he was more noted for his defensive play. He played for San Diego (1963-64, 66, 68) in the American Football League. He was an attorney in State College, Pennsylvania, until his death on September 27, 2004.

#### DAVE ROBINSON

End, 1962, Moorestown, New Jersey, selected by the Associated Press, Football Writers (LOOK), NEA, and Time. Robinson, a ferocious defensive player, caught 17 passes for 178 yards as a senior. For many years, he was a National Football League All-Pro linebacker with Green Bay (1963-72) and Washington (1973-74). He was inducted into the National Football Foundation College Football Hall of Fame in 1997 and enshrined in the Pro Football Hall of Fame in 2013.

#### ROGER KOCHMAN

Halfback, 1962, Wilkinsburg, Pennsylvania, selected by U.S. Coaches. Kochman carried 120 times for 652 yards and four touchdowns as a senior. He played one season (1963) with the Buffalo Bills of the American Football League.

#### **GLENN RESSLER**

Center and middle guard, 1964, Dornsife, Pennsylvania, selected by U.S. Coaches, NEA, Football Writers (LOOK), The Sporting News, Time, NBC-TV, CBS-TV, New York Daily News, Helms Hall of Fame, and The Football News. He won the Maxwell Award as the nation's outstanding player. Ressler was an All-Pro guard with Baltimore (1965-74) in the National Football League. He was inducted into the National Football Foundation College Football Hall of Fame in December 2001.

#### TED KWALICK

Tight end, 1967 and 1968, McKees Rocks, Pennsylvania, selected by Football Coaches and NEA in 1967 and the Associated Press, United Press International, Football Writers (LOOK), NEA, Football Coaches, The Sporting News, Central Press Association, The Football News, New York Daily News, and ABC-TV in 1968. In 1967, Kwalick caught 33 passes for 563 yards and four touchdowns. In 1964, he totaled 31 receptions for 403 yards and a pair of scores. He is Penn State's second two-time All-American. He enjoyed a successful National Football League career with San Francisco (1969-74) and Oakland (1975-77). Kwalick was inducted into the National Football Foundation College Football Hall of Fame in December 1989.

#### DENNIS ONKOTZ

Linebacker, 1968 and 1969, Northampton, Pennsylvania, selected in 1968 by the Associated Press, United Press International, Football Writers (LOOK), The Football News, Central Press Association, and New York Daily News and in 1969 by the Associated Press, United Press International, Football Writers (LOOK), and The Football News. In 1968, Onkotz had four interceptions, returned 18 punts for 208 yards and contributed 71 tackles. As a senior in 1969, he led the team with 97 tackles and 24 punt returns for 325 yards, including one score. Onkotz played briefly with the New York Jets (1970) of the National Football League before suffering a career-ending leg injury. He was inducted into the National Football Foundation College Football Hall of Fame in December of 1995.

#### MIKE REID

Defensive tackle, 1969, Altoona, Pennsylvania, named to every All-American team. He had 87 tackles, returned an interception for a touchdown against Maryland and won the Outland Trophy as the nation's outstanding interior lineman. Reid was a National Football League All-Pro defensive tackle with Cincinnati (1970-74) before retiring to become a professional musician and songwriter. He was inducted into the National Football Foundation College Football Hall of Fame in 1987. Following his retirement from football, Reid moved to Nashville and became a Grammy Award-winning music writer, producer and performer. He was a 1995 NCAA Silver Anniversary honoree.

#### CHARLIE PITTMAN

Halfback, 1969, Baltimore, Maryland, selected by the Football Coaches. Pittman led the Lions in rushing with 706 yards and 10 touchdowns on 149 carries, caught 10 passes for 127 yards and topped the team in scoring with 66 points. He played one season with St. Louis (1970) and another with Baltimore (1971) in the National Football League.



Glenn Ressler excelled at center and middle guard and was a consensus All-American as a senior in 1964. Winner of the Maxwell Award as the nation's most outstanding player in 1964, Ressler was an All-Pro guard with the Baltimore Colts (1965-74) and was inducted into the National Football Foundation College Football Holl of Fame in 2001.



#### **NEAL SMITH**

Safety, 1969, Port Trevorton, Pennsylvania, selected by United Press International, NEA, and the New York Daily News. Smith led the team with 10 interceptions, returning one 70 yards for a score against Ohio University.

#### **JACK HAM**

Linebacker, 1970, Johnstown, Pennsylvania, named to every All-American team. Ham, who received the last scholarship in Penn State's 1966 recruiting class, had four interceptions and 91 tackles. He was inducted into the Pro Football Hall of Fame in 1988 after a 12-year career (1971-82) with Pittsburgh in the National Football League. Ham was inducted into the National Football Foundation College Football Hall of Fame in 1990.

#### DAVE JOYNER

Tackle, 1971, State College, Pennsylvania, selected by United Press International, The Football News, Gridiron, Walter Camp, American Football Coaches (Kodak), and the Football Writers. Joyner was an offensive captain of Penn State's most productive offensive team of all-time. Joyner graduated from the Hershey Medical School and is an orthopaedic surgeon. He was the U.S. team physician at the 1992 Winter Olympic Games. He was inducted into the GTE/CoSIDA Academic All-America Hall of Fame in 1991. Joyner served as Penn State's Athletic Director from November 2011 until August 2014.

#### LYDELL MITCHELL

Halfback, 1971, Salem, New Jersey, selected by the Associated Press, The Football News, and Gridiron. Mitchell led the nation in scoring (29 TD) and points (174), rushing 254 times for 1,567 yards and 26 touchdowns. He played in the National Football League with Baltimore (1972-77), San Diego (1978-79) and the Los Angeles Rams (1980). He was inducted into the National Football Foundation College Football Hall of Fame in December 2004.

#### CHARLIE ZAPIEC

Linebacker, 1971, Philadelphia, Pennsylvania, selected by NEA. Zapiec made 62 tackles and intercepted four passes his senior year. He played with Montreal in the Canadian Football League.

#### BRUCE BANNON

Defensive end, 1972, Rockaway, New Jersey, selected by Football Coaches, NEA, United Press International, Gridiron, The Football News, and Walter Camp. Bannon played two seasons (1973-74) with Miami in the National Football League.

#### JOHN HUFNAGEL

Quarterback, 1972, McKees Rocks, Pennsylvania, selected by the Associated Press and Walter Camp. Hufnagel completed 115 of 216 passes for 2,039 yards and 15 scores. He played 12 years with Saskatchewan in the Canadian Football League. After a coaching career in the CFL, Hufnagel served as the offensive coordinator of the New York Giants of the NFL (2004-06). He returned to the CFL as head coach of the Calgary Stampeders in 2008 and led the club to the Grey Cup title.

#### JOHN SKORUPAN

Linebacker, 1972, Beaver, Pennsylvania, selected by the Associated Press, Football Writers, and NEA. Skorupan had 106 tackles, including a season-high of 15 against Navy. He played linebacker in the National Football League for Buffalo (1973-77) and the New York Giants (1978-80).

#### JOHN CAPPELLETTI

Halfback, 1973, Upper Darby, Pennsylvania, selected by the Football Coaches, The Football News, The Sporting News, Walter Camp, Associated Press, United Press International, NEA, and Time. Cappelletti also won the Heisman Trophy after rushing for 1,522 yards and 17 touchdowns on 286 carries. He had three consecutive 200-yard rushing days (then an NCAA record), including 220 yards against NC State. Cappelletti played in the National Football League with the Los Angeles Rams (1974-78) and San Diego (1980-83). He was inducted into the National Football Foundation College Football Hall of Fame in 1993.

#### RANDY CROWDER

Defensive tackle, 1973, Farrell, Pennsylvania, selected by The Football News and United Press International. Crowder won Defensive Player of the Year honors from the Washington (D.C.) Pigskin Club. He was a defensive lineman for six years in the National Football League with Miami (1974-76) and Tampa Bay (1978-80).

#### ED O'NEIL

Linebacker, 1973, Warren, Pennsylvania, selected by Walter Camp, The Sporting News, and Time. O'Neil played linebacker with Detroit (1974-79) and Green Bay (1980) in the National Football League. He has coached in the collegiate ranks at Rutgers, Buffalo, Eastern Michigan and Indiana as well as in the World Football League and the Canadian Football League.

#### JOHN NESSEL

Tackle, 1974, Georgetown, Conn., selected by Walter Camp. After a brief stint in the National Football League, Nessel became a technology education instructor.

#### MIKE HARTENSTINE

Defensive end, 1974, Bethlehem, Pennsylvania, selected by the Associated Press, Football Coaches, Football Writers, and United Press International. Hartenstine produced 108 tackles, recovered two fumbles and blocked a punt. He enjoyed a 13-year career with Chicago (1975-86) and Minnesota (1987) in the National Football Leaque.

#### CHRIS BAHR

Kicker, 1975, State College, Pennsylvania, selected by Time, United Press International, Walter Camp, and The Sporting News. Bahr led the Lions in scoring, while hitting four field goals from 50 yards out, including three 55-yarders. Bahr also punted for a 38.6-yard average. He played in the National Football League with Cincinnati (1976-79), the Oakland/Los Angeles Raiders (1980-88) and San Diego (1989).

#### **GREG BUTTLE**

Linebacker, 1975, Linwood, New Jersey, selected by the Associated Press, The Football News, Football Writers, Time, United Press International, Walter Camp, and The Sporting News. Buttle led the team with 140 tackles, including 24 against West Virginia, and intercepted three passes. He retired in 1984 after a nine-year career with the New York Jets (1976-84) of the National Football League.

#### TOM RAFFERTY

Guard, 1975, Fayetteville, New York, selected by The Football News and the Football Writers. He played his entire professional career with Dallas (1976-89) of the National Football League.

#### KURT ALLERMAN

Linebacker, 1976, Kinnelon, New Jersey, selected by United Press International. Allerman recorded 87 tackles and recovered a fumble. He played in the National Football League with St. Louis (1977-79, 82-84), Green Bay (1980-81) and Detroit (1985).

#### KEITH DORNEY

Tackle, 1977 and 1978, Allentown, Pennsylvania, selected by the Football Writers in 1977 and in 1978 by the Associated Press, Football Writers, the Football Coaches, NEA, The Sporting News, United Press International and Walter Camp. He played nine seasons with Detroit (1979-87) of the National Football League. He was inducted into the National Football Foundation College Football Hall of Fame in December 2005.

#### RANDY SIDLER

Middle guard, 1977, Danville, Pennsylvania, selected by the Associated Press. Sidler's 65 tackles included four quarterback sacks and two others for losses.

#### MATT BAHR

Kicker, 1978, State College, Pennsylvania, selected by The Football News, NEA, The Sporting News, United Press International, and Walter Camp. Bahr broke his brother's (Chris) NCAA percentage record, hitting 22 of 27 field goals (81.5 percent) to hold the record for several years. Four times he kicked four field goals in a game. He spent his National Football League career with Pittsburgh (1979-80), San Francisco (1981), Cleveland (1981-89), the New York Giants (1990-92), Philadelphia (1993) and New England (1993-95).

#### BRUCE CLARK

Defensive tackle, 1978 and 1979, New Castle, Pennsylvania, selected by the Associated Press, The Football News, Football Writers, Football Coaches, and United Press International in 1978 and by The Football News, Football Writers, The Sporting News, Football Coaches, NEA, Walter Camp, and United Press International in 1979. In 1978, Clark had 51 tackles, including 21 for losses. He had four quarterback sacks and three fumbles recovered in winning the Lombardi Award as the nation's outstanding lineman/linebacker. In 1979, he missed the end of the season with a knee injury, but managed 40 tackles (seven for losses), three quarterback sacks and three fumbles recovered. He played with New Orleans (1983-88) and Kansas City (1989) of the National Football League after spending several years in the Canadian Football League. Clark played in the World League of American Football in 1991-92.

#### CHUCK FUSINA

Quarterback, 1978, McKees Rocks, Pennsylvania, selected by the Associated Press, Football Writers, Football Coaches, NEA, United Press International, and Walter Camp. Fusina led the Lions to an 11-0 regular-season, passing for 1,859 yards and 11 TDs (137-for-242), while winning the Maxwell Award as the nation's outstanding player. He played in the National Football League with Tampa Bay (1979-82) and Green Bay (1986).

#### PETE HARRIS

Safety, 1978, Mount Holly, New Jersey, selected by United Press International. Harris led the nation with 10 interceptions and 155 return yards. He had 28 tackles, recovered two fumbles and broke up five passes. Harris died August 9, 2006 in West Palm Beach, Florida.

#### MATT MILLEN

Defensive tackle, 1978, Hokendauqua, Pennsylvania, selected by Walter Camp and United Press International. Millen made 54 tackles, including nine quarterback sacks, blocked a punt and caused two fumbles as a junior. He missed most of his senior year with an injury. He played with the Oakland/Los Angeles Raiders (1980-88), San Francisco (1989-90), and Washington (1991) of the National Football League. He was the president and CEO of the NFL's Detroit Lions from 2000-08.

#### BILL DUGAN

Tackle, 1980, Hornell, New York, selected by the Football Coaches. Dugan played in the National Football League with Seattle (1981-83), Minnesota (1984) and the New York Giants (1987).

#### SEAN FARRELL

Guard, 1980 and 1981, Westhampton Beach, New York, selected by The Football News in 1980 and by Walter Camp, The Football News, Football Coaches, Football Writers, Associated Press, United Press International, NEA, and The Sporting News in 1981. Farrell was a finalist for the Lombardi and Outland awards. He was the No. 1 choice of Tampa Bay in the 1982 National Football League Draft and played there (1982-86) before time with New England (1987-89), Denver (1990-91) and Seattle (1992).

#### **CURT WARNER**

Tailback, 1981 and 1982, Pineville, West Virginia, selected by Walter Camp and United Press International in 1981 and by Senior Team in 1982. In 1981, Warner rushed for 1,044 yards and scored nine touchdowns. He led Penn State to its first national title in 1982, rushing for 1,041 yards and eight TDs and catching 24 passes for 335 yards and five scores. Warner gained 100 or more yards 18 times in his career, including the final five games. The No. 1 pick of Seattle in the 1983 National Football League Draft, he played seven seasons (1983-89) there before signing with the Los Angeles Rams in 1990. He was inducted into the National Football Foundation College Football Hall of Fame in 2009.

#### WALKER LEE ASHLEY

Defensive end, 1982, Jersey City, New Jersey, selected by Athlon Publications. Ashley had 52 tackles, three fumbles recovered and two fumbles caused. He had seven tackles in the 1982 National Championship win over Georgia. He played with Minnesota (1983-88, 90) and Kansas City (1989) of the National Football League.

#### KENNY JACKSON

Flanker, 1982 and 1983, Mount Holly, New Jersey, selected by the Associated Press in 1982 and by NEA in 1983. Jackson was Penn State's first All-American wide receiver, catching 41 passes for 697 yards and seven TDs in 1982. He owned 27 school records after his senior year. Jackson, a No. 1 draft pick, played with Philadelphia (1984-88, 90-91) and Houston (1989) in the National Football League. He served on the Penn State football coaching staff 1993-2000 and was an assistant coach with the Pittsburgh Steelers from 2001-03.

#### MARK ROBINSON

Safety, 1982, Silver Spring, Maryland, selected by the Football Writers, NEA, and The Sporting News. Robinson finished second on the team with 70 tackles and intercepted four passes. He also had two interceptions and was credited with nine tackles in the National Championship win over Georgia. He played with Kansas City (1984-87) and Tampa Bay (1988-91) of the National Football League.

#### MICHAEL ZORDICH

Strong safety, 1985, Youngstown, Ohio, selected by the Football Writers and Scripps-Howard. Zordich was credited with 60 tackles. His top play of 1985 came in the first minute of the opener at Maryland when he returned an interception 32 yards for a TD. He played for the New York Jets (1987-88), Phoenix (1989-93) and Philadelphia (1994-98) of the National Football League. Zordich served as a Philadelphia Eagles assistant coach for two seasons (2011-12).

#### SHANE CONLAN

Outside linebacker, 1985 and 1986, Frewsburg, New York, selected by NEA in 1985 and by Walter Camp, The Football News, Football Writers, Football Coaches, Associated Press, United Press International, and College and Pro Football Newsweekly in 1986. The sixth Penn State two-time All-American, Conlan led the 1986 squad in tackles with 79, including a team-high 63 solo stops. In the 1986 National Championship game with Miami (Fla.) in the Fiesta Bowl, Conlan's second interception, and his 38-yard return to the five-yard line, set up the Lions' winning touchdown. The 1987 National Football League Defensive Rookie of the Year and No. 1 draft pick of Buffalo, Conlan played with the Bills (1987-92) and the Los Angeles/St. Louis Rams (1993-95). He was inducted into the National Football Foundation College Football Hall of Fame in 2014.

#### CHRIS CONLIN

Tackle, 1986, Glenside, Pennsylvania, selected by the Football Writers. Although he missed two games with a knee injury, Conlin was one of eight players nominated for the Outland Trophy as the nation's top lineman. A three-year starter, he was chosen by Miami in the fifth round of the 1987 National Football League Draft. He played with the Dolphins (1987) and Indianapolis (1990-91).

#### n.i nozifi

Halfback, 1986, Virginia Beach, Virginia, selected by Walter Camp. It was Dozier's six-yard TD run in the 1987 Fiesta Bowl that brought the Lions their second National Championship. Dozier became the first back to lead Penn State in rushing four consecutive seasons when he posted 811 yards on 171 carries. Dozier was selected in the first round of the 1987 National Football League Draft by Minnesota, where he spent four seasons (1987-90). He played with Detroit in 1991. He also played baseball in the New York Mets' farm system.

#### TIM JOHNSON

Defensive tackle, 1986, Sarasota, Florida, selected by Walter Camp. Johnson led the defensive linemen in tackles with 33 and made five sacks for 30 yards in losses. He was a sixth-round pick by Pittsburgh in the 1987 National Football League Draft. He played with the Steelers (1987-89), Washington (1990-95) and Cincinnati (1996).

#### STEVE WISNIEWSKI

Guard, 1987 and 1988, Houston, Texas, selected by The Sporting News in 1987 and by The Sporting News and the Football Coaches (Kodak) in 1988. The third Penn State offensive lineman to win two-time All-American honors, Wisniewski was a three-year starter and capped his senior season by playing in the Hula and the Japan bowl games. Selected by the Dallas Cowboys as the first pick overall in the second round of the 1989 National Football League Draft, he was immediately traded to the Los Angeles Raiders. Wisniewski played his entire career with the Raiders (1989-2001).

#### ANDRE COLLINS

Inside linebacker, 1989, Cinnaminson, New Jersey, selected by the Football Writers. One of five finalists for the Butkus Award as the nation's top linebacker, Collins' season total of 130 tackles is fourth-best in school history. He also tied Jack Ham's season and career records for punt blocks with three and four, respectively. A second-round pick of the Washington Redskins in the 1990 National Football League Draft, he played with the Redskins (1990-94), Cincinnati (1995-97) and Chicago (1998-99).

#### **BLAIR THOMAS**

Tailback, 1989, Philadelphia, Pennsylvania, selected by Walter Camp and The Football News. Thomas is the only back in Penn State history to gain 1,300 or more yards in two seasons. His lifetime totals are 3,301 rushing and 4,512 all-purpose. Thomas came back from major reconstructive knee surgery to turn in a brilliant senior season with eight 100-yard games, including six straight to close the campaign, and 1,341 yards on 264 carries. He finished 10th in voting for the 1989 Heisman Trophy. As the No. 2 pick overall by the New York Jets in the 1990 National Football League Draft, Thomas became the highest drafted Penn State player at the time since the first combined NFL-American Football League Draft in 1969. Thomas played with the Jets (1990-93), New England (1994), Dallas (1994) and Carolina (1995).

#### DARREN PERRY

Hero, 1991, Chesapeake, Virginia, selected by the Football Writers. Perry led the team with six interceptions, pushing his total to 15 for a share of second place on Penn State's career list. He had back-to-back touchdown interception returns (Boston College, Temple) to tie the Lions' season and career marks. Perry was a Top 20 finalist for the Jim Thorpe Award as the nation's top defensive back. He was an eighth-round pick of the Pittsburgh Steelers in the 1992 National Football League Draft and played with the Steelers from 1992-98, after winning a Starting spot as a rookie. He also played for Baltimore (1999) and New Orleans (2000). He is the safeties coach for the Green Bay Packers and has served as an assistant coach with the Pittsburgh Steelers (2003-06), the Oakland Raiders (2007-08) and Green Bay Packers (2009-14).

#### O.J. McDUFFIE

Wide receiver, 1992, Warrensville Heights, Ohio, selected by the Associated Press, United Press International, Football Coaches, The Football News, Walter Camp, and Athlon Publications. McDuffie broke or tied 15 Penn State receiving, return and all-purpose yardage records. He had a record 63 receptions for 977 yards in 1992. His career total of 125 catches and his season all-purpose yardage (1,831) were records at the time. McDuffie, the first wide receiver to make the list, is eighth on Penn State's all-time chart with 3,817 all-purpose yards. McDuffie played in the 1993 Japan Bowl. He was selected in the first round of the 1993 National Football League Draft by the Miami Dolphins, the 25th player selected overall. He played nine seasons with the Dolphins (1993-2001).

#### LOU BENFATTI

Defensive tackle, 1993, Green Pond, New Jersey, selected by Walter Camp. Started all 49 games in his career and was Penn State's first semifinalist for the Lombardi Award since Sean Farrell in 1981. He was the 60th Penn Stater to earn first-team All-America recognition and the 45th under coach Joe Paterno. Benfatti recorded 64 tackles, six tackles for loss, five sacks, an interception, three pass breakups and one fumble recovery. He also forced a fumble in each of the last four regular-season games. Benfatti made 179 career tackles (109 solo), including 25 tackles for loss, 10 sacks and two interceptions. A team captain, he played in the 1994 East-West Shrine and Senior Bowl games. He played three seasons for the New York Jets (1994-96) after being selected in the third round of the 1994 National Football Leaque Draft.



#### KYLE BRADY

Tight end, 1994, New Cumberland, Pennsylvania, selected by Football Coaches and College Sports Magazine. Brady made his farewell season his best with 27 receptions for 365 yards and an average per catch of 13.5 yards — all career-highs. His intimidating blocking was an important element of Penn State's exceptional rushing attack, which ranked No. 6 nationally with 250.9 ypg. Brady was named first-team All-Big Ten for the second consecutive year. With 76 career receptions, Brady is second only to two-time All-America and Hall of Famer Ted Kwalick among Penn State tight ends. Brady, a first-round pick by the New York Jets in the 1995 National Football League Draft (ninth player overall, third Nittany Lion in the first nine picks), played from 1995-98 with the Jets. He played eight seasons with Jacksonville (1999-2006) and one (2007) for the New England Patriots.

#### KI-JANA CARTER

Running back, 1994, Westerville, Ohio, selected by the Associated Press, United Press International, Football Writers, Walter Camp, Football Coaches, The Sporting News and College Sports Magazine. Carter staked a claim to being one of the most decorated Penn State running backs of all time with a junior season in which he was fourth nationally in rushing (139.9), second in scoring (10.8 ppg) and fifth in all-purpose yardage (158.4). Carter led the Big Ten Conference in all three categories. His 7.8 yards per carry easily was the best among the nation's Top 25 rushers. Carter enjoyed a career game in the season-finale with Michigan State by piling up 227 yards on 27 carries and scoring five touchdowns. Carter was runner-up to Rashaan Salaam of Colorado for the Heisman Trophy and a finalist for the Maxwell Award. His 1994 statistics included 1,539 yards rushing, then the second-best season total in Penn State history, and 23 touchdowns. Carter was named co-MVP of the Rose Bowl with 156 rushing vards on 21 carries, including an 83-vard touchdown bolt on the Nittany Lions' first offensive play. Carter opted to forego his final season of eligibility to enter the pro draft but still earned a position among Penn State's all-time Top 10 in rushing, ranking No. 5 at the time with 2,829 yards in his three seasons. When the Cincinnati Bengals selected him as the first overall player picked in the 1995 National Football League Draft, Carter became the first Nittany Lion to be chosen No. 1. He spent six seasons with the Bengals (1995-2000), two years with Washington (2001-02) and two seasons with the New Orleans Saints (2003-04).

#### KERRY COLLINS

Quarterback, 1994, West Lawn, Pennsylvania, selected by the Associated Press, United Press International, The Football News, Football Writers, Walter Camp and The Sporting News. Collins also captured two of college football's major post-season prizes the Maxwell Award (nation's outstanding player), and the Davey O'Brien Award (nation's top quarterback). Collins finished fourth in the Heisman Trophy balloting and garnered Player of the Year honors from ABC-TV/Chevrolet and the Big Ten. Collins posted the fourth-best season passing efficiency mark in NCAA history (172.8). He broke Penn State season records for total offense (2,660), completions (176), passing yardage (2,679), completion percentage (66.7), yards per attempt (10.15) and passing efficiency (172.86). He had 14 consecutive completions at Minnesota, another school mark. Collins was the linchpin of an explosive offense that shattered 14 school records and led the nation in scoring (47.8 ppg) and total offense (520.2 ypg.). The first-round pick of the Carolina Panthers in the 1995 National Football League Draft and the fifth player selected overall, Collins enjoyed a 17-year career in the NFL. He played for Carolina (1995-98), the New Orleans Saints (part of the 1998 season), the New York Giants (1999-2003), Oakland Raiders (2004-05). Tennessee Titans (2006-10) and the Indianapolis Colts (2011). He capped the 2000 season by leading the Giants to Super Bowl XXXV.

#### **BOBBY ENGRAM**

Wide receiver, 1994, Camden, South Carolina, selected by the Walter Camp. Was the first Penn State receiver to amass more than 1,000 yards in a season, Engram was the initial recipient of the Biletnikoff Award, presented to the nation's top receiver. A three-time first-team All-Big Ten selection, Engram finished the 1994 season with 52 receptions and a record 1,029 yards. He ended his career by making 63 receptions, tied for most in school history, for 1,084 yards (breaking his own mark) and 11 touchdowns in 1995. He capped his career with his selection as the MVP of the 1996 Outback Bowl. Penn State's finest receiver, Engram held 12 school records upon his graduation. The Chicago Bears' second-round pick in the 1996 National Football League Draft, he has played with the Bears (1996-2000), Seattle Seahawks (2001-08) and Kansas City Chiefs (2009). He is an assistant coach with the NFL's Baltimore Ravens.

#### JEFF HARTINGS

Guard, 1994 and 1995, St. Henry, Ohio, selected by the Associated Press and Walter Camp in 1994 and the Football Coaches, United Press International, Walter Camp, and The Sporting News in 1995. Hartings was the cornerstone of a Penn State offensive line that surrendered only three sacks in all of 1994 and helped the Nittany Lions lead the nation in scoring and total offense, setting 14 school records. A starter in the final 31 games of his career at long guard, Hartings was the 11th Nittany Lion to twice earn first-team All-America honors. He was a three-time first-team All-Big Ten choice and a semifinalist for the Rotary Lombardi Award. Hartings also was just the fourth Lion selected to the GTE/CoSIDA Academic All-America first-team on two occasions and was chosen a National Football Foundation and College Football Hall of Fame Scholar-Athlete. Hartings was selected by the Detroit Lions in the first round of the 1996 National Football League Draft. Now retired, he played for the Lions (1996-2000) and the Pittsburgh Steelers (2001-06), earning All-Pro honors in 2004 and '05.

#### KIM HERRING

Free safety, 1996, Solon, Ohio, selected by The Sporting News. A three-year starter, Herring's seven interceptions in his senior season led the Big Ten and were tied for third nationally. Also chosen an Associated Press second-team All-American and first-team All-Big Ten, his 13 career interceptions are the third-highest total in school history. He made 212 career tackles. Selected by the Baltimore Ravens in the second round of the 1997 National Football League Draft, he played with the Ravens (1997-2000), the St. Louis Rams (2001-03) and Cincinnati Bengals (2004-05).

#### **CURTIS ENIS**

Tailback, 1997, Union City, Ohio, selected by the Associated Press, Football Writers and Walter Camp. Enis also was chosen a second-team All-American by The Sporting News and was the Big Ten Offensive Player of the Year. In becoming the 12th Nittany Lion running back named a first-team All-American, Enis rushed for 1,363 yards on 228 attempts (6.0 avg.), a 123.9 ypg. average, and 19 touchdowns. He also made 25 catches for 215 yards and one score. He rushed for more than 100 yards in each of his last eight games to break Blair Thomas' school record. His 17 career 100-yard games are tied for second-best in school annals. Enis became only the fifth Lion to rush for more than 1,000 yards twice in a career and had 3,256 career rushing yards, good for third place. Enis was selected in the first round of the 1998 National Football League Draft by the Chicago Bears, the fifth pick overall. He retired after the 2000 season.



Bobby Engram was the first Penn State receiver to amass more than 1,000 yards in a season and was the inaugural winner of the Biletnikoff Award.

#### LaVAR ARRINGTON

Outside linebacker, 1998-99, Pittsburgh, Pennsylvania, selected by The Sporting News in 1998 and by the Associated Press, Football Coaches, Football Writers, Walter Camp, The Sporting News and The Football News in 1999. He also was a second-team All-American choice of the Associated Press and The Football News in '98. In 1999. he was selected winner of the Butkus Award as the nation's top linebacker and Chuck Bednarik Award as the country's top defensive player. He also was a finalist for the Bronko Nagurski Trophy and Rotary Lombardi Award. The 12th Nittany Lion selected a twotime first-team All-American, Arrington finished ninth in balloting for the 1999 Heisman Trophy. The first sophomore selected Big Ten Defensive Player of the Year in '98. In '99, he made 72 tackles, with 20 TFL, nine sacks, one interception, one forced fumble, two fumble recoveries (one TD) and two blocked kicks. His leaping tackle over the offensive line of an Illinois runner was selected the 1998 Compaq Defensive Play of the Year. Arrington was selected by the Washington Redskins as the second overall pick of the 2000 National Football League Draft and played with the Redskins (2000-05) and the New York Giants (2006), earning Pro Bowl honors in 2001, '02 and '03. He is an NFI Network analyst.

#### **COURTNEY BROWN**

Defensive end, 1999, Alvin, South Carolina, selected by the Associated Press, Football Coaches, Football Writers, Walter Camp, The Sporting News and The Football News. He also was a finalist for the Bronko Nagurski Trophy, Rotary Lombardi Award and Chuck Bednarik Award. Brown shattered school records for career tackles for loss (70) and sacks (33) and the season mark for TFL (29). A three-year starter, he was tied for third in Big Ten career TFL and was named 1999 Big Ten Defensive Player of the Year. The fourth Nittany Lion selected All-Big Ten three times, he finished his career by earning the Hall Foundation Award as the team's Senior MVP. He made 55 tackles (33 solo), with 29 TFL (minus-150), 13.5 sacks (minus-107), an interception (TD) and three forced fumbles. The Cleveland Browns selected Brown as the first overall pick of the 2000 National Football League Draft. He played with the Browns (2000-04) and Denyer Broncos (2005-06).

#### BRANDON SHORT

Middle linebacker, 1999, McKeesport, Pennsylvania, selected by the Associated Press, Football Writers and Walter Camp. He also was chosen a second-team All-American by The Sporting News and third-team by The Football News. A finalist for the Butkus Award as the nation's top linebacker, he and LaVar Arrington were the first teammates to be finalists for the honor. Chosen a team co-captain prior to the season, Short was a four-year starter and two-time firstteam All-Big Ten pick. He concluded his superlative career second on the school's career tackles for loss list with 51, the 17th-best total in Big Ten annals. He also was sixth on the school career tackles list with 273. Just the 12th Nittany Lion to crack 100 tackles in a season. he had 10 or more stops six times in '99. Short led the Lions with 103 tackles (62 solo), including 12 TFL, four sacks, three pass breakups, a fumble recovery, an interception and a blocked kick. He was the North squad's Defensive MVP in the Senior Bowl. Short was selected by the New York Giants in the fourth round of the 2000 National League Draft and played with the Giants (2000-03, 06) and the Carolina Panthers in (2004-05).

#### MICHAEL HAYNES

Defensive end, 2002, Columbus, New Jersey, selected by the Football Writers. He also was a second-team All-America selection by the Associated Press and The Sporting News. Haynes was one of four finalists for the inaugural Ted Hendricks Defensive End of the Year Award and was the 2002 Big Ten Defensive Player of the Year. He led the Big Ten in sacks (15.0 for minus-126 yards), tackles for loss (23 for minus-140 yards) and with a school-record seven forced fumbles. Haynes recorded 80 tackles, recovered one fumble, made four pass breakups and logged at least one tackle for loss in every game. His 15 sacks tied Larry Kubin's school season record and ranked fifth nationally. His 25.5 career sacks were good for third place at Penn State. A first-team All-Big Ten selection, his 23 TFL on the season were tied for second-best at Penn State. In the 2003 Senior Bowl, Haynes was selected the North's Defensive MVP. The Chicago Bears selected Haynes with the No. 14 overall pick in the first round of the 2003 National Football League Draft. He played three seasons (2003-05) for the Bears and one year for the New Orleans Saints (2006).

#### LARRY JOHNSON

Running back, 2002, State College, Pennsylvania, selected by the Football Coaches, Associated Press, Football Writers, The Sporting News and Walter Camp. Johnson also was the recipient of the Maxwell and Walter Camp Player of the Year Awards and the Doak Walker Award, presented to the nation's top running back. He was third in balloting for the Heisman Trophy and was the Chevrolet National Offensive Player of the Year. A unanimous first-team All-Big Ten selection, Johnson became just the ninth player in NCAA Division I-A history — and the first in the 107-year history of the Big Ten Conference — to rush for more than 2,000 yards in the regularseason. He finished the season with 2,087 yards on 271 carries, for an outstanding 7.7 average, and 20 rushing touchdowns. Johnson led the nation in rushing (160.5 ypg) and all-purpose yardage (204.2) and was fourth in scoring (10.8 ppg). He became the first Nittany Lion to lead the nation in rushing or all-purpose yardage. Johnson shattered the Penn State game rushing record three times and blew by the 200-yard mark on four occasions, becoming the first Lion ever to post four 200-yard games in a season or career. His final recordbreaking effort was a spectacular 327 yards at Indiana. He also tallied 279 yards against Illinois, 257 against Northwestern and 279 yards — all in the first half — in his home-finale with Michigan State. His 2,655 all-purpose yards in 2002 shattered the Penn State record by more than 800 yards and were the fifth-highest total in NCAA history. His 5,045 career all-purpose yards also were a school record. Johnson was selected by the Kansas City Chiefs in the first round of the 2003 National Football League Draft. He played six seasons (2003-08) with the Chiefs and was selected All-Pro in 2005 and 2006. He set a National Football League record in 2006 for the most carries in a season. Johnson joined the Cincinnati Bengals in 2009 and was with the Washington Redskins in 2010 and the Miami Dolphins in 2011.

#### JIMMY KENNEDY

Defensive tackle, 2002, Yonkers, New York, selected by The Sporting News and Walter Camp. He also was a third-team All-America choice by the Associated Press. A four-year starter, Kennedy was named the 2002 Big Ten Defensive Lineman of the Year and was a two-time first-team All-Big Ten selection. He recorded 87 tackles during the 2002 season, second on the squad, and the most by a Penn State defensive tackle since starting Big Ten play in 1993. A semifinalist for the Lombardi Award, he ranked fourth in the Big Ten with 16 tackles for loss, made 5.5 sacks and broke up three passes in 2002. Kennedy finished his career with 39 tackles for loss. He tied the Penn State record with four sacks and made five tackles for loss in a win at Wisconsin. The St. Louis Rams made Kennedy the No. 12 overall selection in the first round of the 2003 National Football League Draft. He played for the Rams (2003-06), the Chicago Bears (2007), split the 2008 season between the Jacksonville Jaguars and the Minnesota Vikings, and played for the Vikings in 2009 and 2010. He helped the New York Giants win Super Bowl XLVI during the 2011 season.

#### TAMBA HALI

Defensive end, 2005, Teaneck, New Jersey, selected by the American Football Coaches Association, Associated Press, Football Writers Association of America, The Sporting News and Walter Camp Football Foundation. Hali was a finalist for the Nagurski Trophy, presented to the nation's top defensive player, and the Ted Hendricks Defensive End of the Year Award. Hali was a unanimous selection as the Big Ten Defensive Lineman of the Year and first-team All-Big Ten. He led the conference with 11.0 sacks and 17.0 tackles for loss. Hali made 65 tackles, with 17 TFL (minus-86), 11 sacks (minus-79), four pass breakups and a forced fumble, which the Lions recovered in the waning minutes to preserve a 17-10 win over Ohio State. Hali's 36 career TFL are tied for 11th in program history. The first-round pick of the Kansas City Chiefs in the 2006 National Football League Draft. Hali has played 10 seasons (2006-15) for the Chiefs. He led the AFC in sacks in 2010 and was selected to the Pro Bowl in 2010, 2011. 2012, 2013, 2014 and 2015. He is also a two-time second-team All-Pro selection.

#### PAUL POSLUSZNY

Outside linebacker, 2005-06, Aliquippa, Pennsylvania, selected by the Associated Press, Football Writers Association of America, The Sporting News and Walter Camp Football Foundation in 2005 and the AP and Walter Camp Football Foundation in 2006. Posluszny became just the second two-time winner of the Chuck Bednarik Award, presented to the nation's top defensive player, in 2006. In 2005, he also won the Butkus Award, presented to the nation's top linebacker and was a finalist for the '06 honor. The 13th Nittany Lion to be named a two-time first-team All-American, Posluszny also was a two-time finalist for the Rotary Lombardi Award. He was selected Big Ten Defensive Player of the Week a conference-record five times in his career. The Nittany Lions' first two-time team captain since 1968-69, he became Penn State's career tackle leader with 372. A starter in the last 37 games of his career, Posluszny became the first Nittany Lion to lead the team in tackles three times and to post three 100-tackle seasons, recording 116 in 2006. Posluszny also was a two-time first-team ESPN The Magazine Academic All-American and was selected the 2006 Academic All-American of the Year among Division I football players. He and Jeff Hartings (1994-95) are the only Nittany Lions to earn first-team All-America and Academic All-America honors twice. The Buffalo Bills' second pick of the second round in the 2007 NFL Draft, he played four seasons (2007-10) with the Bills and five seasons for the Jacksonville Jaguars (2011-15).

#### DAN CONNOR

Linebacker, 2006-07, Wallingford, Pennsylvania, selected by The Sporting News in 2006 and the Associated Press, Walter Camp Football Foundation and ESPN.com in 2007. Connor was the recipient of the 2007 Chuck Bednarik Award, presented to the nation's top defensive player, giving Penn State three consecutive recipients of the honor. He also was a finalist for the Butkus Award and was a semifinalist for Walter Camp Player of the Year and the Rotary Lombardi Award. The 14th Nittany Lion to be named a two-time first-team All-American, Connor finished his career as Penn State's all-time leader with 419 tackles. A tri-captain, Connor was named Big Ten Defensive Player of the Week four times in his career and Walter Camp National Defensive Player of the Week twice in 2007. A starter in the last 33 games of his career, he made 145 stops in 2007, the second-highest total in school season history. Connor was a thirdround pick of the Carolina Panthers in the 2008 National Football League Draft. His first season with the Panthers was cut short by a torn ACL. He played for Carolina through 2011, with the Dallas Cowboys in 2012, and with the New York Giants in 2013 before resigning with Carolina for the remainder of the 2013 season.

#### AARON MAYBIN

Defensive end, 2008, Ellicott City, Maryland, selected by the Associated Press, Football Writers Association of America and Walter Camp Football Foundation. The Sporting News and Sl.com named him a second-team All-American. Maybin was one of three finalists for the Bednarik Award, presented to the nation's top defensive player, and was selected the 2008 National Defensive Player of the Year by the Pigskin Club of Washington, D.C. He also was among the six finalists for the Ted Hendricks Defensive End of the Year Award. A first-team All-Big Ten selection, Maybin was seventh in the nation with 12 solo sacks and was tied for ninth nationally with 20 tackles for losses. He made 49 tackles (30 solo) and also recorded three pass breakups during the 2008 season. He was the No. 11 overall selection, by the Buffalo Bills, in the 2009 NFL Draft. He played with the Buffalo Bills in 2009-10, the New York Jets in 2011-12 and the Toronto Argonauts in the Canadian Football League in 2013.



Paul Posluszny was a two-time winner of the Bednarik Award and was the first Nittany Lion to lead the team in tackles three times.





Devon Still was a unanimous All-American after finishing second in the Big Ten in solo tackles for loss.

#### A.O. SHIPLEY

Center, 2008, Coraopolis, Pennsylvania, selected by ESPN.com, the Football Writers Association of America and the Walter Camp Football Foundation. He also earned second-team All-America honors from the Associated Press and Sl.com. Shipley was the recipient of the Dave Rimington Trophy, becoming the first Nittany Lion to be selected the nation's outstanding center since the award's inception in 2000. The 2008 Big Ten Offensive Lineman of the Year, Shipley anchored Penn State's offensive line, helping the Lions lead the Big Ten in total and scoring offense, ranking second in rushing and third in passing offense. He played a major role in helping Penn State lead the Big Ten (No. 4 in the nation) in fewest sacks allowed in 2008. A co-captain and first-team All-Big Ten selection in 2007 and '08, Shipley started the final 39 games of his career at center. He played for the Indianapolis Colts (2012, 2014), the Baltimore Ravens (2013) and the Arizona Cardinals (2015).

#### JARED ODRICK

Defensive tackle, 2009, Lebanon, Pennsylvania, selected by the American Football Coaches Association and CBSsports.com. He also received All-America honors from the Associated Press, The Sporting News and Rivals.com. Odrick became the sixth Penn State defensive lineman to earn first-team All-America accolades since 1999. The Big Ten coaches selected Odrick the 2009 Defensive Player of the Year and Defensive Lineman of the Year. He became the first interior defensive lineman selected for the Big Ten's top defensive honor since Dan Wilkinson in 1993. Odrick garnered firstteam all-conference honors for the second consecutive year. He was No. 7 in the Big Ten with 7.0 sacks. Odrick was fifth on the team with 43 tackles and had 11.0 tackles for loss (minus-72), a blocked field goal in the win at Northwestern during the 2009 season. Odrick played three seasons with the Miami Dolphins after being selected in the first round of the 2010 NFL Draft. He joined the Jacksonville Jaguars in 2015.

#### STEFEN WISNIEWSKI

Guard, 2010, Bridgeville, Pennsylvania, selected by the American Football Coaches Association. He also received All-America honors from the Associated Press, Walter Camp Football Foundation, CBSsports.com, Rivals.com and Scout.com. Wisniewski became the 11th Penn State offensive lineman to receive first-team All-America honors under Joe Paterno. He was first-team All-Big Ten in 2009 and 2010 and became the Nittany Lions' eighth three-time all-conference honoree. A starter in 38 of the last 39 games of his career, Wisniewski became the program's first three-time CoSIDA Academic All-American, earning first-team honors in 2009 and '10. He also was selected a National Football Foundation College Football Hall of Fame Scholar-Athlete and was named to the AFCA Good Works Team. Wisniewski, a second-round pick by the Oakland Raiders in the 2011 NFL Draft, played four seasons with the Raiders before moving to the Jacksonville Jaguars in 2015. He is currently with the Philadelphia Eagles.

#### **DEVON STILL**

Defensive tackle, 2011, Wilmington, Del., selected by the Associated Press, Walter Camp Football Foundation, Football Writers Association of America, The Sporting News, Pro Football Weekly, CBSsports.com, ESPN.com, Sl.com, Rivals.com, FoxSportsNet.com and Yahoo! Sports. Still became the sixth Penn State defensive lineman to earn first-team All-America accolades since 2002. Still was a finalist for the Chuck Bednarik Award, Bronko Nagurski Trophy and Outland Trophy. A two-year starter, who overcame two serious injuries early in his career, Still was selected the 2011 Big Ten Smith-Brown Defensive Lineman of the Year and the conference's Nagurski-Woodson Defensive Player of the Year. He was second in the Big Ten in solo tackles for loss with 15, made 4.5 sacks (minus-36) and recorded 55 total tackles, with one forced fumble and one fumble recovery. He was selected by the Cincinnati Bengals in the second round of the 2012 NFL Draft and has played three seasons with the Bengals. He signed a futures contract with the Houston Texans in January 2016.

#### MICHAEL MAUTI

Linebacker, 2012, Mandeville, Louisiana, selected by ESPN.com. He was a semifinalist for the Butkus Award and was selected the Big Ten Butkus-Fitzgerald Linebacker of the Year. Returning to the field after his second serious knee injury, Mauti earned first-team All-Big Ten honors from the coaches and media. A passionate leader and team co-captain, Mauti was the only Big Ten player ranked in the top 10 in the conference in tackles (6th, 96), interceptions (7th, 3) and forced fumbles (3rd, 3). He also led the Big Ten in interception return yards (125). Mauti recorded 4.0 TFL, 2.5 sacks (minus-25), three interceptions, three forced fumbles, one fumble recovery and two pass breakups in 2012. He was selected Penn State's 2012 Outstanding Senior Player. He played for the Minnesota Vikings two seasons (2013-14) after being a seventh-round pick in the 2013 NFL Draft. He joined the New Orleans Saints in 2015.



Carl Nassib led FBS in sacks (15.5) and forced fumbles (6) en route to winning three national awards

#### ALLEN ROBINSON

Wide receiver, 2013, Southfield, Michigan, selected by Sporting News and CBSSports.com. Robinson also earned second-team All-America honors from the Football Writers Association of America and Sl.com and third-team accolades by the Associated Press. The 2012 and 2013 Big Ten Richter-Howard Receiver of the Year, Robinson was the first player since at least 1985 to lead the conference in receptions and receiving yardage in consecutive seasons. His combined 174 receptions and 2,445 receiving yards in 2012-13 rank No. 3 in Big Ten history for consecutive seasons. A semifinalist for the 2013 Biletnikoff Award as a junior, Robinson attained firstteam All-Big Ten honors from the coaches and media in 2012 and '13. He led the Big Ten with school season records in receptions (97) and receiving yardage (1,432) for the second consecutive year. He made six TD catches in 2013 (17 career, fifth place). Robinson ranks second in school career receptions (177) and third in career receiving yardage (2,474 yards), with numbers compiled almost entirely in the 2012 and '13 seasons (3 catches for 29 yards in 2011). His eight 100-yard receiving games in 2013 also were a Penn State season record. Allen plays for the Jacksonville Jaguars, who selected him in the second round of the 2014 NFL Draft. He was selected to the Pro Bowl in 2015.

#### CARL NASSIB

Defensive end, 2015, West Chester, Pennsylvania, selected by AFCA, FWAA, Walter Camp, Associated Press, Sporting News, ESPN.com, Sl.com, CBS Sports and Athlon Sports. Nassib became the 13th unanimous consensus All-American in program history and the 41st overall after a superb senior campaign. He was also the winner of the the 46th Rotary Lombardi Award for the nation's top lineman (offense or defense) or linebacker, the 14th Ted Hendricks Award for the nation's top defensive end and the Lott IMPACT Trophy for the top defensive player that represent the qualities embodied by Hall of Famer Ronnie Lott - Integrity, Maturity, Performance, Academics, Community and Tenacity. He was named the CBS Sports National Defensive Player of the Year, as well. Nassib was also a finalist for the Burlsworth Trophy (top player that started his career as a walk-on), the Nagurski Trophy (nation's top defensive player) and Bednarik Award (nation's top defensive player). The West Chester, Pennsylvania native was picked as the Big Ten's Nagurski-Woodson Defensive Player of the Year and earned first team All-Big Ten honors. Despite playing only four snaps in the last two regularseason games due to injury, Nassib led FBS in sacks (15.5) and forced fumbles (6) and was 11th in FBS and second in the Big Ten in tackles for loss (19.5). He became the first Nittany Lion to lead the nation in sacks and forced fumbles and joined placekicker Matt Bahr (1978) and running back Larry Johnson (2002) as the only Penn Staters to lead the nation in two statistical categories in the same season. He is the first Nittany Lion to lead the country in a statistical category since Larry Johnson's 2002 rushing title. With one sack at Northwestern, Nassib broke the Penn State singleseason sacks record by upping his total to 15.5. He surpasses the mark of 15 sacks set by Larry Kubin (1979) and Michael Haynes (2002). Nassib was selected in the third round of the 2016 NFL Draft by the Cleveland Browns.

Abbey, DonAbran, WallyAdams, Anthony	
Adams, Anthony	
Adams, Askari	
Adams, Charlie	
Addie, Walt	
Adessa, Joe	
Adkins, Henry	
Ahrenhold, Frank	
Ahrenhold, Tyler	
Alberigi, Ray	1955-56
Alexander, Dave	1959-60
Alexander, Mike	
Alexander, Rogers	
Alford, Jay	
Alfreno, Jesse	
Alguero, Anthony	
Alleman, Ronald	
Allen, Bruce	1944
Allen, Doug 197	
Allen, George	
Allen, Marcus	
Allen, Mark Allen, Robert	
Allerman, Kurt	
Alpert, George	
Alston, Chris	
Alston, Kyle	
Alter, Spike	
Amos, Adrian	
Amprim, L.R	
Anders, Paul	
Anderson, Bill	
Anderson, Danne	
Anderson, Dick	
Anderson, Jeff	
Anderson, Richie	
Anderson, Richy	
Anderson, Wilson	
Andress, John	
Andrews, Fritz	
Andrews, Kenn	
Andronici, Bob	
Angevine, Leon	
Anthony, Joseph	
Antolick, Lance	
Apke, Troy	2014-16
Arbuthnot, James	1901-03
Arbuthnot, James Archie, Mike	1901-03 1992-95
Arbuthnot, James Archie, Mike Arcidiacono, Mark	1901-03 1992-95 2012
Arbuthnot, James Archie, Mike Arcidiacono, Mark Argenta, Ron	1901-03 1992-95 2012 1975-76
Arbuthnot, JamesArchie, MikeArcidiacono, MarkArgenta, RonArgiriadi, Tim	1901-03 1992-95 2012 1975-76 1998
Arbuthnot, James Archie, Mike Arcidiacono, Mark Argenta, Ron Argiriadi, Tim	1901-03 1992-95 2012 1975-76 1998 1951-54
Arbuthnot, JamesArchie, MikeArcidiacono, MarkArgenta, RonArgiriadi, TimArguriadi, TimArnst, JohnArnst, John	1901-03 1992-95 2012 1975-76 1951-54 1956
Arbuthnot, JamesArchie, MikeArcidiacono, MarkArgenta, RonArgiriadi, TimArnelle, JesseArnst, JohnArnigton, LaVar	1901-03 1992-95 2012 1975-76 1998 1951-54 1957-99
Arbuthnot, James	1901-03 1992-95 2012 1975-76 1998 1951-54 1997-99 1922-24
Arbuthnot, James	1901-03 1992-95 2012 1975-76 1998 1951-54 1997-99 1922-24 1979-82
Arbuthnot, James	1901-03 1992-95 2012 1975-76 1998 1951-54 1997-99 1922-24 1979-82
Arbuthnot, James	1901-03 1992-95 2012 1975-76 1998 1951-54 1956-54 1997-99 1922-24 1979-82 1991 2008-11
Arbuthnot, James	1901-03 1992-95 2012 1975-76 1998 1951-54 1956-54 1997-99 1922-24 1979-82 1991 2008-11
Apke, Troy	1901-03 1992-95 2012 1975-76 1998 1951-54 1956 1997-99 1922-24 1979-82 1991 2008-11 1890-94 1992-95
Arbuthnot, James	1901-03 1992-95 2012 1975-76 1998 1951-54 1956 1997-99 1922-24 1979-82 1991 2008-11 1890-94 1992-95
Arbuthnot, James	1901-03 1992-95 2012 1975-76 1998 1951-54 1956 1997-99 1922-24 1979-82 1991 2008-11 1890-94 1992-95 1967-68 2006 1889-91
Arbuthnot, James	1901-03 1992-95 2012 1975-76 1998 1951-54 1956 1997-99 1922-24 1979-82 1991 2008-11 1890-94 1992-95 1967-68 2006 1889-91

В
Baer, Ray1920-21
Baggett, Matt1988-91
Bahr, Chris1973-75
Bahr, Matt1976-78
Bailey, Don 1952-54
Baiorunos, Jack 1972-74
Baker, Chris2007
Baker, Joe2012
Baker, Ralph
Balthaser, Don1952-54
Banbury, J.R
Baney, Matt2015
Banks, Bill1975-77
Bannon, Bruce1970-72
Baran, Stan1969
Barantovich, Alex 1936-38
Barber, Stew1958-60
Barber, W.B1950
Barclay, Watson1887
Barham, Quinn2010-11
Barkley, Saquon
Barnes, Deion2012-14
Barnett, W.D
Barney, Tarow2014
Barninger, Michael1995
Barowski, Sean1987
Barr, Adam 1904-05
Barr, Jim1949-51
Barr, Tom1981-82
Barrett, Dick1965
Barrett, Fritz1910
Barron, A.M 1910, 1913-14
Barry, P.A1911
Bars, Brad
Bartek, Len
Barth, Lou1934-36
Barvinchak, Dick1973, 1975
Bassett, Bob
Batdorf, John1930
Bates, Ryan2016
Battaglia, Mark 1980-82
Baublitz, Kyle2011-13
Bauer, Trey1984-87
Baugh, Kevin
Beachum, Brandon
Beatty, Charles
Bebout, James
Beck, Carl1916, 20 Beckish, Mike1984-86
Beckwith, Dan1971
Bedenk, Joe1921-23
Bedick, Tom1962-63
Bedoski, A.J1931-33
Beh, Noah2015
Bell, Brandon2013-16
Bell, Chris2006-07
Bell, Fred 1945-47
Bell, Imani
Bellamy, Herb1984
Bellamy, Irv
Bellas, Albert
Bellas, Joe
Benfatti, Dave

Benjamin, Chuck	
Bennett, Robert	
Benson, Brad	1974-76
Bentz, Newsh	
Berfield, Wayne	1958, 1960
Bergman, Bud	
Bergstrom, Jeff Bernier, Kurt	
Berry, Parker	
Berryman, Punk	
Betts, Arthur	
Biesecker, Art	
Bill, Tom	
Biondi, Dan	1979-82
Bisson, Jason	2000
Black, Jim	
Blackledge, Todd	
Blacknall, Saeed	
Blair, R.W	
Blair, W.A	
Blanchard, Kevin	
Blank, Paul	
Blasenstein, Joe	
Bleamer, Jeff	1973-74
Blick, John	
Blockson, Charlie	
Blosser, Mick	
Bochna, Derek	
Bodle, Dave	1977
Bohart, Joe	
Bohn, Wellington	1899-1900
Bolden, Rob	
Bolinsky, Rick	
Bonham, Jim Boone, Ed	
Boone, Jeremy	2007-09
Booth, John	
Botts, Mike	
Botula, Pat	
Bowden, A.T	
Bowen, Manny	
Bower, James	
Bowes, Bill	
Bowman, Kirk Bowman, NaVorro	
Boyce, Drew	
Boyd, James	
Boyle, Rusty	
Bozick, John	
Brackett, Brett	2007-10
Braddock, Edward	1929
Bradley, Dave	1966-68
Bradley, Jim	
Bradley, Matt	
Bradley, Tom	
Branch Bruco	
Branch, Bruce Bratton, Rod	
Breneman, Adam	
Brennan, Thad	
Bresecker, A.S	
Brewster, Jesse	
Brezna, Steve	
Briggs, Bernard	
Bronson, John	
Brosky, Bernard	
Brown, Cam Brown, Conrad	2016 1950

C	
Byers, P.J	2012
Bycoskie, Drew	
Buzin, Rich	1004-0
Buzin, Mike	
Butya, Jeff	./-37 100
Buttle, Greg	2012-13 1072 71
Butterworth Alex	
Butler, Deon Butterfield, Dick	
Burton, Dorian Bush, John	
Burns, Harry Burton, Dorian	יחחר וחחר
Burns, Billy	1700-03 1900
Burkhart, Chuck	1968-60
Burger, Todd	1989-91
Bunn, Ken	1949-50
Bulvin, Jerry	1970
Bullock, Darryl	
Buckwalter, Cliff	1974
Buck, Randy	2002
Buchman, Barry	1985
Buchholz, Ryan	2016
Buchan, Sandy	1962-64
Brzenchek, Dave	1990
Bruno Jr., John	1984-86
Bruno, John C	1956
Brunie, Jeff	1982
Bruhn, Earl	1944
Brubaker, Jeff	1988
Brozeski, Brian	
Brown, Torrence	
Brown, Sydney	1891-92
Brown, Sparky	1940, 1942-43
Brown, Rick	1971-72
Brown, Levi	2003-06
Brown, Keith	198
DIOWII, JUSUII	2009-1
Brown, Justin Brown, Justin	70-6/לו
Brown, Jim	۱۵۲۵ ۱۵۲۵ م
Brown, Ivan	1919
Brown, George	
Brown, Gary	1987-90
Brown, Ed	189
Brown, Dontey	
Brown, Cuncho	1995-98
Brown, Craig	1977
Brown, Courtney	1996-99
	•

և	
Cabinda, Jason	2014-16
Cadogan, Gerald	2006-08
Calderone, Jack	1955-56
Caldwell, J.W	1955
Campbell, Bob	1966-68
Campbell, Charles	1905-06
Campbell, Chris	1994-96
Campbell, Christian	2014-16
Campbell, Kevin	1984
Capone, Gino	2000-03
Capozzolli, Tony	1976
Cappelletti, John	1971-73
Cappelletti, Mike	1976
Caprara, Babe	1956-57
Capretto, Bob	1966-67
Caravella, Rich	1975
Carlson, Cory	1994-95
Carraher, Scott	1983
Carroll, Mike	1996
Carson, Glenn	2010-13
Carter, Brent	2007-09

Carter, Gary	1968-70
Contain Victoria	1002.04
Carter, Ki-Jana	
Carter, Kyle	. 2012-15
Cartwright, C.R 1887	. 1989-91
Cartwright, Mike	
Cartwright, wike	1701
Caruso, Jordan1	997-2000
Case, Frank	1980
Casey, Rashard1	
Caskey, Howard	
Castignola, Jack	1943
Castor, Cody	
Caum, Don	
Caye, Ed	. 1957-60
Cefalo, Jim	1974-77
Ceh, Bob	
Cenci, Aldo	
Cerimele, Mike1	998-2000
Chamberlain, Rich	
Charles, Irvin	
Cherewka, Mark	1980
Cherundolo, Chuck	1934-36
Cherry, Tom	1908
Chiappialle, Cole	. 2013-14
Chisley, Lavon	2002-04
Chizmar, Brian	1006 00
CIIIZIIIdi, Diidii	. 1900-09
Christian, Greg	.1973,75
Chuckran, John 1944	. 1948-49
Cianciolo, Joe	
Cianciolo, Paul	2008
Cimino, Pete	1959
Cino, John	
Cirafesi, Wally19	967, 1969
Cisar, Chris1988, 19	990, 1992
Clair, Eric	
Clapper, John	1004 07
Clanner John	
Clark, Bruce	
Clark, Bruce	. 1976-79
Clark, Bruce Clark, Daryll	. 1976-79 . 2006-09
Clark, Bruce Clark, Daryll Clark, Dave	. 1976-79 . 2006-09 . 1985-86
Clark, Bruce Clark, Daryll Clark, Dave Clark, Harold	. 1976-79 . 2006-09 . 1985-86 . 1913-16
Clark, Bruce Clark, Daryll Clark, Dave Clark, Harold	. 1976-79 . 2006-09 . 1985-86 . 1913-16
Clark, Bruce Clark, Daryll Clark, Dave Clark, Harold Clark, John	. 1976-79 . 2006-09 . 1985-86 . 1913-16 . 1911-13
Clark, Bruce	. 1976-79 . 2006-09 . 1985-86 . 1913-16 . 1911-13 1952
Clark, Bruce	. 1976-79 . 2006-09 . 1985-86 . 1913-16 . 1911-13 1952 1987
Clark, Bruce	. 1976-79 . 2006-09 . 1985-86 . 1913-16 . 1911-13 1952 1987
Clark, Bruce	. 1976-79 . 2006-09 . 1985-86 . 1913-16 . 1911-13 1952 1987 . 1985-87
Clark, Bruce	. 1976-79 . 2006-09 . 1985-86 . 1913-16 . 1911-13 1952 1987 . 1985-87 . 1995-97
Clark, Bruce	. 1976-79 . 2006-09 . 1985-86 . 1913-16 . 1911-13 1952 1987 . 1985-87 . 1995-97 1888
Clark, Bruce	. 1976-79 . 2006-09 . 1985-86 . 1913-16 . 1911-13 1952 1987 . 1985-87 . 1995-97 1888
Clark, Bruce	. 1976-79 . 2006-09 . 1985-86 . 1913-16 . 1911-13 1952 1987 . 1985-87 . 1995-97 1888 1983
Clark, Bruce	. 1976-79 . 2006-09 . 1985-86 . 1913-16 . 1911-13 1952 1987 . 1985-87 . 1995-97 1888 1983
Clark, Bruce	. 1976-79 . 2006-09 . 1985-86 . 1913-16 . 1911-13 1952 1987 . 1985-87 . 1995-97 1888 1983 2009 . 1985-87
Clark, Bruce	. 1976-79 . 2006-09 . 1985-86 . 1913-16 . 1911-13 1952 1987 . 1985-87 . 1995-97 1888 1983 2009 . 1985-87 . 1962-63
Clark, Bruce	. 1976-79 . 2006-09 . 1985-86 . 1913-16 . 1911-13 1952 1987 . 1985-87 . 1995-97 1888 1983 2009 . 1985-87 . 1962-63
Clark, Bruce	. 1976-79 . 2006-09 . 1985-86 . 1913-16 . 1911-13 1952 1987 . 1995-97 1888 1983 2009 . 1985-87 . 1962-63 . 1983-86
Clark, Bruce	.1976-79 .2006-09 .1985-86 .1913-16 .1911-13 1952 1987 .1995-97 1888 1983 2009 .1985-87 .1962-63 .1983-86
Clark, Bruce	.1976-79 .2006-09 .1985-86 .1913-16 .1911-13 1952 1987 .1985-87 .1995-97 1983 2009 .1985-87 .1962-63 .1983-86
Clark, Bruce	.1976-79 .2006-09 .1985-86 .1913-16 .1911-13 1952 1987 .1985-87 .1995-97 1983 2009 .1985-87 .1962-63 .1983-86
Clark, Bruce	. 1976-79 . 2006-09 . 1985-86 . 1913-16 . 1911-13 1952 
Clark, Bruce	. 1976-79 . 2006-09 . 1985-86 . 1913-16 . 1911-13 1952 1987 . 1985-87 1983 
Clark, Bruce	.1976-79 .2006-09 .1985-86 .1913-16 .1911-1319521987 .1985-87 .1995-9718882009 .1985-87 .1962-63 .1983-861967 .1977-78 .1974-75 .2008-101916
Clark, Bruce	. 1976-79 . 2006-09 . 1985-86 . 1913-16 . 1911-13 1952 1985-87 . 1995-97 1888 1983 
Clark, Bruce	. 1976-79 . 2006-09 . 1985-86 . 1913-16 . 1911-13 1952 1985-87 . 1995-97 1888 1983 
Clark, Bruce	.1976-79 .2006-09 .1985-86 .1913-16 .1911-1319521987 .1995-9718882009 .1985-87 .1962-63 .1983-861967 .1977-78 .1974-75 .2008-101916 .1932-33
Clark, Bruce	.1976-79 .2006-09 .1985-86 .1913-16 .1911-1319521985-87 .1995-9718882009 .1985-87 .1962-63 .1983-861967 .1977-78 .27048-701916 .1932-33 .1996-99
Clark, Bruce	. 1976-79 . 2006-09 . 1985-86 . 1913-16 . 1911-13 
Clark, Bruce	. 1976-79 . 2006-09 . 1985-86 . 1913-16 . 1911-13 
Clark, Bruce	. 1976-79 . 2006-09 . 1985-86 . 1913-16 . 1911-13 
Clark, Bruce	. 1976-79 . 2006-09 . 1985-86 . 1913-16 . 1911-13 
Clark, Bruce	. 1976-79 . 2006-09 . 1985-86 . 1913-16 . 1911-13 
Clark, Bruce	. 1976-79 . 2006-09 . 1985-86 . 1913-16 . 1911-1319521985-87 . 1995-9718832009 . 1985-87 . 1962-63 . 1983-861967 . 1977-78 . 1974-75 . 2008-101916 . 1932-33 . 1996-99 . 1970-71 . 1996-97 . 1996-97 . 1996-97 . 1986-89 . 1983-86
Clark, Bruce	. 1976-79 . 2006-09 . 1985-86 . 1913-16 . 1911-1319521985-87 . 1995-9718832009 . 1985-87 . 1962-63 . 1983-861967 . 1977-78 . 1974-75 . 2008-101916 . 1932-33 . 1996-99 . 1970-71 . 1996-97 . 1996-97 . 1996-97 . 1986-89 . 1983-86
Clark, Bruce	.1976-79 .2006-09 .1985-86 .1913-16 .1911-1319521985-87 .1995-97188819832009 .1985-87 .1962-63 .1983-861967 .1977-78 .1974-75 .2008-101916 .1932-33 .1996-99 .1970-71 .80, 1982 .1994-97 ,1996-97 .1986-89 .1983-86
Clark, Bruce	.1976-79 .2006-09 .1985-86 .1913-16 .1911-1319521985-87 .1995-97188819832009 .1985-87 .1962-63 .1983-861967 .1977-78 .1974-75 .2008-101916 .1932-33 .1996-99 .1970-71 .80, 1982 .1994-97 .1996-97 .1986-89 .1983-86 ,1931-32 .1989-91
Clark, Bruce	.1976-79 .2006-09 .1985-86 .1913-16 .1911-1319521985-87 .1995-9718882009 .1985-87 .1962-63 .1983-861967 .1977-78 .1974-75 .2008-101916 .1932-33 .1996-99 .1970-71 .80 .1994-97 .1986-89 .1988-86 .1931-32 .1989-91
Clark, Bruce	.1976-79 .2006-09 .1985-86 .1913-16 .1911-1319521987 .1995-9718882009 .1985-87 .1962-63 .1983-861967 .1977-78 .1974-75 .2008-101916 .1932-33 .1996-99 .1970-71 .80, 1982 .1994-97 ,1996-97 .1986-89 .1931-32 .1983-86 ,1931-32 .1989-94
Clark, Bruce	.1976-79 .2006-09 .1985-86 .1913-16 .1911-1319521987 .1995-9718882009 .1985-87 .1962-63 .1983-861967 .1977-78 .1974-75 .2008-101916 .1932-33 .1996-99 .1970-71 .80, 1982 .1994-97 ,1996-97 .1986-89 .1931-32 .1983-86 ,1931-32 .1989-94
Clark, Bruce	.1976-79 .2006-09 .1985-86 .1911-1319521987 .1995-9718882009 .1985-87 .1962-63 .1983-861967 .1977-78 .1974-78 .1974-79 .1976-97 .1986-89 .1983-86 .1983-86 .1994-97 .1986-89 .1983-86 .1983-86 .1983-86 .1994-97 .1986-99 .1993-94

Benfatti, Lou ...... 1990-93

# E ALL-TIME FOOTBALL LETTERMEN

Conforto, Mike	1978
Conlan, Shane	1983-86
Conlin, Chris	
Conlin, Keith	1992-95
Conlin, Kevin	1996-97
Conn, Donald	1931
Connor, Dan	2004-07
Conover, Larry	1916-17, 1919
Contz, Bill	1980-82
Conway, Brett	1993-96
Cooney, Larry	. 1944-45, 1947-48
Cooper, Eufard	1985
Cooper, Jake	2015-16
Cooper, Mike	1968-70
Cooper, William	1933, 1935
Corbett, Wayne	1965-66
Corbin, Cliff	1977
Corrado, Daniel	2005
Correal, Chuck	1977-78
Cosby, T.C	2002-03
Costlow, Dave	
Cothran, Curtis	2015-16
Cothren, Parker	2014-16
Coulson, Bob	1906-07
Cousins, Kevin	2008
Craft, George	
Crawford, Jack	
Crawford, Rowan	1943
Crenshaw, Sam	
Cripps, R.J	1950-51
Cromwell, Troy	1986
Cronin, Paul	
Crosby, Ron	
Crowder, Randy	
Crummy, Bill	1976, 1978
Cubbage, Ben	1916, 1919
Cummings, Ralph	
Cunningham, Eric	
	1897-99
Curkendall, Pete	
Curry, Jack	
Curry, Tom	1930-31
Curtin, Joe	1895, 1897-98
	1906-08
Czarnecki, Stan	1915-17
Czekai Ed	
czckuj, Lu	1943, 1946-47
	1943, 1946-47

D	
D'Amico, Rich	1979-81
Dailey, Andrew	2008-10
Daily, Pat	
Daise, Nick	2006
Daman, Bob	1991
Daniels, David	1988-90
Daniels, Maurice	1996-99
Dangerfield, Harold	1925-27
Danser, Gene	1952-54
Dare, Eric	2002
Darling, Kevin	2006
Darragh, Scudder	1926-27
Daugherty, George	1968
Davie, Bryan	2013
Davis, Cliff	1961
Davis, Da'Quan	2012-13
Davis, Jeff	1995
Davis, Jeremiah	2002
Davis, Larry	1943
Davis, Robert	1941-42
Davis, Scott	2003-04

	IN STA
Davis, Stephen	1985-87
Davis, Steve	1972
Davis, Tony	
Davis, Troy	1987-88
Davis, Tyler	2016
Dawkins, Joe	
Day, Derek	
Dean, J.M	
Debes, Gary	
Debler, Bill	
DeCindis, Ed	
DeCohen, Daryl	
DeFalco, Dan	
Deibert, John	
Delich, Steve	
Della Penna, Frank	
Della Valle, Jesse	
Delmonaco, Al	
Delp, George	
DeLuca, James	
DeLuca, Richard	
DeMarino, Danny	
Demler, Fred	
DePaso, Tom DePasqua, John	
Deter, Jim	
Deuel, Gary	1060-71 1060-70
Devenney, Tom	
Devlin, Chris	
Diange, Joe	
Diedrich, Yutz	
Dieffenbach, Miles	
Diehl, Amby	
Dill, Richard	
DiMidio, Dean	
Diminick, Joe	
Dimmerling, Carl	1944-45
Dingle, Cliff	
Dodd, Horace	
D'Onofrio, Mark	1988-91
Dodge, Fred	
Donaldson, Rick	1976-79
Donato, Joe	
Donato, Sammy	
Donchez, Tom 1	971, 1973-74
Donovan, Tom 1975	
Dooley, Jim	
Dorney, Keith	1975-78
Dougherty, Owen	1949-50
Dowler, Henry	
Downing, Dwayne	
Dowrey, Derek	
Dozier, D.J	
Drake, Curtis	
Drayton, Troy	
Drazenovich, Andy	
Drazenovich, Chuck 1	
Drazenovich, Joe	
Dreese, Jamie	
Drummond, Eddie	1040 71
Ducatte, Gregg	
Dudas, Jordan	
Duffy, Gene Duffy, Pat	
Duffy, Roger	
Dugan, Bill	
Dukes, Curtis	
Duman, Jack	
Dunn John	

	ľ	Ŀ	N	N	2		A	l
					. 19			
		•••				.19	972	
•••••	••••	•••		••••	. 20	)5. 07	80-	
•••••	••••	•••	••••	••••	19	י עם אכ	-00 116	
					.20			
		•••				.19	901	
					971,			
					. 19			
		•••			. 19	63	-64	
ran	Κ	•••		••••	. 19 . 20	54· 12	-55 11	
					. 19			
					. 19			
,					935,			
•••••	••••	•••	••••	••••		. I :	974 -77	
					. 19			
					. 19			
					. 19 . 19			
		••••			. 19	28.	-30	
					. 20			
••••	••••	•••		••••	. 19 . 19	33. 76.	-85 -78	
arl.					. 19	44.	-45	
					. 19			
					. 19			
					190 191			
					. 19			
		•••	. 19	971	, 19	73	-74	
					, 19	_		
					. 19 . 19			
					. 19			
					. 18			
ayne	2				. 19	85	-87	
					. 20			
					19			
					. 19			
\nd	y					.19	978	
Chu	ck.		. 19	945	, 19	47	-49	
					. 19			
					999			
					19			
					. 20	14	-15	
		•••				.19	990	
		•••			10	.19	990	
•••••	••••	•••		••••	. 19 . 19	5/. 70	-89 _gn	
						.20	)12	

.. 1903-06

Dunsmore, J.A	1893-96
Dunsmore, James	
Dunsmore, William	1803
Dupree, Andre	2012
Durkota, Jeff	
Duvall, Red	
Duvaii, Ked	1928-30
E	
Eachbach, Herb	1928-29
Eaise, Jim	
Easy, Omar	1999-2001
Eberle, Gary	
Eberly, Chris	
Ebersole, John	
Economos, Jack	
Edgerton, Robert	
Edmonds, Greg	
Edwards, Earle	1928-30
Edwards, Grover	
Ege, Ed	
Ehinger, Chuck	
Elbert, J.S	
Elder, John	
Eliades, Lou	
Ellis, Buddy	1971-73
Ellwood, Pop	
Ellwood, W.T	
Emerson, Bill	
Enders, Paul	1935 1937
Engle, Dad	1910-12
English, Rocco	
Engram, Bobby	
Enis, Curtis	
Enyeart, Craig	
Eppensteiner, John	
Ericsson, Bill	
Etter, Emery	
Etze, Eric	
Evancho, Matt	
Evans, Maurice	
Evans, Tommy	
Ewing, Mark	
Ewing, Stan	
Eyer, Don	
Lyci, Duii	1731-33
F	
Fagan, Mike	1993
Fagan, Ryan	1997-98
Fagnano, Jacob	

Fagan, Mike	1003
Fagan, Ryan	
Fagnano, Jacob	
Falls, Tim	
Farkas, Gerry	1960-62
Farkas, Mike	1979
Farley, Eugene	1918
Farls, Jack	1955-57
Farmer, Koa	2015-16
Farrell, Mike	2010-12
Farrell, Sean	1979-81
Farris, Mark	2006
Fawkes, Edward	1904
Fay, Charles	1891-92
Fayak, Craig	
Feeney, Chris	1995
Felbaum, F.V	
Felder, Brandon	
Felder, Gus	
Fera, Anthony	
Ficken, Sam	
Fields, Chafie	
Fields, Ron	
icius, ituli	1331

LIILKWEN	
Figueroa, Frank	
Filak, John	1924-26
Filardi, Gerald	1994-96
Filkovski, Greg	1990
Finley, John	1945-48
Finney, Shamar	1999-2001
Firshing, William	1917
Fisher, Benjamin	. 1888, 1892-94
Fitzkee, Scott	1976-78
Flanagan, Mike	1987, 1990
Flanagan, Patrick	2012
Fleischhauer, David	
Fletcher, Ambrose	1994-95
Flock, Freddy	1922
Flood, Robert	1933
Flythe, Mark	1990-91
Forbes, Marlon	1992-94
Forkum, Carl	1902-04
Fornadel, Matt	1995-97
Forney, Travis	
Fortt, Khairi	
Foster, Phillip	1888-90
Fox, Derek	1996-99
Franco, Brian	1979-81
Frank, Calvin	1922-23
Franzetta, Chuck	1968
Freeman, Tim	1987-89
French, Coop	
Frerotte, Mitch	
Frketich, Len	1939-40
Fruehan, Mark	1982-83
Fry, Arthur	1934-35
Frye, Mel	
Fugate, Thomas	1900
Fuhrman, Michael	
Fuhs, Bill	
Funk, Jim	1981
Fusetti, Greg	1990
Fusina, Chuck	1976-78

G	
Gabel, Paul	1972-73
Gabriel, Ed	1967
Gabriel, Robert	
Gaertner, Brennan	1987
Gaia, Brian	2013-16
Gaines, Josh	2005-08
Gajecki, Leon	1938-40
Galardi, Joe	1961-62
Gallagher, Mac	1991
Gallman, Eric	1995
Gallucci, Jason	1997
Gancitano, Nick	1982-84
Ganter, Chris	2002-04
Ganter, Fran	1968-70
Ganter, Jason	2005, 07
Garban, Steve	1956-58
Garbinski, Mike	1939-40, 1945
Gardner, Rich	2000-03
Garrett, Mike	1982, 1984
Garrity, Gregg	1980-82
Garrity, Jim	1952-54
Garthwaite, Bob	1969
Gash, Sam	1988, 1990-91
Gatten, Aaron	1997-98, 2000
Gattuso, Greg	1981-83
Gbadyu, Bani	2007-10
Gearhart, Tim	1987-88
Geise, Steve	1975-77

Gelzheiser, Brian	1991-94
Gentilman, Victor	1936-38
Gerak, John 1989,	1991-92
Gernard, Robert	1945
Gersh, Don	
Gesicki, Mike	
Gethers, Ivory	1989-92
Getty, Charlie	1971-73
Giacomarro, Ralph	1979-82
Giannantonria, A.J	
Giannetti, Frank	
Giftopoulos, Pete	
Gigliotti, Jason	1992
Giles, Darrell1983,	1985-86
Gillard, Chuck	1930
Gilliam, Garry 2010,	
Gillikin, Blake	
Gilmore, Bruce	
Gilmore, Deryk	1988
Gilmore, John	99-2001
Gilmour, Robert19	
Gilsenan, Mike	
Gingrich, Dick	
Ginnetti, Don	
Giotto, Tom	
Girton, B.J.	
Givens, Kevin	
Givens, Reggie	1989-92
Gladys, Gene	19//-80
Glassmire, H.M.	
Glennon, Bill	
Glocker, Rudy	
Glunt, Nate	
Glunz, Steve	
Gmerek, Ryan	
Gob, ScottGodlasky, Charles	
Godwin, ChrisGoedecke, Albert	
Goganious, Keith	
Golarz, Tom	200-21
Golden, Al	1000_01
Golden, Malik	
Golden, Terrell	
Gonzalez, Steven	
Goodman, Andrew	
Gordon, Tony	
Gorinski, Clarence	
Gotwals, John	
Gould, Robbie	
Graf, Dave	
Graham, A	
Graham, Don	
Graham, James	
Graham, Jim	
Graham, Mark	
Graham, Ron19	
Grant, Basim	
Gratson, Joseph	
Gray, Alex	
Gray, Bas	1923-25
Gray, Carl	
Gray, Gary	1969-71
Greeley, Bucky	
Green, G.R	1925-26
Green, Sam	
Green, Jason	
Green, Stephfon	
Greene, John	1986-88
C 1:11 D	1026 22

..... 1926-28

Greenshields, Donn ......

Gress, Adam	2012-13
Grier, Roosevelt	1951-54
Griffiths, Percy (Red)	1917, 1920
Griffiths, Steve	1979-80
Grimes, Paul	1918
Grimes, Roger	
Grimshaw, John	1930-32
Groben, Dick	
Gross, Red	1917
Grube, Ryan	1990-93
Gudger, Eric	
Gulla, Chris	2014-16
Guman, Andrew	2001-04
Guman, Mike	1976-79
Gummo, Joe	1998
Gurski, John	1983
Gursky, Al	
Guthrie, Ed	1977

Н	
Hackenberg, Christian	2013-15
Haden, Nick	
Haffner, Jack	2013, 2015
Hager, Gary	1971-73
Hahn, Matt	
Haines, Hinkey	1919-20
Halderman, O.G	
Haley, Ed	
Haley, Grant	
Hali, Tamba	
Hall, Albert	
Hall, Galen	
Hall, Patrick	
Hall, Tracy	
Halpin, R.D.	
Ham, Jack	
Hamas, Steve	
Hamilton, DaeSean	
Hamilton, Darren	
Hamilton, Eric	
Hamilton, Harry	1007-0
Hamilton, Lance	
Hamilton, Neil	
Hamilton, William	
Hammonds, Shelly	
Hand, Brian	
Hanley, Dean	
Hansen, Albert	
Hapanowicz, Ted	
Haplea, Kevin	
Harding, Jim	
Hardy, Darien	
Harlow, Dick	
Harper, Thomas	
Harrell, Chris	
Harrington, Bernard	
Harris, Aaron	
Harris, Al	
Harris, Charles	1899
Harris, Franco	1969-7
Harris, Giuseppe	1979-8
Harris, J.L	1892-94
Harris, Pete1	977-78, 1980
Harrison, Harry	
Harrop, Colin	
Hart, Bob	
Hart, Kevin	
Hart, Rob	
Hartenstine, Mike	

	• • • • • • • • • • • • • • • • • • • •
Hartenstine, Warren	1966
Hartings, Jeff	1992-95
Hartings, Joe	
Harvan, George	
Harvey, Dale	
Hastings, Hal	1925-27
Hayes, C.E	1918
Hayes, Dave	
Hayes, Jerome	
Hayes, Lalon	
Hayman, Gary	1972-73
Haynes, Michael19	99-2002
Heckel, Fred	
Hedderick, Ray	
Heist, M.L	
Helbig, Bill	1925
Helkowski, Doug	1988-91
Heller, Jim	
Heller, Mike	
Heller, Ron	
Henderson, Hernon 1987,	1989-90
Henderson, Jason	1994. 96
Henderson, Marques	
Henry, H	
Henry, Lee	
Henry, Red	1918-19
Heppenstall, Charles	
Heppenstall, G	
Herd, Chuck	
Hermann, Burke	1911
Herring, Kim	1993-96
Herron, Ross	
Hershey, Frank	1962-64
Hesch, Matty	1932
Hess, Harold 1916,	1919-20
Hettinger, Scott	1977-79
Hewitt, Earl 18	
Hewitt, Earl	
Hicks, Robert 1944,	1947-49
Higgins, Bob 1914-	17, 1919
Hildebrand, Charles	
Hile, Charles	
Hill, Chappie	
Hill, Jed	
Hill, Jordan	2009-12
Hills, Lee	
Hines, Joe	
Hirshman, Charles	
Hite, Jeff	1973-75
Hladun, Bob	1980
Hoak, Dick	
Hochberg, Jeff	
Hochberg, Jim	1955
Hockersmith, William	1951
Hodges, Gerald	2009-12
Hodne, Todd	
Hoffman, Robert	
Hoggard, Dennie	
Holes, Clint	1994-95
Holland, Jonathan	2016
Holloway, Alfred	
Holmberg, Rob	
Holmes, Wayne	1994
Holuba, Bob	1968-70
Hondru, Bryan	
Hoover, Edward	
Horn, Keith	
Hornfeck, Dave	1973-74
Hornyak, John	

Hoskins, George	1892-94
Hostetler, Doug	1976-78
Hostetler, Jeff	
Hostetler, Ron	1975-77
House, William	
Howle, Ty	
Huber, Bill	
Huffman, Jay	1959-61
Hufford, Squeak	
Hufnagel, John	
Hull, Gary	1968-70
Hull, John	
Hull, Josh	2006-09
Hull, Mike	
Hull, Tom	1971-73
Hummel, Alkey	1975
Hummel, Clarence	1947
Humphrey, Maurice	2003
Humphrey, Tom	
Humphries, Leonard	1989-91
Hunt, Tony	
Huntington, Greg	
Hutton, Neil	

1	
lagrossi, Mike	1989
Ickes, Lloyd	1937-39
Idemudia, Charles	
Ingram, Justin	2000
lorio, Blase	2005
lorio, Joe	1999-2002
Irvin, Brian	2011-12
Irwin, Mike	1964-66
Isom, Ray	1984-86

Jacks, Al	1956-58
Jackson, Joe	1973-74
Jackson, John	1887
Jackson, Kenny	1980-83
Jackson, Roger	1981-82
Jackson, Tom	1967-69
Jackson, Tyoka	1990-93
Jacob, George	1950
Jaffurs, Johnny	
Jagers, Bob	1979-80
Jakob, David	1987-89
James, Don	1914
James, Jesse	2012-14
Janerette, Charlie	1958-59
Japchen, Geoff	1988-89
Jefferson, Paul	2001-02, 04
Jeffries, Cedric	2007-09
Jeram, Jerry	1974
Joachim, Steve	1971
Joe, Larry	1942, 1947-48
Johns, Gregg	1985, 1987
Johnson, Andre	1993-95
Johnson, Austin	2013-15
Johnson, Barry	1971
Johnson, Bill	1973
Johnson, Brad	1995, 1997
Johnson, Brandon	2014-15
Johnson, Bryant	
Johnson, Chan	1949-51
Johnson, Donnie	2003-06
Johnson, Ed	2003-04, 2006
Johnson, Eddie	1985-88
Johnson, Fred	1909-10

LIILMILM	
Johnson, G.R	1888
Johnson, Howard	1899
Johnson, Juwan	2016
lohnson, Kyle	2010
lohnson, Larry	1999-2002
Johnson, Matt	1985-87
lohnson, Mike	1973-75
Iohnson, Paul	1967-69
lohnson, Pete	1967-69
lohnson, Tim	1983-86
Johnson, Tim	2003
lohnson, Tony	2000-03
lohnston, Ray	
Ionas, Don	
lonassen, Eric	1987-88
lones, Bob	1998-2001
Iones, Brad	1996
lones, Casey	1916
lones, Corey	. 1996, 1998-99
lones, Damone	2002-03
lones, DaQuan	2010-13
lones, Greg	1979-80
lones, Richard	1952-53
loyner, Dave	1969-71
loyner, Matt	1996-98
lue, Bhawoh	1998-2000
Iulius, Joey	2015-16
lunk, J.L	1901-02
Jurevicius, Joe	1994-97

K	
Kab, Vyto	1979-81
Kane, Billy	
Kane, Bob	
Kane, Fred	
Kania, Darrell	
Kanuch, James	
Kapinos, Jeremy	2003-06
Kaplan, Mike	1928-30
Karpinski, Keith	
Karson, Brad	2000
Kasperian, David	1957-58
Kates Jr., Jim	1967-69
Keiser, Ryan	2011-14
Kelley, Ken	1979-82
Kelly, Kevin	
Kelly, Paul	1947-49
Kemmerer, Ted	1952
Kennedy, Jimmy	1999-2002
Kenney, Alex	2012-13
Kerns, Mike	1940-42
Kerr, Jim	
Kerns, Mike	1940-42
Kersey, Shawney	2010-11
Kessler, Charles	1887
Kidwell, George	
Kielmeyer, Marc	
Killens, Terry	1992-95
Killinger, Glenn	
Kilmer, Ethan	
Kimball, David	
King, Anthony	1996-99
King, Brian	1992-95
King, Frank	
King, Justin	
Kinlaw, Rodney	
Kissell, Tim	
Kleist, E.R	
Kline, Ben	2012-13, 2015

Kline, Bob	1961
Klingensmith, Gary	
Klopacz, Doug	2010
Klossner, Gary	
Kmit, Ed	1964
Knabb, Al	1918
Knapp, Ron	1933-35
Knechtel, Bob	1970-71
Knechtel, Rick	1975
Kneidinger, Otto	1953-55
Knittle, A.P	
Knizner, Matt	1985-87
Kochman, Roger	
Koegel, Warren	
Koerber, John (Dick)	1950
Kohlhaas, Earl	
Koiwai, Mark	
Kollar, Jim	1965-66
Kominic, W.E.	
Koniszewski, Jack	
Koontz, Al	1063
Kopach, S.J.	
Korbini, Frank	
Koroma, Abe	כנ-סנכו מת דחחר
Kosanovich, Bronco	1017-00
Kraft, Rudy	1017-10
Krall, Joe	/ולו דר 102 <i>6</i>
Kranchick, Matt	
Kratt, George	1041
Kratzke, Ted	1941, 1945
Kraus, Joe	
Kreizman, Louis	1932-34
Krenicky, Doug	1968
Kriston, Rich	19/3-/4
Kroell, Chad	1998
Kroell, Josh	
Krouse, H. Leonard	
Krupa, Joe	1934, 1936
Krushank, Al	
Kuba, Dave	
Kubas, Greg	1975-76
Kubic, Andy	2004-06
Kubin, Larry	19//-80
Kugler, Pete	1979-80
Kulka, George	1967-69
Kulka, John	
Kulka, Todd	
Kunit, Don	1964-65
Kunkle, Bayard	
Kuntz, Christian	
Kurlej, Brian	
Kurpeikis, Justin	
Kuzemchak, Lee	
Kuzy, Rich	
Kwalick, Ted	
Kwalik, Leo S	
Kyle, Bill	



....1966, 1968

L
LaBarca, Chip1991-93
Ladonis, Zach2013, 2016
Lafferty, E.D1923-24
LaFleur, Bill1943, 1947
Lagler, Regis1972
Lally, Joe
Lamb, Levi
Landis, George 1968-70
Landolt, Dennis2007-09
Lang, Alfred1936
Lang, Floyd1945
Lang, Jon1960
Lankford, Paul 1980-81
LaPointe, Ron1977, 1979
LaPorta, Phil1971-73
Lasich, George1929-31
Laslavic, Jim 1970-72
Latham, Kevion2009-10
Latimore, Eric
Latorre, Harry
Latsko, Mark1979
Latsko, Mike1986
Laube, Dave
Laurent, Wendy
Law, Clint 1955-56
Lawlor, Dan
Lawn, Mark1989
Lee, Sean
Lee, Shawn
Lehman, Matt
Lenda, Ed 1965-66
Lenda, Tyler1999-2002
Lenkaitis, Bill1965-67
Leonard, Bill 1950-52
Lesh, Floyd1909
Lesko, Al 1926-27
Levinson, James1949
Lewis, Evan2011-12
Lewis, Geno2013-15
Lewis, Sid
Leyden, Harry 1887-89
Libiano, Lance1994
Light, Hobie
Lightner, Joe
Linsz, George
Liske, Pete 1961-63
Litterelle, Jim 1966-67
Livezey, Jack1929-30
Livziey, Jay1956
Lockerman, James1956
Loque, Lester1918, 1922
Lohr, William1932
Lonergan, Dan1983
Lonergan, Lance1988
Lord, N.M1890
Love, Sean1988-89
Lowry, Calvin2002-05
Lucas, Jordan2012-15
Lucas, Rich 1957-59
Lucian, Mike2007-08
Lucyk, Dan 1966-67
Ludwig, Larry 1971-72
Luedeke, Rob1990
Lukac, Mike
Luke, R.J1999, 2001

	PENN	21AI
Lundberg, Arthur		1915
Lundquist, Tom		
Lungren, Cy		
Lupo, Bob		
Lupold, Ken		1993
Luther, Bill		
Luton, John		. 1982-83
Lyle, Craig		. 1970-71
Lynch, Akeel		
Lynn, D'Anton		
Lyons, Jordan		2007
	M	
Macklin, David		1006-00
MacKensie, H.T		
Maddigan, Dan		
Madera, Rags		
Maginnis, Dick		
Mahon, Brendan		
Mahoney, Rog		
Malinak, Don		
Malinoski, Mike		.1991-93
Manca, Massimo	1982,	1985-86
Mangiro, Angelo		. 2012-15
Manney, Russ		2000
Manoa, Tim		.1983-86
Marchi, Marino		
Mariades, Jim		
Marino, D.A		
Markiewicz, Joe		
Markiewicz, Ron.		
Markovich, Mark		
Marmo, Nick		
Martella, Orient Martin, Jack		
Martin, Kirk		
Martin, Percival		
Martz, William		
Marczyk, Pete		
Masciantonio, Car		
Masella, Brian		
Mason, J.D		2011
Massaro, Pete	20	10, 2012
Matesic, Tony	19	89, 1991
Mathers, William		
Mattern, Frank		
Mattern, Louis		
Mattern, Roy		
Matthews, James		
Mauriello, Chris		
Mauthe, Pete Mauti, Michael		
Mauti, Patrick		
Mauti, Rich		
Maxwell, Larry		
Maxwell, William		
Maybin, Aaron		
Mayer, Shawn		
Mazur, Walt		
Mazyck, Chris		
McAndrews, John		
McAndrews, Mart		
McArthur, Doug		
McBath, Mike		1965-67
McCabe, Joe		1976
McCann, Brian		
McCann, Ernie		.1923-25

McCartin, Matt ...... 1988-90

McCaskey, Walter ..... 1892-95

McClaren, Walter	1934
McCleary, E.H. (Bull)	1906-09
McClellan, Ora	
McCloskey, Mike	
McCollum, Stan	1920-21
McCollough, Shelton	2009-10
McCoo, Eric19	98-2001
McCord, Jim	
M.C. and Alaman	2000
McCormack, Nerraw	
McCormick, Jim	
McCoy, Karl	1977-78
McCoy, Robert	
McCready, Nolan	
McCullough, Shelton	
McDonald, Quintus	
McDowell, Cecil	1913-15
McDuffie, O.J1989,	1991-92
McGee, George	
McGloin, Matt	
MCGIOIII, Matt	2010-12
McGovern, Connor	
McGrath, Tom	1967
McGregor, Shane	2012
McHenry, Dave	
McHugh, Sean	2000 02
McIlveen, Irish	
McKee, W.B	
McKelvy, Chris	2001-03
McKenzie, Kareem19	97-2000
McKenzie, Rich	1000 02
McKibbin, James	
McLean, Harvey	
McLean, Jim	1964
McMahon, Tiny	
McMillen, Bill	1030-31
McMillen, Rich	
McMunn, Stuart	
McNaughton, Dave	1965
McNutt, Neil	1997
McPoland, Patrick	
McQueary, Mike	
McSorley, Trace	
Meade, Mike	
Mechling, Doug	1955-56
Mehl, Lance	1077_70
Menhardt, Herb	1070 00
Mercinko, Dan	
Merise, Jesse	
Mesko, Charlie	1969-71
Metro, Joe	1936-38
Michalske, August (Mike)	
Mikelonis (Michaels), A.P	
Mikulski, Rob	
Miles, Bill	
Millen, Matt	1976-79
Miller (Bowman), Brian	1993-96
Miller, Daniel 18	
Miller, Donald	
Miller, Eugene E. (Shorty)	1910-13
Miller, Franklin 18	398-1900
Miller, Jeremy	
Miller, Ran	
Miller, Jarvis	
Miller, John	1020 20
Miller, Samuel	
Miller, Shareef	1905
Miller, Shareef	1905 2016
Miller, Thomas 18	1905 2016 398-1900
Miller, Thomas 18 Miller, William18	1905 2016 898-1900 1935
Miller, Thomas 18	1905 2016 398-1900 1935 2002

Ailne, Brian	1993-9
Milot, Rich	1977-7
Miltenberger, Don	1944-4
Misiewicz, John	1943, 194
Miskinis, Greg	200
Nitchell, Cordell	1996-9
Nitchell, Jimi	2001, 200
Nitchell, John	188
Nitchell, Josh	1997, 200
Nitchell, Lydell	
Mitchell, Scott	197
Nitinger, Bob	
Nock, James	
Noconyi, Andy	
Noffitt, Sean	
Nonaghan, Brian	1991-9
Nonaghan, Ed1	986, 1988-8
Nonaghan, F	190
Nonaghan, Terry	
Nonroe, Ayron	
Nonroe, Pat	
Nontgomery, Tim	
Noonves, Philip	193
Noore, Booker	1977-8
Noore, Lenny	1953-5
Noore, Red	
Noorhead, Cal	
Norelli, Anthony	
Norgan, Bill	
Norgan, Dan	
Nori, Wade	
Norini, Bob	193
Norris, George	1913-1
Norris, John	
Norris, Stephon	2009-1
Norrison, Mac	
Norrison, M.B	
Norrow, S.E	
Noscript, Andrew	1903-0
Noser, Brian	
Notz, W.R	
Noules, Todd	1982-8
Noye, Derek	
Arosko, Bob	
Auckle, Harry	
Muir, Ross	200
Aulraney, Tom Aumford, Tony	1957-5
Numford, Tony	1982-8
Munchak, Mike	19/9, 198
Mundell, Earle	
Munson, Wayne	
Aunz, Paul	
Aurphy, Greg	
Aurray, Charles	194
Aurray, Don	
Aurray, L.C	
Aurray, W.A	
Aurrer, Robert	
Auscillo, V.J	1992-9

 Nabavi, Jonathan
 2002

 Nagle, Bob
 1972-73

 Nardolillo, Matt
 1991-92

 Nash, Walter
 1938-40

 Nassib, Carl
 2013-15

Natale, Dan ..... 1972-74

Neff, Norm......1958-59

lelson, Andrew	2014-16
lelson, Jim	1995-97
lemeth, Ted	1938-39
lessel, John	1973-74
leumyer, Jesse	2002
lichols, Skeeter	1982
lixon, Jeff	1996
lobile, Leo	1942, 1946
loble, Brandon	1994-96
lolan, John	1945-47
lonemaker, Aubrey	1940
lorth, Paul	1955-57
lorton, Gregg	1990
lorton, Neg	. 1944, 1947-49
lorwood, Jordan	2005-08
lye, Dirk	1964-65

O'Bara, Vince	1949-50
Obeng-Agyapong, Stepher	
Oberle, Joseph	
Ochsner, Pete	
Odell, Tom	
Oden, Boris	
O'Donnell, James	
O'Donnell, Mike	
O'Donnell, Scott	
Odrick, Jared	
Ogbu, Ollie	
O'Hora, Frank 19	
O'Hora, Jim	
O'Keeffe, Kevin	
Ohrnberger, Rich	
Okoli, Chima	
Olaniyan, C.J	
Oldziejewski, Tom	
Olsommer, Keith	1993-96
O'Neal, Brian	
O'Neil, Ed	
Onkotz, Andy	
Onkotz, Dennis	
Ontko, Bob	
Opfar, Dave	
Oppermann, Henry	
Oquendo, Jorge	
Orbison, T.K.	
Orsini, Mike	
Orsini, Tony	
Oruwariye, Amani	
Osborn, Robert	
Ostrosky, Doug	
Ostrowski, Phil	1996-9/

ae, Dick	1959-60
affenroth, Dave	1980-82
age, George	1911
ainter, Heister	1915
alazzi, Lou	1941-42
alm, Mike	1922-23
almer, Kinta	
almer, Paris	2015-16
anaccion, Toots	1927-29
ancoast, Tom	2016
annell, DeOn'tae	2008-11
annozzo, Romeo	1956-57
ankey, Irv	1977-79
antall, Brad	1993-95
aolone, Bucky	1957-58

Park, W.B	1934
Parlavecchio, Chet	1979-81
Parmer, Brandon	
Parrish, Floyd	1916
Parsons, Bob	
Parsons, Lloyd	
Pasqualoni, Paul	1971
Pasquariello, Daniel	2014-15
Paterno, Jay	
Paton, Tom	1963
Patrick, John G	
Patrick, John R	
Patton, Johnny	1923
Patton, Wallace K	
Pavelic, Matt	
Pavlechko, Ron	1968-69
Pawlikowski, Mike	
Paxson, Scott	
Pearl, Tom	1983
Peel, Joseph	
Penrose, F.A	1898
Penzenik, Chuck	1994-96
Perlman, W.B	1036
Perretta, Brendan	
Perri, Ralph	1974
Perry, Darren	1022_01
Perry, Jeff 1990-91,	
Perry, Rod	2000
Perry, T.M	1903
Perugini, R.J.	
Petchel Sr., Elwood 1944,	1946-48
Petchel, Woody	1974-75
Petercuskie, Gary	1975-77
Peters, Chuck	1020 40
Dotrolla John	
Petrella, John	
Petruccio, Tony	1975-78
Petruccio, Tony 1997-	1975-78 98, 2000
Petruccio, Tony 1997- Pettigrew, Titcus 1997- Pevarnik, Tom	1975-78 98, 2000 1951
Petruccio, Tony 1997-	1975-78 98, 2000 1951
Petruccio, Tony 1997- Pettigrew, Titcus 1997- Pevarnik, Tom	1975-78 98, 2000 1951 1951-52
Petruccio, Tony	1975-78 98, 2000 1951 1951-52 2002-05
Petruccio, Tony	1975-78 98, 2000 1951 1951-52 2002-05 2003-04
Petruccio, Tony	1975-78 98, 2000 1951 1951-52 2002-05 2003-04 1991-93
Petruccio, Tony	1975-78 98, 2000 1951 1951-52 2002-05 2003-04 1991-93
Petruccio, Tony	1975-78 98, 2000 1951 1951-52 2002-05 2003-04 1991-93 1997-99
Petruccio, Tony	1975-78 98, 2000 1951 1951-52 2002-05 2003-04 1991-93 1997-99 2007
Petruccio, Tony	1975-78 98, 2000 1951 1951-52 2002-05 2003-04 1991-93 1997-99 2007 1968
Petruccio, Tony	1975-78 98, 2000 1951 1951-52 2002-05 2003-04 1991-93 1997-99 2007 1968 2002
Petruccio, Tony	1975-78 98, 2000 1951 1951-52 2002-05 2003-04 1991-93 1997-99 2007 1968 2002
Petruccio, Tony	1975-78 98, 2000 1951 1951-52 2002-05 2003-04 1991-93 1997-99 2007 1968 2002 1925-27
Petruccio, Tony	1975-78 98, 2000 1951 1951-52 2002-05 2003-04 1991-93 1997-99 2007 1968 2002 1925-27 1908-10
Petruccio, Tony	1975-78 98, 2000 1951 1951-52 2002-05 2003-04 1991-93 1997-99 2007 1968 2002 1925-27 1908-10 1967-69
Petruccio, Tony	1975-78 98, 20001951 1951-52 2002-05 2003-04 1991-93 1997-99200719682002 1925-27 1908-10 1967-69 1992-94
Petruccio, Tony	1975-78 98, 20001951 1951-52 2002-05 2003-04 1991-93 1997-99200719682002 1925-27 1908-10 1967-69 1992-94
Petruccio, Tony	1975-78 98, 20001951 1951-52 2002-05 2003-04 1991-93 1997-99200719682002 1925-27 1908-10 1967-69 1992-94 1992-95
Petruccio, Tony	1975-78 98, 20001951 1951-52 2002-05 2003-04 1991-93 1997-99200719682002 1952-52 1908-10 1967-69 1992-94 1992-95 2008-09
Petruccio, Tony	1975-78 98, 20001951 1951-52 2002-05 2003-04 1991-93 1997-99200719682002 1925-27 1908-10 1967-69 1992-94 1992-95 2008-09 1939-40
Petruccio, Tony	1975-78 98, 20001951 1951-52 2002-05 2003-04 1991-93 1997-99200719682002 1925-27 1908-10 1967-69 1992-94 1992-95 2008-09 1939-40
Petruccio, Tony	1975-78 98, 20001951 1951-52 2002-05 2003-04 1991-93 1997-99200719682002 1925-27 1908-10 1967-69 1992-94 1992-95 2008-09 1939-401893
Petruccio, Tony	1975-78 98, 20001951 1951-52 2002-05 2003-04 1991-93 1997-99200719682002 1925-27 1908-10 1967-69 1992-95 2008-09 1939-401893 1955-56
Petruccio, Tony	1975-78 98, 20001951 1951-52 2002-05 2003-04 1991-93 1997-99200719682002 1925-27 1908-10 1967-69 1992-95 2008-09 1939-401893 1955-56 1949-51
Petruccio, Tony	1975-78 98, 20001951 1951-52 2002-05 2003-04 1991-93 1997-99200719682002 1925-27 1908-10 1967-69 1992-95 2008-09 1939-401893 1955-56 1949-51
Petruccio, Tony	1975-78 98, 20001951 1951-52 2002-05 2003-04 1991-93 1997-99200719682002 1925-27 1908-10 1967-69 1992-94 1992-95 2008-09 1939-401893 1955-56 1949-51 185, 1987
Petruccio, Tony	1975-78 98, 20001951 1951-52 2002-05 2003-04 1991-93 1997-99200719682002 1925-27 1908-10 1967-69 1992-94 1992-95 2008-09 1939-40 1939-
Petruccio, Tony	1975-78 98, 20001951 1951-52 2002-05 2003-04 1991-93 1997-992002 1925-27 1908-10 1967-69 1992-94 1992-95 2008-09 1939-401955-56 1949-51 185, 198720151978
Petruccio, Tony	1975-78 98, 20001951 1951-52 2002-05 2003-04 1991-93 1997-992002 1925-27 1908-10 1967-69 1992-94 1992-95 2008-09 1939-401893 1955-56 1949-51 85, 198720151978
Petruccio, Tony	1975-78 98, 20001951 1951-52 2002-05 2003-04 1991-93 1997-992002 1925-27 1908-10 1967-69 1992-94 1992-95 2008-09 1939-401893 1955-56 1949-51 85, 198720151978
Petruccio, Tony	1975-78 98, 20001951 1951-52 2002-05 2003-04 1991-93 1997-992002 1925-27 1908-10 1967-69 1992-94 1992-95 2008-09 1939-401893 1955-56 1949-51 185, 198720151978
Petruccio, Tony	1975-78 98, 20001951 1951-52 2002-05 2003-04 1991-93 1997-99200719682002 1925-27 1908-10 1967-69 1992-94 1992-95 2008-09 1939-401893 1955-56 1949-51 185, 198720151978 1950-51 1950-52 1939-40
Petruccio, Tony	1975-78 98, 20001951 1951-52 2002-05 2003-04 1991-93 1997-992002 1925-27 1908-10 1967-69 1992-94 1992-95 2008-09 1939-401893 1955-56 1949-51 185, 19872015 1950-52 1939-402011
Petruccio, Tony	1975-78 98, 20001951 1951-52 2002-05 2003-04 1991-93 1997-992002 1925-27 1908-10 1967-69 1992-94 1992-95 2008-09 1939-401893 1955-56 1949-51 185, 19872015 1950-52 1939-402011 1986-87
Petruccio, Tony	1975-78 98, 20001951 1951-52 2002-05 2003-04 1991-93 1997-992002 1925-27 1908-10 1967-69 1992-94 1992-95 2008-09 1939-401893 1955-56 1949-51 185, 19872015 1950-52 1939-402011 1986-87
Petruccio, Tony	1975-78 98, 20001951 1951-52 2002-05 2003-04 1991-93 1997-99200719682002 1925-27 1908-10 1967-69 1992-94 1992-95 2008-09 1939-401893 1955-56 1949-51 1950-51 1950-52 1939-40201520152011 1986-872011
Petruccio, Tony	1975-78 98, 20001951 1951-52 2002-05 2003-04 1991-93 1997-99200719682002 1956-69 1992-94 1992-95 2008-09 1939-401893 1955-56 1949-51 1950-51 1950-52 1939-4020151978
Petruccio, Tony	1975-78 98, 20001951 1951-52 2002-05 2003-04 1991-93 1997-99200719682002 1992-94 1992-95 2008-09 1939-401893 1955-56 1949-51 1855, 198720151978 1950-52 1939-402011 1986-872011 1986-872011
Petruccio, Tony	1975-78 98, 20001951 1951-52 2002-05 2003-04 1991-93 1997-992007 1925-27 1908-10 1967-69 1992-94 1992-95 2008-09 1939-401978 1955-56 1949-51 1950-52 1939-402011 1968-872013
Petruccio, Tony	1975-78 98, 20001951 1951-52 2002-05 2003-04 1991-93 1997-992007 1925-27 1908-10 1967-69 1992-94 1992-95 2008-09 1939-401978 1955-56 1949-51 1950-52 1939-402011 1968-872013

	PENN	STATE
Poti, Ako		2009
Potsklan, John		
Potter, Frank		
Pottios, Ray		
Powell, Andre	1987-88,	1990-91
Powell, Chaz		
Powell, Harold (J		
Powers, William .		
Prater, Shino		
Pratt, E.J Prevost, Jules		
Price, J.C		
Price, Jack		
Price, Robert		
Primanti, Ryan		
Pringle, Frank		
Pritchard, Bill		
Prue, Steve		1968-70
Pryts, Ed		
Pursley, Jim		
Putman, S		
Puz, Rodger		
Pysher, Doug		1978
	Q	
Quarless, Andrew	,	2006-09
Quinn, John		
Quirch, Carlos		
	R	
Radakovich, Dan		1955-56
Radakovich, Dave		
Radcliff, Elgin		
Radecic, Keith		
Radecic, Scott		
Rados, Tony		
Rafferty, Tom Ragucci, Fred		
Raifsnider, Herb		
Rainge, Sherrod .		
Raisig, Charles		
Rakiecki, Dave		
Rakowsky, Terry		
Ramich, Joel		
Randolph, Brute.		
Ransom, Greg	1998-	99, 2001
Rattigan, T.J		
Rauch, Dick		
Ravotti, Eric		
Read, Gus Ream, Brandon		
Reber, D.C		
Redd, Silas		
Redinger, Pete		
Redman, Sean		
Reed, Tyler		
Reeder, Troy		
Reese, Curt		2005
Refice, J.R		
Reich, Frank		
Reid, John		
Reid, Mike		
Reihner, George		
Reihner, John Reihner, Kevin		
Reitz, Mike		
Renaud, Paul		
Render, J.T		
D I F.:	40	00 1001

Ressler, Glenn	. 1962-64
Restauri, Jim	1978
Rettig, Bill	1965-67
Reynolds, George	
Rhoda, William	
Rhule, Matt	
Rice, Bob	
Rice, Matthew	
Ricevuto, Charles	
Richards, Allen	10//
Richardson, Andrew	2002 05
Richardson, Wally 1992,	1004-05
Rickenbach, Bob 1992,	
Rickenbach, Eric20	
Ricker, Ralph	
Ridenhour, Spencer	
Riggle, Bob	
Rinkus, Gene	
Rishell, Bill	
Ritchey, Jesse	
Ritner, Thomas	
Rivera, Marco	
Roach, Steve	. 2005-06
Robb, Harry	. 1916-19
Robb, Ray	1943
Robinson, Allen	. 2011-13
Robinson, Bernard	
Robinson, Dave	
Robinson, F.A	
Robinson, Jason	
Robinson, Mark	
Robinson, Michael	
Robinson, Tim	
Rocco, Dan	
Rocco, Frank	
Rodham, Hugh	
Roepke, Johnny	
Rogel, FranRogers, Chris	
Rohrbaugh, Jon	
Rollins, Steve	. 1938-39
Romango, Kevin	1980
Romano, Jim 1977-	
Rosa, Rich	
Rosdahl, Harrison	
Rose, James	
Rose, Joe	
Rosecrans, Jim	
Rosenberg, Harold19	
Ross, Dan	
Ross, Robert	
Rothrock, W.R18	
Roundtree, Ray	. 1985-87
Rowe, Dave	. 1965-66
Rowe, Ricky	1992
Rowell, Lester (Buddy)	. 1951-54
Royer, David	
Royse, John	
Royster, Evan	
Rubin, Lee	
Rubin, Mark 2004,	
Ruble, C.W	
Ruble, Joseph 1896-97, 18	
Rucci, Todd	
Ruhe, Sam20	
Runnells, John	
Rush, Charles	
Ruslavage, Charles	
Russell, Samuel	

Russo, Mike	1983-8
Rutkowski, Bob	1944-4
Ryan, Don	195
Ryland, Andy	2002-0
S	
Saar, BradSabatino, Noel	190
Sabol, Bernie	1061
Sabol, Joe	۱۹۵۱-۱ ۱۹۵۱ ۱ ۱۸۶۶
Sabolevski, Joe	ردور ۱۵۵
Sacca, John	100
Sacca, Tony	در 1000_0
Sain, John	1700-1
Sales, Tyrell	2005-0
Salomone, Dom	2005
Samuels, Bobby	1989 190
Sanders, Miles	201
Sandusky, E.J	1991-0
Sandusky, Jon	1998-0
Sandusky, Jerry	1963-6
San Fillipo, George	197
Santangelo, Mario	194
Sarabok, Joseph	194
Sargeant, Lydell	2005-0
Saul, Bill	196
Saunders, Joseph	190
Sava, John	195
Sayles, Rick	1990-9
Sayre, Ralph	191
Schaeffer, Dennis	196
Schaukowitch, Carl	1970-7
Scheetz, Stew	1950-5
Scherer, Ryan	201
Scherer, Rip	194
Schiazza, Guido	196
Schleicher, Maury	1956-5
Schmitt, Matt	2000-0
Schoderbek, Pete	1951-5
Scholl, Henny	1896-190
Schonewolf, Rich	1986-8
Schoonover, Ken	1941-4
Schreckengaust, Steve	1964-6
Schroyer, John	
Schuster, Dick	
Schuyler, Roy	1934-3
Schwab, Jim	
Schwan, Evan	
Scioli, Brad1994	
Scirrotto, Anthony	
Scott, Austin20 Scott, Bryan	
Scott, Charles	
Scott, Freddie	
Scott, Jim	
Scott, Nick	
Scott, Ryan	
Scovill, Brad	
Scrabis, Bob	
Seace, Clint	
Sebastianelli, Ted	106
Sefter, Steve	
Seitz, Ellery	
Senk, Adam	
Senneca, Matt	
Sessions, Lewe	
Shaffer, John	1984-8

Shainer, David .....

Shalvey, Bernie.....1978

Shank, Don	
Shattuck, Ted	1950-51
Shattuck, Paul	1953
Shaw, Jim	2005-06
Shaw, John	2006-07
Shaw, Tim 2002,	2004-06
Shawley, Cal	1928-30
Shephard, Len	1949-51
Sherman, Tom	
Sherry, Jack	
Shields, R.K	
Shipley, A.Q	2005-08
Shirley, Scott	
Shoemaker, Tom	19/1-/2
Shopa, Peter	
Short, Brandon	
Short, Stan	1982-83
Shrive, Eric	
Shukri, Dave	
Shukri, Rob	
Shuler, Mickey	
Shuler Jr., Mickey	2007-09
Shumaker, Earl	1953-55
Shuman, Tom	1973-74
Shumock, Joseph	
Sickels, Garrett	
Sickler, Mark	
Sidler, Randy	
Sieminski, Charlie	
Sierocinski, Marty	
Sierociiiski, Marty Siever Daul	1000 01
Siever, Paul	1990-91
Sigel, Harry	1932-34
Sills, Frank	193/
Silock, Andrew	
Silvano, Thomas	
Simko, John	
Simon, David	1951-52
Simon, John1944-45,	
Simpson, Zach	
Sincek, Frank	1962
Sink, Robert	1964
Sisler, Cass	
Siverling, Brian	1985-86
Skarzynski, Scott	
Skemp, Leo	
Skorupan, John	1970-72
Skrip, Dan	
Sladki, John	
Slafkowsky, Joe	
Slamp, Ken	
Sload, Jason	
Slobodnjak, Mike	
Slowik, Joe	
Slusser, Tom	
Smalls, Irv	1994
Smaltz, Bill	
Smear, Steve	
Smidansky, John	1948-50
Smith, Andy	
Smith, Brandon	2016
Smith, Charles	
Smith, David	
Smith, Devon	
Smith, Donovan	
Smith, E.Z	
Smith, Franklin	
Smith, Gerald	
	4000 00
Smith, JamesSmith, Jordan	

Renkey, Eric.....

..1988, 1991

# TE ALL-TIME FOOTBALL LETTERMEN

Smith, Mike	1968-70
Smith, Neal	
Smith, R.M.	
Smith, Rob	
,	
Smith, Robert	
Smith, Steve	1984-86
Smith, Terry M	
Smith, Thomas	
Smith, Tyrone	
Smith, Willie	1992-94
Smith, Wilson 1955,	1957-58
Smolko, Isaac	2003-05
Smozinsky, E	
Smyth, Bill	
Snell, George	
Snow, BranDon	2005-06
Snyder, Chris	
Snyder, Robert	
Sobczak, Sam	
Soldner, David	
Sowers, Charles	1954
Spano, Francis	1999
Spaziani, Frank	1066 60
Speers, Fred	
Spencer, Larry	1944
Speros, Pete	1980-82
Spires, Mike	
Spoor, Bill	
St. Clair, Cliff	
Stahley, Skip	1928-29
Stankewicz, Rich	1998-99
Stankiewitch, Matt 2009,	
Stanley, Sean	
Steele, Brandon	2000
Steinbacher, Don	
	1965
Stellatella, Sam	1965 1957-59
Stellatella, Sam Stellfox, Skip	1965 1957-59 1957
Stellatella, Sam Stellfox, Skip Stempeck, Stan	1965 1957-59 1957 1930-31
Stellatella, SamStellfox, SkipStempeck, StanStephenson, Bob	1965 1957-59 1957 1930-31 1995-97
Stellatella, Sam Stellfox, Skip Stempeck, Stan	1965 1957-59 1957 1930-31 1995-97
Stellatella, Sam	1965 1957-59 1957 1930-31 1995-97 1999
Stellatella, Sam	1965 1957-59 1957 1930-31 1995-97 1999 1963-65
Stellatella, Sam	1965 1957-59 1957 1930-31 1995-97 1999 1963-65 2010
Stellatella, Sam	1965 1957-591957 1930-31 1995-971999 1963-652010 2001-02
Stellatella, Sam	1965 1957-59 1957 1930-31 1995-97 1999 1963-65 2010 2001-02 197-2000
Stellatella, Sam	1965 1957-59 1957 1930-31 1995-97 1999 1963-65 2010 2001-02 197-2000
Stellatella, Sam	1965 1957-591957 1930-31 1995-971999 1963-652010 2001-02 97-2000 1992-94
Stellatella, Sam	1965 1957-591957 1930-31 1995-971999 1963-652010 2001-02 197-2000 1992-94 2009-11
Stellatella, Sam	1965 1957-591957 1930-31 1995-971999 1963-652010 2001-02 197-2000 1992-94 2009-11 1971-72
Stellatella, Sam	1965 1957-59 1957 1930-31 1995-97 1999 1963-65 2010 2001-02 197-2000 1992-94 2009-11 1971-72 1982-84
Stellatella, Sam	1965 1957-59 1957 1930-31 1995-97 1999 1963-65 2010 2001-02 197-2000 1992-94 2009-11 1971-72 1982-84 1967-68
Stellatella, Sam	1965 1957-591957 1930-31 1995-971999 1963-652010 2001-02 197-2000 1992-94 2009-11 1971-72 1982-84 1967-681944
Stellatella, Sam	1965 1957-591957 1930-31 1995-971999 1963-652010 2001-02 197-2000 1992-94 2009-11 1971-72 1982-84 1967-681944
Stellatella, Sam	1965 1957-591957 1930-31 1995-971999 1963-652010 2001-02 197-2000 1992-94 2009-11 1971-72 1982-84 1967-6819441950
Stellatella, Sam	1965 1957-591957 1930-31 1995-971999 1963-652010 2001-02 1997-2000 1992-94 2009-11 1971-72 1982-84 1967-6819441950 1982-83
Stellatella, Sam	1965 1957-591957 1930-31 1995-971999 1963-652010 2001-02 197-2000 1979-2000 1979-200 1971-72 1982-84 1967-6819441950 1982-83 1953-55
Stellatella, Sam	1965 1957-591957 1930-31 1995-971999 1963-652010 2001-02 1972-2000 1992-94 2009-11 1971-72 1982-84 1967-6819441950 1982-83 1953-55 1938-40
Stellatella, Sam	1965 1957-591957 1930-31 1995-971999 1963-652010 2001-02 1972-2000 1992-94 2009-11 1971-72 1982-84 1967-6819441950 1982-83 1953-55 1938-40
Stellatella, Sam	1965 1957-591957 1930-31 1995-971999 1963-652010 2001-02 1972-2000 1992-94 2009-11 1971-72 1982-84 1967-6819441950 1982-83 1953-55 1938-401950
Stellatella, Sam	1965 1957-591957 1930-31 1995-971999 1963-652010 2001-02 197-2000 1992-94 2009-11 1971-72 1982-84 1982-84 1950-6819441950 1982-83 1953-55 1938-401958
Stellatella, Sam	1965 1957-591957 1930-31 1995-971999 1963-652010 2001-02 197-2000 1992-94 2009-11 1971-72 1982-84 1967-681950 1982-83 1982-83 1938-401950195019882001
Stellatella, Sam Stellfox, Skip Stempeck, Stan Stephenson, Bob Stewart, Andrew Stewart, Ed. Stewart, Jonathan Stewart, LaMar Stewart, Vin Still, Devon. Stilley, Steve. Stillman, Mike Stofko, Ed Stoken, John Storer, Jack. Strang, Doug Straub, Bill Stravinski, Carl Strycharz, Joe Stryker, Geoff Stuart, Tom.	1965 1957-591957 1930-31 1995-971999 1963-652010 2001-02 197-2000 1992-94 2009-11 1971-72 1982-84 1967-681950 1982-83 1953-55 1953-55 1953-5019501966
Stellatella, Sam Stellfox, Skip Stempeck, Stan Stephenson, Bob Stewart, Andrew Stewart, Ed. Stewart, Jonathan Stewart, LaMar Stewart, Tony Still, Devon Stilley, Steve Stillman, Mike Stofko, Ed Stoken, John Storer, Jack Straup, Bil Stravinski, Carl Struchor, J.J. Strycharz, Joe Stryker, Geoff Stuart, Tom. Stuart, W.A.	1965 1957-591957 1930-31 1995-972010 2001-02 197-2000 1992-94 2009-11 1971-72 1982-84 1967-681950 1982-83 1953-55 1938-4019501950196619661966
Stellatella, Sam Stellfox, Skip Stempeck, Stan Stephenson, Bob Stewart, Andrew Stewart, Ed. Stewart, Jonathan Stewart, LaMar Stewart, Tony Still, Devon Stilley, Steve. Stillman, Mike Stofko, Ed. Stoken, John Storer, Jack Strang, Doug. Straub, Bill Stravinski, Carl Strycharz, Joe Strycher, Geoff Stuart, Tom. Stuart, W.A. Stuckrath, Ed.	1965 1957-591957 1930-31 1995-972010 2001-02 197-2000 1992-94 2009-11 1971-72 1982-84 1967-681950 1982-83 1953-55 1938-40195019501966196619661966
Stellatella, Sam Stellfox, Skip Stempeck, Stan Stephenson, Bob Stewart, Andrew Stewart, Ed. Stewart, Jonathan Stewart, LaMar Stewart, Tony Still, Devon Stilley, Steve. Stillman, Mike Stofko, Ed. Stoken, John Storer, Jack Strang, Doug. Straub, Bill Stravinski, Carl Strycharz, Joe Strycher, Geoff Stuart, Tom. Stuart, W.A. Stuckrath, Ed.	1965 1957-591957 1930-31 1995-972010 2001-02 197-2000 1992-94 2009-11 1971-72 1982-84 1967-681950 1982-83 1953-55 1938-40195019501966196619661966
Stellatella, Sam Stellfox, Skip Stempeck, Stan Stephenson, Bob Stewart, Andrew Stewart, Ed. Stewart, Jonathan Stewart, LaMar Stewart, Tony Still, Devon Stilley, Steve. Stillman, Mike Stofko, Ed. Stoken, John Storer, Jack Strang, Doug. Straub, Bill Stravinski, Carl Strycharz, Joe Stryker, Geoff Stuart, Tom. Stuart, W.A. Stuckrath, Ed. Stump, Terry.	1965 1957-591957 1930-31 1995-972010 2001-02 197-2000 1992-94 2009-11 1971-72 1982-84 1967-681950 1982-83 1953-55 1938-40195019501966196619661966
Stellatella, Sam Stellfox, Skip Stempeck, Stan Stephenson, Bob Stewart, Andrew Stewart, Ed. Stewart, Jonathan Stewart, LaMar Stewart, Lony Stewart, Vin Still, Devon Stilley, Steve Stillman, Mike Stofko, Ed. Stoken, John Storer, Jack Strang, Doug Straub, Bill Stravinski, Carl Strycharz, Joe Strycher, Geoff Stuart, Tom. Stuart, W.A. Stuckrath, Ed. Stump, Terry Stupar, Nathan	1965 1957-591957 1930-31 1995-971999 1963-652010 2001-02 197-2000 1992-94 2009-11 1971-72 1982-84 1967-6819441950 1982-83 1953-55 1938-40195019882001196619661966196619661966
Stellatella, Sam Stellfox, Skip Stempeck, Stan Stephenson, Bob Stewart, Andrew Stewart, Ed. Stewart, Jonathan Stewart, LaMar Stewart, Tony Stilley, Steve Stillinan, Mike Stofko, Ed Stoken, John Storer, Jack Straub, Bill Stravinski, Carl Strycharz, Joe Stuart, Tom Stuart, WA Stuckrath, Ed. Stump, Terry Stupar, Nathan Stupar, Steve Stellfox, Steve	1965 1957-591957 1930-31 1995-971999 1963-652010 2007-2000 1992-94 2009-11 1971-72 1982-84 1967-6819441950 1982-83 1953-55 1938-401950198820011966196619661966196619661979
Stellatella, Sam Stellfox, Skip Stempeck, Stan Stephenson, Bob Stewart, Andrew Stewart, Ed. Stewart, Jonathan Stewart, LaMar Stewart, Tony Still, Devon Stilley, Steve Stillman, Mike Stofko, Ed Stoken, John Storer, Jack Straub, Bill Stravinski, Carl Strycharz, Joe Strycherz, Joe Stuart, Tom Stuart, WA Stuckrath, Ed Stump, Terry Stupar, Nathan Stupar, Steve Sturdifen, Eric. 15	1965 1957-591957 1930-31 1995-971999 1963-652010 2001-02 197-2000 1972-000 1971-72 1982-84 1967-681950 1982-83 1953-55 1938-401950198820011988200119882001198820011979 197-2000
Stellatella, Sam Stellfox, Skip Stempeck, Stan Stephenson, Bob Stewart, Andrew Stewart, Ed. Stewart, Jonathan Stewart, LaMar Stewart, Tony Stilley, Steve Stillinan, Mike Stofko, Ed Stoken, John Storer, Jack Straub, Bill Stravinski, Carl Strycharz, Joe Stuart, Tom Stuart, WA Stuckrath, Ed. Stump, Terry Stupar, Nathan Stupar, Steve Stellfox, Steve	1965 1957-591957 1930-31 1995-971999 1963-652010 2001-02 197-2000 1972-000 1971-72 1982-84 1967-681950 1982-83 1953-55 1938-401950198820011988200119882001198820011979 197-2000
Stellatella, Sam Stellfox, Skip Stempeck, Stan Stephenson, Bob Stewart, Andrew Stewart, Ed. Stewart, Jonathan Stewart, LaMar Stewart, Tony Still, Devon Stilley, Steve Stillman, Mike Stofko, Ed Stoken, John Storer, Jack Straub, Bill Stravinski, Carl Strycharz, Joe Strycherz, Joe Stuart, Tom Stuart, WA Stuckrath, Ed Stump, Terry Stupar, Nathan Stupar, Steve Sturdifen, Eric. 15	1965 1957-591957 1930-31 1995-971999 1963-652010 2001-02 197-2000 197-2000 1971-72 1982-84 1967-681950 1982-83 1953-55 1938-40195019501988200119882001198820011988201119691948
Stellatella, Sam	1965 1957-591957 1930-31 1995-971999 1963-652010 2001-02 197-2000 197-2000 197-21 1982-84 1967-681950 1982-83 1953-55 1938-401950196619661966 1962-64 1968-70 2008-111979 197-200019481975
Stellatella, Sam	1965 1957-591957 1930-31 1995-971999 1963-652010 2001-02 97-2000 1992-94 2009-11 1971-72 1982-84 1967-681950 1982-85 1938-401950196619661966196619661975 2008-111979 197-200019481975
Stellatella, Sam	1965 1957-591957 1930-31 1995-971999 1963-652010 2001-02 197-2000 1992-94 2009-11 1971-72 1982-84 1967-681950 1982-83 1982-83 1982-83 1982-84 1967-681950196619661968200119661979 197-20001979 197-200019481975 1957-59 2008-11

PENN	STAT
Suhey, Larry	1975-76
Suhey, Matt	
Suhey, Paul	
Suhey, Steve194 Sukay, Nick	
Sunday, LeRoy	
Surma, Vic	1968-70
Susko, John	
Suter, H.M Suter, Mike	
Swain, Ward	
Sweeney, Tim	
Sweet, Lynn	1901
Sydnor, Chris	
Szajna, Robert2008- Szczerba, Andrew 2008-	. 1951-52
Szott, Dave	
T	
Taliaferro, Adam	2000
Tamburo, Sam	
Tarasi, Ray	
Tate, Dayle	
Tate, Mark	
Tavener, Otho Taylor, C.F	
Taylor, Duane 1974-	-75, 1977
Taylor, Garrett	2016
Taylor, H.S	
Taylor, Phil	
Tepsic, Joseph Terrell, Ernie	
Terry, James	
Tesner, Buddy	1972-74
Thomas, Blair 1985-	
Thomas, Charlie	
Thomas, DavidThomas, Kenneth	
Thomas, Mark	
Thomas, Tisen 1990,	
Thomas, Willie	
Thompkins, DeAndre	
Thompson, DeronThompson, Irving	
Thompson, Kevin	
Thompson, Leroy	
Thorpe, Chris	
Tielsch, Barry	
Tietjens, Ron Timmons, Knowledge . 2006,	
Timpson, Michael 1985,	1987-88
Tincher, Gabe	
Tobin, Yegg	1912-14
Toles, Deryck	2000-03
Tomlinson, Ken	
Toretti, Sever Toriello, Joe	
Torrey, Bob	
Torris, Buddy	1960-62
Tortorelli, Anthony	
Travis, Dean	
Trent, Jim Triplett, Wally	
Troutman, Johnnie	
Troxell, Greg	

Suhey, Larry 1975-76	Turi
	Twa
Suhey, Matt	
Suhey, Paul1975-78	Tyle
Suhey, Steve 1942, 46-47	_
Sukay, Nick2009-11	
Sunday, LeRoy1936	Uhla
Surma, Vic1968-70	
Susko, John1972	Ulin
	Ung
Suter, H.M	Upto
Suter, Mike1982-83	Urba
Swain, Ward1916	Urba
Sweeney, Tim 1987-88	Urio
Sweet, Lynn1901	Urqu
Sydnor, Chris 1982-83	
Szajna, Robert1951-52	Ursc
Szczerba, Andrew 2008-09, 2011	
Szott, Dave1987-89	Vale
	Valo
T	
Taliaforro Adam 2000	Van
Taliaferro, Adam2000	Van
Tamburo, Sam 1945-48	Van
Tarasi, Ray 1987-89	Van
Tate, Dayle1979	Van
Tate, Mark 1993-96	Varo
Tavener, Otho1917	1 -
Taylor, C.F1899	Varg
	Ven
Taylor, Duane	Ven
Taylor, Garrett2016	Vent
Taylor, H.S1891-92	Ven
Taylor, Phil2007	Verr
Tepsic, Joseph1945	Verr
Terrell, Ernie2002	
Terry, James	Very
-	Vesl
Tesner, Buddy	Vier
Thomas, Blair 1985-87, 1989	Vitie
Thomas, Charlie1895	Vog
Thomas, David1993-94	Voll
Thomas, Kenneth1930	Vorh
Thomas, Mark1973-75	Vuki
Thomas, Tisen 1990, 1992-93	
Thomas, Willie1987-90	
Thompkins, DeAndre2015-16	
Thompson, Deron2012-14	Wag
Thompson, Irving1902	Wag
	Wac
Thompson, Kevin	Wah
Thompson, Leroy1987-90	Wak
Thorpe, Chris1988	Wal
Tielsch, Barry1993-96	
Tietjens, Ron1961-62	Wall
Timmons, Knowledge . 2006, 2008-09	Wall
Timpson, Michael 1985, 1987-88	Wall
Tincher, Gabe	Wal
	Wall
Tobin, Yegg1912-14	Wall
Toles, Deryck2000-03	Wal
Tomlinson, Ken1951	Wal
Toretti, Sever1936-38	
Toriello, Joe2007	Wal
Torrey, Bob1976-78	Wal
Torris, Buddy 1960-62	War
Tortorelli, Anthony2010	War
•	War
Travis, Dean1944-45	War
Trent, Jim1971	War
Triplett, Wally1946-48	
Troutman, Johnnie 2009-11	Was
Troxell, Greg1991	Was
Truitt, Dave1960	Was
Truitt, Greg 1985-86, 1988	Was
Trumbull, Richard1943	Wat
	Wat
Tupa, Brian1994	1

ALL HIML I U	UIDALL
Turinski, Bill	
Twaddle, J.P	
Tyler, Gary	19/4
II	
•	4005
Uhlar, Mike	
Ulinski, Ray	
Unger, Frank Upton, Ricky	
Urban, Jack	
Urbanik, Tom	
Urion, Robert	
Urquhart, Micky	
Urschel, John	
**	
V	
Valentine, Sam	
Valoczki, Tyler	
Vance, Jerrod	
Van Allen, John	
Van Fleet, James Van Lenten Wilbur	
Van Lenten, Wilbur Van Sickle, D.P	
Vargo, Joe	
Vargo, Thomas	
Vendemia, Gio	
Vendor, Joseph	
Ventresco, Ralph	
Venuto, Garrett	2012
Vernaglia, Bob	1988
Vernaglia, Kip	
Very, Dexter	
Vesling, Keith	
Vierzbicki, Joe	
Vitiello, Alberto	
Vogel, Ollie Voll, Edwin	
Vorhis, Larry	
Vukmer, Bob	
W	
Wagner, Collin	
Wagner, Gary	
Wagner, Marshall Wahl, John	
Wake, Cameron (Derek)	
Walchack, Ron	
Walker, Samuel	
Walker, Von	2013-16
Wallace, A.J	2006-09
Wallace, Dan	1974
Wallace, Jason	
Wallace, Mike	
Walsh, John	
Walter, John	
Walters, Les	
Walters, R.L Wanamaker, Steve	
Wantshouse, Harry	
Waresak, Frank	
Warner, Curt	
Wartman-White, Nyeem	
Washabaugh, Grover	
Washington, Darryl	
Washington, Rocky	
Wasilov, Alex	
Wateska, Mark	
Watkins, Garrett	1998

Watson, Burley	
watson, buriey	1909-10
Watson, James	1915
Watson, Kenny 1996, 19	
Watson, R.S	
Waugaman, Carl	1936-37
Way, Charley 1917,	1919-20
Wayne, Tony	
Wear, Bob Wear, Wendell	194
Weatherspoon, Ray Weaver, Henny	170l 1007 10
Weaver, Jim	
Weaver, Manny19	1900 11 1011
Weber, Chris	
Weber, Patrick	
Weber, Robert	1933-34
Wedderburn, Floyd	
Wehmer, Bill	
Weitzel, Robert 1942,	1946-47
Weller, John	
Welsh, Frederick	
Welty, Daniel	1912-14
Wentz, Barney	1922
Weston, Harry	1913
Weston, Ken	1924-26
White, Antoine	2015-16
White, Beaver	1892-93
White, Bob	1983-86
White, Craig	1938-40
White, Ed	
White, Jack	
White, L.R.	1903-04
Whitney, Robert Whitworth, Edward	1912 1001 0
Wible, T.E	
Wilk, Tom	
Wilkerson, Brent	170. 2014-1
Wilkerson, Gary	1985-87
Wille, Carl	1937
Williams, Benjamin	1956-57
Williams, Bob	
Williams, Casey	2002-03
Williams, Derrick	
Williams, Frank	1077
	1 / / 2
Williams, Jim	
Williams, Jon	1962-63 1980-83
Williams, Jon1992-	1962-63 1980-83 93, 1995
Williams, Jon1992- Williams, Justin	1962-63 1980-83 93, 1995 1946-47
Williams, Jon1992- Williams, Justin1992- Williams, Robert 1942-43, Williams, Ronald19	1962-63 1980-83 93, 1995 1946-47 18, 1920
Williams, Jon	1962-63 1980-83 93, 1995 1946-47 18, 1920 1973-74
Williams, Jon	1962-63 1980-83 93, 1995 1946-47 18, 1920 1973-74 2001
Williams, Jon	1962-63 1980-83 93, 1995 1946-47 18, 1920 1973-74 2001 2012-15
Williams, Jon	1962-63 1980-83 93, 1995 1946-47 18, 1920 1973-74 2001 2012-15
Williams, Jon	1962-63 1980-83 93, 1995 1946-47 18, 1920 1973-74 2001 2012-15 1976-77 2010-13
Williams, Jon	1962-63 1980-83 93, 1995 1946-47 18, 1920 1973-74 2001 2012-15 1976-77 2010-13
Williams, Jon	1962-63 1980-83 93, 1995 1946-47 18, 1920 1973-74 2001 2012-15 1976-77 2010-13 1950-51
Williams, Jon	1962-63 1980-83 93, 1995 1946-47 18, 1920 1973-74 2001 2012-15 1976-77 2010-13 1950-51 1959-61
Williams, Jon	1962-63 1980-83 93, 1995 1946-47 18, 1920 1973-74 2001 2012-15 1976-77 2010-13 1950-57 1968-70 1959-61
Williams, Jon	1962-63 1980-83 93, 1999 1946-47 18, 1920 1973-74 2001 2012-15 1976-77 2010-13 1950-51 1968-70 1959-61 1921-23
Williams, Jon	1962-63 1980-83 93, 1995 1946-47 18, 1920 1973-74 2001 2012-15 1976-77 2010-13 1950-51 1959-61 1921-23 1982 2004-05
Williams, Jon	1962-63 1980-83 93, 1995 1946-47 18, 1920 1973-74 2001 2012-15 1976-77 2010-13 1950-51 1959-61 1921-23 1982 2004-05
Williams, Jon	1962-63 1980-83 93, 1995 1946-47 18, 1920 1973-74200 2012-15 1976-77 2010-13 1950-5 1968-70 1959-6 1921-231982 2004-051988
Williams, Jon	1962-6: 1980-8: 93, 1992 1946-4; 18, 1920 1973-7- 2010-1: 1950-5: 1950-6: 1921-2: 2004-0: 2004
Williams, Jon	1962-6: 1980-8: 93, 1992 1946-47 18, 1920 1973-74 1976-77 2010-1: 1950-5: 1921-2: 1921-2: 2004-0: 1921-2: 2004-0: 1938-78 2004-0: 1978-80
Williams, Jon	1962-6:3 1980-8:3 1980-8:3 1994-47 18, 1920 1973-74 1973-74 1975-77 2010-1: 1950-5: 1950-5: 1950-6: 1959-6: 1959-6: 1959-6: 1959-6: 1959-6: 1959-6: 1959-6:
Williams, Jon	1962-6: 1980-8: 393, 1992 1946-4: 118, 1920: 1973-7-4: 1973-7-4: 1973-7-4: 1975-7: 197
Williams, Jon	1962-6: 1980-8: 1980-8: 1980-8: 1981-8: 1993-1946-4: 18, 1920: 1973-7- 1973-7- 2010-1: 1950-5: 1968-7( 1959-6: 1921-2: 2004-0: 1959-6: 1921-2: 1978-8(

Wojtowicz, John1978, 1980
Wolf, Mike1986-87
Wolfe, John 1988-89
Wolff, Allie1927-28
Wolfkeil, Wayne1953
Wolosky, John 1941-42, 1947
Wood, Bill1913-15
Wood, Charwan (Neal)2000
Wood, Edwin1899
Woods, Kevin1987
Woodward, Charles 1903-04
Woodward, James1940
Woofter, Jeff1983
Woolbert, Richard 1932-33
Woolridge, Rembrandt1933
Wooten, Gary 2013-15
Wray, Bill1904-06
Wright, Brett1990-92
Wright, Chasz2015-16
Wright, Mac1998
Wydman, Gary1961, 1964
Y
Yahn, Tom1987
Yancich, Michael2010, 2012

Yahn, Tom	1987
Yancich, Michael	2010, 2012
Yanosich, Matt	1951-52
Yarabinetz, Tom	1965
Yazujian, Tyler	2014-16
Yeafer, F	1915
Yeboah-Kodie, Frank	1993
Yeboah-Kodie, Phil	1991-94
Yeckley, Ed	1902-05
Yerger, Chuck	1915
Yett, Arthur	1934, 1936
Yisrael, Yaacov	. 2000-01, 2003
Yoho, Don	1939-41
Yost, Bud	1962-64
Young, Todd	
Younker, Ron	1953-54
Yowell, Bob	1967
Yukica, Joe	1951-52

Zanellato, Matt	2012-13, 2015
Zapiec, Charlie	1968-69, 1971
Zawacki, Stanley	1931-32
Zelinsky, Joe	1967
Zemaitis, Alan	2002-05
Zerbe, Pat	2012-13
Zettel, Anthony	2012-15
Zink, Howard	1907
Zmudzin, Dennis	
Zordich, Michael	2010-12
Zordich, Mike	1982-85
Zorella, John	
Zubaty, Ed	1967
Zufall, Don	1965
Zug, Graham	2008-10
Zur, Rod	1975
Zwierzynski, J.R	2004-05
Zwinak, Zach	2012-14

# PENN STATE HEAD COACHES



George Hoskins 1892-95

George "Doc" Hoskins served as Penn State's first head coach, while also a player for the Nittany Lions. A three-year letterman at center, he was the athletic trainer at Vermont before being appointed Penn State's first director of physical training and first instructor of physical education. His duties included coaching the football team to a record of 17-4-4. He later was head coach at Bucknell and served as a trainer for the Cincinnati Reds during baseball spring training for 23 years. He died in Cincinnati in 1957.



Samuel Newton 1896-98

Dr. Samuel Newton was Penn State's second head coach. He posted a 12-14 record, while also serving as the director of physical training. A native of Yarmouth, Maine, and a graduate of Williams College and the University of Pennsylvania Medical School, he was a physician and assistant coach at Pennsylvania, when named to the Penn State post. He also compiled a record of 57-28-2 at Lafayette and Lehigh. He retired from coaching after the 1905 season at Lehigh to devote full time to his medical practice.



Sam Boyle 1899

Sam Boyle coached Penn State for just one season, but led the Nittany Lions to a 6-0 victory at Army to highlight a 4-6-1 campaign. It would be 60 years before Penn State won again at West Point. A three-year letterman at Pennsylvania, he coached at Dickinson the following season (1900), during which his squad downed Penn State, 18-0.



Pop Golden 1900-02

William Nelson "Pop" Golden compiled a 16-12-1 record in three seasons before being named Penn State's first athletic director. A Chicago native, he remained on the football staff as an assistant coach until 1909 and served as a recruiter for two years. He was the athletic trainer at Purdue and was in charge of physical education at YMCAs in Syracuse, New York, and Johnstown and Williamsport, Pennsylvania, before taking the Penn State position. He died in 1949 at the age of 81 in Pittsburgh after enjoying a successful career in insurance sales.



Dan Reed

Dan Reed led Penn State to a 5-3 record in his only season as head coach, including wins over Pittsburgh (59-0) and Navy (17-0). A two-year letterman at Cornell for the legendary Pop Warner, Reed later served as a Cornell assistant coach (1910-11). Reed, who also was on the Cornell track and wrestling teams, turned to politics after his coaching career. He was elected to Congress, where he served on the Ways and Means Committee. He died in 1959.



Tom Fennell 1904-08

Tom Fennell was named Penn State's first full-time head coach in 1904 and compiled a 33-17-1 record in five seasons. He was hired exclusively to coach football and held no additional duties. A graduate of Cornell, where he was a standout in football, Fennell gave up the Penn State post after the 1908 season. He returned to law practice in Elmira, New York, and later become a judge.



Bill Hollenback 1909, 1911-14

Bill Hollenback became the youngest head coach in the nation, when, at 23, he was named Penn State's head coach in 1909. He capped his senior year at Pennsylvania the previous season as captain and being named to the Walter Camp All-America team at fullback. He guided Penn State, in its initial year of play at Beaver Field, to its first unbeaten season (5-0-2) since 1893. He was lured to Missouri in 1910, but returned to lead the Nittany Lions to undefeated records in 1911 and 1912. He ended his Penn State career after the 1914 season with a record of 28-9-4.



Jack Hollenback

Jack Hollenback coached Penn State for one season (1910), when his brother, Bill, took the head position at Missouri. The Nittany Lions were 5-2-1 in a season which saw admission charged for the first time when Penn State met Bucknell on Nov. 12 at Beaver Field. A Pennsylvania graduate in dentistry, Hollenback also coached at Franklin & Marshall (1908-09) and at the Pennsylvania Military College (Widener) in 1911 before opening a dental practice in Philipsburg, Pennsylvania. He later joined his brother in the coal brokerage business in Philadelphia. Hollenback died in 1959 at the age of 75.



Dick Harlow 1915-17

Dick Harlow was the first Penn State graduate to serve as head coach, compiling a 20-8 record in three seasons. A two-year letterman, he also was a member of the baseball and track teams. He later served as head coach at Colgate (1922-25), Western Maryland (1926-34) and Harvard (1935-42, 45-47). He was recognized as Coach of the Year in 1936. A Philadelphia native, Harlow, who died in 1962, was named to the Helms Foundation College Hall of Fame in 1954.





Hugo Bezdek 1918-29

Hugo Bezdek, a native of Prague, Czechoslovakia, posted a 65-30-11 record in 12 seasons (1918-29) as head coach, including consecutive undefeated seasons (1920-21). He also served as athletic director from 1918-36. Bezdek gained All-American status at Chicago, where he was a fullback in football and second baseman in baseball. His collegiate coaching experience included head jobs at Oregon (1906, 13-17), where his team defeated Pennsylvania, 14-0, in the 1917 Rose Bowl; and Arkansas (1908-12). He also managed the Pittsburgh Pirates baseball club (1917-19) and was head coach of the NFL's Cleveland Rams (1937-38). Bezdek, who died in 1952, was named to the National Football Foundation College Hall of Fame in 1960.



Bob Higgins 1930-48

Bob Higgins served 19 years as head coach, compiling a record of 91-57-11, including an unbeaten season in 1947. A native of Corning, New York, he entered Penn State in 1914 and became one of only five players in school history to letter five years. He served as captain of the team as a senior when he was named to the 1919 Walter Camp All-American team. He also lettered in baseball, boxing and wrestling. Following two years of professional football with the Canton Bulldogs, he began his coaching career, which included stops at West Virginia Wesleyan and Washington University in St. Louis. He joined the Penn State staff in 1928 as an assistant coach. Higgins, who died in 1969, was named to the National Football Foundation College Hall of Fame in 1954.



Joe Bedenk 1949

Joe Bedenk led Penn State to a record of 5-4 in his only season as head coach. A 1924 Penn State graduate from Williamsport, Pennsylvania, he lettered three years at guard and captained the 1923 squad. He also served as baseball coach, compiling a record of 410-161-6 from 1931-62. Nine of his baseball teams played in the NCAA Tournament and three appeared in the College World Series, including 1957, when the Nittany Lions placed second. Bedenk was elected to the College Baseball Hall of Fame in 1966 and was one of the founders of the American Association of College Baseball Coaches. He lived in State College, Pennsylvania, following his retirement in 1963, until his death in 1978.



Charles A. "Rip" Engle 1950-65

"Rip" Engle achieved national prominence as Penn State's 13th head coach, compiling a record of 104-48-4 over 16 seasons (1950-65). His teams won three of four bowl games and the Lambert Trophy three times. A native of Salisbury, Pennsylvania, Engle was a four-sport standout at Western Maryland, graduating in 1930. He posted an 86-17-5 record in 11 seasons at Waynesboro (Pa.) High School, before joining the staff at Brown in 1942. He was named head coach in 1944 and led the Bears until coming to Penn State in 1950. Engle won the Amos Alonzo Stagg Award for his contributions to football and was inducted into the National Football Foundation College Hall of Fame in 1974. Following his retirement, he lived in State College, Pennsylvania, until his death on March 7, 1983.



Joe Paterno 1966-2011

An assistant coach on Rip Engle's staff for 16 years, Joe Paterno was named Penn State's 14th head coach on February 19, 1966. Paterno was the Nittany Lions' head coach for 46 years, the longest tenure by a major college coach at one institution, and a member of the Lions' coaching staff for an unprecedented 62 years. He was among the first three active coaches to be inducted into the National Football Foundation College Hall of Fame in 2007. Paterno is the winningest coach in major college football history, compiling a 409-136-3 career record (74.9). He led Penn State to National Championships in 1982 and 1986, Big Ten titles in 1994, 2005 and 2008 and seven unbeaten, untied regular-seasons. Creator of "The Grand Experiment," his teams annually were among the national leaders in graduation rates and 47 of the student-athletes who played under his direction earned Academic All-America honors. Paterno passed away on January 22,



Bill O'Brien 2012-13

Bill O'Brien was named the Nittany Lions' 15th head coach on January 6, 2012 and quickly established his vision and continued the program's athletic and academic success during the most challenging period in the University's history. Amidst an unprecedented situation in college athletics, O'Brien's work-ethic and no-nonsense approach guided the team to two of the most rewarding seasons in program history. The Nittany Lions posted records of 8-4 and 7-5 during his two seasons, with a 10-6 Big Ten record, including a 6-2 mark in 2012. O'Brien's eight wins in 2012 were the most by a first-year coach in school history and led to numerous honors, including Bear Bryant and ESPN Coach of the Year and the Maxwell Football Club Collegiate Coach of the Year. He also was the Big Ten Dave McClain Coach of the Year. O'Brien came to Penn State after helping the New England Patriots to two Super Bowls from 2007-11, serving as quarterbacks coach the last three years. O'Brien was named head coach of the NFL's Houston Texans on January 3, 2014.



James Franklin <sup>2014-</sup>

James Franklin was named Penn State's 16th head coach on January 11, 2014. Franklin daily reinforces the four core values for the program to return to National Championship contention and "Dominate The State." A native of Langhorne, Pennsylvania, Franklin led Penn State to its first bowl appearance since 2011 with an overtime win over Boston College in the New Era Pinstripe Bowl. Prior to coming to Penn State, Franklin led Vanderbilt University to unprecedented success from 2011-13 as head coach, including consecutive nine-win seasons and bowl wins in 2012 and '13 and back to back Top 25 finishes, all for the first time in Vanderbilt history. He was a two-time All-PSAC quarterback at East Stroudsburg, where he set or tied 23 school records. He graduated in 1995 and has been on the sidelines every season since.

PENN STATE COACHES' RECORDS					
Season[s]	Coach	Won	Lost	Tied	Pct.
1892-95	George Hoskins	17	4	4	82.6
1896-98	Dr. Samuel Newton	12	14	0	46.2
1899	Sam Boyle	4	6	1	40.9
1900-02	Pop Golden	16	12	1	56.9
1903	Dan Reed	5	3	0	62.5
1904-08	Tom Fennell	33	17	1	65.7
1909, 11-14	Bill Hollenback	28	9	4	73.2
1910	Jack Hollenback	5	2	1	68.8
1915-17	Dick Harlow	20	8	0	71.4
1918-29	Hugo Bezdek	65	30	11	66.5
1930-48	Bob Higgins	91	57	11	60.7
1949	Joe Bedenk	5	4	0	55.6
1950-65	Rip Engle	104	48	4	67.9
1966-2011	Joe Paterno	409	136	3	74.9
2011 (Interim, 4 games)	Tom Bradley	1	3	0	25.0
2012-13	Bill O'Brien	15	9	0	62.5
2014-present	James Franklin	25	15	0	62.5

# **ALL-TIME NITTANY LION ASSISTANT COACHES**

Listing includes only full-time staff members; Graduate Assistants not included.

Anderson, Dick: 1973-83, 1990-2011

Baer, Ray; 1924-25

Banks, Tim; 2016-present Bedenk, Joe; 1929-51 Bentz, Newsh; 1926 Bove, John: 1979-84 Bradley, Tom; 1980-2011 Brooks, Booker; 1972-83 Bruce, Earl; 1946-69 Buggs, Kermit; 2007-11 Butler, John; 2012-13 Caldwell, Jim: 1986-92 Carter, Kenny: 2001-03

Cartmell, N.J.; 1923-24 Chuckran, John; 1970-76

Cirbus, Craig; 1987-89, 1992-94 Conover, Larry; 1926-30

Crowder, Randy; 1983-84 Davis, E.C.; 1932-35

Dickerson, Ron; 1985-90 Donovan, John; 2014-15

Dunn, W.T.; 1907 Edwards, Earle; 1936-48

Ducatte, Gregg; 1974-77

Edwards, W.D.; 1930-31

Everhardus, Herman; 1934-35

Fisher, Charlie: 2012-13

Flock, Freddie: 1925

Ganter, Fran; 1974-2003 Gasparato, Nick; 1984-88

Gattis, Josh; 2014-present

Golden, Al; 2000

Golden, "Pop" W.N.: 1903-05

Gray, Bas; 1926

Griffith, Red; 1927-28

Haines, H.L.; 1922 Hall, Galen; 2004-11

Hand, Herb; 2014-15

Harlow, Dick: 1912-14, 1919-21

Heckel, Fred: 1910 Helbig, William; 1926

Hermann, B.M.; 1915, 1922-23, 1925-31

Higgins, Bob; 1928-29 Hixon, Stan; 2012-13

Houck, Leo; 1923-31

Huff, Charles; 2014-present

Hulme, J.W.; 1937

Jackson, Kenny; 1993-2000 Johnson, Larry; 1996-2013

Kenney, Bill; 1989-91, 1993-2011 Killinger, Glenn; 1923-25

Leslie, Spike; 1932-35

Limegrover, Matt; 2016-present

London, Charles; 2012-13 Martin, C.W.; 1922

Mauthe, Pete: 1915

McAndrews, Marty; 1936, 1941-45

McCleary, E.H.; 1911

McIlveen, H.C.; 1906-09

McMahon, Tiny; 1923

McMullen, Joe; 1963-68

McQueary, Mike; 2004-11 McWhorter, Mac; 2012-13

Michaels, Al; 1935-52

Midget, Anthony; 2013

Moorhead, Joe; 2016-present

Moscrip, A.L.: 1905

Norwood, Brian; 2001-07

0'Hora, Jim; 1946-76

Paterno, Jay; 1995-2011

Paterno, Joe; 1950-65

Patrick, Frank; 1949-73

Phillips, Bob; 1966-86

Prevost, Jules; 1925

Pry, Brent; 2014-present

Radakovich, Dan: 1960-69 Rahne, Ricky; 2014-present

Rauch, R.H.; 1921

Rocco, Frank: 1985

Roof Ted: 2012

Rosenberg, John; 1975-82

Sandusky, Jerry; 1969-99

Sarra, Joe; 1985-99 Schiano, Greg; 1991-95

Scholl, L.R.; 1910

Scott, Zen; 1917 Shoop, Bob; 2014-15

Slusser, T.A.; 1936

Smith, Terry M.; 2014-present

Snell, George; 1922

Speidel, Charles; 1929-35

Spencer, Sean; 2014-present

Strollo, John: 2012-13

Toretti, Sever: 1949-62

Vanderlinden, Ron; 2001-13

Walke, Nels; 1932-35

Weaver, Jim; 1969-72

Welsh, George; 1964-72

White, Bob; 2000

White, J.T.; 1954-79

Whitney, L.W.; 1915-16

Williams, Jim; 1978-92

Wood, E.K.: 1910

Yeckley, E.G.; 1906-08

Yerger, H.C.; 1918

# PENN STATE GRADUATES IN FOOTBALL COACHING

Name	Class	Position
Baney, Matt	2015	Graduate Assistant Strength & Condition Coach; Kennesaw State
Barham, Quinn	2011	Assistant Strength & Conditioning Coach; Ohio State
Barr, Tom	1983	Assistant Coach; Boyertown HS, Boyertown, Pa.
Benefatti, Dave	2001	Assistant Coach; Mount Olive HS, Mount Olive, N.J.
Bill, Tom	1991	Assistant Coach; Hunterdon Central HS, Hunterdon, N.J.
Bochna, Derek	1994	Head Coach; McGuffey HS, Claysville, Pa.
Brown, Gary	1991	Running Backs Coach; Dallas Cowboys
Conlin, Kevin	1997	Head Coach; Abington HS, Abington, Pa.
Connor, Dan	2007	Head Coach; Archbishop John Carroll HS, Philadelphia, Pa.
Engram, Bobby	1995	Wide Receivers Coach; Baltimore Ravens
Farrell, Mike	2012	Graduate Assistant Strength & Conditioning Coach; UCLA
Felder, Gus	2003	Director of Strength and Conditioning; University of Miami
Gallucci, Jason	2000	Director of Performance; Princeton University
Gattuso, Greg	1983	Head Coach; University of Albany
Glunt, Nate	2001	Assistant Coach; Clearfield HS, Clearfield, Pa.
Goganious, Keith	1992	Assistant Coach; IMG Academy, Bradenton, Fla.
Golden, Al	1991	Tight Ends Coach; Detroit Lions
Howle, Ty	2013	Offensive Line Coach; Western Illinois
Hufnagel, John	1973	President/General Manager; Calgary Stampeders
Janocko, Tim	1981	Head Coach; Clearfield HS, Clearfield, Pa.
Klingensmith, Gary	1965	Head Coach; Juniata County HS, Mifflintown, Pa.
LaBarca, Chip	1994	Assistant Coach; Donovan Catholic HS, Toms River, N.J.

Name	Class	Position
Lynn, D'Anton	2011	Defensive Assistant, Los Angeles Chargers
McNulty, John	1990	Tight Ends Coach; Los Angeles Chargers
Monroe, Pat	1982	Head Coach; South Allegheny HS, McKeesport, Pa.
Munchak, Mike	1982	Offensive Line Coach; Pittsburgh Steelers
Nixon, Jeff	1997	Co-Offensive Coordinator/Running Backs Coach; Baylor University
Olaniyan, C.J.		Fitzgerald HS, Warren, Mich.
Olsommer, Keith	1997	Head Coach; Delaware Valley HS, Milford, Pa.
Pankey, Irv	1980	Head Coach; College of the Sequoias
Pasqualoni, Paul	1972	Defensive Line Coach; Boston College
Perry, Darren	1992	Secondary/Safeties Coach; Green Bay Packers
Rhule, Matt	1998	Head Coach; Baylor University
Richardson, Andrew	2005	Offensive Line Coach; Robert Morris University
Robinson, Elijah	2008	Defensive Line Coach; Baylor University
Rocco, Dan	1981	Head Coach; University of Delaware
Rocco, Dave	1997	Assistant Coach; Charlottesville HS, Charlottesville, Va.
Rocco Jr., Frank	1982	Athletic Director; Lynchburg Christian Academy, Lynchburg, Va.
Sacca, Tony	1996	Head Coach; Burlington City HS, Burlington, N.J.
Senneca, Matt	2002	Assistant Coach; Emmaus HS, Emmaus, Pa.
Smith, Terry M.	1991	Co-Defensive Coordinator/Cornerbacks Coach; Penn State University
Van Dyke, David	1998	Assistant Athletics Director-Strength & Conditioning; Rutgers University
Wateska, Mark	1989	Director of Strength & Conditioning; Stetson University
Zanellato, Matt	2015	Offensive/Special Teams Quality Control; Western Michigan University
Zemaitis, Alan	2005	Special Teams Coordinator/Secondary Coach; Susquehanna University



# NITTANY LIONS IN THE NFL/AFL DRAFT

142	Leon Gajecki	C	Pittsburgl
72	Tom Vargo	E	Chicago Cardinals
101	John Patrick	В	Philadelphia
176	Chuck Peters	В	New York Giants
183	Frank Platt	T	Chicago Cardinal
108	Len Krouse	В	New York Giants
143	Bill Smaltz	В	Philadelphia
56	Lou Palazzi	C	New York Giants
			Brooklyr Washingtor
200	Johnny Janus	_	washington
90	Alda Canci	D	Brooklyr
07	Aldo Celici	D	БІООКІУІ
28	loe Tensic	R	Pittsburgh
122	Ralphi Ventresco	В	Bostor
183	Mike Garbinski	В	Pittsburgh
253	Marchi Marino	T	Pittsburgh
53	Bill Smyth	DE	Los Angeles Ram
118	Red Moore	G	Pittsburgh
140	Jeff Durkota	FB	Philadelphia
	•		Chicago Cardinals
2/9	Joe Colone	В	Washingtor
14	Jaha Malaad	т	Destan
			Bostor New York Giants
192	Negley Norton	T	Philadelphia
61	Sam Tamburo	DE	New York Bulldogs
82	Chuck Drazenovich	LB	Detroi
182	Wally Triplett	НВ	Detroi
194	Larry Cooney	В	Green Bay
38	Don Murray	T	Los Angeles Ram
100	Fran Rogel	FB	Pittsburgh
		T	
164	Negley Norton		
277	Chuck Beatty	C	
277	Chuck Beatty	C	Green Bay
			Green Bay
277	Chuck Beatty Stew Scheetz	T	Green Bay Cleveland
204	Chuck Beatty  Stew Scheetz  Bob Pollard	T B	Pittsburgt Green Bay Cleveland Philadelphia
277 204 128 200	Chuck Beatty  Stew Scheetz  Bob Pollard Tony Rados	T B B	Green Bay Cleveland Philadelphia Philadelphia
204	Chuck Beatty  Stew Scheetz  Bob Pollard	T B	Green Bay Cleveland Philadelphia Philadelphia Chicago Cardinal
204 204 128 200 207	Chuck Beatty  Stew Scheetz  Bob Pollard Tony Rados Joe Yukica	T B B E	Green Bay  Clevelance  Philadelphic  Philadelphic  Chicago Cardinal:  Detroi
277 204 128 200 207 313	Chuck Beatty  Stew Scheetz  Bob Pollard Tony Rados Joe Yukica Jim Dooley	T B B C	Green Bay  Clevelance  Philadelphic  Philadelphic  Chicago Cardinal:  Detroi
277 204 128 200 207 313	Chuck Beatty  Stew Scheetz  Bob Pollard Tony Rados Joe Yukica Jim Dooley	T B B C	Green Bay  Clevelance  Philadelphia  Chicago Cardinale  Detroi  Philadelphia
204 204 128 200 207 313 333	Chuck Beatty  Stew Scheetz  Bob Pollard Tony Rados Joe Yukica Jim Dooley Joe Gratson	T B B C B	Green Bay  Clevelance  Philadelphia  Chicago Cardinale  Detroi  Philadelphia
204 204 128 200 207 313 333	Chuck Beatty  Stew Scheetz  Bob Pollard Tony Rados Joe Yukica Jim Dooley Joe Gratson	T B B C B	Green Bay Cleveland Philadelphia
277 204 128 200 207 313 333 271	Chuck Beatty  Stew Scheetz  Bob Pollard Tony Rados Joe Yukica Jim Dooley Joe Gratson  Joe Pascarella	T B B C B	Green Bay  Cleveland  Philadelphia  Chicago Cardinal  Philadelphia  Philadelphia
	176 183 108 143 280 89 28 122 183 253 53 118 140 240 279 14 26 192 82 182 194	176 Chuck Peters 183 Frank Platt  108 Len Krouse 143 Bill Smaltz  56 Lou Palazzi 163 Ken Schoonover 280 Johnny Jaffurs  89 Aldo Cenci  28 Joe Tepsic 122 Ralphi Ventresco 183 Mike Garbinski 253 Marchi Marino  53 Bill Smyth 118 Red Moore 140 Jeff Durkota 240 Larry Joe 279 Joe Colone  14 John Noland 26 Johnny Wolosky 192 Negley Norton  61 Sam Tamburo 82 Chuck Drazenovich 182 Wally Triplett 194 Larry Cooney	176         Chuck Peters         B           183         Frank Platt         T           108         Len Krouse         B           143         Bill Smaltz         B           56         Lou Palazzi         C           163         Ken Schoonover         T           280         Johnny Jaffurs         G           89         Aldo Cenci         B           122         Ralphi Ventresco         B           183         Mike Garbinski         B           253         Marchi Marino         T           53         Bill Smyth         DE           118         Red Moore         G           140         Jeff Durkota         FB           240         Larry Joe         B           279         Joe Colone         B           14         John Noland         T           26         Johnny Wolosky         C           192         Negley Norton         T           61         Sam Tamburo         DE           82         Chuck Drazenovith LB         HS           44         Larry Cooney         B

	V	IIANI	L	nii chn
1956				
1 14	9 161	Lenny Moore Frank Reich	НВ	Baltimore Philadelphia
1957				
	17	M:la Di	ΔD	Clausland
2 	17 194	Milt Plum Dan Radakovich	QB C	Cleveland Philadelphia
	121	Dunnadakovich	_	Типачения
1958				
4	48	Les Walters	DB	Baltimore
10	115 162	Al Jacks Jack Farls	QB E	Los Angeles Rams Washington
	102	Juck Fulls	Ė	rvusiiingtoii
1959				
5	50	Maury Schleicher	LB	Chicago Cardinals
1960				
1	4	Richie Lucas	QB	Washington (NFL)
_	-	Richie Lucas	QB	Buffalo (AFL)
3	28	Andy Stynchula	DE	Washington (NFL)
_	-	Andy Stynchula	DE	Los Angeles (AFL)
5	49	Charlie Janerette	DT	Los Angeles (AFL)
- 8	87	Earl Kohlhass	G	Washington (NFL)
_	-	Earl Kohlhass	G -	Oakland (AFL)
_	_	James Hickman	_	Boston (AFL)
1961				
3	30	Stew Barber	T	Dallas (NFL)
4	27	Stew Barber	T	Buffalo (AFL)
7	90	Dick Hoak	RB	Pittsburgh (NFL)
7	87	James Kerr	DB	Washington (NFL)
19	149	James Kerr	DB	New York (AFL)
13	182	Don Jonas	HB	Philadelphia (NFL)
19	266	Dick Wilson	C	Philadelphia (NFL)
1962				
2	23	Bill Saul	LB	Baltimore (NFL)
9	68	Bill Saul	LB	Buffalo (AFL)
3	29	Bob Mitinger	LB	Washington (NFL)
5	34	Bob Mitinger	LB	San Diego (AFL)
4	47	Roger Kochman	НВ	St. Louis (NFL)
15	116	Roger Kochman	HB	Buffalo (AFL)
4	46	Charlie Sieminski	DT	San Francisco (NFL)
14	110	Charlie Sieminski	DT	Boston (AFL)
5	60	Jim Smith	T	Los Angeles (NFL)
16	125	Jim Smith	T	New York (AFL)
12	166	Al Gursky	LB	New York (NFL)
27	214	Al Gursky Jim Schwab	LB	Boston (AFL) Philadelphia (NFL)
32	195 253	Don Jonas	E HB	New York Titans (AFL)
34	269	Dick Wilson	(	New York Titans (AFL)
1963				
	1.4	D D. I.'	1.0	C D (MEL)
1	14	Dave Robinson  Dave Robinson	LB LB	Green Bay (NFL) San Diego (AFL)
-3 -4	46	Hatch Rosdahl	DT	San Francisco (NFL)
14	107	Hatch Rosdahl	DT	San Diego (AFL)
6	79	Terry Monaghan	T	Los Angeles (NFL)
26	203	Terry Monaghan	Ť	New York (AFL)
8	103	Dave Hayes	FB	Baltimore (NFL)
11	107	Dave Hayes	FB	Boston (AFL)
10	130	Pete Liske	QB	Philadelphia (NFL)
15	115	Pete Liske	QB	New York (AFL)
17	233	Dick Anderson	Ε	Cleveland (NFL)
29	225	Dick Anderson	Ε	Oakland (AFL)

Ralph Baker Ralph Baker John Deibert John Deibert Tom Urbanik Tom Urbanik Glenn Ressler Glenn Ressler Don Kunit Jack White Bob Riggle Dave Rowe John Runnells	LB LB T T DB DB HB QB DB	New York (NFL Buffalo (AFL Washington (NFL Buffalo (AFL Baltimore (NFL Denver (AFL Dallas (NFL Baltimore (NFL
Ralph Baker John Deibert John Deibert Tom Urbanik Tom Urbanik Glenn Ressler Glenn Ressler Don Kunit Jack White Bob Riggle Dave Rowe John Runnells	LB T T DB DB G G G HB	New York (AFL New York (NFL Buffalo (AFL Washington (NFL Buffalo (AFL Denver (AFL Dallas (NFL Baltimore (NFL Atlanta (NFL
John Deibert John Deibert Tom Urbanik Tom Urbanik Glenn Ressler Glenn Ressler Don Kunit Jack White Bob Riggle Dave Rowe John Runnells	T T DB DB G G G HB	New York (NFL Buffalo (AFL Washington (NFL Buffalo (AFL Baltimore (NFL Denver (AFL Dallas (NFL Baltimore (NFL
John Deibert Tom Urbanik Tom Urbanik Glenn Ressler Glenn Ressler Don Kunit Jack White Bob Riggle Dave Rowe John Runnells	T DB DB G G G HB QB	Buffalo (AFL Washington (NFL Buffalo (AFL Baltimore (NFL Denver (AFL Dallas (NFL Baltimore (NFL
Tom Urbanik Tom Urbanik Glenn Ressler Glenn Ressler Don Kunit Jack White Bob Riggle Dave Rowe John Runnells	DB DB G G HB QB	Washington (NFI Buffalo (AFI Baltimore (NFI Denver (AFI Dallas (NFI Baltimore (NFI
Glenn Ressler Glenn Ressler Glenn Ressler Don Kunit Jack White Bob Riggle Dave Rowe John Runnells	G G HB	Buffalo (AFL  Baltimore (NFL  Denver (AFL  Dallas (NFL  Baltimore (NFL
Glenn Ressler Glenn Ressler  Don Kunit Jack White Bob Riggle  Dave Rowe John Runnells	G G HB	Baltimore (NFL Denver (AFL Dallas (NFL Baltimore (NFL
Don Kunit Jack White Bob Riggle  Dave Rowe John Runnells	G HB QB	Denver (AFL Dallas (NFL Baltimore (NFL
Don Kunit Jack White Bob Riggle  Dave Rowe John Runnells	G HB QB	Denver (AFL Dallas (NFL Baltimore (NFL
Don Kunit Jack White Bob Riggle  Dave Rowe John Runnells	HB QB	Dallas (NFL Baltimore (NFL
Jack White Bob Riggle  Dave Rowe John Runnells	QB	Baltimore (NFL
Jack White Bob Riggle  Dave Rowe John Runnells	QB	Baltimore (NFL
Bob Riggle  Dave Rowe  John Runnells		
Dave Rowe John Runnells	DB	Atlanta (NFL
John Runnells		
John Runnells		
	DT	New Orlean
	LB	Bosto
Mike Irwin	НВ	Buffal
Rich Buzin	T	New York Giant
Bill Lenkaitis	C	San Dieg
Mike McBath	DE	Buffal
Ted Kwalick	TE	San Francisc
Dave Bradley	G	Green Ba
Bob Campbell	WR	Pittsburg
John Kulka	C	Mian
Leon Angevine	WR	Philadelphi
Mike Reid	DT	Cincinna
Charlie Pittman	RB	St. Loui
Dennis Onkotz	LB	New York Jet
Steve Smear	LB	Baltimor
John Ebersole	LB	New York Jet
Don Abbey	LB	Dalla
Paul Johnson	DB	Washingto
Jim Kates	LB	Washingto
Jack Ham	LB	Pittsburg
Warren Koegel	C	Oaklan
Vic Surma	T	Mian
Greg Edmonds	WR	Minnesot
Franco Harris	RB	Pittsburg
	RB	Baltimor
Lydell Mitchell	LB	Dalla
Charlie Zapiec	Р	Chicag
	Franco Harris Lydell Mitchell Charlie Zapiec Bob Parsons	Franco Harris RB Lydell Mitchell RB Charlie Zapiec LB

1973				
3	71	Jim Laslavic	LB	Detroit
5	116	Bruce Bannon	LB	New York Jets
6	136	John Skorupan	LB	Buffalo
14	348	John Hufnagel	OB	Denver
15	381	Carl Schaukowitch		New York Giants
1974				
1	8	Ed O'Neil	LB	Detroit
1	11	John Cappelletti	RB	Los Angeles Rams
2	27	Doug Allen	LB	Buffalo
2	41	Charlie Getty	T	Kansas City
2	43	Mark Markovich	C	San Diego
5	106	Gary Hayman	RB	Buffalo
6	136	Randy Crowder	DT	Miam
9	217	Phil LaPorta	T	New Orleans
10	256	Chuck Herd	WR	Cincinnat
12	294	Tom Hull	LB	San Francisco
1975				
2	31	Mike Hartenstine	DE	Chicago
4	81	John Nessel	G	Atlanta
4	102	Tom Donchez	RB	Buffalo
6	142	Tom Shuman	QB	Cincinnat
7	170	Chris Devlin	LB	Cincinnat
8	198	Jeff Bleamer	T	Philadelphia
9	223	Dan Natale	TE	San Francisco
10	256	Joe Jackson	TE	Miam
12	312	Greg Murphy	DE	Pittsburgh
17	421	Dave Graf	LB	Cleveland
17	421	Dave diai	LD	Cleveland
1976				
2	51	Chris Bahr	K	Cincinnat
3	67	Greg Buttle	LB	New York Jets
3	70	Ron Coder	DT	Seattle
4	119	Tom Rafferty	C	Dallas
1977				
2	38	George Reihner	G	Houston
3	78	Kurt Allerman	LB	St. Louis
5	114	Ron Crosby	LB	Detroit
8	219	Brad Benson	T	New England
1978				
3	61	Mickey Shuler	TE	New York Jets
3	81	Jimmy Cefalo	WR	Miam
5	113	Randy Sidler	LB	New York Jets
6	155	Steve Geise	RB	Cincinnat
9	227	Neil Hutton	DB	New York Jets
10	267	Tom DePaso	LB	Cincinnat
11	303	Ron Hostetler	LB	Los Angeles Rams

PEN	N STA	TE IN THE NFL	DRAFT	F BY TEAM	
Arizona Cardinals	12	Green Bay Packers	12	Philadelphia Eagles	21
Atlanta Falcons	5	Jacksonville Jaguars	2	Pittsburgh Steelers	25
Baltimore Ravens	3	Kansas City Chiefs	10	Seattle Seahawks	8
Buffalo Bills	19	Los Angeles Chargers	8	San Francisco 49ers	13
Carolina Panthers	3	Los Angeles Rams	16	Tampa Bay Buccaneers	7
Chicago Bears	8	Miami Dolphins	11	Tennessee Titans	14
Cincinnati Bengals	10	Minnesota Vikings	8	Washington Redskins	21
Cleveland Browns	10	New Orleans Saints	4		
Indianapolis Colts	19	New England Patriots	11	Defunct Franchises	
Dallas Cowboys	9	New York Giants	13	Boston Yanks	2
Denver Broncos	4	New York Jets	26	Brooklyn Dodgers	2
Detroit Lions	15	Oakland Raiders	13	New York Bulldogs	1

1979					1987					1995					2007				
1	10	Keith Dorney	T	Detroit		8	Shane Conlan	LB	Buffalo	1	1	Ki-Jana Carter	RB	Cincinnati	1		Levi Brown	T	Arizona
4	96	Eric Cunningham		New York Jets	1	14	D.J. Dozier	RB	Minnesota	<del>-</del>	5	Kerry Collins	QB	Carolina	2	34	Paul Posluszny	LB	Buffalo
5	126		WR	Philadelphia	3		Tim Manoa	RB	Cleveland	1	9	Kyle Brady	TE	New York Jets	3	81	Jay Alford	NT	New York Giants
5	133	Chuck Fusina	QB	Tampa Bay	3	81	Steve Smith		os Angeles Raiders	5	146	Phil Yeboah-Kodi		Denver	3	90	Tony Hunt	RB	Philadelphia
6	145	Bob Torrey	RB	New York Giants	4	84	Don Graham	LB	Tampa Bay	6	187	Brian Gelzheiser	LB	Indianapolis	5	164	Tim Shaw	LB	Carolina
6	165	Matt Bahr	K	Pittsburgh	5	126	John Bruno	Р	St. Louis										
7	182		LB	Washington	5	132	Chris Conlin	G	Miami	1996					2008				
8	196	Chuck Correal	C	Philadelphia	6	141	Tim Johnson	DE	Pittsburgh	1	23	Jeff Hartings	G	Detroit	3	74	Dan Connor	LB	Carolina
10	265	Tony Petruccio	DT	San Diego	6	162	Bob White	LB	San Francisco	1	30	Andre Johnson	T	Washington	4		Justin King	CB	St. Louis
		·			8	222	Dan Morgan	G	Denver	2	52	Bobby Engram	WR	Chicago					
1980					9	247	Bob Ontko	LB	Indianapolis	3	74	Terry Killens	LB	Houston	2009				
1	4	Bruce Clark	DT	Green Bay	_ 10	268	Sid Lewis	DB	New York Jets	3	92	Jon Witman	FB	Pittsburgh	1	11	Aaron Maybin	DE	Buffalo
2	43	Matt Millen	LB	Oakland	_11	286	Brian Siverling	TE	Detroit	4	115	Brian Milne	FB	Indianapolis	3	82	Derrick Williams	WR	Detroit
2	46	Matt Suhey	RB	Chicago	1988					6	191	Keith Conlin	T	Indianapolis	3	91	Deon Butler	WR	Seattle
2	50	Irv Pankey	T	Los Angeles Rams	1300					6	198	Stephen Pitts	RB	San Francisco	4	123		G	New England
3	69	Lance Mehl	LB	New York Jets	3	58	Ray Roundtree	WR	Detroit	6	208	Marco Rivera	G	Green Bay	7	226	A.Q. Shipley	C	Pittsburgh
6	154	Mike Guman	RB	Los Angeles Rams	- 8	199	Michael Alexande			7	218	Mike Archie	RB	Houston					
9	230	Tom Donovan	WR	Kansas City	10	250		T	Atlanta	4000					2010				
4004					_11	289	Pete Curkendall	DT	Buffalo	1997					1	28	Jared Odrick	DE	Miami
1981					1989					2	58	Kim Herring	S	Baltimore	2	55	Sean Lee	LB	Dallas
1	28	Booker Moore	RB	Buffalo						3	90	Brett Conway	K	Green Bay	3	91	NaVorro Bowman		San Francisco
3	58	Bill Dugan	G	Seattle		29	Steve Wisniewski		Dallas	7	234	Wally Richardson	QB	Baltimore	5	154		TE	Green Bay
6	147	Pete Kugler	NT	San Francisco	4	100	Michael Timpson		New England	4000					7	214	Mickey Shuler	TE	Minnesota
6	148	Larry Kubin	LB	Washington	6	155	Quintus McDonald		Indianapolis	1998					7	254	Josh Hull	LB	St. Louis
7	186	Brad Scovill	TE	Seattle	6	160	Gary Wilkerson	DB	Cleveland	1	5	Curtis Enis	RB	Chicago					
8	214	Gene Gladys	LB	New Orleans	9	244		TE	Houston	2	55	Joe Jurevicius	WR	New York Giants	2011				
11	289	Frank Case	DE	Kansas City	11_	282	Keith Karpinski	LB	Detroit	5	151	Phil Ostrowski	G	San Francisco	2	48	Stefen Wisniewsk	i C	Oakland
					1990										6	177	Evan Royster	RB	Washington
1982										1999							•		
1	8	Mike Munchak	G	Houston	1_1_	2	Blair Thomas	RB	New York Jets	5	138	Brad Scioli	DE	Indianapolis	2012				
1	17	Sean Farrell	G	Tampa Bay	2	46	Andre Collins	LB	Washington	5	140	Floyd Wedderbur	n T	Seattle	2	53	Devon Still	DT	Cincinnati
2	28	Leo Wisniewski	NT	Baltimore	7	180	Dave Szott	G	Kansas City						5	149	Johnnie Troutman	G	San Diego
2	37	Jim Romano	C	Oakland	8	196	Roger Duffy	G	New York Jets	2000					5	158	Jack Crawford	DE	Oakland
3	78	Vyto Kab	TE	Philadelphia	1991					1	1	Courtney Brown	DE	Cleveland	7	230	Nate Stupar	LB	Oakland
3	80	Paul Lankford	DB	Miami						1	2	LaVar Arrington	LB	Washington					
5	126		RB	Green Bay		74	David Daniels	WR	Seattle	3	91	David Macklin	DB	Indianapolis	2013				
6	152	Chet Parlavecchio	LB	Green Bay	6	158		RB	Pittsburgh	4	105	Brandon Short	LB	New York Giants	3	87	Jordan Hill	DT	Seattle
9	234		DB	Houston	8	214		RB	Houston						4	120	Gerald Hodges	LB	Minnesota
10	263	Rich D'Amico	LB	Oakland	10	263 264	Frank Giannetti Sean Love	DE G	Indianapolis Dallas	2001					7	213	Michael Mauti	LB	Minnesota
							Rob Luedeke	C	Indianapolis	3	71	Bhawoh Jue	S	Green Bay					
1983					12	319	NOD LUEUEKE	·	iliulaliapolis	3	79	Kareem McKenzie	e T	New York Jets	2014				
1	3	Curt Warner	RB	Seattle	1992					3	94	James Boyd	DB	Jacksonville	2	61	Allen Robinson	WR	Jacksonville
1	7	Todd Blackledge	QB	Kansas City	2	34	Mark D'Onofrio	LB	Green Bay	_ 5	147	Tony Stewart	TE	Philadelphia	4	112	DaQuan Jones	DT	Tennessee
3	73	Walker Lee Ashle	y LB	Minnesota		46	Tony Sacca	QB	Phoenix						5	175	John Urschel	G	Baltimore
4	88	Mike McCloskey	TE	Houston		74	Paul Siever	G	Washington	2002									
5	122	Bill Contz	T	Cleveland	3	83		LB	Buffalo	4	107	Omar Easy	RB	Kansas City	2015				
5	140		WR	Pittsburgh	8	203		S	Pittsburgh	6	196	John Gilmore	TE	New Orleans	2	34	Donovan Smith	T	Tampa Bay
10	261	Dave Laube	G	Detroit	8	205		RB	New England	0000					5	142	Adrian Amos	S	Chicago
10	263		G	Seattle	8	209		LB	Miami	2003					5	160	Jesse James	TE	Pittsburgh
10	268	Ralph Giacomarro	Р	Atlanta	8	223			Buffalo	_1	12	Jimmy Kennedy	DT	St. Louis	0015				
1984					11		Terry Smith	WR	Washington	1	14	Michael Haynes	DE	Chicago	2016				
							,			1	17	Bryant Johnson	WR	Arizona	2	43	Austin Johnson	NT	Tennessee
	4	Kenny Jackson	WR	Philadelphia	1993					1	27	Larry Johnson	RB	Kansas City	2	51	Christian Hackenber		New York Jets
2	34	Scott Radecic	LB	Kansas City	1	25	O.J. McDuffie	WR	Miami	2	55	Bryan Scott	S	Atlanta	3	65	Carl Nassib	DE	Cleveland
3		Jon Williams	RB	New England	2	39	Troy Drayton		Los Angeles Rams	2	57	Anthony Adams	DT	San Francisco	6		Anthony Zettel	DT	Detroit
4	90	Mark Robinson	DB	Kansas City	2	51	Todd Rucci	T	New England						6	204	Jordan Lucas	S	Miami
4			T	Tampa Bay	3		John Gerak	G	Minnesota	2004									
7	176	•	DB	New York Jets	5	128			Washington	3	92	Rich Gardner	CB	Tennessee	2017				
- 8	197	Kevin Baugh	WR	Houston	6	144		RB	New York Jets	6	194	Matt Kranchick	TE	Pittsburgh	3	84	Chris Godwin	WR	Tampa Bay
9	242	George Reynolds	Р	Los Angeles Rams	6	153		LB	Cleveland	7	229	David Kimball	K	Indianapolis	DEM			DD 4 F	F DV DOOLTION
1985					8		Reggie Givens	LB	Dallas	7	241	Sean McHugh	TE	Tennessee	PEN	N SI	ATE IN THE NFL		I BY PUSITION
6	146	Stan Short	G	Detroit	1994					2006					T	1	Modern Dra 7 RB32 D		13 K4
7		Nick Haden		Los Angeles Raiders							20	Tamba Hali	DE	Vancas City	G	20	6 QB8 D	T/NT1	17 P4
9		Chris Sydnor		Los Angeles Raiders		94	Lou Benfatti	DT	New York Jets	1	100			Kansas City			9 TE18 L		
11		Tony Mumford	RB	New England	5		Shelly Hammonds		Minnesota	4				San Francisco	FB.		2 WR21 D	B2	25
		•			6	180	Eric Ravotti	LB	Pittsburgh	4		Calvin Lowry	DB	Tennessee					
1986					_ 7	217	Rob Holmberg	LB L	os Angeles Raiders	4	200	Alan Zemaitis Tyler Reed	CB G	Tampa Bay Chicago	т	2.	<i>All-Tim</i> 2 RB33 E		6 V A
4	105	Rogers Alexander	LB	New York Jets						$\frac{6}{7}$		Ethan Kilmer	DB	Cincinnati		3 <sup>7</sup>			
7	168	-	TE	Buffalo							209	-unun miniti	00	Cincilliati		19			
9		Michael Zordich	DB	San Diego													5 TE19 L		



FB.....5 TE.....19 LB.....67 B.....15 WR....23 DB.....29

# NITTANY LIONS IN THE NFL

# PENN STATERS CURRENTLY IN THE NFL

July 1, 2017.		
Veterans		
Adrian Amos	DB	Chicago
NaVorro Bowman	LB	San Francisco
Kyle Carter	TE	Minnesota
Jack Crawford	DE	Atlanta
Garry Gilliam	OT	San Francisco
Robbie Gould	K	San Francisco
Christian Hackenberg	QB	New York Jets
Tamba Hali	LB	Kansas City
Jordan Hill	DT	Detroit
Gerald Hodges	LB	Buffalo
Mike Hull	LB	Miami
Jesse James	TE	Pittsburgh
Austin Johnson	DT	Tennessee
DaQuan Jones	DL	Tennessee
Sean Lee	LB	Dallas

DB

QB

DE

Jordan Lucas

Matt McGloin

Carl Nassib

The following were on National Football League rosters as of

Paul Posluszny	LB	Jacksonville
Allen Robinson	WR	Jacksonville
A.Q. Shipley	C	Arizona
Donovan Smith	T	Tampa Bay
Nathan Stupar	LB	New Orleans
John Urschel	G	Baltimore
Cameron Wake	DE	Miami
Trevor Williams	CB	San Diego
Stefen Wisniewski	C	Philadelphia
Anthony Zettel	DL	Detroit

Kansas City

Former Nittany Lior	Basketball Player
Ross Travis	TE

Former Nittany Lion L	acrosse Player	
Chris Hogan	WR	New England

Draft Picks		
Chris Godwin	WR	Tampa Bay
Undrafted Free Agents		
Brandon Bell	LB	Cincinnati
Evan Schwan	DE	New York Giants
Garrett Sickels	DE	Indianapolis



NaVorro Bowman is a four-time All-Pro first team selection and three-time Pro Bowler for the San Francisco 49ers.

# NITTANY LIONS IN THE SUPER BOWL

From the Super Bowl's inception in 1967, there has been at least one Penn State alum on the roster of a participating team in the National Football League's title game for all but five contests: Super Bowl IV (1970), VI (1972), XXIX (1995), XXXIII (1999), XLIV (2010).

Miami

Philadelphia

Cleveland

Penn State ranks fifth all-time with 104 Super Bowl appearances per CBS Sports.

Super Bowl I	Dave Robinson, Green Bay *
	Harrison "Hatch" Rosdahl (IA), Kansas City
Super Bowl II:	Dave Robinson, Green Bay *
Super Bowl III:	Glenn Ressler, Baltimore
	Ralph Baker, New York Jets *
Super Bowl V:	Glenn Ressler, Baltimore *
Super Bowl VII:	Bruce Bannon (IA), Miami
Super Bowl VIII:	Bruce Bannon, Miami *
Super Bowl IX:	Jack Ham & Franco Harris, Pittsburgh *
Super Bowl X:	Jack Ham & Franco Harris, Pittsburgh *
Super Bowl XI:	Dave Rowe & Ted Kwalick (IA), Oakland *
Super Bowl XII:	Tom Rafferty, Dallas *
Super Bowl XIII:	Tom Rafferty, Dallas
	Jack Ham & Franco Harris, Pittsburgh *
Super Bowl XIV:	Matt Bahr, Jack Ham & Franco Harris, Pittsburgh *
Super Bowl XV:	Chris Bahr & Matt Millen, Oakland *
	Bob Torrey (IA), Philadelphia
Super Bowl XVI:	Pete Kugler (IA), San Francisco *
Super Bowl XVII:	Jimmy Cefalo & Paul Lankford, Miami
	Larry Kubin & Rich Milot, Washington *
Super Bowl XVIII:	Chris Bahr, Matt Millen & Jim Romano (IA), Los Angeles Raiders *
	Larry Kubin & Rich Milot, Washington
Super Bowl XIX:	Jimmy Cefalo & Paul Lankford, Miami
Super Bowl XX:	Mike Hartenstine & Matt Suhey, Chicago *
	Jon Williams (IA), New England
Super Bowl XXI:	Stan Short (IA), Denver
	Brad Benson, New York Giants *
Super Bowl XXII:	Rich Milot, Washington *
Super Bowl XXIII:	Pete Kugler, San Francisco *
Super Bowl XXIV:	Pete Kugler & Matt Millen, San Francisco *
Super Bowl XXV:	Shane Conlan, Mitch Frerotte & Mike Alexander, Buffalo
	Matt Bahr & Bob Mrosko, New York Giants *

Super Bowl XXVI:	Shane Conlan & Mitch Frerotte, Buffalo
	Andre Collins, Tim Johnson & Matt Millen, Washington *
Super Bowl XXVII:	Shane Conlan, Mitch Frerotte & Keith Goganious, Buffalo
Super Bowl XXVIII:	Keith Goganious, Buffalo
Super Bowl XXX:	Darren Perry & Eric Ravotti, Pittsburgh
Super Bowl XXXI:	Marco Rivera, Green Bay *
	Sam Gash & Todd Rucci, New England
Super Bowl XXXII:	Marco Rivera & Brett Conway (IA), Green Bay
Super Bowl XXXIV:	Terry Killens & Mike Archie (IA), Tennessee
Super Bowl XXXV:	Sam Gash & Kim Herring, Baltimore *
	Kerry Collins, Joe Jurevicius & Brandon Short, New York Giants
Super Bowl XXXVI:	Kim Herring & Tyoka Jackson, St. Louis
Super Bowl XXXVII:	Joe Jurevicius, Tampa Bay *
Super Bowl XXXVIII:	Shawn Mayer, New England *
Super Bowl XXXIX:	Eric McCoo, Philadelphia
	Justin Kurpeikis, New England *
Super Bowl XL:	Jeff Hartings, Pittsburgh *
	Bobby Engram & Joe Jurevicius, Seattle
Super Bowl XLI:	John Gilmore & Robbie Gould, Chicago
Super Bowl XLII:	Kyle Brady, New England
	Jay Alford & Kareem McKenzie, New York Giants *
Super Bowl XLIII:	Levi Brown, Arizona
	Sean McHugh & Scott Paxson, Pittsburgh *
Super Bowl XLV:	Andrew Quarless, Green Bay *
	Jeremy Kapinos, Pittsburgh
Super Bowl XLVI:	Jimmy Kennedy & Kareem McKenzie, New York Giants *
	Rich Ohrnberger, New England (IA)
Super Bowl XLVII:	NaVorro Bowman, San Francisco
Super Bowl XLVIII:	Jordan Hill & Michael Robinson, Seattle *
Super Bowl XLIX:	Garry Gilliam & Jordan Hill (IA), Seattle
Super Bowl 50:	Jordan Norwood, Denver*
Super Bowl LI:	Chris Hogan^, New England *
	* 6 0 16

\* - Super Bowl Champions IA - Inactive for the game ^ - played lacrosse at Penn State

# **ALL-TIME NFL PLAYERS**

#### Adams, Anthony - DT

San Francisco, 2003-06 Chicago, 2007-11

#### Ahrenhold, Frank - DT

Pittsburgh, 1973-74

#### Alexander, Mike - WR

Los Angeles Raiders, 1989 Buffalo, 1991

#### Alexander, Rogers - LB

New York Jets, 1986 New England, 1987

#### Alford, Jay - DT

New York Giants, 2007-09 Oakland, 2010

#### Allen, Doug - LB

Buffalo, 1974-75

#### Allerman, Kurt - LB

St. Louis, 1977-79, 1982-84 Green Bay, 1980-81 Detroit, 1985

#### Amos, Adrian - DB

Chicago, 2015-present

#### Anderson, Richie - RB

New York Jets, 1993-02 Dallas, 2003-04

#### Archie, Mike - RB

Houston/Tennessee, 1996-98

## Arrington, LaVar - LB

Washington, 2000-05 New York Giants, 2006

#### Ashley, Walker Lee - LB

Minnesota, 1983-88, 1990 Kansas City, 1989

#### Bahr, Chris - K

Cincinnati, 1976-79 Oakland/LA Raiders, 1980-88 San Diego, 1989

#### Bahr, Matt - K Pittsburgh, 1979-80

San Francisco, 1981 Cleveland, 1981-89 New York Giants, 1990-92 Philadelphia, 1993 New England, 1993-95 Baker, Ralph - LB

#### New York Jets, 1964-74

Bannon, Bruce - LB Miami, 1973-74

#### Barber, Stew - T

Buffalo, 1961-69 Bars, Brad - DE

## New York Giants, 2015

#### Beck, Clarence - T

Pottsville, 1925

#### Benfatti, Lou - DT

New York Jets, 1994-96 Benson, Brad - C/G

## New York Giants, 1978-87

#### Berryman, Robert - B Frankford, 1924

Blackledge, Todd - QB

## Kansas City, 1983-87

Pittsburgh, 1988-89

#### Bleamer, Jeff - T

Philadelphia, 1975-76 New York Jets, 1977

## Bowman, NaVorro - LB

San Francisco, 2010-present

#### Boyd, James - DB Jacksonville, 2001-02

Brackett, Brett - TE

#### Tennessee, 2014 Bradley, Dave - G

Green Bay, 1969-71 St. Louis, 1972

#### Brady, Kyle - TE

New York Jets, 1995-98 Jacksonville, 1999-2006 New England, 2007

#### Branch, Bruce - DB

Washington, 2002

#### Bronson, John - TE

Arizona, 2005-06

#### Brown, Courtney - DE

Cleveland, 2000-04 Denver, 2005-06

#### Brown, Gary - RB

Houston, 1991-95 San Diego, 1997 New York Giants, 1998-99

## Brown, Levi - T

Arizona, 2007-12 Pittsburgh, 2013

#### Bruno, John - P

Pittsburgh, 1987

Burger, Todd -G Chicago, 1994-97

New York Jets, 1998

#### Butler, Deon - WR

Seattle, 2009-11

#### Buttle, Greg - LB New York Jets, 1976-84

Buzin, Rich - T New York Giants, 1968-70

Los Angeles Rams, 1971 Chicago, 1972

#### Campbell, Bob - RB Pittsburgh, 1969

Cappelletti, John - RB

Los Angeles Rams, 1974-78 San Diego, 1980-83

#### Carson, Glenn - LB

Arizona, 2014

#### Carter, Ki-Jana - RB

Cincinnati, 1995-2000 Washington, 2001-02 New Orleans, 2003-04

#### Case, Frank - DE

Kansas City, 1981

#### Cefalo, Jimmy - WR

Miami, 1978-84

#### Cherundolo, Chuck - C

Cleveland, 1937-39 Philadelphia, 1940 Pittsburgh, 1941-42, 1945-48

#### Clark, Bruce - DE

New Orleans, 1983-88 Kansas City, 1989

#### Clayton, Stan - T

Atlanta, 1988-89 New England, 1990

#### Coder, Ron - G

Seattle, 1976-77, 1979 St. Louis, 1980

#### Collins, Andre - LB

Washington, 1990-94 Cincinnati, 1995-97

#### Chicago, 1998-99

Collins, Kerry - QB Carolina, 1995-98 New Orleans, 1998 New York Giants, 1999-03 Oakland, 2004-05

## Tennessee, 2006-10

Indianapolis, 2011 Conlan, Shane - LB

#### Buffalo, 1987-92

LA/St. Louis Rams, 1993-95 Conlin, Chris - T

## Miami, 1987

Indianapolis, 1990-91 Connor, Dan - LB

#### Carolina, 2008-11, 2013

Dallas, 2012 New York Giants, 2013

#### Conover, Larry - C

Canton, 1921-23 Cleveland, 1925 Frankford, 1926

#### Contz, Bill - T

Cleveland, 1983-86 New Orleans, 1986-88

#### Conway, Brett - K

Green Bay, 1997 Washington, 1998-00 New York Jets, 2000 Washington, 2001-02 Cleveland, 2003



#### Cooper, William - QB

Cleveland, 1936-37 Cincinnati, 1937

#### Correal, Chuck - C

Atlanta, 1979-80

## Crawford, Jack - DE

Oakland, 2012-13 Dallas, 2014-16 Atlanta, present

## Crist, Chuck - DB

New York Giants, 1972-73 New Orleans, 1976

Crosby, Ron - LB Detroit, 1977 New Orleans, 1978

## New York Jets, 1979-83

Crowder, Randy - DT Miami, 1974-76

Tampa Bay, 1978-80 Cubbage, Ben - G

#### Massillon, 1919

Cunningham, Eric - G New York Jets, 1979-80 St. Louis, 1980

Daniels, David - WR Seattle, 1991-92

Davis, Robert - E

#### Pittsburgh, 1946-50

DePaso, Tom - LB Cincinnati, 1978

## Devlin, Chris - LB

Cincinnati, 1975-76, 1978 Chicago, 1978

#### Donchez, Tom - FB

Chicago, 1975 D'Onofrio, Mark - LB

#### Green Bay, 1992

Donovan, Tom - WR

#### New Orleans, 1980 Dorney, Keith - G/T

Detroit, 1979-87 Dozier, D.J. - RB

#### Detroit, 1991

Drayton, Troy - TE LA/St. Louis Rams, 1993-96 Miami, 1996-99

Minnesota, 1987-90

#### Kansas City, 2000

Drazenovich, Chuck - LB Washington, 1950-59 Drummond, Eddie - KR/WR

#### Detroit, 2002-06 Kansas City, 2007

Duffy, Roger - C/G New York Jets, 1990-97 Pittsburgh, 1998-01

#### Dugan, Bill - G

Seattle, 1981-83 Minnesota, 1984 New York Giants, 1987

#### Durkota, Jeff - FB

Los Angeles Dons, 1948

## E

#### Easy, Omar - RB

Kansas City, 2002-04 0akland, 2005

#### Ebersole, John - LB New York Jets, 1970-77

Engram, Bobby - WR Chicago, 1996-00 Seattle, 2001-08

#### Kansas City, 2009

Enis, Curtis - RB

Chicago, 1998-00 Eschbach, Herb - C

#### Providence, 1930-31

Evans, Maurice - DE Tampa Bay, 2009

Farrell, Sean - G Tampa Bay, 1982-86 New England, 1987-89 Denver, 1990-91

#### Seattle, 1992

Filak, John - T

#### Frankford, 1927-29

Finney, Shamar - LB Washington, 2002

#### Fitzkee, Scott - WR Philadelphia, 1979-80

San Diego, 1981-82 Flythe, Mark - DT

#### New York Giants, 1993 Forbes, Marlon - DB

Chicago, 1996-98 Cleveland, 1999

#### Franco, Brian - K

Cleveland, 1987 Frerotte, Mitch - G Buffalo, 1987-92

#### Seattle, 1993-94

Frketich, Len - T Pittsburgh, 1945 Fusina, Chuck - QB

Tampa Bay, 1979-82

Green Bay, 1986

#### G Gardner, Rich - CB Tennessee, 2004-05

#### Seattle, 2006 Garrity, Gregg - WR

#### Philadelphia, 1985-89 Gash, Sam - RB

New England, 1992-97 Buffalo, 1998-99, 2003 Baltimore, 2000-02

Pittsburgh, 1983-84

#### Gerak, John - G Minnesota, 1993-96

Getty, Charlie - T Kansas City, 1974-82

#### Green Bay, 1983 Giacomarro, Ralph - P Atlanta, 1983-85

St. Louis, 1997

#### Denver, 1987 Giannetti, Frank - DT Indianapolis, 1991



Gilliam, Garry - T

Seattle, 2014-16 San Francisco, present

Gilmore, John - TE

Chicago, 2002-07 Tampa Bay, 2008-10 New Orleans, 2011

Givens, Reggie - LB

San Francisco, 1998-99 Washington, 2000

Gladys, Gene - LB

New Orleans, 1981

Goganious, Keith - LB

Buffalo, 1992-94 Jacksonville, 1995 Baltimore, 1996

Gould, Robbie - K

Chicago, 2005-15 New York Giants, 2016 San Francisco, present

Graf, Dave - LB

Cleveland, 1975-79 Washington, 1981

Graham, Don - LB

Tampa Bay, 1987 Buffalo, 1988 Washington, 1989

Greeley, Bucky - C

Carolina, 1996-98 Greenshields, Donn - T

Brooklyn, 1932-33

Grier, Roosevelt - DT

New York Giants, 1955-56, 1958-62 Los Angeles Rams, 1963-66

Griffiths, Percy (Red) - G

Canton, 1921

Guman, Mike - RB

Los Angeles Rams, 1980-88

Gursky, Al - LB

New York Giants, 1963

Н

Hackenberg, Christian - QB

New York Jets, 2016-present

Haden, Nick - G/C

Philadelphia, 1986

Haines, Hinkey - QB

New York Giants, 1925-28

Staten Island, 1929-31

Hali, Tamba - DE

Kansas City, 2006-present Hall, Galen - OB

Washington, 1962 New York Jets, 1963

Ham, Jack - LB

Pittsburgh, 1971-82

Hamilton, Harry - S

New York Jets, 1984-87 Tampa Bay, 1988-91

Hammonds, Shelly - DB

Minnesota, 1995

Hamas, Steve - B

Orange, 1929

Harris, Franco - RB

Pittsburgh, 1972-83 Seattle, 1984

Hartenstine, Mike - DE

Chicago, 1975-86 Minnesota, 1987

Hartings, Jeff - G/C

Detroit, 1996-00 Pittsburgh, 2001-06

Hayman, Gary - RB

Buffalo, 1974-75

Haynes, Michael - DE

Chicago, 2003-05 New Orleans, 2006

Heller, Ron - T

Tampa Bay, 1984-87 Philadelphia, 1988-92 Miami, 1993-95

Herring, Kim - DB

Baltimore, 1997-00 St. Louis, 2001-03 Cincinnati, 2004-05

Higgins, Bob - E

Canton, 1920-21 Hill, Jordan - DT

Seattle, 2013-15

Jacksonville, 2016 Detroit, present

Hoak, Dick - RB

Pittsburgh, 1961-70

Hodges, Gerald - LB

Minnesota, 2013-15 San Francisco, 2015-16

Buffalo, present

Holmberg, Rob - LB LA/Oakland Raiders, 1994-97 Indianapolis, 1998

New York Jets, 1998

Minnesota, 1999 New England, 2000

Green Bay, 2001

Hufnagel, John-QB

Denver, 1974-75

Hull, Josh - LB

St. Louis, 2010-12

Washington, 2013

Hull, Mike - LB

Miami, 2015-present

Hull, Tom - LB

San Francisco, 1974

Green Bay, 1975

Humphries, Leonard - DB

Indianapolis, 1994

Hunt, Tony - RB

Philadelphia, 2007-08

Huntington, Greg-G

Washington, 1993

Jacksonville, 1995-96

Chicago, 1997-99

Iorio, Joe - C

Indianapolis, 2003-04

Isom, Ray - S

Tampa Bay, 1987-88

Jackson, Kenny - WR

Philadelphia, 1984-88, 1990-91 Houston, 1989

Jackson, Tyoka - DL

Miami, 1994 Tampa Bay, 1996-00

St. Louis, 2001-05 Detroit, 2006

Jaffurs, John - G

Washington, 1946

James, Jesse - TE

Pittsburgh, 2015-present

Janerette, Charlie - G

Los Angeles Rams, 1960 New York Giants, 1961-62 New York Jets, 1963

Denver, 1964-65

Joe, Larry - RB Buffalo, 1949

Johnson, Andre - T

Washington, 1996 Miami, 1997

Detroit, 1997-98

Johnson, Austin - NT Tennessee, 2016-present

Johnson, Bryant - WR

Arizona, 2003-07 San Francisco, 2008 Detroit, 2009-10

Houston, 2011 Johnson, Ed - DT

Indianapolis, 2007-09

Carolina, 2010

Johnson, Larry - RB

Kansas City, 2003-08 Cincinnati, 2009

Washington, 2010

Johnson, Tim - DL Pittsburgh, 1987-89

Washington, 1990-95

Cincinnati, 1996 Jonas, Don - B

Philadelphia, 1962

Jones, DaQuan - DT

Tennessee, 2014-present

Jue, Bhawoh - DB

Green Bay, 2001-04 San Diego, 2005-06

St. Louis, 2007

Arizona, 2007

Jurevicius, Joe - WR New York Giants, 1998-01 Tampa Bay 2002-04

> Seattle, 2005 Cleveland, 2006-08

Kab, Vyto - TE Philadelphia, 1982-84 New York Giants, 1985

Detroit, 1987-88

Kapinos, Jeremy - P New York Jets, 2007

> Green Bay, 2008-09 Indianapolis, 2010

Pittsburgh, 2010-11 Karpinski, Keith - LB

Detroit, 1989

Kennedy, Jimmy - DT St. Louis, 2003-06

Chicago, 2007 Jacksonville, 2008 Minnesota, 2008-10

New York Giants, 2011

Kerr, Jim - DB Washington, 1961-62

Killens, Terry - LB

Houston/Tennessee, 1996-2000 San Francisco, 2001-02



Tamba Hali, of the Kansas City Chiefs, was selected to the Pro Bowl in 2010, 2011, 2012, 2013. 2014 and 2015.

Killinger, Glenn - B

New York Giants, 1926 Canton, 1921

Kilmer, Ethan-DB King, Justin - CB

Cincinnati, 2006-07

St. Louis, 2008-11 Indianapolis, 2012

Pittsburgh, 2012 Klotz, John - T

> New York Titans, 1962 San Diego, 1962 New York Jets, 1963

Houston, 1964 Kochman, Roger - HB

Buffalo, 1963

Koegel, Warren - C Oakland, 1971

St. Louis, 1973 New York Jets, 1974

Kranchick, Matt - TE Pittsburgh, 2004

New York Giants, 2005 New England, 2006

Kubin, Larry - LB Washington, 1982-84

Buffalo, 1985 Tampa Bay, 1985

Kugler, Pete - NT/DE San Francisco, 1981-83, 1986-90

Kurpeikis, Justin - LB

Pittsburgh, 2001-03, 2006 New England, 2004-05

Kwalick, Ted - TE San Francisco, 1969-74

Oakland, 1975-77

Landolt, Dennis - T

New York Jets, 2012 Lankford, Paul - DB

Miami, 1982-91

LaPointe, Ron - TE Baltimore, 1980

LaPorta, Phil - DT New Orleans, 1974-75

Laslavic, Jim - LB Detroit, 1973-77

San Diego, 1978-81 Green Bay, 1982

Lee, Sean - LB

Dallas, 2010-present

Lenkaitis, Bill - G/C

San Diego, 1968-70 New England, 1971-81

Lewis, Sid - CB

New York Jets, 1987

Liske, Pete - QB/DB

New York Jets, 1964 Denver, 1969-70

Philadelphia, 1971-72 Love, Sean - G

Tampa Bay, 1994, 1996 Carolina, 1995

Lowry, Calvin - DB Tennessee, 2006-07

Denver, 2008 Lucas, Jordan, DB

Miami, 2016-present Lucas, Rich - QB/DB

Buffalo, 1960-61

Luce, Lew - B Washington, 1961

Macklin, David - DB

Indianapolis, 2000-03

Arizona, 2004-06

Washington, 2007 Kansas City, 2008

Mahoney, Roger - C Frankford, 1928-30

Minneapolis, 1930

Manca, Massimo - K

Cincinnati, 1987 Manoa, Tim - RB

> Cleveland, 1987-90 Indianapolis, 1991

Markovich, Mark - G San Diego, 1974-75

Detroit, 1976-77 Mauti, Michael - LB

> Minnesota, 2013-14 New Orleans, 2015-16

Mauti, Rich - WR New Orleans, 1977-83

Washington, 1984 Maybin, Aaron - DE

Buffalo, 2009-10

New York Jets, 2011-12 Mayer, Shawn - DB

New England, 2003-05 McBath, Mike - DE

Buffalo, 1968-72

McCann, Ernest - T Hartford, 1926

McCloskey, Mike - TE Houston, 1983-85

Houston, 1983-85 Philadelphia, 1987

McCoo, Eric - RB Chicago, 2002

Philadelphia, 2004

McDonald, Quintus - LB Indianapolis, 1989-91

McDuffie, O.J. - WR

Miami, 1993-2001 McGloin, Matt - QB

Oakland, 2013-16 Philadelphia, present

McHugh, Sean - TE Green Bay, 2004

Detroit, 2005-07 Pittsburgh, 2008-09

McKenzie, Kareem - T New York Jets, 2001-04

New York Giants, 2005-11 McKenzie, Rich - LB

Cleveland, 1995 Tampa Bay, 1996

Meade, Mike - RB Green Bay, 1982-83

Detroit, 1984-85

Mehl, Lance - LB

New York Jets, 1980-87

Michalske, Mike - G New York Yankees, 1927-28

Green Bay, 1929-35, 1937

Millen, Matt - LB
Oakland/LA Raiders, 1980-88

Vakland/LA Raiders, 1980-88 San Francisco, 1989-90 Washington, 1991

Miller, Shorty - QB Massillon, 1919

Mills, Tom - B Green Bay, 1922-23

Milne, Brian - FB Cincinnati, 1996-98

Seattle, 1999 New Orleans, 2000

Milot, Rich - LB Washington, 1979-87

Washington, 19/9-8/
Mitchell, Lydell - RB
Baltimore, 1972-77

San Diego, 1978-79 Los Angeles Rams, 1980

**Mitinger, Bob - LB** San Diego, 1962-64, 1966, 1968

Moore, Booker - RB

Buffalo, 1983-85

Moore, Cliff - B Cincinnati, 1934

Moore, Lenny - RB

Baltimore, 1956-67 **Moore, Red - G** Pittsburgh, 1947-49

Pittsburgh, 1947-49 Morgan, Dan - G

New York Giants, 1987

Moye, Derek - WR Pittsburgh, 2013

Mrosko, Bob - TE Houston, 1989 New York Giants, 1990

Indianapolis, 1991

Munchak, Mike - G

Houston, 1982-93

Į

Nassib, Carl - DE Cleveland, 2016-present

Nelson, Jim - LB

Green Bay, 1998-99 Minnesota, 2000-02 Indianapolis, 2003-04 Baltimore, 2005

Nobile, Leo - G Washington, 1947 Pittsburgh, 1948-49

Noble, Brandon - DT Dallas, 1999-02 Washington, 2003-05

Nolan, John - T

Boston Yanks, 1948 New York Bulldogs, 1949 New York Yankees, 1950

Norwood, Jordan - WR Philadelphia, 2009 Cleveland, 2010-12 Denver, 2015-16

0

Odrick, Jared - DT Miami, 2010-14 Jacksonville 2015-16

Ohrnberger, Rich - G New England, 2009-11 Arizona, 2012 San Diego, 2013-14

**Olszewski, Al - E**Pittsburgh, 1945

**O'Neal, Brian - RB**Philadelphia, 1994

**O'Neil, Ed - LB**Detroit, 1974-79

Green Bay, 1980 **Onkotz, Dennis - LB** 

New York Jets, 1970 Ontko, Bob - LB

Indianapolis, 1987 **Opfar, Dave - NT** 

Pittsburgh, 1987

Osborn, Robert - G Canton, 1921-23

Cleveland, 1924 Pottsville, 1925-28

Ostrowski, Phil - G San Francisco, 1998-01

<u>P</u>

Palazzi, Lou - C New York Giants, 1946-47

Palm, Mike - QB

New York Giants, 1925-26 Cincinnati, 1933

Panaccion, Vic - T Frankford, 1930

Pankey, Irv - T

Los Angeles Rams, 1980-90 Indianapolis, 1991-92

Parlavecchio, Chet - LB Green Bay, 1982 St. Louis, 1983

Parsons, Bob - TE/P Chicago, 1972-83 Patrick, John - G

Pittsburgh, 1941, 1945-46

Paxson, Scott - DT

Pittsburgh, 2006-08 Cleveland, 2011-12

Perry, Darren - S

Pittsburgh, 1992-98 Baltimore, 1999

New Orleans, 2000

Petrella, John - B Pittsburgh, 1945

Phillips, Anwar - CB

New Orleans, 2006

Pittman, Charlie - RB St. Louis, 1970

Baltimore, 1971
Plum, Milt - QB

Cleveland, 1957-61 Detroit, 1962-67 Los Angeles Rams, 1968 New York Giants. 1969

Posluszny, Paul - LB Buffalo, 2007-10

Jacksonville, 2011-present

Powell, Andre - LB New York Giants, 1993-94

**Pritchard, William - B**Providence, 1927
New York Yankees, 1928

0

Quarless, Andrew - TE Green Bay, 2010-15 Detroit, 2016

R

Radecic, Keith - C St. Louis, 1987

Radecic, Scott - LB Kansas City, 1984-86

Buffalo, 1987-89 Indianapolis, 1990-95

Rafferty, Tom - G/C Dallas, 1976-89

Rauch, Richard - G Columbus, 1921

> Toledo, 1922 Pottsville, 1925 New York Yankees, 1928 Boston Braves, 1929

Ravotti, Eric - LB

Pittsburgh, 1994-96

Redinger, Otis - B Canton, 1925

Reed, Tyler - G Chicago, 2006

Reid, Mike - DT Cincinnati, 1970-74

Cincinnati, 1970-74 **Reihner, George - G** 

Houston, 1977-80, 1982 **Ressler, Glenn - G** 

Ressler, Glenn - G Baltimore, 1965-74

Rice, Matt - DE Detroit, 2006

Richardson, Wally - QB Baltimore, 1997-98 Atlanta, 1999

Riggle, Bob - S Atlanta, 1966-67



Cameron Wake is a five-time Pro Bowl selection and claim first-team All-Pro honors in 2012 for the Miami Dolphins.

Rivera, Marco - G

Green Bay, 1996-2004 Dallas, 2005-06

Robb, Harry - QB

Washington, 1921 Canton, 1921-23, 1925-26

Robinson, Allen - WR

Jacksonville, 2014-present

Robinson, Dave - LB

Green Bay, 1963-72 Washington, 1973-74

Robinson, Mark - DB

Kansas City, 1984-87 Tampa Bay, 1988-91

Robinson, Michael - RB San Francisco, 2006-09

Seattle, 2010-13 Roepke, John - B Frankford, 1928

Rogel, Fran - B Pittsburgh, 1950-57

Romano, Jim - C Oakland, 1982-83

Houston, 1984-86 **Rosdahl, Hatch - DE** Buffalo, 1964

Kansas City, 1964-65
Roundtree, Ray - WR

Detroit, 1988 Rowe, Dave - DT/NT

New Orleans, 1967-70 New England, 1971-73 San Diego, 1974-75 Oakland, 1975-78

Baltimore, 1978 **Royster, Evan - RB** 

Washington, 2011-13
Rucci, Todd - T

New England, 1993-99

Sacca, Tony - QB Phoenix, 1992-93

Saul, Bill - LB Baltimore, 1962-63 Pittsburgh, 1964, 1966-68 New Orleans, 1969 Detroit. 1970

S

Schaukowitch, Carl - G Denver, 1975 Schleicher, Maury - LB

Chicago Cardinals, 1959 Los Angeles Chargers, 1960 San Diego, 1961-62

Schuster, Richard - E

Canton, 1925 Scott, Bryan - DB/LB

Atlanta, 2003-05 New Orleans, 2006

Buffalo, 2007-12
Scott, Freddie - WR

Atlanta, 1996-97 Indianapolis, 1998 Detroit, 1999

Scioli, Brad - DE

Indianapolis, 1999-04 **Scrabis, Bob - QB** 

New York Jets, 1960-62

Shaw, Tim - LB Carolina, 2007 Jacksonville, 2008

Chicago, 2009

Tennessee, 2010-12 **Sherman, Tom - QB** 

New England, 1968-69 Buffalo, 1969

Shipley, A.Q. - C Indianapolis, 2012, 2014 Baltimore, 2013

Arizona, 2015-present

Short, Brandon - LB

New York Giants, 2000-03, 2006

Carolina, 2004-05 **Shuler, Mickey - TE** New York Jets, 1978-89

Philadelphia, 1990-91 **Shuler, Mickey Jr. - TE** Minnesota, 2010

Oakland, 2012 Jacksonville, 2014

Atlanta, 2015 Sieminski, Chuck - DT

San Francisco, 1963-65 Atlanta, 1966-67 Detroit, 1968

Skorupan, John - LB

Buffalo, 1973-77 New York Giants, 1978-80

**Smith, Donovan - T**Tampa Bay, 2015-present



Smith, Steve - RB Los Angeles Raiders, 1987-93 Seattle, 1993-95 Smolko, Isaac - TE Jacksonville, 2006-07 Baltimore, 2008 Smyth, Bill - DL Los Angeles Rams, 1947-50 Snell, George - B Brooklyn, 1926 Buffalo, 1927 Stewart, Tony - TE Philadelphia, 2001 Cincinnati, 2002-06 Oakland, 2007-08 Still, Devon - DT Cincinnati, 2012-14 Houston, 2016 Stupar, Nate - LB lacksonville, 2013 Atlanta, 2014-15 New Orleans, 2016-present Stynchula, Andy - DL Washington, 1960-63 New York Giants, 1964-65 Baltimore, 1966-67 Dallas, 1968 Suhey, Matt - RB Chicago, 1980-89 Suhey, Steve - G Pittsburgh, 1948-49 Szott, Dave - G Kansas City, 1990-2000 Washington, 2001 New York Jets, 2002-03 Tamburo, Sam - E New York Bulldogs, 1949 Tays, Jim - HB Kansas City, 1924 Chicago Cardinals, 1925 Dayton, 1927 Newark, 1930 Staten Island, 1930 Thomas, Blair - RB New York Jets, 1990-93 New England, 1994 Dallas, 1994 Carolina, 1995 Thomas, William -B Frankford, 1924 Philadelphia Quakers, 1926 Thompson, Kevin -QB Cleveland, 2000-04 Buffalo, 2005 Thompson, Leroy - RB Pittsburgh, 1991-93 New England, 1994 Kansas City, 1995 Timpson, Michael - WR New England, 1989-94 Chicago, 1995-96 Philadelphia, 1997 Tobin, Elgie - E Akron, 1919-21 Torrey, Bob - RB

Triplett, Wally -B Detroit, 1949-50 Chicago Cardinals, 1952-53 Troutman, Johnnie - G San Diego, 2013-15 Truitt, Greg - C Cincinnati, 1994-99 Ullery, William - B Dayton, 1922 Urschel, John - G Baltimore, 2014-present Wake, Cameron - DE Miami, 2009-present Walters, Les - E Washington, 1958 Watson, Kenny - RB Washington, 2001-02 Cincinnati, 2003-08 Warner, Curt - RB Seattle, 1983-89 Los Angeles Rams, 1990 Way, Charlie - B Canton, 1921 Frankford, 1924 Wear, Bob - C Philadelphia, 1942 Wedderburn, Floyd - T Seattle, 1999-02 Williams, Derrick - WR Detroit, 2009-10 Williams, Jon - RB New England, 1984-85 Williams, Trevor - CB San Diego/LA Chargers, 2016-present Wisniewski, Leo - NT Baltimore, 1983 Indianapolis, 1984-85 Wisniewski, Stefen - G/C Oakland, 2011-14 Jacksonville, 2015 Philadelphia, 2016-present Wisniewski, Steve - G LA/Oakland Raiders, 1989-01 Witman, Jon - FB Pittsburgh, 1996-01 Wontz, Bryon - B Pottsville, 1925-28 Wender, Gerald - B Buffalo All-Americans, 1920 Yeboah-Kodie, Phil - LB Pittsburgh, 1996 Yerger, Howard - B Dayton, 1919 Louisville, 1921 Zemaitis, Alan - CB Tampa Bay, 2006 Zettel, Anthony - DL Detroit, 2016-present Zordich, Michael - S New York Jets, 1987-88 Phoenix, 1989-93 Philadelphia, 1994-98

NITTANY LIONS IN THE PRO BOWL Penn State has 117 Pro Bowlers to rank seventh all-time LaVar Arrington . . . . Washington . . . . . 2001, 2002, 2003 Stew Barber . . . . . Buffalo . . . . . . . . 1963, 1964, 1965, 1966, 1967 Brad Benson..... New York Giants ............................ 1986 NaVorro Bowman . . San Francisco . . . . 2012, 2013, 2015 Chuck Cherundolo.. Pittsburgh ......1941, 1942 Shane Conlan . . . . . Buffalo . . . . . . . 1988, 1989, 1990 Chuck Drazenovich . Washington. . 1955, 1956, 1957, 1958 Rosey Grier ...... New York Giants ......1956, 1960 Tamba Hali . . . . . . . Kansas City . . . . . . 2011, 2012, 2013, Jack Ham ...... Pittsburgh ..... 1973, 1974, 1975, 1976, 1977, 1978, 1979, 1980 Franco Harris . . . . . Pittsburgh . . . . . 1972, 1973, 1974, 1975, 1976, 1977, 1978, 1979, 1980 Jeff Hartings...... Pittsburgh ......2004, 2005 Dick Hoak ...... Pittsburgh ..... 1967 Larry Johnson ..... Kansas City......2005, 2005 Ted Kwalick...... San Francisco..... 1971, 1972, 1973 Lance Mehl...... New York Jets............................... 1985 Matt Millen . . . . . Los Angeles Raiders . . . . . . . . . 1988 Lydell Mitchell . . . . Baltimore . . . . . 1975, 1976, 1977 Lenny Moore ..... Baltimore .. 1956, 1958, 1959, 1960, 1961, 1962, 1964 Mike Munchak . . . . Houston . . . . 1984, 1985, 1987, 1988, 1989, 1990, 1991, 1992, 1993 Paul Posluszny . . . . Jacksonville . . . . . . . . . . . . 2013 Marco Rivera . . . . . Green Bay . . . . . . 2002, 2003, 2004 Dave Robinson..... Green Bay....... 1966, 1967, 1969 Allen Robinson. . . . Jacksonville . . . . . . . . . . . . . 2015 Michael Robinson . . Seattle . . . . . . . . . . . . . . . 2011 Fran Rogel ...... 1956 Mickey Shuler ..... New York Jets......1986, 1988 Cameron Wake..... Miami......2010, 2012, 2013, 2014, 2016 Curt Warner . . . . . Seattle . . . . . . . 1983, 1986, 1987 Steve Wisniewski... LA/Oakland Raiders .... 1990, 1991, 1992, 1993, 1994, 1995, 1997, 2000 

#### NITTANY LION ALL-PRO FIRST TEAM SELECTIONS NaVorro Bowman . . San Francisco . . . . 2011, 2012, 2013, Jack Ham ...... Pittsburgh 1974, 1975, 1976, 1977, Franco Harris ..... Pittsburgh ...... 1977 Mike Michalske . . . . New York Yankees . . . . . . 1927, 1928 Lenny Moore ...... Baltimore ....... 1958, 1959, 1960, 1961, 1964 Mike Reid ....... 1972 Harry Robb....... 1922 Cameron Wake.....Miami.......2012 Steve Wisniewski... Los Angeles Raiders .....1991, 1992 Green Bay...... 1929, 1930, 1931 NITTANY LIONS IN PRO FOOTBALL HALL OF FAME

# Jack Ham 1988 Franco Harris 1990 Mike Michalske 1964 Lenny Moore 1975 Mike Munchak 2001 Dave Robinson 2013



Franco Harris was instrumental in the Pittsburgh Steelers winning four Super Bowls and is enshrined in the Pro Football Hall of Fame.

New York Giants, 1979

Philadelphia, 1980

Miami, 1979

# BEAVER STADIUM HOME OF THE NITTANY LIONS

**Beaver Stadium,** the home of the Nittany Lions, is one of the nation's premier football venues.

Installation of seating to meet standards established by the Americans with Disabilities Act before the 2011 season resulted in a reduction of the stadium's capacity to 106.572.

An expansion and renovation prior to the 2001 season added more than 12,000 seats, increasing the stadium's capacity to 107,282 and easing the waiting list for season ticket requests from Penn State fans.

The second-largest stadium in the nation, the renovation and expansion added restrooms and concession facilities, new scoreboards with video screens, and improved handicap access and pedestrian circulation patterns. Among the most visible additions to the venue were 60 skyboxes in a three-level structure erected above the east stands and an 11,500-seat two-tier upper deck located in the south end zone.

Beaver Stadium has more than doubled in size since it was moved from its former site northeast of Rec Hall on the west side of campus to the east end of the campus in 1960.

Built in a horseshoe configuration seating 46,284, the stadium now towers 110 rows on the east side, 100 rows on the west, 60 in the lower end zones, 35 in the north upper deck, 20 in the club level above the south end zone and 25 in the south upper deck.

The Nittany Lions dedicated Beaver Stadium with a 20-0 victory over Boston University on Sept. 17, 1960. Penn State halfback Eddie Caye scored the venue's first touchdown at 10:45 of the first quarter.

Additions of more than 2,000 seats in 1969 and more than 9,000 in 1972 raised the seating capacity to 57,538. Expanded bleachers in the south end zone in 1976 increased the seating capacity to 60,203.

A uniquely engineered expansion project during the winter, spring and summer of 1978 added more than 16,000 seats, upping the capacity to 76,639. The stadium was cut into sections, raised eight feet by hydraulic jacks and precast concrete seating forms inserted within the inner circle of the stadium, where a running track previously was located.

In 1980, expansion increased the capacity to 83,770. Lights were added in 1984. In 1985, the addition of walkways around the tops of the end zones and entry ramps at the four corners resulted in reducing the capacity to 83,370.

The addition of a 10,033-seat upper deck in the north end zone in 1991 and portable seats on the north end zone concourse increased the stadium's capacity to 93,967.

Penn State's first permanent football venue was Beaver Field, located between the present-day Osmond and Frear laboratories in the center of campus. Before that, games were played on the Old Main lawn.

The first game at 500-seat Beaver Field was played on Nov. 6, 1893 against Western University of Pittsburgh (later to become the University of Pittsburgh). The 32-0 Penn State victory was delayed two days because of bad weather and played on a Monday afternoon.

New Beaver Field, located near Rec Hall, was dedicated in 1909 with a 31-0 win over Grove City. Originally constructed of wood, the stadium was converted to steel in 1936. The area also contained facilities for baseball, lacrosse, soccer, and track and field.

New Beaver Field was the Nittany Lions' home through the 1959 season, after which the 30,000-seat facility was dismantled in 700 pieces and moved one mile to the east side of campus. There it was reassembled with 16,000 new seats to form Beaver Stadium.

The stadium is named in honor of James A. Beaver. A lawyer in nearby Bellefonte at the outbreak of the Civil War, he enlisted in the Union Army as a second lieutenant and rose to the rank of brigadier general prior to his discharge in 1864. Beaver, who died in 1914, served as a superior court judge, governor of Pennsylvania and president of the University's Board of Trustees. He is credited with being among the most influential leaders in the development of the University at the turn of the century.





# **BEAVER STADIUM ATTENDANCE**

PENN STATE TOTAL SEASON ATTENDANCE					
Season	Games	Home	Away	Tota	
1968	11	234,923	234,493	469,416	
1969	11	245,942	250,036	495,978	
1970	10	241,055	187,738	428,793	
1971	12	252,863	320,621	573,48	
1972	12	320,122	314,590	634,71	
1973	12	323,725	254,667	578,39	
1974	12	345,140	283,316	628,45	
1975	12	300,125	407,169	707,29	
1976	12	367,788	224,944	592,73	
1977	12	434,132	250,465	684,59	
1978	12	542,444	310,207	852,65	
1979	12	538,264	283,509	821,77	
1980	12	498,268	355,900	854,16	
1981	12	507,697	338,575	846,27	
1982	12	588,290	308,183	896,47	
1983	13	510,803	343,380	854,18	
1984	11	511,638	327,192	838,83	
1985	13	505,895	322,971	828,86	
1986	12	595,613	293,896	889,50	
1987	12	590,677	272,430	863,10	
1988	11	504,841	313,286	818,12	
1989	12	514,329	357,282	871,61	
1990	12	511,223	372,274	883,49	
1991	13	575,077	442,766	1,017,84	
1992	12	569,195	327,969	897,16	
1993	12	564,190	363,758	927,94	
1994	12	577,631	418,741	996,37	
1994	12	,	,	,	
		561,547	370,470	932,01	
1996	13	577,001	412,769	989,77	
1997	12	582,517	337,197	919,71	
1998	12	579,190	446,756	1,025,94	
1999	13	675,503	398,805	1,074,30	
2000	12	573,256	436,631	1,009,88	
2001	11	645,457	312,501	957,95	
2002	13	*857,911	389,796	*1,247,70	
2003	12	739,403	306,432	1,045,83	
2004	11	618,665	306,104	924,76	
2005	12	734,013	341,055	1,075,06	
2006	13	752,972	436,691	1,189,66	
2007	13	762,419	417,085	1,179,50	
2008	13	757,775	454,123	1,211,89	
2009	13	856,066	340,589	1,196,65	
2010	13	729,636	326,351	1,055,98	
2011	13	709,991	371,966	1,081,95	
2012	12	677,108	299,031	976,13	
2013	12	676,112	335,403	1,011,51	
2014	13	711,358	347,030	1,058,38	
2015	13	698,590	355,368	1,053,95	
2016	14	701,800	305,503	1,007,30	

\*NCAA record at the time.

Bowl game/neutral site attendance included in away game total.

Season	Games	Attendance	Avorsa
1960	4		Average 21.00
1961	5	124,013 193,660	31,00
1962	5	211,378	38,73
1963	5	,	42,27
	5	193,794	38,75
1964	5	218,401	43,68
965	5 4	214,236	42,84
1966		148,503	37,12
1967	5 5	202,528	40,50
1968		234,923	46,98
1969	5	245,942	49,18
1970	5	241,055	48,21
1971	5	252,863	50,57
1972	6	320,122	53,35
1973	6	323,725	53,95
1974	6	345,140	57,52
1975	5	300,125	60,02
1976	6	367,788	61,29
1977	7	434,132	62,01
1978	7	542,444	77,49
1979	7	538,264	76,89
1980	6	498,268	83,04
1981	6	507,697	84,61
1982	7	588,290	84,04
1983	6	510,803	85,13
1984	6	511,638	85,27
985	6	505,895	84,31
986	7	595,613	85,08
987	7	590,677	84,38
988	6	504,841	84,14
989	6	514,329	85,72
990	6	511,223	85,20
991	6	575,077	95,84
1992	6	569,195	94,86
1993	6	564,190	94,03
994	6	577,631	96,27
1995	6	561,547	93,59
996	6	577,001	96,16
1997	6	582,517	97,08
1998	6	579,190	96,53
999	7	675,503	96,50
1000	6	573,256	95,47
2001	6	645,457	107,57
1002	8	857,911	107,23
2003	7	739,403	
2004	6	618,665	105,62 103,11
2005	7	734,013	103,11
2006	7	752,972	104,65
2007	7	762,419	
	7		108,91
8000		757,775	108,25
2009	8	856,066	107,00
2010	7	729,636	104,23
2011	7	709,991	101,42
2012	7	677,108	96,73
2013	7	676,112	96,58
2014	7	711,358	101,62
2015	7	698,590	99,79
2016	7	701,800	100,25
otals	350	28,956,693	82,73

#### **BEAVER STADIUM STREAKS**

Consecutive Wins: 21, 1970-74
Consecutive Losses: 3, 1964; 2003; 2004; 2014
Consecutive Winning Seasons: 23, 1965-87
Consecutive Non-Losing Seasons: 36, 1965 to 2002

#### **BEAVER STADIUM RECORD**

Won: 278, Lost: 72, Tied: 0
Winning Percentage: 79.4

CAPACITY 106,572

Nation's Second-Largest Stadium



	440 ===	6 . 44 0000	D C:
1.	110,753	Sept. 14, 2002	Penn State 40, Nebraska 7
2.	110,134	Oct. 27, 2007	Ohio State 37, Penn State 17
3.	110,078	Sept. 8, 2007	Penn State 31, Notre Dame 10
4.	110,033	Nov. 7, 2009	Ohio State 24, Penn State 7
5.	110,017	Oct. 18, 2008	Penn State 46, Michigan 17
6.	110,007	Oct. 14, 2006	Michigan 17, Penn State 10
7.	109,865	Nov. 5, 2005	Penn State 35, Wisconsin 14
8.	109,845	Nov. 22, 2008	Penn State 49, Michigan State 18
9.	109,839	Oct. 8, 2005	Penn State 17, Ohio State 10
10.	109,754	Oct. 13, 2007	Penn State 38, Wisconsin 7

	LARGEST STADIUMS IN THE UNITED STATES				
	Stadium	Location	Capacity		
1.	Michigan	Ann Arbor, Mich.	109,901		
2.	BEAVER	University Park, Pa.	106,572		
3.	Ohio	Columbus, Ohio	104,944		
4.	Kyle Field	College Station, Texas	102,512		
5.	Neyland	Knoxville, Tenn.	102,455		
6.	Tiger	Baton Rouge, La.	102,321		
7.	Bryant-Denny	Tuscaloosa, Ala.	101,821		
8.	Royal-Memorial	Austin, Texas	100,119		
9.	L.A. Memorial Coliseum	Los Angeles, Calif.	93,607		
10.	Sanford	Athens, Ga.	92,746		

	LARGEST CROWDS	TO WATCH A PENN S	TATE FOOTBALL GAME
1.	113,085	Oct. 11, 2014	Michigan, Michigan Stadium
2.		Oct. 12, 2002	Michigan, Michigan Stadium
3.	111,310	Sept. 22, 2007	Michigan, Michigan Stadium
4.	111,249	Oct. 15, 2005	Michigan, Michigan Stadium
5.	111,019	Nov. 7, 1998	Michigan, Michigan Stadium
6.	110,803	Nov. 11, 2000	Michigan, Michigan Stadium
7.	110,753	Sept. 14, 2002	Nebraska, Beaver Stadium
8.	110,337	Oct. 24, 2009	Michigan, Michigan Stadium
9.	110,319	Sept. 24, 2016	Michigan, Michigan Stadium
10.	110,134	0ct. 27, 2007	Ohio State, Beaver Stadium
11.	110,078	Sept. 8, 2007	Notre Dame, Beaver Stadium
12.	110,033	Nov. 7, 2009	Ohio State, Beaver Stadium
13.	110,017	Oct. 18, 2008	Michigan, Beaver Stadium
14.	110,007	Oct. 14, 2006	Michigan, Beaver Stadium
15.	109,865	Nov. 5, 2005	Wisconsin, Beaver Stadium

BEAVER STADIUM ATTENDANCE RECORDS				
Capacity	Record	Date	Opponent & Score	
46,284	50,144	Nov. 21, 1964	Penn State 28, Pittsburgh 0	
48,284	52,713	Oct. 11, 1969	Penn State 20, West Virginia 0	
57,723	61,325	Sept. 13, 1975	Penn State 34, Stanford 14	
60,203	62,554	Sept. 17, 1977	Penn State 31, Houston 14	
76,639	78,019	Nov. 4, 1978	Penn State 27, Maryland 3	
83,370	86,309	Oct. 22, 1983	Penn State 41, West Virginia 2	
93,967	97,498	Nov. 9, 1997	Michigan 34, Penn State 8	
107,282	110,753	Sept. 14, 2002	Penn State 40, Nebraska 7	
106,572	107,903	Nov. 12, 2011	Nebraska 17, Penn State 14	

	LARGEST CAMPUS STADIUMS				
	Campus	Stadium	Opened	Capacity	
1.	Michigan	Michigan	1927	107,601	
2.	PENN STATE	Beaver	1960	106,572	
3.	Ohio State	Ohio	1921	104,944	
4.	Texas A&M	Kyle Field	1905	102,512	
5.	Tennessee	Neyland	1921	102,455	

TOP BEAVER STADIUM SEASON RECORDS			
Year	W	L	T
1978	7	0	0
1982	7	0	0
1986	7	0	0
2016	7	0	0
1972	6	0	0
1973	6	0	0
1985	6	0	0
1991	6	0	0
1994	6	0	0
1962	5	0	0
1968	5	0	0
1969	5	0	0
1971	5	0	0

BEAVER STADIO	JM MILESTONE VICTORIES
1st	Sept. 17, 1960
	Boston University (20-0)
50th	Oct. 21, 1972
	Syracuse (17-0)
100th	Sept. 11, 1982
	Maryland (39-31)
150th	Nov. 16, 1991
	Notre Dame (35-13)
175th	Sept. 6, 1997
	Pittsburgh (34-17)
200th	Sept. 21, 2002
	Louisiana Tech (49-17)
225th	Sept. 8, 2007
	Notre Dame (31-10)
250th	Oct. 8, 2011
	lowa (13-3)
275th	Oct. 8, 2016
	Maryland (38-14)

# **BEAVER STADIUM RECORDS**

T	C	٨	M
	г	ш	IAI

FIRST DOWNS			
Most First Downs:	38	vs. West Virginia	1962
Combined First Downs:	60	vs. Maryland	1992
Fewest First Downs:	3	Pittsburgh	1970
Fewest Combined First Downs:	18	vs. Rice	1963
rewest Combined First Downs.	10	vs. Army	1963
		vs. Ailly	1703
RUSHING			
Yardage:	484	vs. TCU	1971
		vs. Cincinnati	1991
Low Yardage:	-32	Maryland	1978
Combined Yardage:	662	vs. Notre Dame	1989
Low Combined Yardage:	120	vs. Pittsburgh	1999
Attempts:	83	vs. West Virginia	1975
Fewest Attempts:	11	West Virginia	1965
Combined Attempts:	119	vs. West Virginia	1975
Fewest Combined Attempts:	41	vs. Rice	1963
PASSING			
Most Yardage:	478	Minnesota	1993
Low Yardage:	10	Ohio State	1976
Combined Yardage:	752	vs. Minnesota	1993
Low Combined Yardage:	70	vs. Boston College	1969
Completions:	39	Purdue	1998
Fewest Completions:	1	Ohio State	1976
rewest completions.	'	Army	2015
Combined Completions:	56	vs. Northwestern	2013
Fewest Combined Completions:	4	vs. Pittsburgh	1970
Interceptions Thrown:	6	Ohio	1970
interceptions rinown.	U	Air Force	1971
Combined Interceptions:	7	vs. Ohio	1970
TOTAL OFFENSE			
Total Yardage:	706	vs. Cincinnati	1991
Low Total Yardage:	100	Pittsburgh	1964
Combined Total Yardage:	1,095	vs. Minnesota	1993
Low Combined Total Yardage:	300	vs. Pittsburgh	1965
Offensive Plays:	99	vs. Northwestern	2012
Fewest Offensive Plays:	27	West Virginia	1965
		Pittsburgh	1970
Combined Total Offensive Plays:	178	vs. Minnesota	1993
TURNOVERS			
Most Turnovers:	7	Three times	
		last: N.C State	1982
Combined Turnovers:	11	vs. West Virginia	1960
PENALTY YARDAGE			
Most Yards:	163	Rutgers	1991
Combined Yards:	314	vs. Rutgers	1991
PUNTING			
Punts:	13	West Virginia	1973
		lowa	1973
		Army	1979
		Cincinnati	1988
Combined Punts:	24	vs. Cincinnati	1988
0000000			
SCORING Points:	01	vc Cincinnati	1001
Points:	81	vs. Cincinnati	1991
Combined Points: Fewest Combined Points:	94	vs. Akron	1999
rewest Compined Points:	10	vs. Pittsburgh Boston College	1987 1989
LOVIGINOS OLLAS			
LONGEST GAME Overtime Periods:	4	Penn State (43) vs. Michigan (40)	2013
Over time i cribus.	7	r chin state (40)	2013

## **INDIVIDUAL**

RUSHING			
Yardage:	279	Larry Johnson vs. Michigan State	2002
Attempts:	42	BenJarvus Green-Ellis, Indiana	2003
Touchdowns:	5	Lydell Mitchell vs. Maryland	1971
		Ki-Jana Carter vs. Michigan State	1994
Longest Run:	92	Blair Thomas vs. Syracuse	1986
PASSING			
Yardage:	478	Tim Schade, Minnesota	1993
Completions:	39	Drew Brees, Purdue	1998
Attempts:	66	Tim Schade, Minnesota	1993
Touchdowns:	5	Rashard Casey vs. Louisiana Tech	2000
Interceptions Thrown:	6	Steve Skiver, Ohio	1970
RECEIVING			
Yardage:	285	Thomas Lewis, Indiana	1993
Receptions:	14	DaeSean Hamilton vs. Ohio State	2014
Touchdowns:	4	Bobby Engram vs. Minnesota	1993
Longest Reception:	99	Thomas Lewis from John Paci, Indiana	1993
TOTAL OFFENSE			
Total Yardage:	536	Tim Schade, Minnesota	1993
Offensive Plays:	74	Tim Schade, Minnesota	1993
PUNT RETURNS			
Returns:	7	Jim Coates vs. East Carolina	1986
Yardage:	145	Matt Suhey vs. NC State	1978
Longest Return:	92	Mark Robinson vs. Rutgers	1982
KICKOFF RETURNS			
Returns:	7	Bob Elflein, Navy	1970
Yardage:	201	Gary Brown vs. Texas	1990
Longest Return:	100	Chaz Powell vs. Youngstown State	2010
		Raheem Mostert, Purdue	2013
PUNTING			
Punts:	13	Gary Liska, Rutgers	1982
Punting Average (Min. 5 Punts):	52.4	Bob Campbell (5 p) vs. Miami (Fla.)	1968
SCORING			
Points:	30	Lydell Mitchell vs. Maryland	1971
		Ki-Jana Carter vs. Michigan State	1994
Touchdowns:	5	Lydell Mitchell vs. Maryland	1971
		Ki-Jana Carter vs. Michigan State	1994
Kicking Points:	19	Travis Forney vs. Michigan State	1998
Extra Points:	9	Al Vitiello vs. TCU	1971
Fotos Doint Attannata	0	Al Vitiello vs. Maryland	1971
Extra Point Attempts:	9	Al Vitiello vs. TCU	1971
F. 116 1	-	Al Vitiello vs. Maryland	1971
Field Goals:	5	Massimo Manca vs. Notre Dame	1985
		Travis Forney vs. Michigan State	1998
Language Field Cools	F7	Collin Wagner vs. Temple	2010
Longest Field Goal:	57 61	Gary Homer, Ohio	1973
Longest Field Goal Attempt:	61	Chris Bahr vs. Kentucky Massimo Manca vs. Syracuse	1975 1984
INTERCENTIONS		,	
INTERCEPTIONS Interceptions:	4	Mike Smith vs. Ohio	1970
Return Yardage:	100	Jeff Hite vs. Maryland	1974
		Tom Pridemore, West Virginia	1977
Longest Return:	100	Tom Pridemore, West Virginia	1977

# YEAR-BY-YEAR RECORD

Year	W	L	T	Pts.	Орр.	Coach	Captain[s]
1887	2	0	0	78	0	None	George Linsz
1888	0	2	1	6	52	None	George Linsz
1889	2	2	0	32	138	None	James Mock
1890	2	2	0	91	30	None	Harvey McLean
1891	6	2	0	174	46	None	Charles Aull
1892	5	1	0	108	20	George Hoskins	Gus Reed
1893	4	1	0	92	36	George Hoskins	Ed Haley
1894	6	0	1	179	18	George Hoskins	Benjamin Fisher
1895	2	2	3	92	60	George Hoskins	Walter McCaskey
1896	3	4	0	63	128	Dr. Samuel Newton	James Dunsmore Joe Curtin
1897	6	6 4	0	69	141	Dr. Samuel Newton	
1898	4	6	0	174	91	Dr. Samuel Newton	Lalon Hayes
1899			1	104	176	Sam Boyle	Brute Randolph
1900 1901	5	6 3	0	84 112	144	Pop Golden Pop Golden	Henny Scholl Earl Hewitt
1901	7	3	0		90		
1902	5	3	0	219 182		Pop Golden Dan Reed	Ralph Cummings Ed Whitworth
1903	6	4	0	195	77	Tom Fennell	Carl Forkum
1904	8	3	0	195	72 34	Tom Fennell	
1905	8	1	1	93	10	Tom Fennell	Ed Yeckley Mother Dunn
1900	6	4	0	251	64	Tom Fennell	Harry Burns
1907	5	5	0	153	51	Tom Fennell	Bull McCleary
1909	5	0	2	166	11	Bill Hollenback	Larry Vorthis
1910	5	2	1	243	24	Jack Hollenback	Alex Gray
1911	8	0	1	199	15	Bill Hollenback	Dexter Very
1912	8	0	0	285	6	Bill Hollenback	Pete Mauthe
1913	2	6	0	78	94	Bill Hollenback	Shorty Miller
1914	5	3	1	121	52	Bill Hollenback	Yegg Tobin
1915	7	2	0	147	51	Dick Harlow	Bill Wood
1916	- 8	2	0	348	62	Dick Harlow	Harold Clark
1917	5	4	0	267	61	Dick Harlow	Larry Conover, Bob Higgins
1918	1	2	1	227	66	Hugo Bezdek	Harry Robb, Frank Unger
1919	<u>'</u>	1	0	173	33	Hugo Bezdek	Bob Higgins
1920	7	0	2	259	35	Hugo Bezdek	Bill Hess
1921	8	0	2	251	56	Hugo Bezdek	George Snell
1922	6	4	1	185	62	Hugo Bezdek	Newsh Bentz
1923	6	2	1	159	46	Hugo Bezdek	Joe Bedenk
1924	6	3	1	202	65	Hugo Bezdek	Bas Gray
1925	4	4	1	67	66	Hugo Bezdek	Bas Gray
1926	5	4	0	200	83	Hugo Bezdek	Ken Weston
1927	6	2	1	163	81	Hugo Bezdek	Johnny Roepke
1928	3	5	1	93	68	Hugo Bezdek	Don Greenshields, Steve Hamas
1929	6	3	0	101	75	Hugo Bezdek	Jack Martin
1930	3	4	2	142	111	Bob Higgins	Frank Diedrich
1931	2	8	0	69	167	Bob Higgins	George Lasich
1932	2	5	0	82	115	Bob Higgins	George Collins
1933	3	3	1	117	66	Bob Higgins	Tom Slusser
1934	4	4	0	115	58	Bob Higgins	M.B. Morrison
1935	4	4	0	76	70	Bob Higgins	Robert Weber
1936	3	5	0	109	86	Bob Higgins	Chuck Cherundolo
1937	5	3	0	133	114	Bob Higgins	Sam Donato, John Economos
1938	3	4	1	138	87	Bob Higgins	Dean Hanley
1939	5	1	2	114	77	Bob Higgins	Spike Alter
1940	6	1	1	135	46	Bob Higgins	Leon Gajecki
1941	7	2	0	200	78	Bob Higgins	Lenny Krouse
1942	6	1	1	91	70	Bob Higgins	Lou Palazzi
1943	5	3	1	124	53	Bob Higgins	John Jaffurs
1944	6	3	0	207	141	Bob Higgins	John Chuckran
1945	5	3	0	173	89	Bob Higgins	None
1946	6	2	0	192	48	Bob Higgins	Red Moore, Bucky Walters
1947	9	0	1	332	25	Bob Higgins	John Nolan, John Potsklan
1948	7	1	1	219	55	Bob Higgins	Joe Colone
		•	•				300 0010110

Year	W	L	T	Pts.	Орр.	Coach	Captain(s)
1949	5	4	0	162	175	Joe Bedenk	Bob Hicks, Neg Norton
1950	5	3	1	141	155	Rip Engle	Owen Dougherty
1951	5	4	0	155	161	Rip Engle	Art Betts, Len Shephard
1952	7	2	1	172	149	Rip Engle	Joe Gratson, Stewart Scheetz
1953	6	3	0	207	148	Rip Engle	Don Malinak, Tony Rados
1954	7	2	0	206	92	Rip Engle	Don Balthaser, Jim Garrity
1955	5	4	0	163	150	Rip Engle	Otto Kneidinger, Frank Reich
1956	6	2	1	177	60	Rip Engle	Sam Valentine
1957	6	3	0	167	135	Rip Engle	Joe Sabol
1958	6	3	1	237	97	Rip Engle	Steve Garban
1959	9	2	0	262	112	Rip Engle	Pat Botula
1960	7	3	0	228	113	Rip Engle	Hank Oppermann
1961	8	3	0	261	143	Rip Engle	Jim Smith
1962	9	2	0	256	119	Rip Engle	Joe Galardi
1963	7	3	0	165	114	Rip Engle	Ralph Baker
1964	6	4	0	189	111	Rip Engle	Bill Bowes
1965	5	5	0	202	151	Rip Engle	Bob Andronici
1966	5	5	0	193	208	Joe Paterno	Mike Irwin, John Runnells
1967	8	2	1	299	158	Joe Paterno	Bill Lenkaitis, Jim Litterelle
1968	11	0	0	354	120	Joe Paterno	John Kulka, Mike Reid, Steve Smear
1969	11	0	0	322	90	Joe Paterno	Tom Jackson, Mike Reid, Steve Smear
1970	7	3	0	300	163	Joe Paterno	Jack Ham, Warren Koegel
1971	11	1	0	484	137	Joe Paterno	Dave Joyner, Charlie Zapiec
1972	10	2	0	358	189	Joe Paterno	Gregg Ducatte, Jim Heller,
							John Hufnagel, Carl Schaukowitch
1973	12	0	0	447	129	Joe Paterno	John Cappelletti, Randy Crowder,
							Mark Markovich, Ed O'Neil
1974	10	2	0	322	142	Joe Paterno	Jack Baiorunos, Jim Bradley
1975	9	3	0	240	123	Joe Paterno	Greg Buttle, John Quinn, Tom Rafferty
1976	7	5	0	241	173	Joe Paterno	Kurt Allerman, John Andress,
						Chu	uck Benjamin, Brad Benson, Ron Crosby,
							George Reihner, Bernard Robinson
1977	11	1	0	390	187	Joe Paterno	John Dunn, Steve Geise,
							Ron Hostetler, Randy Sidler
1978	11	1	0	333	111	Joe Paterno	Chuck Fusina, Paul Suhey
1979	8	4	0	257	178	Joe Paterno	Lance Mehl, Matt Millen, Irv Pankey
1980	10	2	0	321	158	Joe Paterno	Bob Jagers, Greg Jones
1981	10	2	0	371	162	Joe Paterno	Sean Farrell, Chet Parlavecchio,
							Leo Wisniewski
1982	11	1	0	395	196	Joe Paterno	Walker Lee Ashley, Ken Kelley,
							Stuart McMunn, Pete Speros
1983	8	4	1	320	312	Joe Paterno	Ron Heller, Kenny Jackson,
							Scott Radecic, Mark Robinson
1984	6	5	0	209	230	Joe Paterno	Bill Emerson, Nick Haden,
						Carmen	Masciantonio, Stan Short, Doug Strang
1985	11	1	0	275	153	Joe Paterno	Rogers Alexander, Todd Moules,
							Michael Zordich
1986	12	0	0	340	133	Joe Paterno	Shane Conlan, John Shaffer,
							Steve Smith, Bob White
1987	8	4	0	286	244	Joe Paterno	Trey Bauer, Marques Henderson,
							Matt Knizner
1988	5	6	0	231	201	Joe Paterno	John Greene, Eddie Johnson,
							Keith Karpinski, Steve Wisniewski
1989	8	3	1	209	130	Joe Paterno	Brian Chizmar, Andre Collins,
							Blair Thomas
1990	9	3	0	280	155	Joe Paterno	Matt McCartin, Willie Thomas,
							Leroy Thompson
1991	11	2	0	432	167	Joe Paterno	Mark D'Onofrio, Sam Gash,
						Keith Gogani	ious, Al Golden, Darren Perry, Terry Smith
1992	7	5	0	388	210	Joe Paterno	John Gerak, Reggie Givens,
							O.J. McDuffie, Brett Wright



# YEAR-BY-YEAR RECORD

Coach	Орр.	Pts.	T	L	W	Year
Joe Paterno	202	357	0	2	10	1993
Joe Paterno	232	526	0	0	12	1994
Buc						
Joe Paterno	245	356	0	3	9	1995
Joe Paterno	188	362	0	2	11	1996
Joe Paterno	254	366	0	3	9	1997
Joe Paterno	183	317	0	3	9	1998
Joe Paterno	234	417	0	3	10	1999
Joe Paterno	293	264	0	7	5	2000
Joe Paterno	281	248	0	6	5	2001
Joe Paterno	227	446	0	4	9	2002
Joe Paterno	255	233	0	9	3	2003
Joe Paterno	168	195	0	7	4	2004
Joe Paterno	204	413	0	1	11	2005
Joe Paterno	187	290	0	4	9	2006
	Joe Paterno Bur Joe Paterno	Joe Paterno But 232 Joe Paterno But 245 Joe Paterno 188 Joe Paterno 254 Joe Paterno 183 Joe Paterno 234 Joe Paterno 234 Joe Paterno 239 Joe Paterno 281 Joe Paterno 227 Joe Paterno 227 Joe Paterno 255 Joe Paterno 168 Joe Paterno 204 Joe Paterno	357         202         Joe Paterno           526         232         Joe Paterno           356         245         Joe Paterno           362         188         Joe Paterno           366         254         Joe Paterno           317         183         Joe Paterno           417         234         Joe Paterno           264         293         Joe Paterno           248         281         Joe Paterno           446         227         Joe Paterno           233         255         Joe Paterno           413         204         Joe Paterno	0         357         202         Joe Paterno           0         526         232         Joe Paterno           0         356         245         Joe Paterno           0         362         188         Joe Paterno           0         366         254         Joe Paterno           0         317         183         Joe Paterno           0         417         234         Joe Paterno           0         264         293         Joe Paterno           0         248         281         Joe Paterno           0         446         227         Joe Paterno           0         233         255         Joe Paterno           0         195         168         Joe Paterno           0         413         204         Joe Paterno	2     0     357     202     Joe Paterno       0     0     526     232     Joe Paterno       3     0     356     245     Joe Paterno       2     0     362     188     Joe Paterno       3     0     366     254     Joe Paterno       3     0     317     183     Joe Paterno       3     0     417     234     Joe Paterno       7     0     264     293     Joe Paterno       6     0     248     281     Joe Paterno       4     0     446     227     Joe Paterno       9     0     233     255     Joe Paterno       7     0     195     168     Joe Paterno       1     0     413     204     Joe Paterno	10 2 0 357 202 Joe Paterno  12 0 0 526 232 Joe Paterno  13 0 356 245 Joe Paterno  11 2 0 362 188 Joe Paterno  11 2 0 362 188 Joe Paterno  9 3 0 366 254 Joe Paterno  9 3 0 317 183 Joe Paterno  10 3 0 417 234 Joe Paterno  10 3 0 417 234 Joe Paterno  5 7 0 264 293 Joe Paterno  5 6 0 248 281 Joe Paterno  9 4 0 446 227 Joe Paterno  3 9 0 233 255 Joe Paterno  4 7 0 195 168 Joe Paterno  11 1 0 413 204 Joe Paterno

Year	W	L	T	Pts.	Орр.	Coach	Captain(s)		
2007	9	4	0	394	228	Joe Paterno	Dan Connor, Terrell Golden,		
							Anthony Morelli		
2008	11	2	0	506	187	Joe Paterno	Josh Gaines, Anthony Scirrotto,		
							A.Q.Shipley, Derrick Williams		
2009	11	2	0	375	159	Joe Paterno	Daryll Clark, Sean Lee		
2010	7	6	0	319	308	Joe Paterno	Brett Brackett, Ollie Ogbu		
2011	9	4	0	251	218	Joe Paterno/Tom	Bradley Drew Astorino,		
						Quinn Barham, Derek Moye, Devon Still			
2012	8	4	0	349	229	Bill O'Brien	Jordan Hill, Michael Mauti,		
						Matt McGlo	in, Michael Yancich, Michael Zordich		
2013	7	5	0	344	314	Bill O'Brien	Glenn Carson, Ty Howle,		
						Da	Quan Jones, John Urschel, Pat Zerbe		
2014	7	6	0	268	242	James Franklin	Jesse Della Valle, Miles Dieffenbach,		
							Sam Ficken, Christian Hackenberg,		
							Mike Hull, Ryan Keiser, C.J. Olaniyan		
2015	7	6	0	300	261	James Franklin	Christian Hackenberg, Jordan Lucas		
						Angelo N	Mangiro, Von Walker, Anthony Zettel		
2016	11	3	0	526	356	James Franklin	Brandon Bell, Brian Gaia, Von Walker		
	047	205		20.447					

Totals 867 385 42 29,417 16,411

# **HOMECOMING GAMES**

Oct. 15, 1921         Lehigh         W         28-7           Oct. 21, 1922         Middlebury         W         33-0           Oct. 20, 1923         Navy         W         21-3           Oct. 24, 1924         Syracuse         L         10-6           Nov. 7, 1925         Notre Dame         T         0-0           Oct. 23, 1926         Syracuse         L         10-0           Oct. 29, 1927         Lafayette         W         40-6           Oct. 29, 1928         Syracuse         T         6-6           Oct. 27, 1928         Syracuse         T         6-6           Oct. 25, 1930         Colgate         L         40-0           Oct. 27, 1929         Lafayette         W         6-3           Oct. 25, 1930         Colgate         L         40-0           Oct. 31, 1931         Pittsburgh         L         41-6           Oct. 22, 1932         Syracuse         L         12-6           Oct. 21, 1933         Lehigh         W         33-0           Nov. 3, 1934         Syracuse         L         16-0           Oct. 19, 1935         Lehigh         W         26-0           Oct. 19, 1935         Bucknell	Date	Opponent	Result	Score
Oct. 21, 1922         Middlebury         W         33-0           Oct. 20, 1923         Navy         W         21-3           Oct. 24, 1924         Syracuse         L         10-6           Nov. 7, 1925         Notre Dame         T         0-0           Oct. 24, 1924         Syracuse         L         10-0           Oct. 29, 1927         Lafayette         W         40-6           Oct. 27, 1928         Syracuse         T         6-6           Oct. 26, 1929         Lafayette         W         6-3           Oct. 25, 1930         Colgate         L         40-0           Oct. 31, 1931         Pittsburgh         L         41-6           Oct. 22, 1932         Syracuse         L         12-6           Oct. 21, 1933         Lehigh         W         33-0           Nov. 3, 1934         Syracuse         L         16-0           Oct. 19, 1935         Lehigh         W         26-0           Oct. 19, 1935         Lehigh         W         30-14           Oct. 19, 1937         Bucknell         W         30-14           Oct. 19, 1937         Bucknell         W         30-14           Oct. 14, 1939         Lehigh </td <td>Oct. 9, 1920</td> <td>Dartmouth</td> <td>W</td> <td>14-7</td>	Oct. 9, 1920	Dartmouth	W	14-7
0ct. 20, 1923         Navy         W         21-3           0ct. 24, 1924         Syracuse         L         10-6           Nov. 7, 1925         Notre Dame         T         0-0           0ct. 23, 1926         Syracuse         L         10-0           0ct. 23, 1926         Syracuse         T         6-6           0ct. 27, 1928         Syracuse         T         6-6           0ct. 26, 1929         Lafayette         W         6-3           0ct. 26, 1929         Lafayette         W         6-3           0ct. 27, 1930         Colgate         L         40-0           0ct. 31, 1931         Pittsburgh         L         41-6           0ct. 22, 1932         Syracuse         L         12-6           0ct. 21, 1933         Lehigh         W         33-0           Nov. 3, 1934         Syracuse         L         16-0           0ct. 19, 1935         Lehigh         W         26-0           0ct. 19, 1937         Bucknell         W         30-14           0ct. 8, 1938         Bucknell         W         30-14           0ct. 14, 1939         Lehigh         W         49-7           0ct. 12, 1940         West Virginia<	Oct. 15, 1921	Lehigh	W	28-7
0ct. 24, 1924         Syracuse         L         10-6           Nov. 7, 1925         Notre Dame         T         0-0           0ct. 23, 1926         Syracuse         L         10-0           0ct. 29, 1927         Lafayette         W         40-6           0ct. 29, 1927         Lafayette         W         6-3           0ct. 26, 1929         Lafayette         W         6-3           0ct. 25, 1930         Colgate         L         40-0           0ct. 31, 1931         Pittsburgh         L         41-6           0ct. 21, 1932         Syracuse         L         12-6           0ct. 21, 1933         Lehigh         W         33-0           Nov. 3, 1934         Syracuse         L         16-0           0ct. 19, 1935         Lehigh         W         26-0           0ct. 9, 1937         Bucknell         W         30-14           0ct. 9, 1937         Bucknell         W         30-14           0ct. 14, 1939         Lehigh         W         30-14           0ct. 12, 1940         West Virginia         W         17-13           0ct. 11, 1941         Bucknell         W         27-13           0ct. 14, 1944	Oct. 21, 1922	Middlebury	W	33-0
Nov. 7, 1925         Notre Dame         T         0-0           Oct. 23, 1926         Syracuse         L         10-0           Oct. 29, 1927         Lafayette         W         40-6           Oct. 29, 1927         Lafayette         W         40-6           Oct. 27, 1928         Syracuse         T         6-6           Oct. 27, 1928         Lafayette         W         6-3           Oct. 25, 1930         Colgate         L         40-0           Oct. 31, 1931         Pittsburgh         L         41-6           Oct. 21, 1932         Syracuse         L         12-6           Oct. 21, 1933         Lehigh         W         33-0           Nov. 3, 1934         Syracuse         L         16-0           Oct. 19, 1935         Lehigh         W         26-0           Oct. 19, 1936         Villanova         L         13-0           Oct. 8, 1937         Bucknell         W         30-14           Oct. 19, 1937         Bucknell         W         30-14           Oct. 14, 1939         Lehigh         W         49-7           Oct. 14, 1939         Lehigh         W         49-7           Oct. 12, 1940         West Vir	Oct. 20, 1923	Navy	W	21-3
Oct. 23, 1926         Syracuse         L         10-0           Oct. 29, 1927         Lafayette         W         40-6           Oct. 29, 1927         Lafayette         W         40-6           Oct. 27, 1928         Syracuse         T         6-6           Oct. 26, 1929         Lafayette         W         6-3           Oct. 27, 1931         Pittsburgh         L         40-0           Oct. 31, 1931         Pittsburgh         L         41-6           Oct. 22, 1932         Syracuse         L         12-6           Oct. 21, 1933         Lehigh         W         33-0           Oct. 19, 1935         Lehigh         W         26-0           Oct. 19, 1935         Lehigh         W         30-14           Oct. 9, 1937         Bucknell         W         30-14           Oct. 8, 1938         Bucknell         L         14-0           Oct. 14, 1939         Lehigh         W         49-7           Oct. 12, 1940         West Viriginia         W         17-13           Oct. 11, 1941         Bucknell         W         27-3           Oct. 24, 1942         Colgate         W         13-10           Oct. 14, 1944 <td< td=""><td>Oct. 24, 1924</td><td>Syracuse</td><td>L</td><td>10-6</td></td<>	Oct. 24, 1924	Syracuse	L	10-6
Oct. 29, 1927         Lafayette         W         40-6           Oct. 27, 1928         Syracuse         T         6-6           Oct. 26, 1929         Lafayette         W         6-3           Oct. 25, 1930         Colgate         L         40-0           Oct. 31, 1931         Pittsburgh         L         41-6           Oct. 22, 1932         Syracuse         L         12-6           Oct. 21, 1933         Lehigh         W         33-0           Nov. 3, 1934         Syracuse         L         16-0           Oct. 19, 1935         Lehigh         W         26-0           Oct. 19, 1936         Villanova         L         13-0           Oct. 9, 1937         Bucknell         W         30-14           Oct. 8, 1938         Bucknell         L         14-0           Oct. 14, 1939         Lehigh         W         49-7           Oct. 12, 1940         West Virginia         W         17-13           Oct. 11, 1941         Bucknell         W         27-13           Oct. 24, 1942         Colgate         W         13-10           Oct. 9, 1943         Colgate         T         0-0           Oct. 14, 1944         Buckn	Nov. 7, 1925	Notre Dame	T	0-0
Oct. 27, 1928         Syracuse         T         6-6           Oct. 26, 1929         Lafayette         W         6-3           Oct. 25, 1930         Colgate         L         40-0           Oct. 31, 1931         Pittsburgh         L         41-6           Oct. 21, 1932         Syracuse         L         12-6           Oct. 21, 1933         Lehigh         W         33-0           Nov. 3, 1934         Syracuse         L         16-0           Oct. 19, 1935         Lehigh         W         26-0           Oct. 19, 1935         Lehigh         W         30-1           Oct. 10, 1936         Villanova         L         13-0           Oct. 9, 1937         Bucknell         W         30-1           Oct. 8, 1938         Bucknell         W         49-7           Oct. 14, 1939         Lehigh         W         49-7           Oct. 12, 1940         West Virginia         W         17-13           Oct. 11, 1941         Bucknell         W         27-13           Oct. 24, 1942         Colgate         W         13-10           Oct. 14, 1944         Bucknell         W         27-3           Oct. 14, 1944         Buckne	Oct. 23, 1926	Syracuse	L	10-0
Oct. 26, 1929         Lafayette         W         6-3           Oct. 25, 1930         Colgate         L         40-0           Oct. 31, 1931         Pittsburgh         L         41-6           Oct. 22, 1932         Syracuse         L         12-6           Oct. 21, 1933         Lehigh         W         33-0           Nov. 3, 1934         Syracuse         L         16-0           Oct. 19, 1935         Lehigh         W         26-0           Oct. 19, 1936         Villanova         L         13-0           Oct. 9, 1937         Bucknell         W         30-1           Oct. 8, 1938         Bucknell         L         14-0           Oct. 14, 1939         Lehigh         W         49-7           Oct. 12, 1940         West Virginia         W         17-13           Oct. 11, 1941         Bucknell         W         27-13           Oct. 24, 1942         Colgate         W         13-10           Oct. 14, 1944         Bucknell         W         27-3           Oct. 4, 1942         Colgate         W         13-10           Oct. 14, 1944         Bucknell         W         27-7           Oct. 14, 1944         Buck	Oct. 29, 1927	Lafayette	W	40-6
0ct. 25, 1930         Colgate         L         40-0           0ct. 31, 1931         Pittsburgh         L         41-6           0ct. 22, 1932         Syracuse         L         12-6           0ct. 21, 1933         Lehigh         W         33-0           Nov. 3, 1934         Syracuse         L         16-0           0ct. 19, 1935         Lehigh         W         26-0           0ct. 10, 1936         Villanova         L         13-0           0ct. 9, 1937         Bucknell         W         30-14           0ct. 8, 1938         Bucknell         L         14-0           0ct. 14, 1939         Lehigh         W         49-7           0ct. 12, 1940         West Virginia         W         17-13           0ct. 11, 1941         Bucknell         W         27-13           0ct. 24, 1942         Colgate         W         13-10           0ct. 9, 1943         Colgate         T         0-0           0ct. 14, 1944         Bucknell         W         27-7           0ct. 14, 1944         Bucknell         W         27-7           0ct. 19, 1946         Michigan State         L         19-16           0ct. 13, 1948 <t< td=""><td>Oct. 27, 1928</td><td>Syracuse</td><td>T</td><td>6-6</td></t<>	Oct. 27, 1928	Syracuse	T	6-6
0ct. 31, 1931         Pittsburgh         L         41-6           0ct. 22, 1932         Syracuse         L         12-6           0ct. 21, 1933         Lehigh         W         33-0           Nov. 3, 1934         Syracuse         L         16-0           0ct. 19, 1935         Lehigh         W         26-0           0ct. 10, 1936         Villanova         L         13-0           0ct. 9, 1937         Bucknell         W         30-14           0ct. 8, 1938         Bucknell         L         14-0           0ct. 14, 1939         Lehigh         W         49-7           0ct. 12, 1940         West Virginia         W         17-13           0ct. 11, 1941         Bucknell         W         27-13           0ct. 24, 1942         Colgate         W         13-10           0ct. 9, 1943         Colgate         T         0-0           0ct. 14, 1944         Bucknell         W         20-6           0ct. 14, 1944         Bucknell         W         27-7           0ct. 19, 1945         Colgate         W         27-7           0ct. 19, 1946         Michigan State         L         19-16           0ct. 19, 1946 <t< td=""><td>Oct. 26, 1929</td><td>Lafayette</td><td>W</td><td>6-3</td></t<>	Oct. 26, 1929	Lafayette	W	6-3
0ct. 22, 1932         Syracuse         L         12-6           0ct. 21, 1933         Lehigh         W         33-0           Nov. 3, 1934         Syracuse         L         16-0           0ct. 19, 1935         Lehigh         W         26-0           0ct. 10, 1936         Villanova         L         13-0           0ct. 9, 1937         Bucknell         W         30-14           0ct. 8, 1938         Bucknell         L         14-0           0ct. 14, 1939         Lehigh         W         49-7           0ct. 12, 1940         West Virginia         W         17-13           0ct. 11, 1941         Bucknell         W         27-13           0ct. 24, 1942         Colgate         W         13-10           0ct. 9, 1943         Colgate         W         13-10           0ct. 9, 1943         Colgate         T         0-0           0ct. 6, 1945         Colgate         W         27-7           0ct. 19, 1946         Michigan State         L         19-16           0ct. 18, 1947         Syracuse         W         40-0           0ct. 18, 1947         Syracuse         W         40-0           0ct. 19, 1948         Mi	Oct. 25, 1930	Colgate	L	40-0
Oct. 21, 1933         Lehigh         W         33-0           Nov. 3, 1934         Syracuse         L         16-0           Oct. 19, 1935         Lehigh         W         26-0           Oct. 19, 1936         Villanova         L         13-0           Oct. 9, 1937         Bucknell         W         30-14           Oct. 8, 1938         Bucknell         L         14-0           Oct. 14, 1939         Lehigh         W         49-7           Oct. 12, 1940         West Virginia         W         17-13           Oct. 11, 1941         Bucknell         W         27-13           Oct. 24, 1942         Colgate         W         13-10           Oct. 9, 1943         Colgate         T         0-0           Oct. 14, 1944         Bucknell         W         20-6           Oct. 19, 1945         Colgate         W         27-7           Oct. 19, 1946         Michigan State         L         19-16           Oct. 18, 1947         Syracuse         W         40-0           Oct. 19, 1948         Michigan State         T         40-0           Oct. 23, 1948         Michigan State         T         41-14           Oct. 28, 1950	Oct. 31, 1931	Pittsburgh	L	41-6
Nov. 3, 1934         Syracuse         L         16-0           Oct. 19, 1935         Lehigh         W         26-0           Oct. 19, 1935         Lehigh         W         26-0           Oct. 10, 1936         Villanova         L         13-0           Oct. 9, 1937         Bucknell         W         30-14           Oct. 8, 1938         Bucknell         L         14-0           Oct. 14, 1939         Lehigh         W         49-7           Oct. 12, 1940         West Virginia         W         17-13           Oct. 11, 1941         Bucknell         W         27-13           Oct. 24, 1942         Colgate         W         13-10           Oct. 9, 1943         Colgate         T         0-0           Oct. 14, 1944         Bucknell         W         20-6           Oct. 19, 1945         Colgate         W         27-7           Oct. 19, 1946         Michigan State         L         19-16           Oct. 18, 1947         Syracuse         W         40-0           Oct. 23, 1948         Michigan State         T         14-14           Oct. 15, 1949         Nebraska         W         22-7           Oct. 20, 1951	Oct. 22, 1932	Syracuse	L	12-6
Oct. 19, 1935         Lehigh         W         26-0           Oct. 10, 1936         Villanova         L         13-0           Oct. 9, 1937         Bucknell         W         30-14           Oct. 8, 1938         Bucknell         L         14-0           Oct. 14, 1939         Lehigh         W         49-7           Oct. 12, 1940         West Virginia         W         17-13           Oct. 12, 1942         Colgate         W         27-13           Oct. 24, 1942         Colgate         W         13-10           Oct. 9, 1943         Colgate         T         0-0           Oct. 14, 1944         Bucknell         W         20-6           Oct. 19, 1946         Michigan State         L         19-16           Oct. 18, 1947         Syracuse         W         40-0           Oct. 23, 1948         Michigan State         T         14-14           Oct. 15, 1949         Nebraska         W         22-7           Oct. 28, 1950         Temple         T         7-7           Oct. 20, 1951         Michigan State         L         39-21	Oct. 21, 1933	Lehigh	W	33-0
Oct. 10, 1936         Villanova         L         13-0           Oct. 9, 1937         Bucknell         W         30-14           Oct. 8, 1938         Bucknell         L         14-0           Oct. 14, 1939         Lehigh         W         49-7           Oct. 12, 1940         West Virginia         W         17-13           Oct. 11, 1941         Bucknell         W         27-13           Oct. 24, 1942         Colgate         W         13-10           Oct. 9, 1943         Colgate         T         0-0           Oct. 14, 1944         Bucknell         W         20-6           Oct. 6, 1945         Colgate         W         27-7           Oct. 19, 1946         Michigan State         L         19-16           Oct. 18, 1947         Syracuse         W         40-0           Oct. 23, 1948         Michigan State         T         14-14           Oct. 15, 1949         Nebraska         W         22-7           Oct. 28, 1950         Temple         T         7-7           Oct. 20, 1951         Michigan State         L         32-21	Nov. 3, 1934	Syracuse	L	16-0
Oct. 9, 1937         Bucknell         W         30-14           Oct. 8, 1938         Bucknell         L         14-0           Oct. 14, 1939         Lehigh         W         49-7           Oct. 12, 1940         West Virginia         W         17-13           Oct. 11, 1941         Bucknell         W         27-13           Oct. 24, 1942         Colgate         W         13-10           Oct. 9, 1943         Colgate         T         0-0           Oct. 14, 1944         Bucknell         W         20-6           Oct. 6, 1945         Colgate         W         27-7           Oct. 19, 1946         Michigan State         L         19-16           Oct. 18, 1947         Syracuse         W         40-0           Oct. 23, 1948         Michigan State         T         14-14           Oct. 15, 1949         Nebraska         W         22-7           Oct. 28, 1950         Temple         T         7-7           Oct. 20, 1951         Michigan State         L         32-21	Oct. 19, 1935	Lehigh	W	26-0
Oct. 8, 1938         Bucknell         L         14-0           Oct. 14, 1939         Lehigh         W         49-7           Oct. 12, 1940         West Virginia         W         17-13           Oct. 11, 1941         Bucknell         W         27-13           Oct. 24, 1942         Colgate         W         13-10           Oct. 9, 1943         Colgate         T         0-0           Oct. 14, 1944         Bucknell         W         20-6           Oct. 6, 1945         Colgate         W         27-7           Oct. 19, 1946         Michigan State         L         19-16           Oct. 18, 1947         Syracuse         W         40-0           Oct. 23, 1948         Michigan State         T         14-14           Oct. 15, 1949         Nebraska         W         22-7           Oct. 28, 1950         Temple         T         7-7           Oct. 20, 1951         Michigan State         L         32-21	Oct. 10, 1936	Villanova	L	13-0
Oct. 14, 1939         Lehigh         W         49-7           Oct. 12, 1940         West Virginia         W         17-13           Oct. 12, 1940         West Virginia         W         27-13           Oct. 24, 1942         Colgate         W         13-10           Oct. 9, 1943         Colgate         T         0-0           Oct. 14, 1944         Bucknell         W         20-6           Oct. 6, 1945         Colgate         W         27-7           Oct. 19, 1946         Michigan State         L         19-16           Oct. 18, 1947         Syracuse         W         40-0           Oct. 23, 1948         Michigan State         T         14-14           Oct. 15, 1949         Nebraska         W         22-7           Oct. 28, 1950         Temple         T         7-7           Oct. 20, 1951         Michigan State         L         32-21	Oct. 9, 1937	Bucknell	W	30-14
Oct. 12, 1940         West Virginia         W         17-13           Oct. 12, 1941         Bucknell         W         27-13           Oct. 24, 1942         Colgate         W         13-10           Oct. 9, 1943         Colgate         T         0-0           Oct. 14, 1944         Bucknell         W         20-6           Oct. 6, 1945         Colgate         W         27-7           Oct. 19, 1946         Michigan State         L         19-16           Oct. 18, 1947         Syracuse         W         40-0           Oct. 23, 1948         Michigan State         T         14-14           Oct. 15, 1949         Nebraska         W         22-7           Oct. 28, 1950         Temple         T         7-7           Oct. 20, 1951         Michigan State         L         32-21	Oct. 8, 1938	Bucknell	L	14-0
Oct. 11, 1941         Bucknell         W         27-13           Oct. 24, 1942         Colgate         W         13-10           Oct. 9, 1943         Colgate         T         0-0           Oct. 14, 1944         Bucknell         W         20-6           Oct. 6, 1945         Colgate         W         27-7           Oct. 19, 1946         Michigan State         L         19-16           Oct. 18, 1947         Syracuse         W         40-0           Oct. 23, 1948         Michigan State         T         14-14           Oct. 15, 1949         Nebraska         W         22-7           Oct. 28, 1950         Temple         T         7-7           Oct. 20, 1951         Michigan State         L         32-21	Oct. 14, 1939	Lehigh	W	49-7
Oct. 24, 1942         Colgate         W         13-10           Oct. 9, 1943         Colgate         T         0-0           Oct. 14, 1944         Bucknell         W         20-6           Oct. 6, 1945         Colgate         W         27-7           Oct. 19, 1946         Michigan State         L         19-16           Oct. 18, 1947         Syracuse         W         40-0           Oct. 23, 1948         Michigan State         T         14-14           Oct. 15, 1949         Nebraska         W         22-7           Oct. 28, 1950         Temple         T         7-7           Oct. 20, 1951         Michigan State         L         32-21	Oct. 12, 1940	West Virginia	W	17-13
Oct. 9, 1943         Colgate         T         0-0           Oct. 14, 1944         Bucknell         W         20-6           Oct. 6, 1945         Colgate         W         27-7           Oct. 19, 1946         Michigan State         L         19-16           Oct. 18, 1947         Syracuse         W         40-0           Oct. 23, 1948         Michigan State         T         14-14           Oct. 15, 1949         Nebraska         W         22-7           Oct. 28, 1950         Temple         T         7-7           Oct. 20, 1951         Michigan State         L         32-21	Oct. 11, 1941	Bucknell	W	27-13
Oct. 14, 1944         Bucknell         W         20-6           Oct. 6, 1945         Colgate         W         27-7           Oct. 19, 1946         Michigan State         L         19-16           Oct. 18, 1947         Syracuse         W         40-0           Oct. 23, 1948         Michigan State         T         14-14           Oct. 15, 1949         Nebraska         W         22-7           Oct. 28, 1950         Temple         T         7-7           Oct. 20, 1951         Michigan State         L         32-21	Oct. 24, 1942	Colgate	W	13-10
Oct. 6, 1945         Colgate         W         27-7           Oct. 19, 1946         Michigan State         L         19-16           Oct. 18, 1947         Syracuse         W         40-0           Oct. 23, 1948         Michigan State         T         14-14           Oct. 15, 1949         Nebraska         W         22-7           Oct. 28, 1950         Temple         T         7-7           Oct. 20, 1951         Michigan State         L         32-21	Oct. 9, 1943	Colgate	T	0-0
Oct. 19, 1946         Michigan State         L         19-16           Oct. 18, 1947         Syracuse         W         40-0           Oct. 23, 1948         Michigan State         T         14-14           Oct. 15, 1949         Nebraska         W         22-7           Oct. 28, 1950         Temple         T         7-7           Oct. 20, 1951         Michigan State         L         32-21	Oct. 14, 1944	Bucknell	W	20-6
Oct. 18, 1947         Syracuse         W         40-0           Oct. 23, 1948         Michigan State         T         14-14           Oct. 15, 1949         Nebraska         W         22-7           Oct. 28, 1950         Temple         T         7-7           Oct. 20, 1951         Michigan State         L         32-21	Oct. 6, 1945	Colgate	W	27-7
Oct. 23, 1948     Michigan State     T     14-14       Oct. 15, 1949     Nebraska     W     22-7       Oct. 28, 1950     Temple     T     7-7       Oct. 20, 1951     Michigan State     L     32-21	Oct. 19, 1946	Michigan State	L	19-16
Oct. 15, 1949         Nebraska         W         22-7           Oct. 28, 1950         Temple         T         7-7           Oct. 20, 1951         Michigan State         L         32-21	Oct. 18, 1947	Syracuse	W	40-0
Oct. 28, 1950         Temple         T         7-7           Oct. 20, 1951         Michigan State         L         32-21	Oct. 23, 1948	Michigan State	T	14-14
Oct. 20, 1951 Michigan State L 32-21	Oct. 15, 1949	Nebraska	W	22-7
	Oct. 28, 1950	Temple	T	7-7
Oct. 18, 1952 Nebraska W 10-0	Oct. 20, 1951	Michigan State	L	32-21
	Oct. 18, 1952	Nebraska	W	10-0

Date	Opponent	Result	Score
Oct. 24, 1953	TCU	W	27-21
Oct. 16, 1954	West Virginia	L	19-14
Oct. 15, 1955	Navy	L	34-14
Oct. 13, 1956	Holy Cross	W	43-0
Oct. 19, 1957	Vanderbilt	L	32-20
Oct. 11, 1958	Marquette	W	40-8
Oct. 17, 1959	Boston	W	21-12
Oct. 1, 1960	Missouri	L	21-8
Oct. 28, 1961	California	W	33-16
Oct. 20, 1962	Syracuse	W	20-19
Oct. 5, 1963	Rice	W	28-7
Oct. 17, 1964	Syracuse	L	21-14
Oct. 23, 1965	West Virginia	W	44-6
Oct. 29, 1966	California	W	33-15
Oct. 21, 1967	West Virginia	W	21-14
Nov. 2, 1968	Army	W	28-24
Oct. 11, 1969	West Virginia	W	20-0
Oct. 17, 1970	Syracuse	L	24-7
Oct. 23, 1971	TCU	W	66-14
Oct. 21, 1972	Syracuse	W	17-0
Sept. 29, 1973	lowa	W	27-8
Oct. 12, 1974	Wake Forest	W	55-0
Oct. 4, 1975	Kentucky	W	10-3
Oct. 16, 1976	Syracuse	W	27-3
Oct. 8, 1977	Utah State	W	16-7
Oct. 21, 1978	Syracuse	W	45-15
Oct. 13, 1979	Army	W	24-3
Oct. 18, 1980	Syracuse	W	24-7
Oct. 10, 1981	Boston College	W	38-7
Oct. 16, 1982	Syracuse	W	28-7
Oct. 22, 1983	West Virginia	W	41-23
Oct. 20, 1984	Syracuse	W	21-3
Oct. 26, 1985	West Virginia	W	27-0

Date	Opponent	Result	Score
Oct. 18, 1986	Syracuse	W	42-3
Oct. 10, 1987	Rutgers	W	35-21
Oct. 8, 1988	Cincinnati	W	35-9
Nov. 4, 1989	West Virginia	W	19-9
Oct. 6, 1990	Temple	W	48-10
Oct. 19, 1991	Rutgers	W	37-17
Oct. 17, 1992	Boston College	L	35-32
Nov. 6, 1993	Indiana	W	38-31
Oct. 29, 1994	Ohio State	W	63-14
Oct. 28, 1995	Indiana	W	45-21
Oct. 12, 1996	Purdue	W	31-14
Oct. 18, 1997	Minnesota	W	16-15
Oct. 17, 1998	Purdue	W	31-13
Nov. 6, 1999	Minnesota	L	24-23
Oct. 21, 2000	Illinois	W	39-25
Nov. 3, 2001	Southern Mississippi	W	38-20
Oct. 19, 2002	Northwestern	W	49-0
Oct. 4, 2003	Wisconsin	L	30-23
Oct. 23, 2004	lowa	L	6-4
Oct. 29, 2005	Purdue	W	33-15
Oct. 21, 2006	Illinois	W	26-12
Oct. 13, 2007	Wisconsin	W	38-7
Oct. 18, 2008	Michigan	W	46-17
Oct. 17, 2009	Minnesota	W	20-0
Oct. 9, 2010	Illinois	L	33-13
Oct. 15, 2011	Purdue	W	23-18
Oct. 6, 2012	Northwestern	W	39-28
Oct. 12, 2013	Michigan	W	43-40 (40T)
Sept. 27, 2014	Northwestern	L	29-6
Oct. 10, 2015	Indiana	W	29-7
Oct. 8, 2016	Maryland	W	38-14
Homecoming R	ecord		70-22-5

# **NIGHT GAMES**

Date	Opponent	Result	Score
Oct. 31, 1941	at New York University	W	42-0
Oct. 14, 1950	at Syracuse	L	27-7
Sept. 29, 1967	at Miami (Fla.)	W	17-8
Jan. 1, 1969	vs. Kansas*	W	15-14
Jan. 1, 1970	vs. Missouri*	W	10-3
Sept. 16, 1972	at Tennessee	L	28-21
Dec. 31, 1972	vs. Oklahoma*	L	14-0
Jan. 1, 1974	vs. LSU*	W	16-9
Nov. 28, 1974	at Pittsburgh	W	31-10
Sept. 6, 1975	at Temple	W	26-25
Nov. 22, 1975	at Pittsburgh	W	7-6
Dec. 31, 1975	vs. Alabama*	L	13-6
Nov. 26, 1976	at Pittsburgh	L	24-7
Dec. 27, 1976	vs. Notre Dame*	L	20-9
Sept. 2, 1977	at Rutgers	W	45-7
Sept. 1, 1978	at Temple	W	10-7
Oct. 7, 1978	at Kentucky	W	30-0
Jan. 1, 1979	vs. Alabama*	L	14-7
Sept. 20, 1980	at Texas A&M	W	25-8
Jan. 1, 1983	vs. Georgia*	W	27-23
Aug. 29, 1983	vs. Nebraska	L	44-6
Oct. 27, 1984	at West Virginia	L	17-14
Nov. 23, 1985	at Pittsburgh	W	31-0
Jan. 1, 1986	vs. Oklahoma*	L	25-10
Sept. 6, 1986	Temple	W	45-15
Sept. 20, 1986	at Boston College	W	26-14
Nov. 1, 1986	at West Virginia	W	19-0
Jan. 2, 1987	vs. Miami (Fla.)*	W	14-10
Sept. 12, 1987	Alabama	L	24-13
Sept. 26, 1987	at Boston College	W	27-17
Nov. 14, 1987	at Pittsburgh	L	10-0
Oct. 15, 1988	Syracuse	L	24-10
Dec. 29, 1989	vs. BYU*	W	50-39
Dec. 28, 1990	vs. Florida State*	L	24-17
Aug. 28, 1991	vs. Georgia Tech	W	34-22
Sept. 14, 1991	at USC	L	21-10
Sept. 21, 1991	BYU	W	33-7
Sept. 25, 1993	Rutgers	W	31-7
Sept. 3, 1994	at Minnesota	W	56-3
Sept. 23, 1995	at Rutgers	W	59-34

Date	Opponent	Result	Score	
Jan. 1, 1997	vs. Texas*	W	38-15	
Dec. 28, 1999	vs. Texas A&M*	W	24-0	
Oct. 28, 2000	at Indiana	W	27-24	
Sept. 1, 2001	Miami (Fla.)	L	33-7	
Sept. 14, 2002	Nebraska	W	40-7	
Sept. 13, 2003	at Nebraska	L	18-10	
Sept. 11, 2004	at Boston College	L	21-7	
Oct. 2, 2004	at Minnesota	L	16-7	
Oct. 8, 2005	Ohio State	W	17-10	
Jan. 3, 2006	vs. Florida State*	W	26-23 (30T)	
Oct. 14, 2006	Michigan	L	17-10	
Sept. 8, 2007	Notre Dame	W	31-10	
Oct. 27, 2007	Ohio State	L	37-17	
Dec. 29, 2007	vs. Texas A&M*	W	24-17	
Sept. 27, 2008	Illinois	W	38-24	
Oct. 11, 2008	at Wisconsin	W	48-7	
Oct. 25, 2008	at Ohio State	W	13-6	
Sept. 26, 2009	lowa	L	21-10	
Sept. 11, 2010	at Alabama	L	24-3	
Oct. 2, 2010	at Iowa	L	24-3	
Oct. 30, 2010	Michigan	W	41-31	
Oct. 22, 2011	at Northwestern	W	34-24	
Oct. 20, 2012	at Iowa	W	38-14	
Oct. 27, 2012	Ohio State	L	35-23	
Sept. 14, 2013	UCF	L	34-31	
Oct. 12, 2013	Michigan	L	43-40 (40T)	
Oct. 26, 2013	at Ohio State	L	63-14	
Sept. 13, 2014	at Rutgers	W	13-10	
Oct. 11, 2014	at Michigan	L	18-13	
Oct. 25, 2014	Ohio State	L	31-24 (20T)	
Sept. 19, 2015	Rutgers	W	28-3	
Oct. 17, 2015	at Ohio State	L	38-10	
Oct. 22, 2016	Ohio State	W	24-21	
Nov. 5, 2016	lowa	W	41-14	
Nov. 19, 2016	at Rutgers	W	39-0	
Dec. 3, 2016	vs. Wisconsin^	W	38-31	
Night Game Record		45-31		

<sup>\*-</sup>Bowl Game ^-Big Ten Championship Game





# **TELEVISION APPEARANCES**

Date	Result	Opponent	Coverage	Network
Nov. 5, 1966	L	Syracuse	R	ABC
Sept. 23, 1967	L	at Navy	R	ABC
Dec. 30, 1967	T	Florida State (Gator)	N	ABC
Oct. 12, 1968	W	at UCLA	R	ABC
Dec. 7, 1968	W	Syracuse	N	ABC
Jan. 1, 1969	W	Kansas (Orange)	*N	NBC
Nov. 1, 1969	W	Boston College	R	CBS
Nov. 29, 1969	W	at NC State	N	ABC
Jan. 1, 1970	W	Missouri (Orange)	*N	NBC
Sept. 26, 1970	L	at Colorado	N	ABC
0ct. 24, 1970	W	at Army	R	ABC
Sept. 25, 1971	W	at lowa	R	ABC
Dec. 4, 1971	L	at Tennessee	N	ABC
Jan. 1, 1972	W	Texas (Cotton)	N	CBS
Oct. 28, 1972	W L	at West Virginia	R *N	ABC ABC
Dec. 31, 1972		Oklahoma (Sugar)		
Sept. 15, 1973	W W	at Stanford at Air Force	N R	ABC ABC
Oct. 6, 1973 Jan. 1, 1974	W	LSU (Orange)	*N	NBC
Sept. 14, 1974	W	Stanford	N N	ABC
Nov. 2, 1974	W	Maryland	R	ABC
Nov. 28, 1974	W	at Pittsburgh	*N	ABC
Jan. 1, 1975	W	Baylor (Cotton)	N	CBS
Nov. 22, 1975	W	at Pittsburgh	*N	ABC
Dec. 31, 1975	Ĺ	Alabama (Sugar)	N	ABC
Sept. 18, 1976	L	Ohio State	R	ABC
Nov. 26, 1976	L	at Pittsburgh	*N	ABC
Dec. 27, 1976	L	Notre Dame (Gator)	*N	ABC
Sept. 24, 1977	W	Maryland	R	ABC
Nov. 26, 1977	W	at Pittsburgh	N	ABC
Dec. 25, 1977	W	Arizona State (Fiesta)	N	CBS
Sept. 16, 1978	W	at Ohio State	R	ABC
Nov. 4, 1978	W	Maryland	R	ABC
Nov. 24, 1978	W	Pittsburgh	N	ABC
Jan. 1, 1979	L	Alabama (Sugar)	*N	ABC
Sept. 29, 1979	L	at Nebraska	R	ABC
Dec. 1, 1979	L	Pittsburgh	N	ABC
Dec. 22, 1979	W	Tulane (Liberty)	N	ABC*
Sept. 20, 1980	W	at Texas A&M	ND	ESPN
Sept. 27, 1980	L W	Nebraska at Missouri	N ND	ABC ESPN
Oct. 4, 1980 Nov. 28, 1980	VV L	at Missouri Pittsburgh	ND N	ABC
Dec. 26, 1980	W	Ohio State (Fiesta)	N	NBC
Sept. 12, 1981	W	Cincinnati	ND ND	ESPN
Sept. 26, 1981	W	at Nebraska	ND	ESPN
Oct. 10, 1981	W	Boston College	ND	ESPN
Oct. 24, 1981	W	West Virginia	ND	ESPN
Oct. 31, 1981	L	at Miami (Fla.)	N	ABC
Nov. 14, 1981	L	Alabama	R	ABC
Nov. 21, 1981	W	Notre Dame	ND	ESPN
Nov. 28, 1981	W	at Pittsburgh	N	ABC
Jan. 1, 1982	W	USC (Fiesta)	N	NBC
Sept. 4, 1982	W	Temple	ND	ESPN
Sept. 25, 1982	W	Nebraska	N	CBS
Oct. 9, 1982	L	at Alabama	R	CBS
Nov. 13, 1982	W	at Notre Dame	R ND	ABC, ESPN
Nov. 26, 1982	W	Pittsburgh	ND N	ABC
Jan. 1, 1983	W	Georgia (Sugar)	*N	ABC
Aug. 29, 1983	L	Nebraska	*N	Katz
Oct. 8, 1983	W	Alabama	N	CBS
Oct. 29, 1983	Ľ	at Boston College	R	ABC
Nov. 12, 1983	W	Notre Dame	ND	ESPN
Dec. 26, 1983	W	Washington (Aloha)	N	ESPN
Sept. 29, 1984	L	Texas	N	ESPN
Oct. 6, 1984	W	Maryland	N	ESPN
Oct. 27, 1984	L	at West Virginia	*N	ESPN
Nov. 3, 1984	W	Boston College	N	ABC
Nov. 17, 1984	L	at Notre Dame	N	ESPN
Oct. 12, 1985	W	Alabama	N	ABC
Oct. 26, 1985	W	West Virginia	R	ABC
Nov. 16, 1985	W	Notre Dame	R	ABC
Nov. 23, 1985	W	at Pittsburgh	*N	ESPN
Jan. 1, 1986	L	Oklahoma (Orange)	*N	NBC

I LANAI	TULU			
Date	Result	Opponent	Coverage	Network
Sept. 20, 1986	W	at Boston College	*N	ESPN
Oct. 24, 1986	W	at Alabama	N	ABC
Nov. 1, 1986	W	at West Virginia	*N	ESPN
Nov. 15, 1986	W	at Notre Dame	N	ABC
Jan. 2, 1987	W	Miami, Fla. (Fiesta)	*N	NBC
Sept. 12, 1987	L W	Alabama	*N	CBS
Sept. 26, 1987 Oct. 17, 1987	vv L	at Boston College at Syracuse	*N SN	ESPN CBS
Nov. 14, 1987	Ĺ	at Pittsburgh	*N	ESPN
Nov. 21, 1987	W	Notre Dame	N	CBS
Jan. 1, 1988	L	Clemson (Citrus)	N	ABC
Oct. 15, 1988	L	Syracuse	*N	ESPN
Oct. 22, 1988	L	at Alabama	N	CBS
Oct. 29, 1988	L	West Virginia	N	CBS
Nov. 12, 1988	L	Pittsburgh	N	ESPN
Nov. 19, 1988	L	at Notre Dame	N	CBS
Oct. 14, 1989	W	at Syracuse	N	ESPN
Oct. 28, 1989	L	Alabama	N	CBS
Nov. 4, 1989 Nov. 18, 1989	W L	West Virginia Notre Dame	N N	ESPN CBS
Nov. 16, 1989 Nov. 25, 1989	W	at Pittsburgh	N	CBS
Dec. 29, 1989	W	BYU (Holiday)	N	ESPN
Sept. 15, 1990	L	at USC	N	ABC
Oct. 13, 1990	W	Syracuse	N	CBS
Oct. 20, 1990	W	at Boston College	N	CBS
Oct. 27, 1990	W	at Alabama	N	ESPN
Nov. 17, 1990	W	at Notre Dame	N	ESPN
Nov. 24, 1990	W	Pittsburgh	N	CBS
Dec. 28, 1990	L	Florida State (Blockbuster)	*N	Raycom
Aug. 28, 1991	W	Georgia Tech (Kickoff)	*N	Raycom
Sept. 7, 1991	W	Cincinnati	N	Prime
Sept. 14, 1991	L W	at USC BYU	*N *R	ABC ABC
Sept. 21, 1991 Oct. 12, 1991	vv L	at Miami (Fla.)	"K N	ABC
Oct. 26, 1991	W	West Virginia	N	ESPN
Nov. 16, 1991	W	Notre Dame	R	ABC
Nov. 28, 1991	W	at Pittsburgh	N	ABC
Jan. 1, 1992	W	Tennessee (Fiesta)	N	NBC
Oct. 10, 1992	L	Miami (Fla.)	N	ABC
Oct. 17, 1992	L	Boston College	R	ABC
Oct. 24, 1992	W	at West Virginia	R	ABC
Nov. 14, 1992	L	at Notre Dame	N	NBC
Nov. 21, 1992	W	Pittsburgh	N N	ESPN CBS
Jan. 1, 1993	L W	Stanford (Blockbuster) USC	R R	
Sept. 11, 1993 Sept. 18, 1993	W	at lowa	R R	ABC ABC
Sept. 16, 1993 Sept. 25, 1993	W	Rutgers	*N	ESPN
Oct. 16, 1993	Ľ	Michigan	N	ABC
Oct. 30, 1993	Ĺ	at Ohio State	R	ABC
Nov. 13, 1993	W	Illinois	R	ABC
Nov. 27, 1993	W	at Michigan State	SN	ABC
Jan. 1, 1994	W	Tennessee (Citrus)	N	ABC
Sept. 10, 1994	W	USC	R	ABC
Sept. 17, 1994	W	lowa	N	ESPN2
Sept. 24, 1994	W	Rutgers	N	ESPN2
Oct. 15, 1994	W	at Michigan	N	ABC
Oct. 29, 1994 Nov. 5, 1994	W W	Ohio State at Indiana	R N	ABC ESPN
Nov. 12, 1994	W	at Illinois	R	ABC
Nov. 26, 1994	W	Michigan State	N	ESPN
Jan. 2, 1995	W	Oregon (Rose)	N	ABC
Sept. 9, 1995	W	Texas Tech	R	ABC
Sept. 23, 1995	W	at Rutgers	*N	ESPN
Sept. 30, 1995	L	Wisconsin	N	ESPN
Oct. 7, 1995	L	Ohio State	N	ABC
Oct. 14, 1995	W	at Purdue	N	ESPN
Oct. 21, 1995	W	at lowa	R	ABC
Oct. 28, 1995	W	Indiana	N	ESPN2
Nov. 4, 1995	L	at Northwestern	R	ABC
Nov. 18, 1995 Nov. 25, 1995	W W	Michigan at Michigan State	SN N	ABC ESPN
Jan. 1, 1996	W	Auburn (Outback)	N	ESPN
Juli. 1, 1220	VV	Ausum (Outsack)	14	LJI N

# **TELEVISION APPEARANCES**

				ILLLIIOIOII
Date	Result	Opponent	Coverage	Network
Aug. 25, 1996	W	USC (Kickoff)	N	ABC
Sept. 7, 1996	W	Louisville	R	ABC
Sept. 28, 1996	W	at Wisconsin	R	ABC
Oct. 5, 1996	L	at Ohio State	R	ABC
Oct. 12, 1996	W	Purdue	N	ESPN
Oct. 19, 1996	Ĺ	lowa	N	ESPN2
Oct. 26, 1996	W	at Indiana	N	ESPN
Nov. 2, 1996	W	Northwestern	R	ABC
Nov. 16, 1996	W	at Michigan	N	ABC
Nov. 23, 1996	W	Michigan State	R	ABC
Jan. 1, 1997	W	Texas (Fiesta)	*N	CBS
Sept. 6, 1997	W	Pittsburgh	R	ABC
Sept. 0, 1997	W	at Louisville	N N	CBS
	W	at Illinois	N N	ESPN2
Oct. 4, 1997	W	Ohio State		
Oct. 11, 1997			R	ABC
Nov. 1, 1997	W	at Northwestern	N	ESPN
Nov. 8, 1997	L	Michigan	R	ABC
Nov. 15, 1997	W	at Purdue	N	ESPN
Nov. 22, 1997	W	Wisconsin	R	ABC
Nov. 29, 1997	L	at Michigan State	SN	ABC
Jan. 1, 1998	L	Florida (Citrus)	N	ABC
Sept. 5, 1998	W	Southern Mississippi	R	ABC
Sept. 19, 1998	W	Pittsburgh	N	CBS
Oct. 3, 1998	L	at Ohio State	N	ABC
Oct. 10, 1998	W	at Minnesota	R	ABC
Oct. 17, 1998	W	Purdue	R	ABC
Nov. 7, 1998	L	at Michigan	N	ABC
Nov. 14, 1998	W	Northwestern	N	ESPN2
Nov. 21, 1998	L	at Wisconsin	N	ESPN
Nov. 28, 1998	W	Michigan State	SN	ABC
Jan. 1, 1999	W	Kentucky (Outback)	N	ESPN
Aug. 28, 1999	W	Arizona	N	ABC
Sept. 11, 1999	W	Pittsburgh	N	ESPN
Sept. 18, 1999	W	at Miami (Fla.)	N	CBS
Sept. 25, 1999	W	Indiana	N	ESPN
Oct. 16, 1999	W	Ohio State	N	ABC
Oct. 23, 1999	W	at Purdue	R	ABC
Oct. 30, 1999	W	at Illinois	R	ABC
Nov. 6, 1999	Ĺ	Minnesota	N	ESPN2
Nov. 13, 1999	Ĺ	Michigan	N	ABC
Nov. 20, 1999	Ĺ	at Michigan State	SN	ABC
Dec. 28, 1999	W	Texas A&M (Alamo)	*N	ESPN
Aug. 27, 2000	L	USC (Kickoff)	N	ABC
,	Ĺ	Toledo	N N	ESPN2
Sept. 2, 2000				
Sept. 16, 2000	L	at Pittsburgh	N N	CBS
Sept. 23, 2000	L W	at Ohio State	N	ABC
Sept. 30, 2000		Purdue	R	ABC
Oct. 7, 2000	L	at Minnesota	N	ESPN2
0ct. 21, 2000	W	Illinois	N	ESPN2
Oct. 28, 2000	W	at Indiana	*N	ESPN2
Nov. 11, 2000	L	at Michigan	N	ESPN

 ${\it James Franklin conducts a pregame interview with ESPN.}$ 

Date	Result	Opponent	Coverage	Network
Sept. 1, 2001	L	Miami (Fla.)	*SN	ABC
Sept. 22, 2001	L	Wisconsin	SN	ABC
Sept. 29, 2001	L	at Iowa	N	ESPN
Oct. 6, 2001	L	Michigan	R	ABC
Oct. 20, 2001	W	at Northwestern	R	ABC
Oct. 27, 2001	W	Ohio State	N	ESPN
lov. 3, 2001	W	Southern Mississippi	N	ESPN2
Nov. 10, 2001	L	at Illinois	R	ABC
lov. 24, 2001	W	at Michigan State	N	ESPN
Dec. 1, 2001	L	at Virginia	N	ESPN
Sept. 14, 2002	W	Nebraska	*SN	ABC
Sept. 28, 2002	L	Iowa	N	ESPN
Oct. 5, 2002	W	at Wisconsin	R	ABC
ct. 12, 2002	L	at Michigan	R	ABC
ct. 19, 2002	W	Northwestern	N	ESPN2
Oct. 26, 2002	L	at Ohio State	R	ABC
lov. 2, 2002	W	Illinois	N	ESPN
lov. 9, 2002	W	Virginia	R	ABC
lov. 16, 2002	W	at Indiana	N	ESPN2
lov. 23, 2002	W	Michigan State	R	ABC
an. 1, 2003	L	Auburn (Capital One)	N	ABC
Sept. 6, 2003	L	Boston College	SN	ABC
ept. 13, 2003	L	at Nebraska	*SN	ABC
Sept. 27, 2003	Ĺ	Minnesota	N	ESPN
Oct. 11, 2003	Ĺ	at Purdue	R	ABC
Oct. 25, 2003	Ĺ	at lowa	R	ABC
lov. 1, 2003	Ĺ	Ohio State	R	ABC
lov. 8, 2003	Ĺ	at Northwestern	N	ESPN2
lov. 22, 2003	Ĺ	at Michigan State	N	ESPN
Sept. 11, 2004	L	at Boston College	*SN	ABC
Sept. 25, 2004	Ĺ	at Wisconsin	N N	ESPN
oct. 9, 2004	Ĺ	Purdue	N	ESPN
oct. 3, 2004 Oct. 23, 2004	Ĺ	lowa	N	ESPN2
oct. 23, 2004 Oct. 30, 2004	Ĺ	at Ohio State	SN	ABC
	W	Michigan State	N N	ESPN2
lov. 20, 2004				
Sept. 24, 2005	W W	at Northwestern	N R	ESPN2 ABC
Oct. 1, 2005		Minnesota		
oct. 8, 2005	W	Ohio State	*N	ESPN
Oct. 15, 2005	L	at Michigan	R	ABC
Oct. 22, 2005	W	at Illinois	N	ESPN2
ot. 29, 2005	W	Purdue	R	ABC
Nov. 5, 2005	W	Wisconsin	R	ABC
lov. 19, 2005	W	at Michigan State	N	ESPN
an. 3, 2006	W	Florida State (Orange)	*N	ABC
ept. 2, 2006	W	Akron	N	ESPN2
ept. 9, 2006	L	at Notre Dame	N	NBC
ept. 16, 2006	W	Youngstown State	N	ESPNU
ept. 23, 2006	L	at Ohio State	SN	ABC
ept. 30, 2006	W	Northwestern	R	ABC
oct. 14, 2006	L	Michigan	*SN	ABC
ct. 21, 2006	W	Illinois	N	ESPN2
oct. 28, 2006	W	at Purdue	SN	ABC
lov. 4, 2006	L	at Wisconsin	SN	ABC
lov. 18, 2006	W	Michigan State	N	ESPN2
an. 1, 2007	W	Tennessee (Outback)	N	ESPN
ept. 1, 2007	W	FIU	N	BTN
ept. 8, 2007	W	Notre Dame	*N	ESPN
ept. 15, 2007	W	Buffalo	N	BTN
ept. 22, 2007	L	at Michigan	N	ABC
ept. 29, 2007	L	at Illinois	N	BTN
oct. 6, 2007	W	lowa	R	ABC
oct. 13, 2007	W	Wisconsin	R	ABC
oct. 20, 2007	W	at Indiana	N	ESPN
Oct. 27, 2007	L	Ohio State	*N	ABC
lov. 3, 2007	W	Purdue	N	ESPN
lov. 10, 2007	W	at Temple	N	ESPNU
Nov. 17, 2007	Ĺ	at Michigan State	R	ABC
	-		**	



# **TELEVISION APPEARANCES**

				ILLLVIOIUM
Date	Result	Opponent	Coverage	Network
Aug. 30, 2008	W	Coastal Carolina	N	BTN
Sept. 6, 2008	W	Oregon State	N	ABC/ESPN2
Sept. 13, 2008	W	at Syracuse	R	ABC
Sept. 20, 2008	W	Temple	N	BTN
Sept. 27, 2008	W	Illinois	*SN	ABC
Oct. 4, 2008	W	at Purdue	N	ESPN
Oct. 11, 2008	W	at Wisconsin	*N	ESPN
Oct. 18, 2008	W	Michigan	N	ESPN
Oct. 25, 2008	W	at Ohio State	*N	ABC
Nov. 8, 2008	Ĺ	at lowa	N	ABC/ESPN
Nov. 15, 2008	W	Indiana	N	BTN
Nov. 22, 2008	W	Michigan State	N	ABC/ESPN
Jan. 1, 2009	L	USC (Rose)	N	ABC
Sept. 5, 2009	W	Akron	N	BTN
Sept. 12, 2009	W	Syracuse	N	BTN
Sept. 19, 2009	W	Temple	N	BTN
Sept. 26, 2009	L	lowa	*N	ABC
Oct. 3, 2009	W	at Illinois	N	ABC/ESPN
Oct. 10, 2009	W	Eastern Illinois	N	ESPN Classic
Oct. 17, 2009	W	Minnesota	N	ABC/ESPN
Oct. 24, 2009	W	at Michigan	N	ABC/ESPN
Oct. 31, 2009	W	at Northwestern	N	ESPN
Nov. 7, 2009	L	Ohio State	N	ABC/ESPN
Nov. 14, 2009	W	Indiana	N	BTN
Nov. 21, 2009	W	at Michigan State	N	ABC/ESPN
Jan. 1, 2010	W	LSU (Capital One)	N	ABC
Sept. 4, 2010	W	Youngstown State	N	BTN
Sept. 11, 2010	Ĺ	at Alabama	*N	ESPN
Sept. 18, 2010	W	Kent State	N	ESPN2
Sept. 25, 2010	W	Temple	N	BTN
Oct. 2, 2010	L	at Iowa	*N	ESPN
Oct. 9, 2010	L	Illinois	N	ESPN2
Oct. 23, 2010	W	at Minnesota	N	ESPNU
Oct. 30, 2010	W	Michigan	*N	ESPN
Nov. 6, 2010	W	Northwestern	N	ABC/ESPN2
Nov. 13, 2010	L	at Ohio State	N	ABC/ESPN
Nov. 20, 2010	W	vs. Indiana	N	BTN
Nov. 27, 2010	L	Michigan State	N	ESPN2
Jan. 1, 2011	L	Florida (Outback)	N	ABC
Sept. 3, 2011	W	Indiana State	N	BTN
Sept. 10, 2011	L	Alabama	N	ABC
Sept. 17, 2011	W	at Temple	N	ESPN
Sept. 24, 2011	W	Eastern Michigan	N	ESPN2
Oct. 1, 2011	W	at Indiana	N	ESPNU
Oct. 8, 2011	W	lowa	N	ABC/ESPN
Oct. 15, 2011	W	Purdue	N	BTN
Oct. 22, 2011	W	at Northwestern	*N	BTN
Oct. 29, 2011	W	Illinois	N	ABC/ESPN2
Nov. 12, 2011	L	Nebraska	N	ESPN
Nov. 19, 2011	W	at Ohio State	N	ABC/ESPN
Nov. 26, 2011	L	at Wisconsin	N	ESPN
Jan. 2, 2012	L	Houston (TicketCity)	N	ESPNU
Sept. 1, 2012	L	Ohio	N	ESPN
Sept. 8, 2012	L	at Virginia	N	ABC
Sept. 15, 2012	W	Navy	N	ABC/ESPN2
Sept. 22, 2012	W	Temple	N	ABC/ESPN2
Sept. 29, 2012	W	at Illinois	N	ESPN
Oct. 6, 2012	W	Northwestern	N	ESPN
Oct. 20, 2012	W	at Iowa	*N	BTN
Oct. 27, 2012	L	Ohio State	N	ESPN
Nov. 3, 2012	W	at Purdue	N	ESPNU
Nov. 10, 2012	L	at Nebraska	N	ABC/ESPN2
Nov. 17, 2012	W	Indiana	N	BTN
Nov. 24, 2012	W	Wisconsin	N	ESPN2
Aug. 31, 2013	W	vs. Syracuse (MetLife)	N	ABC/ESPN2
Sept. 7, 2013	W	Eastern Michigan	N	BTN
Sept. 14, 2013	L	UCF	*N	BTN
Sept. 21, 2013	W	Kent State	N	BTN
Oct. 5, 2013	L	at Indiana	N	BTN
Oct. 12, 2013	W	Michigan	N	ESPN
Oct. 26, 2013	L	at Ohio State	*N	ABC
Nov. 2, 2013	W	Illinois	N	ESPN
Nov. 9, 2013	L	at Minnesota	N	ESPN2
Nov. 16, 2013	W	Purdue	N	BTN
Nov. 23, 2013	L	Nebraska	N	BTN
Nov. 30, 2013	W	at Wisconsin	N	ESPN
				W 17

Date	Result	Opponent	Coverage	Network
Aug. 30, 2014	W	vs. UCF (Croke Park Classic)	N	ESPN2
Sept. 6, 2014	W	Akron	N	ABC/ESPN2
Sept. 13, 2014	W	at Rutgers*	N	BTN
Sept. 20, 2014	W	Massachusetts	N	BTN
Sept. 27, 2014	L	Northwestern	N	BTN
Oct. 11, 2014	L	at Michigan*	N	ESPN2
Oct. 25, 2014	L	Ohio State*	N	ABC
Nov. 1, 2014	L	Maryland	N	ESPN2
Nov. 8, 2014	W	at Indiana	N	BTN
Nov. 15, 2014	W	Temple	N	ESPN2
Nov. 22, 2014	L	at Illinois	N	ESPN2
Nov. 29, 2014	L	Michigan State	N	ABC/ESPN2
Dec. 27, 2014	W	Boston College (Pinstripe)	N	ESPN
Sept. 5, 2015	L	at Temple	N	ESPN
Sept. 12, 2015	W	Buffalo	N	ESPN2
Sept. 19, 2015	W	Rutgers*	N	BTN
Sept. 26, 2015	W	San Diego State	N	BTN
Oct. 3, 2015	W	Army	N	ESPNU
Oct. 10, 2015	W	Indiana	N	ESPN
Oct. 17, 2015	L	at Ohio State*	N	ABC
Oct. 24, 2015	W	vs. Maryland (Baltimore)	N	ESPN
Oct. 31, 2015	W	Illinois	N	ESPN2
Nov. 7, 2015	L	at Northwestern	N	ESPNU
Nov. 21, 2015	L	Michigan	N	ABC
Nov. 28, 2015	L	Michigan State	N	ESPN
Jan. 2, 2016	L	Georgia (TaxSlayer)	N	ESPN
Sept. 3, 2016	W	Kent State	N	BTN
Sept. 10, 2016	L	at Pittsburgh	N	ESPN
Sept. 17, 2016	W	Temple	N	BTN
Sept. 24, 2016	L	at Michigan	N	ABC
Oct. 1, 2016	W	Minnesota	N	BTN
Oct. 8, 2016	W	Maryland	N	BTN
Oct. 22, 2016	W	Ohio State*	N	ABC
Oct. 29, 2016	W	at Purdue	N	ABC/ESPN2
Nov. 5, 2016	W	lowa*	N	BTN
Nov. 12, 2016	W	at Indiana	N	ESPN2
Nov. 19, 2016	W	at Rutgers*	N	BTN
Nov. 26, 2016	W	Michigan State	N	ESPN
Dec. 3, 2016	W	Wisconsin (B1G Champ.)*	N	FOX
Jan. 2, 2017	L	USC (Rose)	N	ESPN

R: Regional N: National ND: National delayed SN: Split national \*Kickoff after 6 p.m. (local time); late afternoon games are listed as day games.

# APPEARANCES BREAKDOWN

Penn State has made 380 appearances on national television networks since 1966; 290 of its last 292 games have been on TV.

Network	Appearances	Record	Bowls
ABC	170	96-73-1	16; 6-9-1
ESPN	89	62-27-0	10; 8-2-0
ESPN2	36	24-12-0	_
BTN	36	31-5-0	_
CBS	25	15-10-0	5; 4-1-0
NBC	10	7-3-0	8; 7-1-0
ESPNU	8	6-2-0	1; 0-1-0
Others	5	3-2-0	1; 0-1-0
FOX	1	1-0-0	_
TOTAL	380	245-134-1	25-15-1

#### MOST TELEVISED OPPONENTS

Ohio State; 27 times Pittsburgh; 21 times Michigan State; 20 times Michigan; 20 times

# YEAR-BY-YEAR RESULTS

Associated Press ranking in brackets.

_	87			2-0
Ca	ptai		eorge Linsz	
N N	5 19	W	at Bucknell	
. 4	17	**	24-0	
18	88			0-2-1
		Non	e eorge Linsz	
0	31	T	Dickinson 6-6	
N	7	Ĺ	at Dickinson 0-16	
N		L	Lehigh0-30	
	89			2-2
		Non	e mes Mock	
0	26	W	Swarthmore 20-6	
N	9	ï	at Lafayette 0-26	
N	11	Ĺ	at Lehigh0-106	
N	25	W	Bucknell	
_				
_	90			2-2
		Non		
Ca O	ı <b>pta</b> ı 10	n: Ha L	arvey McLean at Pennsylvania 0-20	
0	12	L	at Franklin & Marshall 0-10	
N	15	W	Altoona Athletic Association 68-0	
N	1.7	W		
. •		••		
18	91			6-2
		Non		
	•		narles Aull	
0	2	W	at Lafayette	
0	3 17	L W	at Lehigh	
0	24	W	at Swarthmore 44-0 at Franklin & Marshall 26-6	
0	27	W	at Gettysburg18-0	
N	7	L	at Bucknell 10-12	
N	26	W	Dickinson (forfeit) 2-0	
D	5	W	at Haverford 58-0	
10	92			5-1
-		Coc	rao Hoskins	J-1
			rge Hoskins us Reed	
0	1	L	at Pennsylvania 0-20	
0	27	W	at Wyoming Seminary 40-0	
N	5	W	at Pittsburgh Athletic Club 16-0	
N	12	W	Bucknell 18-0	
N	23	W	Lafayette (at Wilkes-Barre) 18-0	
N	25	W	Dickinson (at Harrisburg) 16-0	
18	93			4-1
Co	ach:	Geo	rge Hoskins	
Ca	ptai	i <b>n:</b> Ed	l Haley	
0	14	W	at Virginia 6-0	
0	25	L	at Pennsylvania 6-18	
N	6	W	Pittsburgh32-0	
N	11	W	at Bucknell	2,000
N	30	W	at Pittsburgh Athletic Club 12-0	
18	94			6-0-1
Co	ach:	Geo	rge Hoskins	
			enjamin Fisher	
0	13	W	Gettysburg 60-0	
0	20	W	Lafayette72-0	
N	10	T	at Navy 6-6	
N	17	W	Bucknell (at Williamsport)12-6	
N	23	W	at Washington & Jefferson 6-0	
N	24	W	at Oberlin 9-6	

18	95			2-2-3
			rge Hoskins alter McCaskey	
S	25	W	Gettysburg 48-0	
0	5	T	at Cornell 0-0	1,000
0	26	W	Bucknell (at Williamsport) 16-0	4,000
N	9	L	at Pennsylvania 4-35	5,000
N	16	Ĺ	at Pittsburgh Athletic Club 10-11	2,000
N	18	T	at Washington & Jefferson6-6	_,
N	28	T	at Western Reserve 8-8	
18	96			3-4
			amuel Newton mes Dunsmore	
S	26	W	Gettysburg 40-0	
0	3	W	Pittsburgh10-4	
0	10	W	Dickinson 8-0	
0	24	ï	at Princeton 0-39	
0	31	Ĺ	Bucknell (at Williamsport) 0-10	
N	14	Ĺ	at Pennsylvania 0-27	
N	28	Ĺ	Carlisle Indians 5-48	
			(at Harrisburg)	
18	97			3-6
			amuel Newton	
			e Curtin	
S	25	W	Gettysburg 32-0	
0	2	L	at Lafayette 0-24	
0	13	L	at Princeton 0-34	
0	16	L	at Pennsylvania 0-24	
0	20	L	at Navy 0-4	
0	30	L	at Cornell 0-45	
N	13	W	Bucknell (at Williamsport)27-4	
N N	20 25	W L	Bloomsburg Normal 10-0	
IN	23		Dickinson (Sunbury) 0-6	
18	98			6-4
			amuel Newton Ion Hayes	
S	24	W	Gettysburg 47-0	
0	1	Ĺ	at Pennsylvania 0-40	
0	8	W	at Lafayette 5-0	
0	15	W	Susquehanna45-6	
0	22	L	at Navy	
0	26	Ĺ	at Princeton 0-5	
0	29	Ĺ	at Duquesne Athletic Club5-18	
N	5	W	Bucknell (at Williamsport) 16-0	
N	19	W	at Washington & Jefferson 11-6	
N	26	W	Dickinson (at Williamsport)34-0	
18	99			4-6-1
_		Sam	Boyle	
			ute Randolph	
S	23	W	Mansfield	
S	30	W	Gettysburg 40-0	
0	7	W	at Army 6-0	
0	13	T	Washington & Jefferson 0-0	
0	18	L	at Princeton 0-12	
0	21	L	at Navy 0-6	
0	28	W	Dickinson 15-0	
N	4	L	Bucknell (at Williamsport)0-5	3,000
N	11	L	at Yale 0-42	3,000
N	17	L	at Pennsylvania 0-47	
N	25	L	at Duquesne Athletic Club5-64	

19	00			4-6-1
-	-	Don	Coldon	
			Golden enny Scholl	
S	23	W	Susquehanna	
S	30	W	Pittsburgh (at Bellefonte) 12-0	1,000
0	6	T	at Army0-0	.,000
0	10	Ĺ	at Princeton 0-26	
0	17	Ĺ	at Pennsylvania 5-17	
0	20	Ĺ	at Dickinson 0-18	
0	27	L	at Duguesne Athletic Club 0-29	
N	3	W	Bucknell (at Williamsport)6-0	
N	10	L	at Navy 0-44	
N	17	W	Gettysburg 44-0	
N	29	L	at Buffalo 0-10	
19	01			5-3
			Golden	
	•		ırl Hewitt	
S	22	W	Susquehanna 17-0	
S	28	W	Pittsburgh (at Bellefonte) 37-0	
0	5	L	at Pennsylvania 6-23	
0	19	L	at Yale 0-22	
0	26	W	at Navy	
N	2	L	at Homestead Athletic Club0-39	
N	16	W	Lehigh (at Williamsport) 38-0	1,500
N	23	W	Dickinson 12-0	1,500
19	02			7-3
			Golden	
			alph Cummings	
S	20	W	Dickinson Seminary 27-0	
S	27	W	Pittsburgh27-0	
0	4	L	at Pennsylvania 0-17	
0	11	W	Villanova	
0	18	L	at Yale 0-11	
0	25	W	Susquehanna55-0	
N	1	W	at Navy 6-0	
N	8	W	Gettysburg	
N N	22 27	W L	at Dickinson	
40	00			
_	03	D	Reed	5-3
			l Whitworth	
S	19	W	Dickinson Seminary 60-0	
0	3	W	Allegheny 24-5	
0	10	L	at Pennsylvania 0-39	
0	17	L	at Yale 0-27	
0	24	W	at Pittsburgh 59-0	
0	31	W	at Navy 17-0	
N	14	L	Dickinson (at Williamsport)0-6	
N	26	W	Washington & Jefferson 22-0 (at Pittsburgh)	7,000
19	04			6-4
Co	ach:	Tom	Fennell	
Ca	•	n: Ca	ırl Forkum	
S	24	L	at Pennsylvania 0-6	
0	1	W	Allegheny 50-0	
0	8	L	at Yale 0-24	
0	15	W	West Virginia 34-0	
0	22	W	Washington & Jefferson 12-0	
0	29	W	(at Pittsburgh) Jersey Shore 30-0	
N	5	L		
N	2 12	W	at Navy 9-20	
N N		W	Dickinson (at Williamsport) 11-0	
	19 24	W L	Geneva	8,500
N	74	- 1	at ritispurum	0.200

19	05			8-3
Co	ach:	Tom	Fennell	
			l Yeckley	
S	16	W	Lebanon Valley 23-0	
S	30	W	California State 29-0	0.000
0	7	L	Carlisle Indians 0-11 (at Harrisburg)	8,000
0	14	W	Gettysburg 18-0	
0	21	L	at Yale 0-12	
0	28	W	Villanova29-0	
N	4	L	at Navy 5-11	
N N	11 18	W	Geneva	0.000
N	24	W	Dickinson (at Williamsport)6-0 West Virginia 6-0	8,000
N	30	W	at Pittsburgh 6-0	2,400
19	06			8-1-1
			Fennell	
			other Dunn	
S	22 29	W	Lebanon Valley	
0	6	W	Carlisle Indians 4-0	
	-		(at Williamsport)	
0	13	T	Gettysburg 0-0	
0	20	L	at Yale 0-10	
N	3	W	at Navy	5,000
N N	12 17	W	Bellefonte Academy 12-0 Dickinson (at Williamsport) 6-0	8.000
N	24	W	West Virginia 10-0	0,000
N	29	W	at Pittsburgh 6-0	
10	07			6-4
_	_	Tom	Fennell	0-4
			nrry Burns	
S	21	W	at Altoona Athletic Association	27-0
S	28	W	Geneva	
0	5	L	Carlisle Indians 5-18	
0	12	W	(at Williamsport) Grove City	
0	19	W	at Cornell 8-6	
0	26	W	Lebanon Valley 75-0	
N	2	W	Dickinson (at Williamsport)52-0	
N N	9	L	at Pennsylvania 0-28	
N	16 28	L L	at Navy	11,000
	20	-	utritisburgii 0 0	11,000
19	08			5-5
			Fennell	
			ıll McCleary Bellefonte Academy 5-6	
S	26	W	Grove City 31-0	
0	3	L	Carlisle Indians 5-12	10,000
			(at Wilkes-Barre)	
0	10	L	at Pennsylvania 0-6	7,000
0	17 24	W	Geneva	
0	31	L	at Cornell	
N	7	W	Bucknell	
N	14	L	at Navy 0-5	
N	26	W	at Pittsburgh 12-6	
19	09			5-0-2
			Hollenback rry Vorthis	_
0	<b>P</b> Lai	W. La	Grove City	
0	9	T	Carlisle Indians8-8 (at Wilkes-Barre)	10,000
0	16	W	Geneva	
0	23	T	at Pennsylvania 3-3	12,000
N	6	W	at Bucknell	
N	13	W	West Virginia 40-0	
N	25	W	at Pittsburgh 5-0	



N 29 W at Pittsburgh Athletic Club..14-0

	10			5-2-1	19	16		
Co	ach:	Jack	Hollenback		Co	ach:	Dick	Harlow
Ca	ptai	n: Al	ex Gray		Ca	ptai	in: Ha	arold Clark
0	1	W	Harrisburg Athletic Club 58-0		S	23	W	Susquehanna
0	8	W	Carnegie Tech 61-0		S	30	W	Westminster.
)	15	W	Sterling Athletic Club 45-0		0	7	W	Bucknell
)	22	L	at Pennsylvania 0-10		0	14	W	West Virginia
	29 5	T W	Villanova0-0 St. Bonaventure34-0		0	21 28	L W	at Pennsylvar Gettysburg
	12	W	Bucknell		N	4	W	Geneva
	24	L	at Pittsburgh 0-11	18,000	N	11	W	at Lehigh
		-	accinosaign in the same of the	.0,000	N	17	W	Lafayette
	11			8-0-1	N	30	L	at Pittsburgh
			Hollenback exter Very		19	17		
,	30	W	Geneva 57-0		Co	ach:	Dick	Harlow
)	7	W	Gettysburg 31-0					arry Conover, B
)	14	W	at Cornell5-0		S	29	W	Army Ambulai
1	21	W	Villanova	45.000		_		(at Allento
	28	W	at Pennsylvania	15,000	0	6	W	Gettysburg
	4 11	W	St. Bonaventure		0	13	W	St. Bonaventu
	18	VV T	Colgate		0	20 27	L W	at Washingtor West Virginia
	30	W	at Pittsburgh 3-0	15,000	N	3	L	at Dartmouth
	50	**		15,000	N	10	L	Lehigh
0	12			8-0	N	17	W	Maryland
Ė		D;II I	Hollenback	0-0	N	29	L	at Pittsburgh
	ptai		te Mauthe		10	18		
)	5	W	Carnegie Tech		-			
)	12	W	Washington & Jefferson 30-0	4,000				o Bezdek
)	19	W	at Cornell					larry Robb, Fran
)	26	W	Gettysburg	15 000	N	2	Ţ	Wissahickon E
1	2 9	W	at Pennsylvania	15,000	N N	9	L W	Rutgers
ı	16	W	at Ohio State	3,500	N N	16 28	L	at Lehigh at Pittsburgh
	28	W	at Pittsburgh 38-0	3,300	_	20		acricoburgii
9	13			2-6	-	19		
<u></u>	ach.	Rill I	Hollenback				_	o Bezdek ob Higgins
			orty Miller		0	ι <b>ρια</b> ι 4	W	Gettysburg
)	4	W	Carnegie Tech 49-0		0	11	W	Bucknell
)	11	W	Gettysburg 16-0		0	18	L	at Dartmouth
)	18	L	at Washington & Jefferson . 0-17	7,000	0	25	W	Ursinus
	25	L	at Harvard0-29		N	1	W	at Pennsylvan
١	1	L	at Pennsylvania 0-17		N	8	W	Lehigh
l	7	L	Notre Dame		N	15	W	at Cornell
	15 27	L	at Navy 0-10 at Pittsburgh 6-7		N	27	W	at Pittsburgh
					1 -			
_	1.4			E 9 1	19	20		
9	14			5-3-1	Co	ach:		o Bezdek
Со	ach:		Hollenback	5-3-1	Co	ach:	<b>n:</b> Bi	II Hess
19 Co Ca	ach: ptai	n: Ye	gg Tobin	5-3-1	Co Ca	ach: ptai	<b>n:</b> Bi W	ll Hess Muhlenberg .
9 :o	ach: ptai 26	n: Ye W	gg Tobin Westminster13-0	5-3-1	Co Ca S O	ach: ptai 25 2	n: Bi W W	ll Hess Muhlenberg . Gettysburg
9 a	ach: ptai 26 3	n: Ye W W	gg Tobin Westminster13-0 Muhlenberg22-0	5-3-1	<b>Co Ca</b> S O O	ptai 25 2 9	m: Bi W W W	ll Hess Muhlenberg . Gettysburg Dartmouth
9 a	ach: ptai 26 3 10	n: Ye W W W	gg Tobin  Westminster	5-3-1	Co Ca S O O	25 2 9	W W W W	ll Hess Muhlenberg . Gettysburg Dartmouth NC State
9 o a	ach: ptai 26 3 10	<b>n:</b> Ye W W W	gg Tobin  Westminster. 13-0  Muhlenberg 22-0  Gettysburg 13-0  Ursinus 30-0		Co Ca S O O O	25 2 9 16 23	W W W W W	II Hess Muhlenberg . Gettysburg Dartmouth NC State Lebanon Valle
9 a	ach: ptai 26 3 10 17 24	w W W W W	gg Tobin  Westminster. 13-0  Muhlenberg 22-0  Gettysburg 13-0  Ursinus 30-0  at Harvard. 13-13	<b>5-3-1</b> 22,000	Co Ca S O O O	25 2 9 16 23	W W W W W W	II Hess Muhlenberg . Gettysburg Dartmouth NC State Lebanon Valle at Pennsylvan
9	ach: ptai 26 3 10 17 24 31	w W W W W T	gg Tobin  Westminster. 13-0  Muhlenberg 22-0  Gettysburg 13-0  Ursinus 30-0  at Harvard. 13-13  at Lafayette 17-0		Co Ca S O O O O N	25 2 9 16 23 30	W W W W W W	II Hess Muhlenberg . Gettysburg Dartmouth NC State Lebanon Valle at Pennsylvan Nebraska
9 (a () ()	ach: ptai 26 3 10 17 24	w W W W W	gg Tobin  Westminster. 13-0  Muhlenberg 22-0  Gettysburg 13-0  Ursinus 30-0  at Harvard. 13-13	22,000	Co Ca S O O O	25 2 9 16 23	W W W W W W	ll Hess Muhlenberg . Gettysburg
9 (a)	ach: ptai 26 3 10 17 24 31 7	m: Ye W W W T W L	gg Tobin  Westminster. 13-0  Muhlenberg 22-0  Gettysburg 13-0  Ursinus 30-0  at Harvard. 13-13  at Lafayette 17-0  at Lehigh. 7-20		Co Ca S O O O O N N	25 2 9 16 23 30 6	W W W W W W T	Il Hess Muhlenberg . Gettysburg . Dartmouth . NC State Lebanon Valle at Pennsylvan Nebraska at Lehigh
9 io ia	ach: ptai 26 3 10 17 24 31 7 13 26	w W W W T W L	gg Tobin  Westminster	22,000 10,000 17,000	Co Ca S O O O O N N N	25 2 9 16 23 30 6	W W W W W W T	Il Hess Muhlenberg . Gettysburg . Dartmouth . NC State Lebanon Valle at Pennsylvan Nebraska at Lehigh
19 Co Ca S O O O N N	ach: ptai 26 3 10 17 24 31 7 13 26	W W W W T W L L	gg Tobin  Westminster. 13-0  Muhlenberg 22-0  Gettysburg 13-0  Ursinus 30-0  at Harvard. 13-13  at Lafayette 17-0  at Lehigh. 7-20  Michigan State. 3-6  at Pittsburgh 3-13	22,000	Ca Ca S O O O O N N N N Ca	25 2 9 16 23 30 6 13 25	W W W W W W T T	II Hess Muhlenberg . Gettysburg . Dartmouth NC State Lebanon Valle at Pennsylvan Nebraska at Lehigh at Pittsburgh
19 Co Ca S O O O N N N	ach: ptai 26 3 10 17 24 31 7 13 26	W W W W T W L L	gg Tobin  Westminster. 13-0  Muhlenberg 22-0  Gettysburg 13-0  Ursinus 30-0  at Harvard. 13-13  at Lafayette 17-0  at Lehigh. 7-20  Michigan State. 3-6  at Pittsburgh 3-13	22,000 10,000 17,000	Co Ca S O O O O O N N N N	25 29 16 23 30 6 13 25	M: Bi W W W W W T T	II Hess Muhlenberg . Gettysburg . Dartmouth . NC State Lebanon Valle at Pennsylvar Nebraska at Lehigh at Pittsburgh  o Bezdek eorge Snell
19 Co Ca S O O O N N N	ach: ptai 26 3 10 17 24 31 7 13 26 15 ach:	W W W W T W L L L	gg Tobin  Westminster	22,000 10,000 17,000	Ca Ca S O O O O N N N N Ca	25 2 9 16 23 30 6 13 25	W W W W W W T T	II Hess Muhlenberg . Gettysburg Dartmouth NC State Lebanon Valle at Pennsylvar Nebraska at Lehigh at Pittsburgh  o Bezdek eorge Snell Lebanon Valle
19 Co Ca S O O O N N N Co Ca	ach: ptai 26 3 10 17 24 31 7 13 26	W W W W T W L L	gg Tobin  Westminster. 13-0  Muhlenberg 22-0  Gettysburg 13-0  Ursinus 30-0  at Harvard. 13-13  at Lafayette 17-0  at Lehigh. 7-20  Michigan State. 3-6  at Pittsburgh 3-13	22,000 10,000 17,000	Co Ca S O O O O O O N N N N C Ca Ca S Ca S Ca S Ca S Ca S C	25 29 16 23 30 6 13 25	in: Bi W W W W W T T T Hugg	Il Hess Muhlenberg . Gettysburg NC State Lebanon Valle at Pennsylvan Nebraska at Lehigh at Pittsburgh  O Bezdek eorge Snell Lebanon Valle Gettysburg
19 Co	ach: ptai 26 3 10 17 24 31 7 13 26  15 ach: ptai	M: Yee W W W T W L L L Dick n: Bi	gg Tobin  Westminster	22,000 10,000 17,000	Ca C	ptai 25 2 9 16 23 30 6 13 25 24 ptai 24 1	W W W W W W T T T	Il Hess Muhlenberg . Gettysburg NC State Lebanon Valle at Pennsylvan Nebraska at Lehigh at Pittsburgh  Description of Bezdek eorge Snell Lebanon Valle Gettysburg
19 Co Ca S O O O O O O O O O O O O O O O O O O	ach:  ptai  26  3  10  17  24  31  7  13  26   15  ach:  ptai  25  2	M: Yee W W W T W L L L Dick n: Bi W W	gg Tobin  Westminster. 13-0  Muhlenberg 22-0  Gettysburg 13-0  Ursinus 30-0  at Harvard. 13-13  at Lafayette 17-0  at Lehigh 7-20  Michigan State 3-6  at Pittsburgh 3-13  Harlow  Il Wood  Westminster. 26-0  Lebanon Valley. 13-0	22,000 10,000 17,000	Ca C	ptai 25 2 9 16 23 30 6 13 25 24 ptai 24 1 8	W W W W T T T Hug	Il Hess Muhlenberg . Gettysburg Dartmouth NC State Lebanon Valle at Pennsylvan Nebraska at Lehigh at Pittsburgh  o Bezdek eorge Snell Lebanon Valle Gettysburg NC State Lehigh
19 Co Ca Ca Co Co Ca Co Co	ach: ptai 26 3 10 17 24 31 7 13 26  15 ach: ptai 25 9	m: Yee W W W T W L L L W Dick M: Bi W W W	gg Tobin  Westminster	22,000 10,000 17,000	Ca Ca S O O O Ca	pach: 25 2 9 16 23 30 6 13 25 24 1 8 15	W W W W T T T T W W W W W W W W W W W W	Il Hess Muhlenberg . Gettysburg Dartmouth NC State Lebanon Valle at Pennsylvan Nebraska at Lehigh at Pittsburgh  o Bezdek eorge Snell Lebanon Valle Gettysburg NC State Lehigh at Harvard
9 o a	ach: ptai 26 3 10 17 24 31 7 13 26 15 ach: ptai 25 2 9 16 23 30	n: Ye W W W T W L L L W W W W W W W W W W W W	gg Tobin  Westminster	22,000 10,000 17,000	Co Ca S O O O O O O O O Ca S O O O O O O O O O O O O O O O O O O	pach: 25 2 9 16 23 30 6 13 25 24 1 8 15 22 29	w W W W W T T T W W W W W W W W W W W W	Il Hess Muhlenberg . Gettysburg NC State Lebanon Valle at Pennsylvan Nebraska at Lehigh at Pittsburgh  o Bezdek eorge Snell Lebanon Valle Gettysburg NC State Lehigh at Harvard Georgia Tech . (New York
	ach: ptai 26 3 10 17 24 31 7 13 26 <b>15</b> ach: ptai 25 2 9 16 23 30 5	n: Ye  W W W T W L L L  Dick n: Bi W W W W W W W W W W W W W W W W W W W	gg Tobin  Westminster	22,000 10,000 17,000 <b>7-2</b>	Ca Ca S O O O O O N N N N N N N N N N N N N N	pach: 25 2 9 16 23 30 6 13 25 24 1 8 15 22 29	in: Bi W W W W W W T T  Hug W W W W W W W W W W W W W W W W W W W	Il Hess Muhlenberg . Gettysburg NC State Lebanon Valle at Pennsylvan Nebraska at Lehigh at Pittsburgh  Description of Bezdek eorge Snell Lebanon Valle Gettysburg NC State Lehigh at Harvard Georgia Tech (New York Carnegie Tech
9 (o (a () () () () () () () () () () () () ()	ach: ptai 26 3 10 17 24 31 7 13 26 <b>15</b> ach: ptai 25 2 9 16 23 30 5 13	n: Ye  W W W T W L L L  Dick n: Bi W W W W W W W W W W W W W W W W W W W	gg Tobin  Westminster	22,000 10,000 17,000 <b>7-2</b>	Co Ca S O O O O O O O O Ca S O O O O O O O O O O O O O O O O O O	pach: 25 2 9 16 23 30 6 13 25 24 1 8 15 22 29	w W W W W T T T W W W W W W W W W W W W	Il Hess Muhlenberg . Gettysburg NC State Lebanon Valle at Pennsylvan Nebraska at Lehigh at Pittsburgh  o Bezdek eorge Snell Lebanon Valle Gettysburg Lehigh Georgia Tech (New York Carnegie Tech Navy
19 Co Ca S O O O N N N	ach: ptai 26 3 10 17 24 31 7 13 26 <b>15</b> ach: ptai 25 2 9 16 23 30 5	n: Ye  W W W T W L L L  Dick n: Bi W W W W W W W W W W W W W W W W W W W	gg Tobin  Westminster	22,000 10,000 17,000 <b>7-2</b>	Coc Ca S O O O O O O O O O O O O O O O O O O	pach: 25 2 9 16 23 30 6 13 25 24 1 8 15 22 29	in: Bi W W W W W W T T  Hug W W W W W W W W W W W W W W W W W W W	Il Hess Muhlenberg . Gettysburg NC State Lebanon Valle at Pennsylvan Nebraska at Lehigh at Pittsburgh  Description of Bezdek eorge Snell Lebanon Valle Gettysburg NC State Lehigh at Harvard Georgia Tech (New York Carnegie Tech

10	16			8-
Co	ach:	Dick	Harlow	
Ca	ptai	n: Ha	rold Clark	
S	23	W	Susquehanna 27-0	
S	30	W	Westminster55-0	
0	7	W	Bucknell 50-7	
0	14	W	West Virginia Wesleyan 39-0	
0	21 28	L W	at Pennsylvania 0-15	
N	4	W	Gettysburg	
N	11	W	at Lehigh	
N	17	W	Lafayette	
N	30	L	at Pittsburgh 0-31	
19	17			5-
Co	ach:	Dick	Harlow	
<b>Ca</b> S	ptai 29	ns: L W	arry Conover, Bob Higgins Army Ambulance Corps 10-0 (at Allentown)	
0	6	W	Gettysburg 80-0	
0	13	W	St. Bonaventure	
0	20	L	at Washington & Jefferson0-7	
0	27	W	West Virginia Wesleyan 8-7	
N	3	L	at Dartmouth 7-10	
N	10	L	Lehigh0-9	
N	17	W	Maryland 57-0	
N	29	L	at Pittsburgh 6-28	20,00
19	18			1-2-
			o Bezdek Jarry Pobb, Frank Unger	
Ca N	ptai 2	ns: F	larry Robb, Frank Unger Wissahickon Barracks 6-6	
N N	9	L	Rutgers 3-26	
N N	16	W	at Lehigh7-6	
N	28	L	at Pittsburgh 6-28	
_				
19	19			7-
		_	o Bezdek	
	•		ob Higgins	
0	4	W	Gettysburg	
0	11 18	W	Bucknell	1 50
0	18 25	W	at Dartmouth	4,50
N	1	W	at Pennsylvania 10-0	20,00
N	8	W	Lehigh	6,00
N	15	W	at Cornell 20-0	0,00
N	27	W	at Pittsburgh 20-0	40,00
19	20			7-0-
-		Hua	o Bezdek	
Co	ach:			
Ca	ptai	<b>n:</b> Bi	II Hess	
<b>Ca</b> S	ptai 25	n: Bi W	Muhlenberg 27-7	
<b>Ca</b> S O	<b>ptai</b> 25 2	n: Bi W W	Muhlenberg       27-7         Gettysburg       13-0	2,50
<b>Ca</b> S O	<b>ptai</b> 25 2 9	n: Bi W W W	Muhlenberg 27-7 Gettysburg 13-0 Dartmouth 14-7	2,50 6,00
<b>Ca</b> S O O	<b>ptai</b> 25 2 9 16	n: Bi W W W	Muhlenberg       27-7         Gettysburg       13-0         Dartmouth       14-7         NC State       41-0	2,50 6,00 3,50
<b>Ca</b> S O O O	<b>ptai</b> 25 2 9 16 23	n: Bi W W W W	Muhlenberg     27-7       Gettysburg     13-0       Dartmouth     14-7       NC State     41-0       Lebanon Valley     109-7	2,50 6,00 3,50 2,50
<b>Ca</b> S O O O O	25 2 9 16 23 30	n: Bi W W W W W	Muhlenberg     27-7       Gettysburg     13-0       Dartmouth     14-7       NC State     41-0       Lebanon Valley     109-7       at Pennsylvania     28-7	2,50 6,00 3,50 2,50 30,00
Ca S 0 0 0 0 N	25 2 9 16 23 30 6	n: Bi W W W W W W W	Muhlenberg     27-7       Gettysburg     13-0       Dartmouth     14-7       NC State     41-0       Lebanon Valley     109-7       at Pennsylvania     28-7       Nebraska     20-0	2,50 6,00 3,50 2,50 30,00 9,00
<b>Ca</b> S O O O O	25 2 9 16 23 30	n: Bi W W W W W	Muhlenberg     27-7       Gettysburg     13-0       Dartmouth     14-7       NC State     41-0       Lebanon Valley     109-7       at Pennsylvania     28-7	2,50 6,00 3,50 2,50 30,00 9,00
Ca S O O O O N N	25 2 9 16 23 30 6 13 25	n: Bi W W W W W T	Muhlenberg         27-7           Gettysburg         13-0           Dartmouth         14-7           NC State         41-0           Lebanon Valley         109-7           at Pennsylvania         28-7           Nebraska         20-0           at Lehigh         7-7	2,50 6,00 3,50 2,50 30,00 9,00 5,00
Ca S O O O O N N N	ptai 25 2 9 16 23 30 6 13 25	n: Bi W W W W W T T	Muhlenberg         27-7           Gettysburg         13-0           Dartmouth         14-7           NC State         41-0           Lebanon Valley         109-7           at Pennsylvania         28-7           Nebraska         20-0           at Lehigh         7-7	2,50 6,00 3,50 2,50 30,00 9,00 5,00
Ca S O O O O N N N	25 2 9 16 23 30 6 13 25 21 ach:	n: Bi W W W W W T T	Muhlenberg         27-7           Gettysburg         13-0           Dartmouth         14-7           NC State         41-0           Lebanon Valley         109-7           at Pennsylvania         28-7           Nebraska         20-0           at Lehigh         7-7           at Pittsburgh         0-0	2,50 6,00 3,50 2,50 30,00 9,00 5,00
Ca S O O O O N N N	25 2 9 16 23 30 6 13 25 21 ach:	n: Bi W W W W W T T	Muhlenberg         27-7           Gettysburg         13-0           Dartmouth         14-7           NC State         41-0           Lebanon Valley         109-7           at Pennsylvania         28-7           Nebraska         20-0           at Lehigh         7-7           at Pittsburgh         0-0	2,50 6,00 3,50 2,50 30,00 9,00 5,00
Ca S O O O O N N N Co Ca	25 2 9 16 23 30 6 13 25 21 ach:	n: Bi W W W W W T T	Muhlenberg         27-7           Gettysburg         13-0           Dartmouth         14-7           NC State         41-0           Lebanon Valley         109-7           at Pennsylvania         28-7           Nebraska         20-0           at Lehigh         7-7           at Pittsburgh         0-0	2,50 6,00 3,50 2,50 30,00 9,00 5,00 <b>8-0</b> -
Ca S O O O O N N N Co Ca S O O	ptai 25 2 9 16 23 30 6 13 25 21 ach: 24 1 8	n: Bi W W W W W T T Hug n: Ge	Muhlenberg         27-7           Gettysburg         13-0           Dartmouth         14-7           NC State         41-0           Lebanon Valley         109-7           at Pennsylvania         28-7           Nebraska         20-0           at Lehigh         7-7           at Pittsburgh         0-0	2,50 6,00 3,50 2,50 30,00 9,00 5,00 <b>8-0</b> -
Ca S O O O O N N N Co Ca S O O O O	ptai 25 2 9 16 23 30 6 13 25 21 ach: ptai 24 1 8	n: Bi W W W W W W T T Hug n: Ge W W W W	Muhlenberg         27-7           Gettysburg         13-0           Dartmouth         14-7           NC State         41-0           Lebanon Valley         109-7           at Pennsylvania         28-7           Nebraska         20-0           at Lehigh         7-7           at Pittsburgh         0-0	2,50 6,000 3,50 2,50 30,000 9,000 5,000 <b>8-Q-</b> 2,500 2,500 3,000 4,000
Ca S O O O O N N N Ca S O O O O O O O O O O O O O O O O O O	ptai 25 2 9 16 23 30 6 13 25 21 ach: ptai 24 1 8 15 22	n: Bi W W W W W W T T Hug n: Ge W W W T	Muhlenberg         27-7           Gettysburg         13-0           Dartmouth         14-7           NC State         41-0           Lebanon Valley         109-7           at Pennsylvania         28-7           Nebraska         20-0           at Lehigh         7-7           at Pittsburgh         0-0            o Bezdek           corge Snell         Lebanon Valley           Letysburg         24-0           NC State         35-0           Lehigh         28-7           at Harvard         21-21	2,50 6,00 3,50 2,50 30,00 9,00 5,00 <b>8-0</b> - 2,50 2,50 3,00 4,00 30,00
Ca S O O O O N N N Co Ca S O O O O	ptai 25 2 9 16 23 30 6 13 25 21 ach: ptai 24 1 8	n: Bi W W W W W W T T Hug n: Ge W W W W	Muhlenberg 27-7 Gettysburg 13-0 Dartmouth 14-7 NC State 41-0 Lebanon Valley 109-7 at Pennsylvania 28-7 Nebraska 20-0 at Lehigh 7-7 at Pittsburgh 0-0  Bezdek eorge Snell Lebanon Valley 53-0 Gettysburg 24-0 NC State 35-0 Lehigh 28-7 at Harvard 21-21 Georgia Tech 28-7	2,50 6,00 3,50 2,50 30,00 9,00 5,00 <b>8-0</b> - 2,50 2,50 3,00 4,00 30,00
Ca S O O O O N N N Co Ca S O O O O O O O O O O O O O O O O O O	ptai 25 2 9 16 23 30 6 13 25 21 ach: ptai 24 1 8 15 22 29	n: Bi W W W W W T T Hug n: Ge W W W W W W W W W W W W W W W W W W W	Muhlenberg 27-7 Gettysburg 13-0 Dartmouth 14-7 NC State 41-0 Lebanon Valley 109-7 at Pennsylvania 28-7 Nebraska 20-0 at Lehigh 7-7 at Pittsburgh 0-0  o Bezdek eorge Snell Lebanon Valley 53-0 Gettysburg 24-0 NC State 35-0 Lehigh 28-7 at Harvard 21-21 Georgia Tech 28-7 (New York, Polo Grounds)	2,50 6,00 3,50 2,50 30,00 9,00 5,00 <b>8-0</b> - 2,50 2,50 3,00 4,00 30,00 30,00
Ca S 0 0 0 0 0 N N N 19 Co Ca S 0 0 0 0 N N	ptai 25 2 9 16 23 30 6 13 25 21 ach: ptai 24 1 8 15 22 29	n: Bi W W W W W W T T Hug N: Ge W W W W W W W W W W W W W W W W W W W	Muhlenberg 27-7 Gettysburg 13-0 Dartmouth 14-7 NC State 109-7 at Pennsylvania 28-7 Nebraska 20-0 at Lehigh 7-7 at Pittsburgh 0-0  Bezdek Berge Snell Lebanon Valley 53-0 Gettysburg 24-0 NC State 35-0 Lehigh 28-7 at Harvard 21-21 Georgia Tech 28-7 (New York, Polo Grounds) Carnegie Tech 28-7	2,50 6,00 3,50 2,50 30,00 9,00 5,00 <b>8-0</b> - 2,50 3,00 4,00 30,00 30,00 6,00
Ca S O O O O N N N Co Ca S O O O O O O O O O O O O O O O O O O	ptai 25 2 9 16 23 30 6 13 25 21 ach: ptai 24 1 8 15 22 29	n: Bi W W W W W T T Hug n: Ge W W W W W W W W W W W W W W W W W W W	Muhlenberg	2,50 6,00 3,50 2,50 30,00 9,00 5,00 <b>8-0</b> - 2,50 3,00 4,00 30,00 30,00 6,00
Ca S 0 0 0 0 N N N   19 Co Ca S 0 0 0 0 N N N	ptai 25 2 9 16 23 30 6 13 25 21 ach: ptai 24 1 8 15 22 29	n: Bi W W W W W W T T Hug n: Ge W W W W W W W W W W W W W W W W W W W	Muhlenberg	2,50 6,00 3,50 2,50 30,00 9,00 5,00 8-0- 2,50 3,00 4,00 30,00 30,00 6,00 25,00
Ca S 0 0 0 0 0 N N N 19 Co Ca S 0 0 0 0 N N	ptai 25 2 9 16 23 30 6 13 25 21 ach: ptai 24 1 8 15 22 29	n: Bi W W W W W W T T Hug N: Ge W W W W W W W W W W W W W W W W W W W	Muhlenberg	2,50 6,00 3,50 2,50 9,00 9,00 5,00 <b>8-Q-</b> 2,50 2,50 30,00 30,00 30,00 30,00 30,00 30,00 30,00 30,00 30,00 30,00 30,00 30,00 30,00 4,00 30,00 4,00 4

19	22			6-4-1
			o Bezdek ewsh Bentz	
S	23	W	St. Bonaventure 54-0	3,000
S	30	W	William & Mary 27-7	3,000
0	7	W	Gettysburg 20-0	3,000
		W		
0	14		Lebanon Valley 32-6	3,000
0	21	W	Middlebury33-0	4,000
0	28	T	Syracuse 0-0 (New York, Polo Grounds)	25,000
N	3	L	Navy 0-14	30,000
			(Washington, D.C., American Leag	gue Park)
N	11	W	Carnegie Tech 10-0	17,000
N	18	L	at Pennsylvania 6-7	50,000
N	30	L	at Pittsburgh 0-14	35,000
J	1	L	USC (Rose Bowl) 3-14	43,000
19	23			6-2-1
Co	ach:	: Hug	o Bezdek	
			e Bedenk	
S	29	W	Lebanon Valley58-0	3,000
0	6	W	NC State 16-0	3,000
0	13	W	Gettysburg 20-0	3,000
0	20	W	Navy 21-3	20,000
0	27	ï	West Virginia 13-13	50,000
Ü	21		(New York, Yankee Stadium)	30,000
N	3	L	at Syracuse 0-10	25,000
N	10	W	Georgia Tech	10,000
N	17	W	at Pennsylvania 21-0	56,000
N	29	L	at Pittsburgh 3-20	33,000
10	0.4			0.01
-	24		0.11	6-3-1
			o Bezdek	
	•		s Gray	2 500
S	27	W	Lebanon Valley 47-3	3,500
0	4	W	NC State 51-6	3,500
0	11	W	Gettysburg 26-0	6,000
0	18	L	at Georgia Tech 13-15	6,000
0	25	L	Syracuse 6-10	
N	1	W	at Navy 6-0	
N	8	W	Carnegie Tech 22-7	7,000
N	15	T	at Pennsylvania 0-0	52,000
N	22	W	Marietta 28-0	3,500
N	27	L	at Pittsburgh 3-24	33,000
19	25			4-4-1
Co	ach:	: Hug	o Bezdek	
Ca	ptai	i <b>n:</b> Ba	z Gray	
			Lebanon Valley14-0	3,500
0	3	W	Franklin & Marshall 13-0	3,500
0	10	L	Georgia Tech	8,000
			(New York, Yankee Stadium)	
0	17	W	Marietta 13-0	3,500
0	24	W	Michigan State 13-6	4,000
0	31	L	at Syracuse 0-7	
N	7	T	Notre Dame 0-0	20,000
N	14	L	at West Virginia 0-14	20,000
N	26	Ĺ	at Pittsburgh 7-23	34,715
_				
_	26		. D I. I	5-4
			o Bezdek	
	•		n Weston	2 500
S	25	W	Susquehanna 82-0	3,500
0	2	W	Lebanon Valley	3,500
0	9	W	Marietta 48-6	4,000
0	16	L	at Notre Dame 0-28	28,000
0	23	L	Syracuse 0-10	8,000
0	30	W	George Washington 20-12	3,500
N	6	L	at Pennsylvania 0-3	55,000
N	13	W	Bucknell 9-0	6,000
N	25	L	at Pittsburgh 6-24	42,915

Ca				6-2-1			
Ca	ach:	Hug	o Bezdek				
			hnny Roepke				
S	24	W	Lebanon Valley 27-0	3,500			
0	1	W	Gettysburg	4,000			
0	8	L	Bucknell 7-13	5,000			
0	15	W	at Pennsylvania 20-0	60,000			
0	22	W	at Syracuse 9-6	25,000			
0	29	W	Lafayette	11,000			
N	5	W	George Washington 13-0	3,500			
N	12	T	NYU	9,000			
N	24	L	at Pittsburgh 0-30	57,051			
19	1928 3-5-1						
			o Bezdek				
			on Greenshields, Steve Hamas				
S	29	W	Lebanon Valley 25-0	4,000			
0	6	W	Gettysburg 12-0	5,000			
0	13	L	Bucknell 0-6	12,000			
0	20	L	at Pennsylvania 0-14	65,000			
0	27	Ţ	Syracuse 6-6	15,000			
N	3	L	Notre Dame 0-9	35,000			
			(Philadelphia, Franklin Field)				
N	10	W	George Washington 50-0	5,000			
N	17	L	at Lafayette 0-7				
N	29	L	at Pittsburgh 0-26	32,209			
19	29			6-3			
		_	o Bezdek				
			ck Martin				
S	28	W	Niagara	4,000			
0	5	W	Lebanon Valley 15-0	4,000			
0	12	W	Marshall 26-7	5,000			
0	19	L	at NYU 0-7	35,000			
0	26	W	Lafayette6-3	10,000			
N	2	W	at Syracuse 6-4				
N	9	W	at Pennsylvania 19-7	60,000			
	16	L	Bucknell 6-27	12,000			
N			at Pittsburgh 7-20				
N	28	L	utritisburgii 7 20	25,755			
N	28 <b>30</b>			25,755 <b>3-4-2</b>			
N 19 Co	30 ach:	Bob	Higgins				
N 19 Co Ca	30 ach: ptai	Bob n: Fr	Higgins ank Diedrich	3-4-2			
N 19 Co Ca	30 ach: ptai	Bob n: Fr	Higgins ank Diedrich Niagara31-14	<b>3-4-2</b> 4,000			
N 19 Co Ca S 0	30 ach: ptai 27 4	Bob n: Fr	Higgins ank Diedrich Niagara	<b>3-4-2</b> 4,000 4,000			
N 19 Co Ca S 0	30 ach: ptai 27 4 11	Bob n: Fr W W	Higgins ank Diedrich Niagara	<b>3-4-2</b> 4,000			
19 Co Ca S 0 0	30 ach: ptai 27 4 11	Bob n: Fr W W W	Higgins ank Diedrich Niagara	4,000 4,000 5,000			
N 19 Co Ca S 0 0 0	30 ach: ptai 27 4 11 18 25	Bob n: Fr W W T L	Higgins ank Diedrich Niagara	<b>3-4-2</b> 4,000 4,000			
N 19 Co Ca S 0 0 0 N	30 ach: ptai 27 4 11 18 25 1	Bob W W W T L	Higgins ank Diedrich Niagara 31-14 Lebanon Valley 27-0 Marshall 65-0 Adsyatte 0-0 Colgate 0-40 at Bucknell 7-19	4,000 4,000 5,000 8,000			
N 19 Co Ca S 0 0 N N	30 ach: ptai 27 4 11 18 25 1 8	Bob W W W T L	Higgins ank Diedrich Niagara 31-14 Lebanon Valley 27-0 Marshall 65-0 at Lafayette 0-0 Colgate 0-40 at Bucknell 7-19 Syracuse 0-0	4,000 4,000 5,000 8,000			
N 19 Co Ca S 0 0 0 N N N	30 ach: ptai 27 4 11 18 25 1 8 15	Bob W W T L L T	Higgins ank Diedrich Niagara	4,000 4,000 5,000 8,000 7,000 20,000			
N 19 Co Ca S 0 0 0 N N	30 ach: ptai 27 4 11 18 25 1 8	Bob W W W T L	Higgins ank Diedrich Niagara 31-14 Lebanon Valley 27-0 Marshall 65-0 at Lafayette 0-0 Colgate 0-40 at Bucknell 7-19 Syracuse 0-0	4,000 4,000 5,000 8,000			
19 Co Ca S O O O N N N	30 ach: ptai 27 4 11 18 25 1 8 15	Bob W W T L L T	Higgins ank Diedrich Niagara	4,000 4,000 5,000 8,000 7,000 20,000			
N 19 Co Ca S 0 0 0 N N N N	30 ach: ptai 27 4 11 18 25 1 8 15 26	Bob W W T L T L	Higgins ank Diedrich Niagara	4,000 4,000 5,000 8,000 7,000 20,000 15,816			
19 Co Ca S O O O N N N N	30 ach: ptai 27 4 11 18 25 1 8 15 26 31 ach:	Bob W W T L T L T	Higgins ank Diedrich Niagara	4,000 4,000 5,000 8,000 7,000 20,000 15,816			
N 19 Co Ca S O O N N N N N Co Ca S Ca S Ca Ca S Ca	30 ach: ptai 27 4 11 18 25 1 8 15 26 31 ach: ptai	Bob W W T L T L D	Higgins ank Diedrich Niagara 31-14 Lebanon Valley 27-0 Marshall 65-0 at Lafayette 0-0 Colgate 0-40 at Bucknell 7-19 Syracuse 0-0 at lowa 0-19 at Pittsburgh 12-19  Higgins Porge Lasich Waynesburg 0-7	4,000 4,000 5,000 8,000 7,000 20,000 15,816 2-8			
19 Co Ca S O O O N N N N Co Ca S O Ca	30 ach: ptai 27 4 11 18 25 1 8 15 26 31 ach: ptai	Bob W W T L T L T	Higgins ank Diedrich Niagara	4,000 4,000 5,000 8,000 7,000 20,000 15,816			
19 Co Ca S O O O N N N N N Co Ca S O O O O O O O O O O	30 ach: ptai 27 4 11 18 25 1 8 15 26 31 ach: ptai 26 3	Bob W W T L T L T L	Higgins ank Diedrich Niagara	4,000 4,000 5,000 8,000 7,000 20,000 15,816 2-8			
19 Co Ca S O O O N N N N Co Ca S O Ca	30 ach: ptai 27 4 11 18 25 1 8 15 26 31 ach: ptai	Bob n: Fr. W W T L L T L C	Higgins ank Diedrich Niagara	4,000 4,000 5,000 8,000 7,000 20,000 15,816 <b>2-8</b>			
19 Co Ca S O O O N N N N N Co Ca S O O O O O O O O O O	30 ach: ptai 27 4 11 18 25 1 8 15 26 31 ach: ptai 26 3	Bob n: Fr W W T L T L T L U Bob n: Ge L W L	Higgins ank Diedrich Niagara	4,000 4,000 5,000 8,000 7,000 20,000 15,816 2-8			
N 19 Co Ca S 0 0 0 N N N N 19 Co Ca S 0 0 0 0	30 ach: ptai 27 4 11 18 25 1 8 15 26 3 10 17	Bob W W T L L T L EBob n: Ge L W L	Higgins ank Diedrich Niagara	4,000 4,000 5,000 8,000 7,000 20,000 15,816 2-8			
N	30 ach: ptai 27 4 11 18 25 1 8 15 26 31 ach: ptai 26 3 10 17 24	Bob W W T L L T L U Bob n: Ge L W L L	Higgins ank Diedrich Niagara	4,000 4,000 5,000 8,000 7,000 20,000 15,816 2-8			
19 Co Ca S O O O O O Ca Ca S O O O O O O O O O O O O O O O O O O	30 ach: ptai 27 4 11 18 25 1 8 15 26 31 ach: ptai 26 3 10 17 24 31	Bob W W T L T L T L W Bob n: Ge L W L L	Higgins ank Diedrich Niagara	4,000 4,000 5,000 8,000 7,000 20,000 15,816 2-8 3,000 4,000 20,000 5,000			
19   Co   Ca   S   O   O   O   N   N   N     19   Co   Ca   S   O   O   Ca   Ca   Ca   Ca   Ca   Ca	30 ach: ptai 27 4 11 18 25 1 8 15 26 31 ach: ptai 26 3 10 17 24 31 8	Bobb n: Fr. W W W T L L T L L W L L L L L L L L L L	Higgins ank Diedrich Niagara	4,000 4,000 5,000 8,000 7,000 20,000 15,816 2-8 3,000 4,000 20,000 5,000			
19 Co Ca S O O O O O N N N N 19 Co Ca S O O O O O N N N N N N N N N N N N N N	30 ach: ptai 27 4 11 18 25 15 26 31 ach: ptai 26 3 10 17 24 31 8 14	Bobb n: Fr. W W W T L L T L L L L L L L L L L L L L	Higgins ank Diedrich Niagara	3,000 4,000 5,000 8,000 7,000 20,000 15,816 2-8 3,000 4,000 20,000 5,000			

	32			2-5
Co	ach:	Bob	Higgins	
			eorge Collins	
0	1	W	Lebanon Valley27-0	2,500
0	8	L	Waynesburg 6-7	4,000
0	15	L	at Harvard13-46	15,000
0	22	L	Syracuse 6-12	6,000
0 N	29	L W	at Colgate 0-31	4,000
N	5 12	L	Sewanee (U. of the South) 18-6 at Temple 12-13	5,500 15,000
IV	12	_	at lemple 12-13	13,000
_	33	D-L	History	3-3-1
			Higgins m Slusser	
0	7	W	Lebanon Valley32-6	3,000
0	14	L	Muhlenberg 0-3	4,000
0	21	W	Lehigh33-0	5,000
0	28	L	at Columbia 0-33	
N	4	L	at Syracuse 6-12	F 0
N	11	W	Johns Hopkins 40-6	5,000
N	18	T	at Pennsylvania 6-6	20,000
19	34			4-4
			Higgins	
		n: M W	.B. Morrison	E 422
0	6 13	W	Lebanon Valley	5,422 6,797
0	20	W	at Lehigh	0,/7/
0	27	L	at Columbia	
N	3	Ĺ	Syracuse 0-16	8,013
N	10	Ĺ	at Pennsylvania 0-3	35,000
N	17	W	Lafayette25-6	5,775
N	24	L	at Bucknell 7-13	10,000
19	35			4-4
Co	ach:	Roh	Higgins	
			Higgins obert Weber	
Ca			Higgins obert Weber Lebanon Valley12-6	5,848
<b>Ca</b> 0	ptai	n: Ro	obert Weber Lebanon Valley12-6 Western Maryland2-0	5,848 7,140
<b>Ca</b> 0 0 0	<b>ptai</b> 5 12 19	n: Ro W W W	bbert Weber Lebanon Valley	7,140 7,113
<b>Ca</b> 0 0 0	<b>ptai</b> 5 12 19 26	w W W W L	obert Weber Lebanon Valley	7,140 7,113 17,310
<b>Ca</b> 0 0 0 0 N	9 <b>tai</b> 5 12 19 26 2	m: Ro W W W L L	obert Weber Lebanon Valley. 12-6 Western Maryland. 2-0 Lehigh. 26-0 at Pittsburgh 0-9 at Syracuse 3-7	7,140 7,113 17,310 12,000
<b>Ca</b> 0 0 0 0 N N	5 12 19 26 2	M: Ro W W W L L	bert Weber       Lebanon Valley.     12-6       Western Maryland.     2-0       Lehigh.     26-0       at Pittsburgh     0-9       at Syracuse     3-7       Villanova.     27-13	7,140 7,113 17,310 12,000 8,150
Ca 0 0 0 0 N N	ptai 5 12 19 26 2 9	m: Ro W W L L W	bert Weber       Lebanon Valley.     12-6       Western Maryland.     2-0       Lehigh.     26-0       at Pittsburgh     0-9       at Syracuse     3-7       Villanova     27-13       at Pennsylvania     6-33	7,140 7,113 17,310 12,000 8,150 40,000
Ca 0 0 0 0 N N	5 12 19 26 2	M: Ro W W W L L	bert Weber       Lebanon Valley.     12-6       Western Maryland.     2-0       Lehigh.     26-0       at Pittsburgh     0-9       at Syracuse     3-7       Villanova.     27-13	7,140 7,113 17,310 12,000 8,150
(Ca 0 0 0 0 N N N	ptai 5 12 19 26 2 9	m: Ro W W L L W	bert Weber       Lebanon Valley.     12-6       Western Maryland.     2-0       Lehigh.     26-0       at Pittsburgh     0-9       at Syracuse     3-7       Villanova     27-13       at Pennsylvania     6-33	7,140 7,113 17,310 12,000 8,150 40,000
Ca 0 0 0 0 N N N	5 12 19 26 2 9 16 23 <b>36</b>	W W W L L W L	Depart Weber   Lebanon Valley.   12-6   Western Maryland.   2-0   Lehigh.   26-0   at Pittsburgh   0-9   at Syracuse.   3-7   Villanova.   27-13   at Pennsylvania   6-33   at Bucknell   0-2   Higgins	7,140 7,113 17,310 12,000 8,150 40,000 8,500
Ca 0 0 0 0 N N N Ca Ca	5 12 19 26 2 9 16 23 <b>36</b> ach: ptai	M: Ro W W L L W L L	Depart Weber   Lebanon Valley.   12-6	7,140 7,113 17,310 12,000 8,150 40,000 8,500
Ca 0 0 0 0 0 N N N Ca Ca	ptai 5 12 19 26 2 9 16 23 <b>36</b> ach: ptai	m: Ro W W L L W L L Bob	Depart Weber   Lebanon Valley.   12-6	7,140 7,113 17,310 12,000 8,150 40,000 8,500 <b>3-5</b>
Ca 0 0 0 0 0 N N N Ca Ca 0 0	9 16 23 36 ach:	n: Ro W W L L W L L Bob n: Cr W L	bert Weber Lebanon Valley. 12-6 Western Maryland. 2-0 Lehigh. 26-0 at Pittsburgh 0-9 at Syracuse. 3-7 Villanova. 27-13 at Pennsylvania 6-33 at Bucknell. 0-2  Higgins nuck Cherundolo Muhlenberg. 45-0 Villanova. 0-13	7,140 7,113 17,310 12,000 8,150 40,000 8,500
Ca 0 0 0 0 0 N N N Ca 0 0 0	9 16 23 36 ach: 9 17	m: Ro W W L L W L L Bob m: Ch W L L	Depart Weber   Lebanon Valley.   12-6	7,140 7,113 17,310 12,000 8,150 40,000 8,500 <b>3-5</b> 7,535 9,593
Ca 0 0 0 0 N N N N Ca Ca 0 0 0 0 0 0 0 0 0 0 0 0 0 0 0 0 0 0 0	9 16 23 26 2 9 16 23 26 2 9 16 23 10 17 24	n: Ro W W W L L W L L Bob n: Cf W L L	Depart Weber   Lebanon Valley.   12-6	7,140 7,113 17,310 12,000 8,150 40,000 8,500 <b>3-5</b> 7,535 9,593 6,000
Ca 0 0 0 0 N N N 19 Co Ca 0 0 0 0	9 16 23 10 17 24 31	m: Ro W W L L W L L Bob m: Cf W L L	Depart Weber   Lebanon Valley.   12-6	7,140 7,113 17,310 12,000 8,150 40,000 8,500 <b>3-5</b> 7,535 9,593 6,000 7,137
Ca 0 0 0 0 N N N 19 Co Ca 0 0 0 0 N	9 16 23 26 2 9 16 23 26 2 9 16 23 10 17 24	n: Ro W W W L L W L L Bob n: Cf W L L	Depart Weber   Lebanon Valley.   12-6	7,140 7,113 17,310 12,000 8,150 40,000 8,500 <b>3-5</b> 7,535 9,593 6,000
Ca 0 0 0 0 0 0 0 0 0 0 0 0 0 0 0 0 0 0 0	9 16 23 10 17 24 31 7	n: Ro W W L L W L L EBob n: Cr W L L L	Depart Weber   Lebanon Valley.   12-6	7,140 7,113 17,310 12,000 8,150 40,000 8,500 <b>3-5</b> 7,535 9,593 6,000 7,137 15,692
Ca 0 0 0 0 0 0 0 0 0 0 0 0 0 0 0 0 0 0 0	9 16 23 36 ach: 7 14	m: Ro W W L L W L L EBob m: Ch W L L L W L L	Debert Weber   Lebanon Valley.   12-6	7,140 7,113 17,310 12,000 8,150 40,000 8,500 <b>3-5</b> 7,535 9,593 6,000 7,137 15,692 40,000
Ca 0 0 0 0 0 N N N N N N N N N N N N N N	9 16 23 36 ach: 9 17 24 31 7 4 21 37 ach:	n: Ro W W W L L W L L Bob n: Ch W L L W L L W W L L W W L L W W L L W W L L W W L L W W H M H M H H H H H H H H H H H H H H	Debert Weber   Lebanon Valley.   12-6	7,140 7,113 17,310 12,000 8,150 40,000 8,500 3-5 7,535 9,593 6,000 7,137 15,692 40,000 9,227
Co C	9 16 23 36 ach: 9 17 24 31 7 4 21 37 ach:	n: Ro W W W L L W L L Bob n: Ch W L L W L L W W L L W W L L W W L L W W L L W W L L W W H M H H H H H H H H H H H H H H H H	Debert Weber   Lebanon Valley.   12-6	7,140 7,113 17,310 12,000 8,150 40,000 8,500 3-5 7,535 9,593 6,000 7,137 15,692 40,000 9,227
Ca 0 0 0 0 0 N N N N N N N N N N N N N N	7 ach: ptai	n: Ro W W W L L W L L Bob n: Cf W L L W L L W	Debert Weber   Lebanon Valley.   12-6	7,140 7,113 17,310 12,000 8,500 8,500 3-5 7,535 9,593 6,000 7,137 15,692 40,000 9,227 5-3
Ca 0 0 0 0 0 N N N N N N N N N N N N N N	7 14 21 25 12 13 10 17 24 31 7 14 21 25	n: Ro W W W L L W L L Bob n: Cf W L L W L L W	Depart Weber   Lebanon Valley   12-6   Western Maryland   2-0   Lehigh   2-6   O-9   at Syracuse   3-7   Villanova   27-13   at Pennsylvania   6-33   at Bucknell   0-2   O-2   O-2   O-13   O-13   at Lehigh   6-7   at Cornell   7-13   Syracuse   18-0   at Pittsburgh   12-19   Bucknell   12-19   Bucknell   14-0   O-15   O-	7,140 7,113 17,310 12,000 8,150 40,000 8,500 <b>3-5</b> 7,535 9,593 6,000 9,227 <b>5-3</b>
Ca 0 0 0 0 0 0 0 0 0 0 0 0 0 0 0 0 0 0 0	7 14 21 37 ach: ptai	n: Ro W W W L L W L L W L L W L L W W W W W	Debert Weber   Lebanon Valley.   12-6	7,140 7,113 17,310 12,000 8,150 40,000 8,500 7,535 9,593 6,000 7,137 15,692 40,000 9,227 5-3
Ca 0 0 0 0 0 N N N N N N N N N N N N N N	9 16 23 36 ach: 9 17 14 21 37 ach: 9 16 30	n: Ro W W W L L W L L W L L W L L W W W W W	Debert Weber   Lebanon Valley.   12-6	7,140 7,113 17,310 12,000 8,500 8,500 7,535 9,593 6,000 7,137 15,692 40,000 9,227 5-3
Ca 0 0 0 0 0 0 0 0 0 0 0 0 0 0 0 0 0 0 0	7 14 21 37 ach: ptai	n: Ro W W W L L W L L W L L W L L W W W W W	Debert Weber   Lebanon Valley.   12-6	7,140 7,113 17,310 12,000 8,150 40,000 8,500 7,535 9,593 6,000 7,137 15,692 40,000 9,227 5-3

19	38			3-4-1
			Higgins ean Hanlev	
0	1	W	Maryland	9,846
0	8	Ľ	Bucknell 0-14	12,071
0	15	W	at Lehigh59-6	12,071
0	22	L	•	7 000
0	29	W	at Cornell	7,000
			Syracuse	10,659
N	5	L	Lafayette0-7	8,274
N	12	T	at Pennsylvania 7-7	50,000
N	19	L	at Pittsburgh [5] 0-26	16,881
-	39			5-1-2
			Higgins pike Alter	
0	7	W	Bucknell 13-3	11,143
0	14	W	Lehigh49-7	9,419
0	21	L	at Cornell [12] 0-47	5,099
0	28	T	at Syracuse 6-6	
N	4	W	Maryland 12-0	7,690
N	11	W	at Pennsylvania 10-0	40,000
N	18	T	at Army 14-14	7,412
N	25	W	Pittsburgh10-0	20,000
19	40			6-1-1
_	_	Bob	Higgins	J.1
	•		on Gajecki	
0	5	W	Bucknell 9-0	12,091
0	12	W	West Virginia 17-13	10,574
0	19	W	at Lehigh	
0	26	W	at Temple 18-0	13,078
N	2	W	[18] South Carolina 12-0	9,346
N	9	T	[16] at Syracuse 13-13	- ,
N	16	w	[20] NYU 25-0	9,449
N	23	L	[20] at Pittsburgh 7-20	
η	23	L	[20] at Fittsburgii /-20	30,083
19	41			7-2
			Higgins enny Krouse	
0	4	L	at Colgate 0-7 (Buffalo, Civic Stadium)	23,467
0	11	W	Bucknell	16,000
0	18	L		25,000
	25		at Temple 0-14	23,000
0	31	W	Lehigh	10,690
•	٥.		(New York, Polo Grounds)	.0,0,0
N	8	W	Syracuse [18] 34-19	16,000
N	15	W	West Virginia 7-0	.,,,,,,,
N	22	W	at Pittsburgh 31-7	30,696
N	29	W	at South Carolina 19-12	,0,0
19	142			6-1-1
Co	ach:		Higgins	
	•		ou Palazzi	10
0	3	W	Bucknell 14-7	10,303
0	10	W	at Lehigh19-3	
0	17	T	at Cornell 0-0	5,000
0	24	W	Colgate 13-10	11,510
0	31	L	at West Virginia 0-24	12,000
N	7	W	Syracuse 18-13	8,856
N	14	W	at Pennsylvania [17] 13-7	50,000
N	21	W	Pittsburgh14-6	11,710
			ing: AP 19th	,
19	143			5-3-1
_		Roh	Higgins	
			hn Jaffurs	
S	25	W	Bucknell 14-0	6,639
0	23	L	at North Carolina 0-19	9,983
0	9	T		
			Colgate	6,933
0	16	L	at Navy [3] 6-14	F 000
0	23	W	at Maryland 45-0	5,000
0	30	W	West Virginia 32-7	4,494
N	6	L	at Cornell 0-13	6,617

19	44			6-3
Co	ach:	Bob	Higgins	
Ca	ptai	<b>n:</b> Jo	hn Chuckran	
S	30	W	Muhlenberg 58-13	2,799
0	7	L	at Navy 14-55	
0	14	W	Bucknell 20-6	4,753
0	21	W	at Colgate 6-0	3,000
0	28	L	West Virginia 27-28	5,534
N	4	W	at Syracuse 41-0	
N	11	W	at Temple 7-6	12,000
N	18	W	Maryland 34-19	
N	25	L	at Pittsburgh 0-14	8,840
19	45			5-3
			Higgins	
		n: No		F 0.40
S	29	W	Muhlenberg 47-7	5,048
0	6	W	Colgate 27-7	9,619
0	13	L	at Navy [2] 0-28	16,148
0	20	W	at Bucknell	5,319
N	3	W	Syracuse	8,505
N	10	W	Temple	13,135
N	17	L	[12] at Michigan State 0-33	
N	24	L	at Pittsburgh 0-7	11,354
19	46			6-2
_	l-	Dob	Higgins	
			Higgins	
(a	iptai 5	W	Red Moore, Bucky Walters  Bucknell48-6	12 40
				12,40
0	12	W	at Syracuse	12,000
0	19	L	Michigan State 16-19	17,149
0	26	W	at Colgate 6-2	13,500
N	2	W	Fordham 68-0	10,305
N	9	W	Temple 26-0	13,536
N	16	W	at Navy 12-7	22,000
N	23	L	at Pittsburgh 7-14	42,124
19	47			9-0-1
Co	ach:	Bob	Higgins	
Ca	ptai	ns: J	ohn Nolan, John Potsklan	
S	20	W	Washington State 27-6	15,000
			(Hershey, HersheyPark Stadium	1)
0	4	W	Bucknell 54-0	12,294
0	11	W	[12] at Fordham 75-0	
0	18	W	[9] Syracuse 40-0	16,632
0	25	W	[9] West Virginia 21-14	20,313
N	1	W	[7] Colgate	14,014
N	8	W	[7] at Temple 7-0	20,000
N	15	W	[8] Navy	25,000
M	22	W	(Baltimore, Memorial Stadium)	
N	22	W	[5] at Pittsburgh 29-0	47,822
J	1	T	[4] SMU [3]	43,000
Fii	nal F	Rank	ing: AP 4th	
19	148			7-1-
_		Bob	Higgins	
			e Colone	
0	2	W	Bucknell	14,423
0	8	W	[10] at Syracuse 34-14	14,000
0	16	W	[9] West Virginia 37-7	17,814
0	23	T	[8] Michigan State [19] 14-14	24,579
		W		
0 N	30	W	[12] at Colgate	10,000
N	6		[14] at Pennsylvania [7] 13-0	71,180
rV.	13	W	[5] Temple 47-0	16,555
N	20	L	[6] at Pittsburgh 0-7	49,444

N 27 W [18] at Washington State . . 7-0 18,000 (Tacoma, Tacoma Stadium)

Final Ranking: AP 18th

19	49			5-4
Co	ach:	Joe I	Bedenk	
Ca	ptai	ns: B	ob Hicks, Neg Norton	
S	24	L	Villanova 6-27	22,080
0	1	L	at Army 7-42	27,000
0	8	W	Boston College 32-14	18,041
0	15	W	Nebraska	23,956
0	22	L	at Michigan State [15] 0-24	44,746
0	29	W	Syracuse	18,758
N	5	W	at West Virginia 34-14	21,000
N	12	W	at Temple 28-7	18,000
N	19	L	at Pittsburgh 0-19	43,308
19	5-3-1			
Co	ach:	Rip I	Engle	
Ca	ptai	<b>n:</b> 0\	wen Dougherty	
S	30	W	Georgetown 34-14	16,617
0	7	L	at Army [4] 7-41	26,252
0	14	L	at Syracuse	17,500
0	21	L	at Nebraska 0-19	38,000
0	28	T	Temple 7-7	20,782
N	4	W	at Boston College 20-13	8,000
N	11	W	West Virginia 27-0	16,338
N	18	W	Rutgers	15,299
D	2	W	at Pittsburgh 21-20	12,250
			(Forbes Field)	
19	51			5-4
			Engle	
			rt Betts, Len Shephard	
S	29	W	Boston	15,536
0	6	L	Villanova	
_			(Allentown, Allentown High School	
0	13	W	at Nebraska	39,000
0	20	L	Michigan State [3]21-32	30,321
0	27	W	West Virginia	17,206
N N	3 10	L W	at Purdue	21,000
N	17	W	Syracuse	16,612 15,000
N	24	L	at Pittsburgh	22,771
IV	24	L	at i itisbuigii	22,771
_	52			7-2-1
			Engle	
			oe Gratson, Stewart Scheetz	15.000
S	20	W	Temple	15,889
S	27 4	T W	Purdue	20,506
0	11	W	William & Mary	22,848 18,500
0	18	W	[19] Nebraska	28,551
0	25	L	[17] at Michigan State [1] 7-34	51,162
N	1	W	at Pennsylvania [17] 14-7	67,000
N	8	Ľ	[15] at Syracuse 7-25	16,000
N	15	W	Rutgers 7-6	15,957
N	22	W	at Pittsburgh [16] 17-0	53,766
19	53			6-3
_		Rin I	Engle	
			on Malinak, Tony Rados	
S	26	L L	at Wisconsin 0-20	49,000
0	3	Ĺ	at Pennsylvania 7-13	51,000
0	10	W	at Boston	12,000
0	17	W	Syracuse	20,712
0	24	W	TCU	27,966
0	31	Ľ	West Virginia [5] 19-20	24,670
N	7	W	Fordham 28-21	13,897
N	14	W	at Rutgers 54-26	9,500
N	21	W	at Pittsburgh 17-0	39,642
			-	



1954 7-2	1959 9-2	1963 7-3	1968 11-0
Coach: Rip Engle	Coach: Rip Engle	Coach: Rip Engle	Coach: Joe Paterno
Captains: Don Balthaser, Jim Garrity	Captain: Pat Botula	Captain: Ralph Baker	Captains: John Kulka, Mike Reid, Steve Smear
S 25 W at Illinois [6] 14-12 54,094	S 19 W at Missouri	S 21 W at Oregon	S 21 W [10] Navy
0 2 W [10] at Syracuse 13-0 18,000	S 26 W [18] VMI	S 28 W UCLA 17-14 36,327	S 28 W [4] Kansas State25-9 45,024
0 9 W [12] Virginia	0 3 W Colgate	0 5 W Rice	0 5 W [3] at West Virginia 31-20 34,500
0 16 L [9] West Virginia [14] 14-19 32,384	0 10 W [16] at Army17-11 27,500	0 12 L [9] Army	0 12 W [3] at UCLA 21-6 35,772
0 23 L at TCU [20]	0 17 W [10] Boston21-12	0 19 L at Syracuse	0 26 W [4] at Boston College 29-0 25,272
0 30 W at Pennsylvania	0 24 W [8] Illinois [13] 20-9 15,045	0 26 W West Virginia 20-9 45,159	N 2 W [4] Army 28-24 49,653
N 6 W Holy Cross	(Cleveland, Municipal Stadium)	N 2 W at Maryland 17-15 35,500	N 9 W [4] Miami (Fla.) 22-7 50,132
N 13 W Rutgers 37-14 16,623	0 31 W [7] at West Virginia 28-10	N 9 W at Ohio State [10] 10-7 83,519	N 16 W [3] at Maryland 57-13 30,000
N 20 W at Pittsburgh 13-0 47,266	N 7 L [7] Syracuse [4] 18-20 34,000	N 16 W Holy Cross 28-14 24,644	N 23 W [3] at Pittsburgh 65-9 31,224
Final Rankings: AP 20th, UPI 16th	N 14 W [10] Holy Cross	D 7 L at Pittsburgh [4] 21-22 51,477	D 7 W [3] Syracuse
	N 21 L [7] at Pittsburgh	Final Ranking: UPI 16th	J 1 W [3] Kansas [6] 15-14 77,719
1955 5-4	D 19 W [12] Alabama [10]7-0 36,211 (Liberty Bowl; Philadelphia, Municipal Stadium)	1004	(Orange Bowl) Final Rankings: AP 2nd, UPI 3rd
Coach: Rip Engle	Final Rankings: AP 12th, UPI 14th	1964 6-4	,,,,,,,,,,,,,,,,,,,,,,,,,,,,,,,,,,,,,,,
Captains: Otto Kneidinger, Frank Reich		Coach: Rip Engle	1969 11-0
S 24 W Boston	1960 7-3	Captain: Bill Bowes	
0 1 L [18] at Army [6] 6-35 24,200		S 19 L Navy [10] 8-21 44,800	Coach: Joe Paterno
0 8 W Virginia	Coach: Rip Engle	S 26 L at UCLA	Captains: Tom Jackson, Mike Reid, Steve Smear
(Richmond, City Stadium)	Captain: Hank Oppermann	0 3 L Oregon	S 20 W [3] at Navy
0 15 L Navy [8] 14-34 32,209	S 17 W [19] Boston	0 10 W at Army6-2 32,268	S 27 W [2] Colorado
0 22 L at West Virginia [8] 7-21 34,400	0 1 L [20] Missouri [19] 8-21 33,613	0 17 L Syracuse [7] 14-21 47,998	0 4 W [2] at Kansas State 17-14 37,000
0 29 W at Pennsylvania 20-0 28,000	0 8 W at Army [18]27-16 27,150	0 24 W at West Virginia 37-8 26,000	0 11 W [5] West Virginia [17] 20-0 52,713
N 5 W Syracuse [18] 21-20 30,321	0 15 L [20] at Syracuse [4] 15-21 40,617	0 31 W Maryland 17-9 33,500	0 18 W [5] at Syracuse 15-14 42,291
N 12 W at Rutgers	0 22 L at Illinois8-10 51,459	N 7 W at Ohio State [2] 27-0 84,279	0 25 W [8] Ohio
N 19 L Pittsburgh [15]0-20 29,361	0 29 W West Virginia	N 14 W at Houston	N 1 W [5] Boston College 38-16 46,652
	N 5 W Maryland 28-9 30,126	N 21 W Pittsburgh28-0 50,144	N 15 W [5] Maryland 48-0 46,106
1956 6-2-1	N 12 W at Holy Cross	Final Ranking: UPI 14th	N 22 W [4] at Pittsburgh 27-7 39,517
	N 19 W at Pittsburgh		N 29 W [3] at NC State
Coach: Rip Engle	D 17 W [16] Oregon 41-12 16,697	1965 5-5	J 1 W [2] Missouri [6] 10-3 77,282
Captain: Sam Valentine	(Liberty Bowl; Philadelphia, Municipal Stadium)		(Orange Bowl)
S 29 W at Pennsylvania	Final Ranking: AP 16th	Coach: Rip Engle	Final Rankings: AP 2nd, UPI 2nd
0 8 L at Army [15] 7-14 24,195		Captain: Bob Andronici	
0 13 W Holy Cross	1961 8-3	S 25 L Michigan State0-23 46,121	1970 7-3
0 20 W at Ohio State [5]7-6 82,584		0 2 L UCLA 22-24 46,429	
0 27 W [18] West Virginia 16-6 29,244	Coach: Rip Engle	0 9 W at Boston College 17-0 24,300	Coach: Joe Paterno
N 3 L [12] at Syracuse [17] 9-13 35,475	Captain: Jim Smith	0 16 L at Syracuse	Captains: Jack Ham, Warren Koegel
N 10 W Boston	S 23 W [7] Navy 20-10 38,437	0 23 W West Virginia	S 19 W [7] Navy55-7 48,566
N 17 W NC State	S 29 L [8] at Miami (Fla.) 8-25 45,687	0 30 L at California 17-21 36,418	S 26 L [4] at Colorado [18] 13-41 42,850
N 24 T at Pittsburgh [14] 7-7 51,308	0 6 W at Boston	N 6 W Kent State 21-6 30,323	0 3 L [16] at Wisconsin 16-29 55,204
	0 14 L Army 6-10 45,306	N 13 W Navy 14-6 47,163	0 10 W at Boston College 28-3 25,252
1957 6-3	0 21 W Syracuse	N 20 L at Pittsburgh 27-30 35,576	0 17 L Syracuse
	0 28 W California 33-16 32,497	D 4 W at Maryland 19-7 24,000	0 24 W at Army
Coach: Rip Engle	N 4 L at Maryland 17-21 34,000		0 31 W West Virginia 42-8 49,932
Captain: Joe Sabol	N 11 W at West Virginia 20-6 30,000	1966 5-5	N 7 W at Maryland
S 28 W [19] at Pennsylvania 19-14 21,150	N 18 W Holy Cross		N 14 W Ohio 32-22 43,000
0 5 L Army [12]	N 25 W at Pittsburgh 47-26 37,261	Coach: Joe Paterno	N 21 W [20] Pittsburgh35-15 50,017
0 12 W William & Mary	D 30 W [17] Georgia Tech30-15 50,000	Captains: Mike Irwin, John Runnells	Final Rankings: AP 18th, UPI 19th
0 19 L Vanderbilt20-32 26,781	(Gator Bowl)	S 17 W Maryland	
0 26 W at Syracuse	Final Rankings: AP 17th, UPI 19th	S 24 L at Michigan State [1]8-42 64,860	1971 11-1
N 2 W West Virginia		0 1 L at Army0-11 31,112	
N 9 W at Marquette	1962 9-2	0 8 W Boston College 30-21 30,924	Coach: Joe Paterno
N 16 W at Holy Cross 14-10 18,000		0 15 L at UCLA [4]	Captains: Dave Joyner, Charlie Zapiec
N 23 L at Pittsburgh 13-14 44,710	Coach: Rip Engle	0 22 W at West Virginia 38-6 15,835	S 18 W [14] at Navy
	Captain: Joe Galardi	0 29 W California	S 25 W [12] at lowa
1958 6-3-1	S 22 W [9] Navy	N 5 L Syracuse	0 2 W [9] Air Force
	S 29 W [4] Air Force 20-6 45,200	N 12 L at Georgia Tech [5]0-21 50,172	0 9 W [9] Army
Coach: Rip Engle	0 6 W [4] at Rice	N 19 W at Pittsburgh 48-24 30,467	0 16 W [9] at Syracuse
Captain: Steve Garban	0 13 L [3] at Army 6-9 31,000		0 23 W [7] TCU
S 20 L at Nebraska 7-14 30,000	,		0 30 W [6] at West Virginia 35-7 37,000
•	0 20 W Syracuse 20-19 48,356	1967 8-2-1	1 N 6 W 161 Manufand 62 37 FA 144
S 27 W at Pennsylvania 43-0 19,549	0         20         W         Syracuse         20-19         48,356           0         27         W         at California         23-21         31,500		N 6 W [6] Maryland
S 27 W at Pennsylvania       43-0       19,549         0 4 L at Army [5]       0-26       27,250	0       20       W       Syracuse       20-19       48,356         0       27       W       at California       23-21       31,500         N       3       W       Maryland       23-7       41,834	Coach: Joe Paterno	N 13 W [5] NC State
S         27         W         at Pennsylvania         43-0         19,549           0         4         L         at Army [5]         0-26         27,250           0         11         W         Marquette         40-8         22,000	0 20 W Syracuse     20-19 48,356       0 27 W at California     23-21 31,500       N 3 W Maryland     23-7 41,834       N 10 W West Virginia     34-6 33,212	Coach: Joe Paterno Captains: Bill Lenkaitis, Jim Litterelle	N 13 W [5] NC State
S         27         W         at Pennsylvania         43-0         19,549           O         4         L         at Army [5]         0-26         27,250           O         11         W         Marquette.         40-8         22,000           O         18         W         at Boston         34-0         11,000	0 20 W     Syracuse     20-19 48,356       0 27 W     at California     23-21 31,500       N 3 W     Maryland     23-7 41,834       N 10 W     West Virginia     34-6 33,212       N 17 W     at Holy Cross     48-20 11,825	Coach: Joe Paterno Captains: Bill Lenkaitis, Jim Litterelle S 23 L at Navy	N 13     W [5] NC State     35-3     50,477       N 20     W [6] at Pittsburgh     55-18     39,539       D 4     L [5] at Tennessee [12]     11-31     59,542
S         27         W         at Pennsylvania         43-0         19,549           O         4         L         at Army [5]         0-26         27,250           O         11         W         Marquette.         40-8         22,000           O         18         W         at Boston         34-0         11,000           O         25         L         Syracuse         6-14         27,000	0     20     W     Syracuse     20-19     48,356       0     27     W     at California     23-21     31,500       N     3     W     Maryland     23-7     41,834       N     10     W     West Virginia     34-6     33,212       N     17     W     at Holy Cross     48-20     11,825       N     24     W     [9] at Pittsburgh     16-0     45,149	Coach: Joe Paterno           Captains: Bill Lenkaitis, Jim Litterelle           S 23 L at Navy	N 13     W [5] NC State     35-3     50,477       N 20     W [6] at Pittsburgh     55-18     39,539       D 4     L [5] at Tennessee [12]     11-31     59,542       J 1     W [10] Texas [12]     30-6     72,000
S         27         W         at Pennsylvania         43-0         19,549           0         4         L         at Army [5]         0-26         27,250           0         11         W         Marquette         40-8         22,000           0         18         W         at Boston         34-0         11,000           0         25         L         Syracuse         6-14         27,000           N         1         W         Furman         36-0         28,000	0         20         W         Syracuse         20-19         48,356           0         27         W         at California         23-21         31,500           N         3         W         Maryland         23-7         41,834           N         10         W         West Virginia         34-6         33,212           N         17         W         at Holy Cross         48-20         11,825           N         24         W         [9] at Pittsburgh         16-0         45,149           D         29         L         [9] Florida (Gator Bowl)         .7-17         45,248	Coach: Joe Paterno           Captains: Bill Lenkaitis, Jim Litterelle           S 23 L at Navy	N 13 W [5] NC State
S         27         W         at Pennsylvania         43-0         19,549           O         4         L         at Army [5]         0-26         27,250           O         11         W         Marquette         40-8         22,000           O         18         W         at Boston         34-0         11,000           O         25         L         Syracuse         6-14         27,000           N         1         W         Furman         36-0         28,000           N         8         T         at West Virginia         14-14         26,000	0     20     W     Syracuse     20-19     48,356       0     27     W     at California     23-21     31,500       N     3     W     Maryland     23-7     41,834       N     10     W     West Virginia     34-6     33,212       N     17     W     at Holy Cross     48-20     11,825       N     24     W     [9] at Pittsburgh     16-0     45,149	Coach: Joe Paterno           Captains: Bill Lenkaitis, Jim Litterelle           S 23 L at Navy         22-23 20,101           S 29 W at Miami (Fla.)         17-8 39,516           0 7 L UCLA [3]         15-17 46,007           0 14 W at Boston College         50-28 15,500	N 13     W [5] NC State     35-3     50,477       N 20     W [6] at Pittsburgh     55-18     39,539       D 4     L [5] at Tennessee [12]     11-31     59,542       J 1     W [10] Texas [12]     30-6     72,000
S         27         W         at Pennsylvania         43-0         19,549           O         4         L         at Army [5]         0-26         27,250           O         11         W         Marquette         40-8         22,000           O         18         W         at Boston         34-0         11,000           O         25         L         Syracuse         6-14         27,000           N         1         W         Furman         36-0         28,000           N         8         T         at West Virginia         14-14         26,000           N         15         W         Holy Cross         32-0         20,000	0         20         W         Syracuse         20-19         48,356           0         27         W         at California         23-21         31,500           N         3         W         Maryland         23-7         41,834           N         10         W         West Virginia         34-6         33,212           N         17         W         at Holy Cross         48-20         11,825           N         24         W         [9] at Pittsburgh         16-0         45,149           D         29         L         [9] Florida (Gator Bowl)         .7-17         45,248	Coach: Joe Paterno           Captains: Bill Lenkaitis, Jim Litterelle           S 23 L at Navy	N 13 W [5] NC State
S         27         W         at Pennsylvania         43-0         19,549           O         4         L         at Army [5]         0-26         27,250           O         11         W         Marquette         40-8         22,000           O         18         W         at Boston         34-0         11,000           O         25         L         Syracuse         6-14         27,000           N         1         W         Furman         36-0         28,000           N         8         T         at West Virginia         14-14         26,000	0         20         W         Syracuse         20-19         48,356           0         27         W         at California         23-21         31,500           N         3         W         Maryland         23-7         41,834           N         10         W         West Virginia         34-6         33,212           N         17         W         at Holy Cross         48-20         11,825           N         24         W         [9] at Pittsburgh         16-0         45,149           D         29         L         [9] Florida (Gator Bowl)         .7-17         45,248	Coach: Joe Paterno           Captains: Bill Lenkaitis, Jim Litterelle           S 23 L at Navy	N 13 W [5] NC State
S         27         W         at Pennsylvania         43-0         19,549           O         4         L         at Army [5]         0-26         27,250           O         11         W         Marquette         40-8         22,000           O         18         W         at Boston         34-0         11,000           O         25         L         Syracuse         6-14         27,000           N         1         W         Furman         36-0         28,000           N         8         T         at West Virginia         14-14         26,000           N         15         W         Holy Cross         32-0         20,000	0         20         W         Syracuse         20-19         48,356           0         27         W         at California         23-21         31,500           N         3         W         Maryland         23-7         41,834           N         10         W         West Virginia         34-6         33,212           N         17         W         at Holy Cross         48-20         11,825           N         24         W         [9] at Pittsburgh         16-0         45,149           D         29         L         [9] Florida (Gator Bowl)         .7-17         45,248	Coach: Joe Paterno           Captains: Bill Lenkaitis, Jim Litterelle           S 23 L at Navy         22-23 20,101           S 29 W at Miami (Fla.)         17-8 39,516           0 7 L UCLA [3]         15-17 46,007           0 14 W at Boston College         50-28 15,500           0 21 W West Virginia         21-14 44,460           0 28 W at Syracuse         29-20 41,750           N 4 W at Maryland         38-3 34,700	N 13 W [5] NC State
S         27         W         at Pennsylvania         43-0         19,549           O         4         L         at Army [5]         0-26         27,250           O         11         W         Marquette         40-8         22,000           O         18         W         at Boston         34-0         11,000           O         25         L         Syracuse         6-14         27,000           N         1         W         Furman         36-0         28,000           N         8         T         at West Virginia         14-14         26,000           N         15         W         Holy Cross         32-0         20,000	0         20         W         Syracuse         20-19         48,356           0         27         W         at California         23-21         31,500           N         3         W         Maryland         23-7         41,834           N         10         W         West Virginia         34-6         33,212           N         17         W         at Holy Cross         48-20         11,825           N         24         W         [9] at Pittsburgh         16-0         45,149           D         29         L         [9] Florida (Gator Bowl)         .7-17         45,248	Coach: Joe Paterno           Captains: Bill Lenkaitis, Jim Litterelle           S 23 L at Navy         22-23 20,101           S 29 W at Miami (Fla.)         17-8 39,516           0 7 L UCLA [3]         15-17 46,007           0 14 W at Boston College         50-28 15,500           0 21 W West Virginia         21-14 44,460           0 28 W at Syracus         29-20 41,750           N 4 W at Maryland         38-3 34,700           N 11 W NCState [3]         13-8 46,497	N 13 W [5] NC State
S         27         W         at Pennsylvania         43-0         19,549           O         4         L         at Army [5]         0-26         27,250           O         11         W         Marquette         40-8         22,000           O         18         W         at Boston         34-0         11,000           O         25         L         Syracuse         6-14         27,000           N         1         W         Furman         36-0         28,000           N         8         T         at West Virginia         14-14         26,000           N         15         W         Holy Cross         32-0         20,000	0         20         W         Syracuse         20-19         48,356           0         27         W         at California         23-21         31,500           N         3         W         Maryland         23-7         41,834           N         10         W         West Virginia         34-6         33,212           N         17         W         at Holy Cross         48-20         11,825           N         24         W         [9] at Pittsburgh         16-0         45,149           D         29         L         [9] Florida (Gator Bowl)         .7-17         45,248	Coach: Joe Paterno           Captains: Bill Lenkaitis, Jim Litterelle           S 23 L at Navy         22-23 20,101           S 29 W at Miami (Fla.)         17-8 39,516           O 7 L UCLA [3]         15-17 46,007           O 14 W at Boston College         50-28 15,500           O 21 W West Virginia         21-14 44,460           O 28 W at Syracuse         29-20 41,750           N 4 W at Maryland         38-3 34,700           N 11 W NC State [3]         13-8 46,497           N 18 W Ohio         35-14 29,556	N 13 W [5] NC State
S         27         W         at Pennsylvania         43-0         19,549           O         4         L         at Army [5]         0-26         27,250           O         11         W         Marquette         40-8         22,000           O         18         W         at Boston         34-0         11,000           O         25         L         Syracuse         6-14         27,000           N         1         W         Furman         36-0         28,000           N         8         T         at West Virginia         14-14         26,000           N         15         W         Holy Cross         32-0         20,000	0         20         W         Syracuse         20-19         48,356           0         27         W         at California         23-21         31,500           N         3         W         Maryland         23-7         41,834           N         10         W         West Virginia         34-6         33,212           N         17         W         at Holy Cross         48-20         11,825           N         24         W         [9] at Pittsburgh         16-0         45,149           D         29         L         [9] Florida (Gator Bowl)         .7-17         45,248	Coach: Joe Paterno           Captains: Bill Lenkaitis, Jim Litterelle           S         23         L         at Navy	N 13 W [5] NC State
S         27         W         at Pennsylvania         43-0         19,549           O         4         L         at Army [5]         0-26         27,250           O         11         W         Marquette         40-8         22,000           O         18         W         at Boston         34-0         11,000           O         25         L         Syracuse         6-14         27,000           N         1         W         Furman         36-0         28,000           N         8         T         at West Virginia         14-14         26,000           N         15         W         Holy Cross         32-0         20,000	0         20         W         Syracuse         20-19         48,356           0         27         W         at California         23-21         31,500           N         3         W         Maryland         23-7         41,834           N         10         W         West Virginia         34-6         33,212           N         17         W         at Holy Cross         48-20         11,825           N         24         W         [9] at Pittsburgh         16-0         45,149           D         29         L         [9] Florida (Gator Bowl)         .7-17         45,248	Coach: Joe Paterno           Captains: Bill Lenkaitis, Jim Litterelle           S         23         L         at Navy	N 13 W [5] NC State
S         27         W         at Pennsylvania         43-0         19,549           O         4         L         at Army [5]         0-26         27,250           O         11         W         Marquette         40-8         22,000           O         18         W         at Boston         34-0         11,000           O         25         L         Syracuse         6-14         27,000           N         1         W         Furman         36-0         28,000           N         8         T         at West Virginia         14-14         26,000           N         15         W         Holy Cross         32-0         20,000	0         20         W         Syracuse         20-19         48,356           0         27         W         at California         23-21         31,500           N         3         W         Maryland         23-7         41,834           N         10         W         West Virginia         34-6         33,212           N         17         W         at Holy Cross         48-20         11,825           N         24         W         [9] at Pittsburgh         16-0         45,149           D         29         L         [9] Florida (Gator Bowl)         .7-17         45,248	Coach: Joe Paterno           Captains: Bill Lenkaitis, Jim Litterelle           S         23         L         at Navy	N 13 W [5] NC State
S         27         W         at Pennsylvania         43-0         19,549           O         4         L         at Army [5]         0-26         27,250           O         11         W         Marquette         40-8         22,000           O         18         W         at Boston         34-0         11,000           O         25         L         Syracuse         6-14         27,000           N         1         W         Furman         36-0         28,000           N         8         T         at West Virginia         14-14         26,000           N         15         W         Holy Cross         32-0         20,000	0         20         W         Syracuse         20-19         48,356           0         27         W         at California         23-21         31,500           N         3         W         Maryland         23-7         41,834           N         10         W         West Virginia         34-6         33,212           N         17         W         at Holy Cross         48-20         11,825           N         24         W         [9] at Pittsburgh         16-0         45,149           D         29         L         [9] Florida (Gator Bowl)         .7-17         45,248	Coach: Joe Paterno           Captains: Bill Lenkaitis, Jim Litterelle           S         23         L         at Navy	N 13 W [5] NC State

1972 10-2	1976 7-5	1980 10-2	1983 8-4-1
Coach: Joe Paterno Captains: Gregg Ducatte, Jim Heller, John Hufnagel,	Coach: Joe Paterno Captains: Kurt Allerman, John Andress, Chuck Benjamin,	Coach: Joe Paterno Captains: Bob Jagers, Greg Jones	Coach: Joe Paterno Captains: Ron Heller, Kenny Jackson, Scott Radecic,
Carl Schaukowitch	Brad Benson, Ron Crosby, George Reihner, Bernard Robinson	S 6 W [18] Colgate 54-10 78,926	Mark Robinson
S 16 L [6] at Tennessee [7] 21-28 71,647	S 11 W [10] Stanford	S 20 W [12] at Texas A&M 25-9 66,234	A 29 L [4] Nebraska [1]
S 23 W [11] Navy	S 18 L [7] Ohio State [2]7-12 62,503	S 27 L [11] Nebraska [3]7-21 84,585	(E. Rutherford, N.J., Giants Stadium)
S 30 W [13] lowa	S 25 L [11] lowa	0 4 W [17] at Missouri [9] 29-21 75,298 0 11 W [14] at Maryland 24-10 48,123	S 10 L [20] Cincinnati
0 14 W [15] at Army	0 9 W Army	0 18 W [12] Syracuse 24-7 84,000	S 24 W at Temple
0 21 W [12] Syracuse 17-0 60,465	0 16 W Syracuse	0 25 W [13] at West Virginia 20-15 49,000	(Veterans Stadium)
0 28 W [11] at West Virginia [18] 28-19 37,000	0 23 W at West Virginia	N 1 W [13] Miami (Fla.)	0 1 W at Rutgers
N 4 W [10] Maryland 46-16 58,171	0 30 W at Temple	N 8 W [10] NC State	(E. Rutherford, N.J., Giants Stadium)
N 11 W [10] NC State 37-22 54,274	(Veterans Stadium)	N 15 W [9] at Temple 50-7 49,313	0 8 W Alabama [3]
N 18 W [6] at Boston College 45-26 23,119	N 6 W NC State 41-20 60,426	(Veterans Stadium)	0 15 W at Syracuse 17-6 50,010
N 25 W [6] Pittsburgh49-27 38,600	N 13 W at Miami (Fla.) 21-7 19,627	N 28 L [5] Pittsburgh [4] 9-14 82,459	0 22 W West Virginia [4] 41-23 86,309
D 31 L [5] Oklahoma [2]0-14 80,123	N 26 L [17] at Pittsburgh [1] 7-24 50,360	D 26 W [10] Ohio State [11]31-19 66,738	0 29 L at Boston College [19] 17-27 56,188
(Sugar Bowl)	(Three Rivers Stadium)	(Fiesta Bowl)	(Foxboro, Sullivan Stadium)
Final Rankings: AP 10th, UPI 8th	D 27 L [20] Notre Dame [15] 9-20 67,827	Final Rankings: AP 8th, UPI 8th	N 5 W Brown
	(Gator Bowl)		N 12 W Notre Dame
1973 12-0		1981 10-2	N 19 T at Pittsburgh [17] 24-24 60,283
Contain Date	1977 11-1	Contain Datas	D 26 W [22] Washington 13-10 37,212
Coach: Joe Paterno	Coach: Joe Paterno	Coach: Joe Paterno Captains: Sean Farrell, Chet Parlavecchio, Leo Wisniewski	(Aloha Bowl)
Captains: John Cappelletti, Randy Crowder, Mark Markovich, Ed O'Neil	Captains: John Dunn, Steve Geise, Ron Hostetler, Randy Sidler	S 12 W [9] Cincinnati	Final Ranking: UPI 17th
S 15 W [7] at Stanford 20-6 57,000	S 2 W [13] at Rutgers 45-7 64,790	S 26 W [3] at Nebraska [15] 30-24 76,308	
S 22 W [7] at Navy	(E. Rutherford, N.J., Giants Stadium)	0 3 W [2] Temple	1984 6-5
S 29 W [6] lowa	S 17 W [10] Houston [9]	0 10 W [2] Boston College 38-7 84,473	Coach: Joe Paterno
0 6 W [7] at Air Force 19-9 37,077	S 24 W [5] Maryland	0 17 W [2] at Syracuse	Captains: Bill Emerson, Nick Haden, Carmen Masciantonio,
0 13 W [7] Army 54-3 58,194	0 1 L [4] Kentucky20-24 62,196	0 24 W [1] West Virginia 30-7 85,012	Stan Short, Doug Strang
0 20 W [5] at Syracuse 49-6 27,595	0 8 W [10] Utah State 16-7 62,015	0 31 L [1] at Miami (Fla.) 14-17 32,117	S 8 W [11] Rutgers
0 27 W [5] West Virginia 62-14 59,138	0 15 W [10] at Syracuse 31-24 27,029	N 7 W [6] at NC State 22-15 48,800	S 15 W [12] at lowa [5] 20-17 66,145
N 3 W [6] at Maryland 42-22 44,135	0 22 W [10] West Virginia 49-28 62,108	N 14 L [5] Alabama [6] 16-31 85,133	S 22 W [7] William & Mary 56-18 84,704
N 10 W [6] NC State 35-29 59,424	0 29 W [9] Miami (Fla.) 49-7 61,853	N 21 W [13] Notre Dame 24-21 84,175	S 29 L [4] Texas [2]
N 17 W [6] Ohio	N 5 W [9] at NC State 21-17 44,800	N 28 W [11] at Pittsburgh [1] 48-14 60,260	(E. Rutherford, N.J., Giants Stadium)
N 24 W [6] Pittsburgh [20] 35-13 56,600	N 12 W [9] Temple	J 1 W [7] USC [8] 26-10 71,053	0 6 W [11] Maryland 25-24 85,486
J 1 W [6] LSU [13] (Orange Bowl) 16-9 60,477	N 26 W [9] at Pittsburgh [10] 15-13 56,500	(Fiesta Bowl)	0 13 L [11] at Alabama0-6 60,210
Final Rankings: AP 5th, UPI 5th	D 25 W [8] Arizona State [15] 42-30 57,766	Final Rankings: AP 3rd, UPI 3rd	0 20 W [19] Syracuse
	(Fiesta Bowl) Final Rankings: AP 5th, UPI 4th		0 27 L [19] at West Virginia [18] 14-17 64,879 N 3 W Boston College [9] 37-30 85,690
1974 10-2	That Rankings. At Stil, 0114til	1982 11-1	N 17 L at Notre Dame
Coach: Joe Paterno	1978 11-1	Coach: Joe Paterno	N 24 L Pittsburgh
Captains: Jack Baiorunos, Jim Bradley		Captains: Walker Lee Ashley, Ken Kelley, Stuart	
S 14 W [8] Stanford [20] 24-20 58,200	Coach: Joe Paterno	McMunn, Pete Speros	1985 11-1
S 21 L [8] Navy	Captains: Chuck Fusina, Paul Suhey	S 4 W [8] Temple	
S 28 W [19] at lowa	S 1 W [3] at Temple 10-7 53,103	S 11 W [7] Maryland	Coach: Joe Paterno
0 5 W [15] at Army21-14 41,221 0 12 W [15] Wake Forest55-0 56,500	(Veterans Stadium)	S 18 W [8] Rutgers	Captains: Rogers Alexander, Todd Moules, Michael Zordich S 7 W [19] at Maryland [7] 20-18 50,750
0 12 W [15] Wake Forest 55-0 56,500 0 19 W [11] Syracuse 30-14 59,100	S 9 W [3] Rutgers	0 9 L [3] at Alabama [4] 21-42 76,821	S 14 W [11] Temple
0 26 W [10] at West Virginia 21-12 34,500	S 23 W [3] SMU	(Birmingham, Legion Field)	S 21 W [10] East Carolina17-10 84,266
N 2 W [10] Maryland [15] 24-17 60,125	S 30 W [5] TCU	0 16 W [8] Syracuse 28-7 84,762	S 28 W [9] at Rutgers 17-10 54,560
N 9 L [7] at NC State 7-12 47,700	0 7 W [5] at Kentucky30-0 58,068	0 23 W [9] at West Virginia [13] 24-0 60,958	(E. Rutherford, N.J., Giants Stadium)
N 16 W [11] Ohio	0 21 W [2] Syracuse	0 30 W [8] at Boston College 52-17 33,205	0 12 W [8] Alabama [10] 19-17 85,444
N 28 W [10] at Pittsburgh [18] 31-10 48,895	0 28 W [2] at West Virginia 49-21 34,010	N 6 W [7] NC State54-0 84,837	0 19 W [6] at Syracuse
(Three Rivers Stadium)	N 4 W [2] Maryland [5] 27-3 78,019	N 13 W [5] at Notre Dame [13] 24-14 59,075	0 26 W [3] West Virginia 27-0 85,534
J 1 W [7] Baylor [12] 41-20 67,500	N 11 W [2] NC State 19-10 77,043	N 26 W [2] Pittsburgh [5] 19-10 85,522	N 2 W [3] Boston College 16-12 82,000
(Cotton Bowl)	N 24 W [1] Pittsburgh [15] 17-10 77,465	J 1 W [2] Georgia [1] 27-23 78,124	N 9 W [2] at Cincinnati
Final Rankings: AP 7th, UPI 7th	J 1 L [1] Alabama [2] 7-14 76,824	(Sugar Bowl)	(Riverfront Stadium)
	(Sugar Bowl)	Final Rankings: AP 1st, UPI 1st	N 16 W [1] Notre Dame 36-6 84,000
1975 9-3	Final Rankings: AP 4th, UPI 4th		N 23 W [1] at Pittsburgh 31-0 60,134
Coach: Joe Paterno	1070		J 1 L [1] Oklahoma [3] 10-25 74,148 (Orange Bowl)
Captains: Greg Buttle, John Quinn, Tom Rafferty	1979 8-4		Final Rankings: AP 3rd, UPI 3rd
S 6 W [6] at Temple 26-25 57,112	Coach: Joe Paterno		
	Captains: Lance Mehl, Matt Millen, Irv Pankey		
(Franklin Field)	captains. Lance Men, Matt Millen, IIV I ankey		AND THE RESIDENCE OF THE PROPERTY OF THE PROPE
(Franklin Field) S 13 W [10] Stanford	S 15 W [7] Rutgers		
(Franklin Field)           S         13         W         [10] Stanford	S 15 W [7] Rutgers		A A A A A
Franklin Field	S       15       W       [7] Rutgers       45-10       77,309         S       22       L       [6] Texas A&M       14-27       77,575         S       29       L       [18] at Nebraska [6]       17-42       76,151		
Franklin Field	S     15     W     [7] Rutgers     .45-10     77,309       S     22     L     [6] Texas A&M     .14-27     77,575       S     29     L     [18] at Nebraska [6]     .17-42     76,151       O     6     W     at Maryland     .27-7     52,348		To file
Franklin Field	S     15     W     [7] Rutgers     .45-10     77,309       S     22     L     [6] Texas A&M     .14-27     77,575       S     29     L     [18] at Nebraska [6]     .17-42     76,151       O     6     W     at Maryland     .27-7     52,348       O     13     W     Army     .24-3     77,157		
Franklin Field	S     15     W     [7] Rutgers     .45-10     77,309       S     22     L     [6] Texas A&M     .14-27     77,575       S     29     L     [18] at Nebraska [6]     .17-42     76,151       O     6     W     at Maryland     .27-7     52,348       O     13     W     Army     .24-3     77,157       O     20     W     at Syracuse     .35-7     53,789		
Franklin Field	S 15 W [7] Rutgers 45-10 77,309 S 22 L [6] Texas A&M 14-27 77,575 S 29 L [18] at Nebraska [6] 17-42 76,151 O 6 W at Maryland 27-7 52,348 O 13 W Army 24-3 77,157 O 20 W at Syracuse 35-7 33,789 (E. Rutherford, N.J., Giants Stadium)		
Franklin Field	S 15 W [7] Rutgers 45-10 77,309 S 22 L [6] Texas A&M 14-27 77,575 S 29 L [18] at Nebraska [6] 17-42 76,151 O 6 W at Maryland 27-7 52,348 O 13 W Army 24-3 77,157 O 20 W at Syracuse 35-7 53,789 (E. Rutherford, N.J., Glants Stadium) O 27 W West Virginia 31-6 77,923		
Franklin Field	S 15       W [7] Rutgers       45-10       77,309         S 22       L [6] Texas A&M       14-27       77,575         S 29       L [18] at Nebraska [6]       17-42       76,151         O 6       W at Maryland       27-7       52,348         O 13       W Army       24-3       77,157         O 20       W at Syracuse       35-7       53,789         (E. Rutherford, N.J., Giants Stadium)         O 27       W West Virginia       31-6       77,923         N 3       L [20] Miami (Fla.)       10-26       75,332		
(Franklin Field)           S 13         W [10] Stanford	S 15 W [7] Rutgers 45-10 77,309 S 22 L [6] Texas A&M 14-27 77,575 S 29 L [18] at Nebraska [6] 17-42 76,151 O 6 W at Maryland 27-7 52,348 O 13 W Army 24-3 77,157 O 20 W at Syracuse 35-7 53,789 (E. Rutherford, N.J., Glants Stadium) O 27 W West Virginia 31-6 77,923		



N 17 W Temple [18] ................ 22-7 76,000

Matt Millen captained the 1979 Liberty Bowl team.

Final Rankings: AP 20th, UPI 18th

(Three Rivers Stadium)

D 31 L [8] Alabama [4] . . . . . . . 6-13 75,212

(Sugar Bowl) Final Rankings: AP 10th, UPI 10th

Conductive Name	1986 12-0	1990 9-3	1994 12-0, 8-0 [1st B1G]	1998 9-3, 5-3 [5th B1G]
Section   Sect			1	
1.   1.   1.   1.   1.   1.   1.   1.	•			
Tubbus, California, Californ				
2				,
1			1	
1 10 10 (6) (Greinerin				,
1.				
1	0 18 W [6] Syracuse 42-3 85,512	0 27 W at Alabama9-0 70,123	(Franklin Field)	0 31 W [10] Illinois*27-0 96,508
1			_	
15   10		,		,
2	,	1		
2				
Final Rankings, FF 118, UPI 100   Tental Rankings			,	
Section   Part		Final Rankings: AP 11th, UPI 10th	J 2 W [2] Oregon [12] (Rose Bowl) 38-20 102,247	Final Rankings: AP 17th, ESPN/USA Today 15th
1987   Coach: in Parence   Coaptions: (Incomplication)   Coach: in Parence   Coaptions: (Incomplication)   Coach: in Parence	Final Rankings: AP 1st, UPI 1st		Final Rankings: AP 2nd, UPI 2nd, USA Today/CNN 2nd	
Captable: Parker (Agrans: Redericon, Mart fictioner Captable: Rede	1987 8-4	1991 11-2	1995 9-3 5-3 [3rd R10]	1999 10-3, 5-3 [5th B1G]
Comparison   Com				
5   12				
5   19   W   Differential   1-3-4   85.69   5   20   W   Signature   1-3-4   85.69   5   20   W   Signature   1-3-4   85.69   5   20   W   Signature   1-3-4   85.69   5   W   W   Signature   1-3-4   85.69   6   W   W   Signature   1-3-4				
5   9   10   10   10   10   10   10   10				
1				,
0 10 W [14] Emple 27-13 84,000 10 W [14] Emple 27-13 84,000 10 W [14] Emple 27-15 85,000 17 L [10] els sprace [13] 27-16 85,000 17 L [10] els sprace [13] 27-16 85,000 18 V [14] Emple 27-15 85,000 18 V [15] els Manis [16] e				
0 1 W [14] Rangers		S 21 W [12] BYU	(E. Rutherford, N.J., Giants Stadium)	0 9 W [2] at lowa* 31-7 66,398
0   1		_		
0 31 W [8] West-Winglins 25-1 85,108   N 7 W [16] adaption 23-16 6,500   N 2 W [8] Astrohymorial Studium)   N 6   Edition 24-16 6,500   N 2 W Note Dame [7] 27-10 84,000   N 2 W [8] Astrohymorial Studium)   N 6   W [8] Astrohymorial Studium)   N 8			1	
N			1	
Relatimene, Memorial Stachum  N 14   L   134 Pitthoshigh   -0.0   5,500   N 2   W   8   24 Maryland   -4.7   5,742   1   1   20   (Centrus Bowl)   1   L   20   (Centrus Bowl)   1   Electron   -1.2   -2.0   8,000   (Centrus Bowl)   1   Electron   -2.0			1	,
N 12   W   100 techno     1   1   200 Centro     1   1   1   200 Centro     1   1   1   200 Centro     1   1   200 Centro     1   1   200 Centro     1   1   200 Centro     2   2   200 Centro     2   2   2   2   2   2   2   2   2		,		
1   2    2    2    2    2    2    2		_		-
No.   2	N 21 W Notre Dame [7] 21-20 84,000	(Baltimore, Memorial Stadium)	N 25 W [14] at Michigan State* 24-20 66,189	(Alamo Bowl)
1988   5-6				Final Rankings: AP 11th, ESPN/USA Today 11th
Final Rankings: AP 15th, UPI 3rd.   See No.	(Citrus Bowl)	,		
Coach: Joe Paterno   Capatains: John Greene, Eddic Johnson, Keith Karpinoki, Serve Wissineswik   1982   7-5			rinai kankings: Ar 13tii, Ori 12tii, O3A lottay/CNN 12tii	2000 5-7, 4-4 [t-5th B1G]
Captains: John Greene, Eddie Johnson, Keith Karpinski, Steve Wissnewski   Steve Wissnew	1988 5-6			
		Final Rankings: AP 3rd, UPI 3rd, USA Today/CNN 3rd	1996 11-2, 6-2 [3rd B1G]	
Soliton   Captains: close Paterno   Captains: close Paterno   Captains: close Faterno   Captai				Captains: James Boyd, Rashard Casey, Mike Cerimele,
\$ 1.    1.   1.   1.   1.   1.   1.   1.   1	Captains: John Greene, Eddie Johnson, Keith Karpinski,		Coach: Joe Paterno	Captains: James Boyd, Rashard Casey, Mike Cerimele, Justin Kurpeikis
N   stemple	<b>Captains:</b> John Greene, Eddie Johnson, Keith Karpinski, Steve Wisniewski	1992 7-5	Coach: Joe Paterno Captains: Kim Herring, Brandon Noble, Wally Richardson,	Captains: James Boyd, Rashard Casey, Mike Cerimele, Justin Kurpeikis A 27 L [22] USC [15] 5-29 78,902
Vectoract Standium    0   8   W   Gincinnati   35-9   85,693   5   9   10   Eastern Michigan   52-7   94,574   5   9   10   Eastern Michigan   52-7   94,574   6   5   0   9   Maryland   3-8   75,808   5   2   W   10   Eastern Michigan   52-7   94,574   6   0   0   1   1   1   1   1   1   1   1	Captains: John Greene, Eddie Johnson, Keith Karpinski, Steve Wisniewski S 10 W [18] at Virginia	1992 7-5  Coach: Joe Paterno Captains: John Gerak, Reggie Givens, O.J. McDuffie,	Coach: Joe Paterno Captains: Kim Herring, Brandon Noble, Wally Richardson, Barry Tielsch A 25 W [11] USC [7] 24-7 77,716	Captains: James Boyd, Rashard Casey, Mike Cerimele, Justin Kurpeikis           A 27 L [22] USC [15]
0 8 W Gindmatil 35-9 85,693   5 26 W 19 Maryland 49-13 95,891   6 22 L at Alabama 3-8 75,808   8 26 W 19 Maryland 49-13 95,891   6 22 L at Alabama 3-8 75,808   8 36 Kingham, Legion Field)   0 3 W 8   8 1 at Rutgers 38-24 61,562   0 3 W   8   8 at Rutgers 38-24 61,562   0 3 W   8   8 at Rutgers 38-24 61,562   0 3 W   8   8 at Rutgers 38-24 61,562   0 3 W   8   8 at Rutgers 38-24 61,562   0 10 L   7   Milmin (Fial J. 2)   1   1   1   1   1   1   1   1   1	Captains: John Greene, Eddie Johnson, Keith Karpinski,         Steve Wisniewski       \$ 10 W [18] at Virginia	1992 7-5  Coach: Joe Paterno Captains: John Gerak, Reggie Givens, O.J. McDuffie, Brett Wright	Coach: Joe Paterno Captains: Kim Herring, Brandon Noble, Wally Richardson, Barry Tielsch A 25 W [11] USC [7] 24-7 77,716 (E. Rutherford, N.J., Giants Stadium)	Captains: James Boyd, Rashard Casey, Mike Cerimele, Justin Kurpeikis   A 27
0 12 L 3/4 Babana	Captains: John Greene, Eddie Johnson, Keith Karpinski,         Steve Wisniewski       \$ 10 W [18] at Virginia	1992 7-5  Coach: Joe Paterno Captains: John Gerak, Reggie Givens, O.J. McDuffie, Brett Wright S 5 W [8] at Cincinnati	Coach: Joe Paterno Captains: Kim Herring, Brandon Noble, Wally Richardson, Barry Tielsch A 25 W [11] USC [7]	Captains: James Boyd, Rashard Casey, Mike Cerimele, Justin Kurpeikis           A 27 L [22] USC [15]
0 22 L at Alabama 3-8 75,808 (Birmingham, Legion Field) 0 29 L at West Virginia [7] 30-51 66,811 N 5 W Maryland 71-10 78,000 N 7 L [9] Roston Gellege [20] 32-35 96,135 N 19 L at Notre Dame [1] 3-21 59,075 N 19 L at Notre Dame [1] 3-21 59,075 N 19 L at Notre Dame [1] 3-21 59,075 N 19 L at Notre Dame [1] 3-21 59,075 N 19 L at Notre Dame [1] 3-21 59,075 N 10 L [21] West Notre Dame [1] 3-21 59,075 N 10 L [21] West Notre Dame [1] 3-21 59,075 N 10 L [22] at Notre Dame [3] 3-24 45,554 Gacht: loe Paterno  Gaptains: Brian Chizmar, Andre Collins, Blair Thomas S 9 L [12] Winginia 6-14 85,955 S 16 W Temple 42-3 84,799 S 20 W at Texas 16-12 75,232 C 7 W at Rutgers 77-0 57,688 (E. Rutherford, N.J., Giants Stadium) C 14 W [23] at Syracuse 34-12 49,876 D 28 L [14] Alabama [6] 16-17 85,975 N 14 W [17] Minnesota* 38-20 95,987 D 28 L [14] Alabama [6] 16-17 85,975 N 18 L [17] Notre Dame [1] 3-34 80,124 W 10 [19] West Notre Dame [8] 16-17 9,075 N 10 L [27] Stanford [13] 3-24 45,554 G. Rutherford, N.J., Giants Stadium) N 10 L [27] Stanford [13] 3-24 45,554 G. Rutherford, N.J., Giants Stadium) C 10 L [27] Minnesota* 38-20 95,387 D 20 W 11 [28] Stanford [28]	Captains: John Greene, Eddie Johnson, Keith Karpinski,           Steve Wisniewski         \$ 10 W [18] at Virginia	1992 7-5	Coach: Joe Paterno           Captains: Kim Herring, Brandon Noble, Wally Richardson, Barry Tielsch           A 25 W [11] USC [7]	Captains: James Boyd, Rashard Casey, Mike Cerimele, Justin Kurpeikis           A 27 L [22] USC [15]
0 29 L at West Virginia [7] . 30-51 66.811 N 5 W Maryland17-10 78,000 N 12 L Pittsburgh	Captains: John Greene, Eddie Johnson, Keith Karpinski,         Steve Wisniewski       \$ 10 W [18] at Virginia	1992 7-5  Coach: Joe Paterno Captains: John Gerak, Reggie Givens, O.J. McDuffie, Brett Wright S 5 W [8] at Cincinnati	Coach: Joe Paterno           Captains: Kim Herring, Brandon Noble, Wally Richardson, Barry Tielsch           Barry Tielsch         24-7         77,716           CE. Rutherford, N.J., Giants Stadium         5         7         W         [7] Louisville         24-7         95,670           S         14         W         [6] Northern Illinois         49-0         95,589           S         21         W         [5] Temple         41-0         24,847	Captains: James Boyd, Rashard Casey, Mike Cerimele, Justin Kurpeikis           A 27 L [22] USC [15] 5-29 78,902 (E. Rutherford, N.J., Giants Stadium)           S 2 L Toledo 6-24 94,296           S 9 W Louisiana Tech 6-7-7 94,555           S 16 L at Pittsburgh 0-12 61,221           S 23 L at Ohio State [14]* 6-45 98,144           S 30 W Purdue [22]* 22-20 96,023
N 12 L Pittsburgh	Captains: John Greene, Eddie Johnson, Keith Karpinski,           Steve Wisniewski         42-14         45,000           10         W [18] at Virginia         42-14         45,000           17         W [16] Boston College         23-20         84,000           2         24         L [15] Rutgers         16-21         85,531           0         1         W at Temple         45-9         66,592           (Veterans Stadium)         (Veterans Stadium)           0         8         W Cincinnati         35-9         85,693           0         15         L Syracuse         10-24         85,916	1992   7-5	Coach: Joe Paterno Captains: Kim Herring, Brandon Noble, Wally Richardson, Barry Tielsch A 25 W [11] USC [7]	Captains: James Boyd, Rashard Casey, Mike Cerimele, Justin Kurpeikis           A 27 L [22] USC [15]
N 12 L Pittsburgh 7-14 85,701 N 19 L at Notre Dame [1] 3-21 59.075 N 19 L at Notre Dame [1] 3-21 59.075 N 2 N [14] at BWESt Virginia 40-26 66,663 N 2 W [17] at Indiana* 48-26 37,354 N 19 L at Notre Dame [1] 3-21 59.075 N 2 N [14] at BWILLING Dame [1] 3-21 59.075 N 2 N [14] at BWILLING Dame [1] 3-24 45.54 Cach: Joe Paterno Captains: Brian Chizmar, Andre Collins, Blair Thomas S 9 L [12] Virginia 6-14 85,956 S 16 W Temple 42-3 84,790 S 23 W Boston College 7-3 85,651 S 30 W at Texas 17-0 75,688 (E. Rutherford, N.J., Giants Stadium) O 18 L [14] Alabama [6] 16-17 59,075 N 2 N [17] Intore Dame [1] 3-23 4 86,016 N 2 W [17] Alt Indiana* 48-26 37,354 N 10 W [18] Intore Dame [1] 3-24 45,554 (Blobkuster Bowl) Final Rankings: UPI 24th, USA Today/CNN 24th  1993 10-2. 6-2 [3rd B1G] Coach: Joe Paterno Captains: John Gilmore, Bob Jones S 1 L Miami (fla.) [2] 7-33 109,313 S 2 L Wisconsin* 6-18 107,253 Captains: John Gilmore, Bob Jones S 1 L Miami (fla.) [2] 7-33 109,313 S 2 U Wisconsin* 6-18 107,253 Captains: John Gilmore, Bob Jones S 1 L Miami (fla.) [2] 7-33 109,313 S 2 U Wisconsin* 6-18 107,253 S 2 W Boston College 7-3 85,651 S 30 W at Texas 1-7-0 57,688 (E. Rutherford, N.J., Giants Stadium) S 4 W [17] Intimesota* 38-20 95,878 S 1 W [18] Wisconsin (79) - 74,688 S 4 W [17] Intimesota* 32-29 96,263 S 1 L Miami (fla.) [2] - 7-33 109,313 S 2 U Wisconsin* 6-18 107,253 S 2 W [18] Brut [19] - 85,975 N 1 W [16] West Virginia [13] - 19-9 85,911 N 1 T [13] at Manyland 13-13 61,215 S 2 W [22] at Pittsburgh [19] - 16-13 57,158 (Blatimore, Memorial Stadium) S 2 W [14] Albaman [16] - 16-17 79,075 N 2 W [14] at Morthwestern* 3-2-1 95,092 N 18 B V [19] - 10-3 57,158 (Blatimore, Memorial Stadium) N 10 U [2] at Northwestern* 3-2-7 47,129 N 11 L [21] at Ohio State [2]* - 8-3-1 30,355 N 2 W [18] Northwestern* 3-2-7 47,129 N 18 W [19] Indiana [17] with the stable of the stable o	Captains: John Greene, Eddie Johnson, Keith Karpinski, Steve Wisniewski           5 10 W [18] at Virginia	1992   7-5	Coach: Joe Paterno Captains: Kim Herring, Brandon Noble, Wally Richardson, Barry Tielsch A 25 W [11] USC [7]	Captains: James Boyd, Rashard Casey, Mike Cerimele, Justin Kurpeikis           A 27 L [22] USC [15]         .5-29 78,902           (E. Rutherford, N.J., Giants Stadium)           S 2 L Toledo         .6-24 94,296           S 9 W Louisiana Tech         .67-7 94,555           S 16 L at Pittsburgh         .0-12 61,221           S 23 L at Ohio State [14]*         .6-45 98,144           S 30 W Purdue [22]*         .22-20 96,023           O 7 L at Minnesota*         .16-25 44,439           O 21 W Illinois*         .39-25 96,475           O 28 W vs. Indiana*         .27-24 43,122
N   19   L   at Notre Dame [1]   3-21   59,075	Captains: John Greene, Eddie Johnson, Keith Karpinski, Steve Wisniewski           S 10         W [18] at Virginia	1992   7-5	Coach: Joe Paterno Captains: Kim Herring, Brandon Noble, Wally Richardson, Barry Tielsch A 25 W [11] USC [7]	Captains: James Boyd, Rashard Casey, Mike Cerimele, Justin Kurpeikis           A 27 L [22] USC [15]
1989   8-3-1   1989   8-3-1   23   14   1   (22) at Notre Dame [8]   16-17   59,075   12   17   17   12   12   17   17   13   14   15   14   16   16   16   17   15   16   17   18   18   16   17   18   18   18   18   18   19   19   19	Captains: John Greene, Eddie Johnson, Keith Karpinski, Steve Wisniewski           S 10         W [18] at Virginia	1992   7-5	Coach: Joe Paterno Captains: Kim Herring, Brandon Noble, Wally Richardson, Barry Tielsch A 25 W [11] USC [7] 24-7 77,716 (E. Rutherford, N.J., Giants Stadium) S 7 W [7] Louisville 24-7 95,670 S 14 W [6] Northern Illinois 49-0 95,589 S 21 W [5] Temple 41-0 24,847 (E. Rutherford, N.J., Giants Stadium) S 28 W [3] at Wisconsin* 23-20 79,607 0 5 L [4] at Ohio State [3]* 7-38 94,241 0 12 W [10] Purdue* 31-14 96,653 0 19 L [10] lowa* 20-21 96,230	Captains: James Boyd, Rashard Casey, Mike Cerimele, Justin Kurpeikis           A 27 L [22] USC [15]
Section   Sect	Captains: John Greene, Eddie Johnson, Keith Karpinski, Steve Wisniewski           S 10         W [18] at Virginia         .42-14         45,000           S 17         W [16] Boston College         .23-20         84,000           S 24         L [15] Rutgers         .16-21         85,531           O 1         W at Temple         .45-9         66,592           (Veterans Stadium)         0         8         W Cincinnati         .35-9         85,693           O 15         L Syracuse         .10-24         85,916           O 22         L at Alabama         .3-8         75,808           (Birmingham, Legion Field)         0         29         L at West Virginia [7]         .30-51         66,811           N 5         W Maryland         .17-10         78,000           N 12         L Pittsburgh         .7-14         85,701	1992   7-5	Coach: Joe Paterno Captains: Kim Herring, Brandon Noble, Wally Richardson, Barry Tielsch A 25 W [11] USC [7]	Captains: James Boyd, Rashard Casey, Mike Cerimele, Justin Kurpeikis           A 27 L [22] USC [15]
Coach: Joe Paterno Captains: Brian Chizmar, Andre Collins, Blair Thomas S 9 L [12] Virginia 6-14 85,956 S 16 W Temple 42-3 84,790 S 23 W Boston College 7-3 85,651 S 30 W at Texas 16-12 75,232 O 7 W at Rutgers 17-0 57,688 C (E. Rutherford, N.J., Glants Stadium) O 14 W [23] at Syracuse 34-12 49,876 O 28 L [14] Alabama [6] 16-17 85,975 N 11 T [13] at Maryland 13-13 61,215 O 2 W [14] But Virginia [13] 19-9 85,911 N 11 T [13] at Maryland 13-13 61,215 O 2 W [18] Brut [19] 23-34 86,016 N 18 L [17] Notre Dame [1] 23-34 86,016 N 18 L [17] Notre Dame [1] 23-34 86,016 N 18 L [17] Notre Dame [1] 23-34 86,016 N 20 W [14] at Northwestern* 38-31 91,000 N 19 L [17] Mininesota* 38-31 91,000 N 19 L [18] Notre Dame [1] 23-34 86,016 N 20 W [14] at Northwestern* 38-31 91,000 N 19 L [17] Mininesota* 38-31 91,000 N 19 L [17] Notre Dame [1] 23-34 86,016 N 20 W [14] at Northwestern* 38-31 91,000 N 10 L [17] Mininesota* 38-31 91,000 N 10 L [18]	Captains: John Greene, Eddie Johnson, Keith Karpinski, Steve Wisniewski           S 10         W [18] at Virginia         .42-14         45,000           S 17         W [16] Boston College         .23-20         84,000           S 24         L [15] Rutgers         .16-21         85,531           O 1         W at Temple         .45-9         66,592           (Veterans Stadium)         0         8         W Cincinnati         .35-9         85,693           O 15         L Syracuse         .10-24         85,916           O 22         L at Alabama         .3-8         75,808           (Birmingham, Legion Field)         0         29         L at West Virginia [7]         .30-51         66,811           N 5         W Maryland         .17-10         78,000           N 12         L Pittsburgh         .7-14         85,701	1992   7-5	Coach: Joe Paterno Captains: Kim Herring, Brandon Noble, Wally Richardson, Barry Tielsch A 25 W [11] USC [7] 24-7 77,716	Captains: James Boyd, Rashard Casey, Mike Cerimele, Justin Kurpeikis           A 27 L [22] USC [15]
Captains: Brian Chizmar, Andre Collins, Blair Thomas   S. 9   L. [12] Virginia   6-14   85,956   S. 23   W. Boston College   7-3   85,651   S. 23   W. Boston College   7-3   85,651   S. 20   W. at Rutgers   16-12   75,232   Coach: Joe Paterno   Captains: Lou Benfatti, Mike Malinoski, Brian O'Neal, Lee Rubin   S. 4   W. [17] Minnesota*   38-20   95,872   S. 18   W. [17] Minnesota*   38-20   95,872   S. 18   W. [18] Lou Benfatti, Mike Malinoski, Brian O'Neal, Lee Rubin   S. 4   W. [17] Minnesota*   38-20   95,992   S. 18   W. [18] Lou Benfatti, Mike Malinoski, Brian O'Neal, Lee Rubin   S. 4   W. [17] Minnesota*   38-20   95,992   S. 18   W. [18] Lou Benfatti, Mike Malinoski, Brian O'Neal, Lee Rubin   S. 4   W. [17] Minnesota*   38-20   95,992   S. 18   W. [18] Lou Benfatti, Mike Malinoski, Brian O'Neal, Lee Rubin   S. 4   W. [18] Wisconsin (Brian O'Neal, Lee Rubin   S. 4   W. [18] Wisconsin (Brian O'Neal, Lee Rubin   S. 4   W. [18] Wisconsin (Brian O'Neal, Lee Rubin   S. 4   W. [18] Wisconsin (Brian O'Neal, Lee Rubin   S. 4   W. [18] Wisconsin (Brian O'Neal, Lee Rubin   S. 4   W. [18] Wisconsin (Brian O'Neal, Lee Rubin   S. 4   W. [18] Wisconsin (Brian O'Neal, Lee Rubin   S. 4   W. [18] Wisconsin (Brian O'Neal, Lee Rubin   S. 4   W. [18] Wisconsin (Brian O'Neal, Lee Rubin   S. 4   W. [18] Wisconsin (Brian O'Neal, Lee Rubin   S. 4   W. [18] Wisconsin (Brian O'Neal, Lee Rubin   S. 4   W. [18] Wisconsin (Brian O'Neal, Lee Rubin   S. 4   W. [18] Wisconsin (Brian O'Neal, Lee Rubin   S. 2   W. [18] Wisconsin (Brian O'Neal, Lee Rubin   S. 2   W. [18] Wisconsin (Brian O'Neal, Lee Rubin   S. 2   W. [18] Wisconsin (Brian O'Neal, Lee Rubin   S. 2   W. [18] Wisconsin (Brian O'Neal, Lee Rubin   S. 2   W. [18] Wisconsin (Brian O'Neal, Lee Rubin   S. 2   W. [18] Wisconsin (Brian O'Neal, Lee Rubin   S. 2   W. [18] Wisconsin (Brian O'Neal, Lee Rubin   S. 2   W. [18] Wisconsin (Brian O'Neal, Lee Rubin   S. 2   W. [18] Wisconsin (Brian O'Neal, Lee Rubin   S. 2   W. [18] Wisconsin (Brian O'Neal, Lee Rubin   S. 2   W. [18] Wisconsi	Captains: John Greene, Eddie Johnson, Keith Karpinski, Steve Wisniewski           S 10 W [18] at Virginia	1992   7-5	Coach: Joe Paterno Captains: Kim Herring, Brandon Noble, Wally Richardson, Barry Tielsch A 25 W [11] USC [7]	Captains: James Boyd, Rashard Casey, Mike Cerimele, Justin Kurpeikis           A 27 L [22] USC [15]
S 9   L   [12] Virginia	Captains: John Greene, Eddie Johnson, Keith Karpinski, Steve Wisniewski         S 10 W [18] at Virginia       42-14 45,000         S 17 W [16] Boston College       23-20 84,000         S 24 L [15] Rutgers       16-21 85,531         O 1 W at Temple       45-9 66,592         (Veterans Stadium)       35-9 85,693         O 15 L Syracuse       10-24 85,916         O 22 L at Alabama       3-8 75,808         (Birmingham, Legion Field)       3-51 66,811         N 5 W Maryland       17-10 78,000         N 12 L Pittsburgh       7-14 85,701         N 19 L at Notre Dame [1]       3-21 59,075	1992   7-5	Coach: Joe Paterno Captains: Kim Herring, Brandon Noble, Wally Richardson, Barry Tielsch A 25 W [11] USC [7] 24-7 77,716	Captains: James Boyd, Rashard Casey, Mike Cerimele, Justin Kurpeikis  A 27 L [22] USC [15] 5-29 78,902 (E. Rutherford, N.J., Giants Stadium)  S 2 L Toledo 6-24 94,296 S 9 W Louisiana Tech 6-7- 94,555 S 16 L at Pittsburgh 0-12 61,221 S 23 L at Ohio State [14]* 6-45 98,144 S 30 W Purdue [22]* 22-20 96,023 O 7 L at Minnesota* 16-25 44,439 O 21 W Illinois* 39-25 96,475 O 28 W vs. Indiana* 27-24 43,122 (Indianapolis, RCA Dome) N 4 L lowa (20T)* 23-26 95,437 N 11 L at Michigan [20]* 11-33 110,803 N 18 W Michigan State* 42-23 96,070
S   16   W   Temple   42-3   84,790   5   23   W   Boston College   7-3   85,651   5   30   W   at Texas   16-12   75,232   Coach: Joe Paterno   Captains: Lou Benfatti, Mike Malinoski, Brian O'Neal, Lee Rubin   Captains: Lou Benfatti, Mike Malinoski, Brian O'Neal, Lee Rubin   Captains: Lou Benfatti, Mike Malinoski, Brian O'Neal, Lee Rubin   Captains: Lou Benfatti, Mike Malinoski, Brian O'Neal, Lee Rubin   Captains: Lou Benfatti, Mike Malinoski, Brian O'Neal, Lee Rubin   Captains: Lou Benfatti, Mike Malinoski, Brian O'Neal, Lee Rubin   Captains: Lou Benfatti, Mike Malinoski, Brian O'Neal, Lee Rubin   Captains: Lou Benfatti, Mike Malinoski, Brian O'Neal, Lee Rubin   Captains: Lou Benfatti, Mike Malinoski, Brian O'Neal, Lee Rubin   Captains: Aaron Collins, Matt Fornadel, Mike McQueary, Phil Ostrowski   Captains: Aaron Collins, Matt Fornadel, Mike McQueary, Phil Ostrowski   Captains: Lou Benfatti, Mike Malinoski, Brian O'Neal, Lee Rubin   Captains: Aaron Collins, Matt Fornadel, Mike McQueary, Phil Ostrowski   Captains: Aaron Collins, Matt Fornadel, Mike McQueary, Phil Ostrowski   Captains: Aaron Collins, Matt Fornadel, Mike McQueary, Phil Ostrowski   Captains: Aaron Collins, Matt Fornadel, Mike McQueary, Phil Ostrowski   Captains: Aaron Collins, Matt Fornadel, Mike McQueary, Phil Ostrowski   Captains: Aaron Collins, Matt Fornadel, Mike McQueary, Phil Ostrowski   Captains: Aaron Collins, Matt Fornadel, Mike McQueary, Phil Ostrowski   Captains: Aaron Collins, Matt Fornadel, Mike McQueary, Phil Ostrowski   Captains: Aaron Collins, Matt Fornadel, Mike McQueary, Phil Ostrowski   Captains: Aaron Collins, Matt Fornadel, Mike McQueary, Phil Ostrowski   Captains: Aaron Collins, Matt Fornadel, Mike McQueary, Phil Ostrowski   Captains: Aaron Collins, Matt Fornadel, Mike McQueary, Phil Ostrowski   Captains: Aaron Collins, Matt Fornadel, Mike McQueary, Phil Ostrowski   Captains: Aaron Collins, Matt Fornadel, Mike McQueary, Phil Ostrowski   Captains: Aaron Collins, Matt Fornadel, Mike McQueary, Phil Ostrowski   Captains: Aaron	Captains: John Greene, Eddie Johnson, Keith Karpinski, Steve Wisniewski           S 10 W [18] at Virginia	1992   7-5	Coach: Joe Paterno Captains: Kim Herring, Brandon Noble, Wally Richardson, Barry Tielsch A 25 W [11] USC [7] 24-7 77,716	Captains: James Boyd, Rashard Casey, Mike Cerimele, Justin Kurpeikis  A 27 L [22] USC [15] 5-29 78,902
Coach: Joe Paterno   Coach:	Captains: John Greene, Eddie Johnson, Keith Karpinski, Steve Wisniewski           S 10 W [18] at Virginia	1992   7-5	Coach: Joe Paterno Captains: Kim Herring, Brandon Noble, Wally Richardson, Barry Tielsch A 25 W [11] USC [7]	Captains: James Boyd, Rashard Casey, Mike Cerimele, Justin Kurpeikis  A 27 L [22] USC [15] 5-29 78,902
Captains: Lou Benfatti, Mike Malinoski, Brian O'Neal, Lee Rubin (E. Rutherford, N.J., Giants Stadium)  1 4 W [23] at Syracuse	Captains: John Greene, Eddie Johnson, Keith Karpinski, Steve Wisniewski           S 10 W [18] at Virginia	1992   7-5	Coach: Joe Paterno Captains: Kim Herring, Brandon Noble, Wally Richardson, Barry Tielsch A 25 W [11] USC [7]	Captains: James Boyd, Rashard Casey, Mike Cerimele, Justin Kurpeikis  A 27 L [22] USC [15]
(E. Rutherford, N.J., Giants Stadium) 0 14 W [23] at Syracuse 34-12 49,876 0 28 L [14] Alabama [6] 16-17 85,975 N 4 W [16] West Virginia [13] 19-9 85,911 N 5 25 W [29] at Maryland 13-13 61,215 (Baltimore, Memorial Stadium) N 18 L [17] Notre Dame [1] 23-34 86,016 N 25 W [22] at Pittsburgh [19] 16-13 57,158 D 29 W [18] BVU [19] 50-39 61,113 (Holiday Bowl)  Final Rankings: AP 15th, UPI 14th  S 4 W [17] Minnesota* 38-20 95,887 S 6 W [17] Minnesota* 38-20 95,887 S 6 W [17] Minnesota* 38-20 95,887 S 7 W [17] Minnesota* 38-20 95,887 S 11 W [15] USC 21-20 95,992 S 13 W [1] Temple 52-10 96,735 N 25 W [18] Louisville 57-21 39,826 N 10 L at Illinois [15]* 28-33 70,904 N 10 L at Illinois [15]* 28-33 70,904 N 10 L at Illinois [15]* 28-34 70,904 N 10 L at Illinois	Captains: John Greene, Eddie Johnson, Keith Karpinski, Steve Wisniewski           S 10 W [18] at Virginia         42-14         45,000           S 17 W [16] Boston College         23-20         84,000           S 24 L [15] Rutgers         16-21         85,531           0 1 W at Temple         45-9         66,592           (Veterans Stadium)         35-9         85,693           0 15 L Syracuse         10-24         85,916           0 22 L at Alabama         3-8         75,808           (Birmingham, Legion Field)         75,808           0 29 L at West Virginia [7]         30-51         66,811           N 5 W Maryland         17-10         78,000           N 12 L Pittsburgh         7-14         85,701           N 19 L at Notre Dame [1]         3-21         59,075           1989         8-3-1           Coach: Joe Paterno           Captains: Brian Chizmar, Andre Collins, Blair Thomas           S 9 L [12] Virginia         6-14         85,956           S 16 W Temple         42-3         84,790	1992   7-5	Coach: Joe Paterno Captains: Kim Herring, Brandon Noble, Wally Richardson, Barry Tielsch A 25 W [11] USC [7]	Captains: James Boyd, Rashard Casey, Mike Cerimele, Justin Kurpeikis  A 27 L [22] USC [15]
0 14 W [23] at Syracuse	Captains: John Greene, Eddie Johnson, Keith Karpinski, Steve Wisniewski           S 10 W [18] at Virginia	1992   7-5	Coach: Joe Paterno Captains: Kim Herring, Brandon Noble, Wally Richardson, Barry Tielsch A 25 W [11] USC [7]	Captains: James Boyd, Rashard Casey, Mike Cerimele, Justin Kurpeikis A 27 L [22] USC [15] 5-29 78,902 (E. Rutherford, N.J., Giants Stadium) S 2 L Toledo 6-24 94,296 S 9 W Louisiana Tech 6-7- 94,555 S 16 L at Pittsburgh 0-12 61,221 S 23 L at Ohio State [14]* 6-45 98,144 S 30 W Purdue [22]* 22-20 96,023 O 7 L at Minnesota* 16-25 44,439 O 21 W Illinois* 39-25 96,475 O 28 W vs. Indiana* 27-24 43,122 (Indianapolis, RCA Dome) N 4 L lowa (20T)* 23-26 95,437 N 11 L at Michigan [20]* 11-33 110,803 N 18 W Michigan State* 42-23 96,070  2001 5-6, 4-4 [t-4th B1G]  Coach: Joe Paterno Captains: John Gilmore, Bob Jones S 1 L Miami (Fla.) [2] 7-33 109,313 S 22 L Wisconsin* 6-18 107,253 S 29 L at lowa* 18-24 69,422 O 6 L Michigan [15]* 0-20 107,879
0 28 L [14] Alabama [6] 16-17 85,975 S 18 W [14] at lowa* 31-0 70,397 S 20 W [1] at Louisville 57-21 39,826 N 10 L at Illinois [15]* 28-33 70,904 N 4 W [16] West Virginia [13] 19-9 85,911 S 25 W [9] Rutgers 31-7 95,092 O 4 W [2] at Illinois* 41-6 51,523 N 17 W Indiana* 28-14 106,527 N 11 T [13] at Maryland 13-13 61,215 O 2 W [9] at Maryland 70-7 42,008 O 1 N [2] at Illinois* 41-6 51,523 N 17 W Indiana* 28-14 106,527 N 18 W [1] at Moritore Dame [1] 23-34 86,016 N 18 W [1] Minnesota* 16-15 96,953 O 1 L at Virginia (1) 14-20 57,005 N 1 W [2] at Northwestern* 30-27 47,129 N 24 W at Michigan State* 42-37 72,658 O 1 N 1 W [2] Allowing Minnesota* 16-15 96,953 O 1 L at Virginia (1) 14-20 57,005 O 1 N 1 W [2] Allowing Minnesota* 16-15 96,953 O 1 L at Virginia (1) 14-20 57,005 O 1 N 1 W [2] Allowing Minnesota* 18-15 O 1 N 1 W [2] Allowing Minne	Captains: John Greene, Eddie Johnson, Keith Karpinski, Steve Wisniewski           S 10 W [18] at Virginia	1992   7-5	Coach: Joe Paterno Captains: Kim Herring, Brandon Noble, Wally Richardson, Barry Tielsch A 25 W [11] USC [7]	Captains: James Boyd, Rashard Casey, Mike Cerimele, Justin Kurpeikis  A 27 L [22] USC [15] 5-29 78,902
N 4 W [16] West Virginia [13] 19-9 85,911 S 25 W [9] Rutgers 31-7 95,092 O 4 W [2] at Illinois* 41-6 51,523 N 17 W Indiana* 28-14 106,527 N 11 T [13] at Maryland 13-13 61,215 (Baltimore, Memorial Stadium)	Captains: John Greene, Eddie Johnson, Keith Karpinski, Steve Wisniewski  \$ 10 W [18] at Virginia	1992   7-5	Coach: Joe Paterno Captains: Kim Herring, Brandon Noble, Wally Richardson, Barry Tielsch A 25 W [11] USC [7]	Captains: James Boyd, Rashard Casey, Mike Cerimele, Justin Kurpeikis  A 27 L [22] USC [15]
N 11 T [13] at Maryland	Captains: John Greene, Eddie Johnson, Keith Karpinski, Steve Wisniewski           S 10 W [18] at Virginia         42-14         45,000           S 17 W [16] Boston College         23-20         84,000           S 24 L [15] Rutgers         16-21         85,531           0 1 W at Temple         45-9         66,592           (Veterans Stadium)         35-9         85,693           0 15 L Syracuse         10-24         85,916           0 22 L at Alabama         3-8         75,808           (Birmingham, Legion Field)         75,808           0 29 L at West Virginia [7]         30-51         66,811           N 5 W Maryland         17-10         78,000           N 12 L Pittsburgh         7-14         85,701           N 19 L at Notre Dame [1]         3-21         59,075           1989         8-3-1           Coach: Joe Paterno           Captains: Brian Chizmar, Andre Collins, Blair Thomas           S 9 L [12] Virginia         6-14         85,956           S 16 W Temple         42-3         84,790           S 23 W Boston College         7-3         85,651           S 30 W at Texas         16-12         75,232           CE Rutherford, N.J., Glants Stadium) <td>  1992   7-5   </td> <td>Coach: Joe Paterno Captains: Kim Herring, Brandon Noble, Wally Richardson, Barry Tielsch A 25 W [11] USC [7]</td> <td>Captains: James Boyd, Rashard Casey, Mike Cerimele, Justin Kurpeikis  A 27 L [22] USC [15]</td>	1992   7-5	Coach: Joe Paterno Captains: Kim Herring, Brandon Noble, Wally Richardson, Barry Tielsch A 25 W [11] USC [7]	Captains: James Boyd, Rashard Casey, Mike Cerimele, Justin Kurpeikis  A 27 L [22] USC [15]
(Baltimore, Memorial Stadium) N 18 L [17] Notre Dame [1] 23-34 86,016 N 25 W [22] at Pittsburgh [19] 16-13 57,158 D 29 W [18] BYU [19] 50-39 61,113 (Holiday Bowl) Final Rankings: AP 15th, UPI 14th  N 27 W [14] at Michigan State [25]* 38-37 53,482 J 1 W [13] Tennessee [6] 31-13 72,456 (Gitrus Bowl)  O 16 L [7] Michigan [18]* 13-21 96,719 O 18 W [1] Minnesota* 16-15 96,953 N 1 W [2] at Northwestern* 30-27 47,129 N 2 W [6] at Purdue [19]* 42-17 52,156 W [7] at Purdue [19]* 42-17 52,156 W [8] at Purdue [19]* 42-17 52,156 W [8] at Purdue [19]* 42-17 52,156 W [8]	Captains: John Greene, Eddie Johnson, Keith Karpinski, Steve Wisniewski  \$ 10 W [18] at Virginia	1992   7-5	Coach: Joe Paterno Captains: Kim Herring, Brandon Noble, Wally Richardson, Barry Tielsch A 25 W [11] USC [7]	Captains: James Boyd, Rashard Casey, Mike Cerimele, Justin Kurpeikis  A 27 L [22] USC [15]
N 25 W [22] at Pittsburgh [19] 16-13 57,158 D 29 W [18] BYU [19] 50-39 61,113 W [16] Illinois* 28-14 90,000 N 15 W [6] at Purdue [19]* 42-17 52,156 (Holiday Bowl) N 20 W [14] at Northwestern* 43-21 30,355 N 22 W [6] Wisconsiderate [3] in the state [25]* 38-37 53,482 N 29 L [4] at Michigan State* 14-49 73,623 J 1 W [13] Tennessee [6] 31-13 72,456 (Gitrus Bowl) (Gitrus Bowl) (Gitrus Bowl)	Captains: John Greene, Eddie Johnson, Keith Karpinski, Steve Wisniewski  \$ 10 W [18] at Virginia	1992   7-5	Coach: Joe Paterno Captains: Kim Herring, Brandon Noble, Wally Richardson, Barry Tielsch A 25 W [11] USC [7]	Captains: James Boyd, Rashard Casey, Mike Cerimele, Justin Kurpeikis   A 27
D 29 W [18] BYU [19]	Captains: John Greene, Eddie Johnson, Keith Karpinski, Steve Wisniewski  S 10 W [18] at Virginia	1992   7-5	Coach: Joe Paterno Captains: Kim Herring, Brandon Noble, Wally Richardson, Barry Tielsch A 25 W [11] USC [7]	Captains: James Boyd, Rashard Casey, Mike Cerimele, Justin Kurpeikis   A 27
(Holiday Bowl) N 20 W [14] at Northwestern*43-21 30,355 N 22 W [6] Wisconsin [24]*35-10 96,934  Final Rankings: AP 15th, UPI 14th N 27 W [14] at Michigan State [25]*38-37 53,482 N 29 L [4] at Michigan State*14-49 73,623  J 1 W [13] Tennessee [6]31-13 72,456 J 1 L [11] Florida [6]6-21 72,940  (Citrus Bowl) (Citrus Bowl)	Captains: John Greene, Eddie Johnson, Keith Karpinski, Steve Wisniewski           S 10 W [18] at Virginia	1992   7-5	Coach: Joe Paterno Captains: Kim Herring, Brandon Noble, Wally Richardson, Barry Tielsch A 25 W [11] USC [7]	Captains: James Boyd, Rashard Casey, Mike Cerimele, Justin Kurpeikis   A 27
Final Rankings: AP 15th, UPI 14th  N 27 W [14] at Michigan State [25]*. 38-37 53,482 N 29 L [4] at Michigan State* 14-49 73,623  J 1 W [13] Tennessee [6]	Captains: John Greene, Eddie Johnson, Keith Karpinski, Steve Wisniewski           S 10 W [18] at Virginia	1992   7-5	Coach: Joe Paterno Captains: Kim Herring, Brandon Noble, Wally Richardson, Barry Tielsch A 25 W [11] USC [7]	Captains: James Boyd, Rashard Casey, Mike Cerimele, Justin Kurpeikis   A 27
J 1 W [13]Tennessee [6]31-13 72,456 J 1 L [11] Florida [6]6-21 72,940 (Citrus Bowl)	Captains: John Greene, Eddie Johnson, Keith Karpinski, Steve Wisniewski           S 10 W [18] at Virginia	1992   7-5	Coach: Joe Paterno Captains: Kim Herring, Brandon Noble, Wally Richardson, Barry Tielsch A 25 W [11] USC [7]	Captains: James Boyd, Rashard Casey, Mike Cerimele, Justin Kurpeikis   A 27
(Citrus Bowl) (Citrus Bowl)	Captains: John Greene, Eddie Johnson, Keith Karpinski, Steve Wisniewski  \$ 10 W [18] at Virginia	1992   7-5	Coach: Joe Paterno Captains: Kim Herring, Brandon Noble, Wally Richardson, Barry Tielsch A 25 W [11] USC [7]	Captains: James Boyd, Rashard Casey, Mike Cerimele, Justin Kurpeikis   A 27
Final Rankings: AP 8th, UPI 7th, USA Today/CNN 7th Final Rankings: AP 16th, ESPN/USA Today 17th	Captains: John Greene, Eddie Johnson, Keith Karpinski, Steve Wisniewski  \$ 10 W [18] at Virginia	1992   7-5	Coach: Joe Paterno Captains: Kim Herring, Brandon Noble, Wally Richardson, Barry Tielsch A 25 W [11] USC [7]	Captains: James Boyd, Rashard Casey, Mike Cerimele, Justin Kurpeikis   A 27
	Captains: John Greene, Eddie Johnson, Keith Karpinski, Steve Wisniewski  \$ 10 W [18] at Virginia	1992   7-5	Coach: Joe Paterno Captains: Kim Herring, Brandon Noble, Wally Richardson, Barry Tielsch  A 25 W [11] USC [7] 24-7 77,716	Captains: James Boyd, Rashard Casey, Mike Cerimele, Justin Kurpeikis   A 27

2002 9-4, 5-3 [4th B1G]	2006 9-4, 5-3 [4th B1G]	2010 7-6, 4-4 [t-4th B1G]	2014 7-6, 4-4 [3rd B1G]
Coach: Joe Paterno Captains: Anthony Adams, Larry Johnson, Shawn Mayer, Matt Schmitt A 31 W [24] UCF	Coach: Joe Paterno           Captains: Levi Brown, Paul Posluszny           5         2         W [19] Akron.         34-16 106,505           5         9         L [19] at Notre Dame [4]         17-41 80,795           5         16         W [25] Youngstown State         37-3 104,954           5         23         L [24] at Ohio State [1]*         6-28 105,266           5         30         W Northwestern*         33-7 108,837           0         7         W at Minchigan [4]*         10-17 110,007           0         21         W Illinois*         26-12 108,112           0         28         W at Purdue*         12-0 58,025           N         4         L at Wisconsin [17]*         3-13 81,777           N         11         W Temple         47-0 105,950           N         18         W Michigan State*         17-13 108,607           J         1         W Tennessee [17]         20-10 65,601           (Outback Bowl)         Final Rankings: AP 24th, ESPN/USA Today 25th	Coach: Joe Paterno Captains: Brett Brackett, Ollie Ogbu S 4 W [19] Youngstown State 44-14 101,213 S 11 L [18] at Alabama [1] 3-24 101,821 S 18 W [22] Kent State 24-0 100,610 S 25 W [23] Temple 22-13 104,840 O 2 L [22] at lowa [17]* 3-24 70,585 O 9 L Illinois* 13-33 107,638 O 23 W at Minnesota* 33-21 48,479 O 30 W Michigan* 41-31 108,539 N 6 W Northwestern* 35-21 104,147 N 13 L at Ohio State [8]* 14-38 105,466 N 20 W vs. Indiana* 41-24 78,790 (Landover, Md., FedEx Field) N 27 L Michigan State [11]* 22-28 102,649 J 1 L Florida (Outback Bowl) 24-37 60,574	Coach: James Franklin Captains: Jesse Della Valle, Miles Dieffenbach, Sam Ficken, Christian Hackenberg, Mike Hull, Ryan Keiser, C.J. Olaniyan A 30 W UCF
2003 3-9, 1-7 [t-9th]	2007 9-4, 4-4 [t-5th B1G]	Coach: Joe Paterno (9 games); Tom Bradley (4 games)	
Coach: Joe Paterno Captains: Sean McHugh, Deryck Toles A 30 W Temple	Coach: Joe Paterno Captains: Dan Connor, Terrell Golden, Anthony Morelli S 1 W [17] FIU	Captains: Drew Astorino, Quinn Barham, Derek Moye Devon Still           S         3         W         Indiana State	Coach: James Franklin   Captains: Christian Hackenberg, Jordan Lucas, Angelo Mangiro, Von Walker, Anthony Zettel   S 5 L at Temple 10-27 69,176 5 12 W Buffalo 27-14 93,065 5 19 W Rutgers* 28-3 103,323 5 26 W San Diego State 37-21 95,107 0 3 W Army 20-14 107,387 0 10 W Indiana* 29-7 97,873 0 17 L at Ohio State [1]* 10-38 108,423 0 24 W Maryland* 31-30 68,948 (Baltimore, M&T Bank Stadium) 0 31 W Illinois* 39-0 94,417 N 7 L at Northwestern* 21-23 34,116
2004 4-7, 2-6 [9th B1G]	i mai kanking. Esi N/OSK louay 25th	Big Ten: Tied for first in Leaders Division	N 21 L Michigan [13]* 16-28 107,418
Coach: Joe Paterno	2008 11-2, 7-1 [t-1st B1G]		N 28 L at Michigan State [6]* 16-55 74,705  J 2 L Georgia
Captains: Zack Mills, Derek Wake	Coach: Joe Paterno	2012 8-4, 6-2 [2nd B1G]	(TaxSlayer Bowl)
S 4 W Akron	Captains: Josh Gaines, Anthony Scirrotto, A.Q. Shipley,	Coach: Bill O'Brien	Big Ten: Fourth in East Division
S 11 L       at Boston College.       .7-21 44,500         S 18 W       UCF       .37-13 101,715         S 25 L       at Wisconsin [20]*       .3-16 82,179         O 2 L       at Minnesota [18]*       .7-16 50,386         O 9 L       Purdue [9]*       .13-20 108,183         O 23 L       lowa [25]*       .4-6 108,062         O 30 L       at Ohio State*       .10-21 104,947         N 6 L       Northwestern*       .7-14 100,353         N 13 W       at Indiana*       .22-18 24,092         N 20 W       Michigan State*       .37-13 101,486	Derrick Williams A 30 W [22] Coastal Carolina 66-10 106,577 S 6 W [19] Oregon State 45-14 108,159 S 13 W [17] at Syracuse 55-13 45,795 S 20 W [16] Temple 45-3 105,106 S 27 W [12] Illinois [22]* 38-24 109,626 O 4 W [6] at Purdue* 20-6 57,215 O 11 W [6] at Wisconsin* 48-7 81,524 O 18 W [3] Michigan* 46-17 110,017 O 25 W [3] at Ohio State [10]* 13-6 105,711 N 8 L [3] at Iowa* 23-24 70,585	Captains:         Jordan Hill, Michael Mauti, Matt McGloin, Michael Yancich, Michael Zordich           S         1         L         Ohio University	2016         11-3, 8-1 [1st B16]           Coach: James Franklin           Captains: Brandon Bell, Brian Gaia, Von Walker           S         3         W         Kent State         .33-13         94,378           S         10         L         at Pittsburgh         .39-42         69,983           S         17         W         Temple         .34-27         100,420           S         24         L         at Michigan [4]*         .10-49         110,319           O         1         W         Minnesota (0T)*         .29-26         95,332           O         8         W         Maryland*         .38-14         100,778
2005 11-1, 7-1 [t-1st B1G]	N 15 W [7] Indiana*	N 10 L at Nebraska [18]* 23-32 85,527	0 22 W Ohio State [2]*24-21 107,280
Coach: Joe Paterno           Captains: Michael Robinson, Paul Posluszny, Alan Zemaitis           S         3         W         USF         23-13         99,235           S         10         W         Cincinnati         42-24         98,727           S         17         W         Central Michigan         40-3         100,276           S         24         W         at Northwestern*         34-29         24,395           O         1         W         Minnesota [18]*         44-14         106,604           O         8         W         [16] Ohio State [6]*         17-10         109,839           O         15         L         [8] at Michigan*         25-27         111,249           O         22         W         [12] at Illinois*         63-10         52,633           O         29         W         [11] Purdue*         33-15         109,865           N         5         W         [5] at Michigan State*         31-22         75,005	N 22 W [7] Michigan State [17]*49-18 109,845 J 1 L [6] USC [5] (Rose Bowl) 24-38 93,293  Final Rankings: AP 8th, ESPN/USA Today 8th  2009 11-2, 6-2 [t-2nd B1G]  Coach: Joe Paterno Captains: Daryll Clark, Sean Lee S 5 W [9] Akron	N 17 W Indiana*	0 29 W [24] at Purdue*
J 3 W [3] Florida State [22] (30T) 26-23 77,773 (Orange Bowl) Final Rankings: AP 3rd, ESPN/USA Today 3rd	0 17 W [14] Minnesota* 20-0 107,981 0 24 W [13] at Michigan*	0 5 L at Indiana*	



# PENN STATE VS. OPPONENTS

	First	Last			
Opponent	Game	Game	W	L	T
Air Force	1962	1973	3	0	0
Akron	1999	2014	5	0	0
Alabama	1959	2011	5	10	0
Allegheny	1903	1906	3	0	0
Altoona Athletic Association	1890	1907	2	0	0
Arizona	1999	1999	1	0	0
Arizona State	1977	1977	1	0	0
Army	1899	2015	14	10	2
Army Ambulance Corps	1917	1917	1	0	0
Auburn	1995	2002	1	1	0
Baylor	1975	1975	1	0	0
Bellefonte Academy	1890	1908	2	1	0
Bloomsburg	1897	1897	1	0	0
Boston College	1949	2014	20	4	0
Boston	1951	1961	8	0	0
Bowling Green	1987	1998	2	0	0
BYU	1989	1992	2	1	0
Brown	1983	1983	1	0	0
Bucknell		1948	28	10	0
Buffalo	1887 1900	2015	20	10	
				1	0
California-Berkeley	1961	1966	3		0
California State (Pa.)	1905	1905	1	0	0
Carlisle Indians	1896	1909	1	4	1
Carnegie Tech	1910	1924	6	0	0
Central Michigan	2005	2005	1	0	0
Cincinnati	1981	2005	8	1	0
Clemson	1988	1988	0	1	0
Coastal Carolina	2008	2008	1	0	0
Colgate	1911	1980	9	4	1
Colorado	1969	1970	1	1	0
Columbia	1933	1934	0	2	0
Cornell	1895	1943	4	7	2
Dartmouth	1917	1920	1	2	0
Dickinson	1888	1931	11	5	1
Dickinson Seminary	1902	1903	2	0	0
Duquesne Athletic Club	1898	1900	0	3	0
East Carolina	1985	1986	2	0	0
Eastern Illinois	2009	2009	1	0	0
Eastern Michigan	1992	2013	3	0	0
FIU	2007	2007	1	0	0
Florida	1962	2010	0	3	0
Florida State	1967	2005	1	1	1
Fordham	1946	1953	3	0	0
Franklin & Marshall	1890	1925	2	1	0
Furman	1958	1958	1	0	0
Geneva	1904	1916	7	0	0
Georgetown	1950	1950	1	0	0
George Washington	1926	1928	3	0	0
Georgia	1982	2015	1	1	0
· · · · · · · · · · · · · · · · · · ·					
Georgia Tech	1921	1991	4	3	0

	First	Last			
Opponent	Game	Game	W	L	T
Grove City	1907	1909	3	0	0
Harrisburg Athletic Club	1910	1910	1	0	0
Harvard	1913	1932	0	3	2
Haverford	1891	1891	1	0	0
Holy Cross	1954	1963	9	0	0
Homestead Athletic Club	1901	1901	0	1	0
Houston	1964	2011	2	1	0
Illinois	1954	2015	18	5	0
Indiana	1993	2016	19	1	0
Indiana State	2011	2011	1	0	0
lowa	1930	2016	14	12	0
Jersey Shore	1904	1904	1	0	0
			1	0	0
Johns Hopkins Kansas	1933 1968	1933	1		0
		1968		0	_
Kansas State	1968	1969	2	0	0
Kent State	1965	2016	5	0	0
Kentucky	1975	1999	3	2	0
Lafayette	1889	1938	10	5	1
Lebanon Valley	1905	1935	20	0	0
Lehigh	1888	1942	16	6	1
Louisiana Tech	2000	2002	2	0	0
Louisville	1996	1997	2	0	0
LSU	1974	2009	2	0	0
Mansfield	1899	1899	1	0	0
Marietta	1924	1926	3	0	0
Marquette	1957	1958	2	0	0
Marshall	1929	1930	2	0	0
Maryland	1917	2016	37	2	1
Massachusetts	2014	2014	1	0	0
Miami (Fla.)	1961	2001	7	6	0
Michigan	1993	2016	7	13	0
Michigan State	1914	2016	15	15	1
Middlebury	1922	1922	1	0	0
Minnesota	1993	2016	9	5	0
Missouri	1959	1980	3	1	0
Muhlenberg	1914	1945	5	1	0
Navy	1894	2012	19	17	2
Nebraska	1920	2013	7	9	0
NYU	1927	1941	2	1	1
Niagara	1929	1930	2	0	0
North Carolina	1943	1943	0	1	0
NC State	1920	1982	17	2	0
Northern Illinois	1996	1996	1	0	0
Northwestern	1993	2015	13	5	0
Notre Dame	1913	2013	9	9	1
Notre parrie Oberlin			1		
	1894	1894		10	0
Ohio State	1912	2016	14	18	0
Ohio	1967	2012	5	1	0
Oklahoma	1972	1985	0	2	0
Oregon	1960	1994	3	1	0
Oregon State	2008	2008	1	0	0
Pennsylvania	1890	1958	18	25	4

	First	Last			
Opponent	Game	Game	W	L	T
Pittsburgh	1893	2016	50	43	4
Pittsburgh Athletic Club	1892	1895	3	1	0
Princeton	1896	1900	0	5	0
Purdue	1951	2016	14	3	1
Rice	1962	1963	2	0	0
Rutgers	1918	2016	25	2	0
St. Bonaventure	1910	1922	4	0	0
San Diego State	2015	2015	1	0	0
Sewanee	1932	1932	1	0	0
South Carolina	1940	1941	2	0	0
SMU	1948	1978	1	0	1
	1998		2	0	0
Southern Mississippi		2001	4		
Stanford Stanford	1973	1992		1	0
Steelton YMCA	1902	1902	1	1	0
Sterling Athletic Club	1910	1910		0	0
Susquehanna	1898	1926	6	0	0
Swarthmore	1889	1891	2	0	0
Syracuse	1922	2013	43	23	5
Temple	1931	2016	40	4	1
Tennessee	1971	2006	3	2	0
Texas	1972	1996	3	2	0
Texas A&M	1979	2007	3	1	0
TCU	1953	1978	3	1	0
Texas Tech	1995	1995	1	0	0
Toledo	2000	2000	0	1	0
Tulane	1979	1979	1	0	0
UCF	2002	2014	3	1	0
UCLA	1963	1968	2	4	0
Ursinus	1914	1919	2	0	0
USC	1923	2016	4	6	0
USF	2005	2005	1	0	0
Utah State	1977	1977	1	0	0
Vanderbilt	1957	1957	0	1	0
Villanova	1902	1951	5	3	1
Virginia	1893	2012	5	3	0
VMI	1959	1959	1	0	0
Wake Forest	1974	1974	1	0	0
Washington	1921	1983	2	0	0
Washington & Jefferson	1894	1917	5	2	2
Washington State	1947	1948	2	0	0
Waynesburg	1931	1932	0	2	0
West Virginia	1904	1992	48	9	2
West Virginia Wesleyan	1915	1917	3	0	0
Western Maryland	1935	1935	1	0	0
Western Reserve	1895	1895	0	0	1
Westminster	1914	1916	3	0	0
William & Mary	1922	1984	4	0	0
Wisconsin	1953	2016	9	9	0
Wissahickon Barracks	1918	1918	0	0	1
Wyoming Seminary	1892	1892	1	0	0
Yale	1899	1906	0	7	0
Youngstown State	2006	2010	2	0	0

# **GAME-BY-GAME VS. OPPONENTS**

## **AIR FORCE**

Penn State 3, Air Force 0 H: 2-0; A: 1-0				
1962	W	20-6	Н	
1971	W	16-14	Н	
1973	W	19-9	А	

## **AKRON**

Penn Stat H: 5-0	Penn State 5, Akron 0 H: 5-0				
1999	W	70-24	Н		
2004	W	48-10	Н		
2006	W	34-16	Н		
2009	W	31-7	Н		
2014	W	21-3	Н		

## **ALABAMA**

Penn State 5, Alabama 10

H: 2-4; A: 2-2; N: 1-4				
1959	W	7-0	N*	
1975	L	6-13	N*	
1978	L	7-14	N*	
1981	L	16-31	Н	
1982	L	21-42	N	
1983	W	34-28	Н	
1984	L	0-6	Α	
1985	W	19-17	Н	
1986	W	23-3	Α	
1987	L	13-24	Н	
1988	L	3-8	N	
1989	L	16-17	Н	
1990	W	9-0	Α	

## **ALLEGHENY**

2011

Penn Stat	Penn State 3, Allegheny 0 H: 3-0				
1903	W	24-5	Н		
1904	W	50-0	Н		
1906	W	26-0	Н		

3-24

11-27

## **ALTOONA ATHLETIC ASSOC.**

Penn State 2, Altoona Athletic Association 0 H: 1-0; A: 1-0				
1890	W	68-0	Н	
1907	W	27-0	A	

## **ARIZONA**

Penn State 1, Arizona 0				
H: 1-0				
1999	W	41-7	Н	

## **ARIZONA STATE**

1977 W 42-30 N*	Penn State 1, Arizona State 0 N: 1-0					
	1977	W	42-30	N*		

## **ARMY**

Penn State 14, Army 10, Ties 2 H: 7-3; A: 7-7-2				
1899	W	6-0	A	
1900	Ţ	0-0	Α	
1939	Ţ	14-14	А	
1949	L	7-42	Α	
1950	L	7-41	Α	
1955	L	6-35	Α	
1956	L	7-14	Α	

1957	L	13-27	Н
1958	L	0-26	Α
1959	W	17-11	Α
1960	W	27-16	Α
1961	L	6-10	Н
1962	L	6-9	Α
1963	L	7-10	Н
1964	W	6-2	Α
1966	L	0-11	Α
1968	W	28-24	Н
1970	W	38-14	Α
1971	W	42-0	Н
1972	W	45-0	Α
1973	W	54-3	Н
1974	W	21-14	Α
1975	W	31-0	Н
1976	W	38-16	Н
1979	W	24-3	Н
2015	W	20-14	H

## **ARMY AMBULANCE CORPS**

Penn State 1, Army Ambulance Corps 0 N: 1-0				
1917	W	10-0	N	

## **AUBURN**

Penn State 1, Auburn 1					
N: 1-1					
1995	W	43-14	N*		
2002	L	9-13	N*		

## **BAYLOR**

Penn Sta	Penn State 1, Baylor 0					
N: 1-0						
1974	W	41-20	N*			

## **BELLEFONTE ACADEMY**

Penn State 2, Bellefonte Academy 1 H: 2-1; A: 1-0					
1890	W	23-0	Α		
1906	W	12-0	Н		
1908	L	5-6	Н		

## BLOOMSBURG

Penn State 1, Bloomsburg 0					
H: 1-0					
1897	W	10-0	Н		

## **BOSTON COLLEGE**

Penn State 20, Boston College 4 H: 9-2; A: 8-1; N: 3-1				
1949	W W	32-14	Н	
1950	W	20-13	А	
1965	W	17-0	Α	
1966	W	30-21	Н	
1967	W	50-28	А	
1968	W	29-0	А	
1969	W	38-16	Н	
1970	W	28-3	Α	
1972	W	45-26	Α	
1981	W	38-7	Н	
1982	W	52-17	Α	
1983	L	17-27	N	
1984	W	37-30	Н	
1985	W	16-12	Н	
1986	W	26-14	N	
1987	W	27-17	N	
1988	W	23-20	Н	

1989	W	7-3	Н
1990	W	40-21	Α
1991	W	28-21	Н
1992	L	32-35	Н
2003	L	14-27	Н
2004	L	7-21	Α
2014	W (OT)	31-30	N*

## **BOSTON**

Penn State 8, Boston 0 H: 5-0; A: 3-0					
1951	W	40-34	Н		
1953	W	35-13	Α		
1955	W	35-0	Н		
1956	W	40-7	Н		
1958	W	34-0	Α		
1959	W	21-12	Н		
1960	W	20-0	Н		
1961	W	32-0	А		

## **BOWLING GREEN**

Penn State 2, Bowling Green 0 H: 2-0					
1987	W	45-19	Н		
1998	W	48-3	Н		

#### RROW

DKUW	Penn State 1, Brown 0 H: 1-0				
1983	W	38-21	Н		
1983	VV	38-21	1		

## **BUCKNELL**

1941

1942

1943

1944

1945

W

W

W

27-13

14-7

14-0

20-6

46-7

Н

Н

Н

Α

Penn State 28, Bucknell 10 H: 19-4; A: 4-4; N: 5-2				
1887	W	24-0	Н	
1887	W	54-0	А	
1889	W	12-0	Н	
1891	L	10-12	Α	
1892	W	18-0	Н	
1893	W	36-18	Α	
1894	W	12-6	N	
1895	W	16-0	N	
1896	L	0-10	N	
1897	W	27-4	N	
1898	W	16-0	N	
1899	L	0-5	N	
1900	W	6-0	N	
1908	W	33-6	Н	
1909	W	33-0	Α	
1910	W	45-3	Н	
1916	W	50-7	Н	
1919	W	9-0	Н	
1926	W	9-0	Н	
1927	L	7-13	Н	
1928	L	0-6	Н	
1929	L	6-27	Н	
1930	L	7-19	Α	
1934	L	7-13	Α	
1935	L	0-2	Α	
1936	W	14-0	Н	
1937	W	20-14	Н	
1938	L	0-14	Н	
1939	W	13-3	Н	
1940	W	9-0	Н	

1946	W	48-6	Н
1947	W	54-0	Н
1948	W	35-0	Н

### **BUFFALO**

Penn State 2, Buffalo 1 H: 2-0; A: 0-1				
1900	L	0-10	Α	
2007	W	45-24	Н	
2015	W	27-14	Н	

## BYU

Penn State 2, BYU 1 H: 1-0; A: 0-1; N: 1-0				
1989	W	50-39	N*	
1991	W	33-7	Н	
1992	L	17-30	Α	

## **CALIFORNIA**

Penn State 3, California 1 H: 2-0; A: 1-1					
1961	W	33-16	Н		
1962	W	23-21	А		
1965	L	17-21	А		
1966	W	33-15	Н		

### CALIFORNIA (Pa.)

CALIFORNIA (Fa.)					
Penn State 1, California (Pa.) 0					
H: 1-0					
1905	W	29-0	Н		

## **CARLISLE INDIANS**

Penn State 1, Carlisle Indians 4, Tied 1				
N: 1-4-1				
1896	L	5-48	N	
1905	L	0-11	N	
1906	W	4-0	N	
1907	L	5-18	N	
1908	L	5-12	N	
1909	T	8-8	N	

## **CARNEGIE TECH**

Penn State 6, Carnegie Tech 0 H: 6-0				
1910	W	61-0	Н	
1912	W	41-0	Н	
1913	W	49-0	Н	
1921	W	28-7	Н	
1922	W	10-0	Н	
1924	W	22-7	Н	

## **CENTRAL MICHIGAN**

Penn State 1, Central Michigan 0					
H: 1-0					
2005	W	40-3	Н		

## CINCINNATI

Penn State 8, Cincinnati 1

H: 6-1; A: 2-0					
1981	W	52-0	Н		
1983	L	3-14	Н		
1985	W	31-10	Α		
1986	W	23-17	Н		
1987	W	41-0	Н		
1988	W	35-9	Н		
1991	W	81-0	Н		
1992	W	24-20	Α		
2005	W	42-24	Н		



## **CLEMSON**

Penn Stat	Penn State 0, Clemson 1				
N: 0-1	N: 0-1				
1987	L	10-35	N*		

## **COASTAL CAROLINA**

Penn State 1, Coastal Carolina 0				
H: 1-0				
2008	W	66-10	Н	

### COLGATE

#### Penn State 9, Colgate 4, Tied 1 H: 6-2-1: A: 3-1: N: 0-1

n. 0-2-1, A. 3-1, N. 0-1				
1911	W	17-9	Н	
1930	L	0-40	Н	
1931	L	7-32	Н	
1932	L	0-31	Α	
1941	L	0-7	N	
1942	W	13-10	Н	
1943	T	0-0	Н	
1944	W	6-0	Α	
1945	W	27-7	Н	
1946	W	6-2	Α	
1947	W	46-0	Н	
1948	W	32-13	Α	
1959	W	58-20	Н	
1980	W	54-10	Н	

## **COLORADO**

Penn State 1, Colorado	1
11. 1 0. 4. 0 1	

H: 1-0; A: 0-1				
1969	W	27-3	Н	
1970	L	13-41	Α	

### **COLUMBIA**

Penn State 0, Columbia 2	
<b>Λ· Ո-</b> 2	

A: 0-2			
1933	L	0-33	Α
1934	L	7-14	А

## CORNELL

## Penn State 4, Cornell 7, Tied 2

A: 4-7-2			
1895	T	0-0	Α
1897	L	0-45	А
1907	W	8-6	Α
1908	L	4-10	Α
1911	W	5-0	Α
1912	W	29-6	Α
1919	W	20-0	Α
1936	L	7-13	Α
1937	L	19-26	Α
1938	L	6-21	Α
1939	L	0-47	Α
1942	T	0-0	Α
1943	L	0-13	Α

## DARTMOUTH

## Penn State 1, Dartmouth 2

H: 1-0; A: 0-2				
1917	L	7-10	Α	
1919	L	13-19	А	
1920	W	14-7	Н	

## DICKINSON

1896

### Penn State 11, Dickinson 5, Tied 1 H: 3-1-1; A: 2-2; N: 6-2

W

1888	L	0-16
1888	T	6-6
1891	W	2-0
1892	W	16-0

1897	L	0-6	N
1898	W	34-0	N
1899	W	15-0	Н
1900	L	0-18	Α
1901	W	12-0	Н
1902	W	23-0	Α
1903	L	0-6	N
1904	W	11-0	N
1905	W	6-0	N
1906	W	6-0	N
1907	W	52-0	N
1931	L	6-10	Н

## **DICKINSON SEMINARY**

Penn State 2, Dickinson Seminary 0 H: 2-0				
1902	W	27-0	Н	
1903	W	60-0	Н	

## **DUQUESNE ATHLETIC CLUB**

### Penn State 0, Duquesne Athletic Club 3 A: 0-3

1898	L	5-18	Α
1899	L	5-64	Α
1900	L	0-29	Α

## **EAST CAROLINA**

Penn State 2, East Carolina 0 H: 2-0			
1985	W	17-10	Н
1986	W	42-17	Н

## **EASTERN ILLINOIS**

Penn State 1, Eastern Illinois 0				
H: 1-0				
2009	W	52-3	Н	

## **EASTERN MICHIGAN**

## Penn State 3, Eastern Michigan 0

H: 3-0			
1992	W	52-7	Н
2011	W	34-6	Н
2013	W	45-7	Н

## FIU

Penn State 1, FIU 0				
H: 1-0				
2007	W	59-0	Н	

## FLORIDA

Penn State 0, Florida 3 N: 0-3				
1962	L	7-17	N*	
1997	L	6-21	N*	
2010	L	24-37	N*	

## **FLORIDA STATE**

Penn	State	1, Florida	State	1, Tied

N: 1-1-1	ite i, i ionaa sta	ic i, iicu i	
1967	T	17-17	N*
1990	L	17-24	N*
2005	W (30T)	26-23	N*

## **FORDHAM**

H A

Penn State 3, Fordham 0 H: 2-0; A: 1-0				
1946	W	68-0	Н	
1947	W	75-0	А	
1953	W	28-21	Н	

## **FRANKLIN & MARSHALL**

Penn State 2, Franklin & Marshall 1 H: 1-0; A: 1-1				
1890	L	0-10	Α	
1891	W	26-6	Α	
1925	W	13-0	Н	

## FURMAN

I OIMINI	IVINIAN					
Penn Sta	Penn State 1, Furman 0					
H: 1-0						
1958	W	36-0	Н			

## **GENEVA**

Penn State 7, Geneva 0				
H: 7-0				
1904	W	44-0	Н	
1905	W	73-0	Н	
1907	W	34-0	Н	
1908	W	51-0	Н	
1909	W	46-0	Н	
1911	W	57-0	Н	
1916	W	79-0	Н	

## **GEORGETOWN**

Penn State 1, Georgetown 0 H: 1-0			
1950	W	34-14	Н

### **GEORGE WASHINGTON**

Penn State 3, George Washington 0				
H: 3-0	H: 3-0			
1926	W	20-12	Н	
1927	W	13-0	Н	
1928	W	50-0	Н	

### **GEORGIA**

Penn State 1, Georgia 1 N: 1-1				
1982	W	27-23	N*	
2015	L	17-24	N*	

## **GEORGIA TECH**

Penn State 4,	Georgia Tech 3
H: 1-0; A: 0-2;	N: 3-1

1921	W	28-7	N
1923	W	7-0	Н
1924	L	13-15	Α
1925	L	7-16	N
1961	W	30-15	N*
1966	L	0-21	Α
1991	W	34-22	N

## **GETTYSBURG**

### Penn State 27, Gettysburg 0, Tied 1 H: 26-0-1; A: 1-0

1891	W	18-0	Α
1894	W	60-0	Н
1895	W	48-0	Н
1896	W	40-0	Н
1897	W	32-0	Н
1898	W	47-0	Н
1899	W	40-0	Н
1900	W	44-0	Н
1902	W	37-0	Н
1905	W	18-0	Н
1906	T	0-0	Н
1911	W	31-0	Н
1912	W	25-0	Н
1913	W	16-0	Н
1914	W	13-0	Н
1915	W	27-12	Н
1916	W	48-2	Н
1917	W	80-0	Н

1919	W	33-0	Н
1920	W	13-0	Н
1921	W	24-0	Н
1922	W	20-0	Н
1923	W	20-0	Н
1924	W	26-0	Н
1927	W	34-13	Н
1928	W	12-0	Н
1934	W	32-6	Н
1037	W	32-6	н

## **GROVE CITY**

Penn State 3, Grove City 0				
<del>1</del> : 3-0				
1907	W	46-0	Н	
1908	W	31-0	Н	
1000	W	21.0	ш	

## HARRISBURG ATHLETIC CLUB

Penn Stat	Penn State 1, Harrisburg Athletic Club 0				
H: 1-0					
1910	W	58-0	Н		

## **HARVARD**

Penn Stat A: 0-3-2	Penn State 0, Harvard 3, Tied 2 A: 0-3-2				
1913	L	0-29	Α		
1914	T	13-13	Α		
1915	L	0-13	А		
1921	T	21-21	Α		

13-46

#### HAVERFORD

1932

HAVEI	IIAVEILI OILD				
Penn Sta	Penn State 1, Haverford 0				
A: 1-0					
1891	W	58-0	Α		

## **HOLY CROSS**

Penn State 9, Holy Cross 0 H: 6-0; A: 3-0			
1954	W	39-7	Н
1956	W	43-0	Н
1957	W	14-10	Α
1958	W	32-0	Н
1959	W	46-0	Н
1960	W	33-8	Α
1961	W	34-14	Н
1962	W	48-20	Α
1963	W	28-14	Н

## HOMESTEAD ATHLETIC CLUB

Penn State 0, Homestead Athletic Club 1			
A: 0-1			
1901	L	0-39	Α

## **HOUSTON**

	Penn State 2, Houston 1 H: 1-0; A: 1-0; N: 0-1				
1964 W 24-7					
1977	W	31-14	Н		
2011	ı	14-30	N*		

8-0

## **ILLINOIS**

Penn State 18, Illinois 5			
: 8-4; N: 1-0			
W	14-12	Α	
W	20-9	N	
L	8-10	Α	
W	35-17	Α	
W	28-14	Н	
W	35-31	Α	
W	41-6	Α	
W	27-0	Н	
W	27-7	Α	
W	39-25	Н	
L	28-33	Α	
W	18-7	Н	
W	63-10	Α	
W	26-12	Н	
L	20-27	Α	
W	38-24	Н	
W	35-17	Α	
L	13-33	Н	
W	10-7	Н	
W	35-7	Α	
W (0T)	24-17	Н	
L	14-16	Α	
W	39-0	Н	
	*** 8-4; N: 1-0  W  W  L  W  W  W  W  W  W  W  W  W  U  W  W  W	14-12   W   14-12   W   20-9   L   8-10   W   35-17   W   35-31   W   41-6   W   27-7   W   39-25   L   28-33   W   18-7   W   26-12   L   20-27   W   38-24   W   35-17   L   13-33   W   10-7   W   35-7   W   00T   24-17   L   14-16   L   14-16	

### INDIANA

### Penn State 19, Indiana 1 H: 9-0; A: 8-1; N: 2-0

1993	W	38-31	Н
1994	W	35-29	Α
1995	W	45-21	Н
1996	W	48-26	Α
1999	W	45-24	Н
2000	W	27-24	N
2001	W	28-14	Н
2002	W	58-25	Α
2003	W	52-7	Н
2004	W	22-18	Α
2007	W	36-31	Α
2008	W	34-7	Н
2009	W	31-20	Н
2010	W	41-24	N
2011	W	16-10	Α
2012	W	45-22	Н
2013	L	24-44	Α
2014	W	13-7	Α
2015	W	29-7	Н
2016	W	45-31	Α

## **INDIANA STATE**

Penn State 1, Indiana 0				
H: 1-0				
2011	W	41-7	Н	

## IOWA

## Penn State 14, Iowa 12

п. 0-7, н.	0-0		
1930	L	0-19	Α
1971	W	44-14	Α
1972	W	14-10	Н
1973	W	27-8	Н
1974	W	27-0	А
1975	W	30-10	Α
1976	L	6-7	Н
1983	L	34-42	Н
1984	W	20-17	Α
1993	W	31-0	Α
1994	W	61-21	Н
1995	W	41-27	Α
1996	L	20-21	Н
1999	W	31-7	А

2000	L (20T)	23-26	Н
2001	L	18-24	Α
2002	L (0T)	35-42	Н
2003	L	14-26	Α
2004	L	4-6	Н
2007	W	27-7	Н
2008	L	23-24	Α
2009	L	10-21	Н
2010	L	3-24	Α
2011	W	13-3	Н
2012	W	38-14	Α
2016	W	41-14	Н

## **JERSEY SHORE**

Penn State 1, Jersey Shore 0 H: 1-0				
	1904	W	30-0	Н

## **JOHNS HOPKINS**

Penn State H: 1-0	e 1, Johns Hop	kins 0	
1933	W	40-6	Н

## KANSAS

Penn State 1, Kansas 0 N: 1-0				
1968	W	15-14	N*	

## **KANSAS STATE**

Penn State 2, Kansas State 0 H: 1-0; A: 1-0				
1968	W	25-9	Н	
1969	W	17-14	Α	

### **KENT STATE**

Penn State 5, Kent State 0 H: 5-0				
W	21-6	Н		
		Н.		
		H		
		Н.		
		Н.		
	W W W W W	W 21-6 W 32-10 W 24-0 W 34-0		

## **KENTUCKY**

Penn State 3, Kentucky 2 H: 1-1; A: 1-1; N: 1-0				
1975	W	10-3	Н	
1976	L	6-22	Α	
1977	L	20-24	Н	
1978	W	30-0	Α	
1998	W	26-14	N*	

## LAFAYETTE

### Penn State 10, Lafayette 5, Tied 1 H: 5-1; A: 4-4-1; N: 1-0

1889	L	0-26	Α
1891	W	14-4	Α
1892	W	18-0	N
1894	W	72-0	Н
1897	L	0-24	Α
1898	W	5-0	Α
1914	W	17-0	Α
1915	W	33-3	Α
1916	W	40-0	Н
1927	W	40-6	Н
1928	L	0-7	Α
1929	W	6-3	Н
1930	T	0-0	Α
1931	L	0-33	Α
1934	W	25-6	Н
1938	L	0-7	Н

## **LEBANON VALLEY**

Penn State 20, Lebanon Valley 0 H: 20-0				
1905	W	23-0	Н	
1906	W	24-0	Н	
1907	W	75-0	Н	
1915	W	13-0	Н	
1920	W	109-7	Н	
1921	W	53-0	Н	
1922	W	32-6	Н	
1923	W	58-0	Н	
1924	W	47-3	Н	
1925	W	14-0	Н	
1926	W	35-0	Н	
1927	W	27-0	Н	
1928	W	25-0	Н	
1929	W	15-0	Н	
1930	W	27-0	Н	
1931	W	19-6	Н	
1932	W	27-0	Н	
1933	W	32-6	Н	
1934	W	13-0	Н	
1935	W	12-6	Н	

## LEHIGH

### Penn State 16, Lehigh 6, Tied 1 H: 8-2; A: 6-4-1; N: 2-0

1888	L	0-30	Н
1889	L	0-106	Α
1891	L	2-24	Α
1901	W	38-0	N
1914	L	7-20	Α
1915	W	7-0	Н
1916	W	10-7	Α
1917	L	0-9	Н
1918	W	7-6	Α
1919	W	20-7	Н
1920	T	7-7	Α
1921	W	28-7	Н
1931	W	31-0	N
1933	W	33-0	Н
1934	W	31-0	Α
1935	W	26-0	Н
1936	L	6-7	Α
1937	W	14-7	Н
1938	W	59-6	Α
1939	W	49-7	Н
1940	W	34-0	Α
1941	W	40-6	Н
1942	W	19-3	Α

## **LOUISIANA TECH**

Penn State 2, Louisiana Tech 0 H: 2-0				
2000	W	67-7	Н	
2002	W	49-17	Н	

## **LOUISVILLE**

Penn Stat H:1-0; A: 1	e 2, Louisville I-0	0	
1996	W	24-7	Н
1997	W	57-21	Α

## LSU

Penn Stat	te 2, LSU 0		
N: 2-0			
1973	W	16-9	N*
2009	W	19-17	N*
	Penn Stat N: 2-0 1973	Penn State 2, LSU 0 N: 2-0 1973 W	Penn State 2, LSU 0 N: 2-0 1973 W 16-9

## MANSFIELD

Penn Stat H: 1-0	te 1, Mansfield	0	
1899	W	38-0	Н
MARIE	TTA		
Penn Stat H: 3-0	te 3, Marietta (	)	
1924	W	28-0	Н
1925	W	13-0	Н
1926	W	48-6	Н

## **MARQUETTE**

Penn State 2, Marquette 0					
H: 1-0; A:	1-0				
1957	W	20-7	Α		
1958	W	40-8	Н		

#### MARSHALL

1111/11131	MINITEL				
Penn State 2, Marshall 0					
H: 2-0					
1929	W	26-7	Н		
1930	W	65-0	Н		

### MARYLAND

1017

## Penn State 37, Maryland 2, Tied 1 H: 22-1; A: 12-1; N: 3-0-1

1917	W	57-0	Н
1937	W	21-14	Н
1938	W	33-0	Н
1939	W	12-0	Н
1943	W	45-0	Α
1944	W	34-19	Н
1960	W	28-9	Н
1961	L	17-21	Α
1962	W	23-7	Н
1963	W	17-15	Α
1964	W	17-9	Н
1965	W	19-7	Α
1966	W	15-7	Н
1967	W	38-3	Α
1968	W	57-13	А
1969	W	48-0	Н
1970	W	34-0	А
1971	W	63-27	Н
1972	W	46-16	Н
1973	W	42-22	А
1974	W	24-17	Н
1975	W	15-13	А
1977	W	27-9	Н
1978	W	27-3	Н
1979	W	27-7	Α
1980	W	24-10	А
1982	W	39-31	Н
1984	W	25-24	Н
1985	W	20-18	Α
1986	W	17-15	Н
1987	W	21-16	N
1988	W	17-10	Н
1989	T	13-13	N
1990	W	24-10	Н
1991	W	47-7	N
1992	W	49-13	Н
1993	W	70-7	А
2014	L	19-20	Н
2015	W	31-30	N
2016	W	38-14	Н

### MASSACHUSETTS

Penn State 1, Massachusetts 0					
H: 1-0					
2014	W	48-7	Н		

## MIAMI (Fla.)

## Penn State 7, Miami 6

H: 3-3; A:	3-3; N: 1-0				
1961	L	8-25	Α		
1967	W	17-8	Α		
1968	W	22-7	Н		
1976	W	21-7	Α		
1977	W	49-7	Н		
1979	L	10-26	Н		
1980	W	27-12	Н		
1981	L	14-17	Α		
1986	W	14-10	N*		
1991	L	20-26	Α		
1992	L	14-17	Н		
1999	W	27-23	Α		
2001	L	7-33	Н		

## MICHIGAN

Penn	State	7	Michigan	13
reiiii	Jiale	١,	michigan	13

H: 4-6; A: 3-7					
1993	L	13-21	Н		
1994	W	31-24	А		
1995	W	27-17	Н		
1996	W	29-17	Α		
1997	L	8-34	Н		
1998	L	0-27	Α		
1999	L	27-31	Н		
2000	L	11-33	Α		
2001	L	0-20	Н		
2002	L (0T)	24-27	Α		
2005	L	25-27	Α		
2006	L	10-17	Н		
2007	L	9-14	Α		
2008	W	46-17	Н		
2009	W	35-10	Α		
2010	W	41-31	Н		
2013	W (40T)	43-40	Н		
2014	L	13-18	Α		
2015	L	16-28	Н		
2016	L	10-49	А		

## **MICHIGAN STATE**

## Penn State 15, Michigan State 15, Tied 1

; A: 5-9		
L	3-6	Н
W	13-6	Н
L	0-33	Α
L	16-19	Н
T	14-14	Н
L	0-24	Α
L	21-32	Н
L	7-34	Α
L	0-23	Н
L	8-42	Α
W	38-37	Α
W	59-31	Н
W	24-20	Α
W	32-29	Н
L	14-49	Α
W	51-28	Н
L	28-35	Α
W	42-23	Н
W	42-37	Α
W	61-7	Н
L	10-41	Α
W	37-13	Н
W	31-22	Α
	L W L L L L L W W W W L L W W W L L W W	L 3-6 W 13-6 L 0-33 L 16-19 T 14-14 L 0-24 L 21-32 L 7-34 L 0-23 L 8-42 W 38-37 W 59-31 W 24-20 W 32-29 L 14-49 W 51-28 L 28-35 W 42-37 W 61-7 L 10-41 W 37-13

2006	W	17-13	Н
2007	L	31-35	Α
2008	W	49-18	Н
2009	W	42-14	Α
2010	L	22-28	Н
2014	L	10-34	Н
2015	L	16-55	Α
2016	W	45-12	Н

## **MIDDLEBURY**

Penn State 1, Middlebury 0						
H: 1-0						
1922	W	33-0	Н			

## **MINNESOTA**

### Penn State 9, Minnesota 5 H: 5-2; A: 4-3

1993	W	38-20	Н
1994	W	56-3	Α
1997	W	16-15	Н
1998	W	27-17	Α
1999	L	23-24	Н
2000	L	16-25	Α
2003	L	14-20	Н
2004	L	7-16	Α
2005	W	44-14	Н
2006	W (0T)	28-27	Α
2009	W	20-0	Н
2010	W	33-21	Α
2013	L	10-24	Α
2016	W (0T)	29-26	Н

## **MISSOURI**

#### Penn State 3, Missouri 1 H: 0-1; A: 2-0; N: 1-0

n: U-1; A:	n: U- 1; A: 2-U; N: 1-U				
1959	W	19-8	Α		
1960	L	8-21	Н		
1969	W	10-3	N*		
1980	W	29-21	Α		

## **MUHLENBERG**

### Penn State 5, Muhlenberg 1 H: 5-1

1914	W	22-0	Н
1920	W	27-7	Н
1933	L	0-3	Н
1936	W	45-0	Н
1944	W	58-13	Н
1945	W	47-7	Н

## NAVY

### Penn State 19, Navy 17, Tied 2 H: 8-3; A: 9-13-2; N: 2-1

0 3, 2	13 2, 1112 1		
1894	T	6-6	Α
1897	L	0-4	Α
1898	L	11-16	А
1899	L	0-6	Α
1900	L	0-44	Α
1901	W	11-6	Α
1902	W	6-0	Α
1903	W	17-0	Α
1904	L	9-20	Α
1905	L	5-11	Α
1906	W	5-0	Α
1907	L	4-6	А
1908	L	0-5	Α
1911	T	0-0	Α
1913	L	0-10	А
1921	W	13-7	N
1922	L	0-14	N
1923	W	21-3	Н

1924	W	6-0	Α
1943	L	6-14	Α
1944	L	14-55	Α
1945	L	0-28	Α
1946	W	12-7	Α
1947	W	20-7	N
1955	L	14-34	Н
1961	W	20-10	Н
1962	W	41-7	Н
1964	L	8-21	Н
1965	W	14-6	Н
1967	L	22-23	Α
1968	W	31-6	Н
1969	W	45-22	Α
1970	W	55-7	Н
1971	W	56-3	Α
1972	W	21-10	Н
1973	W	39-0	Α
1974	L	6-7	Н
2012	W	34-7	Н

## **NEBRASKA**

### Penn State 7, Nebraska 9 H: 5-3; A: 2-5; N: 0-1

1920	W	20-0	Н
1949	W	22-7	Н
1950	L	0-19	Α
1951	W	15-7	Α
1952	W	10-0	Н
1958	L	7-14	Α
1979	L	17-42	Α
1980	L	7-21	Н
1981	W	30-24	Α
1982	W	27-24	Н
1983	L	6-44	N
2002	W	40-7	Н
2003	L	10-18	Α
2011	L	14-17	Н
2012	L	23-32	Α
2013	L (0T)	20-23	Н

## **NEW YORK UNIVERSITY**

## Penn State 2, NYU 1, Tied 1

H: 1-0-1; A: 0-1; N: 1-0				
1927	T	13-13	Н	
1929	L	0-7	Α	
1940	W	25-0	Н	
1941	W	42-0	N	

## **NIAGARA**

Penn State 2, Niagara 0 H: 2-0			
1929	W	16-0	Н
1930	W	31-14	Н

## NORTH CAROLINA

Penn State 0, North Carolina 1 A: 0-1			
1943	- 1	0-19	Α

## **NC STATE**

### Penn State 17, NC State 2 H: 13-1; A: 4-1

1920	W	41-0	Н
1921	W	35-0	Н
1923	W	16-0	Н
1924	W	51-6	Н
1956	W	14-7	Н
1967	W	13-8	Н
1969	W	33-8	Α
1971	W	35-3	Н

1972	W	37-22	Н
1973	W	35-29	Н
1974	L	7-12	А
1975	L	14-15	Н
1976	W	41-20	Н
1977	W	21-17	Α
1978	W	19-10	Н
1979	W	9-7	Α
1980	W	21-13	Н
1981	W	22-15	Α
1982	W	54-0	Н

## **NORTHERN ILLINOIS**

Penn Star Home: 1-	te 1, Northern 0	Illinois 0	
1996	W	49-0	Н

### **NORTHWESTERN**

### Penn State 13, Northwestern 5 H: 7-2; A: 6-3

1993	W	43-21	Α
1994	W	45-17	Н
1995	L	10-21	Α
1996	W	34-9	Н
1997	W	30-27	Α
1998	W	41-10	Н
2001	W	38-35	Α
2002	W	49-0	Н
2003	L	7-17	Α
2004	L	7-14	Н
2005	W	34-29	Α
2006	W	33-7	Н
2009	W	34-13	Α
2010	W	35-21	Н
2011	W	34-24	Α
2012	W	39-28	Н
2014	L	6-29	Н
2015	L	21-23	Α

## **NOTRE DAME**

## Penn State 9, Notre Dame 9, Tied 1

Penn State 9, Notre Dame 9, 11eq 1				
H: 6-2-1;	A: 3-5; N: 0-2			
1913	L	7-14	Н	
1925	T	0-0	Н	
1926	L	0-28	Α	
1928	L	0-9	N	
1976	L	9-20	N*	
1981	W	24-21	Н	
1982	W	24-14	Α	
1983	W	34-30	Н	
1984	L	7-44	Α	
1985	W	36-6	Н	
1986	W	24-19	Α	
1987	W	21-20	Н	
1988	L	3-21	Α	
1989	L	23-34	Н	
1990	W	24-21	Α	
1991	W	35-13	Н	
1992	L	16-17	Α	
2006	L	17-41	Α	

### **OBERLIN**

2007

	Penn State 1, Oberlin 0 A: 0-1				
A; U-1					
1894	W	9-6	Α		

31-10

Н

W

## **OHIO STATE**

	te 14, Ohio State <sup>•</sup> 7-11; N: 1-0	18	
1912	W	37-0	Α
1956	W	7-6	Α
1963	W	10-7	Α
1964	W	27-0	Α
1975	L	9-17	Α
1976	L	7-12	Н
1978	W	19-0	Α
1980	W	31-19	N*
1993	L	6-24	Α
1994	W	63-14	Н
1995	L	25-28	Н
1996	L	7-38	Α
1997	W	31-27	Н
1998	L	9-28	Α
1999	W	23-10	Н
2000	L	6-45	Α
2001	W	29-27	Н
2002	L	7-13	Α
2003	L	20-21	Н
2004	L	10-21	Α
2005	W	17-10	Н
2006	L	6-28	Α
2007	L	17-37	Н
2008	W	13-6	Α
2009	L	7-24	Н
2010*	L	14-38	Α
2011	W	20-14	Α
2012	L	23-35	Н
2013	L	14-63	Α
2014	L (0T)	24-31	Н
2015	L	10-38	А
2016	W	24-21	Н
* - win for	Ohio State vacated.		

## **OHIO**

Penn State 5, Ohio	1
H: 5-1	

1967	W	35-14	Н
1969	W	42-3	Н
1970	W	32-22	Н
1973	W	49-10	Н
1974	W	35-16	Н
2012	L	14-24	Н

## **OKLAHOMA**

Penn State 0,	Oklahoma	2
N · 0 - 2		

N: U-Z				
1972	L	0-14	N*	
1985	L	10-25	N*	

## **OREGON**

Penn Sta	Penn State 3, Oregon 1 H: 0-1; A: 1-0; N: 2-0				
H: 0-1; A:					
1960	W	41-12	N*		
1963	W	17-7	Α		
1964	L	14-22	Н		
1994	W	38-20	N*		

## **OREGON STATE**

Penn State 1, Oregon State 0 H: 1-0				
2008	W	45-14	Н	

## **PENNSYLVANIA**

Penn State 18, Pennsylvania 25, Tied 4 A: 18-25-4			
1890	L	0-20	Α
1892	L	0-20	Α
1893	L	6-18	Α
1895	L	4-35	Α
1896	L	0-27	Α
1897	L	0-24	Α
1898	L	0-40	Α
1899	L	0-47	A
1900	L	5-17	A
1901	L	6-23	A
1902	L	0-17	A
1903	L	0-39	A
1904	L	0-6	A
1907	L	0-28	A
1908	L	0-6	A
1909	Ī	3-3	A
1910	Ĺ	0-10	A
1911	W	22-6	A
1912	W	14-0	A
1913	L	0-17	A
1915	W	13-3	A
1916	L	0-15	A
1919	W	10-0	A
	W	28-7	A
1920 1922	L	6-7	A
1923	W	21-0	A
	T T		A
1924	L	0-0 0-3	A
1926	W		A
1927		20-0	
1928	L	0-14	A
1929	W	19-7	A
1933	T	6-6	A
1934	L	0-3	A
1935	L	6-33	A
1936	L	12-19	A
1937	W	7-0	A
1938	T	7-7	A
1939	W	10-0	Α.
1942	W	13-7	A
1948	W	13-0	A
1952	W	14-7	A
1953	L	7-13	A
1954	W	35-13	A
1955	W	20-0	A
1956	W	34-0	A
1957	W	19-14	A
1958	W	43-0	Α

## **PITTSBURGH**

### Penn State 50, Pittsburgh 43, Tied 4 H: 17-6; A: 28-36-4; N: 5-1

1893	W	32-0	Н
1896	W	10-4	Н
1900	W	12-0	N
1901	W	37-0	N
1902	W	27-0	Н
1903	W	59-0	Α
1904	L	5-22	Α
1905	W	6-0	Α
1906	W	6-0	Α
1907	L	0-6	Α
1908	W	12-6	Α
1909	W	5-0	Α
1910	L	0-11	Α
1911	W	3-0	Α
1912	W	38-0	Α
1913	L	6-7	Α
1914	L	3-13	Α
1915	L	0-20	A

1916	L	0-31	A
1917	L	6-28	Α
1918	L	6-28	Α
1919	W	20-0	A
1920	T	0-0	A
1921	T	0-0	Α
1922	L	0-14	Α
1923	L	3-20	А
1924	L	3-24	A
1925	L	7-23	Α
1926	L	6-24	Α
1927	L	0-30	A
1928	L	0-26	A
1929	L	7-20	Α
1930	L	12-19	Α
1931	L	6-41	Н
	L		Α
1935		0-9	
1936	L	7-34	Α
1937	L	7-28	Α
1938	L	0-26	А
1939	W	10-0	Н
1940	L	7-20	Α
1941	W	31-7	Α
1942	W	14-6	Н
1943	W	14-0	Α
1944	L	0-14	Α
1945	L	0-7	Α
1946	L	7-14	Α
1947	W	29-0	A
1948	L	0-7	Α
1949	L	0-19	Α
1950	W	21-20	N
1951	L	7-13	A
1952	W	17-0	Α
1953	W	17-0	Α
1954	W	13-0	Α
	L		
1955		0-20	Н
1956	T	7-7	Α
1957	L	13-14	Α
1958	W	25-21	Α
1959	L	7-22	A
1960	W	14-3	A
1961	W	47-26	Α
1962	W	16-0	Α
1963	L	21-22	Α
1964	W	28-0	Н
1965	L	27-30	Α
1966	W	48-24	Α
1967	W	42-6	Н
1968	W	65-9	A
1969	W	27-7	Α
1970	W	35-15	Н
1971	W	55-18	А
1972	W	49-27	H
1973	W	35-13	Н
1974	W	31-10	N
1975	W	7-6	N
1976	L	7-24	N
1977	W	15-13	A
1978	W	17-10	Н
1979	L	14-29	Н
1980	L	9-14	Н
1981	W	48-14	Α
1982	W	19-10	Н
1983	T	24-24	Α
1984	L	11-31	Н
	W		A
1985		31-0	
1986	W	34-14	Н
1987	L	0-10	Α
1988	L	7-14	Н
	\//	16 12	Λ
1989	W	16-13	A
1989	W	16-13 22-17 32-20	H

W

1991

32-20

Α

1992	W	57-13	Н
1997	W	34-17	Н
1998	W	20-13	Α
1999	W	20-17	Н
2000	L	0-12	Α
2016	L	39-42	Α

## PITTSBURGH ATHLETIC CLUB

Penn State 3, Pittsburgh Athletic Club 1						
A: 3-1	A: 3-1					
1892	W	16-0	Α			
1893	W	12-0	Α			
1894	W	14-0	Α			
1895	L	10-11	Α			

## **PRINCETON**

Penn State 0, Princeton 5 A: 0-5					
1896	L	0-39	Α		
1897	L	0-34	Α		
1898	L	0-5	Α		
1899	L	0-12	Α		
1900	L	0-26	Α		

## **PURDUE**

Penn State 14, Purdue 3, Tied 1 H: 8-1-1; A: 6-2			
1951	L	0-28	Α
1952	T	20-20	Н
1995	W	26-23	А
1996	W	31-14	Н
1997	W	42-17	А
1998	W	31-13	Н
1999	W	31-25	А
2000	W	22-20	Н
2003	L	14-28	А
2004	L	13-20	Н
2005	W	33-15	Н
2006	W	12-0	Α
2007	W	26-19	Н
2008	W	20-6	А
2011	W	23-18	Н
2012	W	34-9	А
2013	W	45-21	Н
2016	W	62-24	А

## RICE

Penn State 2, Rice 0 H: 1-0; A: 1-0				
1962	W	18-7	Α	
1963	W	28-7	Н	



## **RUTGERS**

Penn State 25, Rutgers 2 H: 14-2; A: 5-0; N: 6-0				
1918	L	3-26	Н	
1950	W	18-14	Н	
1951	W	13-7	Α	
1952	W	7-6	Н	
1953	W	54-26	Α	
1954	W	37-14	Н	
1955	W	34-13	Α	
1977	W	45-7	N	
1978	W	26-10	Н	
1979	W	45-10	Н	
1982	W	49-14	Н	
1983	W	36-25	N	
1984	W	15-12	Н	
1985	W	17-10	N	
1986	W	31-6	Н	
1987	W	35-21	Н	
1988	L	16-21	Н	
1989	W	17-0	N	
1990	W	28-0	Н	
1991	W	37-17	Н	
1992	W	38-24	N	
1993	W	31-7	Н	
1994	W	55-27	Н	
1995	W	59-34	N	
2014	W	13-10	Α	
2015	W	28-3	Н	
2016	W	39-0	Α	

## SAN DIEGO STATE

Penn State	e 1, San Diego	State 0	
H: 1-0			
2015	W	37-21	Н

## **SEWANEE**

Penn Stat	te 1, Sewanee (	)	
H: 1-0			
1932	W	18-6	Н

## **SOUTH CAROLINA**

Penn Star H: 1-0; A:	te 2, South Car 1-0	olina 0	
1940	W	12-0	Н
1941	W	19-12	Α

## SMU

Penn Stat H: 1-0; N:	te 1, SMU 0, Tie 0-0-1	d 1	
1947	T	13-13	N*
1978	W	26-21	Н

## **SOUTHERN MISSISSIPPI**

Penn Stat H: 2-0	te 2, Southern	Mississippi 0	
1998	W	34-6	Н
2001	W	38-20	Н

## **STANFORD**

	te 4, Stanford 1 1-0; N: 0-1		
1973	W	20-6	Α
1974	W	24-20	Н
1975	W	34-14	Н
1976	W	15-12	Н
1992	L	3-24	N*

## ST. BONAVENTURE

Penn Stat H: 4-0	te 4, St. Bonav	enture 0	
1910	W	34-0	Н
1911	W	46-0	Н
1917	W	99-0	Н
1922	W	54-0	Н

## STEELTON YMCA

Penn Stat A: 0-1	e 0, Steelton Y	MCA 1	
1902	L	5-6	Α

## STERLING ATHLETIC CLUB

1910 W 45-0	Н

## **SUSQUEHANNA**

H: 6-0				
1898	W	45-6	Н	
1900	W	17-0	Н	
1901	W	17-0	Н	
1902	W	55-0	Н	
1916	W	27-0	Н	
1926	W	82-0	Н	

## **SWARTHMORE**

Penn Sta H: 1-0; A:	te 2, Swarthmo : 1-0	ore 0	
1889	W	20-6	Н
1891	W	44-0	Α

## **SYRACUSE**

Penn State 43, Syracuse 23, Tied 5

i ciiii sta	cc 13, 3yracasc	. 23, 11ca 3	
H: 23-10-	2; A: 18-13-2; I	V: 2-0-1	
1922	T	0-0	N
1923	L	0-10	Α
1924	L	6-10	Н
1925	L	0-7	Α
1926	L	0-10	Н
1927	W	9-6	Α
1928	T	6-6	Н
1929	W	6-4	Α
1930	T	0-0	Н
1931	L	0-7	Α
1932	L	6-12	Н
1933	L	6-12	Α
1934	L	0-16	Н
1935	L	3-7	Α
1936	W	18-0	Н
1937	L	13-19	Α
1938	W	33-6	Н
1939	T	6-6	Α
1940	T	13-13	Α
1941	W	34-19	Н
1942	W	18-13	Н
1944	W	41-0	Α
1945	W	26-0	Н
1946	W	9-0	Α
1947	W	40-0	Н

1948	W	34-14	Α
1949	W	33-21	Н
1950	L	7-27	Α
1951	W	32-13	Н
1952	L	7-25	Α
1953	W	20-14	Н
1954	W	13-0	Α
1955	W	21-20	Н
1956	L	9-13	Α
1957	W	20-12	Α
1958	L	6-14	Н
1959	L	18-20	Н
1960	L	15-21	Α
1961	W	14-0	Н
1962	W	20-19	Н
1963	L	0-9	Α
1964	L	14-21	Н
1965	L	21-28	Α
1966	L	10-12	Н
1967	W	29-20	Α
1968	W	30-12	Н
1969	W	15-14	Α
1970	L	7-24	Н
1971	W	31-0	Α
1972	W	17-0	Н
1973	W	49-6	A
1974	W	30-14	Н
1975	W	19-7	Α
1976	W	27-3	Н
1977	W	31-24	Α
1978	W	45-15	Н
1979	W	35-7	N
1980	W	24-7	Н
1981	W	41-16	A
1982	W	28-7	Н
1983	W	17-6	Α
1984	W	21-3	Н
1985	W	24-20	Α
1986	W	42-3	Н
1987	L	21-48	Α
1988	L	10-24	Н
1989	W	34-12	A
1990	W	27-21	Н
2008	W	55-13	A
2009	W	28-7	Н
2013	W	23-17	N

## **TEMPLE**

### Penn State 40, Temple 4, Tied 1 H: 25-0-1; A: 12-4; N: 3-0

1931	L	0-12	Α
1932	L	12-13	Α
1940	W	18-0	Α
1941	L	0-14	Α
1943	W	13-0	Н
1944	W	7-6	Α
1945	W	27-0	Н
1946	W	26-0	Н
1947	W	7-0	Α
1948	W	47-0	Н
1949	W	28-7	Α
1950	T	7-7	Н
1952	W	20-13	Н
1975	W	26-25	N
1976	W	31-30	Α
1977	W	44-7	Н
1978	W	10-7	Α
1979	W	22-7	Н
1980	W	50-7	A
1981	W	30-0	Н
1982	W	31-14	Н
1983	W	23-18	Α
1985	W	27-25	Н
1986	W	45-15	Н

1987	W	27-13	Н
1988	W	45-9	Α
1989	W	42-3	Н
1990	W	48-10	Н
1991	W	24-7	Α
1992	W	49-8	Н
1994	W	48-21	N
1995	W	66-14	Н
1996	W	41-0	N
1997	W	52-10	Н
2003	W	23-10	Н
2006	W	47-0	Н
2007	W	31-0	Α
2008	W	45-3	Н
2009	W	31-6	Н
2010	W	22-13	Н
2011	W	14-10	Α
2012	W	24-13	Н
2014	W	30-13	Н
2015	L	10-27	Α
2016	W	34-27	Н

### **TENNESSEE**

	JJLL				
Penn State 3, Tennessee 2 A: 0-2; N: 3-0					
1971	L	11-31	Α		
1972	L	21-28	Α		
1991	W	42-17	N*		
1993	W	31-13	N*		
2006	W	20-10	N*		

## **TEXAS**

	Penn State 3, Texas 2 H: 0-1; A: 1-0; N: 2-1					
1971	W W	30-6	N*			
1984	L	3-28	N			
1989	W	16-12	Α			
1990	L	13-17	Н			
1996	W	38-15	N*			

## **TEXAS A&M**

Penn State 3 , Texas A&M 1 H: 0-1; A: 1-0; N: 2-0					
1979	L	14-27	Н		
1980	W	25-9	Α		
1999	W	24-0	N*		
2007	W	24-17	N*		

## TCU

Penn State 3, TCU 1 H: 3-0; A: 0-1						
1954	L	7-20	Α			
1971	W	66-14	Н			
1978	W	58-0	Н			

## **TEXAS TECH**

Penn State 1, Texas Tech 0 H: 1-0				
1995	W	24-23	Н	

## **TOLEDO**

Penn State 0, Toledo 1					
H: 0-1					
2000	L	6-24	Н		

## TULANE

	_					
Penn State 1, Tulane 0						
N: 1-0						
1979	W	9-6	N*			

ı	П	r	Ī
ι	J	L	ľ

Penn State 3, UCF 1 H: 2-1; N: 1-0					
2002	W	27-24	Н		
2004	W	37-13	Н		
2013	L	31-34	Н		
2014	W	26-24	N		

## UCLA

Penn State 2, UCLA 4 H: 1-2; A: 1-2				
1963	W	17-14	Н	
1964	L	14-21	Α	
1965	L	22-24	Н	
1966	L	11-49	Α	
1967	L	15-17	Н	
1968	W	21-6	A	

## USF

Penn State 1, USF 0 H: 1-0				
2005	W	23-13	Н	

## USC

Penn State 4, USC 6 H: 2-0; A: 0-2; N: 2-4					
1922	L	3-14	N*		
1981	W	26-10	N*		
1990	L	14-19	Α		
1991	L	10-21	Α		
1993	W	21-20	Н		
1994	W	38-14	Н		
1996	W	24-7	N		
2000	L	5-29	N		
2008	L	24-38	N*		

## **URSINUS**

2016

Penn State 2, Ursinus 0 H: 2-0				
1914	W	30-0	Н	
1919	W	48-7	Н	

49-52

## **UTAH STATE**

Penn State 1, Utah State 0 H: 1-0				
1977	W	16-7	Н	

## **VANDERBILT**

Penn State 0, Vanderbilt 1				
H: 0-1				
1957	L	20-32	Н	

## **VILLANOVA**

Penn State 5, Villanova 3, Tied 1 H: 5-2-1; N: 0-1				
1902	W	32-0	Н	
1905	W	29-0	Н	
1910	T	0-0	Н	
1911	W	18-0	Н	
1912	W	71-0	Н	
1935	W	27-13	Н	
1936	L	0-13	Н	
1949	L	6-27	Н	
1951	L	14-20	N	

## **VIRGINIA**

Penn State 5, Virginia 3 H: 2-1; A: 2-2; N: 1-0					
1893	W	6-0	Α		
1954	W	34-7	Н		
1955	W	26-7	N		
1988	W	42-14	Α		
1989	L	6-14	Н		
2001	L	14-20	Α		
2002	W	35-14	Н		
2012	L	16-17	Α		

### VMI

Penn State 1, VMI 0					
H: 1-0					
1959	W	21-0	Н		

## **WAKE FOREST**

Penn State 1, Wake Forest 0 H: 1-0				
1974	W	55-0	Н	

## **WASHINGTON**

Penn State 2, Washington 0 A: 1-0; N: 1-0					
1921	W	21-7	Α		
1983	W	13-10	N*		

## **WASHINGTON & JEFFERSON**

Penn State 5, Washington & Jefferson 2, Tied 2 H: 1-0-1; A: 2-2-1; N: 2-0					
1894	W	6-0	Α		
1895	Ţ	6-6	А		
1898	W	11-6	А		
1899	Ţ	0-0	Н		
1903	W	22-0	N		
1904	W	12-0	N		
1912	W	30-0	Н		
1913	L	0-17	А		
1917		0-7	Α		

## **WASHINGTON STATE**

Penn State 2, Washington State 0					
N: 2-0					
1947	W	27-6	N		
1948	W	7-0	N		

## WAYNESBURG

Penn State 0, Waynesburg 2				
H: 0-2				
1931	L	0-7	Н	
1932	L	6-7	Н	

## **WEST VIRGINIA**

Penn State 48, West Virginia 9, Tied 2 H: 31-3; A: 17-6-1; N: 0-0-1				
1904	W	34-0	Н	
1905	W	6-0	Н	
1906	W	10-0	Н	
1908	W	12-0	Н	
1909	W	40-0	Н	
1923	T	13-13	N	
1925	L	0-14	Α	
1931	L	0-19	Α	
1940	W	17-13	Н	
1941	W	7-0	Н	
1942	L	0-24	Α	
1943	W	32-7	Н	
1944	L	27-28	Н	
1947	W	21-14	Н	

37-7

Н

W

1949	W	34-14	Α
1950	W	27-0	Н
1951	W	13-7	Н
1952	W	35-21	Α
1953	L	19-20	Н
1954	L	14-19	Н
1955	L	7-21	Α
1956	W	16-6	Н
1957	W	27-6	Н
1958	T	14-14	Α
1959	W	28-10	Α
1960	W	34-13	Н
1961	W	20-6	Α
1962	W	34-6	Н
1963	W	20-9	Н
1964	W	37-8	Α
1965	W	44-6	Н
1966	W	38-6	Α
1967	W	21-14	Н
1968	W	31-20	Α
1969	W	20-0	Н
1970	W	42-8	Н
1971	W	35-7	Α
1972	W	28-19	Α
1973	W	62-14	Н
1974	W	21-12	Α
1975	W	39-0	Н
1976	W	33-0	Α
1977	W	49-28	Н
1978	W	49-21	Α
1979	W	31-6	Н
1980	W	20-15	Α
1981	W	30-7	Н
1982	W	24-0	Α
1983	W	41-23	Н
1984	L	14-17	Α
1985	W	27-0	Н
1986	W	19-0	Α
1987	W	25-21	Н
1988	L	30-51	A
1989	W	19-9	Н
1990	W	31-19	Α
1991	W	51-6	Н
1992	W	40-26	Α

## **WEST VIRGINIA WESLEYAN**

Penn Stat H: 3-0	Penn State 3, West Virginia Wesleyan 0 H: 3-0				
1915	W	28-0	Н		
1916	W	39-0	Н		
1917	W	8-7	Н		

## **WESTERN MARYLAND**

Penn State 1, Western Maryland 0 H: 1-0						
1935	W	2-0	Н			

### **WESTERN RESERVE**

Penn State 0, Western Reserve 0, Tied 1				
A: 0-0-1				
1895	T	8-8	Α	

## WESTMINSTER

H: 3-0	H: 3-0					
1914	W	13-0	Н			
1915	W	26-0	Н			
1916	W	55-0	Н			

### WILLIAM & MARY

VVILLIA	IIVI Q IVIAN			
Penn State 4, William & Mary 0 H: 4-0				
1922	W	27-7	Н	
1952	W	35-23	Н	
1957	W	21-13	Н	
1984	W	56-18	Н	

## WISCONSIN

Penn State 9, Wisconsin 9 H: 4-3; A: 4-6; N: 1-0				
1953	L	0-20	Α	
1970	L	16-29	Α	
1995	L	9-17	Н	
1996	W	23-20	Α	
1997	W	35-10	Н	
1998	L	3-24	Α	
2001	L	6-18	Н	
2002	W	34-31	Α	
2003	L	23-30	Н	
2004	L	3-16	Α	
2005	W	35-14	Н	
2006	L	3-13	Α	
2007	W	38-7	Н	
2008	W	48-7	Α	
2011	L	7-45	Α	
2012	W (0T)	24-21	Н	
2013	W	31-24	Α	
2016	W	38-31	N	

## **WISSAHICKON BARRACKS**

Penn State 0, Wissahickon Barracks 0, Tied 1					
H: 0-0-1					
1918	T	6-6	Н		

## WYOMING SEMINARY

Penn State 1, Wyoming Seminary 0 A: 1-0				
1892	W	40-0	Α	

## YALE

Penn Stat A: 0-7	e 0, Yale 7		
1899	L	0-42	Α
1901	L	0-22	А
1902	L	0-11	А
1903	L	0-27	Α
1904	L	0-24	Α
1905	L	0-12	Α
1906	L	0-10	Α

## **YOUNGSTOWN STATE**

Penn State 2, Youngstown State 0 H: 2-0					
2006	W	37-3	Н		
2010	W	44-14	Н		

<sup>\*</sup> denotes bowl game



# NATIONAL POLLS

#### **Associated Press**

Voting by a panel of sportswriters.

## 1936

- 1. Minnesota
- 2. LSU
- 3. Pittsburgh
- 4. Alabama
- Washington 5.
- 6. Santa Clara Northwestern
- 8. Notre Dame
- Nebraska 9. 10 Pennsylvania

## 1937

- 1. Pittsburah
- California 2 3. Fordham
- Alabama
- 5. Minnesota
- 6. Villanova
- 7. Dartmouth
- LSU 8. Notre Dame
- 10 Santa Clara 1938

- 1. TCU
- 2 Tennessee
- 3. Duke
- Oklahoma Notre Dame 5.
- 6. Carnegie Tech
- 7. USC
- 8. Pittsburgh **Holy Cross**
- 10. Minnesota

## 1939

- Texas A&M 1.
- 2. Tennessee 3. USC
- 4. Cornell
- Tulane
- Missouri 6.
- UCLA 7.
- 8. Duke
- 9. lowa
- 10. Duauesne

## 1940

- Minnesota 2. Stanford
- Michigan 3.
- 4. Tennessee
- 5. **Boston College**
- 6. Texas A&M
- 7. Northwestern
- 8. Nebraska
- 9. Mississippi State
- 10. Washington

### 1941

- Minnesota
- 1. 2. Duke
- Notre Dame 3.
- 4. Texas
- 7.
- 8. Duquesne
- 9 Texas A&M

2017 PENN STATE FOOTBALL YEARBOOK

10.

- Ohio State
- Georgia 2. Wisconsin
- 3. 4. Tulsa

1.

- Georgia Tech 5.
- 6. Notre Dame 7 Tennessee
- 8. Boston College 9. Michigan
- 10. Alabama
- PENN STATE 19

### 1943

- Notre Dame 1. Iowa Pre-Flight
- 2. 3. Michigan
- 4. Navy
- 5. Purdue
- 6 Great Lakes Duke
- 7. 8. Del Monte
- Northwestern 10. March Field

## 1944

- Army 1. Ohio State 2.
- Randolph Field 3.
- 4. Navy
- 5. Bainbridge
- Iowa Pre-Flight 6.
- 7. USC 8. Michigan
- 9. Notre Dame
- 10. 4th AAF

### 1945

- 1. Army 2. Alabama
- 3. Navy 4. Indiana
- 5. Oklahoma State
- 6. Michigan 7. St. Mary's (Calif.)
- 8. Pennsylvania
- 9. Notre Dame
- 10. Texas

- 1. Notre Dame
- 2. Army 3. Georgia
- 4. UCLA 5. Illinois
- Michigan 6.
- 7. Tennessee
- 8. LSU 9. North Carolina
- 10. Rice

## 1947

- 1. Notre Dame
- 2. Michigan 3. SMU
- PENN STATE 4.
- 5. Texas
- 6. Alabama
- 7. Pennsylvania 8.
- North Carolina 9. 10. Georgia Tech

1.

Michigan Notre Dame 2. 3. North Carolina

1948

- 4. California **Oklahoma**
- 5. 6. Army
- Northwestern 7 8. Georgia
- 9. Oregon 10.

#### PENN STATE 18

- 1949 Notre Dame 1.
- Oklahoma 2 3. California
- Army
- 5. Rice 6 Ohio State
- 7. Michigan 8. Minnesota
- 10. Pacific

## 1950

- Oklahoma 1.
  - 2. Army 3. Texas
  - 4. Tennessee
  - 5. California
  - 6. Princeton 7. Kentucky
  - 8. Michigan State
  - 9. Michigan 10. Clemson

## 1951

- Tennessee
- 2. Michigan State 3. Maryland
- 4. Illinois
- 5. Georgia Tech
- 6. Princeton 7. Stanford
- 8. Wisconsin
- 9. **Baylor** 10. Oklahoma

- 1952 1. Michigan State
- 2. Georgia Tech 3. Notre Dame
- Oklahoma 4. 5. IISC
- 6. UCLA 7. Mississipp
- 8. Tennessee 9. Alahama

# Texas

10.

- 1953 Maryland
- 2. Notre Dame
- 4. 5.

9.

10.

- 6. Rice 7.
- 3. Michigan State Oklahoma UCLA
- Illinois 8. Georgia Tech lowa

West Virginia

# Ohio State

- 1. UCLA 2.
- 3. Oklahoma 4. Notre Dame
- 5. Navy
- Mississippi 6. 7 Army 8. Maryland
- 10. Arkansas **PENN STATE** 20

9.

2

10.

## 1955

Wisconsin

Oklahoma 1.

Michigan State

- 3. Maryland UCLA
- 5. TCU 6. Ohio State
- Georgia Tech 7. 8. Notre Dame Mississippi

## Auburn 1956

- 1. Oklahoma
- 2. Tennessee 3. lowa
- 4. Georgia Tech 5. Texas A&M
- Miami (Fla.) 6.
- 7. Michigan
- 8. Svracuse Michigan State 10. Oregon State

- 1957 1. Auburn
- Ohio State 2. Michigan State 3.
- 4. Oklahoma 5. Navy
- 6. lowa Mississippi 7.

#### 8. Rice Texas A&M 9. 10. Notre Dame

- 1958
- 1. LSU 2. lowa 3. Army
- 4. Auburn 5. Oklahoma
- Air Force 7. Wisconsin Ohio State 8.

Syracuse

## TCU

9

10.

- 1959 1. Syracuse
- 2. Mississippi 3. LSU Texas 4.
- 5. Georgia 6. Wisconsin TCU

8.

Arkansas 9. 10. Alabama PENN STATE

Washington

- Minnesota 1.
- Mississippi
- 2. 3.
- lowa
- 4. Navy 5. Missouri
- 6. Washington 7 Arkansas
- 8. Ohio State 9. Alabama
- 10. Duke PENN STATE 16

- Alabama 1.
- Ohio State 2 3 Texas
- 4. LSU 5. Mississippi
- Minnesota 6 7. Colorado
- 8. Michigan State 9. Arkansas 10. **Utah State**

#### PENN STATE 18.

- 1. USC 2 Wisconsin
- 3. Mississippi 4. Texas

7.

- 5. Alabama 6. Arkansas
- LCII 8. Oklahoma PENN STATE 9.

#### 10. Minnesota

- 1. Texas 2. Navy
- 3. Illinois 4. Pittsburgh
- 5. Auburn

8.

9.

10.

3.

7.

10.

4.

5.

9

10. USC

6. Nebraska 7. Mississippi Alabama

#### Oklahoma Michigan State

- Alabama 1. 2. Arkansas Notre Dame
- 4. Michigan 5. Texas 6. Nebraska LSU
- 8. Oregon State 9. Ohio State

## USC 1965

1. Alabama 2. Michigan State 3. Arkansas UCLA

Nebraska

Notre Dame

Missouri 6. Tennessee 7. LSU 8.

- 1. Notre Dame 2.
- Michigan State
- 3. Alabama
- 4. Georgia 5. UCLA
- 6. Nebraska
- Purdue 7 8 Georgia Tech 9.
  - Miami (Fla.)

## 1967

10.

6.

7

8.

9.

- 1. USC
- 2. Tennessee Oklahoma 3
- 4. Indiana
  - Notre Dame Wyoming
  - Oregon State 7 Alahama

## **PENN STATE**

1968 Ohio State

Purdue

- PENN STATE 2. Texas
- 3. 4. USC
- 5. Notre Dame 6. Arkansas 7. Kansas
- 8. Georgia 9 Missouri

10.

- Purdue 1969
- 1. Texas 2. PENN STATE
- 3. USC Ohio State 4. 5. Notre Dame
- 6. Missouri 7. Arkansas

8.

7.

18.

3.

4.

8.

9.

10.

- Mississippi 9 Michigan 10. LSU
- 1970
- 1. Nehraska
- 2. Notre Dame 3. Texas
- 4. Tennessee 5. Ohio State 6. Arizona State LSU
- 8. Stanford Michigan 9. 10. Auburn

PENN STATE

- 1971 1. Nebraska 2. Oklahoma Colorado
- Alabama PENN STATE 5. 6 Michigan 7. Georgia

Arizona State

Tennessee

Stanford

- 1972
- 1. USC
- Oklahoma 2. 3. Texas
- 4. Nebraska
- Auburn
- Michigan
- Alahama
- 8.

- **PENN STATE**
- 9

- 2. USC
- Ohio State 4.
- 6. Notre Dame

- 1. Oklahoma
- Ohio State 4.
- 6. Texas

- 2. USC Michigan 3.

## Nebraska

- 1977 Notre Dame
- Alabama 4. Texas
- 7. Oklahoma
- Michigan 9.

- Tennessee
- PENN STATE
- 1. Notre Dame
- Oklahoma
- 4 Alahama
- Nebraska USC 8

## Arizona State

- 1974
- Michigan 3.
- 7. **PENN STATE** 8. Auburn
- 2. Arizona State
- 5. UCLA

### Michigan

- **PENN STATE** 10.
- 1976
- 4. Houston

#### Texas A&M Maryland

8.

9.

1.

2.

- 3. Arkansas
- 8. Pittsburgh

- 5. 6.
- 7
- Ohio State

- 1973
- Ohio State 2.
- 3
- 6. Michigan
  - Houston
- 1. Oklahoma
- 5. Alabama
- 9 Nebraska 10. Miami (Ohio)
- 1975
- 3. Alabama

#### 7. Arkansas 8.

- Nebraska 9.
- 1. Pittsburgh
- Oklahoma 5. 6. Ohio State
- 10. Georgia
- PENN STATE 5. 6. Kentucky

1.	Alabama	1.	BYU	1.	Colorado	1.	Florida	1.	Ohio State	1.	LSU	1.	Alabama
2.	USC	2.	Washington	2.	Georgia Tech	2.	Ohio State	2.	Miami (Fla.)	2.	Georgia	2.	Oregon
		1							. ,	l .	,		
3.	Oklahoma	3.	Florida	3.	Miami (Fla.)	3.	Florida State	3.	Georgia	3.	USC	3.	Ohio State
4.	PENN STATE	4.	Nebraska	4.	Florida State	4.	Arizona State	4.	USC	4.	Missouri	4.	Notre Dame
5.	Michigan	5.	Boston College	5.	Washington	5.	BYU	5.	Oklahoma	5.	Ohio State	5.	Georgia
			,	1						l		] ,	
6.	Clemson	6.	Oklahoma	6.	Notre Dame	6.	Nebraska	6.	Texas	6.	West Virginia		Texas A&M
7.	Notre Dame	7.	Oklahoma State	7.	Michigan	7.	PENN STATE	7.	Kansas State	7.	Kansas	7.	Stanford
8.	Nebraska	8.	SMU	8.	Tennessee	8.	Colorado	8.	lowa	8.	Oklahoma	8.	South Carolina
										l .			
9.	Texas	9.	UCLA	9.	Clemson	9.	Tennessee	9.	Michigan	9.	Virginia Tech	9.	Florida
10.	Houston	10.	USC	10.	Houston	10.	North Carolina	10.	Washington St.	10.	Texas	10.	Florida State
				11.	PENN STATE			16.	PENN STATE			27.	PENN STATE
	1979		1985				1997				2008		
	1919		1909		1001		1991		0000		2000		0040
1.	Alabama	1.	Oklahoma		1991	1.	Michigan		2003	1.	Florida		2013
2.	USC	2.	Michigan	1.	Miami (Fla.)	2.	Nebraska	1.	USC	2.	Utah	1.	Florida State
		1		1	. ,					l .			
3.	Oklahoma	3.	PENN STATE	2.	Washington	3.	Florida State	2.	LSU	3.	USC	2.	Auburn
4.	Ohio State	4.	Tennessee	3.	PENN STATE	4.	Florida	3.	Oklahoma	4.	Texas	3.	Michigan State
5.	Houston	5.	Florida	4.	Florida State	5.	UCLA	4.	Ohio State	5.	Oklahoma	4.	South Carolina
6.		6.	Texas A&M	5.			North Carolina	5.	Miami (Fla.)	6.	Alabama	5.	
	Florida State	1			Alabama	6.			. ,	l .			Missouri
7.	Pittsburgh	7.	UCLA	6.	Michigan	7.	Tennessee	6.	Michigan	7.	TCU	6.	Oklahoma
8.	Arkansas	8.	Air Force	7.	Florida	8.	Kansas State	7.	Georgia	8.	PENN STATE	7.	Alabama
9.	Nebraska	9.	Miami (Fla.)	8.	California	9.	Washington St.	8.	lowa	9.	Ohio State	8.	Clemson
				1						l		1	
10.	Purdue	10.	lowa	9.	East Carolina	10.	Georgia	9.	Washington St.	10.	Oregon	9.	Oregon
20.	PENN STATE			10.	lowa	16.	PENN STATE	10.	Miami (Ohio)			10.	UCF
			1986								2009		
	1000		_		1000		1000		2004				0014
	1980	1.	PENN STATE		1992		1998		2004	1.	Alabama		2014
1.	Georgia	2.	Miami (Fla.)	1.	Alabama	1.	Tennessee	1.	USC	2.	Texas	1.	Ohio State
	,		. ,										
2.	Pittsburgh	3.	Oklahoma	2.	Florida State	2.	Ohio State	2.	Auburn	3.	Florida	2.	Oregon
3.	Oklahoma	4.	Arizona State	3.	Miami (Fla.)	3.	Florida State	3.	Oklahoma	4.	Boise State	3.	TCU
4.	Michigan	5.	Nebraska	4.	Notre Dame	4.	Arizona	4.	Utah	5.	Ohio State	4.	Alabama
5.	Florida State	6.	Auburn	5.	Michigan	5.	Florida	5.	Texas	6.	TCU	5.	Michigan State
				1	,					I		١ ٠.	
6.	Alabama	7.	Ohio State	6.	Syracuse	6.	Wisconsin	6.	Louisville	7.	lowa		Florida State
7.	Nebraska	8.	Michigan	7.	Texas A&M	7.	Tulane	7.	Georgia	8.	Cincinnati	7.	Baylor
8.	PENN STATE	9.	Alabama	8.	Georgia	8.	UCLA	8.	lowa	9.	PENN STATE	8.	Georgia Tech
9.	Notre Dame	10.	LSU	9.	Stanford	9.	Georgia Tech	9.	California	10.	Virginia Tech	9.	Georgia
10.	North Carolina			10.	Florida	10.	Kansas State	10.	Virginia Tech			10.	UCLA
			1987			17.	PENN STATE				2010		
	1001		1987		1000	17.	PENN STATE		2005		2010		2015
	1981	1.	1987 Miami (Fla.)		1993	17.			2005	1.	2010 Auburn		2015
		1	Miami (Fla.)	1.		17.	PENN STATE	1.		l .	Auburn	1.	
1.	Clemson	2.	Miami (Fla.) Florida State	1.	Florida State		1999	1.	Texas	2.	Auburn TCU	1.	Alabama
1. 2.	Clemson Texas	2. 3.	Miami (Fla.) Florida State Oklahoma	2.	Florida State Notre Dame	1.	1999 Florida State	2.	Texas USC	2. 3.	Auburn TCU Oregon	2.	Alabama Clemson
1. 2. 3.	Clemson Texas PENN STATE	2. 3. 4.	Miami (Fla.) Florida State Oklahoma Syracuse	2. 3.	Florida State Notre Dame Nebraska	1. 2.	1999 Florida State Virginia Tech	2. 3.	Texas USC PENN STATE	2. 3. 4.	Auburn TCU Oregon Stanford	2. 3.	Alabama Clemson Stanford
1. 2.	Clemson Texas	2. 3.	Miami (Fla.) Florida State Oklahoma	2.	Florida State Notre Dame	1.	1999 Florida State	2.	Texas USC	2. 3.	Auburn TCU Oregon	2.	Alabama Clemson
1. 2. 3. 4.	Clemson Texas <b>PENN STATE</b> Pittsburgh	2. 3. 4. 5.	Miami (Fla.) Florida State Oklahoma Syracuse LSU	2. 3. 4.	Florida State Notre Dame Nebraska Auburn	1. 2. 3.	1999 Florida State Virginia Tech Nebraska	2. 3. 4.	Texas USC <b>PENN STATE</b> Ohio State	2. 3. 4. 5.	Auburn TCU Oregon Stanford Ohio State	2. 3. 4.	Alabama Clemson Stanford Ohio State
1. 2. 3. 4. 5.	Clemson Texas PENN STATE Pittsburgh SMU	2. 3. 4. 5. 6.	Miami (Fla.) Florida State Oklahoma Syracuse LSU Nebraska	2. 3. 4. 5.	Florida State Notre Dame Nebraska Auburn Florida	1. 2. 3. 4.	1999 Florida State Virginia Tech Nebraska Wisconsin	2. 3. 4. 5.	Texas USC PENN STATE Ohio State West Virginia	2. 3. 4. 5. 6.	Auburn TCU Oregon Stanford Ohio State Oklahoma	2. 3. 4. 5.	Alabama Clemson Stanford Ohio State Oklahoma
1. 2. 3. 4. 5.	Clemson Texas PENN STATE Pittsburgh SMU Georgia	2. 3. 4. 5. 6. 7.	Miami (Fla.) Florida State Oklahoma Syracuse LSU Nebraska Auburn	2. 3. 4. 5. 6.	Florida State Notre Dame Nebraska Auburn Florida Wisconsin	1. 2. 3. 4. 5.	Florida State Virginia Tech Nebraska Wisconsin Michigan	2. 3. 4. 5. 6.	Texas USC PENN STATE Ohio State West Virginia LSU	2. 3. 4. 5. 6. 7.	Auburn TCU Oregon Stanford Ohio State Oklahoma Wisconsin	2. 3. 4. 5. 6.	Alabama Clemson Stanford Ohio State Oklahoma Michigan State
1. 2. 3. 4. 5.	Clemson Texas PENN STATE Pittsburgh SMU	2. 3. 4. 5. 6.	Miami (Fla.) Florida State Oklahoma Syracuse LSU Nebraska	2. 3. 4. 5.	Florida State Notre Dame Nebraska Auburn Florida	1. 2. 3. 4.	1999 Florida State Virginia Tech Nebraska Wisconsin	2. 3. 4. 5.	Texas USC PENN STATE Ohio State West Virginia	2. 3. 4. 5. 6.	Auburn TCU Oregon Stanford Ohio State Oklahoma	2. 3. 4. 5.	Alabama Clemson Stanford Ohio State Oklahoma
1. 2. 3. 4. 5.	Clemson Texas PENN STATE Pittsburgh SMU Georgia	2. 3. 4. 5. 6. 7.	Miami (Fla.) Florida State Oklahoma Syracuse LSU Nebraska Auburn	2. 3. 4. 5. 6.	Florida State Notre Dame Nebraska Auburn Florida Wisconsin	1. 2. 3. 4. 5.	Florida State Virginia Tech Nebraska Wisconsin Michigan	2. 3. 4. 5. 6.	Texas USC PENN STATE Ohio State West Virginia LSU	2. 3. 4. 5. 6. 7.	Auburn TCU Oregon Stanford Ohio State Oklahoma Wisconsin	2. 3. 4. 5. 6.	Alabama Clemson Stanford Ohio State Oklahoma Michigan State
1. 2. 3. 4. 5. 6. 7.	Clemson Texas PENN STATE Pittsburgh SMU Georgia Alabama Miami (Fla.)	2. 3. 4. 5. 6. 7. 8. 9.	Miami (Fla.) Florida State Oklahoma Syracuse LSU Nebraska Auburn Michigan State UCLA	2. 3. 4. 5. 6. 7.	Florida State Notre Dame Nebraska Auburn Florida Wisconsin West Virginia PENN STATE	1. 2. 3. 4. 5. 6. 7.	1999 Florida State Virginia Tech Nebraska Wisconsin Michigan Kansas State Michigan State	2. 3. 4. 5. 6. 7.	Texas USC PENN STATE Ohio State West Virginia LSU Virginia Tech Alabama	2. 3. 4. 5. 6. 7. 8. 9.	Auburn TCU Oregon Stanford Ohio State Oklahoma Wisconsin LSU Boise State	2. 3. 4. 5. 6. 7.	Alabama Clemson Stanford Ohio State Oklahoma Michigan State TCU Houston
1. 2. 3. 4. 5. 6. 7. 8. 9.	Clemson Texas PENN STATE Pittsburgh SMU Georgia Alabama Miami (Fla.) North Carolina	2. 3. 4. 5. 6. 7.	Miami (Fla.) Florida State Oklahoma Syracuse LSU Nebraska Auburn Michigan State	2. 3. 4. 5. 6. 7. 8. 9.	Florida State Notre Dame Nebraska Auburn Florida Wisconsin West Virginia PENN STATE Texas A&M	1. 2. 3. 4. 5. 6. 7. 8.	1999 Florida State Virginia Tech Nebraska Wisconsin Michigan Kansas State Michigan State Alabama	2. 3. 4. 5. 6. 7. 8. 9.	Texas USC PENN STATE Ohio State West Virginia LSU Virginia Tech Alabama Notre Dame	2. 3. 4. 5. 6. 7.	Auburn TCU Oregon Stanford Ohio State Oklahoma Wisconsin LSU	2. 3. 4. 5. 6. 7. 8. 9.	Alabama Clemson Stanford Ohio State Oklahoma Michigan State TCU Houston Iowa
1. 2. 3. 4. 5. 6. 7.	Clemson Texas PENN STATE Pittsburgh SMU Georgia Alabama Miami (Fla.)	2. 3. 4. 5. 6. 7. 8. 9.	Miami (Fla.) Florida State Oklahoma Syracuse LSU Nebraska Auburn Michigan State UCLA Texas A&M	2. 3. 4. 5. 6. 7.	Florida State Notre Dame Nebraska Auburn Florida Wisconsin West Virginia PENN STATE	1. 2. 3. 4. 5. 6. 7. 8. 9.	1999 Florida State Virginia Tech Nebraska Wisconsin Michigan Kansas State Michigan State Alabama Tennessee	2. 3. 4. 5. 6. 7.	Texas USC PENN STATE Ohio State West Virginia LSU Virginia Tech Alabama	2. 3. 4. 5. 6. 7. 8. 9.	Auburn TCU Oregon Stanford Ohio State Oklahoma Wisconsin LSU Boise State Alabama	2. 3. 4. 5. 6. 7.	Alabama Clemson Stanford Ohio State Oklahoma Michigan State TCU Houston
1. 2. 3. 4. 5. 6. 7. 8. 9.	Clemson Texas PENN STATE Pittsburgh SMU Georgia Alabama Miami (Fla.) North Carolina Washington	2. 3. 4. 5. 6. 7. 8. 9.	Miami (Fla.) Florida State Oklahoma Syracuse LSU Nebraska Auburn Michigan State UCLA	2. 3. 4. 5. 6. 7. 8. 9.	Florida State Notre Dame Nebraska Auburn Florida Wisconsin West Virginia <b>PENN STATE</b> Texas A&M Arizona	1. 2. 3. 4. 5. 6. 7. 8. 9.	Florida State Virginia Tech Nebraska Wisconsin Michigan Kansas State Michigan State Alabama Tennessee Marshall	2. 3. 4. 5. 6. 7. 8. 9.	Texas USC PENN STATE Ohio State West Virginia LSU Virginia Tech Alabama Notre Dame Georgia	2. 3. 4. 5. 6. 7. 8. 9.	Auburn TCU Oregon Stanford Ohio State Oklahoma Wisconsin LSU Boise State	2. 3. 4. 5. 6. 7. 8. 9.	Alabama Clemson Stanford Ohio State Oklahoma Michigan State TCU Houston Iowa Mississippi
1. 2. 3. 4. 5. 6. 7. 8. 9.	Clemson Texas PENN STATE Pittsburgh SMU Georgia Alabama Miami (Fla.) North Carolina	2. 3. 4. 5. 6. 7. 8. 9.	Miami (Fla.) Florida State Oklahoma Syracuse LSU Nebraska Auburn Michigan State UCLA Texas A&M	2. 3. 4. 5. 6. 7. 8. 9.	Florida State Notre Dame Nebraska Auburn Florida Wisconsin West Virginia PENN STATE Texas A&M	1. 2. 3. 4. 5. 6. 7. 8. 9.	1999 Florida State Virginia Tech Nebraska Wisconsin Michigan Kansas State Michigan State Alabama Tennessee	2. 3. 4. 5. 6. 7. 8. 9.	Texas USC PENN STATE Ohio State West Virginia LSU Virginia Tech Alabama Notre Dame	2. 3. 4. 5. 6. 7. 8. 9.	Auburn TCU Oregon Stanford Ohio State Oklahoma Wisconsin LSU Boise State Alabama	2. 3. 4. 5. 6. 7. 8. 9.	Alabama Clemson Stanford Ohio State Oklahoma Michigan State TCU Houston Iowa
1. 2. 3. 4. 5. 6. 7. 8. 9.	Clemson Texas PENN STATE Pittsburgh SMU Georgia Alabama Miami (Fla.) North Carolina Washington	2. 3. 4. 5. 6. 7. 8. 9. 10.	Miami (Fla.) Florida State Oklahoma Syracuse LSU Nebraska Auburn Michigan State UCLA Texas A&M	2. 3. 4. 5. 6. 7. 8. 9.	Florida State Notre Dame Nebraska Auburn Florida Wisconsin West Virginia <b>PENN STATE</b> Texas A&M Arizona	1. 2. 3. 4. 5. 6. 7. 8. 9.	Florida State Virginia Tech Nebraska Wisconsin Michigan Kansas State Michigan State Alabama Tennessee Marshall	2. 3. 4. 5. 6. 7. 8. 9.	Texas USC PENN STATE Ohio State West Virginia LSU Virginia Tech Alabama Notre Dame Georgia	2. 3. 4. 5. 6. 7. 8. 9. 10.	Auburn TCU Oregon Stanford Ohio State Oklahoma Wisconsin LSU Boise State Alabama	2. 3. 4. 5. 6. 7. 8. 9.	Alabama Clemson Stanford Ohio State Oklahoma Michigan State TCU Houston Iowa Mississippi
1. 2. 3. 4. 5. 6. 7. 8. 9.	Clemson Texas PENN STATE Pittsburgh SMU Georgia Alabama Miami (Fla.) North Carolina Washington 1982 PENN STATE	2. 3. 4. 5. 6. 7. 8. 9. 10.	Miami (Fla.) Florida State Oklahoma Syracuse LSU Nebraska Auburn Michigan State UCLA Texas A&M  1938 Notre Dame Miami (Fla.)	2. 3. 4. 5. 6. 7. 8. 9. 10.	Florida State Notre Dame Nebraska Auburn Florida Wisconsin West Virginia PENN STATE Texas A&M Arizona	1. 2. 3. 4. 5. 6. 7. 8. 9.	Florida State Virginia Tech Nebraska Wisconsin Michigan Kansas State Michigan State Alabama Tennessee Marshall PENN STATE	2. 3. 4. 5. 6. 7. 8. 9. 10.	Texas USC PENN STATE Ohio State West Virginia LSU Virginia Tech Alabama Notre Dame Georgia 2006 Florida	2. 3. 4. 5. 6. 7. 8. 9. 10.	Auburn TCU Oregon Stanford Ohio State Oklahoma Wisconsin LSU Boise State Alabama  2011  Alabama LSU	2. 3. 4. 5. 6. 7. 8. 9. 10.	Alabama Clemson Stanford Ohio State Oklahoma Michigan State TCU Houston Iowa Mississippi  2016 Clemson
1. 2. 3. 4. 5. 6. 7. 8. 9.	Clemson Texas PENN STATE Pittsburgh SMU Georgia Alabama Miami (Fla.) North Carolina Washington	2. 3. 4. 5. 6. 7. 8. 9. 10.	Miami (Fla.) Florida State Oklahoma Syracuse LSU Nebraska Auburn Michigan State UCLA Texas A&M	2. 3. 4. 5. 6. 7. 8. 9.	Florida State Notre Dame Nebraska Auburn Florida Wisconsin West Virginia <b>PENN STATE</b> Texas A&M Arizona	1. 2. 3. 4. 5. 6. 7. 8. 9.	Florida State Virginia Tech Nebraska Wisconsin Michigan Kansas State Michigan State Alabama Tennessee Marshall	2. 3. 4. 5. 6. 7. 8. 9.	Texas USC PENN STATE Ohio State West Virginia LSU Virginia Tech Alabama Notre Dame Georgia	2. 3. 4. 5. 6. 7. 8. 9. 10.	Auburn TCU Oregon Stanford Ohio State Oklahoma Wisconsin LSU Boise State Alabama	2. 3. 4. 5. 6. 7. 8. 9.	Alabama Clemson Stanford Ohio State Oklahoma Michigan State TCU Houston Iowa Mississippi
1. 2. 3. 4. 5. 6. 7. 8. 9. 10.	Clemson Texas PENN STATE Pittsburgh SMU Georgia Alabama Miami (Fla.) North Carolina Washington  1982 PENN STATE SMU	2. 3. 4. 5. 6. 7. 8. 9. 10.	Miami (Fla.) Florida State Oklahoma Syracuse LSU Nebraska Auburn Michigan State UCLA Texas A&M  1938 Notre Dame Miami (Fla.) Florida State	2. 3. 4. 5. 6. 7. 8. 9. 10.	Florida State Notre Dame Nebraska Auburn Florida Wisconsin West Virginia PENN STATE Texas A&M Arizona 1994 Nebraska PENN STATE	1. 2. 3. 4. 5. 6. 7. 8. 9.	Florida State Virginia Tech Nebraska Wisconsin Michigan Kansas State Michigan State Alabama Tennessee Marshall PENN STATE	2. 3. 4. 5. 6. 7. 8. 9. 10.	Texas USC PENN STATE Ohio State West Virginia LSU Virginia Tech Alabama Notre Dame Georgia  2006 Florida Ohio State	2. 3. 4. 5. 6. 7. 8. 9. 10.	Auburn TCU Oregon Stanford Ohio State Oklahoma Wisconsin LSU Boise State Alabama  2011  Alabama LSU Oklahoma State	2. 3. 4. 5. 6. 7. 8. 9. 10.	Alabama Clemson Stanford Ohio State Oklahoma Michigan State TCU Houston Iowa Mississippi  2016 Clemson Alabama
1. 2. 3. 4. 5. 6. 7. 8. 9. 10.	Clemson Texas PENN STATE Pittsburgh SMU Georgia Alabama Miami (Fla.) North Carolina Washington 1982 PENN STATE SMU Nebraska	2. 3. 4. 5. 6. 7. 8. 9. 10.	Miami (Fla.) Florida State Oklahoma Syracuse LSU Nebraska Auburn Michigan State UCLA Texas A&M  1988 Notre Dame Miami (Fla.) Florida State Michigan	2. 3. 4. 5. 6. 7. 8. 9. 10.	Florida State Notre Dame Nebraska Auburn Florida Wisconsin West Virginia PENN STATE Texas A&M Arizona  1994 Nebraska PENN STATE Colorado	1. 2. 3. 4. 5. 6. 7. 8. 9. 10.	Florida State Virginia Tech Nebraska Wisconsin Michigan Kansas State Michigan State Alabama Tennessee Marshall PENN STATE	2. 3. 4. 5. 6. 7. 8. 9. 10. 1. 2. 3.	Texas USC PENN STATE Ohio State West Virginia LSU Virginia Tech Alabama Notre Dame Georgia  2006 Florida Ohio State LSU	2. 3. 4. 5. 6. 7. 8. 9. 10.	Auburn TCU Oregon Stanford Ohio State Oklahoma Wisconsin LSU Boise State Alabama  2011 Alabama LSU Oklahoma State Oregon	2. 3. 4. 5. 6. 7. 8. 9. 10.	Alabama Clemson Stanford Ohio State Oklahoma Michigan State TCU Houston Iowa Mississispi  2016 Clemson Alabama USC
1. 2. 3. 4. 5. 6. 7. 8. 9. 10.	Clemson Texas PENN STATE Pittsburgh SMU Georgia Alabama Miami (Fla.) North Carolina Washington  1982 PENN STATE SMU Nebraska Georgia	2. 3. 4. 5. 6. 7. 8. 9. 10.	Miami (Fla.) Florida State Oklahoma Syracuse LSU Nebraska Auburn Michigan State UCLA Texas A&M  1988 Notre Dame Miami (Fla.) Florida State Michigan West Virginia	2. 3. 4. 5. 6. 7. 8. 9. 10.	Florida State Notre Dame Nebraska Auburn Florida Wisconsin West Virginia PENN STATE Texas A&M Arizona  1994 Nebraska PENN STATE Colorado Florida State	1. 2. 3. 4. 5. 6. 7. 8. 9. 10. 11.	Florida State Virginia Tech Nebraska Wisconsin Michigan Kansas State Michigan State Alabama Tennessee Marshall PENN STATE  2000 Oklahoma Miami (Fla.)	2. 3. 4. 5. 6. 7. 8. 9. 10.	Texas USC PENN STATE Ohio State West Virginia LSU Virginia Tech Alabama Notre Dame Georgia  2006 Florida Ohio State LSU USC	2. 3. 4. 5. 6. 7. 8. 9. 10.	Auburn TCU Oregon Stanford Ohio State Oklahoma Wisconsin LSU Boise State Alabama  2011  Alabama LSU Oklahoma State Oregon Arkansas	2. 3. 4. 5. 6. 7. 8. 9. 10.	Alabama Clemson Stanford Ohio State Oklahoma Michigan State TCU Houston Iowa Mississispi  2016 Clemson Alabama USC Washington
1. 2. 3. 4. 5. 6. 7. 8. 9. 10.	Clemson Texas PENN STATE Pittsburgh SMU Georgia Alabama Miami (Fla.) North Carolina Washington 1982 PENN STATE SMU Nebraska	2. 3. 4. 5. 6. 7. 8. 9. 10.	Miami (Fla.) Florida State Oklahoma Syracuse LSU Nebraska Auburn Michigan State UCLA Texas A&M  1988 Notre Dame Miami (Fla.) Florida State Michigan	2. 3. 4. 5. 6. 7. 8. 9. 10.	Florida State Notre Dame Nebraska Auburn Florida Wisconsin West Virginia PENN STATE Texas A&M Arizona  1994 Nebraska PENN STATE Colorado	1. 2. 3. 4. 5. 6. 7. 8. 9. 10.	Florida State Virginia Tech Nebraska Wisconsin Michigan Kansas State Michigan State Alabama Tennessee Marshall PENN STATE	2. 3. 4. 5. 6. 7. 8. 9. 10. 1. 2. 3.	Texas USC PENN STATE Ohio State West Virginia LSU Virginia Tech Alabama Notre Dame Georgia  2006 Florida Ohio State LSU	2. 3. 4. 5. 6. 7. 8. 9. 10.	Auburn TCU Oregon Stanford Ohio State Oklahoma Wisconsin LSU Boise State Alabama  2011 Alabama LSU Oklahoma State Oregon	2. 3. 4. 5. 6. 7. 8. 9. 10.	Alabama Clemson Stanford Ohio State Oklahoma Michigan State TCU Houston Iowa Mississispi  2016 Clemson Alabama USC
1. 2. 3. 4. 5. 6. 7. 8. 9. 10.	Clemson Texas PENN STATE Pittsburgh SMU Georgia Alabama Miami (Fla.) North Carolina Washington  1982 PENN STATE SMU Nebraska Georgia	2. 3. 4. 5. 6. 7. 8. 9. 10.	Miami (Fla.) Florida State Oklahoma Syracuse LSU Nebraska Auburn Michigan State UCLA Texas A&M  1988 Notre Dame Miami (Fla.) Florida State Michigan West Virginia	2. 3. 4. 5. 6. 7. 8. 9. 10.	Florida State Notre Dame Nebraska Auburn Florida Wisconsin West Virginia PENN STATE Texas A&M Arizona  1994 Nebraska PENN STATE Colorado Florida State	1. 2. 3. 4. 5. 6. 7. 8. 9. 10. 11.	Florida State Virginia Tech Nebraska Wisconsin Michigan Kansas State Michigan State Alabama Tennessee Marshall PENN STATE  2000 Oklahoma Miami (Fla.)	2. 3. 4. 5. 6. 7. 8. 9. 10.	Texas USC PENN STATE Ohio State West Virginia LSU Virginia Tech Alabama Notre Dame Georgia  2006 Florida Ohio State LSU USC	2. 3. 4. 5. 6. 7. 8. 9. 10.	Auburn TCU Oregon Stanford Ohio State Oklahoma Wisconsin LSU Boise State Alabama  2011  Alabama LSU Oklahoma State Oregon Arkansas	2. 3. 4. 5. 6. 7. 8. 9. 10.	Alabama Clemson Stanford Ohio State Oklahoma Michigan State TCU Houston Iowa Mississispi  2016 Clemson Alabama USC Washington
1. 2. 3. 4. 5. 6. 7. 8. 9. 10. 1. 2. 3. 4. 4. 5. 6. 6. 7. 6. 6. 7. 6. 6. 7. 6. 6. 7. 6. 6. 7. 6. 6. 7. 6. 6. 7. 6. 7. 7. 7. 7. 7. 7. 7. 7. 7. 7. 7. 7. 7.	Clemson Texas PENN STATE Pittsburgh SMU Georgia Alabama Miami (Fla.) North Carolina Washington  1982 PENN STATE SMU Nebraska Georgia UCLA Arizona State	2. 3. 4. 5. 6. 7. 8. 9. 10.	Miami (Fla.) Florida State Oklahoma Syracuse LSU Nebraska Auburn Michigan State UCLA Texas A&M  1938 Notre Dame Miami (Fla.) Florida State Michigan West Virginia UCLA USC	2. 3. 4. 5. 6. 7. 8. 9. 10.	Florida State Notre Dame Nebraska Auburn Florida Wisconsin West Virginia PENN STATE Texas A&M Arizona  1894 Nebraska PENN STATE Colorado Florida State Alabama Miami (Fla.)	1. 2. 3. 4. 5. 6. 7. 8. 9. 10. 11. 1. 2. 3. 4.	Florida State Virginia Tech Nebraska Wisconsin Michigan Kansas State Michigan State Alabama Tennessee Marshall PENN STATE  2000 Oklahoma Miami (Fla.) Washington Oregon State	2. 3. 4. 5. 6. 7. 8. 9. 10.	Texas USC PENN STATE Ohio State West Virginia LSU Virginia Tech Alabama Notre Dame Georgia  2006 Florida Ohio State LSU USC Boise State Louisville	2. 3. 4. 5. 6. 7. 8. 9. 10.	Auburn TCU Oregon Stanford Ohio State Oklahoma Wisconsin LSU Boise State Alabama  2011  Alabama LSU Oklahoma State Oregon Arkansas USC Stanford	2. 3. 4. 5. 6. 7. 8. 9. 10.	Alabama Clemson Stanford Ohio State Oklahoma Michigan State TCU Houston Iowa Mississippi  2016 Clemson Alabama USC Washington Oklahoma Ohio State
1. 2. 3. 4. 5. 6. 7. 8. 9. 10.	Clemson Texas PENN STATE Pittsburgh SMU Georgia Alabama Miami (Fla.) North Carolina Washington  1982 PENN STATE SMU Nebraska Georgia UCLA Arizona State Washington	2. 3. 4. 5. 6. 7. 8. 9. 10.	Miami (Fla.) Florida State Oklahoma Syracuse LSU Nebraska Auburn Michigan State UCLA Texas A&M  1938 Notre Dame Miami (Fla.) Florida State Michigan West Virginia UCLA USC Auburn	2. 3. 4. 5. 6. 7. 8. 9. 10.	Florida State Notre Dame Nebraska Auburn Florida Wisconsin West Virginia PENN STATE Texas A&M Arizona  1994 Nebraska PENN STATE Colorado Florida State Alabama Miami (Fla.) Florida	1. 2. 3. 4. 5. 6. 7. 8. 9. 10. 11. 2. 3. 4. 5.	Florida State Virginia Tech Nebraska Wisconsin Michigan Kansas State Michigan State Alabama Tennessee Marshall PENN STATE  2000 Oklahoma Miami (Fla.) Washington Oregon State Florida State	2. 3. 4. 5. 6. 7. 8. 9. 10.	Texas USC PENN STATE Ohio State West Virginia LSU Virginia Tech Alabama Notre Dame Georgia  2006 Florida Ohio State LSU USC USC Boise State Louisville Wisconsin	2. 3. 4. 5. 6. 7. 8. 9. 10.	Auburn TCU Oregon Stanford Ohio State Oklahoma Wisconsin LSU Boise State Alabama  2011  Alabama LSU Oklahoma State Oregon Arkansas USC Stanford Boise State	2. 3. 4. 5. 6. 7. 8. 9. 10. 1. 2. 3. 4. 5. 6. 7. 7.	Alabama Clemson Stanford Ohio State Oklahoma Michigan State TCU Houston Iowa Mississispi  2016 Clemson Alabama USC Washington Oklahoma Ohio State PENN STATE
1. 2. 3. 4. 5. 6. 7. 8. 9. 10.	Clemson Texas PENN STATE Pittsburgh SMU Georgia Alabama Miami (Fla.) North Carolina Washington  1982 PENN STATE SMU Nebraska Georgia UCLA Arizona State Washington Clemson	2. 3. 4. 5. 6. 7. 8. 9. 10.	Miami (Fla.) Florida State Oklahoma Syracuse LSU Nebraska Auburn Michigan State UCLA Texas A&M  1988 Notre Dame Miami (Fla.) Florida State Michigan West Virginia UCLA USC Auburn Clemson	2. 3. 4. 5. 6. 7. 8. 9. 10.	Florida State Notre Dame Nebraska Auburn Florida Wisconsin West Virginia PENN STATE Texas A&M Arizona  15924 Nebraska PENN STATE Colorado Florida State Alabama Miami (Fla.) Florida Texas A&M	1. 2. 3. 4. 5. 6. 7. 8. 9. 10. 11. 2. 3. 4. 5. 6. 6. 6. 6. 6. 6. 6. 6. 6. 6. 6. 6. 6.	Florida State Virginia Tech Nebraska Wisconsin Michigan Kansas State Michigan State Alabama Tennessee Marshall PENN STATE  2000 Oklahoma Miami (Fla.) Washington Oregon State Florida State Virginia Tech	2. 3. 4. 5. 6. 7. 8. 9. 10.	Texas USC PENN STATE Ohio State West Virginia LSU Virginia Tech Alabama Notre Dame Georgia  2006 Florida Ohio State LSU USC Boise State Louisville Wisconsin Michigan	2. 3. 4. 5. 6. 7. 8. 9. 10.	Auburn TCU Oregon Stanford Ohio State Oklahoma Wisconsin LSU Boise State Alabama  2011 Alabama LSU Oklahoma State Oregon Arkansas USC Stanford Boise State South Carolina	2. 3. 4. 5. 6. 7. 8. 9. 10. 1. 2. 3. 4. 5. 6. 7. 8. 8. 9. 10. 1. 2. 3. 4. 5. 6. 7. 8. 10. 10. 10. 10. 10. 10. 10. 10. 10. 10	Alabama Clemson Stanford Ohio State Oklahoma Michigan State TCU Houston Iowa Mississispi  2016 Clemson Alabama USC Washington Oklahoma Ohio State PENN STATE Florida State
1. 2. 3. 4. 5. 6. 7. 8. 9. 10.	Clemson Texas PENN STATE Pittsburgh SMU Georgia Alabama Miami (Fla.) North Carolina Washington  1982 PENN STATE SMU Nebraska Georgia UCLA Arizona State Washington	2. 3. 4. 5. 6. 7. 8. 9. 10.	Miami (Fla.) Florida State Oklahoma Syracuse LSU Nebraska Auburn Michigan State UCLA Texas A&M  1938 Notre Dame Miami (Fla.) Florida State Michigan West Virginia UCLA USC Auburn	2. 3. 4. 5. 6. 7. 8. 9. 10.	Florida State Notre Dame Nebraska Auburn Florida Wisconsin West Virginia PENN STATE Texas A&M Arizona  1994 Nebraska PENN STATE Colorado Florida State Alabama Miami (Fla.) Florida	1. 2. 3. 4. 5. 6. 7. 8. 9. 10. 11. 2. 3. 4. 5.	Florida State Virginia Tech Nebraska Wisconsin Michigan Kansas State Michigan State Alabama Tennessee Marshall PENN STATE  2000 Oklahoma Miami (Fla.) Washington Oregon State Florida State	2. 3. 4. 5. 6. 7. 8. 9. 10.	Texas USC PENN STATE Ohio State West Virginia LSU Virginia Tech Alabama Notre Dame Georgia  2006 Florida Ohio State LSU USC USC Boise State Louisville Wisconsin	2. 3. 4. 5. 6. 7. 8. 9. 10.	Auburn TCU Oregon Stanford Ohio State Oklahoma Wisconsin LSU Boise State Alabama  2011  Alabama LSU Oklahoma State Oregon Arkansas USC Stanford Boise State	2. 3. 4. 5. 6. 7. 8. 9. 10. 1. 2. 3. 4. 5. 6. 7. 7.	Alabama Clemson Stanford Ohio State Oklahoma Michigan State TCU Houston Iowa Mississispi  2016 Clemson Alabama USC Washington Oklahoma Ohio State PENN STATE
1. 2. 3. 4. 5. 6. 7. 8. 9. 10.	Clemson Texas PENN STATE Pittsburgh SMU Georgia Alabama Miami (Fla.) North Carolina Washington  1982 PENN STATE SMU Nebraska Georgia UCLA Arizona State Washington Clemson Arkansas	2. 3. 4. 5. 6. 7. 8. 9. 10.	Miami (Fla.) Florida State Oklahoma Syracuse LSU Nebraska Auburn Michigan State UCLA Texas A&M  1988 Notre Dame Miami (Fla.) Florida State Michigan West Virginia UCLA USC Auburn Clemson	2. 3. 4. 5. 6. 7. 8. 9. 10.  1. 2. 3. 4. 5. 6. 7. 8. 9.	Florida State Notre Dame Nebraska Auburn Florida Wisconsin West Virginia PENN STATE Texas A&M Arizona  15924 Nebraska PENN STATE Colorado Florida State Alabama Miami (Fla.) Florida Texas A&M	1. 2. 3. 4. 5. 6. 7. 8. 9. 10. 11. 2. 3. 4. 5. 6. 6. 6. 6. 6. 6. 6. 6. 6. 6. 6. 6. 6.	Florida State Virginia Tech Nebraska Wisconsin Michigan Kansas State Michigan State Alabama Tennessee Marshall PENN STATE  2000 Oklahoma Miami (Fla.) Washington Oregon State Florida State Virginia Tech	2. 3. 4. 5. 6. 7. 8. 9. 10.	Texas USC PENN STATE Ohio State West Virginia LSU Virginia Tech Alabama Notre Dame Georgia  2006 Florida Ohio State LSU USC Boise State Louisville Wisconsin Michigan Auburn	2. 3. 4. 5. 6. 7. 8. 9. 10.	Auburn TCU Oregon Stanford Ohio State Oklahoma Wisconsin LSU Boise State Alabama  2011 Alabama LSU Oklahoma State Oregon Arkansas USC Stanford Boise State South Carolina	2. 3. 4. 5. 6. 7. 8. 9. 10. 1. 2. 3. 4. 5. 6. 7. 8. 8. 9. 10. 1. 2. 3. 4. 5. 6. 7. 8. 10. 10. 10. 10. 10. 10. 10. 10. 10. 10	Alabama Clemson Stanford Ohio State Oklahoma Michigan State TCU Houston Iowa Mississispi  2016 Clemson Alabama USC Washington Oklahoma Ohio State PENN STATE Florida State Wisconsin
1. 2. 3. 4. 5. 6. 7. 8. 9. 10. 1. 2. 3. 4. 5. 6. 6. 7. 8. 9. 10. 1. 2. 3. 4. 5. 6. 7. 8. 9. 10. 1. 1. 1. 1. 1. 1. 1. 1. 1. 1. 1. 1. 1.	Clemson Texas PENN STATE Pittsburgh SMU Georgia Alabama Miami (Fla.) North Carolina Washington  1982 PENN STATE SMU Nebraska Georgia UCLA Arizona State Washington Clemson	2. 3. 4. 5. 6. 7. 8. 9. 10.	Miami (Fla.) Florida State Oklahoma Syracuse LSU Nebraska Auburn Michigan State UCLA Texas A&M  1988 Notre Dame Miami (Fla.) Florida State Michigan West Virginia UCLA USC Auburn Clemson Nebraska	2. 3. 4. 5. 6. 7. 8. 9. 10.  1. 2. 3. 4. 5. 6. 7. 8.	Florida State Notre Dame Nebraska Auburn Florida Wisconsin West Virginia PENN STATE Texas A&M Arizona  1994 Nebraska PENN STATE Colorado Florida State Alabama Miami (Fla.) Florida Texas A&M Auburn	1. 2. 3. 4. 5. 6. 7. 8. 9. 10. 11. 2. 3. 4. 5. 6. 6. 7. 8.	Florida State Virginia Tech Nebraska Wisconsin Michigan Kansas State Michigan State Alabama Tennessee Marshall PENN STATE  2000 Oklahoma Miami (Fla.) Washington Oregon State Florida State Virginia Tech Oregon Nebraska	2. 3. 4. 5. 6. 7. 8. 9. 10.	Texas USC PENN STATE Ohio State West Virginia LSU Virginia Tech Alabama Notre Dame Georgia  2006 Florida Ohio State LSU USC Boise State Louisville Wisconsin Michigan Auburn West Virginia	2. 3. 4. 5. 6. 7. 8. 9. 10.	Auburn TCU Oregon Stanford Ohio State Oklahoma Wisconsin LSU Boise State Alabama  2011 Alabama LSU Oklahoma State Oregon Arkansas USC Stanford Boise State South Carolina	2. 3. 4. 5. 6. 7. 8. 9. 10. 1. 2. 3. 4. 5. 6. 7. 8. 9. 9. 10.	Alabama Clemson Stanford Ohio State Oklahoma Michigan State TCU Houston Iowa Mississispi  2016 Clemson Alabama USC Washington Oklahoma Ohio State PENN STATE Florida State
1. 2. 3. 4. 5. 6. 7. 8. 9. 10. 1. 2. 3. 4. 5. 6. 6. 7. 8. 9. 10. 1. 2. 3. 4. 5. 6. 7. 8. 9. 10. 1. 1. 1. 1. 1. 1. 1. 1. 1. 1. 1. 1. 1.	Clemson Texas PENN STATE Pittsburgh SMU Georgia Alabama Miami (Fla.) North Carolina Washington  1982 PENN STATE SMU Nebraska Georgia UCLA Arizona State Washington Clemson Arkansas Pittsburgh	2. 3. 4. 5. 6. 7. 8. 9. 10.	Miami (Fla.) Florida State Oklahoma Syracuse LSU Nebraska Auburn Michigan State UCLA Texas A&M  1988 Notre Dame Miami (Fla.) Florida State Michigan West Virginia UCLA USC Auburn Clemson	2. 3. 4. 5. 6. 7. 8. 9. 10.  1. 2. 3. 4. 5. 6. 7. 8. 9.	Florida State Notre Dame Nebraska Auburn Florida Wisconsin West Virginia PENN STATE Texas A&M Arizona  1994 Nebraska PENN STATE Colorado Florida State Alabama Miami (Fla.) Florida Texas A&M Auburn Utah	1. 2. 3. 4. 5. 6. 6. 7. 8. 9. 10. 11. 2. 3. 4. 5. 6. 6. 7. 8. 9. 9. 10. 11. 11. 12. 13. 14. 15. 15. 16. 17. 18. 18. 18. 18. 18. 18. 18. 18. 18. 18	Florida State Virginia Tech Nebraska Wisconsin Michigan Kansas State Michigan State Alabama Tennessee Marshall PENN STATE  2000 Oklahoma Miami (Fla.) Washington Oregon State Florida State Virginia Tech Oregon Nebraska Kansas State	2. 3. 4. 5. 6. 7. 8. 9. 10.	Texas USC PENN STATE Ohio State West Virginia LSU Virginia Tech Alabama Notre Dame Georgia  2006 Florida Ohio State LSU USC Boise State Louisville Wisconsin Michigan Auburn	2. 3. 4. 5. 6. 7. 8. 9. 10.	Auburn TCU Oregon Stanford Ohio State Oklahoma Wisconsin LSU Boise State Alabama  2011 Alabama LSU Oklahoma State Oregon Arkansas USC Stanford Boise State South Carolina	2. 3. 4. 5. 6. 7. 8. 9. 10. 1. 2. 3. 4. 5. 6. 7. 8. 9. 9. 10.	Alabama Clemson Stanford Ohio State Oklahoma Michigan State TCU Houston Iowa Mississispi  2016 Clemson Alabama USC Washington Oklahoma Ohio State PENN STATE Florida State Wisconsin
1. 2. 3. 4. 5. 6. 7. 8. 9. 10. 1. 2. 3. 4. 5. 6. 6. 7. 8. 9. 10. 1. 2. 3. 4. 5. 6. 7. 8. 9. 10. 1. 1. 1. 1. 1. 1. 1. 1. 1. 1. 1. 1. 1.	Clemson Texas PENN STATE Pittsburgh SMU Georgia Alabama Miami (Fla.) North Carolina Washington  1982 PENN STATE SMU Nebraska Georgia UCLA Arizona State Washington Clemson Arkansas	2. 3. 4. 5. 6. 7. 8. 9. 10.	Miami (Fla.) Florida State Oklahoma Syracuse LSU Nebraska Auburn Michigan State UCLA Texas A&M  1988 Notre Dame Miami (Fla.) Florida State Michigan West Virginia UCLA USC Auburn Clemson Nebraska	2. 3. 4. 5. 6. 7. 8. 9. 10.  1. 2. 3. 4. 5. 6. 7. 8. 9.	Florida State Notre Dame Nebraska Auburn Florida Wisconsin West Virginia PENN STATE Texas A&M Arizona  1994 Nebraska PENN STATE Colorado Florida State Alabama Miami (Fla.) Florida Texas A&M Auburn	1. 2. 3. 4. 5. 6. 7. 8. 9. 10. 11. 2. 3. 4. 5. 6. 6. 7. 8.	Florida State Virginia Tech Nebraska Wisconsin Michigan Kansas State Michigan State Alabama Tennessee Marshall PENN STATE  2000 Oklahoma Miami (Fla.) Washington Oregon State Florida State Virginia Tech Oregon Nebraska	2. 3. 4. 5. 6. 7. 8. 9. 10.	Texas USC PENN STATE Ohio State West Virginia LSU Virginia Tech Alabama Notre Dame Georgia  2006 Florida Ohio State LSU USC Boise State Louisville Wisconsin Michigan Auburn West Virginia	2. 3. 4. 5. 6. 7. 8. 9. 10.	Auburn TCU Oregon Stanford Ohio State Oklahoma Wisconsin LSU Boise State Alabama  2011 Alabama LSU Oklahoma State Oregon Arkansas USC Stanford Boise State South Carolina	2. 3. 4. 5. 6. 7. 8. 9. 10. 1. 2. 3. 4. 5. 6. 7. 8. 9. 9. 10.	Alabama Clemson Stanford Ohio State Oklahoma Michigan State TCU Houston Iowa Mississispi  2016 Clemson Alabama USC Washington Oklahoma Ohio State PENN STATE Florida State Wisconsin
1. 2. 3. 4. 5. 6. 7. 8. 9. 10.	Clemson Texas PENN STATE Pittsburgh SMU Georgia Alabama Miami (Fla.) North Carolina Washington  1982 PENN STATE SMU Nebraska Georgia UCLA Arizona State Washington Clemson Arkansas Pittsburgh	2. 3. 4. 5. 6. 7. 8. 9. 10.	Miami (Fla.) Florida State Oklahoma Syracuse LSU Nebraska Auburn Michigan State UCLA Texas A&M  1988 Notre Dame Miami (Fla.) Florida State Michigan West Virginia UCLA USC Auburn Clemson Nebraska  1989 Miami (Fla.)	2. 3. 4. 5. 6. 7. 8. 9. 10.	Florida State Notre Dame Nebraska Auburn Florida Wisconsin West Virginia PENN STATE Texas A&M Arizona  1994 Nebraska PENN STATE Colorado Florida State Alabama Miami (Fla.) Florida Texas A&M Auburn Utah	1. 2. 3. 4. 5. 6. 6. 7. 8. 9. 10. 11. 2. 3. 4. 5. 6. 6. 7. 8. 9. 9. 10. 11. 11. 12. 13. 14. 15. 15. 16. 17. 18. 18. 18. 18. 18. 18. 18. 18. 18. 18	Florida State Virginia Tech Nebraska Wisconsin Michigan Kansas State Michigan State Alabama Tennessee Marshall PENN STATE  2000 Oklahoma Miami (Fla.) Washington Oregon State Florida State Virginia Tech Oregon Nebraska Kansas State	2. 3. 4. 5. 6. 7. 8. 9. 10.	Texas USC PENN STATE Ohio State West Virginia LSU Virginia Tech Alabama Notre Dame Georgia  2006 Florida Ohio State LSU USC Boise State Louisville Wisconsin Michigan Auburn West Virginia	2. 3. 4. 5. 6. 7. 8. 9. 10.	Auburn TCU Oregon Stanford Ohio State Oklahoma Wisconsin LSU Boise State Alabama  2011 Alabama LSU Oklahoma State Oregon Arkansas USC Stanford Boise State South Carolina	2. 3. 4. 5. 6. 7. 8. 9. 10. 1. 2. 3. 4. 5. 6. 7. 8. 9. 9. 10.	Alabama Clemson Stanford Ohio State Oklahoma Michigan State TCU Houston Iowa Mississispi  2016 Clemson Alabama USC Washington Oklahoma Ohio State PENN STATE Florida State Wisconsin
1. 2. 3. 4. 5. 6. 7. 8. 9. 10. 1. 2. 3. 4. 5. 6. 7. 8. 9. 10. 10. 11. 10. 11. 11. 11. 11. 11. 11	Clemson Texas PENN STATE Pittsburgh SMU Georgia Alabama Miami (Fla.) North Carolina Washington  1982 PENN STATE SMU Nebraska Georgia UCLA Arizona State Washington Clemson Arkansas Pittsburgh  1983 Miami (Fla.)	2. 3. 4. 5. 6. 7. 8. 9. 10.  1. 2. 3. 4. 5. 6. 7. 8. 9. 10.	Miami (Fla.) Florida State Oklahoma Syracuse LSU Nebraska Auburn Michigan State UCLA Texas A&M  1938 Notre Dame Miami (Fla.) Florida State Michigan West Virginia UCLA USC Auburn Clemson Nebraska  1938 Miami (Fla.) Notre Dame	2. 3. 4. 5. 6. 7. 8. 9. 10.  1. 2. 3. 4. 5. 6. 7. 8. 9. 10.	Florida State Notre Dame Nebraska Auburn Florida Wisconsin West Virginia PENN STATE Texas A&M Arizona  1994 Nebraska PENN STATE Colorado Florida State Alabama Miami (Fla.) Florida Texas A&M Auburn Utah  1995 Nebraska	1. 2. 3. 4. 5. 6. 6. 7. 8. 9. 10. 11. 2. 3. 4. 5. 6. 6. 7. 8. 9. 9. 10. 11. 11. 12. 13. 14. 15. 15. 16. 17. 18. 18. 18. 18. 18. 18. 18. 18. 18. 18	Florida State Virginia Tech Nebraska Wisconsin Michigan Kansas State Michigan State Alabama Tennessee Marshall PENN STATE  2000 Oklahoma Miami (Fla.) Washington Oregon State Florida State Virginia Tech Oregon Nebraska Kansas State Florida	2. 3. 4. 5. 6. 7. 8. 9. 10.	Texas USC PENN STATE Ohio State West Virginia LSU Virginia Tech Alabama Notre Dame Georgia  2006 Florida Ohio State LSU USC Boise State Louisville Wisconsin Michigan Auburn West Virginia	2. 3. 4. 5. 6. 7. 8. 9. 10.	Auburn TCU Oregon Stanford Ohio State Oklahoma Wisconsin LSU Boise State Alabama  2011 Alabama LSU Oklahoma State Oregon Arkansas USC Stanford Boise State South Carolina	2. 3. 4. 5. 6. 7. 8. 9. 10. 1. 2. 3. 4. 5. 6. 7. 8. 9. 9. 10.	Alabama Clemson Stanford Ohio State Oklahoma Michigan State TCU Houston Iowa Mississispi  2016 Clemson Alabama USC Washington Oklahoma Ohio State PENN STATE Florida State Wisconsin
1. 2. 3. 4. 5. 6. 7. 8. 9. 10.	Clemson Texas PENN STATE Pittsburgh SMU Georgia Alabama Miami (Fla.) North Carolina Washington  1982 PENN STATE SMU Nebraska Georgia UCLA Arizona State Washington Clemson Arkansas Pittsburgh  1983 Miami (Fla.) Nebraska	2. 3. 4. 5. 6. 7. 8. 9. 10.  1. 2. 3. 4. 5. 6. 7. 8. 9. 10.	Miami (Fla.) Florida State Oklahoma Syracuse LSU Nebraska Auburn Michigan State UCLA Texas A&M  1988 Notre Dame Miami (Fla.) Florida State Michigan West Virginia UCLA USC Auburn Clemson Nebraska  1989 Miami (Fla.) Notre Dame Florida State	2. 3. 4. 5. 6. 7. 8. 9. 10.  1. 2. 3. 4. 5. 6. 7. 8. 9. 10.	Florida State Notre Dame Nebraska Auburn Florida Wisconsin West Virginia PENN STATE Texas A&M Arizona  1994 Nebraska PENN STATE Colorado Florida State Alabama Miami (Fla.) Florida Texas A&M Auburn Utah  1995 Nebraska Florida	1. 2. 3. 4. 5. 6. 7. 8. 9. 10. 11.	Florida State Virginia Tech Nebraska Wisconsin Michigan Kansas State Michigan State Alabama Tennessee Marshall PENN STATE  2000 Oklahoma Miami (Fla.) Washington Oregon State Florida State Virginia Tech Oregon Nebraska Kansas State Florida	2. 3. 4. 5. 6. 7. 8. 9. 10.	Texas USC PENN STATE Ohio State West Virginia LSU Virginia Tech Alabama Notre Dame Georgia  2006 Florida Ohio State LSU USC Boise State Louisville Wisconsin Michigan Auburn West Virginia	2. 3. 4. 5. 6. 7. 8. 9. 10.	Auburn TCU Oregon Stanford Ohio State Oklahoma Wisconsin LSU Boise State Alabama  2011 Alabama LSU Oklahoma State Oregon Arkansas USC Stanford Boise State South Carolina	2. 3. 4. 5. 6. 7. 8. 9. 10. 1. 2. 3. 4. 5. 6. 7. 8. 9. 9. 10.	Alabama Clemson Stanford Ohio State Oklahoma Michigan State TCU Houston Iowa Mississispi  2016 Clemson Alabama USC Washington Oklahoma Ohio State PENN STATE Florida State Wisconsin
1. 2. 3. 4. 5. 6. 7. 8. 9. 10. 1. 2. 3. 4. 5. 6. 7. 8. 9. 10. 10. 11. 10. 11. 11. 11. 11. 11. 11	Clemson Texas PENN STATE Pittsburgh SMU Georgia Alabama Miami (Fla.) North Carolina Washington  1982 PENN STATE SMU Nebraska Georgia UCLA Arizona State Washington Clemson Arkansas Pittsburgh  1983 Miami (Fla.)	2. 3. 4. 5. 6. 7. 8. 9. 10.  1. 2. 3. 4. 5. 6. 7. 8. 9. 10.	Miami (Fla.) Florida State Oklahoma Syracuse LSU Nebraska Auburn Michigan State UCLA Texas A&M  1938 Notre Dame Miami (Fla.) Florida State Michigan West Virginia UCLA USC Auburn Clemson Nebraska  1938 Miami (Fla.) Notre Dame	2. 3. 4. 5. 6. 7. 8. 9. 10.  1. 2. 3. 4. 5. 6. 7. 8. 9. 10.	Florida State Notre Dame Nebraska Auburn Florida Wisconsin West Virginia PENN STATE Texas A&M Arizona  1994 Nebraska PENN STATE Colorado Florida State Alabama Miami (Fla.) Florida Texas A&M Auburn Utah  1995 Nebraska	1. 2. 3. 4. 5. 6. 6. 7. 8. 9. 10. 11. 2. 3. 4. 5. 6. 6. 7. 8. 9. 9. 10. 11. 11. 12. 13. 14. 15. 15. 16. 17. 18. 18. 18. 18. 18. 18. 18. 18. 18. 18	Florida State Virginia Tech Nebraska Wisconsin Michigan Kansas State Michigan State Alabama Tennessee Marshall PENN STATE  2000 Oklahoma Miami (Fla.) Washington Oregon State Florida State Virginia Tech Oregon Nebraska Kansas State Florida	2. 3. 4. 5. 6. 7. 8. 9. 10.	Texas USC PENN STATE Ohio State West Virginia LSU Virginia Tech Alabama Notre Dame Georgia  2006 Florida Ohio State LSU USC Boise State Louisville Wisconsin Michigan Auburn West Virginia	2. 3. 4. 5. 6. 7. 8. 9. 10.	Auburn TCU Oregon Stanford Ohio State Oklahoma Wisconsin LSU Boise State Alabama  2011 Alabama LSU Oklahoma State Oregon Arkansas USC Stanford Boise State South Carolina	2. 3. 4. 5. 6. 7. 8. 9. 10. 1. 2. 3. 4. 5. 6. 7. 8. 9. 9. 10.	Alabama Clemson Stanford Ohio State Oklahoma Michigan State TCU Houston Iowa Mississispi  2016 Clemson Alabama USC Washington Oklahoma Ohio State PENN STATE Florida State Wisconsin
1. 2. 3. 4. 5. 6. 7. 8. 9. 10. 5. 6. 7. 8. 9. 10. 5. 6. 7. 8. 9. 10. 5. 6. 7. 8. 9. 10. 5. 6. 7. 8. 9. 10. 5. 6. 6. 7. 8. 9. 10. 5. 6. 6. 7. 8. 9. 10. 6. 6. 7. 8. 9. 10. 6. 6. 7. 8. 9. 10. 6. 6. 6. 7. 8. 9. 10. 6. 6. 6. 7. 8. 9. 10. 6. 6. 6. 7. 8. 9. 10. 6. 6. 6. 7. 8. 9. 10. 6. 6. 6. 6. 7. 8. 9. 10. 6. 6. 6. 6. 7. 8. 9. 10. 6. 6. 6. 6. 7. 8. 9. 10. 6. 6. 6. 6. 6. 7. 8. 9. 10. 6. 6. 6. 6. 7. 8. 9. 10. 6. 6. 6. 6. 6. 7. 8. 9. 10. 6. 6. 6. 6. 7. 8. 9. 10. 6. 6. 6. 6. 6. 7. 8. 9. 10. 6. 6. 6. 6. 6. 6. 6. 6. 6. 6. 6. 6. 6.	Clemson Texas PENN STATE Pittsburgh SMU Georgia Alabama Miami (Fla.) North Carolina Washington  1982 PENN STATE SMU Nebraska Georgia UCLA Arizona State Washington Clemson Arkansas Pittsburgh  1983 Miami (Fla.) Nebraska Auburm	2. 3. 4. 5. 6. 7. 8. 9. 10.  1. 2. 3. 4. 5. 6. 7. 8. 9. 10.	Miami (Fla.) Florida State Oklahoma Syracuse LSU Nebraska Auburn Michigan State UCLA Texas A&M  1988 Notre Dame Miami (Fla.) Florida State Michigan West Virginia UCLA USC Auburn Clemson Nebraska  1989 Miami (Fla.) Notre Dame Florida State Colorado	2. 3. 4. 5. 6. 7. 8. 9. 10.  1. 2. 3. 4. 5. 6. 7. 8. 9. 10.	Florida State Notre Dame Nebraska Auburn Florida Wisconsin West Virginia PENN STATE Texas A&M Arizona  1994 Nebraska PENN STATE Colorado Florida State Alabama Miami (Fla.) Florida Texas A&M Auburn Utah  1995 Nebraska Florida Tennessee	1. 2. 3. 4. 5. 6. 7. 8. 9. 10. 11. 2. 3. 4. 5. 6. 7. 8. 9. 10. 11. 1. 1. 2. 3. 4. 7. 8. 9. 10. 11. 1. 1. 1. 1. 1. 1. 1. 1. 1. 1. 1. 1	Florida State Virginia Tech Nebraska Wisconsin Michigan Kansas State Michigan State Alabama Tennessee Marshall PENN STATE  2000 Oklahoma Miami (Fla.) Washington Oregon State Florida State Virginia Tech Oregon Nebraska Kansas State Florida  2001 Miami (Fla.)	2. 3. 4. 5. 6. 7. 8. 9. 10.	Texas USC PENN STATE Ohio State West Virginia LSU Virginia Tech Alabama Notre Dame Georgia  2006 Florida Ohio State LSU USC Boise State Louisville Wisconsin Michigan Auburn West Virginia	2. 3. 4. 5. 6. 7. 8. 9. 10.	Auburn TCU Oregon Stanford Ohio State Oklahoma Wisconsin LSU Boise State Alabama  2011 Alabama LSU Oklahoma State Oregon Arkansas USC Stanford Boise State South Carolina	2. 3. 4. 5. 6. 7. 8. 9. 10. 1. 2. 3. 4. 5. 6. 7. 8. 9. 9. 10.	Alabama Clemson Stanford Ohio State Oklahoma Michigan State TCU Houston Iowa Mississispi  2016 Clemson Alabama USC Washington Oklahoma Ohio State PENN STATE Florida State Wisconsin
1. 2. 3. 4. 5. 6. 6. 7. 8. 9. 10. 1. 2. 3. 4. 5. 6. 6. 7. 8. 9. 10. 1. 2. 3. 4. 4. 5. 6. 7. 8. 9. 10. 1. 2. 3. 4. 6. 7. 8. 9. 10. 1. 2. 6. 7. 8. 9. 10. 1. 6. 7. 8. 9. 10. 1. 6. 7. 8. 9. 10. 1. 6. 7. 8. 9. 10. 1. 6. 7. 8. 9. 10. 1. 6. 7. 7. 7. 8. 9. 10. 1. 6. 7. 7. 7. 8. 9. 10. 1. 6. 7. 7. 7. 8. 9. 10. 1. 6. 7. 7. 7. 8. 9. 10. 1. 6. 7. 7. 7. 8. 9. 10. 1. 6. 7. 7. 7. 8. 9. 10. 1. 6. 7. 7. 7. 8. 9. 10. 1. 6. 7. 7. 7. 7. 7. 7. 7. 7. 7. 7. 7. 7. 7.	Clemson Texas PENN STATE Pittsburgh SMU Georgia Alabama Miami (Fla.) North Carolina Washington  1982 PENN STATE SMU Nebraska Georgia UCLA Arizona State Washington Clemson Arkansas Pittsburgh  1983 Miami (Fla.) Nebraska Auburn Georgia	2. 3. 4. 5. 6. 7. 8. 9. 10.  1. 2. 3. 4. 5. 6. 7. 8. 9. 10.	Miami (Fla.) Florida State Oklahoma Syracuse LSU Nebraska Auburn Michigan State UCLA Texas A&M  1988 Notre Dame Miami (Fla.) Florida State Michigan West Virginia UCLA USC Auburn Clemson Nebraska  1989 Miami (Fla.) Notre Dame Florida State Michigan UCLA USC Auburn Clemson Nebraska	2. 3. 4. 5. 6. 7. 8. 9. 10.  1. 2. 3. 4. 5. 6. 7. 8. 9. 10.	Florida State Notre Dame Nebraska Auburn Florida Wisconsin West Virginia PENN STATE Texas A&M Arizona  1994 Nebraska PENN STATE Colorado Florida State Alabama Miami (Fla.) Florida Texas A&M Auburn Utah  1995 Nebraska Florida Tennessee Florida State	1. 2. 3. 4. 5. 6. 7. 8. 9. 10. 11. 2. 3. 4. 5. 6. 7. 8. 9. 10. 11. 2. 3. 4. 5. 6. 7. 8. 9. 10. 10. 11. 2. 3. 4. 5. 6. 7. 8. 9. 10. 10. 11. 2. 3. 10. 10. 11. 2. 11. 2. 11. 2. 11. 2. 11. 2. 11. 2. 11. 2. 11. 11	Florida State Virginia Tech Nebraska Wisconsin Michigan Kansas State Michigan State Alabama Tennessee Marshall PENN STATE  2000  Oklahoma Miami (Fla.) Washington Oregon State Florida State Virginia Tech Oregon Nebraska Kansas State Florida  2001  Miami (Fla.) Oregon	2. 3. 4. 5. 6. 7. 8. 9. 10.	Texas USC PENN STATE Ohio State West Virginia LSU Virginia Tech Alabama Notre Dame Georgia  2006 Florida Ohio State LSU USC Boise State Louisville Wisconsin Michigan Auburn West Virginia	2. 3. 4. 5. 6. 7. 8. 9. 10.	Auburn TCU Oregon Stanford Ohio State Oklahoma Wisconsin LSU Boise State Alabama  2011 Alabama LSU Oklahoma State Oregon Arkansas USC Stanford Boise State South Carolina	2. 3. 4. 5. 6. 7. 8. 9. 10. 1. 2. 3. 4. 5. 6. 7. 8. 9. 9. 10.	Alabama Clemson Stanford Ohio State Oklahoma Michigan State TCU Houston Iowa Mississispi  2016 Clemson Alabama USC Washington Oklahoma Ohio State PENN STATE Florida State Wisconsin
1. 2. 3. 4. 5. 6. 7. 8. 9. 10. 11. 2. 3. 4. 5. 6. 7. 8. 9. 10. 10. 11. 2. 3. 4. 5. 6. 7. 8. 9. 10. 11. 21. 32. 33. 44. 55. 65. 10. 10. 11. 22. 33. 44. 55. 10. 10. 10. 10. 10. 10. 10. 10. 10. 10	Clemson Texas PENN STATE Pittsburgh SMU Georgia Alabama Miami (Fla.) North Carolina Washington  1982 PENN STATE SMU Nebraska Georgia UCLA Arizona State Washington Clemson Arkansas Pittsburgh  1983 Miami (Fla.) Nebraska Auburm Georgia Texas	2. 3. 4. 5. 6. 7. 8. 9. 10.  1. 2. 3. 4. 5. 6. 7. 8. 9. 10.	Miami (Fla.) Florida State Oklahoma Syracuse LSU Nebraska Auburn Michigan State UCLA Texas A&M  1988 Notre Dame Miami (Fla.) Florida State Michigan West Virginia UCLA USC Auburn Clemson Nebraska  1989 Miami (Fla.) Notre Dame Florida State Colorado Tennessee Auburn	2. 3. 4. 5. 6. 7. 8. 9. 10.  1. 2. 3. 4. 5. 6. 7. 8. 9. 10.	Florida State Notre Dame Nebraska Auburn Florida Wisconsin West Virginia PENN STATE Texas A&M Arizona  1994 Nebraska PENN STATE Colorado Florida State Alabama Miami (Fla.) Florida Texas A&M Auburn Utah  1995 Nebraska Florida Tennessee Florida State Colorado	1. 2. 3. 4. 5. 6. 7. 8. 9. 10. 11. 2. 3. 4. 5. 6. 7. 8. 9. 10. 11. 2. 3. 4. 5. 6. 7. 8. 9. 10. 11. 2. 3. 4. 6. 7. 8. 9. 10. 11. 1. 2. 3. 1. 2. 3. 11. 2. 3. 11. 2. 3. 11. 2. 3. 11. 2. 3. 11. 2. 3. 11. 2. 3. 11. 2. 3. 11. 2. 3. 11. 2. 3. 11. 21. 3. 11. 21. 3. 11. 21. 31. 31. 11. 21. 31. 31. 31. 31. 31. 31. 31. 31. 31. 3	Florida State Virginia Tech Nebraska Wisconsin Michigan Kansas State Michigan State Alabama Tennessee Marshall PENN STATE  2000 Oklahoma Miami (Fla.) Washington Oregon State Florida State Virginia Tech Oregon Nebraska Kansas State Florida  2001 Miami (Fla.) Oregon Florida	2. 3. 4. 5. 6. 7. 8. 9. 10.	Texas USC PENN STATE Ohio State West Virginia LSU Virginia Tech Alabama Notre Dame Georgia  2006 Florida Ohio State LSU USC Boise State Louisville Wisconsin Michigan Auburn West Virginia	2. 3. 4. 5. 6. 7. 8. 9. 10.	Auburn TCU Oregon Stanford Ohio State Oklahoma Wisconsin LSU Boise State Alabama  2011 Alabama LSU Oklahoma State Oregon Arkansas USC Stanford Boise State South Carolina	2. 3. 4. 5. 6. 7. 8. 9. 10. 1. 2. 3. 4. 5. 6. 7. 8. 9. 9. 10.	Alabama Clemson Stanford Ohio State Oklahoma Michigan State TCU Houston Iowa Mississispi  2016 Clemson Alabama USC Washington Oklahoma Ohio State PENN STATE Florida State Wisconsin
1. 2. 3. 4. 5. 6. 6. 7. 8. 9. 10. 1. 2. 3. 4. 5. 6. 6. 7. 8. 9. 10. 1. 2. 3. 4. 4. 5. 6. 7. 8. 9. 10. 1. 2. 3. 4. 6. 7. 8. 9. 10. 1. 2. 6. 7. 8. 9. 10. 1. 6. 7. 8. 9. 10. 1. 6. 7. 8. 9. 10. 1. 6. 7. 8. 9. 10. 1. 6. 7. 8. 9. 10. 1. 6. 7. 7. 7. 8. 9. 10. 1. 6. 7. 7. 7. 8. 9. 10. 1. 6. 7. 7. 7. 8. 9. 10. 1. 6. 7. 7. 7. 8. 9. 10. 1. 6. 7. 7. 7. 8. 9. 10. 1. 6. 7. 7. 7. 8. 9. 10. 1. 6. 7. 7. 7. 8. 9. 10. 1. 6. 7. 7. 7. 7. 7. 7. 7. 7. 7. 7. 7. 7. 7.	Clemson Texas PENN STATE Pittsburgh SMU Georgia Alabama Miami (Fla.) North Carolina Washington  1982 PENN STATE SMU Nebraska Georgia UCLA Arizona State Washington Clemson Arkansas Pittsburgh  1983 Miami (Fla.) Nebraska Auburn Georgia	2. 3. 4. 5. 6. 7. 8. 9. 10.  1. 2. 3. 4. 5. 6. 7. 8. 9. 10.	Miami (Fla.) Florida State Oklahoma Syracuse LSU Nebraska Auburn Michigan State UCLA Texas A&M  1988 Notre Dame Miami (Fla.) Florida State Michigan West Virginia UCLA USC Auburn Clemson Nebraska  1989 Miami (Fla.) Notre Dame Florida State Michigan UCLA USC Auburn Clemson Nebraska	2. 3. 4. 5. 6. 7. 8. 9. 10.  1. 2. 3. 4. 5. 6. 7. 8. 9. 10.	Florida State Notre Dame Nebraska Auburn Florida Wisconsin West Virginia PENN STATE Texas A&M Arizona  1994 Nebraska PENN STATE Colorado Florida State Alabama Miami (Fla.) Florida Texas A&M Auburn Utah  1995 Nebraska Florida Tennessee Florida State	1. 2. 3. 4. 5. 6. 7. 8. 9. 10. 11. 2. 3. 4. 5. 6. 7. 8. 9. 10. 11. 2. 3. 4. 5. 6. 7. 8. 9. 10. 10. 11. 2. 3. 4. 5. 6. 7. 8. 9. 10. 10. 11. 2. 3. 10. 10. 11. 2. 11. 2. 11. 2. 11. 2. 11. 2. 11. 2. 11. 2. 11. 11	Florida State Virginia Tech Nebraska Wisconsin Michigan Kansas State Michigan State Alabama Tennessee Marshall PENN STATE  2000  Oklahoma Miami (Fla.) Washington Oregon State Florida State Virginia Tech Oregon Nebraska Kansas State Florida  2001  Miami (Fla.) Oregon	2. 3. 4. 5. 6. 7. 8. 9. 10.	Texas USC PENN STATE Ohio State West Virginia LSU Virginia Tech Alabama Notre Dame Georgia  2006 Florida Ohio State LSU USC Boise State Louisville Wisconsin Michigan Auburn West Virginia	2. 3. 4. 5. 6. 7. 8. 9. 10.	Auburn TCU Oregon Stanford Ohio State Oklahoma Wisconsin LSU Boise State Alabama  2011 Alabama LSU Oklahoma State Oregon Arkansas USC Stanford Boise State South Carolina	2. 3. 4. 5. 6. 7. 8. 9. 10. 1. 2. 3. 4. 5. 6. 7. 8. 9. 9. 10.	Alabama Clemson Stanford Ohio State Oklahoma Michigan State TCU Houston Iowa Mississispi  2016 Clemson Alabama USC Washington Oklahoma Ohio State PENN STATE Florida State Wisconsin
1. 2. 3. 4. 5. 6. 7. 8. 9. 10. 11. 2. 3. 4. 5. 6. 7. 8. 9. 10. 10. 11. 2. 3. 4. 5. 6. 7. 8. 9. 10. 11. 21. 32. 33. 44. 55. 65. 10. 10. 11. 22. 33. 44. 55. 10. 10. 10. 10. 10. 10. 10. 10. 10. 10	Clemson Texas PENN STATE Pittsburgh SMU Georgia Alabama Miami (Fla.) North Carolina Washington  1982 PENN STATE SMU Nebraska Georgia UCLA Arizona State Washington Clemson Arkansas Pittsburgh  1983 Miami (Fla.) Nebraska Auburm Georgia Texas	2. 3. 4. 5. 6. 7. 8. 9. 10.  1. 2. 3. 4. 5. 6. 7. 8. 9. 10.	Miami (Fla.) Florida State Oklahoma Syracuse LSU Nebraska Auburn Michigan State UCLA Texas A&M  1988 Notre Dame Miami (Fla.) Florida State Michigan West Virginia UCLA USC Auburn Clemson Nebraska  1989 Miami (Fla.) Notre Dame Florida State Colorado Tennessee Auburn	2. 3. 4. 5. 6. 7. 8. 9. 10.  1. 2. 3. 4. 5. 6. 7. 8. 9. 10.	Florida State Notre Dame Nebraska Auburn Florida Wisconsin West Virginia PENN STATE Texas A&M Arizona  1994 Nebraska PENN STATE Colorado Florida State Alabama Miami (Fla.) Florida Texas A&M Auburn Utah  1995 Nebraska Florida Tennessee Florida State Colorado	1. 2. 3. 4. 5. 6. 7. 8. 9. 10. 11. 2. 3. 4. 5. 6. 7. 8. 9. 10. 11. 2. 3. 4. 5. 6. 7. 8. 9. 10. 11. 2. 3. 4. 6. 7. 8. 9. 10. 11. 1. 2. 3. 1. 2. 3. 11. 2. 3. 11. 2. 3. 11. 2. 3. 11. 2. 3. 11. 2. 3. 11. 2. 3. 11. 2. 3. 11. 2. 3. 11. 2. 3. 11. 21. 3. 11. 21. 3. 11. 21. 31. 31. 11. 21. 31. 31. 31. 31. 31. 31. 31. 31. 31. 3	Florida State Virginia Tech Nebraska Wisconsin Michigan Kansas State Michigan State Alabama Tennessee Marshall PENN STATE  2000 Oklahoma Miami (Fla.) Washington Oregon State Florida State Virginia Tech Oregon Nebraska Kansas State Florida  2001 Miami (Fla.) Oregon Florida	2. 3. 4. 5. 6. 7. 8. 9. 10.	Texas USC PENN STATE Ohio State West Virginia LSU Virginia Tech Alabama Notre Dame Georgia  2006 Florida Ohio State LSU USC Boise State Louisville Wisconsin Michigan Auburn West Virginia	2. 3. 4. 5. 6. 7. 8. 9. 10.	Auburn TCU Oregon Stanford Ohio State Oklahoma Wisconsin LSU Boise State Alabama  2011 Alabama LSU Oklahoma State Oregon Arkansas USC Stanford Boise State South Carolina	2. 3. 4. 5. 6. 7. 8. 9. 10.	Alabama Clemson Stanford Ohio State Oklahoma Michigan State TCU Houston Iowa Mississispi  2016 Clemson Alabama USC Washington Oklahoma Ohio State PENN STATE Florida State Wisconsin

Oklahoma

Nebraska

Colorado

Washington St.

LSU

6.

7.

8.

9.

10.

Northwestern

Virginia Tech

PENN STATE

Kansas

8.

9.

10.

1990 1996 2002 2007 2012

9. Alabama

PENN STATE

10. Illinois

15.

8. 9.

10.

Michigan

Ohio State

Illinois

#### **Coaches Poll**

Voting by a panel of college head coaches; known as the CNN/USA Today poll from 1991 to 1996; ESPN/USA Today poll from 1997-2004: USA Today poll from 2005-14 and Amway poll from 2015-present.

### 1991

- Washington
- 2. Miami (Fla.)
- 3. PENN STATE
- 4 Florida State
- 5. Alahama
- Michigan
- 7. California
- Florida 8. 9 East Carolina
- 10. lowa

#### 1992

- 1. Alahama
- 2. Florida State
- Miami (Fla.) 3. Notre Dame
- 4. 5. Michigan
- 6. Texas A&M Svracuse
- 8. Georgia
- Stanford 9.
- 10. Washington 24. **PENN STATE**

#### 1993

- 1. Florida State Notre Dame
- Nebraska 3.
- Florida 4.
- 5. Wisconsin
- West Virginia 6.
- PENN STATE 7.
- Texas A&M 8.
- 9. Arizona 10. Ohio State

## 1994

- 1. Nehraska 2. **PENN STATE**
- 3. Colorado
- Alabama 4.
- 5. Florida State
- 6. Miami (Fla.)
- 7. Florida
- 8. Utah
- 9. Ohio State
- 10. BYU

### 1995

- 1 Nehraska
- 2. Tennessee Florida
- 4. Colorado
- Florida State 5.
- 6. Kansas State
- 7. Northwestern
- Ohio State
- 9. Virginia Tech
- 10 Kansas
- PENN STATE 12

#### 1 Florida

- 2. Ohio State
- Florida State 3.
- 4. Arizona State 5. BYU
- 6. Nebraska 7. PENN STATE
- 8. Colorado
- 9. Tennessee 10. North Carolina

- 1. Nebraska
- 2. Michigan
- 3. Florida State 4. North Carolina
- UCLA 5.
- 6. Florida
- 7. Kansas State
- 8. Tennessee
- 9. Washington St. 10. Georgia
- PENN STATE 17.

- 1. Tennessee
- 2. Ohio State 3. Florida State
- 4. Arizona
- 5. Wisconsin Florida
- 6. 7. Tulane
- 8. UCLA
- 9. Kansas State
- 10. Air Force **PENN STATE** 15.

## 1.

- Florida State Nebraska
- 2. 3. Virginia Tech
- 4. Wisconsin
- Michigan 5.
- Kansas State
- 6. 7. Michigan State
- 8. Alabama
- 9. Tennessee
- 10. Marshall
- 11.

### **PENN STATE**

## 2000

- 1 Oklahoma
- 2. Miami (Fla.)
- Washington 3.
- 4. Florida State
- Oregon State 5.
- 6. Virginia Tech 7. Nebraska
- 8. Kansas State
- 9. Oregon
- 10. Michigan

## 2001

- Miami (Fla.) 1.
- 2 Oregon
- 3. Florida
- 4. Tennessee
- 5. Texas
- Oklahoma 6.
- 7. Nebraska
- 8. LSU 9.
- Colorado 10. Maryland

### 2002

- Ohio State Miami (Fla )
- 2.
- Georgia

1

- 4.
- 5. Oklahoma
- 6. Kansas State
- 7. Texas
- lowa 9. Michigan
- 10. Washington St. PENN STATE 15.

## 2003

- 1. LSU
- 2. USC
- 3. Oklahoma
- 4. Ohio State 5. Miami (Fla.)
- 6. Georgia
- 7. Michigan 8.
- 9. Washington St. 10. Florida State

- 2004 USC 1.
- 2. Auburn
- 3. Oklahoma
- 4. Texas
- 5. Utah
- 6. Georgia
- 7. Louisville
- 8. California

Virginia Tech

2005

10.

- Texas 1. 2. USC
- PENN STATE 3.
- 4. Ohio State
- 5. LSU
- West Virginia 6.
- 7 Virginia Tech
- 8. Alabama
- 9. TCU 10. Georgia

- 2006 Florida
- Ohio State 2.
- 3 LSU USC
- 4. 5. Wisconsin
- 6. **Boise State**
- 7. Louisville 8 Auburn
- 9. Michigan
- 10. West Virginia PENN STATE 25.

- 2007 1.
- LSU USC
- 2. 3 Georgia
- 4. Ohio State 5. Missouri
- 6. West Virginia 7 Kansas
- 8 Oklahoma

9.

Virginia Tech 10. Texas 25. PENN STATE

## 2008

- 1 Florida
- 2. USC
- 3 Texas
- 4. Utah
- **Oklahoma** 5. Alahama 6.
- 7. TCU
- **PENN STATE** 8. 9. Oregon
- 10. Georgia

### 2009

- Alabama 1.
- 2. Texas 3. Florida
- **Boise State** 4.
- Ohio State 5. TCU 6.
- 7. lowa **PENN STATE**
- 8. 9. Cincinnati

# Virginia Tech

2010 Auburn

10.

- 1. TCU 2.
- 3. Oregon 4. Stanford
- Ohio State 5. Oklahoma 6.
- 7. **Boise State**
- 8. LSU 9 Wisconsin

Oklahoma State

- 2011 Alabama
- 1. 2. LSU 3. Oklahoma State
- 4. Oregon
- 5. Arkansas 6. Boise State
- Stanford 7. 8 South Carolina

### Michigan Michigan State

2012

9

10.

5.

9

10.

- 1. Alabama
- 2. Oregon Notre Dame 3.
- 4 Georgia

Texas A&M

- Stanford 7. South Carolina
- Florida State 8. Clemson

## Florida

- 2013 Florida State 1.
- 2. Auburn 3. Michigan State
- South Carolina 4. Missouri
- 6. Oklahoma Clemson

5

8.

Oregon 9 10. Ohio State Stanford

Alabama

## 2014

- 2. Oregon

1

- 3.
- 4. Alabama
- Michigan State
- 5.
- Florida State Georgia Tech
- Baylor
- 9. Georgia 10. UCLA

- 2. Clemson
- 3. Stanford
- Oklahoma 5.
- 6.
- 8. Houston 9. Mississippi

- 2016
- 1. Alabama 2.
- 3. Oklahoma
- 5. USC
- 6. Ohio State PENN STATE 7.

#### 9. Wisconsin 10. Michigan

## **College Football Plavoff**

- Voting by the College Football Playoff Selection Committee.
  - 2014
  - 1. Alabama

  - 4 Ohio State
  - TCU
  - 7. Mississippi State 8. Michigan State
  - 2015 Clemson 1.
  - Alabama 2. 3. Michigan State
  - 4. Oklahoma
  - Ohio State 7. 8. Notre Dame
  - 2016 Alahama 1

Clemson

Michigan

Oklahoma

Wisconsin

PENN STATE 5.

2.

6.

7.

8. 9. USC

- Ohio State
- TCU

- 6. 7.
- 8.
- Alabama 1.
- 4. Ohio State
- Michigan State
- 7. TCU
- 10. lowa

- 4. Washington
- 8. Florida State

- 2. Oregon Florida State 3.
- 5. Baylor

#### 9 Mississippi 10. Arizona

- 5. lowa 6. Stanford

#### 9. Florida State 10. North Carolina

- 3. Ohio State 4. Washington
- 10. Colorado

## **United Press**

head coaches.

7.

8.

9.

10.

2.

6.

9.

10.

1.

2.

4.

5.

8

9.

2.

3.

6.

8.

9

2.

3.

4.

5.

6.

9.

10.

16.

2.

3.

6.

7.

8.

9

10.

International Voting by a panel of college

- 1950
- Oklahoma 1. 2. Texas
- 3. Tennessee
- 4. California
- 5. Army Michigan 6.
  - Kentucky Princeton 1.
  - 2. Michigan State

- 1951
- Tennessee 1. Michigan State

Ohio State

- 3. Illinois
- 4. Maryland 5. Georgia Tech Princeton
- 7 Stanford 8. Wisconsin

# Baylor

952 Michigan State

Georgia Tech

- Notre Dame 3 Oklahoma
- USC 6. UCLA 7 Mississinni
- Alabama 10. Wisconsin 1953

Tennessee

Notre Dame

Georgia Tech

Michigan State

- Maryland
- 4. LICI A 5. Oklahoma Rice

#### Illinois 7. Texas

- 10. lowa
- 1954 1. UCI A Ohio State

Oklahoma

Notre Dame

Navy Mississippi 7. Army 8. Arkansas Miami (Fla.)

Wisconsin

Oklahoma

Michigan State

PENN STATE

## 1955

- Maryland UCLA 4. 5. Ohio State TCU
  - Notre Dame Mississippi

Georgia Tech

Auburn

### 2. Tennessee

1

Georgia Tech

Oklahoma

- 4. Texas A&M 5.
- Miami (Fla.) 6.
- 7. Michigan
- 8. Syracuse 9. Minnesota 10. Michigan State

## 1957

- Ohio State Auburn
- 3. Michigan State
- Oklahoma
- 4. lowa
- 5. Navv 6.

7. Rice

- 8. 10.
- 1958 LSU
- 3. Army
- Wisconsin 6. Ohio State 7.

Air Force

- 10. Syracuse
- 1. Syracuse Mississippi
- 4. Texas 5. Georgia
- 8. 9. Arkansas
- 10. Clemson 14 **PENN STATE**
- 1960
- Missouri

#### Kansas State Alabama

- Alabama Ohio State
- Minnesota 6. 7. Colorado
- 10.

#### Mississippi Notre Dame

Texas A&M

- 1. 2. lowa
- 4. Auburn **Oklahoma** 5.
- 9. TCU

8.

2.

6.

7.

1.

7.

8

9

10.

2.

8

9

- 1959
- LSU 3.
  - Washington TCII

Wisconsin

- Minnesota lowa 2. Mississinni 3
- Washington 6. Navy Arkansas

Ohio State

- 1961
- LSU 3. 4 Texas 5. Mississippi
- Utah State **PENN STATE**

#### 1962

- 1. USC
- 2. Wisconsin
- 3. Mississippi
- 4. Texas
- 5. Alabama
- 6. Arkansas
- 7. **Oklahoma**
- 8. LSU PENN STATE 9.
- 10. Minnesota

## 1963

- 1. Texas
- 2. Navy
- Pittsburgh 3.
- 4. Illinois
- 5. Nebraska
- 6. Auburn
- 7. Mississippi 8. Oklahoma
- Alabama 9.
- 10 Michigan State
- PENN STATE 16.

#### 1964

- 1. Alabama
- 2. Arkansas Notre Dame
- 3. Michigan 4.
- 5. Texas
- 6. Nebraska LSU
- 8. Oregon State
- 9. Ohio State
- 10 USC
- 14. PENN STATE

## 1965

- Michigan State
- 2. Arkansas 3. Nebraska
- Alabama 4.
- 5. LICI A
- 6. Missouri
- 7. Tennessee
- 8. Notre Dame
- 9. USC
- 10. Texas Tech

### 1966

- 1. Notre Dame
- 2. Michigan State
- Alabama
- 4. Georgia 5. UCLA
- 6. Purdue
- 7. Nebraska
- Georgia Tech
- SMU 9.
- Miami (Fla.) 10.

#### 1967

- 1. USC
- 2. Tennessee **Oklahoma** 3.
- 4. Notre Dame
- Wyoming
- 5.
- 6. Indiana 7. Alabama
- 8. Oregon State
- 9. Nebraska 10. LSU

- 1. Ohio State
- 2. USC PENN STATE
- 3. 4. Georgia
- 5. Texas
- 6. Kansas
- 7. Tennessee
- 8. Notre Dame
- 9. Arkansas
- 10 Oklahoma

- Texas 1. 2. PENN STATE
- 3. Arkansas
- 4. USC
- 5. Ohio State 6. Missouri
- 7. LSU
- 8. Michigan 9. Notre Dame
- 10. UCLA

- Texas 1. Ohio State 2.
- 3. Nebraska
- 4. Tennessee
- 5. Notre Dame
- 6. LSU
- Michigan 7.
- 8. Arizona State
- 9. Auburn 10. Stanford
- 19. **PENN STATE**

- 1. Nebraska
- Alahama 2. 3. Oklahoma
- 4. Michigan
- 5. Auburn
- 6. Arizona State
- 7. Colorado
- 8. Georgia 9. Tennessee
- 10. LSU
- PENN STATE 11.

## 1972

- USC 1.
- Oklahoma 2.
- 3. Ohio State 4. Alabama
- 5. Texas
- 6. Michigan
- 7. Auburn 8. **PENN STATE**
- 9. Nebraska 10. LSU

#### 1973

- 1. Alabama
- 2. Oklahoma
- 3. Ohio State
- 4. Notre Dame
- PENN STATE 5.
- 6. Michigan
- 7. USC
- 8. Texas 9. UCLA
- Arizona State 10.

## 1974

- 1. IISC
- 2. Alabama
- Ohio State 4. Notre Dame
- 5. Michigan 6. Auburn
- 7. PENN STATE 8. Nebraska
- NC State 9. 10. Miami (Ohio)

## 1975

- 1. Oklahoma
- 2. Arizona State
- 3. Alabama
- 4. Ohio State 5. UCLA
- 6 Arkansas
- 7. Texas Michigan
- Nebraska 10. PENN STATE

## 1976

- Pittsburgh
- 1. 2 USC
- 3. Michigan
- 4. Houston 5. Ohio State
- 6. Oklahoma
- 7 Nebraska 8. Texas A&M

#### 9. Alabama 10. Georgia

## 1977

- 1. Notre Dame
- Alabama 2.
- 3 Arkansas
- PENN STATE 4. 5. Texas
- 6. Oklahoma
- 7. Pittsburah
- 8. Michigan
- 9. Washington 10. Nebraska

## 1978

- 1. USC
- 2. Alabama Oklahoma
- 3. PENN STATE 4.
- 5. Michigan
- 6. Clemson 7. Notre Dame

8.

Nebraska 9 Texas 10 Arkansas

## 1979

- Alabama
- 1. 2. USC
- Oklahoma 3.
- Ohio State 4.
- 5. Houston
- 6. Pittsburgh
- 7. Nebraska
- Florida State
- 8. Arkansas 9.
- 10. Purdue 18. PENN STATE

- 1980
- 1. Georgia
- 2. Pittsburgh 3. Oklahoma
- Michigan 4.
- Florida State 5. 6. Alabama
- Nebraska 7.
- **PENN STATE** 8. 9 North Carolina

## Notre Dame

1981

10.

- 1. Clemson 2. Pittsburgh
- 3. **PENN STATE**
- 4. Texas
- 5. Georgia 6. Alabama
- 7. North Carolina Washington
- 8. 9. Nebraska

10.

## Michigan

- 1982
- PENN STATE 1.
- 2. SMIJ 3. Nebraska
- 4. Georgia 5. UCLA
- 6. Arizona State 7. Washington

9.

10.

Arkansas 8.

### Pittsburgh Florida State

- 1. Miami (Fla.)
- Nebraska 2. 3. Auburn
- 4. Georgia
- 5. Texas 6. Florida
- 7. RYU 8. Ohio State
- Michigan 9.

#### 10. Illinois PENN STATE 17.

- BYU 1.
- Washington 2. Nebraska

1984

4. Boston College 5. Oklahoma State Oklahoma

USC

6. 7. Florida 8. SMIJ 9.

10. UCLA

### 1985

- 1. Oklahoma
- 2. Michigan
- PENN STATE 3.
- Tennessee
- 4.
- 5. Air Force
- 6. UCLA
- Texas A&M
- 8. Miami (Fla.) 9. lowa

10. Nebraska

## 1986

- PENN STATE 1.
- 2. Miami (Fla.)
- Oklahoma 3. 4.
- Nebraska 5. Arizona State
- 6. Ohio State
- 7. Michigan 8. Auburn

9.

10

## Alabama Arizona

- 1987
- 1. Miami (Fla.)
- 2. Florida State
- 3. Oklahoma 4. Syracuse
- LSU 5. 6 Nebraska Auburn
- Michigan State 9. Texas A&M

7.

10.

2

8.

9.

10.

Clemson

Miami (Fla.)

- 1988 1. Notre Dame
- 3. Florida State
- 4. Michigan 5. West Virginia
- UCLA 6. 7 Auburn Clemson USC

### Nebraska

- 1989
- 1. Miami (Fla.) Florida State 2.
- Notre Dame 3
- 4. Colorado 5. Tennessee
- 6. Auburn 7. Alabama Michigan

8.

9.

14.

1.

2.

6.

7.

10.

#### USC Illinois PENN STATE

- Georgia Tech
- Colorado Miami (Fla.) 3. 4. Florida State
- Tennessee 8. Michigan 9. Clemson **PENN STATE**

Washington

Notre Dame

- 1991 Washington
- 2. Miami (Fla.)

1.

8.

10.

- **PENN STATE** 4.
  - Florida State
- 5. Alabama
- 6. Michigan
- Florida California
- East Carolina 9. lowa

- 1992
- Alabama 1.
- 2. Florida State Miami (Fla.)
- 4. Notre Dame
- 5. Michigan
- 6. Syracuse 7. Texas A&M
- 8. Georgia 9. Stanford Florida

10

24.

## PENN STATE

- 1993
- 1. Florida State 2. Notre Dame
- 3. Nebraska Florida 4.
- 5 Wisconsin Texas A&M 6. **PENN STATE**
- 8. West Virginia Ohio State 9.
- Arizona

1994

10.

2

6.

7.

2

3.

6.

7.

8.

12.

- 1. Nebraska PENN STATE
- 3. Colorado Florida State
- 5. Alabama Miami (Fla.) Florida

#### Utah Michigan

- 10. Ohio State
- Nebraska 1. Florida
- Tennessee Colorado 5. Florida State Ohio State Kansas State
- Northwestern 9. Virginia Tech 10. Kansas PENN STATE

# UNRIVALED

# PENN STATE VS. THE TOP 25

## Last Time Played...

Rank	Opponent	W/L	Score	Date	Site
1	Ohio State	L	38-10	10/17/15	Α
2	Ohio State	W	24-21	10/22/16	Н
3	Alabama	L	27-11	9/10/11	Н
4	Michigan	L	49-10	9/24/16	Α
5	USC [1]	L	38-24	1/1/09	N
6	Wisconsin [2]	W	38-31	12/3/16	N
7	Ohio State	W	31-27	10/11/97	Н
8	Ohio State	L	38-14	11/13/10	Α
9	USC [1]	L	52-49	1/2/17	N
10	Michigan	L	34-10	11/29/14	Н
11	Michigan	L	28-22	11/27/10	Н
12	Michigan	W	7-17	11/18/95	Н
13	Michigan	L	28-16	11/21/15	Н
14	Wisconsin	W	31-24	11/30/13	Α
15	Wisconsin	L	45-7	11/26/11	Α
16	lowa	L	26-14	10/25/03	Α
17	lowa	L	24-3	10/2/10	Α
18	Michigan	W	43-40 (40T)	10/12/13	Н
19	Nebraska	L	17-14	11/12/11	Н
20	Houston [3]	L	30-14	1/2/12	N
21	Southern Miss.	W	34-6	9/5/98	Н
22	Illinois	W	38-24	9/27/08	Н
23	-	-	-	-	-
24	Northwestern	W	39-28	10/6/12	Н
25	lowa	L	6-4	10/23/04	Н

Last Win Over					
Rank	Opponent	Score	Date	Site	
1	Notre Dame	24-21	11/7/90	Α	_
2	Ohio State	24-21	10/22/16	Н	
3	Alabama	34-28	10/8/83	Н	
4	Arizona	41-7	8/28/99	Н	
5	Michigan	31-24	10/15/94	А	
	Wisconsin [2]	38-31	12/3/16	N	
7	Ohio State	31-27	10/11/97	Н	
8	Nebraska	40-7	9/14/02	Н	
9	Boston College	37-30	11/3/84	Н	
10	Ohio State	13-6	10/25/08	А	
11	Northwestern	34-9	11/2/96	Н	
12	Michigan	7-17	11/18/95	Н	
13	LSU	19-17	1/1/10	N	
14	Wisconsin	31-24	11/30/13	Α	
15	Nebraska	30-24	9/26/81	Α	
16	Purdue	31-25	10/23/99	Α	
17	Michigan	49-18	11/22/08	Н	
18	Michigan	43-40 (40T)	10/12/13	Н	
19	Wisconsin	38-7	10/13/07	Н	
20	Texas	38-15	1/1/97	N	
21	Southern Miss.	34-6	9/5/98	Н	
22	Illinois	38-24	9/27/08	Н	
23	-	-	-	-	
24	Northwestern	39-28	10/6/12	Н	
25	Michigan	38-37	11/27/93	Α	

Based on Associated Press Poll.

## Last Time Played at Home...

1         Ohio State         L         37-17         10/27/07           2         Ohio State         W         24-21         10/22/16           3         Alabama         L         27-11         9/10/11           4         Michigan         L         17-10         10/14/06           5         Ohio State         L         28-25         10/7/95           6         Ohio State         W         17-10         10/8/05           7         Ohio State         W         31-27         10/11/97           8         Ohio State         L         21-20         11/1/03           9         Ohio State         L         35-23         10/27/12           10         Michigan         L         34-10         11/29/14           11         Michigan         L         28-22         11/27/10           12         Michigan         L         28-16         11/21/15           14         Wisconsin         W         35-14         11/5/05           15         Ohio State         L         24-7         11/7/09           16         Michigan         L         31-27         11/13/99           17         Michigan	Rank	Opponent	W/L	Score	Date
3         Alabama         L         27-11         9/10/11           4         Michigan         L         17-10         10/14/06           5         Ohio State         L         28-25         10/7/95           6         Ohio State         W         17-10         10/8/05           7         Ohio State         W         31-27         10/11/97           8         Ohio State         L         21-20         11/103           9         Ohio State         L         35-23         10/27/12           10         Michigan         L         34-10         11/29/14           11         Michigan         L         28-22         11/27/10           12         Michigan         L         28-16         11/21/15           13         Michigan         L         28-16         11/21/15           14         Wisconsin         W         35-14         11/5/05           15         Ohio State         L         24-7         11/7/09           16         Michigan         L         31-27         11/13/99           17         Michigan         W         49-18         11/22/08           18         Michigan <td>1</td> <td>Ohio State</td> <td>L</td> <td>37-17</td> <td>10/27/07</td>	1	Ohio State	L	37-17	10/27/07
4         Michigan         L         17-10         10/14/06           5         Ohio State         L         28-25         10/7/95           6         Ohio State         W         17-10         10/8/05           7         Ohio State         W         31-27         10/11/97           8         Ohio State         L         21-20         11/103           9         Ohio State         L         35-23         10/27/12           10         Michigan         L         34-10         11/29/14           11         Michigan         L         28-22         11/27/10           12         Michigan         L         28-16         11/21/15           13         Michigan         L         28-16         11/21/15           14         Wisconsin         W         35-14         11/5/05           15         Ohio State         L         24-7         11/7/09           16         Michigan         L         31-27         11/13/99           17         Michigan         W         49-18         11/22/08           18         Michigan         W         43-40 (40T)         10/12/13           19         Ne	2	Ohio State	W	24-21	10/22/16
5         Ohio State         L         28-25         10/7/95           6         Ohio State         W         17-10         10/8/05           7         Ohio State         W         31-27         10/11/97           8         Ohio State         L         21-20         11/1/03           9         Ohio State         L         35-23         10/27/12           10         Michigan         L         34-10         11/29/14           11         Michigan         L         28-22         11/27/10           12         Michigan         L         28-16         11/21/15           13         Michigan         L         28-16         11/21/15           14         Wisconsin         W         35-14         11/5/05           15         Ohio State         L         24-7         11/7/09           16         Michigan         L         31-27         11/13/99           17         Michigan         W         49-18         11/22/08           18         Michigan         W         43-40 (40T)         10/12/13           19         Nebraska         L         17-14         11/12/11           20	3	Alabama	L	27-11	9/10/11
6         Ohio State         W         17-10         10/8/05           7         Ohio State         W         31-27         10/11/97           8         Ohio State         L         21-20         11/1/03           9         Ohio State         L         35-23         10/27/12           10         Michigan         L         34-10         11/29/14           11         Michigan         L         28-22         11/27/10           12         Michigan         L         28-16         11/21/15           13         Michigan         L         28-16         11/21/15           14         Wisconsin         W         35-14         11/5/05           15         Ohio State         L         24-7         11/7/09           16         Michigan         L         31-27         11/13/99           17         Michigan         W         49-18         11/22/08           18         Michigan         W         43-40 (40T)         10/12/13           19         Nebraska         L         17-14         11/12/11           20         Boston College         L         35-32         10/17/92           21	4	Michigan	L	17-10	10/14/06
7         Ohio State         W         31-27         10/11/97           8         Ohio State         L         21-20         11/1/03           9         Ohio State         L         35-23         10/27/12           10         Michigan         L         34-10         11/29/14           11         Michigan         L         28-22         11/27/10           12         Michigan         L         28-16         11/21/15           13         Michigan         L         28-16         11/21/15           14         Wisconsin         W         35-14         11/5/05           15         Ohio State         L         24-7         11/7/09           16         Michigan         L         31-27         11/13/99           17         Michigan         W         49-18         11/22/08           18         Michigan         W         43-40 (40T)         10/12/13           19         Nebraska         L         17-14         11/12/11           20         Boston College         L         35-32         10/17/92           21         Southern Miss.         W         34-6         9/5/98           22	5	Ohio State	L	28-25	10/7/95
8         Ohio State         L         21-20         11/1/03           9         Ohio State         L         35-23         10/27/12           10         Michigan         L         34-10         11/29/14           11         Michigan         L         28-22         11/27/10           12         Michigan         L         28-16         11/21/15           13         Michigan         L         28-16         11/21/15           14         Wisconsin         W         35-14         11/5/05           15         Ohio State         L         24-7         11/7/09           16         Michigan         L         31-27         11/13/99           17         Michigan         W         49-18         11/22/08           18         Michigan         W         43-40 (40T)         10/12/13           19         Nebraska         L         17-14         11/12/11           20         Boston College         L         35-32         10/17/92           21         Southern Miss.         W         34-6         9/5/98           22         Illinois         W         38-24         9/27/08           23	6	Ohio State	W	17-10	10/8/05
9 Ohio State L 35-23 10/27/12 10 Michigan L 34-10 11/29/14 11 Michigan L 28-22 11/27/10 12 Michigan W 7-17 11/18/95 13 Michigan L 28-16 11/21/15 14 Wisconsin W 35-14 11/5/05 15 Ohio State L 24-7 11/7/09 16 Michigan L 31-27 11/13/99 17 Michigan W 49-18 11/22/08 18 Michigan W 49-18 11/22/08 18 Michigan W 43-40 (40T) 10/12/13 19 Nebraska L 17-14 11/12/11 20 Boston College L 35-32 10/17/92 21 Southern Miss. W 34-6 9/5/98 22 Illinois W 38-24 9/27/08 23 24 Northwestern W 39-28 10/6/12	7	Ohio State	W	31-27	10/11/97
10         Michigan         L         34-10         11/29/14           11         Michigan         L         28-22         11/27/10           12         Michigan         W         7-17         11/18/95           13         Michigan         L         28-16         11/21/15           14         Wisconsin         W         35-14         11/5/05           15         Ohio State         L         24-7         11/7/09           16         Michigan         L         31-27         11/13/99           17         Michigan         W         49-18         11/22/08           18         Michigan         W         43-40 (40T)         10/12/13           19         Nebraska         L         17-14         11/12/11           20         Boston College         L         35-32         10/17/92           21         Southern Miss.         W         34-6         9/5/98           22         Illinois         W         38-24         9/27/08           23         -         -         -           24         Northwestern         W         39-28         10/6/12	8	Ohio State	L	21-20	11/1/03
11         Michigan         L         28-22         11/27/10           12         Michigan         W         7-17         11/18/95           13         Michigan         L         28-16         11/21/15           14         Wisconsin         W         35-14         11/5/05           15         Ohio State         L         24-7         11/7/09           16         Michigan         L         31-27         11/13/99           17         Michigan         W         49-18         11/22/08           18         Michigan         W         43-40 (40T)         10/12/13           19         Nebraska         L         17-14         11/12/11           20         Boston College         L         35-32         10/17/92           21         Southern Miss.         W         34-6         9/5/98           22         Illinois         W         38-24         9/27/08           23         -         -         -           24         Northwestern         W         39-28         10/6/12	9	Ohio State	L	35-23	10/27/12
12         Michigan         W         7-17         11/18/95           13         Michigan         L         28-16         11/21/15           14         Wisconsin         W         35-14         11/5/05           15         Ohio State         L         24-7         11/7/09           16         Michigan         L         31-27         11/13/99           17         Michigan         W         49-18         11/22/08           18         Michigan         W         43-40 (40T)         10/12/13           19         Nebraska         L         17-14         11/12/11           20         Boston College         L         35-32         10/17/92           21         Southern Miss.         W         34-6         9/5/98           22         Illinois         W         38-24         9/27/08           23         -         -         -         -           24         Northwestern         W         39-28         10/6/12	10	Michigan	L	34-10	11/29/14
13         Michigan         L         28-16         11/21/15           14         Wisconsin         W         35-14         11/5/05           15         Ohio State         L         24-7         11/7/09           16         Michigan         L         31-27         11/13/99           17         Michigan         W         49-18         11/22/08           18         Michigan         W         43-40 (40T)         10/12/13           19         Nebraska         L         17-14         11/12/11           20         Boston College         L         35-32         10/17/92           21         Southern Miss.         W         34-6         9/5/98           22         Illinois         W         38-24         9/27/08           23         -         -         -         -           24         Northwestern         W         39-28         10/6/12	11	Michigan	L	28-22	11/27/10
14         Wisconsin         W         35-14         11/5/05           15         Ohio State         L         24-7         11/7/09           16         Michigan         L         31-27         11/13/99           17         Michigan         W         49-18         11/22/08           18         Michigan         W         43-40 (40T)         10/12/13           19         Nebraska         L         17-14         11/12/11           20         Boston College         L         35-32         10/17/92           21         Southern Miss.         W         34-6         9/5/98           22         Illinois         W         38-24         9/27/08           23         -         -         -           24         Northwestern         W         39-28         10/6/12	12	Michigan	W	7-17	11/18/95
15         Ohio State         L         24-7         11/7/09           16         Michigan         L         31-27         11/13/99           17         Michigan         W         49-18         11/22/08           18         Michigan         W         43-40 (40T)         10/12/13           19         Nebraska         L         17-14         11/12/11           20         Boston College         L         35-32         10/17/92           21         Southern Miss.         W         34-6         9/5/98           22         Illinois         W         38-24         9/27/08           23         -         -         -         -           24         Northwestern         W         39-28         10/6/12	13	Michigan	L	28-16	11/21/15
16         Michigan         L         31-27         11/13/99           17         Michigan         W         49-18         11/22/08           18         Michigan         W         43-40 (40T)         10/12/13           19         Nebraska         L         17-14         11/12/11           20         Boston College         L         35-32         10/17/92           21         Southern Miss.         W         34-6         9/5/98           22         Illinois         W         38-24         9/27/08           23         -         -         -           24         Northwestern         W         39-28         10/6/12	14	Wisconsin	W	35-14	11/5/05
17         Michigan         W         49-18         11/22/08           18         Michigan         W         43-40 (40T)         10/12/13           19         Nebraska         L         17-14         11/12/11           20         Boston College         L         35-32         10/17/92           21         Southern Miss.         W         34-6         9/5/98           22         Illinois         W         38-24         9/27/08           23         -         -         -           24         Northwestern         W         39-28         10/6/12	15	Ohio State	L	24-7	11/7/09
18         Michigan         W         43-40 (40T)         10/12/13           19         Nebraska         L         17-14         11/12/11           20         Boston College         L         35-32         10/17/92           21         Southern Miss.         W         34-6         9/5/98           22         Illinois         W         38-24         9/27/08           23         -         -         -           24         Northwestern         W         39-28         10/6/12	16	Michigan	L	31-27	11/13/99
19         Nebraska         L         17-14         11/12/11           20         Boston College         L         35-32         10/17/92           21         Southern Miss.         W         34-6         9/5/98           22         Illinois         W         38-24         9/27/08           23         -         -         -           24         Northwestern         W         39-28         10/6/12	17	Michigan	W	49-18	11/22/08
20         Boston College         L         35-32         10/17/92           21         Southern Miss.         W         34-6         9/5/98           22         Illinois         W         38-24         9/27/08           23         -         -         -           24         Northwestern         W         39-28         10/6/12	18	Michigan	W	43-40 (40T)	10/12/13
21         Southern Miss.         W         34-6         9/5/98           22         Illinois         W         38-24         9/27/08           23         -         -         -           24         Northwestern         W         39-28         10/6/12	19	Nebraska	L	17-14	11/12/11
22     Illinois     W     38-24     9/27/08       23     -     -     -       24     Northwestern     W     39-28     10/6/12	20	Boston College	L	35-32	10/17/92
23 24 Northwestern W 39-28 10/6/12	21	Southern Miss.	W	34-6	9/5/98
24 Northwestern W 39-28 10/6/12	22	Illinois	W	38-24	9/27/08
	23	-	-	-	-
25 Iowa L 6-4 10/23/04	24	Northwestern	W	39-28	10/6/12
	25	lowa	L	6-4	10/23/04

## Win Over at Home...

Rank	Opponent	Score	Date
1	-	-	-
2	Ohio State	24-21	10/22/16
3	Alabama	34-28	10/8/83
4	Arizona	41-7	8/28/99
5	Pittsburgh	19-10	11/26/82
6	Ohio State	17-10	10/8/05
7	Ohio State	31-27	10/11/97
8	Nebraska	40-7	9/14/02
9	Boston College	37-30	11/3/84
10	Alabama	19-17	10/12/85
11	Northwestern	34-9	11/2/96
12	Michigan	27-17	11/18/95
13	West Virginia	19-9	11/4/89
14	Wisconsin	35-14	11/5/05
15	Pittsburgh	17-10	11/24/78
16	-	-	-
17	Michigan	49-18	11/22/08
18	Michigan	43-40 (40T)	10/12/13
19	Wisconsin	38-7	10/13/07
20	Stanford	24-20	9/14/74
21	Southern Miss.	34-6	9/5/98
22	Illinois	38-24	9/27/08
23	-	-	-
24	Northwestern	39-28	10/6/12
25	-	-	-

## Last Time Played on the Road...

Rank	Opponent	W/L	Score	Date
1	Ohio State	L	38-10	10/17/15
2	Miami (Fla.)	L	26-20	10/12/91
3	Ohio State	L	38-7	10/5/96
4	Michigan	L	49-10	9/24/16
5	Michigan	W	31-24	10/15/94
6	Michigan	L	55-16	11/28/15
7	West Virginia	L	51-30	10/29/88
8	Ohio State	L	38-14	11/13/10
9	Missouri	W	29-21	10/4/80
10	Ohio State	W	13-6	10/25/08
11	Pennsylvania	L	19-12	11/14/36
12	Tennessee	L	31-11	12/4/71
13	Michigan	L	27-24 (OT)	10/12/02
14	Wisconsin	W	31-24	11/30/13
15	Wisconsin	L	45-7	11/26/11
16	lowa	L	26-14	10/25/03
17	lowa	L	24-3	10/2/10
18	Nebraska	L	32-23	11/10/12
19	Wisconsin	W	34-31	10/5/02
20	Wisconsin	L	16-3	9/25/04
21	-	-	-	-
22	Northwestern	W	38-35	10/20/01
23	-	-	-	-
24	-	-	-	-
25	Michigan	W	38-37	11/27/93

## Win Over on Road...

Rank	Opponent	Score	Date
l	Notre Dame	24-21	11/7/90
2	Alabama	23-3	10/25/86
3	-	-	-
4	-	-	-
5	Michigan	31-24	10/15/94
6	Ohio State	19-0	9/16/78
7	Maryland	20-18	9/7/85
8	Miami (Fla.)	27-23	9/18/99
9	Missouri	29-21	10/4/80
10	Ohio State	13-6	10/25/08
11	-	-	-
12	-	-	-
13	Notre Dame	24-14	11/13/82
14	Wisconsin	31-24	11/30/13
15	Nebraska	30-24	9/26/81
16	Purdue	31-25	10/23/99
17	Pittsburgh [4]	7-6	11/22/75
18	lowa	41-27	10/21/95
19	Wisconsin	34-31	10/5/02
20	-	-	-
21	-	-	-
22	Northwestern	38-35	10/20/01
23	-	-	-
24	-	-	-
25	Michigan	38-37	11/27/93

- [1] Rose Bowl
- [2] Big Ten Championship Game
- [3] TicketCity Bowl
- [4] at Three Rivers Stadium

# SIGNIFICANT DATES IN PENN STATE FOOTBALL HISTORY



Penn State's first varsity football team began play in 1887 and recorded shutouts of nearby Bucknell in its only two games that season

**February 22, 1855** — Pennsylvania Governor James Pollock signs the charter creating the Farmers' High School of Pennsylvania with its location to be determined.

September 1855 — Two-hundred acres of farm land outside the village of Centre Furnace in Centre County are chosen as the location of the Farmers' High School after a review committee, headed by Governor James Pollock, visits other proposed sites in Allegheny, Butler, Erie and Perry counties.

**February 16, 1859** — Sixty-nine students show up for the first day of classes at the new Farmers' High School of Pennsylvania.

**1862** — The Farmers' High School of Pennsylvania is given a new name as the Agriculture College of Pennsylvania in anticipation of being given official recognition as a land grant college under the federal Marrill Act

**1874** — The name of the college is officially changed to Pennsylvania State College. The town's post office takes the name State College.

**November 12, 1881** — Penn State College students organize a football team without administration support and play the first game against the University of Lewisburg (renamed Bucknell University in 1896) in Lewisburg. Penn State wins, 9-0, in a cold, sleet-like drizzle.

**September 1887** — George "Lucy" Linsz arrives on campus as a freshman and, with the help of fellow freshman Charles Hildebrand, gets approval from President George Atherton to organize the first official football team for Penn State College.

Fall 1887 — Pink and Black are picked as the team colors.

**November 12, 1887** — The first official game is played against Bucknell at Lewisburg. Penn State wins, 54-0.

**November 19, 1887** — The first home game is played on Old Main lawn. Captain and quarterback "Lucy" Linsz scores three second-half touchdowns to lead Penn State to a 24-0 win over Bucknell.

**Fall 1888** — The team colors are changed to Blue and White. A Student Athletic Association is formed to help support athletics with three divisions, including football, baseball and general.

**November 11, 1889** — Penn State is handed its worst all-time defeat, 106-0, by Lehigh at Bethlehem. Penn State plays the first half with only nine players; the referee mercifully stops the game with five minutes left to play.

March 18, 1890 — Blue and White are formally adopted as the college colors at a meeting of the Athletic Association.

**November 7, 1891** — Penn State plays its biggest game since 1887 against Bucknell for the lead in the Pennsylvania Intercollegiate Foot-Ball Association and loses a mistake-prone game, 12-10.

January 9, 1892 — Penn State is awarded the first championship of the Pennsylvania Intercollegiate Foot-Ball Association after finishing with a 4-1 league record, edging out "bitter rival" Bucknell (3-1-1).

**January 1892** — George "The General" Hoskins is hired as the first "official" head football coach and first director of physical training for the Athletic Association.

**Spring 1892** — Football players participate in the first spring practice as George Hoskins stresses physical conditioning and teamwork.

**November 6, 1893** — Beaver Field (later known as Old Beaver Field) is dedicated with General James Beaver and his wife present, as Penn State plays its first game against Pitt, then known as Western University of Pennsylvania, and wins easily, 32-0. Funding of \$15,000 from the State Legislature helps in the construction of the venue, including a 500-seat grandstand, located between present-day Osmond and Frear laboratories in center campus.

**October 13, 1894** — Charlie Atherton sets four all-time records that still stand in the opening game, a 60-0 win against Gettysburg. Atherton kicks 10-of-10 extra point attempts to set the game extra points record for accuracy, points and attempts, and also adds three touchdowns for the most points in a game by a senior (32).

**November 10, 1894** — Bill Suter establishes a Penn State record that has never been broken for the longest touchdown run from scrimmage with a 90-yard dash around right end for the only Penn State touchdown in a 6-6 tie with Navy in Annapolis.

**November 24, 1894** — Charlie Atherton kicks one of the first placements from scrimmage in the history of college football: his 25-vard boot in a 9-6 win over Oberlin is ignored by historians.

**November 29, 1894** — Penn State finishes its first unbeaten season with a 14-0 win over the Pittsburgh Athletic Club and a final 6-0-1 record.

**Summer 1896** — George Hoskins resigns as "head coach" to become coach at Pitt and Dr. Sam Newton is hired as his replacement.

**September 1897** — "Henny" Scholl introduces the first helmet during fall practice. It actually is a derby hat with the brim cut off and rags stuffed inside for padding. It gets little usage. The Athletic Association sets a mandatory student fee of \$2 to support athletic programs, including football.

**October 30, 1897** — The "Hidden Ball Trick" is used for the first time in intercollegiate football by Cornell against Penn State in a game at Ithaca. Cornell wins, 45-0.

**Summer 1898** — Dr. Sam Newton resigns as "head coach" to coach at Lafayette. Sam Boyle is hired as his replacement as coach and trainer.

**Fall 1898** — The school's loosely organized drum and bugle corps expands to create a full-sized Cadet Band, which later changes its name to the Blue Band.

**December 1898** — Junior guard "Brute" Randolph becomes the first Penn State player named to the All-America team, when selected by Walter Camp for the 1898 third team.

**Spring-Fall 1899** — Sam Boyle of the University of Pennsylvania is hired as "head coach" but leaves at the end of the season.

**October 7, 1899** — Star quarterback Earl Hewitt runs back a punt 65 yards for the only touchdown, then makes a game-saving tackle on the Penn State six-yard line late in the game as Penn State upsets Army, 6-0, in the first meeting of the two teams at West Point. Penn State will not beat Army again for 60 years.

**Summer 1900** — William "Pop" Golden is hired as head coach and director of physical training for the Athletic Association.

**October 1903** — Pop Golden is chosen as the school's first unofficial athletic director and gives up the position of head coach of the football team. Dan Reed of Cornell is hired as head coach for the last month of the season and decides not to return in 1904.

**October 24, 1903** — In the first game at Pitt, Carl Forkum scores 39 points on five TDs and 9-of-10 PATs and Irish McIlveen scores two touchdowns — one on a 56-yard run — as Penn State clobbers Pitt, 59-0, in what would be the biggest margin of victory in the series for 65 years.

Winter 1904 — Tom Fennell, Cornell star of the 1890s, is hired as the first full-time head coach.

**October 1, 1904** — Carl Forkum sets the all-time kickoff return record with a 115-yard runback for a touchdown in a 50-0 win over Allegheny, but his feat is never listed in the Penn State record books.

**November 3, 1905** — Penn State sets a team scoring record with a 73-0 win over Geneva at Beaver Field as nine players score touchdowns.

**October 6, 1906** — Penn State wins one of its biggest games ever with a 4-0 victory over the Carlisle Indians before 4,000 fans at Williamsport as freshman "Bull" McCleary kicks a 35-yard field goal for the only points.

**October 20, 1906** — Ed Cyphers runs the "wrong way" after recovering a blocked kick during the big game with Yale in New Haven and his "bad luck" error helps lose the game, 10-0. It will be the only defeat of the season.

**November 29, 1906** — The first of Penn State's outstanding teams compiles an 8-1-1 record after beating Pitt, 6-0, on Thanksgiving Day in Pittsburgh on a touchdown in the last 30 seconds, setting a record of nine shutouts that remains the all-time best for the Nittany Lions.



**December 1906** — Center William "Mother" Dunn becomes Penn State's initial first-team All-American when selected by Walter Camp.

March 17, 1907 — Senior H.D. "Joe" Mason advocates adopting a Lion as the college mascot in an article in the humor magazine Lemon. Mason says the idea evolved when he was a freshman baseball player during a 1904 game with the Princeton Tigers, and that he answered taunts by Princeton players that the "king of the beasts" — Lions — roamed the Nittany Valley until becoming extinct from hunting by Indians and settlers. Penn State beat Princeton that day in 1904, 9-1. Students later vote to adopt a mountain Lion as the mascot, and Penn State becomes the first college to use Lion as its symbol.

**October 26, 1907** — Penn State sets a team scoring record with a 75-0 win over Lebanon Valley at Beaver Field. Sophomore "Bull" McCleary scores five touchdowns in the game, setting a season scoring record of 13 touchdowns (which remained the record until broken by Charlie Pittman in 1968).

**November 28, 1907** — Penn State's former football captains and managers meet in Pittsburgh on Thanksgiving evening to form an organization that becomes the forerunner of today's Varsity Letterman's Club

**September 19, 1908** — Penn State loses its first and only game on Old Beaver Field in a shocking 6-5 upset by Bellefonte Academy.

**November 7, 1908** — A record crowd of several thousand (exact figure unknown) turns out as Penn State plays the final game on Old Beaver Field, beating Bucknell, 33-6. The victory is the 48th against only one defeat on the playing field.

**Spring-Summer 1909** — Tom Fennell resigns as head coach and Bill Hollenback, All-American fullback and captain of the 1908 University of Pennsylvania team, is hired as his replacement with the title of "advisory coach." Former Penn State player and then current baseball coach "Irish" McIlveen is given the title of "head coach."

**September 1909** — Penn State's first great recruiting class enters school and starts football practice. The recruits include two future members of the College Football Hall of Fame — Pete Mauthe and Dexter Verv.

**October 2, 1909** — Two major milestones in Penn State football history take place as Penn State records its 100th all-time victory and the first game is played at New Beaver Field near Rec Hall. A crowd of 500 sees Penn State beat Grove City, 31-0, with Captain Larry Vorhis, the quarterback, scoring the first touchdown and kicking a field goal.

**October 9, 1909** — Penn State gives up the lead on a two-point safety in the last minute to allow Pop Warner's Carlisle Indians to gain 8-8 tie before 10,000 at the neutral site of Wilkes-Barre. A major brawl breaks out after game when Penn State and Carlisle players fight over which team gets the "victory" ball.

**October 23, 1909** — After 15 consecutive defeats since the series began in 1890, Penn State ties Pennsylvania, 3-3, at Franklin Field. The Nittany Lions go on to finish the year at 5-0-2 for their second undefeated season in history.

**Summer 1910** — Bill Hollenback resigns to accept a one-year position as head coach at Missouri. Hollenback's older brother, Jack, takes over as "advisory coach" and McIlveen continues as "head coach."

**November 12, 1910** — An admission fee is charged at a home game for the first time as Penn State beats Bucknell. 45-3.

**Summer 1911** — Bill Hollenback returns from Missouri to again become coach, still with the title of "advisory coach." Former star running back and 1908 captain "Bull" McCleary is named "head coach."

**October 14, 1911** — Penn State pulls off a major upset over Cornell, 5-0, in Ithaca, touching off a riot in State College that has been called the worst in history following a football game. Students and townspeople fight with fists, clubs and shovels throughout the streets and alleys of the borough after which school officials apologized.

**October 28, 1911** — Penn State beats Pennsylvania for the first time, 22-6, as "Shorty" Miller shocks the crowd of 15,000 at Franklin Field by running back the opening kickoff 95 yards for a touchdown.

**December 12, 1911** — New eligibility rules are adopted by the Athletic Association requiring athletes to finish their education in four years and eliminating rules that allowed athletes to take less credit hours than the minimum requirements for a freshman.

**Spring 1912** — Pop Golden resigns as unofficial athletic director to enter private business.

Summer 1912 — Bill Hollenback is formally given the title "head coach."



Center W.T. "Mother" Dunn was selected Penn State's initial firstteam All-American in 1906. The team captain led Penn State to an 8-1-1 record, with eight shutout victories.

**October 12, 1912** — The largest crowd at New Beaver Field since its opening in 1909 — 4,000 fans — watches as Penn State beats Washington & Jefferson, 30-0. Pete Mauthe kicks three field goals to set the record for most field goals in a game.

**November 16, 1912** — Penn State "upsets" Ohio State at Columbus in the first game between the two teams by the unofficial score of 37-0. The Buckeyes walk off the field with nine minutes left to play claiming "unnecessary roughness" and the score is officially recorded as a 1-0 forfeit.

**November 28, 1912** — Penn State's greatest team to date beats Pitt, 38-0, on Thanksgiving Day at Forbes Field to finish with an 8-0 record, outscoring opponents 256-6 and ending a two-year run of 16-0-1. Pete Mauthe sets the record for the longest field goal with a 51-yard boot. The kick remains the record until broken by Chris Bahr in 1975. Mauthe scores a total of 20 points, with two touchdowns and five extra points. Mauthe also sets an individual season scoring record of 119 points, that is not broken until 1971, with 11 touchdowns, 8 field goals and 29 PATs.

**February 5, 1913** — A rule is adopted by the Athletic Association requiring athletes to "be in good standing for a four-year collegiate course." This tightened eligibility requirement eliminated the so-called "tramp athlete" who would be on a campus for only one year to play a specific sport while taking a few courses and then move on to another college.

**Fall 1913** — A new fight song called "Victory" ("Fight, Fight, Fight, For the Blue and White") is introduced by its author, undergraduate Jimmy Leydon, and sung at all football games.

**October 4, 1913** — "Shorty" Miller sets the game rushing record that lasts 68 years with 250 yards, including five touchdowns on runs of 23, 55, 47, 37 and 40 yards as Penn State beats Carnegie Tech, 49-0, at New Beaver Field in the 1913 season-opener.

**November 8, 1913** — Penn State loses its first game at New Beaver Field before a record crowd of "several thousand" in its first ever major

intersectional game and first game against Notre Dame. The Fighting Irish win, 14-7, in a game that ends with a controversial referee decision nullifying a Penn State touchdown. Knute Rockne catches a touchdown pass from Gus Dorias for Notre Dame that helps end Penn State's 20-game home unbeaten streak

**October 25, 1914** — Penn State stops Harvard's 22-game winning streak with a 13-13 tie at Cambridge, as Harvard, considered the best team in the country, rallies on a trick-play touchdown in the last minutes of the game. A celebration on campus two days later causes injuries and major damage to school buildings as a bonfire explodes.

**November 13, 1914** — A record crowd of 10,000, including governor John K. Tener, watch on Pennsylvania Day as Penn State loses its second major intersectional game at New Beaver Field in its first game with Michigan State, 6-3.

**December 1914** — Bill Hollenback resigns as head coach to enter private business in Philadelphia.

**January 2, 1915** — Assistant coach Dick Harlow becomes the first former Penn State player to be named as official head coach of the football team.

**December 1, 1915** — Sophomore end Bob Higgins becomes the first Penn State underclassman to earn first-team All-American honors when picked by International News Service.

**November 4, 1916** — Penn State breaks a nine-year-old scoring record with a 79-0 rout over Geneva at New Beaver Field.

**October 6, 1917** — Junior Harry Robb sets a record — that has never been broken — for most touchdowns in a game with six in an 80-0 rout of Gettysburg at New Beaver Field, as the team again shatters the game scoring record.

**October 13, 1917** — Penn State breaks its one-week old team scoring record with a 99-0 win over St. Bonaventure at New Beaver Field. Nine players score touchdowns, including three by Harry Robb.

**November 17, 1917** — Harry Robb ties "Bull" McCleary's season record for touchdowns with 13 by scoring three touchdowns as Penn State plays Maryland for first time and wins, 57-0, at New Beaver Field.

**July 1918** — Dick Harlow asks out of his contract as head coach to enter military service. He says he will return.

**July 18, 1918** — Lt. Levi Lamb, a star lineman on the teams of 1912-14, is killed near Soissons, France, while leading his Army platoon against a German stronghold. He is one of two former players to die in World War I as 1912 teammate Red Bebout is killed on a French battlefield on Sept. 29, 1918.

**August 25, 1918** — Hugo Bezdek, manager of the Pittsburgh Pirates Baseball Club, is hired as head football coach and director of physical education with supervision over intercollegiate sports.

**November 27, 1918** — Penn State completes an unusual season because of World War I by losing, 28-6, at Pitt and finishing with a 1-2-1 record.

**Fall 1919** — Dick Harlow returns to Penn State to serve as assistant coach to Hugo Bezdek.

**October 4, 1919** — A new song — "The Nittany Lion" — is introduced at the opening game against Gettysburg at New Beaver Field. The first words, "Hail to the Lion, Loyal and True," written by Jimmy Leyden, will become familiar to generations of Penn State fans.

**November 27, 1919** — End Bob Higgins takes a flat-pass near his own goal line from Bill Hess on a fake punt and officially runs 92 yards for a touchdown for the longest pass play in Penn State history (historians say it should have been recorded as 95 yards). The surprise play helps Penn State down Pitt, 20-0, to finish with its best season since 1912, but Penn State will not beat Pitt again for 20 years.

September 25, 1920 — New wood grandstands are added to New Beaver Field's East side, raising the seating capacity to 5,500, but only 2,500 show up for the season-opening 27-7 victory over Muhlenberg.

**October 9, 1920** — On the first alumni "Home-Coming" day, a record standing-room crowd of 12,000 turns out to see Penn State beat Dartmouth, 14-7.

**October 16, 1920** — In only the third major intersectional game at New Beaver Field, and the first since 1914, Penn State clobbers NC State, 41-0.

**October 23, 1920** — Penn State sets the all-time team scoring record with a 109-7 win over Lebanon Valley at New Beaver Field, coming back from a 7-0 first-quarter deficit. Charley Way scores three touchdowns in the first quarter to lead the rout.

**November 6, 1920** — Penn State wins its fourth major intersectional game at New Beaver Field in its first game against Nebraska, 20-0, on Pennsylvania Day. Glenn Killinger and Charley Way combine to lead the as each scores a TD and Killinger passes for another.

**September 24, 1921** — New Beaver Field opens its first press box, located atop the West stands. The press box is used for the first time in a 53-0 season-opening win over Lebanon Valley.

**October 22, 1921** — Penn State gives up a touchdown in the fourth-quarter darkness at Cambridge as heavily favored Harvard manages to come back for a 21-21 tie in a game many sportswriters at the time called "one of the greatest football games ever."

**October 29, 1921** — In the first Penn State game played in New York City, Penn State easily beats national power Georgia Tech, 28-7, at the Polo Grounds as Glenn Killinger's 85-yard kickoff for a touchdown breaks open the game and helps make him a first-team All-American.

**December 3, 1921** — Penn State plays its first game on the West Coast, beating Washington, 21-7, before 35,000 in Seattle to complete an 8-0-2 season and its 24th straight game without a defeat.

**Spring 1922** — Dick Harlow quits as assistant coach after a final dispute with Hugo Bezdek and becomes head coach at Colgate.

**September 23, 1922** — The New Beaver Field seating capacity is increased to 12,000 as the 1922 season opens with a 54-0 victory over St. Bonaventure.

**October 27, 1922** — Ten surviving members of the first official team in 1887 are honored in New York City by the Alumni Association as the "founders" of Penn State football.

**October 28, 1922** — The Nittany Lion mascot makes its first appearance on the field dressed in an African Lion uniform during Penn State's first game against Syracuse played at New York's Polo Grounds. Dick Hoffman, Class of '23, dresses in the uniform of a maned African Lion that he had worn while appearing in the Penn State Players' production of George Bernard Shaw's "Androcles and the Lion." Penn State and Syracuse battle to a 0-0 tie before a crowd of 25,000.

**November 3, 1922** — Navy uses a fake punt and fumble recovery to end Penn State's 30-game unbeaten streak, 14-0, before 35,000 spectators at Washington's American League Park. Dozens of congressional, government and foreign leaders and many of college football's leading coaches, players and sportswriters are in attendance.

**January 1, 1923** — Penn State plays in its first bowl game, the 1923 Rose Bowl at Pasadena, and loses to USC, 14-7, but receives \$21,350 for participating in the game. It is the first Rose Bowl played at its present site in Pasadena's Arroyo Seco area and the first appearance in the game by USC. The contest is the first radio broadcast of a Penn State game and any post-season game by Los Angeles radio station KHJ.

**September 29, 1923** — Additional wooden bleachers are constructed at New Beaver Field, raising the seating capacity to 13,500. Just 3,000 turn out to see Penn State beat Lebanon Valley, 58-0, in the season-opener.

**October 20, 1923** — A New Beaver Field attendance record of 20,000 is set as Penn State upsets unbeaten Navy, 21-3, in the Homecoming game. "Light Horse" Harry Wilson has his greatest game, rushing for 123 yards and scoring all three Penn State touchdowns with a 55-yard interception return, a 95-yard kickoff return and a 72-yard run off a fake reverse.

**Spring 1924** — Bas Gray becomes the first junior elected team captain.

**September 15, 1924** — The football team moves into new Varsity Hall, across the street from New Beaver Field. Varsity Hall includes dormitory rooms, a training table and football locker room. The building name is later changed to Irvin Hall after athletes move out and now is an undergraduate residence hall.

**October 25, 1924** — Penn State's 29-game winning streak at New Beaver Field comes to an end as Syracuse wins the Homecoming game, 10-6. The streak began after a loss to Rutgers during World War I in 1918.

**November 7, 1925** — Penn State surprises Notre Dame by tying the Irish, 0-0, in driving rain and mud on Homecoming at New Beaver Field before a record-breaking crowd reported as 25,000 by several newspapers. But official attendance is listed as 20,000.

**November 14, 1925** — Penn State visits West Virginia for the first time to participate in dedication ceremonies for West Virginia's new Mountaineer Field, and loses, 14-0.

**November 26, 1925** — The annual Thanksgiving Day game with Pittsburgh is played for the first time at new Pitt Stadium and Penn State loses, 23-7.

**January 14, 1926** — The Penn State administration appoints an alumni committee to study football policies in the wake of allegations by the Carnegie Foundation and others that Penn State overemphasizes sport to the detriment of educational goals of higher education.

**October 9, 1926** — Penn State wins its 200th game by beating Marietta, 48-6, at New Beaver Field. Cy Lungren runs back a kickoff 95 yards for a touchdown to spark the win.

**October 16, 1926** — Penn State loses its 100th football game as Notre Dame wins, 28-0, in the Nittany Lions' first visit to South Bend, Ind.

**December 25, 1926** — Dr. Ralph Hetzel becomes Penn State's 10th president and calls for stronger supervision of the athletic programs, especially football, by the administration.

**February 26, 1927** — A blue ribbon committee known as the Beaver White Committee issues its final report recommending the elimination of all athletic scholarships and the creation of two separate bodies to supervise Penn State's athletic programs for athletes and students: the Board of Athletic Control and the Department of Physical Education.

**August 10, 1927** — The newly organized Board of Athletic Control ends all financial aid to athletes beginning with 1928 incoming freshmen and recommends that Penn State athletic officials "not scout opponents' games regardless of scouting policies of opponents."

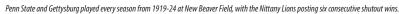
**October 1, 1927** — The first radio broadcast of a Penn State football game is carried over the college station, WPSC. Assistant coach Larry Conover describes the action in a 34-13 win over Gettysburg. Conover goes on to broadcast four more games from New Beaver Field in the 1927 season.

**October 22, 1927** — Penn State beats Syracuse for the first time, after four defeats and a tie, as captain Johnny Roepke shakes off an injury and sparks the team to victory by kicking a 21-yard field goal and making a game-saving tackle on the ensuing kickoff in a 9-6 victory at Archbold Stadium.



**November 24, 1927** — The first away game is broadcast over radio by KDKA in Pittsburgh as undefeated Pitt scores the most points against Penn State in 11 years to win 30-0 at Pitt Stadium.

**September 29, 1928** — The first radio broadcast of a Penn State game by students is done over the college station, WPSC. Sophomore Ken Holderman (later a university vice president and trustee) does play-by-play in a 25-0 victory over Lebanon Valley.





**January 19, 1929** — A new athletic building, soon to be known as Recreation Hall, is used for the first time for "winter" football practice. The \$600,000 building is dedicated on March 23, 1929 during the weekend of the Intercollegiate Boxing Championships.

**October 26, 1929** — Cooper French and Frank Diedrich team for one of the greatest punt returns in history in an impromptu razzle-dazzle 60-yard lateral-and-run for a touchdown on the last play of the game to defeat Lafayette, 6-3, before a disbelieving but cheering Homecoming crowd of 10,000 at New Beaver Field.

**October 29, 1929** — The Carnegie Foundation releases a 383-page report on the Advancement of Teaching condemning Penn State and other colleges for dishonesty in over-emphasizing football and other intercollegiate sports by giving athletic scholarships and urged a return to amateurism. Carnegie later issues an addendum declaring Penn State had changed policies two years previously, but the addendum is virtually ignored by the public and press and Penn State's educational image is damaged. (The stock market crashes this same day, precipitating a nationwide depression.)

**January 20, 1930** — Hugo Bezdek is relieved of his football head coaching duties and named the first director of the new School of Physical Education.

March 27, 1930 — Former two-time All-American Bob Higgins is promoted from assistant coach to head coach of the football team.

**October 31, 1931** — Pitt coach Jock Sutherland rests his first team and plays the scrubs the entire game as the Panthers clobber the Nittany Lions, 41-6, scoring the most points since the series began, then insults the New Beaver Field Homecoming crowd by working out his first team for 15 minutes after game. Fans did not know that Sutherland had received Bob Higgins' approval before the game for the workout. This was Pitt's first visit to Penn State since 1902, and the teams did not play again until 1935.

**November 28, 1931** — Penn State ends a seven-game losing streak, which remains the school record, by beating Lehigh, 31-0, in a post-season game for charity at Philadelphia's Franklin Field and ends the season with its worst record in history, 2-8.

October 14, 1933 — Penn State football hits a low point when Muhlenberg wins in a major upset, 3-0, at New Beaver Field. The team goes on to a 3-3-1 record.

**October 20, 1934** — Penn State wins its first regular-season road game in five years and the first away game in the Higgins era with 31-0 win over Lehigh in Bethlehem.

**September 1, 1936** — Penn State opens preseason practice with its first all-alumni coaching staff: Bob Higgins ('20), head coach; Joe Bedenk ('24), Earle Edwards ('31) and Al Michaels (Mikelonis) ('35), varsity assistants; and Marty McAndrews ('30), freshman coach.

**October 1, 1936** — Former head coach Hugo Bezdek agrees to a one-year leave of absence with pay from the position of director of the Physical Education School, and resigns a year later.

**October 6, 1936** — Four surviving members of the 1881 "forgotten pioneers" team are officially recognized as playing in Penn State's first intercollegiate football game and given Varsity "S" letters.

Fall 1937 — Dr. Carl P. Schott is hired as the director of Physical Education and de facto Dean of Athletics.

**October 2, 1937** — The first game is filmed on request by the coaches to help the team in practice. Penn State beats Gettysburg, 32-6, at New Beaver Field, but the film shot by student cameramen is too dark and Bob Higgins hires zoology instructor and part-time track coach Ray Conger to take charge of filming, a position Conger holds for 39 years.

**November 13, 1937** — Penn State clinches its first winning season since 1929 and the first in Bob Higgins' coaching regime by beating Maryland in the last minute at New Beaver Field, 21-14, but loses the next week to National Champion Pitt and finishes with a 5-3 record.

**September 26, 1938** — Ridge Riley writes and publishes the first "Football Newsletter" with a preseason analysis of the 1938 season.

**October 1, 1938** — The first Penn State radio network is set up and starts broadcasting with an opening game against Maryland at New Beaver Field. KDKA Pittsburgh originates a broadcast with Bill Sutherland on play-by-play and Jack Barry doing color commentary as Penn State wins, 38-0.

**October 29, 1938** — Two players each get 100 yards in a game for the first time as sophomore Chuck Peters (156 yards) and junior Steve Rollins (122) help lead Penn State to a 33-6 win over Syracuse at New Beaver Field.

**November 20, 1938** — Penn State loses, 26-0, at Pitt to finish with 3-4-1 record that will be the last losing season for 49 years. Despite the record, the team sets three NCAA defensive records, including one for fewest yards passing allowed per game (13.1 yards average) that still stands.

**November 25, 1939** — Future All-American Leon Gajecki leads Penn State to its first victory over Pitt in 20 years in a 10-0 upset before a record-tying crowd of 20,000 at New Beaver Field and Penn State finishes the year with its best record since 1921 at 5-1-2.

**November 9, 1940** — Juniors Bill Smaltz and Lenny Krouse team for the greatest passing day to date as Smaltz completes 14-of-21 passes (including 12 in succession that remained a record until 1994) for 193 yards and two touchdowns and Krouse catches 10 for two touchdowns and 155 yards.

**November 16, 1940** — Chuck Peters sets the all-time kickoff return record with a 101-yard touchdown return on the opening kickoff of a 25-0 win over NYU. It's his second touchdown runback of the season (96 yards at Temple to open the second half) and sets the season record for kickoff touchdown returns now shared by Curt Warner (1980).

**November 23, 1940** — Penn State loses its first and only game of the season and a chance for a bowl game when upset by Pitt, 20-7, at Pitt Stadium.

**September 1941** — Dave Alston and his brother, Harry, of Midland, Pa., become the first African-American players on the Penn State team. Dave becomes the star of the unbeaten freshman team and is selected by some preseason magazines as college football's "sophomore of the year."

**September 1941** — The State College Quarterback Club organizes and meets for the first time to sponsor Wednesday luncheons with head football coach Bob Higgins, players and other assistant coaches.

**October 31, 1941** — Penn State plays its first night game, at New York's Polo Grounds, against New York University and wins, 42-0, in heavy rain on a sloppy field.

**November 12, 1941** — Led by Dave and Harry Alston, Steve Suhey and Red Moore, the freshman team goes unbeaten for the first time since 1916 with a 5-0 record. Dave Alston scores eight touchdowns, passes for four others and drop-kicks six extra points in one of the school's outstanding individual freshman performances ever.

**September 10, 1941** — The Athletic Board authorizes freshmen to play on varsity teams for the duration of World War II.

**August 15, 1942** — Freshman star Dave Alston, Penn State's first African-American player, dies in Bellefonte Hospital after a tonsillectomy operation, but his death is traced to injuries suffered in a spring practice scrimmage against Navy. (Brother Harry is so shaken he never returns to school.)

**September 1, 1942** — The first radio network, organized by KDKA, dissolves because of World War II. A major gasoline sponsor can't get enough gas to sell.

**October 24, 1942** — The Nittany Lion Shrine, created by famed sculptor Heinz Warneke, near the entrance of New Beaver Field is dedicated during halftime of a 13-10 Homecoming win over Colgate. H.D. "Joe" Mason, Class of 1907, who instigated the move for a Lion as the mascot, is among the crowd of 11,510.

**November 14, 1942** — In one of the biggest upsets of the Higgins era, Penn State shocks Penn, 13-7, before 50,000 at Franklin Field behind the punting of Joe Colone and the running and defensive play of Larry Joe, who is carried off the field at the end of the game.

**November 30, 1942** — Penn State is ranked for the first time by the Associated Press at season's end, tying at No. 19 with defending National Champion Minnesota and Holy Cross, as a team dominated by sophomores and freshmen surprises the nation with a 6-1-1 record.

**November 13, 1943** — Snow forces some officials to be late for the Temple game at New Beaver Field as Doggie Alexander, owner of the Rathskeller tavern, comes out of the stands to be the field judge and *Philadelphia Inquirer* sportswriter Stan Baumgartner leaves the press box to serve as the head linesman. Only one 15-yard penalty is called in Penn State's 13-0 win.



Freshman tailback Wally Triplett was Penn State's first African-American player to start a game (at Michigan State, 1945) and was instrumental in the Nittany Lions compiling a record of 23-3-2 from 1946-48.

**October 21, 1944** — Larry Cooney, 16, of Pittsburgh becomes the youngest player ever to start a Penn State football game. He opens at right halfback against Colgate in the fourth game of season, when frosh were eligible because of World War II, and carries the ball five times for eight yards. Johnny Chuckran becomes the only freshman ever to serve as captain for a season, and runs back a punt 50 yards in the last minute to spark a 6-0 upset win over Colgate in Hamilton, N.Y.

**October 28, 1944** — For the first time, an all-freshman starting lineup takes the field and loses to West Virginia, 28-27, in the first home loss since 1938.

**November 17, 1945** — Freshman Wally Triplett becomes the first African-American player to start a Penn State game when he takes the field at right halfback (the tailback position in the single-wing formation) against Michigan State at East Lansing, Mich. The Nittany Lions lose, 33-0, but Triplett is praised for his all-around play.

**Summer 1946** — Jim O'Hora, a center at Penn State from 1933-35, and Earl Bruce, the high school coach from Brownsville, Pa., join Bob Higgins' coaching staff, O'Hora as assistant line coach and Bruce as freshman coach based at California (Pa.) State Teachers College.

**Summer 1946** — Casey Jones and other Pittsburgh area alumni raise \$19,000 to buy an old fraternity house off campus to house football players. New assistant coach Jim O'Hora agrees to be "counselor" of the facility and he and his family move in. All freshmen players are assigned to the campus of California State Teachers College, where they will train under the direction of Bruce

**November 9, 1946** — Penn State cancels the final game of season, set for Nov. 29, when University of Miami (Fla.) officials request that Penn State not bring its two African-American players, Wally Triplett and Dennie Hoggard, on the trip.

**November 16, 1946** — A U.S. President makes his first known attendance at a Penn State game as Harry Truman gives Navy a pep talk before the game and at halftime in Annapolis. Penn State upsets the heavily favored Middies, 12-7, as Elwood Petchel runs back a pass interception for one touchdown and scores another on a one-yard run.

**October 18, 1947** — Penn State sets an NCAA record for fewest total yards allowed by holding Syracuse to a minus-47 yards in a 40-0 Homecoming win at New Beaver Field.

**October 25, 1947** — In the key game of the 1947 season, Penn State comes from behind to beat undefeated West Virginia, 21-14, before the largest New Beaver Field crowd (20,313) since the 1925 Notre Dame game and stays on track for its first bowl game in 25 years.

**November 15, 1947** — Penn State wins its 300th game with a 20-7 conquest of Navy at Baltimore's Memorial Stadium. Fullback Jeff Durkota runs 48 and 42 yards for touchdowns on the identical insidereverse play.

**November 22, 1947** — Penn State beats Pitt, 29-0, to become the first Penn State squad in history to win all nine games of a regular-season and sets school records for giving up the least amount of points (27) and the most shutouts (6). The Nittany Lions also set NCAA defensive records for fewest rushing yards allowed per game (17) and per rush (0.64).

**December 8, 1947** — Penn State finishes in the Top 10 for the first time when ranked fourth in the final Associated Press poll. The Nittany Lions also are awarded the Lambert Trophy as the best team in the East for the first time since the trophy's inception in 1936.

**January 1, 1948** — Tailback Wally Triplett and end Dennie Hoggard become the first African-Americans to play in the Cotton Bowl game. Triplett scores a TD and plays an outstanding defensive game as Penn State and Doak Walker-led SMU battle to a 13-13 tie.

**October 23, 1948** — A New Beaver Field attendance record of 24,579 is set during Homecoming as Penn State ties Michigan State, 14-14, in a game marked by controversy over a clipping penalty that nullified a Spartan 100-yard touchdown on an interception return.

**November 6, 1948** — Penn State plays before the largest crowd to date — 71,180 — and defeats Penn at Franklin Field, 13-0, sparked by a razzle-dazzle touchdown run-and-pass play of Fran Rogel-to-Chuck Drazenovich-to-Elwood Petchel-to-Rogel.

**November 27, 1948** — A Penn State team travels by airplane for the first time to play Washington State at Tacoma and wins the game, 7-0, to finish the season at 7-1-1 and achieve the No. 18 ranking in the Associated Press college football poll.

**March 12, 1949** — Bob Higgins announces his resignation as head football coach and long-time assistant coach Joe Bedenk is named as his successor.



Guard Steve Suhey earned first-team All-America honors in 1947 and was a member of arguably the most prominent family in Penn State football history. Suhey married a daughter, Ginger, of Penn State All-American and future head coach, Bob Higgins, and three of their sons — Paul, Larry and Matt Suhey — played for Penn State in the 1970s.

**Spring 1949** — Earle Edwards resigns from the football coaching staff following spring practice and joins the Michigan State staff as an assistant coach. Joe Bedenk names former Penn State lineman Sever Toretti (1936-38) as line coach and ex-Pitt star Frank Patrick as defensive backfield coach.

**1949** — Tuition scholarships for all sports are re-established by the Board of Trustees on the recommendation of the Athletic Board with 100 total scholarships approved.

**September 1949** — The first class of scholarship players since 1927 enters Penn State but are sent to California State Teachers College because of crowded housing conditions on the main campus. Among the freshmen are future starters Joe Yukica, Don Barney, Jim Dooley and Joe Gratson.

**October 1, 1949** — Penn State plays its 500th game since 1887 and loses, 42-7, to an Army team that would stay unbeaten and be rated No. 4 in the country. This contest also is the first known telecast of a Penn State football game. It is televised on WNBT-TV in New York City.

**March 5, 1950** — Joe Bedenk resigns after one year as head football coach, but remains on the staff as an assistant coach.

**March 31, 1950** — The Athletic Board sets 30 scholarships exclusively for football to include tuition, room and board.

**April 22, 1950** — Charles A. "Rip" Engle, head coach at Brown University, is named head football coach by acting Penn State president James Milholland.

**May 27, 1950** — Rip Engle names Joe Paterno, his senior quarterback at Brown, to the coaching staff and assigns him to coach the quarterbacks.

**October 14, 1950** — Penn State loses for the first time at night after four wins at night dating to 1941, all played in the rain, as Syracuse wins, 27-7, on a clear night at Archbold Stadium.

**November 11, 1950** — The first Band Day is held at Beaver Field, with nine Centre County high school bands participating as Penn State beats West Virginia, 27-0. Band Day was held annually for 25 years, with the final one taking place at the Nov. 16, 1974 game with Ohio University.

**December 2, 1950** — A major snow storm forces postponement of the final game of the season against Pitt at Pitt Stadium on November 25. The game is moved to Forbes Field one week later, where Penn State wins, 21-20, in what becomes known as "the Snow bowl."

**December 1950** — The Athletic Board adds 15 scholarships for football, bringing the total to 45.

**September 1, 1951** — The Athletic Board and Eastern Intercollegiate Athletic Conference agree to make freshmen eligible for varsity play because of the Korean War. The authorization only lasts one year before freshmen are banned again.

**October 21, 1951** — Another Beaver Field attendance record —30,321 — is set, again in a Homecoming game, against unbeaten (and eventual No. 2) Michigan State, but this time Penn State loses. 32-21.

**July 1952** — Ernest "Ernie" McCoy, basketball coach at Michigan since 1948, takes over as Director of Athletics and Dean of the Physical Education Department.

**September 20, 1952** — Former player and coach Joe Bedenk watches his first game since 1917 as a spectator after stepping down as assistant coach. He sees a 20-13 win over Temple at Beaver Field.

**September 27, 1952** — Junior Tony Rados surprises fans and makes national headlines by giving Penn State its greatest passing day in 12 years, completing 17-of-30 passes for 179 yards and one TD (and 2 interceptions), and out-dueling Purdue's All-American passing sensation, Dale Samuels, in leading Penn State to a surprising 20-20 tie at Beaver Field.

**November 13, 1952** — Penn State goes over 100,000 in total season home attendance for the first time in history (103,751 in five games) as 15,957 at Beaver Field watch the Lions escape with 7-6 win over underdog Rutgers.

**November 22, 1952** — Penn State upsets Pitt, 17-0, to knock the Panthers from the Orange Bowl before 53,766 at Pitt Stadium. The Nittany Lions' defense, led by Jack Sherry's two interceptions, and Ted Kemmerer's punting throttles the Pitt attack, while Rados' passing sparks the Lions' offense.

October 17, 1953 — Mickey Bergstein, colorman and engineer for Penn State's radio network, makes a spectacular debut as play-by-play announcer in a game against Syracuse at Beaver Field, when he takes over in the fourth quarter for regular announcer Bob Prince, who has to leave to broadcast a Steelers-Eagles NFL game in Philadelphia that night. Bergstein describes how Penn State scores two touchdowns in the fourth quarter in a come-from-behind 20-14 win that ends with a brawl at the Syracuse bench.

**November 7, 1953** — Heavy snow blankets State College in a 24-hour period, forcing a major snow removal at Beaver Field for a game against Fordham. Kickoff is delayed by two hours because of the late arrival of the Penn State team, which was trapped in a Clinton County hunting camp known as "Camp-Hate-To-Leave-It." The Nittany Lions go on to win a 28-21 thriller before some 13,897 hearty fans.



**November 13, 1953** — Penn State becomes The Pennsylvania State University and the next day the Nittany Lions play their first game as Penn State and come from behind from a 14-6 second-quarter deficit to whip Rutgers, 54-26, at New Brunswick.

**December 1953** — The Levi Lamb Fund, named for the former Penn State star, is established at the suggestion of athletic director Ernie McCoy to assist in obtaining financial aid for athletes and the athletic department

**March 1, 1954** — J.T. White, who played on Michigan's 1948 National Champion team as well as at Ohio State as a center, joins Rip Engle's staff as an assistant coach.

**September 25, 1954** — Underdog Penn State stuns preseason Big Ten Conference favorite Illinois, 14-12, in the opening game of the season played at Champaign, shocking the college football world and becoming an overnight front-runner to win the Lambert Trophy.

**October 23, 1954** — Jesse Arnelle, Rosey Grier and Lenny Moore become the first African-Americans to play college football in Fort Worth, Texas, but the Nittany Lions make too many mistakes and lose to TCU. 20-7.

**October 30, 1954** — Penn State plays its first game on national television and beats Penn, 35-13, at Franklin Field, scoring the most points in the long-time series against the Quakers. Lenny Moore rushes for 140 yards and scores three touchdowns.

**September 1, 1955** — Penn State begins a year-long celebration of its Centennial Year with Navy scheduled to visit Beaver Field for the first time since 1923. A new dateline of "University Park" is established with the opening of a campus post office.

**September 29, 1955** — The first game is televised from Beaver Field as CBS transmits the seasonopener with Boston University to a limited region in the East. The Nittany Lions win, 35-0, as an unknown fifth-string sophomore fullback — Joe Sabol — scores two touchdowns to lead the team to victory.

**November 5, 1955** — Syracuse's Jim Brown outgains Lenny Moore, 159 yards to 146, and scores all the Syracuse points on three touchdowns and two extra point kicks, but Penn State comes back from a 20-7 deficit on the quarterbacking of Milt Plum to win a thrilling 21-20 Band Day contest in one of the greatest games ever played at Beaver Field before a crowd of 30,321 and a CBS regional TV audience.

**September 29, 1956** — The first all-Penn State alumni broadcast team works its first game for the radio network as Mickey Bergstein ('43) moves from color commentary to play-by-play and Bob Wilson ('40) takes over color. Penn State beats Pennsylvania, 34-0, at Franklin Field.

**October 20, 1956** — Penn State stuns heavily-favored Ohio State, 7-6, in Columbus, winning on Milt Plum's extra point kick before the largest crowd to see a Penn State football game up to that time, numbering 82,584.

**October 19, 1957** — Pete Mauthe, captain of the undefeated 1912 team, becomes the first Penn State player inducted into the College Football Hall of Fame during halftime ceremonies of the Homecoming game against Vanderbilt. The Nittany Lions squander a 13-point lead and are upset, 32-20.

**October 26, 1957** — The third game of the Engle era is televised from Syracuse by CBS on a regional basis as Penn State beats the Orangemen, 21-12, behind the surprise quarterbacking of sophomore Richie Lucas, who was forced to take over for the injured starter, Al Jacks.

**December 1957** — Outstanding freshman running back Robert "Red" Worrell, who was a potential varsity starter on the 1958 team, is electrocuted at his family home in Denbo, Pa., while helping his father erect a TV antenna. Athletic officials establish an award in his name to honor the most improved player after spring practice. Lineman Andy Stynchula wins the first award in 1958.

**Spring 1958** — Former linebacker Dan Radakovich, one of the standouts in the 7-6 upset over Ohio State in 1956, becomes Penn State's first linebackers coach when hired as an undergraduate assistant. The next year, Radakovich continues coaching as a graduate assistant.

**September 27, 1958** — Penn State ends its longest series with one of its oldest opponents, Pennsylvania, with a 43-0 win at Franklin Field. The series, which began in 1890, was never played outside of Philadelphia and finished with Penn State winning 18, losing 25 and tying 4. The team's first ever two-point conversion is scored when Al Jacks passes to end John Bozick after Penn State's second touchdown. Richie Lucas later passes to Jim Schwab for a second two-point conversion.



Penn State's appearance in the 1948 Cotton Bowl was significant on several fronts. Wally Triplett and end Dennie Hoggard became the first African-Americans to play in the Cotton Bowl game and helped Penn State to a 9-0-1 record in 1947, with the only blemish a 13-13 tie with SMU in the Cotton Bowl. Behind a defense that posted six shutouts, Penn State won its first Lambert Trophy and its No. 4 final ranking was its highest in program history to date.

**December 19, 1959** — Penn State plays in the first Liberty Bowl and tackle Charlie Janerette becomes the first African-American to play against Alabama as the Nittany Lions beat the Crimson Tide, coached by Paul "Bear" Bryant, 7-0, in Philadelphia's Municipal Stadium.

**April 1959** — The Nittany Lion Club is organized by 15 alumni who want to arouse interest in Penn State athletic affairs through contributions to the Levi Lamb Fund. Membership stipulated an annual contribution to the fund of at least \$50 or at least \$25 for graduates of less than 10 years. Members will receive "special consideration" on game tickets and "preferred parking" at the stadium.

**November 7, 1959** — The all-time attendance record is set at Beaver Field as 34,000 watch a memorable battle of unbeatens play with national rankings and bowl berths at stake. Syracuse edges Penn State, 20-18, despite an electrifying 100-yard kickoff return by sophomore Roger Kochman as the Nittany Lions fail to make an extra point kick and two two-point conversions.

**November 14, 1959** — Penn State downs Holy Cross, 46-0, in the 229th and last game played at Beaver Field as 20,000 spectators watch the final quarter in rain and heavy wind. The Nittany Lions end with a record of 184-34-11 at Beaver Field.

**January 2, 1960** — Dan Radakovich is hired as a full-time assistant coach in charge of linebackers. He eventually will become known as "The Father of Linebacker U."

**September 17, 1960** — Penn State opens Beaver Stadium before a less than capacity crowd of 22,559 as the Nittany Lions beat Boston University, 20-0. Lion senior halfback Eddie Caye scored the stadium's initial touchdown at 10:25 of the first quarter.

October 3, 1960 — What later becomes known as "Tailgating" is first suggested in a front-page column by *Centre Daily Times* Editor Jerry Weinstein after monumental traffic jams developed before and after the Homecoming game against Illinois at Beaver Stadium on Saturday, October 1. Weinstein advocates adoption of the Ivy League tradition of pregame "picnic lunches" and says Penn State fans should add "picnic suppers" for after the game while traffic disperses.

**October 8, 1960** — The "hero" defensive back makes its debut in a 27-16 victory over Army at West Point. Senior Sam Sobczak is the first player designated as "Hero."

**September 29, 1961** — The Athletic Department experiments with closed-circuit television by televising Penn State's first game ever against Miami (Fla.) from the Orange Bowl Stadium to Rec Hall and Schwab Auditorium on the Penn State campus.

**November 4, 1961** — Maryland beats Penn State for the only time in the lengthy series, 21-17, at College Park behind the passing combination of Dick Shiner and Gary Collins.

**December 30, 1961** — End Dave Robinson becomes the first African-American to play in the Gator Bowl and makes the defensive "play-of-the-game" with a quarterback sack and fumble recovery that helps the Nittany Lions beat Georgia Tech, 30-15.

**Spring 1962** — Penn State joins Pitt, Syracuse and West Virginia in agreeing to forbid "redshirting," a practice that withholds athletes from competition for a year so they can "mature."

**October 13, 1962** — Penn State becomes the first team to play three service academies in one season, losing to Army at West Point on this date, 9-6, after beating Navy, 41-7, and Air Force, 20-6, earlier in the season at Beaver Stadium.

**October 27, 1962** — Assistant coach Joe Paterno is presented a game ball by the team for the first time since he joined Rip Engle's staff in 1950 when the Nittany Lions overcome the sensational debut of sophomore quarterback Craiq Morton and defeat California, 23-21, in Berkeley.

**December 1962** — End Dave Robinson becomes the first African-American player in Penn State football history to be named first-team All-American when selected by the Associated Press, the Football Writers and others.

**Summer 1963** — Penn State joins Pitt, Syracuse and West Virginia in a Letter of Intent agreement for incoming freshmen football players, obligating recruits to a specific school for at least one year. The national agreement under consideration also would include the Big Ten, Southwest, Southeastern, Atlantic Coast, Big Eight and Missouri Valley conferences.

**Summer 1964** — Joe Paterno is named associate coach and heir-apparent to succeed Rip Engle as head coach when Engle retires.

**November 7, 1964** — Penn State, with a 3-4 record, shocks unbeaten No. 2 Ohio State, 27-0, in what the Associated Press calls the "college upset of the year." The Nittany Lions' defense limits the Buckeyes to 60 net yards, while the Lions' offense totals 341 yards.

**November 24, 1964** — In a closed door meeting without coaches, players vote down the opportunity to play in the Gator Bowl after overcoming an 0-3 start and ending a 6-4 season with stunning shutout victories over Ohio State and Pitt and winning the Lambert Trophy. This will mark the last time that players are given the opportunity to vote on bowl games.

**Fall 1965** — College football is changed forever with a rule change implementing unlimited substitution for the first time in the modern era.

**December 4, 1965** — Rip Engle coaches his last game as Penn State beats Maryland, 19-7, at Byrd Stadium, in a game televised nationally by NBC, to finish a 5-5 season and wind up 16 years at Penn State with a 104-48-4 record and no losing seasons.

**February 18, 1966** — Rip Engle officially announces his retirement as head coach, about one month from his 60th birthday (March 26).

**February 19, 1966** — Associate head coach Joseph V. Paterno, 38, is named head football coach by University President Eric Walker and Director of Athletics and Dean of the Physical Education Department Ernest McCoy at an annual salary of \$20,000.

**September 17, 1966** — Joe Paterno wins his first game, 15-7, in the season-opener against Maryland at Beaver Stadium as sophomore middle guard Mike Reid sets a team record by scoring three safeties before a crowd of 40,911. The team presents Paterno with the game ball for only the second time in his coaching career.

**September 24, 1966** — Joe Paterno suffers his first loss as No. 1 Michigan State, led by All-Americans Bubba Smith and George Webster, whip the Nittany Lions, 42-8, before 65,763 at East Lansing.

September 29, 1967 — In what becomes the "turning point" of Joe Paterno's career, he replaces several defensive veterans with untested sophomores, including future All-American Dennis Onkotz, and tackle Steve Smear and Penn State beats Miami (Fla.), 17-8, at the Orange Bowl behind the running of Bobby Campbell and pass receiving of another future All-American, Ted Kwalick. Among the 39,516 spectators that night are 150 members of Penn State's first Alumni Holiday Tour.

**October 7, 1967** — A new policy requires students to buy tickets (at \$4 each) for home games as the University eliminates pre-paid activity fees for football. Several thousand students are among the 46,007 in attendance to watch Penn State lose, 17-15, to No. 3 UCLA. The loss is the Nittany Lions' last over the next 31 games, stretching into the 1970 season.

**November 11, 1967** — A Paterno-coached team gains national recognition for the first time with a 13-8 upset over then No. 3 NC State after a fourth-down goal line stand in the last minute preserves the win at Beaver Stadium.

**November-December 1967** — Junior tight end Ted Kwalick becomes the first first-team All-American coached by Joe Paterno when named by the Newspaper Enterprise Association and the Football Coaches. Kwalick also is the first junior to win the honor and the first underclassman selected since Bob Higgins in 1915

**December 30, 1967** — Joe Paterno gains nationwide attention in the Gator Bowl by gambling for a first down on his own 15-yard line with a 17-0 third-quarter lead. When the gamble fails, Florida State rallies for a 17-17 tie in front of a record crowd of 68,019.

**December 7, 1968** — The first Joe Paterno team to have a regular-season game televised nationally beats Syracuse, 30-12, at Beaver Stadium to become the first Penn State squad to be unbeaten in the regular-season since 1947 and the first one to win 10 games.

**January 1, 1969** — Penn State beats Kansas, 15-14, in the Orange Bowl after the Jayhawks are penalized for having 12 men on the field. The team makes its highest finish in the final Associated Press poll at No. 2 behind Ohio State, which beats previous No. 1 USC and Heisman Trophy winner O.J. Simpson in the Rose Bowl.

**July 1, 1969** — Ed Czekaj, placekicker and end on the undefeated 1947 team, becomes Athletic Director, succeeding the retiring Ernie McCoy.

**September 27, 1969** — Some 2,000 seats and an enlarged press box are constructed at Beaver Stadium before a record crowd of 51,402 turns out to see Penn State beat Colorado, 27-3. Paul Johnson returns a kickoff 91 yards for a touchdown.



A dominant two-way player from 1960-62, Dave Robinson was a consensus first-team All-American as a senior. A ferocious linebacker known for his big hits, he also made 17 receptions for 178 yards in 1962. A first-round choice of the Green Bay Packers in the 1963 NFL Draft, Robinson was an All-Pro linebacker with the Packers (1963-72) and Washington (1973-74). He was inducted into the National Football Foundation College Football Hall of Fame in 1997 and the Pro Football Hall of Fame in 2013.

**November 29, 1969** — Penn State completes a second straight unbeaten regular-season with its 21st straight win by beating NC State, 33-8, in Raleigh as part of the second half of a ABC national television doubleheader following the Army-Navy game. All-American Charlie Pittman scores two touchdowns to stretch his career touchdown record to 31, and break Pete Mauthe's 67-year-old career scoring record with 186 points.

December 31, 1969 — Earl Bruce, long time assistant coach, retires.

January 1, 1970 — Penn State's defense, led by Outland and Maxwell Trophy winner Mike Reid, sets an Orange Bowl record with seven intercepted passes as Penn State beats Missouri, 10-3, for its second consecutive 11-0 season, tying a 30-game school unbeaten streak set by teams from 1919-22, but again finishes No. 2 in the Associated Press (and UPI) poll to Texas, which beat Notre Dame in the Cotton Bowl.

**September 19, 1970** — Penn State sets a record for consecutive games won (23) and unbeaten games in a row (31) with a 55-7 pasting of Navy in the season-opener at Beaver Stadium. Senior Mike Cooper of Harrisburg becomes the first African-American to start at quarterback for Penn State and throws for two touchdowns. The new six-station television network telecasts the first of five home games on a delayed basis at 11 p.m. The games are aired in Philadelphia, Altoona, Harrisburg, Scranton, Lancaster and York. Governor Ray Shafer helps do color commentary with Dick Scherr of WTAF (Philadelphia) and Dick Richards of WFBG (Altoona) handling play-by-play and other commentary, respectively.

**September 26, 1970** — Colorado ends Penn State's consecutive game winning and unbeaten streaks by beating the Nittany Lions, 41-13, in Boulder before an ABC national television audience.

**September 18, 1971** — Albert Vitiello, a native of Naples, Italy, becomes the first junior college transfer to play for Penn State, the first placekicking specialist to be recruited and given a "grant-in-aid" and the first soccer-style placekicker for the Nittany Lions. He debuts by kicking eight extra points in a season-opening 56-3 win at Navy.

**November 20, 1971** — Lydell Mitchell establishes an NCAA record for scoring and touchdowns and breaks Pete Mauthe's 59-year-old season scoring record with 174 points and Charlie Pittman's career touchdown record with 29 by scoring three touchdowns in a 55-18 win over Pitt.

**December 4, 1971** — In one of the most significant losses of the Paterno era, the Nittany Lions are upset by Tennessee, 31–11, in Knoxville, ruining an unbeaten season.

**December 1971** — Tackle Dave Joyner becomes Penn State's first pure offensive interior lineman to be named a first-team All-American when selected by six organizations, including United Press International, the American Football Coaches and the Football Writers.

**January 1, 1972** — Penn State rallies from a 6-3 halftime deficit to stun Texas, 30-6, in the Cotton Bowl in a game Joe Paterno said was one the Nittany Lions "had to win" more than any other in Penn State history. The victory helps quiet criticism of Penn State's football program and establishes the Lions solidly as a legitimate national power.

**Spring 1972** — For the first time in history, the team elects four co-captains, choosing quarterback John Hufnagel and guard Carl Schaukowitch for offense and tackle Jim Heller and safety Greg Ducatte on defense.

**September 23, 1972** — The Beaver Stadium seating capacity expands to 57,538 as 5,600 seats are added to the east side and 3,570 to the north end zone, but just 50,547 turn out to watch Penn State come from behind to beat four-touchdown underdog Navy, 21-10, in the season-opening game.

**September 30, 1972** — The majorettes debut with the Blue Band as a corps of 12 coeds, led by junior Judy Shearer, before a record crowd of 58,065 at the lowa game.

**Fall 1972** — Freshman eligibility, which since the early 1900s had been allowed only in the war years of 1918, 1944-45 and 1951, is restored for Division I NCAA football teams. However, Coach Joe Paterno refuses to play freshmen until the 1973 season.

**November 25, 1972** — Pitt announces it will no longer follow a mutual agreement with Penn State, Syracuse and West Virginia prohibiting "redshirting" and a maximum of 25 football grants-in-aid per year.

**December 31, 1972** — Penn State plays in the first Sugar Bowl held on New Year's Eve and loses, 14-0, to second-ranked Oklahoma after star running back John Cappelletti is forced to miss the game with a virus. Oklahoma is later forced to forfeit the game to Penn State after the NCAA penalizes Oklahoma for using ineligible players.

**September 1973** — Defensive tackle Randy Crowder becomes the first African-American elected captain when he is chosen as a defensive co-captain along with linebacker Ed O'Neil. Tailback John Cappelletti and center Mark Markovich are elected offensive co-captains.

**September 22, 1973** — Dave Shukri and Brad Benson become the first freshmen to play varsity football since 1951 when they play in the second half of a 39-0 win at Navy.

**September 19, 1973** — Women become members of the marching Blue Band as the band entertains a near record Homecoming crowd of 59,980 in the home season-opener with lowa. The five coed pioneers include Debbie Frisbee, flag carrier; Carol Gable, alto horn; Linda Hall, clarinet; Kit Murphie, alto horn; and Susan Nowlin. drums.



**December 13, 1973** — John Cappelletti becomes the first Nittany Lion to win the Heisman Trophy as college football's outstanding player and accepts the award with an emotional speech about his younger brother, stricken with leukemia, before Vice President Gerald Ford and 4,000 other dignitaries in New York.

**January 1, 1974** — Penn State beats LSU, 16-9, in the Orange Bowl to become the first Nittany Lion team to win 12 games without a loss, but the squad is voted No. 5 by the Associated Press and UPI. Joe Paterno calls the team "the best I've ever coached" and votes it No. 1 in the "Paterno Poll."

**July 1, 1974** — Penn State withdraws from the Eastern College Athletic Conference in a dispute over financial arrangements with its 214 member schools. Penn State balks at paying 1/5th of the ECAC's total budget, plus 10 percent of television and bowl revenues.

**September 21, 1974** — In what might have been the biggest upset of a Joe Paterno team ever, 24-point underdog Navy, coached by former Paterno assistant George Welsh, beats the Nittany Lions, 7-6, in rain and wind at Beaver Stadium.

October 12, 1974 — Tight end Randy Sidler becomes the first freshman to start since 1951 when two-year regular Dan Natale is sidelined by injury in the Homecoming game against Wake Forest. Sidler catches two passes for 41 yards, but another freshman wingback, Jimmy, Cefalo thrills the crowd by scoring touchdowns on a 57-yard pass from Tom Shuman and a 39-yard run.

**November 16, 1974** — Penn State wins its 500th game by beating Ohio University, 35-16, at Beaver Stadium despite 85 yards in penalties and four lost fumbles as Tom Donchez scores three touchdowns.

**December 31, 1975** — Penn State plays in the first Sugar Bowl held at the Louisiana Superdome and loses to Alabama. 13-6.

**January 6, 1976** — Ridge Riley, creator of the alumni "Football Letter," dies of a heart attack in the kitchen of head coach Joe Paterno while interviewing Paterno for the final chapter of his soon-to-be-published book, "Road to Number One."

**August 1976** — John Black takes over the alumni "Football Letter" and writes the first issue analyzing the team before fall practice.

**September 18, 1976** — A record crowd of 62,503 and a regional TV audience watch as Ohio State visits Penn State for the first time in history and avenges four previous losses in five games at Columbus with 12-7 win

**November 6, 1976** — Joe Paterno wins his 100th game as a head coach as the Nittany Lions beat NC State, 41-20, before 60,462 at Beaver Stadium.

**July 1, 1977** — Assistant coaches Jim O'Hora and Frank Patrick retire; O'Hora after 31 years and Patrick after 24 years of coaching and three as athletic academic counselor.

**September 19, 1977** — The last record crowd before another Beaver Stadium expansion — a standing room only gathering of 62,554 — turns out in the second game of the season to see Penn State beat Houston, 31-4. Junior quarterback Chuck Fusina hits 15-of-23 passes for 245 yards and a TD and All-American Randy Sidler makes 11 tackles and causes one fumble to lead the victory.

**October 15, 1977** — Joe Paterno misses the first game of his head coaching career when his 11-year-old son, David, is severely injured in a trampoline accident. Paterno spends the day in a hospital in Danville, Pa., as his team, coached by offensive coordinator Bob Phillips and defensive coordinator Jerry Sandusky, staves off a fourth-quarter comeback at Syracuse and wins, 31-24.

**September 1, 1978** — The addition of 16,000 seats to Beaver Stadium is completed after lifting the existing stadium, constructing 20 to 40 new rows of concrete stands, eliminating the track that had encircled the field, closing the south end of the horseshoe and expanding the press box.

**September 11, 1978** — A Beaver Stadium record crowd of 77,154 sees Penn State beat Rutgers, 26-10, in the home season-opener. Matt Bahr ties his brother Chris' record of four field goals and Chuck Fusina hits Scott Fitzkee for a 53-yard touchdown pass in the first quarter to spark the win.

**November 6, 1978** — In a watershed battle of unbeaten teams before another record crowd of 78,019 and a national TV audience, No. 2 Penn State defeated No. 5 Maryland, 27-3, limiting the Terps to minus-32 yards rushing, intercepting five passes (three by Pete Harris) and recording 10 quarterback sacks (three by Larry Kubin). Matt Bahr kicked two field goals and Chuck Fusina connected on a 63-yard TD pass to Tom Donovan.

**November 13, 1978** — For the first time in history, Penn State is voted No. 1 in the polls by the Associated Press and United Press International after beating NC State, 19-10, thanks to another record four field goals by Matt Bahr.

**November 16, 1978** — The Nittany Lion Shrine near Recreation Hall is damaged for the first time since it was dedicated in 1942, when vandals smash off the right ear.



Lenny Moore was among the greatest players to wear the blue and white. In 1954, he became the first Nittany Lion to rush for more than 1,000 yards in a season, gaining 1,082 with 11 touchdowns. Moore was selected by the Baltimore Colts in the first round of the 1956 NFL Draft and had a brilliant 12-year career with the Colts, playing in seven Pro Bowls and gaining induction into the Pro Football Hall of Fame in 1975.

**January 1, 1979** — No. 1-ranked Penn State plays for the National Championship for the first time and loses to No. 2 Alabama, 14-7, in the Sugar Bowl when Mike Guman is stopped on fourth-and-inches at the goal line in the fourth quarter in what was the biggest play of the game.

**November 3, 1979** — Miami (Fla.) upsets Penn State, 26-10, at Beaver Stadium behind the passing of surprise starting freshman quarterback Jim Kelly. The Hurricanes' new coach, Howard Schnellenberger, tells reporters, "This day will go down in the history of Miami football as the day we turned our football program around."

**December 1, 1979** — The first Penn State punt to be blocked in 10 years occurs when Ralph Giacomarro's punt is blocked by Pitt after 629 consecutive successful kicks in a 29-14 loss to the Panthers at Beaver Stadium

**March 1, 1980** — Joe Paterno becomes Athletic Director succeeding Ed Czekaj, but Paterno remains head football coach.

**July 1, 1980** — J.T. White, the last assistant coach from the Rip Engle era except for Joe Paterno, retires after 26 years of coaching the defensive ends.

**September 6, 1980** — Beaver Stadium's seating capacity increases to 83,770 with the addition of 7,000 seats. An electronic scoreboard also debuts as a record crowd of 78,926 watches Penn State whip Colgate, 54-10.

**October 10, 1981** — A new Hall of Fame room and Indoor Sports Complex is dedicated at Homecoming festivities as the No. 2 Nittany Lions win their fourth straight by beating Boston College, 38-7, before a record crowd of 84.473.

**October 20, 1981** — Penn State is voted No. 1 for only the second time in history after beating Syracuse, 41-16, in the Nittany Lions' first appearance at the Carrier Dome. Curt Warner breaks Shorty Miller's 69-year-old rushing record with 256 yards and a touchdown on 26 carries. But with Warner sidelined by injury, the Lions lose two weeks later at Miami, 17-14, and drop to No. 6 as Pitt moves up to No. 1.

**November 28, 1981** — Penn State pulls off one of its finest come-from-behind victories, snapping back from a 14-0 second-quarter deficit to rout No. 1 Pitt, 48-14, and end the national title chances of the Sugar Bowl-bound Panthers before a national television audience and 60,260 at Pitt Stadium. The victory was sparked by interceptions of Dan Marino passes by Roger Jackson and Mark Robinson and the passing combination of Todd Blackledge to Kenny Jackson.

**January 1, 1982** — Penn State plays in the first Fiesta Bowl held on New Year's Day and beats USC, 26-10, holding Heisman Trophy winner Marcus Allen to 85 yards as Curt Warner gains 145 yards on 26 carries. Penn State finishes No. 3 in the Associated Press and UPI rankings.

March 1, 1982 — Associate Athletic Director Jim Tarman succeeds Joe Paterno as Athletic Director as Paterno continues as head coach of the football team.

**September 11, 1982** — Penn State wins its 100th game at Beaver Stadium in a 39-31 shootout with Maryland. Todd Blackledge passes for 262 yards and four touchdowns and Maryland's Boomer Esiason throws for 276 yards and two TDs before a sellout crowd of 84,567.

**September 25, 1982** — In one of the most thrilling games ever played at Beaver Stadium, No. 8 Penn State comes from behind with a 65-yard drive in the last 1:18 to beat No. 3 Nebraska. Todd Blackledge throws the winning two-yard touchdown pass to tight end Kirk Bowman with four seconds left on the clock before a record crowd of 85,304 and a national television audience.

**November 26, 1982** — Curt Warner establishes a Penn State career rushing record of 3,398 yards and Todd Blackledge sets the career touchdown passing record of 41 as they lead the Nittany Lions to a 19-10 win over once-beaten Pitt at Beaver Stadium to take a No. 2 ranking to the Sugar Bowl. Warner gains 118 yards and Blackledge throws a 31-yard touchdown to Kenny Jackson in the victory.

**January 1, 1983** — Penn State wins its first National Championship by beating previously No. 1 Georgia, 27-23, in the Sugar Bowl. Todd Blackledge passes 47 yards to Gregg Garrity for a key fourth-quarter touchdown and Curt Warner out-duels Heisman Trophy winner Herschel Walker with 117 yards and two touchdowns.

**August 29, 1983** — Penn State plays in the first Kickoff Classic at Giants Stadium in the New Jersey Meadowlands and loses to a Nebraska team that would finish the regular-season ranked No. 1.

**September 9, 1983** — A new Penn State athletic logo is introduced featuring a sleek, Lion head.

October 8, 1983 — Unranked Penn State upsets No. 3 Alabama, 34-28, at Beaver Stadium on two last-minute defensive plays that lead to one of the biggest controversies in Penn State history when the back judge nullifies an end zone pass reception by Alabama, ruling the receiver juggled the ball as he fell out of bounds.

**November 19, 1983** — In one of most bizarre finishes in Penn State history, Nick Gancitano kicks a 32-yard field goal to tie Pitt, 24-24, after most of the 60,283 spectators and TV viewers thought the game at Pitt Stadium had ended. The clock showed no time left after a Nittany Lion running play had been stopped, but officials said six seconds remained because of a penalty a few moments earlier. Players had to be called back from the locker room and the field cleared for the game to finish. It was the second tie in Joe Paterno's coaching career.

**Spring 1983** — Running backs coach Fran Ganter is promoted to offensive coordinator to succeed Dick Anderson, who takes the head coaching position at Rutgers.

**September 8, 1984** — Former offensive coordinator Dick Anderson returns to Beaver Stadium as head coach of Rutgers and in the first game of his career, his team loses to Penn State, 15-12. The "Hawaiian Wave" makes its first appearance in Beaver Stadium as 84,409 fans help the "wave" roll around the stadium several times.

**Fall 1984** — Permanent lights costing \$575,000 are installed at Beaver Stadium after the U.S. Supreme Court rules against the NCAA's control of televised games and permits individual colleges to make their own arrangements.

**September 14, 1985** — A new home team locker room and media room open at Beaver Stadium along with additional permanent seats in the North end zone for the handicapped and the visiting band. Four circular concrete ramps to help spectators reach their seats are part of the renovation.

**October 26, 1985** — Penn State wins its 600th game by beating West Virginia, 27-0, before a sellout Homecoming crowd of 85,534 and an ABC regional TV audience. John Shaffer throws two touchdown passes and the defense limits the Mountaineers to 268 yards with three interceptions, two fumble recoveries and four sacks.

**November 6, 1985** — Penn State is voted No. 1 for the fourth time in program history when the UPI coaches board selects the Nittany Lions first after a 16-12 come-from-behind fourth-quarter win over Boston College. But, in the Associated Press poll, the Lions remain No. 2 behind Florida, coached by former Penn State quarterback Galen Hall.

**November 13, 1985** — Penn State moves to No. 1 in the Associated Press rankings after beating Cincinnati, 31-10, in Riverfront Stadium, while Florida loses to Georgia.

**January 1, 1986** — Oklahoma beats the No. 1 Nittany Lions, 25-10, in the Orange Bowl to win the National Championship as two Penn State interceptions and a fumble help the Sooners to victory.

**September 6, 1986** — Penn State plays the first night game at Beaver Stadium in the season-opener against Temple that helps launch the celebration of the first 100 years of Penn State football. Quarterback John Shaffer passes for three touchdowns and runs for another in the 45-15 victory.

**October 25, 1986** — The sixth-ranked Nittany Lions shock the country with a dominating 23-3 upset win over No. 2 Alabama in Tuscaloosa behind a defense led by linebackers Shane Conlan and Trey Bauer and the running of D.J. Dozier. It is just the Crimson Tide's third loss in 25 years at Bryant-Denny Stadium. The victory pushed Penn State to No. 2 in the polls and on track to play No. 1 Miami (Fla.) for the national title.

**January 2, 1987** — Penn State wins its second National Championship in four years by upsetting previous No. 1 Miami, 14-10, in the Fiesta Bowl with a four-down goal line stand in the last minute of play behind a defense led by All-American Shane Conlan. The Nittany Lions fluster Heisman Trophy winner Vinny Testaverde with five sacks and five interceptions, including one by linebacker Pete Giftopoulos at the goal line on the game's last play.

**September 5, 1987** — Joe Paterno wins his 200th game in a 45-19 victory over Bowling Green in the season-opening game at Beaver Stadium and later tells the media, "I may live to be 100, but I'll never be around for another 100 victories."

**October 1, 1988** — Tony Sacca becomes the first true freshman to start at quarterback in the Paterno and Engle eras and leads Penn State to 45-9 win over Temple at Veterans Stadium in Philadelphia.

**November 19, 1988** — Penn State loses to Notre Dame, 21-3, in South Bend to finish with a record of 5-6, the Nittany Lions' first losing season in 49 years.

**December 19, 1989** — Representatives of Penn State and the Big Ten Conference announce that an "invitation in principle" has been extended for Penn State to join the Big Ten. The invitation is made formal on June 4, 1990 in a 7-3 vote of the Council of 10 ruling body and Penn State accepts.

**December 29, 1989** — In one of the zaniest games in Penn State history, the Nittany Lions best BYU in a Holiday Bowl shootout, 50-39, scoring 21 points in a wild fourth quarter that includes two spectacular plays, one by All-American linebacker Andre Collins and another by defensive back Gary Brown. Collins scores Penn State's first ever two points off an opponent conversion attempt when he returns an interception 102 yards following a BYU touchdown. Moments later, Brown strips the ball from Cougars' quarterback Ty Detmer and runs 53 yards for another TD with 45 seconds remaining.

**November 17, 1990** — Penn State pulls off one of the biggest upsets in program history as freshman Craig Fayak kicks a 34-yard field goal with 58 seconds left to give the 18th-ranked Nittany Lions a 24-21 victory at No. 1 Notre Dame after trailing at halftime, 21-7.



Penn State recorded one of its most satisfying wins when quarterback Todd Blackledge (above) and the defense sparked a turnaround from a 14-0 deficit to a 48-14 win at No. 1 Pitt on November 28, 1981. Penn State beat USC in the 1982 Fiesta Bowl to finish 10-2 and ranked No. 3.

**Spring 1991** — The Big Ten announces Penn State football will be fully integrated into the Big Ten for the 1993 season. Iowa becomes the first opponent on the schedule, fulfilling dates previously set with Notre Dame in 1993 and 1994. The new Big Ten schedule is expected to mark the end of games with traditional rivals Pitt and West Virginia.

**September 7, 1991** — A 10,000-seat upper deck is added in the north end of Beaver Stadium and a new attendance record of 94,000 is set as Penn State beats Cincinnati, 81-0, in the home-opener. The score is the largest winning point differential in the Paterno era.

**January 1, 1992** — In the most bizarre and exciting four-minute span in program history, the Nittany Lions come back from a 17-7 third-quarter deficit with 28 points in less than four minutes to defeat Tennessee, 42-17, in the Fiesta Bowl. A crowd of 71,133 helps take Penn State's total season attendance over one million for the first time, with 1,017,843 attending the Lions' 13 games.

**September 12, 1992** — A new policy is implemented banning smoking inside Beaver Stadium, starting with the season-opener against Temple. For just the second time in the Paterno era, a true freshman starts at quarterback as Wally Richardson leads the Nittany Lions to 49-8 victory over Temple.

**October 10, 1992** — In what is the biggest game at Beaver Stadium in several years and a clash of unbeaten teams, No. 2 Miami (Fla.) beats No. 5 Penn State, 17-14, with the help of an interception return for a TD and sends the Nittany Lions into a tailspin for the season.

**January 1, 1993** — Penn State loses to Stanford, 24-3, in the Blockbuster Bowl in Joe Robbie Stadium in its final game as an independent.

**September 4, 1993** — Penn State ends 106 years of independence with a 38-20 win over Minnesota in its first game as a member of the Big Ten Conference. Redshirt sophomore wideout Bobby Engram catches four touchdown passes of 29, 31, 20 and 31 yards from junior quarterback John Sacca to set an all-time touchdown receiving record. Minnesota's Tim Schade sets two Penn State opponent records, completing 34-of-66 pass attempts.

**September 18, 1993** — Joe Paterno wins his 250th game as head coach and receives the game ball from the players as the Nittany Lions shut out Iowa in Iowa City, 31-0, behind a defense that sets up three touchdowns with interceptions and sacks the Hawkeye quarterback nine times for 89 yards in Iosses.

**October 16, 1993** — Penn State plays its 1,000th game in history and loses at Beaver Stadium in the first meeting with Michigan, 21-13, for its initial defeat in the Big Ten Conference.

**November 27, 1993** — The Nittany Lions rally from a 37-14 deficit late in the third quarter on the passing of Kerry Collins to Bobby Engram to beat Michigan State, 38-37, at East Lansing and clinch third place in their first year of Big Ten conference play.

**December 30, 1993** — Jim Tarman retires as Athletic Director and is succeeded by former football walkon Tim Curley.

**October 15, 1994** — Unbeaten Penn State beats Michigan, 31-24, in Ann Arbor before the largest crowd ever to see the Nittany Lions play, 106,832, and is voted No. 1 for the first time since the 1987 Fiesta Bowl victory over Miami (Fla.) in polls by both the Associated Press writers and broadcasters and the USA Today/CNN coaches.



**October 29, 1994** — The Nittany Lions trounce Ohio State, 63-14, but still lose their No. 1 Associated Press ranking to previously No. 3 Nebraska. Ohio native Ki-Jana Carter scores four touchdowns and runs for 137 yards and quarterback Kerry Collins passes for 265 yards and two TDs as the defense limits Ohio State to 214 net yards, while intercepting three passes.

**November 5, 1994** — The Nittany Lions lose their No. 1 USA Today/CNN ranking to Nebraska after two last-minute touchdowns by Indiana make a 35-29 win in Bloomington look closer than it was.

**November 12, 1994** — Penn State claims its first Big Ten Championship by overcoming a 21-0 first-quarter deficit with one of the greatest clutch drives in school history, a 96-yard, 15-play march into the rain and wind late in the fourth quarter to beat Illinois, 35-31, at Champaign in a late afternoon game televised by ABC. The drive is keyed by passes from quarterback Kerry Collins to Bobby Engram and Kyle Brady and the running of Ki-Jana Carter and Brian Milne, who scored the winning TD on a two-yard plunge with 57 seconds left in the game.

**January 2, 1995** — Penn State beats Oregon, 38-20, to win the Rose Bowl, but, despite a 12-0 season, finishes No. 2 to Nebraska, which is named National Champion by the Associated Press and USA Today/CNN. The *New York Times* computer rankings list Penn State No. 1 with a schedule rated the 19th toughest by the NCAA compared to Nebraska's 57th rating.

**November 18, 1995** — State College was hit with a rare 18-inch snowfall three days before No. 12 Michigan visited Beaver Stadium. Volunteers, including some local inmates, cleared the stands of snow and an estimated 80,000 fans attended the "Snow Bowl." Joe Nastasi's run for a touchdown on a fake field goal late in the game sealed the Nittany Lions' 27-17 win.

**November 25, 1995** — Wide receiver Bobby Engram climaxes his career and cements his standing as one of the greatest clutch players in Penn State history, scoring the winning touchdown with eight seconds left and no time outs on a four-yard flanker screen pass from Wally Richardson, ducking under two Michigan State tacklers, to give the Nittany Lions a thrilling 24-20 win over Michigan State at East Lansing.

**August 25, 1996** — Penn State introduces a new logo with a Lion head looking more fierce as Penn State upsets USC, 24-7, before a record Kickoff Classic crowd of 77,716. Tailback Curtis Enis comes within 15 yards of Curt Warner's game rushing record with 241 yards and three touchdowns at Giants Stadium.

**September 28, 1996** — Penn State becomes just the sixth school in college football history to win 700 games, beating Wisconsin, 23-20, at Madison in a last-second thriller.

**October 12, 1996** — Tackle John Blick becomes the first true freshman to start in the interior offensive line in the Paterno era in a 31-14 Homecoming win over Purdue.

**September 2, 1997** — For first time, Penn State is rated No. 1 in the Associated Press preseason poll. The USA Today/CNN coaches poll ranks the Nittany Lions No. 2 behind Washington.

**September 20, 1997** — Penn State scores 50 points in the first half to tie the record of the unbeaten 1947 team in a 57-21 romp at Louisville, but loses the No. 1 ranking in the Associated Press poll to Florida, which beats Tennessee.

**October 11, 1997** — The Nittany Lions come from behind to beat No. 7 Ohio State, 31-27, before a record crowd of 97,282 at Beaver Stadium and move to No. 1 in the Associated Press and USA Today/CNN polls for the first time since October 23, 1994, as LSU upsets previous No. 1 Florida.

October 18, 1997 — Penn State has to come from behind to beat Minnesota, 16-15, and loses the No. 1 ranking in both the Associated Press and USA Today/CNN polls to Nebraska, which beats Texas Tech.

**September 12, 1998** — Joe Paterno wins his 300th career game, becoming only the sixth coach in history to reach the milestone and the first to do it all at one college, as the Nittany Lions beat Bowling Green, 48-3, before 96,291 in Beaver Stadium.

**October 31, 1998** — Sophomore linebacker LaVar Arrington makes one of the most spectacular plays in program history, leaping over the Illinois center and guard as the ball is snapped and stops the runner cold just as he gets the hand-off. Sports Illustrated later cites the "LaVar Leap" as college football's "defensive play of the year" as the Nittany Lions beat the Fighting Illini, 27-0.

**September 30, 2000** — One week after freshman cornerback Adam Taliaferro suffers a career-ending spinal injury in a game at Ohio State, the Nittany Lions rally to beat eventual Big Ten Champion Purdue, 22-20, in Beaver Stadium.

**September 1, 2001** — Less than one year after suffering a serious spinal injury, Adam Taliaferro leads the Nittany Lions onto the field against Miami (Fla.) in the first game in the newly-expanded Beaver Stadium, which grows to a capacity of 107,282.

**October 27, 2001** — Penn State rallies from a 27-9 deficit to score the final 20 points and defeat Ohio State, 29-27, giving Joe Paterno his 324th career victory and moving him past Paul "Bear" Bryant and into the all-time victories lead among major college coaches. The comeback is then Penn State's greatest at home under Paterno. Quarterback Zack Mills gains a school-record 418 yards of total offense.

**September 14, 2002** — The Nittany Lions bury unbeaten and No. 8 ranked Nebraska, 40-7, in a primetime meeting in front of a Beaver Stadium record crowd of 110,753.

**November 16, 2002** — Senior tailback Larry Johnson rushes for a Penn State record 327 yards, scoring four touchdowns, to lead the Nittany Lions to a 58-25 win at Indiana.



All-Americans Bobby Engram (left) and Kerry Collins celebrate Penn State's thrilling 31-24 win at Michigan on October 15, 1994 in Penn State's first game in Ann Arbor. Engram and Collins were among five first-team All-Americans that led the Nittany Lions to Big Ten and Rose Bowl titles, becoming the first Big Ten team to finish 12-0.

**November 23, 2002** — Larry Johnson rushes for 279 yards and four touchdowns against Michigan State to become the first Nittany Lion and only the ninth player in NCAA Division I-A history to gain 2,000 yards in a season. The Maxwell and Doak Walker awards winner, Johnson finishes the season with 2,087 yards on 271 attempts, scoring 20 touchdowns.

**October 9, 2004** — The first Penn State Student Whiteout makes a strong and lasting impression on the Nittany Lions, the Beaver Stadium faithful and the opposition, as No. 9 Purdue escapes with a 20-13 win.

**November 13, 2004** — The Nittany Lion defense stops Indiana on four consecutive running plays from the Penn State 1-yard line to preserve a dramatic 22-18 win in Bloomington. The victory began a streak that saw Penn State post a 51-13 record through the end of the 2009 season.

**September 24, 2005** — Penn State stages a critical come-from-behind 34-29 win at Northwestern in the Big Ten-opener. After falling behind, 23-7, and still trailing, 29-27, with less than 2:00 to play, the Nittany Lions convert a fourth-and-15 play from their own 15-yard line, gaining 20 yards on a pass from Michael Robinson to tight end Isaac Smolko. Robinson then throws his third touchdown pass of the game, connecting on a 36-yard strike to freshman Derrick Williams with 51 seconds remaining for the dramatic win. All-America linebacker Paul Posluszny makes 22 tackles (14 solo).

**October 1, 2005** — Paul Posluszny's leaping tackle at the goal line highlights the Nittany Lions' 44-14 thumping of No. 18 Minnesota, lifting Penn State to 5-0 and back into the national rankings. Quarterback Michael Robinson (114) and tailback Tony Hunt (112) become the first Penn State tandem to gain 100 rushing yards in a Big Ten game.

October 8, 2005 — All-American Tamba Hali forces a fumble near midfield with 1:21 to play that Scott Paxson recovers to preserve the Nittany Lions' 17-10 win over No. 6 Ohio State in a primetime thriller. A crowd of 109,839 in Beaver Stadium helped will the Nittany Lions to the crucial win, which vaulted Penn State into the Top 10.

January 3, 2006 — Kevin Kelly's 29-yard field goal in the third overtime lifts Big Ten Champion Penn State to a 26-23 victory over Florida State in the 2006 FedEx Orange Bowl. In a meeting of the two winningest major college coaches of all-time, the then-longest game in Penn State history ends at 12:57 a.m. The Nittany Lions (11-1) finish No. 3 in the final polls.

**September 30, 2006** — Sophomore wide receiver Deon Butler makes 11 receptions for a school-record 216 yards, breaking 0.J. McDuffie's mark of 212 (Boston College, 1992), to lead the Nittany Lions to a 33-7 win over Northwestern

**November 4, 2006** — Joe Paterno suffers serious leg and knee injuries in the third quarter at Wisconsin when two players tumble into him on the sideline. Paul Posluszny becomes Penn State's all-time leading tackler with 14 stops, passing Greg Buttle's mark of 343 that had stood since 1975. A two-time All-American and Bednarik Award winner, Posluszny finishes his career with 372 tackles.

**November 11, 2006** — Joe Paterno misses just the third game in his Penn State coaching career, while recovering from surgery on his left leg six days earlier. The Nittany Lions limit Temple to two first downs and 74 yards in a 47-0 win in Beaver Stadium.

**January 1, 2007** — Cornerback Tony Davis scoops up a fumble and returns it 88 yards to break a 10-10 fourth-quarter tie, lifting Penn State to a 20-10 win over No. 17 Tennessee in the Outback Bowl. Facing their fifth ranked opponent of the season, the Nittany Lions force three Volunteer turnovers and finish No. 24 in the final Associated Press poll.

**September 1, 2007** — The Big Ten Conference launches its own network, the Big Ten Network, and Penn State makes its debut during the network's launch weekend, pounding FIU, 59-0, in the season-opener in Beaver Stadium. The Big Ten Network would be available in more than 70 million homes by the end of its second year on the air.

**September 8, 2007** — The first full stadium "Whitehouse" crowd of 110,078 sees Derrick Williams' punt return touchdown ignite the Nittany Lions to a 31-10 defeat of Notre Dame in front of an ESPN primetime audience

**November 3, 2007** — All-America linebacker Dan Connor records 11 tackles in the Nittany Lions' 26-19 Senior Day win over Purdue, moving him past Paul Posluszny to become Penn State's all-time leading tackler. A two-time All-American and winner of the 2007 Bednarik Award, Connor finishes his career with 419 tackles.

**November 10, 2007** — Junior kicker Kevin Kelly becomes Penn State's all-time leading scorer in the Nittany Lions' 31-0 blanking of Temple in Philadelphia, kicking a 32-yard field goal and connecting on all four PAT attempts. Kelly surpasses Craig Fayak's total of 282 points from 1990-93.

**December 4, 2007** — Joe Paterno becomes just the third active coach to be inducted into the National Football Foundation College Football Hall of Fame. Paterno is forced to delay his induction by one year due to leg injuries suffered in the 2006 game at Wisconsin.

**December 29, 2007** — Joe Paterno coaches his 500th game as head coach of the Nittany Lions. His team erases a 14-0 first-quarter deficit to defeat Texas A&M, 24-17, in the Valero Alamo Bowl. A diving 30-yard touchdown catch by Deon Butler and an 11-yard scoring run by Daryll Clark spark the win and a No. 25 ranking in the final USA Today Coaches poll.

**September 27, 2008** — Kevin Kelly breaks the NCAA record for consecutive games with at least one field goal (25) when he connects on a 25-yarder in the third quarter of a 38-24 primetime victory over Illinois in Beaver Stadium. Kelly's streak would reach 31 games, ending when he did not attempt a field goal in the season-finale with Michigan State.

**October 11, 2008** — Senior Derrick Williams becomes the first player under Joe Paterno to return five kicks for a touchdown in his career (three punts, two kickoffs) when he returns a punt 63 yards for a score in Penn State's 48-7 win at Wisconsin.

**October 18, 2008** — Jared Odrick records a safety on a sack to break a 17-17 third-quarter tie and spark the Nittany Lions' 46-17 Homecoming win over Michigan. The 46 points are the Lions' highest total in the series. Kevin Kelly becomes the Big Ten career kick scoring leader when he connects on a 32-yard field qoal, giving Penn State a 29-17 lead.

**October 25, 2008** — Penn State scores 10 points in the final 6:25 to record a 13-6 win over No. 10 Ohio State in a primetime game in Columbus. Mark Rubin records a career-high 11 tackles and forces a fumble in the fourth quarter, which Navorro Bowman recovers in Ohio State territory to set up the go-ahead score. Ohio State is held to its fewest points at home since a 6-0 loss to Wisconsin in 1982.

**November 8, 2008** — Kevin Kelly becomes the Big Ten leader in field goals when he boots the 73rd of his career, a 23-yard kick in the first quarter of a 24-23 loss at lowa that ends the Nittany Lions' unbeaten season.

**November 15, 2008** — Deon Butler becomes Penn State's career receptions leader with 172, surpassing Bobby Engram, when he makes five catches in a 34-7 win over Indiana at Beaver Stadium.

**November 22, 2008** — Daryll Clark throws for 341 yards and four touchdowns to propel No. 8 Penn State past No. 15 Michigan State, 49-18, to clinch the Nittany Lions' second Big Ten Championship in four years. Penn State passes for a school-record 419 yards, improving to 11-1 and earning a Rose Bowl berth against USC. Penn State becomes the sixth school in the nation to win 800 games.

**December 11, 2008** — Senior A.Q. Shipley is announced as Penn State's first recipient of the Dave Rimington Trophy, honoring the nation's most outstanding center.

**October 3, 2009** — Stephfon Green (120) and Evan Royster (105) gain more than 100 rushing yards to lead Penn State past Illinois, becoming the first tandem of Nittany Lion running backs to crack the century mark in Big Ten play.



Joe Paterno was inducted into the College Football Hall of Fame in 2007. He was forced to delay his induction by one year due to leg injuries suffered in the 2006 game at Wisconsin.

**November 21, 2009** — Quarterback Daryll Clark delivers a record-breaking performance in his final Big Ten game, throwing for 310 yards and four TDs to lead a 42-14 win at Michigan State. Clark breaks the school records for season (22 by Todd Blackledge, 1982) and career (41) touchdown passes and finishes the season with 24 and 43, respectively.

January 1, 2010 — Penn State defeats No. 13 LSU, 19-17, in the Capital One Bowl on a Collin Wagner field goal with: 57 to play. The Nittany Lions (11-2) secure their first consecutive 11-win seasons since 1985-86, and finish No. 9 in the final Associated Press poll. Daryll Clark becomes Penn State's season total offense leader with 3,214 yards and the first Nittany Lion quarterback to eclipse 3,000 passing yards in a season (3,003).

**September 4, 2010** — Rob Bolden becomes the first Penn State true freshman quarterback to start a season-opener in 100 years (Shorty Miller, 1910) and leads Penn State to a 44-14 win over Youngstown State. Bolden goes 20-of-29 for 239 yards, with two touchdowns and one interception to deliver the best passing performance by a Penn State true freshman quarterback in program history.

**September 18, 2010** — Penn State beats Kent State, 24-0, for its 500th victory since Joe Paterno joined the coaching staff in 1950. The shutout was the Nittany Lions' 41st since Paterno became head coach.

**September 25, 2010** — Collin Wagner ties the school record with five field goals to lift the Nittany Lions past Temple, 22-13.

**November 6, 2010** — Penn State rallies from a 21-0 deficit late in the first half to beat Northwestern, 35-21, giving Joe Paterno his 400th career victory. Paterno becomes the first Football Bowl Subdivision coach with 400 wins and just the third in NCAA history. Matt McGloin throws a career-high four touchdown passes to lead the rally. The comeback is Penn State's largest at home under Paterno and matches the biggest comeback all-time under the Hall of Fame mentor (trailed 21-0 at Illinois in 1994; won, 35-31).

**October 29, 2011** — Silas Redd rushes for 100 yards or more for the fifth consecutive game and scores the game-winning touchdown with 1:08 to play to lift Penn State to a 10-7 win over Illinois. The Nittany Lions improve to 8-1 overall and become the first team in Big Ten history to win five consecutive conference games by 10 points or less. The victory is the 409th of Joe Paterno's career moving him past legendary Grambling coach Eddie Robinson for the most wins in NCAA Division I history and No. 2 all-time for all NCAA divisions. Paterno's career record stands at 409-136-3 over 46 years in what would be the final game for the Hall of Fame coach and icon.

**November 9, 2011** — The Penn State Board of Trustees announces President Graham Spanier and head coach Joe Paterno have been relieved of their duties, effective immediately, in the wake of the Jerry Sandusky investigation. Long-time assistant coach and defensive coordinator Tom Bradley is named interim head coach for the remainder of the season.

**November 12, 2011** — On an emotionally-charged Senior Day in Beaver Stadium, Penn State rallies from a 17-0 deficit to within 17-14 against new Big Ten rival Nebraska, but falls by three points. Prior to the game, student-athletes, coaches and team personnel from both squads joined at midfield in a moment of reflection and prayer for the victims of child abuse.

**November 18, 2011** — The family of Joe Paterno announces the legendary coach is suffering from a treatable form of lung cancer.

**November 19, 2011** — Penn State scores on four of its initial five possessions en route to a 20-14 win at Ohio State and a share of the inaugural Big Ten Leaders Division Championship. The Nittany Lions play their seventh consecutive conference game decided by 10 points or less (6-1 record).

**January 6, 2012** — Bill O'Brien is named Penn State's 15th head football coach. O'Brien was the offensive coordinator/quarterbacks coach with the New England Patriots in 2011, helping the Patriots to their second Super Bowl in his five years on the coaching staff. Like Joe Paterno, O'Brien graduated from Brown University, where he played linebacker and defensive end from 1990-92.

**January 22, 2012** — Joe Paterno dies of lung cancer at the age of 85 in State College, surrounded by his family. Three days of private and public viewings and memorial services bring tens of thousands of people to campus to pay their respects.

July 23, 2012 — The NCAA announces sanctions against Penn State after the conviction of Jerry Sandusky and the release of the Freeh Report. Included in the sanctions are a four-year bowl ban and reduction in scholarships, the vacating of all 112 victories from 1998-2011, 111 of which were under Joe Paterno, and giving current squad members the opportunity to immediately transfer to another institution until August 2013. (The NCAA repealed all remaining sanctions and restored the 112 wins on January 16, 2015.)

**July 25, 2012** — Seniors Michael Mauti and Michael Zordich, flanked by their teammates, pledge their commitment to Penn State and to keeping the 2012 team together less than two weeks from the start of training camp.

**September 1, 2012** — In his first game as head coach, Bill O'Brien's Nittany Lions take a 14-3 halftime lead over Ohio, but the Bobcats rally for a 24-14 win in Beaver Stadium.

**September 15, 2012** — Matt McGloin throws four touchdown passes, three to sophomore Allen Robinson, to lead the Nittany Lions to a 34-7 win over Navy in Beaver Stadium for Bill O'Brien's first career victory.



**September 29, 2012** — Matt McGloin runs for a pair of touchdowns and throws for another and Michael Mauti grabs two interceptions, returning one a school-record 99 yards, to lead Penn State to a 35-7 win at Illinois in the Big Ten-opener for Bill O'Brien's first conference win.

**October 6, 2012** — Matt McGloin completes a school-record 35 passes and scores the go-ahead touchdown with 2:37 to play, sparking Penn State to 22 points in the fourth quarter in a 39-28 comeback Homecoming win over No. 24 Northwestern.

**November 24, 2012** — Thirty-one seniors are introduced before the Wisconsin game in an emotional ceremony and then lead Penn State to a 24-21 overtime win over the eventual Big Ten champions. Sam Ficken caps a 3-for-3 day on field goal attempts with a 37-yard game-winner, giving the Nittany Lions their first home overtime win.

**November 26, 2012** — Bill O'Brien sweeps Big Ten Coach of the Year honors and six Nittany Lions are named first-team all-conference, led by Michael Mauti, the Butkus-Fitzgerald Linebacker of the Year, and Allen Robinson, the Richter-Howard Receiver of the Year. Defensive end Deion Barnes is named Big Ten Freshman of the Year and is joined by tight end Kyle Carter as a first-team Freshman All-American.

**January 17, 2013** — Bill O'Brien is named Bear Bryant Coach of the Year, his third national coaching honor, joining accolades from the Maxwell Football Club and ESPN.com.

**February 2, 2013** — Former Penn State All-America end Dave Robinson becomes the sixth Nittany Lion selected for enshrinement in the Pro Football Hall of Fame. He was enshrined in Canton on August 3, 2013.

**August 31, 2013** — Christian Hackenberg becomes just the second true freshman quarterback since 1911 to start a Penn State season-opener and directs the Nittany Lions to a 23-17 victory over Syracuse at MetLife Stadium in East Rutherford, N.J. Hackenberg was 22-of-31 for 278 yards, throwing a pair of 50-yard plus touchdown passes en route to the first of his five Big Ten Freshmen-of-the-Week accolades.

**September 7, 2013** — During a celebration of the 1973 team's undefeated season, Penn State announces that the No. 22 worn by 1973 Heisman Trophy winner John Cappelletti will become the first number retired by Penn State. At Cappelletti's request, his No. 22 will not be retired until then-freshman running back Akeel Lynch completes his Nittany Lion career.

**September 24, 2013** — The NCAA announces a modification in some of the scholarship sanctions, allowing Penn State the opportunity to provide 20 initial scholarships and a total of 75 scholarships for the 2014 season, increasing to 25/80 (2015) and the NCAA maximum of 25/85 for the 2016 season.

**October 12, 2013** — Trailing No. 18 Michigan, 34-27, with :50 to play, and no timeouts, freshman quarterback Christian Hackenberg directs an 80-yard touchdown drive in four plays to tie the game and Penn State goes on to defeat the Wolverines, 43-40, in four overtimes. The primetime four-overtime thriller before 107,844 was the longest game in terms of overtimes in the Big Ten's 118-year history. Allen Robinson's leaping 36-yard catch at the Michigan one-yard line set up Hackenberg's game-tying sneak with :27 left in regulation. Bill Belton's two-yard TD run was the game-winner, but was only possible after Kyle Baublitz blocked Michigan's 40-yard field goal attempt in the first overtime.

**November 30, 2013** — Christian Hackenberg throws for 339 yards and four touchdowns to power Penn State past No. 14 Wisconsin, 31-24, in the season-finale in Madison. The Nittany Lions attained their first win over a Top 15 team since defeating No. 13 LSU in the 2010 Capital One Bowl. Penn State posted the four longest plays from scrimmage all season allowed by the Badgers.

**December 2, 2013** — Record-breaking junior Allen Robinson is named the Big Ten Richter-Howard Receiver of the Year for the second consecutive year. Quarterback Christian Hackenberg is named the Big Ten Thompson-Randle El Freshman of the Year and also was the consensus second-team Freshman All-American quarterback behind Heisman Trophy winner Jameis Winston.

**December 10, 2013** — Senior guard John Urschel is named Penn State's first recipient of the National Football Foundation's William V. Campbell Trophy, presented to the nation's top college football scholarathlete. As the winner of the "Academic Heisman" Urschel receives \$25,000 for post-graduate study.

**January 2, 2014** — Bill O'Brien resigns as head coach to become head coach of the NFL's Houston Texans.

**January 11, 2014** — James Franklin is named Penn State's 16th head football coach. A native of Langhorne, Pa., and an All-PSAC quarterback at East Stroudsburg University, Franklin was head coach at Vanderbilt University from 2011-13. He compiled a 24-15 record at Vanderbilt, leading the team to nine wins each in 2012 and 2013, capped by bowl wins and consecutive Top 25 final rankings, all for the first time in program history.

**February 5, 2014** — James Franklin and former Nittany Lion All-American LaVar Arrington co-host "The Signature Event" at the Bryce Jordan Center, discussing each member of Penn State's Class of 2014.

**August 30, 2014** — Playing in its first international game, Penn State rallies to defeat UCF, 26-24, in the Croke Park Classic in Dublin, Ireland in James Franklin's first game as head coach. Christian Hackenberg shatters the school record with 454 passing yards and Sam Ficken delivers the game-winning 36-yard field goal on the final play of the game. In his first game, wide receiver DaeSean Hamilton breaks the school freshman records with 11 catches for 165 yards. More than 20,000 Penn State fans are in attendance in Croke Park Stadium.

**September 8, 2014** — The NCAA announces modifications to Penn State's bowl and scholarship limitations. Effective immediately, the Nittany Lions can qualify for a 2014 bowl game and will have the full complement of 85 scholarships for the 2015 season.

**September 20, 2014** — The Nittany Lions defeat Massachusetts, 48-7. James Franklin joins Dick Harlow in 1915 as the only first-year Penn State head coaches to begin their careers with a 4-0 record.

**October 25, 2014** — Redshirt freshman DaeSean Hamilton breaks the Penn State game record with 14 receptions, but the Nittany Lions fall to Ohio State, 31-24, in double-overtime in front of an electric primetime crowd of 107,895 in Beaver Stadium.

**November 8, 2014** — The Nittany Lions gain 254 rushing yards and force five turnovers to defeat Temple, 30-13, improving to 6-4 to become bowl eligible for the 45th overall and the first time since 2011. Cornerback Grant Haley returns an interception 30 yards for the first defensive touchdown by a Penn State true freshman since Paul Posluszny returned an interception for a score in a 2003 win over Indiana.

**December 27, 2014** — Playing in its first bowl game in three years, Penn State rallies from a 14-point deficit late in the third quarter to defeat Boston College, 31-30, in overtime in the New Era Pinstripe Bowl. Christian Hackenberg breaks or ties nine school bowl records with his 34-of-50 effort for 371 yards, with four touchdowns and no interceptions. Sam Ficken ties the game on a 45-yard field goal with 20 seconds to play in regulation and wins the game with his PAT kick in the first overtime. The game was played in Yankee Stadium, the Nittany Lions' first game in New York City since 1947.

January 16, 2015 — A settlement is announced in the lawsuit relating to the Endowment Act, dissolving the Consent Decree between Penn State and the NCAA and eliminating all sanctions. The football team's 112 victories from 1998-2011 are restored, returning Joe Paterno as major college football's all-time victories leader with 409.

**February 4, 2015** — Penn State welcomed 22 student-athletes who signed National Letters of Intent to join the football program to be ranked the No. 11 to 14 recruiting class in the country. They joined three Nittany Lions who enrolled in classes in January for a total class of 25 signees for the 2015 season. Franklin and his staff signed seven of the top 10 players in Pennsylvania and 10 of the top 15. The Nittany Lions signed a total of 11 Keystone State prep standouts. All three Pennsylvania totals are the highest for Penn State in more than a decade.

**July 15, 2015** — Former Penn State standout Devon Still accepts the Jimmy V. Perseverance Award on behalf of his daughter, Leah, who publicly battled cancer, at the ESPY Awards.

**July 16, 2015** — The Penn State football program announces that it will remove the names from the back of the jerseys beginning with the 2015 season. The decision to remove the names from the jerseys was made to pay homage to the history of Penn State football and return to the tradition that represented Penn State for 125 years.

**Sept. 12, 2015** — True freshman running back Saquon Barkley runs for 115 yards, including 101 in the fourth quarter, and senior defensive end Carl Nassib registers three sacks and two forced fumbles to lead the Nittany Lions to a 27-14 win over Buffalo in the first of five consecutive homes games. Barkley is the first true freshman to rush for more than 100 yards in a game since Silas Redd (131 yds.) against Northwestern in 2010.



Placekicker Sam Ficken is pursued by his jubilant teammates celebrating the senior's PAT that lifted Penn State over Boston College, 31-30, in overtime in the 2014 Pinstripe Bowl at Yankee Stadium. The Nittany Lions ended the 2014 season with a 7-6 season record in James Franklin's first year as head coach.

- Sept. 15, 2015 Linebacker Ben Kline is selected to the Allstate, AFCA Good Works Team for his contributions to the community. Kline is the third Nittany Lion to earn Allstate AFCA Good Works Team honors, joining Stefen Wisniewski (2010) and Wayne Holmes (1994).
- **Sept. 19, 2015** The inaugural Penn State "Stripe Out" was well received as 103,323 fans stuffed Beaver Stadium wearing their assigned color for Penn State's 28-3 win over Rutgers. Freshman running back Saquon Barkley rushed for 195 yards and two touchdowns. For the second consecutive game, Barkley had 100 rushing yards in a single quarter, becoming the first Nittany Lion to do so since Larry Johnson in 2002.
- **Sept. 26, 2015** Austin Johnson returns a Carl Nassib-forced fumble 71 yards and Christian Hackenberg threw for 296 yards to lead the Nittany Lions to a 37-21 win over 2015 Mountain West Conference Champion San Diego State.
- **Oct. 3, 2015** The Nittany Lions had a record turnout of Servicemembers for the Seats for Servicemembers game en route to a 20-14 win over Army West Point. The announced crowd of 107,387 marked the first non-conference sellout since 2011 against Alabama.
- **Oct. 10, 2015** Christian Hackenberg accounted for all four touchdowns and became the second in school history to surpass 7,000 career passing yards to lead the Nittany Lions past Indiana, 29-7. The Penn State defense allowed a total of 10 points in its first two Big Ten games (5.0 ppg), marking the best two-game start defensively by the Nittany Lions since joining the conference in 1993.
- **Oct. 12, 2015** Crews began work to remove the sod, which has been in the stadium since October of 2005, before installing a new Kentucky bluegrass surface.
- **Oct. 24, 2015** The Nittany Lions become bowl eligible by picking up their sixth win of the season, a 31-30 victory over Maryland at M&T Bank Stadium in Baltimore. Christian Hackenberg throws for 315 yards and three touchdowns to become Penn State's career leader in completions (608) and yards passing (7,453), displacing Zach Mills in both categories.
- **Nov. 7, 2015** With a sack in the fourth quarter at Northwestern, defensive end Carl Nassib breaks the Penn State single season sack record with his 15.5th of the season. The old record of 15.0 was held by Larry Kubin (1979) and Michael Haynes (2002).
- **Nov. 21, 2015** Christian Hackenberg becomes the first Nittany Lion quarterback to throw for 8,000 career yards after throwing for 137 yards against Michigan.
- **Nov. 28, 2015** Running back Saquon Barkley rushes for his fifth 100-yard performance of the season with 103 yards at Michigan State. With his performacne, Barkley (1,007) breaks D.J. Dozier's freshman rushing record (1,003) from 1983. Christian Hackenberg's 8-yard TD pass to Chris Godwin in the second quarter was the 47th of his career to break the Penn State record he shared with Matt McGloin.
- **Nov. 30, 2015** After a record-breaking season, defensive end Carl Nassib is selected as the Big Ten's Nagurski-Woodson Defensive Player of the Year.
- **Dec. 9, 2015** Despite missing the final two games of the season, defensive end Carl Nassib claims a pair of national honors after winning the Ted Hendricks Award for the nation's top defensive end and the Rotary Lombardi Award for the nation's top lineman (offense or defense) or linebacker. Nassib is the first Penn Stater to win the Hendricks Award and the second to win the Lombardi Award (Bruce Clark, 1978).
- **Dec. 13, 2015** Defensive end Carl Nassib wins his third national award when he claims the Lott IMPACT Trophy, given to the distinguished defensive player that represent the qualities embodied by Hall of Famer Ronnie Lott -- Integrity, Maturity, Performance, Academics, Community and Tenacity. He is the first Penn State player to win the award. Nassib becomes the first Nittany Lion to win three national awards in a season since Larry Johnson (Maxwell, Walter Camp, Doak Walker) in 2002.
- **Dec. 17, 2015** Defensive end Carl Nassib capped off his stellar senior season with a unanimous selection to the NCAA's consensus All-America team. He is the 13th Nittany Lion to be a unanimous consensus All-American and 41st consensus All-American in program history.
- **Jan. 2, 2016** With 133 receiving yards against Georgia in the TaxSlayer Bowl, wide receiver Chris Godwin becomes the third player in school history to register 1,000 receiving yards in a season, joining Allen Robinson (2013, 2012) and Bobby Engram (1994, 1995) as players to accomplish the feat. For just the third time program history, Penn State had a 1,000-yard receiver (Godwin; 1,101 yards) and a 1,000-yard rusher (Saquon Barkley; 1,076 yards).
- Jan. 14, 2016 Defensive end Carl Nassib is selected as the CBS Sports National Defensive Player of the Year.
- Oct. 1, 2016 Running back Saquon Barkley rushes in from 25 yards out on the first play of overtime to lead the Nittany Lions to a 29-26 win over Minnesota to start Penn State's nine-game winning streak. Penn State overcame a 10-point halftime deficit for the first, the first of a school-record four double-digit comebacks.

- Oct. 22, 2016 Safety Marcus Allen blocked Tyler Durbin's 45-yard field goal attempt and cornerback Grant Haley scooped it up and returned it 60 yards for what was the game-winning touchdown with 4:27 remaining in the fourth quarter as the Nittany Lions stunned No. 2 Ohio State, 24-21. The win was the first for the Nittany Lions over a top-2 team since defeating No. 1 Notre Dame in 1990 and the first home win over a top-2 team since toppling No. 2 Nebraska in 1982. Penn State erased a 14-point fourth-quarter deficit for the win. Ohio State had won 78-straight games when leading by 14 or more points.
- **Oct. 23, 2016** After its thrilling 24-21 win over No. 2 Ohio State, Penn State returned to the Associated Press poll in the No. 24 slot for the first time since the 15th week of the 2011 season.
- **Oct. 29, 2016** In a 62-24 win at Purdue, running back Saquon Barkley rushed for a career-high 207 yards and had 70 receiving yards. He became the first Penn State player to have two 200-yard rushing performances in the same season since Larry Johnson did it four times in 2002.
- **Nov. 1, 2016** Penn State debuts at No. 12 in the College Football Playoff Rankings. The appearance is the first for the Nittany Lions since the inception of the CFP in 2014.
- **Nov. 26, 2016** Quarterback Trace McSorley threw for 376 yards and four touchdowns to lead the Nittany Lions to a 45-12 win over Michigan State to clinch a share of the Big Ten East Division title with Ohio State. It was the second divisional title for Penn State (2011). The win over the Spartans, coupled with OSU's victory over Michigan, earned the Nittany Lions their first Big Ten Championship Game berth.
- **Nov. 29, 2016** Head coach James Franklin was chosen as the Dave McClain Big Ten Coach of the Year as selected by the conference's media.
- **Nov. 30, 2016** Running back Saquon Barkley was named the Graham-George Big Ten Offensive Player of the Year and the Ameche-Dayne Big Ten Running Back of the Year after a stellar sophomore campaign.
- **Dec. 1, 2016** —Long snapper Tyler Yazujiian earns a berth on the CoSIDA Academic All-America first team after a bid on the second team in 2015. He is the 16th student-athlete in program history to earn two Academic All-America honors.
- **Dec. 4, 2016** Quarterback Trace McSorley sparked a 21-point comeback with a Big Ten Championship Game-record 384 passing yards with fourth touchdowns as the Nittany Lions defeated Wisconsin, 38-31, to win their fourth Big Ten Championship. For his efforts, McSorley was named the Grange-Griffin Most Valuable Player. During the Big Ten title tilt, McSorley broke the Penn State season passing yards and passing touchdown records.
- **Dec. 6, 2016** Kicker Tyler Davis is selected as the Vlade Award winner, given to the nation's most accurate kicker by the Touchdown Club of Columbus.
- **Dec. 7, 2016** Head coach James Franklin is selected as the *Sporting News* National Coach of the Year.
- **Dec. 29, 2016** Head coach James Franklin was named the Maxwell Football Club Tri-State Coach of the Year, while quarterback Trace McSorley was tabbed the Bryant Westbrook Tri-State Player of the Year.
- Jan. 2, 2016 Penn State's storybook season and its nine-game winning streak came to an end in a thrilling 52-49 loss to USC in the Rose Bowl. Running back Saquon Barkley tallied 306 all-purpose yards and scored three touchdowns, while wide receiver Chris Godwin had a PSU bowl-record 187 receiving yards on nine catches with two scores. Penn State scored on four consecutive offensive plays and posted three of the top 12-fastest scoring drives in Rose Bowl history. Additionally, Penn State is the first team in Rose Bowl history to have a 175-yard rusher (Barkley) and 175-yard receiver (Godwin).
- **Jan. 10, 2017** Head coach James Franklin is named the Woody Hayes National Coach of the Year, as selected by the Touchdown Club of Columbus.
- Jan. 23, 2017 Penn State wins its unprecedented 30th Lambert Trophy as the top team in the East.
- Information from the Penn State Football Encyclopedia by Lou Prato, a noted Penn State football historian, was used in this compilation. Current as of June 30, 2017.



The Nittany Lions claimed their fourth Big Ten Championship with a 38-31 comeback win over Wisconsin in the Big Ten Championship Game. Quarterback Trace McSorley (pictured with trophy namesake Archie Griffin) earned Grange-Griffin MVP honors after throwing for a B16 Championship Game-record 384 yards.



# PENN STATE BOWL HISTORY

## **BOWL APPEARANCES**

School	Bowls
Alabama	65
Texas	53
Nebraska	53
Georgia	52
Tennessee	52
USC	51
Oklahoma	50
LSU	48
Penn State	47
Ohio State	47
Michigan	45
Georgia Tech	44
Florida State	44

## **BOWL VICTORIES**

School	Wins
Alabama	37
USC	34
Georgia	30
Oklahoma	29
Penn State	28
Tennessee	28
Texas	27
Nebraska	26
Florida State	26
Georgia Tech	25
LSU	25
Mississippi	24
Auburn	23

## **BOWL WINNING PERCENTAGE**

School	Record	Pct.
(Minimum 20 Appearances)		
USC	34-17-0	66.7
Mississippi	24-13-0	64.9
Oklahoma State	17-10-0	63.0
Syracuse	15-9-1	62.0
Penn State	28-17-2	61.7
Florida State	26-16-2	61.4
Georgia	30-19-3	60.6
Alabama	37-25-3	59.2
Oklahoma	29-20-1	59.0
Auburn	23-16-2	58.5
Georgia Tech	25-19-0	56.8
Boston College	13-11-0	54.2

# PENN STATE BOWL GAME APPEARANCES

	Rose: Jan. 1, 1923 USC 14, Penn State 3	1922
	7 T <b>Cotton: Jan. 1, 1948</b> Penn State 13, SMU 13	1947
	WLiberty: Dec. 19, 1959 Penn State 7, Alabama 0 Leftwich Memorial Trophy: Jay Huffman	1959
	WLiberty: Dec. 17, 1960 Penn State 41, Oregon 12 Leftwich Memorial Trophy: Dick Hoak	1960
	W <b>Gator: Dec. 30, 1961</b> Penn State 30, Georgia Tech 15 <i>Burkhalter Award:</i> Galen Hall	1961
	Pator: Dec. 29, 1962 Florida 17, Penn State 7 Miller Award: Dave Robinson	1962
	7 T <b>Gator: Dec. 30, 1967</b> Penn State 17, Florida State 17 <i>Burkhalter Award</i> : Tom Sherman	1967
	Orange: Jan. 1, 1969 Penn State 15, Kansas 14	1968
	WOrange: Jan. 1, 1970 Penn State 10, Missouri 3 Most Valuable Back: Chuck Burkhart Most Valuable Lineman: Mike Reid	1969
	W	
	,	1972
	WOrange: Jan. 1, 1974 Penn State 16, LSU 9 Most Valuable Back: Tom Shuman Most Valuable Lineman: Randy Crowder	1973
	W	1974
I		4075

Outstanding Penn State Player: Jimmy Cefalo  1977 W	1976	L <b>Gator: Dec. 27, 1976</b> Notre Dame 20, Penn State 9
Penn State 42, Arizona State 30  Outstanding Defensive Player: Matt Millen  1978 L	0	Outstanding Penn State Player: Jimmy Cefalo
1978 L	1977	Penn State 42, Arizona State 30
Penn State 9, Tulane 6  1980 W	1978	L Sugar: Jan. 1, 1979
Penn State 31, Ohio State 19 Outstanding Offensive Player: Curt Warner Outstanding Defensive Player: Frank Case Sportsmanship Award: Frank Case  1981 W	1979	
Penn State 26, USC 10  Outstanding Offensive Player: Curt Warner Outstanding Defensive Player: Leo Wisniewski  1982 W	1980	Penn State 31, Ohio State 19 Outstanding Offensive Player: Curt Warner Outstanding Defensive Player: Frank Case
Penn State 27, Georgia 23  Outstanding Player: Todd Blackledge  1983 W		Penn State 26, USC 10 Outstanding Offensive Player: Curt Warner
Penn State 13, Washington 10  Outstanding Defensive Player: George Reynolds  1985 L	1982	Penn State 27, Georgia 23
1985 L		Penn State 13, Washington 10
Penn State 14, Miami (Fla.) 10  Most Valuable Offensive Player: D.J. Dozier  Most Valuable Defensive Player: Shane Conlan  1987 L		LOrange: Jan. 1, 1986
Clemson 35, Penn State 10  1989 WHoliday: Dec. 29, 1989 Penn State 50, BYU 39 Player of the Game: Blair Thomas; Ty Detmer (BYU)  1990 LBlockbuster: Dec. 28, 1990		Penn State 14, Miami (Fla.) 10 Most Valuable Offensive Player: D.J. Dozier
Penn State 50, BYU 39 Player of the Game: Blair Thomas; Ty Detmer (BYU)  1990 LBlockbuster: Dec. 28, 1990	1987	
		Penn State 50, BYU 39
	1990	

GAME APPEARANCES
1991 W
1992 LBlockbuster: Jan. 1, 1993 Stanford 24, Penn State 3
1993 W
1994 W
1995 W
1996 W
1997 L
1998 WOutback: Jan. 1, 1999 Penn State 26, Kentucky 14 Most Valuable Player: Courtney Brown
1999 W
2002 L Capital One: Jan. 1, 2003 Auburn 13, Penn State 9 Offensive Most Valuable Player: Michael Robinson Defensive Most Valuable Player: Anthony Adams
2005 W <b>Orange: Jan. 3, 2006</b> Penn State 26, Florida State 23 (3 0T)
2006 W

Penn State 20, Tennessee 10

Most Valuable Player: Tony Hunt

2007	WAlamo: Dec. 29, 2007
	Penn State 24, Texas A&M 17
UII	fensive Most Valuable Player: Rodney Kinlaw Defensive Most Valuable Player: Sean Lee
2008	L Rose: Jan. 1, 2009
	USC 38, Penn State 24
2009	W Capital One: Jan. 1, 2010
	Penn State 19, LSU 17
	Most Valuable Player: Daryll Clark
2010	LOutback: Jan. 1, 2011
	Florida 37, Penn State 24
2011	L TicketCity: Jan. 2, 2012
	Houston 30, Penn State 14
2014	WPinstripe: Dec. 27, 2014
	Penn State 31, Boston College 30 (OT)
	Most Valuable Player: Christian Hackenberg
2015	LTaxSlayer: Jan. 2, 2016
	Georgia 24, Penn State 17
Pen	n State Most Valuable Player: Trace McSorley
2016	L Rose: Jan. 2, 2017
	USC 52, Penn State 49
l	

Alabama 13, Penn State 6

1975 L ......Sugar: Dec. 31, 1975

# PENN STATE INDIVIDUAL BOWL RECORDS

		DUALUNA	I LIV
		RUSHING	
YARD	AGE		
1.	194	Saquon Barkley	2017 Rose
2.	186	Blair Thomas	1989 Holiday
3.	158	Tony Hunt	2007 Outback
4.	156	Ki-Jana Carter	1995 Rose
5.	155	Curt Warner	1980 Fiesta
ATTE	MPTS		
1.	35	Blair Thomas	1989 Holiday
2.	31	Tony Hunt	2006 Orange
3.	27	Lydell Mitchell	1972 Cotton
4.	26	John Cappelletti	1974 Orange
	26	Steve Geise	1977 Fiesta
	26	Curt Warner	1982 Fiesta
	26	Austin Scott	2006 Orange
AVER	AGE		
•		Attempts)	
1.	8.6	Curt Warner	1980 Fiesta
2.	7.9	Stephen Pitts	1996 Outback
3.	7.8	Saquon Barkley	2017 Rose
4.	7.6	Booker Moore	1980 Fiesta
5.	7.4	Ki-Jana Carter	1995 Rose
TOUC	HDOW	INS	
1.	3	Ki-Jana Carter	1995 Rose
2.	2	Dick Hoak	1960 Liberty
	2	Matt Suhey	1977 Fiesta
	2	Curt Warner	1982 Fiesta
	2	Curt Warner	1983 Sugar
	2	Leroy Thompson	1989 Holiday
	2	Ki-Jana Carter	1994 Citrus
	2	Curtis Enis	1997 Fiesta
	2	Austin Scott	2006 Orange
	2	Saquon Barkley	2017 Rose
LONG	EST RI	UN	
1.	84	Chafie Fields	1997 Fiesta
2.	83	Ki-Jana Carter	1995 Rose
3.	79	Saguon Barkley	2017 Rose
4.	64	Curt Warner	1980 Fiesta
5.	43	Stephen Pitts	1996 Outback
LONG	EST TO	OUCHDOWN RUN	
1.	83	Ki-Jana Carter	1995 Rose
2.	79	Saguon Barkley	2017 Rose
3.	64	Curt Warner	1980 Fiesta
4.	38	Evan Royster	2007 Alamo
5.	37	Booker Moore	1980 Fiesta
		PASSING	
YARD	AGE		
1.	371	Christian Hackenberg	2014 Pinstripe

١.	3/1	Christian Hackenberg	2014 Pinstripe
2.	273	Daryll Clark	2009 Rose
3.	254	Trace McSorley	2017 Rose
4.	253	Michael Robinson	2006 Orange
5.	228	Todd Blackledge	1983 Sugar
6.	226	Tom Shuman	1975 Cotton
7.	217	Wally Richardson	1996 Outback
COM	PLETIO	INS	
1.	34	Christian Hackenberg	2014 Pinstripe
2.	21	Michael Robinson	2006 Orange
	21	Daryll Clark	2009 Rose

Kerry Collins

Daryll Clark

Trace McSorley Matt McGloin

Chuck Fusina

Kerry Collins

18

18

17

15

ATTEMPTS				
50	Christian Hackenberg	2014 Pinstripe		
41	Matt McGloin	2011 Outback		
39	Michael Robinson	2006 Orange		
36	Daryll Clark	2009 Rose		
35	Daryll Clark	2010 Capital One		
34	Doug Strang	1983 Aloha		
	50 41 39 36 35	50 Christian Hackenberg 41 Matt McGloin 39 Michael Robinson 36 Daryll Clark 35 Daryll Clark		

#### COMPLETION PERCENTAGE (Minimum 10 Attempts) 1. 72.7 Matt Knizner 1986 Orange Christian Hackenberg 2014 Pinstripe 2. 68.0 3. 63.3 Kerry Collins 1995 Rose 4. 62.5 Kerry Collins 1994 Citrus 5. 62.0 Trace McSorley 2017 Rose Wally Richardson 1997 Fiesta 6. 60.0 7. 59.1 Matt Knizner 1988 Citrus

LONG	LONGEST COMPLETION				
1.	72	Tom Shuman to Chuck Herd	1974 Orange		
	72	Christian Hackenberg to Chris Godwin	2014 Pinstripe		
	72	Trace McSorley to Chris Godwin	2017 Rose		
4.	69	Rob Bolden to Justin Brown	2012 TicketCity		
5.	65	John Hufnagel to Scott Skarzynski	1972 Cotton		
6.	56	Tony Sacca to David Daniels	1990 Blockbuster		
	56	Kevin Thompson to Joe Nastasi	1999 Outback		
8.	52	Todd Blackledge to Greg Garrity	1982 Fiesta		
	52	Tony Sacca to David Daniels	1989 Holiday		

TOUCI	HDOW	N PASSES	
1.	4	Tony Sacca	1992 Fiesta
	4	Wally Richardson	1996 Outback
	4	Christian Hackenberg	2014 Pinstripe
	4	Trace McSorley	2017 Rose
5.	3	Galen Hall	1961 Gator
6.	2	Tom Sherman	1967 Gator
	2	Tony Saaca	1989 Holiday
	2	Daryll Clark	2009 Rose
	2	Trace McSorley	2016 TaxSlayer

LONGEST TOUCHDOWN PASS					
1.	72	Tom Shuman to Chuck Herd	1974 Orange		
	72	Christian Hackenberg to Chris Godwin	2014 Pinstripe		
	72	Trace McSorley to Chris Godwin	2017 Rose		
4.	65	John Hufnagel to Scott Skarzynski	1972 Cotton		
5.	56	Tony Sacca to David Daniels	1990 Blockbuster		
	56	Kevin Thompson to Joe Nastasi	1999 Outback		
7.	52	Todd Blackledge to Gregg Garrity	1982 Fiesta		
	52	Tony Sacca to David Daniels	1989 Holiday		

INTER	INTERCEPTIONS THROWN				
1.	5	Matt McGloin	2011 Outback		
2.	4	Chuck Fusina	1979 Sugai		
3.	3	Harry "Light Horse" Wilson	1923 Rose		
	3	John Shaffer	1986 Orange		
	3	Mike McQueary	1998 Florida Citrus		
	3	Rob Bolden	2012 TicketCity		
	3	Trace McSorley	2017 Rose		

## RECEIVING

AKL	JAGE		
1.	187	Chris Godwin	2017 Rose
2.	154	David Daniels	1990 Blockbuster
3.	140	Chris Godwin	2014 Pinstripe
4.	133	Chris Godwin	2016 TaxSlayer
5.	116	Gregg Garrity	1983 Sugar
6.	113	Bobby Engram	1983 Sugar
7.	111	O.J. McDuffie	1993 Blockbuster
8.	110	Jordan Norwood	2006 Orange

RECEI	PTIONS	<u>S</u>	
1.	9	Chris Godwin	2017 Rose
2.	8	Andrew Quarless	2010 Capital One
3.	7	David Daniels	1990 Blockbuster
	7	Bobby Engram	1994 Citrus
	7	Tony Stewart	1999 Outback
	7	Chris Godwin	2014 Pinstripe
	7	DaeSean Hamilton	2014 Pinstripe
	7	Geno Lewis	2014 Pinstripe
9.	6	Ted Kwalick	1969 Orange
	6	Dean DiMidio	1986 Orange
	6	O.J. McDuffie	1993 Blockbuster
	6	Jordan Norwood	2006 Orange
	6	Chris Godwin	2016 TaxSlayer

1.	72	Chuck Herd from Tom Shuman	1974 Orange
	72	Chris Godwin from Christian Hackenberg	2014 Pinstripe
	72	Chris Godwin from Trace McSorley	2017 Rose
YARD	S PER	RECEPTION	

LONGEST RECEPTION

YARI	YARDS PER RECEPTION (Minimum 3 Receptions)				
(Minii					
1.	34.0	Jimmy Cefalo	1975 Cotton		
2.	29.0	Gregg Garrity	1983 Sugar		
3.	28.3	Bobby Engram	1996 Outback		
4.	24.3	Deon Butler	2007 Outback		
5.	24.2	Deon Butler	2009 Rose		

TUUCHUUWNS			
1.	2	Bobby Engram	1996 Outbac
	2	Chris Godwin	2017 Ros

## TOTAL OFFENSE

TOTA	L YAR	DAGE	
1.	371	Christian Hackenberg	2014 Pinstripe
2.	290	Daryll Clark	2009 Rose
3.	274	Michael Robinson	2006 Orange
4.	267	Trace McSorley	2017 Rose
5.	240	Tom Shuman	1975 Cotton
6.	236	Daryll Clark	2010 Capital One
7.	232	Blair Thomas	1989 Holiday
8.	217	Wally Richardson	1996 Outback
OUC	CHDOW	NS RESPONSIBLE	
1.	5	Trace McSorley	2017 Rose
-		T 6	4002 F: .

1000	TOTOLDO TIMO REGISTER		
1.	5	Trace McSorley	2017 Rose
2.	4	Tony Sacca	1992 Fiesta
	4	Wally Richardson	1996 Outback
	4	Christian Hackenberg	2014 Pinstripe
5.	3	Dick Hoak	1960 Liberty
	3	Galen Hall	1961 Gator
	3	Ki-Jana Carter	1995 Rose
	3	Daryll Clark	2009 Rose

OFFENSIVE PLAYS			
1.	58	Christian Hackenberg	2014 Pinstripe
2.	56	Michael Robinson	2006 Orange
3.	46	Daryll Clark	2010 Capital One
4.	44	Doug Strang	1983 Aloha
5.	43	Daryll Clark	2009 Rose
	43	Matt McGloin	2011 Outback
7.	38	Mike McQueary	1998 Citrus
8.	37	John Hufnagel	1972 Sugar



1995 Rose

2017 Rose

2011 Outback

1993 Blockbuster

1979 Sugar

2010 Capital One

# PENN STATE INDIVIDUAL BOWL RECORDS

## **SCORING**

		oconina	
POIN'	TS		
1.	20	Curtis Enis	1997 Fiest
2.	18	Ki-Jana Carter	1995 Ros
	18	Saquon Barkley	2017 Rose
4.	14	Travis Forney	1999 Outbac
5.	13	Brett Conway	1996 Outbac
	13	Collin Wagner	2010 Capital On
7.	12	11 times; Last: Chris Godwin	2017 Ros
TOUC	HDOW	INS	
1.	3	Ki-Jana Carter	1995 Ros
	3	Curtis Enis	1997 Fiest
4.	2	Saquon Barkley 10 times; Last: Chris Godwin	2017 Ros 2017 Ros
KICK	ING PO	INTS	
1.	14	Travis Forney	1999 Outbac
2.	13	Brett Conway	1996 Outbac
۷.	13	Collin Wagner	2010 Capital On
4.	12	Alberto Vitiello	1972 Cotto
	12	Ray Tarasi	1989 Holida
6.	10	Matt Bahr	1977 Fiest
EXTR	A POII	NTS	
1.	7	Tyler Davis	2017 Ros
2.	6	Craig Fayak	1992 Fiest
3.	5	John Reihner	1975 Cotto
4.	4	Henry Oppermann	1960 Libert
	4	Herb Mendhart	1980 Fiest
	4	Craig Fayak	1994 Citru
	4	Brett Conway	1995 Ros
	4	Brett Conway Sam Flcken	1996 Outbac 2014 Pinstrip
EIEI I	GOAL		201111111111111111111111111111111111111
1.	4	Travis Forney	1999 Outbac
-	4	Collin Wagner	2010 Capital On
3.	3	Alberto Vitiello	1972 Cotto
	3	Herb Mendhart	1979 Libert
	3	Ray Tarasi	1983 Aloh
	3	Brett Conway Robbie Gould	1996 Outbac 2003 Capital On
riri i			
7.ELL 1.	J GUAL 5	. ATTEMPTS	1999 Outbac
1.	5	Travis Forney Kevin Kelly	2007 Outbac
3.	4	Herb Mendhart	1979 Libert
٦.	4	Brett Conwav	1996 Outbac
	4	Robbie Gould	2003 Capital On
	4	Collin Wagner	2010 Capital On
LONG	EST FI	ELD GOAL	
1.	51	Ray Tarasi	1989 Holida
2.	49	Nick Gancitano	1983 Aloh
3.	45	Nick Gancitano	1983 Suga
	45	Sam Ficken	2014 Pinstrip
5.	44	Chris Bahr	1974 Orang
6.	43	Brett Conway	1995 Ros
-	43	Travis Forney	1999 Outbac
DEFE	NSIVE	SCORE	
1.	102	Andre Collins	1989 Holida
_		(Interception return of pass f	
2.	88	Tony Davis	2007 Outback (fumble
3.	53	Gary Brown	1989 Holiday (fumble

## **PUNT RETURNS**

RETI	JRNS		
1.	5	Kevin Baugh	1983 Sugar
2.	3	Rich Mauti	1975 Sugar
	3	Jim Coates	1986 Orange
	3	Jim Coates	1987 Fiesta
	3	Bobby Engram	1994 Citrus
	3	Mike Archie	1996 Outback
	3	Justin Brown	2010 Capital One
YARI	DAGE		
1.	106	Kevin Baugh	1983 Sugar
2.	71	O.J. McDuffie	1992 Fiesta
3.	67	Jimmy Cefalo	1977 Fiesta
4.	61	Gary Hayman	1974 Orange
5.	53	Terry Smith	1990 Blockbuster
6.	52	Kenny Watson	1998 Citrus
AVEI	RAGE		
(Mini	mum 3 Re	eturns)	
1.	21.2	Kevin Baugh	1983 Sugar
2.	20.3	Gary Hayman	1974 Orange
3.	17.8	O.J. McDuffie	1992 Fiesta
4.	14.0	Bobby Engram	1994 Citrus
5.	10.0	Mike Archie	1996 Outback
LONG	GEST RI	ETURN	
1.	67	Jimmy Cefalo	1977 Fiesta
2.	52	Kenny Watson	1998 Citrus
3.	42	Terry Smith	1990 Blockbuster
4.	39	O.J. McDuffie	1992 Fiesta
5.	36	Gary Hayman	1974 Orange

## KICKOFF RETURNS

		MONOIT ILL	Ollino
RETI	JRNS		
1.	6	Leroy Thompson	1988 Citrus
2.	5	O.J. McDuffie	1989 Holiday
3.	4	Chaz Powell	2010 Capital One
	4	Silas Redd	2011 Outback
YARI	DAGE		
1.	128	O.J. McDuffie	1989 Holiday
2.	127	Leroy Thompson	1988 Citrus
3.	85	Ambrose Fletcher	1995 Rose
4.	81	Kenny Watson	1997 Fiesta
5.	78	Chaz Powell	2010 Capital One
6.	74	Silas Redd	2011 Outback
AVE	RAGE		
(Mini	mum 3 R	eturns)	
1.	25.6	O.J. McDuffie	1989 Holiday
2.	23.0	Curt Warner	1980 Fiesta
	23.0	Brandon Polk	2016 TaxSlayer
4.	21.3	Eddie Drummond	1999 Outback
5.	21.2	Leroy Thompson	1988 Citrus
6.	20.3	Jim Coates	1986 Orange
LONG	GEST RI	ETURN	
1.	81	Kenny Watson	1997 Fiesta
2.	72	Ambrose Fletcher	1995 Rose
3.	50	Joe Jackson	1975 Cotton
4.	46	O.J. McDuffie	1989 Holiday

1983 Aloha

1992 Fiesta

5. 42 D.J. Dozier

42 Shelly Hammonds

1989 Holiday (fumble)

1992 Fiesta (fumble)

1999 Alamo (interception)

## **PUNTING**

1.	12	Mike Palm	1923 Rose
	12	Bob Parsons	1970 Orange
3.	11	Jeremy Kapinos	2006 Orange
4.	10	Brian Masella	1972 Sugai
	10	Scott Fitzkee	1979 Sugar
AVEI	RAGE		
(Minii	num 3 Pı	unts)	
1.	51.4	Jeremy Boone	2007 Alamo
2.	51.0	Chris Clauss	1988 Citrus
3.	50.8	Ralph Giacomarro	1982 Fiesta
	50.8	Blake Gillkin	2017 Rose
5.	48.5	Chris Bahr	1975 Sugai
6.	47.9	Doug Helkowski	1992 Fiesta
LONG	EST PI	JNT	
1.	68	Bob Campbell	1967 Gator
2.	63	Ralph Giacomarro	1982 Fiesta
3.	62	Pete Liske	1961 Gator
	62	Ralph Giacomarro	1983 Sugai
	62	George Reynolds	1983 Aloha
6.	59	Scott Fitzkee	1977 Fiesta

INTE	RCEPTI	ONS	
1.	2	Tim Montgomery	1967 Gator
		George Landis	1970 Orange
		Dennis Onkotz	1970 Orange
		Neal Smith	1970 Orange
		Mark Robinson	1983 Sugai
		Shane Conlan	1987 Fiesta
		Pete Giftopoulos	1987 Fiesta
		Sherrod Rainge	1989 Holiday
		Reggie Givens	1992 Fiesta
		Chuck Penzenik	1995 Rose
		Kim Herring	1996 Outback
		Anthony King	1999 Outback
		Derek Fox	1999 Alamo
RETU	IRN YA	RDAGE	
1.	102	Andre Collins	1989 Holiday
2.	58	Chuck Penzenik	1995 Rose
3.	56	George Landis	1970 Orange
4.	55	Rich Milot	1979 Sugar
5.	46	Shane Conlan	1987 Fiesta
LONG	EST RI	ETURN	
1.	102	Andre Collins	1989 Holiday
2.	55	Rich Milot	1979 Sugar
3.	44	Chuck Penzenik	1995 Rose
4.	42	Tim Montgomery	1967 Gator
5	40	George Landis	1970 Orange

53 Gary Brown

23 Reggie Givens

4. 34 Derek Fox

# PENN STATE INDIVIDUAL BOWL RECORDS

## **TACKLES**

TACK	LES		
1.	18	Matt Millen	1977 Fiesta
2.	17	Lance Mehl	1979 Sugar
3.	16	Kurt Allerman	1976 Gator
4.	15	Keith Goganious	1992 Fiesta
5.	14	Gary Gray	1972 Cotton
	14	Ron Coder	1975 Sugai
	14	Randy Sidler	1976 Gator
	14	Tom DePaso	1977 Fiesta
	14	Scott Radecic	1983 Sugar
	14	Carmen Masciantonio	1983 Aloha
	14	Scott Radecic	1983 Aloha
	14	LaVar Arrington	1999 Alamo
	14	Sean Lee	2007 Alamo
TACK	LES FO	OR LOSS	
1.	5.0	NaVorro Bowman	2009 Rose
2.	4.0	Courtney Brown	1999 Outback
۷.	4.0	Justin Kurpeikis	1999 Alamo
4.	3.5	Devon Still	2011 Outback
5.	3.0	Bruce Clark	1977 Fiesta
٥.	3.0	Frank Case	1980 Fiesta
	3.0	Gene Gladys	1980 Fiesta
	3.0	Leo Wisniewski	1982 Fiesta
	3.0	Trey Bauer	1988 Citrus
	3.0	Todd Atkins	1905 Rose
	3.0		1999 Alamo
12.	2.5	Courtney Brown Jay Alford	2006 Orange
12.	2.5	Paul Posluszny	2000 Oralige 2007 Outback
TACK	FS FC	OR LOSS, YARDAGE	
1.	26		1999 Outback
2.	21	Courtney Brown	1999 Alamo
Z.	21	Justin Kurpeikis NaVorro Bowman	
			2009 Rose
4.	20	Todd Atkins Phil Yeboah-Kodie	1995 Rose
5.	17		1995 Rose
7.	17 14	Brad Scioli Shane Conlan	1999 Outback 1986 Orange
		Stidile Collidii	1900 Oralige
SACK			
1.	2.0	Todd Burger	1989 Holiday
	2.0	Todd Atkins	1995 Rose
	2.0	Phil Yeboah-Kodie	1995 Rose
	2.0	Terry Killens	1996 Outback
	2.0	Courtney Brown	1999 Outback
	2.0	Brad Scioli	1999 Outback
	2.0	Justin Kurpeikis	1999 Alamo
8.	1.5	Jay Alford	2006 Orange
SACK	YARD	AGE	
1.	19	Terry Killens	1996 Outback
2.	18	Justin Kurpeikis	1999 Alamo
3.	17	Todd Atkins	1995 Rose
	17	Phil Yeboah-Kodie	1995 Rose
	17	Brad Scioli	1999 Outback
		Courtney Brown	1999 Outback
6.	16	Courtiley brown	1777 UULDACI
6.	16 16	Jared Odrick	
6. 8.			2010 Capital One 1996 Outback

# PENN STATE TEAM BOWL RECORDS

Points: 50 1989 Holiday vs. BYU **Fewest Points Allowed:** 0 1959 Liberty vs. Alabama 1999 Alamo vs. Texas A&M **Most Combined Points: 101** 2017 Rose vs. USC (L, 52-49) Fewest Combined Points: 7 1959 Liberty vs. Alabama (W, 7-0) **Most First-Quarter Points: 14** 1977 Fiesta vs. Arizona State Most Second-Quarter Points: 21 1960 Liberty vs. Oregon 2017 Rose vs. USC **Most Third-Quarter Points: 28** 2017 Rose vs. USC Most Fourth-Quarter Points: 24 1975 Cotton vs. Baylor Most First-Half Points: 21 1960 Liberty vs. Oregon 2017 Rose vs. USC **Most Second-Half Points: 38** 1975 Cotton vs. Baylor 1989 Holiday vs. BYU First Downs: 26 1989 Holiday vs. BYU **Most Combined First Downs:** 61 1989 Holiday vs. BYU **Rushing Yards: 351** 1980 Fiesta vs. Ohio State **Rushing Yards Combined: 486** 1996 Outback vs. Auburn **Rushing Yardage Average:** 7.5 1996 Fiesta vs. Texas **Rushing Attempts: 75** 2014 Pinstripe vs. Boston College Passing Yards: 371 2014 Pinstripe vs. Boston College 1989 Holiday vs. BYU **Passing Yards Combined:** 791 Pass Completions: 34 2014 Pinstripe vs. Boston College Pass Attempts: 50 2014 Pinstripe vs. Boston College 1992 Fiesta vs. Tennessee Touchdown Passes: 4 1996 Outback vs. Auburn 2014 Pinstripe vs. Boston College 2017 Rose vs. USC

**Interceptions Thrown:** 5 2011 Outback vs. Florida Total Offense: 491 1975 Cotton vs. Baylor **Total Offense Combined: 1,115** 1989 Holiday vs. BYU **Total Plays: 87** 1960 Liberty vs. Oregon 2006 Orange vs. Florida State Fumbles Lost: 4 1959 Liberty vs. Alabama 1972 Sugar vs. Oklahoma **Turnovers:** 5 1962 Gator vs. Florida 1972 Sugar vs. Oklahoma 1986 Orange vs. Oklahoma 2011 Outback vs. Florida 1977 Fiesta vs. Arizona State Penalties: 12 Penalty Yardage: 126 1977 Fiesta vs. Arizona State Punts: 12 1923 Rose vs. USC 1970 Orange vs. Missouri Fewest Punts: 2 1975 Cotton vs. Baylor 1989 Holiday vs. BYU Largest Comeback Win: 14 2007 Alamo vs. Texas A&M (Trailed 14-0; won 24-17) 2014 Pinstripe vs. Boston College (Trailed 21-7; won 31-30 in 0T) Attendance: 102,247 1995 Rose vs. Oregon



# OPPONENT INDIVIDUAL BOWL RECORDS

RUSHING Yardage: 234 Fred Taylor, Florida, 1998 Citrus Attempts: 43 Fred Taylor, Florida, 1998 Citrus Average Per Attempt (Minimum 10 Attempts): 9.9 Stephen Davis, Auburn, 1996 Outback Touchdowns: 3 Tracy Johnson, Clemson, 1988 Citrus Longest Run: 68 Joe Auer, Georgia Tech, 1961 Gator PASSING Ty Detmer, BYU, 1989 Holiday Yardage: 576 Completions: 45 Case Keenum, Houston, 2012 TicketCity

**Completion Percentage** (*Minimum 10 Attempts*): 83.3 Richard Todd, Alabama, 1975 Sugar

**Touchdown Passes:** 5 Sam Darnold, USC, 2017 Rose

**Interceptions Thrown:** 5

Attempts: 69

Terry McMillan, Missouri, 1970 Orange Vinny Testaverde, Miami (Fla.), 1987 Fiesta

Case Keenum, Houston, 2012 TicketCity

RECEIVING Yardage: 228 Patrick Edwards, Houston, 2012 TicketCity Receptions: 14 Ron Sellers, Florida State, 1967 Gator Average Per Reception (Minimum 5 Receptions): 26.4 Tinker Owens, Oklahoma, 1972 Sugar Deonta Brunett, USC, 2017 Rose Touchdowns: 3 Longest Reception: 75 Patrick Edwards, Houston, 2012 TicketCity TOTAL OFFENSE Total Yardage: 594 Ty Detmer, BYU, 1989 Holiday Mark Sanchez, USC, 2009 Rose **Touchdowns Responsible:** 5 Sam Darnold, USC, 2017 Rose Offensive Plays: 76 Case Keenum, Houston, 2012 TicketCity **PUNT RETURNS** Returns: 7 Willie Reid, Florida State, 2006 Orange Yardage: 180 Willie Reid, Florida State, 2006 Orange Longest Return: 87 Willie Reid, Florida State, 2006 Orange KICKOFF RETURNS Returns: 7 Dale Carter, Tennessee, 1992 Fiesta Yardage: 132 Dale Carter, Tennessee, 1992 Fiesta Longest Return: 67 Craig Yeast, Kentucky, 1999 Outback

PUNTING **Punts: 10** Woody Umphrey, Alabama, 1979 Sugar Average Per Punt (Minimum 3 Punts): 55.0 Justin Brantly, Texas A&M, 2007 Alamo (6 punts) Justin Brantly, Texas A&M, 2007 Alamo Longest Punt: 67 SCORING Points: 18 Tracy Johnson, Clemson, 1988 Citrus Deonta Burnett, USC, 2017 Rose Touchdowns: 3 Tracy Johnson, Clemson, 1988 Citrus Deonta Burnett, USC, 2017 Rose **Kicking Points: 14** Matt Boermeester, USC, 2017 Rose Extra Points: 5 David Treadwell, Clemson, 1988 Citrus David Buehler, USC, 2009 Rose Matt Boermeester, USC, 2017 Rose Field Goals: 4 Tim Lashar, Oklahoma, 1986 Orange Longest Field Goal: 47 Chas Henry, Florida, 2011 Outback INTERCEPTIONS Interceptions: 2 Sonny Brown, Oklahoma, 1986 Orange Ahmad Black, Florida, 2011 Outback Nick Saenz, Houston, 2012 TicketCity Return Yardage: 129 Ahmad Black, Florida, 2011 Outback Longest Return: 80 Ahmad Black, Florida, 2011 Outback

# OPPONENT TEAM BOWL RECORDS

 First Downs: 35
 BYU, 1989 Holiday

 Rushing Yardage: 289
 Boston College, 2014 Pinstripe

 Rushing Attempts: 76
 Oklahoma, 1972 Sugar

 Rushing Average: 6.3
 Boston College, 2014 Pinstripe

Passing Yardage: 576BYU, 1989 HolidayPass Completions: 45Houston, 2012 TicketCityPass Attempts: 69Houston, 2012 TicketCityPass Completion Percentage: 83.3Alabama, 1975 SugarInterceptions Thrown: 7Missouri, 1970 OrangeTotal Offense: 651BYU, 1989 HolidayTotal Plays: 93Miami (Fla.), 1987 Fiesta

**Turnovers:** 9 Missouri, 1970 Orange

# PENN STATE BOWL GAME HIGHS & LOWS

		W		•	TATE BO
		RUSHIN	G YARDAGE		
		High			Low
1.	351	1980 Fiesta	1.	19	1979 Sugar
2.	330	1997 Fiesta	2.	28	1974 Orange
3.	301	1959 Liberty	3.	47	1998 Citrus
4.	278	1959 Liberty	4.	49	1972 Sugar
5.	270	2007 Alamo	5.	57	1970 Orange
6.	268	1977 Fiesta	6.	76	1992 Fiesta
7.	266	1996 Outback			
8.	265	1975 Cotton			
		PASSIN	G YARDAGE		
		High			Low
1.	371	2014 Pinstripe	1.	6	1923 Rose
2.	281	2016 TaxSlayer	2.	41	1959 Liberty
3.	278	1990 Blockbuster	3.	50	1962 Gator
4.	273	2009 Rose	4.	53	1987 Fiesta
5.	254	2017 Rose	5.	69	1967 Gator
6.	253	2006 Orange			
7.	228	1983 Sugar			
8.	226	1975 Sugar			
9.	221	1996 Outback			
10.	216	2010 Capital One			
		TOTAL	OFFENSE		
		High			Low
1.	491	1975 Cotton	1.	104	1923 Rose
2.	487	1996 Outback	2.	139	1962 Gator
3.	468	1980 Fiesta		139	1998 Citrus
4.	465	2017 Rose	4.	162	1987 Fiesta
5.	464	1989 Holiday	5.	182	1979 Sugar
6.	453	2014 Pinstripe	6.	185	1974 Orange
7.	430	1995 Rose			_
8.	425	1997 Fiesta			
9.	420	1960 Liberty			
	420	1999 Outback			
		FIRST	DOWNS		
		High			Low
1.	26	1989 Holiday	1.	5	1923 Rose
2.	25	1960 Liberty	2.	8	1962 Gator
	25	2014 Pinstripe		8	1987 Fiesta
4.	24	1999 Outback	4.	9	1974 Orange
5	22	2006 Orango		0	1000 Cityus

		RUSHING YARI	JAGE DEFENS	SE	
		Best		V	Vorst
1.	-8	1979 Liberty	1.	289	2014 Pinstripe
2.	26	2006 Orange	2.	285	1988 Citrus
3.	41	2010 Capital One	3.	281	1986 Orange
4.	45	1995 Rose	4.	278	1972 Sugar
5.	55	1967 Gator	5.	254	1923 Rose
6.	60	1980 Fiesta		254	1998 Citrus
7.	61	2009 Rose	7.	220	1996 Outback
8.	68	2012 TicketCity	,.	220	1550 0000000
9.	73	1997 Fiesta			
10.	76	1969 Orange			
		PASSING YARI	DAGE DEFENS	SE	
		Best		V	Vorst
1.	27	1959 Liberty	1.	576	1989 Holiday
2.	39	1923 Rose	2.	532	2012 TicketCity
3.	69	1974 Orange	3.	456	1995 Rose
4.	78	2003 Capital One	4.	453	2017 Rose
5.	83	1972 Cotton	5.	413	2009 Rose
٦.	05	17/2 COLLOII	6.	363	1967 Gator
			7.	336	1907 Galoi
			7.	336	1977 Flesta
				330	1999 Outback
		TOTAL I	DEFENSE		
		Best		V	Vorst
1.	141	1959 Liberty	1.	651	1989 Holiday
2.	202	1979 Liberty	2.	600	2012 TicketCity
	202	1999 Alamo	3.	575	2017 Rose
4.	206	1948 Cotton	4.	501	1995 Rose
5.	241	1969 Orange	5.	499	1988 Citrus
6.	243	2010 Capital One	6.	474	2009 Rose
		•	7.	453	1972 Sugai
			8.	445	1987 Fiesta
		FIRST DOW	N DEFENSE		
		Best		V	Vorst
1.	7	1959 Liberty	1.	35	1989 Holiday
2.	9	2010 Capital One	2.	33	2017 Rose
3.	12	1948 Cotton	3.	29	1977 Fiesta
٠.	12	1986 Orange	4.	27	1995 Rose
	12	2006 Orange		27	2009 Rose
6.	13	1923 Rose	6.	25	1988 Citrus
0.	13	1961 Gator	0.	25	1900 Citrus
	13	1970 Orange		25	2012 TicketCity
	13	1970 Offilige			,
			9.	24	1999 Outback



23

23

23 22

22

22

2006 Orange

2007 Alamo

2017 Rose

1980 Fiesta

1995 Rose

1996 Outback

1998 Citrus 1972 Sugar

6. 11

# **CAREER BOWL LEADERS**

	CAREEK	RUML	LEAL	JEK2		
RUSHII	NG YARDAGE	Bowls	Att.	Yards	Avg.	Tl
1.	Curt Warner	4	76	474	6.2	
2.	Matt Suhey	4	51	276	5.4	
3.	Saquon Barkley	2	42	263	6.3	
4.	Evan Royster	4	52	262	5.0	
5.	Charlie Pittman	3	54	250	4.6	
6.	Ki-Jana Carter	2	40	249	6.2	
7.	Steve Geise	3	46	193	4.2	
8.	Blair Thomas	2	36	183	5.1	
9.	D.J. Dozier	3	47	178	3.7	
10.	Bob Torrey	3	23	177	7.7	
11.	Leroy Thompson	3	34	169	5.0	
12.	Tony Hunt	2	31	158	5.1	
13.	Stephfon Green	3	32	158	4.9	
14.	Tom Donchez	3	37	152	4.1	
PASSIN	IG YARDAGE	Bowls	Cmp.	Att.	Yards	T
1.	Tony Sacca	3	33	73	550	
2.	Todd Blackledge	3	32	69	520	
3.	Christian Hackenberg	2	42	64	510	
4.	Kerry Collins	3	46	84	507	
5.	Daryll Clark	3	39	71	489	
6.	Trace McSorley	2	32	56	396	
7.	Tom Shuman	2	16	37	383	
8.	Chuck Fusina	3	38	86	363	
9.	Chuck Burkhart	2	23	49	341	
10.	Anthony Morelli	2	29	56	340	
11.	Wally Richardson	3	25	44	312	
12.	John Hufnagel	2	19	43	284	
13.	Michael Robinson	2	23	42	284	
14.	Galen Hall	3	17	35	240	
RECEIV	VING YARDAGE	Bowls	No.	Yards	Avg.	T
1.	Chris Godwin	3	22	460	20.9	
2.	Bobby Engram	4	16	272	17.0	
3.	Deon Butler	4	12	242	20.2	
4.	Jimmy Cefalo	4	13	219	16.8	
5.	O.J. McDuffie	3	12	225	18.8	
6.	David Daniels	2	9	218	24.2	
FCFP	TIONS	Bowls	No.	Yards	Avg.	Т
1.	Chris Godwin	3	22	460	20.9	
2.	Bobby Engram	4	16	272	17.0	
3.	Jimmy Cefalo	4	13	219	16.8	
r	Jordan Norwood	4	13	177	13.6	
5.	Deon Butler	4	12	242	20.2	
	O.J. McDuffie	3	12	225	18.8	
	Andrew Quarless	4	12	117	9.8	
	Derrick Williams	3	12	100	8.3	
10	DaeSean Hamilton	3	12	122	10.2	
10.	Dean DiMidio	3	10	85	8.5	
	Geno Lewis	2	10	135	13.5	
4.5	Saquon Barkley	2	10	68	6.8	
12.	David Daniels Tony Stewart	2	9 9	218 98	24.2 10.9	
10110	DOLLARY DECEDENCE:					
UUCH	DOWN RECEPTIONS	No.			I	Bowl
1.	Bobby Engram	3			(1), 1996 Outb	
	Chris Godwin	3			ipe (1), 2017 R	
3	Roger Kochman	2		105	9 Liherty 196	1 Cate

1959 Liberty, 1961 Gator

1982 Fiesta, 1983 Sugar

1989 Holiday, 1990 Blockbuster

1989 Holiday, 1990 Blockbuster 2010 Capital One, 2011 Outback

2014 Pinstripe, 2016 TaxSlayer

2014 Pinstripe, 2016 TaxSlayer

# TOP BOWL PERFORMANCES

1.	194	Saquon Barkley	2017 Rose
2.	186	Blair Thomas	1989 Holiday
3.	158	Tony Hunt	2007 Outback
4.	156	Ki-Jana Carter	1995 Rose
5.	155	Curt Warner	1980 Fiesta
6.	146	Lydell Mitchell	1972 Cotton
7.	145	Curt Warner	1982 Fiesta
8.	143	Rodney Kinlaw	2007 Alamo
9.	124	Charlie Pittman	1967 Gator
10.	118	Stephen Pitts	1996 Outback
11.	117	Curt Warner	1983 Sugar
12.	116	Tom Donchez	1975 Cotton
13.	112	Matt Suhey	1979 Liberty
14.	111	Steve Geise	1977 Fiesta
15.	110	Austin Scott	2006 Orange
16.	107	Bob Torrey	1977 Fiesta
17.	105	Eric McCoo	1999 Outback
18. 19.	102 101	D.J. Dozier	1987 Fiesta
19.	101	Bob Campbell	1969 Orange
		PASSING YARDAGE	
1.	371		2014 Pinetrino
2.	273	Christian Hackenberg Daryll Clark	2014 Pinstripe 2009 Rose
3.	254	Trace McSorley	2017 Rose
4.	253	Michael Robinson	2006 Orange
5.	228	Todd Blackledge	1983 Sugar
6.	226	Tom Shuman	1975 Cotton
7.	217	Wally Richardson	1996 Outback
8.	216	Daryll Clark	2010 Capital One
9.	211	Matt McGloin	2011 Outback
10.	206	Tony Sacca	1989 Holiday
11.	200	Kerry Collins	1995 Rose
12.	197	Anthony Morelli	2007 Outback
13.	194	Tony Sacca	1990 Blockbuster
14.	187	Chuck Burkhart	1970 Orange
15.	187	Kevin Thompson	1999 Outback
16.	175	Galen Hall	1961 Gator
17.	175	Todd Blackledge	1982 Fiesta
18.	163	Chuck Fusina	1979 Sugar
19.	162	Kerry Collins	1994 Citrus
20.	157	Tom Shuman	1974 Orange
		RECEIVING YARDAG	:
1.	187	Chris Godwin	2017 Rose
1. 2.	187 154	Chris Godwin David Daniels	2017 Rose 1990 Blockbuster
3.	140	Chris Godwin	2014 Pinstripe
3. 4.	133	Chris Godwin	2014 Filistripe 2016 TaxSlayer
5.	116	Gregg Garrity	1983 Sugar
6.	113	Bobby Engram	1996 Outback
7.	111	O.J. McDuffie	1993 Blockbuster
8.	110	Jordan Norwood	2006 Orange
9.	107	Bobby Engram	1994 Citrus
10.	102	Jimmy Cefalo	1975 Cotton
11.	100	Terry Smith	1990 Blockbuster
12.	97	Deon Butler	2009 Rose
13.	88	Andrew Quarless	2010 Capital One
14.	82	Geno Lewis	2014 Pinstripe
15.	81	Lydell Mitchell	1970 Orange
	81	Scott Skarzynski	1972 Cotton
17.	79	Ethan Kilmer	2006 Orange
	79	Derek Moye	2011 Outback
19.	78	O.J. McDuffie	1992 Fiesta
20.	74	Ted Kwalick	1969 Orange
	74	Bob Nagle	1975 Cotton

3. Roger Kochman

Gregg Garrity

David Daniels

Terry Smith

Derek Moye DaeSean Hamilton

Geno Lewis

# **BOWL GAME RECAPS**

# 1923 ROSE: January 1, 1923

Penn State fought a gallant fight, but USC was just too strong in a 14-3 victory in the 1923 Rose Bowl.

The 29-member Penn State travel party departed State College by train on December 19 and, after stops in Chicago and the Grand Canyon, arrived in Pasadena on Christmas Eve. The morning of the game, the team took in the Tournament of Roses Parade, then returned to its hotel. The Lions left in several taxi cabs at 11 a.m. for the Rose Bowl, but as the 2:15 p.m. kickoff approached, the team was mired in post-parade traffic. Only after the cabbies drove over the lawns of local residents did the Penn State contingent finally reach the Rose Bowl.

When the team arrived, they found kickoff had already been delayed by 10 minutes. Penn State coach Hugo Bezdek and USC coach "Gloomy Gus" Henderson almost came to blows as the Lions' skipper successfully lobbied game officials for additional warmup time. The game finally started an hour late and ended in moonlight, with sportswriters lighting matches in order to finish their stories. Even with the 60-minute delay, many of the 43,000 spectators did not reach their seats until the second quarter.

Penn State took an early 3-0 lead on Mike Palm's 20-yard drop-kick field goal, but Roy "Bullet" Baker rushed for 123 yards and one touchdown for the Trojans and the Lions were held to five first downs and 104 yards. Penn State's share of the proceeds — \$21,349.64 — was directed toward the \$2 million Emergency Building Fund and in particular the construction of Varsity Hall (now Irvin Hall).

USC	0	7	7	0 -	- 14
Penn State	3	0	0	0 -	- 3

PS-Palm, 20, field goal; USC-Campbell, 1, run (Hawkins kick); USC-Baker, 1, run (Hawkins kick).

Team Statistics	PS	SC
First Downs	5	13
Total Net Yards	104	293
Net Yards Rushing	98	254
Net Yards Passing	6	39
Passes (Att-Comp-Int)	11-5-3	12-6-1
Punts	12	8
Fumbles-Fumbles Lost	2-1	6-1
Penalties-Yards	2-10	3-35

#### **Individual Statistics**

#### Rushing

PENN STATE-Wilson 20 for 55; Palm 16 for 25; Wentz 4 for 7; Hufford 2 for 6; Flock 1 for 5.

USC-Baker 29 for 123, 1 TD; Campbell 17 for 52, 1 TD; Kincaid 6 for 43; Galloway 9 for 22; Leahy 2 for 6; Nelson 1 for 3; Wyhan 2 for 2.

#### Passin

PENN STATE-Wilson 2 for 2, 5 yds.; Palm 3 for 9, 1 yd., 3 Int. USC-Galloway 1 for 3, 23 yds., 1 Int.; Baker 3 for 4, 12 yds.; Campbell 2 for 5, 4 yds.

### Receiving

PENN STATE-Wilson 3 for 1; Palm 2 for 5.

USC-Campbell 2 for 8; Pythian 1 for 23; Galloway 1 for 4; Baker 1 for 3; Kincaid 1 for 1.

Attendance: 55,000

# 1948 COTTON: January 1, 1948

Penn State climaxed a 25-year climb back to national prominence with a 13-13 tie against SMU in the Cotton Bowl. Unheralded quarterback Elwood Petchel matched SMU All-American Doak Walker yard-for-yard as the Lions rallied from 13-0 back and had several chances to win the game.

Petchel threw for scores in the second and third quarters and nearly had a third at the end of the game, when a defender tipped away the ball at the last second. In the third quarter the Lions tied the game at 13 and Ed Czekaj's PAT kick appeared to be good, but was ruled no good by a hesitating referee. The Lions outgained SMU 258 to 206, but two lost fumbles hurt their chances. Petchel completed seven of 15 passes for 165 yards and two touchdowns. Fran Rogel gained 95 yards on 25 carries, easily out-rushing Walker.

Because two Lions, Wally Triplett and Dennie Hoggard, were African-American, none of the Dallas hotels would allow the team to stay in their facilities, forcing the squad to stay at a Naval Air Station 14 miles from Dallas.

Coach Bob Higgins' squad finished 9-0-1, won its first Lambert Trophy and was No. 4 in the Associated Press poll.

SMU	7	6	0	0	_	13
Penn State	0	7	6	0	_	13

SMU-Page, 53, pass from Walker (Walker kick); SMU-Walker, 2, run (Kick failed); PS-Cooney, 38, pass from Petchel (Czekaj kick); PS-Triplett, 6, pass from Petchel (Kick failed).

Team Statistics	PS	SMU
First Downs	12	12
Total Net Yards	258	206
Net Yards Rushing	165	92
Net Yards Passing	93	114
Passes (Att-Comp-Int)	15-7-1	25-11-1
Punts-Average	4-33.4	7-33.1
Fumbles Lost	2	1
Penalties-Yards	3-15	1-5

# Individual Statistics (Unofficial)

# Rushing

PENN STATE-Rogel 25 for 95.

SMU-Walker 18 for 66, 1 TD; McKissick 12 for 36; Ketchel 9 for 25.

#### Passin

PENN STATE-Petchel 7 for 15, 165 yds., 1TD. SMU-Johnson 6 of 16; Walker 5 for 9, 1TD.

Attendance: 43,000

# 1959 LIBERTY: December 19, 1959

Coach Rip Engle took the advice of veteran bowl participant Bobby Dodd of Georgia Tech and installed some new plays to keep his Penn State team busy for the 1959 Liberty Bowl. That advice paid off as Penn State scored on a fake field goal play to upend Alabama, 7-0, in the inaugural Liberty Bowl in Philadelphia. The play came in the final seconds of the first half with Galen Hall passing 18 yards to Roger Kochman for the score. Game conditions at Municipal Stadium (later renamed JFK Stadium) were less than ideal and Penn State's defense made the points stand up.

Directed by quarterback Richie Lucas, the Maxwell Award winner and Heisman Trophy runnerup, the Lions' offense completely dominated the game, outgaining Coach Bear Bryant's Crimson Tide 319 to 131, including a 278 to 104 edge on the ground. The victory was the first bowl win for the Nittany Lions, improving their post-season mark to 1-1-1. Penn State has not been below the .500 mark in bowl games since the historic win.

Alabama	0	0	0	0 —	0
Penn State	0	7	0	0 —	7

PS-Kochman, 18, pass from Hall (Stellatella kick).

Team Statistics	PS	A
First Downs	18	8
Total Net Yards	319	131
Net Yards Rushing	278	104
Net Yards Passing	41	27
Passes (Att-Comp-Int)	10-2-0	8-2-0
Punts-Average	6-29.0	8-34.4
Fumbles-Fumbles Lost	4-4	7-4
Penalties-Yards	4-45	3-45

# Individual Statistics

#### Rushing

PENN STATE-Lucas 9 for 54; Botula 13 for 50; Sobczak 9 for 42; Pae 10 for 40; Hoak 7 for 30; Hall 9 for 24; Kochman 6 for 22; Kerr 5 for 16.

ALABAMA-Trammell 13 for 37; Dyess 7 for 35; Richardson 7 for 21; O'Steen 3 for 13; Skelton 3 for 1; Fuller 1 for 0; Rich 1 for (-1); Wesley 4 for (-2).

### Passing

PENN STATE-Lucas 1 for 4, 23 yds.; Hall 1 for 6, 18 yds., 1 TD. ALABAMA-Trammell 1 for 4, 20 yds.; Skelton 1 for 4, 7 yds.

#### Receiving

PENN STATE-Bozich 1 for 23; Kochman 1 for 18, 1 TD. ALABAMA-Brooker 1 for 20; Ronnanet 1 for 7.

Attendance: 36,211

# 1960 LIBERTY: December 17, 1960

Penn State's second team — the "Reddie" unit — proved the value of depth as the Nittany Lions rolled over Oregon, 41-12, for their second straight Liberty Bowl win in as many years. Twenty-one unanswered points in the second quarter gave the Lions a lead they would not relinquish on a cold, windy day in Philadelphia.

Oregon's long first-quarter TD drive produced an early lead, but quarterback Dick Hoak and his second unit marched for two scores, while quarterback Galen Hall led another in the second quarter for a 21-6 halftime bulge. The Ducks scored in the third quarter, but again the Reddie unit produced three TDs in the fourth quarter. Hoak enjoyed an outstanding day on defense as well as running and passing on offense. He ran for 61 yards and two scores on nine carries; and completed three of five passes for 67 yards and a TD strike

It was the running game that was the difference as the Lions outgained Oregon 301 to 187 and 420 to 360 overall. The 420 yards of total offense was a school bowl record until 1975. The Lions also forced four turnovers.

Oregon	6	0	6	0	_	12
Penn State	0	21	0	20	_	41

O-Grosz, 1, run (Kick failed); PS-Jonas, 1, run (Oppermann kick); PS-Gursky, 2, run (Oppermann kick); PS-Hoak, 6, run (Oppermann kick); O-Grayson, 10, run (Pass failed); PS-Caye, 1, run (Oppermann kick); PS-Hoak, 11, run (Kick failed); PS-Pae, 33, pass from Hoak (Jonas kick).

Team Statistics	PS	0
First Downs	25	17
Total Net Yards	420	360
Net Yards Rushing	301	187
Net Yards Passing	119	173
Passes (Att-Comp-Int)	14-8-0	16-10-2
Punts-Average	4-25	4-34
Fumbles-Fumbles Lost	2-1	4-2
Penalties-Yards	6-40	2-12

# **Individual Statistics**

# Rushing

PENN STATE-Hoak 9 for 61, 2 TD; Kerr 12 for 47; Jonas 13 for 40, 1 TD; Sobczak 8 for 36; Gursky 9 for 32, 1 TD; Hall 2 for 29; Hayes 9 for 25; Pae 5 for 12; Torris 1 for 9; Caye 3 for 6, 1 TD; Kline 1 for 2; Wayne 1 for 2.

OREGON-Grayson 10 for 93, 1 TD; Cargill 4 for 32; Josephson 3 for 32; Grosz 6 for 25, 1 TD; Snyder 5 for 7; Bruce 7 for 5; Gaecher 1 for (-7).

# Passing

PENN STATE-Hall 4 for 7, 47 yds.; Hoak 3 for 5, 67 yds., 1 TD; Lang 1 for 1, 5 yds.; Jonas 0 for 1.

OREGON-Grosz 9 for 15, 178 yds., 2 Int.; Grayson 1 for 1, (-5) yds.

# Receiving

PENN STATE-Oppermann 4 for 49; Pae 1 for 33, 1 TD; Robinson 1 for 18; Kerr 1 for 14; Davis 1 for 5.

OREGON-Bruce 4 for 90; Peterson 2 for 18; Grayson 1 for 43; Bauge 1 for 15; Jones 1 for 12; Grosz 1 for (-5).

Attendance: 16,624

# 1961 GATOR: December 30, 1961

Penn State justified its selection as the Lambert Trophy winner with a decisive 30-15 victory over Georgia Tech, notching its third straight bowl victory in as many years in its first post-season game in the South. Despite three early-season losses, the Lions downed the Yellow Jackets, who had allowed only 4.4 points a game, registering four shutouts.

Galen Hall threw three touchdown passes as Penn State rallied from a 9-0 deficit. The Nittany Lion defenders caused five turnovers and took advantage of a misfired fake punt and an interception to put the game away with 10 fourth-quarter points. All-America end Dave Robinson made a stunning play midway through the third quarter and with the Lions leading 14-9, leaping over two blockers and forcing quarterback Stan Gann to fumble, which Robinson recovered at the Jackets' 35-yard line. Hall struck quickly, tossing a 35-yard scoring strike to Junior Powell.

The Jackets carried the day statistically (outgaining Penn State 412 to 313), but special teams play for Penn State was critical as Yellow Jacket errors and a superb Lion punting game (eight punts for a 41.0 yard average) helped offset Georgia Tech's rushing game. Hall was superb, hitting 12 of 22 passes for 175 yards and three touchdowns to earn game MVP honors.

Georgia Tech	2	7	0	6	_	15
Penn State	0	14	6	10	_	30

GT-Safety, Penn State quarterback Galen Hall intentional grounding in end zone; GT-Auer, 68, run (Lothridge kick); PS-Gursky, 13, pass from Hall (Jonas kick); PS-Kochman, 27, pass from Hall (Jonas kick); PS-Powell, 35, pass from Hall (Kick failed); GT-Auer, 14, run (Run failed); PS-Jonas, 23, field goal; PS-Torris, 1, run (Jonas kick).

PS	GT
13	19
313	412
138	211
175	201
22-10-0	24-12-2
8-41.0	5-27.6
1-1	6-3
6-63	2-14
	13 313 138 175 22-10-0 8-41.0

### **Individual Statistics**

# Rushing

PENN STATE-Kochman 13 for 76; Torris 12 for 27, 1 TD; Gursky 5 for 18; Powell 3 for 17; Sabol 1 for 1; Hall 1 for (-1).

GEORGIA TECH-Auer 10 for 98, 2 TD; Williamson 11 for 44; Gann 6 for 37; McNames 8 for 22; Mendheim 4 for 8; Lothridge 4 for 1; Winingder 1 for 1; Sircy 1 for 0.

#### Passing

PENN STATE-Hall 12 for 22, 175 yds., 3 TD. GEORGIA TECH-Lothridge 8 for 16, 154 yds.; Gann 4 for 8, 47 yds., 2 Int.

#### Receivin

PENN STATE-Robinson 4 for 40; Anderson 3 for 40; Kochman 2 for 36, 1TD; Powell 1 for 35, 1TD; Gursky 1 for 13, 1TD; Schwab 1 for 11

GEORGIA TECH-Williamson 4 for 102; Martin 3 for 36; Sexton 2 for 34; Davis 2 for 32; Auer 1 for (-3).

Attendance: 50,202

# 1962 GATOR: December 29, 1962

Penn State posted a 9-1 regular-season in 1962, losing by three points at Army, and was ranked No. 9 in the final Associated Press poll, earning its second straight Lambert Trophy. But, the Lions were snubbed from a New Year's Day bowl and accepted an invitation to play in the Gator Bowl for the second consecutive year, facing unranked, 6-4 Florida.

The Lions managed only eight first downs and 147 yards and lost to the Gators, 17-7. Except for a 76-yard touchdown march culminated by Pete Liske's one-yard TD run in the second period, Rip Engle's squad didn't slightly resemble the offensive terror that had swept its last six games, scoring 164 points in the process.

Florida quarterback Tommy Shannon completed seven of nine passes for 79 yards and two scores and mixed his plays to befuddle the big Penn State defense. The Gators added the longest field goal in Gator Bowl history and forced five turnovers to snap the Lions' two-game bowl winning streak.

The best experience of this post-season may have been the squad's trip to the White House where they gave President John F. Kennedy a Nittany Lion statue. The Lions practiced for more than a week at the U.S. Naval Academy before encountering difficult travel from Harrisburg to Jacksonville, having to bus to Pittsburgh and land in Orlando due to poor weather conditions in Pennsylvania and Florida.

Florida	3	7	0	7 —	17
Penn State	0	7	0	0 —	7

F-Lyle, 43, field goal; F-Dupree, 7, pass from Shannon (Hall kick); PS-Liske, 1, run (Coates kick); F-Clarke, 19, pass from Shannon (Hall kick)

Team Statistics	PS	F
First Downs	8	14
Total Net Yards	147	248
Net Yards Rushing	89	162
Net Yards Passing	58	86
Passes (Att-Comp-Int)	21-5-2	13-8-1
Punts-Average	6-40.8	6-23.8
Fumbles-Fumbles Lost	4-3	4-1
Penalties-Yards	2-10	5-42

#### **Individual Statistics**

# Rushing

PENN STATE-Kochman 6 for 51; Hayes 10 for 25; Gursky 5 for 10; Caum 1 for 6; Stuckrath 1 for 4; Torris 1 for 2; Hershey 1 for (-1); Powell 1 for (-1); Liske 4 for (-7), 1 TD.

FLORIDA-Dupree 25 for 66; Mack 10 for 33; Shannon 12 for 26; Libertore 4 for 20; Newcomer 3 for 13; O'Donnell 4 for 6; Stoner 2 for 5; Kelley 1 for 0; Batten 2 for (-7).

#### Passing

PENN STATE-Liske 5 for 18, 58 yds., 1 Int.; Coates 0 for 2; Caum 0 for 1. 1 Int.

FLORIDA-Shannon 7 for 9, 79 yds., 2 TD, 1 Int.; Batten 1 for 4, 7 yds.

# Receiving

PENN STATE-Powell 4 for 40; Yost 1 for 18.

FLORIDA-Brown 3 for 25; Clarke 2 for 27, 1 TD; Newcomer 1 for 20; Dean 1 for 7; Dupree 1 for 7, 1 TD.

Attendance: 50,026

# 1967 GATOR: December 30, 1967

Penn State led for 59 minutes and 45 seconds, but Florida State rallied from a 17-0 deficit and kicked a field goal with 15 seconds remaining to earn a 17-17 tie in the Gator Bowl.

The Nittany Lions did all their scoring in the first half, thanks largely to quarterback Tom Sherman. He kicked a 27-yard field goal in the first period and then threw touchdown passes to Jack Curry and Ted Kwalick for a 17-0 bulge at halftime.

Early in the second half, the Lions stopped the Seminoles on downs at the Penn State five-yard line. Three rushes by Charlie Pittman appeared to give Penn State a first down, but the measurement came up six inches short. In his first bowl game as head coach, Joe Paterno decided to go for it, but Sherman's fourth-down sneak was short. Florida State quarterback Kim Hammond tossed a 20-yard scoring pass to Ron Sellers soon after to swing the momentum. Hammond was 37-of-53 passing for 362 yards, with four interceptions, while Sellers had 14 receptions for 145 yards.

After the game, Paterno told the Philadelphia Inquirer, "I may be rationalizing, but in the long run that fourth-down call may be the best thing I ever did for Penn State football."

Florida State	0	0	14	3 — 17
Penn State	3	14	0	0 — 17

PS-Sherman, 27, field goal; PS-Curry, 9, pass from Sherman (Sherman kick); PS-Kwalick, 12, pass from Sherman (Sherman kick); FS-Sellers, 20, pass from Hammond (Guthrie kick); FS-Hammond, 1, run (Guthrie kick); FS-Guthrie, 26, field goal.

Team Statistics	PS	FS
First Downs	12	23
Total Net Yards	244	418
Net Yards Rushing	175	55
Net Yards Passing	69	363
Passes (Att-Comp-Int)	19-6-2	55-38-4
Punts-Average	7-39.9	4-29.8
Fumbles-Fumbles Lost	3-2	1-0
Penalties-Yards	1-5	4-40

# **Individual Statistics**

# Rushing

PENN STATE-Pittman 19 for 124; Sherman 6 for 24; Lucyk 7 for 12; Grimes 3 for 8; Kwalick 1 for 7.

FLORIDA STATE-Green 12 for 27; Moreman 3 for 22; Gunter 2 for 15; Hammond 9 for (-9), 1 TD.

# **Passing**

PENN STATE-Sherman 6 for 19, 69 yds., 2 TD, 2 Int. FLORIDA STATE-Hammond 37 for 53, 362 yds., 1 TD, 4 Int.; Cheshire 1 for 1, 1 yd.; Moreman 0 for 1.

#### Receiving

PENN STATE-Kwalick 2 for 25, 1 TD; Curry 2 for 22, 1 TD; Lucyk 2 for 22.

FLORIDA STATE-Sellers 14 for 145, 1TD; Moreman 12 for 106; Fenner 8 for 87; Green 2 for 3; Glass 1 for 11; Taylor 1 for 11.

Attendance: 68,019

# 1969 ORANGE: January 1, 1969

"There was no way Penn State could win...The last two minutes were pure unadulterated insanity." — Pittsburgh Press

The Nittany Lions posted perhaps the school's most dramatic victory with an unbelievable 15-14 win over sixth-ranked Kansas in the 1969 Orange Bowl. In the final 1:16 seconds of the game, Penn State turned what appeared to be a Jayhawk victory into an incredible cap to an 11-0 season and the No. 2 national ranking.

With Kansas leading, 14-7, with 10 minutes to play, Jayhawk coach Pepper Rodgers passed on a field goal from the Penn State five-yard line and running back John Riggins was stopped on fourth-and-one by Paul and Pete Johnson, keeping the Lions within a touchdown.

The game took on legendary status in the last two minutes after Penn State was forced to punt. The Lions had all three timeouts left and used them well. After tackle Mike Reid dropped quarterback Bobby Douglass for 13 yards in losses on consecutive plays of Kansas' final offensive series, Penn State helped its cause when Neal Smith partially blocked the punt, providing one last opportunity from the 50 yard-line with 1:16 left. Quarterback Chuck Burkhart connected with Bob Campbell on a 47-yard pass to the Kansas three, just as Kansas running back Donnie Shanklin was being announced as the game MVP. After fullback Tom Cherry tried the middle twice, Burkhart faked a handoff to Charlie Pittman and carried around the left end for the touchdown with just eight seconds remaining.

Never one fond of ties, Joe Paterno elected to go for the win, but Burkhart's two-point pass to Campbell was knocked away and the Kansas players began to celebrate with fans who were coming onto the field. But, a penalty had been called on the Jayhawks for 12 men on the field and, as game films would later reveal, Kansas had 12 men on the field for four plays, including Burkhart's touchdown. Presented with a second opportunity, this time from the one-and-a-half-yard line, Campbell swept around the left side and into the end zone for the scintillating 15-14 victory as Penn State became the first Eastern school to win the Orange Bowl since 1937.

Kansas	7	0	0	7 — 14
Penn State	0	7	0	8 — 15

K-Reeves, 2, run (Bell kick); PS-Pittman, 13, run (Garthwaite kick); K-Riggins, 1, run (Bell kick); PS-Burkhart, 3, run (Campbell run).

Team Statistics	PS	K
First Downs	17	16
Total Net Yards	361	241
Net Yards Rushing	207	76
Net Yards Passing	154	165
Passes (Att-Comp-Int)	23-12-2	18-9-1
Punts-Average	9-27.0	10-38.3
Fumbles-Fumbles Lost	2-2	2-0
Penalties-Yards	1-15	2-11

# **Individual Statistics**

#### Rushing

PENN STATE-Campbell 18 for 101, 1 TD; Pittman 14 for 58; Cherry 13 for 28; Abbey 4 for 15; Burkhart 5 for 5, 1 TD; Ramich 1 for 0. KANSAS-John Riggins 18 for 47, 1 TD; Shanklin 15 for 20; Reeves 3 for 7, 1 TD; Junior Riggins 2 for 5; Jackson 1 for 5; Douglass 20 for (-8).

# Passing

PENN STATE-Burkhart 12 for 23, 154 yds., 2 Int. KANSAS-Douglas 9 for 17, 165 yds., 1 Int.; Shanklin 0 for 1.

# Receiving

PENN STATE-Kwalick 6 for 74; Campbell 2 for 55; Pittman 2 for 12; Edmonds 1 for 12; Cherry 1 for 1.

KANSAS-Mosier 5 for 77; Shanklin 1 for 42; Jackson 1 for 19; McGowan 1 for 16; Junior Riggins 1 for 11.

Attendance: 77,719

# 1970 ORANGE: January 1, 1970

If ever a defense won a bowl game, it happened in the 1970 Orange Bowl as Penn State repeatedly slammed the door on Missouri's highly-touted offense for a 10-3 victory. It was a superlative performance by the Lion defenders as they led Penn State to its second straight Orange Bowl victory, its 22nd straight win and its 30th consecutive game without defeat.

But, a second straight 11-0 campaign again earned the Lions the No. 2 national ranking, not their first National Championship. Having already voted to play in the Orange Bowl, the fifth-ranked Lions saw No. 1 Ohio State lose to Michigan, leaving the winner between unbeatens Texas and Arkansas as the likely new No. 1. President Richard Nixon was in attendance in Austin and after the Longhorns' 15-14 win, declared Texas national champions, much to the chagrin and outrage of Joe Paterno, his squad and Nittany Lion fans.

With the controversy about Number One still being debated, the Nittany Lion defense was outstanding in stopping the Big Eight champions. Nineteen times the powerful Missouri offense got possession of the ball and nine times the Lion defenders forced a turnover, intercepting seven passes and recovering two fumbles. The seven interceptions remain an Orange Bowl record, bettering the six turned in by Georgia against TCU in the 1942 contest, as well as being tied for the second-highest ever for any bowl game.

All of Penn State's scoring came within a 21-second span late in the first quarter, with Mike Reitz kicking a 29-yard field goal with 3:44 remaining and Chuck Burkhart passing moments later to Lydell Mitchell for a 28-yard touchdown. The second score was set up after All-American Mike Reid jarred the ball loose from Missouri's Joe Moore on the kickoff and Mike Smith recovered the fumble. Burkhart completed 11 of 26 passes for 187 yards to earn Most Valuable Back honors, while Reid was chosen Most Valuable Lineman.

Missouri connected on a 33-yard field goal late in the first half and reached the Penn State 14-yard line with 1:42 to play. But, George Landis grabbed his second interception of the game at the two and the Lions remained unbeaten in their 30th straight game, tying the school mark set from 1920-22.

Missouri	0	3	0	0 —	- 3
Penn State	10	0	0	0 —	- 10

PS-Reitz, 29, field goal; PS-Mitchell, 28, pass from Burkhart (Reitz kick); M-H. Brown, 33, field goal.

Team Statistics	PS	M
First Downs	12	13
Total Net Yards	244	306
Net Yards Rushing	57	189
Net Yards Passing	187	117
Passes (Att-Comp-Int)	26-11-1	28-6-7
Punts-Average	12-42.6	6-44.7
Fumbles-Fumbles Lost	0-0	4-2
Penalties-Yards	5-40	3-25
Individual Statistics		

#### Rushina

PENN STATE-Pittman 21 for 83; Harris 17 for 46; Abbey 1 for 3; Mitchell 5 for 1; Burkhart 10 for (-76).

MISSOURI-Staggers 9 for 69; Moore 19 for 62; McMillian 5 for 33; McBride 7 for 24; Harrison 2 for 16; Gray 1 for (-15).

# **Passing**

PENN STATE-Burkhart 11 for 26, 187 yds., 1 TD, 1 Int. MISSOURI-McMillian 4 for 17, 73 yds., 5 Int.; Roper 2 for 9, 44 yds., 2 Int.; Staggers 0 for 2.

#### Receiving

PENN STATE-Mitchell 5 for 81, 1 TD; Edmonds 2 for 34; Pittman 2 for 10; Paul Johnson 1 for 56; Harris 1 for 6.

MISSOURI-Shryock 3 for 33; Henley 2 for 44; Moore 1 for 40.

Attendance: 78,282



# 1972 COTTON: January 1, 1972

Stung by a season-ending loss at Tennessee, Penn State looked at the 1972 Cotton Bowl as an opportunity to redeem itself and make a statement to the college football nation. With the No. 1 snub of 1969 not far removed, the game with Texas would provide a great opportunity for the Nittany Lions to earn some national respect. In what some considered a "must" win for the rising national powerhouse, Penn State blitzed highly-touted Texas, 30-6, for its third straight major bowl victory.

Neither team was able to do much in a sluggish first half that wound up with Texas holding a 6-3 edge. The Longhorns had moved the ball from their famed Wishbone offense early in the contest, but the Penn State defense began to take control as the game wore on. The second half was all Penn State. The Lions took the lead for the first time early in the third quarter after Charlie Zapiec recovered a fumble at the Texas 41-yard line. A 19-yard run by Lydell Mitchell and a 19-yard pass from John Hufnagel to tight end Bob Parsons helped the Lions reach the Texas one. Mitchell followed a block by All-American Dave Joyner for the game's first touchdown.

The game-breaker came the next time the Lions got the ball. On second down from their 35-yard line, Hufnagel faked to Mitchell and lofted a pass to split end Scott Skarzynski dashing alone down the right sideline for a 17-6 lead. Alberto Vitiello added two more field goals and Hufnagel scored on a four-yard run, as the Lions controlled the ball for 13 minutes in the fourth quarter.

Defensive end Bruce Bannon was voted the Outstanding Defensive Player-of-the-Game, although it was a team effort that held the Longhorns to 242 yards and without a touchdown for the first time in 80 games. Mitchell was an overwhelming choice as the game's Outstanding Offensive Player, as the All-American capped his brilliant career with 146 yards in 27 carries and one score.

"It is one of the greatest victories in Penn State history," stated a joyous Joe Paterno. "I don't think we've ever had a game that we had to win more than this one."

Texas	3	3	0	0	_	6	-
Penn State	0	3	17	10	_	30	_

T-Valek, 29, field goal; PS-Vitiello, 21, field goal; T-Valek, 40, field goal; PS-Mitchell, 1, run (Vitiello kick); PS-Skarzynski, 65, pass from Hufnagel (Vitiello kick); PS-Vitiello, 37, field goal; PS-Vitiello, 22, field goal; PS- Hufnagel, 4, run (Vitiello kick).

Team Statistics	PS	T
First Downs	18	15
Total Net Yards	376	242
Net Yards Rushing	239	159
Net Yards Passing	137	83
Passes (Att-Comp-Int)	13-7-1	14-5-0
Punts-Average	5-36	5-33
Fumbles-Fumbles Lost	1-0	5-3
Penalties-Yards	2-30	1-5

# **Individual Statistics**

# Rushing

PENN STATE-Mitchell 27 for 146, 1TD; Harris 11 for 47; Donchez 8 for 29; Hufnagel 8 for 14, 1TD; Herd 1 for 2; Stilley 1 for 1. TEXAS-Bertelsen 14 for 58; Ladd 8 for 45; Burrisk 7 for 43; Fleming 6 for 11; Steakley 2 for 9; Lowry 1 for 4; Wigginton 2 for (-1); Phillips 12 for (-10).

#### **Passing**

PENN STATE-Hufnagel 7 for 12, 137 yds., 1TD, 1 Int.; Joachim 0 for 1. TEXAS-Phillips 3 for 8, 59 yds.; Wigginton 2 for 6, 24 yds.

#### Receiving

PENN STATE-Parsons 3 for 48; Skarzynski 2 for 81, 1TD; Debes 1 for 7: Donchez 1 for 1.

TEXAS-Burrisk 3 for 45; Kelly 2 for 38.

Attendance: 72,000

# 1972 SUGAR: December 31, 1972

Penn State was matched against one of the nation's top teams in the 1972 Sugar Bowl on New Year's Eve, and while battling No. 2 Oklahoma throughout the game, fell 14-0, snapping a three-game howl win streak

The game did not get off to a good start when the Lions learned just hours before kickoff that leading rusher John Cappelletti had a virus and a 102-degree temperature and would be unable to play. Without Cappelletti's ball-control running, the defense spent a great deal of time on the field. As it turned out, the Lion defenders did a spectacular job against one of the nation's most explosive offenses, holding the Sooners' Wishbone attack to just 14 points. Oklahoma out-gained Penn State 453 to 196, including 278 to 49 on the ground, but the stingy Lion defense forced eight Sooner fumbles, five of which Penn State recovered.

Several weeks after the game, Oklahoma was discovered to have used two ineligible freshmen players and the NCAA forced the Sooners to forfeit the games the players had participated in. Joe Paterno and school athletic officials refused to accept the win.

Prior to that revelation, Paterno accepted an offer to become the Boston Patriots' head coach and general manager four days after the Sugar Bowl, but changed his mind the following night.

Oklahoma	0	7	0	7	_	14
Penn State	0	0	0	0	_	0

0-Owens, 27, pass from Robertson (Fulcher kick); 0-Crosswhite, 1, run (Fulcher kick).

Team Statistics	PS	0
First Downs	11	20
Total Net Yards	196	453
Net Yards Rushing	49	278
Net Yards Passing	147	175
Passes (Att-Comp-Int)	31-12-1	12-7-0
Punts-Average	10-42.9	8-32.8
Fumbles-Fumbles Lost	6-4	8-5
Penalties-Yards	3-15	3-55

# **Individual Statistics**

# Rushing

PENN STATE-Nagle 10 for 22; Addie 7 for 18; Hayman 4 for 11; Andrews 1 for 9; Hufnagel 6 for (-11).

OKLAHOMA-Pruitt 21 for 86; Crosswhite 22 for 82, 1 TD; Wylie 10 for 58; Robertson 14 for 32; Welsh 3 for 8; Jackson 3 for 6; Washington 2 for 3; Burget 1 for 3.

## **Passing**

PENN STATE-Hufnagel 12 for 31, 147 yds., 1 Int.

OKLAHOMA-Robertson 3 for 6, 88 yds., 1 TD; Wylie 3 for 3, 67 yds.; Jackson 1 for 1, 20 yds.; Owens 0 for 1; Pruitt 0 for 1.

# Receiving

PENN STATE-Scott 3 for 59; Bland 3 for 39; Andrews 2 for 25; Addie 2 for 3; Herd 1 for 11; Hayman 1 for 5.

OKLAHOMA-Owens 5 for 132, 1 TD; Pruitt 2 for 43.

Attendance: 80,123

# 1974 ORANGE: January 1, 1974

For the third time in six seasons, Penn State found itself in the Orange Bowl attempting to complete a perfect season. And, as they did in the 1969 and 1970 Orange Bowls, the Nittany Lions rose to the occasion. LSU provided stiff competition, but a hard-fought 16-9 win over the Tigers put the finishing touches on Penn State's first 12-0 campaign.

The Tigers took the opening kickoff and quickly scored on a three-yard run by Steve Rogers. The Lion defense made a few adjustments and LSU's only other points came on a safety when Penn State punter Brian Masella downed a bad snap in his own end zone in the third quarter.

Chris Bahr got Penn State on the scoreboard with a 44-yard field goal in the first quarter. The Nittany Lions grabbed control in the second period, sparked by Chuck Herd, who made a brilliant one-hand catch of a Tom Shuman pass on the LSU 20-yard line and ran it in to complete a memorable 72-yard score. The Lions continued their surge moments later when Gary Hayman, the nation's leading punt returner in 1973, returned a punt 36 yards to the LSU 25-yard line. Heisman Trophy winner John Cappelletti vaulted over from one yard out for a 16-7 halftime edge.

Despite being one of only three unbeaten, untied teams entering the bowls, Penn State was ranked No. 5 in the Associated Press poll and the Sugar Bowl match-up between unbeatens Alabama and Notre Dame was being touted as the game for the national title

LSU	7	0	2	0 —	9
Penn State	3	13	0	0 —	16

LSU-Rogers, 3, run (Jackson kick); PS-Bahr, 44, field goal; PS-Herd, 72, pass from Shuman (Bahr kick); PS-Cappelletti, 1, run (Kick failed); LSU-Safety, Penn State punter Brian Masella falls on bad snap in end zone.

Team Statistics	PS	LSU
First Downs	9	18
Total Net Yards	185	274
Net Yards Rushing	28	205
Net Yards Passing	157	69
Passes (Att-Comp-Int)	17-6-1	20-9-1
Punts-Average	7-34.7	8-46.9
Fumbles-Fumbles Lost	1-0	3-1
Penalties-Yards	3-37	3-30

# **Individual Statistics**

# Rushing

PENN STATE-Cappelletti 26 for 50, 1TD; Nagle 7 for 29; Donchez 4 for 7; Shuman 5 for (-32).

LSU-Davis 19 for 70; Robiskie 10 for 58; Miley 13 for 41; Broussard 4 for 16; Zeringue 4 for 11; Roger 5 for 10, 1 TD; Addy 1 for 1; Fakier 1 for (-2).

#### Passing

PENN STATE-Shuman 6 for 17, 157 yds., 1 TD, 1 Int.

LSU-Miley 8 for 18, 73 yds., 1 Int.; Broussard 1 for 2, (-4) yds.

#### Receiving

PENN STATE-Hayman 3 for 35; Herd 1 for 72, 1 TD; Cappelletti 1 for 40: Scott 1 for 10.

LSU-Davis 6 for 20; Boyd 1 for 21; Romain 1 for 15; Jones 1 for 13.

Attendance: 60,477 (74,154 sold)

# 1975 COTTON: January 1, 1975

Penn State completed a 10-2 season with a record-setting 41-20 victory over Southwest Conference champion Baylor in the Cotton Bowl. Joe Paterno's Nittany Lions came from behind for the fifth time in its 10 wins, erasing a 7-3 halftime deficit with a 38-point second-half explosion for a Cotton Bowl record 41 points.

Quarterback Tom Shuman and fullback Tom Donchez, the mainstays of the offense all season, led the record-breaking efforts. Shuman completed 10 of 20 passes for 226 yards and a touchdown and added 14 yards and another score on the ground. Donchez carried 25 times for 116 yards and a touchdown and caught four passes for 50 yards. Freshman Jimmy Cefalo also contributed greatly to the victory, rushing for 55 yards, catching three passes for 102 yards and scoring two touchdowns.

It was a close game as the third quarter ended, with Penn State holding a 17-14 edge. Three straight scores — a three-yard run by Cefalo, a 33-yard field goal by Chris Bahr and a two-yard run by Shuman — gave the Lions an insurmountable 34-14 lead. Shuman earned his second-straight post-season award, grabbing the Outstanding Offensive Player award as he led Penn State to what still is a school bowl record 491 yards of total offense.

Baylor	7	0	7	6	_	20
Penn State	0	3	14	24	_	41

B-Beaird, 4, run (Hicks kick); PS-Bahr, 25, field goal; PS-Donchez, 1, run (Reihner kick); B-Thompson, 35, pass from Jeffrey (Hicks kick); PS-Cefalo, 49, pass from Shuman (Reihner kick); PS-Cefalo, 3, run (Reihner kick); PS-Bahr, 33, field goal; PS-Shuman, 2, run (Reihner kick); B-Thompson, 11, pass from M. Jackson (Pass failed); PS-Jackson, 50, kickoff return (Reihner kick).

Team Statistics	PS	В
First Downs	21	16
Total Net Yards	491	313
Net Yards Rushing	265	138
Net Yards Passing	226	175
Passes (Att-Comp-Int)	20-10-0	23-10-2
Punts-Average	2-36.5	7-29.1
Fumbles-Fumbles Lost	3-2	4-0
Penalties-Yards	8-70	7-45

### **Individual Statistics**

#### Rushing

PENN STATE-Donchez 25 for 116, 1TD; Hutton 12 for 79; Cefalo 11 for 55, 1TD; Shuman 5 for 14, 1TD; Taylor 1 for 3; Petchel 2 for (-2). BAYLOR-Beaird 21 for 84, 1TD; McNeil 8 for 36; M. Jackson 3 for 18; Kent 3 for 8; Kilgore 1 for 6; Ebow 1 for 4; Franklin 1 for 2; Jeffrey 4 for (-20).

# Passing

PENN STATE-Shuman 10 for 20, 226 yds., 1TD. BAYLOR-Jeffrey 7 for 19, 135 yds., 1TD, 2 Int.; M. Jackson 3 for 4, 40 yds., 1TD.

# Receiving

PENN STATE-Donchez 4 for 50; Cefalo 3 for 102, 1TD; Natale 3 for 74. BAYLOR-Thompson 3 for 62, 2TD; Harper 3 for 45; A. Jackson 2 for 38; Kent 1 for 23; Beaird 1 for 7.

Attendance: 67,500

# 1975 SUGAR: December 31, 1975

Penn State and Alabama made history in the first Sugar Bowl played in the newly-constructed Louisiana Superdome, with a capacity crowd of 75,212 on hand. The contest also was the first of four meetings between Joe Paterno and Paul "Bear" Bryant, two of only five Division I-A coaches with at least 300 career wins.

The game was typical of the Nittany Lions' 9-3 season, featuring outstanding defense and kicking. Alabama managed the only touchdown of the game, a 14-yard run by Mike Stock in the third quarter, which was enough to allow the Tide to pull out a 13-6 victory.

Chris Bahr, the Lions' record-setting placekicker, accounted for all of Penn State's scoring with a 42-yard field goal in the third period and a 37-yarder early in the final quarter. Alabama specialist Danny Ridgeway countered Bahr's boots with field goals of 25 and 28 yards.

Bahr's first field goal with 4:33 left in the third quarter tied the game at 3-3, but Alabama came right back with an 80-yard drive for what proved to be the winning touchdown. The game wasn't decided until Alabama stopped the Lions on a fourth-and-one try from the Penn State 39-yard line with 1:19 to play.

Alabama	3	0	7	3	_	13
Penn State	0	0	3	3	_	6

A-Ridgeway, 25, field goal; PS-Bahr, 42, field goal; A-Stock, 14, run (Ridgeway kick); PS-Bahr, 37, field goal; A-Ridgeway, 28, field goal.

Team Statistics	PS	Α
First Downs	12	14
Total Net Yards	214	316
Net Yards Rushing	157	106
Net Yards Passing	57	210
Passes (Att-Comp-Int)	8-14-1	10-12-0
Punts-Average	4-48.5	5-40.8
Fumbles-Fumbles Lost	1-0	1-0
Penalties-Yards	0-0	3-22

# **Individual Statistics**

# Rushing

PENN STATE-Geise 8 for 46; Taylor 12 for 36; Andress 5 for 22; Fitzkee 1 for 18; Petchel 5 for 13; Barvinchak 1 for 10; Cefalo 6 for 5; Suhey 1 for 4; Mauti 2 for 3.

ALABAMA-Shelby 8 for 45; Davis 12 for 32; Stock 9 for 21, 1TD; Culliver 3 for 14; Taylor 1 for 2; Todd 16 for (-8).

#### Passing

PENN STATE-Andress 8 for 14, 57 yds., 1 Int. ALABAMA-Todd 10 for 12, 210 yds.

# Receiving

PENN STATE-Cefalo 2 for 18; Petchel 2 for 13; Shuler 2 for 11; Barvinchak 1 for 10; Suhey 1 for 5.

ALABAMA-Newsome 4 for 97; Harris 2 for 69; Stock 2 for 24; Brown 1 for 15; Davis 1 for 5.

Attendance: 75,212

# 1976 GATOR: December 27, 1976

Meeting Notre Dame for the first time since 1928, a 3-0 turnover deficit proved to be Penn State's undoing as the Irish posted a 20-9 victory.

It was apparent in the early going that the teams were evenly matched and breaks would be the determining factor. After Penn State took an early 3-0 lead that Notre Dame erased with a first-quarter touchdown, the Irish used a turnover and solid offense to outscore the Lions, 13-0, in the second period, cruise to a 20-3 halftime lead and never relinquish their hold.

Penn State out-gained the Irish, 274-273, led by the rushing tandem of Bob Torrey and Matt Suhey. Quarterback Chuck Fusina hit 14 of 33 passes for 118 yards, including Penn State's only touchdown, an eight-yard strike to Suhey in the fourth quarter. Jimmy Cefalo made five catches for 60 yards and had three carries for 18 yards to earn Penn State Outstanding Player-of-the-Game honors. All-America linebacker Kurt Allerman made a game-high 16 tackles.

Notre Dame	7	13	0	0	_	20
Penn State	3	0	0	6	_	9

PS-Capozzolli, 26, field goal; ND-Hunter, 1, run (Reeve kick); ND-Reeve, 23, field goal; ND-Hunter, 1, run (Reeve kick); ND-Reeve, 23, field goal; PS-Matt Suhey, 8, pass from Fusina (Run failed).

Team Statistics	PS	ND
First Downs	16	17
Total Net Yards	274	273
Net Yards Rushing	156	132
Net Yards Passing	118	141
Passes (Att-Comp-Int)	33-14-2	20-10-0
Punts-Average	5-29.2	5-33.2
Fumbles-Fumbles Lost	4-1	2-0
Penalties-Yards	6-55	5-62

# **Individual Statistics**

#### Rushing

PENN STATE-Torrey 12 for 63; Matt Suhey 9 for 40; Geise 12 for 36; Cefalo 3 for 18; Fusina 2 for 1; Guman 2 for (-2).

NOTRE DAME-Hunter 26 for 102, 2 TD; Ferguson 10 for 22; Browner 3 for 10; Orsini 3 for 7; Slager 6 for (-9).

#### Passino

PENN STATE-Fusina 14 for 33, 118 yds., 1TD, 2 lnt. NOTRE DAME-Slager 10 for 19, 141 yds.; Browner 0 for 1.

# Receiving

PENN STATE-Cefalo 5 for 60; Torrey 3 for (-3); Matt Suhey 2 for 17, 1 TD; Mauti 1 for 21; Donovan 1 for 11; Shuler 1 for 10; Guman 1 for 2. NOTRE DAME-MacAfee 5 for 78; Kelleher 3 for 46; Hunter 1 for 13; Orsini 1 for 4

Attendance: 67,827

# 1977 FIESTA: December 25, 1977

A then-record Fiesta Bowl crowd was treated to an exciting shootout between two of the nation's finest teams, with Penn State winning the showdown against hometown Arizona State, 42-30, to cap an 11-1 season.

The Lions won their first of six Fiesta Bowls (without a loss), with an opportunistic kicking game, a grinding second-half running game, an alert defense and some big plays by Jimmy Cefalo.

Penn State led, 17-14, at halftime despite being held to 45 yards rushing. Joe Lally returned a blocked punt 21 yards for the first Lion touchdown, the fifth score by the punt return team in 1977. A 67-yard punt return by Cefalo then set up a 23-yard field goal by Matt Bahr. Penn State scored the third quarter's only touchdown and out-slugged the Devils, 18-16, in a furious fourth quarter, with Matt Suhey's two-yard TD run with three minutes left providing some breathing room.

Steve Geise led all rushers with 111 yards, while Bob Torrey added 107 on only nine carries, marking the only time Penn State has had two runners crack the century mark in a bowl. Suhey added 76 yards, helping the Lions to a 268-90 edge on the ground. Matt Millen made 18 tackles to capture Outstanding Defensive Player honors.

Arizona State	0	14	0	16	_	30
Penn State	14	3	7	18	_	42

PS-Lally, 21, blocked punt return (Bahr kick); PS-Torrey, 3, pass from Fusina (Bahr kick); ASU-Lane, 11, pass from Sproul (Hicks kick); PS-Bahr, 23, field goal; ASU-Washington, 13, pass from Sproul (Hicks kick); PS-Geise, 18, run (Bahr kick); PS-Suhey, 3, run (Bahr kick); ASU-Washington, 30, pass from Sproul (Hicks kick); PS-Bahr, 32, field goal; ASU-Perry, 1, run (Hicks kick); PS-Suhey, 2, run (Geise run); ASU-Safety, Penn State punter Scott Fitzkee tackled in end zone.

Team Statistics	PS	AS
First Downs	18	29
Total Net Yards	351	426
Net Yards Rushing	268	90
Net Yards Passing	83	336
Passes (Att-Comp-Int)	23-9-0	47-23-2
Punts-Average	7-40	6-29
Fumbles-Fumbles Lost	1-0	1-1
Penalties-Yards	12-126	5-33

# **Individual Statistics**

# Rushing

PENN STATE-Geise 26 for 111, 1 TD; Torrey 9 for 107; Suhey 13 for 76, 2 TD; Fusina 2 for (-26).

ARIZONA STATE-Harris 20 for 56; Sproul 15 for 16; Lane 4 for 9; N. Williams 3 for 6; Perry 3 for 3, 1 TD.

# Passing

PENN STATE-Fusina 9 for 23, 83 yds., 1 TD.
ARIZONA STATE-Sproul 23 for 47, 336 yds., 3 TD, 2 Int.

# Receiving

PENN STATE-Cefalo 3 for 39; Geise 2 for 10; Fitzkee 1 for 24; Shuler 1 for 7; Torrey 1 for 3, 1 TD; Moore 1 for 0.

ARIZONA STATE-DeFrance 7 for 123; Jefferson 5 for 56; Washington 4 for 76, 2 TD; Edwards 4 for 60; Lane 2 for 17, 1 TD; Williams 1 for 4.

Attendance: 57,727

# 1979 SUGAR: January 1, 1979

A goal-line stand by Alabama in the fourth quarter was the key in depriving Penn State of its first national championship. The Lions, 11-0 during the regular-season and ranked first in the polls entering the Sugar Bowl in the Louisiana Superdome, twice came up short from inside the one-yard line as No. 2 Alabama hung on for a 14-7 win and the national title.

In one of the greatest defensive games ever played for the national title, the hitting was ferocious on both sides. Alabama posted the first half's only score with eight seconds left, on a 30-yard pass from Jeff Rutledge to Bruce Bolton, who made what appeared to be a diving, spectacular catch in the end zone for a 7-0 halftime lead. Photographs and video would later reveal the ball had bounced on the turf before Bolton caught it.

The Lions capitalized midway through the third quarter. Pete Harris intercepted a Rutledge pass on the Alabama 48-yard line and Chuck Fusina passed 17 yards to Scott Fitzkee to tie the score. But, 'Bama's Lou Inker returned a punt 62 yards to the Penn State 11 and Major Ogilvie's eight-yard TD run gave the Tide a 14-7 lead later in the stanza.

With about seven minutes to play, Matt Millen forced a fumble which Joe Lally recovered at the Alabama 19. On second-and-goal at the six, Fusina hit Fitzkee near the flag, but as he turned to cross the goal line, Don McNeal knocked him out two feet from the stripe. Matt Suhey's dive on third down was six inches short and on fourth down, Mike Guman was stopped short by Barry Krauss and the Tide defense in one of the memorable defensive stands in college football history. On Penn State's final possession, the Nittany Lions drove to the Alabama 41-yard line, but the Tide defense held again to seal the win.

Alabama	0	7	7	0 — 14
Penn State	0	0	7	0 — 7

A-Bolton, 30, pass from Rutledge (McElroy kick); PS-Fitzkee, 17, pass from Fusina (Bahr kick); A-Ogilvie, 8, run (McElroy kick).

Team Statistics	PS	Α
First Downs	12	12
Total Net Yards	182	299
Net Yards Rushing	19	208
Net Yards Passing	163	91
Passes (Att-Comp-Int)	30-15-4	15-8-2
Punts-Average	10-38.7	10-38.8
Fumbles-Fumbles Lost	2-0	2-1
Penalties-Yards	8-51	11-75

# **Individual Statistics**

#### Rushing

PENN STATE-Suhey 10 for 48; Guman 9 for 22; Torrey 2 for 7; Moore 9 for 6; Donovan 1 for 0; Fusina 7 for (-64).

ALABAMA-Nathan 21 for 127; Whitman 11 for 51; Ogilvie 14 for 40, 1 TD; Ikner 1 for 9; Jackson 4 for 4; Shealy 1 for (-6); Rutledge 8 for (-17).

#### Passino

PENN STATE-Fusina 15 for 30, 163 yds., 1 TD, 4 Int. ALABAMA-Rutledge 8 for 15, 91 yds., 1 TD, 2 Int.

#### Receiving

PENN STATE-Guman 5 for 59; Fitzkee 3 for 38, 1 TD; Bassett 2 for 28; Scovill 2 for 21; Torrey 1 for 10; Pankey 1 for 5; Suhey 1 for 2. ALABAMA-Bolton 2 for 46, 1 TD; Whitman 2 for 27; Ikner 2 for 5; Neal 1 for 8; Nathan 1 for 5.

Attendance: 76,824

# 1979 LIBERTY: December 22, 1979

Herb Menhardt's 20-yard field goal with 18 seconds remaining lifted Penn State to a 9-6 win over Tulane in the 21st Annual Liberty Bowl in Memphis. The win was the first in a string of five consecutive bowl victories for the Nittany Lions.

After a scoreless first quarter, the Penn State offense got untracked early in the second period. Quarterback Frank Rocco directed the Lions on a 13-play, 68-yard drive that culminated with a 33-yard Menhardt field goal for a 3-0 lead. Rocco was starting for the first time in 1979, replacing 11-game starter Dayle Tate, who suffered a shoulder injury in the Pittsburgh game earlier in the month. A 63-yard drive culminated in a 27-yard Menhardt trey later in the period for a 6-0 halftime lead.

Tulane tied the game with a pair of fourth-quarter field goals, the latter coming with less than three minutes to play. With just under 50 seconds left and the Lions at the 50, assistant coach Bob Phillips suggested a halfback option, which worked to near perfection. Rocco pitched out to Joel Coles, who pulled up on a sweep around the left side and threw a 39-yard pass to a wide open Tom Donovan, to set up Menhardt's game-winner.

Penn State out-gained Tulane 337 to 202 and limited the Green Wave to minus-eight yards rushing. Matt Suhey posted a 19-carry, 112-yard day for the Lions.

Tulane	0	0	0	6 —	6
Penn State	0	6	0	3 —	9

PS-Menhardt, 33, field goal; PS-Menhardt, 27, field goal; T-Murray, 26, field goal; T-Murray, 26, field goal; PS-Menhardt, 20, field goal.

Team Statistics	PS	T
First Downs	17	10
Total Net Yards	337	202
Net Yards Rushing	242	(-8)
Net Yards Passing	95	210
Passes (Att-Comp-Int)	11-6-2	39-21-0
Punts-Average	4-45.0	10-36.6
Fumbles-Fumbles Lost	2-2	1-0
Penalties-Yards	1-5	5-40

# **Individual Statistics**

#### Rushing

PENN STATE-Suhey 19 for 112; Warner 14 for 57; Moore 13 for 49; Rocco 8 for 11; Guman 3 for 11; Coles 1 for 2.

TULANE-Christian 6 for 12; Reginelli 4 for 6; Harris 1 for 4; Jones 1 for 1; Hontas 8 for (-31).

# Passing

PENN STATE-Rocco 5 for 10, 56 yds., 2 Int.; Coles 1 for 1, 39 yds. TULANE-Hontas 21 for 39, 210 yds.

#### Receiving

PENN STATE- Scovill 3 for 34; Donovan 2 for 53; Guman 1 for 8. TULANE-Alexis 7 for 77; Holman 4 for 47; Griffin 3 for 50; Anderson 2 for 29; Jones 2 for 9; Christian 2 for (-7); Reginelli 1 for 5.

Attendance: 41,036 (50,021 sold)

# 1980 FIESTA: December 26, 1980

Buoyed by a field goal in the final 10 seconds of the first half, Penn State played a superb second half in a satisfying 31-19 victory over Ohio State in Fiesta Bowl X in front of a record crowd of 66,738. The contest remains the Lions' only bowl game against a Big Ten opponent.

After Curt Warner's 64-yard touchdown run on the first play of the game, Ohio State used Art Schlichter's super passing to grab a 19-7 lead before Herb Menhardt's 38-yard field goal with eight seconds left in the half made it 19-10. Schlichter was 15-of-22 for 244 yards and three touchdowns in the first half.

Like many Joe Paterno teams in bowl games, the Lions made adjustments at the break and dominated the second half. On their first possession of the third quarter, Todd Blackledge directed a 75-yard drive, scoring from three yards to cut the lead to 19-17. After holding the Buckeyes to zero yards in the third stanza, Jon Williams scored on a four-yard run early in the final quarter and Booker Moore's 37-yard run climaxed an 85-yard drive and sealed the 10-2 campaign. Schlichter was 5-of-13 for 58 yards in the second half as the Lions frustrated Earl Bruce's squad.

Penn State outgained the Buckeyes 468 to 412, including a school bowl record 351 yards rushing. Warner had 18 carries for 155 yards, to establish a Nittany Lion bowl record, and one touchdown to earn the Outstanding Offensive Player Award and Frank Case earned both the Outstanding Defensive Player and Sportsmanship awards.

Ohio State	6	13	0	0	_	19
Penn State	7	3	7	14	_	31

PS-Warner, 64, run (Menhardt kick); OS-Donley, 23, pass from Schlichter (Kick failed); OS-Williams, 33, pass from Schlichter (Run failed); OS-Donley, 19, pass from Schlichter (Atha kick); PS-Menhardt, 38, field goal; PS-Blackledge, 3, run (Menhardt kick); PS-Williams, 4, run (Menhardt kick); PS-Moore, 37, run (Menhardt kick).

Team Statistics	PS	OS
First Downs	22	23
Total Net Yards	468	412
Net Yards Rushing	351	110
Net Yards Passing	117	302
Passes (Att-Comp-Int)	22-8-0	35-20-1
Punts-Average	5-40.8	7-38.7
Fumbles-Fumbles Lost	1-1	1-0
Penalties-Yards	2-10	2-30

# **Individual Statistics**

# Rushing

PENN STATE-Warner 18 for 155, 1TD; Moore 10 for 76, 1TD; Coles 6 for 57; Meade 7 for 30; Blackledge 10 for 12, 1TD; Hostetler 1 for 12; Williams 4 for 9, 1TD.

OHIO STATE-Murray 10 for 75; Gayle 11 for 39; Spencer 4 for 29; Langley 1 for (-9); Schlichter 13 for (-24).

#### **Passing**

PENN STATE-Blackledge 8 for 22, 117 yds. OHIO STATE-Schlichter 20 for 35, 302 yds., 3 TD, 1 Int.

#### Receiving

PENN STATE-Baugh 3 for 53; Scovill 3 for 42; McCloskey 1 for 22; Warner 1 for 0.

OHIO STATE-Williams 7 for 112, 1 TD; Donley 5 for 122, 2 TD; Gayle 4 for 29; Langley 2 for 32; Murray 2 for 7.

Attendance: 66,738

# 1982 FIESTA: January 1, 1982

Penn State rode its rugged defense to a dominating 26-10 victory over USC in the first Fiesta Bowl game played on New Year's Day. Making its second consecutive appearance in Tempe, Penn State held the Trojans to 60 yards rushing and only three offensive points in the win.

Curt Warner stole the spotlight from USC's Heisman Trophywinning running back Marcus Allen, gaining 145 yards with two touchdowns to Allen's 85 yards on 30 carries and no touchdowns, his lowest output of the season. For the second straight year in Tempe, Warner scored the first time he touched the ball, reaching paydirt from 17 yards out for a 7-0 lead as he became the only player to be selected the Fiesta's Offensive Player of the Game two straight years.

A 52-yard scoring strike from Todd Blackledge to Gregg Garrity gave the Lions the lead for good in the second quarter and Warner added a 21-yard scoring burst in the third.

The Lions outgained the Trojans 393 to 262, recording 11 tackles for loss, including six sacks.

Penn State concluded a 10-2 season and earned the No. 3 national ranking, playing opponents with a cumulative record of 82-37-2 (68.6), including six teams ranked among the nation's top 20.

USC	7	0	3	0	_	10
Penn State	7	10	9	0	_	26

PS-Warner, 17, run (Franco kick); USC-Banks, 20, interception return (Jordan kick); PS-Garrity, 52, pass from Blackledge (Franco kick); PS-Franco, 21, field goal; PS-Warner, 21, run (Franco kick); USC-Jordan, 37, field goal; PS-Safety, Paffenroth blocked punt out of end zone.

Team Statistics	PS	SC
First Downs	20	19
Total Net Yards	393	262
Net Yards Rushing	218	60
Net Yards Passing	175	202
Passes (Att-Comp-Int)	24-11-2	32-16-3
Punts-Average	4-50.8	5-40.2
Fumbles-Fumbles Lost	3-2	3-2
Penalties-Yards	7-70	7-49

# **Individual Statistics**

# Rushing

PENN STATE-Warner 26 for 145, 2TD; Meade 9 for 60; Williams 10 for 24; Barr 2 for 7; Jackson 2 for (-6); Blackledge 2 for (-12). USC-Allen 30 for 85; Spencer 3 for 16; MacKenzie 1 for 3; Mazur 4 for (-19); Salisbury 3 for (-25).

# Passing

PENN STATE-Blackledge 11 for 24, 175 yds., 1 TD, 2 Int. USC-Mazur 11 for 23, 123 yds., 2 Int.; Salisbury 5 for 8, 79 yds., 1 Int.; Allen 0 for 1.

# Receiving

PENN STATE-Jackson 3 for 55; Warner 3 for 10; Kab 2 for 43; Garrity 1 for 52, 1 TD; Williams 1 for 8; McCloskey 1 for 7.

USC-Allen 5 for 39; Ware 4 for 75; Simmons 3 for 51; Spencer 3 for 30; Cornwell 1 for 7.

Attendance: 71,053

# 1983 SUGAR: January 1, 1983

A mid-year loss to Alabama could have proven devastating, but instead, Penn State rallied to win its last six games, rising to No. 2 in the polls, and garnering a national title match-up with unbeaten and No. 1 Georgia in the 1983 Sugar Bowl. The Sugar Bowl had not been kind to Penn State with the Lions going 0-3 in New Orleans, but on this day those prior games were forgotten, as Penn State defeated the Bulldogs, 27-23, to post an 11-1 record and earn its first National Championship after several near-misses under Joe Paterno.

Penn State jumped to a 7-0 lead, scoring in the first three minutes of the game. On consecutive plays, Todd Blackledge drilled a 33-yard pass to Mike McCloskey and found Gregg Garrity for 27 yards to the Georgia nine-yard line. Curt Warner's two-yard run around left end gave the Lions a lead they would not relinquish. Following a Georgia field goal, treys of 38 and 45 yards by Nick Gancitano sandwiched a nine-yard Warner TD run for a 20-3 lead with less than a minute left in the half.

The Bulldogs responded with just five seconds remaining in the half on a 10-yard TD pass to Herman Archie. Georgia then took the second-half kickoff and drove 69 yards to score on Herschel Walker's one-yard run, to cut the margin to 20-17.

With Warner bothered by leg cramps, the offense struggled in the third period, but early in the fourth quarter Blackledge faked to Warner and threw a perfect 47-yard strike to Garrity, who made a sensational diving catch in the end zone. A fumbled punt set up a Georgia touchdown with 4:54 to play, but the Lion defense stuffed Walker on the two-point try to make the score 27-23. With two minutes left, Blackledge found Garrity for a first down on third down and the Lions ran out the clock, hoisting Paterno on their shoulders with his right index finger raised.

"Penn State No. 1!" shouted long-time Nittany Lion radio announcer Fran Fisher to his audience, trying to be heard above the din of the delirious blue and white clad fans who were finally able to celebrate a National Championship.

Warner gained 117 rushing yards on 18 attempts and two scores, gaining 63 gutsy yards in the second half despite the leg cramps, while Blackledge was 13-of-23 for 228 yards to earn MVP honors.

Georgia	3	7	7	6	_	23
Penn State	7	13	0	7	_	27

PS-Warner, 2, run (Gancitano kick); G-Butler, 27, field goal; PS-Gancitano, 38, field goal; PS-Warner, 9, run (Gancitano kick); PS-Gancitano, 45, field goal; G-Archie, 10, pass from Lastinger (Butler kick); G-Walker, 1, run (Butler kick); PS-Garrity, 47, pass from Blackledge (Gancitano kick); G-Kay, 9, pass from Lastinger (Run failed).

Team Statistics	PS	G
First Downs	19	19
Total Net Yards	367	326
Net Yards Rushing	139	160
Net Yards Passing	228	166
Passes (Att-Comp-Int)	23-13-0	28-12-2
Punts-Average	7-42.6	8-41.8
Fumbles-Fumbles Lost	2-1	3-0
Penalties-Yards	7-42	7-39

# **Individual Statistics**

#### Rushin

PENN STATE-Warner 18 for 117, 2 TD; Williams 13 for 55; Nichols 5 for 12; Coles 2 for 0; Blackledge 6 for (-45).

 ${\sf GEORGIA-Walker\,28\,for\,103,\,1\,TD;\,McCarthy\,9\,for\,36;\,Lastinger\,9\,for\,21.}$ 

#### Passing

PENN STATE-Blackledge 13 for 23, 228 yds., 1TD. GEORGIA-Lastinger 12 for 27, 166 yds., 2TD, 2 Int.; C. Jones 0 for 1.

#### Receiving

PENN STATE-Garrity 4 for 116, 1TD; McCloskey 3 for 53; Jackson 2 for 35; Warner 2 for 23; Williams 2 for 1.
GEORGIA-Kay 5 for 61, 1TD; Harris 4 for 67; Archie 2 for 23, 1TD;

Walker 1 for 15.

Attendance: 78.124



# 1983 ALOHA: December 26, 1983

Penn State tied an NCAA record with its fifth consecutive bowl victory, edging Washington, 13-10, in the 1983 Aloha Bowl, thanks to excellent punting, outstanding defense and a clutch fourth-quarter scoring drive.

The defense held potent Washington without a touchdown, but Danny Greene's 57-yard punt return for a score midway through the second quarter loomed as the key play of the game, with the Huskies holding a 10-3 lead at the start of the final quarter. Lion punter George Reynolds, whose 47.7-yard punting average on seven kicks earned him Defensive Player-of-the-Game honors, booted a 50-yard punt to the Washington 16 late in the third quarter. The defense held and the offense answered with Nick Gancitano's 49-yard field goal to trail, 10-6, early in the final stanza.

Reynolds' next punt went to the Washington six, the defense held again, and after the ensuing punt to the Penn State 38, Kevin Baugh handed off to Kenny Jackson on a reverse for one first down. Doug Strang then hit Baugh for 16 yards to the Huskie four and tailback D.J. Dozier took the pitch over the right side for a two-yard touchdown with three minutes to play for a 13-10 victory.

The Lions gained just 213 yards, but the defense held the Huskies to 279 and Reynolds' punting proved to be a key in keeping Penn State in the game.

Washington	0	10	0	0	_	10
Penn State	3	0	0	10	_	13

PS-Gancitano, 23, field goal; W-Greene, 57, punt return (Jaeger kick); W-Jaeger, 39, field goal; PS-Gancitano, 49, field goal; PS-Dozier, 2, run (Gancitano kick).

Team Statistics	PS	W
First Downs	15	18
Total Net Yards	213	279
Net Yards Rushing	95	126
Net Yards Passing	118	153
Passes (Att-Comp-Int)	34-14-1	40-19-0
Punts-Average	8-46.8	9-39.6
Fumbles-Fumbles Lost	0-0	0-0
Penalties-Yards	7-60	6-50

#### **Individual Statistics**

# Rushing

PENN STATE-Williams 12 for 48; Dozier 15 for 37, 1 TD; Jackson 1 for 15; Emerson 1 for 2; Nichols 1 for 1; Strang 10 for (-8).
WASHINGTON-Jackson 7 for 34; Hinds 9 for 33; Pelluer 4 for 25;
Penney 5 for 19; Robinson 6 for 9; Fuimaono 2 for 6.

# Passing

PENN STATE-Strang 14 for 34, 118 yds., 1 Int. WASHINGTON-Pelluer 19 for 40, 153 yds.

#### Receiving

PENN STATE-DiMidio 4 for 35; Williams 3 for 24; Dozier 3 for 22; Baugh 2 for 25; Bowman 1 for 7; Smith 1 for 5. WASHINGTON-Pattison 6 for 55; Wroten 4 for 25; Greene 4 for 21;

Hinds 2 for 18; Jackson 1 for 17; Stransky 1 for 13; Lutu 1 for 4.

Attendance: 37,212

# 1986 ORANGE: January 1, 1986

Oklahoma's defense turned in an outstanding effort and the Sooners made two big offensive plays for a 25-10 victory over Penn State in the 1985 Orange Bowl's national title battle.

The Nittany Lions, 11-0 and No. 1, also played well defensively against Oklahoma's wishbone, allowing just 12 first downs. The No. 2 Sooners relied on the big play — a 71-yard TD pass from Jamelle Holieway to tight end Keith Jackson on third-and-24 and a game-clinching 61-yard touchdown run by Lydell Carr — plus four Tim Lashar field goals to win. The loss was Penn State's first in the Orange Bowl after three victories.

Penn State took a 7-0 lead on its first possession. John Shaffer drove the Lions 62 yards, capped by a Tim Manoa one-yard touchdown run. But, the Sooners would score 16 unanswered points. Despite four turnovers, the Lions trailed just 19-10 as Massimo Manca attempted a 26-yard field with 2:46 to play. Manca's kick was no good and a minute later Carr's long TD run sealed the crown for the Sooners.

Penn State could muster just 14 first downs and 267 yards against a defense which had held opponents to less than 200 yards during the regular-season.

Oklahoma	0	16	3	6	_	25
Penn State	7	3	0	0	_	10

PS-Manoa, 1, run (Manca kick); O-Lashar, 26, field goal; O-Jackson, 71, pass from Holieway (Lashar kick); O-Lashar, 31, field goal; O-Lashar, 21, field goal; PS-Manca, 27, field goal; O-Lashar, 22, field goal; O-Carr, 61, run (Kick failed).

Team Statistics	PS	0
First Downs	14	12
Total Net Yards	267	319
Net Yards Rushing	103	228
Net Yards Passing	164	91
Passes (Att-Comp-Int)	34-18-4	6-3-0
Punts-Average	6-46.3	5-42.6
Fumbles-Fumbles Lost	2-1	5-1
Penalties-Yards	6-49	7-45

# **Individual Statistics**

# Rushing

PENN STATE-Dozier 12 for 39; Smith 9 for 23; Timpson 1 for 21; Manoa 5 for 14, 1 TD; Clark 2 for 5; Knizner 3 for 4; Shaffer 4 for (-3). OKLAHOMA-Carr 19 for 148, 1 TD; Tillman 7 for 43; Perry 8 for 24; Collins 1 for 18; Holieway 12 for 1; Stafford 4 for (-2); Mitchell 1 for (-4).

#### Passing

PENN STATE-Shaffer 10 for 22, 74 yds., 3 Int.; Knizner 8 for 11, 90 yds., 1 Int.; Dozier 0 for 1.

OKLAHOMA-Holieway 3 for 6, 91 yds., 1 TD.

#### Receiving

PENN STATE-DiMidio 6 for 50; E. Hamilton 3 for 39; Siverling 3 for 37; Dozier 3 for 0; Smith 1 for 15; Giles 1 for 14; Manoa 1 for 9. OKLAHOMA-Jackson 2 for 83, 1 TD; Shepard 1 for 8.

Attendance: 74,178

# 1987 FIESTA: January 2, 1987

Linebacker Pete Giftopoulos thrust his 233-pound frame between Vinny Testaverde and a possible winning touchdown in the waning seconds of the 1987 Fiesta Bowl, intercepting Testaverde's final pass at the Lions' 1-yard line to preserve Penn State's 14-10 victory over No. 1 Miami (Fla.) and earn the underdog Nittany Lions their second National Championship in four years.

In one of the most memorable National Championship games ever, the No. 2 Nittany Lions intercepted Testaverde, the Heisman Trophy winner, five times to frustrate the Hurricanes and earn their second 12-0 season.

Unbeaten Miami rolled up 22 first downs and 445 yards to eight first downs and 162 yards for the Lions, but the Hurricanes could not convert yards into points against a staunch Penn State defense that was no stranger to adversity.

Penn State answered the only Miami touchdown of the game in the second quarter with a 13-play, 74-yard drive. One of the big plays was a 23-yard pass from John Shaffer to Eric Hamilton on third-and 12. Later in the drive, Shaffer rolled around the right side four yards into the end zone with 1:14 left in the half and Massimo Manca's PAT made it 7-7 at the break.

Miami regained the lead early in the fourth quarter on a 38-yard field goal by Mark Seelig. All-America linebacker Shane Conlan, who had grabbed a third-quarter interception, did it again, intercepting Testaverde's toss and returning it 39 yards to the Hurricanes' five. After a heart-stopping first-down fumbled snap was recovered by Keith Radecic, D.J. Dozier got the most important six yards of his collegiate career when he darted through a gaping hole for the goahead touchdown with 8:13 to play. Manca's conversion pushed the Penn State margin to 14-10.

With 18 seconds remaining, Miami had a fourth-and-goal at the Penn State 13-yard line. Testaverde tested the Lions' secondary one more time, looking for Brett Perriman in the end zone, but his pass came to rest in the arms of Giftopoulos, who cradled his second theft of the night and a Penn State National Championship as he fell on the ball after returning it to the 10-yard line with just nine seconds to play in another of the greatest moments in Lion football history.

More than 70 million people watched the primetime telecast on NBC, breaking the previous record for a college football telecast.

Miami (Fla.)	0	7	0	3	_	10
Penn State	0	7	0	7	_	14

M-Bratton, 1, run (Cox kick); PS-Shaffer, 4, run (Manca kick); M-Seelig, 38, field goal; PS-Dozier, 6, run (Manca kick).

Team Statistics	PS	М
First Downs	8	22
Total Net Yards	162	445
Net Yards Rushing	109	160
Net Yards Passing	53	285
Passes (Att-Comp-Int)	16-5-1	50-26-5
Punts-Average	9-43.4	4-46.0
Fumbles-Fumbles Lost	5-2	4-2
Penalties-Yards	4-39	9-62

#### **Individual Statistics**

#### Rushing

PENN STATE-Dozier 20 for 99, 1 TD; Manoa 8 for 36; Smith 4 for 13; Roundtree 1 for 3; Thomas 1 for (-3); Shaffer 9 for (-39), 1 TD. MIAMI-Highsmith 18 for 119; Bratton 11 for 31, 1 TD; Williams 5 for 20; Testaverde 9 for (-10).

#### **Passing**

PENN STATE-Shaffer 5 for 16, 53 yds., 1 Int. MIAMI-Testaverde 26 for 50, 285 yds., 5 Int.

# Receiving

PENN STATE-Dozier 2 for 12; Hamilton 1 for 23; Manoa 1 for 12; Siverling 1 for 6.

MIAMI-Blades 5 for 81; Irvin 5 for 55; Perriman 4 for 37; Highsmith 3 for 33; Bratton 3 for 32; Henry 3 for 24; Williams 2 for 20; Roberts 1 for 3.

Attendance: 73,098

# 1988 CITRUS: January 1, 1988

Clemson successfully blended the expected with the unexpected to post a 35-10 conquest of Penn State in the 1988 Florida Citrus Bowl, the first-ever meeting between the two schools. The Tigers rushed for 285 yards and quarterback Danny Williams threw for an uncharacteristic 214 yards (15-of-24) in the Nittany Lions' first appearance in Orlando.

The Lions played without leading rusher and receiver Blair Thomas, who suffered a serious knee injury in an early December practice which would sideline him for the 1988 season. He had rushed for 1,414 yards and 11 touchdowns in 1987. Freshmen Leroy Thompson and Gary Brown posted 106 yards from the tailback position in Thomas' absence. Thompson, who rushed for 55 yards and added 146 more on pass receptions (19) and kickoff returns (127), was voted the Lions' offensive MVP with 201 all-purpose yards.

Penn State's touchdown came on a perfect 39-yard pass from Matt Knizner to Mike Alexander that tied the issue at 7-7 in the second quarter. The Tigers led 14-7 at halftime but, Penn State cut it to 14-10 on a 27-yard field goal by Eric Etze early in the third stanza. Clemson responded with a TD and added two more scores in the fourth period to hand the Lions their worst bowl loss.

Senior linebacker Trey Bauer, who had six stops, three tackles for losses and a quarterback sack, was Penn State's defensive MVP.

Clemson	7	7	7	14 —	35
Penn State	0	7	3	0 —	10

C-Johnson, 7, run (Treadwell kick); PS-Alexander, 39, pass from Knizner (Etze kick); C-Johnson, 6, run (Treadwell kick); PS-Etze, 27, field goal; C-Johnson, 1, run (Treadwell kick); C-Allen, 25, run (Treadwell kick); C-Henderson, 4, run (Treadwell kick).

Team Statistics	PS	C
First Downs	12	25
Total Net Yards	305	499
Net Yards Rushing	111	285
Net Yards Passing	194	214
Passes (Att-Comp-Int)	23-14-2	24-15-0
Punts-Average	5-51.0	5-39.0
Fumbles-Fumbles Lost	2-1	0-0
Penalties-Yards	4-26	8-44

### **Individual Statistics**

#### Rushing

PENN STATE-Thompson 6 for 55; Brown 13 for 51; Greene 4 for 6; Alexander 1 for 3; Bill 1 for 3; Knizner 3 for (-7).

CLEMSON-Allen 11 for 105, 1TD; Johnson 18 for 88, 3TD; Henderson 6 for 54, 1TD; McFadden 12 for 38; Lancaster 1 for 4; Ohan 1 for 3; Cooper 1 for (-2); Williams 4 for (-5).

# Passing

PENN STATE-Knizner 13 for 22, 148 yds., 1 TD, 2 Int.; Roberts 1 for 1, 46 yds.

CLEMSON-Williams 15 for 24, 214 yds.

# Receiving

PENN STATE-Timpson 4 for 81; Thompson 3 for 19; Alexander 2 for 43, 1 TD; Brown 2 for 14; Mrosko 1 for 25; Pomfret 1 for 7; Barowski 1 for 5.

CLEMSON-Jennings 7 for 110; Cooper 4 for 56; Coley 1 for 19; Hooper 1 for 17; Pearman 1 for 8; Henderson 1 for 4.

Attendance: 53,152

# 1989 HOLIDAY: December 29, 1989

In a game which featured explosive offense on both sides, two freak defensive plays decided the issue between Penn State and BYU in the 1989 Holiday Bowl. By the time Penn State's high-octane 50-39 victory over BYU was finished, the Lions and Cougars put 89 points on the scoreboard, including an NCAA bowl record 64 in the second half; gained 1,115 total offensive yards; rolled up 61 first downs; and punted only three times.

Andre Collins made the first of the decisive defensive plays after the Cougars had closed to within 41-39 with 2:58 remaining. Collins intercepted Ty Detmer's two-point conversion pass attempt and returned it 100-plus yards to score two for the Lions.

On the ensuing BYU series, Gary Brown blitzed past Outland Trophy-winner Mohammed Elewonibi to steal the ball from Detmer as he prepared to pass and returned it 53 yards for the touchdown in the final minute that secured the wild and wacky win.

Among the flood of big plays earlier in the game was a spectacular, 52-yard TD catch by David Daniels, who leapt high in the air to grab Tony Sacca's aerial at the goal line, was hit, juggled and caught the ball as he landed on his back in the end zone for one of the superlative catches in school history.

Penn State tailback Blair Thomas broke the then-school bowl rushing record with 186 yards on 35 carries with one touchdown. Thomas also gained 46 additional yards on a pair of pass receptions for 232 all-purpose yards.

The 64 second half points (Penn State, 38 and BYU, 26) remain tied for the then-NCAA bowl record.

BYU	3	10	13	13	_	39
Penn State	3	9	17	21	_	50

PS-Tarasi, 30, field goal; BYU-Chaffetz, 20, field goal; PS-T. Smith, 24, pass from Sacca (Kick failed); BYU-Detmer, 1, run (Chaffetz kick); PS-Tarasi, 36, field goal; BYU-Chaffetz, 22, field goal; PS-Tarasi, 51, field goal; PS-Thompson, 16, run (Tarasi kick); BYU-Detmer, 1, run (Kick failed); PS-Thompson, 14, run (Tarasi kick); BYU-Boyce, 12, pass from Detmer (Chaffetz kick); PS-Thomas, 7, run (Run failed); PS-Daniels, 52, pass from Sacca (Pass failed); BYU-Whittingham, 10, run (Chaffetz kick); BYU-Nyberg, 3, pass from Detmer (Pass failed); PS-Collins, 102, interception return of two-point conversion attempt; PS-Brown, 53, fumble return (Tarasi kick).

Team Statistics	PS	BYU
First Downs	26	35
Total Net Yards	464	651
Net Yards Rushing	249	75
Net Yards Passing	215	576
Passes (Att-Comp-Int)	21-11-1	59-42-2
Punts-Average	2-38.0	1-39.0
Fumbles-Fumbles Lost	0-0	3-1
Penalties-Yards	10-93	10-88

# **Individual Statistics**

#### Rushina

PENN STATE-B. Thomas 35 for 186, 1 TD; Thompson 14 for 68, 2 TD; Sacca 3 for (-2); McDuffie 2 for (-3).

BYU-Whittingham 9 for 39, 1 TD; Corley 6 for 18; Detmer 8 for 18.

# **Passing**

PENN STATE-Sacca 10 for 20, 206 yds., 2TD, 1 Int.; T. Smith 1 for 1, 9 yds. BYU-Detmer 42 for 59, 576 yds., 2TD, 2 Int.

# Receiving

PENN STATE-Daniels 2 for 64, 1 TD; B. Thomas 2 for 46; McDuffie 2 for 36; T. Smith 2 for 29, 1 TD; Thompson 1 for 19; Jakob 1 for 12; T. Thomas 1 for 9.

BYU-Bellini 10 for 124; Boyce 8 for 127, 1 TD; Nyberg 8 for 117, 1 TD; Smith 6 for 74; Frandsen 5 for 85; Whittingham 4 for 39; Odle 1 for 10.

Attendance: 61,113

# 1990 BLOCKBUSTER: December 28, 1990

The inaugural Blockbuster Bowl wasn't being played on New Year's Day, but was one of the most intriguing post-season contests, pitting No. 7 Penn State and No. 6 Florida State and their legendary coaches, Joe Paterno and Bobby Bowden.

After spotting the Seminoles 10 points in the first eight minutes of the game, Penn State applied pressure the rest of the way before finally bowing, 24-17, in a marquee matchup of 9-2 independents at Joe Robbie Stadium.

With Florida State leading, 24-10, senior quarterback Tom Bill came off the bench to ignite a 62-yard scoring drive in three plays, finding Terry Smith behind the secondary for a 37-yard touchdown with 6:27 to play. But two Penn State drives later came up empty, including an interception at the one-yard line with less than three minutes to play.

Penn State's other touchdown was scored on a 56-yard pass from Tony Sacca to David Daniels in the first quarter, but the Lions could not overcome three interceptions, a partially blocked punt which led to the Seminoles' first TD and a blocked field goal.

Florida State	10	7	7	0 -	- 24
Penn State	7	0	3	7 –	_ 17

FS-Andrews, 41, field goal; FS-Lee, 1, run (Andrews kick); PS-Daniels, 56, pass from T. Sacca (Fayak kick); FS-Lee, 7, run (Andrews kick); PS-Fayak, 32, field goal; FS-Weldon, 5, run (Andrews kick); PS-T. Smith, 37, pass from Bill (Fayak kick).

Team Statistics	PS	FS
First Downs	17	19
Total Net Yards	400	400
Net Yards Rushing	122	152
Net Yards Passing	278	248
Passes (Att-Comp-Int)	32-15-3	36-22-2
Punts-Average	6-36.3	7-37.6
Fumbles-Fumbles Lost	2-0	0-0
Penalties-Yards	6-46	4-35

# **Individual Statistics**

#### Rushin

PENN STATE-Brown 14 for 46; Thompson 8 for 33; T. Sacca 6 for 28; T. Smith 1 for 13; Bill 1 for 2; Fayak 1 for 0.

FLORIDA STATE-Lee 21 for 86, 2 TD; Bennet 9 for 30; Weldon 6 for 22, 1 TD; Moore 1 for 12; Jackson 1 for 2; Dawsey 1 for 0.

# Passing

PENN STATE-T. Sacca 12 for 25, 194 yds., 1TD, 2 lnt.; Bill 3 for 7, 84 yds., 1TD, 1 lnt.

FLORIDA STATE-Weldon 22 for 36, 248 yds., 2 Int.

# Receiving

PENN STATE-Daniels 7 for 154, 1TD; T. Smith 5 for 100, 1TD; T. Thomas 1 for 14; Thompson 2 for 10.

FLORIDA STATE-Dawsey 8 for 107; Lee 5 for 32; Bennet 4 for 49; R. Johnson 2 for 34; Baker 1 for 17; Roberts 1 for 6; Moore 1 for 3.

Attendance: 74.021

# 1992 FIESTA: January 1, 1992

Penn State turned up the heat in a furious eight-minute span in the second half and buried the bewildered Volunteers, 42-17, beneath an avalanche of big plays on both sides of the ball in the first of what stretched to eight consecutive January bowl visits.

Penn State grabbed an early 7-0 lead, recovering a fumble on the opening kickoff and converting three plays later when Sam Gash scored on a 10-yard pass from Tony Sacca. At halftime, Tennessee had 17 first downs and 324 yards, while Penn State had just five first downs and 59 yards, but the Vols only led 10-7. Vols' quarterback Andy Kelly, who was 16-of-26 for 204 yards in the opening half, hit Cory Fleming on a 44-yard score on the initial possession of the third stanza for a 17-7 lead.

A 39-yard punt return by O.J. McDuffie ignited the Lions and Sacca found Chip LaBarca on a three-yard scoring toss to cut the margin to 17-14 with 2:56 left in the third period. No one among the crowd of 71,133 was prepared for the onslaught which followed.

On Tennessee's second play after the score, Tyoka Jackson stripped Kelly of the ball and recovered at the Vol 13. On the ensuing play Sacca hit Kyle Brady and suddenly the Lions had a 21-17 lead. On the Vols' second play, Reggie Givens' interception set up a 2-yard run by Richie Anderson early in the fourth quarter. On Tennessee's next play, Derek Bochna hit Kelly and Givens grabbed the ball and ran it in from 23 yards. In less than four minutes, Penn State had scored 28 points to take a 35-17 lead.

Sacca set a Penn State bowl record with four touchdown passes and McDuffie caught four passes for 78 yards and a touchdown and had 71 yards on punt returns to earn Most Valuable Offensive Player honors. Keith Goganious recorded a game-high 15 tackles, but Givens earned Defensive MVP accolades. Punter Doug Helkowski set Fiesta Bowl records with his nine punts for a 47.9-yard average.

Tennessee	10	0	7	0	_	17
Penn State	7	0	14	21	_	42

PS-Gash, 10, pass from T. Sacca (Fayak kick); T-Stewart, 1, run (Becksvoort kick); T-Becksvoort, 24, field goal; T-Fleming, 44, pass from Kelly (Becksvoort kick); PS-LaBarca, 3, pass from T. Sacca (Fayak kick); PS-Brady, 13, pass from T. Sacca (Fayak kick); PS-Anderson, 2, run (Fayak kick); PS-Givens, 23, fumble return (Fayak kick); PS-McDuffie, 37, pass from T. Sacca (Fayak kick).

Team Statistics	PS	T
First Downs	12	25
Total Net Yards	226	441
Net Yards Rushing	76	171
Net Yards Passing	150	270
Passes (Att-Comp-Int)	28-11-0	43-21-1
Punts-Average	9-47.9	6-36.3
Fumbles-Fumbles Lost	0-0	5-3
Penalties-Yards	3-36	3-34

# **Individual Statistics**

# Rushing

PENN STATE-Anderson 17 for 57, 1 TD; Gash 7 for 15; Morris 3 for 15; Hammonds 1 for 10; G. Collins 4 for 7; T. Sacca 5 for (-28). TENNESSEE-Stewart 15 for 84, 1 TD; Hayden 13 for 56; Campbell 3 for 23; Faulkner 2 for 21; Phillips 3 for 6; Brunson 2 for 5; Shuler 1 for (-1); Hutton 1 for (-5); Kelly 5 for (-18).

# **Passing**

PENN STATE-T. Sacca 11 for 28, 150 yds., 4TD.
TENNESSEE-Kelly 20 for 40, 273 yds., 1TD, 1 lnt.; Shuler 1 for 3,
(-3) yds.

## Receiving

PENN STATE-McDuffie 4 for 78, 1 TD; Drayton 3 for 35; Brady 1 for 13, 1 TD; Anderson 1 for 11; Gash 1 for 10, 1 TD; LaBarca 1 for 3, 1 TD. TENNESSEE-Pickens 8 for 100; McCleskey 4 for 36; Fleming 2 for 68, 1 TD; Faulkner 2 for 17; Phillips 2 for 8; Kerr 1 for 27; Stewart 1 for 10; Adams 1 for 4.

Attendance: 71,133

# 1993 BLOCKBUSTER: January 1, 1993

Stanford proved it was one of the nation's top teams as it raced past the Nittany Lions, 24-3, in the 1993 Blockbuster Bowl, ending a Penn State string of four straight wins over Pac-10 teams in post-season games.

Stanford, the Pac-10 co-champions with Washington, moved 71 yards in eight plays with the opening kickoff to score all the points the Cardinal would need in Joe Robbie Stadium.

A 33-yard V.J. Muscillo field goal made it 7-3 at the end of the first quarter, but Stanford led, 14-3, at halftime and added 10 points in the third quarter.

Stanford tallied 365 yards to Penn State's 263. All-American O.J. McDuffie made six catches for 111 yards and Richie Anderson carried the ball 13 times for 40 yards as the Lions were held to their second-lowest point total in a bowl game.

Stanford	7	7	10	0	_	24
Penn State	3	0	0	0	_	3

S-Wetnight, 3, pass from Senstrom (Abrams kick); PS-Muscillo, 33, field goal; S-Lasley, 5, run (Abrams kick); S-Abrams, 28, field goal; S-Milburn, 40, pass from Stenstrom (Abrams kick).

Team Statistics	PS	S
First Downs	12	16
Total Net Yards	263	365
Net Yards Rushing	107	155
Net Yards Passing	156	210
Passes (Att-Comp-Int)	40-13-2	29-17-2
Punts-Average	11-38.4	7-42.4
Fumbles-Fumbles Lost	0-0	2-1
Penalties-Yards	3-25	5-41

#### **Individual Statistics**

#### Rushing

PENN STATE-R. Anderson 13 for 40; O'Neal 11 for 38; Archie 2 for 10; Carter 3 for 7; McDuffie 4 for 5; Moser 1 for 4; K. Collins 1 for 3. STANFORD-Roberts 17 for 98; Lasley 4 for 19; Milburn 9 for 19; Buckley 3 for 16; Butterfield 1 for 10; Brockberg 2 for 6; Allen 1 for 1; Stenstrom 5 for (-14).

#### **Passing**

PENN STATE-K. Collins 12 for 30, 145 yds., 1 Int.; Richardson 1 for 8, 11 yds., 1 Int.; Sacca 0 for 2.

STANFORD-Stenstrom 17 for 29, 210 yds., 2 TD, 1 Int.; Armour 0 for 1, 1 Int.

#### Receiving

PENN STATE-McDuffie 6 for 111; Drayton 3 for 21; Moser 1 for 11; R. Anderson 1 for 6; Grube 1 for 6; T. Thomas 1 for 1. STANFORD-Wetnight 5 for 71, 1 TD; Cook 4 for 55; Milburn 4 for 54, 1 TD; Armour 2 for 9; Cline 1 for 11; Calomese 1 for 10.

Attendance: 45,554

# 1994 CITRUS: January 1, 1994

A Citrus Bowl record crowd of 72,456 was treated to the Nittany Lions' strongest effort of the season, a 31-13 knockout of sixthranked Tennessee. The hard-earned and satisfying victory capped a 10-2 season and vaulted Penn State to another Top 10 finish.

Trailing, 10-0, Penn State retaliated with tailback Ki-Jana Carter bursting for a three-yard score. The key play was a 36-yard strike from quarterback Kerry Collins to Bobby Engram. The momentum continued to swing in the Lions' favor on Tennessee's next possession, as Tyoka Jackson tipped a Heath Shuler pass which Lee Rubin snared just inches above the turf. Engram then made a 16-yard reception and gained 35 yards on a reverse. Craig Fayak's 19-yard field goal knotted the score at 10-10.

Tennessee tallied its final points of the afternoon with a field goal, but Penn State had its two-minute offense humming late in the first half. Passes to Engram and Brian O'Neal took the ball to the Vol 14-yard line with :10 left. With the majority of the packed stadium expecting a pass, offensive coordinator Fran Ganter called Carter's number and he swept left and hurtled behind an Engram block into the end zone with just three ticks left on the clock to stun the crowd. Fayak's PAT kick put the Lions on top for good, 17-13, capping what may have been the game's most pivotal play.

A seven-yard pass from Collins to Kyle Brady made it 24-13 in the third quarter and Engram made a 15-yard TD catch to close the scoring. Engram made seven catches for 107 yards and his 184 all-purpose yards made him the overwhelming choice as the Offensive MVP, while Rubin was the Defensive MVP. Collins was 15-of-24 passing for 162 yards and two scores, out-playing Shuler, the Heisman Trophy runnerup, who was sacked four times in the second half

Tennessee	10	3	0	0 — 13
Penn State	7	10	7	7 — 31

T-Becksvoort, 46, field goal; T-Fleming, 19, pass from Shuler (Becksvoort kick); PS-Carter, 3, rush (Fayak kick); PS-Fayak, 19, field goal; T-Becksvoort, 50, field goal; PS-Carter, 14, rush (Fayak kick); PS-Brady, 7, pass from K. Collins (Fayak kick); PS-Engram, 15, pass from K. Collins (Fayak kick).

Team Statistics	PS	T
First Downs	20	16
Total Net Yards	371	348
Net Yards Rushing	209	135
Net Yards Passing	162	213
Passes (Att-Comp-Int)	24-15-1	44-23-1
Punts-Average	6-32.0	6-44.2
Fumbles-Fumbles Lost	0-0	0-0
Penalties-Yards	4-30	10-79

#### **Individual Statistics**

#### Rushing

PENN STATE-Carter 19 for 93, 2 TD; Archie 13 for 69; Engram 1 for 35; Milne 3 for 13; O'Neal 5 for 6; K. Collins 1 for (-7). TENNESSEE-Garner 16 for 89; B. Williams 1 for 38; Stewart 4 for 11; Silvan 1 for 9; Hayden 1 for (-3); H. Shuler 5 for (-4); Colquitt 1 for (-5).

# Passing

PENN STATE-K. Collins 15 for 24, 162 yds., 2 TD, 1 Int. TENNESSEE-H. Shuler 22 for 42, 205 yds., 1 TD, 1 Int; Colquitt 1 for 2, 8 yds.

# Receiving

PENN STATE-Engram 7 for 107, 1 TD; 0'Neal 2 for 19; Scott 2 for 19; Archie 2 for 5; Brady 1 for 7, 1 TD; LaBarca 1 for 5.

TENNESSEE-Fleming 7 for 101, 1 TD; Phillips 3 for 23; Kent 3 for 19; Faulkner 3 for 18; Silvan 2 for 15; B. Williams 2 for 13; B. Shuler 1 for 13; Stewart 1 for 8; Garner 1 for 3.

Attendance: 72,456

# 1995 ROSE: January 2, 1995

In a landmark season, the Nittany Lions brought proper closure to a magnificent 1994 campaign by beating Oregon, 38-20, in the Rose Bowl, Penn State's first appearance in the "Granddaddy of Them All" since the 1923 contest. Having won their first Big Ten Championship in their second year of conference play, the Lions became the first Big Ten squad to earn a 12-0 record and the first Conference team to earn an unblemished record since Ohio State in 1968.

In a microcosm of a brilliant season, Heisman Trophy runner-up Ki-Jana Carter flashed through the line on Penn State's first play from scrimmage, bounced off a defender and burst into the lush green carpet for an 83-yard score in the game's initial five minutes. The Rose Bowl throng of 102,247 rose in unison as Carter raced toward the end zone in front of the frenzied Blue and White backers.

The Lions, though, were confronted by a relentless Oregon squad, which gained a 14-14 tie in the third quarter before Penn State pulled away for the 38-20 victory. The significance of the win in Pasadena stretched in many directions: Penn State earned its fifth unbeaten, untied season under Joe Paterno and its third 12-0 campaign; Paterno became college football's all-time winningest bowl coach with his 16th post-season win and became the first coach in college football history to win the traditional four major bowls.

Carter rushed for 156 yards on 21 carries and three touchdowns, sharing Rose Bowl Co-Most Valuable Player honors with Duck quarterback Danny O'Neil, who set six Rose records with his 41-of-61 effort for 456 yards and two scores. Carter's 83-yard run was the longest of his career, Penn State's longest in a bowl game and the third-longest in Rose Bowl history. Lion quarterback Kerry Collins concluded his brilliant season with a 19-of-30 display for 200 yards, setting a school completion mark for a bowl game and fullbacks Brian Milne and Jon Witman each tallied once.

The offensive fireworks by both squads produced 13 Rose Bowl records and tied two others. Penn State also eclipsed seven individual and two team school bowl records.

Oregon	7	0	7	6	_	20
Penn State	7	7	14	10	_	38

PS-Carter, 83, run (Conway kick); O-Wilcox, 1, pass from O'Neil (Belden kick); PS-Milne, 1, run (Conway kick); O-McLemore, 17, pass from O'Neil (Belden kick); PS-Carter, 17, run (Conway kick); PS-Carter, 3, run (Conway kick); PS-Conway, 43, FG; PS-Witman, 9, run (Barninger kick); O-Whittle, 3, run (pass failed).

Team Statistics	PS	0
First Downs	22	27
Total Net Yards	430	501
Net Yards Rushing	228	45
Net Yards Passing	202	456
Passes (Att-Comp-Int)	31-20-1	61-41-2
Punts-Average	6-41.7	6-42.8
Fumbles-Fumbles Lost	1-1	1-0
Penalties-Yards	5-37	6-52

# **Individual Statistics**

# Rushing

PENN STATE-Carter 21 for 156, 3 TD; Milne 9 for 36, 1 TD; Archie 3 for 16; Witman 4 for 11, 1 TD; Engram 1 for 5; Pitts 1 for 4. OREGON-Whittle 12 for 45, 1 TD; Philyaw 4 for 14; Jones 2 for 6; O'Neil 13 for (-20).

# **Passing**

PENN STATE-K. Collins 19 for 30, 200 yds., 1 Int.; Archie 1 for 1, 2 yds. OREGON-O'Neil 41 for 61, 456 yds., 2 TD, 2 Int.

#### Receiving

PENN STATE-Engram 5 for 52; Scott 4 for 41; Archie 3 for 29; Jurevicius 2 for 53; Brady 2 for 15; Milne 2 for 8; Carter 1 for 2; K. Collins 1 for 2.

OREGON-Wilcox 11 for 135, 1TD; McLemore 10 for 90, 1TD; Philyaw 6 for 80; Ricketts 6 for 70; Whittle 5 for 46; P. Johnson 2 for 28; Jones 1 for 7.

Attendance: 102,247

# 1996 OUTBACK: January 1, 1996

Facing a new opponent, in a new bowl, the Penn State Nittany Lions were determined to send a superb class of 21 seniors out in a familiar fashion. Playing in its first Outback Bowl, a strong finish was the precursor to a solid bowl effort, as the Nittany Lions played arguably their finest game of the year in crushing Auburn, 43-14, to finish 9-3.

Penn State seized control of the Outback with a Wally Richardson to Mike Archie touchdown pass with :05 left in the first half for a 16-7 lead and then deluged the Tigers with an unanswered 27-point avalanche in the third quarter.

A group of seniors who were the backbone of Penn State's impressive 31-5 record the past three seasons again led the way in their final game. Archie ran for 41 yards in addition to his big touchdown catch. Stephen Pitts rushed for 118 yards and also made a touchdown reception. Fullback Brian Milne rushed for a careerbest 82 yards. The senior offensive line quartet of Keith Conlin, Jeff Hartings, Andre Johnson and Marco Rivera dominated the line of scrimmage, helping the Lions rush for 266 yards and pass for 221 with no sacks. Terry Killens recorded a pair of sacks to spark the defense.

And then there was Bobby Engram. The three-time All-American concluded his career the Lions' all-time greatest receiver with another typically superlative effort, earning game MVP honors for the second time in a bowl. He made four catches, three of which were typically spectacular, for 113 yards and two scores. Just as he had demolished the school's career receiving records, the 1994 Biletnikoff Award winner did so with Penn State's career bowl receiving marks. His two TD catches also broke the school bowl standard, giving the dynamic player 13 records.

Auburn	0	7	0	7	_	14
Penn State	3	13	27	0	_	43

PS-Conway, 19, FG; A-Baker, 25, pass from Nix (Hawkins kick); PS-Conway, 22, FG; PS-Conway, 38, FG; PS-Archie, 8, pass from Richardson (Conway kick); PS-Engram, 9, pass from Richardson (Conway kick); PS-Pitts, 4, pass from Richardson (pass failed); PS-Enis, 1, run (Conway kick); PS-Engram, 20, pass from Richardson (Conway kick); A-McLeod, 12, run (Hawkins kick).

Team Statistics	PS	Α
First Downs	22	19
Total Net Yards	487	314
Net Yards Rushing	266	220
Net Yards Passing	221	94
Passes (Att-Comp-Int)	29-14-2	33-8-2
Punts-Average	4-35.7	8-39.1
Fumbles-Fumbles Lost	2-1	5-2
Penalties-Yards	6-35	5-59

# **Individual Statistics**

# Rushing

PENN STATE-Pitts 15 for 118; Milne 12 for 82; Archie 5 for 41; Enis 12 for 24, 1 TD; Sload 2 for 4; Eberly 1 for (-1); McQueary 1 for (-1); Ostrosky 1 for (-1).

AUBURN-Davis 12 for 119; Morrow 10 for 39; Craig 11 for 34; McLeod 2 for 20, 1 TD; Beasley 2 for 9; Goodson 0 for 4; Nix 3 for (-5).

# **Passing**

PENN STATE-Richardson 13 for 24, 217 yds., 4 TD, 1 Int.; McQueary 1 for 4, 4 yds., 1 Int.; Archie 0 for 1.

AUBURN-Nix 5 for 25, 48 yds., 1TD, 2 Int.; Craig 3 for 8, 46 yds.

#### Receiving

PENN STATE-Engram 4 for 113, 2TD; Olsommer 2 for 21; Scott 2 for 17; Archie 2 for 14, 1TD; Jurevicius 1 for 43; Milne 1 for 5; Pitts 1 for 4, 1TD; Stephenson 1 for 4.

 $AUBURN-Bailey\ 1\ for\ 32; Baker\ 1\ for\ 25,\ 1\ TD;\ Dillard\ 1\ for\ 12; Hand\ 1\ for\ 8;\ Goodson\ 1\ for\ 6;\ Gosha\ 1\ for\ 5;\ Fuller\ 1\ for\ 4;\ McLeod\ 1\ for\ 2.$ 

Attendance: 65,313

# 1997 FIESTA: January 1, 1997

Penn State improved to 6-0 in Tempe with a 38-15 win over Big 12 champion Texas in the 1997 Fiesta Bowl.

Gaining only 95 yards while allowing 242, Penn State was fortunate to trail the Longhorns only 12-7 at halftime, having quickly scored after a Mark Tate interception on the game's second play. The defense had stiffened twice inside the 15-yard line, holding Texas to a pair of field goals and one touchdown.

As the Lions did so many times under Joe Paterno, they made adjustments at the break and then dominated the last 30 minutes. Freshman Kenny Watson took the second-half kickoff 81 yards, a school bowl record, to inside the Texas 20. A five-yard Aaron Harris TD run and a two-point pass from Wally Richardson to Curtis Enis provided a 15-12 lead less than three minutes into the half.

Texas gained a 15-15 tie midway through the stanza, but the momentum clearly was swinging in Penn State's direction. On its next drive, Enis scored from two yards. The defense held and on second down, Chafie Fields took a double reverse 84 yards to the Texas five-yard line, the longest run in school and Fiesta Bowl history. Anthony Cleary cracked over for a 28-15 margin and the Lions never looked back, out-scoring Texas, 31-3, in the second half. The Lions out-gained the Longhorns 330-118 in the second half, including a whopping 292 to minus-19 yard edge on the ground.

Richardson completed his tenure with a 21-5 record as a starter as the 16 seniors closed their careers with a 42-7 record and four howl victories

Texas	3	9	3	0 — 15
Penn State	7	0	21	10 — 38

PS-Enis, 4, pass from Richardson (Conway kick); T-Dawson, 28, FG; T-Dawson, 28, FG; T-R. Williams, 7, run (pass failed); PS-Harris, 5, run (Enis pass from Richardson); T-Dawson, 48, FG; PS-Enis, 2, run (Conway kick); PS-Cleary, 1, run (kick failed); PS-Conway, 23, FG; PS-Enis, 12, run (Conway kick).

Team Statistics	PS	T
First Downs	19	19
Total Net Yards	425	360
Net Yards Rushing	330	73
Net Yards Passing	95	287
Passes (Att-Comp-Int)	20-12-0	43-27-1
Punts-Average	5-35.6	6-37.7
Fumbles-Lost	0-0	2-1
Penalties-Yards	4-49	8-57

# **Individual Statistics**

# Rushing

PENN STATE-Enis 16 for 95, 2 TD; Fields 1 for 84; Eberly 7 for 54; Mitchell 6 for 45; Cleary 5 for 31, 1 TD; Harris 4 for 13, 1 TD; Sload 2 for 7; Nixon 1 for 3; Richardson 2 for (-2).

TEXAS-Williams 11 for 48, 1 TD; Mitchell 7 for 24; Holmes 6 for 11; Brown 6 for (-10).

#### **Passing**

PENN STATE-Richardson 12 for 20, 95 yds., 1 TD. TEXAS-Brown 26 for 42, 254 yds., 1 Int.; Danaher 1 for 1, 33 yds.

#### Receiving

PENN STATE-Cuncho Brown 3 for 32; Jurevicius 2 for 22; Eberly 2 for 19; Enis 2 for 15, 1 TD; Harris 2 for 5; Campbell 1 for 2. TEXAS-Williams 9 for 24; Davis 5 for 72; Adams 4 for 73; McGarity 3 for 27; Fitzgerald 2 for 31; Holmes 2 for 15; Westbrook 1 for 33;

Attendance: 65,106

White 1 for 12.



# 1998 FLORIDA CITRUS: January 1, 1998

With their schools meeting for the first time since the 1962 Gator Bowl, Joe Paterno and Steve Spurrier, matched wits for the first time in the 1998 Florida Citrus Bowl. The normally pass-happy Gators stuck primarily to the ground and posted a 21-6 victory.

Playing without starters Curtis Enis and Joe Jurevicius, the Lions struggled offensively, but the defense kept Penn State within striking range after the Gators took a quick 14-0 lead. Jim Nelson collected an interception at the Penn State four-yard line to stop a Florida drive late in the first stanza. On the Gators' next possession, Shawn Lee returned an interception 33 yards to the Florida 31. The Lions moved the ball to the seven, but had to settle for a Travis Forney field goal.

The defense and special teams made two huge plays to give Penn State first-and-goal chances in the second quarter. Brandon Short knocked the ball away from Gator QB Doug Johnson and after a wild scramble, Short recovered at the Gators' six. But, on fourth-and-inches, Chris Eberly was stopped short of the goal line. The defense held and Kenny Watson delivered a 52-yard punt return to the Florida six with 1:14 left in the half. Again, the Lions were faced with fourth-and-one, but Mike McQueary's pass was picked off in the end zone, denying Penn State its best opportunities for touchdowns.

A Forney field goal made it 14-6 entering the fourth quarter, but Florida scored on the second play of the stanza to end the scoring. Gator tailback Fred Taylor set Citrus Bowl records with 43 carries for 234 yards, most ever for a Lion foe in a bowl game. The Lions could muster only nine first downs and 139 yards in offense, the lowest in Paterno's tenure. The 16 Lion seniors completed their careers with a superb 41-8 (83.7) record.

Florida	14	0	0	7 —	- 21
Penn State	0	3	3	0 —	- 6

F-Brindise, 1, run (Cooper kick); F-Green, 35, pass from Johnson (Cooper kick); PS-Forney, 42, FG; PS-Forney, 30, FG; F-Green, 37, pass from Palmer (Cooper kick).

Team Statistics	PS	F
First Downs	9	23
Total Net Yards	139	397
Net Yards Rushing	47	254
Net Yards Passing	92	143
Passes (Att-Comp-Int)	19-9-2	32-10-3
Punts-Average	7-42.1	5-36.4
Fumbles-Lost	0-0	2-1
Penalties-Yards	1-5	5-46

# **Individual Statistics**

# Rushing

PENN STATE-Eberly 14 for 53; Watson 4 for 5; Mitchell 5 for 2; McQueary 6 for (-13).

FLORIDA-Taylor 43 for 234; Carroll 9 for 28; Ross 1 for 9; Brindise 3 for (-1), 1TD; Johnson 3 for (-16).

#### Passing

PENN STATE-McQueary 10 for 32, 92 yds., 3 Int. FLORIDA-Johnson 5 for 12, 77 yds., 1 TD, 1 Int.; Brindise 3 for 6, 29 yds., 1 Int.; Palmer 1 for 1; 37 yds., 1 TD.

#### Receiving

PENN STATE-Cuncho Brown 3 for 25; Nastasi 2 for 26; Watson 2 for 15; Mitchell 1 for 9; Pettigrew 1 for 9; Eberly 1 for 8. FLORIDA-Green 2 for 72, 2 TD; T. Taylor 1 for 19; McGriff 1 for 19; Kinney 1 for 13; Richardson 1 for 9; McCaslin 1 for 7; Taylor 1 for 3; Carroll 1 for 1.

Attendance: 72,940 (Florida Citrus Bowl record)

# 1999 OUTBACK: January 1, 1999

Facing one of college football's most talented players — the eventual No. 1 pick in the 1999 National Football League draft — the Penn State defense was superb in limiting high-flying Kentucky to only two scores in a 26-14 Outback Bowl win before a soldout crowd of 66,005 in the new Raymond James Stadium.

Joe Paterno led the Lions to their eighth straight January bowl game and improved his NCAA record for bowl victories to 19.

While Heisman Trophy finalist Tim Couch did pass for 336 yards, it took him a whopping 48 attempts to do so. The Lion defense intercepted him twice, sacked him five times and had numerous near-sacks and hurries. Kentucky broke out to an early 14-3 lead, but in the second quarter, Penn State made adjustments and scored 10 unanswered points to cut the lead to 14-13.

A 56-yard TD pass from QB Kevin Thompson to Joe Nastasi preceded three Travis Forney field goals. Forney also had made a trey in the first quarter, breaking the Outback and school bowl records with four field goals. Despite dominating the second and third quarters, the Lions only led 19-14 entering the final period. But, the defense, which had gotten a blocked field goal from LaVar Arrington in the third quarter, stuffed the Wildcats on fourth-and-one at the Kentucky 34. Several plays later, Chafie Fields took his second reverse of the game 19 yards to paydirt for the final 26-14 margin.

As it had done all season, the defense led the way, paced by Anthony King's 11 tackles, two interceptions and a fumble recovery. Courtney Brown made the seven stops, including four for loss, and two sacks on consecutive plays in the final period to earn game MVP honors.

Kentucky	14	0	0	0	_	14
Penn State	3	10	6	7		26

K-Mickelson, 36, pass from Couch (Hanson kick); PS-Forney, 43, FG; K-White, 16, pass from Couch (Hanson kick); PS-Nastasi, 56, pass from Thompson (Forney kick); PS-Forney, 26, FG; PS-Forney, 21, FG; PS-Forney, 25, FG; PS-Fields, 19, run (Forney kick).

Team Statistics	PS	K
First Downs	24	24
Total Net Yards	420	441
Net Yards Rushing	233	105
Net Yards Passing	187	336
Passes (Att-Comp-Int)	27-14-0	48-30-2
Punts-Average	3-30.3	3-17.0
Fumbles-Lost	1-1	1-1
Penalties-Yards	8-58	14-103

#### Rushina

**Individual Statistics** 

PENN STATE-McCoo 21 for 105; Harris 13 for 54; Fields 2 for 48, 1 TD; Cerimele 5 for 21; Casey 1 for 3; Thompson 1 for 2.

KENTUCKY-White 8 for 61; Homer 12 for 26; Couch 10 for 8; Yeast 2 for 6; McCord 1 for 4.

# **Passing**

PENN STATE-Thompson 14 for 27, 187 yds., 1TD KENTUCKY-Couch 30 for 48, 336 yds., 2 TD, 2 Int.

# Receiving

PENN STATE-T. Stewart 7 for 71; McCoo 3 for 32; Nastasi 2 for 70, 1 TD; Fields 2 for 14.

KENTUCKY-Homer 7 for 64; White 7 for 40, 1 TD; Mickelson 3 for 65, 1 TD; Coleman 3 for 47; Whalen 3 for 25; Davis 2 for 31; Yeast 2 for 31; Robinson 2 for 23; Allen 1 for 10.

Attendance: 66,005 (Outback Bowl record)

# 1999 ALAMO: December 28, 1999

Their resolve was firm. A team that was in position to play for the National Championship in early November was looking to finish the season on a positive note after three straight narrow losses to end the regular-season.

The Nittany Lions turned in a marvelous defensive performance to record a 24-0 blanking of the Aggies. The whitewash was the Lions' 20th since 1977.

Finishing 10-3, the Lions won at least 10 games for the 18th time under Paterno and earned the No. 11 ranking in the final Associated Press and USA Today/ESPN Coaches polls.

The game was Paterno's 30th bowl contest, breaking a tie with "Bear" Bryant for appearances. The all-time bowl wins leader improved his post-season record to 20-9-1.

On A&M's first scrimmage play, All-American LaVar Arrington set the tone, as he chased QB Randy McCown and hit him as he threw, with David Macklin making the first of four Lion interceptions at the A&M 40-yard line.

On A&M's second possession, Derek Fox collected a McCown pass at the A&M 34, and weaved his way to the end zone for a 7-0 lead midway through the first quarter.

With Kevin Thompson sidelined by a shoulder injury, quarterback Rashard Casey made his first career start. He fired a 45-yard TD strike to Eddie Drummond for a 14-0 lead.

Early in the second half, the Aggies advanced to the Lions' 14. But, on third down, Arrington tipped McCown's pass and Ron Graham grabbed it at the eight to thwart another drive.

Arrington flattened McCown to halt A&M's last drive and Casey quickly had the Lions on the move. A 34-yard completion to John Gilmore took the pigskin to the A&M 26. A 20-yard completion to Tony Stewart set up Casey's four-yard naked bootleg on the first play of the fourth quarter for a 21-0 lead.

On the ensuing kickoff, Askari Adams forced a fumble which was recovered by Shawn Mayer at the A&M 23. A 39-yard Travis Forney field goal made it 24-0.

Texas A&M	0	0	0	0	_	0
Penn State	7	7	0	10	_	24

PS-Fox, 34, interception return (Forney kick); PS-Drummond, 45, pass from Casey (Forney kick); PS-Casey, 4, run (Forney kick); PS-Forney, 39, FG.

Team Statistics	PS	A&M
First Downs	27	16
Total Net Yards	321	202
Net Yards Rushing	175	80
Net Yards Passing	146	122
Passes (Att-Comp-Int)	17-8-1	28-15-4
Punts-Average	4-45.5	3-52.0
Fumbles-Lost	0-0	2-1
Penalties-Yards	7-74	2-27

# **Individual Statistics**

#### Rushing

PENN STATE-McCoo 6 for 43; Johnson 6 for 30; Casey 7 for 27, 1 TD; Mitchell 8 for 26; Watson 4 for 19; Fields 1 for 12; Luke 3 for 10; Easy 3 for 9; Drummond 1 for (-1).

TEXAS A&M-Toombs 19 for 70; Hardeman 10 for 41; Johnson 2 for (-1); McCown 7 for (-28).

#### **Passing**

PENN STATE-Casey 8 of 16, 146 yds., 1TD, 1 lnt. TEXAS A&M-McCown 13 of 22, 105 yds., 4 lnt.; Farris 2 of 6, 17 yds.

12XA3 AQM MCCOWII 13 01 22, 103 yus., 4 III., 14113 2 01 0, 17 yu

# Receiving

PENN STATE-T. Stewart 2 for 27; Fields 2 for 11; Drummond 1 for 45, 1TD; Gilmore 1 for 34; Cerimele 1 for 16; McCoo 1 for 13. TEXAS A&M-Taylor 6 for 38; Bumgardner 5 for 59; Toombs 2 for 27; Porter 1 for 13; Hodge 1 for 5.

Attendance: 65,380 (Alamo Bowl record)

# 2003 CAPITAL ONE: January 1, 2003

Penn State rode the momentum of four consecutive wins to close the regular-season into the 2003 Capital One Bowl against Auburn, but some missed offensive opportunities resulted in a difficult 13-9 loss.

The Lions finished with a 9-4 record, with all four losses coming by seven points or less, including two in overtime, to teams that were ranked in the Top 15 of the final Associated Press poll (three in the Top 10).

Anthony Adams forced an early fumble that Derek Wake pounced on at the Auburn 15-yard line. The Lions had a first-and-goal at the four, but were forced to settle for a 21-yard field goal by Robbie Gould.

The Tigers advanced to the Lions' seven early in the second quarter, but Wake blocked a 34-yard field goal attempt, his fourth blocked kick of the year. Midway through the quarter, the Lions reached the Auburn 16, but Gould's 33-yard field try was wide.

Penn State's next possession began at the Auburn 43 and the Lions moved to the 10, but again had to settle for a Gould field goal, a 27-yarder, for a 6-0 lead with 1:44 left in the half. Three trips inside the Auburn 20 had resulted in only six points, which would come back to haunt the Lions.

Early in the fourth period, Michael Robinson completed a 34-yard pass to Tony Johnson and then scrambled 20 yards to the Auburn 19. Gould's 31-yard field goal gave Penn State a 9-7 lead, but 10:10 was left to play.

A sack by John Bronson forced an Auburn punt, which the Tigers downed at the Penn State one. The Tigers forced a three-and-out and got excellent field position at the Penn State 40 with 5:04 to play. Brown carried the ball five straight times, the last one a 17-yard touchdown burst with 2:19 to play for a 13-9 lead. Campbell's two-point pass was incomplete.

Zack Mills returned to the contest, but on third down, was intercepted by Roderick Hood and Auburn held on.

Adams recorded nine tackles (eight solo), including a sack, and the forced fumble to earn team Defensive MVP honors. Robinson was the team Offensive MVP

Auburn	0	0	7	6 — 13
Penn State	3	3	0	3 — 9

PS-Gould, 21, FG; PS-Gould, 27, FG; A-Brown, 1, run (Duval kick); PS-Gould, 31, FG; A-Brown, 12, run (pass failed).

Team Statistics	PS	Α
First Downs	15	15
Total Net Yards	268	278
Net Yards Rushing	170	200
Net Yards Passing	98	78
Passes (Att-Comp-Int)	27-10-1	17-10-1
Punts-Average	5-38.2	4-48.2
Fumbles-Lost	3-0	1-1
Penalties-Yards	7-68	9-84

# **Individual Statistics**

# Rushing

PENN STATE-L. Johnson 20 for 72; Mills 9 for 56; M. Robinson 5 for 30; Smith 1 for 10; Jefferson 1 for 2.

AUBURN-Brown 37 for 184, 2 TD; Smith 5 for 10; Campbell 8 for 6.

# Passing

PENN STATE-Mills 8 for 24, 67 yds., 1 Int.; M. Robinson 2 for 3, 31

AUBURN-Campbell 10 for 17, 78 yds., 1 Int.

# Receiving

PENN STATE-T. Johnson 2 for 54; Kranchick 2 for 15; L. Johnson 2 for 8; M. Robinson 2 for 7; McHugh 1 for 8; Williams 1 for 6.
AUBURN-Aromashodu 2 for 18; Johnson 2 for 17; Diamond 1 for 11; Obomanu 1 for 11; Daniels 1 for 9; Willis 1 for 6; Smith 1 for 5; Brown 1 for 1.

Attendance: 66,334

# 2006 ORANGE: January 3, 2006

Kevin Kelly's 29-yard field goal in the third overtime lifted Penn State to a thrilling 26-23 victory over Florida State in the Orange Bowl.

Austin Scott carried five times for 57 yards on Penn State's second drive and scored from two yards out for a 7-0 lead. Scott gained 110 yards on 26 carries and two TDs, replacing an injured Tony Hunt. Two of the nation's premier defenses then kept each side in check until a wild final 4:09 of the second quarter.

Florida State tied the game at 7-7 on Willie Reid's 87-yard punt return. Then Drew Weatherford hit Lorenzo Booker on a 57-yard TD pass, but the PAT kick was missed.

The Lions quickly responded, as Big Ten MVP Michael Robinson lofted a 25-yard pass to Ethan Kilmer, who made a leaping catch over a defender for the TD with just :06 left in the half. Kelly's PAT made it 14-13 at the half.

The Lion defense did not allow any points in the third period despite great field position for Florida State throughout the quarter.

Jeremy Kapinos pinned Florida State deep as the fourth quarter began. Jim Shaw pressured Weatherford in the end zone, he threw the ball away and was called for intentional grounding, giving Penn State a safety and a 16-13 lead with 13:36 to play.

Florida State later advanced to the Lions' 29, but Penn State stiffened and Gary Cismesia hit a 48-yard field goal with 4:08 to play.

A 38-yard completion from Robinson to Jordan Norwood took the ball to the Seminoles' 11. With :32 left in regulation, Kelly's 29-yard field goal attempt was wide, but he would later emerge as the hero. Robinson was 21-of-39 for 253 yards, accounting for 28 touchdowns during the season.

The Lions held No. 22 Florida State to 26 yards rushing, 12 first downs and three-of-17 on third down. Linebacker Dan Connor made seven tackles, (two TFL) and defensive tackle Scott Paxson had six stops (1.5 TFL). Jay Alford made four hits, with 2.5 TFL, and forced a fumble deep to win a spot on ESPN.com's All-Bowl team. All-America cornerback Alan Zemaitis grabbed his Big Ten-leading sixth interception of the season (12th career).

Florida State	0	13	0	3	0	7	0 — 23
Penn State	7	7	0	2	0	7	3 — 26

PS-Scott, 2, run (Kelly kick); FS-Reid, 87, punt return (Cismesia kick); FS-Booker, 57, pass from Weatherford (kick failed); PS-Kilmer, 24, pass from M. Robinson (Kelly kick); PS-safety, intentional grounding in end zone; FS-Cismesia, 48, FG; PS-Scott, 1, run (Kelly kick); FS-Dean, 1, run (Cismesia kick); PS-Kelly, 29, FG.

Team Statistics	PS	FS
First Downs	23	12
Total Net Yards	391	284
Net Yards Rushing	138	26
Net Yards Passing	253	258
Passes (Att-Comp-Int)	39-21-1	43-24-1
Punts-Average	11-44.3	9-39.2
Fumbles-Lost	1-1	1-0
Penalties-Yards	8-43	13-129

# **Individual Statistics**

# Rushing

PENN STATE-Scott 26 for 110, 2 TD; M. Robinson 17 for 21; Norwood 1 for 7; Snow 1 for 1; Kinlaw 2 for 0; King 1 for (-1).
FLORIDA STATE-Washington 6 for 30; Booker 7 for 2; Coleman 2 for 1; Dean 1 for 1; Smith 1 for (-1); Weatherford 8 for (-4); team

# 1 for (-3). **Passing**

PENN STATE-M. Robinson 21 for 39, 253 yds., 1 TD, 1 Int. FLORIDA STATE-Weatherford 24 for 43, 258 yds., 1 TD, 1 Int.

#### Receiving

PENN STATE-Norwood 6 for 110; Kilmer 6 for 79, 1 TD; King 5 for 27; Smolko 2 for 21; Butler 1 for 13; Hunt 1 for 3.

FLORIDA STATE-Washington 6 for 24; Reid 4 for 55; Booker 3 for 69, 1TD; Davis 3 for 55; Carr 3 for 25; Henshaw 2 for 9; Rouse 1 for 10; Root 1 for 8; Fagg 1 for 3.

Attendance: 77,773

# 2007 OUTBACK: January 1, 2007

Facing its fifth ranked opponent, Penn State played its most complete game of 2006 to defeat No. 17 Tennessee, 20-10, in the Outback Bowl. The Lions held the Vols to a season-low 10 points, 19.3 below their average and forced three turnovers.

Tennessee became the 10th team, and seventh consecutive, to score 17 or fewer points against Penn State. Over the last five games, the Lions allowed just 36 points (7.2 avg.) with two shutouts. Over the last 25 quarters of the season, Penn State permitted just three TDs. Tennessee also became the eighth opponent held under 100 rushing yards during the season, netting 83.

Tony Hunt was spectacular in his final game as a Lion, rushing for 158 yards on a career-high tying 31 attempts to earn Outback Bowl Most Valuable Player honors. Hunt posted his eighth 100-yard game of 2006 (15th career).

Hunt's 158 yards were the second-highest of his career and the second-highest by a Lion in a bowl game (186, Blair Thomas vs. BYU, 1989 Holiday Bowl). Hunt finished second on the Penn State career rushing charts with 3,320 yards and first all-time with 654 carries (5.08 avg.). He finished just 78 yards behind career leader Curt Warner's total of 3.398 yards.

The Vols scored late in the half to tie the game and it was 10-10 entering the fourth quarter, when the Lion defense delivered the gamechanging play. On first down from the Nittany Lions' 14, Dan Connor and Sean Lee crunched Tennessee's Arian Foster and cornerback Tony Davis picked up the pigskin and flew 88 yards for the go-ahead TD with 10:01 to qo.

Penn State forced a three-and-out and Derrick Williams returned the punt 20 yards to the Volunteers' 45. Hunt had seven consecutive carries, netting 39 yards, to set up a 22-yard trey by Kelly, making it 20-10 with just 3:29 to play.

Anthony Morelli was a strong 14-of-25 for 197 yards with no interceptions.

All-American Paul Posluszny recorded eight tackles and 2.5 tackles for loss. He finished his career as Penn State's all-time tackle leader with 372 and 12th all-time with 35 tackles for loss. Posluszny became the first player to lead Penn State in tackles three consecutive seasons and the first with a trio of 100-tackle campaigns.

Tennessee	3	7	0	0	_	10
Penn State	0	10	0	10	_	20

T-Wilhoit, 44, FG; PS-Kelly, 34, FG; PS-Quarless, 2, pass from Morelli (Kelly kick); T-Coker, 42, run (Wilhoit kick); PS-Davis, 88, fumble recovery (Kelly kick); PS-Kelly, 22, FG.

Team Statistics	PS	T
First Downs	19	17
Total Net Yards	380	350
Net Yards Rushing	183	83
Net Yards Passing	197	267
Passes (Att-Comp-Int)	25-14-0	37-25-1
Punts-Average	4-37.5	5-44.0
Fumbles-Lost	0-0	2-2
Penalties-Yards	6-45	7-55

#### **Individual Statistics**

#### Rushing

PENN STATE-Hunt 31 for 158; Wallace 1 for 11; Williams 3 for 6; Hahn 1 for 5; Morelli 1 for 5; Snow 1 for 0; team 2 for (-2). TENNESSEE-Foster 12 for 65; Coker 5 for 36, 1 TD; Hardesty 3 for 2; Meachem 1 for (-6); Ainge 2 for (-14).

#### **Passing**

PENN STATE-Morelli 14 of 25, 197 yds., 1 TD. TENNESSEE-Ainge 25 of 37, 267 yds., 1 Int.

# Receiving

PENN STATE-Norwood 4 for 35; Butler 3 for 73; Williams 3 for 27; Golden 1 for 35; Hahn 1 for 18; Hunt 1 for 7; Quarless 1 for 2, 1 TD. TENNESSEE-Swain 7 for 84; Brown 7 for 66; Meachem 4 for 33; Coker 3 for 35; Cottam 1 for 25; Foster 1 for 13; Briscoe 1 for 8; Taylor 1 for 3.

Attendance: 65,601



# 2007 ALAMO: December 29, 2007

Penn State overcame a 14-0 first-quarter deficit to defeat Texas A&M, 24-17, in the Valero Alamo Bowl in Joe Paterno's 500th game as head coach of the Nittany Lions.

The Lions overcame their largest deficit of the season and held the Aggies to just three points over the last three quarters in front of an Alamo Bowl record crowd of 66,166 in The Alamodome. Penn State took the lead for good at 24-17 with :19 left in the third quarter on a season-long 38-yard burst by redshirt freshman tailback Evan Royster.

Early in the fourth quarter, Jeremy Boone boomed a 55-yard punt and Texas A&M's Roger Holland was dropped at the Aggies' one by A.J. Wallace and Justin King. But, Texas A&M proceeded to march downfield looking to tie the game. On fourth-and-one from the Penn State two, McGee ran the option to the right, but slipped and fell at the six, giving the ball back to the Lions, who used two possessions to run out the final 7:43.

Junior linebacker Sean Lee recorded a game-high 14 tackles, with a TFL and a pass breakup, to earn Defensive MVP honors. Lee's 14 stops tied the Alamo Bowl record, as he recorded double-figures in tackles for the 10th time in the season. His 138 tackles ranked No. 4 on the school season list.

All-America linebacker Dan Connor made nine tackles to finish the season with 145, passing Shawn Mayer's 144 for second place on the Lions' season list. Connor's 419 career tackles broke the school record. Safeties Mark Rubin and Anthony Scirrotto made eight tackles each and defensive end Maurice Evans had six stops and forced two fumbles. Cornerback A.J. Wallace made five stops, grabbed his first career interception and had a huge fumble recovery to set up a score.

Penn State ran for a season-high 270 yards, averaging 6.6 yards on its 41 carries. Rodney Kinlaw gained 143 yards on 21 attempts (6.8) for his sixth 100-yard game of the season. Reserve quarterback Daryll Clark gained 50 yards on just six attempts (8.3), including an 11-yard touchdown run.

Senior quarterback Anthony Morelli was 15-of-31 for 143 yards, including a 30-yard scoring strike to a diving Deon Butler to swing the momentum of the game.

All-Big Ten punter Boone averaged a school bowl record 51.4 yards on his five punts, with a long of 55 yards.

Texas A&M	14	0	3	0	_	17
Penn State	0	17	7	0	_	24

A&M-Goodson, 1, run (Bean kick); A&M-Goodson, 16, run (Syzmanski kick); PS-Butler, 30, pass from Morelli (Kelly kick); PS-Clark, 11, run (Kelly kick); PS-Kelly, 25, FG; A&M-Syzmanski, 38, FG; PS-Royster, 38, run (Kelly kick).

Team Statistics	PS	A&M
First Downs	23	17
Total Net Yards	413	328
Net Yards Rushing	270	164
Net Yards Passing	143	164
Passes (Att-Comp-Int)	15-31-1	19-31-1
Punts-Average	5-51.4	6-55.0
Fumbles-Lost	2-1	4-2
Penalties-Yards	2-15	4-45

#### **Individual Statistics**

#### Rushing

PENN SATE-Kinlaw 21 for 143; Royster 9 for 65, 1 TD; Clark 6 for 50, 1 TD; Williams 3 for 11; Morelli 1 for 1; Lawlor 1 for 0.

TEXAS A&M-Goodson 14 for 65, 2 TD; McGee 8 for 41; Lane 10 for 34; Alexander 4 for 15; Smith 2 for 9.

#### Passing

PENN STATE-Morelli 15 of 31, 143 yds., 1 TD, 1 Int. TEXAS A&M-McGee 19 of 31, 164 yds., 1 Int.

#### Receiving

PENN STATE-Williams 5 for 39; Butler 5 for 59, 1TD; Golden 2 for 32; Kinlaw 2 for 4; Quarless 1 for 5; Shipley 1 for 4. TEXAS A&M-Goodson 7 for 30; Bennett 4 for 46; Lane 3 for 33;

Franks 2 for 19; Taylor 1 for 14; Shankle 1 for 14; Alexander 1 for 8.

Attendance: 66,166 (Alamo Bowl record)

# 2009 ROSE: January 1, 2009

Sixth-ranked Penn State came into its Rose Bowl battle with No. 5 USC among the nation's leaders in fewest penalties and turnovers, but mistakes proved costly as the Trojans captured a 38-24 win in the meeting between national powers. USC took a 5-4 lead in the series.

The Nittany Lions gained 410 yards, the most by a USC opponent for the season. Penn State became just the third team to score more than 20 points against the nation's No. 1 scoring defense (7.8 ppg average).

Daryll Clark broke then-Penn State bowl records with 273 passing yards and 290 yards of total offense. Clark was 21-of-36, with two TDs and two interceptions. Clark also ran for a 9-yard touchdown late in the first quarter to tie the game, 7-7. He accounted for a school season-record 29 TDs, throwing for 19 and rushing for 10.

Tailback Stephfon Green saw extensive duty, as Evan Royster left the game late in the first quarter with a knee injury. Green led Penn State with 57 yards on 10 carries and five receptions for 67 yards, including a 30-yard play. Royster gained 34 yards on just six carries.

Senior Deon Butler had four catches for 97 yards, but had a 45-yard first-quarter catch nullified by a penalty.

The Lions held the Trojans to 61 rushing yards, 145 yards below their season average. USC became the eighth team to fail to gain 100 rushing yards against Penn State.

Sophomore linebacker NaVorro Bowman made a school bowl-record five tackles for loss (minus-21), tying Andy Katzenmoyer's Rose Bowl record from the 1997 game. Bowman had his fourth sack of the season among his eight tackles (seven solo), finishing the year with a team-best 106 tackles and 16.5 tackles for loss. Junior linebacker Josh Hull made a game-high nine tackles, including one for a five-yard loss. Senior Tony Davis made eight hits and recovered a fumble and senior Lydell Sargeant had seven tackles (six solo).

USC quarterback Mark Sanchez was 28-of-35 for 413 yards, with four touchdown passes.

USC	7	24	0	7	_	38
Penn State	7	0	0	17	_	24

USC-D. Williams, 27, pass from Sanchez (Buehler kick); PS-Clark, 9, run (Kelly kick); USC-Sanchez, 6, run (Buehler kick); USC-Buehler, 30, FG; USC-R. Johnson, 19, pass from Sanchez (Buehler kick); USC-Gable, 20, pass from Sanchez (Buehler kick); PS-Williams, 2, pass from Clark (Kelly kick); USC-R. Johnson, 45, pass from Sanchez (Buehler kick); PS-Kelly, 25, FG; PS-Norwood, 9, pass from Clark (Kelly kick).

Team Statistics	PS	SC
First Downs	19	27
Total Net Yards	410	474
Net Yards Rushing	137	61
Net Yards Passing	273	413
Passes (Att-Comp-Int)	21-37-2	28-35-0
Punts-Average	4-47.8	4-40.0
Fumbles-Lost	1-1	2-1
Penalties-Yards	9-72	6-60
Individual Statistics		

# Rushing

PENN STATE-Green 10 for 57; Royster 6 for 34; Williams 4 for 17; Clark 7 for 17, 1TD; Beachum 1 for 8; Lawlor 1 for 4. USC-S. Johnson 15 for 63; Sanchez 7 for 16, 1TD; Gable 6 for 13; McKnight 5 for 13; R. Johnson 1 for (-7); team 1 for (-37).

#### Passing

PENN STATE-Clark 21 of 36, 273 yds., 2 TD, 2 Int. USC-Sanchez 28 of 35, 413 yds., 4 TD.

# Receiving

PENN STATE-Green 5 for 67; Butler 4 for 97; Williams 4 for 34, 1 TD; Norwood 3 for 32, 1 TD; Brackett 3 for 21; Quarless 2 for 22. USC-D. Williams 10 for 162, 1 TD; McCoy 5 for 48; R. Johnson 4 for 82, 2 TD; Turner 4 for 74; Gable 1 for 20, 1 TD; McKnight 1 for 9; Goodman 1 for 8; Ausberry 1 for 5; S. Johnson 1 for 5.

Attendance: 93,293

# 2010 CAPITAL ONE: January 1, 2010

Senior quarterback Daryll Clark, the game MVP, led Penn State on a 65-yard drive in the waning minutes of the game and Collin Wagner connected on a 21-yard field goal with :57 left to play to lift the Nittany Lions to a dramatic 19-17 win over LSU in the 64th Capital One Bowl.

Wagner made a career-high four field goals, connecting from 26, 18, 20 and 21 yards. He had never made four field goals during his prep or Penn State career. His four field goals tied Travis Forney's Penn State bowl record (1999 Outback).

Having taken a 16-3 lead into the third quarter, the Nittany Lions saw the Tigers rally to score two touchdowns in a span of 2:24, grabbing a 17-16 lead with 12:49 to play on a one-yard run by Stevan Ridley. Penn State had to punt, but the defense held LSU to one first down and forced a punt, with the Lions taking over at their 31 with 6:54 to play.

Penn State converted two third downs on the dramatic 12-play scoring drive. Clark hit Graham Zug for a first down at the LSU 37. On the next play, Zug made a huge 17-yard sideline reception to the 20. On third-and-4 from the Tigers' 14, Stephfon Green burst through the line for a 6-yard gain. Clark carried to the LSU two to set up Wagner's game-winner.

On the Tigers' final possession, they faced a third-and-21 from their own 40 with time for one more play. Jordan Jefferson completed a pass to Rueben Randle, who reached the Lions' 35, but was hit by Eric Latimore and fumbled. Nick Sukay recovered to seal the win.

Clark was 18-of-35 for 216 yards, with one TD and no interceptions. Clark became the first Penn Stater to surpass 3,000 passing yards in a season, finishing with 3,003.

Andrew Quarless made a career-high and school bowl record eight receptions for 88 yards to break school records for catches by a tight end in a season (41) and career (87).

The defense held the Tigers to 243 yards and forced three turnovers. Penn State limited LSU to just nine first downs and 41 rushing yards on 25 attempts, becoming the eighth opponent to rush for less than 100 yards in 2009.

All-America linebacker NaVorro Bowman made nine tackles (seven solo), with 1.5 tackles for losses. Josh Hull had six stops and Sean Lee had six hits

LSU	0	3	7	7	_	17
Penn State	7	6	3	3	_	19

PS-Moye, 37, pass from Clark (Wagner kick); LSU-Jasper, 25, FG; PS-Wagner, 26, FG; PS-Wagner, 18, FG; PS-Wagner, 20, FG; LSU-LaFell, 24, pass from Jefferson (Jasper kick); LSU-Ridley, 1, run (Jasper kick); PS-Wagner, 21, FG.

Team Statistics	PS	LSU
First Downs	9	21
Total Net Yards	243	340
Yards Rushing	41	124
Yards Passing	202	216
Passes (Comp-Att-Int)	13-24-1	18-35-0
Punts-Average	7-33.0	8-39.8
Fumbles-Lost	2-2	4-0
Penalties-Yards	10-64	2-10

# **Individual Statistics**

#### Rushing

PENN STATE-Royster 17 for 65; Green 7 for 35; Clark 11 for 20; Suhey 3 for 9; team 1 for (-2); Drake 1 for (-3).

LSU-Ridley 12 for 13, 1 TD; Jefferson 8 for 11; Holliday 4 for 10; LaFell 1 for 7.

# Passing

PENN STATE-Clark 18 of 35, 216 yds., 1TD. LSU-Jefferson 13 of 24, 202 yds., 1TD, 1 Int.

#### Receiving

PENN STATE-Quarless 8 for 88; Zug 4 for 51; Moye 3 for 53, 1TD; Drake 1 for 12: Powell 1 for 11: Green 1 for 1.

LSU-Toliver 6 for 81; LaFell 5 for 87, 1 TD; Randle 1 for 27; Dickson 1 for 7.

Attendance: 63,025

# 2011 OUTBACK: January 1, 2011

Penn State's bid for a fourth New Year's Day bowl victory in the past six years was turned back in the final minute as Florida captured a 37-24 win in the 25th Outback Bowl in Raymond James Stadium.

The Nittany Lions took a 24-17 lead late in the third quarter, but the Gators scored the next 13 points for a 30-24 lead midway through the fourth frame.

After both teams exchanged punts, Penn State took possession at its own 21-yard line with just 3:04 left to play. Matt McGloin completed an 18-yard pass to Derek Moye and Evan Royster's 23-yard burst made him the first Nittany Lion with a trio of 1,000-yard rushing seasons. With the ball at the Florida 25, a McGloin pass was picked off by Ahmad Black, who returned it 80 yards for a touchdown to seal the game with 55 seconds to play.

Penn State's career rushing yardage leader, Royster gained 98 yards on 20 carries against the Gators to finish the season with 1,014 yards on 208 carries.

On Florida's first play from scrimmage, cornerback D'Anton Lynn grabbed his third interception of the season at the Gators' 39-yard line. McGloin completed passes of 16 yards to Brett Brackett and 15 yards to Graham Zug to give the Nittany Lions a first-and-goal. On third down from the Florida 5, McGloin lofted the ball to Derek Moye, who snared it for his eighth touchdown catch of the season. Collin Wagner's PAT kick gave Penn State a 7-0 lead with 9:08 left in the first quarter.

Moye had game highs with five catches and 79 yards and made his 15th career touchdown catch. Making his fifth career start, McGloin was 17-of-41 for 211 yards, with one touchdown and a school-record five interceptions.

The Penn State defense limited Florida to just 279 yards (101 passing) and an average of 3.9 yards per play.

Junior defensive tackle Devon Still recorded a career- and seasonhigh 3.5 TFL against the Gators, with a career-best seven stops (six solo) overall. Senior linebacker Chris Colasanti made a game-high 10 hits, compiling his fifth double-figure tackle game of the season.

Florida	0	14	6	17	_	37
Penn State	7	10	7	0	_	24

PS-Moye, 5, pass from McGloin (Wagner kick); F-Hines, 16, run (Henry kick); F-McCray, 27, blocked punt return (Henry kick); PS-Zordich, 1, run (Wagner kick); PS-Wagner, 20, FG; F-Henry, 30, FG; PS-McGloin, 2, run (Wagner kick); F-Henry, 47, FG; F-Gillislee, 1, run (Henry kick); F-Henry, 20, FG; F-Black, 80, interception return (Henry kick).

Team Statistics	PS	F
First Downs	17	17
Total Net Yards	350	279
Yards Rushing	139	178
Yards Passing	211	101
Passes (Comp-Att-Int)	17-41-5	14-27-1
Punts-Average	8-35.5	6-35.2
Fumbles-Lost	0-0	2-1
Penalties-Yards	5-29	5-35

# **Individual Statistics**

# Rushing

PENN STATE-Royster 20 for 98; Smith 2 for 18; Redd 8 for 13; Zordich 3 for 5, 1 TD; McGloin 2 for 3, 1 TD; Suhey 1 for 2.

FLORIDA-Reed 24 for 68; Rainey 6 for 66; Hines 2 for 31, 1 TD; Demps 3 for 20; Gillislee 4 for 10, 1 TD; Henry 1 for 4; Burton 2 for 2; Brantley 1 for (-4); team 2 for (-19).

#### **Passing**

PENN STATE-McGloin 17 of 41, 211 yds., 1TD, 5 Int. FLORIDA-Reed 8 of 13, 60 yds.; Brantley 6 of 13, 41 yds., 1 Int.; Burton 0 of 1.

#### Receiving

PENN STATE-Moye 5 for 79, 1 TD; Royster 4 for 51; Brackett 2 for 28; Brown 2 for 13; Redd 1 for 16; Zug 1 for 15; Zordich 1 for 7; Suhey 1 for 2. FLORIDA-Rainey 3 for 18; Hines 2 for 27; Burton 2 for 22; Hammond 2 for 6; Demps 2 for 5; Clark 1 for 1.

Attendance: 60,574

# 2012 TICKETCITY: January 1, 2012

In the first meeting between Penn State and high-powered Houston since 1977, the No. 20 Cougars beat the No. 24 Nittany Lions, 30-14, in the TicketCity Bowl.

Houston entered the game No. 1 in the nation in total offense (599.0 ypg), passing offense (44.3 ypg) and scoring offense (50.8 ppg) and was impressive, gaining 600 yards. The Cougars' NCAA record-setting quarterback, Case Keenum, broke the Penn State opponent bowl and all-time records for completions (45) and attempts (69) in a game. He threw for 532 yards and three scores.

Penn State allowed just 41 points during the first quarter in the regular-season, but Houston grabbed a 17-0 lead after the opening period. The Lions out-scored the Cougars, 14-13, over the final three quarters, but were not able to pull within a score.

In his final game as a Nittany Lion, Stephfon Green ran for a gamehigh 63 yards on 15 carries. He scored on a six-yard run midway through the second quarter, his sixth rushing touchdown of the season, to pull Penn State within 17-7. But, the Cougars responded with a 75-yard touchdown pass from Keenum to Patrick Edwards, the longest play from scrimmage allowed by the Penn State defense in the 2011 season and an opponent bowl mark. Edwards' 228 receiving yards also were a Houston bowl record and an opponent bowl mark.

With Houston leading, 27-7, in the third quarter, quarterback Rob Bolden connected with junior wideout Justin Brown on a 69-yard scoring strike to pull the Nittany Lions within two scores. The catch was a career-long for Brown and the second-longest completion in Penn State bowl history behind Chuck Herd's fingertip 72-yard reception from Tom Shuman in the 1974 Orange Bowl.

In his final game as a Nittany Lion, senior linebacker Nate Stupar made a game-high 12 tackles (seven solo), the second-highest total of his career. Linebacker Gerald Hodges recorded nine tackles and safety Drew Astorino had eight stops. Senior All-America tackle Devon Still was limited by turf toe suffered in practice days before the game.

Houston	17	7	3	3	_	30
Penn State	0	7	7	0	_	14

H-Edwards, 40, pass from Keenum (Hogan kick); H-Hogan, 35, FG; H-Johnson, 8, pass from Keenum (Hogan kick); PS-Green, 6, run (Fera kick); H-Edwards, 75, pass from Keenum (Hogan kick); H-Hogan, 38, FG; PS-Brown, 69, pass from Bolden (Fera kick); H-Hogan, 22, FG.

Team Statistics	PS	Н
First Downs	14	25
Total Net Yards	306	600
Yards Rushing	169	68
Yards Passing	137	532
Passes (Comp-Att-Int)	7-27-3	45-69-0
Punts-Average	9-41.6	6-42.5
Fumbles-Lost	2-0	0-0
Penalties-Yards	6-55	6-55

# **Individual Statistics**

# Rushing

PENN STATE-Green 15 for 63, 1 TD; Redd 14 for 53; Belton 6 for 38; Bolden 6 for 16; Smith 2 for 0; team 1 for (-1).

HOUSTON-Sims 6 for 39; Hayes 2 for 20; Keenum 7 for 10; team 1 for (-1).

# Passing

PENN STATE-Bolden 7 of 26, 137 yds., 1 TD, 3 Int.; Belton 0 of 1. HOUSTON-Keenum 45 of 69, 532 yds., 3 TD.

# Receiving

PENN STATE-Smith 2 for 49; Green 2 for 6; Brown 1 for 69, 1 TD; Haplea 1 for 12; Suhey 1 for 1.

HOUSTON-Johnson 12 for 148, 1 TD; Edwards 10 for 228, 2 TD; Carrier 9 for 44; Williams 6 for 58; Sims 5 for 30; Smith 2 for 13; Hayes 1 for 11

Attendance: 46,817

# 2014 PINSTRIPE: December 27, 2014

Sam Ficken hit a pair of pressure filled kicks to send Penn State to a 31-30 overtime win over Boston College in the New Era Pinstripe Bowl.

Ficken, who used Derek Jeter's old locker, converted a 45-yard field goal with just 20 seconds left in regulation to tie the game, 24-24, and was true on the game-winning extra point to lift Penn State to the win.

Christian Hackenberg earned MVP honors after he produced one of the finest passing games in Penn State bowl history. He set or tied nine Penn State bowl game records, including completions (34), attempts (50), passing yards (371), total offense (371) and offensive plays (58).

The Nittany Lions scored first on Hackenberg's 72-yard TD pass to Chris Godwin down the right sideline with 5:22 left in the first. The play is tied for the longest pass in Penn State's illustrious bowl history, tying the Tom Shuman to Chuck Herd connection in the 1974 Orange Bowl.

Murphy found Shakim Phillips in the corner end zone for a 19-yard touchdown and a 14-7 lead early in the third. He then showed he could also score using his feet with a 40-yard dash that put the Eagles ahead 21-7.

That is when Hackenberg went to work on the Eagles defense. He led Penn State on a six-play, 63-yard scoring drive that ended with a Geno Lewis 7-yard touchdown grab with no time left in the third quarter to pull Penn State within seven points, 21-14.

Hackenberg threw his third touchdown pass of the game, a toss over the middle to Hamilton that threaded the needle to tie the game with 6:48 left in the fourth quarter.

Mike Knoll put the Eagles back in the led, 24-21, on a 20-yarder with 2:10 left in the fourth, which set up Ficken's game-tying kick with 0:20 remaining.

Murphy hit David Dudeck for a 21-yard TD pass on Boston College's overtime drive, but Knoll missed the extra point for the Eagles and that was the opening Penn State needed to complete its comeback.

In overtime, Hackenberg arched a perfect ball into the hands of Carter for a 10-yard touchdown. Carter's first TD grab of the season set up Ficken's automatic kick that sent the Nittany Lions dancing on top of the Yankees' dugout.

Boston College	7	0	14	3	6 — 30
Penn State	7	0	7	10	7 — 31

PS-Godwin, 72, pass from Hackenberg (Ficken kick); BC-Hilliman, 49, run (Knoll kick); BC-Phillips, 19, pass from Murphy (Knoll kick); BC-Murphy, 40, run (Knoll kick); PS-Lewis, 7, pass from Hackenberg (Ficken kick); PS-Hamilton, 16, pass from Hackenberg (Ficken kick); BC-Knoll, 20, FG; PS-Ficken, 45, FG; BC-Dudeck, 21, pass from Murphy (kick failed); PS-Carter, 10, pass from Hackenberg (Ficken kick).

Team Statistics	PS	ВС
First Downs	25	16
Total Net Yards	453	386
Yards Rushing	82	289
Yards Passing	371	97
Passes (Comp-Att-Int)	34-50-0	11-20-0
Punts-Average	6-34.5	6-38.3
Fumbles-Lost	2-2	0-0
Penalties-Yards	10-60	9-97

#### **Individual Statistics**

#### Rushing

PENN STATE-Lynch 17 for 75; Belton 3 for 8; Hackenberg 8 for 0; Blacknall 1 for (-1).

BOSTON COLLEGE-Hilliman 25 for 148, 1 TD; Murphy 11 for 105, 1 TD; Willis 4 for 19; Outlow 5 for 15; team 1 for 2.

#### **Passing**

PENN STATE-Hackenberg 34 of 50, 371 yds., 4 TD.

BOSTON COLLEGE-Murphy 11 of 19, 97 yds., 2 TD; team 0 of 1.

#### Receiving

PENN STATE-Godwin 7 for 140, 1 TD; Lewis 7 for 82, 1 TD; Hamilton 7 for 51, 1 TD; Carter 3 for 30, 1 TD; James 3 for 27; Belton 3 for 14; Lynch 3 for 12; Blacknall 1 for 15.

BOSTON COLLEGE-Phillips 3 for 40, 1 TD; Outlow 3 for 18; Crimmins 2 for 8; Dudeck 1 for 21, 1 TD; Alston 1 for 6; Bordner 1 for 4.

Attendance: 49,012 (Pinstripe Bowl record)



# 2016 TAXSLAYER: January 2, 2016

Facing a 21-point deficit in the third quarter, Penn State rallied to within a touchdown of Georgia, but the Nittany Lions ran out of time as the Bulldogs held on, 24-17, to win the 71st annual TaxSlayer Bowl.

Leading 24-17, Georgia tried to ice the game with less than two minutes remaining by going for it on fourth-and-2 from the Penn State 23. Jason Cabinda and Garrett Sickels stuffed Georgia's Keith Marshall for a 2-yard loss, giving the Nittany Lions a chance to tie the game with a touchdown and extra point with 1:52 remaining.

Redshirt freshman quarterback Trace McSorley, who entered the game midway through the second quarter after quarterback Christian Hackenberg left with an injury, led the Nittany Lions to the Georgia 39 with eight seconds remaining, but his Hail Mary pass attempt was batted down near the goal line.

McSorely finished completing 14-of-27 pass attempts for 142 yards and two touchdowns while also rushing seven times for 31 yards. Godwin caught six passes for 133 yards, finishing the season with 1,101 receiving yards.

Georgia took a 24-3 lead on a Sony Michel touchdown run with 4:15 remaining in the third quarter, but the Lions started their rally on the next drive, scoring their first touchdown on the first play of the fourth quarter on fourth down, capping a 10-play, 75-yard touchdown drive. A 21-yard completion to Godwin on third-and-6 moved the Lions to midfield and a 29-yard rush by Saquon Barkley to the Georgia 15 setup the drive. Facing fourth-and-12, McSorley found Geno Lewis just inside the right sideline in the end zone following the final quarter break.

Both teams would punt and Penn State forced another Bulldog punt before finding the end zone again. A 20-yard run by Barkley started the seven-play drive, and a leaping catch by DaeSean Hamilton for a 20-yard touchdown capped it with 6:14 remaining.

Georgia was able to run 4:15 off the clock on its ensuing possession, and withstood Penn State's final rally.

Penn State	0	3	0	14	— 17
Georgia	3	14	7	0	— 24

G-Morgan, 44, FG; PS-T. Davis, 34, FG; G-M. Mitchell, 44, pass from Godwin (Morgan kick); G-Godwin, 17, pass from Lambert (Beless kick); G-Michel, 21, run (Beless kick); PS-Lewis, 17, pass from McSorley (T. Davis kick); PS-Hamilton, 20, pass from McSorley (T. Davis kick)

Team Statistics	PS	G
First Downs	16	17
Total Net Yards	401	327
Yards Rushing	120	166
Yards Passing	281	161
Passes (Comp-Att-Int)	22-42-1	12-23-0
Punts-Average	6-36.5	7-38.1
Fumbles-Lost	1-0	1-0
Penalties-Yards	6-39	5-45

#### **Individual Statistics**

# Rushing

PENN STATE-Barkley 17 for 69; McSorley 7 for 31; Polk 3 for 10; Lynch 1 for 4; Hackenberg 1 for 4; Scott 1 for 4; Schwan 1 for 0; team 1 for (-2).

GEORGIA-Michel 20 for 85, 1TD; K. Marshall 14 for 62; McKenzie 1 for 26; Godwin 1 for (-3); Lambert 5 for (-4).

#### Passing

PENN STATE-McSorley 14 of 27, 142 yds., 2 TD; Hackenberg 8 of 14, 139 yds., 1 INT.

GEORGIA-Lambert 10 of 20, 115 yds., 1 TD; Ramsey 1 of 2, 2 yds.; Godwin 1 of 1, 44 yds, 1 TD.

#### Receiving

PENN STATE-Godwin 6 for 133; Hamilton 5 for 71, 1 TD; Barkley 5 for 13; Lewis 3 for 53, 1 TD; Blacknall 1 for 7; Carter 1 for 3; Polk 1 for 1. GEORGIA-M. Mitchell 5 for 114, 1 TD; Godwin 4 for 34, 1 TD; Blazevich 2 for 13; Michel 1 for 0.

Attendance: 58,212

# 2017 ROSE: January 2, 2017

Penn State running back Saquon Barkley totaled a career-high 306 all-purpose yards and scored three touchdowns and wide receiver Chris Godwin caught nine passes for a career-high 187 yards and two touchdowns, but No. 9 USC rallied in the fourth quarter to win the 103rd annual Rose Bowl Game on a 46-yard field goal as time expired, 52-49.

With 101 combined points, it was the highest-scoring game in the storied history of the Rose Bowl, and both teams trailed by double-digit margins in the thriller.

No. 5 Penn State trailed USC by 13, 27-14, with 6:16 remaining in the second quarter, but scored touchdowns on four consecutive offensive plays from its final play of the first half to its first three plays of the second half, building a 42-27 lead.

Tight end Mike Gesicki caught an 11-yard touchdown pass to start the run and pull Penn State within six before the halftime break. Barkley crisscrossed the field and eluded multiple Trojan defenders for a 79-yard touchdown run on the Nittany Lions' first offensive play of the third quarter, giving Penn State its first lead of the game, 28-27. On Penn State's next possession, quarterback Trace McSorley connected with Godwin for a 72-yard touchdown pass down the sideline. A Brandon Bell interception that he returned 24 yards to the USC 3 then set up a McSorley touchdown run for a game-high 15-point advantage.

The drives ranked as three of the 12 fastest scoring drives in Rose Bowl history, with McSorley's five-second touchdown run setting a record.

Both teams would trade touchdowns before the quarter ended, resulting in a 49-35 Penn State lead, but USC would score 17 points in the fourth quarter to inch back in front.

USC	13	14	8	17	<b>—</b> 52
Penn State	0	21	28	0	<del> 49</del>

USC-Burnett, 26, pass from Darnold (Boermeester kick); USC-Boermeester, 22, FG; USC-Boermeester, 44, FG; PS-Barkley, 24, run, (Davis kick); USC-Burnett, pass from Darnold (Boermeester kick); PS-Godwin, 30, pass from McSorley (Davis kick); USC-Rogers, 3, pass from Darnold (Boermeester kick); PS-Godwin, 70, pass from McSorley (Davis kick); PS-Barkley, 79, run (Davis kick); PS-Godwin, 72, pass from McSorley (Davis kick); PS-McSorley, 3, run (Davis kick); USC-Smith-Schuster, 13, pass from Darnold (Boermeester kick); PS-Barkley, 7, pass from McSorley (Davis kick); USC-Jones, 3, run (Boermeester kick); USC-Burnett, 27, pass from Darnold (Boermeester kick); USC-Boermeester, 46, FG.

Team Statistics	PS	USC
First Downs	23	33
Total Net Yards	465	575
Yards Rushing	211	122
Yards Passing	254	453
Passes (Comp-Att-Int)	18-29-3	33-54-1
Punts-Average	5-50.8	4-44.2
Fumbles-Lost	1-0	0-0
Penalties-Yards	5-56	10-85

# **Individual Statistics**

#### Rushing

PENN STATE-Barkley 25 for 194, 2 TD; McSorley 6 for 13, 1 TD; Robinson 1 for 4; Allen, Mark 1 for 0.

USC-Jones 20 for 55, 1TD; Davis 6 for 43; Darnold 5 for 20; Jackson 2 for 2; Smith-Schuster 1 for 2.

#### **Passing**

PENN STATE-McSorley 18 of 29, 254 yds., 4 TD, 3 INT. USC-Darnold 33 of 53, 453 yds., 5 TD, 1 INT.

#### Receivin

PENN STATE-Godwin 9 for 187, 2TD; Barkley 5 for 55, 1TD; Thompkins 2 for 9; Gesicki 1 for 11; 1TD; Allen, Mark 1 for (-8).

USC-Burnett 13 for 164, 3 TD; Smith-Schuster 7 for 133, 1 TD; Rogers 5 fro 42, 1 TD; Imatorbhebhe 2 for 25; Jones 2 for 3; Greene 1 for 28; Jackson 1 for 24; Ware 1 for 20; Davis 1 for 14.

Attendance: 95,128



Don Graham celebrates his sack of Miami quarterback Vinny Testaverde in the 1987 Fiesta Bowl.



Saquon Barkley had a Penn State bowl-record 194 rushing yards and finished with 306 all-purpose yards to become the fourth player in program history to reach the 300-yard plateau in a game.

# PENN STATE ATHLETICS: A NATIONAL LEADER IN COMPREHENSIVE EXCELLENCE



2017 NCAA Wrestling Champions

# 2016-17 HIGHLIGHTS

- Penn State was No. 8 in the final NACDA Learfield Directors' Cup standings, earning its 12th Top 10 finish in the 24 years of the program. The Nittany Lions have earned four Top 10 finishes in the past five years, their best stretch since also doing so from 1998-99 through 2002-03. Penn State is among only nine programs nationwide to have finished in the Top 25 in all 24 final Directors' Cup rankings.
- Penn State was No. 7 in the Learfield Directors' Cup final fall standings, improving three spots from its 2015-16 fall finish.
   The Nittany Lions and Stanford are the only schools with 10 consecutive Top 10 finishes after the fall sports season. Penn State has placed in the fall Top 10 in 20 of the 24 years of the Directors' Cup.
- Director of Athletics Sandy Barbour was recognized for the Nittany Lions' outstanding 2016-17 with her selection for the NACDA AD of the Year Award. Barbour was one of four FBS Athletic Directors to be recognized at the NACDA Convention. During Sandy Barbour's initial three years of leading Penn State Athletics, its student-athletes have earned the five highest semester 3.0 grade-point average totals. The Nittany Lions have captured four NCAA Championships in women's soccer, women's volleyball and wrestling and won 20 conference championships and tournament titles (15 Big Ten, 5 EIVA).

# TEAM CHAMPIONSHIPS AND HIGH FINISHES

- The Nittany Lions earned one NCAA Championship, and nine conference titles in 2016-17, including seven Big Ten Championships. The wrestling squad captured its second consecutive and sixth national championship in the past seven years, crowning five individual national champions. The women's lacrosse team advanced to the NCAA semifinals for the second consecutive year.
- The Nittany won Big Ten titles in field hockey, football, women's soccer, women's indoor track and field, wrestling (regular season), men's hockey and men's outdoor track and field, the program's first. The Nittany Lions' 31 Big Ten titles since the fall of 2012 are second in the conference.
- Penn State's seven Big Ten Championships in seven different sports led all Big Ten institutions. The Nittany Lions' seven Big Ten titles overall ranked third-highest in school history.
- Twenty-one Penn State programs competed in their respective NCAA Championships and the football team won the Big Ten Championship and played in the Rose Bowl for a total of 22 squads (out of 31). A total of 29 teams participated in postseason competition.
- 11 Nittany Lion programs finished No. 10 nationally or higher
  in their respective NCAA Championship/Football post-season:
  wrestling (1st), women's lacrosse (NCAA semifinals), men's
  volleyball (T 5th), men's hockey (NCAA quarterfinals), football
  (7th), men's gymnastics (T 7th), men's and women's fencing
  (7th), field hockey (T 9th), men's lacrosse (T 9th) and women's
  indoor track and field (T 10th).



# CHAMPIONSHIPS: 85 TOURNAMENT TITLES: 21

#### 1992-93

Women's Volleyball (sc)

#### 1993-94

Women's Basketball (sc) Field Hockey Men's Soccer Women's Volleyball

# 1994-95

Football Women's Basketball (sc/t)

#### 1995-96

Baseball Women's Basketball (t) Field Hockey (t)

#### 1000 07

Field Hockey (t) Women's Volleyball (sc)

## 1997-98

Field Hockey (sc/t) Women's Volleyball (sc)

#### 1998-99

Field Hockey (s/t) Women's Soccer (s/t) Women's Volleyball Men's Swimming & Diving

#### 1999-2000

Women's Volleyball Women's Soccer Women's Basketball

# 2000-01

Women's Soccer (s/t)

# 2001-02

Women's Soccer (s/t) Women's Swimming & Diving

## 2002-03

Women's Basketball (s) Men's Gymnastics Men's Soccer (s) Women's Soccer (s)

# 2003-04

Women's Basketball (s) Women's Soccer (s) Women's Indoor Track & Field Women's Volleyball

#### 2004-05

Women's Soccer (s) Women's Volleyball Women's Swimming & Diving

# 2005-06

Field Hockey (s)
Football
Men's Soccer
Women's Soccer (s)
Women's Swimming & Diving
Women's Volleyball

#### 2006-07

Women's Soccer (s/t) Women's Volleyball

#### 2007-08

Men's Gymnastics Women's Soccer (s) Women's Outdoor Track & Field Women's Volleyhall

#### 2008-09

Field Hockey (s) Football (sc) Women's Soccer (s/t) Women's Outdoor Track & Field Women's Volleyball

## 2009-10

Women's Cross Country Women's Soccer (s) Women's Indoor Track & Field Women's Outdoor Track & Field Women's Volleyball

#### 2010-11

Women's Soccer (sc) Women's Volleyball Wrestling (t)

# 2011-12

Women's Basketball Field Hockey (t) Women's Soccer Wrestling (sc/t)

# 2012-13

Women's Basketball (s) Field Hockey (s/t) Men's Soccer (sc) Women's Occer Women's Outdoor Track & Field Women's Volleyball Wrestling (t)

#### 2013-14

Field Hockey (sc) Men's Soccer (s) Women's Basketball (sc) Women's Indoor Track & Field Women's Volleyball Women's Volleyball Wrestling (sc/t)

# 2014-15

Men's Gymnastics (t) Women's Lacrosse (t) Women's Soccer (s)

# 2015-16

Women's Soccer (sc/t) Women's Cross Country Wrestling (sc/t)

# 2016-17

Field Hockey (t)
Women's Soccer (sc)
Football
Men's Hockey (t)
Wrestling (s)
Women's Indoor Track & Field
Men's Outdoor Track & Field

Key for sports with both season and championship tournament or meet.

- s season champions
- sc season co-champions
- t tournament/meet champions



# PFNN STATE

- Led by an NCAA Championship record-tying five national champions, the Penn State wrestling team was dominant in winning its second consecutive and sixth NCAA title in the past seven years. Directed by Coach Cael Sanderson, the Nittany Lions scored a school record 146.5 points to easily surpass runner-up Ohio State's total of 110 points.
- The 2017 Hodge Trophy recipient as the nation's top wrestler, Zain Retherford captured his second consecutive 149-pound crown, finishing the season 28-0 and earning the NCAA Championships Outstanding Wrestler. Jason Nolf (27-0) won the 157-pound title, and was joined by Vincenzo Joseph (165), Mark Hall (174) and Bo Nickal (184) as the Nittany Lions' national champions.
- The football team won its final eight regular season games to capture the Big Ten East Division with an 8-1 record and defeated No. 6 Wisconsin, 38-31, to win its first Big Ten Championship Game. Led by James Franklin, the Sporting News National Coach of the Year and Big Ten Coach of the Year, the Nittany Lions rose to No. 5 in the final College Football Playoff rankings. Penn State was edged by No. 9 USC, 52-49, in the Rose Bowl on the final play of the game in one of the most exciting and dramatic games in the Rose Bowl's 103-year history. The Nittany Lions finished 11-3 overall and ranked No. 7.
- The women's soccer team earned a share of its 18th Big Ten Championship since the program began in 1994. Directed by Erica Dambach, the Nittany Lions participated in their 22nd consecutive NCAA Championship, advancing to the second round.
- The field hockey squad defeated top-seeded Maryland, 2-1, to capture its conference-leading seventh Big Ten Tournament title. Char Morett-Curtiss was selected Big Ten Coach of the Year for the sixth time and led the Nittany Lions to a 17-3 record and their 31st NCAA Tournament appearance.
- In its fifth year as a varsity program, the men's hockey team
  won its first Big Ten Tournament Championship and earned
  its initial NCAA Tournament berth. After defeating Union,
  10-3, the Nittany Lions advanced to the NCAA quarterfinals,
  falling to eventual national champion Denver. Led by Coach
  Guy Gadowsky, Penn State was the only Big Ten team to reach
  the NCAA quarterfinals.
- Directed by Coach John Gondak, the women's track and field team captured its fourth Big Ten Indoor Championship and the men's squad earned a program-best second place finish to post the best combined finish among all the conference squads. Dannielle Gibson won the triple jump and the Distance Medley Relay won the Big Ten crown. Gondak was selected the Big Ten Women's Indoor Coach of the Year.
- The women's team finished in a tie with Stanford for 10th at the NCAA Indoor Track & Field Championships.
- The men's track and field team made history, as the Nittany
  Lions were crowned Big Ten Outdoor Champions, earning
  their first Big Ten title in program history and doing so at
  Nittany Lion Track. Malik Moffett won the long jump and
  200 meters and was selected the Big Ten Field Athlete of the
  Championships. Isaiah Harris won the 800 meters and John
  Gondak was selected Big Ten Men's Outdoor Coach of the Year.
- The women's lacrosse squad earned it second consecutive berth in the NCAA national semifinals, falling to eventual champion Maryland. The No. 4 seed, the Nittany Lions made their 11th NCAA semifinal appearance and finished with a 17-4 record. Guided by Coach Missy Doherty, Steph Lazo was selected a first-team IWLCA All-American, Penn State's first such honoree since 2004. Madison Carter and Katie O'Donnell earned second-team All-America accolades.



2017 Big Ten Men's Hockey Tournament Champions

- The men's lacrosse team earned the program's first No.
   1 ranking after a 10-0 start and advanced to the NCAA
   Tournament for the first time since 2013. Directed by Coach
   Jeff Tambroni, the Nittany Lions tied the program record with
   12 wins and earned the No. 7 seed in the NCAA Tournament.
   Senior Nick Aponte was selected a USILA Scholar All-American.
- The men's volleyball squad, led by Coach Mark Pavlik, won the EIVA regular season and tournament titles. The Nittany Lions won the EIVA Tournament and an NCAA Championship berth for the 18th time in the last 19 years and the 30th time overall. Senior Chris Nugent was selected an AVCA second-team All-American
- The women's volleyball squad earned its 36th consecutive NCAA Championship appearance to remain one of only two schools that has played in every NCAA Women's Volleyball Championship. Seeded No. 16, the Nittany Lions advanced to the regional semifinals, falling at No. 1 seed Nebraska in a 3-2 heartbreaker. Juniors Simone Lee and Haleigh Washington earned AVCA first-team All-America honors.



2017 Big Ten Men's Outdoor Field Athlete of the Championships Malik Moffett, who won the long jump and 200-meter dash titles.

- The women's cross country team won the NCAA Mid-Atlantic Championship to advance to the NCAA Championships, where the Nittany Lions placed 18th. For the first time in the program's NCAA history, a pair of Nittany Lions Elizabeth Chikotas and Jillian Hunsberger earned All-America recognition. John Gondak was selected the USTFCCCA Mid-Atlantic Coach of the Year for the second consecutive year and Tessa Barrett was named Mid-Atlantic Regional Women's Athlete of the Year.
- The Penn State men's gymnastics team tied for seventh place at the NCAA Championships. Led by Coach Randy Jepson, freshman Stephen Nedoroscik won the NCAA pommel horse title, becoming the 54th Nittany Lion men's gymnast to win an individual national championship. Senior Leroy Clarke, Jr. and Big Ten Freshman of the Year Sam Zakutney also earned All-America honors.
- The women's basketball team advanced to the third round of the Women's NIT and finished with a 21-11 record. Sophomore guard Teniya Page earned first-team All-Big Ten honors.
- Guard Tony Carr earned a spot on the Big Ten Men's Basketball
   All-Freshman Team, becoming the fourth Nittany Lion to earn
   the distinction and the first since Jamelle Cornley in 2005-06.

# STUDENT-ATHLETE INDIVIDUAL ACADEMIC & ATHLETIC ACHIEVEMENTS

- First-team All-American Steph Lazo and NCAA champion wrestler Zain Retherford were selected Penn State's Female and Male Student-Athletes of the Year. Retherford is the seventh Nittany Lion to earn the accolade more than once since 1991-92.
- Five Nittany Lions earned CoSIDA Academic All-America® accolades in 2016-17, the school's highest total since having seven honorees in 2012-13. National champion wrestler Zain Retherford and football senior long snapper Tyler Yazujian were selected to the first team, earning CoSIDA Academic All-America® honors for the second consecutive year.
- Wrestler Jason Nolf and women's hockey team MVP Laura Bowman were named second-team CoSIDA At-Large Academic All-Americans®. Women's volleyball junior Haleigh Washington earned CoSIDA Academic All-America honors for the second consecutive year, earning a spot on the third team.
- The five CoSIDA Academic All-Americans® boosted Penn State's all-time total to 198 Academic All-Americans, which ranks No. 4 among all Division I institutions and No. 5 among all NCAA schools.

- Penn State student-athletes won six NCAA individual championships and the Nittany Lions won 14 Big Ten individual (12) or relay (2) titles.
- Junior Zain Retherford won the 2017 Hodge Trophy as the nation's top collegiate wrestler. A two-time NCAA Champion, he joined Kerry McCoy (1997) and David Taylor (2012, 2014) as Nittany Lions to win the Hodge Trophy. Retherford also was selected the Big Ten and NCAA Championships Outstanding Wrestler, the 2017 NCAA Most Dominant Wrestler and the Big Ten Wrestler of the Year.
- Sophomore Jason Nolf was selected the Big Ten Wrestler of the Year and went on to capture his first NCAA individual championship.
- Danae Rivers was named the Big Ten Women's Track & Field
  Freshman of the Year for the indoor and outdoor seasons.
  She was the first Nittany Lion to win the Big Ten indoor and
  outdoor freshman honors. Rivers joins Kim Kelly (1992) and
  Bridget Franek (2007) as the only other Penn State women to
  earn the distinction.
- Sophomore Saquon Barkley was selected the Big Ten Graham-George Offensive Player of the Year, Big Ten Ameche-Dayne Running Back of the Year, Chicago Tribune Silver Football corecipient and All-Big First Team.
- David Goodwin (men's hockey) and Abby Smucker (women's lacrosse) were selected Penn State's 2016-17 Ernest B. McCoy Memorial Award winners for their academic and athletic achievements. The two were also named Penn State's recipients of the 2017 Big Ten Medal of Honor.
- Erika Spilker (women's lacrosse) and Matt Stasiunas (men's swimming and diving) were selected Penn State's Big Ten Sportsmanship recipients for 2016-17.

# STUDENT-ATHLETE ACADEMIC ACHIEVEMENTS

 In November 2016, the NCAA released its annual graduation study of institutions across the nation, which revealed Penn State student-athletes at the University Park campus earned a Graduation Success Rate (GSR) of 89 percent compared to the 84 percent average for all Division Linstitutions for students entering from 2006-07 through the 2009-10 academic year. Seven squads posted a perfect 100 percent Graduation Success Rate.



2016 Big Ten Field Hockey Champions

- The 89 percent graduation rate is just one point off Penn State's all-time graduation record mark of 90 percent and one point higher than the 2015 GSR figure.
- The 2016 NCAA Graduation Rates Report also showed that Penn State student-athletes had a four-year federal graduation rate of 78 percent, No. 3 among Big Ten institutions and significantly above the 66 percent Division I average.
- A school record 114 Nittany Lion students graduated in May2017. The previous high had been 109 in 2013 and 2016. Through the spring semester, 142 student-athletes had earned their degrees this year, with additional students scheduled to graduate in August to conclude 2016-17.
- The NCAA reported that 18 Penn State teams earned perfect
  APR scores of 1,000 in 2015-16, up from 13 in last year's
  report and 10 squads in 2013-14, representing a 44 percent
  improvement over the past two years. A total of 22 squads
  (out of 29) equaled or surpassed their yearly APR score from
  2014-15 and 18 teams equaled or surpassed their multi-year
  (four-year) APR score from the 2016 report.

- The Penn State women's tennis team earned its 11th multiyear 1,000 Academic Progress Rate score in the 12 years the NCAA has announced multi-year data.
- A school record 145 students from the spring/at-large sports boosted Penn State to 299 Academic All-Big Ten honorees in 2016-17, tying the school mark set last year. The previous high among the spring/at-large sports was 140, also set in 2015-16.
- Student-athletes must have a 3.0 grade-point average and be a letterwinner for Academic All-Big Ten consideration.
- In each of the past five years, Penn State has had at least 275
   Academic-All-Big Ten honorees, topped by school record totals
   of 299 in 2015-16 and 2016-17.
- Penn State is second among all Big Ten institutions with 5,875
   Academic All-Big Ten honorees since 1991-92, its first year of competition in some Big Ten sports. Ohio State (36 sports) edged past the Nittany Lions during the 201 spring/at-large tabulation and has had 5,887 selections since 1991-92.

# NCAA, BIG TEN AND CONFERENCE CHAMPIONSHIP HISTORY

- Since March, 2007, Penn State is fourth in the nation with 19 NCAA Championships. Oregon, USC and Stanford are tied for first with 20. Penn State's 19 NCAA titles are nearly double the next closest Big Ten school, Ohio State, which has 10 since March 2007.
- The Nittany Lions have won 77 team national championships alltime, including six NCAA titles in the past four years.
- Penn State has won 49 NCAA Championships all-time to rank No.
   5 nationally. The Nittany Lions' total leads all institutions East of the Mississippi River. Michigan is second among Big Ten schools with 36
- Penn State has won 30 NCAA Championships since 1992-93, easily the most among Big Ten Conference institutions. Maryland is next with 23.
- Penn State has won 104 Big Ten Championships or tournament titles all-time, including seven in 2016-17 by the field hockey, football, women's soccer programs, women' indoor track, wrestling, men's hockey and men's outdoor track and field teams.
- The Nittany Lions' 31 Big Ten titles since the fall of 2012 are thirdhighest in the conference.



Stephen Nedoroscik won the NCAA pommel horse title, becoming the 54th Nittany Lion men's gymnast to win an individual championship



**Penn State's historic mission** of teaching, research, and public service — launched under the most modest of circumstances more than 150 years ago — now reaches into virtually all parts of Pennsylvania. Consider, for example, that the University now has 24 campuses across the Commonwealth, putting a Penn State education within practical reach of nearly every Pennsylvanian. In fact, more than 71 percent of Penn State's undergraduates are Pennsylvania residents.

Penn State is Pennsylvania's largest nongovernmental employer and has employees and expenditures in every one of its 67 counties. The University generates a total economic impact across the Commonwealth that surpasses \$8.5 billion annually.

Part of that impact is derived from Penn State's research program, which brings more than \$530 million in federal funds to Pennsylvania each year, and an additional \$83 million from private industry.

Penn State's outreach and online programs — ranging from 4H to Cooperative Extension, from summer camps to public broadcasting — provide educational and service programs to more than a million Pennsylvania households annually.

The University's presence throughout Pennsylvania today contrasts sharply with its humble beginnings. Chartered as a college of scientific agriculture, the institution was located in rural Centre County after James Irvin, a partner in the Centre Furnace iron works (remains of which can be seen today along East College Avenue), offered to donate 200 acres of farmland for a campus.

Founding President Evan Pugh wanted the fledging institution to embody a new approach to higher education that blended classical studies with subjects that had practical value. He joined similar visionaries in other states in convincing Congress to pass the Morrill Land-Grant Act in

Eric J. Barron took the helm of Pennsylvania's flagship public university on May 12, 2014, arriving from Florida State University, where he had been president for four years. No stranger to Penn State, he had served on the faculty of the College of Earth and Mineral Sciences and as dean of the college.



Dr. Barron returned to Penn

State from his presidency at Florida State, bringing with him nearly 35 years of leadership experience in academic administration, education, research and public service, and a track record as a talented manager of fiscal policy within large and complex institutions.

As leader of Penn State, Dr. Barron oversees a research enterprise of more than \$836 million and 24 campuses, including two law schools and a College of Medicine in Hershey, Pa., as well as an internationally-recognized online educational enterprise known as the World Campus. Penn State's current enrollment is approximately 99,000 students, and it boasts the world's largest dues-paying alumni association.

# PENN STATE UNIVERSITY A Land Grant Institution

1862. The act gave individual states tracts of federal land to sell; the proceeds supported colleges that agreed to include engineering, science and the liberal arts as well as agriculture in their course of studies. In 1863, the Pennsylvania legislature designated Penn State the Commonwealth's sole land-grant institution. The lawmakers in effect bestowed on the privately incorporated college a public character. In return for state support, the institution assumed obligations of teaching, research and service that are normally associated with publicly owned land-grant universities in other states.

By the 1890s Penn State was making its mark. It ranked among the nation's 10 largest undergraduate engineering schools, a distinction it still holds. It established one of the nation's first collegiate agricultural experiment stations, and Professor Whitman Jordan's pioneering research on using fertilizers for soil enrichment had global impact on crop yields.

Penn State in 1871 became one of the first land-grant schools in the Northeast to admit women, graduated its first international student in 1890, and its first African-American student in 1905.

In the early 1900s, President Edwin E. Sparks supported a number of efforts to "carry the college to the people," as he liked to say. Technical institutes were established in various locations statewide for engineering education, beginning with an evening school in Allentown in 1910. In 1912, Penn State helped create a system of county agents in agriculture and home economics. Today, the Penn State World Campus, with its "anywhere, anytime" learning through the Internet, builds on that outreach tradition.

But undergraduate education remained foremost. Enrollment surpassed 5,000 students by 1936, including those attending several undergraduate centers that were created for students who, in the depths of the Great Depression, could not afford to leave their hometowns to

get a college education. The centers offered the first year of baccalaureate studies and were the predecessors of today's statewide system of campuses. Thanks to this innovative approach to higher education, Penn State in the 1930s became Pennsylvania's largest single source of baccalaureate degrees, a distinction it holds to this day.

Following World War II, Penn State underwent unprecedented expansion, first to meet the needs of returning military veterans and later to accommodate the Baby Boom generation. Total enrollment at all Penn State campuses climbed to 40,000 by 1970.

The University also emerged on the national scene as a research powerhouse in fields as diverse as dairy science, acoustics, psychology and diesel engineering. The expansion of research went hand in hand with a steady increase in the number of graduate students. The University awarded its first graduate degree — a master's degree in scientific agriculture — in 1862, and the Graduate School was established in 1922. But overall graduate enrollment remained modest until the 1950s, then swelled steadily. The Graduate School has awarded to date approximately 130,000 master's, doctoral and other advanced degrees.

The University Park campus is Penn State's administrative and research hub. In addition, there are 19 primarily undergraduate campuses; Penn State Health Milton S. Hershey Medical Center and the College of Medicine; the Pennsylvania College of Technology; Penn State Law: Dickinson Law; the Penn State Great Valley School of Graduate Professional Studies; and the Penn State World Campus.

To date, Penn State has awarded more than 800,000 degrees, hallmarks of an educational experience second to none in quality. In addition, Penn State alumni — including 340,000 in Pennsylvania alone — have job- and social-networking opportunities that no other college or university in the Commonwealth can surpass.

# PRESIDENT ERIC J. BARRON

During his tenure as president of Penn State, Dr. Barron has made access and affordability; student engagement; economic development; job creation and student career success; technology and diversity and demographics priorities. His Invent Penn State initiative aims at ramping up investment in economic development and student career success. By leveraging the size and broad research strengths of the University, Dr. Barron has made it a goal that Penn State will be a driver for job creation, entrepreneurship, and economic development, and will accelerate the transfer of new ideas into useful products and processes that encompass a broad range.

Since its inception, Invent Penn State has partnered with the University's campuses across the Commonwealth to open 17 innovation hubs available to the surrounding communities. Since opening, the hubs have accelerated more than 50 startups, supported more than 1,000 entrepreneurs, and hosted nearly 100 events and pitch competitions.

As part of his fiscal duties, Dr. Barron has pursued various costsaving measures and increased revenue for Penn State; embarked on efficiency initiatives of more than \$115.9 million; and implemented budget cuts and recycling of University dollars that have averaged over \$23 million per year for more than a decade.

Dr. Barron earned a bachelor of science degree in geology at Florida State in 1973 before moving on to the University of Miami, where he earned master's and doctoral degrees in oceanography. Dr. Barron spent 20 years of his career at Penn State, serving as dean of the College of Earth and Mineral Sciences from 2002-06, and as founding director of the Earth System Science Center, one of the first major initiatives focused on the total study of Earth as a system. He also had a simultaneous appointment as director of the Earth and Mineral Sciences Environment Institute. In 1999, he was named Distinguished Professor of Geosciences at Penn State.

An accomplished scientist with a long background in atmospheric research, Dr. Barron served as director of the National Center for Atmospheric Research (NCAR) and as dean of the Jackson School of Geosciences at the University of Texas at Austin. Early in his career he was a postdoctoral research fellow and scientist at the National Center for Atmospheric Research in Boulder, Colorado.

# ATHLETIC DIRECTOR SANDY BARBOUR

Sandy Barbour began her leadership of the Penn State Intercollegiate Athletics program in August, 2014 and she has rapidly made a dynamic impression on one of the nation's most successful and comprehensive athletic departments. President Eric J. Barron named Barbour the Nittany Lions' ninth Director of Athletics after serving 10 years



as Director of Athletics at the University of California.

Barbour brought to Penn State more than 30 years of varied experiences as a collegiate administrator and coach, with a demonstrated record of championships, academic success, innovation, facility modernization and revenue growth. She directs one of the nation's most comprehensive and successful athletic programs that boasts an NCAA Graduation Success Rate of 89 percent, with 31 sports and an Intercollegiate Athletics staff of approximately 300, whose mantra is preparing students for a lifetime of impact.

It did not take long for Barbour to begin implementing her vision for Penn State Intercollegiate Athletics and creating conditions for success for the department's "Why" — the approximately 800 Nittany Lion student-athletes.

Six months after arriving at Penn State, she announced a reorganization of ICA that introduced a more vertical structure to encourage communication and collaboration across functional units and sports. Four administrative divisions were formed: studentathlete performance, health and welfare; internal and external operation, administration and business and finance.

Midway through 2015, Penn State Athletics launched a wideranging strategic planning process and conducted a series of town hall meetings. Students, faculty and staff, alumni, donors and the public were presented with some of the initial findings of the project and had an opportunity to provide feedback. The project helped determine strategies and priorities for the formalized 2017-21 strategic plan.

One of the nation's most highly-respected athletic directors, Barbour also is overseeing a comprehensive facilities master plan that was announced in March 2017. Penn State partnered with Populous, one of the world's leading architecture and sport event planning firms, to collaborate on programming, developing and producing a comprehensive facilities master plan to provide a 20-year road map for addressing current and long-term needs for all of the Nittany Lions' facilities (competition, practice, performance enhancement and training).

Less than two months after the facilities master plan was unveiled, Penn State announced a \$3.55 million gift from men's lacrosse letterman and graduate Ken Panzer and his business partner, Jordan Kaplan, to launch construction on a new lacrosse facility. The project will transform the Penn State Lacrosse Field to become one of the top lacrosse venues in the nation. Construction on Panzer Stadium is expected to begin prior to the start of the 2017 fall semester.

# AD of the Year Recipient in 2016-17

Barbour's leadership was recognized with her selection for the prestigious National Association of Collegiate Directors of Athletics (NACDA) Under Armour AD of the Year Award in 2016-17, having directed Penn State to nine conference championships and one NCAA title. The current chair of the Big Ten Athletics Directors, she was among four Football Bowl Subdivision (FBS) Athletic Directors to be honored at the annual NACDA Convention.

During the past year, Barbour also has overseen additional utilization of ICA's physical assets, resulting in the first NHL pre-season game in Pegula Ice Arena and the initial concert in Beaver Stadium — the Happy Valley Jam. A second NHL pre-season contest, featuring the Buffalo Sabres against the Pittsburgh Penguins, is set for September 2017.

# **Academic Excellence Among Record-Setting Achievements**

Penn State student-athletes have delivered record-setting academic performances during Barbour's initial three years, including the five highest semester 3.0 grade-point average totals in school history. During the 2016 fall semester, a school record 24 Penn State squads, powered by 498 student-athletes, earned at least a 3.0 grade-point average. A total of 223 Nittany Lion students posted at least a 3.5 GPA last fall to garner Dean's List honors.

A school record 114 student-athletes graduated this past May, bringing the 2016-17 total to 142 graduates, with more students on schedule to earn their degrees in August.

Under Barbour's leadership, 18 Penn State squads earned perfect NCAA Academic Progress Rate (APR) scores of 1,000 in 2015-16, up from 13 the previous year. A school record 299 student-athletes garnered Academic All-Big Ten accolades in 2015-16 and 2016-17, including record totals among the winter and spring/at-large sports the past two years.

Five student-athletes were selected CoSIDA Academic All-Americans in 2016-17 and Nittany Lion students combined to spend more than 6,200 hours involved in community engagement. During Barbour's tenure, 12 Nittany Lion student-athletes have earned CoSIDA Academic All-America accolades to keep Penn State among the nation's Top 5 nationally in all-time honorees.

The first facility project completed under Barbour's direction is one she is particularly proud of — the conversion of the Greenberg Sports Complex to the new Morgan Academic Center. Advising, tutoring, computer labs, group study areas and meeting rooms for student-athletes previously were located in four separate locations on campus. The 2016 completion of the MAC provided a central and expanded academic and student welfare hub for Penn State's 800 student-athletes and will assist in keeping academic services and the academic performance of Nittany Lion student-athletes at the forefront among the nation's premier Division I institutions.

Early in her tenure at Penn State, Barbour made a gift of \$100,000 for the Morgan Academic Center project, with a portion of her donation used to create a One Button production studio where students can record a speech or presentation and review it prior to delivering in class.

# Seven Big Ten Championships in 2016-17

The Nittany Lions won seven Big Ten Championships or tournament titles in seven sports in 2016-17, the most of any Conference institution. Penn State's seven Big Ten Championships were the third-highest total in school history (nine conference titles overall). During Barbour's three-year tenure, the Nittany Lions have won 15 Big Ten titles and five EIVA crowns for a total of 20 conference championships. Under Barbour's leadership, the Nittany Lions have captured four NCAA Championships in women's soccer, women's volleyball and wrestling.

In 2016-17, Penn State captured its second consecutive NCAA Wrestling Championship (sixth in seven years) and won Big Ten titles in field hockey, football, women's soccer, women's indoor track and field, wrestling (regular season), men's hockey and men's outdoor track and field. The Nittany Lion football team won its first Big Ten title since 2008 in its initial appearance in the Big Ten Championship Game, rallying from a 28-7 deficit to beat Wisconsin, 38-31, and earn a berth in the Rose Bowl

Penn State student-athletes won six NCAA individual national championships and 13 Big Ten individual crowns in 2016-17 and Zain Retherford won the Hodge Trophy as the nation's top wrestler. A total of 22 Penn State squads participated in their respective NCAA Championship or bowl game.

Penn State placed No. 8 in the final Learfield Directors' Cup standings for 2016-17, earning its second Top 10 finish under Barbour and fourth in the past five years.

# Recognized by Forbes Among Top Executives in Sports

In December 2015, Forbes recognized Barbour twice among the top executives in sports. Barbour was named one of the Top 25 Most Powerful People in College Sports, ranking among six Athletic Directors and two female administrators on the list. Forbes said that Barbour "has developed a reputation for being one of the most forward-thinking administrators in all of college sports."

Forbes also selected Barbour No. 11 among the Most Powerful Women in Sports. She was among four executives listed who work primarily in intercollegiate athletics and was the highest ranked Athletic Director — No. 2 overall in college sports.

#### Pair of NCAA Championships and Five Big Ten Crowns Highlight 2015-16

In 2015-16, Barbour saw the Nittany Lions capture NCAA Championships in women's soccer and wrestling and five Big Ten titles in women's cross country, women's soccer and wrestling. The women's lacrosse team advanced to the NCAA semifinals for the first time since 1999 and was among six Nittany Lion programs that finished No. 6 nationally or higher in their respective NCAA Championship. Penn State student-athletes won four NCAA individual national championships and seven Big Ten individual crowns in 2015-16 and Raquel Rodriguez earned the MAC Hermann Trophy as collegiate soccer's top female player.

During the 2015 fall semester, a school record 516 Nittany Lions earned at least a 3.0 grade-point average, breaking the mark of 500 set the previous fall semester. Among the 516 students, a total of 234 garnered Dean's List honors for earning a 3.5 GPA or higher, the program's second-highest total (241 in 2014 fall semester).

A record-tying 23 teams earned a semester GPA of 3.0 or higher and combined for an overall 3.11 GPA during the 2015 fall semester. The 516 student-athletes with a 3.0 GPA represented 63 percent of Penn State's 822 students enrolled during the fall of 2015.

Penn State finished No. 20 in the 2015-16 Learfield Directors' Cup standings, 18 Nittany Lion squads competed in their respective NCAA Championships and the football team played in the TaxSlayer Bowl.

## NCAA Championship and Three Big Ten Crowns Highlight 2014-15

Barbour began her tenure in Happy Valley with a pair of championships during the 2014 fall semester and two more titles in the spring. The women's volleyball team captured its second consecutive NCAA Championship and the women's soccer squad earned the Big Ten crown during the fall. In the spring, the men's symnastics team captured the Big Ten title in front of an enthusiastic Rec Hall crowd, the women's lacrosse squad won the inaugural Big Ten Women's Lacrosse Tournament and men's volleyball captured the EIVA regular season and tournament titles.

Penn State finished No. 8 in the 2014-15 Learfield Sports Directors' Cup standings to cap Barbour's first year. Twenty Nittany Lion squads competed in their respective NCAA Championships, the football team won the New Era Pinstripe Bowl, and 30 teams participated in post-season competition. Nine Penn State teams advanced to or finished in the Top/Elite 8 of their respective NCAA Championship in 2014-15. The Nittany Lions also captured individual NCAA titles in men's fencing, men's gymnastics and wrestling.

Penn State student-athletes delivered record-setting academic performances during Barbour's inaugural year, including the two highest 3.0 grade-point totals in a semester in school history at the time. During the 2014 fall semester, a school record 500 Nittany Lions earned at least a 3.0 grade-point average. Another mark was broken with 241 student-athletes garnering Dean's List honors by posting a GPA of 3.50 or higher.

The 2014-15 academic year was punctuated with the selection of wrestling national champion Matt Brown as the CoSIDA Academic All-American of the Year for all sports.

In 1996, Barbour was appointed Tulane's director of athletics at age 36, and during her three years overseeing the program, Green Wave teams won 12 conference championships. In her first year in the position, the school captured four conference titles, a feat never before accomplished in Tulane history. She also hired Tommy Bowden as head football coach during her first year. Bowden proceeded in 1997 to post the Green Wave's first winning season (7-4) in 16 years, and then directed the school to a 12-0 record, a Conference USA championship and a No. 7 national ranking the following season as the 1998 Liberty Bowl champions. Barbour was recruited to Tulane as an associate athletic director in 1991.

Born in Annapolis, Md., Barbour grew up in a military family. Her father was a career aviator in the U.S. Navy, and her family lived in various U.S. locations as well as in Western Europe during her childhood.

Barbour graduated cum laude in 1981 with a B.S. degree in physical education from Wake Forest University, where she was a four-year letterwinner and served as captain of the field hockey team. She also played two seasons of women's basketball for the Demon Deacons.

Barbour earned advanced degrees at the University of Massachusetts (an M.S. in sports management in 1983) and Northwestern's Kellogg School of Management (an MBA in 1991). Barbour's career in intercollegiate athletics began as a field hockey assistant coach and lacrosse administrative assistant at Massachusetts in 1981

Between master's programs, Barbour served as assistant field hockey and lacrosse coach at Northwestern from 1982-84. She also held the position of director of recruiting services during that period, before being promoted to assistant athletic director for intercollegiate programs in 1984, a position she held until 1989.

Prior to joining Tulane, Barbour worked in programming and production for FOX Sports Net in Chicago during the summer of 1990.



# ATHLETIC DEPARTMENT STAFF



**Phil Esten**Deputy Director of Athletics,
Chief Operating Officer



Charmelle Green
Senior Associate Athletics Director for
Student-Athlete Performance, Health &
Welfare/SWA



**Lynn Holleran**Senior Associate Athletics Director,
Administration



**Rick Kaluza**Senior Associate Athletics Director,
Finance & Business Operations



Rand Allison Manager of Network & Information Services



**Dave Baker** Associate Athletics Director, Business Operations



Andy Banse
Assistant Athletics Director,
Compliance



Mark Bodenschatz Associate Athletics Director, Facility & Event Operations Management



**Bob Boland** Athletics Integrity Officer



**Cory Chapman** Assistant AD & GM of Beaver Stadium & Pegula Ice Arena



Herb Combs Assistant Athletics Director, Outdoor Athletic Facilities



Michael Cross
Assistant Athletics Director,
New Business Development



Michelle Davidson
Director of Stewardship
& Events, Nittany Lion Club



Kirk Diehl Director of the Varsity'S' Club



**Keith Embray** Assistant Athletics Director, Student-Athlete Welfare & Dev.



Joe Foley
Senior Associate AD for
Advancement



**Jeff Garner**Assistant Athletics Director,
Ticketing Sales & Service



**David Hamilton**Asst. Athletics Director, Applied Health & Performance Science



**Joe Hughes** General Manager, Penn State Golf Courses



**Jenn James**Assistant Athletics Director,
Event Management



**Curtis Johnson**Big Ten Advisory Commission
Representative



**Brad Keen**Assistant Athletics Director,
Marketing



**Tom McGrath** Associate Athletics Director, Business Relations



Spencer Milne Assistant Athletics Director, Annual Giving



Russ Mushinsky Director, Morgan Academic Support Center for Student-Athletes



**Jim Nachtman** Assistant Athletics Director, Media & Video Production



**Doug Nelson** General Manager, Penn State Sports Properties



**Jeff Nelson** Associate Athletics Director, Strategic Communications



Stephanie Petulla Assistant Athletics Director, Creative Services & Brand Management



**Dennis Scanlon** NCAA Faculty Representative



Matt Stolberg Associate Athletics Director, Compliance



Mark Wharton Associate Athletics Director, Development



**Bobby White**Director of Club & Suites



**Curtis White** Head Coach, Spirit Squad



Andrea Wickerham Assistant Athletics Director, Human Resources



**Heather Wilson** Executive Assistant, Director of Athletics

# PENN STATE HEAD COACHES



Sarah Brown Women's Gymnastics



**Chris Cagle**Women's Tennis



Patrick Chambers Men's Basketball



Rob Cooper Baseball



Erica Dambach Women's Soccer



Missy Doherty Women's Lacrosse



James Franklin Football



**Guy Gadowsky** Men's Hockey



**Wes Glon** Men's & Women's Fencing



John Gondak Men's & Women's Cross Country and Track & Field



Randy Jepson Men's Gymnastics



Josh Kampergal Women's Hockey



Amanda Lehotak Softball



Charlene Morett-Curtiss Field Hockey



**Tim Murphy**Men's & Women's
Swimming & Diving



**Greg Nye** Men's Golf



Mark Pavlik Men's Volleyball



**Russ Rose** Women's Volleyball



Denise St. Pierre Women's Golf



Cael Sanderson Wrestling



Jeff Tambroni Men's Lacrosse



**Bob Warming** Men's Soccer



**Coquese Washington** Women's Basketball



**Jeff Zinn** Men's Tennis

# STRATEGIC COMMUNICATIONS Staff & Policies

#### PENN STATE STRATEGIC COMMUNICATIONS

The Penn State Strategic Communications Office is available to assist members of the media (print, television, radio, internet, etc.) with coverage of the Penn State football program.

For information regarding credentials, interviews, statistics, press conferences, etc., please call the Strategic Communications Office at 814-865-1757, visit GoPSUsports.com or e-mail Associate Director for Strategic Communications Kristina Petersen (kap18@psu.edu; 814-883-4581), Assistant Director of Strategic Communications Greg Campbell (gxc35@psu.edu) or Assistant Director of Strategic Communications Mark Brumbaugh (mgb28@psu.edu). Below are guidelines for covering Penn State during the season. Additions or changes to these policies can be found on the Communications page on GoPSUsports.com.

# **INTERVIEW POLICIES**

# **HEAD COACH JAMES FRANKLIN**

- All interview requests for Head Coach James Franklin are coordinated through Associate Director
  of Strategic Communications Kristina Petersen at kap18@psu.edu, 814-865-2497 (office) or 814883-4581 (cell).
- Coach Franklin will meet with the media each Tuesday preceding a game at 12:30 p.m. in the Beaver Stadium Media Room. Those wishing to be included on the teleconference line should contact the Strategic Communications Office. The press conference is transmitted via satellite and FTP links also will be distributed.
- Coach Franklin will participate in the Big Ten head coaches' weekly teleconference with the other 13 league coaches each Tuesday at 1:28 p.m.
- Coach Franklin will meet with the media immediately following practice on Wednesday evening.

#### PLAYERS AND ASSISTANT COACHES

- All player, assistant coach and staff interviews must be coordinated through the Penn State Strategic Communications Office and must be requested at least two weeks in advance.
- Selected players will be available each week following Coach Franklin's Tuesday press conference.
- Selected players will also be available on teleconferences on Tuesday and Wednesday.
- Selected players will also be available following practice and Coach Franklin's media availability on Wednesday evening.
- A selected assistant coach will be available via teleconference on Thursday.
- MEDIA ARE NOT PERMITTED TO CONTACT STUDENT-ATHLETES OR THEIR FAMILY ON THEIR OWN AT ANY TIME.
- Coaches' and players' phone numbers will not be given to the media. Coaches, players and their
  families should not be called directly or contacted through social media sites to arrange interviews
  or ask questions.

## POSTGAME PROCEDURE

- Coach Franklin holds a post-game press conference in the Beaver Stadium media room, which also is telecast live in the press box.
- Following the game, selected Penn State players will be brought to the Beaver Stadium media room at the conclusion of Coach Franklin's press conference. Please see a member of the Strategic Communications staff to request a player for a post-game interview.
- Penn State players and coaches will NOT do interviews on the field after the game.
- The Penn State locker room is closed, both home and away.

#### PRESS BOX, CREDENTIALS & PARKING

- Admittance to the Beaver Stadium press box is limited to working media members only.
- Credential requests must be made on www.GoPSUsports.com/media at least THREE weeks in advance of the game.
- Media credentials will be left at Press Will Call (Media Entrance) beneath the Beaver Stadium press box, unless other arrangements are made.
- · No one under 18 years of age will be issued a credential.
- Penn State is a member of the Big Ten Conference and all press box and game day policies conform to Big Ten guidelines.
- Media parking in located in lots nearby Beaver Stadium. Requests for parking should be made with credential requests. It should not be assumed that parking passes would be provided with all media credentials.
- For further information on credentials or parking, contact Kristina Petersen at kap18@psu.edu.
- THE NUMBER FOR THE BEAVER STADIUM PRESS BOX IS 814-863-1121.

#### SATELLITE TRUCK PARKING

- A limited number of spaces are available for satellite trucks. Television stations that need satellite
  truck parking are asked to contact Kristina Petersen (814-865-2497 or kap18@psu.edu) in the
  Strategic Communications Office TWO WEEKS prior to the game.
- A special parking pass is required for satellite trucks that must be picked up on Friday prior to the game or mailed to the television outlet.
- · Parking passes CANNOT be picked up at Press Will Call on game day.

#### PRESS BOX CONNECTIVITY

- · Wireless internet is available in the Beaver Stadium Press Box.
- Contact a Penn State Strategic Communications staff member for log-in information or for troubleshooting assistance.
- Any media outlet wishing to install its own telephone line should call Verizon at 800-479-1919 or 570-387-3500.
- The Verizon address for Beaver Stadium is Curtin Road, College, AHN 200, University Park, PA 16802.
   Please be sure to order a phone line for Level 3 of the press box.

## **PHOTOGRAPHERS**

- Photo passes may be issued for either the press box or the field. Credential requests must be made on www.GoPSUsports.com/media at least THREE weeks in advance of the game.
- All photographers working the field must wear a numbered photo vest.
- Photo vests are issued in the Home Team Media Room on the South end of the stadium, beginning two hours prior to game time until kickoff.
- Sideline access generally is limited to newspapers or publications staffing the two teams, national
  publications, wire services and local and national television outlets.
- Sideline photographers must follow Penn State and NCAA guidelines, which prohibits entry to the bench areas and the stands.
- A photo workroom, located on the ground level, near the visiting team tunnel, is available for working photographers and videographers.

# **RADIO/TELEVISION**

- Penn State's live television appearances are designated by the Big Ten Conference
- · Facilities are assigned in accordance with Big Ten guidelines.
- · Radio booths are available for the Penn State Sports Network and the opponent's radio network.
- · Student stations are assigned broadcast locations as available.

# STRATEGIC COMMUNICATIONS

Phone: 814-865-1757
Fax: 814-863-3165
Address: 101D Bryce Jordan Center
University Park, PA 16802
Website: GoPSUsports.com
Twitter: @gopsusports

www.GoPSUsports.com

# PENN STATE STRATEGIC COMMUNICATIONS STAFF



Kris Petersen
Associate Director of
Strategic Communications/
Primary Football Contact



Greg Campbell
Assistant Director of
Strategic Communications/
Secondary Football Contact



Mark Brumbaugh
Assistant Director of
Strategic Communications/
Secondary Football Contact



**Jeff Nelson**Associate Athletic Director,
Strategic Communications



Rose Carter
Associate Director of
Strategic Communications



Pat Donghia
Assistant Director of
Strategic Communications



**John Hanna**Assistant Director of
Strategic Communications



Will Rottler
Assistant Director of
Strategic Communications



Megan Samassa Assistant Director of Strategic Communications



**Jeff Smith** Assistant Director of Strategic Communications



**Vonda Harpster** Administrative Support Assistant

# **VISITOR'S MEDIA ROOM**

- The Visitor's Media Room is located on the West side of the stadium, near the ADA entrance.
- From the press box elevator, turn right and follow the walkway and the Visitor's Media Room will be in front of you, next to the ADA entrance.

# TRANSCRIPTION/VIDEO SERVICE

- A full transcript of Coach James Franklin's weekly press conference will be posted on GoPSUsports.
   com as soon as possible on Tuesday.
- FTP links to the weekly press conference will be distributed via email.
- FTP links to Coach James Franklin's postgame press conferences will be distributed as time permits.
- Contact Strategic Communications to be added to the FTP distribution list.

# **SOCIAL MEDIA**

- Penn State Strategic Communications is making a continued effort in 2017-18 to utilize social media
  outlets as another way of passing information to our fans and those who cover our programs.
- Penn State football's Twitter account (@PennStateFball) and Instagram feed (@PennStateFball) provide updated information and behind the scenes action.
- Additionally, you can follow primary football strategic communications contact Kristina Petersen (@ GoPSUKris) for additional news, video and statistical updates.

# **BIG TEN WEEKLY CONFERENCE CALL**

The weekly Big Ten coaches teleconferences will take place on Tuesdays and begin on Aug. 29, with the final call scheduled for Nov. 21. Please contact the Big Ten Conference communications office for call-in information.

Order of Appearance (Eastern time):

12:00 p.m. - Pat Fitzgerald, Northwestern

12:08 p.m. — Jim Harbaugh, Michigan

12:16 p.m. – Paul Chryst, Wisconsin

12:24 p.m. – Mike Riley, Nebraska

 $12:32\ p.m.-Mark\ Dantonio,\ Michigan\ State$ 

12:40 p.m. – Kirk Ferentz, Iowa

12:48 p.m. – P.J. Fleck, Minnesota

12:56 p.m. – Chris Ash, Rutgers

 $1:\!04~p.m.-Lovie~Smith, Illinois$ 

1:12 p.m. — DJ Durkin, Maryland

1:20 p.m. – Jeff Brohm, Purdue

1:28 p.m. – James Franklin, Penn State

1:36 p.m. — Urban Meyer, Ohio State

1:44 p.m. - Tom Allen, Indiana

# MISSION OF PENN STATE INTERCOLLEGIATE ATHLETICS

Consistent with the institutional mission of The Pennsylvania State University, Intercollegiate Athletics strives for excellence by offering all students model programs to develop meaningful standards of scholarship, athletic performance, leadership, community service, ethical and sportslike conduct within the institution's extant educational and social environments. Intercollegiate Athletics is committed to creating a climate for students and staff that reflects diverse values and needs; fosters an appreciation of a multicultural human society; assures equal access to opportunities without regard to personal characteristics not related to ability, and seeks greater involvement with an increasingly interdependent world.



More 55 radio stations across Pennsylvania, Maryland, New Jersey, New York and Ohio will carry Penn State football to fans throughout the Northeast this season on the Penn State Sports Network

Steve Jones and Jack Ham will team up for their 18th season as the play-by-play voice and color analyst, respectively, on the Penn State Sports Network.

The football broadcasts begin 90 minutes before kickoff with the one-hour "Dietz & Watson Tailgate Show" with host Roger Corey, along with Jones and Ham. "The Penn State Bookstore Kickoff Show," a 20-minute conversation with Head Coach James Franklin follows, before Jones and Ham bring listeners the starting lineups, health reports, field conditions and late-breaking news in the final minutes leading up to kickoff.

The broadcasts conclude with the "Pennsylvania Propane Gas Association Postgame Show" featuring locker room interviews, game statistics, stars and plays of the game, as well as scores from around the nation

"The Penn State Football Show — Presented by Pepsi," a weekly live remote radio show with Coach James Franklin and hosted by Jones and Corey is broadcast statewide from Lettermans in State College and airs Thursday evening during the football season. "Inside

# PENN STATE SPORTS NETWORK

Penn State Athletics," a three-minute daily update show hosted by Jones airs Monday through Friday on most Network affiliates; check local station for times.

All Penn State Sports Network broadcasts also can be heard via the Penn State Intercollegiate Athletics website: www. GoPSUsports.com.

The Penn State Sports Network is syndicated by Penn State Sports Properties, a property of Learfield Sports, one of the country's largest syndicators of college sports.

# Pennsylvania

Allentown/Bethlehem/Easton, WAEB-AM (790)
Altoona, WVAM-AM (1430)
Altoona/Hollidaysburg, WRKY-FM (104.9)
Apollo, WALV-AM (910)
Avoca, WILK-FM (103.1)
Bedford, WAYC-FM (100.9)
Bedford, WAYC-FM (100.9)
Bedford, WBYB-FM (103.9)
Butler, WBUT-AM (1050)
Chambersburg, WJEJ-AM (1240)
Clarion, WWCH-AM (1300) or WWCH-FM (92.7)
Coudersport, WBYB-FM (103.9)
DuBois, WZDB-FM (95.9)
Erie, WPSE-AM (1450)
Erie, WPSE-FM (107.1)

Greensburg, WAVL-FM (98.7) Harrisburg, Sports Radio-FM (96.5) Harrisburg, Sports Radio-FM (95.3) Harrisburg, Sports Radio-HD (93.5) Harrisburg, Sports Radio-AM (1400) Hazleton, WKZN-AM (1300) Johnstown, WCCL-FM (101.7) Kane, WBYB-FM (103.9) Lansdale, WNPV-AM (1440) Lebanon, WLBR-AM (1270) Lewistown, WLIU-FM (670) Lewistown, WLIU-FM (92.9) Mansfield, WOGA-FM (92.9) Mansfield, WOGA-FM (93.1) Oil City, WKQW-AM (1120) or WKQW-FM (96.3) Philadelphia, WNTP-AM (990) Pittsburgh, KQV-AM (1410) Pottsville, WAVT-FM (101.9) Pottsville, WPPA-AM (1360) Reading, WIOV-AM (1240) Reading, WIOV-FM (98.5) Scranton, WGBI-AM (910) Smethport, WBYB-FM (103.9) State College, WQWK-AM (1450) State College, WBUS-FM (93.7) Sunbury, WKOK-AM (1070)

Somerset, WCCL-FM (101.7)

Tyrone, WTRN-AM (1340)

Tyrone, WTRN-FM (100.7)

Wellsboro, WNDA-AM (1490)

Troy/Canton, WHGL-FM (100.3)

Wellsboro, WNDA-FM (93.5) Wilkes-Barre, WILK-AM (980) Williamsport, WKSB-FM (102.7) York, WSBA-AM (910)

#### New Jersey

Atlantic City, WPGG-AM (1450) Atlantic City, WPG-FM (104.1)

# New York

Elmira/Ithaca, WWLZ-FM (101.3) Elmira/Ithaca, WWLZ-AM (820) New York, WVNJ-AM (1160)

[1] Will air the "Penn State Football Show" and "Inside Penn State Athletics" only.
[2] Will air the "Penn State Football Show" only.
[3] Will air "Inside Penn State Athletics" only.

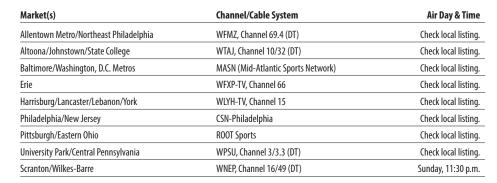
# PENN STATE FOOTBALL TELEVISION SHOW



**Penn State football features and highlights** are televised across the Commonwealth and in numerous markets nationwide every week during the regular-season. The 30-minute program Presented by Pepsi provides a fast-paced, intimate look at Nittany Lion football, including special insights from Head Coach James Franklin, his staff and players.

The 30-minute Preview program will begin airing on Thursday evenings and continue through Saturday mornings in selected markets; featuring an in-depth break-down of the upcoming football game, as well as highlights from the previous week's game.

Please check the TV-Radio affiliates link at www.GoPSUsports. com for an updated listing of stations/regional sports networks airing the program and the airtimes.



Go to www.GoPSUsports.com for up-to-date air dates and times. Radio and television clearances as of June 1, 2017; subject to change.



Steve Jones Play-by-Play



Jack Ham Analyst



Jeff Tarman Broadcast Operations & Director



**Roger Corey** Pregame Host & Engineer



# UNRIVALED

32 - MITCHELL VALLONE | 51 - JASON VRANIC | 86 - CODY HODGENS | 92 - DANIEL PASQUARIELLO
56 - Tyrell Chavis | 95 - Tyler Davis | 89 - Tom Pancoast
1 - Christian Campbell | 47 - Brandon Smith | 39 - Josh McPhearson | 28 - Troy apke

# PENN STATE FOOTBALL







GoPSUsports.com

PSUnrivaled.com

TICKETS: 1-800-NITTANY

