











EGREES EARRED

THE PROCESS

BEGINS HERE

5/1/1/

INTRODUCTION

TABLE OF CONTENTS
THIS IS ALABAMA Coaching Staff / Schedule
ON THE GRIDIRON 2017 Alabama Football Preview 6-13 2017 Roster 14-15 2017 Opponents 16-17 2016 Final Statistics 18-22
THE CRIMSON TIDE Returning Player Bios
COACHING PERSONNELHead Coach Nick Saban64-71Coaching Staff72-81Support Staff82-88
UNIVERSITY The University of Alabama 90-95 Director of Athletics Greg Byrne 96 Senior Athletics Staff 97 A Day In The Life 98-101 Academic Excellence 102-103 Built for Bama 104
TRADITIONS The Rise of the Tide
HONORS & AWARDS The Heisman Trophy
ALABAMA IN THE NFL Pipeline to the NFL 152-157 The NFL Draft 158-163 NFL Hall of Fame 164-165 NFL Pro Day 166
RECORDS 2017 Opponents Series

2017 4	LADAM	A COACIII	NG STAFF
ZUI/A	LABAW	A GUAGTI	NO 2 IAFE

Nick Saban (Kent State, 1973)	Head Coach
Derrick Ansley (Troy, 2005)	Defensive Backs
Burton Burns (Nebraska, 1976)	Associate Head Coach/Running Backs
Brian Daboll (Rochester, 1997)	Offensive Coordinator/Quarterbacks
Karl Dunbar (LSU, 1992)	Defensive Line
Brent Key (Georgia Tech, 2001)	Offensive Line
Michael Locksley (Towson, 1992)	Co-Offensive Coordinator/Wide Receivers
Tosh Lupoi (California, 2005)	Co-Defensive Coordinator/Outside Linebackers
Joe Pannunzio (Southern Colorado, 1982)	Special Teams Coordinator/Tight Ends
Jeremy Pruitt (West Alabama, 1999)	Defensive Coordinator/Inside Linebackers
Scott Cochran (LSU, 2001)	Director of Strength and Conditioning
Bobby Williams (Purdue, 1982)	Special Assistant to the Head Coach

2017 ALABAMA ADMINISTRATION DIRECTORY

Director of Athletics	Greg Byrne
Deputy Director of Athletics/Chief Financial Officer	Finus Gaston
Executive Associate Athletics Director	Kevin Almond
Senior Associate Athletics Director/Senior Woman Administrator	Marie Robbins
Senior Associate Athletics Director, Development	J Batt
Senior Associate Athletics Director, Student Services	Jon Dever
Senior Associate Athletics Director, External Operations	Jeff Purinton
Senior Associate Athletics Director, Compliance	Matt Self
Associate Athletics Director, Sports Medicine	Jeff Allen
Associate Athletics Director, Men's Basketball	Kobie Baker
Associate Athletics Director, Ticketing and Tide Pride	Chris Besanceney
Associate Athletics Director, Development	Sam Branch
Associate Athletics Director, Sports Technology	Troy Finney
Associate Athletics Director, Stewardship Services	Tommy Ford
Associate Athletics Director, Compliance and Chief Diversity Officer	Tiffini Grimes
Associate Athletics Director, Strategic Marketing	Brad Ledford
Associate Athletics Director, Football	Ed Marynowitz
Associate Athletics Director, Communications	Jessica Paré
Associate Athletics Director, Equipment Operations	Jeff Springer
Associate Athletics Director, Development	Aaron Vold
Faculty Athletics Representative	Dr. James King
Director of Football Operations	Ellis Ponder

2017 ALABAMA FOOTBALL SCHEDULE

	Time (CT)
Sept. 16 Colorado State 6 p.m. (ESPN	7 p.m. (ABC)
1 ,	.m. (ESPN2)
Sept. 23 *at Vanderbilt	or ESPN2)
	TBA
Sept. 30 *Ole Miss	TBA
Oct. 7 *at Texas A&M	TBA
Oct. 14 *Arkansas	TBA
Oct. 21 *Tennessee	TBA
Nov. 4 *LSU	TBA
Nov. 11 *at Mississippi State	TBA
Nov. 18 Mercer	TBA
Nov. 25 *at Auburn	TBA

^{*}SEC Game • #Chick-fil-A Kickoff Classic (Atlanta, Ga.)

lold denotes home game

PRONUNCIATION GUIDE

#28 Anthony AVERETT	A-vrett
#48 MEKHI Brown	MaH-k-eye
#7 TREVON Diggs	TRAY-von
#87 Miller FORRISTALL	Forrest-all
#63 J.C. HASSENAUER	Haas-en-our
#4 Jerry JEUDY	Judy
#81 Derek KIEF	Keef
#22 NAJEE Harris	nah-G
#84 Hale HENTGES	Hen-ches
#93 PHIDARIAN Mathis	fuh-DARIAN
#26 KYRIQ McDonald	Ky-REEK
#25 XAVIER McKinney	ZAVIER
#92 Andy PAPPANASTOS	pop-uh-NASS-tis
#94 DA'RON Payne	Da-Ron
#72 Richie PETITBON	Petty-bone
#71 Ross PIERSCHBACHER	Piersch-baker
#13 Tua TAGOVAILOA	Tongue-OH-vai-LOA
#14 DEIONTE Thompson	Dee-on-tay
#12 CHADARIUS Townsend	CHA-darius

ALABAMA ATHLETICS COMMUNICATIONS STAFF

Department Phone: (205) 348-6084 Department Fax: (205) 348-8841

Senior Associate Athletics Director, External Relations: Jeff Purinton

Office: (205) 348-4578 e-mail: jpurinton@ia.ua.edu

Assistant Athletics Director, Football Communications: Josh Maxson

Office: (205) 348-3631 e-mail: jmaxson@ia.ua.edu

Associate Athletics Director, Communications:

Jessica Paré

Phone: (205) 394-5985 e-mail: jpare@ia.ua.edu

Assistant Director of Athletics Communications (Football Players):

Alex Thompson

Phone: (440) 666-7615 e-mail: athompson@ia.ua.edu

Assistant Director of Athletics Communications (Notes/Game Program):

Head Coach . . Nick Saban (Kent State, 1973)

Todd Bell

Phone: (972) 825-6686 e-mail: tbell@ia.ua.edu

Director of Athletics Communications (Football Stats):

Aaron Jordan

Phone: (205) 913-1979 e-mail: ajordan@ia.ua.edu

Associate Director of Athletics Communications (Football Credentials):

Roots Woodruff Phone: (205) 394-2758 e-mail: rwoodruff@ia.ua.edu

Assistant Director of Athletics Communications: Nathan Sheehan

Phone: (847) 846-9894 e-mail: nsheehan@ia.ua.edu

TEAM INFORMATION

Collegiate Record 205-61-1 (.770) Alabama Record 119-19 (.862) 2016 Overall/SEC Record 14-1/8-0 CFP Semifinal Chick-fil-A Peach Bowl def. Washington, 24-7 CFP Championship lost to Clemson, 35-31
Basic Off./Def. Pro Style (Multiple) Basic Defense. 3-4 (Multiple)
LETTERWINNERS RETURNING: Offense 24 Defense 25 Specialty 2 Total 51
LETTERWINNERS LOST: Offense 13 Defense 7 Specialty 2 Total 22
STARTERS RETURNING: Offense 6 Defense 6 Specialty 1 Total 13
STARTERS LOST: Offense

Defense 6

 Specialty.
 2

 Total
 13

RETURNING OFFENSIVE STARTERS

NO.	Name	Pos.	Class
75	Bradley Bozeman	OL	. R-Sr.
34	Damien Harris	RB	Jr.
2	Jalen Hurts	QB	So.
71	Ross Pierschbacher	OL	. R-Jr.
3	Calvin Ridley	WR	Jr.
73	Jonah Williams	OL	So.

RETURNING DEFENSIVE STARTERS

No.	Name	Pos.	Class
28	Anthony Averett	DB	. R-Sr.
2	Tony Brown	DB	Sr.
29	Minkah Fitzpatrick	DB	Jr.
20	Shaun Dion Hamilton	LB	Sr.
15	Ronnie Harrison	DB	Jr.
94	Da'Ron Payne	DL	Jr.

STARTERS LOST

No.	Name	Pos.	Class
93	Jonathan Allen	DL	Sr.
22	Ryan Anderson	LB	Sr.
11	Gehrig Dieter	WR	Sr.
10	Reuben Foster	LB	Sr.
88	O.J. Howard	TE	Sr.
26	Marlon Humphrey	DB	R-So.
4	Eddie Jackson	DB	Sr.
78	Korren Kirven	OL	. R-Sr.
74	Cam Robinson	OL	Jr.
13	ArDarius Stewart	WR	. R-Jr.
54	Dalvin Tomlinson	DL	. R-Sr.

QUICK FACTS

CREDITS: The 2017 University of Alabama Football Media Guide was produced by the staff of the Alabama Athletics Communications Office. The publication was written and edited by Josh Maxson, Jessica Paré, Alex Thompson and Todd Bell. Photography by UA Director of Photography Kent Gidley, Amelia Barton, Robert Sutton and staff. Thanks to Crimson Tide Productions for the cover and page designs. Special thanks to the Crimson Tide coaching staff, Alabama Strategic Communications, teams of the NFL for photography assistance and the staff of the SEC office. Copyright 2017 by the Board of Trustees of The University of Alabama. "Roll Tide," "Crimson Tide" and "Bama," along with the primary and secondary logos, are registered trademarks of The University of Alabama.

INTRODUCTION

GAMEDAY ENTRANCE

The press area in the Bryant-Denny Stadium Press Box is located on the seventh level on the west side of the Stadium. The entrance to the press box is through the press elevator, located near gate 11. The elevator will be in operation three hours prior to kickoff. Media Will Call is at ticket window 8 located at the northwest corner of the end zone complex adjacent to Gate 3 of Bryant-Denny Stadium.

RADIO/TELEVISION/COACHES

Located on the main press level, there is a primary live television broadcast booth and a booth available for tape-delayed telecasts. This level also accommodates booths for both home and visiting radio crews and Alabama and visiting coaches booths. Only those with appropriate passes will be admitted to these booths.

CREDENTIALS

Media credentials are available only to working members of the media who represent accredited outlets that are actively covering the event. All credential requests must be made through the Crimson Tide's online credentialing system. For further information, contact Roots Woodruff at rwoodruff@ia.ua.edu

PHOTO DECK

This level, located in front of the main press box at Bryant-Denny Stadium, offers ample space for still photographers, network TV cameras and coaches film crews.

SIDELINES

Alabama follows NCAA and SEC rules regarding media representatives on the sidelines.

- Credentials must be visible in order to gain access to the field.
- All photographers/videographers on the sideline must be in attendance in a working capacity with proper equipment.
- Photographers are not permitted to shoot between the 25-yard lines.
- No credentials will be issued to freelance photographers, cutline writers, equipment carriers or radio station representatives, except for each team's broadcast originating networks.
- Affiliate TV stations are not allowed the services of a grip and credentials will not be provided for grip operations.
- No one under 18 years of age will be issued a credential for sideline access.
- Photographers or videographers are considered working members of the media, and they are to refrain from cheering or talking to players, coaches or officials.
- Photographers should contact Roots Woodruff for further information at rwoodruff@ia.ua.edu.
- Photographers may send photos from the Alabama Photo Room located in the south end on the field level of Bryant-Denny Stadium. Contact Roots Woodruff to reserve space.
- Not conforming to any of the above listed guidelines will result in the immediate dismissal from the stadium by event management staff.

PRESS BOX SERVICES

Complete individual and team statistics, running play-by-play, postgame coaches' quotes and game facts will be distributed via e-mail to members of the working media. There will be a limited number of printed notes packages available in the athletics communications work room in the hallway of the press box, but that number will not facilitate the number of media outlets covering the game. Alabama's game day notes and a flip card are located at each seat throughout the press box.

Alabama's game notes, opponent notes and conference notes will be provided in a PDF via e-mail on Monday evening. A pregame meal will be served beginning 90 minutes before kickoff. Soft drinks will be available throughout the game.

PARKING

Media parking is located in lots nearby Bryant-Denny Stadium. Because of limited space, requests for parking should be made with credential requests. It should not be assumed that parking passes will be provided with all media credentials.

PRESS BOX CONNECTIVITY

Wireless internet is available in the Bryant-Denny Stadium press box. In addition, a limited number of ethernet lines also are available.

PRO SCOUTS

Scouts of professional football teams are issued press credentials. Credentials should be requested two weeks prior to the date of the game to guarantee availability and should be requested online. For further details contact Roots Woodruff at rwoodruff@ia.ua.edu.

SATELLITE TRUCKS

Any outlet using a satellite truck must request satellite truck access and have a truck in place at least five hours prior to kickoff (example: 2 p.m. for a 7 p.m. kickoff). Satellite trucks arriving less than five hours prior to kickoff may be denied access to the stadium. Requests for parking area for satellite trucks must be made by 12 p.m. Wednesday prior to Saturday games and must be confirmed through Roots Woodruff. No other vehicles will be allowed to park with the satellite truck and all credential needs for personnel must be included in the online request.

SEC VIDEO FEEDS/TELEVISION

Through the SEC Network, highlights of SEC events are free for use on your website. Please visit SECNetwork.com for embeddable clips of event highlights. The usage of clips is unlimited. To do so: A. Locate the video you want on the SECNetwork.com website. B. Click the "Tool" icon below the video, then click "Share"; Make sure to wait until the ad ends. C. Grab the embed code, paste it into your content management system or provide it to your website's engineer.

INTERVIEW POLICIES

HEAD COACH NICK SABAN

All interview requests for head coach Nick Saban are coordinated through Assistant Athletics Director, Football Communications Josh Maxson at jmaxson@ ia.ua.edu or 205-348-3631. Coach Saban will meet with the media each Monday preceding a game at noon CT in the Naylor Stone Media Room on the second floor of the Mal M. Moore Athletic Facility. Coach Saban will participate in the SEC head coaches weekly teleconference with the other 13 league coaches each Wednesday at 10:40 a.m. CT. He also will meet with the media immediately following practice on Wednesday afternoon in the Naylor Stone Media Room. In addition, Coach Saban is available by request between noon and 1 p.m. CT Tuesday through Thursday.

PLAYERS

All player interviews must be coordinated through the Alabama Athletics Communications Office and must be requested at least one day in advance. Several players will be available each week following Coach Saban's Monday press conference, if their class schedule permits. Player interviews should be requested through Assistant Director of Communications Alex Thompson. In addition to Monday's press luncheon, players are available prior to Tuesday's practice, and as needed following Coach Saban's availability after practice Wednesday. Team locker rooms are off limits to media representatives at all times. Media members are not permitted to call players at any time or talk to players on Sunday, Thursday or Friday.

POSTGAME

The University of Alabama observes and abides by Southeastern Conference policy regarding equal access to all members of the working media. Coach Saban will conduct his postgame news conference at home games approximately 10 minutes after the game, in the media room located on the second floor of the North End Zone. His news conference also can be heard in the press box. The Alabama locker room is closed. Requested players will be brought to the media room following Coach Saban's postgame news conference. The opposing coach will conduct his postgame news conference in the South End Zone Media Room adjoining the visiting team locker room.

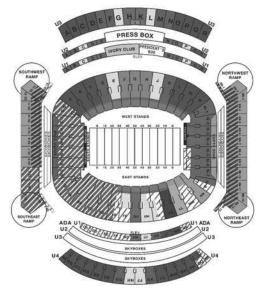
PRACTICE ACCESS

Alabama football practices are open to the media on Monday through Wednesday from the beginning of practice until team or group work begins. Media members should request to have their name placed on a practice pass list for admission to practices.

ALABAMA SATELLITE FEED

Video highlights of Alabama football are available via satellite each Monday during the regular season. Contact Alabama for times and FTP information.

BRYANT-DENNY STADIUM



SEASON TIDE

-SECTION-

BAMA

INSIDE

2017 Preview	
Rosters	14
2017 Opponents	10
2016 Statistics	18



ROLL - TIDE - ROLL


PREVIEWING THE 2017 ALABAMA CRIMSON TIDE

The Alabama Crimson Tide returns 13 starters and 51 lettermen for the 2017 season. On offense – 24 lettermen and six starter return while the defense will have 25 lettermen and six starters back in the fold. Two specialists who lettered and one starting specialist return as well.

On offense, the Crimson Tide must replace Outland Trophy winner and unanimous All-American Cam Robinson on the offensive line along with All-American tight end and NFL first round draft pick O.J. Howard and All-SEC receiver ArDarius Stewart, who led the Crimson Tide with 864 yards receiving and eight touchdown receptions. The Tide returns three key starters on the offensive line in Bradley Bozeman, Ross Pierschbacher and Jonah Williams. SEC Offensive player of the Year Jalen Hurts returns at quarterback to lead the Crimson Tide offense. Hurts will have one of the most explosive threats in college football at receiver in Calvin Ridley. A deep running back position will be led by Bo Scarbrough, Damien Harris and Josh Jacobs. Harris led the Tide with 1,037 yards rushing while Scarbrough led all running backs in rushing touchdowns with 11. Several talented returnees will battle for the two open positions on the offensive line.

The defense returns at least one starter at each level, led by All-American defensive back Minkah Fitzpatrick. The junior already holds the Alabama career record for interception returns for touchdowns with four. He is joined in the secondary with returnees Anthony Averett, Tony Brown and Ronnie Harrison. Shaun Dion Hamilton returns to lead a talented linebacking corps that includes 2016 contributors Rashaan Evans, Anfernee Jennings, Terrell Lewis, Christian Miller, Jamey Mosley and Keith Holcombe. Junior Da'Ron Payne started all 15 games on the defensive line a season ago and is joined by rotation regulars DaShawn Hand, Joshua Frazier and Raekwon Davis along with several talented newcomers.

All-SEC punter JK Scott anchors the Crimson Tide special teams unit as arguably one of the nation's best punters, with a career average of 46.3 yards per punt. The Tide also returns two of its top-two return men in Trevon Diggs and Xavian Marks, who accounted for 524 punt and kickoff return yards in 2016. Andy Pappanastos will be joined by several newcomers in the battle for the place-kicker position and a replacement must be found for departed four-year long snapper Cole Mazza.



OFFENSE

Alabama's offense will return six starters and 24 lettermen in 2017 including SEC Offensive Player of the Year Jalen Hurts along with offensive threats Calvin Ridley at wide receiver and Damien Harris and Bo Scarbrough at running back. Alabama will also be experienced up front with starting offensive linemen Bradley Bozeman, Ross Pierschbacher and Jonah Williams returning.

Hurts made his first career appearance in the 2016 season opener against USC and his first career start a week later at home vs. Western Kentucky. He ended the year having recorded the top freshman season for any quarterback in Alabama history, passing for 2,780 yards and 23 touchdowns while completing 240-of-382 passes (62.8 percent). He was the team's No. 2 rusher with a UA quarterback record 954 yards and scored 13 touchdowns on the ground.

Running back could be the deepest position on the Tide offense this season with Harris, Scarbrough and Josh Jacobs all back in 2017. Harris led the Tide with 1,037 yards on the ground and a team-high 7.1 yards per carry. Scarbrough led all Alabama running backs with 11 rushing touchdowns and finished with 812 yards rushing. Jacobs averaged 6.7 yards per carry on 84 attempts to finish with 585 yards and four scores. Sophomore B.J. Emmons and incoming freshman Najee Harris and Brian Robinson, Jr. will also battle for playing time in the fall.

Ridley led all Alabama pass catchers in receptions with 72 and was second on the team in yards with 769 and touchdown receptions with seven. His sophomore campaign came on the heels of a record-setting freshman year in 2015 when he finished with UA freshman records for yards (1,045), touchdowns (seven) and receptions (89). His 161 career receptions rank No. 4 all-time at Alabama, and he begins 2017 ninth on the Tide career receiving yardage list with 1,814 yards. Returnees Cam Sims, Trevon Diggs, Robert Foster and Derek Kief and a bevy of talented newcomers will compete to replace the production lost with the departure of ArDarius Stewart and Gehrig Dieter. Tight ends Miller Forristall and Hale Hentges will step into the ole vacated by NFL first round draft pick O.J. Howard, who ended his career ranked among the top-10 receivers in Tide history.

Alabama also returns three starters on the offensive line, in center Bradley Bozeman, guard Ross Pierschbacher and tackle Jonah Williams. Bozeman stepped into the starting role at center a year ago while Pierschbacher is returning for his third season as a starter at left guard. Williams started all 15 games at right tackle to earn Freshman All-America honors in 2016. The Tide must find a replacement for 2016 Outland Trophy winner Cam Robinson at left tackle. Robinson started all 43 games of his career at the Capstone. A bevy of talented linemen will battle for a role on the Tide's offensive front in 2017, including returnees Josh Casher, Lester Cotton, J.C. Hassenauer, Brandon Kennedy, Dallas Warmack and Matt Womack.

STARTERS RETURNING/LOST

OFFENSE

STARTERS RETURNING (6)

Pos.	Player	Ht.	Wt.	Exp.	Notes
OL	Bradley Bozeman	6-5	314	R-Sr3L	Returning for his second season as the starting center; versatile player who has played all three positions on the offensive line
RB	Damien Harris	5-11	216	Jr2L	Led the Crimson Tide in rushing with 1,037 yards in 2016; well-rounded back who contributes in all facets of the game
QB	Jalen Hurts	6-2	214	So1L	SEC Offensive Player of the Year and Freshman All-American; broke the Alabama single-season QB rushing record in 2016
OL	Ross Pierschbacher	6-4	304	R-Jr2L	Two-year starter at left guard for the Crimson Tide; provides an established veteran presence on the offensive line
WR	Calvin Ridley	6-1	190	Jr2L	One of the nation's most explosive wideouts; second-team All-SEC selection as a sophomore in 2016
OL	Jonah Williams	6-5	305	So1L	Freshman All-American in 2016 after earning the starting spot at right tackle coming out of training camp
STAF	RTERS LOST (5)				
Pos.	Player	Ht.	Wt.	Exp.	Notes
WR	Gehrig Dieter	6-3	207	1L .	Graduate transfer who played a key role in the Tide receiving corps in 2016; 11 of his 15 catches went for a first down or a TD
TE	O.J. Howard	6-6	251	4L	One of the best tight ends in Crimson Tide history; caught 114 passes for 1,726 yards and seven TDs in his four-year career
OL	Korren Kirven	6-4	311	4L	Versatile lineman who played in all 15 games in 2016 with six starts
OL	Cam Robinson	6-6	310	3L	Outland Trophy winner and unanimous All-American in 2016 who started every game in his three-year career at Alabama
WR	ArDarius Stewart	6-1	204	3L	All-SEC selection in 2016; led the Tide in touchdown receptions and receiving yards last season



The Alabama defense returns six starters and a number of key contributors from 2016, and that experience gives the Crimson Tide a chance to field another stellar unit in 2017. The Tide has at least one starter returning at every level of the defense, including four in the secondary, linebacker Shaun Dion Hamilton and defensive lineman Da'Ron Payne. The Alabama defense must replace seven players who were selected in the NFL draft, led by first round draft picks in cornerback Marlon Humphrey, defensive end Jonathan Allen and linebacker Reuben Foster.

The Tide secondary could be one of the anchors of the defense in 2017 both in terms of depth and talent. Leading the way is returning starting strong safety Minkah Fitzpatrick, a first team All-American in 2016, starting free safety Ronnie Harrison, starting cornerback Anthony Averett and starting star back Tony Brown. Harrison is the leading returning tackler on the team with 84 stops to go along with two interceptions, seven pass breakups, two fumble recoveries and a blocked kick. Fitzpatrick is the No. 2 returning tackler in 2017 with 66 tackles a year ago. The junior also returned two interceptions for scores in 2016 to give him an Alabama record four for his young career. Averett finished with 48 tackles, a team-high eight pass breakups and two forced fumbles last season, while Brown recorded 32 tackles and two interceptions in 11 games a season ago.

Hamilton returns to lead a talented linebacking corps that includes 2016 contributors Rashaan Evans, Anfernee Jennings, Terrell Lewis, Christian Miller and Keith Holcombe. Hamilton, who was lost for the year after suffering a knee injury in the SEC Championship Game, is the No. 3 returning tackler on the team with 64 tackles in just 13 contest and tops all returnees with 9.0 tackles for loss last season. Evans saw action in 14 games and finished with 53 tackles, 4.0 sacks, 4.5 tackles for loss and six quarterback hurries. Holcombe, Jennings and Miller played in all 15 games and finished with 31, 19 and 16 tackles, respectively. Lewis, one of the top recruits in the 2016 signing class, finished with 11 tackles in 11 games in his freshman


The lone returning starter up front, Payne started all 15 games on the defensive line a season ago and is joined by rotation regulars DaShawn Hand, Joshua Frazier and Raekwon Davis and junior college transfer Isaiah Buggs. Payne finished with 36 tackles from the nose guard spot and notched his first career touchdown in the Tide's win at Ole Miss. Hand recorded 21 stops to go with 3.5 tackles for loss, 2.0 sacks and five quarterback hurries. Frazier and Davis gained valuable experience as role players in 2016 and will be looking to increase their contributions this season. The duo combined for 12 tackles and two sacks last season.

STARTERS RETURNING/LOST

DEFENSE

STARTERS RETURNING (6)

				كالتوارز واوزواكا	
DB	Anthony Averett	6-0	185	R-Sr2L	Versatile and speedy defensive back who came into his own in 2016; started 13 games as a junior and led the team in PBUs
DB	Tony Brown	6-0	198	Sr3L	Returns a veteran presence in the Crimson Tide secondary; one of the top athletes in a talented defensive backfield
DB	Minkah Fitzpatrick	6-1	201	Jr2L	First team All-American as a sophomore in 2016; holds the Tide career record for interception returns for touchdowns with four
LB	Shaun Dion Hamilton	6-0	233	Sr3L	Fifth on the team in tackles a year ago despite missing two games; one of the leaders of a talented Tide linebacking corps
DB	Ronnie Harrison	6-3	214	Jr2L	Hard-hitting safety who started 13 games as a sophomore; finished second on the team with 86 tackles
DL	Da'Ron Payne	6-2	308	Jr2L	Most experienced returnee on the Tide's defensive front; bruising run-stopper who scored his first career touchdown in 2016
CTAD	TERS LOST (4)				
SIAR	TERS LOST (6)				
Pos.	Player	Ht.	Wt.	Ехр.	Notes
Pos.	Player Jonathan Allen	Ht. 6-3	Wt. 291	Exp. 4L	Notes Consensus defensive player of the year as a senior; won the Nagurski Trophy and Bednarik and Hendricks Awards in 2016
DL	Jonathan Allen	6-3	291	4L •	Consensus defensive player of the year as a senior; won the Nagurski Trophy and Bednarik and Hendricks Awards in 2016
DL LB	Jonathan Allen Ryan Anderson	6-3 6-2	291 253	4L 4L	Consensus defensive player of the year as a senior; won the Nagurski Trophy and Bednarik and Hendricks Awards in 2016 First team All-SEC selection as a senior; led the Tide with 19.0 TFLs in 2016, equaling the fifth-best season total in UA history
DL LB LB	Jonathan Allen Ryan Anderson Reuben Foster	6-3 6-2 6-1	291 253 228	4L 4L 4L	Consensus defensive player of the year as a senior; won the Nagurski Trophy and Bednarik and Hendricks Awards in 2016 First team All-SEC selection as a senior; led the Tide with 19.0 TFLs in 2016, equaling the fifth-best season total in UA history Butkus Award winner as the nation's top linebacker in 2016; finished his career with 222 total tackles in 51 games
DL LB LB DB	Jonathan Allen Ryan Anderson Reuben Foster Marlon Humphrey	6-3 6-2 6-1 6-1	291 253 228 196	4L 4L 4L 2L	Consensus defensive player of the year as a senior; won the Nagurski Trophy and Bednarik and Hendricks Awards in 2016 First team All-SEC selection as a senior; led the Tide with 19.0 TFLs in 2016, equaling the fifth-best season total in UA history Butkus Award winner as the nation's top linebacker in 2016; finished his career with 222 total tackles in 51 games First team All-American in 2016 who started 29 of 29 games played in his career at Alabama



SPECIAL TEAMS

Alabama's special teams unit returns Ray Guy Award candidate JK Scott at punter in 2017. Scott produced the best punting season in Alabama history as a freshman in 2014 and has continued to be a field position weapon for the Crimson Tide. Scott averaged 47.2 yards per punt on 64 attempts in 2016 with 25 kicks landing inside the 20 and 15 that led to fair catches. He has averaged 46.3 yards per punt in his career with 73 of his 189 boots traveling 50 yards or more.

The Crimson Tide also returns two of its top return men from 2016 in Trevon Diggs and Xavian Marks, who accounted for 524 punt and kickoff return yards in 2016. Diggs returned 13 punts for 130 after senior Eddie Jackson was lost for the season with a broken leg. Diggs also averaged 23.7 yards per kickoff return on seven attempts last season. Marks returned five punts for 105 yards and one of the Tide's four punt return scores and returned seven kickoffs for an average of 17.6 yards per return.

Andy Pappanastos will be joined by several newcomers in the battle to replace departed placekicker Adam Griffith. One of the most prolific kickers to ever play for Alabama, Griffith ended his career as the Tide's all-time leader in PATs with 186 and finished No. 2 in scoring with 357 points.

Alabama will also debut a new long snapper with the departure of four-year starter Cole Mazza, who started all 56 games he appeared in during his four years at the Capstone. He finished his career with a perfect string of 583 punt, extra point and field goal snaps. Freshman Thomas Fletcher, a January enrollee, participated in in spring practice and will be among the candidates to repace Mazza.

STARTERS RETURNING/LOST

SPECIAL TEAMS

STARTERS RETURNING (1) Player Ht. Wt. Exp. JK Scott Sr.-3L First team All-SEC in 2016; started 43 games; boasts a career average of 46.3 yards per punt with 73 of 50 yards or more **STARTERS LOST (2)** Ехр. Player One of the top kickers in Alabama history; UA career leader in PATs with 186; No. 2 all-time in scoring with 357 points Adam Griffith 5-10 191 4L Cole Mazza Former walk-on who was perfect on all snaps as a four-year starter at long-snapper for the Crimson Tide

2017 OUTLOOK

ZU	I/ UUILUUK	
No.	Name	Pos.
1	Ben Davis	LB
1	Robert Foster	WR
2	Tony Brown	<u>DB</u>
2	Jalen Hurts	QB
3	Calvin Ridley	WR
3	Daniel Wright	DB
4	Christopher Allen	LB
4	Jerry Jeudy	WR
5	Shyheim Carter	DB
5	Ronnie Clark	TE
6	Hootie Jones	DB
6	DeVonta Smith	WR
7	Trevon Diggs	WR
7	Dylan Moses	LB
8	Josh Jacobs	RB
9	Da'Shawn Hand	DL
9	Bo Scarbrough	
10	Mac Jones	
11	Henry Ruggs III	
12	Chadarius Townsend	RB
13	Nigel Knott	DB
13	=	
14		
14	Deionte Thompson	
15	Ronnie Harrison	DB
15	JK Scott	<u>DD</u> P
16	Jamey Mosley	LB
17	Cam Sims	WR
18	Montana Murphy	
19	Austin Johnson	
19	Xavian Marks	WR
20	Shaun Dion Hamilton	
21	B.J. Emmons	
21	Rogria Lewis	
21	Jared Mayden	DB
22	Najee Harris	RB
23	-	
24	Aaron Robinson	<u>DB</u>
24		
<u>25</u>	•	
26	, ,	
28	•	
29	Minkah Fitzpatrick	
30	Ryan Burns	
30	Daniel Skehan	
30	Mack Wilson	
31	Keaton Anderson	
<u>32</u>	Rashaan Evans	
32_	Swade Hutchinson	
33	Anfernee Jennings	<u>LB</u>
34	Damien Harris	
<u>36</u>	Markail Benton	
36	Mac Hereford	WR
<u>37</u>	Donavan Mosley	DB
	Jonathan Rice	
39	Levi Wallace	DB
<u> </u>		
	Giles Amos	TE
<u>40</u>	Giles Amos Joshua McMillon	

No.	Name	Pos.	Class	Ht.	Wt.	Exp.	Hometown/Previous School
4	Christopher Allen	LB	Fr.	6-4	239	HS	Baton Rouge, La./Southern Lab School
40	Giles Amos	TE	So.	6-4	242	SQ	Perry, Ga./Westfield
31	Keaton Anderson	DB	R-So.	6-1	201	1L	Florence, Ala./Florence
28	Anthony Averett	DB	R-Sr.	6-0	185	2L	Woodbury, N.J./Woodbury
78	Elliot Baker	OL	Jr.	6-7	302	TR	San Francisco, Calif./Riordan/City College of SF
43	Parker Bearden	DB	So.	6-1	218	SQ	Bessemer, Ala./Bessemer Academy
36	Markail Benton	LB	Fr.	6-2	237	Fr.	Phenix City, Ala./Central
97	Mike Bernier	Р	Jr.	6-2	217	TR	Madison, Ala./Bob Jones/Eastern Illinois
75	Bradley Bozeman	OL	R-Sr.	6-5	314	3L	Roanoke, Ala./Handley
62	Hunter Brannon	OL	Fr.	6-4	290	HS	Cullman, Ala./Cullman
65	Deonte Brown	OL	R-Fr.	6-4	350	RS	Decatur, Ala./Austin
48	Mekhi Brown	LB	R-So.	6-5	241	SQ	Columbus, Ga./Carver
2	Tony Brown	DB	Sr.	6-0	198	3L	Beaumont, Texas/Ozen
45	Hunter Bryant	TE	Sr.	6-5	226	SQ	Roswell, Ga./Fellowship Christian School
49	Isaiah Buggs	DL	Jr.	6-5	293	TR	Ruston, La./Ruston/Mississippi Gulf Coast C.C.
97	Joseph Bulovas	PK	Fr.	6-0	205	HS	Mandeville, La./Mandeville
30	Ryan Burns	DB	So.	6-0	214	SQ	Dallas, Ga./Hillgrove
5	Shyheim Carter	DB	So.	6-0	195	1L	Kentwood, La./Kentwood
67	Josh Casher	OL	R-Jr.	6-1	291	1L	Mobile, Ala./St. Paul's
5	Ronnie Clark	TE	R-Jr.	6-2	224	2L	Calera, Ala./Calera
66	Lester Cotton	OL	Jr.	6-4	324	2L	Tuscaloosa, Ala./Central
43	VanDarius Cowan	LB	Fr.	6-2	236	HS	Palm Beach Gardens, Fla./Palm Beach Gardens
1	Ben Davis	LB	R-Fr.	6-4	237	RS	Gordo, Ala./Gordo
99	Raekwon Davis	DL	So.	6-7	306	1L	Meridian, Miss./Meridian
7	Trevon Diggs	WR	So.	6-2	195	1L	Gaithersburg, Md./Avalon School
95	Johnny Dwight	DL	R-Jr.	6-3	301	SQ	Rochelle, Ga./Wilcox County
21	B.J. Emmons	RB	So.	6-0	220	1L	Morganton, N.C./Freedom
32	Rashaan Evans	LB	Sr.	6-3	234	3L	Auburn, Ala./Auburn
29	Minkah Fitzpatrick	DB	Jr.	6-1	202	2L	Old Bridge, N.J./St. Peter's Prep
45	Thomas Fletcher	LS	Fr.	6-2	220	HS	Georgetown, Texas/IMG Academy
87	Miller Forristall	TE	So.	6-5	238	1L	Cartersville, Ga./Cartersville
1	Robert Foster	WR	R-Sr.	6-2	194	3L	Monaca, Pa./Central Valley
69	Joshua Frazier	DL	Sr.	6-4	315	3L	Springdale, Ark./Har-Ber
48	Sean Goodman	TE	So.	6-1	243	SQ	Madison, Ala./Bob Jones
45	Bo Grant	DB LB	Sr.	6-2	201	SQ	Valley, Ala. /Valley
<u>20</u> 9	Shaun Dion Hamilton Da'Shawn Hand	DL	Sr. Sr.	6-0 6-4	235 288	3L 3L	Montgomery, Ala./Carver Woodbridge, Va./Woodbridge
34	Damien Harris	RB	Jr.	5-11	221	2L	Richmond, Ky./Madison Southern
22	Najee Harris	RB	Fr.	6-2	227	HS	Antioch, Calif./Antioch
15	Ronnie Harrison	DB	Jr.	6-3	214	2L	Tallahassee, Fla./FSU University School
46	Joseph Harvey	TE	Sr.	5-9	211	SQ	Tyrone, Ga./Sandy Creek
63	J.C. Hassenauer	OL	Sr.	6-2	295	3L	Woodbury, Minn./East Ridge
84	Hale Hentges	TE	Jr.	6-5	251	2L	Jefferson City, Mo./Helias
36	Mac Hereford	WR	So.	6-2	215	SQ	Birmingham, Ala./Woodberry Forest
41	Chris Herring	WR	So.	6-4	170	SQ	Tampa, Fla./Robinson
42	Keith Holcombe	LB	R-Jr.	6-4	236	2L	Tuscaloosa, Ala./Hillcrest
2	Jalen Hurts	QB	So.	6-2	218	1L	Houston, Texas/Channelview
32	Swade Hutchinson	WR	Sr.	6-3	190	SQ	Atlanta, Ga./Arlington Christian
8	Josh Jacobs	RB	So.	5-10	212	1L	Tulsa, Okla./McLain
44	Kedrick James	TE	Fr.	6-5	272	HS	Waco, Texas /La Vega
33	Anfernee Jennings	LB	R-So.	6-3	262	1L	Dadeville, Ala./Dadeville
4	Jerry Jeudy	WR	Fr.	6-1	187	HS	Deerfield Beach, Fla./Deerfield Beach
19	Austin Johnson	QB	Jr.	6-2	202	SQ	Elba, Ala./Elba
6	Hootie Jones	DB	Sr.	6-2	215	3L	Monroe, La./Neville
10	Mac Jones	QB	Fr.	6-2	190	HS	Jacksonville, Fla./The Bolles School
50	Vohn Keith Jr.	DL	Sr.	6-2	248	SQ	Mobile, Ala./Faith Academy
56	Brandon Kennedy	OL	R-So.	6-3	305	1L	Wetumpka, Ala./Wetumpka
81	Derek Kief	WR	R-Jr.	6-4	204	2L	Cincinnati, Ohio/La Salle
90	Jamar King	DL	Sr.	6-4	290	SQ	Detroit, Mich./Denby/Mendocino C.C.

2017 OUTLOOK

No.	Name	Pos.	Class	Ht.	Wt.	Ехр.	Hometown/Last School
98	Preston Knight	Р	So.	6-5	212	SQ.	Prattville, Ala./Prattville
13	Nigel Knott	DB	R-Fr.	5-11	183	RS	Madison, Miss./Germantown
76	Scott Lashley	OL	R-Fr.	6-7	310	RS	West Point, Miss./West Point
70	Alex Leatherwood	OL	Fr.	6-6	322	HS	Pensacola, Fla./Booker T. Washington
85	Donnie Lee Jr.	WR	Sr.	6-0	202	SQ	Northport, Ala./Tuscaloosa County
21	Rogria Lewis	DB	Sr.	5-11	196	SQ	Birmingham, Ala./Gardendale
24	Terrell Lewis	LB	So.	6-5	254	1L	Washington, D.C./St. John's
19	Xavian Marks	WR	Jr.	5-8	174	2L	Rosenberg, Texas/George Ranch
93	Phidarian Mathis	DL	Fr.	6-4	306	HS	Monroe, La./Neville
21	Jared Mayden	DB	So.	6-0	197	1L	Sachse, Texas/Sachse
26	Kyriq McDonald	DB	Fr.	5-11	195	HS	Madison, Ala./James Clemens
25	Xavier McKinney	DB	Fr.	6-1	197	HS	Roswell, Ga./Roswell
40	Joshua McMillon	LB	R-So.	6-3	241	SQ	Memphis, Tenn./Whitehaven
52		SN	R-Fr.	6-2		RS	Alpharetta, Ga./Blessed Trinity Catholic
	Scott Meyer			6-4	233		
47	Christian Miller	LB	R-Jr.		240	2L	Columbia, S.C./Spring Valley
7	Dylan Moses	LB	Fr.	6-3	232	HS	Baton Rouge, La./IMG Academy
37	Donavan Mosley	DB	Jr.	5-10	188	SQ	San Antonio, Texas/James Madison
16	Jamey Mosley	LB	R-Jr.	6-5	248	1L	Mobile, Ala./Theodore
18	Montana Murphy	QB	So.	6-3	205	SQ	Southlake, Texas/Carroll Senior
79	Chris Owens	OL	R-Fr.	6-3	307	1L	Arlington, Texas/Lamar
92	Andy Pappanastos	PK	R-Sr.	5-11	190	1L	Montgomery, Ala./Trinity Presbyterian/Ole Miss
42	Jacob Parker	TE	Sr.	6-1	226	SQ	Meridianville, Ala./Westminster Christian
53	Ryan Parris	SN	Jr.	6-0	228	SQ	Madison, Ala./James Clemens
94	Da'Ron Payne	DL	Jr.	6-2	308	2L	Birmingham, Ala./Shades Valley
72	Richie Petitbon	OL	R-So.	6-4	308	SQ	Annapolis, Md./Gonzaga
71	Ross Pierschbacher	OL	R-Jr.	6-4	303	2L	Cedar Falls, Iowa/Cedar Falls
58	Daniel Powell	DL	So.	5-11	246	SQ	Aliceville, Ala./Pickens Academy
60	Kendall Randolph	OL	Fr.	6-4	309	HS	Madison, Ala./Bob Jones
89	LaBryan Ray	DL	Fr.	6-5	272	HS	Madison, Ala./James Clemens
37	Jonathan Rice	WR	Jr.	6-4	215	SQ	Madison, Ala./Bob Jones
3	Calvin Ridley	WR	Jr.	6-1	190	2L	Fort Lauderdale, Fla./Monarch
23	Aaron Robinson	DB	So.	6-1	185	1L	Deerfield Beach, Fla./Deerfield Beach
24	Brian Robinson Jr.	RB	Fr.	6-1	218	HS	Tuscaloosa, Ala./Hillcrest
11	Henry Ruggs III	WR	Fr.	6-0	175	HS	Montgomery, Ala./Lee
96	Brannon Satterfield	Р	Jr.	6-2	223	SQ	Austin, Texas/Lake Travis
9	Bo Scarbrough	RB	Jr.	6-2	235	2L	Northport, Ala./Tuscaloosa County
15	JK Scott	P	Sr.	6-6	204	3L	Denver, Colo./Mullen
14	Tyrell Shavers	WR	Fr.	6-6	209	HS	Lewisville, Texas/Lewisville
17	Cam Sims	WR	Sr.	6-5	214	3L	Monroe, La./Ouachita Parish
30	Daniel Skehan	WR	Sr.	6-0	205	SQ	Lancaster, Pa./Catholic
6	DeVonta Smith	WR	Fr.	6-1	165	HS	Amite, La./Amite
82	Irv Smith Jr.	TE	So.	6-4	246	1L	New Orleans, La./Brother Martin
							San Jose, Calif./Valley Christian
83	Cam Stewart	TE	So.	6-8	266	SQ	
13	Tua Tagovailoa	QB	Fr.	6-1	219	HS	Ewa Beach, Hawai'i/St. Louis
88	Major Tennison	TE	Fr.	6-5	245	HS	Flint, Texas/Bullard
14	Deionte Thompson	DB	R-So.	6-2	194	1L	Orange, Texas/West Orange-Stark
12	Chadarius Townsend	RB	Fr.	6-0	191	HS	Tanner, Ala./Tanner
39	Levi Wallace	DB	Sr.	6-0	183	1L	Tucson, Ariz./Tucson
59	Dallas Warmack	OL	Jr.	6-2	308	2L	Atlanta, Ga./Mays
73	Jonah Williams	OL	So.	6-5	301	1L	Folsom, Calif./Folsom
92	Quinnen Williams	DL	R-Fr.	6-4	285	RS	Birmingham, Ala./Wenonah
74	Jedrick Wills Jr.	OL	Fr.	6-5	314	HS	Lexington, Ky./Lafayette
30	Mack Wilson	LB	So.	6-2	236	1L	Montgomery, Ala./Carver
95	Taylor Wilson	DL	So.	6-0	276	SQ	Huntington Beach, Calif./Mater Dei
77	Matt Womack	OL	R-So.	6-7	324	1L	Hernando, Miss./Magnolia Heights
3	Daniel Wright	DB	Fr.	6-1	185	HS	Fort Lauderdale, Fla./Boyd Anderson

No.	Name	Pos.
42	Keith Holcombe	LB
42	Jacob Parker	
43	Parker Bearden	DB
43		
44	Kedrick James	
45		
45	Thomas Fletcher	
45	Bo Grant	DB
46	Joseph Harvey	
47	Christian Miller	
48	Mekhi Brown	
48	Sean Goodman	
49	Isaiah Buggs	
50	Vohn Keith Jr.	
52	Scott Meyer	
53	Ryan Parris	
	Brandon Kennedy	
58	Daniel Powell	
59	Dallas Warmack	
	Kendall Randolph	
62	•	
63		
65		
	Lester Cotton	
	Josh Casher	
<u>69</u> 70	Joshua Frazier Alex Leatherwood	
70	Ross Pierschbacher	
72	Richie Petitbon	
73	Jonah Williams	
74	Jedrick Wills Jr.	
75	Bradley Bozeman	
76	Scott Lashley	
77		
78	Elliot Baker	
70 79		
81		OL WR
	Irv Smith Jr.	
82		
83 84	Cam Stewart	
85	Hale Hentges Donnie Lee Jr.	
87	Miller Forristall	TE
88	Major Tennison	
89	LaBryan Ray	
90	Jamar King	
92 92	Andy Pappanastos Quinnen Williams	
	Phidarian Mathis	
93 94		
	Da'Ron Payne	
<u>95</u>	Johnny Dwight	
<u>95</u>	Taylor Wilson	
<u>96</u>	Brannon Satterfield	
97	Mike Bernier	
97	Joseph Bulovas	
98	Preston Knight	
99	Raekwon Davis	DL

2017 OUTLOOK

FLORIDA STATE

Game 1 | Sept. 2 | Atlanta, Ga.

GENERAL INFORMATION

School:	Florida State University
Location:	Tallahassee, Fla.
Founded:	1851
Enrollment:	41,733
Nickname:	Seminoles
Colors:	Garnet and Gold
Conference:	Atlantic Coast
Series:	Alabama leads, 2-1-1
President:	John Thrasher
Athletic Director:	Stan Wilcox
Head Coach:	Jimbo Fisher
2016 Record:	10-3
Conference Record:	5-3
2016 Bowl:	Orange
Final AP Rank:	8
Starters Ret./Lost:	18/7
Lettermen Ret./Lost:	48-17

MEDIA RELATIONS

Football Contact:	IBD
Office:	850-644-1403
e-mail:	TBD

2017 SCHEDULE

Sept. 2 vs. Alabama (Atlanta,	Ga.) Oct. 21 Louisville
Sept. 9 ULM	Oct. 27 at Boston College
Sept. 16 Miami (Fla.)	Nov. 4 Syracuse
Sept. 23 N.C. State	Nov. 11 at Clemson
Sept. 30 at Wake Forest	Nov. 18 Delaware State
Oct. 14 at Duke	Nov. 25 at Florida

FRESNO STATE

Game 2 | Sept. 9 | Tuscaloosa

GENERAL INFORMATION

School:	Fresno State
Location:	Fresno, Calif.
Founded:	1911
Enrollment:	24,500
Nickname:	Bulldogs
Colors:	Red and Blue
Conference:	Mountain West
Series:	First Meeting
President:	Joseph Castro
Athletic Director:	Jim Bartko
Head Coach:	Jeff Tedford
2016 Record:	1-11
Conference Record:	0-8
2016 Bowl:	None
Final AP Rank:	UR
Starters Ret./Lost:	18/7
Lettermen Ret./Lost:	40/18

MEDIA RELATIONS

Football Contact:	Matt Burkholder
Office:	559-278-6186
e-mail:	mburkholder@csufresno.edu

2017 SCHEDULE

Sept. 2 Incarnate Word	Oct. 21 at San Diego State
Sept. 9 at Alabama	Oct. 28 UNLV
Sept. 16 at Washington	Nov. 4 BYU
Sept. 30 Nevada	Nov. 11 Hawai'i
Oct. 7 at San Jose State	Nov. 18 at Wyoming
Oct. 14 New Mexico	Nov. 25 Boise State

COLORADO STATE

Game 3 | Sept. 16 | Tuscaloosa

GENERAL INFORMATION

School:	Colorado State University
Location:	Fort Collins, Colo.
Founded:	1870
Enrollment:	33,198
Nickname:	Rams
Colors:	Green and Gold
Conference:	Mountain West
Series:	Alabama leads, 1-0
President:	Dr. Tony Frank
Athletic Director:	Joe Parker
Head Coach:	Mike Bobo
2016 Record:	7-6
Conference Record:	5-3
2016 Bowl:	Famous Idaho Potato
Final AP Rank:	UR
Starters Ret./Lost:	15/7
Lettermen Ret./Lost:	43/21

MEDIA RELATIONS

Football Contact:	Paul Kirk
Office:	970-988-3482
e-mail:	paul.kirk@colostate.edu

2017 SCHEDULE

Aug. 26 Oregon State	Oct. 14 Nevada
Sept. 1 vs. Colorado (Denver)	Oct. 20 at New Mexico
Sept. 9 Abilene Christian	Oct. 28 Air Force
Sept. 16 at Alabama	Nov. 4 at Wyoming
Sept. 30 at Hawai'i	Nov. 11 Boise State
Oct. 7 at Utah State	Nov. 18 San Jose State

VANDERBILT

Game 4 | Sept. 23 | Nashville, Tenn.

GENERAL INFORMATION

School:	Vanderbilt University
Location:	Nashville, Tenn.
Founded:	1873
Enrollment:	6,871
Nickname:	Commodores
Colors:	Black and Gold
Conference:	Southeastern
Series:	Alabama leads, 59-20-4
Chancellor:	Nicholas S. Zeppos
Athletic Director:	David Williams, II
Head Coach:	Derek Mason
2016 Record:	6-7
SEC Record:	3-5
2016 Bowl:	Independence
Final AP Rank:	UR
Starters Ret./Lost:	18/6
Lettermen Ret./Lost:	43/19

MEDIA RELATIONS

Football Contact:	Kyle Parkinson
Office:	615-343-0020
e-mail:	kyle.parkinson@vanderbilt.edu

2017 SCHEDULE

Sept. 2 at Middle Tennessee	Oct. 14 at Ole Miss
Sept. 9 Alabama A&M	Oct. 28 at South Carolina
Sept. 16 Kansas State	Nov. 4 Western Kentucky
Sept. 23 Alabama	Nov. 11 Kentucky
Sept. 30 at Florida	Nov. 18 Missouri
Oct. 7 Georgia	Nov. 25 at Tennessee

OLE MISS

Game 5 | Sept. 30 | Tuscaloosa

GENERAL INFORMATION

School:	University of Mississippi
Location:	Oxford, Miss.
Founded:	1848
Enrollment:	24,250
Nickname:	Rebels
Colors:	Cardinal Red and Navy Blue
Conference:	Southeastern
Series:	Alabama leads, 48-11-2
Chancellor:	Dr. Jeffrey S. Vitter
Athletic Director:	Ross Bjork
Head Coach:	Hugh Freeze
2016 Record:	5-7
SEC Record:	2-6
2016 Bowl:	None
Final AP Rank:	UR
Starters Ret./Lost:	11/11
Lettermen Ret./Lost:	60/27

MEDIA RELATIONS

Football Contact:	Kyle Campbell
Office:	662-915-7522
e-mail:	kyle@olemiss.edu

2017 SCHEDULE

Sept. 2 South Alabama	Oct. 21 LSU
Sept. 9 Tennessee-Martin	Oct. 28 Arkansas
Sept. 16 at California	Nov. 4 at Kentucky
Sept. 30 at Alabama	Nov. 11 Louisiana-Lafayette
Oct. 7 at Auburn	Nov. 18 Texas A&M
Oct. 14 Vanderbilt	Nov. 23 at Mississippi State

TEXAS A&M

Game 6 | Oct. 7 | College Station, Texas

GENERAL INFORMATION

School:	Texas A&M University
Location:	College Station, Texas
Founded:	1876
Enrollment:	66,190
Nickname:	Aggies
Colors:	Maroon and White
Conference:	Southeastern
Series:	Alabama leads, 7-2
President:	Michael K. Young
Athletic Director:	Scott Woodward
Head Coach:	Kevin Sumlin
2016 Record:	8-5
SEC Record:	4-4
2016 Bowl:	Texas
Final AP Rank:	UR
Starters Ret./Lost:	16/9
Lettermen Ret./Lost:	46/23

MEDIA RELATIONS

Football Contact:	Brad Marquard
Office:	979-862-5448
e-mail:	bmarquardt@athletics.tamu.edu

2017 SCHEDULE

Oct. 7 Alabama	Nov. 25 at LSU
Sept. 30 South Carolina	Nov. 18 at Ole Miss
Sept. 23 vs. Arkansas (Arlington,	Texas) Nov. 11 New Mexico
Sept. 16 Louisiana-Lafayette	Nov. 4 Auburn
Sept. 9 Nicholls State	Oct. 28 Mississippi State
Sept. 3 at UCLA	Oct. 14 at Florida

ARKANSAS

Game 7 | Oct. 14 | Tuscaloosa

GENERAL INFORMATION

School:	University of Arkansas
Location:	Fayetteville, Ark
Founded:	1871
Enrollment:	27,600
Nickname:	Razorbacks
Colors:	Cardinal and White
Conference:	Southeastern
Series:	Alabama leads, 17-8
Chancellor:	Dr. Joseph E. Steinmetz
Athletic Director:	Jeff Long
Head Coach:	Bret Bielema
2016 Record:	7-6
SEC Record:	3-5
2016 Bowl:	Belk
Final AP Rank:	UR
Starters Ret./Lost:	12/12
Lettermen Ret./Lost:	45/30

MEDIA RELATIONS

Football Contact:	Patrick Pierson
Office:	479-575-2752
e-mail:	pspierso@uark.edu

2017 SCHEDULE

Aug. 31 Florida A&M	Oct. 21 Auburn
Sept. 9 TCU	Oct. 28 at Ole Miss
Sept. 23 vs. Texas A&M (Arlington,	Texas) Nov. 4 Coastal Carolina
Sept. 30 New Mexico State	Nov. 11 at LSU
Oct. 7 at South Carolina	Nov. 18 Mississippi State
Oct. 14 at Alabama	Nov. 25 Missouri

TENNESSEE

Game 8 | Oct. 21 | Tuscaloosa

GENERAL INFORMATION

Knoxville, Tenn.
Knoxville, Terifi.
1794
28,052
Volunteers
ange and White
Southeastern
a leads, 53-38-7
verly Davenport
John Currie
Butch Jones
9-4
4-4
Music City
22
14/8
53/16

MEDIA RELATIONS

Football Contact:	Zach Stipe
Office:	865-974-4167
e-mail:	zstipe@utk.edu

2017 SCHEDULE

Sept. 4 vs. Georgia Tech (Atlanta	a, Ga.) Oct. 21 at Alabama
Sept. 9 Indiana State	Oct. 28 at Kentucky
Sept. 16 at Florida	Nov. 4 Southern Miss
Sept. 23 Massachusetts	Nov. 11 at Missouri
Sept. 30 Georgia	Nov. 18 LSU
Oct. 14 South Carolina	Nov. 25 Vanderbilt

LSU

Game 9 l Nov. 4 l Tuscaloosa

GENERAL INFORMATION

School:	Louisiana State University
Location:	Baton Rouge, La.
Founded:	1860
Enrollment:	31,527
Nickname:	Tigers
Colors:	Purple and Gold
Conference:	Southeastern
Series:	Alabama leads, 51-25-5
Chancellor:	Dr. F. King Alexander
Athletic Director:	Joe Alleva
Head Coach:	Ed Orgeron
2016 Record:	8-4
SEC Record:	5-3
2016 Bowl:	Citrus
Final AP Rank:	13
Starters Ret./Lost:	13/13
Lettermen Ret./Lost:	46/29

MEDIA RELATIONS

Football Contact:	Michael Bonnette
Office:	225-578-8226
e-mail:	mbonnet@lsu.edu

2017 SCHEDULE

Sept. 2 vs. BYU (Houston, Texas)	Oct. 14 Auburr
Sept. 9 Chattanooga	Oct. 21 at Ole Miss
Sept. 16 at Mississippi State	Nov. 4 at Alabama
Sept. 23 Syracuse	Nov. 11 Arkansas
Sept. 30 Troy	Nov. 18 at Tennessee
Oct. 7 at Florida	Nov. 25 Texas A&N

MISSISSIPPI STATE

Game 10 I Nov. 11 I Starkville, Miss.

GENERAL INFORMATION

School:	Mississippi State University
Location:	Starkville, Miss.
Founded:	1878
Enrollment:	21,622
Nickname:	Bulldogs
Colors:	Maroon and White
Conference:	Southeastern
Series:	Alabama leads, 79-18-3
President:	Dr. Mark Keenum
Athletic Director:	Scott Stricklin
Head Coach:	Dan Mullen
2016 Record:	6-7
SEC Record:	3-5
2016 Bowl:	St. Petersburg
Final AP Rank:	UR
Starters Ret./Lost:	13/9
Lettermen Ret./Lost:	48/21

MEDIA RELATIONS

Football Contact:	Bill Martin
Office:	662-325-0957
e-mail:	bmartin@athletics.msstate.edu

2017 SCHEDULE

2017 SCHEDULE	
Sept. 2 Charleston Southern	Oct. 21 Kentucky
Sept. 9 at Louisiana Tech	Oct. 28 at Texas A&M
Sept. 16 LSU	Nov. 4 Massachusetts
Sept. 23 at Georgia	Nov. 11 Alabama
Sept. 30 at Auburn	Nov. 18 at Arkansas
Oct. 14 BYU	Nov. 23 Ole Miss

MERCER

Game 11 | Nov. 18 | Tuscaloosa

GENERAL INFORMATION

School:	Mercer University
Location:	Macon, Ga.
Founded:	1833
Enrollment:	8,557
Nickname:	Bears
Colors:	Orange and Black
Conference:	Southern
Series:	Alabama leads, 2-0
President:	William D. Underwood
Athletic Director:	Jim Cole
Head Coach:	Bobby Lamb
2016 Record:	6-5
Conference Record:	4-4
2016 Bowl:	N/A
Final AP Rank:	N/A
Starters Ret./Lost:	15/10
Lettermen Ret./Lost:	41/30

MEDIA RELATIONS

Football Contact:	Patrick Walsh
Office:	478-301-5209
e-mail:	walsh_pt@mercer.edu

2017 SCHEDULE

Aug. 31 Jacksonville	Oct. 14 Chattanooga
Sept. 9 Wofford	Oct. 21 at Furman
Sept. 16 at Auburn	Nov. 4 Samford
Sept. 23 at East Tennessee State	Nov. 11 at Western Carolina
Sept. 30 VMI	Nov. 18 at Alabama
Oct. 7 at The Citadel	

AUBURN

Game 12 I Nov. 25 I Auburn, Ala.

GENERAL INFORMATION

School:	Auburn University
Location:	Auburn, Ala.
Founded:	1856
Enrollment:	25,469
Nickname:	Tigers
Colors:	Burnt Orange and Navy Blue
Conference:	Southeastern
Series:	Alabama leads, 45-35-1
President:	Steven Leath
Athletic Director:	Jay Jacobs
Head Coach:	Gus Malzahn
2016 Record:	8-5
SEC Record:	5-3
2016 Bowl:	Sugar
Final AP Rank:	24
Starters Ret./Lost:	16/6
Lettermen Ret./Lost:	57/19

MEDIA RELATIONS

Football Contact:	Shelly Poe
Office:	334-844-9800
e-mail:	slp0019@auburn.edu

2017 SCHEDULE

Oct. 7 Ole Miss	Nov. 25 Alabama
Sept. 30 Mississippi State	Nov. 18 ULM
Sept. 23 at Missouri	Nov. 11 Georgia
Sept. 16 Mercer	Nov. 4 at Texas A&M
Sept. 9 at Clemson	Oct. 21 at Arkansas
Sept. 2 Georgia Southern	Oct. 14 at LSU

STATISTICS

TEAM STATISTICS		
TEAM STATISTICS	UA	OPP
SCORING	582	195
Points Per Game Points Off Turnovers	38.8	13.0
FIRST DOWNS	136 315	34 217
Rushing	181	71
Passing	122	125
Penalty	12	21
RUSHING YARDAGE	3,675	959
Yards gained rushing	4,044	1,573
Yards lost rushing	369	614
Rushing Attempts	639	476
Average Per Rush	5.8	2.0
Average Per Game	245.0	63.9
TDs Rushing	33	5
PASSING YARDAGE	3,154	2,968
Comp-Att-Int	265-417-9	273-507-16
Average Per Pass	7.6	5.9
Average Per Catch	11.9	10.9
Average Per Game	210.3	197.9
TDs Passing	26	15
TOTAL OFFENSE	6,829	3,927
Total Plays	1,056	983
Average Per Play	6.5	4.0
Average Per Game	455.3	261.8
KICK RETURNS: #-Yards	28-547	57-1,212
PUNT RETURNS: #-Yards	34-528	20-213
INT RETURNS: #-Yards	16-398	9-96
KICK RETURN AVERAGE	19.5	21.3
PUNT RETURN AVERAGE	15.5	10.6
INT RETURN AVERAGE	24.9	10.7
FUMBLES-LOST	26-10	26-13
PENALTIES-Yards	86-660	58-471
Average Per Game	44.0	31.4
PUNTS-Yards	65-3,045	111-4,755
Average Per Punt Net punt average	46.8 39.9	42.8 37.5
KICKOFFS-Yards	110-6,930	49-2,916
Average Per Kick	63.0	59.5
Net kick average	40.2	41.7
TIME OF POSSESSION/Game	30:56	29:04
3RD-DOWN Conversions	91/208	73/238
3rd-Down Pct	44%	31%
4TH-DOWN Conversions	10/17	4/22
4th-Down Pct	59%	18%
SACKS BY-Yards	54-433	24-143
MISC YARDS	0	0
TOUCHDOWNS SCORED	74	21
FIELD GOALS-ATTEMPTS	22-29	16-21
ON-SIDE KICKS	0-0	2-3
RED-ZONE SCORES	(58-65) 89%	(21-25) 84%
RED-ZONE TOUCHDOWNS	(40-65) 62%	(12-25) 48%
PAT-ATTEMPTS	(72-73) 99%	(19-19) 100%
ATTENDANCE	712,747	346411
Games/Avg Per Game	7/101,821	4/86,603
Neutral Site Games		4/76,625

SCORE BY QUARTERS

	1st	2nd	3rd	4th	Total
Alabama	121	178	152	131	582
Opponents	45	61	36	53	195

RESULTS							
Date	Opponent	W-L	Score	Overall	Conference	Time	Attend
Sept. 3, 2016	vs. #20 USC	W	52-6	1-0-0	0-0-0	3:19	81,359
Sept. 10, 2016	Western Kentucky	W	38-10	2-0-0	0-0-0	3:20	101,821
Sept. 17, 2016	at #17 Ole Miss*	W	48-43	3-0-0	1-0-0	4:02	66,176
Sept. 24, 2016	Kent State	W	48-0	4-0-0	1-0-0	3:07	101,821
Oct. 1, 2016	Kentucky*	W	34-6	5-0-0	2-0-0	3:09	101,821
Oct. 8, 2016	at #16 Arkansas*	W	49-30	6-0-0	3-0-0	3:38	75,459
Oct. 15, 2016	at #9 Tennessee*	W	49-10	7-0-0	4-0-0	3:21	102,455
Oct. 22, 2016	#6 Texas A&M*	W	33-14	8-0-0	5-0-0	3:34	101,821
Nov. 5, 2016	at #15 LSU*	W	10-0	9-0-0	6-0-0	3:08	102,321
Nov. 12, 2016	Mississippi State*	W	51-3	10-0-0	7-0-0	3:18	101,821
Nov. 19, 2016	Chattanooga	W	31-3	11-0-0	7-0-0	3:05	101,821
Nov. 26, 2016	#13 Auburn*	W	30-12	12-0-0	8-0-0	3:18	101,821
Dec. 3, 2016	vs. #15 Florida	W	54-16	13-0-0	8-0-0	3:27	74,632
Dec. 31, 2016	vs. #4 Washington	W	24-7	14-0-0	8-0-0	3:22	75,996
Jan. 9, 2017	vs. #2 Clemson	L	31-35	14-1-0	8-0-0	4:08	74,512

*	indicates	conference	game

INDIVIDUAL S	TATISTI	ICS							
RUSHING	GP	Att	Gain	Loss	Net	Avg	TD	Long	Avg/G
Damien Harris	15	146	1,065	28	1,037	7.1	2	73	69.1
Jalen Hurts	15	191	1,161	207	954	5.0	13	60	63.6
Bo Scarbrough	13	125	844	32	812	6.5	11	85	62.5
Josh Jacobs	15	85	585	18	567	6.7	4	56	37.8
B.J. Emmons	7	35	176	3	173	4.9	1	17	24.7
Derrick Gore	12	18	96	3	93	5.2	1	20	7.8
A. Stewart	12	8	68	0	68	8.5	0	25	5.7
Calvin Ridley	15	5	25	4	21	4.2	1	7	1.4
Ronnie Clark	1	4	14	0	14	3.5	0	7	14.0
Avery Reid	1	2	4	0	4	2.0	0	2	4.0
Robert Foster	10	1	0	5	-5	-5.0	0	0	-0.5
Cooper Bateman	15	3	4	15	-11	-3.7	0	4	-0.7
Blake Barnett	3	7	2	19	-17	-2.4	0	2	-5.7
Team	10	9	0	35	-35	-3.9	0	0	-3.5
Total	15	639	4,044	369	3,675	5.8	33	85	245.0
Opponents	15	476	1,573	614	959	2.0	5	47	63.9
PASSING	G	Effic	Cm	o-Att-Int	Pct	Yds	TD	Lng	Avg/G
Jalen Hurts	15	139.12	2	40-382-9	62.8	2,780	23	71	185.3
Blake Barnett	3	189.45		11-19-0	57.9	219	2	52	73.0
Cooper Bateman	15	180.69		12-14-0	85.7	119	1	31	7.9
ArDarius Stewart	12	251.20		2-2-0	100.0	36	0	24	3.0
Total	15	143.34	26	5-417-9	63.5	3154	26	71	210.3
Opponents	15	106.47	273	3-507-16	53.8	2968	15	63	197.9

RECEIVING	G	No.	Yds	Avg	TD	Long	Avg/G
Calvin Ridley	15	72	769	10.7	7	52	51.3
ArDarius Stewart	12	54	864	16.0	8	71	72.0
O.J. Howard	15	45	595	13.2	3	68	39.7
Gehrig Dieter	15	15	214	14.3	4	45	14.3
Josh Jacobs	15	14	156	11.1	0	30	10.4
Cam Sims	14	14	152	10.9	0	31	10.9
Damien Harris	15	14	99	7.1	2	56	6.6
Trevon Diggs	15	11	88	8.0	1	17	5.9
Miller Forristall	15	5	73	14.6	0	32	4.9
Robert Foster	10	5	55	11.0	0	27	5.5
Derek Kief	12	4	31	7.8	0	14	2.6
Bo Scarbrough	13	4	22	5.5	0	9	1.7
Hale Hentges	15	3	10	3.3	0	6	0.7
B.J. Emmons	7	2	20	10.0	0	17	2.9
Brandon Greene	15	1	5	5.0	0	5	0.3
Mack Wilson	15	1	1	1.0	1	1	0.1
Derrick Gore	12	1	0	0.0	0	0	0.0
Total	15	265	3,154	11.9	26	71	210.3
Opponents	15	273	2,968	10.9	15	63	197.9

PUNT RETURNS	No.	Yds	Avg	TD	Long
Trevon Diggs	13	130	10.0	0	47
Eddie Jackson	11	253	23.0	2	85
Xavian Marks	5	105	21.0	1	75
Calvin Ridley	2	4	2.0	0	6
TEAM	1	0	0.0	0	0
Derrick Gore	1	0	0.0	0	0
Gehrig Dieter	1	9	9.0	0	9
Josh Jacobs	0	27	0.0	1	27
Total	34	528	15.5	4	85
Opponents	20	213	10.6	0	58

INTERCEPTIONS	No.	Yds	Avq	TD	Long
Minkah Fitzpatrick	6	186	31.0	2	100
Ronnie Harrison	2	64	32.0	1	58
Marlon Humphrey	2	18	9.0	1	18
Shaun Dion Hamilto	n 2	40	20.0	0	40
Tony Brown	2	9	4.5	0	9
Ryan Anderson	1	26	26.0	1	26
Eddie Jackson	1	55	55.0	1	55
Total	16	398	24.9	6	100
Opponents	9	96	10.7	0	46
KICK RETURNS	No.	Yds	Avg	TD	Long
ArDarius Stewart	8	161	20.1	0	30
Trevon Diggs	7	166	23.7	0	41
Xavian Marks	7	123	17.6	0	25
Gehrig Dieter	2	36	18.0	0	25
Hale Hentges	2	22	11.0	0	15
B.J. Emmons	1	26	26.0	0	26
Dakota Ball	1	13	13.0	0	13
Total	28	547	19.5	0	41
Opponents	57	1,212	21.3	0	50
FUMBLE RETURNS	No.	Yds	Avg	TD	Long
Jonathan Allen	3	115	38.3	2	75
Ryan Anderson	2	14	7.0	0	12
Tim Williams	1	23	23.0	1	23
Ronnie Harrison	1	55	55.0	1	55
Da'Ron Payne	1	3	3.0	1	3
Total	8	210	26.2	5	75
Opponents	1	44	44.0	1	44
					_



Damien Harris led the Crimson Tide in rushing in 2016 with 1,037 yards and averaged 7.1 yards per carry.

				Point Af	ter Touch	ndowns			
SCORING	TD	FGs	Kick	Rush	Rcv	Pass	DXP	Saf	Points
Adam Griffith	0	21-28	66-67	0-0	0	0-0	0	0	129
Jalen Hurts	13	0-0	0-0	0-0	0	0-1	0	0	78
Bo Scarbrough	11	0-0	0-0	0-0	0	0-0	0	0	66
ArDarius Stewart	8	0-0	0-0	0-0	0	0-0	0	0	48
Calvin Ridley	8	0-0	0-0	0-0	0	0-0	0	0	48
Josh Jacobs	5	0-0	0-0	0-0	0	0-0	0	0	30
Gehrig Dieter	4	0-0	0-0	0-0	0	0-0	0	0	24
Damien Harris	4	0-0	0-0	0-0	0	0-0	0	0	24
O.J. Howard	3	0-0	0-0	0-0	0	0-0	0	0	18
Eddie Jackson	3	0-0	0-0	0-0	0	0-0	0	0	18
Ronnie Harrison	2	0-0	0-0	0-0	0	0-0	0	0	12
Minkah Fitzpatrick	2	0-0	0-0	0-0	0	0-0	0	0	12
Jonathan Allen	2	0-0	0-0	0-0	0	0-0	0	0	12
Andy Pappanastos	0	1-1	6-6	0-0	0	0-0	0	0	9
Trevon Diggs	1	0-0	0-0	0-0	0	0-0	0	0	6
Xavian Marks	1	0-0	0-0	0-0	0	0-0	0	0	6
Ryan Anderson	1	0-0	0-0	0-0	0	0-0	0	0	6
B.J. Emmons	1	0-0	0-0	0-0	0	0-0	0	0	6
Marlon Humphrey	1	0-0	0-0	0-0	0	0-0	0	0	6
Mack Wilson	1	0-0	0-0	0-0	0	0-0	0	0	6
Derrick Gore	1	0-0	0-0	0-0	0	0-0	0	0	6
Da'Ron Payne	1	0-0	0-0	0-0	0	0-0	0	0	6
Tim Williams	1	0-0	0-0	0-0	0	0-0	0	0	6
Total	74	22-29	72-73	0-0	0	0-1	0	0	582
Opponents	21	16-21	19-19	0-0	0	0-2	1	0	195

TOTAL OFFENSE	G	Plays	Rush	Pass	Total	Avg/G
Jalen Hurts	15	573	954	2780	3734	248.9
Damien Harris	15	146	1037	0	1037	69.1
Bo Scarbrough	13	125	812	0	812	62.5
Josh Jacobs	15	85	567	0	567	37.8
Blake Barnett	3	26	-17	219	202	67.3
B.J. Emmons	7	35	173	0	173	24.7
Cooper Bateman	15	17	-11	119	108	7.2
ArDarius Stewart	12	10	68	36	104	8.7
Derrick Gore	12	18	93	0	93	7.8
Calvin Ridley	15	5	21	0	21	1.4
Ronnie Clark	1	4	14	0	14	14.0
Avery Reid	1	2	4	0	4	4.0
Robert Foster	10	1	-5	0	-5	-0.5
TEAM	10	9	-35	0	-35	-3.5
Total	15	1056	3675	3154	6829	455.3
Opponents	15	983	959	2968	3927	261.8

FIELD GOALS	FGM-FGA	Pct	01-19	20-29	30-39	40-49	50-99	Lg	Blk
Adam Griffith	21-28	75.0	0-0	10-11	8-10	3-7	0-0	48	0
Andy Pappanastos	1-1	100.0	0-0	0-0	1-1	0-0	0-0	33	0

FG SEQUENCE	Alabama	OPPONENTS
USC	(29)	(47),(41)
Western Kentucky	48,(36)	(25),47
Ole Miss	(32),47,(30)	(23),(18),(38)
Kent State	(28),(48)	37
Kentucky	(44),35,(24)	(45),(30)
Arkansas	-	(25)
Tennessee	37	(37)
Texas A&M	(32),(28),29	-
LSU	42,(25)	49
Mississippi State	(30),(28),(39)	47,(47)
Chattanooga	(33)	(47)
Auburn	(29), (25), (34)	(42),(52),(39),52,(27)
Florida	(31),40,(25)	<u>-</u>
Washington	(41)	-
Clemson	(27)	-

Numbers in (parentheses) indicate field goal was made

PUNTING	No.	Yds	Avg	Long	TB	FC	120	50+	Blkd
JK Scott	64	3020	47.2	66	12	15	25	29	1
TEAM	1	25	25.0	25	0	0	0	0	0
Total	65	3,045	46.8	66	12	15	25	29	1
Opponents	111	4,755	42.8	68	3	31	32	28	1
KICKOFFS	No.	Yds	Avg	ТВ	ОВ	Retn	Net	YdLn	
Adam Griffith	99	6255	63.2	48	1				
JK Scott	9	561	62.3	4	0				
Andy Pappanastos	2	114	57.0	0	0				
Total	110	6,930	63.0	52	1	1212	40.2	24	
Opponents	49	2,916	59.5	13	4	547	41.7	23	

STATISTICS

ALL PURPOSE	G	Rush	Rec	PR	KOR	IR	Tot	Avg/G
Damien Harris	15	1,037	99	0	0	0	1,136	75.7
ArDarius Stewart	12	68	864	0	161	0	1,093	91.1
Jalen Hurts	15	954	0	0	0	0	954	63.6
Bo Scarbrough	13	812	22	0	0	0	834	64.2
Calvin Ridley	15	21	769	4	0	0	794	52.9
Josh Jacobs	15	567	156	27	0	0	750	50.0
O.J. Howard	15	0	595	0	0	0	595	39.7
Trevon Diggs	15	0	88	130	166	0	384	25.6
Eddie Jackson	8	0	0	253	0	55	308	38.5
Gehrig Dieter	15	0	214	9	36	0	259	17.3
Xavian Marks	4	0	0	105	123	0	228	57.0
B.J. Emmons	7	173	20	0	26	0	219	31.3
Minkah Fitzpatrick	15	0	0	0	0	186	186	12.4
Cam Sims	14	0	152	0	0	0	152	10.9
Derrick Gore	12	93	0	0	0	0	93	7.8
Miller Forristall	15	0	73	0	0	0	73	4.9
Ronnie Harrison	15	0	0	0	0	64	64	4.3
Robert Foster	10	-5	55	0	0	0	50	5.0
Shaun Dion Hamilton	13	0	0	0	0	40	40	3.1
Hale Hentges	15	0	10	0	22	0	32	2.1
Derek Kief	12	0	31	0	0	0	31	2.6
Ryan Anderson	15	0	0	0	0	26	26	1.7
Marlon Humphrey	14	0	0	0	0	18	18	1.3
Ronnie Clark	1	14	0	0	0	0	14	14.0
Dakota Ball	13	0	0	0	13	0	13	1.0
Tony Brown	11	0	0	0	0	9	9	0.8
Brandon Greene	15	0	5	0	0	0	5	0.3
Avery Reid	1	4	0	0	0	0	4	4.0
Mack Wilson	15	0	1	0	0	0	1	0.1
Cooper Bateman	15	-11	0	0	0	0	-11	-0.7
Blake Barnett	3	-17	0	0	0	0	-17	-5.7
TEAM	10	-35	0	0	0	0	-35	-3.5
Total	15	3,675	3,154	528	547	398	8,302	553.5
Opponents	15	959	2,968	213	1212	96	5,448	363.2



DEFENSE													
		1	Tackles	1		-Sacks-	Pass [Def		-Fumble	es- l	Blkd	
DEFENSIVE LEADERS	GP-GS	Solo	Ast	Total	TFL/Yds	No-Yards	Int-Yds	BrUp	QBH	Rcv-Yds	FF	Kick	Sa
Reuben Foster	15	60	55	115	13.0-64	5.0-41		2	8		- :		
Ronnie Harrison	15	56	30	86	1.5-8		2-64	7	2	2-55		1	
Jonathan Allen	15	33	36	69	16.0-94	10.5-82		2	15	3-115		1	
Minkah Fitzpatrick	15	41	25	66	5.0-14	1.0-9	6-186	7			1		
Shaun Dion Hamilton	13	31	33	64	9.0-32	2.0-17	2-40	1	1		1		
Dalvin Tomlinson	15	17	45	62	5.5-32	3.0-28		4	7		1		
Ryan Anderson	15	30	31	61	19.0-100	9.0-68	1-26	3	10	3-14	4		
Rashaan Evans	14	32	21	53	4.5-17	4.0-16		2	6	1-0	1		
Anthony Averett	15	39	9	48	3.0-19	1.0-13		8			2		
Da'Ron Payne	15	12	24	36	3.5-13	1.5-10		1	3	1-3			
Marlon Humphrey	14	26	10	36	3.0-6		2-18	5	<u> </u>		1		
Tony Brown	11	21	11	32	2.5-13	0.5-4	2-9						
Tim Williams	15	22	9	31	16.0-125	9.0-97		2	12	1-23	2		
Keith Holcombe	15	13	11	24	1.0-1			1					
Eddie Jackson	8	15	9	24	2.5-7		1-55	2			<u> </u>	•	- :
Da'Shawn Hand	15	10	11	21	3.5-11	2.0-7			5		1		
Hootie Jones	15	16	4	20				5	-		1		
Anfernee Jennings	15	7	12	19	2.0-13			<u> </u>	3		<u> </u>		
Christian Miller	15	5	11	16	2.5-14	2.0-12		•	4		- :		
Dakota Ball	13	6	6	12	1.0-10	0.5-8			2				
Terrell Hall	11	7	4	11	1.0-9	1.0-9	· ·	<u> </u>	-		<u> </u>	<u> </u>	
Levi Wallace	11	7	4	11				2	1		<u> </u>		
Deionte Thompson	14	4	5	9							-		
Mack Wilson	15	5	3	8					1	1-0			
Joshua Frazier	14	1	7	8	1.0-4	1.0-4	· ·				-	•	
Shyheim Carter	9	4	3	7									
Trevon Diggs	15	2	3	5				<u> </u>			1		
Aaron Robinson	13	3	2	5	1.0-1			<u> </u>					
Keaton Anderson	15	2	2	4						1-0			
Raekwon Davis	7	1	3	4	1.0-8	1.0-8	· ·				1	<u> </u>	
Derek Kief	12	2	1	3			· · ·	<u> </u>	<u> </u>	· ·		· ·	
Gehrig Dieter	15	2	1	3	· · · · · · · · · · · · · · · · · · ·			<u>:</u>					
Damien Harris	15	2	1	3							-		
B.J. Emmons	7	1	2	3									
Jamar King	2	· · · · ·	2	2			· ·	<u> </u>	<u> </u>	· ·		<u> </u>	
Josh Jacobs	15	1		1	· · · · · · · · · · · · · · · · · · ·						-		
Robert Foster	10	1	· ·	1	· · · · · · · · · · · · · · · · · · ·		· · ·	•		•	•	<u> </u>	
O.J. Howard	15	1		1			· ·	<u> </u>	· ·	· ·		<u> </u>	
Jalen Hurts	15	1		1	· · · · · · · · · · · · · · · · · · ·							•	
JK Scott	15	1	·	1			-	·					
T.J. Simmons	12	1	· ·	1	· · · · · · · · · · · · · · · · · · ·	•	· · ·	· ·	· ·	· ·	•	· ·	
Jared Mayden	4	1	<u> </u>	1	· · · · · · · · · · · · · · · · · · ·	•	· · · · · ·	1	<u> </u>	· ·	-	· ·	<u> </u>
O.J. Smith	1	1	· ·	1	· · · · · · · · · · · · · · · · · · ·	•	· · ·	<u> </u>	· ·		· ·		
Bo Scarbrough	13	· ·	<u>·</u> 1	<u>·</u> 1	•	•	· · ·	· ·	· ·	•	<u> </u>	<u> </u>	
Calvin Ridley	15	<u>·</u> 1		1	· · · · · · · · · · · · · · · · · · ·	· · ·	· ·	· ·	· ·	•	<u> </u>		
Derrick Gore	12	<u> </u>	•					· ·		· ·	•	1	<u> </u>
Total	15	544	447	991	118-615	54-433	16-398	55	80	13-210	17	3	<u> </u>
Opponents	15	663	414	1077	108.0-374	24-143	9-96	31	38	10-44	16	2	•

STATISTICS

SUPERLATIVES

INDIVIDUAL GAME H	IGHS	
Rushes	21	Jalen Hurts vs. Texas A&M (Oct. 22, 2016)
Yards Rushing	180	Bo Scarbrough vs. Washington (Dec. 31, 2016)
TD Rushes	3	Jalen Hurts at Tennessee (Oct. 15, 2016)
Long Rush	85	Bo Scarbrough at Tennessee (Oct. 15, 2016)
Pass attempts	37	Jalen Hurts vs. Mississippi State (Nov. 12, 2016)
Pass completions	28	Jalen Hurts vs. Mississippi State (Nov. 12, 2016)
Yards Passing	347	Jalen Hurts vs. Mississippi State (Nov. 12, 2016)
TD Passes	4	Jalen Hurts vs. Mississippi State (Nov. 12, 2016)
Long Pass	71	Jalen Hurts vs. USC (Sept. 3, 2016)
Receptions	11	Calvin Ridley vs. Kentucky (Oct. 1, 2016)
Yards Receiving	174	Calvin Ridley vs. Kentucky (Oct. 1, 2016)
TD Receptions	3	ArDarius Stewart vs. Mississippi State (Nov. 12, 2016)
Long Reception	71	ArDarius Stewart vs. USC (Sept. 3, 2016)
Field Goals	3	Adam Griffith vs. Mississippi State (Nov. 12, 2016)
		Adam Griffith vs. Auburn (Nov. 26, 2016)
Long Field Goal	48	Adam Griffith vs. Kent (Sept. 24, 2016)
Punts	10	JK Scott vs. Clemson (Jan. 9, 17)
Punting Avg	58.0	JK Scott vs. Kentucky (Oct. 1, 2016)
Long Punt	66	JK Scott at LSU (Nov. 5, 2016)
Punts inside 20	5	JK Scott vs. Clemson (Jan. 9, 2017)
Long Punt Return	85	Eddie Jackson at Ole Miss (Sept. 17, 2016)
Long Kickoff Return	41	Trevon Diggs at Ole Miss (Sept. 17, 2016)
Tackles	12	Reuben Foster at Ole Miss (Sept. 17, 2016)
		Reuben Foster vs. Texas A&M (Oct. 22, 2016)
		Reuben Foster vs. Clemson (Jan. 9, 2017)
Sacks	2.0	Jonathan Allen vs. USC (Sept. 3, 2016)
		Tim Williams vs. Texas A&M (Oct. 22, 2016)
		Reuben Foster vs. Florida (Dec. 3, 2016)
Tackles For Loss	3.0	Tim Williams vs. Kentucky (Oct. 1, 2016)
		Ryan Anderson vs. Texas A&M (Oct. 22, 2016)
Interceptions	3	Minkah Fitzpatrick at Arkansas (Oct. 8, 2016)

CVME	HIGHS

Rushes	57	vs. Texas A&M (Oct. 22, 2016)
Yards Rushing	409	at Tennessee (Oct. 15, 2016)
Yards Per Rush	8.5	at Tennessee (Oct. 15, 2016)
TD Rushes	4	at Tennessee (Oct. 15, 2016)
		vs. Florida (Dec. 3, 2016)
Pass attempts	42	vs. Western Kentucky (Sept. 10, 2016)
Pass completions	31	vs. Mississippi State (Nov. 12, 2016)
Yards Passing	397	vs. Mississippi State (Nov. 12, 2016)
Yards Per Pass	14.9	at Arkansas (Oct. 8, 2016)
TD Passes	5	vs. Mississippi State (Nov. 12, 2016)
Total Plays	82	vs. Texas A&M (Oct. 22, 2016)
Total Offense	615	vs. Mississippi State (Nov. 12, 2016)
Yards Per Play	10.1	at Arkansas (Oct. 8, 2016)
Points	54	vs. Florida (Dec. 3, 2016)
Sacks By	7	at Arkansas (Oct. 8, 2016)
First Downs	28	at Tennessee (Oct. 15, 2016)
		vs. Texas A&M (Oct. 22, 2016)
Penalties	12	vs. Western Kentucky (Sept. 10, 2016)
Penalty Yards	86	at Arkansas (Oct. 8, 2016)
Turnovers	3	at Arkansas (Oct. 8, 2016)
Interceptions By	3	at Arkansas (Oct. 8, 2016)
		vs. Florida (Dec. 3, 2016)
Punts	11	vs. Clemson (Jan. 9, 2017)
Punting Avg	58.0	vs. Kentucky (Oct. 1, 2016)
Long Punt	66	at LSU (Nov. 5, 2016)
Punts inside 20	5	vs. Clemson (Jan. 9, 2017)
Long Punt Return	85	at Ole Miss (Sept. 17, 2016)

OPPONENT INDIVIDU	JAL GA	ME HIGHS
Rushes	21	Deshaun Watson, vs. Clemson (Jan. 9, 2017)
Yards Rushing	62	Keith Ford, vs. Texas A&M (Oct. 22, 2016)
TD Rushes	1	Akeem Judd, at Ole Miss (Sept. 17, 2016)
		Rawleigh Williams, at Arkansas (Oct. 8, 2016)
		Alvin Kamara at Tennessee (Oct. 15, 2016)
		Deshaun Watson, vs. Clemson (Jan. 9, 2017)
		Wayne Gallman, vs. Clemson (Jan. 9, 2017)
Long Rush	47	Justin Rankin, vs. Kent (Sept. 24, 2016)
Pass attempts	56	Deshaun Watson, vs. Clemson (Jan. 9, 2017)
Pass completions	36	Deshaun Watson, vs. Clemson (Jan. 9, 2017)
Yards Passing	421	Chad Kelly, at Ole Miss (Sept. 17, 2016)
TD Passes	3	Chad Kelly, at Ole Miss (Sept. 17, 2016)
		Austin Allen, at Arkansas (Oct. 8, 2016)
		Deshaun Watson, vs. Clemson (Jan. 9, 2017)
Long Pass	63	Chad Kelly, at Ole Miss (Sept. 17, 2016)
Receptions	10	Hunter Renfrow, vs. Clemson (Jan. 9, 2017)
Yards Receiving	146	Jared Cornelius, at Arkansas (Oct. 8, 2016)
TD Receptions	2	Keon Hatcher, at Arkansas (Oct. 8, 2016)
		Hunter Renfrow, vs. Clemson (Jan. 9, 2017)
Long Reception	63	Evan Engram, at Ole Miss (Sept. 17, 2016)
Field Goals	4	Daniel Carlson, vs. Auburn (Nov. 26, 2016)
Long Field Goal	52	Daniel Carlson, vs. Auburn (Nov. 26, 2016)
Punts	10	Chris Tilbey vs. USC (Sept. 3, 2016)
		Trevor Daniel at Tennessee (Oct. 15, 2016)
Punting Avg	54.7	Gary Wunderlich, at Ole Miss (Sept. 17, 2016)
Long Punt	68	Gary Wunderlich, at Ole Miss (Sept. 17, 2016)
Punts inside 20	5	Josh Growden, at LSU (Nov. 5, 2016)
Long Punt Return	58	Stephen Roberts, vs. Auburn (Nov. 26, 2016)
Long Kickoff Return	50	Brandon Holloway, vs. Mississippi State (Nov. 12, 2016)
Tackles	16	Kendell Beckwith, at LSU (Nov. 5, 2016)
Sacks	1.5	Michael Hutchings vs. USC (Sept. 3, 2016)
		Vantrel McMillan, vs. Chattanooga (Nov. 19, 2016)
Tackles For Loss	4.0	Deshaun Davis, vs. Auburn (Nov. 26, 2016)

Daniel Thomas, vs. Auburn (Nov. 26, 2016)

OPPONENT TEAM GAME HIGHS

Interceptions

OPPONENT TEAM O	AIVIE HIGHS	
Rushes	42	vs. Clemson (Jan. 9, 2017)
Yards Rushing	114	vs. Texas A&M (Oct. 22, 2016)
Yards Per Rush	3.1	at Ole Miss (Sept. 17, 2016)
TD Rushes	2	vs. Clemson (Jan. 9, 2017)
Pass attempts	57	vs. Clemson (Jan. 9, 2017)
Pass completions	36	vs. Clemson (Jan. 9, 2017)
Yards Passing	421	at Ole Miss (Sept. 17, 2016)
Yards Per Pass	10.5	at Ole Miss (Sept. 17, 2016)
TD Passes	3	at Ole Miss (Sept. 17, 2016)
		at Arkansas (Oct. 8, 2016)
		vs. Clemson (Jan. 9, 2017)
Total Plays	99	vs. Clemson (Jan. 9, 2017)
Total Offense	522	at Ole Miss (Sept. 17, 2016)
Yards Per Play	7.2	at Ole Miss (Sept. 17, 2016)
Points	43	at Ole Miss (Sept. 17, 2016)
Sacks By	3	vs. USC (Sept. 3, 2016)
		vs. Texas A&M (Oct. 22, 2016)
		vs. Chattanooga (Nov. 19, 2016)
		vs. Washington (Dec. 31, 2016)
First Downs	31	vs. Clemson (Jan. 9, 2017)
Penalties	9	vs. Texas A&M (Oct. 22, 2016)
Penalty Yards	81	vs. Texas A&M (Oct. 22, 2016)
Turnovers	5	at Arkansas (Oct. 8, 2016)
Interceptions By	2	vs. Texas A&M (Oct. 22, 2016)
		vs. Auburn (Nov. 26, 2016)
Punts	10	vs. USC (Sept. 3, 2016)
		at Tennessee (Oct. 15, 2016)
		vs. Chattanooga (Nov. 19, 2016)
Punting Avg	52.8	at Arkansas (Oct. 8, 2016)
Long Punt	68	at Ole Miss (Sept. 17, 2016)
Punts inside 20	5	at LSU (Nov. 5, 2016)
Long Punt Return	58	vs. Auburn (Nov. 26, 2016)

PLAYERS AND SIGNEES

SECTION

Returning Player Profiles	24
Non-Scholarship Players	58
Mauragemana	E



OUTLOOK: A versatile linebacker who redshirted in his freshman season and worked into a permanent role on Crimson Tide special teams ... looking to develop a spot on the defensive side of the ball while remaining as one of the keys to the special teams units for the 2017 season.

REDSHIRT FRESHMAN (2016): Played in all 15 games in his first full season ... named one of the UA coaching staff's special teams players of the week for his games against Kentucky, at LSU and against Washington. USC: Made his first career appearance against the Trojans but did not register any stats. Western Kentucky: Recorded his first career tackle, making the lone stop on punt coverage against the Hilltoppers. LSU: Added his second tackle of the season on punt coverage in Baton Rouge, downing the Tiger returner on the 3-yard line immediately ... his play earned his special teams player of the week honors from the UA coaches. Chattanooga: Recovered a fumble against the Mocs, falling on a muffed punt by the Chattanooga returner. Washington: Made a career-high two tackles against the Huskies in the CFP Semifinal at the Chick-fil-A Peach Bowl ... totaled one stop apiece on kickoff and punt coverage to earn special teams player of the week honors from the UA coaching staff. Clemson: Saw time on special teams but did not record any stats.

FRESHMAN (2015): Redshirted during his first season at The University of Alabama.

HIGH SCHOOL AND PERSONAL DATA: A three-star linebacker prospect from North Alabama ... first team 2014 6A All-State selection by the Alabama Sports Writers Association ... 2014 All-Tennessee Valley Defensive MVP by AL.com ... 2014 AL.com Super All-State ... finalist for the ASWA 6A Lineman of the Year ... No. 13 on the final AL.com A-List ... the No. 15 inside linebacker nationally by Scout.com ... ranked as the No. 27 outside linebacker by Rivals.com and the No. 24 player in the state of Alabama ... ESPN rated him as the No. 29 outside linebacker and the No. 17 player in Alabama ... a Prepstar All-Southeast Region selection ... the No. 42 outside linebacker by 247Sports.com and the No. 21 player in the state ... made 171 tackles as a senior with 14 tackles for loss, 4.5 sacks, six pass breakups, two forced fumbles, a fumble recovery and one interception ... recorded 191 tackles as a weakside linebacker in 2013 ... helped guide Florence and head coach Jason Wallace to the state semifinals ... chose Alabama over Tennessee, LSU and Miami.

				ANL	JEKSC	IN 5 CA	4KEE	-K 5	IAI IS	1103
	Т	ackle	es				Fum	bles		
G-S	TT	UT	AT	TFL	QBH	Sacks	FF	FR	PBU	INT

2016 15-0 4 2 2 0-0 0 0-0 0 1-0 0 0-0

ANDERSON'S CAREER BESTS

Tackles 2 vs. Washington, 2016 Fumble Recoveries 1 vs. Chattanooga, 2016



OUTLOOK: A versatile and speedy defensive back who came into his own in 2016 ... returns a full season of starting experience to the Tide secondary in 2017.

JUNIOR (2016): Earned a spot in the Tide secondary, playing in all 15 contests and making 13 starts ... totaled 48 stops on the season, including 39 solo tackles ... also had three tackles for loss (-19 yards), a team-leading eight pass breakups and a pair of forced fumbles ... tied for the team lead with eight stops on kickoff coverage ... named one the UA coaches' defensive players of the week for his performances against Florida and Washington. USC: Contributed in a big way, making a team-high and career-high eight tackles as the first defensive back off the bench against the Trojans ... helped hold the Trojans to only 130 yards through the air. Western Kentucky: Made his first career start at corner, finishing with two tackles on the afternoon. Ole Miss: Started his second consecutive game, notching one tackle and a team-high tying two pass breakups against the Rebels. Kent State: Totaled one tackle for loss (-5 yards) while forcing a fumble ... helped limit the Golden Flashes to only 84 yards through the air. Kentucky: Finished with one solo tackle on the night ... provided coverage in the secondary to limit the Wildcats to 89 yards passing. Arkansas: Collected a pair of tackles in Fayetteville. Tennessee: Totaled a career-high tying two pass breakups and added four solo tackles in the start at corner ... played a key role in limiting the Vols' aerial attack to 131 yards passing. Texas A&M: Finished with two stops in his start against the Aggies ... played a key role in disrupting the A&M passing game, limiting the Aggies to only 164 yards through the air. LSU: Made one tackle while breaking up a pass ... provided tight coverage to limit the Tiger passing offense to only 92 yards. Mississippi State: Recorded four tackles against the Bulldogs while adding a career-high tying two pass breakups ... made a touchdown-saving tackle on kickoff coverage to bring the State returner down at the Alabama 45-yard line. Chattanooga: Notched three solo tackles, including one on kickoff coverage, against the Mocs. Auburn: Broke up one pass while totaling two tackles in the secondary ... helped limit the Tiger passing game to only 116 yards through the air. Florida: Made four tackles against the Gators, including his second tackle for loss on the season (-1 yard) ...

his coverage helped limit the UF passing attack and force three interceptions. Washington: Tied his career-high mark and ranked second on the team with eight total tackles against the Huskies ... added his first career sack (-13 yards) while forcing a fumble ... was key in helping limit the UW offense to only 150 yards through the air ... his play earned him defensive player of the week honors from the Crimson Tide coaching staff. Clemson: Finished with five tackles against the

SOPHOMORE (2015): Saw action on special teams for the Tide as a sophomore ... earned his first playing time against Middle Tennessee and followed with time against ULM, Texas A&M, Tennessee, Charleston Southern and Michigan State ... collected his first tackle of the season on special teams at A&M and then made one stop on special teams against Michigan State.

REDSHIRT FRESHMAN (2014): Played in one game against Western Carolina.

FRESHMAN (2013): Redshirted during his first season at The University of Alabama.

HIGH SCHOOL AND PERSONAL DATA: Joined the Crimson Tide out of Woodbury High School in New Jersey ... a talented athlete who also boasted a distinguished career in track and field ... ranked 115th by 247Sports.com and the site's No. 14 safety and No. 5 player in New Jersey ... ranked 273rd in the 247Composite ... No. 22 athlete by ESPN and No. 211 in the ESPN 300 ... Scout.com ranked him as the No. 23 cornerback nationally while Rivals.com listed him as the No. 23 corner ... a PrepStar All-East Region choice ... ranked 193rd nationally by PrepStar ... No. 10 athlete in Tom Lemming's MaxPreps ... second team small school All-American as a defensive back by MaxPreps ... played in the Semper Fidelis All-American Game ... clocked at 10.6 in the 100-meters, 6.46 in the 55 meters and high jumped 6-feet, 4-inches ... possibly the top prep long jumper in the nation with a jump of 25-feet, two-inches, which was the longest jump in the nation for 2013 and the second-longest in state history ... finished second in the 2012 Penn Relays long jump ... posted 106 tackles, 12 pass breakups and five interceptions as a senior in 2012, earning him first team All-State honors ... had 52 stops and three picks as a junior in 2011 and 40 tackles and three interceptions in 2010 ... also ran for 1,278 yards (15 touchdowns) and passed for 836 (14 scores) as a senior ... coached by Zac Valentine ... nephew of former Miami (Fla.) All-American and Baltimore Ravens offensive tackle Bryant McKinnie ... chose Alabama over Penn State, Iowa, South Carolina, West Virginia and Tennessee.

				Д	(VERE	TT'S C	ARE	ER S	TATIS	TICS
	1	ackle	es	Fumbles						
G-S	TT	UT	ΑT	TFL	QBH	Sacks	FF	FR	PBU	INT
1-0										
6-0	2	1	1	0-0	0	0-0	0	0	0	0
15-13	48	39	9	3-19	0	1-13	2	0	8	0
22-13	50	40	10	3-19	0	1-13	2	0	8	0
	1-0 6-0 15-13	G-S TT 1-0 6-0 2 15-13 48	G-S TT UT 1-0 6-0 2 1 15-13 48 39	1-0 6-0 2 1 1 15-13 48 39 9	Tackles G-S TT UT AT TFL 1-0 6-0 2 1 1 1 0-0 15-13 48 39 9 3-19	Tables G-S TT UT AT TFL QBH 1-0 6-0 2 1 1 0 0 0 15-13 48 39 9 3-19 0	Tackles G-S TT UT AT TFL QBH Sacks 1-0 6-0 2 1 1 0 0 0 0 15-13 48 39 9 3-19 0 1-13	Tackles Fund G-S Tr UT AT TFL QBH Sacks FF 1-0 6-0 2 1 1 0 0 0 0 0 15-13 48 39 9 3-19 0 1-13 2	Tarklers Tr UT AT TFL QBH Sacks FF FR 1-0 <t< td=""><td>G-S TT UT AT TFL QBH Sacks FF FR PBU 1-0 </td></t<>	G-S TT UT AT TFL QBH Sacks FF FR PBU 1-0

AVERETT'S CAREER BESTS
Tackles 8 (twice); last vs. Washington, 2016
Tackles for Loss1 vs. Washington, 2016
Yards Lost
Sacks 1 vs. Washington, 2016
Yards Lost
Pass Breakups 2 (three times); last vs. Mississippi State, 2016
Tackles for Loss 1 (twice); last vs. Florida, 2016
Yards Lost 5 vs. Kent State, 2016
Forced Fumbles 1 (twice); last vs. Washington, 2016



OUTLOOK: Earned the starting job at center in 2016 and excelled in his role ... a versatile lineman who has the ability to play at numerous spots along the offensive line after spending parts of his first two seasons at the tackle and guard positions ... preseason Rimington Award watch list.

JUNIOR (2016): Started all 15 games in his redshirt junior season ... helped the Tide rank 16th nationally and first in the SEC in scoring offense (38.8 ppg), 12th nationally and second in the league in rushing offense (245.0 ypg) and 34th in the nation in total offense (455.3 ypg) ... blocked for 11 100-yard rushing games — four from Damien Harris and Jalen Hurts along with two from Bo Scarbrough and one by Josh Jacobs ... named one of the UA coaching staff's offensive players of the week for his performances against Ole Miss, Arkansas, Tennessee, Texas A&M, LSU, Mississippi State, Auburn and Florida. USC: Graded out at 80 percent with two knockdown blocks in the Tide's victory over the Trojans ... did not allow a pressure or a sack ... opened holes for 242 rushing yards, including 138 yards from Harris. Western Kentucky: Started and provided time for Hurts and Blake Barnett to throw for 351 yards and two touchdowns ... did not allow a sack or a hurry and graded out at 80 percent ... had one knockdown block. Ole Miss: Earned offensive player of the week honors for his play in Oxford ... graded out at 86 percent with three knockdown blocks ... did not allow a sack or a hurry ... opened holes for 334 yards rushing with 146 from Hurts and 144 from Harris. Kent State: Helped the Crimson Tide rush for 285 yards on the ground and produce 502 yards of total offense ... opened holes for 97 yards rushing by Jacobs ... graded out at 83 percent and recorded three knockdowns. Kentucky: Graded out at a team-high 90 percent with two knockdown blocks ... cleared a path for 100 rushing yards for Jacobs and 173 for the team ... helped provide time for 315 passing yards on 65.8 percent passing by the UA quarterbacks ... did not allow a sack or a hurry and did not commit a penalty. Arkansas: Opened holes for 264 rushing yards while providing time for 253 yards through the air ... did not allow a sack or pressure and did not commit a penalty ... graded out at a team-high 88 percent ... helped Harris rush for 122 yards on 13 carries ... earned offensive player of the week honors from the Alabama coaching staff for his efforts. Tennessee: Cleared a path for 409 yards rushing and 594 yards of total offense ... the 409 yards rushing was the most for an Alabama team since 1992 and the most against Tennessee since 1986 ... helped the Tide average 8.5 yards per attempt ... earned Alabama offensive player of the week honors ... opened holes for two 100-yard rushers (Hurts 132, Scarbrough 109) ... had one knockdown block and graded out at 84 percent. Texas A&M: Earned offensive player of the week honors from the Crimson Tide coaches for his efforts against the Aggies ... recorded three knockdown blocks ... opened holes for 287 yards on the ground and 451 yards of total offense ... helped Harris notch his fourth 100yard game of the season as Alabama averaged 5.0 yards per carry ... did not allow a sack or a hurry and did not commit a penalty. LSU: Earned offensive player of the week recognition for his play in Baton Rouge ... graded out at 86 percent

with two knockdown blocks ... did not allow a sack or a hurry while opening up holes for 216 rushing yards and 323 total yards ... helped Hurts rush for 114 yards and a TD. Mississippi State: Named an offensive player of the week for the fifth straight week ... graded out at 91 percent with a team-high four knockdown blocks ... did not allow a sack or a hurry ... cleared a path for 216 rushing yards, averaging 7.0 yards per carry ... provided time for 615 yards of total offense, an average of 8.5 yards a play. Chattanooga: Helped the Crimson Tide rush for 196 yards on 37 carries, including a game-high 91 yards by Harris. Auburn: Earned offensive player of the week honors after helping provide time for 501 yards of total offense, including 203 yards on the ground ... graded out at 89 percent with four knockdown blocks ... did not allow a sack or commit a penalty. Florida: Selected as an offensive player of the week for the seventh time in the last eight games ... graded out at 87 percent with two knockdown blocks ... opened holes for 234 yards on the ground and four rushing touchdowns while averaging 6.2 yards per carry ... did not allow a sack or a hurry. Washington: Helped open holes for 269 yards rushing, including a career-high 180 and two scores for Scarbrough ... Tide averaged 5.4 yards per rush ... had two knockdown blocks and did not allow a sack. Clemson: Graded out at 83 percent while helping Alabama rush for 221 yards on 34 carries and three touchdowns ... did not allow a sack.

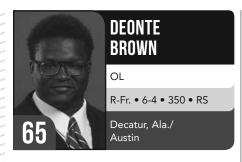
SOPHOMORE (2015): Played in all 15 games, coming off the bench as a reserve guard and center ... also saw time on the field goal and extra point teams.

REDSHIRT FRESHMAN (2014): A redshirt freshman who played in nine games with two starts (Arkansas and Texas A&M) ... made his first career start in crimson and white at Arkansas ... replaced injured starting center Ryan Kelly at Ole Miss. **Arkansas:** Graded out at 86 percent and led the team with three knockdown blocks. **Texas A&M:** Made his second straight start ... helped the line block for 298 yards rushing ... did not allow a sack and graded out at 90 percent. **Western Carolina:** Had one knockdown block while playing 28 snaps.

FRESHMAN (2013): Redshirted during his first year at the Capstone.

HIGH SCHOOL AND PERSONAL DATA: A four-star offensive lineman out of Handley High School ... rated as the No. 14 player in the state of Alabama in the 2013 recruiting class by Rivals.com and the No. 26 offensive tackle ... ESPN.com ranked him as the No. 18 offensive tackle and 14th in Alabama while listing him 154th in the Southeast Region ... rated a threestar prospect by 247Sports and Scout.com 247Sports ranked him as the No. 26 offensive guard and No. 16 in Alabama in their composite rankings and the No. 45 guard and No. 25 player in its Top247 ... Scout.com rated him the No. 28 offensive guard ... No. 7 on the final AL.com A-List ... earned first team 3A All-State honors from the Alabama Sports Writers Association as a junior in 2011 ... injured a knee as a senior in 2012 ... coached by Mike Battles Sr. at Handley High School ... chose Alabama over Auburn, Clemson and Tennessee.





OUTLOOK: One of the top offensive line prospects in the 2016 signing class ... will battle for a role on the Tide offensive front.

FRESHMAN (2016): Redshirted during his first year at The University of Alabama.

HIGH SCHOOL AND PERSONAL DATA: One of the nation's top offensive guards ... selected to participate in the Under Armour All-America Game ... consensus four-star prospect ... hails from Alabama, rated as one of the state's top-10 players by almost every recruiting outlet ... tabbed as one of the top 10 guards nationally ... Scout.com ranked him as the No. 6 offensive guard nationally and the second-ranked guard in the South ... 102nd nationally in the Scout300 ... 126th in the ESPN300 and the No. 7 guard and the No. 5 player in Alabama ... ranked as the No. 9 guard in the 247Composite, the No. 175 player nationally and fifth-best player in Alabama ... No. 229 in the Top247 and the No. 10 guard in the 247Sports rankings ... selected as a PrepStar Top300 All-American as the No. 9 offensive guard overall ... selected as the Alabama Sports Writers Association (ASWA) Class 6A Lineman of the Year ... also named to the ASWA's Super 12 squad ... member of the AL.com Super All-State team ... coached by Jeremy Perkins at Austin High School in Decatur, Ala. ... chose Alabama over Auburn and Tennessee.



OUTLOOK: A highly touted linebacker prospect coming out of high school ... targeting a role in the Crimson Tide's deep and talented linebacking corps ... earned his first playing time in 2016 and is looking to expand upon that this season.

REDSHIRT FRESHMAN (2016): Worked on special teams in his first season of play ... saw his first action of the season against Mississippi State and also earned playing time against Chattanooga and Florida.

FRESHMAN (2015): Redshirted during his first season at The University of Alabama.

HIGH SCHOOL AND PERSONAL DATA: A pass-rushing specialist who was one of the

Crimson Tide's earliest commitments to the 2015 signing class ... a unanimous four-star prospect ... selected to participate in the 2015 U.S. Army All-American Bowl ... No. 88 in the Top247, the No. 5 weakside defensive end and No. 10 player in Georgia by 247Sports.com ... ranked No. 114 in the 247Composite and the No. 6 weakside end ... No. 88 in the ESPN300, the site's No. 10 outside linebacker and No. 12 player in Georgia ... No. 58 on the Prepstar Top 100 Dream Team ... ranked 210th in the Rivals250 and the No. 9 weakside defensive end ... racked up 56 tackles with 14 tackles for loss and 11 sacks as a junior in 2013 to go along with four forced fumbles and three fumble recoveries ... played for head coach Joseph Kegler at Carver High School in Columbus, Ga., where he was a three-time All-State selection ... garnered first-team honors in 2013 and 2014 with honorable mention accolades in 2012 ... chose Alabama over Georgia, Notre Dame, Stanford, Auburn and Louisville.



OUTLOOK: Returns a veteran presence to the Crimson Tide secondary ... one of the top athletes in a talented defensive backfield ... has played in 37 career games with nine starts, including seven a season ago.

JUNIOR (2016): Returned to the Crimson Tide lineup vs. Kentucky after serving a four-game suspension to start the year ... collected 32 total tackles on the season, including six stops on kickoff coverage ... earned first team All-America honors in track and field in the spring of 2015 in the 4x400 meter relay ... selected as one of the UA coaches' defensive players of the week for his performance against Chattanooga. Kentucky: Made his first appearance on the field in 2016 after serving a four-game suspension ... made one tackle on kickoff coverage against the Wildcats. Arkansas: Saw extensive playing time on both special teams and in the defensive secondary ... totaled two tackles, recording one on kickoff coverage and one on defense. Tennessee: Made one stop on kickoff coverage while also seeing time in the secondary. Texas A&M: Finished as the team's safety following Eddie Jackson's season-ending injury late in the game ... totaled two tackles with one coming on kickoff coverage and one on the defensive side of the ball. LSU: Made his first start of the year, filling in at nickel ... registered one tackle while helping the Tide secondary limit LSU to only 92 yards passing. Mississippi State: Started his second consecutive game, totaling a career-high four stops against the Bulldogs ... added his first career interception, picking off a pass in Alabama territory and returning the ball nine yards. Chattanooga: Set a new career-high mark with six tackles against the Mocs ... also registered one tackle for loss (-2 yards) ... his performance against UTC earned him defensive player of the week honors from the UA coaching staff. Auburn: Exited the game near the end of the first quarter after being penalized for targeting ... did not record any stats in his quarter of play. Florida: Started at corner against the Gators, totaling three tackles and picking off his second pass of the season, one of the Tide's three on the afternoon ... made a one-handed catch to haul in the Gator pass before securing the ball and falling to the ground. Washington: Made the start at the Tide's STAR position, wrapping up his day with five tackles ... added 1.5 tackles for loss (-11 yards), including half a sack (-4 yards), the first sack of his career ... helped limit the high-powered UW aerial attack to only 150 yards. Clemson: Started in the Tide secondary, finishing with a career-high seven total tackles against the Tigers.

SOPHOMORE (2015): A talented athlete who provided depth on defense and was a stalwart on special teams ... finished with eight special teams tackles on the season, four on punts and four on kickoff coverage ... named one of the UA coaching staff's special teams players of the week against Wisconsin, Middle Tennessee, Ole Miss and LSU. Wisconsin: Recorded one tackle on special teams, stopping the Badger punt returner before he could gain any positive yards. Middle **Tennessee:** Recorded two unassisted tackles, one on kickoff coverage and one from his position in the defensive secondary. Ole Miss: Collected one unassisted tackle on special teams, while also reeling in the Tide's onside kick late in the game ... the onside recovery was the Tide's first since 2007 and helped Alabama retain possession. **ULM:** Saw action in the secondary, collecting one



stop against the Warhawks. Georgia: Collected one unassisted tackle on special teams. Arkansas: Recorded two total tackles, one apiece on both of the Crimson Tide's punts. Texas A&M: Saw time on special teams but did not record any stats. Tennessee: Recorded one tackle on punt coverage ... helped limit the Volunteer return game to just three return yards on the Tide's four punts. LSU: Recorded a huge tackle on special teams, coming untouched down the sideline to blow up the Tiger returner on kickoff coverage just before halftime. Mississippi State: Saw his most extensive work of the season on defense, entering late in the second quarter to replace an injured Minkah Fitzpatrick ... recorded two tackles and two pass breakups, both passes which he nearly picked off. Charleston Southern: Played significant minutes on defense, helping fill in at the star position ... finished the day with three tackles, including one for a loss (-5 yards). Auburn: Continued to see action on special teams while providing depth in the defensive backfield ... did not record any stats against the Tigers. Florida: Forced one fumble, knocking the ball out of the Gator return man's hands on a punt that would pin UF on the 1-yard line ... also made one tackle on defense.

FRESHMAN (2014): Appeared in 13 games and made two starts (Florida and Ole Miss) ... finished with 10 tackles, including one for loss and seven solo stops ... had one pass breakup and one quarterback hurry. **FAU:** Recorded the first tackle of his career. **Florida:** Finished with three total tackles, including one for a loss of six yards. **Texas A&M:** Came off the bench and registered one quarterback hurry. **Tennessee:** Made one solo tackle on special teams for the Tide. **Ohio State:** Registered one solo tackle on special teams.

HIGH SCHOOL AND PERSONAL DATA: A January 2014 enrollee at The University of Alabama ... a consensus five-star prospect who competes in both football and track for the Crimson Tide ... Parade Magazine All-American ... 2014 Under Armour All-America game selection ... 2013 second team All-USA by USA Today ... ranked No. 4 in the Scout300 and listed as the No. 2 cornerback ... the No. 8 player in the ESPN300 and the No. 9 player according to the 247Sports Top247 while ranking 16th nationally and the No. 2 corner in the 247Composite ... rated 25th in the Rivals100 ... listed as the No. 2 cornerback nationally by ESPN, 247Sports and Scout.com ... tabbed as the No. 4 corner nationally by Rivals.com ... Scout.com and Rivals.com listed him as the toprated player in the state of Texas while ESPN and 247Sports ranked him No. 2 in Texas ... five-star member of the PrepStar Top 150 Dream Team, ranked as the No. 5 player in the class of 2014 and the No. 2 cornerback ... honorable mention All-State as a junior at Ozen High School in 2012 ... 2013 preseason Mr. Football for the state of Texas by MaxPreps ... credited with 96 tackles and three interceptions as a sophomore in 2011 while adding a fumble recovery and 16 pass breakups ... had 95 stops, one pick and 15 PBUs as a freshman in 2010 ... the 2013 Texas Class 4A state champion in the 110-meter hurdles (13.40) ... ran a wind-aided personal best of 10.37 at 100 meters and was clocked at 10.53 wind-legal in the 100 ... placed second in the 100 (10.53) at the 2013 Texas Class 4A state

meet ... had a personal best of 7.76 in the indoor 60-meter hurdles, the fastest time in the nation in 2013 ... ran a PR of 13.38 in the 110 hurdles at the 2013 Texas Relays, the top time in the U.S. in 2013 ... won the 110 hurdles at the 2013 USATF National Junior Olympics (13.88) and the USATF Junior Nationals (13.69) ... his sister Bealoved is a member of the LSU track team ... another sister, Sojourner, is a track student-athlete at Rice University ... son of Tony Brown and Tammy Walker-Brown ... both of his parents were student-athletes at Texas Tech ... coached by Keeath Magee at Ozen ... chose Alabama over LSU, Texas, Southern California, Texas A&M and Ohio State.

	BROWN'S CAREER STATISTICS													
		Т	ackl	es		Fumbles								
Year	G-S	TT	UT	ΑT	TFL	QBH	Sacks	FF	FR	PBU	INT			
2014	13-2	10	7	3	1-6	1	0-0	0	0	1	0-0			
2015	13-0	16	12	4	1-5	0	0-0	1	0	2	0-0			
2016	11-7	32	21	11	2.5-13	0	0.5-4	0	0	0	2-9			
Total	37-9	58	40	18	4.5-24	- 1	0.5-4	1	0	3	2-9			

	BROWN'S CAREER BESTS
Tackles	7 vs. Clemson, 2016
Tackles for Loss	1.5 vs. Washington, 2016
Yards Lost	11 vs. Washington, 2016
Sacks	0.5 vs. Washington, 2016
Yards Lost	4 vs. Washington, 2016
Forced Fumbles	1 vs. Florida, 2016
Pass Breakups	2 at Mississippi State, 2015
Quarterback Hurries	1 vs. Texas A&M, 2014
Interceptions 1	(twice); last vs. Florida, 2016
Return Yards	9 vs. Mississippi State, 2016



OUTLOOK: Earned playing time as a freshman after being one of the top defensive back recruits coming out of high school ... looking to develop a more prominent role in the defensive backfield following the departures of Marlon Humphrey and Eddie Jackson.

FRESHMAN (2016): Played in nine games, totaling seven tackles in his first season with the Tide. **USC:** Saw time against the Trojans but did not record any stats. Western Kentucky: Entered late in the game on defense but did not come away with any tackles. Ole Miss: Played significant minutes as a reserve in the defensive secondary for the Crimson Tide ... registered five tackles, including four unassisted stops. Kent State: Played most of the second half in the Crimson Tide secondary but did not record any stats. Mississippi State: Entered in a reserve role in the Crimson Tide secondary ... made one tackle against the Bulldogs. Chattanooga: Spent time in the defensive secondary and on special teams but did not record any stats. Florida: Made one stop on the afternoon, taking down the Gator rusher. Washington: Saw time against the Huskies but did not record any stats. Clemson: Provided depth in the Alabama secondary against the Tigers, but did not record any stats.

HIGH SCHOOL AND PERSONAL DATA: An elite athlete and one of the top cornerback prospects in the nation coming out of high school ... selected to participate in the 2016 Under Armour All-America Game and Nike's 2015 "The Opening" ... a unanimous four-star prospect ... 2015 first team Small Schools All-American by MaxPreps.com ... No. 32 on the Prepstar Top 150 Dream Team and the No. 3 cornerback prospect nationally ... ranked No. 40 in the ESPN300, the No. 6 cornerback, No. 4 player in Louisiana and No. 25 in the Southeast region ... No. 98 in the Scout300 and the No. 8 cornerback in the nation ... ranked by 247Sports as No. 107 in the Top247 and No. 5 player in the state of Louisiana ... No. 114 in the Rivals250 and the nation's No. 5 athlete ... listed as the No. 9 corner and No. 71 overall in the 247Composite ... Class 1A Offensive MVP by the Louisiana Sports Writers Association and Louisiana Football Coaches Association in 2014 and 2015 ... LSWA and LFCA first team All-State in 2014 and 2015 ... was a force on both sides of the ball for head coach Jonathan Foster at Kentwood High School ... recorded 57 tackles and five interceptions as a senior in 2015 ... threw for 2,443 yards while rushing for 1,648 yards and 30 total touchdowns on offense ... chose Alabama over Georgia, LSU, Ole Miss and Miami (Fla.).

			ER'S C	ARE	ER S	TATIS'	TICS				
		Ta	ackle	es	Fumbles						
Year	G-S	TT	UT	AT	TFL	QBH	Sacks	FF	FR	PBU	INT
2016	9-0	7	4	3	0-0	0	0-0	Λ	Λ	Λ	0-0

CARTER'S CAREER BESTS

Tackles 5 at Ole Miss, 2016



OUTLOOK: Seeking to earn a starting spot along the Alabama offensive line ... suffered a foot injury that cut his sophomore campaign short ... has played in six career games, including five a season ago.

SOPHOMORE (2016): Used his sophomore season in 2016 to develop a role along the interior of the Crimson Tide's offensive line ... saw his first action of the season at Arkansas but did not record any stats and played in five games as a sophomore ... saw his most significant playing time off the bench against Mississippi State at right guard. **Mississippi State:** Played 32 snaps at right guard against the Bulldogs ... recorded two knockdown blocks and helped the Crimson Tide amass 615 yards of total offense including 218 yards rushing.

REDSHIRT FRESHMAN (2015): Saw his first career time with the Crimson Tide against Charleston Southern.

FRESHMAN (2014): Redshirted during his first season at the Capstone.

HIGH SCHOOL AND PERSONAL DATA: One of the premier offensive line recruits in the nation ... a four-star prospect who was rated as the nation's best center by Rivals.com and ESPN ... the No. 2 center by 247Sports and No. 4 by Scout.com ... selected to play in the 2014 Under Armour All-American Game ... ranked as the No. 9 player in the state of Alabama by Rivals. com and ESPN ... the No. 10 player in the state by 247Sports and Scout.com ... No. 168 in the ESPN300 and ranked 210th in the Rivals250 ... four-star member of the PrepStar Top 150 Dream Team ... ranked as the No. 15 offensive lineman in the class of 2014 and the No. 120 overall recruit ... No. 8 on the AL.com 2014 A-List ... earned a blocking grade of 90 percent or better in 11 of his team's 13 games in 2013 ... selected to the 2013 AL.com Super All-State Football Team along the offensive line ... also a first team 5A Alabama Sports Writers Association All-State pick ... member of the Alabama roster in the 2013 Alabama-Mississippi All-State Game ... also ranked 89th in the Southeast Region by ESPN ... coached by Steve Mask at St. Paul's Episcopal School ... chose Alabama over Auburn, Florida State, Florida and Kentucky.



OUTLOOK: A talented athlete who has spent time at both safety and running back in 2014 before his season was cut short due to a torn Achilles ... made the move to tight end last season ... has played in four career games, carrying the ball nine times for 34 yards.

SOPHOMORE (2016): Earned playing time in one game in his sophomore season. **Mississippi State:** Rushed four times for 14 yards with a long rush of seven yards.

REDSHIRT FRESHMAN (2015): Played in three games for the Crimson Tide, rushing for 20 yards on five carries. **Middle Tennessee:** Entered the game at running back in the final minutes, finishing with two rushes for nine yards. **ULM:** Rushed one time for no gain. **Charleston Southern:** Rushed twice for 11 yards against the Bucs.

FRESHMAN (2014): Redshirted during his first season at the Capstone.

HIGH SCHOOL AND PERSONAL DATA: Consensus four-star athlete out of Calera High School ... selected to play in the 2014 Under Armour All-America Game ... ranked the nation's No. 3 athlete by Rivals.com, the No. 4 player in Alabama and 48th in the final Rivals100 ... No. 70 nationally in the 247Sports Composite and the fifth-ranked outside linebacker while coming in as the state of Alabama's No. 5 prospect ... ESPN rated him the No. 7 athlete and No. 6 player in the state while ranking him 71st in the ESPN300 ... Scout.com listed him as the nation's No. 9 outside linebacker and 109th nationally ... ranked 116th in the Top247, by 247Sports ... four-star member of the PrepStar Top 150 Dream Team, ranking as the No. 51 player in the class of 2014 and the No. 11 defensive back ... No. 5 on the AL.com 2014 A-List ... selected to the 2013 AL.com Super All-State Football Team in the all-purpose category ... also a first team 4A Alabama Sports Writers Association All-State pick ... played quarterback and safety at Calera as a senior in 2013, accounting for more than 2,500 yards and 35 touchdowns ... made 76 tackles with 12 tackles for loss, two interceptions and four forced fumbles in 2012 ... had 75 tackles and four pass breakups as a sophomore in 2011, when he also rushed the ball 43 times for 651 yards and five touchdowns while catching 48 passes for 488 yards and four scores ... member of the Alabama roster in the 2013 Alabama-Mississippi All-State Game ... coached by Wiley McKeller at Calera ... chose Alabama over Auburn, Clemson and Kentucky.

	CLARK'S CAREER STATISTICS													
		R	ushin	ıg		Receiving								
Year	G-S	Att	Yds	Avg	TD	LP	Rec	Yds	Avg	TD	LP			
2015	3-0	5	20	4.0	0	11	0	0		0				
2016	1-0	4	14	3.5	0	7	0	0		0				
Total	4-0	9	34	3.8	0	11	0	0		0				



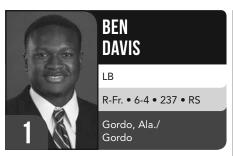
OUTLOOK: A local product coming out of Central High School in Tuscaloosa ... provides depth along a talented Crimson Tide offensive line ... improved upon his playing time as a sophomre and is looking to earn a starting gig in 2017.

SOPHOMORE (2016): Gained valuable experience as both a starter and reserve in 2016 ... started the Crimson Tide's first two games at left guard and started three games at right guard ... came off the bench in nine other games (Ole Miss, Kent State, Kentucky, Arkansas, Mississippi State, Chattanooga, Auburn, Florida, Washington) ... blocked for nine 100-yard rushing games — four from Damien Harris, three from Jalen Hurts and one each for Bo Scarbrough and Josh Jacobs ... also saw time on the Tide's field goal and extra point teams. USC: Played 59 snaps at left guard with one knockdown block ... did not allow a pressure

or a sack ... opened holes for 242 rushing yards, including 138 yards from Harris. Western **Kentucky:** Started and provided time for Hurts and Blake Barnett to throw for 351 yards and two touchdowns ... did not allow a sack. Kent State: Came off the bench to play 25 snaps against the Golden Flashes, helping the Tide rush for 285 yards. Arkansas: Came in off the bench at right guard and helped open holes for 264 rushing yards while providing time for 253 yards through the air ... did not allow a sack or pressure and did not commit a penalty ... had a game-best two knockdown blocks ... helped Harris rush for 122 yards on 13 carries. Tennessee: Started at right guard and cleared a path for 409 yards rushing and 594 yards of total offense ... the 409 yards rushing was the most for an Alabama team since 1992 and the most against Tennessee since 1986 ... helped the Tide average 8.5 yards per attempt ... opened holes for two 100-yard rushers (Hurts 132, Scarbrough 109) ... had a team- and seasonhigh six knockdown blocks and graded out at 82 percent. Texas A&M: Recorded six knockdown blocks ... opened holes for 287 yards on the ground and 451 yards of total offense ... helped Harris notch his fourth 100-yard game of the season as Alabama averaged 5.0 yards per carry ... did not commit a penalty. LSU: Started at right guard and did not allow a sack or a hurry while opening up holes for 216 rushing yards and 323 total yards ... helped Hurts rush for 114 yards and a touchdown.

FRESHMAN (2015): Played in four games as a reserve offensive tackle in his first season at the Capstone (Wisconsin, Middle Tennessee, Georgia and Charleston Southern).

HIGH SCHOOL AND PERSONAL DATA: One of the top players in the state of Alabama and an elite offensive line prospect nationally ... named to the 2015 Parade All-America team ... unanimous four-star prospect ... played in the 2015 Under Armour All-America Game and invited to Nike's 2014 "The Opening" Medium School All-American by MaxPreps.com ... the No. 3 offensive guard nationally by Rivals. com and No. 46 in the final Rivals100 ... No. 2 player in the state of Alabama by Rivals.com ... No. 59 in the Top247, the No. 4 offensive guard and No. 3 player in the state ... No. 54 in the 247Composite and the No. 4 guard ... Scout. com rated Cotton as the third-best offensive guard and the No. 66 player in the Scout300 ... No. 100 in the ESPN300, the No. 7 guard, No. 5 player in Alabama and No. 51 in the Southeast region ... No. 59 on the Prepstar Top 150 Dream Team ... 2014 AL.com Super All-State ... No. 3 on the final AL.com A-List ... first team 5A All-State by the Alabama Sports Writers Association and the ASWA 5A Lineman of the Year ... participated in the 2014 Alabama-Mississippi All-Star Game ... played for head coach Dennis Conner at Tuscaloosa Central High School ... chose Alabama over Auburn, USC, Mississippi State and Ole Miss.



OUTLOOK: One of the top inside linebacker recruits in the recruiting cycle a season ago ... will compete for playing time on both special teams and in a deep Alabama linebacking corps.

FRESHMAN (2016): Redshirted during his first season at The University of Alabama.

HIGH SCHOOL AND PERSONAL DATA: The nation's top-ranked inside linebacker by ESPN, Rivals, Scout and 247Sports ... consensus fivestar prospect ... son of Alabama legend Wayne Davis, who still holds the Tide's career record for tackles (327) ... 2015 first team USA Today All-USA ... participated in the 2016 Under Armour All-America Game and invited to Nike's 2015 "The Opening" ... the unanimous toprated player in the state of Alabama ... ranked fifth in the Rivals100 ... No. 11 in the Scout300 ... No. 13 in the Top247 ... ranked No. 22 overall on the Prepstar Top 150 Dream Team ... No. 24 in the ESPN300 and the No. 15 player in the Southeast region ... rated as the No. 10 player nationally in the 247Composite and the top inside linebacker ... recorded 105 tackles with three sacks and two interceptions as a senior in 2015 while also catching 33 passes for 510 yards and seven touchdowns ... 2015 AL.com Defensive MVP and Super All-State ... first team 3A All-State by the Alabama Sports Writers Association and the ASWA 3A Lineman of the Year ... ASWA Super 12 selection ... named Alabama Defensive MVP at the 2015 Alabama-Mississippi All-Star Game ... played for head coach Ryan Lolley at Gordo High School ... chose Alabama over Auburn, LSU, Georgia, Ole Miss and Notre Dame.



OUTLOOK: A highly touted defensive line recruit from the state of Mississippi ... earned playing time in seven games as a true freshman ... looking to secure a spot along the Tide defense front that must replace departed seniors Jonathan Allen and Dalvin Tomlinson.

FRESHMAN (2016): Saw time in seven games, recording four tackles including one sack (-8 yards). **Western Kentucky:** Saw his first career action against the Hilltoppers but did not record any stats. **Ole Miss:** Entered on special teams

but did not record any stats. **Kent State:** Played in his third consecutive game, recording his first career tackle against the Golden Flashes. **Tennessee:** Entered in a reserve role along the defensive line, totaling one stop against the Vols. **Mississippi State:** Recorded his first career sack (-8 yards), forcing a fumble on the quarterback stop. **Chattanooga:** Saw time against the Mocs but did not record any stats. **Florida:** Recorded one tackle against the Gators in his time along the defensive front.

HIGH SCHOOL AND PERSONAL DATA:

One of the top defensive tackle prospects ... participated in the Army All-America Bowl and Nike's 2015 "The Opening" ... unanimous four-star recruit by every major recruiting outlet ... rated as the No. 83 overall player, the No. 11 defensive tackle and No. 5 player from Mississippi by the 247Composite ... listed 88th in the Rivals150 ... the No. 7 defensive tackle and No. 4 player in Mississippi by Rivals ... labeled the fifth-rated player in Mississippi and No. 92 overall recruit in the Top247 ... ESPN ranked him as the No. 6 player in Mississippi and No. 150 in the ESPN300 listings ... named to the PrepStar Top150 Dream Team as the No. 94 overall player and No. 11 defensive tackle ... recorded 55 tackles, including 12.5 for a loss, 8.5 sacks and two quarterback hurries during his senior season ... played for head coach Larry Weems at Meridian High School ... chose Alabama over Mississippi State and Florida State.

						DA	VIS' CA	ARE	ER ST	TATIS	TICS
		Ta	ackle	es			Fun	bles	;		
Year	G-S	TT	UT	AT	TFL	QBH	Sacks	FF	FR	PBU	INT
2016	7-0	4	1	3	1-8	0	1-8	1	0	0	0-0
							DAVI	S' C	ARE	ER BE	STS
Tackle	s for	Loss				1.0 v	nes); las	issip	pi S	tate,	2016
							s. Miss				
							s. Miss s. Miss				
							s. Miss				



OUTLOOK: One of the top defensive back recruits coming out of Maryland ... brings a wealth of talent to various spots for the Crimson Tide, including at wideout and returner ... provides depth as an athlete.

FRESHMAN (2016): A versatile athlete who saw time on both offense and defense while returning kickoffs and punts ... returned seven kickoffs for 166 yards to average 23.7 yards per return with a long return of 41 ... also had 13 punt returns for 130 yards with a long of 47 ... totaled 11 receptions for 88 yards and one touchdown to average 8.0 yards per catch with a long of 17 ... registered five tackles on the

season with a forced fumble as well ... named one of the special teams players of the week by the UA coaching staff for his games against Chattanooga and Florida. USC: Was part of the back line on return team to start the game, taking the Trojans' first kickoff for a return of 24 yards ... also saw time in the defensive secondary by game's end. Western Kentucky: Resumed kickoff return duties while seeing time at punt returner and on offense ... returned three kickoffs for 63 yards with a long of 24 ... brought back two punts for 15 yards with 13 being his longest ... caught his first career pass, a 14-vard reception from Jalen Hurts for a first down. Ole Miss: Returned three kickoffs for 79 yards with a season high of 41 yards on his second return of the day ... also saw time in the defensive secondary late in the game. Kent **State:** Registered a season-high three catches for 23 yards with a long reception of 17 ... did not return any kickoffs as the Golden Flashes lone kick of the day was a short one for a fair catch at the Alabama 29. Kentucky: Caught two passes for 14 yards with a long of nine ... also saw time on special teams against the Wildcats. Arkansas: Registered one tackle on kickoff coverage against the Razorbacks. Tennessee: Played on offense, defense and special teams ... finished with one reception for 13 yards while adding a tackle on kickoff coverage, his second stop of the season. Texas A&M: Saw time against the Aggies, recording one tackle on kickoff coverage. LSU: Earned the role of punt returner, replacing an injured Eddie Jackson ... fielded all punts but returned only one for a gain of one yard ... also saw time on offense, catching one pass for nine yards. Mississippi State: Earned playing time on offense while resuming his role as punt returner ... caught one pass for five yards and his first career touchdown ... returned one punt for one yard as well. Chattanooga: Named a special teams player of the week for his efforts against the Mocs ... returned three punts for 20 yards with a long of 14 ... also saw time on offense but did not record any receptions. Auburn: Caught a pair of passes for 10 yards with a long reception of seven yards against the Tigers ... also returned two punts with long return of eight yards. Florida: Earned himself special teams player of the week honors from the UA coaches for his performance against the Gators ... returned three punts for 90 total yards, including his longest return of the season for 47 which he nearly broke for a touchdown ... added two tackles, both on kickoff coverage ... forced a fumble on his second tackle of the game. Washington: Returned one punt for three yards against the Huskies. Clemson: Saw time against the Tigers but did not record any stats.

HIGH SCHOOL AND PERSONAL DATA: One of the elite cornerback prospects and a top athlete in the 2016 class ... a consensus four-star prospect ... ranked 113th in the 247Composite while being listed as the No. 4 athlete and the fifth-best player in the state of Maryland ... Scout.com rated him at No. 115 in the Scout300 and the No. 11 athlete ... Scout.com also seeded him as the No. 1 athlete in the eastern half of the county ... rated as the No. 1 wide receiver in Maryland, No. 135 in the Rivals300 and the No. 29 receiver ... listed at No. 125 in the ESPN300 and the No. 6 athlete nationally and as the top athlete in the state of Maryland ... No. 185 in the Top247 ... ranked as the No.

7 athlete nationally and the No. 6 player in the state of Maryland ... member of the PrepStar Top150 Dream Team (No. 105) ... participated in Nike's "The Opening" in 2015 ... caught 78 passes for 1,008 yards and 15 touchdowns as a junior in 2014 ... two-time All-Met receiver by the Washington Post ... coached by Tyree Spinner at The Avalon School ... brother of former Maryland star and current Minnesota Viking Stefon Diggs ... chose the Crimson Tide over Georgia, Auburn, Maryland, LSU and Tennessee.

						DIC	JUS CA	AKEI	=K 5	IAIIS	1103
		Т	ackl	es		Fumbles					
Year	G-S	TT	UT	ΑT	TFL	QBH	Sacks	FF	FR	PBU	Int
2016	15-0	5	2	3	0	0	0-0	1	0	0	0-0
							_				

	Rushing						Receiving				
Year	G-S	Att	Yds	Avg.	TD	LP	Rec	Yds	Avg.	TD	LP
2016	15-0	0	0	0.0	0		11	88	8.0	1	17

KICKOFF RETURNS										
Year	G	No.	Yards	Avg.	TD	LP				
2016	6	7	166	23.7	0	41				

PUNT RETURNS									
Year	G	No.	Yards	Avg.	TD	LP			
2016	12	13	130	10.0	0	47			



OUTLOOK: The junior is looking to develop a role along the Crimson Tide's defensive front in 2017.

SOPHOMORE (2016): Did not see action in the 2016 season.

REDSHIRT FRESHMAN (2015): Provided depth along the defensive front and on offense from the tight end position ... saw playing time in the Middle Tennessee contest but did not collect any statistics.

FRESHMAN (2014): Redshirted during his first season at the Capstone.

HIGH SCHOOL AND PERSONAL DATA: A disruptive force on the interior of the defensive line during his career at Wilcox County High School ... No. 195 in the 247Sports Top247 and the No. 15 defensive tackle ... 247Sports also ranked him as the No. 15 player across all

positions in Georgia ... Scout.com listed him as the nation's No. 25 defensive tackle prospect and the No. 23 player in the state of Georgia ... ESPN rated him as the No. 33 defensive tackle and No. 36 player in the state ... Rivals. com slotted him 60th in the Georgia Postseason Top 85 and the 41st-ranked tackle ... No. 35 defensive tackle by 247Sports Composite and the No. 35 player in Georgia ... named All-Southeast Region by PrepStar ... Georgia class A All-State selection by the Georgia Sports Writers Association ... played for head coach Mark Ledford at Wilcox County ... chose Alabama over LSU, North Carolina and Clemson.



OUTLOOK: The top running back recruit nationally coming out of high school ... saw significant playing time early in his freshman season before suffering a foot injury that cut his campaign short ... battling for a spot at running back in 2017.

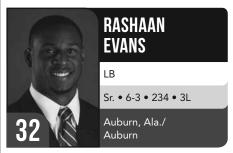
FRESHMAN (2016): Suffered a foot injury that kept him off the field from the Texas A&M game on ... rushed 35 times for 173 yards and one score with a long play of 17 ... also registered two receptions for 20 yards with a 17-yard reception for his long ... totaled three tackles on kickoff coverage ... returned one kickoff for 26 yards on the season. USC: Earned playing time in the Crimson Tide backfield and also on special teams ... finished his time on offense with six rushes for 18 yards with a long of six yards ... added one tackle on kickoff return. Western Kentucky: Rushed six times for 41 yards with his first career touchdown ... had a long rush of 14 yards ... also added his second special teams tackle of the season on kickoff coverage. Kent State: Totaled career-highs with eight rushes for 51 yards ... had a career-long rush of 17 yards against the Golden Flashes ... hauled in his first catch of the season, going for 17 yards and a first down ... added his third tackle of the season on kickoff coverage. Kentucky: Registered three rushes for 16 yards with a long of eight ... also caught one pass for three yards against the Wildcats. Arkansas: Rushed three times for nine yards with a long rush of five against the Razorbacks. Tennessee: Tallied a season-high nine rushes for 38 yards with a long of 14 yards ... also saw his first time on kickoff return, taking one kick for 26 yards ... accounted for 64 all-purpose yards against the Vols. Texas A&M: Played on special teams as a kick returner but did not register any stats.

HIGH SCHOOL AND PERSONAL DATA: The top-ranked running back in the nation by Rivals. com and ESPN.com ... a unanimous four-star prospect ... participated in the 2016 Under Armour All-America Game ... Associated Press North Carolina All-State selection ... the consensus No. 2 player in the state of North Carolina ... No. 33 in the Rivals100 ... No.

33 in the ESPN300 and No. 17 player in the Southeast region ... No. 40 in the Scout300 and No. 4 running back by Scout.com ... ranked No. 35 in the 247Composite ... member of the Prepstar Top 150 Dream Team as the No. 113 player nationally ... rushed for 2,417 yards and 41 total touchdowns during his senior season ... ran for 2,348 yards and 38 touchdowns as a junior in 2014 ... rushed for 1,834 yards and 22 touchdowns in his sophomore campaign ... participated in the 2015 Shrine Bowl of the Carolinas ... played for head coach Brandon Allen at Freedom High School ... chose Alabama over Georgia, Florida and Tennessee.

EMMONS' CAREER STATISTICS											
		R	ushin	ıg	Receiving						
Year	G-S	Att	Yds	Avg	TD	LP	Rec	Yds	Avg	TD	LP
2016	7-0	35	173	4.9	1	17	2	20	10.0	0	17
KICKOFF RETURNS											
Year		G	N	lo.	Ya	rds	Avg.		TD		LP
2016		2 1		2	6	26.0		0		26	
	FMMONS' CARFER RESTS										

EIVIIVIOTAS CAREER BESTS
Rushes 9 at Tennessee, 2016
Yards 51 vs. Kent State, 2016
Long Rush 17 vs. Kent State, 2016
Touchdowns 1 vs. Western Kentucky, 2016
Receptions
Receiving Yards 17 vs. Kent State, 2016
Long Reception
Kickoff Returns 1 at Tennessee, 2016
Kickoff Return Yards 26 at Tennessee, 2016
Long Kickoff Return 26 at Tennessee, 2016



OUTLOOK: Made the move to the inside during the fall of 2016 after spending the previous two seasons on the outside ... started the final two games of his junior season and will look to secure a permanent starting spot at middle linebacker in 2017 following the departure of unanimous All-American Reuben Foster.


JUNIOR (2016): Spent his first season at inside linebacker, providing critical depth to the Tide linebacking corps ... started the final two games of 2016 after a season-ending injury to Shaun Dion Hamilton ... totaled 53 tackles with four sacks (-16 yards), 4.5 tackles for loss (-17 yards), a forced fumble and a fumble recovery ... added six quarterback hurries and two pass breakups to his season totals ... named one of the UA coaches' special teams players of the week for his performance at Arkansas. USC: Was limited in practice during game week, forcing him into a limited role ... still managed to finish with a then career-high four unassisted tackles by night's end. Western Kentucky: Entered after the first quarter and finished with three total tackles against the Hilltoppers ... helped limit the WKU ground attack to only 23 yards. Ole Miss: Finished with a pair of tackles against the Rebels ... played significant minutes at

middle linebacker following the loss of Reuben Foster for the majority of the second half. Kentucky: Set a career high for tackles with five stops against the Wildcats, registering one sack (-3 yards) in the process ... pressured the quarterback once and forced the first fumble of his career ... the fumble was recovered by Ronnie Harrison and returned 55 yards for Alabama's second touchdown of the evening. Arkansas: Totaled a career-high seven tackles with half a sack (-2 yards) against the Razorbacks ... added a pair of quarterback pressures to help the Tide defense collect a season-high 12 quarterback hurries by game's end. Tennessee: Finished with two tackles against the Volunteers ... helped limit the high-powered UT offense to only 163 total yards. Texas A&M: Made one stop from his inside linebacker spot ... played a key role in helping to limit the Aggie offense to 278 total yards. LSU: Collected one tackle, sacking the Tiger quarterback for a loss of one yard to force a punt on the second offensive drive of the day ... saw significant playing time and helped limit the Tigers to only 125 yards of total offense. Mississippi State: Tied for the team lead with six tackles against the Bulldogs ... added his first career pass breakup while totaling a career-high tying two quarterback hurries ... his pressure helped limit the MSU quarterback to a 61.15 quarterback rating. Chattanooga: Pressured the quarterback once while adding one tackle against the Mocs ... also recovered his first fumble of the season, falling on top of the ball after it came out of the Chattanooga quarterback's hands. Auburn: Did not record any stats in the Iron Bowl ... helped on a defensive unit that limited the Tigers to 182 yards of total offense, including 66 yards rushing. Florida: Came off the bench to play a key role on the Alabama defense following the loss of Hamilton ... totaled three tackles on the day, including half a tackle for loss (-1 yard) ... leapt into the air to meet the Gator running back head on for his first tackle of the game, helping the Tide maintain its goal line stand and force a UF turnover on downs. Washington: Made his first career start, filling in for the injured Hamilton ... matched his career high for tackles with seven stops against the Huskies ... registered one sack (-7 yards) while helping to limit the UW offense to only 194 total yards. Clemson: Set a career-high mark for tackles with 11 stops to rank second on the team ... made six solo tackles with five assisted ... added half a sack (-3 yards).

SOPHOMORE (2015): Made 10 tackles in his second season after notching 15 stops in 13 games as a true freshman. Wisconsin: Entered as a linebacker late in the game while also serving on special teams ... did not record any statistics. Middle Tennessee: Saw action on defense and special teams, but did not post any stats by game's end. ULM: Recorded his first tackle of the season, a sack that pushed the Warhawks back nine yards ... his sack was one of the Tide's season-high six in the game. Georgia: Came off the bench on defense while also seeing time on special teams, but did not record any stats. Arkansas: Collected his second sack of the season (-5 yards) to go with his two total tackles ... helped hold the Razorbacks to more than 250 yards below their season average entering the night. Texas A&M: Provided depth at linebacker but did not record any tackles. Tennessee: Recorded two quarterback hurries coming off

the bench in passing downs ... played a key role in an Alabama pass rush that recorded five total sacks and eight quarterback hurries by day's end. LSU: Saw time against the Tigers but did not record any stats. Mississippi State: Notched one tackle against the Bulldogs. Charleston Southern: Played against the Bucs but did not record any stats. Auburn: Finished with two tackles in the win over the Tigers ... helped limit the AU offense to only 260 yards on offense. Florida: Notched one tackle in a reserve role against the Gators. Michigan State: Saw action against the Spartans but did not record any stats. Clemson: Produced the best game of his career, finishing with both of the Crimson Tide's sacks on the night for a loss of -14 yards ... totaled three tackles in the victory over the Tigers to set career-high marks for tackles, tackles for loss and sacks.

FRESHMAN (2014): An outstanding athlete who excelled on special teams while working his way onto the field at outside linebacker in pass rushing situations ... played in 13 games ... recorded 15 tackles on the season with two tackles for loss (-11 yards), one sack (-10 yards) and three quarterback hurries ... tied for the team lead in special teams tackles with 12 ... recorded a solo stops in his first career action on kickoff coverage ... earned special teams player of the week honors from the Alabama coaching staff following the Southern Miss and Mississippi State games. West Virginia: Notched one solo tackle on kickoff coverage. FAU: Registered two unassisted tackles ... had first career sack for a 10-yard loss ... recorded one quarterback hurry. Southern Miss: Named the Special Teams Player



of the Week for his efforts against Southern Miss ... finished with two solo stops. Florida: Recorded one tackle off the bench at outside linebacker against the Gators. Texas A&M: Registered one tackle and helped limit the SEC's top-ranked offense to just 172 yards. Tennessee: Made one solo tackle on special teams in Knoxville. Mississippi State: Led the team with three special teams tackles to earn special teams player of the week honors from the coaching staff. Western Carolina: Made two tackles with one on kickoff coverage and one behind the line of scrimmage on defense. Auburn: Came off the bench late to provide a pass-rushing spark, tallying one quarterback hurry. Missouri: Made two special teams tackles and recorded a quarterback hurry ... both solo stops in the Tide's SEC Championship Game victory over the Tigers.

HIGH SCHOOL AND PERSONAL DATA: One of the top outside linebackers in the class of 2014 and a five-star prospect out of Auburn High School ... Parade All-American ... second team MaxPreps All-American ... selected to participate in the Under Armour All-America Game ... No. 11 in the final 247Sports Top 247 as well as the site's No. 1 outside linebacker and No. 2 player in Alabama ... No. 15 nationally in the 247Sports Composite rankings while also rating as the No. 1 OLB and No. 2 player in the state ... No. 9 in the final Scout300 and the No. 1 outside linebacker ... 14th in the Rivals100, the No. 1 outside linebacker and No. 3 player in Alabama ... rated 52nd in the ESPN300 and the No. 2 outside linebacker nationally ... ESPN listed him as the No. 4 player in the state and No. 30 player in the Southeast Region ... four-star member of the PrepStar Top 150 Dream Team ... ranked 184th-ranked player in the class of 2014 by PrepStar... No. 1 on the final 2014 AL.com A-List ... named first team 6A All-State by the Alabama Sports Writers Association as a senior in 2013 and named the ASWA 6A Lineman of the Year ... selected to the AL.com 2013 Super All-State Team ... finished with 77 tackles including 43 tackles for loss and 17.5 sacks as a senior, while adding five pass breakups, three forced fumbles, a blocked punt and a fumble recovery ... played in the Alabama-Mississippi All-Star Game ... first team ASWA 6A All-State selection as a junior in 2012 ... played for head coach Tim Carter at Auburn High School ... chose Alabama over Auburn and UCLA.

						EVA	ANS' CA	ARE	ER S	TATIS	TICS
		Т	ackle	es				Fun	nbles	;	
Year	G-S	TT	UT	ΑT	TFL	QBH	Sacks	FF	FR	PBU	INT
2014	13-0	15	11	4	2-11	3	1-10	0	0	0	0-0
2015	14-0	10	7	3	4-28	3	4-28	0	0	0	0-0
2016	14-2	53	32	21	4.5-17	6	4-16	1	1	2	0-0
Total	41-2	78	50	28	10.5-56	5 12	9-54	1	1	2	0-0

EVANS' CAREER BESTS	
Tackles	1
Sacks 2 vs. Clemson, 201!	5
Yards Lost	١
Quarterback Hurries 2 (three times); last vs. Miss. St., 2016	(
Tackles for Loss 2 vs. Clemson, 2015	1
Yards Lost	١
Forced Fumbles1 vs. Kentucky, 2016	F
Fumble Recoveries 1 vs. Chattanooga, 2016	F
Pass Breakups 1 (twice); last vs. Clemson, 2016	F



MINKAH FITZPATRICK


DB

Jr. • 6-1 • 202 • 2L

Old Bridge, N.J./ St. Peter's Prep

OUTLOOK: The leader of the Crimson Tide secondary after a pair of standout seasons in his first two years in Tuscaloosa ... made the move to safety midway through the season in 2016 and will once again direct thte Tide secondary heading into 2017 ... returned four interceptions for touchdowns during his career to set the Alabama all-time mark for pick-sixes ... leading candidate for the Jim Thorpe Award.

SOPHOMORE (2016): Selected as a first team All-American by the Associated Press, American Football Coaches Association and Pro Football Focus ... earned second-team honors from Walter Camp and Sporting News ... tabbed as a first team All-SEC selection by both the coaches and the Associated Press ... semifinalist for the Jim Thorpe Award ... midseason All-American by CBS Sports and ESPN ... led the team in interceptions (6) and interception return yards (186) as a sophomore ... his 186 return yards ranked near the top nationally while his six picks tied for seventh in the FBS ... tied for second on the Alabama defense in pass breakups (7) and ranked fourth in tackles (66) ... his 41 solo stops ranked third on the team ... also added five tackles for loss (-14 yards) and one sack (-9 yards) to go with a forced fumble ... selected as the Walter Camp Defensive and Bednarik Player of the Week as well as the Thorpe Defensive Back of the Week for his three-interception performance at Arkansas ... selected as SEC Defensive Player of the Week against Arkansas ... named by the UA coaching staff as one of its players of the week on special teams against USC, Western Kentucky, Auburn and Washington, and one of the staff's defensive players of the week against Kent State, Arkansas, Chattanooga and Florida. USC: Finished with six total tackles, including one on kickoff coverage, and a career-high tying two pass breakups by night's end ... helped limit the Trojan offense to only 130 yards through the air. Western Kentucky: Recorded five tackles with a pass breakup and a forced fumble ... caused the fumble on the opening kickoff, recording his second special teams tackle of the season ... helped limit the Hilltoppers to 216 yards through the air. Ole Miss: Registered six tackles, including half a tackle for loss, against the Rebels ... exited the game early due to an injury, missing most of the second half. Kent State: Had a huge half of play, registering three tackles, including 1.5 sacks (-13 yards) ... the sacks were the first of his career ... helped limit the KSU passing game to only 84 yards through the air. Kentucky: Wrapped up his night with a pair of tackles against the Wildcats ... played a key role in limiting the UK offense to only 89 yards receiving. Arkansas: Collected a career-high three interceptions for 114 return yards with one pick going for six ... also had five tackles and a pair of pass breakups ... his 100-yard interception return for a score set the Alabama all-time record for longest pick-six and gave him the third interception return for a score of his career to tie the UA all-time career mark ... earned three National Defensive Player of the Week awards along with SEC honors. Tennessee: Totaled a season-high tying six stops ... played a key role in limiting the Volunteer passing game to only 131 yards through the air. Texas A&M: Made three solo tackles and helped the Crimson Tide limit No. 6 Texas A&M to just 278 yards of total offense. LSU: Picked off his fourth pass of the season in the fourth to help secure a 10-0 shutout ... had three tackles and his sixth pass breakup of the season ... helped limit LSU to just 92 yards passing and 125 total yards, including just 25 total yards in the second half. Mississippi State: Tied for the team lead in tackles with six, including three solo stops ... added a tackle for loss (-2 yards) ... helped limit the MSU guarterback to a 61.15 guarterback rating. Chattanooga: Recorded three solo total tackles with a tackle for loss (-1 yards) ... earned defensive player of the week accolades from the Alabama coaches for his efforts in holding the Mocs to 184 total yards, including just 70 yards rushing. Auburn: Totaled four tackles and one pass breakup against the Tigers ... earned UA coaches' special teams player of the week honors, highlighted by one tackle on kickoff coverage to stop the Tiger returner after a gain of 14 yards. Florida: Set the Alabama alltime mark for pick-sixes with the fourth of his career, returning it 44 yards for a touchdown ... the interception was his team-leading fifth of the season ... added four tackles, including 1.5 for loss (-2 yards) ... his efforts earned him defensive player of the week honors from the



UA coaching staff. **Washington:** Picked off his team-leading sixth pass of the season, returning the interception 28 yards to seal the Crimson Tide victory ... added six tackles on the day with one coming on kickoff coverage and another on punt team ... earned special teams player of the week honors from the UA coaching staff for his efforts. **Clemson:** Registered four tackles against the Tigers from his starting safety spot.

FRESHMAN (2015): Named a Freshman All-American (Sporting News) and to the Freshman All-SEC Team ... slotted into the lineup immediately, notched 45 total tackles, with three for a loss (-18 yards), two sacks (-17 yards), two interceptions (both returned for scores), 11 pass breakups and one quarterback hurry ... on special teams, had six tackles and one blocked punt, returning that same punt for a score ... claimed three weekly awards following the Texas A&M contest, including SEC Freshman of the Week to go with Walter Camp and FWAA Defensive Player of the Week honors ... named one of the players of the week by the Alabama coaching staff in consecutive weeks for his efforts against ULM and at Texas A&M on defense, and at Georgia and home against LSU on special teams. Wisconsin: Made an impact on defense and special teams in his first career game with the Crimson Tide, finishing with five tackles (three unassisted, two assisted), including one sack for a loss of nine yards, and one pass breakup. Middle Tennessee: Earned his first career start on defense, beginning the game at the Star position ... finished the game with three total tackles while adding one pass breakup. Ole Miss: Rounded out his night with two tackles and added one pass breakup for the third straight game. ULM: Set a career-high and led the team with seven tackles, including one for a loss (-1 yard) ... helped limit the Warhawk offense to just 92 yards of offense. Georgia: Made an impact all over the field in his fourth consecutive start ... finished the day in Athens with four tackles, including a sack (-8 yards), and one pass breakup ... on special teams, blocked a Bulldog punt and returned the ball for a touchdown, the Tide's first blocked punt returned for a score since 2013. Arkansas: Recorded one tackle while breaking up a career-high two Razorback passes, one of which he nearly picked off. Texas A&M: Became the first player in Alabama history to record two pick-sixes in the same game, returning two interceptions for scores from 33 and 55 yards out ... his 88 return yards in one game ranked as the seventh most in a single game in program history ... also added two tackles. **Tennessee:** Tied his season high with seven tackles against the Vols ... added one pass breakup in the secondary. LSU: Notched two special teams tackles against the Tigers ... his first tackle came on the Tide's first punt of the game, hitting the LSU returner the instant he caught the boot and stopping the ball for no return. Mississippi State: Recorded six tackles in limited action ... exited the game after suffering a leg injury midway through the second quarter. Auburn: Returned from injury after sitting out the Charleston Southern game ... recorded one tackle, pass breakup and his first career quarterback hurry ... helped limit the Tigers to 169 yards through the air. Florida: Notched one tackle in his start in the Crimson Tide secondary ... provided coverage on the Gator wideouts to limit UF to a 37.5 percent

completion rate. **Michigan State:** Broke up one pass against the Spartans ... helped force MSU into two picks and a 19-of-39 passing day. **Clemson:** Made the start against the Tigers, finishing with four tackles and a season-high tying two pass breakups.

HIGH SCHOOL AND PERSONAL DATA: One of the top cornerbacks in the 2015 recruiting class ... named to the 2015 Parade All-America team ... selected to participate in the 2015 Under Armour All-America Game and Nike's 2014 "The Opening" ... a five-star prospect by Rivals.com and Scout.com ... 2014 second team All-USA selection by USA Today ... first team MaxPreps.com Junior All-American in 2013 ... the nation's No. 2 corner by Rivals.com and No. 24 in the Rivals 100 ... No. 1 player in the state of New Jersey by Rivals.com, ESPN and Scout.com ... No. 2 in the final NJ.com Top 50 ... No. 36 in the Scout300 and the outlet's No. 6 cornerback while ranking as the No. 1 corner in the East region ... No. 27 in the ESPN300 and the No. 4 corner ... ranked No. 3 among all players in the East region ... the No. 5 cornerback and No. 30 overall in the 247Composite ... ranked 49th in the Top247 and the No. 6 cornerback ... No. 28 on the Prepstar Top 150 Dream Team ... had 60 tackles and three interceptions as a senior in 2014 ... accounted for 62 tackles with four picks and 21 pass breakups as a junior in 2013 while earning first team All-State honors (non-public) and first team All-Hudson County ... was No. 1 player in the 2013 NJ.com Top 50 ... had two interceptions and 12 pass breakups as a sophomore ... played for head coach Rich Hansen at St. Peter's Prep (N.J.) ... chose Alabama over Florida State, Oklahoma, Auburn and Boston College.

	FITZPATRICK'S CAREER STATISTICS										
			Fum	bles	;						
Year	G-S	TT	UT	ΑT	TFL	QBH	Sacks	FF	FR	PBU	INT
2015	14-10	45	30	15	3-18	1	2-17	0	0	11	2-88
2016	15-15	66	41	25	5-14	0	1-9	1	0	7	6-186
Total	29-25	111	71	40	8-32	1	3-26	1	0	18	8-274

FITZPATRICK'S CAREER BESTS
Tackles 7 vs. ULM, 2015
Tackles for Loss
Yards Lost 9 (twice); last vs. Kent State, 2016
Sacks 1 (three times); last vs. Kent State, 2016
Yards Lost
Forced Fumbles 1 vs. Western Kentucky, 2016
Pass Breakups 2 (four times); last at Arkansas, 2016
Quarterback Hurries
Interceptions 3 at Arkansas, 2016
Return Yards
Touchdowns (interception returns)2 at Texas A&M, 2015
Blocked Punt 1 at Georgia, 2015



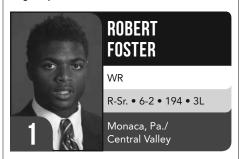
OUTLOOK: A highly touted tight end recruit that enrolled early at Alabama ... seeking to

expand upon his role in 2016 that saw him play in 15 games, starting two of those contests.

FRESHMAN (2016): Played in all 15 games in his first year with the Tide, starting the opener against USC for the first action of his collegiate career and then earning the starting nod against Florida in the SEC Championship Game ... hauled in his first career pass at Arkansas, going for 32 yards ... added a huge reception at LSU, gaining 22 yards and a first down as part of the Tide's go-ahead scoring drive late in the game. Mississippi State: Caught a career-high three passes for 19 yards with a long reception of eight yards.

HIGH SCHOOL AND PERSONAL DATA: A January 2016 early enrollee who participated in spring practice ... received an invite to Nike's 2015 "The Opening" ... four-star recruit by Scout.com, the No. 11 tight end overall and rated No. 267 in the Scout300 ... the No. 11 tight end/H-back nationally by ESPN ... received a three-star grade by ESPN, 247Sports and Rivals ... named PrepStar All-Southeast Region ... No. 21 tight end nationally by Rivals.com ... ranked as the No. 17 tight end by 247Sports.com ... finished his senior season with 57 catches for 902 yards and 11 touchdowns ... earned 2015 first team All-State from the Atlanta Journal-Constitution in Class AAAA ... played quarterback as a junior ... was coached by Joey King at Cartersville High School ... chose Alabama over Cal, Mississippi State and Miami (Fla.).

		F	ORRISTAL	L'S CAREI	ER STATI	ISTICS
Year	G-S	Rec.	Yards	Avg.	TD	LP
2016	15-2	5	73	14.6	0	32
			FORRI	STALL'S C	AREER	BESTS
			3 vs.			
Yards			3 vs	. 32 at /	Arkansa:	s, 2



OUTLOOK: An explosive wide receiver who was the Tide's No. 1 option in 2015 before a shoulder injury ended his season in the third game ... spent time at wideout and worked on special teams as a junior ... will look to secure the open wide receiver spot following the departure of All-SEC wideout ArDarius Stewart.

JUNIOR (2016): Returned from injury as part of one the nation's deepest receiving units. USC: Saw extensive playing time in his first game back since getting injured a year ago ... did not record any stats in the game against the Trojans. Western Kentucky: Caught his first three passes of the season for a total of 13 yards ... had a long reception of six yards ... also rushed one time for -5 yards. Ole Miss: Entered the game to help replace the injured Stewart ... did not

record any stats in his reserve role. Kentucky: Hauled in two catches for 42 yards, including a career-long reception of 27 yards. Arkansas: Earned playing time against the Razorbacks but did not record any stats. Tennessee: Saw time on offense and special teams ... made his first tackle of the season, stopping the UT returner on the opening kickoff. Texas A&M: Continued his play on special teams while also seeing time on offense but did not record any stats. Mississippi State: Played against the Bulldogs on special teams and offense but did not record any stats. Chattanooga: Entered late in the game on special teams but did not record any stats. Clemson: Saw time on special teams against the Tigers.

SOPHOMORE (2015): Earned a role in the starting wide receiver rotation before suffering a season-ending injury in the Ole Miss game ... tallied 10 catches for 116 yards and two touchdowns in three starts. Wisconsin: Earned his first career start at wide receiver, hauling in a team-high tying four catches for a team-leading 50 yards and the first touchdown of his career on a 22-yard strike from Jake Coker ... also recorded one tackle on special teams. Middle Tennessee: Pulled in four passes once again, this time for 49 yards while also adding one score against the Blue Raiders. Ole Miss: Collected two receptions for 17 yards before exiting the game with a shoulder injury that kept him out of the rest of the game.

REDSHIRT FRESHMAN (2014): Saw action in nine games while recording six catches for 44 yards with one solo tackle on special teams. **FAU:** Made his first career catch for three yards in the win over the Owls. **Southern Miss:** Had one catch for one yard. **Western Carolina:** Registered season highs with four catches for 40 yards ... three of those catches were for first downs ... also made one tackle.

FRESHMAN (2013): Redshirted during his first season at The University of Alabama.

HIGH SCHOOL AND PERSONAL DATA: Was one of the top wide receiver prospects in the nation, giving the Crimson Tide an explosive pass-catching option ... participated in the Under Armour All-America Game ... a first team USA Today All-American ... a five-star prospect by 247Sports.com and Scout.com ... the nation's No. 1 wide receiver according to 247Sports. com ... No. 18 in the Top 247 and the No. 2 player in the state of Pennsylvania ... ranked 23rd nationally in the 247Composite and the No. 2 wideout ... Scout.com listed him as the No. 4 wide receiver and No. 23 overall in the Scout 300 ... ESPN ranked him the No. 2 wide receiver nationally and No. 25 in the ESPN 150 ... ESPN also had him as the No. 1 player in Pennsylvania and the No. 25 player in the East Region ... Rivals.com rated him the No. 4 wide receiver and the No. 4 player in the state ... No. 32 nationally according to Tom Lemming with MaxPreps and the site's No. 1 wingback ... Sporting News No. 49 player in the nation ... a member of the PrepStar Dream Team, also the publication's No. 10 receiver and No. 80 player nationally... caught 45 passes for 756 yards and 14 touchdowns as a senior while rushing for 549 yards and 12 scores in 2012 ... earned Pennsylvania Sportswriters Class AAA All-State

honors in 2012 and was a 2011 PSWA All-State selection as a specialist ... also intercepted four passes on defense with 67 tackles and eight pass breakups in his senior year ... hauled in 37 passes for 584 yards and five touchdowns as a junior while rushing for 419 yards and two touchdowns in 2011 ... as a sophomore in 2010, caught 25 passes for 520 yards and seven scores while rushing for 406 yards and three touchdowns ... coached by Mark Lyons at Central Valley High School ... chose Alabama over Pittsburgh, Penn State, Ohio State, Florida, Michigan and Notre Dame.

					FC	OSTE	R'S C	ARE	ER STA	ATIST	ICS
			Re	ceivi	ng						
Year	G-S	Att	Yds	Avg.	TD	LP	Rec	Yds	Avg.	TD	LP
2014	9-0	0	0	0.0	0		6	44	7.3	0	14
2015	3-3	0	0	0.0	0		10	116	11.6	2	22
2016	10-0	1	-5	0.0	0		5	55	11.0	0	27
Total	22-3	1	-5	0.0	0		21	215	10.2	2	27

FOSTER'S CAREER BESTS



OUTLOOK: A powerful defensive tackle along the Tide defensive front ... will compete to fill the void left by the departure of senior Dalvin Tomlinson.

JUNIOR (2016): One of the key reserves along the Crimson Tide defensive front ... saw time in 14 of the Tide's 15 games, missing only the Western Kentucky matchup ... registered a career-high two tackles against Ole Miss while adding one stop apiece against Texas A&M, washington and Clemson ... also contributed his first sack of the season against the Huskies in the CFP Semifinal.

SOPHOMORE (2015): Saw the field as a reserve defensive tackle. Wisconsin: Entered the game against the Badgers in a reserve role, recording one tackle. Middle Tennessee: Helped bolster a defensive front that limited the Blue Raiders to 275 yards of total offense. ULM: Notched one tackle in a reserve role. Georgia: Recorded one tackle coming off the Tide bench. Charleston Southern: Had one tackle along the defensive front. Michigan State: Entered as a reserve tackle along the defensive front but did not record any stats.

FRESHMAN (2014): Part of Alabama's rotation along the defensive line ... saw playing time against FAU, Southern Miss, Florida, Texas A&M, Western Carolina and Missouri ... had one tackle, which was for a sack (-12 yards). Western

Carolina: Tallied a sack for a loss of 12 yards for his first collegiate tackle.

HIGH SCHOOL AND PERSONAL DATA: One of the top interior line prospects in the nation ... selected to participate in the U.S. Army All-American Bowl ... invited to "The Opening" on the Nike Campus ... member of the Rivals100 (No. 86) and the No. 5 defensive tackle ... ranked second in the state of Arkansas by Rivals ... the No. 36 player in the 247Sports Top247, the No. 6 defensive tackle and the No. 1 player in Arkansas ... ranked 85th nationally in the 247Composite and was the No. 6 defensive tackle and No. 2 player in the state in the composite ... Scout. com rated him the No. 7 defensive tackle ... the No. 2 player in the state of Arkansas per ESPN, also the No. 10 defensive tackle ... ranked 82nd in the ESPN Southeast Region and No. 160 in the ESPN300 \dots four-star member of the PrepStar Top 150 Dream Team, ranked as the No. 92 player in the class of 2014 and the No. 6 defensive tackle ... 2012 MaxPreps All-American ... Arkansas All-State selection as a junior ... recorded 65 tackles with seven tackles for loss and 3.5 sacks in 2012, after making 35 stops with one sack in 2011 ... coached by Chris Wood at Har-Ber High School ... chose Alabama over Arkansas, Southern California and Texas A&M.

					F	RAZII	ER'S CA	AREE	ER S	TATIS	TICS
	Tackles					Fumbles					
Year	G-S	TT	UT	ΑT	TFL	QBH	Sacks	FF	FR	PBU	INT
2014	6-0	1	1	0	1-12	0	1-12	0	0	0	0-0
2015	6-0	4	1	3	0-0	0	0-0	0	0	0	0-0
2016	14-0	8	1	7	1-4	0	1-4	0	0	0	0-0
Total	26-0	13	3	10	2-16	0	2-16	0	0	0	0-0

	FRAZIER 5 CAREER BESTS
Tackles	2 at Ole Miss, 2016
Tackles for Loss	1 (twice); last vs. Washington, 2016
Yards Lost	12 vs. Western Carolina, 2014
Sacks	. 1 (twice); last vs. Washington, 2016
Yards Lost	12 vs. Western Carolina, 2014



OUTLOOK: Looking to bounce back in his senior season after suffering a season-ending ACL injury at the end of last year ... a leader in the linebacking corps who returns a wealth of knowledge to the Tide defense in 2017 ... one of the most sound tacklers on the Tide, ranked third on the team in tackles a season ago before going down with his knee injury.

JUNIOR (2016): Earned the starting job at middle linebacker opposite Butkus Award winner Reuben Foster ... suffered a season-ending knee injury in the SEC Championship Game against Florida ... before his injury, ranked third on the team in tackles with 64, including nine tackles for loss (-32 yards) ... added two sacks (-17 yards) ... a key run stopper from his middle linebacker spot, collected 52 of his stops against the rush

... also had two interceptions on the season with 40 yards in returns ... named one of the UA coaching staff's defensive players of the week for his performances against Kentucky, at Arkansas and against Auburn. USC: Finished the season opener with five tackles, including a career-high two for loss (-5 yards) ... helped limit the Trojan rushing attack to only 64 yards on the ground. Western Kentucky: Collected four tackles by day's end ... helped limit the high-powered WKU offense to 239 yards, including 23 on the ground. Ole Miss: Registered a career-high seven tackles, including two for loss (-10 yards) ... also had one sack (-8 yards), the first of his career. Kent State: Notched one tackle in one half of play against the Golden Flashes ... helped limit the KSU offense to only 166 yards. Kentucky: Set a then career-high total for tackles with eight stops against the Wildcats ... helped limit the UK offense to only 161 yards. Arkansas: Topped his career high in tackles for the second consecutive week, finishing with nine stops against the Razorbacks ... had 1.5 tackles for loss (-10 yards) and one sack (-9 yards) ... added his first career forced fumble. Tennessee: Tied his career-high mark with two tackles for loss (-7 yards) as part of his six-tackle day in Knoxville ... led a defensive unit that limited the Volunteer offense to only 163 total yards. Texas A&M: Came off the bench for the Tide but did not record any tackles. LSU: Returned to his starting role, making seven stops to rank third on the team ... added a pair of half tackles for loss, stopping Leonard Fournette in the Tiger backfield on two occasions ... helped limit the LSU offense to only 125 yards of total offense, including 33 yards rushing on 27 attempts. Mississippi State: Recorded three tackles while adding his first quarterback hurry and pass breakup of the season ... helped limit the Bulldog rushing attack to only 94 yards. Chattanooga: Totaled five tackles against the Mocs ... helped limit UTC to 184 yards of total offense, including 70 yards rushing. Auburn: Earned UA coaches' defensive player of the week honors for his performance against the Tigers ... tied for the team lead with eight tackles, including half a tackle for loss ... added his first career interception, turning around in coverage to pick off the AU pass early in the fourth quarter ... helped limit the high-powered Auburn offense to 182 total yards ... Alabama also held the Tigers -- who entered the game leading the SEC in rushing -- to just 66 yards rushing or 232 yards less than its season average. Florida: Suffered a season-ending knee injury just before the half against the Gators ... picked off his second pass of the season, returning the interception 40 yards to put the Crimson Tide inside the UF red zone, eventually leading to UA's first points of the day ... also added one tackle.

SOPHOMORE (2015): Earned five starts and saw action in every game as a sophomore, notching 27 tackles in the process ... named one of the defensive players of the week by the Alabama coaching staff for his efforts against Charleston Southern. **Wisconsin:** Earned his first career start at linebacker, finishing with six tackles to tie for second on the team in stops ... helped plug up the middle to limit the Badger offense to just 40 yards rushing on 21 total attempts. **Middle Tennessee:** Came off the bench to collect two tackles ... helped limit the Blue Raider offense to 275 yards. **Ole Miss:** Provided depth to the linebacker corps,

but did not record any stats against the Rebels. **ULM:** Collected three tackles in a reserve role ... helped limit the Warhawks to 92 yards of total offense, including only nine rushing. Georgia: Came up big in Athens, notching five tackles ... helped limit a Bulldog offense that was averaging 45.5 points per game to just 10 by day's end. Arkansas: Had one stop and one quarterback hurry against the Razorbacks ... helped limit the Hogs to only 220 yards, more than 250 yards below their season average entering the night. Texas A&M: Played but was ejected following a targeting penalty in the second quarter. Tennessee: Saw limited time after having to sit early in the game due to a targeting penalty in the previous contest ... did not record any tackles in his shortened action. LSU: Made the start at linebacker, finishing with one tackle ... helped hold the Tiger offense to 182 yards, nearly 250 below their season average. Mississippi State: Recorded one tackle against the Bulldogs. Charleston Southern: Earned his fourth start of the season ... collected three tackles, including one for a loss (-2 yards), in his limited playing time. Auburn: Came off the bench to provide depth at linebacker ... did not record any stats against the Tigers. Florida: Made two stops in his fifth start of the season ... helped limit the Gator offense to 180 total yards, including only 15 rushing yards. Michigan State: Totaled three tackles with half a tackle for loss (-1 yard) and one pass breakup ... helped limit the Spartan offense to 239 yards, 158 yards below their season average. Clemson: Entered in a reserve role but did not record any stops.

FRESHMAN (2014): A reserve linebacker who came off the bench in his first appearance in the crimson and white against West Virginia ... started on the kickoff coverage unit for the Tide and made appearances in all 14 games with three tackles on the season ... earned Special Teams Player of the Week honors for his efforts in the Iron Bowl. West Virginia: Recorded one assisted tackle off the bench against the Mountaineers, Texas A&M: Came off the bench and made two tackles ... helped limit the SEC's top-ranked offense to just 172 yards.

HIGH SCHOOL AND PERSONAL DATA: Was an early enrollee for the Crimson Tide, after joining the squad in January of 2014 ... selected to participate in the 2014 U.S. Army All-American Bowl ... four-star prospect ... invited to Nike's "The Opening" ... No. 75 in the Rivals100 and the outlet's No. 6 inside linebacker ... also tabbed as the No. 6 player in Alabama by Rivals ... ESPN ranked him the sixth-best inside linebacker nationally while rating him 102nd in the ESPN300, No. 7 in the state and No. 56 in the Southeast Region ... the 247Sports Composite rankings listed him as the No. 9 inside linebacker and the No. 8 player in Alabama ... No. 203 in the 247Sports Top247 ... No. 22 middle linebacker by Scout.com ... four-star member of the PrepStar Top 300 All-American Team ... ranked the No. 15 linebacker in the class of 2014 and 153rd overall ... first team Alabama Sports Writers Association 6A All-State as a senior ... member of the AL.com 2013 Super All-State Team ... No. 6 on AL.com's 2014 A-List ... recorded 119 tackles as a senior at Carver High School for head coach Billy Gresham ... added four sacks, three interceptions, six forced fumbles and blocked a punt in that 2013 season ... played in the 2013 Alabama-Mississippi All-Star Game ... also a 2012 ASWA first team 6A All-State selection after making 123 tackles ... chose Alabama over Auburn, Southern California, Tennessee and Arizona State.

	HAMILTON'S CAREER STATISTICS										
			Fum	bles							
Year	G-S	TT	UT	ΑT	TFL	QBH	Sacks	FF	FR	PBU	INT
2014	14-0	3	0	3	0-0	0	0-0	0	0	0	0-0
2015	15-5	27	14	13	1.5-3	1	0-0	0	0	1	0-0
2016	13-12	64	31	33	9-32	1	2-17	1	0	1	2-40
Total	42-17	91	45	46	10.5-35	5 2	2-17	1	0	2	2-40

HAMILTON'S CAREER BESTS Tackles for Loss2 (three times); last at Tennessee, 2016 Sacks 1 (twice); last at Arkansas, 2016 Quarterback Hurries 1 (twice); last vs. Mississippi State, 2016 Pass Breakups 1 (twice); last vs. Mississippi State, 2016 Interceptions 1 (twice); last vs. Florida, 2016



OUTLOOK: A powerful lineman who can work on the inside and outside for the Crimson Tide ... working to secure a starting role after spending the past three seasons in a rotational role.

JUNIOR (2016): One of the keys to the Crimson Tide's vaunted defensive front ... totaled 21 tackles on the season with 3.5 for loss (-11 yards) and two sacks (-7 yards) ... added five quarterback hurries and one forced fumble ... selected to the Lombardi Award Preseason Watch List, given

annually to the nation's top lineman. USC: Saw time as one of the first reserves to enter the contest with the Trojans but did not record any stats. Western Kentucky: Provided a threat off the edge against the Hilltoppers but did not produce any stats. Ole Miss: Helped provide depth on a hot day that required rotation along the defensive front ... recorded his first two tackles of the season, both coming on rush plays. Kent State: Registered one tackle and his first quarterback hurry of the season ... helped limit the Golden Flashes to only 166 yards of total offense. Kentucky: Finished with a seasonhigh four tackles, including one tackle for loss (-4 yards) in a reserve role ... played a key role in pressuring the Wildcat quarterback into 13of-22 passing and only 89 yards through the air. Arkansas: Totaled one tackle against the Hogs, recording his first sack of the season and forcing an Arkansas fumble in the process ... the fumble was scooped up by Tim Williams and returned 23 yards for an Alabama touchdown, the Tide's first of two non-offensive scores on the night. Tennessee: Tied his season-high mark with four tackles against the Volunteers. Texas A&M: Took advantage of his time on the line, registering one sack (-3 yards) and a career-high two quarterback hurries against the Aggies. LSU: Came off the bench to help provide pressure off the edge but did not record any stats. Mississippi State: Recorded three stops against the Bulldogs while adding one quarterback pressure. Chattanooga: Saw time against the Mocs but did not record any stats. Auburn: Helped in a rotational role against the Tigers but did not record any stats. Florida: Registered three tackles against the Gators, including half a tackle for loss ... added one quarterback hurry ... helped pressure the UF quarterback into throwing three interceptions by day's end. Washington: Totaled one tackle against the Huskies while applying pressure on the UW quarterback in his rotational role. Clemson: Collected one tackle on the night from his defensive end position.

SOPHOMORE (2015): A sophomore who improved each week as a pass rush specialist ... collected 6.5 tackles for loss (-17 yards) and three



Da'Shawn Hand

sacks (-10 yards) to go with his two quarterback hurries ... named one of the UA coaching staff's defensive players of the week for his efforts against ULM. Wisconsin: Entered in a reserve role to record a tackle. Middle Tennessee: Provided depth on the Alabama defensive line, but did not record any stats. Ole Miss: Brought pressure on the Rebel quarterback, recording his first sack of the season for a loss of four yards. ULM: Created headaches for the Warhawk front, notching five tackles with a team-leading 1.5 sacks (-4 yards) and his first quarterback hurry of the season ... helped limit the ULM offense to just 92 total yards. Georgia: Provided depth along the defensive front, entering in a reserve role against the Bulldogs but not recording any stats. Arkansas: Came off the bench to help with the Crimson Tide pass rush, but did not record any tackles. Texas A&M: Added depth along the defensive front but did not make any tackles ... brought pressure forcing the Aggie quarterbacks to toss four total interceptions. Tennessee: Came in as a pass rush specialist, putting together a quarterback hurry against the Vols ... provided depth in an Alabama pass rush rotation that recorded five sacks and eight quarterback hurries by day's end. LSU: Saw time off the bench but did not record any stats. Mississippi State: Put together his best performance against an SEC foe, finishing with three tackles, including 1.5 for a loss (-1 yard). Charleston Southern: Finished with one tackle against the Bucs. Auburn: Provided depth along the defensive line but did not record any stats. Florida: Entered in passing down situations, recording one tackle, including half a sack (-2 yards) ... pressured the Gator quarterback into 9-of-24 (37.5 percent) passing for only 165 yards. Michigan State: Made one stop on defense, including half a sack for a loss of -2 yards ... helped force the Spartan quarterback into two interceptions and a 19-for-32 day with his pressure in the backfield. Clemson: Was a terror off the edge for the Crimson Tide, finishing with four tackles including two in the backfield for a loss of -6 yards ... his two tackles for a loss marked his career-high total.

FRESHMAN (2014): A regular in the Crimson Tide defensive line rotation ... played in nine games ... the true freshman defensive end finished with seven tackles on the year, including four solo stops and two sacks (-10 yards) ... missed the Arkansas game with injury but returned against Texas A&M. West Virginia: Made one solo tackle in his first game for the Crimson Tide. FAU: Recorded one assisted tackle against the Owls. Southern Miss: Recorded one solo tackle against the Golden Eagles. Texas A&M: Credited with his first career sack (-1 yard) in a 59-0 win over the Aggies. Tennessee: Recorded his second sack of the season, dropping the Vols quarterback for a loss of nine yards. Missouri: Made two assisted tackles in the Tide's SEC Championship victory over the Tigers.

HIGH SCHOOL AND PERSONAL DATA: One of the elite prospects across all positions in the 2014 recruiting class ... Parade Magazine All-American ... selected to play in the Under Armour All-America Game ... the No. 1 player in the Rivals100 ... 2012 and 2013 first team USA Today All-American ... unanimous five-star prospect ... No. 1 strong-side defensive end by Rivals.com and top player in the state of Virginia ... also Rivals 2012 Junior of the Year ... rated No. 5 in the 247Sports Composite and No. 7 in the 247Sports Top247, while ranking as the No. 1 strong-side defensive end and No. 1 player in the state ... a 247Sports All-American in both 2012 and 2013 ... No. 6 in the ESPN300 and the outlet's No. 2 defensive end ... No. 3 defensive end by Scout.com ... 2013 MaxPreps All-American ... five-star member of the PrepStar Top 150 Dream Team ... ranked the No. 13 player in the class of 2014 and the No. 3 defensive end ... Virginia All-State selection as a junior and senior at Woodbridge High School, where he amassed 56 sacks during his four-year high school career ... All-Met Defensive Player of the Year ... also a Virginia state champion wrestler ... invited to "The Opening" on the Nike campus in Oregon ... recorded 16 sacks as a senior ... made 110 tackles with 40 tackles for loss as a junior while registering 16 sacks, four forced fumbles and three fumble recoveries ... had 84 tackles as a sophomore with 35 for loss and 21 sacks ... started the final six games of his freshman season, finishing with 65 tackles and three sacks ... coached by Karibi Dede at Woodbridge ... received more than 90 scholarship offers, ultimately choosing Alabama over Michigan and Florida.

						1AH	ID'S C	ARE	ER S	TATIS'	TICS
		Fun	nbles	;							
Year	G-S	TT	UT	ΑT	TFL	QBH	Sacks	FF	FR	PBU	INT
2014	9-0	7	4	3	2-10	0	2-10	0	0	0	0-0
2015	15-0	16	7	9	6.5-17	2	3-10	0	0	0	0-0
2016	15-0	21	10	11	3.5-11	5	2-7	1	0	0	0-0
Total	39-0	44	21	23	12-38	7	7-27	1	0	0	0-0

	HAND'S CAREER BESTS
Tackles	5 vs. ULM, 2015
Tackles for Loss	2 vs. Clemson, 2015
Yards Lost	9 at Tennessee, 2014
Sacks	1.5 vs. ULM, 2015
Yards Lost	9 at Tennessee, 2014
Quarterback Hurries	2 vs. Texas A&M, 2016
Forced Fumbles	




OUTLOOK: The Tide's primary starter at running back in 2016 ... a well-rounded back who can contribute in all facets of the game ... provides a wealth of experience at tailback and will be Alabama's most veteran runner in 2017.

SOPHOMORE (2016): Earned the role as the Tide's primary tailback following the departure of Heisman Trophy winner Derrick Henry ... rushed 146 times for a team-leading 1,037 yards with two rushing scores ... was even better against ranked teams, gaining 863 yards in those 10 games for an average of 86.3 ypg ... 58 of his rushes on the season went for a first down or a touchdown ... had 18 explosive rushes of 12 yards or more ... improved as the game wore on, rushing 61 times for 489 yards and two scores in the second halves of games to average 8.0 ypc ... had 85 rushes for 548 yards in the first half of his games (6.5 ypc) ... added 14 catches for 99 yards and two touchdowns to average 7.1 yards per catch ... selected to the Doak Walker Award Preseason Watch List ... named one of the UA coaching staff's offensive players of the week for his performances against USC, Ole Miss, Texas A&M and Chattanooga. USC: Had a breakout game against the Trojans, using nine carries to rush for a team-leading 138 yards in his first career start ... had long rushes of 46 and 73 yards ... four of his nine rushing attempts went for a first down. Western Kentucky: Rushed 11 times for 45 yards with a long of 11 ... also added two catches for 14 total yards. Ole Miss: Put together the best game of his career, rushing for a then career-high 16 times for a career-long 144 total yards and a score while catching a pair of passes ... seven of his rushes went for a first down or a touchdown against the Rebels ... broke out in the second half, accumulating 115 yards on 10 carries with a touchdown compared to only six rushes for 29 yards in the first half. Kent State: Totaled 18 yards on four carries with a long of nine in limited action ... exited the game in the first quarter after suffering a lower leg injury. Kentucky: Returned from injury, but saw limited playing time ... rushed just twice for 11 yards while catching one pass for a gain of six against his home state. Arkansas: Registered his third 100-plus yard game of his career, going for 122 yards on 13 carries to average 9.4 yards per tote with a long of 57 ... also caught a pair of passes for a career-high 60 yards with a long reception of 56 yards ... accounted for a career-leading 182 yards of total offense against the Razorbacks. Tennessee: Rushed 14 times for 94 yards, falling just short of the century mark ... added one catch to his totals ... had a huge first half, rushing 11 times for 77 yards (7.7 ypc) ... five of his rushes went for a first down and five runs went for 12-plus yards with a long of 18. Texas A&M: Gained 125 yards on a career-high 18 carries as the Crimson Tide defeated the No. 6 Aggies ... nine of his 18 carries resulted in a first down with three runs of 16 yards or more. LSU: Rushed 12 times for 53 total yards with a long rush of 13 against the Tigers ... averaged 4.4 yards per tote ... also caught one pass. Mississippi State: Started but saw limited playing time once the Tide built a significant lead ... rushed three times for nine yards with a long of four ... added one reception for 11 yards. Chattanooga: Totaled 91 yards with a touchdown on 13 carries ... had a long rush of 25 yards against the Mocs ... rushed for only 20 yards on five carries in the first half before collecting 71 yards and a score on eight rushes in the second half ... six of his rushes went for a first down or a score against UTC. Auburn: Finished with nine rushes for 47 yards with a long of 20 on the ground while adding three catches for 22 yards and a touchdown ... had a long reception of 17 yards, taking the Jalen Hurts pass to the end zone and giving the Tide the first touchdown of the day. Florida: Rushed eight times for 86 yards to average 10.8 yards per carry with a long rush of 23 yards ... averaged 11.0 yards per tote in the second half, carrying it seven times for 77 yards after rushing just once for nine yards in the first half. Washington: Accumulated 30 yards on nine carries with a long of eight yards against the Huskies. Clemson: Saw limited carries as the Tide focused on a power rushing attack ... totaled five attempts for 24

yards - all coming in the second half against the Tigers - with a long rush of 13 yards ... added one reception for a loss.

FRESHMAN (2015): A backup to Heisman Trophy winner Derrick Henry, rushed 46 times for 157 yards and a score while catching four passes for 13 yards, entering in a relief role at tailback ... ranked second on the team with nine kickoff returns for 174 yards including a long of 30 ... also had two tackles on special teams. Wisconsin: Saw action in the first collegiate game of his career, rushing nine times for 23 yards with a long of 10 and hauling in one reception for a loss of four yards. Middle Tennessee: Rushed eight times for a career-high 55 yards, including a long rush of 41 with one reception for eight yards ... added to an Alabama rushing attack that amassed 220 yards on the ground ... also notched one tackle on special teams. ULM: Rushed four times for 23 yards with a long of 14. Georgia: Rushed seven times for eight yards in the game ... made his first appearance at kick returner, bringing back three kickoffs for 61 yards, including a long of 24 yards. Arkansas: Returned one kickoff for 22 yards to go with his three rushes for a loss of four yards. Texas A&M: Saw action as the Tide's primary kickoff returner, bringing back four kicks for 61 yards with a long of 20. Mississippi State: Relieved Derrick Henry midway through the fourth quarter ... rushed three times for four yards while catching one pass for five yards. Charleston Southern: Saw the most extensive playing time of his freshman season, rushing a season-high 10 times for 44 yards ... added the first touchdown of his career, a six yard rush to the right side. Auburn:



Recorded a season-high 30 yards on his lone kick return of the day ... also carried the ball once for two yards while hauling in one reception for four yards. Florida: Provided depth at running back and on special teams against the Gators but did not record any statistics. Michigan State: Rushed one time for two yards late in the Cotton Bowl. Clemson: Saw playing time against the Tigers but did not record any stats.

HIGH SCHOOL AND PERSONAL DATA: The top-ranked running back in the nation by Rivals. com, Prepstar and the 247Composite ... a fivestar prospect by Rivals.com ... participated in the 2015 Under Armour All-America Game and Nike's "The Opening" in 2013 and 2014 ... 2014 All-USA first team by USA Today ... 2013 Gatorade Kentucky Player of the Year ... 2014 The Courier-Journal's All-State selection ... the unanimous No. 1 player the state of Kentucky ... No. 8 in the Rivals100 ... No. 17 on the Prepstar top 150 Dream Team ... No. 36 in the ESPN300, the No. 2 running back in the nation and No. 17 player in the Southeast region ... No. 47 in the Top247 and the No. 3 running back by 247Sports.com ... ranked No. 31 in the 247Composite ... a knee injury limited Harris to 1,474 yards and 23 touchdowns in seven games during the 2014 season ... rushed for 2,621 yards and 42 touchdowns as a junior in 2013 ... finished his high school career with the secondmost touchdowns in state history (122; rushing 113) and the 11th-most rushing yards (6,748) \dots coached by Jon Clark at Madison Southern in Berea, Ky. ... chose Alabama over Ohio State and Kentucky.

					ı	HARI	RIS' C	AREE	ER STA	ATIST	ICS	
		R	Rushin	g			Re	ceivi	ng			
Year	G-S	Att	Yds	Avg	TD	LP	Rec	Yds	Avg	TD	LP	
2015	12-0	46	157	3.4	1	41	4	13	3.2	0	8	
2016	15-12	146	1,037	7.1	2	73	14	99	7.1	2	56	
Total	27-12	192	1,194	6.2	3	73	18	112	6.2	2	56	

	HARRIS CAREER DESTS
Rushes	18 vs. Texas A&M, 2016
Yards	144 at Ole Miss, 2016
Touchdowns 1 (three times)	; last vs. Chattanooga, 2016
Long Rush	
Receptions	3 vs. Auburn, 2016
Yards	60 at Arkansas, 2016
Touchdowns 1 (1	wice); last vs. Auburn, 2016
Long Reception	56 at Arkansas, 2016
Kickoff Returns	4 at Texas A&M, 2015
Kickoff Return Yards 61 (twice	e); last at Texas A&M, 2015
Long Kickoff Return	30 at Auburn, 2015



OUTLOOK: A hard-hitting safety who solidified his role as the Tide's enforcer in the secondary last season ... a key component in Alabama's veteran defensive backfield.

SOPHOMORE (2016): Entered his sophomore season as a starter in the Tide's secondary

after a standout freshman campaign ... totaled 86 tackles to rank second on the team, and added two interceptions - one of which went for six - two fumble recoveries, including one that was returned for a 55-yard score, and two guarterback hurries ... also has 1.5 tackles for loss (-8 yards) and seven pass breakups ... blocked one field goal on the season ... tied for the team lead with eight tackles on kickoff coverage and is tied for third on the team with eight stops on special teams ... named one of the UA coaching staff's defensive players of the week for his performances against Western Kentucky, Kent State, at Tennessee, against Chattanooga and vs. Washington. USC: Started at free safety against the Trojans but did not record any stats. Western Kentucky: Picked off his first pass of the season for six yards, one of the Crimson Tide's two interceptions on the afternoon ... registered three tackles and a quarterback hurry to go with his pick. Ole Miss: Totaled a careerhigh tying four tackles against the Rebels ... three of his tackles were unassisted. Kent State: Finished one half of play with three tackles and a fumble recovery ... picked up the Golden Flashes' fumble to stop KSU's first drive of the second quarter. Kentucky: Put together a career day against the Wildcats ... finished with a then career-high seven tackles while adding one fumble recovery ... took the fumble 55 yards for a score to give Alabama a 17-3 lead entering halftime. Arkansas: Set a career-high mark for tackles with eight on the night ... broke up one pass while registering one quarterback hurry as part of the Tide's season-high 12 quarterback pressures in Fayetteville. Tennessee: Led the Tide with seven tackles against the Volunteers ... had two pass breakups and intercepted his second pass of the season which he returned 58 yards for a touchdown ... helped limit the UT offense to 131 yards through the air and 163 total yards by day's end. Texas A&M: Made six tackles with four solo stops ... added his first tackle for loss (-6 yards) of the season and helped limit the No. 6 Aggies to just 278 total yards. LSU: Played a key role in shutting out the Tigers ... blocked LSU's field goal attempt in the first quarter to keep the score even at 0-0 ... finished with four total tackles, including half a stop for loss (-4 yards) and one pass breakup from his free safety spot. Mississippi State: Totaled five tackles with one pass breakup against the Bulldogs ... made one tackle on kickoff coverage. Chattanooga: Led the Crimson Tide and set a new career-high mark with 11 tackles against the Mocs ... made eight solo stops, including one on kickoff coverage ... earned himself defensive player of the week honors from the UA coaching staff for his efforts. Auburn: Registered three tackles against the Tigers ... helped limit the high-powered Auburn offense to 182 total yards, including only 116 yards through the air. Florida: Ranked second on the team with seven tackles against the Gators ... added a career-high tying two pass breakups. Washington: Totaled six tackles against the Huskies, delivering some big hits from his safety spot ... helped hold the Washington offense to only seven points and 150 yards through the air. Clemson: Recorded his second double-digit tackling game of the season, recording 10 stops against the Tigers to rank third on the team ... made five solo stops and five assisted tackles.

FRESHMAN (2015): One of the top backups in the defensive secondary ... recorded 17 total tackles, including one sack (-5 yards) ... added one quarterback hurry, a forced fumble and six pass breakups ... made an immediate impact on special teams, recording three tackles on kickoff coverage ... also made his mark in the defensive secondary, earning his first start against Texas A&M ... picked off two passes, a total that tied for second on the team. Wisconsin: Saw action on special teams in his first collegiate game, assisting on one tackle on kickoff coverage. Middle Tennessee: Began on special teams before entering later in the game on the defensive side of the ball ... blocked an MTSU punt out of the back of the end zone to give UA its first blocked punt since 2013 ... collected two tackles, one unassisted and one assisted. Ole Miss: Brought pressure from the defensive backfield, recording his first career quarterback hurry. **ULM:** Intercepted his first career pass, returning it for 12 yards ... also broke up one pass and added one tackle. Georgia: Came off the bench to record one tackle and notch his second interception in as many games, returning the pick 29 yards. Arkansas: Collected one tackle on the night, seeing an expanded role in the defensive secondary. Texas A&M: Made his first career start, notching four tackles, including one sack (-5 yards), to go with one pass breakup ... was a key part in helping limit the Aggie offense to a season-low 23 points and forcing a season-high four interceptions. Tennessee: Notched one tackle in the secondary while also breaking up one pass against the Volunteers. LSU: Earned time on special teams but did not record any stats. Mississippi State: Saw time in the defensive secondary, recording one stop against the Bulldogs. Charleston Southern: Saw time on special teams and in the secondary ... recorded one tackle and forced a fumble against the Buccaneers. Auburn: Did not record any stats during his special teams action against the Tigers. Florida: Notched one tackle off the bench, providing depth in the secondary on passing downs. Michigan State: Entered in a reserve role in the defensive secondary while also seeing time on special teams ... finished with two tackles and one pass breakup against the Spartans. Clemson: Broke up one pass and recorded one tackle against the Tigers.

HIGH SCHOOL AND PERSONAL DATA:

A consensus four-star safety prospect who enrolled early to get a head start in 2015 spring practice ... a two-way player who also played quarterback for Florida State University School ... 247Sports.com ranks him as the No. 4 composite safety nationally and No. 96 overall ... rated 96th in the composite Top247 ... listed at No. 196 in the Top247 and the No. 12 safety ... Rivals.com rates him as the No. 13 safety and No. 201 in the Rivals250 ... No. 248 in the Scout.com 300 and the No. 19 safety nationally ... PrepStar All-Southeast Region ... ESPN. com listed him as the No. 25 safety ... had 39 tackles with five pass breakups and two fumble recoveries on defense as a senior in 2014 ... threw for 2,076 yards with 13 touchdowns and one interception while rushing for 1,015 yards and 16 scores ... threw for 1,782 yards as a junior in 2013 with 10 touchdowns while adding 916 yards rushing and 18 scores ... had one interception as a junior on defense and four as a sophomore ... finished with 14 pass breakups during his career ... played for head coach Jarrod Hickman at Florida State University School ... chose Alabama over Georgia, Florida, LSU, Texas, Kentucky and Louisville.

	HARRISON'S CAREER STATISTICS										
		Ta	ackle	es				Fun	bles		
Year	G-S	TT	UT	ΑT	TFL	QBH	Sacks	FF	FR	PBU	Int
2015	15-1	17	11	6	1-5	1	1-5	1	0-0	6	2-41
2016	15-15	86	56	30	1.5-8	2	0-0	0	2-55	7	2-64
Total	30-16	103	67	36	2.5-13	3	1-5	1	2-55	13	4-105



OUTLOOK: The Tide's backup center entering the 2017 campaign ... provides depth along a deep Alabama offensive front ... has played in 16 career contests.

JUNIOR (2016): The Crimson Tide's backup center in 2016 ... played nine games for the Tide in 2016.

SOPHOMORE (2015): Reserve offensive lineman who played in seven games ... saw his most extensive action at No. 9 Texas A&M, taking over for Ryan Kelly late in the first half and finishing the game.

FRESHMAN (2014): Came off the bench against Texas A&M to help the Crimson Tide at center.

HIGH SCHOOL AND PERSONAL DATA: One of the top center prospects in the nation and an integral piece of Alabama's offensive line class ... selected to participate in the 2014 Under Armour All-America Game ... four-star prospect ... ranked the No. 1 center in the nation by 247Sports and Scout.com ... the No. 2 center according to ESPN and No. 3 by Rivals. com ... consensus No. 2 player in the state of Minnesota ... ranked 133rd in the 247Sports Top247 and No. 172 in the 247Composite ... No. 190 in the ESPN300 and the No. 22 player in the Midwest Region ... Scout.com ranked him 201st nationally ... No. 214 in the Rivals100 ... four-star member of the PrepStar Top 300 All-American Team ... ranked the No. 34 offensive lineman in the class of 2014 and 274th overall ... 2013 first team All-State selection by the Minnesota State

High School Football Coaches Association ... earned honorable mention honors at the 2012 U.S. Army National Combine ... 2012 honorable mention MSHSCA All-State choice ... coached by Mike Pendino at East Ridge High School ... chose Alabama over home state Minnesota and Vanderbilt.



OUTLOOK: A proficient blocker that provides veteran experience at tight end ... started 29 games during his career, starting five of those contests.

SOPHOMORE (2016): Saw time in 15 games in 2016 after gaining valuable experience a year ago ... primarily a blocking tight end, hauled in three catches for 10 yards while seeing action in all 15 contests. USC: Saw time against the Trojans but did not record any stats ... helped provide the blocks for the Tide's 242 yards on the ground. Western Kentucky: Earned the start at tight end, finishing with one reception for six yards ... also helped block for the Tide's 124 yards rushing. Ole Miss: Made his second start of the season, catching one pass for three yards ... also helped block for a Tide season-high 334 rushing yards. Kent State: Caught one pass for a one-yard gain against the Golden Flashes ... was his third consecutive game with a reception after hauling in only one pass a season ago. Kentucky: Entered in a reserve role but did not record any stats ... helped block for the Crimson Tide's 173 yards on the ground, including Josh Jacobs' career-high 100 yards. Arkansas: Saw time in a reserve role at tight end but did not record any stats ... helped block for the Crimson Tide's 264 yards rushing. Tennessee: Made his third start of the season as the Crimson Tide came out in a double-tight end set to start on offense ... did not record any catches but helped block for the Tide's season-high and Saban-era high 438 yards rushing. Texas A&M: Played along the offensive line but did not record any stats ... provided blocks to allow the Tide to rush for 287 yards against the Aggies. LSU: Came off the bench to block for the Tide's 216 yards rushing. Mississippi State: Entered off the bench to help the Tide rush for 218 yards on the ground. Chattanooga: Saw time against the Mocs but did not record any stats ... helped block for the Crimson Tide's 196 yards rushing. Auburn: Opened holes for Alabama's 203 yards rushing in the Iron Bowl. Florida: Saw time against the Gators but did not record any stats. Washington: Entered in a reserve role to help block for the Crimson Tide's 269 rushing yards. Clemson: Played along the offensive front, making holes for the Tide's 221 yards rushing.

FRESHMAN (2015): Earned playing time in all 15 games, including starts against Charleston Southern and Michigan State ... hauled in his first career pass for five yards against Arkansas.

Charleston Southern: Earned his first career start at tight end but did not record any stats ... also returned a kick two yards on a short kickoff ... helped block for 195 yards rushing by the Crimson Tide.

HIGH SCHOOL AND PERSONAL DATA: One of the top tight ends in the 2015 recruiting cycle ... physical at the point of attack with excellent pass-catching abilities ... selected to participate in the 2014 Under Armour All-America Game ... No. 98 in the Scout300 and the site's No. 3 tight end prospect ... rated 109th in the ESPN300, the No. 3 tight end and the No. 3 player in Missouri ... the No. 157 player in the Top247, the No. 3 tight end and No. 2 player in the state ... ranked 145th in the 247Composite and the No. 3 tight end ... No. 103 on the Prepstar Top 150 Dream Team ... ranked as the No. 16 tight end by Rivals.com ... produced astounding numbers during his high school career at Helias High School for head coach Phil Pitts with 169 career receptions for 2,559 yards and 34 touchdowns at tight end ... caught 52 passes as a senior for 969 yards and 11 scores ... had 15 touchdown catches for 940 yards on 61 receptions as a junior in 2013 ... hauled in 43 balls for 500 yards and seven scores as a sophomore and had 13 catches for 150 yards and a touchdown as a freshman ... a three-time All-State selection by the Missouri Football Coaches Association, garnering first-team honors in 2013 and 2014 at tight end and second-team accolades in 2012 as a defensive end ... chose Alabama over the hometown Missouri Tigers, Arkansas, Auburn, LSU, Ohio State, Georgia, Oregon and Florida.

					HE	NTG	iES' C	ARE	ER STA	ATIST	ICS
		R	ushir	ng			Re	ceivi	ng		
Year	G-S	Att	Yds	Avg.	TD	LP	Rec	Yds	Āvg.	TD	LP
2015	14-2	0	0	0.0	0	0	1	5	5.0	0	5
2016	15-3	0	0	0.0	0	0	3	10	3.3	0	6
Total	20 E	Λ	Λ	0.0	0	Λ.	4	10	2.0	Λ	

HENTGES' CAREER BESTS



OUTLOOK: One of the Crimson Tide's top special teamers the past two seasons ... seeking to earn a spot at inside linebacker after working in a rotational role there a season ago ... also plays for the Crimson Tide baseball team in the spring.

SOPHOMORE (2016): A talented athlete who is a stalwart on special teams ... had 24 total tackles, including 12 stops on special teams to lead all Tide players ... selected as one the UA coaching staff's special teams players of the week for his performances against Western Kentucky, at Ole Miss, and against Texas A&M,

Mississippi State, Chattanooga and Florida, and one of the defensive players of the week after the Kent State contest. USC: Tied for second on the team in tackles with a then career-high five, including one for a loss of a yard ... also broke up one pass from the middle linebacker spot. Western Kentucky: Saw time on defense and special teams ... had one tackle on punt coverage while adding another stop from his linebacker position. Ole Miss: Registered one tackle on special teams, helping stop the Rebel kickoff returner after only 10 yards. Kent State: Finished his afternoon with a career-high six tackles in one half of play to earn defensive player of the week honors from the Crimson Tide coaching staff. Kentucky: Saw time on special teams but did not record any stats. Arkansas: Limited on the field due to an injury and did not record any stats against the Hogs. Tennessee: Recorded three tackles, with two coming on the defensive side of the ball ... added one stop on punt coverage, his team-leading third of the season. Texas A&M: Earned special teams player of the week from the coaching staff after helping to limit the Aggie return game ... did not finish with any tackles. LSU: Saw time on special teams but did not record any stats ... helped a Crimson Tide unit that limited the Tigers to only 16 yards on punt returns and 27 yards on kickoffs. Mississippi State: Made two stops on kickoff coverage against the Bulldogs. Chattanooga: Earned special teams player of the week honors from the UA coaching staff ... his play on punt coverage helped limit the Moc returners to 28 total return yards. Auburn: Saw time against the Tigers but did not record any stats ... helped limit the AU return game to 58 yards on punts and 34 yards on kickoff returns. Florida: Named to the UA coaching staff's special teams player of the week list after his performance against the Gators ... made one stop on kickoff coverage while also rotating in at middle linebacker to record his second tackle of the afternoon. Washington: Combined with Keaton Anderson to make a huge stop on kickoff coverage midway through the first quarter. Clemson: Played a key role on special teams coverage, recording one stop on punt team and another on the kickoff unit.

REDSHIRT FRESHMAN (2015): Collected nine total tackles with six coming on special teams ... also had one blocked punt that resulted in a safety to go with a pass breakup ... earned special teams player of the week recognition from the UA coaching staff for his efforts at Auburn and against Michigan State. Wisconsin: Saw action in his first career collegiate contest but did not record any stats against the Badgers. Middle Tennessee: Collected the first two tackles of his Alabama career, including one assisted and one unassisted stop. Ole Miss: Notched one tackle on special teams against the Rebels. ULM: Saw action on special teams and at linebacker, recording two tackles and his first pass breakup of the year. Georgia: Continued his duties on special teams, but did not make any stops. Arkansas: Brought pressure from the left side to force the Razorback punter into the arms of Shawn Burgess-Becker on a fake punt attempt ... did not record any tackles by night's end. Texas A&M: Earned time on special teams but did not collect any tackles. Tennessee: Saw time on kickoff and punt coverage, but did not record any stats. LSU: Helped funnel tacklers into the arms of waiting defenders on special

teams, but did not record any stats himself. Mississippi State: Notched one tackle on the defensive side of the ball after entering late in the fourth quarter. Charleston Southern: Exited the game early with a knee injury and did not return. Auburn: Recorded one tackle on punt coverage, saving a touchdown with his stop of the Tiger returner. Florida: Blocked a Gator punt in the UF end zone that resulted in a safety to put the Crimson Tide on the board first ... the blocked punt was the third of the season for UA and the second safety by the Tide special teams unit. Michigan State: Made one stop on special teams, limiting the Spartan punt returner to a four-yard return late in the game. Clemson: Recorded one stop on special teams, stopping the Tiger punt returner after a 13-yard return.

FRESHMAN (2014): Redshirted during his first season at the Capstone.

HIGH SCHOOL AND PERSONAL DATA: Made the move about six miles up the road to The University of Alabama campus after an outstanding prep career at Hillcrest High School ... a four-star prospect who produced a standout senior year that saw him record 128 total tackles with 11 for loss, two sacks and an interception ... No. 9 on AL.com's 2014 A-List ... ranked the No. 21 outside linebacker nationally by ESPN and the No. 13 player in the state of Alabama ... rated the No. 19 all-around prep football athlete nationally by 247Sports and the No. 9 player in the state ... the No. 32 athlete in the 247Composite rankings ... No. 281 in the ESPN300 ... Rivals.com listed him as the No. 31 outside linebacker while Scout.com ranked him the No. 25 outside linebacker ... member of the PrepStar All-Southeast Region Team ... 6A All-State selection by the Alabama Sports Writers Association ... honorable mention on AL.com's 2013 Super All-State Team ... played in the 2013 Alabama-Mississippi All-Star Game ... coached by Scott Martin at Hillcrest... chose Alabama over Georgia Tech, Mississippi State, North Carolina State and Kentucky.

					HOL	.СОМ	BE'S CA	ARE	ER S	TATIS	TICS
		Т	ackle	es				Fun	nbles	;	
Year	G-S	TT	UT	ΑT	TFL	QBH	Sacks	FF	FR	PBU	INT
2015	15-0	9	6	3	0-0	0	0-0	0	0	1	0-0
2016	15-0	24	13	11	1-1	0	0-0	0	0	1	0-0
Total	20.0	22	10	1/	1 1	Λ	0.0	Λ	Λ	2	0.0

	HOLCOMBE'S CAREER BESTS
Tackles	6 vs. Kent State, 2016
Tackles for Loss	1 vs. USC, 2016
Yards Lost	1 vs. USC, 2016
Pass Breakups	1 (twice); last vs. USC, 2016
Blocked Punt	



OUTLOOK: A dynamic athlete who displayed his talent as both a passer and a runner in his

freshman campaign ... became the first freshman to start at quarterback under Nick Saban when he took control of the Crimson Tide offense in the second game of the season in 2016 ... led one of the most prolific offenses in Alabama history in his first season and will look to expand upon those numbers in 2017.

FRESHMAN (2016): An early enrollee who became the first freshman to start at quarterback in head coach Nick Saban's career ... finished 13-1 as the Tide's starting quarterback ... selected as a Freshman All-American by USA Today and ESPN ... earned SEC Offensive Player of the Year accolades from the conference coaches and the Associated Press ... garnered first team SEC honors from both the coaches and the AP ... selected as the SEC Freshman of the Year by the coaches and the SEC Newcomer of the Year by the AP ... finalist for the Manning Award and the Earl Campbell Tyler Rose Award ... semifinalist for the Walter Camp Player of the Year ... named a semifinalist for the Davey O'Brien Award, presented annually to the nation's top quarterback ... added to the Manning Award Watch List on Oct. 12 thanks to his performance through the first half of the season ... threw for 2,780 yards with 23 touchdowns compared to nine interceptions ... completed 62.8 percent of his passes and boasted a 139.1 guarterback rating ... his 185.3 passing yards per game ranked ninth in the SEC while his 248.9 yards per game of total offense led all freshmen in the SEC and ranked seventh overall ... his 63.6 rushing yards per game ranked fourth among SEC freshmen (running backs included) and first for freshmen quarterbacks in the conference ... was responsible for 36 touchdowns (23 passing, 13 rushing) to break the previous Alabama record of 35 set by Blake Sims in 2014 ... finished with 3,734 yards of total offense (2,780 passing, 954 rushing) to record the second-highest singleseason total in Crimson Tide history, falling shy of Blake Sims' record of 3,837 (3,487 passing, 350 rushing) in 2014 ... became the first Alabama player to rush for 100 yards and pass for 300 or more in a single game in school history (Mississippi State) ... set the Alabama singleseason rushing record by a quarterback with 954 rushing yards (Steadman Shealy is second with 791 yards in 1979) ... had four 100 yard rushing games in his first season with the Tide ... was the first true freshman to start at quarterback for Alabama since Vince Sutton in 1984 and set the record for passing yards in a game by a freshman in that same start (Western Kentucky) ... earned Earl Campbell Tyler Rose Award Player of the Week Honorable Mention honors and Davey O'Brien "Great 8" recognition for his performances against USC in the season opener and at No. 20 Ole Miss ... got his second and third nods in consecutive weeks from the Davey O'Brien for his games at Arkansas and Tennessee ... selected as the SEC Offensive Player of the Week for his game at Ole Miss, the conference's Co-Freshman of the Week after Arkansas and Freshman of the Week after Tennessee ... garnered Co-SEC Offensive Player of the Week for his performance against Mississippi State ... named one of the UA coaching staff's offensive players of week after Ole Miss, Arkansas and Mississippi State. USC: Entered on the Crimson Tide's third offensive drive of the evening and dazzled during his time in action ... finished 6-of-11 for 118 yards with two touchdowns and a pick

through the air ... added nine rushes for 32 yards and two scores on the ground with a long of nine ... became the first Alabama quarterback since Tyler Watts in 2001 to have a pair of scores through the air and on the ground. Western Kentucky: Made his first career start, finishing 23-of-36 for 287 yards and a pair of touchdowns ... had a long pass of 51 yards ... also rushed 11 times for 19 yards with a long rush of nine. Ole Miss: Earned his second start at quarterback, accounting for 304 yards of total offense in Oxford ... rushed 18 times for 146 yards, both team highs ... also passed for 158 yards on 19-of-31 passing ... the 146 yards rushing were the fifth most by an Alabama quarterback in Crimson Tide history ... became the first Tide signal-caller to rush for 100-plus yards since Tyler Watts in 2001. Kent State: Finished his day 16-of-24 for 164 yards with one touchdown in limited playing time ... added seven rushes for 54 yards with a score on the ground ... had a long pass of 31 yards and a long rush of 20 ... accounted for 218 yards of total offense and two of the Tide's five touchdowns. Kentucky: Went 20-of-33 for 262 yards and two scores ... also rushed nine times for 25 yards ... had a long pass of 46 yards and a long rush of 11 against the Wildcats ... accounted for more than half the Tide's 488 yards of total offense, finishing with 287 yards on his own. Arkansas: Shined once again, accounting for 273 yards of total offense and four touchdowns in the win in Fayetteville ... threw for 253 yards and a pair of touchdowns while completing 13-of-17 passes ... finished with a career-best 228.5 passer efficiency rating and average 14.9 yards per pass while avoiding being sacked by the Hogs ... also rushed for a pair of touchdowns and 20 yards on eight carries. Tennessee: Helped propel the Tide to a victory in Knoxville, finishing with 304 yards of total offense on the afternoon to earn himself SEC Freshman of the Week honors ... set a career-high mark with three rushing touchdowns and one score through the air ... had 12 carries on the ground for 132 yards rushing ... had a season-long rush of 45 yards which resulted in his first touchdown of the day ... went 17-of-27 with a touchdown and an interception through the air, racking up 172 yards in the process ... made his first career tackle. Texas A&M: Posted 257 yards of total offense and accounted for three touchdowns (two passing, one rushing) ... rushed for 93 net yards on a career-high 21 carries ... had a 37-yard rushing touchdown ... completed 15-of-25 passes for 164 yards with two touchdowns and a career-high two interceptions (one was on a hail mary at the end of the first half). LSU: Combined for 221 yards of total offense, including his third 100-yard rushing performance (114 yards) and one rushing touchdown ... added 107 passing yards on 10-of-19 throwing with one interception ... his 21-yard rushing score provided the first points of the game, putting the Tide up 6-0 early in the fourth quarter. Mississippi State: Threw for 347 yards and rushed for 100 yards to become the first quarterback in Alabama history to throw for 300 and rush for 100 yards in the same game ... completed 28-of-37 (75.7 percent) and averaged 9.1 yards per rush ... his 447 yards of total offense was the third most in a game in school history while his five total touchdowns (four passing, one rushing) tied the record ... his four touchdown passes were tied for the second most in a game in school history ... boasted a quarterback rating of 184.72 ... named Davey O'Brien National Quarterback of the Week and the Earl Campbell Tyler Rose Player of the Week after his performance against the Bulldogs, where he also garnered Co-SEC Offensive Player of the Week honors. Chattanooga: Became Alabama's single-season leader in rushing yards by a quarterback, going for 68 yards on 16 carries ... threw for 136 yards on 15-of-21 passing ... threw for three more touchdowns giving him seven in his past two games ... totaled 204 yards of offense. Auburn: Threw for 286 yards and two touchdowns while totaling 323 yards of total offense ... was picked off twice ... finished with three total touchdowns after scoring once on the ground and gaining 37 yards on 12 carries ... completed 75 percent of his passes, going 26-for-37 through the air. Florida: Finished 11-of-20 for 138 yards and a touchdown against the Gators ... rushed eight times for a gain of one with a long rush of 12. Washington: Completed 7-of-14 attempts for 57 yards with a long of 16,



which he accomplished twice to O.J. Howard ... the seven completions and 14 attempts were both season lows as a starter ... added 19 rushes for 50 yards with a long of 33. **Clemson:** Completed 13-of-31 passes for 131 yards and a touchdown ... had a long pass of 68 yards on a touchdown completion to O.J. Howard ... added 10 rushes for 63 yards with a long rush of 30 yards ... his 30-yard scamper provided the Tide with the go-ahead touchdown at the 2:07 mark with UA trailing late in the fourth quarter.

HIGH SCHOOL AND PERSONAL DATA: Arrived at the Capstone in January of 2016 in time for spring practice and gained a head start on learning the Alabama offense ... a unanimous four-star prospect ... the nation's No.1-ranked dual-threat guarterback by 247Sports ... ranked seventh nationally by Scout.com and ninth by Rivals.com ... ranked No. 104 in the Top247, No. 154 in the Scout300, No. 177 in the 247Composite and No. 231 in the Rivals250 ... listed as the top dual-threat signal-caller in Texas by ESPN.com and Scout.com while ranking second by Rivals.com ... threw for 2,384 yards in 11 games for head coach Averion Hurts at Channelview High School in 2015 ... recorded 26 touchdown passes while rushing for a careerhigh 1,391 yards and 25 scores as a senior ... passed for 2,545 yards and 21 touchdowns as a junior with 951 yards rushing and 19 scores ... named Texas District 21-6A Overall MVP in 2014 and 2015 ... chose Alabama over Texas A&M, Mississippi State and Florida.

			Н	URT	ſS' (CAR	EER:	STATI	STI	CS
	Passing	Rushing								
Year	G-S Com-Att-Int	Pct.	Yds	TD	LP	No.	Yds	Avg.	TD	LP
2016	15-14 240-382-9	62.8	2,780	23	71	191	954	5.0	13	60

	HURTS' CAREER BESTS
Completions	. 28 vs. Mississippi State, 2016
Attempts	. 37 vs. Mississippi State, 2016
Passing Yards	347 vs. Mississippi State, 2016
Long Pass	
Touchdowns (Passing)	4 vs. Mississippi State, 2016
Rushes	21 vs. Texas A&M, 2016
Rushing Yards	146 at Ole Miss, 2016
Long Rush	. 60 vs. Mississippi State, 2016
Touchdowns (Rushing)	



OUTLOOK: A highly touted running back coming out of high school in Oklahoma ... a shifty back with the ability to cut and make defenders miss ... provides a change of pace in the Tide backfield ... will look to secure more carries entering his sophomore campaign.

FRESHMAN (2016): Played a key role in a Tide backfield that was tasked with replacing Heisman Trophy winner Derrick Henry ... rushed 85 times for 567 yards and four touchdowns to average

6.7 yards per carry, a total that ranked second among Tide backs ... also added 14 receptions for 156 yards ... selected as the SEC Freshman of the Week after his performance against Kentucky ... named one of the UA coaching staff's offensive players of the week for his performances against Kent State and Kentucky, and one of the special teams players of the week after the Florida game. USC: Earned his first collegiate action against the Trojans, rushing four times for 20 yards with a long of eight yards. Western Kentucky: Saw time against the Hilltoppers but did not record any stats. Ole Miss: Was the first option off the bench at tailback, toting the ball three times for 33 yards with a long of 25 ... provided key blocks to allow time for Jalen Hurts to find open receivers. Kent State: Led all Tide backs with 11 rushes for 97 yards and a pair of touchdowns ... had a long rush of 24 yards which he took in for his second score of the day and finished with five rushes of 10 or more yards ... hauled in two passes for 23 yards with a long of 15 yards ... six of his rushes and one of his two pass receptions went for a first down or a touchdown. Kentucky: Set new career highs in nearly every category, rushing 16 times for 100 yards while catching three passes for 44 yards - all career marks - in his first start for the Crimson Tide ... also added one touchdown on the ground ... collected a careerlong rush of 28 yards and a 23-yard reception, also a new career-high mark ... his performance earned him SEC Freshman of the Week honors. Arkansas: Rushed three times for 57 yards with a long of 56, all coming on the first drive ... exited the game for good after suffering an injury near the Razorbacks' goal line on the Crimson Tide's opening drive. Tennessee: Totaled 38 yards on six carries with a long rush of 22 ... also caught one pass for a gain of eight yards. Texas A&M: Finished with 10 carries for 36 yards while adding one reception for 11 yards $\dot{\dots}$ had a long rush of eight yards against the Aggies. LSU: Rushed five times for a loss of three yards while adding one reception for a gain of three against the Tigers. Mississippi State: Provided a versatile option in both the rushing and passing game for the Tide ... rushed nine times for 89 yards with three of his runs going for a first down ... added three receptions for 34 yards while notching two first downs on receptions of 26 and 10 yards. Chattanooga: Totaled 17 yards on five rushes with a long of seven against the Mocs. Auburn: Rushed five times for 32 yards with a long run of 26 yards that he nearly broke for a score ... also added one reception for a season-high 30 yards. Florida: Earned special teams player of the week honors from the UA coaching staff for his efforts against the Gators ... took a Derrick Gore blocked punt into the end zone for the Tide's second touchdown of the day ... rushed six times for 35 yards with a touchdown from six yards out ... also caught one pass for six yards. Washington: Saw limited time in the Tide backfield ... did not attempt a rush but caught one pass for negative yardage. Clemson: Played limited snaps as the Tide focused on a power rushing attack ... carried the ball twice for 16 yards with a long rush of 13 against the Tigers.

HIGH SCHOOL AND PERSONAL DATA: An explosive athlete at running back who arrived on the scene late in the recruiting process ... a four-star prospect, the No. 2 player in Oklahoma and the No. 6 all-purpose running back nationally ... ranked as the No. 10 all-

purpose running back in the 247Composite and the No. 2 player in the state of Oklahoma ... Rivals.com rated him ninth in the state ... ESPN listed him as the No. 4 player in Oklahoma and the No. 36 running back nationally ... averaged an astounding 15.1 yards per carry and 245.8 yards per game as a senior with 2,704 rushing yards on 179 carries with 31 rushing touchdowns ... first team All-State in 4A by the Oklahoma Coaches Association and OKPreps.com ... a second-team choice by The Oklahoman ... played in only six games as a junior in 2014 due to injury, rushing for 948 yards and 13 scores in just over four games ... finished his career at McLain with 5.372 vards rushing and 56 touchdowns ... played for head coach Jarvis Payne at Tulsa McLain ... chose Alabama over Oklahoma and Missouri.

					J.	ACO	BS' C	ARE	ER STA	ATIST	ICS
		R	ushin	g			Re	ceivi	ng		
Year	G-S	Att	Yds	Avg	TD	LP	Rec	Yds	Avg	TD	LP
2016	15-1	85	567	6.7	4	56	14	156	11.1	0	30

	JACOBS' CAREER BESTS
Rushes	
Rushing Yards	100 vs. Kentucky, 2016
Long Rush	56 at Arkansas, 2016
Touchdowns	2 vs. Kent State, 2016
Receptions	3 (twice); last vs. Mississippi State, 2016
Receiving Yards	
Long Reception	30 vs. Auburn, 2016
Touchdowns (Misc.)	1 (blocked punt return) vs. Florida, 2016



OUTLOOK: A talented linebacker who redshirted his freshman season ... provided depth on special teams and in the Crimson Tide linebacking ranks ... working to earn a starting spot on in the 2017 season for the Crimson Tide.

REDSHIRT FRESHMAN (2016): Worked his way into a spot in the Tide's deep linebacker rotation ... totaled 19 tackles on the season including two for loss (-13 yards) to go along with his three quarterback hurries. USC: Totaled three tackles, including one for a loss (-2 yards), in his first collegiate action. Western Kentucky: Entered the game against the Hilltoppers but did not record any stats. Ole Miss: Came off the bench to collect one stop against the Rebels. Kent State: Registered a pair of tackles and two quarterback hurries against the Golden Flashes. Kentucky: Had one stop against the Wildcats, coming off the bench to help stifle the UK offense. Arkansas: Collected two tackles in a reserve role while adding a quarterback hurry by night's end. Tennessee: Entered in the linebacker rotation against the Vols but did not record any stats. Texas A&M: Saw time in a reserve role at linebacker but did not record any stops. LSU: Set a new career high for tackles with four in his extended playing time against the Tigers

... helped limit the high-powered LSU offense to only 125 yards, including 33 on the ground. Mississippi State: Entered in a rotational role in the Tide linebacking corps, making one tackle against the Bulldogs. Chattanooga: Saw time against the Mocs but did not record any stats ... helped limit the Chattanooga offense to only 70 yards rushing. Auburn: Helped the Crimson Tide defensive unit limit the Tigers to 182 total yards, including 66 yards on the ground. Florida: Played a key role in the Tide's rotation at linebacker following the loss of Shaun Dion Hamilton ... registered three tackles, including one for a loss of 11 yards ... his play helped limit the Gators to 0 yards rushing on the afternoon. Washington: Recorded one tackle against the Huskies in the CFP Semifinal. Clemson: Rotated in at linebacker, making one tackle against the Tigers ... helped limit the CU rushing attack to only 91 yards on the ground.

FRESHMAN (2015): Redshirted during his first season at The University of Alabama.

HIGH SCHOOL AND PERSONAL DATA: One of the top defensive line prospects in the nation ... a consensus four-star recruit ... played in the Semper Fidelis All-American Game ... second team Medium School All-American by MaxPreps.com ... starred at the Alabama-Mississippi All-Star Game ... No. 154 of the Scout300 and the site's No. 14 defensive end ... ranked No. 118 in the Top247, the No. 7 weakside defensive end and the No. 6 player in Alabama ... rated 172nd in the 247Composite and the No. 11 weakside defensive end ... No. 211 in the Rivals250 and the No. 10 weakside defensive end ... ESPN.com's No. 28 defensive end nationally and No. 14 player in the state of Alabama ... Prepstar All-Southeast Region choice ... ranked No. 7 on the AL.com A-List ... first team 4A All-State selection by the Alabama Sports Writers Association ... 2014 AL.com Super All-State ... finalist for the 4A ASWA Lineman of the Year .. recorded 170 tackles as a senior in 2014 with 88 solo stops, 14 sacks, nine pass breakups and two forced fumbles ... had 171 tackles as a junior in 2013 with seven sacks while making 96 tackles as a sophomore with seven more sacks ... finished with 29 sacks in his high school career ... played for head coach Richard White at Dadeville High School ... chose Alabama over Arkansas, Arizona State, Georgia, Mississippi State and Nebraska.

	JENNINGS' CAREER STATISTICS											
		Т	ackl	es				Fun	bles	,		
Year	G-S	TT	UT	AT	TFL	QBH	Sacks	FF	FR	PBU	INT	
2016	15-0	19	7	12	2-13	3	0-0	0	0	0	0-0	

	JENNINGS: CAREER BESTS
Tackles	4 at LSU, 2016
Tackles for Loss	1 (twice); last vs. Florida, 2016
Yards Lost	
Quarterback Hurries	2 vs. Kent State, 2016



OUTLOOK: An athletic defensive back in the Crimson Tide's secondary ... returns a wealth of experience in his senior season after seeing significant playing time as a junior ... competing to fill the void left by the departure of Eddie Jackson.

JUNIOR (2016): Played a key role in the secondary rotation while also working on special teams ... totaled 20 tackles with five pass breakups and one forced fumble ... chosen as one of the UA coaching staff's special teams players of the week for his performance at Arkansas. USC: Saw time in the Tide secondary but did not record any stats. Western Kentucky: Entered as a reserve in the Tide secondary, recording one tackle and a pass breakup ... helped limit the high-powered WKU offense to 216 yards through the air. Ole Miss: Played a key role in helping sure up a depleted Tide secondary ... collected two tackles and one pass breakup in the UA defensive backfield. Kent State: Recorded a career-high four tackles against Kent ... helped limit the KSU offense to only 84 yards through the air. Kentucky: Finished with one tackle on the night against the Wildcats. Arkansas: Forced his first career fumble, stripping the Razorback returner on the Tide's first kickoff of the game to get Alabama the ball back ... his strip led to the Tide's second touchdown of the day to increase the early lead to 14-0 ... added three tackles on the night in Fayetteville ... earned special teams player of the week honors from the UA coaching staff. Tennessee: Wrapped up his day in Knoxville with one tackle from his defensive secondary spot ... also saw time on special teams. Texas A&M: Made his first career start, finishing with a career-high tying four tackles against the Aggies ... added one pass breakup from his free safety spot ... helped limit the A&M passing attack to 164 yards through the air. LSU: Saw extensive playing time in the Alabama secondary but did not record any stats. Mississippi State: Entered in a reserve role in the Tide secondary, finishing with two tackles and one pass breakup that was nearly an interception. Chattanooga: Made one tackle in the defensive secondary ... helped limit the Mocs' offense to only 184 total yards, including 114 yards through the air. Auburn: Saw significant playing time in the defensive secondary, finishing his night with one pass breakup ... helped limit the Tigers aerial attack to only 116 yards. Florida: Earned the start at safety, making one tackle ... helped the Tide secondary record three interceptions for the day. Washington: Entered in a reserve role against the Huskies but did not record any stats. Clemson: Provided depth in the UA secondary but did not record any tackles against the Tigers. **SOPHOMORE (2015):** Saw action in nine games during his second season at the Capstone, one year after gaining valuable experience playing in seven games as a true freshman in 2014 ... recorded his two tackles of the year against ULM.

FRESHMAN (2014): Played in seven games off the bench as a true freshman ... had two tackles on the season. **FAU:** Made his first appearance in the crimson and white. **Southern Miss:** Recorded one tackle in the win over the Golden Eagles. **Texas A&M:** Came off the bench to record one assisted tackle in the second half.

HIGH SCHOOL AND PERSONAL DATA: Arrived in Tuscaloosa as one of the top safety prospects in the 2014 recruiting class ... a consensus fourstar defensive back who is one of three players from Monroe, La., that joined the Crimson Tide in 2014 (along with Cam Robison and Cameron Sims) ... selected to participate in the 2014 Under Armour All-America Game ... an early enrollee who began classes at the Capstone in January of 2014 ... ranked the No. 3 safety by ESPN and the No. 27 player in the ESPN300 ... also ranked by ESPN as the fifth-best player in Louisiana and the 15th prospect in the Southeast Region ... the No. 4 safety and No. 50 player in the 247Sports Composite rankings while checking in as the No. 8 safety and No. 111 prospect in the Top247 ... rated the No. 4 safety by Rivals and No. 42 in the Rivals100 while also ranking as the No. 5 player from the state of Louisiana ... Scout.com ranked him the No. 6 safety and the 70th-best player in the Scout300 ... five-star member of the PrepStar Top 150 Dream Team ... ranked the No. 37 player in the class of 2014 and the No. 7 defensive back ... a 2012 and 2013 honorable mention selection to the Louisiana Sports Writers 4A All-State team .. coached by Mickey McCarty at Neville High School ... chose Alabama over LSU, Ole Miss, Oregon, Arkansas, Stanford and Tennessee.

	JONES' CAREER STATISTICS												
		Т	ackle	es			Fun	bles	;				
Year	G-S	TT	UT	ΑT	TFL	QBH	Sacks	FF	FR	PBU	INT		
2014	7-0	2	0	2	0-0	0	0-0	0	0	0	0-0		
2015	9-0	2	0	2	0-0	0	0-0	0	0	0	0-0		
2016	15-2	20	16	4	0-0	0	0-0	1	0	5	0-0		
Total	31-2	24	16	8	0-0	Λ	0-0	1	Λ	5	0-0		

JONES' CAREER BESTS

 Tackles
 4 (twice); last vs. Texas A&M, 2016

 Pass Breakups
 1 (five times); last vs. Auburn, 2016

 Forced Fumbles
 1 at Arkansas, 2016



OUTLOOK: A reserve option for the Crimson Tide on the offensive line at guard ... working to develop a role on the line in 2017.

REDSHIRT FRESHMAN (2016): Played in seven games in 2016 ... saw his first career action for the Crimson Tide in the 2016 season opener

KING'S CAREER STATISTICS

R-Fr. • 5-11 • 183 • RS

Madison, Miss./

Germantown

against USC, playing six snaps off the bench in the fourth quarter.

FRESHMAN (2015): Redshirted during his first season at The University of Alabama.

HIGH SCHOOL AND PERSONAL DATA: A four-star offensive line prospect who enrolled in January of 2015 to participate in spring practice ... selected to participate in the 2015 Under Armour All-America Game ... ranked as the No. 3 center nationally by Rivals.com and the No. 13 player in the state of Alabama ... No. 86 in the ESPN300 and the No. 5 offensive guard in the nation ... listed as the No. 4 player in Alabama by ESPN ... rated as the No. 19 guard by 247Sports and the No. 10 player in the state ... a three-star prospect by Scout.com and the No. 37 offensive guard ... a Prepstar Top 300 All-American at No. 154 ... 2014 AL.com Super All-State ... No. 10 on the 2015 AL.com A-List ... 2014 6A All-State by the Alabama Sports Writers Association ... participated in the 2014 Alabama-Mississippi All-Star Game ... played for head coach Tim Perry at Wetumpka High School ... chose Alabama over Auburn, Clemson, Georgia Tech, Louisville, Ole Miss, Mississippi State, Virginia Tech and Tennessee.



OUTLOOK: A long and rangy receiver who earned playing time during his redshirt freshman season ... provides depth to a highly touted wide receiving corps.

SOPHOMORE (2016): Saw time in 12 games (USC, Western Kentucky, Kent State, Arkansas, Tennessee, Texas A&M, Mississippi State, Chattanooga, Auburn, Florida, Washington and Clemson) as a sophomore. **Kent State:** Hauled in three receptions for 17 yards with a long of eight, all career-high marks, against the Golden Flashes. **Texas A&M:** Made one tackle against the Aggies on special teams. **Mississippi State:** Caught one pass for a career-long 14 yards against the Bulldogs. **Florida:** Totaled a career-high two tackles on kickoff coverage.

REDSHIRT FRESHMAN (2015): A part of one of the SEC's top receiving corps ... gained playing time against Middle Tennessee in his first collegiate game and also got work in against ULM, Arkansas, Texas A&M, Mississippi State, Charleston Southern, Auburn, Florida, Michigan State and Clemson ... collected his first career catch against the Aggies.

FRESHMAN (2014): Redshirted during his first season at the Capstone.

HIGH SCHOOL AND PERSONAL DATA: A tall and athletic wide receiver out of Cincinnati's La Salle High School ... a four-star prospect who

was ranked the No. 26 wide receiver nationally and sixth-best prospect in the state of Ohio by ESPN ... No. 199 in the ESPN300 and the No. 23 player in the Midwest Region ... ranked 157th in the 247Sports Top247 and listed as the No. 24 wide receiver prospect and the No. 7 player in the state ... the 247Composite rated him as the No. 32 wide receiver, No. 8 in Ohio and No. 221 overall ... No. 41 wide receiver by Scout. com and No. 223 in the Scout300 ... the No. 74 wide receiver by Rivals.com and No. 33 player in Ohio ... four-star member of the PrepStar Top 300 All-America Team, ranking as the No. 38 wide receiver in the class of 2014 and No. 234 overall ... finished his career at La Salle ranked first in career receptions (155), receiving yards (2,105) and receiving touchdowns (23) while his 65 receptions in 2012 and 12 catches in 2012 vs. rival Moeller also are school records hauled in 46 catches for 586 yards and seven touchdowns as a senior at LHS ... produced his best numbers as a junior in 2012, with 65 catches for 907 yards and nine scores after snagging 44 balls for 612 yards and seven touchdowns in 2011 ... earned special mention on the 2012 and 2013 Associated Press All-Ohio Division II Football Team as well as All-District honors ... coached by Nate Moore at La Salle ... chose Alabama over Ohio State and Kentucky.

						KIE	F'S C	AREI	ER STA	ATIST	TICS
		R	ushin	ıg			Re	ceivi	ng		
Year	G-S	Att	Yds	Avg.	TD	LP	Rec	Yds	Avg.	TD	LP
2015	10-0	0	0	0.0	0		1	-3	0.0	0	
2016	12-0	0	0	0.0	0		4	31	7.8	0	14
Total	22-0	0	0	0.0	0		5	28	5.6	0	14

 KIEF'S CAREER BESTS

 Receptions.
 3 vs. Kent State, 2016

 Yards
 17 vs. Kent State, 2016

 Long Reception
 14 vs. Mississippi State, 2016

 Tackles
 2 vs. Florida, 2016



OUTLOOK: Begins his second season in Tuscaloosa after transferring from Mendocino Community College prior to the 2016 season ... working to develop a more prominent role along the Tide defensive front.

JUNIOR (2016): Saw playing time along the Crimson Tide defensive front. **USC:** Entered the game late in a reserve role but did not record any stats. **Florida:** Saw time against the Gators and recorded a career-high two unassisted tackles.

HIGH SCHOOL AND PERSONAL DATA: A coveted defensive line prospect out of junior college for the Crimson Tide ... a four-star prospect who ranked 16th overall in the 247Sports JUCO rankings and was listed as the No. 2 strongside defensive end and No. 1 player in the California community colleges ... No. 57 in the JUCO 247Composite and the No.

4 strongside end ... ranked No. 76 in Rivals. com's JUCO100 and the No. 10 defensive end ... a three-star prospect by Scout.com ... ranked seventh in the California Community College Athletic Association's Pacific 7 Conferences with nine sacks ... finished with 63 total tackles which was fifth in the conference in nine games ... the CCCAA Region II Defensive Player of the Year and member of the first team defense ... coached by Frank Espy ... arrived at Mendocino after playing for Tony Blankenship at Denby High School in in Detroit, Mich. ... chose Alabama over Ohio State.



OUTLOOK: A versatile defensive back who redshirted a year ago ... should compete for a role in the Alabama secondary and help the Crimson Tide on special teams.

FRESHMAN (2016): Redshirted during his first year at The University of Alabama.

HIGH SCHOOL AND PERSONAL DATA: One of the top cornerbacks in the 2016 recruiting class ... selected to participate in the 2016 Under Armour All-America Game and Nike's 2015 "The Opening" ... a unanimous four-star prospect ... No. 36 in the ESPN300 and the No. 5 cornerback ... ranked 51st in the Rivals100 and the site's No. 5 cornerback ... No. 2 player in the state of Mississippi by ESPN and Rivals.com ... listed at No. 51 in the Top247 and the No. 4 cornerback and the fourth-rated player in Mississippi ... No. 62 overall in the 247Composite and the No. 7 corner ... No. 114 on the Prepstar Top 150 Dream Team ... 2014 and 2015 first team 5A All-State by the Clarion-Ledger and the MH-SAA ... participated in the 2015 Alabama-Mississippi All-Star Game ... a knee injury limited Knott to 51 tackles and three interceptions (two returned for touchdowns) in eight games as a senior in 2015 ... accounted for 112 tackles with four picks and 15 pass breakups as a junior ... played for head coach Tim Shramek at Germantown High School ... chose Alabama over Ole Miss, Mississippi State, Auburn and Oregon.



OUTLOOK: A powerful offensive line prospect who spent his freshman year gaining valuable information when his call to play came ... figures to fit in along the offensive front following the departure of Outland Trophy winner Cam Robinson and right tackle Korren Kirven.

FRESHMAN (2016): Redshirted during his first season at The University of Alabama.

HIGH SCHOOL AND PERSONAL DATA: A consensus four-star offensive line recruit out of Mississippi ... ranked No. 192 overall in the 247Composite and was rated as the No. 18 offensive tackle nationally and the No. 8 player in Mississippi ... finished No. 140 in the Top247 and the ESPN 300 ... was the No. 15 tackle by 247Sports and No. 8 player in the state while ESPN listed him as the No. 5 player in Mississippi and the No. 15 offensive tackle ... Scout.com listed him at No. 215 in the Scout300, the No. 17 tackle and No. 5 offensive tackle in the South ... Rivals.com rated him as the No. 27 tackle ... a PrepStar Top 300 All-American (No. 253 overall) ... first team MaxPreps.com Medium School All-American ... The Clarion Ledger and Mississippi Coaches Association 5A All-State selection ... a MHSAA Fab 15 choice ... played in the Alabama-Mississippi All-Star Game ... played for head coach Chris Chambless at West Point High School ... chose Alabama over LSU, Mississippi State, Auburn and Arkansas.



OUTLOOK: One of the top defensive ends in the 2016 recruiting cycle ... an explosive passrusher off the edge for the Crimson Tide ... competing to fill the openings on the outside left by the departure of seniors Ryan Anderson and Tim Williams ... changed name from Hall to Lewis in the offseason.

FRESHMAN (2016): Played in 11 games, registering 11 tackles including one sack (-9 yards). USC: Saw playing time in the second half against the Trojans but did not record any stats. Kent State: Earned playing time against the Golden Flashes, recording the first two tackles of his collegiate career. Arkansas: Tied his career high with two tackles against the Razorbacks ... added his first career sack (-9 yards). Tennessee:

Saw playing time in a second consecutive game but did not record any stats. **Texas A&M:** Matched his career high with two tackles against the Aggies. **LSU:** Entered off the bench against the Tigers but did not record any stats. **Mississippi State:** Totaled a season-high tying two tackles against the Bulldogs. **Chattanooga:** Matched his season high with two tackles against the Mocs. **Auburn:** Saw time against the Tigers but did not record any stats. **Florida:** Recorded one tackle against the Gators in a reserve role, stopping the UF running back ... his effort helped the Crimson Tide limit Florida to 0 yards rushing. **Washington:** Saw time against the Huskies but did not record any stats.

HIGH SCHOOL AND PERSONAL DATA: A

highly touted defensive end in the 2016 recruiting class ... participated in the 2016 Under Armour All-America Game ... D.C. Gatorade Player of the Year ... a five-star prospect by Rivals. com ... No. 20 in the Rivals100 while being ranked as the No. 1 weakside defensive end and the top-rated prospect in the D.C. metro area ... a five star who ranked No. 23 in the Top247 ... 247Sports also rateed him as the No. 3 weakside end and the top player in the Washington D.C. area ... ESPN listed him at No. 47 in the ESPN300, the No. 6 weakside defensive end and the No. 1 player in D.C. ... No. 64 in the 247Composite and the No. 6 weakside end ... a member of the Prepstar Top 150 Dream Team (No. 146) ... selected to the Washington Post's first team All-Met as a senior ... All-WCAC first team in 2014 and 2015 ... posted 42 tackles in 11 games as a senior for St. John's head coach Joe Patterson ... added 21 tackles for loss, nine sacks, two forced fumbles and two fumble recoveries during that final prep season ... selected the Crimson Tide over numerous suitors, including Florida State, Penn State, Ole Miss and Maryland.

							VV13 C/	~!\L!	-1\ J	17113	1103	
		Т	ackl	es				Fun	nbles	;		
Year	G-S	TT	UT	AT	TFL	QBH	Sacks	FF	FR	PBU	INT	
2016	11-0	11	7	4	1-9	0	1-9	0	0	0	0-0	
							HALI	'S C	ARE	ER BE	ESTS	
Tackle	s			2 (fi	ve tin	nes); la	ast vs. (Chat	tanc	oga,	2016	
Tackle	s for	Loss					1	at A	Arka	nsas,	2016	
	Yards Lost											
Yards	Lost	• • • •	• • • •	• • • •	• • • • •	• • • • •	9	at /	Arka	nsas,	2016	
		-		-								
					V	AVI	ΛN					
				м	M	ARI	2)					
	. 10	5	dis.	0	ш	AIII	NO.					
100	6					_						
	100				W	K						
W.F.			100									

LEWIS' CAREER STATISTICS

OUTLOOK: A versatile option on special teams and in the receiving corps ... elusive in the return game, figures to make an impact on both punt and kickoff coverage in 2017.

Jr. • 5-8 • 174 • 2L

Rosenberg, Texas/

George Ranch

SOPHOMORE (2016): Worked in three games during his second season with the Tide ... returned five punts for 105 yards and one score in his time on special teams ... named one of

the UA coaching staff's special teams players of the week for his performance against Kent State. Kent State: Returned four punts for 90 yards with a long of 75 that went for a score ... the punt return for a touchdown marked just the second time in UA history that punts have been returned for touchdowns in back-to-back games ... Eddie Jackson returned a punt for a touchdown the previous weekend at Ole Miss. Kentucky: Resumed his duties at punt returner, taking one boot for 15 yards ... also saw time at kick returner, taking two kickoffs for 33 yards with a long of 22 against the Wildcats. **Arkansas:** Handled all five of the Tide's kickoff returns for 90 yards with a long of 25. Chattanooga: Saw time with the kickoff return unit but did not record any stats against the Mocs.

FRESHMAN (2015): Entered his first game as a member of the Tide against Charleston Southern ... rushed once for no gain while catching two passes for 19 yards.

HIGH SCHOOL AND PERSONAL DATA: A late signee to the Crimson Tide's 2015 recruiting class ... gained 1,523 rushing yards as a senior at George Ranch High School for head coach Ricky Tullos ... third team All-State (5A) selection by Scout.com ... all-district (24-5A) and the district's co-MVP ... named to the Houston Chronicle's Greater Houston team.

			MAR	(S' CARE	er stat	ISTICS
PUNT RE	TURNS					
Year	G	No.	Yards	Avg.	TD	LP
2016	3	5	105	21.0	1	75
KICKOFF	RETUR	NS				
Year	G	No.	Yards	Avg.	TD	LP
2016	3	7	123	17.6	0	25

MARKS' CAREER BESTS
Receptions 2 vs. Charleston Southern, 2015
Receiving Yards 19 vs. Charleston Southern, 2015
Long Reception 13 vs. Charleston Southern, 2015
Punt Returns 4 vs. Kent State, 2016
Punt Return Yards 90 vs. Kent State, 2016
Long Punt Return 75 vs. Kent State, 2016
Touchdowns (punt return)1 vs. Kent State, 2016
Kickoff Returns 5 at Arkansas, 2016
Kickoff Return Yards 90 at Arkansas, 2016
Long Kickoff Return 25 at Arkansas, 2016



OUTLOOK: Talented player from Texas who was rated as the top defensive back in the state coming out of high school ... gained valuable experience in his freshman season and looks to expand upon that in 2017 ... seeking to fill an open spot in the Tide secondary.

FRESHMAN (2016): A reserve in the secondary and on special teams ... saw time in four games as a freshman, making one tackle in the process. **Kent State:** Saw his first career action on defense but did not record any stats. **Arkansas:**

Entered in a relief role on special teams but did not record any stats. **Mississippi State:** Played in the defensive secondary, breaking up one pass against the Bulldogs. **Chattanooga:** Saw time in the defensive secondary and on kickoff coverage, recording one tackle against the kickoff.

HIGH SCHOOL AND PERSONAL DATA: Topranked corner from the state of Texas and one of the top defensive backs in the nation coming out of high school ... invited to Nike's 2015 "The Opening" ... consensus four-star recruit ... the No. 56 overall player in the Scout300, the outlet's No. 4 cornerback and the top corner in the Midlands region ... Rivals tabbed him as the No. 14 player in Texas and the 11th-rated cornerback on the 2016 recruiting circuit ... rated 120th on the Rivals250 ... the 247Composite rated him No. 147 overall, the No. 13 corner and the No. 24 player in Texas ... No. 218 in the ESPN300, the No. 17 cornerback and the No. 34 player in Texas ... member of the PrepStar Top150 Dream Team as the No. 99 overall player and eighth-ranked corner ... played for head coach Mark Behrens at Sachse (Texas) High School ... chose Alabama over Oklahoma, Georgia and Michigan.

	MAYDEN'S CAREER STATISTICS											
		Т	ackl	es				Fun	bles			
Year	G-S	TT	UT	AT	TFL	QBH	Sacks	FF	FR	PBU	INT	
2016	4-0	1	1	0	0-0	0	0-0	0	0	1	0-0	

MAYDEN'S CAREER BESTS

 Tackles
 1 vs. Chattanooga, 2016

 Pass Breakups
 1 vs. Mississippi State, 2016



OUTLOOK: Could provide quality depth to the Crimson Tide linebacker corps while also having a chance to excel on special teams.

REDSHIRT FRESHMAN (2016): Did not see action in the 2016 season.

FRESHMAN (2015): Redshirted during his first season at The University of Alabama.

HIGH SCHOOL AND PERSONAL DATA: A key target at inside linebacker in the 2015 recruiting cycle ... played in the 2015 Under Armour All-America Game and was invited to the 2014 "The Opening" on the Nike campus in Oregon ... the No. 5 inside linebacker in the nation by ESPN, and the No. 171 prospect in the ESPN300 ... also ranked as the No. 6 player in Tennessee and the No. 85 player in the Southeast region ... the No. 11 inside linebacker by Rivals.com and No. 249 in the Rivals250 ... the No. 7 player in Tennessee by Rivals.com ... No. 13 inside linebacker according to Scout. com ... rated as the No. 27 outside linebacker

by 247Sports ... No. 244 in the 247Composite and the No. 16 outside linebacker ... Prepstar Top 300 All-American and the No. 18 inside linebacker ... 2013 and 2014 first team 6A All-State selection by the Tennessee Sports Writers Association ... Linebacker MVP of the Birmingham Nike Football Training Camp ... played for head coach Rodney Saulsberry at Whitehaven High School ... chose Alabama over Auburn, Ole Miss, Michigan, Clemson, Oklahoma and Tennessee.



OUTLOOK: A powerful and explosive linebacker off the edge ... gained valuable experience on special teams during his redshirt freshman campaign and built on that to produce a solid sophomore season ... looking to use his experience to secure a starting role while maintaining his work on special teams in 2017.

SOPHOMORE (2016): Earned a permanent role on special teams coverage while finding his spot as a part of the linebacking unit as a sophomore ... totaled 16 tackles, including 2.5 for loss (-14 yards) ... added a pair of sacks (-12 yards) and four quarterback hurries. USC: Saw time on special teams and the defensive side of the ball but did not record any stats. Western Kentucky: Recorded his first career tackle, sacking the Hilltopper quarterback for a loss (-6 yards). Ole Miss: Made his mark on special teams, helping to block for Eddie Jackson's 85-yard punt return in the second quarter ... did not record any tackles by day's end. Kent State: Finished with a career-high three tackles, including half a tackle for loss (-2 yards) ... also added the first quarterback hurry of his career to cap of his half of play. Kentucky: Totaled one tackle, including half a sack (-4 yards) from his linebacker spot ... helped limit the Wildcats to only 161 yards of total offense. Arkansas: Notched two tackles, including half a sack (-2 yards) for the night in Favetteville. Tennessee: Made an impact in Knoxville, finishing with a career-high tying three tackles while adding one quarterback hurry ... his three stops all came on defense at linebacker. Texas A&M: Came off the edge to pressure the Aggie quarterback into a hurry while registering one tackle. LSU: Provided depth a linebacker against the Tigers but did not record any stats. Mississippi State: Saw extensive playing time on defense while continuing his role on special teams ... finished with two stops, one on defense and his second on punt coverage. Chattanooga: Resumed his duties on special teams while also seeing time at linebacker ... did not record any stats against the Mocs. Auburn: Saw time on special teams but did not record any stats against the Tigers. Florida: Made two tackles against the Gators with both stops coming on run plays ... helped limit the UF rushers to 0 yards on the ground. Washington: Recorded one tackle against the Huskies, stopping the UW rusher from his linebacker spot. **Clemson:** Saw time against the Tigers but did not record any stats.

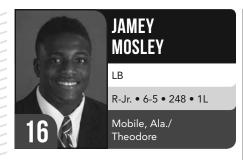
REDSHIRT FRESHMAN (2015): Entered his second season at the Capstone after redshirting as a freshman ... worked in 12 games in his first full season but did not record any stats.

FRESHMAN (2014): Redshirted during his first season at the Capstone.

HIGH SCHOOL AND PERSONAL DATA: Joined the Crimson Tide's 2014 recruiting class as one of the top outside linebackers in the nation and an elite pass rusher ... Parade Magazine All-American ... a five-star prospect who participated in the Under Armour All-America Game ... invited to "The Opening" on the Nike campus in Oregon ... first team MaxPreps 2013 All-American and second team All-USA by USA Today ... 247Sports Class of 2014 All-American for 2013 ... No. 14 prospect in the 247Sports Top247, the No. 3 outside linebacker and No. 1 player in the state of South Carolina ... ranked 39th overall in the 247Composite, the No. 3 outside linebacker and No. 1 player in the state ... ESPN rated him as the No. 1 outside linebacker in the class and topranked player in the state as well as the No. 28 player in the southeast ... 48th in the ESPN300 ... No. 3 outside linebacker by Rivals.com and the No. 65 player in the Rivals100 while also ranking as the top prospect in South Carolina ... No. 80 in the Scout300 and the outlet's No. 5 outside linebacker ... four-star member of the PrepStar Top 150 Dream Team ... ranked as the No. 88 player in the class of 2014 and the No. 10 cornerback ... recorded an astonishing 188 tackles as a senior at Spring Valley High School with 24 sacks ... semifinalist for the high school Butkus Award (top linebacker) ... finalist for South Carolina Mr. Football ... as a junior in 2012, recorded 126 tackles 14 sacks and four forced fumbles ... South Carolina All-State and All-Region selection as a junior and senior in 2012 and 2013 ... father Corey Miller played in the NFL from 1992-99 for the New York Giants and Minnesota Vikings ... coached by Miles Aldridge at Spring Valley ... chose Alabama over South Carolina.

MILLER'S CAREER STATISTICS

		Т	ackle	es				Fun	nbles		
Year	G-S	TT	UT	ΑT	TFL	QBH	Sacks	FF	FR	PBU	INT
2016	15-0	16	5	11	2.5-14	4	2-12	0	0	0	0-0



OUTLOOK: Brings size to the Alabama linebacking corps ... worked his way into playing time after beginning his career as a walk-on ... looking to secure a spot in the Tide's deep rotation at linebacker.

SOPHOMORE (2016): Earned a scholarship during the fall of 2016 for his hard work as a walk-on ... saw time in five games as a sophomore. **USC:** Saw his first collegiate playing time in the contest with the Trojans but did not record any stats. **Kent State:** Earned playing time for the Tide but did not record any stats against the Golden Flashes. **Arkansas:** Entered in a relief role on defense but did not record any stats. **Mississippi State:** Saw time on special teams and defense against the Bulldogs but did not record any stats. **Clemson:** Earned playing time against the Tigers but did not register any tackles. **Clemson:** Saw action on special teams.

REDSHIRT FRESHMAN (2015): Did not see action during his redshirt freshman season.

FRESHMAN (2014): Redshirted during his first season at The University of Alabama.

HIGH SCHOOL AND PERSONAL DATA: Younger brother of former Alabama All-American C.J. Mosley ... played linebacker and quarterback at Theodore High School ... member of the National Honor Society ... coached by Eric Collier at Theodore.



OUTLOOK: A highly regarded prospect coming out of high school who enrolled early in his freshman season ... gained valuable knowledge during his redshirt season in 2016 ... figures to see playing time along the Tide's talented offensive front in 2017.

FRESHMAN (2016): Redshirted during his first season at The University of Alabama.

HIGH SCHOOL AND PERSONAL DATA: A January 2016 early enrollee ... participated in the Under Armour All-America Game ... consensus four-star guard ... rated as the No. 10 guard nationally and No. 26 player in the state of Texas by 247Composite ratings ...

the ninth-rated guard and No. 35 player from Texas by 247Sports ... slotted as the third-ranked offensive guard and No. 76 overall player in the ESPN300 rankings ... No. 170 in the Scout300 and the service's No. 11 guard ... the No. 2 guard in the Midlands by Scout. com and the No. 2 guard in Texas ... the No. 145 overall player and sixth-rated offensive guard on the PrepStar Top150 Dream Team ... second team 6A All-State selection by the Texas Associated Press Sports Editors ... coached by Laban DeLay at Arlington Lamar High School ... chose Alabama over Oklahoma, Texas and Texas A&M.



OUTLOOK: A transfer from Ole Miss who came to Tuscaloosa in the fall of 2016 ... provided depth at placekicker in his first season with the Crimson Tide ... vying for the starting role at placekicker following the departure of Adam Griffith.

REDSHIRT JUNIOR (2016): Finished a perfect 6-of-6 on PAT attempts with one made field goal in as many attempts ... also kicked off twice for 114 yards to average 57.0 yards per kick. Western Kentucky: Saw his first action as a member of the Crimson Tide, kicking off once for 58 yards. Kent State: Finished his day a perfect 2-of-2 on extra point attempts ... also kicked off once with the boot going 56 yards. Mississippi State: Went 1-for-1 on his lone PAT attempt against the Bulldogs. Chattanooga: Entered for the injured Adam Griffith and totaled five points ... made both of his extra-point attempts while nailing his first career field goal with the Tide from 33 yards out. Florida: Made his lone PAT attempt against the Gators, filling in for the injured Adam Griffith.

OLE MISS (2012-2015): Played in three games in 2015 ... made both PAT attempts in the season opening 76-3 win over Tennessee-Martin ... made his only PAT attempt in 73-21 win over Fresno State ... totaled one kickoff for 64 yards in 52-3 win over New Mexico State ... played in two games in 2014 ... earned his first letter that season ... kicked off once vs. Arkansas ... made 5-of-6 PATs, missed a 42-vard field goal and kicked off five times with one touchback in his college debut vs. Presbyterian ... redshirted in 2013 ... originally signed with Ole Miss in the class of 2012 before joining the Rebels in the spring of 2013 ... Dean's Honor Roll for Fall 2013 and UMAA Honor Roll for Spring 2013, Spring 2014 and Spring 2015 ... named to SEC Fall Academic Honor Roll in 2012-13 and 2013-14 at Ole Miss ... participated in mission trips to Haiti in 2014 and 2015.

HIGH SCHOOL AND PERSONAL DATA: 2012 graduate of Trinity Presbyterian School ... named an All-American by Kohl's Kicking

and MaxPreps U.S. Air Force ... three-time Class 3A All-State selection ... set the Alabama high school career record for field goals made with 48, two shy of the national record ... his 279 career kicking points scored are third all-time in Alabama history ... named All-Metro 1A-4A Player of the Year by the Montgomery Advertiser ... named the Montgomery OB Club Private School Player of the Year ... four-year starting kicker and three-year starting safety for Trinity ... coached by Randy Ragsdale at Trinity Presbyterian ... two-year starter and first team All-Metro pick in soccer

	PAPPANA	ASTOS'	CAREER	R STATIST	TICS (AT	ALABA	AMA)					
		Extra	Points	F	ield Goa	ıls						
Year	G-S	XP-A	Pct.	FG-A	Pct.	Long	Pts.					
2016	5-0	6-6 100.0		1-1	100.0	33	9					
FG BREAKDOWN												
	1-19	20	0-29	30-39	40-4	.9	50+					
2016	0-0	0-0		1-1 C			0-0					
кіскої	FS											
	No.	Y	ards	Avg.	TB		OB					
2016	2	114		57.0	0		0					

	PAPPANASIC	JS' CAREL	EK BESTS (AT ALAB)	AIVIA)
Kickoffs		1 (twice);	last vs. Kent State	2016
Yards		58 vs.	Western Kentucky	2016
Average		58.0 vs.	Western Kentucky	2016
PAT Made			2 vs. Chattanooga	2016
PAT Attempt	is		2 vs. Chattanooga	2016
Points		• • • • • •	5 vs. Chattanooga	2016



OUTLOOK: A bruising run-stopper on the Crimson Tide's defensive front ... the most veteran returner on the line, figures to once again play a key role in helping the Tide limit opposing offenses on the ground ... an early All-SEC and All-America candidate entering his junior campaign.

SOPHOMORE (2016): One of the key cogs along the Crimson Tide's vaunted defensive front ... totaled 36 tackles, three quarterback hurries, one pass breakup and a fumble recovery for a touchdown ... added 3.5 tackles for loss (-13 yards) and 1.5 sacks (-10 yards) from his nose guard spot ... selected to the Lombardi Award Preseason Watch List, given annually to the nation's top lineman on offense or defense ... named one of the Alabama coaching staff's defensive players of the week for his performance against Mississippi State. USC: Started at nose guard but did not record any stats ... helped occupy blockers and limit the Trojan rushing attack to only 64 yards on the ground. Western Kentucky: Recorded three tackles along the defensive line ... helped limit the Hilltopper rushing attack to only 23 yards on the ground. Ole Miss: Made a then-careerhigh four stops and recovered a fumble for a touchdown against the Rebels ... picked up the forced fumble created by Ryan Anderson and plunged the ball over the end zone for six as he

was being tackled ... his fumble return was one of the Tide's three non-offensive touchdowns on the afternoon. Kent State: Collected two tackles in his one half of play ... helped limit the Golden Flashes' rushing attack to only 82 yards on the ground. Kentucky: Finished his night against the Wildcats with one tackle ... played a key role in limiting the UK rushing attack to only 72 yards on the ground. Arkansas: Recorded three tackles, including the first full sack (-8 yards) of his career ... also added one quarterback hurry against the Razorbacks as part of the Tide's season-high 12 quarterback pressures. Tennessee: Registered a career-high 1.5 tackles for loss (-2 yards) as part of his two total stops ... played a key role in limiting the Volunteer rushing attack to only 32 yards. Texas A&M: Wrapped up the afternoon with two stops and one pass breakup ... helped limit the Aggies to 278 yards of offense including 114 on the ground. LSU: Spent the night in the Tiger backfield, overpowering the opposing line ... finished with one tackle and one quarterback pressure ... played a key role in limiting the highpowered LSU offense to only 125 yards, including just 33 on the ground. Mississippi State: Finished with a career-high five tackles against the Bulldogs ... added one quarterback pressure ... helped limit the State offense to only 94 yards rushing. Chattanooga: Made two tackles against the Mocs, including half a tackle for loss (-1 yard) ... helped limit the Chattanooga rushing attack to only 70 yards on the ground. Auburn: Totaled two tackles along the $\bar{\text{def}}$ ensive front ... helped limit the high-powered Auburn offense to 182 total yards ... the Tide also held the Tigers -- who entered the game leading the SEC in rushing -- to just 66 yards on the ground or 232 yards less than its season average. Florida: Ate up blocks on the inside but did not record any stats ... played a key role in holding the Gators to 0 yards rushing on the afternoon. Washington: Fought through a stout Husky offensive line to record four stops on the night, all against the run ... helped limit the high-powered Washington

offense to only 194 total yards including just 44 on the ground. **Clemson:** Tied a career-high mark with five tackles against the Tigers ... added half a sack (-2 yards) by night's end ... played a key role in limiting the CU rushing attack to only 91 yards on the ground.

FRESHMAN (2015): One of the top reserves along the nation's top defensive front ... earned freshman All-America honors from ESPN.com ... worked in an expanded role along the defensive front as the season progressed and earned his first career start against Arkansas. Wisconsin: Recorded one assisted tackle in his first action with the Crimson Tide. Middle Tennessee: Broke through the offensive line for one quarterback hurry against the Blue Raiders. Ole Miss: Saw action along the defensive front that limited the Rebels to just 92 yards rushing ... did not record any tackles. ULM: Recorded one tackle along the defensive front ... helped limit the Warhawk rushing attack to only nine yards on the ground. Georgia: Was a physical force in the middle of the line, requiring double teams on multiple plays ... recorded one tackle and one pass breakup by day's end. Arkansas: Earned his first career start, finishing with three tackles against the Razorbacks ... was key in limiting the Hog rushers to just 44 yards on the ground. Texas A&M: Helped plug up the middle to limit the Aggies to a lowly 32 yards rushing ... did not record any tackles for the first time in his last three games. Tennessee: Notched two tackles including half of a sack for a loss of three yards ... played a key role in an Alabama pass rush that recorded five total sacks and eight quarterback hurries by day's end. LSU: Started in the middle but did not record any stats ... helped plug holes for the linebackers ... was key in limiting the Tiger rushing attack to 54 total yards, including 31 by the SEC's leading rusher in Leonard Fournette. Mississippi State: Had a monster day in Starkville, finishing with a then-career-high tying three tackles while forcing a fumble ... helped limit Dak Prescott to

14 yards rushing on 26 total carries. **Charleston Southern:** Made two stops on the day against CSU ... helped limit the Buccaneers to only 134 yards of total offense. **Auburn:** Saw time along the defensive front but did not record any stats ... helped limit the Tiger rushing attack to only 91 yards, including one total yard on 14 carries in the second half of play. **Florida:** Started against the Gators but did not record any tackles ... plugged holes to limit the Gators to only 15 yards on the ground. **Michigan State:** Did not record any stats, but helped clog the middle of the line to limit the Spartans to only 29 yards on the ground. **Clemson:** Added depth along the Crimson Tide's vaunted defensive front but did not record any stats.

HIGH SCHOOL AND PERSONAL DATA: An elite prospect along the interior of the defensive line coming out of high school ... 2015 U.S. Army All-American Bowl selection ... invited to Nike's 2014 "The Opening" ... five-star prospect by Rivals.com and Scout.com ... ranked No. 14 in the final Scout300 and listed as the outlet's No. 4 defensive tackle, No. 2 tackle the South region and No. 1 player in Alabama ... the No. 3 defensive tackle nationally by Rivals.com and No. 19 in the Rivals100 ... No. 1 player in the state by Rivals.com ... No. 20 in the Prepstar Top 150 Dream Team ... listed ninth among defensive tackles by ESPN and the No. 2 player in Alabama ... No. 48 in the ESPN300 and No. 26 in the Southeast region ... a five-star in the 247Composite where he is the No. 29 overall player and the No. 7 defensive tackle ... No. 52 in the Top247 and the No. 7 defensive tackle ... No. 2 in the final AL.com 2015 A-List ... honorable mention Alabama Sports Writers Association All-State team ... participated in the 2014 Alabama-Mississippi All-Star Game ... coached by William Smith at Shades Valley High School ... chose Alabama over Auburn, Florida State, Clemson and Georgia.

						PAYI	NE'S CA	RE	ER ST	TATIS	TICS
		Т	ackle	es				Fun	nbles		
Year	G-S	TT	UT	ΑT	TFL	QBH	Sacks	FF	FR	PBU	Int
2015	15-3	13	6	7	0.5-3	1	0.5-3	1	0	1	0-0
2016	15-15	36	12	24	3.5-13	3	1.5-10	0	1-3	1	0-0
Total	30-18	49	18	31	4-16	4	2-13	1	1-3	2	0-0

	PAYNE'S CAREER BESTS
Tackles 5 (tw	ice); last vs. Clemson, 2016
Tackles for Loss	1.5 at Tennessee, 2016
Yards Lost	8 at Arkansas, 2016
Sacks	1 at Arkansas, 2016
Yards Lost	8 at Arkansas, 2016
Quarterback Hurries .1 (four times	s); last vs. Miss. State, 2016
Pass Breakups 1 (twice); last vs. Texas A&M, 2016
Forced Fumbles	1 at Mississippi State, 2015
Fumble Recoveries	1 at Ole Miss, 2016
Return Yards	3 at Ole Miss, 2016
Touchdowns (fumble recovery)	1 at Ole Miss, 2016





RICHIE Petitbon

OL

R-So. • 6-4 • 308 • SQ.

Annapolis, Md./ Gonzaga

OUTLOOK: A talented offensive lineman who redshirted in his first season at the Capstone ... fully recovered from a leg injury, figures to see time on the offensive line in 2017.

REDSHIRT FRESHMAN (2016): Saw the first playing time of his career in 2016 ... made his lone appearance against Mississippi State.

FRESHMAN (2015): Redshirted during his first season at The University of Alabama.

HIGH SCHOOL AND PERSONAL DATA: Brings an NFL pedigree to the Capstone as the grandson of four-time NFL Pro Bowl safety of the same name ... named to the 2015 Parade All-America team ... one of the top offensive lineman in the 2015 recruiting class ... unanimous four-star prospect ... selected to play in the Under Armour All-America Game and invited to Nikes' 2014 "The Opening" ... first team 2014 MaxPreps.com All-American ... the consensus No. 1 player in the District of Columbia ... No. 51 in the Rivals100 and the No. 4 offensive guard ... ranked 67th in the Scout300 and the site's No. 4 offensive guard ... No. 63 in the Top247 and the No. 5 offensive guard ... No. 65 in the 247Composite and the No. 5 guard ... No. 151 in the ESPN300 while ranking as the No. 10 guard and No. 17 player in the East region ... No. 82 on the Prepstar Top 150 Dream Team ... played for head coach David McKenna at Gonzaga Prep ... his father, Richie, played collegiately at Maryland ... chose Alabama over Florida State, Iowa, Boston College and Kentucky.



ROSS PIERSCHBACHER

R-Jr. • 6-4 • 303 • 2L

Cedar Falls, Iowa/ Cedar Falls

OUTLOOK: Earned Freshman All-America honors in his first year following a standout season at left guard ... made the move to center during the fall of 2016 but switched back to left guard and helped the Tide put together one of the most prolific offenses in program history ... provides an established veteran presence on the offensive line ... has started 30 career games along the offensive line, including all 15 in 2016 ... opened holes for 21 100-yard rushers during his career.

SOPHOMORE (2016): Chosen as a second team All-SEC selection by the Associated Press

... helped the Tide rank 16th nationally and first in the SEC in scoring offense (38.8 ppg), 12th nationally and second in the league in rushing offense (245.0 ypg) and 34th in the nation in total offense (455.3 ypg) ... blocked for 11 100-yard rushing games — four from Damien Harris and Jalen Hurts along with two from Bo Scarbrough and one by Josh Jacobs. USC: Started his first career game at right guard ... opened holes for 242 rushing yards, including 138 yards from Harris. Western Kentucky: Started and provided time for Hurts and Blake Barnett to throw for 351 yards and two touchdowns ... played 30 snaps, splitting time with Alphonse Taylor ... had one knockdown block. Ole Miss: Had three knockdown blocks ... did not allow a sack ... opened holes for 334 yards rushing with 146 from Hurts and 144 from Harris. Kent State: Started at left guard and opened holes for 285 yards and three touchdowns ... blocked for 502 yards of total offense and 48 points ... graded out at 81 percent. Kentucky: Graded out at 82 percent with a knockdown block ... cleared a path for 100 rushing yards for Jacobs and 173 for the team ... helped provide time for 315 passing yards on 65.8 percent passing by the UA quarterbacks ... did not allow a sack or commit a penalty. Arkansas: Helped open holes for 264 rushing yards while providing time for 253 yards through the air ... did not allow a sack or pressure and did not commit a penalty ... helped Harris rush for 122 yards on 13 carries. Tennessee: Cleared a path for 409 yards rushing and 594 yards of total offense ... the 409 yards rushing was the most for an Alabama team since 1992 and the most against Tennessee since 1986 ... helped the Tide average 8.5 yards per attempt ... opened holes for two 100-yard rushers (Hurts 132, Scarbrough 109) ... had four knockdown blocks and graded out at 83 percent. Texas A&M: Recorded two knockdown blocks ... graded out at 83 percent ... opened holes for 287 yards on the ground and 451 yards of total offense ... helped Harris notch his fourth 100-yard game of the season as Alabama averaged 5.0 yards per carry ... did not allow a sack or a hurry and did not commit a penalty. LSU: Started at left guard and did not allow a sack or a hurry while opening up holes for 216 rushing yards and 323 total yards ... helped Hurts rush for 114 yards and a TD. Mississippi State: Had one knockdown block ... helped the Tide rush for 218 yards while providing time for 615 yards of total offense ... did not allow a sack or a hurry. Chattanooga: Helped the Crimson Tide rush for 196 yards on 37 carries, including a game-high 91 yards by Harris. Auburn: Helped provide time for 501 yards of total offense, including 203 yards on the ground ... graded out at 84 percent with two knockdown blocks ... did not allow a sack, a hurry or commit a penalty. Florida: Recorded two knockdown blocks ... opened holes for 234 rushing yards and four touchdowns on the ground ... helped the Tide average 6.2 yards per carry ... did not allow a sack or a hurry. Washington: Helped open holes for 269 yards rushing, including a career-high 180 and two scores for Scarbrough ... Tide averaged 5.4 yards per rush ... had one knockdown block. Clemson: Opened holes for 221 rushing yards and three scores on the ground ... helped Scarbrough gain 93 yards on 16 carries with two touchdowns.

REDSHIRT FRESHMAN (2015): The Crimson Tide's starting left guard in 2015 ... named to the Sporting News and SEC All-Freshman teams ... made his first career start in Arlington against Wisconsin and started all 15 games ... helped open holes for 199.9 rushing yards per game that ranked 32nd nationally and third in the SEC ... surrendered just 1.5 sacks for a unit that ranked tied for 45th nationally in sacks allowed with 1.67 per game ... had 33 knockdown blocks ... missed only seven assignments in the Tide's 15 games. Wisconsin: Graded out at 88 percent and notched four knockdown blocks as the Crimson Tide rushed for 238 yards and accounted for 502 yards of total offense against the Badgers ... did not surrender a sack or a hurry. Middle Tennessee: Amassed three knockdown blocks as the Tide rushed for 220 yards (5.6 per carry) and totaled 532 yards of offense. Ole Miss: Blocked for 503 yards of total offense while opening holes for 215 rushing, including 127 by Derrick Henry ... the line as a whole allowed only one sack in 59 pass attempts ... added four knockdown blocks



in the game. ULM: Started and graded out at 84 percent with only one missed assignment ... surrendered half of a sack and helped the Tide generate 34 points on offense. Georgia: Started and blocked for 379 yards of total offense, including 189 yards rushing ... did not allow a sack or hurry with no penalties. Arkansas: Opened holes for 95 rushing yards by Henry ... did not allow a sack or miss an assignment in the Tide's 27-14 win. Texas A&M: Blocked for 258 yards rushing, including 236 yards by Henry, which was the fourth-highest single-game rushing total in school history ... had two knockdown blocks ... did not surrender a sack or a quarterback hurry ... the line as a whole allowed only one sack to an Aggies team that entered the game averaging almost four sacks per game that led the SEC. Tennessee: Opened holes for 143 vards rushing by Henry ... did not allow a sack and did not miss an assignment ... graded out at 82 percent ... had one knockdown block. LSU: Cleared a path for 210 rushing yards from Henry and 250 for the team ... did not allow a sack ... provided time for Jake Coker to complete 75 percent of his passes ... had one knockdown block. Mississippi State: Had two knockdown blocks and did not allow a sack ... opened holes for 235 yards rushing as Henry went over 200 yards (204) for the second straight week. Charleston Southern: Started and played 29 snaps ... graded out at 83 percent ... did not allow a sack or hurry with no missed assignments. Auburn: Had a season-high four knockdown blocks and graded out at 88 percent against the Tigers in a 29-13 win on the Plains ... did not have a missed assignment in 78 snaps ... did not allow a sack or a hurry ... opened holes for 271 rushing yards by Henry. Florida: Helped open holes for 233 yards rushing, including 189 by Henry ... had one knockdown block. Michigan State: Provided time for Coker to complete 25of-31 passes for a career-high 286 yards and two scores ... opened holes for 154 rushing yards ... had a career-high four knockdown blocks. Clemson: Provided time for 335 yards passing from Coker and 158 yards rushing from Henry ... allowed one sack but did not commit a penalty ... had two knockdown blocks.

FRESHMAN (2014): Redshirted during his first season at the Capstone.

HIGH SCHOOL AND PERSONAL DATA: A versatile offensive lineman who can fill a multitude of roles in a deep and talented 2014 line class ... Parade Magazine All-American ... was selected to participate in the Under Armour All-America Game ... a consensus fourstar prospect who was listed as a guard by some recruiting services and a tackle in others ... second team All-America by MaxPreps ... ranked as the No. 3 offensive guard and the top-ranked player in Iowa by ESPN ... ranked 64th in the ESPN100 and the No. 5 player in the Midwest Region ... listed as the No. 4 offensive guard and No. 65 player nationally by Scout. com ... Rivals.com rated him the No. 8 offensive tackle nationally, the No. 2 player in Iowa and 107th in the Rivals250 ... No. 74 in the 247Sports Composite rankings and the top player in the state ... ranked 120th in the 247Sports Top247 while rating as the No. 11 offensive tackle and No. 2 player in Iowa ... four-star member of the PrepStar Top 150 Dream Team ... ranked as the No. 65 player in the class of 2014 and the No. 11 offensive lineman by PrepStar ... three-time

first team 4A All-State selection by the Des Moines Register ... also garnered Elite All-State honors (one team across all classifications) from the Des Moines Register in 2011, 2012 and 2013 ... played for head coach Pat Mitchell at Cedar Falls High School ... chose Alabama over Iowa, Nebraska, Oklahoma, Notre Dame and Auburn.




OUTLOOK: A big-play threat in the talented Crimson Tide receiving corps ... one of the nation's most explosive wideouts ... was a Freshman All-American in his first season at the Capstone ... set UA freshman records with 89 receptions for 1,045 yards ... named a second team All-SEC honoree by the conference coaches in 2015 ... as a sophomore had 72 catches for 769 yards and seven touchdowns ... notched five or more catches in 20 of his 30 career games played and has a catch in every game of his career ... leading candidate for the Biletnikoff Award.

SOPHOMORE (2016): Finished with 72 catches for 769 yards and seven touchdowns in his second season with the Crimson Tide ... 39 of his receptions went for a first down or a touchdown in 2016 ... a big-play threat, he had 21 explosive receptions of 15 yards or more to lead the Tide ... also rushed five times for 21 yards and a touchdown ... named to the Biletnikoff Award Preseason Watch List ... selected as one of the UA coaching staff's offensive players of the week for his performances against Western Kentucky and Kentucky. USC: Finished the season opener with two catches for nine yards with a long of 10 ... also returned two punts for four yards with a long of six. Western Kentucky: Hauled in a career-high tying nine receptions for 129 yards and one score ... had a long reception of 51 yards ... averaged 14.3 yards per reception with seven of his catches going for a first down (6) or touchdown (1) against WKU ... three of his receptions went for 15 yards or more. Ole Miss: Caught eight passes for 81 yards with a long of 45 yards ... also had a pair of rushes for two yards with a long of six and one touchdown ... came around on a jet sweep to the outside to rush it in for the Tide's first touchdown of the day. Kent State: Wrapped up his half of play with one reception for five yards and one rushing attempt for seven total yards. Kentucky: Caught a then-career-high 11 passes for 174 yards, also a career mark for the wideout ... added two touchdown receptions to match his single-game high ... averaged 14.5 yards per catch with seven of his 11 catches converting a first down ... pulled in a long catch of 46 yards with four receptions going for over 15 yards ... also ran the ball once for six yards. Arkansas: Caught three passes for 14 yards with his team-leading fourth touchdown of the season ... had a long reception of nine yards against the Hogs. Tennessee: Totaled six receptions for 58 yards against the Volunteers ... three of his six catches went for a first down

with a long reception of 31 yards. Texas A&M: Caught four passes for 27 yards and hauled in his fifth touchdown catch of the season on a five-yard strike from Jalen Hurts ... two of his four receptions converted first downs for Alabama. LSU: Made two catches for 23 yards, with a long reception of 21 yards to rank second on the team in receptions and receiving yards. Mississippi State: Caught six passes for 25 yards and a touchdown ... scored on a four-yard pass in the first quarter ... three of his six catches converted a first down with a long of 20 yards. Chattanooga: Led the Crimson Tide with seven receptions for 94 vards and a score ... registered a long play of 47 yards on the touchdown strike from Hurts to give Alabama its first points of the evening. Auburn: Tied for second on the team with five receptions for 44 yards ... had a long catch of 25 yards that led to Adam Griffith's second field goal of the afternoon ... three of his receptions provided the Alabama offense with a first down. Florida: Led the Crimson Tide with four catches for 43 yards, including a long reception of 52 yards ... his long reception put UA in Florida territory and led to an eventual touchdown for Alabama. Washington: Caught one pass for six yards against the Huskies as the Tide offense focused on running the ball. Clemson: Led all Tide receivers with five receptions for 36 yards ... had a long reception of 15 yards against the Tigers ... three of his receptions went for a first down in the CFP National Championship.

FRESHMAN (2015): A big play threat in the talented Crimson Tide receiving corps ... selected to the Sporting News and SEC All-Freshman teams, and the All-SEC Second Team by the



Associated Press ... set the UA single-season freshman receiving record for yards with 1,045, eclipsing the previous mark of 1,000 held by Amari Cooper (2012) ... made an immediate impact on the Crimson Tide offense, reeling in a team-leading 89 catches for a team-high 1,045 yards in 15 games (11 starts) ... 17 of his catches went for 15-plus yards, including five of his seven scores ... five of his seven touchdowns came on plays of 30 yards or more ... had a teamleading 44 receptions for a first down or score ... recorded five or more catches in nine of his 11 starts and 11 games overall ... named SEC Freshman of the Week for his performance at Georgia ... earned offensive player of the week honors from the UA coaching staff for his efforts against ULM, Georgia, Arkansas, Tennessee and Michigan State. Wisconsin: Collected three catches for 22 yards with a long of 13 in his first career game with the Crimson Tide. Middle **Tennessee:** Hauled in four catches for 37 yards with a long of 16. Ole Miss: Caught a season high six passes for 28 total yards against the Rebels. **ULM:** Finished with a team-high four receptions for 38 yards, including his first career touchdown, in the first start of his freshman campaign... the scoring play came on a 15 yard catch and run from Jake Coker in the second quarter. Georgia: Had a career game against the Bulldogs, reeling in five passes for a 120 yards ... made two long catches, including a season-high 50 yard reception and a 45-yard touchdown on the play-action pass ... the 45-yard strike for a score was the Tide's longest touchdown-scoring reception of the season. Arkansas: Set career-highs in every category, finishing the night with nine catches for 140 yards and a touchdown ... caught a season-long 81-yard reception for a score, the second-longest catch by an Alabama freshman in program history. Texas A&M: Led the team in receptions once again, hauling in seven passes for 52 yards with a long of 28 ... two of his receptions went for first downs against the Aggies. Tennessee: Collected seven catches for the second straight game, amassing 88 yards in the process ... a reliable option against the Vols, five of his caches went for a first down. LSU: Recorded seven catches for a third consecutive game, leading the Tide offense in receptions and yards with 51 ... had a long of 15 against the Tigers. Mississippi State: Reeled in a team-high five catches for 76 yards with one touchdown ... the score came on a 60-yard bubble screen that he took 60 yards for a touchdown after avoiding more than one Bulldog defender. Charleston Southern: Hauled in four catches for 49 yards and his fifth score of the season in limited action ... his long catch of the day went for a 30-yard touchdown. Auburn: Led the team with 90 yards receiving on six catches ... had a long play 46 yards, his third-longest reception of the season. Florida: Caught eight passes for 102 yards, his third 100-plus yard game of his career ... had a long play of 55 yards on a jump ball from Coker that he pulled down between two Gator defenders to provide the Tide offense with a spark. Michigan State: Recorded his fourth 100plus yard performance of the season, hauling in a team-high eight catches for 138 yards and a career-high two touchdowns ... had a long play of 50 yards the resulted in a score ... also hauled in a six-yard strike from Coker for the Crimson Tide's second touchdown of the day. Clemson: Hauled in six passes for 14 yards with a long of nine against the Tigers.

HIGH SCHOOL AND PERSONAL DATA: The nation's top-ranked wide receiver by ESPN, 247Sports and Rivals coming out of high school ... consensus five-star prospect ... the No. 4 wide receiver by Scout.com ... participated in the 2014 Under Armour All-America Game and invited to Nike's "The Opening" where he captured MVP honors ... ranked ninth in the Rivals100 and the No. 4 prospect in the state of Florida ... 247Sports ranked him 17th in its Top247 and No. 7 in Florida ... the 247Composite listed him 11th overall and sixth in the state ... No. 23 in the ESPN300 and No. 8 in the state of Florida while ranking 12th in the Southeast ... Scout.com rated him No. 29 in the Scout300 and the No. 2 wide receiver in the Southeast ... No. 22 on the PrepStar Dream Team ... No. 11 on the Orlando Sentinel's 2015 Florida Top 100 ... only able to play three games during his senior season due to age restrictions ... hauled in 18 passes for 420 yards and four touchdowns in those three games in 2014 ... caught 41 passes for 1,131 yards and 12 touchdowns as a junior in 2013 ... coached by Calvin Davis at Monarch High School where he was a second team 2013 All-State selection ... chose Alabama over Miami, Florida State and Ohio State.

l						R	IDLE	Y'S CAREI	ER ST	ATIST	rics
			R	ushir	ng			Receivi	ng		
l	Year	G-S	Att	Yds	Avg.	TD	LP	Rec Yds	Avg.	TD	LP
l	2015	15-11	1	2	2.0	0	2	89 1,045	11.7	7	81
l	2016	15-15	5	21	4.2	1	7	72 769	10.7	7	52
l	Total	30-26	6	23	3.8	1	7	161 1,814	11.3	14	81
	PUNT	RETU	RNS								

Year	G	No.	Yards	Avg.	TD	LP
2016	2	2	4	2.0	0	6



OUTLOOK: A highly regarded defensive back from Florida ... gained valuable experience as a freshman, working on special teams while seeing limited playing time in the secondary ... working to earn more action in 2017 following the departure of All-American Marlon Humphrey.

FRESHMAN (2016): Secured a rotational role in the Alabama secondary while working on special teams. **USC:** Registered two tackles in the secondary after entering in a reserve role. **Western Kentucky:** Entered in an off-the-bench role on defense while continuing to see time on special teams ... did not record

any stats by day's end. Ole Miss: Had one tackle on kickoff coverage against the Rebels. Kent State: Played most of the second half in the defensive secondary while remaining in a special teams role ... finished with one tackle on defense. Kentucky: Saw time on special teams but did not record any stats against the Wildcats. Arkansas: Resumed his duties on special teams but did not record any stats. Tennessee: Played against the Volunteers but did not record any tackles. Texas A&M: Saw time on special teams but did not record any stats. LSU: Continued his role on special teams but did not register any stats. Mississippi State: Worked in the defensive secondary, recording his first career tackle for loss (-1 yard) against the Bulldogs. Chattanooga: Saw time on special teams coverage and in the defensive secondary but did not record any stats against the Mocs. Auburn: Saw time on special teams but did not record any stats. Florida: Played on special teams and in the Tide secondary but did not record any stats against the Gators.

HIGH SCHOOL AND PERSONAL DATA: A highly regarded defensive back from South Florida ... rated a four-star prospect by ESPN. com ... ranked No. 294 in the ESPN300, the No. 18 athlete nationally and No. 48 player in the state of Florida ... tabbed as the nation's No. 41 cornerback and No. 59 player in Florida by 247Sports ... No. 51 cornerback and the No. 19 cornerback prospect in the South by Scout.com ... ranked as the No. 57 corner and the state of Florida's No. 93 prospect overall in the 247Composite ... recorded 41 tackles and four interceptions as a senior in 2015 ... first team Florida Class 8A All-State selection in 2015 ... played for head coach Jevon Glenn at Deerfield Beach High School ... chose Alabama over Florida, Tennessee, South Carolina and Miami (Fla.).


					ROI	BINSC	N'S CA	AREE	R ST	TATIS	TICS
		Ta	ackle	es				Fum	bles		
ear/	G-S	TT	UT	AT	TFL	QBH	Sacks	FF	FR	PBU	INT
2016	13-0	5	3	2	1-1	0	0-0	0	0	0	0-0

 ROBINSON'S CAREER BESTS

 Tackles
 2 vs. USC, 2016

 Tackles for Loss
 1 vs. Mississippi State, 2016

 Yards Lost
 1 vs. Mississippi State, 2016



OUTLOOK: Broke out at the tail end of his sophomore season, dominating in his final four contests before suffering a game-ending injury in the third quarter of the CFP National Championship game ... will look to build upon his late-season success and carve his spot in the Tide starting lineup ... a big, powerful back who can break tackles ... will play a key role in one of the nation's top running back groups.

SOPHOMORE (2016): Provided a power option in the Crimson Tide backfield as a sophomore ... earned Offensive MVP honors for his performance in the College Football Playoff Semifinal against Washington ... rushed 109 times for 719 yards and nine rushing scores in 2016 ... a bruising force between the tackles, 42 of his rushes went for a first down or a touchdown ... finished the season with some big performances, rushing 46 times for 364 yards and six touchdowns over his final three contests to average 7.9 yards per carry (SEC Championship, CFP Semifinal and CFP National Championship) ... named to the Doak Walker Award Preseason Watch List ... selected as one of the UA coaching staff's special teams players of the week for his performance against Kentucky and one of the Tide staff's offensive players of the week for his output at LSU, against Florida and vs. Washington in the CFP Semifinal. USC: Rushed a team-high 11 times for 36 yards and added the only score by a Tide running back with a rushing touchdown from two yards out ... registered a long run of nine yards against the Trojans. Western Kentucky: Rushed five times for 19 yards and recorded his second score in as many games ... had a long rush of eight yards against WKU ... also added one tackle on special teams against the Hilltoppers. Ole Miss: Rushed seven times for 13 yards and a score ... leapt over the Rebel defensive front for his third score of the season to give Alabama its first lead of the game. Kent State: Rushed three times for 19 yards with a long of 14 ... also added his first reception of the season with the catch totaling six yards ... was limited in his playing time due to a leg injury. Kentucky: Notched five rushes for 21 yards with a long of 14 against the Wildcats ... also caught one pass for a season-long nine yard reception. Arkansas: Toted the ball seven times for 56 yards with a touchdown ... went in for six on his long rush of 21 yards, a play that he busted outside and took up the sideline for six just before halftime. Tennessee: Made his first career start, taking advantage of the opportunity ... rushed for a then-career-high 109 yards on five carries with a long rush of 85 ... the 85-yard score came at the beginning of the fourth quarter and gave the Tide its seventh touchdown of the day.

partnered with Jalen Hurts to become the Tide's second pair of 100-plus yard rushers in the same game in 2016 (also, Hurts and Damien Harris at Ole Miss). Texas A&M: Rushed eight times for 33 yards with a long of 16 ... three of his rushes went for a first down against the Aggies. LSU: Had a huge game for the Crimson Tide, rushing a career-high tying 11 times for 52 yards with a long rush of 11 ... four of his rushes went for a first down, including a key 10-yard run to the outside on 4th-and-1 that led to the Tide's late-game, go-ahead touchdown ... earned offensive player of the week honors from the UA coaching staff for his game-changing performance in Baton Rouge. Auburn: Led the Tide rushing attack with a teamleading 17 rushes for a team-high 90 yards to average 5.3 yards per tote ... registered a long rush of 20 vards and converted four first downs for the Crimson Tide offense. Florida: Rushed a team-leading 11 times for a high of 91 yards ... added a pair of touchdown runs to set a new career-high mark ... six of his 11 rushes went for a first down or a touchdown against the Gators ... earned offensive player of the week recognition from the UA coaching staff. Washington: Earned Offensive MVP honors for his breakout day against the Huskies ... rushed 19 times for 180 yards and two scores - all career-high marks ... had a long rush of 68 yards, which he cashed in for the Tide's final score ... his 180 yards rushing set a new Alabama all-time bowl record, breaking the previous total of 166 yards set by Sherman Williams in the 1995 Citrus Bowl ... his 68-yard rush for six set a new high by a Tide player in a bowl game, surpassing Dixie Howell's 67-yard run against the Stanford in the 1935 Rose Bowl ... his performance also garnered him offensive player of the week recognition from the UA coaching staff. Clemson: Exited the game early with a leg injury after putting together a huge performance ... rushed for 93 yards and a career-high tying two scores on 16 attempts in the first half of the CFP National Championship ... also hauled in two receptions for seven yards ... his scores came on rushes of 25 and 37 yards.

FRESHMAN (2015): One of the top running back recruits, sat out the first four games of the season rehabbing from a knee injury ... saw playing time against Georgia, Arkansas, Mississippi State, Charleston Southern, Florida, Michigan State and Clemson. Charleston Southern: Rushed 10 times for 69 yards and scored his first career touchdown ... had a long rush of 24 yards in his limited action. Michigan State: Rushed three times for 17 yards with a long of nine in a relief role.

HIGH SCHOOL AND PERSONAL DATA: One of the nation's elite running backs and athletes coming out of high school ... a member of the 2014 recruiting class who enrolled at The University of Alabama in January of 2015 ... a 2014 Under Armour All-America Game selection ... a consensus five-star prospect ... transferred to IMG Academy in Bradenton, Fla., for his senior year ... ranked No. 16 in the Rivals100, listed as the No. 2 athlete and No. 1 player in the state of Florida for the 2014 recruiting class ... ESPN ranked him as the No. 12 player across all positions in 2014 and the No. 2 athlete ... ranked as the No. 1 player in Alabama and the No. 4 player in the southeast region ... No. 25 in the Scout300 and the No. 5 player in Florida while ranking as the No. 7 running back ... rated as the No. 16 player nationally in the 247Composite, the No. 2 athlete and No. 2 player in Florida ... 247Sports also ranked him 35th in its Top247 and the No. 3 athlete ... fivestar member of the PrepStar Top 150 Dream Team ... ranked as the No. 36 player in the class of 2014 and the No. 6 running back ... played at Northridge High School (Tuscaloosa, Ala.) as a sophomore and junior ... rushed for 938 yards and 13 touchdowns as a sophomore ... played for former Heisman Trophy winner Chris Weinke at IMG Academy in 2013 where he rushed for 1,468 yards and 20 touchdowns in 10 games ... chose Alabama over Miami (Fla.), Florida State, UCLA, Notre Dame, Ole Miss and Arkansas.

				SCA	RBR	OUG	H'S C	AREE	ER STA	ATIST	ICS
		R	ushin	g			Re	ceivi	ng		
Year	G-S	Att	Yds	Avg	TD	LP	Rec	Yds	Avg	TD	LP
2015	7-0	18	104	5.8	1	24	0	0	0.0	0	
2016	13-2	125	812	6.5	11	85	4	22	5.5	0	9
Total	20-2	143	916	6.4	12	85	4	22	5.5	0	9


	SCABROUGH'S CAREER BESTS
Rushes	
Rushing Yards	180 vs. Washington, 2016
Long Rush	85 at Tennessee, 2016
Touchdowns	2 (three times); last vs. Clemson, 2016
Receptions	2 vs. Clemson, 2016
Receiving Yards	
Long Reception	





OUTLOOK: One of the nation's top punters, has been a model of consistency since stepping foot on campus ... an early candidate for the Ray Guy Award, presented annually to the nation's top punter ... has played a pivotal role in flipping the field for the Crimson Tide across his first three seasons in Alabama.

JUNIOR (2016): A vital part of Alabama's success in 2016 helping the Crimson Tide consistently win the field position battle by flipping the field time after time ... selected as a second team All-American by Walter Camp, the American Football Coaches Association and Sports Illustrated ... earned first team All-SEC honors from the conference coaches and the Associated Press ... averaged 47.2 yards per punt to rank third in the nation and second in the Southeastern Conference ... registered 25 punts of 50-plus yards ... 39.0 percent of his punts went beyond 50 yards while he finished second nationally in 60-yard punts with seven ... chosen as the SEC Special Teams Player of the Week for his games at Arkansas and LSU ... named one of the UA coaching staff's special teams players of the week for his performances against USC, Western Kentucky, Kent State, Arkansas, Tennessee, Texas A&M, LSU, Mississippi State, Chattanooga and Washington. USC: Helped flip the field for the Tide, punting five times for 235 yards for an average of 47.0 yards per punt ... had three punts of 50 yards or more with a long of 54 ... placed three punts inside the Trojans' 20-yard line, including his game-long 54-yard boot that landed out of bounds at the USC two-yard line ... also had a pair of tackles in the game. Western Kentucky: Punted five times for 232 yards for an average of 46.6 yards per punt ... pinned three kicks inside the WKU 20-yard line with two boots inside the 8-yard marker ... had two punts of over 50 yards, including a gamehigh 58 yarder. Ole Miss: Tallied five punts for 194 yards to average 38.8 ypp ... nailed a boot of 63 yards against the Rebels ... had a pair of 50-plus yarders and forced two fair catches ... dropped two of his punts inside the Rebel 20-yard line. Kent State: Punted twice for 98 yards to average 49.0 yards per kick ... had a long of 53 yards and forced one fair catch ... also kicked off twice for 130 yards to average 65.0 yards per kick ... forced one touchback on his kickoffs. Kentucky: Forced to punt just once against the Wildcats, recording a 58-yard boot that went for a touchback. Arkansas: Earned SEC Special Teams Player of the Week honors for his performance in Fayetteville ... punted four times for 206 yards to average 51.5 yards per punt with a season-high tying 63-yard punt ... two of his boots were 50-plus yards (also, 52) ... dropped two kicks inside the 20-yard marker. Tennessee: Punted four times for 200 yards to average 50.0 yards per boot ... sent two of his kicks 50-plus yards with a long of 62. Texas A&M: Averaged 53.5 yards per punt on two punts with a long of 60. LSU: His 51.6 yards per punt in Death Valley was the sixth-best punting performance in school history (minimum five punts) ... four of his five punts were for more than 50 yards with a long of 66 (season long) ... placed two punts inside the 20, including one at the Tigers' 3-yard line ... named SEC Special Teams Player of the Week and was picked as the Alabama coaching staff's special teams player of the week for the seventh time in nine games. Mississippi State: Was one of the special teams players of the week by the Alabama coaches after punting two times and averaging 51.3 yards per attempt ... pinned one kick inside the 20-yard line ... booted his sixth 60-yard punt of the season with a 62 yarder in the first half. Chattanooga: Pinned four of his six punts inside the Mocs' 20-yard line ... half of his six punts went more than 50 yards, including a long of 56 ... averaged 48.8 yards on six punts ... also kicked off four times, averaging 59.5 with one touchback. Auburn: Punted twice for an average of 39.5 yards ... also made one tackle. Florida: Averaged 40.5 yards on two punts with a long of 41 yards. Washington: Earned special teams player of the week honors from the UA coaching staff for his standout effort against the Huskies ... helped keep UW out of good field position, punting a season-high eight times for 367 yards to average 45.9 yards per boot ... had a long kick of 55 yards while forcing two fair catches and dropping three of his kicks inside the 20-yard line. Clemson: Set career-high marks with 10 punts for 458 total yards against the Tigers ... matched his career high with five punts of 50-plus yards ... five of his 10 boots landed inside the 20-yard line while another five went 50-plus yards with a long of 57.



SOPHOMORE (2015): Continued his consistent ways as the Tide punter ... averaged 44.2 yards per punt, a total he improved upon each week of the season in 2015, with a long of 59 yards ... forced 18 fair catches and pinned 25 of his punts inside the 20-yard line ... named one of the UA coaching staff's special teams players of the week for his efforts against Arkansas and Tennessee. Wisconsin: Booted four punts for 147 total yards for a 36.8 ypk average ... hit a long of 46 yards. Middle Tennessee: Accumulated 201 yards on five punts for a 40.2 yards per kick average ... placed one punt inside the 20. Ole Miss: Called on for just two punts totaling 84 yards, including a long of 49 ... placed one of his punts inside the 20 to place the Rebels deep in their own territory. **ULM:** Put together 227 total vards on a season-high six punts with four of the boots landing inside the 20-yard line ... added a 52 yarder. Georgia: Kicked a seasonhigh seven punts for 287 yards, an average of 41.0 yards per punt ... placed one punt inside the 20 ... added a 54-yard punt, his longest of the season to date. Arkansas: Booted four punts for 200 yards, including a then-season-long 58-yard kick ... two of his four strikes were for 50-plus yards while two pinned the Razorbacks inside their own 20. Texas A&M: Punted a season-high eight times for a 386 yards, also a high in 2015 ... four of his boots were 50-plus yards, a seasonhigh mark ... surrendered the first blocked punt of his career. Tennessee: Only punted four times, collecting 199 yards on the kicks ... forced two fair catches and boomed two of the punts 50-plus yards with a game-high of 56 ... landed two of his kicks inside the 20. LSU: Forced to punt only three times, collecting 135 yards on the boots for an average of 45.0 yards per kick ... had a long kick of 50 yards and pinned the Tigers inside the 20 on one occasion. Mississippi State: Punted five times for 200 total yards with a long of 47 ... had two fair catches and one punt that fell inside the 20-yard line. Charleston Southern: Was not forced to punt against the Buccaneers ... attempted and made one extra point while missing on his 33-yard field goal attempt ... also notched one kickoff, going for 57 yards before traveling out of bounds. Auburn: Punted three times for 145 yards for an average of 48.3 yards per punt ... had a long of 50 yards and had two touchbacks. Florida: Put together his best game of the season, punting six times for 307 yards to average 51.2 yards per punt, a season-high mark ... added his longest boot of the season, a 59-yard punt ... four of his punts went 50-plus yards. Michigan State: Punted six times for 279 yards to average 46.5 ypk with a long of 56 ... three of his boots were 50-plus yards while four landed inside the Spartan 20. Clemson: Entered for seven punts that totaled 297 yards for a 42.4 ypk average ... landed three punts inside the $20\,$ while forcing five fair catches by the Tigers.

FRESHMAN (2014): A true freshman who easily won the starting duties at punter and proved to be one of the nation's best punters ... first team All-American by Sporting News, ESPN and USA Today ... also a Freshman All-American by Sporting News and the Football Writers Association of America ... dropped 31-of-55 (56.4 percent) punts inside the opponent's 20-yard line, which was the best in the nation ... led the nation in punting with a 48.0 yards per punt average ... first team All-SEC (Associated Press and league coaches) ... finalist for the Ray

Guy Award, which is given to the nation's best punter ... named the Ray Guy Award National Punter of the Week and SEC Special Teams Player of the Week following the Arkansas game and was again the SEC Special Teams Player of the Week against No. 1 Mississippi State ... started 12 games on the season (Alabama did not punt against FAU or Western Carolina) ... boomed his first collegiate kick 62 yards, sending the West Virginia returner racing toward his end zone to field the punt and lose one yard on the return ... punted 55 times for 2.640 vards, which also led the SEC ... averaged 44.67 net yards per punt to also lead the nation ... his yards per punt (48.0), net yards per punt (44.67) and percentage of punts downed inside the 20-yard line (56.4) were better than any punter in the NFL in 2014 ... allowed just 12 punt returns all season for 83 yards (6.9 yards per return) ... had 23 punts of more than 50 yards, seven of which were over 60 yards with a long of 73 ... forced 19 fair catches with five touchbacks ... kicked off 24 times for a 62.5-yard average with eight touchbacks ... named one of the Alabama special teams players of the week against West Virginia, Ole Miss, Arkansas, Tennessee, LSU, Mississippi State, Western Carolina and Auburn. West Virginia: Averaged 50.5 yards on two punts with a 62-yarder on his first career punt ... left the 62-yard punt on the Mountaineers' seven-yard line ... forced a fair catch on his second punt of the game. FAU: Penciled in as the starter but did not need to punt against FAU. Southern Miss: Landed his only punt of the game on the Golden Eagles' nine-yard line, forcing a fair catch ... punt was 34 yards ... kicked off two times for a 65.0-yard average with one touchback. Florida: Punted two times for an average of 43.5 yards ... had a long of 57 yards. Ole Miss: Turned in the best game to date of his young career with a 51.8-yard average, three kicks inside the 20-yard line and three over 50 yards, including a career-long of 64 yards ... had two touchbacks. Arkansas: Named the Ray Guy Award Player of the Week and SEC Special Teams Player of the Week for his performance against the Razorbacks ... punted a career-high eight times, with seven pinned inside the opponent's 20-yard line ... had three punts over 50 yards ... averaged 44.2 yards per kick while also netting 44.2 yards per punt. Texas A&M: Averaged 50.0 yards on four punts with a long of 56 yards ... placed one punt inside the Aggies' 20-yard line ... two punts were over 50 yards. Tennessee: Earned special teams player of the week honors from the coaching staff for the fourth time this season for his performance in Knoxville ... averaged 42.8 yards on four punts with three landing inside the Vols' 20-yard line ... booted his third 60-plus yard punt while forcing three fair catches ... the only punt returned lost four yards. LSU: Once again proved to be one of the keys to an Alabama victory, punting nine times at No. 14 LSU ... averaged 48.6 yards per punt ... left two punts inside the Tigers' 20-yard line and boomed a 66-yard punt that was downed at the LSU eight-yard line ... had three punts over 50 yards. Mississippi **State:** Turned in another performance that was a key to victory for the Crimson Tide, this time against top-ranked Mississippi State, consistently flipping the field in Alabama's 25-20 win ... punted seven times for an average of 45.6 yards with five inside the 20-yard line and three inside the 10 ... booted two beyond 50 yards with a

long of 56 and forced three fair catches ... his first five punts against the Bulldogs were downed inside the 20-yard line. Western Carolina: Did not punt (Alabama's was not forced to punt for the second time in 2014) but kicked off for the Tide nine times, averaging 63.6 yards per kick with four touchbacks ... garnered special teams player of the week honors from the Tide coaches. Auburn: Boomed his first kick against the Tigers a then-career-long 70 yards ... dropped his second punt down at the 10-yard line for a 41-yard punt ... averaged 55.5 yards per punt ... also kicked off eight times for an average of 61.9 yards with three touchbacks. Missouri: Punted three times for an average of 43.3 yards ... hit his first punt 52 yards, forcing a fair catch at the Tigers' 11-yard line ... second punt was 47 yards and fair caught at the MU 13-vard line ... scrambled to get off a low punt on his final kick that lowered his average ... did not have a punt returned and netted 43.3 yards per punt. Ohio State: Turned in one of the best games for a punter in Alabama history ... averaged a single-game school record 55.0 yards per punt with a net of 53.6 ypp ... dropped five of his seven punts inside the opponents 20-yard line ... boomed five punts over 50 yards, including a career-long 73 and a 65-yarder.

HIGH SCHOOL AND PERSONAL DATA: One of the nation's top-rated punting prospects who also was an excellent placekicker ... rated as the No. 1 punter in the nation by Chris Sailer, who is regarded as one of the top private kicking coaches in the nation, and a top-10 placekicker ... named to Sailer's Top 12 ... ranked as the No. 3 punter nationally and No. 8 placekicker by KohlsKicking.com ... participated in the Semper Fidelis All-American Bowl ... ranked fourth nationally among all punters and placekickers by Rivals.com and the No. 9 prospect in the state of Colorado per Rivals ... was rated No. 5 nationally among kickers by ESPN and No. 8 in Colorado ... the No. 6 kicker by 247Sports while ranking as the No. 3 kicker in the 247Composite and the No. 7 prospect in Colorado ... earned All-Colorado honors form the Denver Post ... a 2014 PrepStar All-Midlands Region selection ... named to the 2013 Colorado High School Coaches Association Elite Team, at kicker ... averaged 43.8 yards per punt as a senior at Mullen High School in 2013 ... kicked off 44 times as a senior, with 43 resulting in touchbacks ... connected on 8-of-15 field goals and 23-of-24 extra points in 2013 ... as a junior in 2012, averaged 37.7 yards per punt with 23 touchbacks on 34 kickoffs while connecting on 6-of-10 field goals ... coached by Tom Thenell at Mullen ... chose Alabama over Notre Dame, Colorado and Arizona.

					SC	тс	r's c	AR	EER S	STATIS	TICS	
PUNT	ING					In			Ret.	Net	Net	
Year	G-S	No.	Yds	Avg.	Lng	20	50+	Blk	Yds	Yds	Avg.	
2014	14-14	55	2,640	48.0	73	31	23	0	83	2,557	46.4	
2015	15-15	70	3,094	44.2	59	25	21	1	279	2,815	40.2	
2016	15-15	64	3,020	47.2	66	25	29	1	213	2,807	43.9	
Total	44-44	189	8,754	46.3	73	81	73	2	575	8,179	43.3	

	SCOTT'S CAREER BESTS
onts	10 vs. Clemson, 2016
′ards	458 vs. Clemson, 2016
.ong	73 vs. Ohio State, 2014
Average	55.5 (two punts) vs. Auburn, 2014
nside 20	7 at Arkansas, 2014
O+ Varde	5 (twice): last vs. Clamson, 2016



OUTLOOK: Was not 100 percent as a freshman but still managed to play in 13 contests ... saw time in 14 games as a junior, starting two of those contests ... adds size and speed to a deep depth chart for the Tide at wideout ... should factor in at wide receiver for the Crimson Tide in 2017 with 39 games of experience under his belt.

JUNIOR (2016): Developed a role in the UA rotation at wide receiver ... totaled 14 receptions for 152 yards with a long play of 31 yards ... named one of the offensive players of the week by the UA coaching staff for his performance against Chattanooga. **USC:** Hauled in one pass for 12 yards ... exited the game in the second half after suffering a shoulder injury. Ole Miss: Returned for his first game since suffering an injury against USC ... saw time in the deep Tide receiving corps but did not record any catches. Kent State: Hauled in a career-high four catches for 54 yards, also a career mark ... had a long reception of 31 yards ... narrowly missed his first career touchdown reception on at least two occasions. Kentucky: Made his second consecutive start for the Tide and hauled in one pass for a loss of a yard. Arkansas: Saw time against the Razorbacks but did not haul in any catches. Tennessee: Entered in a reserve role against the Volunteers but did not record any stats. Texas A&M: Played against the Aggies but did not register any stats. LSU: Played in the receiving corps against the Tigers but was not targeted. Mississippi State: Caught three passes for 45 yards against the Bulldogs ... tied his career-long reception with a 31-yard catch and run on a slant from Cooper Bateman. Chattanooga: Made his second career start and earned himself offensive player of the week honors from the UA coaching staff for his efforts against the Mocs ... hauled in a career-high tying four passes for 34 yards ... had a long reception of 13 yards on the day. Auburn: Hauled in one pass for eight yards against the Tigers ... his lone catch helped extend the Tide's offensive drive that led to a game-tying field goal early in the first quarter. Florida: Saw time against the Gators but did not record any stats. Washington: Played in a rotational role at wideout but did not catch any passes. Clemson: Played at wideout and on special teams but did not record any stats.

SOPHOMORE (2015): Earned playing time in 13 contests, collecting six catches for 46 yards with a long of 16.

FRESHMAN (2014): Saw action in his first collegiate game as a true freshman while playing in 12 games ... finished with seven catches for 62 yards and three first downs ... came off the bench in the second quarter against West Virginia in the

Chick-fil-A Kickoff Game for his first collegiate action. **Southern Miss:** Recorded his first career tackle (solo). **Arkansas:** Hauled in one reception for 15 yards and a first down. **Texas A&M:** Made three catches for 14 yards and a first down in extended action in the Tide's 59-0 win over the Aggies. **Western Carolina:** Caught three passes for a season-best 33 yards and one first down ... pulled in the longest reception of his career with a 22-yard gain ... also caught his first touchdown, on a four-yard pass from Blake Sims in the first quarter.

HIGH SCHOOL AND PERSONAL DATA: One of three Monroe, La., prospects that arrived at the Capstone in January of 2014 and participated in spring practice ... a consensus four-star prospect who added size and speed to the Alabama receiving corps ... selected to participate in the Under Armour All-America Game ... ranked as the No. 8 wide receiver by ESPN and rated 49th nationally in the ESPN300 ... also listed as the No. 9 player in Louisiana by ESPN and the No. 29 player in the Southeast region ... the No. 10 receiver by 247Sports, No. 7 in the state of Louisiana and ranked 82nd in the Top247 ... the 247Composite rated him as the No. 12 receiver, No. 84 nationally and No. 9 in the state ... 87th in the Scout300 and the outlet's No. 17 wide receiver ... No. 174 in the Rivals250 and the No. 24 wide receiver ... fourstar member of the PrepStar Top 150 Dream Team ... ranked as the No. 75 player in the class of 2014 and the No. 12 wide receiver ... 2012 and 2013 Louisiana Sports Writers Association 5A All-State honorable mention ... caught 39 passes for 948 yards and eight touchdowns as a junior in 2012, averaging 24.3 yards per catch . played for Jeff Fitzgerald at Ouachita Parish High School ... chose Alabama over Oklahoma State, Auburn, Georgia, Notre Dame, Southern California, Washington and Tennessee.

						SII	MS' C	AREI	ER STA	ATIST	ICS
		R	ushir	ng			Re	ceivi	ng		
Year	G-S	Att	Yds	Avg.	TD	LP	Rec	Yds	Avg.	TD	LP
2014	12-0	0	0	0.0	0		7	62	8.9	1	22
2015	13-0	0	0	0.0	0		6	46	7.7	0	16
2016	14-2	0	0	0.0	0		14	152	10.9	0	31
Total	20.2	0	0	0.0	0	0	27	260	0.6	1	21

	SIMS' CAREER BESTS
Receptions	4 (twice); last vs. Chattanooga, 2016
Yards	54 vs. Kent State, 2016
Long Play	31 (twice); last vs. Mississippi State, 2016
Tarrahalaruma	1 vs Wastern Carolina 2014



OUTLOOK: Earned playing time on special teams in his first season on campus ... provides size and speed at the tight end position ... working to fill the void left by the departure of four-year starter O.J. Howard.

FRESHMAN (2016): Made his first career appearance against Kentucky and has also played at Arkansas, Tennessee and LSU, and against Texas A&M, Mississippi State, Chattanooga, Auburn and Florida but did not record any stats.

HIGH SCHOOL AND PERSONAL DATA: Brings an NFL pedigree to the Capstone as the son of former New Orleans Saints first-round pick of the same name ... a highly regarded tight end prospect ... physical at the point of attack with excellent pass-catching abilities .. Prepstar All-Southeast region ... 2015 ALL-USA Louisiana selection ... 2015 5A All-State Honorable Mention selection by the Louisiana Sports Writers Association ... rated as a fourstar recruit by ESPN.com, the No. 6 tight end/ H-back prospect nationally and No. 27 player in the state of Louisiana ... ranked as the No. 15 tight end by Rivals.com and the No. 25 player in Louisiana ... the No. 31 tight end by 247Sports and the No. 35 player in the state ... rated the No. 13 tight end in the South by Scout.com ... caught 31 passes as a senior for 558 yards and four touchdowns ... participated in the LHSCA/ LFCA East vs. West All-Star Game ... played for head coach Mark Bonis at Brother Martin High School ... chose Alabama over Texas and Texas A&M.

			31411111111	. 3 CARL	LI STATI	31103
<u>Year</u> 2016	G-S 9-0	Rec.	Yards 0	Avg.	TD 0	LP
8	(%	~	DEION Thom			
- 4	345	y	DB			
			R-So. • d	6-2 • 19	94 • 1L	
14			Orange, West Or			

CMITH ID 'C CADEED STATISTICS

OUTLOOK: A talented defensive back who has worked his way into playing time on both special teams and in the defensive secondary ... redshirted his first season in Tuscaloosa but gained valuable experience a season ago ... should factor into the Tide's veteran defensive secondary in 2017.

REDSHIRT FRESHMAN (2016): Earned regular time on special teams while rotating in for the Tide in the secondary ... played in 14 games in his first full season ... tied for the team lead with eight tackles on kickoff coverage as part of his nine total stops on the season. USC: Registered his first career tackle, taking down the Trojan return man on kickoff coverage. Western Kentucky: Saw time on special teams but did not record any stats. Ole Miss: Finished with a career-high two tackles against the Rebels ... continued his time on special teams but also saw action in the Tide secondary. Kent State: Resumed his role on special teams while also seeing time in the defensive secondary ... did not record any stats on the day. Kentucky: Saw action on special teams but did not record any stats. Arkansas: Registered one tackle on the night in Fayetteville. Tennessee: Totaled one tackle from his defensive secondary spot late in the game ... also saw time on special teams. Texas A&M: Did not record any stats during his time on the field against the Aggies. LSU: Saw time on special teams but did not record any stats. Mississippi State: Entered in a reserve role in the secondary while resuming his role on special teams but did not record any stats. Auburn: Saw playing time in the defensive secondary following the departure of Tony Brown while also resuming his role on special teams ... did not record any stats against the Tigers ... helped limit the AU passing attack to only 116 yards through the air. Florida: Totaled a career-high tying two tackles against the Gators ... made one stop on kickoff coverage and added another from the secondary. Washington: Saw time against the Huskies but did not record any stats. Clemson: Was active on special teams. making a pair of tackles on kickoff coverage against the Tigers.

FRESHMAN (2015): Redshirted during his first season at The University of Alabama.

HIGH SCHOOL AND PERSONAL DATA: Arrived at Alabama in January of 2015 as one of the top safety prospects in the nation ... participated in the Under Armour All-America Game and Nike's "The Opening" ... a consensus four-star prospect ... ranked as the No. 3 safety nationally by ESPN and rated 65th in the final ESPN300 ... listed as the No. 9 player in the Midlands region and the No. 9 player in Texas ... the No. 2 safety according to 247Sports, No. 5 player in the state of Texas and the No. 44 player in the Top247 ... ranked 170th in the 247Composite overall and the No. 2 safety ... Rivals.com ranked him as the No. 3 safety, No. 4 player in Texas and No. 44 player nationally ... listed as the No. 59 player in the Scout.com 300 and the No. 4 safety ... the No. 1 safety in the Midlands region and the No. 1 safety in Texas ... member of the Prepstar Dream Team as the No. 51 player nationally ... two-way impact player at West Orange-Stark High School for head coach Cornel Thompson ... recorded five interceptions with 120 return yards and two touchdowns ... at receiver, caught 37 passes for 692 yards and four more scores ... honorable mention All-State as a junior ... finished with 15 career interceptions ... chose Alabama over Florida State, LSU, Stanford, Texas, Texas A&M and USC.

					THO	MPSC	ON'S CA	ARE	ER S	TATIS	TICS
		Ta	ackle	es				Fur	bles	;	
Year	G-S	TT	UT	ΑT	TFL	QBH	Sacks	FF	FR	PBU	INT
2016	14-0	9	4	5	0-0	0	0-0	0	0	0	0
						THOM	MPSON	'S C	ARE	ER BE	STS
Tackle	es			. 2	(three	times	;); last v	/s. C	lem	son, 2	2016



OUTLOOK: Began his career as a walk-on before earning a scholarship in the fall of 2016 ... played in 11 games as a junior, helping on both special teams and in the secondary ... will compete to fill the open spots in a veteran defensive backfield.

JUNIOR (2016): A former walk-on who was awarded a scholarship during fall camp in 2016 ... provided depth at corner and on special teams for the Tide, playing in 11 contests ... earned special teams player of the week honors from the UA coaching staff for his play against Mississippi State. USC: Played in his first collegiate game, making one tackle and breaking up a pass. Western Kentucky: Recorded one tackle and a pass breakup, entering in a reserve role in the Tide secondary. Ole Miss: Entered in a reserve role in the Tide secondary but did not record any stats. Kent State: Played in a relief role and recorded a career-high three tackles against the Golden Flashes. **Tennessee:** Came in late in the game in the defensive secondary but did not record any stats. Mississippi State: Matched his careerhigh total for tackles with three against the Bulldogs ... made one stop on punt coverage, downing the MSU returner immediately on his way to earn special teams player of the week honors from the Alabama coaches ... added a pair of tackles in the Tide secondary. Chattanooga: Saw time on special teams and in the defensive secondary but did not record any stats against the Mocs. Auburn: Played significant minutes in the defensive secondary following the departure of Marlon Humphrey ... totaled two tackles on the afternoon ... helped limit the Tiger passers to only 116 yards through the air. Florida: Entered off the bench in the Tide's secondary ... recorded one tackle and his first career quarterback hurry against the Gators. Washington: Saw time on special teams and in the defensive secondary against the Huskies but did not record any stats. Clemson: Added depth in the Tide secondary and on special teams but did not register any tackles against the Tigers.

SOPHOMORE (2015): Did not see action during his sophomore season.

FRESHMAN (2014): Did not see action during his freshman season.

HIGH SCHOOL AND PERSONAL DATA: Played defensive back and wide receiver for Tucson High School ... also competed in track and field in high school ... coached by Justin Argraves at THS.

					W	ALLA	CE'S CA	ARE	ER S⊺	IATIS	TICS
Tackles								Fun	nbles		
Year	G-S	TT	UT	ΑT	TFL	QBH	Sacks	FF	FR	PBU	INT
2016	11-0	11	7	4	0-0	1	0-0	0	0	2	0-0

WALLACE'S CAREER BESTS

Tackles 3 (twice); last vs. Mississippi State, 2016 Pass Breakups . . 1 (twice); last vs. Western Kentucky, 2016 Quarterback Hurries 1 vs. Florida. 2016



OUTLOOK: Rated as one of the top offensive line prospects coming out of high school ... earned valuable time along the offensive line as a true freshman in 2015 and has played in 16 career games for the Crimson Tide ... should factor into a deep offensive line unit in 2017.

SOPHOMORE (2016): Played in nine games during his sophomore season (USC, Western Kentucky, Kent State, Kentucky, Arkansas, Tennessee, Mississippi State, Chattanooga and

FRESHMAN (2015): A reserve offensive lineman who saw action in seven games as a true freshman.

HIGH SCHOOL AND PERSONAL DATA: Follows in the footsteps of his brother, first team All-American and first-round draft pick Chance, at the Capstone ... an early enrollee in January of 2015 who had the opportunity to participate in spring practice with the Crimson Tide ... consensus four-star prospect ... played in the U.S. Army All-American Game and participated in Nike's "The Opening" ... the No. 12 offensive guard nationally and listed at No. 196 in the Top247 ... No. 96 nationally in the 247Composite and the No. 16 guard ... ranked 197th in the Rivals250 while being rated as the No. 13 guard and No. 17 player in the state of Georgia ... No. 249 in the ESPN300 and the No. 19 offensive quard ... Scout.com ranked him as the No. 19 guard nationally and the second-best player at his position in Georgia a Prepstar Top 300 All-American at No. 253 ... played for head coach Corey Jarvis at Mays High School where he was a 2013 and 2014 first team Georgia Sports Writers Association and Atlanta Journal-Constitution All-State selection ... chose Alabama over Auburn, Arkansas, Florida State, South Carolina, Tennessee and



OUTLOOK: One of the top overall players in the nation out of California who arrived at the Capstone as an early enrollee in the spring of 2016 ... secured the starting role at right tackle in his first season with the Tide, grading out consistently as one of the top linemen ... can play all spots along the offensive line and should help out where needed as a sophomore in 2017.

FRESHMAN (2016): Secured a starting job at right tackle for the Crimson Tide in 2016 ... earned a reputation as one of the top true freshmen in the nation, not only on the offensive line but across all positions ... selected as a Freshman All-American by USA Today and ESPN ... named to the SEC All-Freshman Team by the conference coaches while earning second team All-SEC honors from the Associated Press ... helped the Tide rank 16th nationally and first in the SEC in scoring offense (38.8 ppg), 12th nationally and second in the league in rushing offense (245.0 ypg) and 34th in the nation in total offense (455.3 ypg) ... blocked for 11 100-yard rushing games — four from Damien Harris and Jalen Hurts along with two from Bo Scarbrough and one by Josh Jacobs ... finished with 29 knockdown blocks on the year ... chosen as the SEC Freshman of the Week for his performance against USC and SEC Lineman of the Week for his game at Tennessee ... selected as one of the UA coaching staff's offensive players of the week for his games against USC, Western Kentucky, Kent State, at Arkansas and Tennessee, Mississippi State, Auburn, Florida and Washington. USC: Named SEC Freshman of the Week for his performance against the USC Trojans when he graded out at 83 percent with two knockdown blocks ... opened holes for 242 rushing yards, including 138 yards from Harris. Western Kentucky: Started and provided time for Hurts and Blake Barnett to throw for 351 yards and two touchdowns ... did not allow a sack or a hurry and graded out at a team-high 80 percent with two knockdown blocks. Ole Miss: Graded out at 87 percent ... allowed the first sack of his career ... opened holes for 334 yards rushing with 146 from Hurts and 144 from Harris. Kent State: Earned offensive player of the week accolades from the Alabama coaching staff ... opened holes for 285 yards and three touchdowns ... blocked for 502 yards of total offense and 48 points ... graded out at 85 percent. Kentucky: Had one knockdown block ... helped clear a path for 100 rushing yards for Jacobs and 173 for the team ... provided time for 315 passing yards on 65.8 percent passing by the UA quarterbacks ... did not allow a sack or a hurry. Arkansas: Helped the Crimson Tide rush for 264 yards on 34 carries and provided time 517 total yards ... earned offensive player of the week honors from the Alabama coaches after grading out at 86 percent with a knockdown block ... opened holes for 122 yards

for Damien Harris. Tennessee: Cleared a path for 409 yards rushing and 594 yards of total offense ... the 409 yards rushing was the most for an Alabama team since 1992 and the most against Tennessee since 1986 ... helped the Tide average 8.5 yards per attempt ... earned SEC Offensive Lineman of the Week and Alabama offensive player of the week honors ... opened holes for two 100-yard rushers (Hurts 132, Scarbrough 109) ... had four knockdown blocks and graded out at 90 percent. Texas A&M: Recorded seven knockdown blocks ... graded out at 86 percent ... opened holes for 287 yards on the ground and 451 yards of total offense ... helped Harris notch his fourth 100-yard game of the season as Alabama averaged 5.0 yards per carry ... did not allow a sack or a hurry and did not commit a penalty. LSU: Did not allow a sack or a hurry while opening up holes for 216 rushing yards and 323 total yards ... helped Hurts rush for 114 yards and a touchdown. Mississippi State: Earned offensive player of the week honors from the Alabama coaching staff ... graded out at 87 percent with a knockdown block ... helped the Tide rush for 218 yards while providing time for 615 yards of total offense ... did not allow a sack or a hurry. Chattanooga: Helped the Crimson Tide rush for 196 yards on 37 carries, including a game-high 91 yards by Harris. Auburn: Earned offensive player of the week honors after helping provide time for 501 yards of total offense, including 203 yards on the ground ... graded out at 89 percent with four knockdown blocks ... did not allow a sack or commit a penalty. Florida: One of the offensive players of the week by the Alabama coaching staff for the eighth time in 2016 ... graded out at a team-high 89 percent with two knockdown blocks ... opened holes for 234 yards on the ground and four rushing touchdowns while averaging 6.2 yards per carry ... did not allow a sack. Washington: Once again earned offensive player of the week honors from the UA coaching staff ... graded out at a team-high 88 percent ... helped open holes for 269 yards rushing, including a career-high 180 and two scores for Scarbrough ... Tide averaged 5.4 yards per rush ... had two knockdown blocks and did not allow

a sack, a hurry or commit a penalty. **Clemson:** Opened holes for 221 rushing yards and three scores on the ground ... helped Scarbrough gain 93 yards on 16 carries with two touchdowns.

HIGH SCHOOL AND PERSONAL DATA: A top offensive line prospect nationally and one of the top overall players coming out of California ... arrived in January as an early enrollee and participated in spring drills ... a second team USA Today All-USA All-America selection ... a five-star player who was considered a top-three offensive tackle prospect ... ranked No. 17 in the 247Composite and No. 24 in the Top247 ... ranked as the outlet's No. 2 offensive tackle in the composite while ranking as the No. 3 overall player in the state of California ... Rivals.com listed him as the No. 24 player in the Rivals100, the No. 2 offensive tackle and the No. 3 player in the state ... a four-star prospect by ESPN and the No. 25 player in the ESPN300 ... ESPN ranked him as the No. 3 offensive tackle ... Scout.com seeded him as the No. 58 player nationally and the No. 4 overall tackle ... a member of the PrepStar Top150 Dream Team at No. 18 nationally and the No. 2 offensive tackle .. member of the MaxPreps 2015 All-Northern California High School Football Team ... played for head coach Kris Richardson and Troy Taylor at Folsom High School ... chose Alabama over Southern California, Auburn, Florida and Georgia.

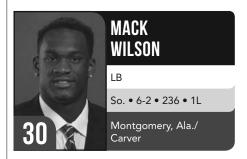


OUTLOOK: A talented defensive line prospect coming out of Alabama ... redshirted in his first

season on campus ... gained valuable experience in his first year and should capitalize on that in 2017 ... looks to fill one of the openings along the Tide's defensive line.

FRESHMAN (2016): Redshirted during his first season at The University of Alabama.

HIGH SCHOOL AND PERSONAL DATA: One of the top players in the state of Alabama and top defensive linemen in the nation ... unanimous four-star recruit by all major recruiting sites ... rated as high as the No. 4 player in the state of Alabama by 247Sports and the 247Composite ratings, where he was 159th overall and the No. 16 defensive tackle ... rated 106th in the Rivals250 and the No. 11 defensive tackle ... member of the ESPN300 team at No. 236, the No. 31 defensive tackle and the No. 7 player in Alabama ... No. 199 in the Scout300 and the No. 23 defensive tackle ... PrepStar Top300 All-American as the No. 35 defensive end member of the Alabama Sports Writers Association's Super 12 ... named to the AL.com Super All-State team ... played for head coach Ronald Cheatham at Wenonah High School ... chose Alabama over Auburn and Ole Miss.



OUTLOOK: A five-star, in-state product at linebacker for the Crimson Tide who saw time in every game during his first season ... worked at linebacker, H-back and on special teams ... brings a wealth of talent to the linebacking corps in 2017 that will look to replace unanimous All-American Reuben Foster.

FRESHMAN (2016): Played in all 15 games as a freshman ... made an impact on special teams totaling six stops on kickoff coverage while serving in a reserve role at linebacker ... also saw time on offense as a blocker and receiver out of the H-back spot ... named one of the UA coaching staff's special teams players of the week for his performance against Texas A&M. USC: Made his first collegiate appearance but did not record any stats against the Trojans. Western Kentucky: Entered the game as a fullback, blocking for Bo Scarbrough's 2-yard score at the beginning of the fourth quarter. Ole Miss: Played against the Rebels but did not record any stats. Kent State: Saw time on both sides of the ball, finishing with one tackle on defense ... also added his first career reception with a diving catch in the middle of the end zone for a score. Kentucky: Made one tackle on kickoff coverage against the Wildcats, his first special teams tackle of the season. Arkansas: Scooped up a Razorback fumble on the Tide's first kickoff ... fell on the ball after Hootie Jones made the strip of the Arkansas returner ... the turnover led to the Tide's second touchdown of the evening to build a 14-0 lead just over halfway through the first quarter. Tennessee: Played against the



Volunteers but did not record any stats. Texas **A&M:** Registered a career-high two tackles, both on special teams ... delivered a pair of huge hits on kickoff coverage to end any chance of big gains by the Aggie return man ... earned himself special teams player of the week honors from the UA coaching staff for his performance against A&M. LSU: Saw time in Baton Rouge but did not record any stats. Mississippi State: Recorded one tackle against the Bulldogs from his middle linebacker spot. Chattanooga: Entered as an H-back in the red zone for the Tide but did not record any stats. Auburn: Saw time in the jumbo package on offense as a blocker but did not record any stats. Florida: Notched a career-high tying two tackles against the Gators ... filled in at middle linebacker to help replace the injured Shaun Dion Hamilton. Washington: Saw time against the Huskies but did not record any stats. Clemson: Made one tackle on special teams against the Tigers.

HIGH SCHOOL AND PERSONAL DATA: One of the top players in the state of Alabama and an elite linebacker prospect nationally coming out of high school ... selected to participate in the 2016 Under Armour All-America Game and Nike's 2015 "The Opening" ... a five-star prospect by 247Sports and Rivals.com ... 2015 All-USA selection by USA Today ... 2015 Scout. com All-American ... first team MaxPreps.com All-American in 2015 ... 2014 first team Junior All-American by MaxPreps.com ... No. 10 on the Prepstar Top 150 Dream Team ... the nation's second-best outside linebacker by 247Sports and No. 19 in the Top247 ... No. 26 in the Rivals100 and the No. 4 outside linebacker ... No. 34 in the ESPN300, the No. 5 outside linebacker, No. 3 player in Alabama and No. 21 in the Southeast region ... ranked as the No. 2 outside linebacker and No. 15 overall in the 247Composite ... had 115 tackles as a senior in 2015 with five sacks, four forced fumbles and an interception ... recorded 86 tackles, nine sacks, five forced fumbles and two interceptions as a junior in 2014 ... 2015 AL.com Super All-State ... first team 6A All-State by the Alabama Sports Writers Association in 2014 and 2015 2015 ASWA Super 12 selection ... played for head coach Billy Gresham at Carver High School ... chose Alabama over Georgia, Florida, Auburn and Ole Miss.

					١	N'S CA	ARE	ER ST	TATIS"	TICS		
		Т	ackle	es				Fun	bles			
Year	G-S	TT	UT	AT	TFL	QBH	Sacks	FF	FR	PBU	Int	
2016	15-0	8	5	3	0-0	1	0-0	0	1-0	0	0-0	

Rushing Receiving Year G-S Att Yds Avg. TD LP Rec Yds Avg. TD LP 2016 8-0 0 0 0.0 0 1.0 1 1

2016 15-0 8

	WILSON'S CAREER BESTS
Tackles	(twice); last vs. Florida, 2016
Quarterback Hurries	1 vs. Chattanooga, 2016
Fumble Recovery	1 at Arkansas, 2016
Receptions	1 vs. Kent State, 2016
Receiving Yards	1 vs. Kent State, 2016
Long Reception	1 vs. Kent State, 2016
Touchdowns	1 vs. Kent State, 2016



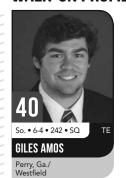
OUTLOOK: Brings size to the Alabama offensive line unit ... worked in nine games during his redshirt freshman season ... should compete to earn a spot along the deep offensive front in 2017.

REDSHIRT FRESHMAN (2016): After a redshirt season, developed a role along the offensive line, providing depth to the Crimson Tide's offensive front ... played in nine games at tackle (USC, Western Kentucky, Kent State, Kentucky, Arkansas, Tennessee, Mississippi State, Chattanooga and Florida) as a redshirt freshman.

FRESHMAN (2015): Redshirted during his first season at The University of Alabama.

HIGH SCHOOL AND PERSONAL DATA: A highly regarded offensive tackle prospect in the 2014 recruiting class ... possesses size and frame for the position ... second team small school All-American by MaxPreps.com ... a three-star prospect ... Scout.com rated him as the No. 37 offensive tackle and the second-best tackle in the state of Mississippi ... ranked as the No. 59 offensive tackle nationally by ESPN and the No. 13 player in the state of Mississippi ... 247Sports listed him as the No. 45 offensive tackle prospect and No. 15 in Mississippi ... No. 67 among tackles by Rivals.com ... a Prepstar All-Southeast Region selection ... No. 5 in The Clarion-Ledger Targeted 22 and a member of the newspaper's Dandy Dozen ... selected as a 2013 and 2014 All-State by the Mississippi Association of Independent Schools and the American Family Insurance All-State team ... played for head coach Jim Patterson at Magnolia Heights ... chose Alabama over LSU, Florida, Ohio State, South Carolina, Mississippi State and Ole Miss

WALK-ON PROFILES



So • 6-1 • 218 • SO DB PARKER BEARDEN Bessemer, Ala./ Bessemer Academ








































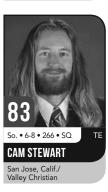














2017 ALABAMA NEWCOMERS Ht. Wt. Class Hometown/School Baton Rouge, La./Southern Lab School Christopher Allen 239 6-4 San Francisco, Calif./Archbishop Riordan/ City Coll. of San Francisco Elliot Baker Ω I 302 6-7 Ir Markail Benton LB 6-2 237 Phenix City, Ala./Central Hunter Brannon OΙ 6-4 290 Fr. Cullman, Ala./Cullman Isaiah Buggs 293 Ruston, La./Ruston/Mississippi Gulf Coast Community College DI 6-5 Ir Joseph Bulovas PK 6-0 212 Mandeville, La./Mandeville Fr. Palm Beach Gardens, Fla./Palm Beach Gardens VanDarius Cowan ΙB 6-4 236 Georgetown, Texas/IMG Academy Thomas Fletcher LS 6-2 220 Fr. Najee Harris RB 6-2 227 Fr. Antioch, Calif./Antioch Waco, Texas/La Vega Kedrick James TF 6-5 272 WR Deerfield Beach, Fla./Deerfield Beach 187 Jerry Jeudy 6-1 Fr. Jacksonville, Fla./The Bolles School Mac Jones QB 6-2 190 Fr. Alex Leatherwood OL 6-6 322 Pensacola, Fla./Booker T. Washington Phidarian Mathis DL 306 Monroe, La./Neville 6-4 Fr. Madison, Ala./James Clemens Kyriq McDonald DB 5-11 195 Fr. Xavier McKinney DB 6-1 197 Roswell, Ga./Roswell Dylan Moses ΙR 6-3 232 Fr. Baton Rouge, La./IMG Academy Kendall Randolph Madison, Ala./Bob Jones ΟI 309 6-4 Fr 6-5 LaBryan Ray DL 272 Fr. Madison, Ala./James Clemens Brian Robinson Jr. RR 6-1 218 Fr. Tuscaloosa, Ala./Hillcrest Henry Ruggs III Montgomery, Ala./Lee WR 6-0 175 Fr. Tyrell Shavers WR 6-6 209 Fr. Lewisville, Texas/Lewisville Amite, La./Amite DeVonta Smith WR 6-1 165 Fr. Tua Tagovailoa Ewa Beach, Hawai'i/St. Louis OB 219 6-1 Major Tennison TE 6-5 245 Fr. Flint, Texas/Bullard Chadarius Townsend RB Tanner, Ala./Tanner 6-0 191 Fr. Jedrick Wills Jr. Lexington, Ky./Lafayette OΙ 6-5 314 Fr. Fort Lauderdale, Fla./Boyd Anderson Daniel Wright DB 6-1 185 Fr.

CHRISTOPHER ALLEN

LB, 6-4, 239, Fr.

Baton Rouge, La./Southern Lab School

One of the top players from the state of Louisiana ... a four-star prospect by all major recruiting outlets ... 247Sports rated him the No. 57 player nationally in the Top247 and the No. 3 inside linebacker ... Scout.com ranked him as the No. 4 outside linebacker nationally and the No. 74 overall recruit ... rated the No. 9 outside linebacker in the nation by ESPN.com and No. 162 overall ... ranked the No. 14 outside linebacker by Rivals and No. 216 in the Rivals250 ... the No. 1 player in Louisiana according to Scout.com ... rated No. 2 player in the state by 247Sports, No. 6 by ESPN.com and No. 9 by Rivals. com ... 247Composite lists him as the No. 4 outside linebacker nationally the No. 5 player in Louisiana and No. 106 overall ... named to the PrepStar Top 150 Dream Team as the No. 87 player nationally and No. 6 outside linebacker ... participated in the Under Armour All-America Game ... selected by USA Football to play on the U.S. Under-19 National Team at the 2017 North American Championship against Canada ... named to the MaxPreps Small Schools All-America Team as a senior ... named the Defensive Player of the Year in Louisiana by USA Today ... named the Louisiana Sports Writers Association (LSWA) Class 1A Defensive MVP ... selected as the (Louisiana) Advocate Class 3A and below Defensive MVP ... recorded 82 tackles in 2016 including 14 tackles for loss and six sacks ... helped lead the Kittens to consecutive state championships in 2015 and 2016 with a win in the 2016 Louisiana Division IV state championship and a 14-1 overall record ... made 112 tackles as a junior in 2015 with 16 sacks, three fumble recoveries and an interception ... coached by former LSU quarterback Marcus Randall at Southern Lab ... chose Alabama over Arkansas, Auburn and LSU.

ELLIOT BAKER

OL, 6-7, 302, Jr.

San Francisco, Calif./Archbishop Riordan/

City College of San Francisco

Enrolled early and is widely considered the top junior college offensive tackle in the nation ... a fivestar prospect by Rivals, which ranked him as the No. 2 overall player in the Rivals JUCO 100 and the top offensive tackle ... the No. 3 junior college player in the nation and the top-rated offensive lineman according to ESPN JC50 ... a four-star tackle by 247Sports ... rated as the No. 3 overall JUCO prospect and the No. 1 tackle in both 247's junior college Composite and 247 junior college rankings ... four-star recruit and No. 2 offensive tackle by Scout.com ... played for head coach John Lee at Archbishop Riordan High School ... helped CCSF and head coach Jimmy Collins capture the 2015 JCF National Championship ... chose Alabama over Auburn, Georgia, Oregon and Texas A&M.

MARKAIL BENTON

LB, 6-2, 237, Fr.

Phenix City, Ala./Central

A linebacker prospect from eastern Alabama who earned a unanimous four-star rating ... also tabbed as a top-12 linebacker candidate by all major recruiting outlets ... rated the No. 50 player in the ESPN300, the site's No. 3 outside linebacker nationally and No. 2 player in Alabama ... Scout.com rated him as the No.6 inside linebacker nationally and No. 124 in the Scout300 ... 247Sports ranked him as the No. 7 outside linebacker nationally, the No. 6 player in Alabama and No. 157 in the Top247 ... the No. 12 outside linebacker nationally and No. 7 player in Alabama by Rivals while ranking 147th in the Rivals150 ... No. 98 nationally in the 247Composite, the No. 7 outside linebacker nationally and No. 3 player in Alabama ... No. 82 on the PrepStar Top 150 Dream Team and the No. 5 outside linebacker ... participated in the Under Armour All-America Game ... played in the 2016 Alabama-Mississippi All-Star Game ... participated

in Nike's "The Opening" ... selected as an Alabama Class 7A first team All-State selection by the Alabama Sports Writers Association (ASWA) ... helped the Red Devils advance to the state semifinal in both his junior and senior seasons ... finished his career with 129 tackles, 70 solo stops, 10 tackles for loss and four sacks ... coached by Jamey DuBose at Central High School in Phenix City, Ala. ... chose Alabama over Auburn, Clemson, Florida State, LSU and South Carolina.

HUNTER BRANNON

OL, 6-4, 290, Fr.

Cullman, Ala./Cullman

One of the top offensive linemen in the state of Alabama in the 2017 recruiting class ... arrives at Alabama as a three-star recruit by Scout and Rivals ... member of a pair of state tournament-qualifying teams at Cullman ... recorded 117 knockdown blocks as a junior and senior ... second team Class 6A All-State selection as a junior ... participated in the Alabama-Mississippi All-Star Game following his senior year ... nephew of former Alabama offensive lineman Wesley Britt ... coached by Jay Page at Cullman High School ... chose Alabama over Appalachian State and Southern Miss.

ISAIAH BUGGS

DL, 6-5, 293, Jr.

Ruston, La./Ruston/

Mississippi Gulf Coast Community College

One of the top junior college defensive players in the country, Buggs comes to Alabama after a successful career at Mississippi Gulf Coast Community College ... arrived at the Capstone in January of 2017 and participated in spring practice ... a five-star prospect and the No. 1 junior college player in the country according to Rivals ... five-star recruit by Scout, No. 2 overall and the nation's top defensive player from the junior college ranks ... tabbed a four-star prospect by 247Composite, 247Sports and ESPN ... No. 2 player overall and top defensive prospect by 247Sports and the site's

NEWCOMER PROFILES

composite rankings ... No. 5 in the ESPN JC50 and No. 1 defensive lineman ... PrepStar All-Southeast Region selection ... recorded 75 tackles, including 10 for a loss, and 3.5 sacks as a sophomore in 2016 ... notched 59 tackles, including eight for a loss, and four sacks as a freshman in 2015 ... first team All-MACJC South Division selection in 2015 and 2016 ... played for head coach Brad Raird at Ruston High School and head coach Chad Huff at MGCCC ... chose Alabama over Auburn and LSU.

JOSEPH BULOVAS

PK, 6-0, 212, Fr.

Mandeville, La./Mandeville

A highly rated kicker who arrives at Alabama as a three-star recruit ... participated in the U.S. Army All-American Bowl and was responsible for nine of the East's 27 points in its 27-17 win over the West ... converted three-of-three PATs and two-of-three field goals, including a 49-yarder in the victory ... finished his high school career with 101 kicking points on 68of-76 PATs, 11-of-25 field goals ... kicked a careerlong 52-yard field goal as a sophomore ... chose Alabama over Georgia Tech, Mississippi State and

VANDARIUS COWAN

LB, 6-4, 236, Fr.

Palm Beach Gardens, Fla./Palm Beach Gardens

One of the top linebacker candidates from Florida in this year's recruiting cycle ... Scout.com rated him as a five-star prospect and the No. 35 player in the Scout300 ... also the No. 2 outside linebacker nationally by Scout.com and the top outside linebacker from Florida ... rated the No. 4 outside linebacker nationally and No. 15 player from Florida by 247Sports while also ranking No. 93 in the Top247 ... ranked No. 83 in the 247Composite and the No. 5 outside linebacker ... Rivals ranked him at No. 67 in the Rivals100, the No. 7 outside linebacker nationally and the No. 13 player in the Sunshine State ... the No. 13 outside linebacker nationally and rated 216th in the ESPN300 ... named to the PrepStar Top 150 Dream Team as the No. 3 outside linebacker and No. 87 on their Dream Team ... participated in Nike's "The Opening" ... took part in the Rivals100 Five-Star Challenge ... accumulated 104 tackles, including 13 for loss, with seven sacks and four forced fumbles as a junior for the Gators ... tabbed a Florida Class 8A Third Team All-State selection by the Associated Press in his senior season ... selected to the Palm Beach Post "Super 11" as a junior and senior ... coached by Rob Freeman at Palm Beach Gardens High School ... chose Alabama over Florida State, LSU, Miami (Fla.), Ole Miss and Oregon.

THOMAS FLETCHER

LS, 6-2, 220, Fr.

Georgetown, Texas/IMG Academy

Widely considered one the nation's top long snappers ... arrived at the Capstone in January of 2017 and participated in spring practice ... selected to participate in the 2017 U.S Army All-American Bowl ... rated the No. 1 long snapper in the country by 247Sports and Scout ... the No. 2 long snapper nationally according to 247Composite ... ESPN ranked him third in the country at his position ... earned a five-star ranking at the Rubio Long Snapping Camp in 2016 and ranked first overall ... played for head coach Kevin Wright at IMG Academy ... chose Alabama over Florida State, Oregon and Texas A&M.

NAJEE HARRIS

RB, 6-2, 227, Fr.

Antioch, Calif./Antioch

A January 2017 early enrollee who was tabbed as the No. 1 overall prospect in the country by Rivals, Scout and PrepStar ... unanimous five-star recruit by every major recruiting outlet ... the consensus top-rated player in the state of California ... the third-best prospect overall and No. 2 running back according to 247Composite ... ranked ninth in the Top247 ... No. 11 in ESPN 300 and the second-best running back nationally ...played in the 2017 Army All-American Bowl ... invited to participate in Nike's "The Opening" in 2015 and 2016 ... named MVP of the 2016 Rivals 100 Five-Star Challenge ... 2017 first team Parade All-American ... 2016 Bobby Dodd National High School Running Back of the Year 2015 and 2016 first team All-USA selection by USA Today ... finished his career with 7,948 career rushing yards, the fourth-most in California high school football history ... rushed for 2,776 yards and 36 touchdowns during his senior season \dots ran for 2,744 yards and 36 touchdowns as a junior in 2015 ... rushed for 2,263 yards and 23 touchdowns in his sophomore campaign ... 2015 Cal-Hi Sports Mr. Football State Player of the Year ... named the All-Metro Player of the Year by The San Francisco Chronicle in both 2015 and 2016 ... played for head coach John Lucido at Antioch ... chose Alabama over Michigan, Ohio State, Texas, UCLA and USC.

KEDRICK JAMES

TE, 6-5, 272, Fr.

Waco, Texas/La Vega

One of the top tight end prospects in Texas from this year's recruiting cycle ... received a four-star rating from ESPN, Rivals and Scout ... the No. 9 tight end prospect nationally by ESPN and No. 274 in the ESPN300 ... Rivals tabbed him the No. 10 tight end in the country ... the nation's No. 13 player at his position according to Scout ... 247Composite rated him as the No. 12 tight end nationally ... a member of the PrepStar Top 300 All-America Team ... selected to the Waco Tribune-Herald "Super Centex" team in his senior season ... helped the Pirates to a 29-1 run over his final two seasons at LVHS, including a Class 4A Division I state title in 2015 ... also excelled in basketball at La Vega, helping his team to the area finals in his senior season ... coached by Willie Williams at La Vega ... chose Alabama over Arkansas, Auburn, Baylor and Texas A&M.

JERRY JEUDY

WR. 6-1, 187, Fr.

Deerfield Beach, Fla./Deerfield Beach

One of the highest-rated wide receiver prospects in the nation and top overall players in Florida ... arrived in January as an early enrollee and participated in spring drills ... considered a fivestar prospect by Rivals and the 247Composite ... No. 19 overall in the Rivals100, No. 3 receiver and No. 3 player in Florida ... ranked No. 21 in the 247Composite, the third-best receiver nationally and the state's No. 5 player ... a four-star prospect according to ESPN, No. 20 player in the ESPN300, the No. 3 receiver, No. 5 player in Florida and No. 12 in the Southeast region ... No. 33 on the PrepStar Top 150 Dream Team and No. 5 receiver ... four-star player by 247Sports, No. 35 in the Top247 and the nation's fifth-best receiver ... participated in the Under Armour All-America Game, Nike's 2016 "The Opening" and the Rivals100 Five-Star Challenge ... second team USA Today All-USA selection ... caught 76 passes for 1,054 yards and 15 touchdowns as a senior in 2016 ... had 41 catches for 500 yards and 10 touchdowns as a junior in 2015 ... played for head coach Jevon Glenn at Deerfield Beach High School ... chose Alabama over Auburn, Clemson, Florida State, Miami (Fla.) and Tennessee.

MAC JONES

QB, 6-2, 190, Fr.

Jacksonville, Fla./The Bolles School

Quarterback prospect from one of the top private school programs in Florida ... earned a four-star ranking from Rivals, ESPN and 247Composite ... ranked No. 162 in the Rivals250 ... rated the No. 9 pro-style quarterback in the country by Rivals, No. 12 by 247Composite and No. 17 by both 247Sports and ESPN ... ranked as the No. 4 overall quarterback prospect in Florida by Scout ... named to the PrepStar Top 300 All-America Team ... selected by USA Football to play on the U.S. Under-19 National Team at the 2017 North American Championship against Canada ... participated in the Rivals100 Five-Star Challenge and Elite 11 quarterback competition in 2016 ... helped lead TBS to the Florida 4A State Championship game as a senior in 2016, passing for 1,532 yards and 29 touchdowns ... threw for 2,150 yards and 26 touchdowns as a junior in 2015, taking the Bulldogs to the state regional finals ... coached by Corky Rogers at The Bolles School ... chose Alabama over Baylor, Kentucky, Oklahoma State and Texas A&M.

ALEX LEATHERWOOD

OL, 6-6, 322, Fr.

Pensacola, Fla./Booker T. Washington

One of the top offensive line prospects in the nation and top overall players in the state of Florida ... arrived in January as an early enrollee and participated in spring drills ... a unanimous five-star player who was widely considered a topthree offensive tackle prospect nationally ... ranked No. 3 in the Top247, No. 2 offensive tackle and top overall player in Florida ... 247Composite ranked him as the No. 4 player overall, No. 1 offensive tackle and top player in Florida ... No. 4 in the Rivals 100, the nation's top offensive tackle and the state's No. 1 player ... ESPN ranks him No. 8 in the ESPN300, the No. 3 offensive tackle, No. 3 player in Florida and No. 4 in the Southeast region ... a member of the PrepStar 150 Dream Team at No. 8 nationally and the second-best offensive tackle ... No. 9 in the Scout300. No. 3 offensive tackle and top overall prospect in Florida ... participated in the Under Armour All-America Game, Nike's 2016 "The Opening" and the Rivals100 Five-Star Challenge ... a first team Parade All-American Team selection in 2017 ... a second team USA Today All-USA selection ... Pensacola News Journal All-Area Football Team selection in 2015 and 2016 ... played for head coach and former Heisman Trophy winner Charlie Ward at Booker T. Washington High School .. chose Alabama over Florida, Florida State, LSU, Michigan and Tennessee.

PHIDARIAN MATHIS

DL. 6-4, 306, Fr.

Monroe, La./Neville

An elite defensive line prospect that the Crimson Tide was able to pull from the state of Louisiana ... ranked as high as No. 37 in the ESPN 300 and the outlet's No. 4 defensive tackle ... rated as the No. 2 player in the state by ESPN ... a composite four-star lineman by 247Sports ... rated 99th overall in the 247Composite, No. 7 at his position and the No. 4

NEWCOMER PROFILES

player in Louisiana ... Scout.com listed him as the No. 2 defensive tackle in the South, the No. 8 tackle in the nation and No. 95 in their top 300 rankings ... rated 151st in the Rivals 150 and the No. 10 defensive tackle nationally while ranking as the No. 4 player in the state ... No. 199 in the Top247 and the No. 12 DT by the website ... participated in the Under Armour All-America Game ... earned USA Today Louisiana All-State recognition ... garnered first team All-State honors from the Louisiana Sports Writers Association (LSWA) in Class 4A as well as All-District 2-4A accolades ... made 41 tackles as a senior in 2016, 12 tackles for loss, seven sacks and six quarterback hurries ... led his team at Neville, coached by Mickey McCarty, to the Louisiana Class 4A state championship game in his final three seasons ... chose to play for the Crimson Tide over in-state LSU ... was also recruited by Arizona State, Florida, Georgia and TCU among many others.

KYRIQ MCDONALD

DB, 5-11, 195, Fr.

Madison, Ala./James Clemens

Arrived at Alabama in January 2017 as one of the top athletes and defensive backs in the state ... participated in spring drills ... four-star recruit by Rivals who was rated the No. 24 cornerback overall and No. 16 player in Alabama ... tabbed a threestar prospect by Scout, ESPN, 247Sports and the 247Composite ... ranked as the No. 41 cornerback in the country and No. 2 in Alabama by Scout ... the No. 46 corner and No. 21 player in the state by 247Composite ... 2016 All-USA Alabama first team selection by USA Today ... 2015 Super 12 Team selection by the Alabama Sports Writers Association ... received ASWA 7A first team All-State honors in 2015 ... member of the PrepStar All-Southeast Region team ... 2015 AL.com Huntsville-Region Defensive Player of the Year ... recorded 66 tackles, including 12 for a loss, three interceptions and 11 pass breakups as a senior in 2016 despite battling injuries ... finished with 70 tackles, eight interceptions, five punt blocks and six pass breakups as a junior in 2015 ... totaled 10 non-offensive touchdowns in 2015, returning four interceptions, four punts and two kickoffs for scores ... played for head coach Wade Waldrop at James Clemens High School ... chose Alabama over Florida State, Louisville and Mississippi State.

XAVIER MCKINNEY

DB, 6-1, 197, Fr.

Roswell, Ga./Roswell

An elite defensive back prospect and one of the top players in Georgia ... a unanimous four-star prospect who was tabbed a top-10 safety nationally by all major recruiting outlets ... participated in the Under Armour All-America Game and Nike's 2016 "The Opening" ... ranked No. 40 in the Rivals100, the No. 3 safety and No. 5 player in the state of Georgia ... the No. 54 player overall, sixth-best safety prospect and No. 6 overall in the state by 247Sports ... the 247Composite ranked him No. 58 overall, the No. 6 safety nationally and No. 8 player in Georgia ... No. 87 in the ESPN300, No. 9 safety, No. 10 player in Georgia and No. 41 overall in the Southeast region according to ESPN ... member of the PrepStar Top 150 Dream Team as the No. 81 player overall ... No.113 in the Scout300, the No. 11 safety nationally and No. 3 safety in Georgia ... named the 2016 Georgia Class 7A Defensive Player of the Year by the Atlanta Journal-Constitution ... recorded 82 tackles, seven interceptions, nine pass breakups, two forced fumbles and two fumble recoveries as a senior in 2016 ... finished his junior season with 111 tackles, including four for a loss and two sacks, 13 pass breakups and nine interceptions, two of which were returned for touchdowns ... coached by John Ford at Roswell High School ... chose Alabama over Clemson, Ohio State, Auburn, Georgia and Florida.

DYLAN MOSES

LB, 6-3, 232, Fr.

Baton Rouge, La./IMG Academy

A January 2017 early enrollee who arrived at the Capstone as a unanimous five-star linebacker prospect ... participated in the Under Armour All-America Game, Nike's 2016 "The Opening" and the Rivals100 Five-Star Challenge ... 2017 Parade Magazine National Player of the Year ... 2016 Butkus Award recipient as the nation's top high school linebacker ... 2017 first team Parade All-American ... named to the first team All-USA squad by USA Today ... also a first team MaxPreps.com All-American in 2016 ... No. 5 in the ESPN300, the No. 1 athlete, No. 1 player in Florida and No. 2 in the Southeast region ... No. 5 on the PrepStar Top 150 Dream Team ... No. 13 in the 247Composite and the second-best outside linebacker ... Scout. com listed him at No. 14 in the Scout300, the nation's top linebacker and No. 2 player in Florida ... the nation's second-best outside linebacker by 247Sports and No. 32 in the Top247 ... No. 32 in the Rivals 100 and the No. 2 outside linebacker ... 2015 second team All-American by MaxPreps.com ... had 116 tackles as a senior in 2016, including eight for a loss, and added two sacks ... recorded 104 tackles and three sacks as a junior in 2015 at University Lab in Baton Rouge, La., playing for head coach Chad Mahaffrey ... played for head coach Kevin Wright at IMG Academy ... chose Alabama over LSU, Miami, Texas and UCLA.

KENDALL RANDOLPH

OL, 6-4, 309, Fr.

Madison, Ala./Bob Jones

A highly regarded offensive line candidate from North Alabama ... ranked as a unanimous four-star recruit by all major recruiting outlets ... rated as one of the top-10 players in Alabama in the 2017 recruiting cycle ... Scout.com rated him as the No. 1 offensive tackle prospect in Alabama and the No. 15 tackle nationally while also listing him at No. 135 in the Scout300... the No. 7 player in Alabama and No. 13 offensive guard nationally and No. 198 in the Top247 ... No. 188 in the 247Composite and the composite's No. 12 offensive guard ... No. 202 in the ESPN300 and the No. 23 offensive tackle ... ranked No. 248 in the Rivals250 and the No. 15 offensive quard ... member of the PrepStar Top 300 All-America Team ... participated in the U.S. Army All-American Bowl ... played in the 2016 Alabama-Mississippi All-Star Game ... earned first-team honors, being named the Alabama Sports Writers Association (ASWA) Class 7A All-State Team ... helped lead Bob Jones to the state playoffs all four seasons, including the state semifinals in 2013 ... brother of former Crimson Tide basketball standout Levi Randolph ... coached by Kevin Rose at Bob Jones High School ... chose Alabama over Auburn, Florida, LSU, Michigan and Tennessee.

LABRYAN RAY

DL, 6-5, 272, Fr.

Madison, Ala./James Clemens

Arguably the top player in the state of Alabama in 2017, Ray is a composite five-star defensive lineman prospect ... No. 26 nationally in the 247Composite and the No. 1 strong-side defensive end prospect

... No. 15 in the Top 247 and the No. 2 strongside defensive end ... 247Sports ranked him as the No. 1 player in the state of Alabama ... rated No. 17 in the ESPN 300, the No. 2 defensive tackle prospect according to ESPN, the No. 10 player in the Southeast region and the No. 1 player in the state ... No. 45 in the Rivals 100, the No. 2 strong-side defensive end and the No. 1 player in Alabama ... Scout.com listed him No. 62 in the Scout 300 and the No. 6 defensive end ... PrepStar Magazine Dream Team member at No. 58 nationally and the No. 3 defensive end ... selected to participate in the Under Armour All-America Game ... participated in Nike's "The Opening" and took part in the Rivals100 Five-Star Challenge ... two-time Alabama Sports Writers Association (ASWA) 7A Lineman of the Year and two-time All-State selection ... also named AL.com Super All-State and the AL.com Huntsville Region Player of the Year ... finished the 2016 season with 124 tackles, including 25 tackles for loss, 13 sacks, 16 quarterback hurries, two fumble recoveries and a blocked punt ... recorded 113 tackles as a junior with 20 tackles for loss, 12 sacks and three forced fumbles while adding 53 tackles with seven tackles for loss and 16 quarterback hurries as a sophomore in 2014 ... played for head coach Wade Waldrop at James Clemens High School ... chose Alabama over Auburn, Florida, Ole Miss and Tennessee.

BRIAN ROBINSON JR.

RB, 6-1, 218, Fr.

Tuscaloosa, Ala./Hillcrest

Elite national running back prospect from Hillcrest High School in Tuscaloosa ... rated as a unanimous four-star recruit ... one of the top-10 players in Alabama in the 2017 recruiting cycle and the state's top running back prospect ... Rivals rated him as the No. 82 player nationally in the Rivals100, the No. 2 player in Alabama and the No. 7 running back nationally ... member of the PrepStar Dream Team as the No. 105 player nationally and the sixth-best running back ... listed at No. 135 in the Scout300 ...was the No. 16 running back nationally by Scout.com and the No. 8 back in the South ... 247Composite's No. 8 running back nationally, the No. 6 player in the state and No. 150 in the national composite ... No. 198 in the ESPN300, No. 18 running back and eighth-best player in Alabama ... No. 224 in the Top247 and the No. 15 running back ... played in the 2016 Alabama-Mississippi All-Star Game ... helped lead Hillcrest to the state 6A semifinals in his junior and senior seasons and state quarterfinals as a sophomore ... rushed for 990 yards on 161 attempts with 18 rushing touchdowns as a senior, while adding 24 receptions for 302 yards and two scores ... earned second-team honors on the Alabama Sports Writers Association (ASWA) Class 6A All-State Team ... coached by Sam Adams at Hillcrest High School ... chose Alabama over Auburn, Georgia and Ole Miss.

HENRY RUGGS III

WR, 6-0, 175, Fr.

Montgomery, Ala./Lee

An elite wide receiver nationally out of Robert E. Lee High School in Montgomery ... a five-star prospect by 247Sports, No. 24 nationally in their Top247 and the outlet's top-rated receiver nationally ... No. 77 overall in the 247Composite, the No. 11 wide receiver and the No. 2 player in the state of Alabama ... Scout.com ranked him as the No. 10 wide receiver nationally and No. 75 in the Scout 300 ... was also the No. 6 receiver in the South by Scout. com and the top wideout in Alabama ... No. 125 in the Rivals250 and the No. 19 wide receiver while ranking as the No. 5 player in the state ... ESPN listed

NEWCOMER PROFILES

him at No. 166 in the ESPN 300 and the No. 23 wide out ... participated in the U.S. Army All-American Game ... played in the Alabama-Mississippi All-Star Game ... took part in the Rivals100 Five-Star Challenge ... PrepStar 300 All-American ... named the 7A Back of the Year by the Alabama Sports Writers Association ... an All-State selection by the Alabama Sports Writers Association (ASWA) ... accounted for 20 touchdowns on 102 touches in nine games as a senior in 2016 ... had 38 catches for 639 yards and nine scores while rushing 36 times for 446 yards and seven touchdowns ... also returned seven kickoffs for 352 yards and one score ... forced into quarterback duty late in his senior season, went 11-of-23 for 186 yards and three touchdowns ... as a junior in 2015, Ruggs caught 44 passes for 1,010 yards and 11 touchdowns, while adding another 237 yards on eight kickoff returns ... coached by Tyrone Rogers at Robert E. Lee ... chose Alabama over Auburn, Florida, Florida State and Michigan.

TYRELL SHAVERS

WR, 6-6, 209, Fr.

Lewisville, Texas/Lewisville

One of the elite wide receiver prospects in the 2017 class ... arrived in January as an early enrollee and participated in spring drills ... a unanimous four-star recruit ... ranked 70th in the Top247 while being listed as the No. 12 wide receiver and ninth-best player overall in the state of Texas ... the 247Composite listed Shavers as the No. 88 player overall, the No. 12 receiver and No. 11 player in Texas ... Scout seeded him at No. 83 in the Scout300, No. 3 receiver in the Midland region and 13th nationally ... ranked No. 133 in the ESPN300, the No. 19 wide receiver. No. 22 in the state of Texas and No. 24 in the Midland region ... tabbed by Rivals as the No. 152 player in the Rivals250, the No. 24 wideout and No. 21 player in the state ... member of the PrepStar Top 150 Dream Team at No. 107 ... participated in Nike's 2016 "The Opening" ... Texas District 5-6A All-District selection in both 2015 and 2016 ... caught 27 passes for 397 yards and seven touchdowns as a senior in 2016 ... finished with 37 catches for 803 yards and 13 touchdowns as a junior in 2015 ... played for head coach Gregg Miller at Lewisville High School ... chose Alabama over Auburn, Florida State, Georgia, Texas and Texas

DEVONTA SMITH

WR, 6-1, 165, Fr.

Amite, La./Amite

An elite wide receiver prospect out of Louisiana ... a five-star prospect by Scout and 247Sports ... ranked No. 26 nationally in the Scout 300 and the No. 3 wideout in the nation ... Scout also listed him as the top-rated wide receiver in the South region ... No. 29 in the Top247 and the outlet's No. 3 receiver and top player in Louisiana ... a four-star in the 247Composite, ranking No. 64 nationally, the No. 9 wide receiver and the No. 2 player in the state ... ranked No. 42 in the Rivals 100, the No. 6 wide receiver nationally and No. 2 in Louisiana ... No. 93 on the PrepStar Dream Team and the magazine's No. 9 wide receiver nationally ... ESPN listed him No. 227 in the ESPN 300, the No. 34 receiver and No. 11 player in the state of Louisiana ... took part in the Rivals100 Five-Star Challenge ... participated in the U.S. Army All-American Game ... led his Amite team, coached by Zephaniah Powell, to the Class 3A state championship game ... earned Most Outstanding Player in 2016 LHSAA Class 3A state football championship game ... earned 3A All-State honors from the Louisiana Sports Writers Association (LSWA) and was named All-District 7-3A ... named MVP of the Nike New Orleans Regional ... chose Alabama over LSU, Miami (Fla.), Oklahoma and TCU.

TUA TAGOVAILOA

QB, 6-1, 219, Fr.

Ewa Beach, Hawai'i/St. Louis

Arrived at the Capstone in January of 2017 to participate in spring practice and gain a head start on learning the Alabama offense ... MVP of Nike's 2016 "The Opening" ... participated in the U.S. Army All-America Bowl and the Rivals100 Five-Star Challenge ... named MVP of the 2016 Elite 11 quarterback competition ... 2016 Gatorade State Player of the Year for Hawai'i ... the nation's top-ranked dual-threat quarterback according to 247Sports, 247Composite, Scout and ESPN ... unanimous No. 1 player in Hawai'i ... five-star prospect by 247Sports and the 247Composite ... No. 22 in the Top247 ... No. 32 in the 247Composite rankings ... Scout rated him a four-star player and No. 38 in the Scout300 ... member of the PrepStar Top 150 Dream Team at No. 44 overall ... tabbed a four-star recruit by Rivals and No. 53 in the Rivals100 ... ESPN gave him a four-star rating and slotted him at No. 57 on the ESPN300 ... finished his career with 8,158 passing yards, the most in Hawai'i high school football history, while adding 84 passing touchdowns ... contributed 1,727 rushing yards and 27 scores over his three-year career ... threw for 3,932 yards and 43 touchdowns as a senior in 2016 ... helped St. Louis and head coach Cal Lee capture the 2016 HHSAA District 1 State Championship ... chose Alabama over LSU, Oregon, UCLA and USC.

MAJOR TENNISON

TE, 6-5, 245, Fr.

Flint, Texas/Bullard

A January 2017 early enrollee who had the opportunity to participate in spring practice consensus four-star tight end prospect ... ESPN ranked him No. 258 in the ESPN300, the No. 8 tight end and No. 41 player in the state of Texas ... No. 262 on the PrepStar Top 300 All-American Team ... rated the No. 10 tight end nationally and secondbest in the Midlands region by Scout ... the No. 10 tight end and No. 45 player in Texas according to 247Composite ... 247Sports tabbed him the No. 11 tight end prospect and No. 51 player in the state ... 2015 Class 4A second team All-State selection by the Texas Sports Writers Association (TSWA) ... 2015 Texas District 5-4A All-District selection ... caught 27 passes for 603 yards and eight touchdowns as a junior in 2015 ... played for head coach Shannon Wilson at Bullard ... chose Alabama over Arkansas. Georgia, LSU, Oregon and Texas.

CHADARIUS TOWNSEND

RB, 6-0, 191, Fr.

Tanner, Ala./Tanner

A unanimous four-star prospect and one of the top players in the state of Alabama ... a January 2017 early enrollee ... the No. 142 overall player in the Scout300, the outlet's No. 8 athlete nationally and third-best athlete in the South region ... No. 178 in the 247Composite, the sixth-best athlete in the country and No. 7 player in the state of Alabama ... No. 199 in the ESPN300, No. 13 athlete and No. 9 player in the state ... 247Sports ranked him as the No. 10 athlete, ninth-best player in Alabama and No. 211 in the Top247 ... No. 223 in the Rivals250, No. 19 athlete and No. 11 in Alabama ... 173rd on the PrepStar Top 300 All-American Team ... participated in the Alabama-Mississippi All-Star

Game ... 2016 All-USA Alabama Team selection by USA Today ... received 2A All-State first-team honors from the Alabama Sports Writers Association (ASWA) in 2015 and 2016 ... 2015 ASWA 2A Back of the Year ... 13th on the 2016 AL.com A-List ... accounted for more than 2,700 yards of offense and 35 touchdowns as a senior in 2016, passing for 1,245 yards and 13 touchdowns while running for 1,481 yards and 22 scores ... rushed for 1,328 yards and 20 touchdowns as a junior in 2015 ... added 1,000 yards and 15 touchdowns through the air during his junior campaign ... played for head coach LaRon White at Tanner High School ... chose Alabama over Auburn, Florida, Kentucky and Mississippi State.

JEDRICK WILLS JR.

OL, 6-5, 314, Fr.

Lexington, Ky./Lafayette

One of the top-rated offensive linemen in the 2017 recruiting cycle ... tabbed as a five-star offensive tackle by Rivals.com and the top player in the state of Kentucky by all major recruiting outlets ... rated the No. 33 player on the ESPN300 ... the No. 25 player in the Rivals100 and No. 5 offensive tackle by the outlet ... ranked as the 34th best player nationally and the No. 7 offensive tackle by 247Composite ... 247Sports ranked Wills as the No. 56 player nationally in the Top247 and the ninth-rated offensive tackle ... the No. 16 prospect on the PrepStar Top 150 Dream Team ... selected to the Under Armour All-America Game, the only player from the state of Kentucky to be invited ... participated in Nike's "The Opening" ... took part in the Rivals100 Five-Star Challenge ...the anchor of an offensive line at Lafayette High School that helped the Generals average 454.8 yards and 41.8 points per game on their way to the Class 6A state championship game during his senior season ... also helped lead LHS to the state championship game as a junior ... first team All-State selection as a senior and a second-team honoree in 2016 by the (Kentucky) Courier-Journal ... tabbed a second team All-State selection in 2015 and earned Honorable Mention recognition as a sophomore from the Associated Press ... coached by Eric Shaw Sr. at Lafayette High School ... chose Alabama over Kentucky, Michigan, Notre Dame and Tennessee.

DANIEL WRIGHT

DB, 6-1, 185, Fr.

Fort Lauderdale, Fla./Boyd Anderson

A highly rated safety who arrived at Alabama as a unanimous four-star recruit ... participated in the Under Armour All-America Game ... No. 60 in the ESPN300, the fifth-best safety nationally and No. 14 player in the state of Florida by ESPN ... rated No. 118 overall in the 247Composite and the No. 15 safety prospect ... Scout ranked him No. 148 overall, the No. 15 safety in the country and second-best safety in the state of Florida ... ranked No. 167 in the Rivals250 and the outlet's No. 17 safety prospect ... No. 201 in the Top247 and the No. 19 safety ... a member of the PrepStar Top 300 All-American Team at No. 158 ... finished with 72 tackles and four interceptions as a junior in 2015 ... brother of former Florida standout and current Tampa Bay Buccaneer Major Wright ... hails from the same high school as former Alabama defensive back Eddie Jackson ... coached by Quincy Woods at Boyd Anderson ... chose Alabama over Florida, Florida State, Miami (Fla.) and USC.

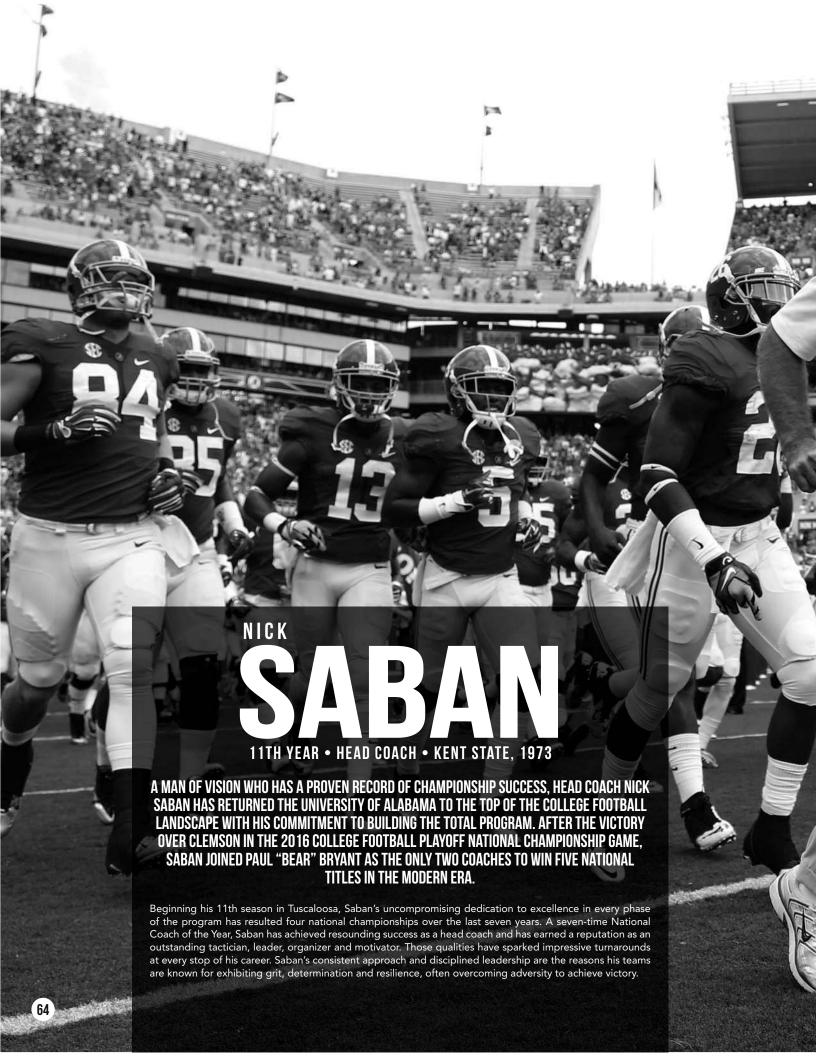


A.

SECTION

INSIDE -

Head Coach Nick Saban	64
Assistant Coaches	72
Football Personnel	82
Support Staff	86





Saban's 2016 squad completed an undefeated regular season for the first time since 2009 and secured the program's 26th SEC Championship—the third straight for the program—and the fourth in the last five years. The Tide defeated Washington in the semifinals of the College Football Playoff in the Chick-fil-A Peach Bowl (24-7), before dropping a stunning 34-31 game to Clemson in the CFP National Championship Game in Tampa, Fla. Alabama finished with a 14-1 record after defeating nine ranked teams and 11 teams that qualified for bowl games during the 2016 season. Alabama finished the year No. 2 in the national polls.

Saban, who was named the SEC Coach of the Year and Munger Award National Coach of the Year (presented by the Maxwell Football Club), had five players earn first team All-America honors – Jonathan Allen, Minkah Fitzpatrick, Reuben Foster, Marlon Humphrey and Cam Robinson. Allen also captured the Nagurski Trophy and the Bednarik Award, both of which go to the national defensive player of the year, and the Hendricks Award as the nation's top defensive end, while Foster won the Butkus Award that is given to the nation's best linebacker, and Robinson captured the Outland Trophy. The senior class posted a NCAA-record 51-6 record from 2013-16 and a 64-7 over the last six years which is also the best in NCAA annals.

Saban has compiled a 210-61-1 (.774) record (205-61-1 after vacations) as a college head coach and has gone 112-13 (.896) in the past nine seasons in Tuscaloosa, which includes a 64-8 (.889) mark in regular season conference play. In 2016, the Tide reached the 10-win milestone for the ninth consecutive season and won 11 or

more games for the sixth straight year, which extended the conference record. Saban is 12-2 all time in conference or national championship games. Alabama has been ranked No. 1 in the Associated Press poll for at least one week for nine straight years, which broke the all-time record of seven established by Miami (1986-92). Alabama extended its streak of consecutive weeks in the AP Top 25 to 145 weeks, the longest in school history.

The 2015 team secured the Crimson Tide's fourth national championship in the last seven years. They became the first team to win back-toback Southeastern Conference Championships in 17 years (Tennessee, 1997-98) and were the only program to earn an invitation to each of the first two College Football Playoffs. Saban led his team to victories in the final 12 games of the season, including wins at No. 8 Georgia, at No. 9 Texas A&M, vs. No. 4 LSU, at No. 17 Mississippi State, against No. 18 Florida in the SEC Championship Game, vs. No. 3 Michigan State in the Goodyear Cotton Bowl and over No. 1 Clemson in the College Football Playoff National Championship Game. The senior class won a school-record 50 games (50-6) over their four years with three SEC Championships and two national titles.

The Crimson Tide featured Heisman Trophy winner Derrick Henry, who also captured the Maxwell Award, Walter Camp Player of the Year and Doak Walker Award. Ryan Kelly won the Rimington Trophy as the nation's top center. Linebacker Reggie Ragland was a finalist for the Butkus Award, Nagurski Trophy and the Bednarik Award, while A'Shawn Robinson was a finalist for Outland Trophy. The offensive line was also awarded the Joe Moore Award, which goes to the nation's toughest line. All four of the Tide's finalists garnered first team All-America honors, while Eddie Jackson was a second-team selection.

Henry set school records for rushing yards (2,219), rushing touchdowns (28), rushing attempts (395) and all-purpose yardage (2,310). A trademark of Saban-coached teams, the Tide ranked among the nation's best on both sides of the ball, checking in at No. 1 in the country in rushing defense, No. 3 in total defense and scoring defense, and eighth in pass efficiency defense while averaging 199.9 rushing yards and 227.1 passing yards per game on offense. Special teams were also impressive in 2015 with Cyrus Jones setting the SEC record with four punt returns for touchdowns and placekicker Adam Griffith connecting on 23 of his final 28 field goals. Saban's on-side kick call in the national championship game proved key, propelling the Crimson Tide to the program's 16th national title. In the classroom, the numbers were

just as astounding, as UA had a nation-leading 29 graduates on the roster for the bowl game including three players with their master's degree in hand.

He is the first coach to win back-to-back BCS national championships and has won five titles in his last 11 years of coaching college football. Saban is one of three college coaches in the poll era (since 1936) to win three national championships in four years, joining Frank Leahy of Notre Dame (1946-47, 1949) and Tom Osborne of Nebraska (1994-95, 1997). He is also just the second (Leahy) to win four titles in seven years. He is the second coach in the poll era to win at least five national championships


(Paul "Bear" Bryant). Saban, the 2014 Bobby Dodd National Coach of the Year, led the Crimson Tide to the top seed in the first College Football Playoff at the 2015 Allstate Sugar Bowl, Alabama's 24th SEC Championship and a 12-2 record. Alabama won its final eight games to earn a spot in the playoff, including a closing gauntlet that included wins at No. 14 LSU, over No. 1 Mississippi State, against No. 15 Auburn and versus No. 14 Missouri in the SEC Championship. The 2014 senior class finished with a 48-6 record over four years and went to four straight New Year's Six Bowls, including national championships in 2011 and 2012. The Crimson Tide featured Heisman Trophy finalist and UA's first-ever Biletnikoff Award winner Amari Cooper and Nagurski Trophy and Thorpe Award finalist Landon Collins. Along with Cooper and Collins, Ray Guy Award finalist punter JK Scott, linebacker Trey DePriest and offensive guard Arie Kouandjio garnered first team All-America honors. SEC Championship Game MVP Blake Sims set school records for total offense (3,837 yards) and passing yards (3,487), while Cooper established UA marks in every receiving category. The Tide ranked among the nation's best on both sides of the ball, checking in at No. 6 in the country in scoring defense and 15th overall in scoring offense. In the classroom, Alabama had 22 graduates on the roster for the bowl game (tied for the most in the nation) and seven players with their master's degree in hand (first in the nation).

Saban led the 2013 Alabama team to the Allstate Sugar Bowl, making a sixth straight New Year's bowl appearance and the third straight in a BCS bowl. That senior class posted a remarkable record of 60-7 over their last five years with four bowl wins and three national titles. Their record in the classroom was just as impressive as 28 Crimson Tide graduates took the field for the bowl matchup with Oklahoma. Senior quarterback AJ McCarron was named a first team All-American, won the



Only four coaches in the modern poll era of college football have won four or more national championships during their careers.

COACH	SCHOOL(S)	CHAMPIONSHIP YEARS (TOTAL)
Paul "Bear" Bryant	Alabama	1961,1964-65,1973,1978-79 (6)
Nick Saban	LSU & Alabama	2004, 2009, 2011-12, 2015 (5)
Frank Leahy	Notre Dame	1943, 1946-47, 1949 (4)
John McKay	Southern Californ	ia 1962, 1967, 1972, 1974 (4)



Maxwell and Unitas Awards, and finished as the runner-up in the Heisman Trophy voting while directing one of the most productive offenses in school history. On the other side of the ball, senior linebacker C.J. Mosley took home Alabama's third Butkus Trophy and earned All-America honors for the second straight year as he led a defense that entered the bowl game ranked second nationally in fewest points allowed. Safety Ha Ha Clinton-Dix and offensive tackle Cyrus Kouandjio joined McCarron and Mosley as first team All-Americans.

Alabama remained at the forefront of the college football world in 2012 with an explosive offense and a retooled defense that maintained its place as one of the most dominant units in the nation. The Crimson Tide won the program's 23rd SEC championship (the most in league history) with a victory over Georgia that propelled Alabama into the 2013 Discover BCS National Championship Game, where they soundly defeated Notre Dame by a score of 42-14 to earn the school's 15th national title. For his efforts following the season, Saban was named the Bobby Bowden National Coach of the Year, his third such honor in his previous four years. Under Saban's guidance, Alabama boasted a 978 APR score that ranked 11th nationally in 2012 and second in the SEC. The Crimson Tide also had a 75 percent graduation rate, which was among the best in the nation.

The Alabama defense led the nation in rush defense (76.4 ypg), total defense (250.0 ypg), and scoring defense (10.9 ppg) in 2012. The Tide offense ranked 12th nationally in scoring at 38.7 points per game, 16th nationally in rushing at 227.5 yards per game and set a school record with 542 points scored in 2012.

The Crimson Tide featured four first team All-Americans in 2012, including two along the offensive line in center Barrett Jones and left guard Chance Warmack. A pair of defensive standouts

also earned All-America honors in cornerback Dee Milliner and Mosley. Jones captured the Rimington Trophy, presented to the nation's best center, and the prestigious Campbell Award, as the student-athlete who best combined performance on the field, success in the classroom and service away from the field. The 2012 senior class set school and SEC records for wins, while garnering a 49-5 record since 2009, a mark that tied Nebraska's NCAA record 49 wins from 1994-97. It also broke the Cornhuskers' record (60 wins from 1993-97) for the most major college football victories in a five-year period with 61 (2008-12).

The 2011 squad produced one of the most dominant defenses in the history of college football and captured Alabama's 14th national championship with a 21-0 victory over LSU in the BCS National Championship Game. The Tide defense led the nation in all major categories, becoming the second team since national statistics have been compiled, and the first since 1986 (Oklahoma), to accomplish that feat. UA allowed only 8.2 points per game, 183.6 total yards, 72.2 rushing yards, 111.5 passing yards and an 83.7 pass efficiency defense. Alabama finished with a 12-1 record.

Saban's 2011 senior class won 48 games over the span of four seasons (2008-11). Seven members of the 2011 Crimson Tide (including five on defense) were recognized as first team All-Americans by major media outlets, while Jones took home Alabama's third Outland Trophy and Heisman Trophy finalist Trent Richardson received the Tide's first Doak Walker Award. The team was recognized with the Disney Spirit Award, which was presented to snapper Carson Tinker, for the team's response in the community following a tornado that devastated Tuscaloosa on April 27, 2011. Jones also received the ARA Sportsmanship Award and the Wuerffel Trophy. Saban's efforts

THE ROAD TO BAMA

Kent State, 1973-76

Syracuse, 1977

West Virginia, 1978-79

Ohio State, 1980-81

Navy, 1982

Michigan State, 1983-87

Houston Oilers, 1988-89

Toledo, 1990

Cleveland Browns, 1991-94

Michigan State, 1995-99

LSU, 2000-04

Miami Dolphins, 2005-06

Alabama, 2007-Present



earned him the Bobby Bowden National Coach of the Year Award. The Tide also had extensive success in the classroom with 38 SEC Academic Honor Roll selections (a league record) and produced one Academic All-American in Jones.

Despite a young roster that listed only eight scholarship seniors, the 2010 Alabama team finished with its third consecutive 10-win season following a dominant 49-7 win over Michigan State in the Capital One Bowl. Five players were named first team All-SEC by either the AP or the league coaches, while six more earned second team All-SEC honors. Most impressively, two players (quarterback Greg McElroy and Jones) were named first team CoSIDA/ESPN Academic All-Americans, which marked two consecutive years in which Alabama boasted two of the three CoSIDA/ESPN Academic All-Americans in the SEC. McElroy, the ESPN Academic All-American of the Year, was named a National Football Foundation National-Scholar-Athlete as a finalist for the Campbell Trophy.

The 2009 season at Alabama turned out to be one of the most memorable in program history, as the Tide compiled a perfect 14-0 mark and won the 2009 BCS National Championship by defeating Texas, 37-21, at the Rose Bowl in Pasadena, Calif. Alabama earned a spot in the title game with a resounding 32-13 win over defending national champion Florida in the SEC Championship Game, as the Tide moved to No. 1 in both major polls. The SEC championship was the program's 22nd.

On Dec. 12, 2009, more history was made for both Alabama and Saban when running back Mark Ingram became the first Heisman Trophy winner for both. Saban's 2009 squad also was prominent when it came to other honors, as Rolando McClain received the Butkus Award as the nation's top linebacker and six players earned first-team AP All-America status — a college football record.

After the perfect 2009 season concluded, Saban was presented with the first Bobby Bowden National Coach of the Year Award. In addition to the on-field success, the 2009 Tide active roster featured a nation's-best 13 players who had already graduated. That number increased to 22 players with degrees for the bowl game.

Saban's first Alabama team finished 7-6 in 2007, but the 2008 season saw a vastly improved squad take the field. Saban's influence had taken hold in Tuscaloosa and – behind a small and united senior class along with a talented group of newcomers – the Tide returned to national prominence. Alabama developed a reputation as the most physical football team in the country and methodically dominated the competition. Saban produced the largest win increase from year one to year two in school history, as the Tide went from a seven-win team in 2007 to 12 wins in 2008.

Alabama swept through the 2008 regular season schedule with a 12-0 record, moving to No. 1 in all of the polls and capturing the SEC Western Division Championship before falling late to Florida in a hard-fought SEC Championship Game. The team's efforts earned them a trip to the Allstate Sugar Bowl for the 13th time in school history. Saban was named the 2008 Home Depot Coach of the Year at the ESPN Awards Show and won several other national coach-of-the-year honors including the FWAA/Eddie Robinson, Associated Press, Sporting News, Walter Camp Football Foundation and Liberty Mutual.

Lessons learned from the 2007 season – which was capped with a win over Colorado in the Independence Bowl – no doubt carried into spring and summer preparations for the 2008 run. The win also continued an impressive streak for Saban as he has yet to have a losing season as a college head coach. Of the six losses in 2007, none was by more than seven points. In addition to an improvement in the win column from the year

prior, the 2008 signing class was rated by many analysts as the best in the country.

Off the field, the focus on academics by Saban and his staff made an immediate impact, as the 2007 team put together one of the finest academic fall semesters in school history. The freshman class set a solid foundation for their future at Alabama as they led the way with an impressive combined grade-point average of 3.10 in the fall.

Before arriving in Tuscaloosa, Saban's most recent college head coaching stint was a fiveseason run at LSU that produced a record of 48-16 (.750), one national championship (2003), two Southeastern Conference championships, three SEC Western Division championships, and a 3-2 record in bowl games with two Sugar Bowl victories and a Peach Bowl win. LSU constructed a 28-12 (.700) record against SEC opponents under Saban's guidance. He was named the 2003 National Coach of the Year by the Associated Press and earned both the Paul W. "Bear" Bryant National Coach of the Year Award and the Eddie Robinson Coach of the Year Award by the Football Writers Association of America. Saban was named SEC Coach of the Year twice (by The Birmingham News in 2001 and by the Associated Press in 2003) while at LSU.

Saban took over the Alabama program after serving two seasons at the helm of the Miami Dolphins. Saban's teams showed marked improvement over the unit he inherited. Taking over a team that finished 4-12 in 2004, Saban led the 2005 Dolphins to a 9-7 record, the third-biggest turnaround in the NFL that season and the second-highest victory turnaround for a Dolphins team in any non-strike season. Most impressively, the Dolphins finished 2005 on a six-game winning streak to end the year, the longest streak in the NFL that season.

Prior to his stint at Miami, Saban's impact on the LSU program transcended the success

ROLLTIDE.COM

on the field. His commitment to building the total program, placing education first and instilling discipline with responsibility on and off the field transformed the Tigers into a force on the national stage. LSU produced 84 Academic All-SEC honorees in Saban's five seasons, including 25 members of the 2003 national championship squad. LSU's graduation rate for football players improved dramatically under his watch and two players - offensive tackle Rodney Reed (2002 and 2003) and offensive lineman Rudy Niswanger (2004) - earned first team Academic All-America honors. Linebacker Bradie James earned a postgraduate scholarship from the National Football Foundation (2003).

Saban also spearheaded a \$15 million fundraising effort to construct a new academic center for student-athletes at LSU, and he and his players were active in community involvement in the Baton Rouge area, taking part in community service projects, visiting schools to mentor children, and taking time to visit local hospitals on a regular basis. More than 50 of Saban's LSU players earned their college degrees, in addition to 28 who were selected in the NFL draft (seven in both 2004 and 2006).

Named head coach at LSU on Nov. 30, 1999, Saban led an immediate turnaround of a program that had suffered through seven losing seasons during the 1990s. His 48 victories over five seasons ranked third among Division I-A head coaches during that time. Saban, Paul Dietzel and current LSU head coach Les Miles are the only coaches in the program's history to post multiple 10-win seasons. Saban, Dietzel and Bernie Moore are the only head coaches in Tiger history to win two SEC titles.

Saban's 2000 Tigers rebounded from two straight losing seasons to post an 8-4 record, capped by a 31-20 win over No. 15 Georgia Tech in the Peach Bowl. Victories over Tennessee and Mississippi State highlighted that season, along with a key road win at Ole Miss.

The 2001 Tigers improved to 10-3 overall and won the program's first outright SEC title since 1986 with a 31-20 win over second-ranked Tennessee in the SEC Championship Game. An impressive second half against the Volunteers was a trademark of Saban's coaching acumen, as LSU outscored the Vols 21-3 in the final half to erase a 17-10 deficit. They won the game despite the absence of starting quarterback Rohan Davey and

running back LaBrandon Toefield.

Sparked by one of the most prolific offenses in the nation, a unit that averaged 451.5 yards per game, the Tigers capped the 2001 season with a 47-34 defeat of Big Ten champion Illinois in the Sugar Bowl, LSU's first victory

in a New Year's Day bowl game since 1968.

Stifling defense was the trademark of the 2002 Tigers. LSU posted an 8-5 record and a second straight New Year's Day bowl appearance. The Tigers, who faced

"OUR MOST IMPORTANT GOAL IS TO HELP OUR PLAYERS DEVELOP A CAREER OFF THE FIELD BY GRADUATING FROM THE UNIVERSITY OF ALABAMA."



RECORD AS A COLLEGE HEAD COACH (210-61-1)

YEAR	SCHOOL	RECORD	POSTSEASON BOWL OR FINISH
1990	Toledo	9-2	Finished first in the Mid-American Conference
4005		, - 4	
1995	Michigan State	6-5-1	Independence Bowl
1996	Michigan State	6-6	Sun Bowl
1997	Michigan State	7-5	Aloha Bowl
1998	Michigan State	6-6	
1999	Michigan State	9-2	^Invited to Citrus Bowl
2000	LSU	8-4	Peach Bowl
2001	LSU	10-3	Sugar Bowl
2002	LSU	8-5	Cotton Bowl
2003	LSU	13-1	*BCS National Champions; SEC Champions; Sugar Bowl
2004	LSU	9-3	Capital One Bowl
2007	Alabama	7 / (2 /	ofter NCAA ruling) Independence Doub
2007	Alabama		after NCAA ruling) Independence Bowl
2008	Alabama	12-2	Sugar Bowl
2009	Alabama	14-0	*BCS National Champions; SEC Champions
2010	Alabama	10-3	Capital One Bowl
2011	Alabama	12-1	*BCS National Champions
2012	Alabama	13-1	*BCS National Champions; SEC Champions
2013	Alabama	11-2	Sugar Bowl
2014	Alabama	12-2	College Football Playoff; SEC Champions; Sugar Bowl
2015	Alabama	14-1	CFP National Champions; SEC Champions; Cotton Bowl
2016	Alabama	14-1	College Football Playoff; SEC Champions; Peach Bowl

^{*}Won the national championship • ^Saban did not coach in the bowl game



Texas in the Cotton Bowl, held opponents to under 275 yards per game through the season's first six games and scored a school-record 30 or more points in six straight games. LSU just missed winning a second consecutive SEC West title, as a last-minute comeback by Arkansas in the regular-season finale prevented LSU from another appearance in the SEC Championship Game. That LSU team overcame the midseason loss of starting quarterback Matt Mauck, free safety Damien James and Toefield in successive weeks to make a run at an SEC Western Division title.

Saban's philosophy of "out of yourself and into the team" paid huge dividends in 2003. The Tigers produced a 13-1 record, won their second SEC championship and earned the school's second national championship with a squad that was among the nation's most dominant on both sides of the line of scrimmage. The LSU offense scored a school-record 475 points (33.9 per game) while holding 13 of 14 opponents to fewer than 20 points. LSU's defense ranked first nationally in points allowed per game (11.0) and total defense (252.0 yards per game). After a 7-1 start, LSU ended the season with six dominating victories by an average margin of 35-10. An impressive 34-13 victory over Georgia in the 2003 SEC title game paved LSU's way to an appearance in the BCS Championship Game against top-ranked Oklahoma. The Tigers produced a dominant defensive effort against the Sooners in the Sugar Bowl, limiting the Sooners to 154 yards of total offense in a 21-14 victory.

Saban's final LSU team in 2004 overcame the loss of 13 players from the 2003 squad who went on to NFL rosters, posting a 9-3 record while producing the SEC's best rushing offense (200.7 yards per game). The Tiger defense ranked third nationally during the regular season in total defense (249.9 yards per game) and passing defense (145.4 yards per game), allowing only 15.9 points per contest.

Over its final six games, the 2004 LSU defense allowed only 12 points in the second half on the way to a berth in the Capital One Bowl against lowa – LSU's fourth consecutive January bowl berth (a first for the Tiger program).

Saban served as head coach at Michigan State from 1995-99, his second stint at the East Lansing school as he also spent 1983-87 as the Spartans' defensive coordinator/secondary coach. After playing in only one bowl game in the previous four years, Michigan State made four postseason appearances in Saban's five years at the helm. Saban led MSU to a 34-24-1 (.585) record.

In 1999, Saban led his final Spartans team to a No. 7 national ranking, finishing in a tie for second place in the Big Ten. The Spartans defeated Notre Dame, Michigan, Ohio State and Penn State in the same year for the first time since 1965 and recorded six wins at home for the first time since the 1912 season. The Spartans' performance that year landed them a spot in the Citrus Bowl. Michigan State led the Big Ten in rushing defense (77.0 ypg) and total defense (299.0 ypg) while ranking fifth nationally in rushing defense and 11th in total defense. The MSU offense averaged 31.0 points per game.

Saban was the first coach in school history to put the Spartans in postseason bowl games in each of his first three seasons – as he led Michigan State to the Independence Bowl in 1995, the Sun Bowl in 1996 and the Aloha Bowl in 1997.

Before Michigan State, Saban spent four seasons (1991-94) as defensive coordinator with the Cleveland Browns under head coach Bill Belichick. The Browns went from allowing the most points (462) in the NFL prior to Saban's arrival to allowing the fewest points (204) in the league in 1994, the sixth-fewest points surrendered in NFL history at the time. In each of Saban's four years guiding the Browns defense, they never permitted an average of more than 19.2 points per game. He built a reputation as one of the finest defensive coaches in the league and also was heavily involved in the team's player personnel and scouting process.

Saban's first head coaching position came at the University of Toledo in 1990, as he guided the Rockets to a record of 9-2 that year, finishing as co-champions of the Mid-American Conference. The Rockets ranked among the NCAA leaders in both total defense (12th at 284.8 ypg) and scoring defense (16th at 16.2 ppg) and missed posting an undefeated record by a mere five points.

Saban joined Toledo after serving as secondary coach with the Houston Oilers for two seasons under Jerry Glanville (1988-89), his first NFL coaching position. He quickly made an impact on the Oilers defense, as the team's secondary tied for fourth in the AFC in 1988 with 21 interceptions and then tied for second in the conference in 1989 with 22 picks.

In his first stint at Michigan State, Saban served as secondary coach and defensive coordinator under George Perles from 1983-87. Saban played an integral part in helping the Spartans make three postseason bowl appearances, including a Big Ten championship in 1987 and a 20-17 victory over Southern California in the 1988 Rose Bowl. Michigan State led the nation in rushing defense in 1987, (61.2 ypg) and ranked second in scoring defense (12.4 ppg).

A native of Fairmont, W. Va., Saban is a 1973

A native of Fairmont, W. Va., Saban is a 1973 graduate of Kent State University where he earned a bachelor's degree in business. He earned

a master's degree in sports administration from Kent State in 1975. Born Oct. 31, 1951, Saban and his wife, the former Terry Constable, have two children, Nicholas and Kristen. They have been married for 44 years and are enjoying the company of their granddaughter, Amélie, a daughter-in-law Kelsé and son-in-law Adam Setas.

Saban co-authored "Tiger Turnaround" in 2001, documenting his first two years at LSU. He then co-authored "How Good Do You Want to Be?" in 2005, a book that offers real-life principles for success at work and at home.

In addition to their work as fundraisers for LSU's Student-Athlete Academic Center, the Sabans supported several charitable and civic projects in Louisiana. The largest of those efforts was with the Children's Miracle Network, for which Terry and Nick Saban raised more than \$100,000 per year.

At Michigan State, the Sabans started the Nick's Kids Foundation, which they have continued in Tuscaloosa, a vibrant example of their continuing concern for disadvantaged children. Since Nick and Terry arrived in Tuscaloosa, nearly \$6 million has been distributed to students, teachers and children's causes at over 150 charities through the Nick's Kids Foundation. The Sabans also have played a big role in tornado relief efforts in Tuscaloosa and the surrounding areas. Immediately following the devastating storm on April 27, 2011, Nick and Terry visited shelters where they paid for and served meals to those in need. Through Nick's Kids, the Sabans joined with Project Team Up and Habitat for Humanity in helping to rebuild 15 homes lost in the tornado. After the Crimson Tide's 16th national championship in 2015, the Sabans began work on the 16th Habitat for Humanity home. With support and donations from the Sabans, St. Francis Catholic Church broke ground on the Saban Catholic Student Center. In receiving the 2008 Liberty Mutual Coach of the Year Award, Saban was awarded a \$50,000 gift at the A-Day Game. He designated the gift for Nick's Kids, as well as an additional \$20,000 gift for The University of Alabama scholarship fund. In June of 2008, the Sabans announced a \$1 million gift to benefit Alabama's first-generation scholarship program. The gift has a special meaning to the Sabans, as both Nick and Terry were firstgeneration graduates.

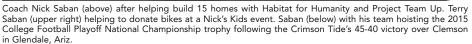


Saban with 2015 Heisman Trophy winner Derrick Henry.



Saban and 2009 Heisman Trophy winner Mark Ingram.








"WHEN WE TRAVEL THROUGHOUT THE STATE, WE RECOGNIZE NAMES AND FACES WHO SHARE THE SAME GOAL: TO MAKE THE UNIVERSITY OF ALABAMA THE VERY BEST IT CAN BE IN EVERY REGARD, ON THE FIELD, IN THE CLASS-ROOM AND IN THE EYES OF THE NATION ONE DAY AT A TIME. THANK YOU TO ALL OF THE SUPPORTERS AND THE UNIVERSITY OF ALABAMA COMMUNITY. ROLL TIDE!"

— TERRY SABAN





Derrick Ansley is in his second season on Nick Saban's Crimson Tide coaching staff as the defensive backs coach after rejoining the staff on Feb. 10, 2016.

He had spent the previous four seasons as a secondary coach at Tennessee (2012) and Kentucky (2013-15) after a two-year stint as a graduate assistant for Alabama during the 2010 and 2011 seasons

Ansley inherited a talented group in the Alabama secondary for 2016. They helped lead the nation's top-ranked scoring defense (13.0 ppg) and No. 2 total defense (261.8 ypg). His unit was ninth nationally and second in the SEC in pass efficiency defense and 24th in passing yards allowed.

Senior safety Eddie Jackson led the way until being injured in the eighth game of the season. His play in those games still earned him second team All-SEC recognition. Minkah Fitzpatrick, who started all 15 games in 2016, earned first team All-SEC honors and consensus All-America accolades after moving to safety from corner to replace Jackson. He finished with 56 tackles, a team-high six interceptions and seven pass breakups while taking two interceptions back for touchdowns to give him the Alabama record with four in on only two seasons. Corner Marlon Humphrey earned first team All-America honors from the FWAA after finishing with 33 tackles and two interceptions. Ronnie Harrison manned the free safety spot and was second on the team in tackles with 70, while Anthony Averett turned in a strong season at the other corner.

Ansley spent three seasons at the University of Kentucky as the cornerbacks coach (2013-14), secondary coach (2015) and was promoted to co-defensive coordinator for the 2016 season before accepting the position with the Crimson Tide

Ansley, who served as a defensive graduate assistant at Alabama during the 2010 and 2011 seasons, helped the UK defense record a school-record six defensive touchdowns while creating 23 turnovers that ranked second in the SEC in 2015.

He joined the Wildcats' staff after spending the 2012 season as the defensive backs coach at Tennessee, where he helped the Volunteers improve their national ranking in interceptions



by 30 places. He went to UT in February of 2012 after accepting the position of defensive backs coach at Central Florida in December of 2011.

Ansley's two seasons as a graduate assistant in Tuscaloosa saw Alabama produce a 22-4 record and the 2011 BCS National Championship. The Crimson Tide went 10-3 in his first season at the Capstone, punctuated by a win over Michigan State in the Capital One Bowl. The Tide went 12-1 to claim the national championship in 2011, featuring the nation's best defense, which ranked No. 1 nationally in scoring defense, total defense, pass defense and pass efficiency defense. He worked with All-Americans Mark Barron, Dre Kirkpatrick and DeQuan Menzie during his time at Alabama.

He spent five seasons coaching at NCAA Division III Huntingdon College in Montgomery, Ala., before taking the graduate assistant position at Alabama. During his tenure with the Hawks, Ansley helped guide the team to its first winning season and the school's first playoff appearance. Huntingdon produced a winning record in four of the five seasons he was on staff with two eight-win campaigns.

The year before Ansley got to Huntingdon, the team had 12 interceptions and 23 pass breakups. Those numbers improved to 15 interceptions and 44 pass breakups in year one. In Ansley's final season with Huntington, the Hawks had 22 interceptions and an impressive 56 pass breakups.

Ansley starred on the gridiron at Troy University in the early 2000s, starting 40 consecutive games for the Trojans. A defensive back by trade, he finished third in the nation in interceptions as a junior in 2003 with nine picks. Ansley then garnered first team All-Sun Belt Conference honors as a senior in 2004, Troy's first season in the league.

He graduated in 2005 from Troy with a bachelor's degree in broadcast journalism and worked toward a master's degree in sports management in the human environmental sciences college during his time as a graduate assistant at Alabama.

A native of Tallassee, Ala., Ansley and his wife, Alaea, have a daughter, Selena.





Burton Burns is in his 11th season with the Alabama Crimson Tide football program in 2017 as associate head coach and running backs coach. The New Orleans native is regarded as one of the best assistant coaches in college football and was named the Football Scoop Running Backs Coach of the Year following the 2008 season. Burns was also named one of the nation's top recruiters in all of college sports in 2011 by ESPN The Magazine.

Over 20 seasons as a college assistant, Burns has produced versatile running backs who have been effective in every phase of the game. His players have proven to be equally effective on the ground and in the passing game. Few in college football can say they have coached a Heisman Trophy finalist, but Burns can claim a trio dating back to the 2009 season, including the 2009 recipient Mark Ingram, 2011 finalist Trent Richardson and 2015 winner Derrick Henry.

Burns developed a trio of talented backs in 2016 with Damien Harris leading the team with 1 037 vards while

Burns developed a trio of talented backs in 2016 with Damien Harris leading the team with 1,037 yards while averaging 7.1 yards per carry. Sophomore Bo Scarbrough came on strong at the end of the season to finish with 812 yards and 11 touchdowns on 125 carries. True freshman Josh Jacobs had 567 yards and four scores. He also spent the 2016 season as the Tide's special teams coordinator, helping Eddie Jackson post one of the highest punt return averages in school history, while punter JK Scott ranked fourth nationally in punting at 47.2 yards per kick.

the 2016 season as the Tide's special teams coordinator, helping Eddie Jackson post one of the highest punt return averages in school history, while punter JK Scott ranked fourth nationally in punting at 47.2 yards per kick. In 2015, Henry stepped into the starting role and lourished with a school- and SEC-record 2,219 yards on 395 carries and 28 rushing touchdowns. His 2,219 yards were the fifth-most in a single season in college football history. He also became just the third back in league history to record four 200-yard rushing games, while setting the Alabama record for 100-yard rushing games with 10. Henry also became the second Tide player to win the Doak Walker and Maxwell Awards and the first Tide player to capture the Walter Camp Player of the Year.

Burns had a pair of running backs on the cusp of 1,000 rushing yards in 2014 with Henry leading the team with 990 yards, while junior T.J. Yeldon finished with 979 yards on the ground. The pair both finished with 11 rushing touchdowns apiece, while Jalston Fowler excelled in his role at fullback, becoming the top fullback prospect in the 2015 NFL Draft. The Tide averaged 206.6 rushing yards per game in 2014.

He turned in another masterful coaching job in 2013 with Yeldon cracking the 1,000-yard barrier as the back accumulated 1,235 yards and 14 touchdowns while backup sophomore Kenyan Drake accounted for 694 yards and eight scores, and Henry produced 382 yards on just 35 carries as a true freshman. Alabama ranked 25th nationally and fourth in the SEC in rushing offense, averaging 205.6 yards per game. Eddie Lacy, a second-round draft pick by Green Bay in 2013, earned NFL Rookie of the Year honors, rushing for 1,178 yards and 11 scores.

As injuries hammered away at the Tide's depth at running back in 2012, Lacy and Yeldon stepped to the forefront and combined to rush for 2,430 yards and 29 rushing touchdowns (32 total touchdowns). The pair became the first Alabama running backs to rush for more than 1,000 yards in the same season. UA ranked 16th nationally in rushing and second in the SEC with an average of 227.5 yards per game.

Under Burns, the 2011 Crimson Tide rushing offense

Under Burns, the 2011 Črimson Tide rushing offense ranked 16th in the nation and first in the Southeastern Conference, collecting 214.5 yards per game. In addition to being a Heisman Trophy finalist, Richardson became



the first Alabama player to win the Doak Walker Award as the nation's top running back. He was named the SEC Offensive Player of the Year, ranking fifth in the nation and first in the league with 129.2 yards on the ground per game. Richardson's 21 rushing touchdowns set the school record and tied for second in SEC history. He equaled the school and SEC record with 24 total touchdowns.

school and SEC record with 24 total touchdowns. In 2010, Alabama's ground game accumulated 2,378 yards to rank 29th in the country. Playing in only 11 games each, Ingram led the way with 875 yards and 13 scores followed by Richardson's 700 yards with six touchdowns. With two scores against Michigan State in the Capital One Bowl, Ingram set the Alabama career rushing touchdown record at 42. He finished his career fourth on the rushing yardage list with 3,261 yards in three seasons.

Under Burns' guidance in 2009, Ingram was awarded Alabama's first Heisman Trophy and earned unanimous All-America honors. Ingram set the school's single-season rushing record with 1,658 yards and 17 touchdowns while adding 32 receptions for 334 yards and three scores. Richardson, a true freshman, was the team's second-leading rusher (642 yards, 6 TD) and was a Freshman All-SEC selection. In the BCS National Championship Game against Texas, Ingram and Richardson both rushed for 100-plus yards to help lead Alabama to the school's 13th national title.


Burns also developed one of the nation's strongest running games in 2008, as Alabama finished third in the SEC and 30th nationally with an average of 184.6 rushing yards per game. Glen Coffee, a first team All-SEC selection and third-round draft pick of the San Francisco 49ers, led the way with 1,383 yards on the ground. Ingram rushed for 728 yards and earned Freshman All-SEC honors.

In his first year at Alabama (2007), Burns helped tailback Terry Grant set school records for rushing yards (891) and touchdowns (8) by a freshman. Grant was a three-time SEC Freshman of the Week honoree and was named to the Freshman All-SEC Team as well as Sporting News Freshman All-America team (honorable mention).

An assistant coach at Clemson for eight seasons before coming to Alabama, Burns was a major factor in producing six of the top-10 offenses in Clemson history. As running backs coach for the Tigers, Burns tutored star runners such as 2005 ACC Rookie of the Year James Davis, 2006 freshman record-setter C.J. Spiller, Reggie Merriweather, Travis Zachery and Duane Coleman at Clemson, plus former New York Jets back Jerald Sowell at Tulane. In 2006, Davis led the Tigers with 1,187 rushing yards on 203 carries and scored 17 touchdowns, while Spiller had 938 rushing yards and 10 touchdowns. The Tigers averaged 5.7 yards per carry during the 2006 regular season.

Burns spent eight seasons with head coach Tommy Bowden at Clemson, after a four-year stint at Tulane that concluded with a 12-0 season in 1998. He logged nine seasons as assistant head coach and offensive coordinator at Saint Augustine High School in New Orleans before joining Bowden's staff at Tulane. Burns helped lead Saint Augustine to district titles in 1987, 1992 and 1993, his second stint at the school. His first experience as a coach also was at Saint Augustine, where he served as an assistant from 1977-79 and helped the school win three other district championships on the way to consecutive state titles in 1978-79. Burns also coached at New Orleans' Booker T. Washington High School in 1980 before a five-year stint as an assistant coach at Southern University in Baton Rouge, La., from 1981-85.

1980 before a five-year stint as an assistant coach at Southern University in Baton Rouge, La., from 1981-85. As a player, Burns played fullback (1971-75) at Nebraska under head coach Tom Osborne. A member of three Cornhusker teams that won at least nine games, Burns participated in the Orange Bowl, Cotton Bowl and Sugar Bowl. He earned a bachelor's degree in education from Nebraska in 1976. Burns is married to the former Connie Winder. The couple has three daughters, Amber, Christy and Erin, and a son, Damon. They have one granddaughter, Kendal Mackenzie, one grandson, Braylon, and a son-in-law, Sylvester Anderson.





Brian Daboll was tapped to coordinate the Alabama offense by head coach Nick Saban in February of 2017 after spending 17 years coaching in the NFL, including four years as an offensive coordinator.

Daboll inherits an offense that returns six starters in 2017 after finishing 16th nationally in scoring at 38.8 points per game and averaged 455.3 yards per game last season. Starting quarterback Jalen Hurts returns after posting a 13-1 record as a starter during his true freshman season. He accounted for a school record 36 total touchdowns (23 passing, 13 rushing) and finished second in single-season total offense with 3,734 yards (2,780 passing and 954 rushing). The Tide also brings back its leading rushers in juniors Damien Harris (1,037 yards) and Bo Scarbrough (812 yards, 11 TDs). Junior Calvin Ridley comes back to anchor the wide receiving corps, boasting 161 receptions in his first two seasons for 1,814 yards and 14 touchdowns.

Daboll comes to Tuscaloosa after spending the past four seasons with the New England Patriots and fresh off of a Super Bowl LI victory at the conclusion of the 2016 season. He coached tight ends for two seasons, offensive line for one and was an offensive assistant for one in his second stint with the Patriots. He coached their wide receivers from 2002-06 and was a defensive assistant for head coach Bill Belichick in 2000-01.

He coached Rob Gronkowski to Associated Press first team All-Pro honors following the 2014 and 2015 seasons while tutoring Martellus Bennett (55 rec., 701 yards, 7 TDs) and Gronkowski (25 rec., 540 yards, 3 TDs) to impressive seasons in 2016. He returned to the Patriots for the 2013 season after serving as the offensive coordinator for the Kansas City Chiefs in 2012.

Daboll joined Kansas City after spending the 2011 season as the offensive coordinator with the Miami Dolphins. He worked with head coach Romeo Crennel and general manager Scott Pioli with in 2012 as the Chiefs produced one of the NFL's best rushing attacks. Jamaal Charles finished fourth in the NFL in rushing with 1,509 yards and five touchdowns while averaging 5.3 yards per carry on his way to Pro Bowl honors.

During his season with the Dolphins in 2011, Miami produced a 1,000-yard rusher and a



1,000-yard receiver for the first time in franchise history. Running back Reggie Bush picked up 1,086 yards on 216 carries and had five 100-yard rushing performances. WR Brandon Marshall caught a team-high 81 passes for 1,214 yards and recorded five 100-yard receiving games en route to a Pro Bowl appearance for the AFC squad. The Dolphins offense improved from 30th in the league the year before Daboll arrived to 20th during his one season as the coordinator.

He served as Cleveland's offensive coordinator during the 2009 and 2010 seasons. The Browns offense saw dramatic improvement in the second half of the 2009 season. Cleveland scored 11.1 more points per game, was 20.8 percent better in the red zone, converted on 14.7 percent more third downs, averaged 1.9 fewer turnovers per game and accounted for 3:21 more time of possession during the final eight games of the season. The 2010 season saw the Browns improve 12 spots to rank eighth in the NFL in rushing offense, averaging 130.4 yards per game.

Daboll coached quarterbacks during his two seasons (2007-08) with the New York Jets. He helped Hall of Fame quarterback Brett Favre pick up the Jets offense after the signal-calller came out of retirement. In his one season under Daboll, Favre captured a Pro Bowl berth for the AFC squad and had the second-highest completion percentage of his career and fifth-highest completion percentage in the NFL (65.7). Daboll also helped the Jets improve from the NFL's 25th ranked scoring offense in his first season to No. 9 in season two, averaging 25.3 points per game.

Daboll spent a total of 11 seasons in New England and helped the team to five Super Bowl titles (XXXVI, XXXVIII, XXXIX, XLIX and LI). During his tenure in New England, he helped WR Deion Branch earn Super Bowl XXXIX MVP honors in the Patriots' win against Philadelphia following the 2004 season. Branch became the first wide receiver to win the honor since San Francisco's Jerry Rice in Super Bowl XXIII after the 1988 season.

Prior to entering the NFL ranks, Daboll spent one year (1997) as a volunteer assistant at the College of William & Mary before serving two seasons (1998-99) as a graduate assistant for Nick Saban at Michigan State.

A 1997 graduate of the University of Rochester, Daboll was a two-year starter for the YellowJackets at safety. He and his wife Beth have five children, Mark, Christian, Aiden, Haven and Avery.





Karl Dunbar joined head coach Nick Saban's Alabama coaching staff as the defensive line coach in May of 2016 after spending the previous 10 years in the National Football League and began his second year in 2017.


Dunbar continued the development of one of the best defensive fronts in the nation. Led by senior defensive end Jonathan Allen, the Crimson Tide was tops the nation in rushing defense (63.9 ypg) and was fourth in sacks (3.60 pg). He also helped Allen earn a multitude of national honors, receiving the Nagurski Trophy and Bednarik Award as the nation's Defensive Player of the Year, the Ted Hendricks Award, which goes the top defensive end. The SEC Defensive Player of the Year finished with 69 tackles, 10.5 sacks, 16 tackles for loss (-94 yards), a team-high 15 quarterback hurries and three fumble returns – two for touchdowns – for 115 yards.

Dalvin Tomlinson also turned in a fantastic year with 62 tackles, 3.0 sacks, four pass breakups and seven quarterback hurries. Nose guard Da'Ron Payne was key in stopping the run and pushing the pocket up the middle with 36 tackles, 3.5 tackles for loss, three quarterback hurries and a fumble return for a touchdown.

Dunbar took over a Crimson Tide defensive line that helped Alabama record the second-most sacks in school history in 2015 and the unit followed it up by topping that number with 54.

Dunbar spent 11 of his previous 12 years in the National Football League as a defensive line coach, most recently with the Buffalo Bills in 2015 under head coach Rex Ryan, where he tutored former Alabama great Marcell Dareus. It was the same position he held the previous three seasons under Ryan with the New York Jets from 2012-14. Prior to his time with Ryan in New York and Buffalo, Dunbar was the Minnesota Vikings defensive line coach from 2006-11 after also working as the Chicago Bears defensive line coach in 2004.

Dunbar helped the Jets make a quick transformation into one of the best rush defenses in the NFL, ranking third in 2013 and fifth in 2014. New York also finished the 2014 season with the No. 6 total defense in the league while ranking sixth in sacks. He coached defensive end Sheldon Richardson to All-Pro as well as Defensive Rookie of the Year honors in 2014 and defensive tackle Muhammad Wilkerson to second team All-Pro accolades in



During his time in Minnesota, the Vikings defense allowed the fewest rushing yards in the NFL (8,141) and led the league twice in sacks (2009 and 2011). The Vikings rush defense was the best in the NFL each season from 2006-08, marking the first time since the 1970 AFL-NFL merger that a team has ranked No. 1 in rushing defense three consecutive seasons. The Vikings were eighth in total defense in 2010 and second in rush defense in 2009 while ranking sixth in total defense that season.

Minnesota also led the league in sacks in 2009 and 2011, with defensive end Jared Allen earning All-Pro recognition for his 22 sacks in 2011. Allen was also an All-Pro pick in 2008 under Dunbar's guidance along with defensive tackle Kevin Williams. Williams was also picked to the All-Pro team in 2009 when he recorded six sacks, a forced fumble and seven pass deflections.

In his only season with the Bears, Dunbar helped a Chicago defense increase its sack total from 18 to 35 and its takeaways from 20 to 29, while also setting a modern franchise record for defensive touchdowns with six.

Dunbar has four years of college coaching experience on the defensive line prior to Alabama, working at LSU in 2005 and spending two years with Oklahoma State prior to that in 2002-03. He

got his start in college coaching at Nicholls State in 1998-99 as the Colonels' defensive line coach. He moved to LSU as a strength and conditioning coach for the 2000-01 seasons.

He helped LSU to an 11-2 record in 2005 and a win in the Chick-fil-A Peach Bowl as the Tigers defensive line coach. He guided defensive tackles Claude Wroten and Kyle Williams to first team All-SEC honors along a defensive front that helped LSU ranked third nationally in total defense (266.85 ypg) and scoring defense (14.23 ppg) while ranking sixth in rushing defense (91.54).

At Oklahoma State, Dunbar tutored defensive tackle Kevin Williams to first team All-Big 12 honors and helped him become the Cowboys first defensive lineman selected in the first round of the NFL Draft in 17 years.

Dunbar's is a native of Opelousas, La., and played collegiately at LSU, where he was an eighth round draft pick of the Pittsburgh Steelers. He spent three years in the NFL, playing for the New Orleans Saints in 1993 and the Arizona Cardinals in 1994-95.

Dunbar graduated from LSU in 1992 with a bachelor's degree in criminal justice. He and his wife, Pamela, have three children, Karmichael MacKenzie II, Mickel Angelle and Nickolette Alyse.





Brent Key begins his second season on Nick Saban's coaching staff at Alabama after joining the Crimson Tide in February of 2016 to coach the offensive line.

His offensive line unit was named a finalist for the Joe Moore Award in 2016, which is given annually to the nation's top offensive front. The group was led by Outland Trophy winner Cam Robinson, who was a unanimous first team All-America selection. The Alabama offensive line helped the Tide rank second in the SEC and 12th nationally in rushing offense, averaging 245.0 yards per game. The Tide offensive line helped provide time and open holes for the nation's No. 16 scoring offense at 38.6 points per game and No. 4 total offense at 455.3 yards per game. They allowed just 1.60 sacks per game with true freshman Jonah Williams at right tackle, a SEC All-Freshman and second-team All-SEC selection. Bradley Bozeman turned in a solid year at center while Ross Pierschbacher started all 15 games at guard and earned second-team All-SEC.

Prior to joining the Alabama staff, Key spent the 11 prior seasons as an assistant coach at Central Florida, including the 2015 season as the Knights' offensive coordinator and running backs coach. He originally started as a graduate assistant at UCF in 2005

Key was Central Florida's offensive line coach for six seasons (2009-14), holding the title of assistant head coach from 2012-14. He also served six seasons as the Knights' recruiting coordinator (2007, 2010-14). Key coached the tight ends from 2006-08 and added the role of special teams coordinator for the 2008 campaign.

In 2012, 2013 and 2014, Key was selected as a national nominee for the Broyles Award, which is given out to the top assistant coach in college football. Key coached eight players to 16 all-conference selections during his time as the offensive line coach for the Knights. Jah Reid was a third-round pick in the 2011 NFL Draft and three more linemen have signed NFL free-agent contracts since leaving Orlando.

During Key's time in Orlando, the Knights participated in seven bowl games and won four



conference titles (2007, 2010, 2013 and 2014). Central Florida went 12-1 in 2013 and won the Tostitos Fiesta Bowl to finish No. 10 in the final rankings. Along the way, UCF earned its first two wins over top-10 teams (No. 6/5 Baylor and No. 8/6 Louisville), and did not allow a sack against Penn State, Louisville, Connecticut and Baylor.

The UCF offensive line in 2013 paved the way for an offensive unit that averaged 441.5 yards and 34.6 points per game, two of the highest marks in program history. It also helped provide plenty of protection for quarterback Blake Bortles, who would be named The American Conference's Offensive Player of the Year.

Key took over the offensive line for Central Florida at the start of the 2009 season and the progress the Knights' line made was evident. UCF improved from 229.5 yards per game in 2008 to 340.8 in 2009, one of the five largest jumps in the nation that season.

While coaching tight ends for the Knights from 2006-08, Key helped tight end Mike Merritt develop into an NFL prospect. Merritt had 14 catches for 161 yards as a senior in 2007 and was a seventh-round selection of the

Kansas City Chiefs in the 2008 National Football League Draft.


A standout player at Georgia Tech under George O'Leary, Key was a four-year starter (1997-2000) for the Yellow Jackets at right guard. During his career, he helped Georgia Tech rank in the top three in the Atlantic Coast Conference in rushing all four years.

Key started 44 games for the Yellow Jackets and was part of a senior class that earned four straight bowl berths, a first for the program since the 1950s. During Key's sophomore year in 1998, Georgia Tech went 10-2, earned a share of the ACC title and participated in the Gator Bowl. He was selected All-ACC as a senior in 2000.

He began his coaching career at Georgia Tech in 2001 as the offensive graduate assistant coach under O'Leary. Prior to joining the staff at UCF, he worked at Western Carolina in 2004, coaching the tight ends and running backs.

A native of Trussville, Ala., Key earned All-State honors at Hewitt-Trussville High School. Key graduated from Georgia Tech in 2001 with a degree in management. He is married to the former Danielle Cumm.





Michael Locksley joined Nick Saban's staff at The University of Alabama in January of 2017 as the Crimson Tide's co-offensive coordinator and wide receivers coach.

Locksley spent the 2016 season on the Crimson Tide's staff as an offensive analyst. He previously served as the interim head coach at the University of Maryland for the final six games of the 2015 season. Prior to that he served as the Terrapins offensive coordinator and quarterbacks coach from 2012-15. Locksley also served as the head coach at the University of New Mexico from 2009-11.


He will inherit a talented group in 2017 with the return of junior Calvin Ridley, who boasts 161 catches and 1,814 receiving yards in his first two seasons. The Crimson Tide also welcome back Cam Sims and Trevon Diggs along with Robert Foster and Derek Kief.

Locksley is known for strong recruiting skills. He was listed as a top-25 recruiter in the nation three different times (2003, 2005, 2006) and was a finalist for 2007 recruiter of the year by Rivals. com. He also engineered top-10 recruiting classes during each of his two seasons (2003-04) as running backs coach and recruiting coordinator at the University of Florida.

During his time as Maryland's offensive coordinator, the Terrapins produced balanced and effective results. Locksley's attack was orchestrated by quarterback C.J. Brown, who became Maryland's all-time leader in touchdowns responsible for with 58 after totaling 13 passing touchdowns and eight rushing touchdowns in 2014. He successfully utilized the talent on the outside with wide receiver Stefon Diggs hauling in 62 passes for 792 yards and five touchdowns and earning second team All-Big Ten honors.

In 2013, Locksley guided an offense that eclipsed 5,000 yards (5,160) for only the fourth time in program history and the first time since 2003. The passing game excelled totaling 3,231 yards, the third-highest total in school history.

A veteran coach with over 20 years of experience Locksley, also served as the offensive coordinator at the University of Illinois from 2005-08. The Illini went from No. 72 nationally in total offense in 2005 to 19th following the 2008 season. They led the Big Ten in rushing in 2006 and 2007 and then led the league in passing in 2008. The rushing attack was twice ranked in



the top-10 nationally (No. 10 in 2006; No. 5 in 2007).

Under Locksley's offense, wide receiver Arrelious Benn was a first team all-conference pick as a sophomore in 2008 after leading the league in receiving yards (1,055). He went on to become a second-round pick of the Tampa Bay Buccaneers in the 2010 NFL Draft.

The 2007 Illinois offense became just the third unit in school history to surpass the 5,000-yard mark and first to top 3,000 rushing yards. Led by Big Ten Offensive Player of the Year Rashard Mendenhall, the Illini led the league in rushing for the second straight year and finished fifth nationally at 256.7 yards a game.

Illinois played USC in the 2008 Rose Bowl and finished the season ranked 18th in the nation in the ESPN/USA Today Coaches' poll and 20th by the Associated Press following a 9-4 season. In 2006, Locksley led an Illinois offense that paced the Big Ten and ranked 10th in the nation in rushing, averaging 188.8 yards.

Locksley spent the 2003 and 2004 seasons at the University of Florida as the running backs coach and recruiting coordinator. In 2004, Gators' running back Ciatrick Fason led the SEC and ranked 19th in the NCAA in rushing (105.6 yards a game) on his way to second-team all-league honors.


In his first stint at Maryland from 1997-2002, Locksley enjoyed success both recruiting and grooming players in College Park. He oversaw the running backs during his entire tenure, including the final five as recruiting coordinator. Three different running backs - Chris Downs, Bruce Perry and LaMont Jordan - gained more than 1,000 yards and were named first-team All-Atlantic Coast Conference.

He began his coaching career at Towson in 1992 where he coached defensive backs and special teams, followed by two seasons at the U.S. Naval Prep School. He coached outside linebackers at the University of the Pacific in 1995 and then coached wide receivers and tight ends at Army in 1996.

A native of Washington D.C., Locksley played safety at Towson University, where he was the team's defensive MVP as a senior in 1991. He finished his career ranked 19th on the school's all-time tackles list and graduated with a bachelor's degree in business administration and marketing.

Locksley and his wife, Kia, have four children: three sons, Mike, Jr., Meiko and Kai, and one daughter, Kori.





Tosh Lupoi is in third season at the Capstone after joining head coach Nick Saban's staff in 2015 as the outside linebackers coach. He added the title of co-defensive coordinator prior to the 2016 season. He served as an analyst for the Crimson Tide during the 2014 season after spending the previous six years at California and Washington.

In 2016, Lupoi helped coordinate a defense that led the nation in scoring (13.0 ppg) and rushing defense (63.9 ypg), while ranking second in total defense (261.8 ypg) and ninth in pass efficiency defense (106.47). The unit also added a nation's best 11 defensive touchdowns.

Lupoi's unit returned several experienced veterans at outside linebacker including seniors Tim Williams and Ryan Anderson and they turned in fantastic final campaigns, combining for 35.0 tackles for loss, 18 sacks and 22 quarterback hurries. Anderson earned first team All-SEC honors from the Associated Press and Williams was a second team All-American by the same outlet. Anderson finished with 61 total tackles, an interception return for a touchdown in the Peach Bowl and 10 hurries to go along with a team-best 19 tackles for loss, which is tied for the fifth most in school history, and nine sacks. Williams had 16 tackles for loss while finishing with nine sacks. Christian Miller added 16 tackles and two sacks while Anfernee Jennings contributed 19 tackles, 2.0 tackles for loss and true freshman Terrell Hall pitched in with 11 stops and a sack.

In Lupoi's first year with the outside linebackers in 2015, the Crimson Tide recorded the most sacks during the Saban era with 53, which ranked third nationally and was the second most in school history. The outside linebackers notched 22.5 by themselves, led by Williams' 10.5. Denzel Devall and Dillon Lee started at the jack and sam linebacker spots with Williams, Anderson and Rashaan Evans coming off the bench to provide a spark.

Lupoi had previous experience in the 3-4 defense as an assistant coach at California and Washington, where he was responsible for coaching the defensive line as well as one of the outside linebacker positions.

Lupoi was an analyst for the defense during the 2014 season for the Crimson Tide. Prior to that role, he served as the defensive line coach and defensive run game coordinator at Washington in 2012 and 2013. The Huskies ranked fourth in the country in sacks per game



(3.15) in 2013 while ranking among the top four in the Pac-12 both years in scoring defense.

Two of the players he coached at UW during that time earned All-America honors that season in outside linebacker Hau'oli Kikaha and defensive lineman Danny Shelton. Kikaha led the country with 19 sacks in 2013 while Shelton was tops among all interior defensive lineman with nine sacks on the season. Shelton would go on to be the 12th overall selection in the first round of the 2015 NFL Draft by the Cleveland Browns.

Lupoi was the defensive line coach at California for four years, becoming the youngest full-time coach in Cal history when he joined the staff at the age of 26 in 2008. The Golden Bears led the Pac-12 in total defense in 2011, allowing just 332.9 yards per game. They were third in sacks that year with 34 and gave up the fewest first downs per game (17.4) and fewest passing yards per game (204.2). California also led the conference in defense and ranked among the top 25 nationally in per-game averages for sacks, total defense and pass defense.

Lupoi was the Rivals Recruiter of the Year in 2010 and helped sign California classes that ranked No. 11 nationally in 2011 and No. 14 in 2010. He helped develop multiple NFL draft picks during his tenure at Cal, including future first-round selections Cameron Jordan and Tyson Alualu.

As a player, Lupoi was a defensive lineman for Cal from 2000-05. He led the Bears' defensive line in tackles in 2003 and earned Pac-10 All-Academic recognition in 2005. He graduated with a bachelor's degree in American studies in 2005 and completed coursework toward a master's in education.

Lupoi played high school football at De La Salle High School in Concord, Calif., one of the most successful programs in the history of prep football, where he earned All-State honors and won a national title. His father, John Lupoi, played collegiate football at Brigham Young and was later a part-time assistant coach at California. He is married to the former Jordan Pelluer.





Joe Pannunzio returned to the Alabama staff in 2017 as the Crimson Tide's special teams coordinator and tight ends coach after a four-year stint as the program's director of football operations from 2011-14.

Pannunzio inherits junior tight end Hale Hentges and sophomore Miller Forristall for the 2017 season giving the Crimson Tide proven talent and depth at the position. On special teams, he must replace veteran placekicker Adam Griffith and four-year starting long snapper Cole Mazza, but returns first team All-American punter JK Scott. Scott has averaged 46.3 yards on 189 punts over the last three seasons. Alabama also welcomes back returners Trevon Diggs and Xavian Marks to bolster the Tide's special teams.

Pannunzio, who brings over 30 years of coaching experience to Tuscaloosa, returns to the Alabama program after spending the past two seasons as the Philadelphia Eagles' director of personnel operations.

Prior to joining Alabama in 2011, Pannunzio was the tight ends coach/special teams coordinator at the University of Miami (Fla.) from 2006-10. During his tenure with the Hurricanes, Pannunzio tutored players such as Greg Olsen (1st round Chicago, 2007), Jimmy Graham (3rd round New Orleans, 2010), Dedrick Epps (7th round San Diego, 2010) and punter Matt Bosher (6th round Atlanta, 2011). Miami made four bowl appearances in his five years in Coral Gables.

Pannunzio plucked Graham off the Hurricanes' basketball team after his basketball eligibility had expired. He helped groom him into a threat at tight end for Miami, catching 17 passes for 213 yards and five touchdowns in his only season on the gridiron before becoming an All-Pro tight end who has appeared in four Pro Bowls for the New Orleans Saints and Seattle Seahawks.

Olsen earned All-ACC honors under Pannunzio's guidance in 2006, catching 40 passes for 489 yards and a touchdown. Bosher was a three time All-ACC specialist for the



Canes (2008-2010), including being named a semifinalist for the Lou Groza Award (best placekicker) as a sophomore in 2008. He finished his career averaging over 40 yards per punt while making 84.9 percent of his career field goal attempts (45-of-53).

Pannunzio spent six years as the head coach at Murray State from 2000-05, leading the Racers to the 2002 Ohio Valley Championship with a 6-2 conference record and a berth in the NCAA I-AA playoffs. He joined Mike Gottfried, Frank Beamer and Houston Nutt as one of just four head coaches in school history to win a conference title. He posted a 30-37 record in his six years with Murray State.

Prior to becoming a head coach, Pannunzio spent five years working for Tommy Tuberville at Ole Miss (1995-98) and Auburn (1999) as the tight ends and special teams coach. He also served in the same capacity for four years under Jim Wacker at TCU (1991) and Minnesota (1992-94).


While at Ole Miss, Pannunzio helped the Rebels qualify for two bowl games. Ole Miss won the 1997 Motor City Bowl and followed that with a victory in 1998 Independence Bowl over Texas Tech. He coached tight end Kris Mangum for two seasons with the Rebels before he embarked on a 10 year NFL career with the Carolina Panthers.

In his second stint with Mesa (Colo.) College from 1987-90, Pannunzio worked as the offensive coordinator. He originally joined Mesa from 1982-84, when he coached the quarterbacks and wide receivers. During his seven years at Mesa, the team twice appeared in the NAIA National Championship game and once led the nation in total offense and scoring. Between those two periods, Pannunzio was the tight ends coach at Kansas from 1985-86.

A native of Pueblo, Colo., Pannunzio was a standout quarterback at Southern Colorado, earning honorable mention all-conference and in 1980. He also began his coaching career at his alma mater, working with wide receivers in 1981.

He and his wife, Rita, have two daughters, Angela Brown and Nico Segura, and a son, Mario. They have two grandsons, Michael Jo Brown, and son-in-laws Michael Brown and Jason Segura.





Jeremy Pruitt began his second stint on the Alabama coaching staff in 2016 as the Crimson Tide's defensive coordinator and returns for his second year in the position. Pruitt, a former defensive back with the Tide, also coaches the inside linebackers.

In his first season back in 2016, Pruitt coordinated a defense that led the nation in scoring defense (13.0 ppg) and rushing defense (63.9 ypg), while ranking second in total defense by two yards (261.8 ypg) and ranked ninth in pass efficiency defense (106.47). The Tide also led the nation in defensive touchdowns with 11. He tutored senior inside linebacker Reuben Foster to consensus first team All-America honors and the Butkus Award, which goes to the nation's top linebacker, while finishing with 115 tackles, 13 tackles for loss and five sacks. Junior Shaun Dion Hamilton also became a stalwart on the inside for the Tide in 2016, finishing with 64 tackles, nine tackles for loss and two interceptions before suffering a knee injury against Florida.

Pruitt joined the Alabama staff after spending two seasons as defensive coordinator/secondary coach at Georgia (2014-15). Pruitt's 2015 Georgia defense ranked seventh nationally in total defense, allowing 305.9 yards per game, led the nation in passing yards allowed per game (156.5 ypg), ranked third nationally in red zone defense (.676) and in first down defense (189), seventh nationally in pass efficiency defense (104.99) and eighth in scoring defense (16.9 ppg). In 2014, Pruitt's Georgia defense ranked 17th nationally in total defense (337.2 ypg), fourth in turnover margin (+1.23) and fifth in passing yards allowed (170.4 ypg).

Pruitt served as both defensive coordinator and defensive backs coach at Florida State in 2013 as part of a staff that led the Seminoles to an undefeated season and the 2013 national championship. That Seminole defense ended the season leading the nation in scoring defense (12.1 ppg), and ranking second in team passing efficiency defense (93.77), third in total defense (281.4 ypg), and 18th in rushing defense (124.8 ypg).

Pruitt previously served on the Crimson Tide staff for six seasons (2007-12), coaching the Tide defensive backs from 2010-12. In that role, Pruitt mentored several notable Crimson Tide stars including safety Mark Barron and cornerbacks Dre Kirkpatrick, DeQuan Menzie and Dee Milliner. Pruitt originally joined the Alabama staff as Director of Player Development in 2007.

His 2012 Tide secondary was led by Milliner, a first team All-American and top-10 pick in in the 2013 NFL Draft. Alabama ranked seventh nationally in pass efficiency defense while leading the nation in scoring and total defense en route to winning the SEC and a national championship. Milliner led all defensive backs in tackles with 54 while recording two interceptions and breaking up 20 passes. Ha Ha Clinton-Dix, another future first-round pick, led the team with five interceptions, while Vinnie Sunseri added 54 tackles and Robert Lester intercepted four passes.



The 2011 Alabama secondary was one of the best in the nation, boasting a pair of AFCA first team All-Americans in Barron, who was also a finalist for the Thorpe Award, and Menzie. Kirkpatrick made it three first team All-Americans in the secondary when he and Barron received that honor from the FWAA. Milliner also made significant contributions at corner and led the team with three interceptions on the season. Robert Lester, who started alongside Barron at safety, collected 39 total tackles, a pair of interceptions, five passes defended, one forced fumble and a blocked kick after leading the team in picks the year prior.

The defensive backfield had a lot of new faces on the field in 2010 with the loss of starters Javier Arenas (CB), Kareem Jackson (CB) and Justin Woodall (S) following the 2009 national championship. Under the tutelage of Pruitt, the young group came together quickly and helped Alabama lead the SEC in total defense, scoring defense and pass efficiency defense.

The 2010 secondary was anchored by Barron, who was named a first team FWAA All-American. He led the Tide with 75 tackles in 12 games in 2010, missing the Capital One Bowl with a shoulder injury. Lester also had a significant impact at safety, earning second-team Walter Camp All-American honors and ranking second nationally with eight interceptions. At corner, Kirkpatrick was a second-team All-SEC pick, while Milliner was a Freshman All-American and Freshman All-SEC selection.

Pruitt joined the Alabama staff as director of player development in 2007 after a successful stint as an assistant coach at Hoover (Ala.) High School. At Hoover, he served for three seasons as defensive backs coach with the final two as the defensive coordinator.

He tutored a defense that helped the Bucs reach the Class 6A State Championship in 2004, 2005 and 2006, winning titles in 2004 and 2005. Pruitt served as an assistant coach under his father, Dale Pruitt, at Fort Payne High School from 2001-03.


Pruitt began his coaching career as a student assistant coach at Alabama during the 1997 season, where he worked under defensive backs coach Curley Hallman. After one year on the UA staff, Pruitt joined his father's staff at Plainview High School as defensive backs coach and defensive coordinator in 1998 and 2000. He spent one season as defensive backs coach at the University of West Alabama, where he earned his bachelor's degree in 1999.

During his collegiate career, Pruitt played at both Middle Tennessee and Alabama. He began his career at Middle Tennessee under legendary coach Boots Donnelly, where he was a two-year starter at safety and cornerback for the Blue Raiders.

After his sophomore season, Pruitt transferred to Alabama where he spent two seasons under Gene Stallings. As a junior, Pruitt saw time in nine games and recorded seven tackles. As a senior, Pruitt played in seven games as a backup defensive back and was a member of Alabama's 1996 SEC Western Division Championship team that beat Michigan, 17-13, in the Outback Bowl in Tampa.

A two-time all-state defensive back, Pruitt helped Plainview High School to a 48-8 record during his four-year career. He earned all-state honors in both 1991 and 1992.

Pruitt is married to the former Casey East and they have three sons, Jayse, Ridge and Flynt.





The booming voice you hear leading a prepractice stretch or encouraging a Crimson Tide player to finish a workout session strong is that of Assistant Athletic Director for Strength and Conditioning Scott Cochran. The high-energy coach, who is a two-time national strength coach of the year, joined the Alabama staff in 2007 after spending three seasons with the New Orleans Hornets of the NBA as an assistant strength coach. Cochran has been on Nick Saban's staff for all five national titles, as he served as an assistant at LSU in 2003.

Cochran, in his 11th year at Alabama, is regarded nationally as one of the best in the area of strength and conditioning – and the performances of Alabama's players on the field prove that to be true. He received one of the highest honors in his field when he was named the 2011 Samson Strength & Conditioning Coach of the Year, as featured in American Football Quarterly. He earlier was named the Samson Strength & Conditioning Coach of the Year following the 2008 season.

Prior to the start of spring drills, Cochran implements Coach Saban's offseason workout plan, which includes the well-known "Fourth Quarter Program" – a very important step in helping Alabama players develop physically and prepare for the upcoming practices.

It is not a coincidence that through improvements off the field in strength and conditioning, Alabama has become known as one of the most physically dominant teams in the country. The main goal of the program is to win the fourth quarter and wear down the opponent as the game goes on. On the way to the 2009 national championship, Alabama did just that as they won the fourth quarter by an astounding scoring margin of 121-32. The Tide continued the trend of finishing in 2011, as it again dominated the fourth quarter en route to the program's second national championship in three years with a 111-18 fourth-quarter scoring margin.

Cochran oversees Alabama's 37,000-square-foot weight room that is one of the largest venues of its kind in the country. The \$9-million facility features 21,000-square feet on the first level and 16,000-square feet on the second level. The ground level is comprised of a weight room, highlighted by 20 combination racks that feature platforms built into the ground for



a level surface that provides a safer training environment. The weight room has a state-ofthe-art performance nutrition center to fuel Alabama student-athletes, plus physicians' offices and strength and conditioning offices.


While in the NBA with the Hornets from 2004-06, Cochran's duties included assisting with the exercise and strength conditioning programs to help players achieve and maintain optimal fitness throughout the NBA season. With the Hornets, he worked with NBA standouts Chris Paul, Baron Davis, David West and Tyson Chandler.

Prior to joining the Hornets staff, Cochran worked for his alma mater Louisiana State as an assistant strength coach in 2003 (13-1, BCS national champions) and 2004 (9-3, Capital

One Bowl). He was a graduate assistant in Baton Rouge from 2001-03. Cochran returned to LSU after starting his career in the strength and conditioning field at University Laboratory High School in Baton Rouge, La. He held that position from 1998-2001 before returning to LSU as a graduate assistant for all sports from 2001-03. Cochran then was hired on to the full-time staff for the 2003-04 season.

A native of New Orleans, Cochran received a bachelor's degree in kinesiology from LSU in 2001 and added a master's degree in sports management from LSU in 2003. Cochran was born on March 21, 1979, and is married to the former Cissy Schepens. They have three children, including one son, Beau, and two daughters, Savannah and Lucy.







Ellis Ponder begins his first year as Alabama's Director of Football Operations and his third year with the program. He was elevated to the director's role in February of 2017 after spending the 2015 and 2016 seasons as the Crimson Tide's associate director of football operations.

His primary role with the Crimson Tide is to oversee the day-to-day organizational and operational aspects of the Alabama football program.

During his two years as associate director of football operations, Ponder assisted with all team travel, logistics and the day-to-day operations of the football program.


Ponder, a native of Fairhope, Ala., spent the previous four years as an event director for the Bruno Event Team in Birmingham, Ala. He helped manage a wide array of sporting events during his time with the Bruno Event Team, including the Regions Tradition, which is a major on the PGA Champions Tour, the PGA Tour's BMW Championship.

During his time with the Bruno Event Team, he also helped organize and run the SEC Baseball Tournament, the SEC Women's Golf Championship, the SEC and NCAA Gymnastics Championships, the NCAA College Cup, CrossFit Games, the Honda Indy Grand Prix of Alabama, the Magic City Classic and a wide range of Alabama High School Athletic Association events across the state.

During his time in school at the Capstone, Ponder also served as a student assistant in the Crimson Tide football equipment room from 2006 through the spring of 2011. His last four years in the role he was assigned to offensive line coach Joe Pendry, assisting

at daily practices while also working the 2006 and 2007 Independence Bowls, the 2009 Sugar Bowl, 2010 BCS National Championship Game at the Rose Bowl and the 2011 Capital One Bowl.

Ponder holds two degrees from The University of Alabama, finishing his undergraduate degree in business administration in 2010 before completing his master's degree in marketing in 2011.



Bobby Williams, in his 10th season in Tuscaloosa, and his second as the special assistant to the head coach. He spent eight years in Tuscaloosa as the Crimson Tide's tight ends coach and special teams coordinator. A veteran coach with both college and NFL experience, Williams is a member of head coach Nick Saban's coaching staff for the fourth time in his career, also working together at Michigan State, LSU and with the Miami Dolohins.

The 2015 season saw tight end O.J. Howard rank third on the team with 602 receiving yards and tie for third in receptions with 38. Howard earned Offensive MVP honors in the College Football Playoff National Championship Game with five catches for 208 yards and two touchdowns. Placekicker Adam Griffith earned second team All-SEC honors after making 23-of-32 field goals and averaging 63.2 yards on kickoffs with a career-best 55 touchbacks. JK Scott averaged 44.2 yards per punt with 21 over 50 yards and 25 inside the 20-vard line.

inside the 20-yard line.


In 2014, Scott, a true freshman, was named a finalist for the Ray Guy Award and earned All-America honors after averaging 48.0 yards per punt to lead the nation. He led the NCAA in percentage of punts inside the 20-yard line (54.2 percent) and net punting (44.67). Adam Griffith, in his first year as the starting placekicker, hit 12-of-19 field goals. Christion Jones ranked 29th nationally and third in the SEC with an average of 25.0 yards. Howard led all tight ends with 15 receptions for 246 yards with Brian Vogler adding four catches for 18 yards and a score.

Williams' developed Howard into a freshman All-American and dangerous threat at tight end for the Crimson Tide as a true freshman. Howard averaged a team-best 19.2 yards per catch while grabbing two touchdowns. Williams' guidance also helped Vogler replace three-year starter Michael Williams at tight end with impressive results, while Jalston Fowler took over at h-back in the Tide offense. Vogler finished with eight catches for 71 yards and a touchdown, while Fowler was second on the team with five touchdown grabs on seven receptions. Senior punter Cody Mandell also flourished under Williams' tutelage with a school-record 47.1 yard punting average on 39 attempts, while leading the nation in net punting at 42.4 yards per punt. Christion Jones ranked second in the SEC in both kickoff and punt returns, while Cade Foster handled field goal duties and connected on 12-of-17 attempts.

Williams was a nominee for the 2012 Frank Broyles Award, presented to the national assistant coach of the year. Alabama's tight ends combination of Williams and walk-on senior Kelly Johnson performed well with 29 receptions for 222 yards and four scores. Jeremy Shelley was the only kicker in the nation to not miss a kick, going 69-for-69 on extra points and hitting all 11 of his field goals. Mandell turned in a career season with a 44.3 yards per kick average with 19 punts inside the 20-yard line and 14 punts of more than 50 yards.

In 2011, Williams' tight end duo of Brad Smelley and Michael Williams combined for 50 receptions resulting in 547 yards. Smelley recorded a team-best four receiving touchdowns, while Williams tacked on another two scores. On special teams, Marquis Maze ranked ninth in the nation and third in the SEC, averaging 13.2 yards per punt return with one touchdown. Those numbers earned Maze a spot on the All-SEC second team as a specialist. Alabama ranked 19th in the nation in kickoff returns (24.1 ypg). The Tide allowed only 11 punts to be returned in 2011, for a total of 51 yards.

Williams was instrumental in the development of Preston Dial in 2010, as the senior had a breakout season under his



tutelage. On top of his exceptional blocking abilities, Dial hauled in a career-best 25 passes for 264 yards and three scores. Michael Williams also had an outstanding 2010 season as a dominating blocker on the edge in the Alabama running game, while catching eight passes for 100 yards and a touchdown.

The veteran coach had to replace both kickers in 2010, with the losses of Leigh Tiffin and P.J. Fitzgerald. Mandell won the punting duties as a true freshman and averaged 39.2 yards per kick, knocking 13 inside the 20. Fellow freshman Foster split field goal duties with sophomore Shelley. Foster drilled seven field goals, including five over 40 yards, while Shelley handled the closer attempts. Trent Richardson ranked 29th nationally in kickoff returns and Maze was 16th in punt returns.

During the 2009 national championship season, Williams had to replace a pair of senior tight ends from the 2008 roster. The Alabama offense did not miss a beat, as Colin Peek emerged as one of the team's top targets, earning second team Associated Press All-SEC honors with 26 catches for 313 yards and three touchdowns.

Williams also oversaw 2009 Lou Groza finalist Tiffin at placekicker. Tiffin earned first team AP All-America status. Javier Arenas set the SEC career records for punt return yards and touchdowns. Fitzgerald had a career season for the Tide in 2009 by averaging 41.5 yards per kick, with 19 inside the 20-yard line.

The special teams in 2008 were a big weapon for the Tide under Williams. Arenas broke two punt returns for touchdowns, Tiffin was a Groza Award semifinalist and connected on 20-of-29 on field goals, while Fitzgerald had a then-career-best average of 41.1 yards per punt with 15 inside the 20. Tight ends Nick Walker and Travis McCall combined for 23 starts, the best seasons of their career in terms of production.

Williams spent the 2005 and 2006 seasons as the running backs coach with the Dolphins. In his first season, Miami averaged 118.6 yards rushing per game, the second-best figure by the team from 1985-2005.

In 2004, Williams served as the associate head coach/ wide receivers coach at LSU, where he coached a pair of future NFL first-round picks in Craig Davis and Dwayne Bowe. Davis and Bowe ranked in the top 10 in the SEC for both receptions per game and receiving yards per game in 2004. Prior to LSU, Williams had a one-year stint with the Detroit Lions as wide receivers coach in 2003.

Williams followed Saban as the head coach at Michigan State and served in that post from 2000-02. He led the Spartans to a victory over Florida in the 2000 Citrus Bowl after the 1999 season in his first game as the school's head coach. He also guided Michigan State to a 7-5 mark in 2001, his second full season as head coach. That season culminated with a victory over Fresno State in the Silicon Valley Football Classic, as he became the first coach in Michigan State history to lead his team to victories in his first two bowl appearances.


Previously an assistant on the Spartans staff from 1990-99, Williams tutored the running backs under Saban. MSU backs produced nine individual 1,000-yard rushing seasons in Williams' 10 years in that post, led by T.J. Duckett, Atlanta's first-round draft choice in 2002.

Williams earned his start in coaching as running backs/ defensive backs coach at Ball State from 1983-84. He followed that with a five-year stint (1985-89) as offensive backfield coach at Eastern Michigan.

Williams is a 1982 graduate of Purdue, where he earned his degree in general management and was a four-year letterman for the Boilermakers. He started his career at running back before moving to the secondary and starting in his final three seasons. A tri-captain as a senior in 1981, Williams was a part of three bowl teams as a player. He then served one year (1982) as a graduate assistant at his almamater.

A native of St. Louis, Williams and his wife Sheila have a daughter, Nataly, and a son, Nicholas. Nataly earned her Bachelor of Arts degree in communications and information sciences from Alabama in 2010. Nicholas played football at Alabama and earned his Bachelor of Science degree in commerce and business administration. He is currently the wide receivers and special teams assistant at Jacksonville State.





CENTRAL FLORIDA, 2006

Ed Marynowitz returned to The University of Alabama as the Crimson Tide's associate athletics director for football in June of 2016.


Marynowitz works with the Crimson Tide's player personnel department and football operations while assisting with athletic administration.

Marynowitz served as the Philadelphia Eagles' vice president of player personnel in 2015. In that role he oversaw the Eagles player personnel department, ran their pro and college scouting office and handled the preparation for the NFL Draft and free agency. Marynowitz joined Philadelphia in 2012 as the team's assistant director of pro scouting and was later elevated to assistant director of player personnel.

Marynowitz originally joined the Alabama staff in December of 2008 as the director of player personnel. During his tenure with the Crimson Tide, Marynowitz was instrumental in helping construct three No. 1 recruiting classes with all four classes ranking in the top five nationally. The recruiting classes during his tenure produced nine players selected in the first round of the NFL Draft and Alabama posted a 36-4 record during his three seasons in Tuscaloosa.

With the Dolphins, Marynowitz worked under general manager Jeff Ireland and executive vice president of football operations Bill Parcells. He worked in both the pro and college scouting departments where he assisted with the advance scouting of opponents, evaluation of both draft eligible college prospects and NFL free-agents, the execution of free-agent workouts, the monitoring of daily league transactions, and the maintenance of Miami's scouting databases.

Marynowitz spent two years on staff at the University of Central Florida under George O'Leary. He served as a graduate assistant




during the 2006 season, working primarily with football operations before joining the staff on a full-time basis for the 2007 season as the Knights' recruiting administrator. In that role for UCF, Marynowitz directed the on-campus recruiting efforts in addition to assisting with day-to-day operations of the program.

He began his collegiate playing career as a two-year starter at La Salle University in Philadelphia where he threw for 4,896 yards and 24 touchdowns as a freshman and sophomore. Marynowitz earned honorable mention All-America honors in 2003 as a sophomore and held a number of the school's passing records when he left La Salle. He finished his playing career at UCF as a reserve quarterback on the 2005 Hawai'i Bowl team.

Marynowitz completed his bachelor of arts degree in business management in the

spring of 2006 at the University of Central Florida. He finished his master's in business administration in December of 2007 and then a second master's degree in sports business management from UCF's DeVos Sport Business Management Program in May of 2008.

He is married to the former Codie Davis and the couple has two children, Ward and Whit.





JACKSONVILLE STATE, 2005

Jody Wright returned to the Alabama staff in January of 2015 as the director of player personnel. Wright was the Crimson Tide's graduate assistant in 2010 and an offensive analyst in 2011-12.

Wright's responsibilities with the Crimson Tide include the organization of all recruiting efforts. Alabama put together the No. 1 signing class in the country in February of 2015 according to three major recruiting services. He then followed it up with another topranked recruiting class in 2016 according to 247Sports, Rivals and Scout. Wright also works with compliance regarding initial eligibility and assists with coaching clinics, camps and other on-campus events.

Wright brings several years of SEC experience to Tuscaloosa. In addition to his three years at Alabama, he has also worked a graduate assistant and eventually the director of football operations at Mississippi State. Wright spent a total of five years in Starkville, where he also earned his master's degree in 2009.

Wright's previous two stops include a season at UAB in 2014 (assistant head coach/running backs/recruiting coordinator) and his alma mater, Jacksonville State, in 2013 (passing game/recruiting coordinator). In 2014, the Blazers rushed for 2,637 yards and 17 touchdowns for an average of 219.8 yards per game with five different running backs gaining at least 290 yards on the ground. Wright helped UAB (6-6) become bowl eligible for the first time since 2004.

The Gamecocks advanced to the third round of the FCS playoffs in 2013, finishing with a record of 11-4. JSU ranked second in the Ohio Valley Conference in total offense (442 yards per game) and scoring offense (35.2 ppg). He began his career as a student assistant at Jacksonville State in 2002. Wright



helped JSU win the 2003 and 2004 Ohio Valley Conference championships.

Wright's time in Tuscaloosa (2010-12) saw the Crimson Tide capture back-to-back national championships (2011-12) and post a 35-5 record.

Wright played running back at Jacksonville State, where he earned his undergraduate degree in 2005. He played his high school football at Pickens Academy for his father, Lynn Wright, and was a member of three undefeated state championship teams.

He is married to the former Meredith Hocutt and the couple has one son, Thomas.





Associate athletics director for sports medicine Jeff Allen is in his 11th season at The University of Alabama. Before joining the Crimson Tide, Allen was the head athletic trainer at the University of Central Florida. At UCF, Allen was responsible for all of the sports medicine needs for the entire department.

One of the most respected athletic trainers in the country, Allen has authored several published articles and is a regular speaker at national and state athletic training conferences. He had work published by The Journal of Athletic Training and Athletic Therapy Today. Allen has served as a featured speaker at conferences held by the National Athletic Trainers Association and the Southeast Athletic Trainers Association, as well as state meetings in Georgia, Kentucky and Tennessee.

Prior to his post at UCF, Allen was head athletic trainer at Chattanooga from 2000-04, overseeing the athletic training operations for 16 varsity sports while handling all of the duties associated with the football program.

Allen was an assistant athletic trainer at the University of Kentucky from 1997-2000 and earlier served as an assistant athletic trainer from 1995-97 at Valdosta (Ga.) State, where he was head athletic trainer for the football and baseball teams. He earned his master's degree in health and physical education from Valdosta State University in 1995, while also serving as a graduate assistant for two years.

A 1993 graduate of Georgia Southern University with a bachelor's degree in health and physical education, Allen and his wife Mary have one daughter, Makennah.



Amy Bragg is beginning her eighth season as the University of Alabama Athletics Department's director of performance nutrition, a role that spans all 21 of the Crimson Tide's sports.

A registered and licensed dietitian (RD, LD) and board certified specialist in sports dietetics (CSSD), Bragg came to Tuscaloosa after seven seasons as director of performance nutrition for Texas A&M University Athletics.


A recognized leader in collegiate sports nutrition, Bragg has presented at numerous professional conferences. She was a founding board member and served as president of the Collegiate and Professional Sports Dietitians Association (CPSDA), and is a member of the Academy of Nutrition and Dietetics (AND), Sports Cardiovascular and Wellness Nutrition (SCAN) and Behavioral Nutrition (BN) practice groups. Amy was given the Trailblazer Award by CPSDA in 2015 honoring her role in the advancement of the sports nutrition field, and named University of Houston College of Technology Distinguished Alumni in 2011.

Bragg uses a more hands-on approach in working with athletes, and has championed the changes allowing liberalized fueling for student athletes in NCAA athletics.

Bragg developed Alabama's Performance Nutrition program from one full-time position to three full-time registered dietitians, one full-time performance chef, three full-time interns and 20-plus graduate and undergraduate student workers. She oversees and manages team meals, snacks, and recovery nutrition, while meeting the demand for nutrition coaching and education, which are drivers for growth in nutrition services. Bragg and other members of the UA performance nutrition staff prioritize mentoring future sports nutrition practitioners in order to continue the advancement of RDs in sports.

Bragg earned a bachelor's of business administration from the University of Texas in 1995 and a bachelor's of science in human nutrition and foods from the University of Houston in 2000.

Bragg and her husband Bobby have a daughter, Rebecca, and a son, Beau.



Denzel Devall was named Alabama's director of player development in February of 2017 after a year as the associate director of player development in 2016.

In his role as the Tide's director of player development, Devall's main focus is off-the-field activities of Alabama's football student-athletes, and he serves as an important resource in balancing the demands of academics, athletics and community outreach. He also serves as a liaison for high school coaches, while assisting with Alabama camps and clinics.

He joined the Crimson Tide staff in July of 2016 as the associate director of player development after an outstanding four-year career on the field for the Crimson Tide. He was part of two national championship teams (2012 and 2015) and helped win three SEC titles (2012, 2014 and 2015).

During his playing career, Devall played in 50 career games with 25 starts at outside linebacker while making 84 tackles with 14 tackles for loss and six sacks. He was a Freshman All-American in 2012 by Sporting News.

A native of Bastrop, La., he was a 2011 Louisiana Sports Writers Association 4A All-State selection as a senior at Bastrop High School. Devall earned his bachelor's degree in human and environmental sciences from The University of Alabama in 2015.



In his role as associate athletics director of sports technology and innovation, Troy Finney oversees technology operations for all sports at The University of Alabama.

He is in his 13th season with the University and continues to ensure that Alabama Athletics is at the forefront of innovative IT solutions to remain among the top universities in the nation in sports technology.

Finney not only administers all video and technology for Alabama's football coaching staff, but he also produces selected segments for the "Nick Saban Show" and facilitates all production aspects of PSAs and commercials featuring Nick Saban. Additionally, he offers coaches the most up-to-date recruiting technologies in order to attract top talent to the university.

Within his field, Finney has assisted in the creation of a video exchange software to aid in the facilitation of football operations. He also conceived, created and implemented the only solar-powered video solution in the country.

Finney has been invited to present at national conferences in the field of video technology as well as for university fundraisers. He was voted SEC Video Coordinator of the Year in 2013 by his peers.

Before moving to Tuscaloosa, Finney spent two years as a video systems assistant for the Indianapolis Colts, working under head coach Tony Dungy. During his time in the NFL, Finney also worked for NFL Europe as video coordinator with the Rhein Fire and the Cologne Centurions.

Finney earned a Bachelor of Science from the Kelley School of Business at Indiana University and, subsequently, earned a Master of Science in Marketing from The University of Alabama.

He and his wife, Sara, have one son, Maxwell.



The all-important role of athletic equipment director is coordinated by Jeff Springer, now in his seventh season with the Crimson Tide. Springer joined the Alabama staff in 2011 after serving four years (2007-10) as the head athletic equipment manager at Louisiana Tech.


Prior to his time at Louisiana Tech, Springer held the same position at The Citadel in Charleston, S.C., from 2006-07.

A native of Slidell, La., Springer spent three years (2003-05) as the first assistant equipment manager at Louisiana State University. He worked primarily with LSU's football program while also managing women's soccer, women's gymnastics, cheerleading, track and field/cross country and swimming and diving.

In the summer of 2001, Springer interned with the Miami Dolphins. He spent the next two seasons working as an intern in his home state at LSU and Tulane University.

Springer earned a kinesiology degree from LSU in 2001. He is a member of the Athletic Equipment Managers Association and the American Football Coaches Association.

Springer is married to the former Anna Bannister and the couple has one daughter, Bailey.



Kerry Stevenson joined Nick Saban's staff at Alabama in February of 2013 as the Crimson Tide's director of player development. Stevenson came to the Capstone after spending 10 years (2003-12) as the head football coach at Vigor High School in Prichard, Ala. Stevenson spent the 2014 season as a strength and conditioning assistant for the Crimson Tide.

Stevenson returned to the director of player development role in 2015, with his main focus on off-the-field activities of Alabama's football student-athletes. He serves as an important resource in balancing the demands of academics, athletics and community outreach. Stevenson also assists with personal development programs, including the peer intervention group.


At Vigor, Stevenson won the state championship with a perfect 15-0 record in 2008. His 2011 team finished as the state runner-up with a 12-3 record. He coached former Alabama players B.J. Scott and running back Jalston Fowler. Before being named the head coach, Stevenson was an assistant coach for a year at Vigor in 2002. He spent seven years (1995-2001) as an assistant coach at Huffman High School and two years (1993-94) at Mariner High School in Fort Myers, Fla.

Stevenson attended Alabama A&M on an academic scholarship, receiving both his undergraduate (1991) and graduate (1993) degrees. He played high school football at Huffman and the team advanced to the state championship game in his senior year.

A native of Birmingham, Ala., Stevenson and his wife Tracy have a daughter, Aisha, and a son, Jaylon.




























































































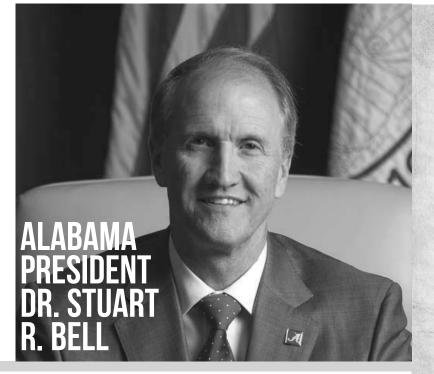
SECTION

INSIDE

University of Alabama	90
President Bell	91
On Campus	92
Top Ranked	94
Greg Byrne	96
Senior Staff	97
A Day in the Life	98
Academic Excellence1	
Puilt for Pama	04

WHERE LEGENDS ARE MADE





ON YOUR CAMPUS...



Dr. Stuart R. Bell became the 29th president of The University of Alabama in July 2015, bringing with him 30 years of experience in higher education. He had previously served at the Capstone for 16 years as a faculty member and department head of mechanical engineering. During this time, he also founded and directed an interdisciplinary research center, the Center for Advanced Vehicle Technologies, which continues to thrive today.

Since his return to the Capstone, Dr. Bell has led the University to develop a strategic plan that maps out the aspirations of the campus for the next five years and beyond. Renewing UA's commitment to its students and the campus community, and with a focus on significantly increasing investments in faculty and research, the plan promises to improve the quality of life for citizens across our state, nation and world. Already, several of the plan's initiatives are underway, with multiple research institutes formed on campus, creating an interdisciplinary approach to address national and worldwide challenges in the areas of water, transportation and lifespan research.

Prior to returning to UA as president, Dr. Bell was executive vice president and provost at Louisiana State University. Before his time at LSU, he served the University of Kansas as dean of the School of Engineering. Under his leadership, both institutions opened new facilities and saw great success in student recruitment and retention.


An Abilene, Texas, native, Dr. Bell earned a nuclear engineering degree from Texas A&M University in 1979. He earned his master's degree and doctorate in mechanical engineering from the same university in 1981 and 1986, respectively.

It was also at Texas A&M that he met and fell in love with his wife, Susan. They have three adult children, Stuart, Stacy and Stephen, and they are the proud grandparents to one granddaughter.









The University of Alabama knows a thing or two about legends.

Legends have been made in our academic halls, on our athletic fields and courts, and through our endeavors to shape a better world through our teaching, research and service.

UA legends earn prestigious honors, such as Pulitzer Prizes, Emmy Awards, Heisman Trophies, Medals of Honor and Lifetime Achievement Awards. They wear names like inventor, entrepreneur, best-selling author, pioneer, CEO, founder and national champion.

Here are just a few of our legends:

Best-selling authors: Harper Lee, "To Kill a Mockingbird"; Winston Groom, "Forrest Gump"; Kathryn Stockett, "The Help"; Mark Childress, "Crazy in Alabama" and T.S. Stribling, "The Store."

CEO/Chairman of the Board/President: Marillyn Hewson, Lockheed Martin; W.W. Clements, Dr. Pepper Company; Sam DiPiazza, PricewaterhouseCoopers; Thom Rainer, Lifeway Christian Resources; Vicki Hollub, Occidental Petroleum.

Pioneers and Founders: Millard Fuller, Habitat for Humanity; Jimmy Wales, Wikipedia; Joe Gibbs, The Golf Channel; John Hendricks, The Discovery Channel; Janet Gurwitch, Laura Mercier cosmetics; Morris Dees, Southern Poverty Law Center.

Science: Dr. Edward O. Wilson, biologist, researcher and twotime Pulitzer Prize winning author; Robert Jemison Van de Graaff, scientist and inventor.

Film and Television: Chuck Gordon, producer of "Die Hard" movies and "Field of Dreams"; Sela Ward, television and film actress; Joe Scarborough, talk show host; Jim Nabors, actor; Tom Cherones, director of "Seinfeld."

It matters where you go to college. The University of Alabama is the fastest growing flagship in the country because of our commitment to excellence and the success of our graduates. For the last 10 years, UA has ranked No. 1 in the country in the number of Goldwater Scholars, with Harvard University in the second spot. We also rank in the top three nationally for National Merit Scholars.

Learn more about how you can become a legend at gobama. ua.edu. You can also visit ua.edu/legends to read about more legends from The University of Alabama.

ON YOUR CAMPUS...











- Enrollment at The University of Alabama reached a record high of 37,665 for fall 2016. The entering freshman class, at 7,559 students, was the largest and most qualified in UA history. More than 3,000 freshmen (40 percent of the freshman class) scored 30 or higher on the ACT, placing them in the top 5 percent of students taking the ACT.
- The University of Alabama is a leader among public universities nationwide in the enrollment of National Merit Scholars, with more than 500 currently enrolled.
- Ranked among the top 50 public universities in the nation in U.S.
 News and World Report's annual college rankings for more than a decade, UA ranked 46th among public universities in the 2016 rankings. UA's latest college rankings include:
 - o The School of Law is ranked 26th among all law schools in the nation (9th among public universities), spring 2017.
 - o The School of Library and Information Studies is ranked 28th nationally in the latest rankings for library schools, spring 2017.
- University of Alabama students continue to win prestigious national awards. Fifty-one UA students have been named Goldwater Scholars, including four in 2017. The University of Alabama has produced a total of 15 Rhodes Scholars, 16 Truman Scholars, 32 Hollings Scholars and 11 Boren Scholars.
- Thirty UA faculty have received National Science Foundation CAREER Awards, the nation's most prestigious recognition of topperforming young scientists, in disciplines ranging from nanoscience and engineering to biological sciences.
- Dr. Yang-Ki Hong, a professor of electrical and computer engineering, leads UA research to help electric vehicles become more efficient, cheaper and to rely on more sustainable materials. The National Science Foundation selected UA and three other universities in 2017 to team with government agencies and private companies to pursue technological advancements with automobiles.
- Fourteen University of Alabama graduates have accepted Fulbright awards to study and teach abroad during 2017-2018.
- U.S. News and World Report ranks The University of Alabama's Manderson Online Business Master's programs 14th in the nation, up from 75th the previous year. The rankings are based on level of accreditation, faculty credentials, admissions selectivity, reputation for excellence among peer institutions, and academic and career support services offered to students.
- Public Accounting Report's 2016 rankings place UA's Culverhouse School of Accountancy's undergraduate and master's programs eighth in the nation and the doctoral program ninth.
- PRWeek Magazine has recognized the public relations program in The University of Alabama's College of Communication and Information Sciences as one of the top five programs in the nation seven times.

ON YOUR CAMPUS...









GREG BYRNE

DIRECTOR OF ATHLETICS



One of the most acclaimed and respected administrators in collegiate athletics, Greg Byrne was formally introduced as The University of Alabama's Director of Athletics on January 19, 2017, and officially began his tenure leading the department on March 1.

Byrne's role at Alabama is his third venture at the helm of a major collegiate athletics program. Prior to coming to

Alabama, Byrne was Vice President for Athletics at the University of Arizona from 2010-17 and was Director of Athletics at Mississippi State University from 2008-10. With more than 20 years of experience as an athletics administrator, Byrne has fashioned an impressive administrative career hallmarked by consistent success in fundraising, innovative strategies and competitive success with a strong emphasis on academic excellence.

Throughout his career, Byrne has been consistently more impactful and successful with each step up the administrative ladder. As a fundraiser, he has been directly involved in raising more than \$200 million in gifts during his career. As a leader of competitive athletics programs, he has fostered major improvements across the spectrum of sports at both programs he has led. A proponent of developing student-athletes into productive people after college, Byrne has led programs that have attained academic success at levels not reached prior to his tenure.

He also has deep experience working in the Southeastern Conference (SEC), having spent 2002 to 2005 at the University

of Kentucky as Associate Athletics Director for Development and Fundraising before a four-year stint at Mississippi State (2006-10). From 2006-08, Byrne served as Associate Athletics Director for External Affairs at MSU before becoming Director of Athletics.

Under Byrne's leadership, Arizona Athletics underwent more than \$140 million in construction and renovation of athletics facilities. That work was highlighted by the \$72 million Lowell-Stevens Football Facility, the addition of two video boards in Arizona Stadium (football), and a new scoreboard in the McKale Center (basketball). Additionally, Byrne oversaw a \$30 million renovation of the McKale Center, a project that included upgraded locker rooms, seating, restrooms, concessions, enhanced lighting and a new playing floor.

At Mississippi State, where he was the youngest athletics director in the SEC and the youngest to lead an athletic program at the NCAA Division I-A level, Byrne oversaw the hiring of head football coach Dan Mullen and former head baseball coach and current Director of Athletics John Cohen.

As the son of veteran athletics administrator Bill Byrne, one of the nation's most prominent college sports administrators with 30 years of experience as an Athletics Director, Greg Byrne has been around the enterprise of running successful athletic programs for most of his life.


A native of Pocatello, Idaho, Byrne earned his bachelor's degree from Arizona State University in 1994 and his master's degree from Mississippi State University in 2009. Byrne is married to the former Regina Misa of Junction City, Ore., and the couple has two sons, Nick and Davis.



ATHLETICS LEADERSHIP




































































ADAY

A LOOK AT A TYPICAL DAY FOR A UNIVERSITY OF ALABAMA FOOTBALL PLAYER DURING THE FALL

UA STUDENT-ATHLETES MUST BALANCE THEIR TIME BETWEEN ACADEMICS, MEALS, MEETINGS, PRACTICE, AND ALL OF THE OTHER OUTSIDE ACTIVITES THAT GO ALONG WITH COLLEGE LIFE AND

INTHELLE

DR UNIVERSITY BLVD

6:15 WAKE UP / SHOWER / DRESS AT BRYANT HALL APARTMENTS

BRYANT HALL SPORTS GRILL



BREAKFAST AT BRYANT HALL -SPORTS GRILL

Bryant Grill is a full-service eatery open for breakfast, lunch and dinner in a sports environment with flat screen televisions.


10:00

:30

11:00

6:00 :30 7:00 :30 8:00 :30 9:00

:30



8:00_{AM}

CLASS

Everything you need to find your place with the best and brightest is here - a beautiful campus, 200 academic majors, outstanding Honors programs, freshman learning communities and generous scholarships and financial aid. Your options for involvement are many, from our championship athletic tradition and diverse volunteer opportunities to our Greek society and state-of-the-art student recreation center. We also offer active campus ministries and a vibrant student newspaper, The Crimson White.

1:00_{PM}

DAILY LIFTING SCHEDULE

The Tide's 37,000 squarefoot weight room consists 24 combination racks that are built into the ground for safety. The state-of-the-art racks allow for power cleans, snatches, back squats, front squats, split jerks and bench press. 1:30_{PM}

HANG OUT IN THE PLAYERS LOUNGE

The players lounge area has an 80-inch high-definition television, an arcade room and three gaming areas along with pool and ping-pong tables as well as a nutrition center



PLAYERS LOUNGE

2:00_{PM}

PRE-PRACTICE MEETINGS

Special Teams Meeting 2:00 Team Meeting 2:15 Position Meeting 2:30





FOOTBALL COMPLEX LOCKER ROOM

3:00_{PM}

DRESS OUT FOR PRACTICE

Alabama's football locker room has undergone a major renovation with a state-of-the-art redesign that includes new furnishings from top to bottom, including 137 custom-built lockers and a hydrotherapy room.

HANK CRISP INDOOR PRACTICE FACILITY



PRACTICE

The Alabama football team utilizes the Thomas-Drew Practice Fields along with the Hank Crisp Indoor Practice Facility - a total of five practice fields which gives the Crimson Tide one of the largest practice areas in the country. There are three outdoor grass practice fields, one outdoor turf field along with a 150-yard indoor facility.

5:00 6:00 1:00 :30 2:00 :30 3:00 :30 4:00 :30 :30


TRAINING ROOM

5:30_{PM}

TRAINING ROOM AND TREATMENT

Even with the most physically conditioned athletes, injury can occur. The University of Alabama has a full staff of doctors and athletic trainers ready to lend their expertise to any medical situation so Alabama's athletes can return to play in peak condition as soon as possible.

The full-time football staff includes Head Football Trainer Jeff Allen, Rodney Brown, Ginger Gilmore and Jeremy Gsell.



7:00_{PM}

9:30_{PM}

6:30_{PM} **DINNER AT BRYANT HALL SPORTS GRILLE** (TRAINING TABLE MEAL)

TUTORING AND STUDY HALL AT THE PAUL W. BRYANT ACADEMIC CENTER

The Paul W. Bryant Academic Center is a state-of-the-art academic facility that covers 52,300 square feet and features some of the most modern technology to benefit all of the more than 425 Crimson Tide student-athletes.

Among the building's many new amenities is a 48-seat computer lab equipped with brand new equipment. The computer lab has 25 laptop computers available for student-athletes to check out and use on team road trips. The building features math, English and writing labs along with 40 individual study rooms. A pair of 50-seat classrooms and a 140-seat lecture hall is also available.



BRYANT HALL APARTMENTS



HEAD BACK TO THE APARTMENT AND GET READY TO DO IT AGAIN

ACADEMIC

Capital One first-team Academic All-America and first-team Academic All-Southeastern Conference and earned other major academic



Barrett Jones was recognized as the Capital One Academic All-American of the Year in 2012 and won the William V. Campbell Award

ACADEMIC ALL-AMERICANS

1961	Tommy Brooker
	Pat Trammell
1964	Gaylon McCollough
1965	Dennis Homan
	Steve Sloan
1967	Bob Childs
	Steve Davis
1970	Johnny Musso
1971	Johnny Musso
1973	Randy Hall
1974	Randy Hall
1975	Danny Ridgeway
1979	Major Ogilvie
2002	Kenny King
2009	Barrett Jones
	Colin Peek
2010	Barrett Jones
	*Greg McElroy
2011	Barrett Jones
2012	*#Barrett Jones
2014	Arie Kouandjio
*Football	Academic All-American of the Year
	#Academic All-American of the Year

SOUTHEASTERN CONFERENCE		1986	Joe Godwin, Kermit Kendrick, Ricky Thomas,		
H. BOYD McWHORTER MALE			Greg Richardson		
	AR-ATHLETE OF THE YEAR	1987	Larry Abney, Doug Allen, John Mangum,		
	theastern Conference's student-athlete of the		David Smith		
year acr	oss all sports.	1988	Murry Hill, John Mangum, Chris Mohr,		
2013	Barrett Jones		Darryl Pickett, Mike Ramil, David Smith, Mike Smith, Lorenzo Ward, Mike Zuga		
		1989	Jeff Dunn, Johnny Howard, John Mangum		
SEC FO	OTBALL	1990	David Bonamy, Scott Etter, Hamp Greene,		
	AR-ATHLETE OF THE YEAR a football players who have been voted the	1770	Johnny Howard, Stan Moss, Mike Smith,		
	Scholar-Athlete of the Year by the league's		Dabo Swinney, Tank Williamson,		
	paches. The award began in 2003.		George Wilson,		
		1991	David Bonamy, Hamp Greene,		
2010	Greg McElroy		Matt Hammond, Johnny Howard,		
2011	Barrett Jones	4000	Tobie Sheils, Tank Williamson, George Wilson		
2012	Barrett Jones	1992	Hamp Greene, Alvin Hope, Martin Houston,		
2015	Ryan Kelly		Johnny Howard, Stan Moss, Myron Pope, Bart Pritchett, Tobie Sheils, Dabo Swinney,		
			Jeff Wall, George Wilson		
	MIC ALL-SEC/	1993	Jay Brannen, Shannon Brown, Lorenzo Cole,		
	ADEMIC HONOR ROLL		John Clay, Matt Hammond, Jackson Lowery,		
	a football players who have been named nic All-SEC and, beginning in 1982, to the		Kareem McNeal, Josh Niblett, Tobie Sheils, Matt Wethington		
Southea	astern Conference Academic Honor Roll.	1994	Shannon Brown, Brian Burgdorf, Chad Key,		
1953	Bart Starr	1771	Josh Niblett, Matt Wethington		
1955		1995	Shannon Brown, Warren Foust, Chad Key,		
	Curtis Lynch		Josh Niblett, Marlon Reyes		
1958	Dave Sington	1996	Atokie Boman, Travis Crim, Rhett Crutchfield,		
1959	Don Cochran		Warren Foust, Thomas Hill, Chester Lewis,		
1960	Leon Fuller		Mookie Moore, John David Phillips,		
1961	Tommy Brooker, Pat Trammell		Paul Pickett, Michael Ray, Marlon Reyes,		
1962	Bill Battle		Jonathon Rudolph, Cedric Samuel, Matt Teague, Clint Waggoner, Laron White,		
1963	Tim Davis, Gaylon McCollough		Jeff Whitten		
1964	Steve Bowman, Ron Durby,	1997	Ty Babcock, Clyde Butler, Travis Crim,		
	Gaylon McCollough, Steve Sloan	1777	Rhett Crutchfield, Warren Foust,		
1965	Steve Davis, Dennis Homan, Steve Sloan		Chad Goss, Chad McGhee, Patrick Morgan,		
1966	Frank Canterbury, Bob Childs, Steve Davis,		John David Phillips, Paul Pickett, Michael Ray,		
	Dennis Homan, Byrd Williams		George Ross, Jonathan Rudolph,		
1967	Bob Childs, Steve Davis, Donnie Sutton		Clint Waggoner, Jarrod Warren,		
1968	Bob Childs, Mike Ford, Scott Hunter,	4000	Robert Warnock		
.,	Ed Morgan, Wayne Owen, Alvin Samples,	1998	Wes Allen, Kecalf Bailey, Bo Butler,		
	Donnie Sutton		Rhett Crutchfield, A.J. Diaz, Ross Gunnells, Warren Foust, Calvin Hall, Paul Hogan,		
1969	Mike Dean, Danny Ford, Scott Hunter,		Steven Holloway, Wes Long, Chad McGehee,		
	Johnny Musso, Alvin Samples		Patrick Morgan, John David Phillips,		
1970	Jim Krapf, Johnny Musso, Jimmy Rosser		Clint Waggoner, Jarrod Warren		
1971	Neb Hayden, Johnny Musso, Carey Varnado	1999	Shaun Alexander, Kecalf Bailey, Corey Bryan,		
1972	Jim Krapf, Tom Lusk		Adam Cox, Victor Ellis, Chad Floyd,		
1973	Randy Hall, David McMakin		Ross Gunnells, Steven Holloway,		
1974	Randy Hall, Alan Pizzitola		Patrick Morgan, Jonathan Richey, Tyler Watts		
1975	Robert Fraley, Alan Pizzitola, Danny Ridgeway	2000	Kecalf Bailey, David Barron, Tim Bowens,		
1976			Corey Bryan, Clifton Carter, Adam Cox,		
1111	Rod Nelson, Sid Smith		Tony Dixon, Ahmaad Galloway,		
1977	Lou Green, Wayne Hamilton, Mike Tucker		Ross Gunnells, Paul Hogan, Steven Holley, Patrick Hollingsworth, Steven Holloway,		
1978	Steadman Shealy		Kenny King, Jason McAddley, Tripp Powell,		
1979	Garry Bramblett, Steadman Shealy		Saleem Rasheed, Jonathan Richey,		
1980	Gary Bramblett		Robert Saucier, Marcus Spencer, Tyler Watts,		
1981	Walter Lewis		Kelvis White		
1982	Rocky Colburn, Mike McQueen	2001	Clifton Carter, Adam Cox, Corey Ferguson,		
1983	Rocky Colburn, Walter Lewis, Mike McQueen,		Ahmaad Galloway, Tyler Harris,		
	Todd Roper, Malcolm Simmons		Pat Hollingsworth, Jason Jones, Kenny King, Marc Miller, Stephen Moore, Jonathan Richey,		
1984	Todd Roper		Saleem Rasheed, Rob Saucier, Josh Smith,		
1985	Todd Roper		Lance Taylor Tyler Watts Andrew Zow		



1985


Todd Roper

"We want to be successful as students. I always tell players there's two things that we want you to do here, you've got two careers: one on the field, one off the field. The one off the field means you've got to graduate from college. That's the one that's going to have the greatest impact on the quality of your life forever. We want to have a great academic support program. We want our players to succeed as students.

Lance Taylor, Tyler Watts, Andrew Zow

NICK SABAN HEAD FOOTBALL COACH

				//	
2002	Joshua Averett, Hirchel Bolden, Sam Collins, Nathan Cox, Corey Ferguson, Brandon Greer, Patrick Hollingsworth, Kenny King,	2011	John Baites, Mark Barron, Undra Billingsley, David Blalock, Chris Bonds, Hardie Buck, Nate Carlson, Levi Cook,D.J. Fluker,	NCAA TO	P X AWARD
	Matt Lomax, Evan Mathis, Carl McInnish,		Cade Foster, Brandon Gibson, Darius Hanks,		
	Marc Miller, Matt Miller, Stephen Moore,		Ben Howell, Aaron Joiner, Barrett Jones,	1975	Randy Hall
	Robert Saucier, Joshua Smith, Lance Taylor,		Harrison Jones, Sam Kearns, Arie Kouandjio,	1980	Steadman Shealy
	Tyler Watts		Chad Lindsay, Wilson Love, Will Lowery,	2005	DeMeco Ryans
					/
2003	Jeff Aul, Josh Averett, Brian Bostic,		Marquis Maze, Nathan McAlister,	2010	Greg McElroy
	Wesley Britt, Nathan Cox, Kendrick Eaton,		William Ming, Kevin Norwood,	2012	Barrett Jones
	Alex Fox, Gabe Giardina, Brandon Greer,		Morgan Ogilvie, Nick Perry, Trent Richardson,		
	Ted Gryska, Bryan Kilpatrick, Matt Lomax,		Jeremy Shelley, Brad Smelley, Parker Stinnett,	NOTE DO	NOTOD ADDITE
	Evan Mathis, DeMeco Ryans, Josh Smith,		Nick Tinker, Brian Vogler, DeAndrew White,	NI:AA PI	OSTGRADUATE
	David Simmons, Kyle Tatum, Lance Taylor,		Jay Williams, Jesse Williams, Kellen Williams		
	Montre Walker, Cornelius Wortham	2012	Michael Altier, Kenny Bell, Deion Belue,	CCHUI VI	RSHIP WINNERS
2004	Jeff Aul, Kyle Bennett, Wesley Britt,		Levi Cook, Paden Crowder, Phillip Ely,	JUITULA	HOHH WHALHO
	Matt Collins, Barrett, Earnest, Eric Gray,		Cade Foster, Jalston Fowler, Daniel Geddes,		
	Rudy Griffin, Bryan Kilpatrick, Drew Lane,		Ben Howell, Aaron Joiner, Barrett Jones,	1968	Steve Davis (Alternate)
	Evan Mathis, Mike McLaughlin,		Harrison Jones, Ryan Kelly, Arie Kouandjio,	1969	Donald Sutton
	Charlie Peprah, DeMeco Ryans, Josh Smith,		Wilson Love, William Ming, Harold Nicholson,	1972	Johnny Musso
	Kenneth Vandervoort, Travis West		Kevin Norwood, Parker Philpot, Matt Sandlin,	1975	
2005			Vinnie Sunseri, M.K. Taylor, Carson Tinker,		Randy Hall
2003	Jeff Aul, Matt Collins, Barrett Earnest,		Brian Vogler, Chance Warmack,	1980	Steadman Shealy
	Bryan Kilpatrick, Drew Lane, Greg McLain,		Jeremy Watson, Jesse Williams,	2005	DeMeco Ryans
	Matt Ryals, DeMeco Ryans, Juwan Simpson,		Kellen Williams	2010	Greg McElroy
	Kenneth Vandervoort	2013	Spencer Baumhower, Leon Brown,		
2006	Tim Castille, Jamie Christensen, Matt Collins,	2013	Paden Crowder, Cade Foster, Jalston Fowler,	2012	Barrett Jones
	Trent Dean, Barrett Earnest, Charles Hoke,		Daniel Geddes, Adam Griffith, Alex Harrelson,		
	Justin Johnson, Bryan Kilpatrick, Cory Reamer,		Harrison Jones, Kyle Kazakevicius, Ryan Kelly,	MATIONA	LEGOTONII
	Chris Rogers, Brian Selman, Luke Spaulding,			NATIONA	AL FOOTBALL
	Kenneth Vandervoort		Korren Kirven, Arie Kouandjio, Wilson Love,		
2007	Antoine Caldwell, Evan Cardwell,		Cody Mandell, C.J. Mosley, Kevin Norwood,	FOUNDA	KION /
2007	Jamie Christensen, Matt Collins,		Matt Sandlin, Geno Smith, Anthony Steen,		
	Josh Curry, Drew Davis, Trent Dean,		Vinnie Sunseri, M.K. Taylor, Matt Tinney,	CCUUI VI	R-ATHLETE AWARD
	Preston Dial, Hampton Gray, Terry Grant,		Brian Vogler, Paul Waldrop, Jared Watson,	JUNULAI	NTAIFILE I CAWAND
	Bobby Greenwood, Charlie Higgenbotham,		Jeremy Watson, Kellen Williams		
	Charlie Hoke, Mike Johnson,	2014	Dakota Ball, Cooper Bateman, Jacob Coker,	1971	Johnny Musso
	Rashad Johnson, Charlie Kirschman,		Paden Crowder, David D'Amico, Will Davis,	1974	Randy Hall
			TY Flournoy-Smith, Jalston Fowler, Daniel	1979	Steadman Shealy
	Greg McElroy, Darren Mustin, Taylor Pharr,		Geddes, Bo Grant, Adam Griffith, Alex		/\/ \X\ X X\\ X X\\ X X\\ / X X\\ /*\ X/
	Chris Rogers, Brian Selman		Harrelson, Dominick Jackson, Walker Jones,	2005	DeMeco Ryans
2008	Evan Cardwell, Drew Davis, P.J. Fitzgerald,		Kyle Kazakevicius, Ryan Kelly, Arie Kouandjio,	2010	Greg McElroy
	Terry Grant, Bobby Greenwood,		Jake Long, Cole Mazza, Austin Peavler, Nick	2012	Barrett Jones*
	Charlie Higgenbotham, Rashad Johnson,		Perry, Armani Purifoye, Austin Shepherd,	2015	
	Charlie Kirschman, Rolando McClain,		Geno Smith, MK Taylor, Brian Vogler, Paul	2015	Ryan Kelly
	Greg McElroy, Will Oakley, Colin Peek,		Waldrop		*Won Campbell Trophy
	Taylor Pharr, Chris Rogers, Ali Sharrief,	2015	Ryan Anderson, Dakota Ball, Parker		
	Drew Bullard, Drew Cummings,	2013	Barrineau, Cooper Bateman, Hunter Bryant,	DULDET	AUADDA
	Justen Santana, Brian Selman, Sam Snider,		Josh Casher, Jake Coker, David Cornwell,	PHI BETA	A KAPPA
	Leigh Tiffin, Jacob Vane		Paden Crowder, David D'Amico, Will Davis,		
2009	David Blalock, John Michael Boswell,		Lawrence Erekosima, Bo Grant, Derrick	1916	W.T. "Bully" VandeGraaff
	Hardie Buck, Drew Bullard, Drew Davis,		Garnett, Da'Shawn Hand, Alexander	1916	Ralph Lee Jones
	Luther Davis, Brandon Deaderick,		Harrelson, Truett Harris, J.C. Hassenauer,	\/X\\ /// X\\ /X\X\	
	P.J. Fitzgerald, Terry Grant, Hampton Gray,			1930	Fred Sington
	Darius Hanks, Mark Ingram, Barrett Jones,		Keith Holcombe, O.J. Howard, Bernel Jones,	1936	Arthur P. "Tarzan" White
	Tyrone King, Will Lowery, Tyler Maddox,		Walker Jones, Ryan Kelly, Derek Keif, Korren	1940	Noah Langdale
	Rolando McClain, Greg McElroy,		Kirven, Jake Long, Isaac Luatua, Cole Mazza,	1959	××//×××//×
	Wesley Neighbors, Morgan Ogilvie,		Christian Miller, Brandon Moore, Richard		Milton "Butch" Frank
	Colin Peek, Cory Reamer, Chris Rogers,		Mullaney, Jacob Parker, Ross Pierschbacher,	1967	Steve Davis
	Brian Selman, Brad Smelley, Damion Square,		Gunnar Raborn, JK Scott, Nathan Staskelunas	1973	Peter George Pappas
	Heath Thomas, Logan Thomas, Jacob Vane,	2016	Keaton Anderson, Dakota Ball, Cooper	1974	Randy Lee Hall
	William Vlachos		Bateman, Tony Brown, Hunter Bryant,		
0040			Josh Casher, David Cornwell, Will Davis,	1974	Steve Kulback
2010	Jonathan Atchison, John Baites,		Lawrence Erekosima, Derrick Garnett, Bo		
	David Blalock, Chris Bonds, Hardie Buck,		Grant, Brandon Greene, Truett Harris, Joseph		
	Drew Bullard, Nate Carlson, D.J. Fluker,		Harvey, J.C. Hassenauer, Hale Hentges, Keith		
	Brandon Gibson, Ben Howell,		Holcombe, O.J. Howard, Brandon Kennedy,		
	Aaron Joiner, Barrett Jones, Sam Kearns,		Derek Kief, Jake Long, Cole Mazza, Josh		
	Kendall Kelly, Nathan McAlister,		McMillon, Christian Miller, Brandon Moore,	S. 1944	
	AJ McCarron, Greg McElroy, William Ming,		Donovan Mosley, Jamey Mosley, Jacob		
	Wesley Neighbors, Kevin Norwood,		Parker, Richie Petitbon, Ross Pierschbacher,		
	Morgan Ogilvie, Tana Patrick,		Jonathan Rice, JK Scott, Alphonse Taylor,	-	
	Trent Richardson, Brad Smelley,		Michael Woods, Thomas Woods		
	Logan Thomas, Chance Warmack,				
	Kellen Williams				
				8 - 8 B	



BUILT BAMA

WEIGHT ROOM

Alabama's state-of-the art 37,000-square-foot weight room is a showcase for the Crimson Tide's lauded training programs, such as the "Fourth Quarter Program." The weight room features 21,000-square feet on the lower level and 16,000-square feet on the second floor. The weight room is highlighted by 24 combination racks that have platforms built into the ground for a level surface, providing a safer workout environment, as well as a brand new dumbbell station. The upper level houses cardio stations, medicine balls, office space for team doctors and a rehabilitation center. The complex features a state-of-the-art nutrition bar, video monitor and sound system. The weight room seamlessly connects the Mal Moore Athletics Complex, where the football offices are located, to the Hank Crisp Indoor Practice Facility.



LOCKER ROOM/LOUNGE

LOCKER ROOM/MEETING ROOMS

The latest renovations to the Mal Moore Athletic Complex feature a complete overhaul to Alabama's football locker room, meetings spaces as well as lounge and recruiting areas to give the Crimson Tide a premier player development hub. The transformation comprises a state-of-the art, redesigned locker room with new furnishings from top to bottom, including 137 custom-built lockers and a cascading built-in spa for post-practice recovery. The meeting rooms are built around a new theater-style team room that has 175 oversized seats and is equipped with a 300-inch projection screen. The renovations also feature eight new theater-style position meeting rooms. The player lounge area has an 80-inch high-definition television, an arcade room and three gaming areas along with pool and ping-pong tables.




HISTORY AND TRADITION

SECTION

INSIDE

The Rise of the Tide	106
The Bear	108
Bryant-Denny Stadium	110
Top Bowl Team	112
Best in the SEC	114
Any Given Saturday	116
Football Capital	118
National Championships	120

A BRIEF LOOK AT THE ORIGINS OF COLLEGE FOOTBALL'S **GREATEST TRADITION**



"To have a tradition like ours means that you can't lose your cool; to have a tradition like ours means that you always have to show class, even when you are not quite up to it; to have a tradition like ours means that you have to do some things that you don't want to do and some you even think you can't do, simply because tradition demands it of you. On the other hand, tradition is that which allows us to prevail in ways that we could not otherwise."

David Matthews

Former University of Alabama President

Alabama football boasts a rich tradition that dates back for more than a century. The winningest program in Southeastern Conference (SEC) annals, Alabama has won 26 SEC championships and 16 national championships in its storied history.

It all began with University of Alabama law student William G. Little, who learned how to play American football while attending prep school in Andover, Mass. Little began teaching the sport to fellow Alabama students in early 1892. Later in the year, the school formed an official team of 19 players, with Little as captain and E.B. Beaumont as the team's head coach. Those on the team included William B. Bankhead, future U.S. Speaker of the House, and Bibb Graves, future governor of Alabama. The team was referred to as the "Cadets," the "Crimson White," or simply as "The Varsity". Following the 1907 season, the team adopted the "Crimson Tide" nickname.

Shortly after the end of the 1922 season, in which he led Alabama in the victory over Penn, head coach Xen C. Scott passed away and Brown University alum Wallace Wade was hired as Alabama's new head coach. Intent on building a dynasty after Wade had led the team to its first national championship with a win over Washington in the 1926 Rose Bowl, University President Dr. George Denny took advantage of the team's newfound popularity and began advertising The University of Alabama in metropolitan New York City newspapers. Students, football players and fans alike from the Northeast began enrolling at Alabama at such a rate that by 1930, over one-third of the student body was comprised of students from outside of Alabama. Wade led the Crimson Tide to two more national titles before taking the head coaching job at Duke in 1931.

Frank Thomas, a former quarterback for a Notre Dame squad led by Knute Rockne, was hired to replace Wade. Thomas led the team to consistent success and two more national championships during a 14-year tenure with the team. Among the players that Thomas coached were Harry Gilmer, Don Hutson and Paul "Bear" Bryant.

Bryant returned to his alma mater as head coach in December 1957, leaving Texas A&M. In his fourth season at the Capstone (1961), Bryant led the Crimson Tide to its sixth national

championship, which included Bryant's first bowl victory with Alabama. From 1961-66, Alabama went 60-5-1 (.917), won four Southeastern Conference Championships, enjoyed two undefeated seasons and won three national championships. During the 1970s, the Crimson Tide was one of the most dominant teams in college football history, winning eight conference titles and three national championships. Alabama posted a 103-16-1 (.863) record during the decade.

During his tenure, Bryant led Alabama to a 232-46-9 record. His achievements included six national championships, 13 Southeastern Conference titles and 11 bowl victories. In 25 seasons as head coach, he led the Crimson Tide to 24 consecutive bowl appearances. At the time of his retirement, he was the winningest coach in college football history.

Gene Stallings, a former member of Bryant's famed "Junction Boys" at Texas A&M, had a successful seven-year run with the Tide from 1990-96, leading Alabama to the school's 12th national title in 1992.

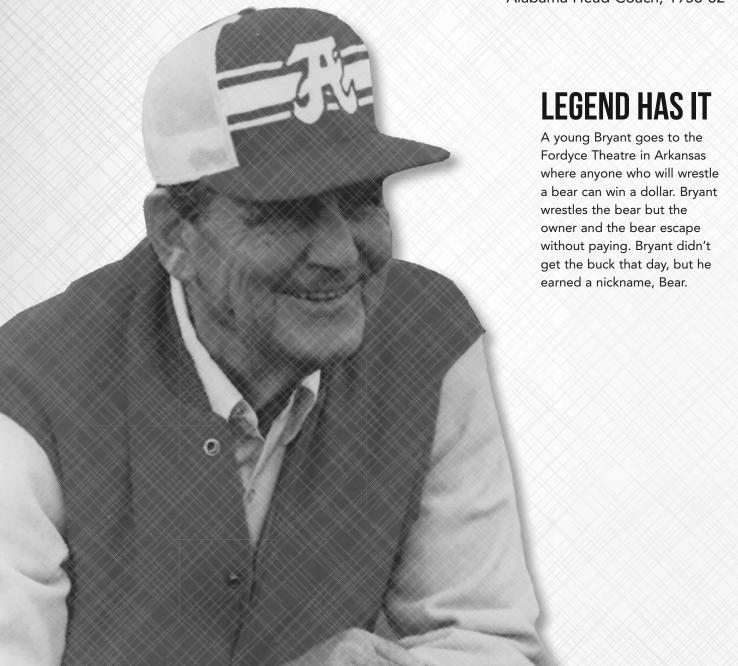
Alabama's current head coach Nick Saban has left his stamp on the football program at the Capstone in his 11th season. In 2016, Alabama finished 14-' and played in a second-consecutive College Football Playoff Championship Game. In 2015, the Crimson Tide went 14-1 en route to capturing Alabama's 16th national title in the College Football Playoff National Championship. The 2014 squad went 12-2 and earned a spot in the first College Football Playoff. The 2013 team posted an 11-2 mark and appeared in the Allstate Sugar Bowl. In 2012, the Crimson Tide captured its third national championship under Saban, its second straight and 15th overall, with a 42-14 win over Notre Dame in the 2013 BCS National Championship Game. Alabama won its 14th title during the 2011 season with a commanding 21-0 shutout of LSU in the BCS National Championship Game. The Tide went undefeated and claimed its 13th national championship in 2009 with wins over Florida in the SEC Championship Game and Texas in the BCS National Championship Game. The 2010 Crimson Tide posted a 10-3 record and won the Capital One Bowl. In 2008, the Crimson Tide went 12-2. Alabama has posted an 112-12 mark over the past nine seasons.

THE ORIGINS OF THE NAME CRIMSON TIDE

In early newspaper accounts of Alabama football, the team was simply listed as "The Varsity" or the "Crimson White" after the school colors. The first nickname to become popular and used by headline writers was the "Thin Red Line." That nickname was used until 1906. The name "Crimson Tide" is supposed to have first been used by Hugh Roberts, former sports editor of the Birmingham Age-Herald. He used "Crimson Tide" in describing an Alabama-Auburn game played in Birmingham in 1907, the last football contest between the two schools until 1948 when the series was resumed. The game was played in a sea of mud and Auburn was a heavy favorite to win. But, evidently, the "Thin Red Line" played a great game in the red mud and held Auburn to a 6-6 tie, thus gaining the name "Crimson Tide." Zipp Newman, former sports editor of The Birmingham News, probably popularized the name more than any other writer.

"I ain't never been nothin' but a winner."

PAUL W. "BEAR" BRYANT Alabama Head Coach, 1958-82



108 2017 ALABAMA FOOTBALL



Paul William Bryant retired from coaching as the game's all-time winningest coach with a 323-85-17 (.780) overall record. He spent 25 of his 37 years on the sidelines at The University of Alabama, where he returned the Crimson Tide football program to national prominence.

During his time in Tuscaloosa, Bryant compiled a 232-46-9 (.824) record and directed Alabama to six national championships. He also led the Crimson Tide to 13 SEC titles, was the national coach of the year three times and the SEC coach of the year on eight occasions.

In 1958, Bryant returned to his alma mater and the rebuilding process was underway. In his second year back at the Capstone, he beat Auburn and took the Tide to its first of 25 straight bowl appearances. In 1961, Bryant's first recruiting class, highlighted by quarterback Pat Trammell, linebacker Lee Roy Jordan and lineman Billy Neighbors, helped the Tide capture the first of Bryant's six national titles.

Two more titles followed in 1964 and 1965 and despite an 11-0 record the Tide missed out on a third in 1966. Bryant installed the "wishbone" offense in 1971 to revamp the Tide program. Over the next 10 years, Alabama dominated the college football scene, winning 108 games, three more national titles and placing Bryant atop college football's all-time leaderboard for career wins.

In 1934, the first year of the Southeastern Conference, Bryant helped the Crimson Tide win the initial SEC championship and a national championship as a player. Bryant became known in football folklore as the 'other end' to Don Hutson as Alabama went 10-0 and knocked off Stanford 29-13 in the Rose Bowl to claim the school's fourth national crown.

Bryant's head coaching career began in 1945 at Maryland. The following year he made the move to Kentucky for eight years and followed that with a four-year stint at Texas A&M. Bryant guided teams to 15 conference titles, including 13 at Alabama, across his illustrious coaching career.

SUPER COACH

CAREER RECORD

323 wins • 85 losses • 17 ties

AT BRYANT-DENNY STADIUM

72 wins • 2 Losses • 0 ties

(including 57 consecutive victories from Oct. 26, 1963, until Nov. 13, 1982)

AT LEGION FIELD

68 wins • 15 losses • 5 ties

AT ALABAMA HOMECOMING

25 wins • 0 losses • 0 ties

6 NATIONAL CHAMPIONSHIPS

1961, 1964, 1965, 1973, 1978, 1979

14 SEC TITLES

1950, 1961, 1964, 1965, 1966, 1971, 1972, 1973, 1974, 1975, 1977, 1978, 1979, 1981

BOWL GAMES

29 Bowl Appearances

24 Consecutive Bowl Trips at Alabama


- 8 Sugar Bowls
- 5 Orange Bowls
- 4 Liberty Bowls
- 4 Cotton Bowls
- 2 Bluebonnet Bowls
- 1 Gator Bowl

NATIONAL COACH OF THE YEAR

1961, 1971, 1973

SEC COACH OF THE YEAR

1950, 1961, 1964, 1965, 1971, 1973, 1974, 1977, 1979, 1981



BRYANT-DENNY STADUM



With renovation projects of \$47 and \$65 million to renovate and expand the north and south end zones, Bryant-Denny Stadium truly is one of the top football facilities in the nation. The current seating capacity of 101,821 makes Bryant-Denny Stadium one of the nation's largest on-campus football stadiums.

The most recent renovation not only pushed capacity to 101,821, but it gave Bryant-Denny Stadium an additional 36 skyboxes and 1,700 club seats. The 2010 renovation marked the fourth expansion since 1988 of this magnificent edifice and was the seventh time Bryant-Denny Stadium has been expanded since it was originally constructed in 1929. Other expansions were completed in 1946, 1961, 1966, 1988, 1998 and 2006.

The 2006 expansion project, which began immediately following the 2004 football season, also added three levels of premium seating, a pair of large video scoreboards in the north end zone, and state-of-the-art, wrap-around display boards situated on the facades of the east and west upper decks.

A unique aspect of the "new" stadium is a plaza connecting the stadium with University Boulevard. The plaza, which quickly became a focal point on game day Saturdays, honors Alabama's national championship coaches and commemorates the Tide's 16 national and 25 SEC titles.

The 2006 expansion added 38 luxury skyboxes, bringing the total number of skyboxes in the stadium to 123. The most recent expansion (2010) increased that number to 159 skyboxes. Other additions included a club level area and traditional upper-deck seating. Office space was included, as well as a home team locker room located in the north end zone. A state-of-the-art sound system was installed before the start of the 2015 season.

Since those early games, a number of projects have expanded Bryant-Denny Stadium to its current capacity. When Alabama and Hawai'i met to open the 2006 season, a sellout crowd marked the largest crowd to view a college football game in the state of Alabama. That record fell when 101,821 fans filled the seats for the Crimson Tide's 2010 season opener against San Jose State.

The 1998 east side expansion added 10,000 bleacher seats and two spiral walkways to give the stadium a more symmetrical appearance. A total of 81 skyboxes, on two levels, also were added. The skyboxes were built in two sizes, 24-seat capacity (18) and 16-seat capacity (64). In 1999, four additional skyboxes were added and a scoreboard with video replay capabilities was installed in the south end.

Other additions to Bryant-Denny Stadium include two east side reception areas for Scholarship and A-Club level patrons. These areas are located above the center entrance on the east side and include rooms large enough to host receptions and pre-game meal functions. A bank of lights was also added on the east side.

The 2015 season was only the 15th time in the stadium's history that Alabama has played all of its home games at Bryant-Denny. From 1900 until 2003, Alabama played at least one home game at Birmingham's Legion Field.

The Crimson Tide owns an impressive 252-53-3 (.823) all-time record at Bryant-Denny Stadium and a 339-66-3 (.834) mark in all games played in Tuscaloosa. Dating back to the 1988 renovation of Bryant-Denny Stadium, more than 16.4 million fans have witnessed the Crimson Tide play in 199 home games over the past 29 seasons.

BRYANT-DENNY CAPACITY THROUGH THE YEARS 1929 12,000 1946 31,000 1961 43,000 1966 59,000 1988 70,123 83,818 1998 92,138 2006 2010-Present 101,821

1929



CAPACITY: 12,000

1946



CAPACITY: 31,000
BLEACHERS ARE ADDED IN BOTH END

1961



CAPACITY: 43,000 ADDITION OF 12,000 SEATS, THE PRESSBOX AND AN ELEVATOR

996



CAPACITY: 59,000 SEATS ADDED IN THE END ZONES

1988



CAPACITY: 71,123
WEST SIDE UPPER DECK ADDED AS WELL AS
TWO SPIRAL RAMPS

866I



CAPACITY: 83,818 EAST SIDE UPPER DECK ADDED WITH TWO LEVELS OF SKY BOXES

900

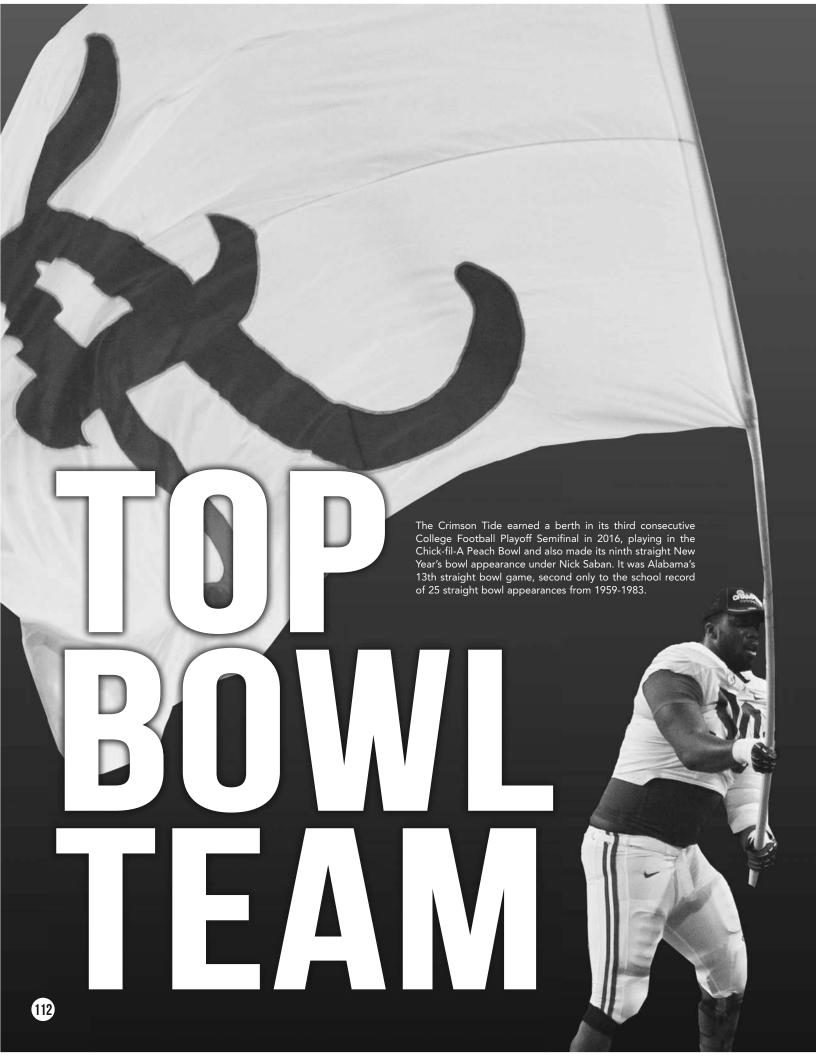


CAPACITY: 92,138 NORTH END ZONE UPPER DECK AND CLUB LEVEL ADDED

2010



CAPACITY: 101,821 SOUTH END ZONE UPPER DECK, CLUB LEVEL AND DONORS HALL OF FAME ADDED



THE TIDE HAS BEEN TO MORE BOWL GAMES (64) THAN ANY TEAM IN THE COUNTRY.

The Alabama football team has made an NCAA-leading 64 bowl appearances. The Crimson Tide has played in more bowl games (64) and earned more bowl wins (36) than any team in college football history. Alabama made its first Peach Bowl appearance at the end of the 2016 season before advancing to the College Football Playoff National Championship in Tampa, Fla. The Tide has also made 15 Sugar Bowl appearances, the most of any program in the bowl's storied history, eight Orange Bowl appearances, eight Cotton Bowl appearances and played in six Rose Bowl games in its history. Alabama has been bowling for 13 consecutive seasons, something that has not happened since the Crimson Tide played in 25 straight bowl games from 1959-83.

BOW	L GAME A	APPEARANCES	1980	Sugar	Alabama 24, Arkansas 9
1926	Rose	Alabama 20, Washington 19	1981	Cotton	Alabama 30, Baylor 2
1927	Rose	Alabama 7, Stanford 7	1982	Cotton	Texas 14, Alabama 12
1931	Rose	Alabama 24, Washington State 0	1982	Liberty	Alabama 21, Illinois 15
1935	Rose	Alabama 29, Stanford 13	1983	Sun	Alabama 28, SMU 7
1938	Rose	California 13, Alabama 0	1985	Aloha A	Nabama 24, Southern California 3
1942	Cotton	Alabama 29, Texas A&M 21	1986	Sun	Alabama 28, Washington 6
1943	Orange	Alabama 37, Boston College 21	1988	Hall of Fame	Michigan 28, Alabama 24
1945	Sugar	Duke 29, Alabama 26	1988	Sun	Alabama 29, Army 28
1946	Rose	Alabama 34, Southern California 14	1990	Sugar	Miami 33, Alabama 25
1948	Sugar	Texas 27, Alabama 7	1991	Fiesta	Louisville 34, Alabama 7
1953	Orange	Alabama 61, Syracuse 6	1991	Blockbuster	Alabama 30, Colorado 25
1954	Cotton	Rice 28, Alabama 6	1993	Sugar	Alabama 34, Miami 13
1959	Liberty	Penn State 7, Alabama 0	1993	Gator	Alabama 24, North Carolina 10
1960	Bluebonne	t Alabama 3, Texas 3	1995	Citrus	Alabama 24, Ohio State 17
1962	Sugar	Alabama 10, Arkansas 3	1997	Outback	Alabama 17, Michigan 14
1963	Orange	Alabama 17, Oklahoma 0	1998	Music City	Virginia Tech 38, Alabama 7
1964	Sugar	Alabama 12, Ole Miss 7	2000	Orange	Michigan 35, Alabama 34 (OT)
1965	Orange	Texas 21, Alabama 17	2001	Independence	
1966	Orange	Alabama 39, Nebraska 28	2004	Music City	Minnesota 20, Alabama 16
1967	Sugar	Alabama 34, Nebraska 7	2005	Cotton	*Alabama 13, Texas Tech 10
1968	Cotton	Texas A&M 20, Alabama 16	2006	Independence	
1968	Gator	Missouri 35, Alabama 10	2007	Independence	
1969	Liberty	Colorado 47, Alabama 33	2009	Sugar	Utah 31, Alabama 17
1970	Bluebonne	t Alabama 24, Oklahoma 24	2010	BCS Title	Alabama 37, Texas 21
1972	Orange	Nebraska 38, Alabama 6	2011	Capital One	Alabama 49, Michigan State 7
1973	Cotton	Texas 17, Alabama 13	2012	BCS Title	Alabama 21, LSU 0
1973	Sugar	Notre Dame 24, Alabama 23	2013	BCS Title	Alabama 42, Notre Dame 14
1975	Orange	Notre Dame 13, Alabama 11	2014	Sugar Bowl	Oklahoma 45, Alabama 31
1975	Sugar	Alabama 13, Penn State 6	2015	Sugar Bowl \$	Ohio State 42, Alabama 35
1976	Liberty	Alabama 36, UCLA 6	2015	Cotton Bowl	· · · · · · · · · · · · · · · · · · ·
1978	Sugar	Alabama 35, Ohio State 6	2016	Peach Bowl \$	
1979	Sugar	Alabama 14, Penn State 7		ater vacated due ege Football Playe	
			3 - Colle	ege Football Playe	эп —

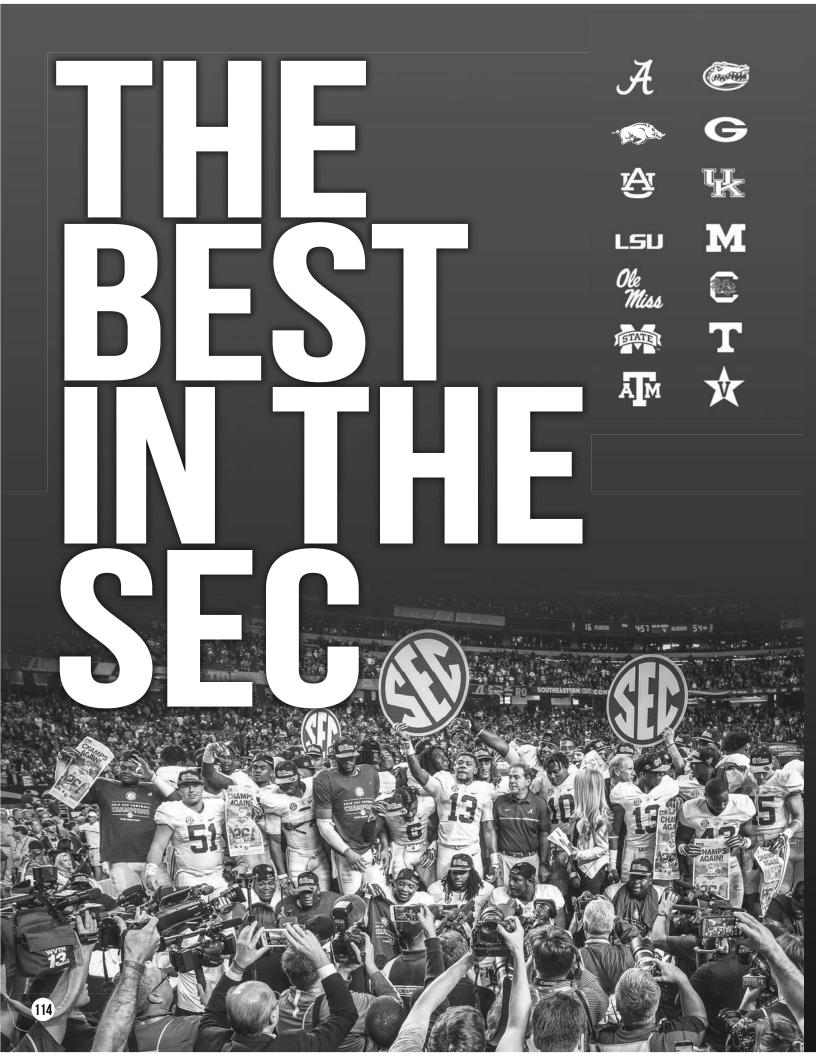
BCS AND CFP NATIONAL CHAMPIONSHIP APPEARANCES

2010	BCS Title	Alabama 37, Texas 21
2012	BCS Title	Alabama 21, LSU 0
2013	BCS Title	Alabama 42, Notre Dame 14
2015	CFP Title	Alabama 45, Clemson 40
2016	CFP Title	Clemson 35, Alabama 31

HOW SWEET IT IS

Here is a breakdown of the Tide's bowl and championship game appearances.

- 15 SUGAR BOWL
 - **R** ORANGE BOWL
 - **R** COTTON BOWL
 - ROSE BOWL
 - **⚠ LIBERTY** BOWL
 - **2** BCS CHAMPIONSHIP GAMES
 - **?** INDEPENDENCE BOWL
 - SUN BOWL
 - 9 BLUEBONNET BOWL
 - **2 CAPITAL ONE/CITRUS** BOWL
 - **9** GATOR BOWL
 - **9 MUSIC CITY** BOWL
 - **2** CFP CHAMPIONSHIP GAME
 - 1 CHICK-FIL-A PEACH BOWL
 - 1 BLOCKBUSTER BOWL
 - 1 ALOHA BOWL
 - 1 HALL OF FAME BOWL
 - 1 FIESTA BOWL
 - 1 OUTBACK BOWL



ALABAMA OWNS 26 SEC TITLES

ALABAMA HAS A WINNING RECORD AGAINST EVERY SCHOOL IN THE SOUTHEASTERN CONFERENCE.

The Southeastern Conference begins its 86th season of play in 2017. The league began play in 1933 with 13 schools - Alabama, Auburn, Florida, Georgia, Georgia Tech, Kentucky, LSU, Ole Miss, Mississippi State, Sewanee, Tennessee, Tulane and Vanderbilt.

Alabama won the league's first conference title in 1933 by virtue of its 5-0-1 conference record, and has won a total of 26 SEC titles in the school's illustrious history.

Sewanee left the conference following the 1940 season, while Georgia Tech left after the 1963 season and Tulane followed after the 1965 campaign. Arkansas and South Carolina entered the SEC prior to the 1992 season, and Texas A&M and Missouri began play in 2012.



ALABAMA HAS BEEN A FORCE IN THE SEC OVER THE PAST NINE SEASONS

Alabama dominated the 2008 and 2009 seasons in Southeastern Conference play with a 16-0 combined mark in the regular season, capturing back-to-back SEC Western Division championships and the 2009 SEC championship. The 2011 season saw the Crimson Tide win the program's 14th national championship but finish second in the SEC West to LSU, who the Tide would later defeat 21-0 in the Allstate BCS National Championship Game. Alabama won its 23rd SEC championship in 2012, followed by its 15th national championship. In 2013, the Crimson Tide tied for the SEC Western Division crown with a 7-1 record.

Alabama secured the program's 24th, 25th and 26th SEC titles in 2014, 2015 and 2016 becoming the first team to earn three consecutive SEC Championship Game victories since Florida won four in a row from 1993-96. In 2014, the Tide captured the trophy with a 42-13 win over Missouri, while the 2015 victory came against Florida, 29-15. Alabama defeated the Gators for the second consecutive year in 2016 by a score of 54-16.

The SEC was the first conference to split into two divisions and have its regular season culminate in a conference championship game. The first SEC Championship Game was held on Dec. 5, 1992, at Legion Field in Birmingham, Ala. The SEC Championship Game moved to the Georgia Dome in 1994 and was staged there through 2016. The game will move next door to the new Mercedes-Benz Stadum in 2017.

SEC TITLES BY SCHOOL

Alabama (26)

Tennessee (13)

Georgia (12)

LSU (11)

Florida (8)

Auburn (8)

Ole Miss (6)

Kentucky (2)

Mississippi State (1)

Arkansas (0)

Missouri (0)

South Carolina (0)

Texas A&M (0)

Vanderbilt (0)



WALK OF CHAMPIONS


The Crimson Tide arrives at Bryant-Denny every week to the sounds of thousands of fans along each side of "The Walk of Champions."



On any given Saturday during football season, it is not unheard of to have 20,000-plus fans outside the stadium during the game. Tailgating and hanging out on the Quad are part of the Alabama tradition. People arrive early to see the band as the cheerleaders lead the crowd, and they stay late to make sure they haven't missed anything, especially "Rammer Jammer."



DON'T FORGET THE LYRICS!

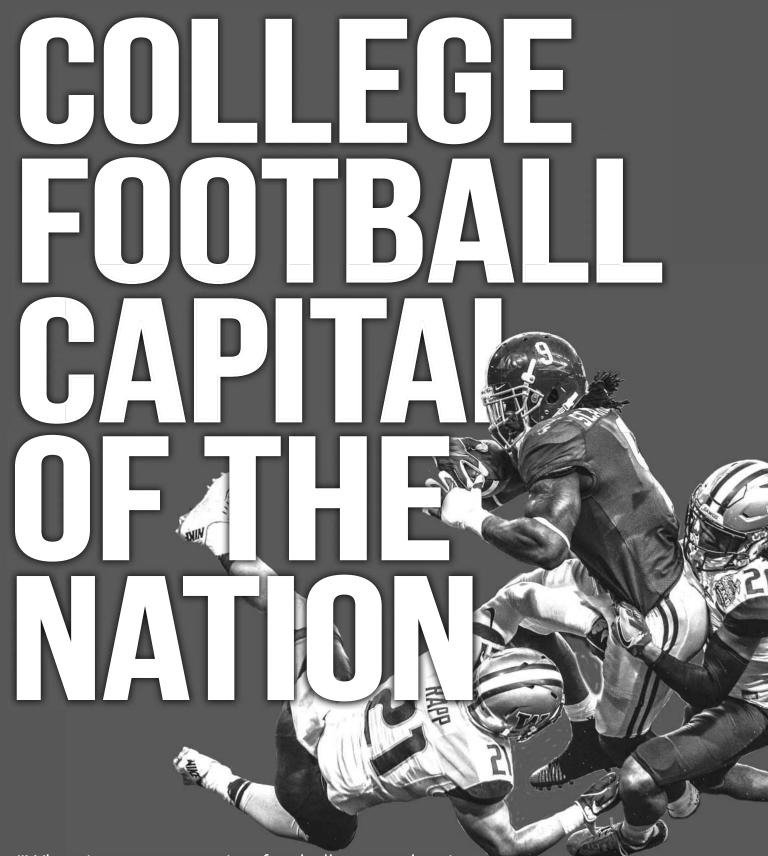


Yea, Alabama

(Alabama Fight Song)

Yea, Alabama! Drown 'em Tide! Every 'Bama man's behind you, Hit your stride. Go teach the Bulldogs to behave, Send the Yellow Jackets to a watery grave. And if a man starts to weaken, That's a shame! For Bama's pluck and grit have Writ her name in Crimson flame. Fight on, fight on men! Remember the Rose Bowl, we'll win then. So roll on to victory, Hit your stride, You're Dixie's football pride,

Crimson Tide, Roll Tide, Roll Tide!




"When it comes to spring football spectacles, it doesn't get any bigger than Tuscaloosa, Alabama."

ESPN COLLEGE FOOTBALL

A-DAY Phenomenon


Spring games across the country have taken on a whole new meaning since Alabama's A-Day Game sparked a new phenomenon in 2007 when an amazing 92,138 fans packed Bryant-Denny Stadium. Even more impressive were the 5,000-plus fans that were turned away at the gate and spent the afternoon tailgating around the stadium just like a fall Saturday when the stadium was deemed at capacity. Schools across the nation have followed the Tide's lead and begun working to make their spring games a focal point. ESPN has taken notice of the spring game excitement and started making it part of the college football coverage each spring. The ESPN family of networks have televised seven of the last nine A-Day Games nationally on ESPN, ESPN2 or ESPNU. The 2012 game was televised by Comcast. The last 11 spring games have seen an average of 80,370 fans pack Bryant-Denny Stadium after 74,326 showed up in 2017. The 2008 game had 78,200 with 84,050 showing up in 2009. A crowd of 91,312 came out in 2010 and a school-record 92,310 in 2011. The 2012 game had 78,526 in attendance, 78,315 fans witnessed the 2013 event, 73,509 in 2014, 65,175 in 2015 and 76,212 in 2016. Over the past 11 years the Crimson Tide has drawn a mind-boggling 884,070 fans for its annual A-Day Game. Prior to the start of Alabama's A-Day Game each spring, the Crimson Tide's permanent team captains from the previous year are forever captured at the base of Denny Chimes. The captains have their hand prints and foot prints placed in cement to recognize their roles as team leaders. The 2016 captains were defensive lineman Jonathan Allen, linebacker Reuben Foster, defensive back Eddie Jackson and offensive lineman Cam Robinson.





THE NATIONAL SPOTLIGHT

Alabama has proven to be one of the top television draws in college football due to its history, tradition, personalities and fans. The Crimson Tide was televised nationally 15 times in 2016 and has played in 108 nationally televised games since 2008. Further evidence was the presence of ESPN GameDay at four of Alabama's 2008 games, three in 2009, two more in 2010, three in 2011, four in 2012, four in 2013, twice in 2014, four times in 2015 and three times in 2016. Alabama's popularity also has been a draw for national publications. The Crimson Tide has been represented on the covers of many of those publications in recent years. The Tide appeared on the cover of Sports Illustrated 20 times since 2009, including two times in 2016, three times in 2015, twice in 2013 and 2014, four times in 2012, three times in 2011, once in 2010 and three times in 2009. In 2008, head coach Nick Saban was featured on the cover of Forbes. Saban became the first college football coach to be featured on the cover of Forbes since the publication began in 1917.



From the roaring 1920s and Wallace Wade, through legendary coach Frank Thomas, on to the dynasty that was the Paul "Bear" Bryant era, through Gene Stallings' 1992 national championship team and, finally, Nick Saban's championships in 2009, 2011, 2012 and 2015, the Alabama Crimson Tide has helped define college football. The Crimson Tide has captured a college football-best 16 national championships and an impressive 29 conference titles, including a conference-best 25 SEC titles. Bryant led the Tide to six national championships during his 25 years roaming the sidelines with national titles in 1961, 1964, 1965, 1973, 1978 and 1979. Wade won Alabama's first three titles in 1925, 1926 and 1930. Thomas then led Alabama to championships in 1934 and 1941 while Stallings' 1992 team has proven to be one of the best in college football history. Saban's 2009 team carved an identity of its own with suffocating defense and an efficient and explosive offense. That 14-0 team produced the school and conference record for wins in a season, defeated No. 1 Florida in the SEC Championship Game and bested No. 2 Texas in the BCS National Championship Game to claim the title. The 2011 team avenged a regular-season loss to LSU in the BCS National Championship with a resounding 21-0 shutout of the Tigers in New Orleans. The defense was historic in 2011, leading all four major categories nationally, while the offense averaged almost 35 points per game. In 2012, Alabama beat LSU with a last-second comeback in Death Valley, escaped the SEC Championship Game with a 32-28 win over Georgia, and finished the year off with a crushing 42-14 victory over then-No. 1 Notre Dame in the BCS National Championship Game. In 2015, the Tide shut out Michigan State, 38-0, in the College Football Playoff Semifinal at the Goodyear Cotton Bowl Classic and followed that up with a 45-40 win over Clemson to claim Alabama's first College Football Playoff National Championship.




THE FIRST TITLE

1925

Alabama's football history has been about champions and the 1925 team garnered the first national title by posting a perfect 10-0 record and beating powerful Washington 20-19 in the Rose Bowl. It marked the first time a southern team had been to Pasadena, and the locals appeared shocked with the Tide victory.

Senior stars Johnny Mack Brown and All-American Pooley Hubert mesmerized the crowds of the 1920s with their unique skills. Known as the "Dothan Antelope," Brown was the scourge of Bama foes. Brown scored on a 58-yard reception from Grant Gillis and a 62-yard catch from Hubert in the Rose Bowl win.

In the win over Washington, Hubert also rushed for a touchdown and starred defensively. Both Brown and Hubert would become College Football Hall of Famers. Brown and guard Bill Buckler also were All-Southern Conference selections.





PASADENA BOUND

1926

Four teams (Alabama, Stanford, Navy and Lafayette) had been declared winners of the 1926 national championship before the Crimson Tide reached Pasadena to play Stanford in the Rose Bowl. A 7-7 tie between the Southern and Western Conference champions did not settle any scores New Years Day, 1927.

The 1926 squad featured All-Americans Hoyt "Wu" Winslett and Fred Pickhard. Three other Alabama men, backs Ernie Barnes and Herschel Caldwell and center Gordon "Sherlock" Holmes joined them on the 11-member All-Southern Conference team.

Besides the Rose Bowl standoff against Stanford, Alabama's only other challenge came in a 2-0 tiff with then-powerful Sewanee. A blocked punt that went out of the end zone by Pickhard proved to be the difference in the Sewanee contest. The very next week, Pickhard blocked two punts, both resulting in touchdowns, in a 24-0 win over LSU. Alabama clinched a Rose Bowl berth with a 33-6 victory over Georgia on Thanksgiving Day.









A 10-0 season, along with a 24-0 whitewashing of Washington State in the Rose Bowl gave Wallace Wade his third championship and ended an era of Tide football on a glorious note.

Extraordinary tackle Fred Sington finished an unmatched career as a student-athlete being unanimously picked to the 1930 All-America teams and earning Phi Beta Kappa honors for his toils in the classroom.

Halfback John Henry Suther joined Sington on the All-America list while super sophomore Johnny Cain and guard John Miller were All-Southern Conference picks. Incredibly in the Rose Bowl, Wade defied logic by starting his second unit, feeling his team was vastly superior to the West Coast Champions. Monk Campbell earned Rose Bowl MVP honors.

Alabama shut out eight of its 10 foes with Tennessee (18-6) and Vanderbilt (12-7) holding the distinction of being the only teams to score on the 1930 Tide.



"MY BEST TEAM"


1934

Frank Thomas candidly called it his best Alabama team and the 29-13 romp over Stanford in the Rose Bowl confirmed the coach's belief that the 1934 team was special.

In an era where points were at a premium, Alabama averaged 31.4 a game while the opposition could manage but 4.5 a contest. Legendary end Don Hutson, who some 56 years later would be named to the all-time college football team, displayed the skills that would one day earn him induction into seven different Halls of Fame (Alabama, Arkansas, Green Bay Packers, NFL, College, Helms Foundation and Wisconsin).

Tailback Dixie Howell and tackle Bill Lee joined Hutson as All-Americans. The only close game all year came in the annual heavyweight thriller with Tennessee, a 13-6 Crimson Tide win. Howell, Hutson, Lee and guard Charlie Marr earned All-SEC honors.

In the Rose Bowl, Howell scored two touchdowns, one on a scintillating 67-yard scamper. He also passed 59 yards to Hutson for another score. For the game, he averaged 43.8 yards a punt, gained 111 rushing yards and 160 passing.





COTTON BOWL CHAMPS



Alabama received a share of the 1941 title by being named to the honor roll of the Houlgate System. The Crimson Tide team finished the year 9-2 with conference losses to Mississippi State and Vanderbilt.

The 1941 team was gifted with brilliant end Holt Rast earning unanimous All-America accolades and plaudits of being one of the best 11 players in the first 50 years of Alabama football.

Along with a 29-21 victory over SWC champion Texas A&M in the Cotton Bowl, significant wins for the Tide came against Georgia, featuring future Heisman Trophy winner Frank Sinkwich, along with Tennessee, Georgia Tech and Miami. In the Cotton Bowl win, halfback Jimmy Nelson returned a punt 72 yards for one touchdown and scored on a 21-yard run for another. Rast, concluding his career, returned an interception for a touchdown and Russ Craft scored twice. After the game, Nelson, Rast and Don Whitmire shared MVP honors.



SUGAR BOWL CHAMPS

1961


As far-fetched as it sounded back when he was recruiting his first class four years before, Paul Bryant's promise of a 1961 national championship proved as accurate as his precise demand for excellence.

Led by quarterback Pat Trammell, center/ linebacker Lee Roy Jordan and two-way line star Billy Neighbors, Alabama ascended to the pinnacle of the college football world, winning all 11 games and being named the No. 1 team in America.

Alabama outscored its opponents 297-25 and after Tennessee managed a field goal in a 34-3 loss to the Tide, no one scored again until Arkansas equaled that three-point output in the Sugar Bowl.

North Carolina State, led by future NFL star quarterback Roman Gabriel, fell to the Tide 26-7. The seven points were the most yielded to an opponent during the entire season.

Neighbors was a unanimous All-America selection while Jordan and Trammell were second-team picks. It would be the first of six national title runs for Bear Bryant during his 25-year career at Alabama.





BROADWAY JOE



Gimpy-legged Joe Namath aired his immense talents to a nationally televised audience in the first ever night Orange Bowl game.


Namath and his teammates contended then, and now, that the star quarterback scored what would have been a game winner on a sneak play from the Longhorn six-inch line in the fourth quarter. One official ruled him in, the other out, and in the end it was a 21-17 Texas win.

Despite the controversial loss to Texas, Alabama was the 1964 AP and UPI National Champion. Namath's knee injury vs. North Carolina State gave backup Steve Sloan the chance to lead the Tide to wins over Florida, Tennessee, Mississippi State and LSU. Namath, who came off the bench in the final minutes against Georgia Tech, sparked a 24-7 win over the Yellow Jackets that ended the bitter series for 15 years.

Roy Ogden's unforgettable 108-yard kickoff return and Namath-to-Ray Perkins touchdown pass were key plays in a 21-14 win over Auburn on Thanksgiving Day.

Namath, halfback/kicker David Ray, tackle Dan Kearley and guard Wayne Freeman were named to different All-America teams.

TV LEGEND BOB HOPE




ORANGE BOWL CHAMPS

1965

The 1965 edition of the Alabama Crimson Tide got off to a slow start, losing its first game of the season to Georgia 18-17. The Crimson Tide quickly rebounded with wins over Tulane, Ole Miss and Vanderbilt. Alabama finished off the season with a 30-3 thumping of in-state rival Auburn. This victory also gave the Crimson Tide the SEC title, its second in a row.


The Crimson Tide's season earned the team a No. 4 ranking and an invitation to the 1966 Orange Bowl where they would face the Nebraska Cornhuskers. The national title seemed a long shot for both teams, but with No. 1 Michigan State falling to UCLA in the Rose Bowl and No. 2 Arkansas losing to LSU in the Cotton Bowl earlier in the day, it appeared that the outcome of the Orange Bowl would decide the national champion.

The teams traded blows for much of the game but the arm of Steve Sloan proved too much for the Huskers. Sloan went 20-of-28 passing to break the Orange Bowl pass completion record set one year earlier by fellow Tide quarterback Joe Namath. Sloan finished the game with 296 passing yards, also setting an Orange Bowl standard and giving Alabama a 39-28 victory and the 1965 national championship.





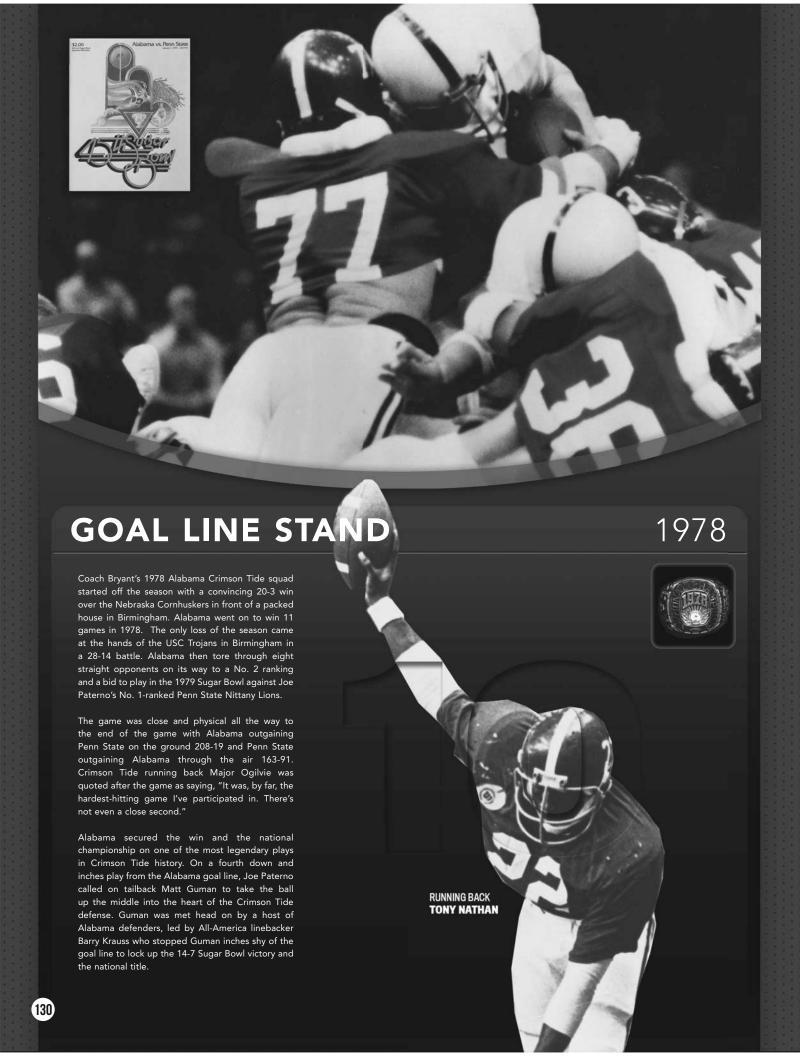
CLASH OF THE **TITANS**



It was the first meeting ever between the two giants of college football and the game was promoted so heavily even the fans tired of all the advanced publicity. It was "The Game" of all-time in a lot of ways, and it certainly lived up to every inch of newspaper space and moment of radio-TV air time.


Notre Dame won, 24-23, in one of the all-time classics of college football. It had everything you could want in a football game and Notre Dame vaulted from third to first in the final AP rankings.

Alabama had finished first in both polls in the regular season and remained the UPI champion. Seldom do games live up to all the advance and frenzied billing. But when Ara Parseghian of Notre Dame and Bear Bryant of Alabama unleashed two of the finest college teams in history onto the Sugar Bowl's soggy artificial turf, this game caught the fancy of the entire football world.






BACK-TO-BACK



The 1979 Alabama Crimson Tide was fierce to say the least. Alabama's defense posted shutouts against Baylor, Wichita State, Florida, LSU and Miami. Alabama outscored five of its opponents on the season by 30 points or more with the biggest margin of victory coming against Vanderbilt in a 66-3 game. Alabama capped off the undefeated regular season by beating Auburn 25-18 and Miami 30-0.

After its perfect 11-0 regular season, Coach Bryant's Crimson Tide team returned to the Sugar Bowl in New Orleans again for the second straight year. This time the Crimson Tide faced its future SEC West rival in the University of Arkansas Razorbacks, who then were a part of the Southwest Conference.

Alabama was led by running back Major Ogilvie as the Tide outgained the Razorbacks 284-97 in rushing yards. Ogilvie scored two touchdowns in a 24-9 victory that gave the Crimson Tide its 11th national title and Bryant his sixth and final championship.




HIGH TIDE

1992

Head Coach Gene Stallings' Crimson Tide team was led in the 1992 season by a tenacious defense that held 10 of its 13 opponents under 12 points. The offense was led by the arm of quarterback Jay Barker who threw for 1,614 yards, and the legs of running back Derrick Lassic, who ran for 905 yards. The Alabama defense had 22 interceptions with defensive backs Antonio Langham and George Teague tied with six a piece.


The Crimson Tide started off the season with a 25-8 win over SEC rival Vanderbilt and continued this winning streak all the way to the Sugar Bowl. Some of the highlights of this perfect season were a 17-10 victory over Tennessee, a 17-0 win against in-state rival Auburn and a 28-21 win over Steve Spurrier's Florida Gators in the SEC Championship Game

Alabama's perfect regular-season record led them to a No. 2 ranking and another visit to the Sugar Bowl to face 1992 Heisman Trophy-winning quarterback Geno Torretta and the No. 1 ranked Miami Hurricanes. The Crimson Tide was a heavy underdog to the boisterous Miami team. However, from the opening kickoff to the final whistle Alabama dominated the Hurricanes en route to a 34-13 victory. Alabama finished the season with a 13-0 record and the program's 12th national championship.





BACK ON TOP



Nick Saban's 2009 national championship team had the perfect combination of suffocating defense, a potent rushing attack, a winning quarterback and outstanding special teams. The 2009 team captured the program's 13th national championship and the school's 22nd SEC Championship with a 14-0 record. The Crimson Tide conquered every challenge placed in front of them, including a 32-13 thrashing of top-ranked Florida in the SEC Championship Game and a 37-21 triumph over Texas in the Citi BCS National Championship Game at the Rose Bowl in Pasadena, Calif.

The Crimson Tide produced a record six first team Associated Press All-Americans and eight first team All-SEC selections. Mark Ingram became Alabama's first Heisman Trophy winner and Rolando McClain claimed the Butkus Award and the Lambert Award, presented to the nation's top linebacker. Ingram set a school record with 1,658 rushing yards with 20 total touchdowns while averaging 189.0 all-purpose yards and nine touchdowns in six games against nationally ranked opponents. McClain led the team with 105 tackles while accounting for 14.5 tackles for loss, four sacks, two interceptions, four pass breakups and 14 quarterback hurries. First-year starting quarterback Greg McElroy completed 61 percent of his passes for 2,508 yards with 17 touchdowns. His 81.25 pass attempts for every interception thrown in 2009 was the second-best mark in SEC history, behind only Peyton Manning.

Alabama knocked off six top-25 opponents on the way to the national championship with wins over No. 7 Virginia Tech, No. 16 Ole Miss, No. 22 South Carolina, No. 9 LSU, No. 1 Florida and No. 2 Texas. Maybe the Tide's toughest wins came in hotly contested games with rivals Tennessee and Auburn. UA used two blocked field goals by Terrence Cody against the Vols to escape with a 12-10 win and then used a fourth-quarter drive, engineered by McElroy, for a 26-21 win over the Tigers on the Plains.



DOMINATION IN THE DOME


2011

The 2011 Crimson Tide claimed the school's 14th national championship, handing the previously undefeated LSU Tigers a resounding 21-0 loss in the season's title game. It was the first shutout in Bowl Championship Series history and the first time since Miami in 1991 that a team pitched a shutout to secure the national title.


Alabama produced an astounding seven first-team All-Americans, including Mark Barron, Barrett Jones, Dont'a Hightower, Dre Kirkpatrick, DeQuan Menzie, Trent Richardson and Courtney Upshaw. Richardson became Alabama's first Doak Walker Award winner and finished third in the Heisman Trophy voting. Jones received the Outland Trophy, the Wuerffel Trophy and the ARA Sportsmanship Award. Carson Tinker accepted the Disney Spirit Award for the team's efforts following the April 27, 2011, tornado that ravaged Tuscaloosa.

Richardson set a school record with 1,679 rushing yards to go along with 24 total touchdowns and 21 rushing scores. Hightower led the team with 85 total tackles while Upshaw accounted for a team-high 18 tackles for loss (-90 yards) and 9.5 sacks (-62 yards) plus one interception return for a touchdown, two forced fumbles and 11 quarterback hurries. First-year starting quarterback AJ McCarron completed 66.8 percent of his passes for 2,634 yards with 16 touchdowns. McCarron threw only five interceptions or one every 65.6 pass attempts in 2011, which was the third-best mark in SEC history, behind only Peyton Manning and Greg McElroy.

Defensively, Alabama put together one of the best seasons in the modern era of college football. The Crimson Tide led the nation in the four major categories: scoring defense (8.2 ppg), total defense (183.6 ypg), rush defense (72.2 ppg) and pass efficiency defense (83.69) while also leading the nation in pass defense at 111.46 ypg. Alabama was only the second team to lead the nation in all four defensive categories and the first since Oklahoma in 1986. On the offensive side of the football, the Tide averaged 429.6 yards per game while scoring 34.85 points per game, statistics that ranked fourth and fifth, respectively, in school history.







BACK-TO-BACK

The Alabama football team established its dominance early against Notre Dame on its way to an overwhelming performance as the Crimson Tide earned the programs 15th national championship in football with a 42-14 victory over Notre Dame in the 2013 Discover BCS National Championship Game.

Alabama's 2012 senior class won a school record 49 games over a four-year span while losing only five contests. The 49 wins tied Nebraska for the most in college football history and ranks among the best four-year totals in Southeastern Conference history (Florida won 48 games from 2006-09 and Alabama won 48 from 2008-11).

Alabama produced four first team All-Americans in 2012, giving them 22 All-America honors by 19 different players from 2008-12. The 2012 first team All-Americans included Barrett Jones, Dee Milliner, C.J. Mosley and Chance Warmack. D.J. Fluker was also a second-team All-American and AJ McCarron garnered third-team honors. Jones also became Alabama's first William V. Campbell and Rimington Trophy winner.

McCarron led the Alabama offense with a school-record 30 touchdown passes while leading the nation with a 175.28 pass efficiency rating. He threw for 2,933 yards with only three interceptions while completing 67.2 percent of his passes. Lacy led the way on the ground with 1,322 yards and 17 scores. Yeldon added a freshman record 1,108 yards and 12 rushing touchdowns. Cooper led all receivers with a freshman-record 59 receptions for 1,000 yards and 11 scores.

Defensively, Alabama put together another outstanding season, leading the nation in three major categories: scoring defense (10.9 ppg), total defense (250.0 ypg) and rush defense (76.4 ppg). Alabama pitched four shutouts, the most since the 1979 team had five. On the offensive side of the football, the Tide averaged 445.5 yards per game while scoring 38.7 points per game. UA's 542 points in 2012 was a school record.



In a top-ranked matchup of contrasting styles, the Alabama Crimson Tide showed incredible resourcefulness and resilience to earn its 16th national championship against the Clemson Tigers in the College Football Playoff National Championship by a score of 45-40.

The title, Alabama's fourth in the last seven seasons, concluded a 14-1 year for the Tide while Clemson suffered its first loss of the 2015 campaign. It was head coach Nick Saban's fifth national title, four of which came at UA, joining Paul "Bear" Bryant as the only two coaches in college football history to win at least five national championships during their tenure.

Tight end O.J. Howard caught five passes for a career-high 208 yards on his way to Offensive MVP honors in the season's final game. Jake Coker passed for a career-best 335 yards, while running back Derrick Henry rushed for 158 yards and three scores. Senior Kenyan Drake returned a kickoff for 95 yards and a score to lift the Tide to the 45-40 win in front of 75,756 (capacity: 71,000) at University of Phoenix Stadium in Glendale, Ariz.

Alabama's 2015 senior class won a school record 50 games over a four-year span while losing only six contests. The 50 wins were the most in college football history. The 2014 Crimson Tide seniors and the 1997 Nebraska Cornhuskers, who posted a 49-2 record and three national championships, previously held the record for wins by a senior class. Alabama recorded 62 victories from 2011-15, the most in a five-year span in major college football history, surpassing the previously held record of 61 wins by the Tide from 2008-12.

The Crimson Tide had four first team All-Americans in 2015, including unanimous selections in Derrick Henry and Reggie Ragland, to go with consensus choices Ryan Kelly and A'Shawn Robinson. Eddie Jackson was chosen as a second- and third-team honoree, while first-year standouts Minkah Fitzpatrick and Ross Pierschbacher were each freshman All-Americans. Henry cleaned up on the awards circuit, highlighted by winning Alabama's second ever Heisman Trophy. The junior tailback was also selected as the Maxwell Trophy and Doak Walker Award winner, and the Walter Camp Player of the Year. Kelly brought home the Crimson Tide's second Rimington Trophy, awarded to the nation's top center. The conference also recognized a trio of Alabama players with its top honors, as Henry was the Offensive Player of the

Year, Ragland the Defensive Player of the Year and Kelly the Jacobs Blocking Trophy winner as well as the Scholar Athlete of the Year.

Henry was the catalyst for the Alabama offense, recording school records in yards (2,219), rushing touchdowns (28), attempts (395) and all-purpose yards (2,310). His 2,219 yards led the nation and shattered the SEC single-season rushing record previously held by Herschel Walker (1,891). First-year starter Jake Coker finished his career at Alabama a perfect 14-0 as the starting quarterback and recorded 3,110 yards through the air along with 21 touchdowns by season's end. His favorite target, Calvin Ridley, set the freshman record for yards with 1,045 receiving, eclipsing the previous freshman record of 1,000 held by Amari Cooper (2012). Ridley hauled in a team-leading 89 catches for a team-high 1,045 yards in 15 games (11 starts) and added seven touchdown catches. In total, the Crimson Tide's offense averaged 199.9 rushing yards per game and 227.1 yards through the air per contest.

Defensively, Alabama checked in as the nation's top-ranked rush defense, third in total defense and scoring defense, and eighth in pass efficiency defense. Possibly the best defense during the Saban era, the Tide recorded 49 sacks, the most by a Saban-coached team and the third-most sacks in program history. The defense also forced and SEC-leading 27 turnovers, 19 of which were interceptions which also led the conference. The 442 return yards on those picks led the nation, while the four pick-sixes by Alabama's secondary ranked second in the NCAA. Senior linebacker and defensive captain Reggie Ragland led the Tide in tackles with 102, while defensive lineman Jonathan Allen paced the defense with 12.0 sacks (-80 yards) and 14.5 tackles for a loss (-92 yards). Eddie Jackson, in his first year as the starting safety, picked off six passes for an Alabama all-time record 230 return yards, including two scores.

The Crimson Tide won 14 games by an average of 20 points per game and outscored all opponents by a margin of 526-227. Alabama beat the likes of No. 20 Wisconsin in Arlington, No. 8 Georgia in Athens, ninth-ranked Texas A&M in College Station, No. 2 LSU and 17th-ranked Mississippi State in Starkville. Alabama downed No. 18 Florida, 29-13, to earn the program's 25th Southeastern Conference championship, before defeating No. 3 Michigan State, 38-0, in the College Football Playoff Semifinal at the 2015 Goodyear Cotton Bowl Classic.







10-0

Head Coach: Wallace Wade

Team Captain: Bruce Jones **Fact:** Alabama outscored its 10 opponents by a combined total of 297 to 26, shutting out eight teams and clinching national honors with a monumental 20-19 win over Washington in the Rose Bowl.

1926

9-0-1

Head Coach: Wallace Wade Team Captain: Emile "Red" Barnes

Fact: The Crimson Tide won its second consecutive national title in impressive style, posting shutouts in six games and not allowing any opponent to score more than seven points in a game.

1930

10-0

Head Coach: Wallace Wade **Team Captain:** Charles B. Clement

Fact: What was perhaps Wallace Wade's greatest team was tested only twice - by Tennessee and Vanderbilt - on the way to an underfeated season in which Alabama outscreed apparents by outscored opponents by a combined total of 217 to 13. The Tide capped off the season with a 24-0 shellacking of Washington State in the Rose Bowl

1934

10-0

Head Coach: Frank Thomas

Fact: A tough October win over Tennessee (13-6) paved the way for the Tide's first national title under head coach Frank Thomas. Alabama closed its impressive undefeated season with a 29-13 domination of Stanford in the Rose Bowl.

1941

9-2

Head Coach: Frank Thomas Team Captain: John Wyhonic

Fact: Rated the nation's best team by the Houlgate system, the 1941 Crimson Tide capped a 9-2 season with a remarkable 29-21 win over a powerful Texas A&M team at the Cotton Bowl in Dallas.

1961

11-0

Head Coach: Paul "Bear" Bryant

Team Captains: Pat Trammell, Billy Neighbors

Fact: A suffocating defense, a steady offense, and opportunistic special teams made this unit impossible to defeat. Alabama shutout six opponents overall, not allowing its final five foes in the regular season to score before capping the season with a 10-3 win over Arkansas in the Sugar Bowl.

1964

Head Coach: Paul "Bear" Bryant **Team Captains:** Joe Namath, Ray Ogden

Fact: Awarded the title on a consensus basis at the end of the regular season, this squad eked out close wins over Florida (17-14), LSU (17-9) and Auburn (21-14) to earn the national title. A controversial Orange Bowl loss to Texas, 21-17, was the only blemish on Alabama's glorious season.

1965

9-1-1

Head Coach: Paul "Bear" Bryant

Team Captains: Steve Sloan, Paul Crane
Fact: The nation respected this team so much that the Tide was named consensus national champions despite a season-opening loss at Georgia (18-17) and a midseason tie with Tennessee (7-7). Alabama's stunning 39-28 Orange Bowl win over previously dominant Nebraska removed any doubt of the Tide's legitimacy as national

1973

11-1

Head Coach: Paul "Bear" Bryant

Team Captains: Wilbur Jackson, Chuck Strickland Fact: The last national champions to be crowned at the end of the regular season, the Crimson Tide outscored its first 11 opponents 454 to 89 en route to a showdown in the Sugar Bowl with Notre Dame.

1978

Head Coach: Paul "Bear" Bryant **Team Captains:** Marty Lyons, Jeff Rutledge, Tony Nathan Fact: The Crimson Tide lost only to co-national title contender Southern California in the regular season. Alabama's memorable 14-7 win over Penn State in the Sugar Bowl was the climax of an impressive season.

1979

Head Coach: Paul "Bear" Bryant
Team Captains: Don McNeal, Steve Whitman
Fact: The consensus national champions outscored their
12 opponents by a total of 383 to 67. After a comeback win over Auburn (25-18) to end the regular season, Alabama dominated Arkansas and leaped to the top of the polls after their win in the Sugar Bowl.

1992

13-N

Head Coach: Gene Stallings

Team Captains: Derrick Oden, George Teague, George

Wilson, Prince Wimbley

Fact: This team had it all. After a tight win over Florida
(28-21) in the SEC title game, Alabama then crushed Miami in the Sugar Bowl to seal the title for its 12th

2009

Head Coach: Nick Saban

Team Captains: Javier Arenas, Mike Johnson, Rolando McClain

Fact: Two blocked field goals propelled the Tide to a midseason win over Tennessee and into the SEC Championship Game where they exacted revenge on Florida with a dominating 32-13 win. UA then blitzed Texas in the BCS National Championship Game, 37-21.

2011

Head Coach: Nick Saban

Team Captains: Mark Barron, Dont'a Hightower, Trent

Fact: Alabama overcame an early November overtime loss to No. 1 LSU and earned a rematch in the 2012 BCS National Championship Game. In the Bayou Bengals' backyard, the Mercedes-Benz Superdome, the Crimson Tide won the title with a 21-0 shutout, which was the first in BCS history.

2012

Head Coach: Nick Saban

Team Captains: Barrett Jones, Damion Square, Chance

Fact: Alabama posted a last-minute comeback to win at No. 5 LSU and escaped with a dramatic 32-28 win over No. 3 Georgia in the SEC Championship Game. The Crimson Tide then rolled over No. 1 Notre Dame in the Discover BCS National Championship Game, 42-14, for the program's 15th title.

2015

14-1

Head Coach: Nick Saban

Team Captains: Jake Coker, Derrick Henry, Ryan Kelly,

Reggie Ragland

Fact: In a top-ranked matchup of contrasting styles, Alabama showed incredible resourcefulness and resilience to earn its 16th national championship against the Clemson Tigers in the College Football Playoff National Championship by a score of 45-40. It was head coach Nick Saban's fifth national title, four of which came at UA, joining Paul "Bear" Bryant as the only two coaches in college football history to win at least five national championships during their tenure.

A TRADITION OF CHAMPIONS

HONORS AND AWARDS

LABAMA

SECTION

INSIDE

The Heisman Trophy	140
Best of the Best	142
College Football Hall of Fame	148
Alabama All-Americans	150

In 2009, Alabama sophomore running back Mark Ingram became the 75th recipient of the Heisman Trophy and first Crimson Tide player to take home the honor. Derrick Henry brought home Alabama's second Heisman Trophy in 2015 after rushing for an SEC record 2,219 yards and 28 touchdowns, as he led the Crimson Tide to its 16th national championship.

Alabama boasts a rich and storied football history. Alabama has won 16 national championships, 29 conference championships, produced 119 first team All-Americans, 24 members of the College Football Hall of Fame and numerous national award winners. But, until 2009, Alabama had never laid claim to the most celebrated and soughtafter award in college athletics – the Heisman Trophy. The Heisman is a national symbol of the collegiate football experience and unmatched competitiveness. The Crimson Tide had been represented by numerous finalists over the years, but none of the first 74 Heisman Trophies found a home in Tuscaloosa.

All of that changed as a sophomore from Flint, Mich., burst into the nation's consciousness in 2009, breaking tackles all the way to the Nokia Theater in New York City's Times Square where Mark Ingram became Alabama's first Heisman Trophy winner. He edged Stanford's Toby Gerhart by 28 points to capture the most coveted award in college football, tallying 1,304 points and 227 first-place votes in the closest Heisman Trophy vote in the award's history.

The Crimson Tide collected its second Heisman Trophy in 2015 as Derrick Henry, a native of Yulee, Fla., set the SEC rushing record with 2,219 yards on his way to victory. Henry earned 1,832 points to capture the Heisman, including 378 first-place votes that outdistanced Stanford's Christian McCaffrey by 293 points with Deshaun Watson third (1,165 points).

Ingram and Henry are among 12 players in Southeastern Conference history to win the Heisman Trophy as the SEC has produced five in the last seven years, joining 2007 winner Tim Tebow (Florida), 2010 winner Cam Newton (Auburn) and 2012 winner Johnny Manziel (Texas A&M). Other SEC winners include Frank Sinkwich (Georgia, 1942), Billy Cannon (LSU, 1959), Steve Spurrier (Florida, 1966), Pat Sullivan (Auburn, 1971), Herschel Walker (Georgia, 1982), Bo Jackson (Auburn, 1985) and Danny Wuerffel (Florida, 1996).

Ingram produced a 2009 season that was one for the Alabama football history books. He rushed for a then-school-record 1,658 yards with 20 total touchdowns in 14 games for a 118.43 yards per game average to rank 11th nationally and second in the SEC. Ingram added 30 receptions for 322 yards and three scores. His 1,992 all-purpose yards is the third-highest single-season total in school history. Ingram also gained an astonishing 1,075 yards - or 54 percent of his all-purpose yards - after contact. His numbers climbed even higher when the Crimson Tide's opponent were ranked in the top 25, accounting for 1,134 all-purpose yards or 189.0 ypg, six games against top-25 foes, including four against top-10 teams.

Henry's 2,219 yards in 2015 was the fifth-best rushing total by a running back in the history of the Football Bowl Subdivision. He also set school records for rushing touchdowns (28), rushing yards per game (147.9), all-purpose yards (2,310), carries (395) and points scored (168). He seemed to play even better against the best competition, averaging 138.8 yards per game (10 games) against teams with rush defenses ranked in the top 50 and 166.6 ypg against teams ranked in the top 25 (nine).

Known as the DAC Trophy when it first was presented to Jay Berwagner, the legendary "one man gang" of the University of Chicago on Dec. 9, 1935, the bronze statue depicts a football player side-stepping and straight arming a tackler. Cast in the highly artistic method known as the lost wax process of bronze medal molding, the statue weighs 45 pounds and is 14 inches long, 13 and a half inches in height and six and a half inches in width. It was designed by New York sculptor Frank Eliscu, who was commissioned by the Downtown Athletic Club to create a figure of a football player in imperishable bronze to serve as an annual trophy award. Eliscu used his friend, Ed Smith, a starter on the New York University Football team, as the player model for his initial creations.

However, reference to the award as the DAC Trophy was only used once. Following the death of John Heisman in October, 1936 (Heisman at the time was the Director of Athletics at the Downtown Athletic Club), the award was renamed the Heisman Memorial Trophy. Today, the annual award involves the use of two statues. One is presented to the college football player selected for excellence and this remains the permanent possession of the winner. A second trophy is awarded to the school represented by the winner.















2017 COLLEGE DEFENSIVE PLAYER OF THE YEAR

JONATHAN ALLEN

OF THE





COLLEGE FOOTBALL NATIONAL AWARD WINNERS









CHUCK BEDNARIK AWARD

Created in 1995, the Chuck Bednarik Award is presented annually to the top defensive player in college football as chosen by the Maxwell Football Club. The award is named for Chuck Bednarik, a former college and professional American football player. Voters for the Maxwell College Awards are NCAA head college football coaches, members of the Maxwell Football Club, and sportswriters and sportscasters from across the country.

BILETNIKOFF AWARD

The Biletnikoff Award is presented annually to the nation's outstanding college football receiver (the award defines receiver as any player who catches a pass) by the Tallahassee Quarterback Club Foundation, Inc. Amari Cooper was the first Alabama football player to win the Award (2015) after a record-setting season with 124 catches for 1,727 yards and 16 touchdowns. Cooper was selected by the Biletnikoff Award Selection Committee, comprised of 265 distinguished college football commentators, journalists and former players. The award is named for Fred Biletnikoff, who starred for Florida State and then the Oakland Raiders.

BROYLES AWARD

The Frank Broyles Award was established to recognize some of the most dedicated, hardestworking people in America - the college football assistant coach. And, over the years, the award has done just that. Each year the five Broyles Award finalists are chosen from almost 1,500 assistant coaches representing the College Football Bowl Subdivision. Each head coach can nominate one assistant coach from his staff. Kirby Smart became Alabama's first Broyles Award Recipient in 2009. Smart guided one of the nation's top defenses as the Crimson Tide claimed the program's 13th National Championship.

BUTKUS AWARD

Created in 1985, the Butkus Award is given annually to college football's top linebacker. The award is named in honor of College Football Hall of Fame and Pro Football Hall of Fame linebacker Dick Butkus, widely regarded as one of the best linebackers of all time and a star at the University of Illinois and the Chicago Bears. A 1979 inductee of the Pro Football Hall of Fame, Butkus played in the NFL for the Chicago Bears and earned a reputation as one of the most intimidating players in the history of the game.









WALTER CAMP PLAYER OF THE YEAR AWARD

The Walter Camp Trophy is awarded to the outstanding player of the year in college football who has exemplified the qualities of self-discipline, unselfish team play, desire to excel, mature judgement and respect for leadership. His performance on the playing field must be accompanied by an equally strong effort to contribute off the field. He must exhibit an awareness of the need to fulfill his role as a leader. He must espouse the ideals adhered to by Walter Camp, the "Father of American Football." Derrick Henry brought home Alabama's first Walter Camp Player of the Year honor in 2015 after rushing for 2,219 yards and 28 touchdowns.

WILLIAM V. CAMPBELL TROPHY

The William V. Campbell Trophy has become the most prestigious and desirable "academic" award in college football. The trophy recognizes an individual as the absolute best in the country for his academic success, football performance and exemplary community leadership. The finalists receive an \$18,000 postgraduate scholarship as a member of the NFF National Scholar-Athlete Class. The winner of the Campbell Trophy has his postgraduate scholarship increased to \$25,000. Alabama offensive lineman Barrett Jones was the sixth Alabama player selected as a finalist and became the program's first winner in 2012.

DISNEY SPIRIT AWARD

The Disney Sports Spirit Award has been presented each year since 1996 to college football's most inspirational player, team or figure. The Alabama football team, represented by Carson Tinker, was recognized for its efforts following the April 27, 2011, tornado that tore through Tuscaloosa. The award is not based on statistics or other on-field records or achievements, but rather for bravery, courage, overcoming adversity, and the love of college football.

JOHNNY UNITAS GOLDEN ARM AWARD

The Johnny Unitas Golden Arm Award is given annually to the nation's outstanding senior or fourth year quarterback in college football. It was established in 1987 by a foundation named for Johnny Unitas, the Hall of Fame quarterback who played at the University of Louisville before going on to a legendary career for the NFL's Baltimore Colts. Jay Barker (1994) and AJ McCarron (2013) both captured the award during their senior seasons at Alabama.









TED HENDRICKS AWARD

Created in 2002, the Ted Hendricks Award is given annually to college football's top defensive end. The award is named after Ted Hendricks, who is a member of both the College Football Hall of Fame and Pro Football Hall of Fame and is presented by the Ted Hendricks Foundation.

LOMBARDI AWARD

Begun in 1970, the Lombardi Award is hosted by the Rotary Club of Houston and benefits the American Cancer Society. The award goes annually to the college football lineman on offense or defense that, in addition to outstanding performance and ability, best exemplifies the discipline of Vince Lombardi. As the legendary coach of the Green Bay Packers, Lombardi first made a name for himself as the smallest but toughest member of Fordham University's "Seven Blocks of Granite," renowned in their day (1934-37) for being the most unyielding line in college football.

LOTT TROPHY

The Lott Trophy is presented annually to the college football Defensive IMPACT Player of the Year. IMPACT is an acronym for: Integrity, Maturity, Performance, Academics, Community and Tenacity. The award recognizes the personal character of the winning player as well as athletic excellence and is named in honor Ronnie Lott, a defensive back who starred at Southern California and for the NFL's San Francisco 49ers. Lott is a member of both the College Football Hall of Fame and the Pro Football Hall of Fame.

MAXWELL TROPHY

The Maxwell Football Club presents the Maxwell Award for the College Football Player of the Year. This award is presented in honor of Robert W. (Tiny) Maxwell, legendary college player, official and sports columnist. The award has been given annually since 1937 when Yale's Clint Frank was honored. AJ McCarron became the first Alabama player to capture the award in 2013 after leading the Crimson Tide to 36 wins and two national championships in his career. Derrick Henry became the second winner in 2015 after rushing for 2,219 yards and 28 touchdowns. The Maxwell Award is voted on by head coaches, members of the Maxwell Football Club and sportswriters and sportscasters from across the country.









JOE MOORE AWARD

The Joe Moore Award, presented by the Joe Moore Foundation for Teamwork, awarded Alabama the inauguaral trophy in 2015. It will now be given annually to college football's best offensive line unit. The award is designed to preserve the legacy of Joe Moore, who coached most notably at Pittsburgh and Notre Dame. Moore was responsible for developing the skills of several All-Americans throughout his storied career, including Bill Fralic, Mark May, Russ Grimm, Jimbo Covert, Mark Stepnowski, Aaron Taylor, and Andy Heck. Coach Moore sent 52 players on to the NFL, several of whom are in the Pro and College Football Hall of Fame.

BRONKO NAGURSKI TROPHY

The Bronko Nagurski Trophy has been awarded annually since 1993 to the top defensive player in college football as voted on by the membership of the Football Writers Association of America (FWAA). The award is presented by the Charlotte Touchdown Club and the FWAA and is named for Bronko Nagurski, who played football for the University of Minnesota and the Chicago Bears.

OUTLAND TROPHY

The Outland Trophy is awarded to the best United States college football interior lineman by the Football Writers Association of America. It is named after John H. Outland, one of a select few players ever named All-America at two positions. Outland earned consensus All-America honors in 1898 at tackle and consensus All-America honors at halfback in 1899 for the University of Pennsylvania. Cam Robinson became Alabama's fourth winner in 2016, joining Chris Samuels (1999), Andre Smith (2008) and Barrett Jones (2011).

RIMINGTON TROPHY

The Rimington Trophy was created to recognize the most outstanding center in the Football Bowl Subdivision. The trophy is named after former Nebraska center Dave Rimington, who won the Outland Trophy in consecutive years, was a two-time first team All-American and the 1982 Big Eight Offensive Player of the Year. The trophy is presented by the Boomer Esiason Foundation, which was created when his son, Gunnar, was diagnosed with cystic fibrosis. The Rimington Trophy has played a major role in raising money to support the CF community and is essential in honoring one of the most pivotal roles on the football field. Ryan Kelly became Alabama's second winner in 2015 after Barret Jones was the first Crimson Tide player honored in 2012.







JIM THORPE AWARD

Created in 1986, the Jim Thorpe Award is annually presented to the top defensive back in college football. Winners are judged on their performance on the field, athletic ability and character. The award is named for Jim Thorpe, an Olympic gold medalist in 1912 who also played professional football, baseball and basketball. His football prowess enabled tiny Carlisle College to become a national college football power early in the 20th century. Thorpe was widely considered the world's greatest athlete of the first half of the 20th Century.

DOAK WALKER AWARD

Created in 1989 to recognize the nation's premier running back for his accomplishments on the field, achievement in the classroom and citizenship in the community, the Doak Walker Award is the only major collegiate football award that requires all candidates to be in good academic standing and on schedule to graduate within one year of other students of the same classification. Named for famed SMU running back Doak Walker, a three-time All-American and the 1948 Heisman Trophy winner. Trent Richardson became the first Alabama player to win the award in 2011 after rushing for 1,679 yards and 21 touchdowns. Derrick Henry was the second Crimson Tide player to see his name etched on the trophy in 2015 after rushing for an SEC-record 2,219 yards and 28 touchdowns.

WUERFFEL TROPHY

The Wuerffel Trophy is presented by the All Sports Association of Fort Walton Beach, Fla., to the college football player who best combines exemplary community service with athletic and academic achievement. It is named for former University of Florida quarterback Danny Wuerffel, the 1996 Heisman Trophy winner.

ALABAMA IN THE COLLEGE FOOTBALL

CORNELIUS **BENNETT**

1983-86

BRYANT
1945-82

JOHN **HANNAH** 1970-72

FRANK

HUTSON 1932-34

JOHNNY MACK **BROWN**

1923-25

CAIN 1930-32

HOWARD 1929-30 JORDAN 1960-62




HOWELL 1932-34



Brown helped the Tide win the first Rose Bowl in 1926. He was on the receiving end of two touchdown passes, one a 58-yard strike from Grant Gillis and the other a 62-yard strike from Pooley Hubert. After college, he went on to star in Hollywood in several major motion pictures with some of the biggest stars in the business.

POOLEY HUBERT 1922-25



Former Alabama linebacker Derrick Thomas was named to the 2014 class of the College Football Hall of Fame the National Football Foundation.

Thomas, a native of Miami, Fla., and one of the Crimson Tide's all-time great linebackers, played for head coaches Ray Perkins and Bill Curry from 1985-88. A unanimous All-America selection in 1988 and a two-time All-SEC selection in 1987 and 1988, Thomas was the 24th Alabama player or coach to be selected to the College Football Hall of Fame.

Thomas set Alabama and, per the National Football Foundation, NCAA records for sacks and tackles for a loss in 1988 on his way to winning the Butkus Award, CBS' Defensive Player of the Year and the Washington Pigskin Club's Defensive Player of the Year.

As a senior in 1988, Thomas recorded 88 tackles with 39 tackles for a loss of 250 yards while registering 27 sacks for a loss of 204 yards. He recorded 18 sacks for 142 yards as a junior in 1987 along with 67 tackles. He finished his career with 204 tackles, 68 tackles for loss (465 yards), 52 sacks (408 yards), 10 forced fumbles and five fumble recoveries.

Thomas led the Crimson Tide to a 35-15-1 record during his four years at the Capstone with four bowl berths, including wins in the 1985 Aloha Bowl and the 1986 and 1988 Sun Bowls. He was also a finalist for the Lombardi Award and finished in the top 10 in the Heisman Trophy voting while being named the 1988-89 Athlete of the Year across all sports by the Southeastern Conference. He served as a defensive captain for the 1988 team and was selected to the Tide's Team of the Century and the Defensive Player of the Decade of the 1980s

The Kansas City Chiefs selected Thomas with the fourth overall pick of the 1989 NFL Draft. He spent his entire 11-year career with the Chiefs and was inducted into the Pro Football Hall of Fame in 2009. Thomas was the 1989 Defensive Rookie of the Year and was elected to the Pro Bowl every year from 1989-97. Thomas was also named the 1993 Walter Payton Man of the Year. He holds the NFL record for sacks in a game with seven and was a member of the 1990s NFL All-Decade team. Thomas was inducted into the Alabama Sports Hall of Fame in 2001. He was active in the community, starting the 3rd and Long Foundation in Kansas City to teach low-income children to read. Thomas passed away on Feb. 8, 2000, at the age of 33, following complications from a car accident.

HALL OF FAME

WOODROW **JOHNNY** RILEY MUSSO 1969-71 1933-35 1972-75 **GENE** MARTY **BILLY STALLINGS NEIGHBORS** 1958-64 1990-96 1959-61 1977-78 VAUGHN OZZIE FRANK NEWSOME 1944-47 1974-77 1925-46 WALLACE **FRED SINGTON** 1928-30 1923-50

DON

WHITMIRE

1941-44




1915	W. T. "Bully" VandeGraa	aff Tackle
1925	A.T.S. "Pooley" Hubert	Quarterback
1926	A.T.S. "Pooley" Hubert Hoyt "Wu" Winslett	End
	Fred Pickhard	Tackle
1929	Tony Holm	Fullback
	Fred Sington	Tackle
1930	John Suther	Halfback
	Fred Sington	Tackle
1931	Johnny Čain	Fullback
1932	Johnny Cain	Fullback
1933	Tom Hupke Millard "Dixie" Howell	Guard
1934	Millard "Dixie" Howell	Back
	Don Hutson	End
	Bill Lee	Tackle
1935	Riley Smith	Back
1936	Arthur "Tarzan" White	Guard
	Arthur "Tarzan" White James L. "Bubber" Nesl	bit Fullback
1937	Joe Kilgrow	Halfback
1707	Leroy Monsky	Guard
	James Ryba	Tackle
1939	Carey Cox	Center
1941	Holt Rast	End
1942	Joe Domnanovich	Center
1/72	Don Whitmire	Offensive Tackle
1945	Harry Gilmer	Halfback
1743	Vaughn Mancha	Center
1950	Ed Salem	Halfback
1952	Bobby Marlow	Halfback
1954	George Mason	Offensive Tackle
1961	Billy Neighbors	Defensive Tackle
1962	Lee Roy Jordan	Center
1964		Offensive Guard
1704	Wayne Freeman	Offensive Guard
	Dan Kearley	
	Joe Namath	Quarterback
10/F	David Ray	<u>Halfback</u>
<u>1965</u>	Paul Crane	Center
10//	Steve Sloan	Quarterback
1966	Richard Cole	Defensive Tackle
	Cecil Dowdy	Offensive Tackle
	Bobby Johns	Defensive Back
40/7	Ray Perkins	Split End
1967	Dennis Homan	Split End
	Bobby Johns	Defensive Back
40/0	Kenny Stabler	Quarterback
1968	Sam Gellerstedt	Defensive Guard
40/0	Mike Hall	Linebacker
1969	Alvin Samples	Offensive Guard
1970	Johnny Musso	Running Back
1971	John Hannah	Offensive Guard
	Johnny Musso	Running Back
1972	John Hannah	Offensive Guard
	Jim Krapf	Center

FIRST TEAM ALL-AMERICANS

	John Mitchell	Defensive End
1973	Buddy Brown	Offensive Tackle
	Woodrow Lowe	Linebacker
	Wayne Wheeler	Split End
1974	Leroy Cook	Defensive End
	Sylvester Croom	Center
	Woodrow Lowe	Linebacker
	Mike Washington	Cornerback
1975	Leroy Cook	Defensive End
	Woodrow Lowe	Linebacker
1977	Ozzie Newsome	Wide Receiver
1978	Barry Krauss	Linebacker
	Marty Lyons	Defensive Tackle
1979	Jim Bunch	Offensive Tackle
	Don McNeal	Cornerback
	Dwight Stephenson	Center
1980	Thomas Boyd	Linebacker
	E. J. Junior	Defensive End
1981	Thomas Boyd	Linebacker
	Tommy Wilcox	Safety
1982	Jeremiah Castille	Cornerback
	Mike Pitts	Defensive End
	Tommy Wilcox	Safety
1984	Cornelius Bennett	Outside Linebacker
1985	Cornelius Bennett	Outside Linebacker
	Jon Hand	Defensive Tackle
<u>1986</u>		Outside Linebacker
	Bobby Humphrey	Running Back
	Van Tiffin	Place-kicker
1987	Bobby Humphrey	Running Back
1988	Derrick Thomas	Linebacker
	Kermit Kendrick	Safety
	Larry Rose	Offensive Guard
1989	Keith McCants	Linebacker
	John Mangum	<u>Cornerback</u>
1990	Philip Doyle	Place-kicker
<u> 1991</u>		Nose Tackle
1992	John Copeland	Defensive End
	Eric Curry	Defensive End
	Antonio Langham	<u>Cornerback</u>

1993	Antonio Langham	Cornerback
	David Palmer	Wide Receiver
	Michael Proctor	Place-kicker
1994	Jay Barker	Quarterback
<u> </u>	Michael Proctor	Place-kicker
1996	Kevin Jackson	Strong Safety
1770	Michael Myers	Defensive End
	Dwayne Rudd	Linebacker
1999	Chris Samuels	Offensive Tackle
1///	Shaun Alexander	Running Back
2005	DeMeco Ryans	Linebacker
2008	Antoine Caldwell	Center
2000		Nose Guard
	Terrence Cody Rashad Johnson	Safety
		Salety
2000	Andre Smith	Offensive Tackle
2009	Javier Arenas	Return Specialist
	Terrence Cody	Nose Guard
	Mark Ingram	Running Back
	Mike Johnson	Offensive Guard
	Rolando McClain	Linebacker
	Leigh Tiffin	Kicker
2010	Mark Barron	Safety
2011	Mark Barron	Safety
	Dont'a Hightower	Linebacker
	Barrett Jones	Offensive Tackle
	Dre Kirkpatrick	Cornerback
	DeQuan Menzie	Cornerback
	Trent Richardson	Running Back
	Courtney Upshaw	Linebacker
2012		Center
	Dee Milliner	Cornerback
	C.J. Mosley	Linebacker
	Chance Warmack	Offensive Guard
2013	Ha Ha Clinton-Dix	Safety
2013	Cyrus Kouandjio	Offensive Tackle
	AJ McCarron	Quarterback
		Quarterback
2014	C.J. Mosley	Linebacker
2014	Landon Collins	Safety
	Amari Cooper	Wide Receiver
	Trey DePriest	Linebacker
	Arie Kouandjio	Offensive Guard
	JK Scott	Punter
2015	Derrick Henry	Running Back
	Ryan Kelly	Čenter
	Reggie Ragland	Linebacker
	A'Shawn Robinson	Defensive Tackle
2016	Jonathan Allen	Defensive End
	Minkah Fitzpatrick	Defensive Back
	Reuben Foster	Linebacker
	Marlon Humphrey	Defensive Back
	Cam Robinson	Offensive Tackle
		Onensive tackie

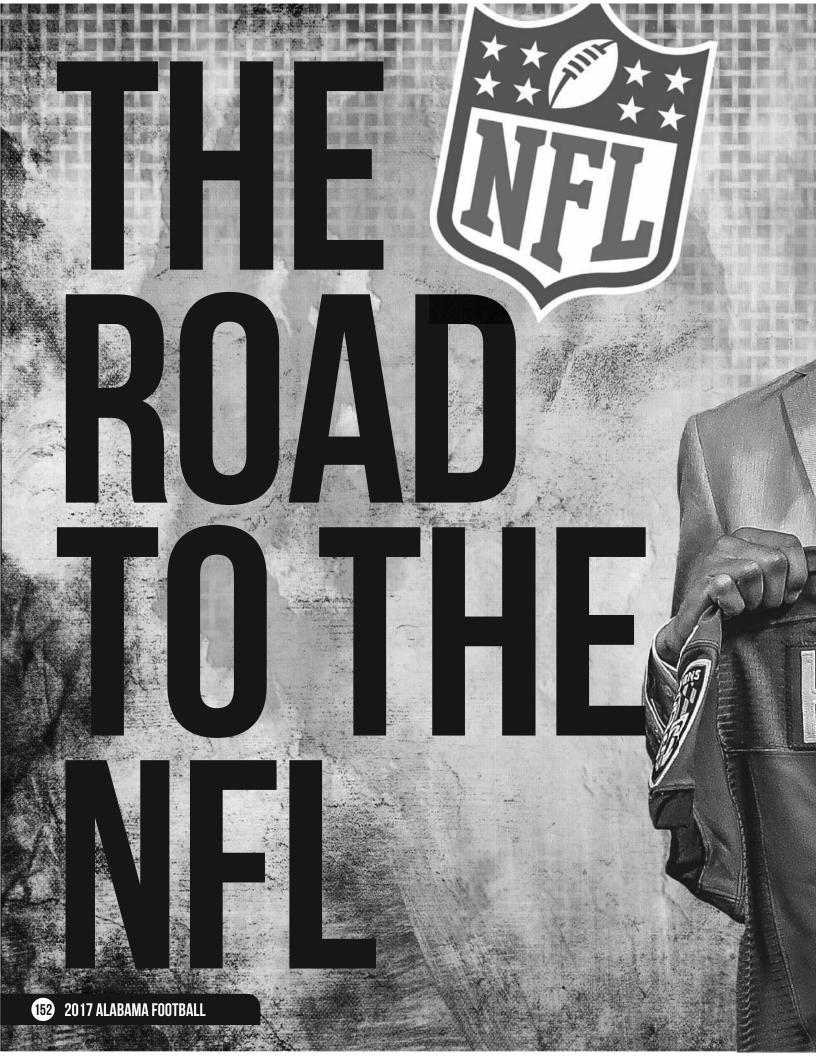


BANA IN THE N F L

SECTION

INSIDE

Road to the NFL	152
The NFL Draft	158
Pro Football Hall of Fame	164





1ST ROUND PICK

BALTIMORE RAVENS

HUMPHRE

ROLLTIDE.COM





	A
RAY ABRUZZESE, DB	BUFFALO BILLS, 1962-64
The second second	NEW YORK JETS, 1965-66
CURTIS ALEXANDER, RB	DENVER BRONCOS, 1998
	MIAMI DOLPHINS, 1999
	BUFFALO BILLS, 2001-02
SHAUN ALEXANDER, RB	SEATTLE SEAHAWKS, 2000-2008
JONATHAN ALLEN, DL	WASHINGTON REDSKINS, 2017-PRES.
MARK ANDERSON, DL	CHICAGO BEARS, 2006-2010
	HOUSTON TEXANS, 2010-11
	BUFFALO BILLS, 2012
RYAN ANDERSON, LB	WASHINGTON REDSKINS, 2017-PRES.
JAVIER ARENAS, CB	KANSAS CITY CHIEFS, 2010-12
	ARIZONA CARDINALS, 2013
	ATLANTA FALCONS, 2014
DIFFOUR NAMES OF THE PROPERTY	BUFFALO BILLS, 2016
BUTCH AVINGER, B	NEW YORK GIANTS, 1953
BUDDY AYDELETTE, G	GREEN BAY PACKERS, 1980
PARTICIPATE AND ADDRESS OF THE	PITTSBURGH STEELERS, 1987
	В
JAY BARKER, QB	NEW ENGLAND PATRIOTS, 1995
o, a british, Qb	CAROLINA PANTHERS, 1996
MARK BARRON, S	TAMPA BAY BUCCANEERS, 2012-14
	OUIS/LOS ANGELES RAMS, 2014-PRES.
TODD BATES, LDE	TENNESSEE TITANS, 2005
BOB BAUMHOWER, DT	MIAMI DOLPHINS, 1977-87
AL BELL, WR	GREEN BAY PACKERS, 1988
DEION BELUE, CB	MIAMI DOLPHINS, 2014
JESSE BENDROSS, SE	SAN DIEGO CHARGERS, 1984-85
SESSE BEINDROSS, SE	DENVER BRONCOS, 1987
CORNELIUS BENNETT, LB	BUFFALO BILLS, 1987-95
3311 12233 BEHTIET 1, 28	ATLANTA FALCONS, 1996-98
	INDIANAPOLIS COLTS, 1999-2000
GEORGE BETHUNE, LB	LOS ANGELES RAMS, 1989-90
LEW BOSTICK, G	LOS ANGELES RAMS, 1939-42
JIM BOWDOIN, G	GREEN BAY PACKERS, 1928-31
1000	NEW YORK GIANTS, 1932
STEVE BOWMAN, B	NEW YORK GIANTS, 1966
THOMAS BOYD, LB	DETROIT LIONS, 1987
BYRON BRAGGS, DT	GREEN BAY PACKERS, 1981-83
	TAMPA BAY BUCCANEERS, 1984-85
WESLEY BRITT, LT	SAN DIEGO CHARGERS, 2005
	NEW ENGLAND PATRIOTS, 2006-08
TOMMY BROOKER, TE-K	DALLAS TEXANS, 1962
A 200 A	KANSAS CITY CHIEFS, 1963-66
DAVE BROWN, B	NEW YORK GIANTS, 1943, 1946-47
MARVIN BROWN, FB	BALTIMORE RAVENS, 2002
PHILLIP BROWN, LB	ATLANTA FALCONS, 1988
SHANNON BROWN, DT	ATLANTA FALCONS, 1996
ANTHONY BRYANT, DT	TAMPA BAY BUCCANEERS, 2005-06
- 1-0-50-50-50-50-50-50-50-50-50-50-50-50-5	DETROIT LIONS, 2007
The second secon	WASHINGTON REDSKINS, 2010-11
FERNANDO BRYANT, DB	JACKSONVILLE JAGUARS, 1999-03
A STATE OF THE STA	DETROIT LIONS, 2004-2007
	PITTSBURGH STEELERS, 2008
BILL BUCKLER, G	CHICAGO BEARS, 1926-28, 1931-33
KENDRICK BURTON, DE	HOUSTON OILERS, 1996
	C
JIM CAIN, E	ST. LOUIS CARDINALS, 1949
100	DETROIT LIONS 1950, 1953-55
ANTOINE CALDWELL, OL	HOUSTON TEXANS, 2009-12
TOM CALVIN, B	PITTSBURGH STEELERS, 1952-54
JAMES CARPENTER, OL	SEATTLE SEAHAWKS, 2011-14
	NEW YORK JETS, 2015-PRES.
PAUL OTT CARRUTH, HB	GREEN BAY PACKERS, 1985-88
JAMIE CARTER, DT	NEW YORK GIANTS, 2001
JOE CARTER, RB	MIAMI DOLPHINS, 1984-85
JEREMIAH CASTILLE, DB	TAMPA BAY BUCCANEERS, 1983-86
	DENVER BRONCOS, 1987-88
TIM CASTILLE, FB	ARIZONA CARDINALS, 2007-08
	KANSAS CITY CHIEFS, 2009-10
THORNTON CHANDLER, T	

JOSH CHAPMAN, DL	INDIANAPOILS COLTS, 2012-15
JEREMY CLARK, DT	NEW YORK GIANTS, 2008
CEREIII CE III, E	PHILADELPHIA EAGLES, 2010
JACKIE CLINE, DL	MIAMI DOLPHINS, 1987-89
JACKIE CLINE, DL	
	ATLANTA FALCONS, 1990
HA HA CLINTON-DIX, S	GREEN BAY PACKERS, 2014-PRES.
TERRENCE CODY, NG	BALTIMORE RAVENS, 2010-14
GLEN COFFEE, RB	SAN FRANCISCO 49ERS, 2009
JAKE COKER, QB	ARIZONA CARDINALS, 2016
LANDON COLLINS, S	NEW YORK GIANTS, 2015-PRES.
TED COOK, E	DETROIT LIONS, 1947
125 000142	GREEN BAY PACKERS, 1948-50
AMARI COOPER, WR	OAKLAND RAIDERS, 2015-PRES.
JOHN COPELAND, DL	CINCINNATI BENGALS, 1993-2000
RUSS CRAFT, B	PHILADELPHIA EAGLES, 1946-53
	PITTSBURGH STEELERS, 1954
PAUL CRANE, LB	NEW YORK JETS, 1966-74
SYLVESTER CROOM, C	NEW ORLEANS SAINTS, 1975
HOWARD CROSS, TE	NEW YORK GIANTS, 1989-2001
BRODIE CROYLE, QB	KANSAS CITY CHIEFS, 2006-10
BOB CRYDER, G	NEW ENGLAND PATRIOTS, 1978-83
	SEATTLE SEAHAWKS, 1984-86
ED CHI DEDDES C	DETROIT LIONS, 1987
ED CULPEPPER, G	ST. LOUIS CARDINALS, 1958-60
	MINNESOTA VIKINGS, 1961
	HOUSTON OILERS, 1962-63
ERIC CURRY, DL	TAMPA BAY BUCCANEERS, 1993-97
	JACKSONVILLE JAGUARS, 1998-2000
	D
KENNETH DARBY, RB	TAMPA BAY BUCCANEERS, 2007
KENNETT BAKBI, KB	ST. LOUIS RAMS, 2008-10
MARCELL DARELIC DI	BUFFALO BILLS, 2011-PRES.
MARCELL DAREUS, DL	
FRED DAVIS, T WA	ASHINGTON REDSKINS, 1941-42, 1945
	CHICAGO BEARS, 1946-51
JOHNNY DAVIS, RB	TAMPA BAY BUCCANEERS, 1978-80
	SAN FRANCISCO 49ERS, 1981-82
	CLEVELAND BROWNS, 1983-86
MARLON DAVIS, G	NEW YORK JETS, 2010
RICKY DAVIS, S	CINCINNATI BENGALS, 1975
	TAMPA BAY BUCCANEERS, 1976
	KANSAS CITY CHIEFS, 1977-78
WAYNE DAVIS, LB	ST. LOUIS CARDINALS, 1987
WATNE DAVIS, LB	
DE LA DE LE PERIOR DE	PHOENIX CARDINALS, 1988
BRANDON DEADERICK, DL	NEW ENGLAND PATRIOTS, 2010-12
	JACKSONVILLE JAGUARS, 2013
	NEW ORLEANS SAINTS, 2014
TREY DEPRIEST, LB	BALTIMORE RAVENS, 2015
CHUCK DESHANE, B	DETROIT LIONS, 1945-49
QUINTON DIAL, DE	
-,	SAN FRANCISCO 49ERS. 2013-PRES.
XZAVIER DICKSON, LB	SAN FRANCISCO 49ERS, 2013-PRES. NEW ENGLAND PATROITS, 2015
XZAVIER DICKSON, LB	NEW ENGLAND PATROITS, 2015
	NEW ENGLAND PATROITS, 2015 ATLANTA FALCONS, 2015
GEHRIG DIETER, WR	NEW ENGLAND PATROITS, 2015 ATLANTA FALCONS, 2015 KANSAS CITY CHIEFS, 2017-PRES.
GEHRIG DIETER, WR TONY DIXON, DB	NEW ENGLAND PATROITS, 2015 ATLANTA FALCONS, 2015 KANSAS CITY CHIEFS, 2017-PRES. DALLAS COWBOYS, 2001-04
GEHRIG DIETER, WR	NEW ENGLAND PATROITS, 2015 ATLANTA FALCONS, 2015 KANSAS CITY CHIEFS, 2017-PRES. DALLAS COWBOYS, 2001-04 BOSTON YANKS, 1946-48, 1950-51
GEHRIG DIETER, WR TONY DIXON, DB JOE DOMNANOVICH, C	NEW ENGLAND PATROITS, 2015 ATLANTA FALCONS, 2015 KANSAS CITY CHIEFS, 2017-PRES. DALLAS COWBOYS, 2001-04 BOSTON YANKS, 1946-48, 1950-51 NEW YORK BULLDOGS, 1949
GEHRIG DIETER, WR TONY DIXON, DB JOE DOMNANOVICH, C	NEW ENGLAND PATROITS, 2015 ATLANTA FALCONS, 2015 KANSAS CITY CHIEFS, 2017-PRES. DALLAS COWBOYS, 2001-04 BOSTON YANKS, 1946-48, 1950-51 NEW YORK BULLDOGS, 1949 NEW YORK GIANTS, 1991
GEHRIG DIETER, WR TONY DIXON, DB JOE DOMNANOVICH, C	NEW ENGLAND PATROITS, 2015 ATLANTA FALCONS, 2015 KANSAS CITY CHIEFS, 2017-PRES. DALLAS COWBOYS, 2001-04 BOSTON YANKS, 1946-48, 1950-51 NEW YORK BULLDOGS, 1949
GEHRIG DIETER, WR TONY DIXON, DB JOE DOMNANOVICH, C	NEW ENGLAND PATROITS, 2015 ATLANTA FALCONS, 2015 KANSAS CITY CHIEFS, 2017-PRES. DALLAS COWBOYS, 2001-04 BOSTON YANKS, 1946-48, 1950-51 NEW YORK BULLDOGS, 1949 NEW YORK GIANTS, 1991
GEHRIG DIETER, WR TONY DIXON, DB JOE DOMNANOVICH, C PHILIP DOYLE, PK KENYAN DRAKE, RB	NEW ENGLAND PATROITS, 2015 ATLANTA FALCONS, 2015 KANSAS CITY CHIEFS, 2017-PRES. DALLAS COWBOYS, 2001-04 BOSTON YANKS, 1946-48, 1950-51 NEW YORK BULLDOGS, 1949 NEW YORK GIANTS, 1991 MIAMI DOLPHINS, 2016_PRES.
GEHRIG DIETER, WR TONY DIXON, DB JOE DOMNANOVICH, C PHILIP DOYLE, PK KENYAN DRAKE, RB	NEW ENGLAND PATROITS, 2015 ATLANTA FALCONS, 2015 KANSAS CITY CHIEFS, 2017-PRES. DALLAS COWBOYS, 2001-04 BOSTON YANKS, 1946-48, 1950-51 NEW YORK BULLDOGS, 1949 NEW YORK GIANTS, 1991 MIAMI DOLPHINS, 2016_PRES. MIAMI DOLPHINS, 2001 NEW ORLEANS SAINTS, 2002
GEHRIG DIETER, WR TONY DIXON, DB JOE DOMNANOVICH, C PHILIP DOYLE, PK KENYAN DRAKE, RB SHAWN DRAPER, OG	NEW ENGLAND PATROITS, 2015 ATLANTA FALCONS, 2015 KANSAS CITY CHIEFS, 2017-PRES. DALLAS COWBOYS, 2001-04 BOSTON YANKS, 1946-48, 1950-51 NEW YORK BULLDOGS, 1949 NEW YORK GIANTS, 1991 MIAMI DOLPHINS, 2016_PRES. MIAMI DOLPHINS, 2001 NEW ORLEANS SAINTS, 2002 PHILADELPHIA EAGLES, 2003
GEHRIG DIETER, WR TONY DIXON, DB JOE DOMNANOVICH, C PHILIP DOYLE, PK KENYAN DRAKE, RB	NEW ENGLAND PATROITS, 2015 ATLANTA FALCONS, 2015 KANSAS CITY CHIEFS, 2017-PRES. DALLAS COWBOYS, 2001-04 BOSTON YANKS, 1946-48, 1950-51 NEW YORK BULLDOGS, 1949 NEW YORK GIANTS, 1991 MIAMI DOLPHINS, 2016_PRES. MIAMI DOLPHINS, 2001 NEW ORLEANS SAINTS, 2002
GEHRIG DIETER, WR TONY DIXON, DB JOE DOMNANOVICH, C PHILIP DOYLE, PK KENYAN DRAKE, RB SHAWN DRAPER, OG	NEW ENGLAND PATROITS, 2015 ATLANTA FALCONS, 2015 KANSAS CITY CHIEFS, 2017-PRES. DALLAS COWBOYS, 2001-04 BOSTON YANKS, 1946-48, 1950-51 NEW YORK BULLDOGS, 1949 NEW YORK GIANTS, 1991 MIAMI DOLPHINS, 2016_PRES. MIAMI DOLPHINS, 2001 NEW ORLEANS SAINTS, 2002 PHILADELPHIA EAGLES, 2003
GEHRIG DIETER, WR TONY DIXON, DB JOE DOMNANOVICH, C PHILIP DOYLE, PK KENYAN DRAKE, RB SHAWN DRAPER, OG JEFFREY DUKES, DB	NEW ENGLAND PATROITS, 2015 ATLANTA FALCONS, 2015 KANSAS CITY CHIEFS, 2017-PRES. DALLAS COWBOYS, 2001-04 BOSTON YANKS, 1946-48, 1950-51 NEW YORK BULLDOGS, 1949 NEW YORK GIANTS, 1991 MIAMI DOLPHINS, 2016 PRES. MIAMI DOLPHINS, 2001 NEW ORLEANS SAINTS, 2002 PHILADELPHIA EAGLES, 2003 ARIZONA CARDINALS, 2007
GEHRIG DIETER, WR TONY DIXON, DB JOE DOMNANOVICH, C PHILIP DOYLE, PK KENYAN DRAKE, RB SHAWN DRAPER, OG JEFFREY DUKES, DB	NEW ENGLAND PATROTTS, 2015 ATLANTA FALCONS, 2015 KANSAS CITY CHIEFS, 2017-PRES. DALLAS COWBOYS, 2001-04 BOSTON YANKS, 1946-48, 1950-51 NEW YORK BULLDOGS, 1949 NEW YORK GIANTS, 1991 MIAMI DOLPHINS, 2016_PRES. MIAMI DOLPHINS, 2001 NEW ORLEANS SAINTS, 2002 PHILADELPHIA EAGLES, 2003 ARIZONA CARDINALS, 2007 E SEATTLE SEAHAWKS, 1984-87
GEHRIG DIETER, WR TONY DIXON, DB JOE DOMNANOVICH, C PHILIP DOYLE, PK KENYAN DRAKE, RB SHAWN DRAPER, OG JEFFREY DUKES, DB	NEW ENGLAND PATROITS, 2015 ATLANTA FALCONS, 2015 KANSAS CITY CHIEFS, 2017-PRES. DALLAS COWBOYS, 2001-04 BOSTON YANKS, 1946-48, 1950-51 NEW YORK BULLDOGS, 1949 NEW YORK GIANTS, 1991 MIAMI DOLPHINS, 2016_PRES. MIAMI DOLPHINS, 2001 NEW ORLEANS SAINTS, 2002 PHILADELPHIA EAGLES, 2003 ARIZONA CARDINALS, 2007 E SEATTLE SEAHAWKS, 1984-87 PHILADELPHIA EAGLES, 2003-04
GEHRIG DIETER, WR TONY DIXON, DB JOE DOMNANOVICH, C PHILIP DOYLE, PK KENYAN DRAKE, RB SHAWN DRAPER, OG JEFFREY DUKES, DB	NEW ENGLAND PATROITS, 2015 ATLANTA FALCONS, 2015 KANSAS CITY CHIEFS, 2017-PRES. DALLAS COWBOYS, 2001-04 BOSTON YANKS, 1946-48, 1950-51 NEW YORK BULLDOGS, 1949 NEW YORK GIANTS, 1991 MIAMI DOLPHINS, 2016_PRES. MIAMI DOLPHINS, 2001 NEW ORLEANS SAINTS, 2002 PHILADELPHIA EAGLES, 2003 ARIZONA CARDINALS, 2007 E SEATTLE SEAHAWKS, 1984-87
GEHRIG DIETER, WR TONY DIXON, DB JOE DOMNANOVICH, C PHILIP DOYLE, PK KENYAN DRAKE, RB SHAWN DRAPER, OG JEFFREY DUKES, DB	NEW ENGLAND PATROTTS, 2015 ATLANTA FALCONS, 2015 KANSAS CITY CHIEFS, 2017-PRES. DALLAS COWBOYS, 2001-04 BOSTON YANKS, 1946-48, 1950-51 NEW YORK BULLDOGS, 1949 NEW YORK GIANTS, 1991 MIAMI DOLPHINS, 2016_PRES. MIAMI DOLPHINS, 2001 NEW ORLEANS SAINTS, 2002 PHILADELPHIA EAGLES, 2003 ARIZONA CARDINALS, 2007 E SEATTLE SEAHAWKS, 1984-87 PHILADELPHIA EAGLES, 2003-04 MIAMI DOLPHINS, 2005
GEHRIG DIETER, WR TONY DIXON, DB JOE DOMNANOVICH, C PHILIP DOYLE, PK KENYAN DRAKE, RB SHAWN DRAPER, OG JEFFREY DUKES, DB RANDY EDWARDS, DT ALONZO EPHRAIM, C	NEW ENGLAND PATROTTS, 2015 ATLANTA FALCONS, 2015 KANSAS CITY CHIEFS, 2017-PRES. DALLAS COWBOYS, 2001-04 BOSTON YANKS, 1946-48, 1950-51 NEW YORK BULLDOGS, 1949 NEW YORK GIANTS, 1991 MIAMI DOLPHINS, 2016_PRES. MIAMI DOLPHINS, 2016_PRES. MIAMI DOLPHINS, 2001 NEW ORLEANS SAINTS, 2002 PHILADELPHIA EAGLES, 2003 ARIZONA CARDINALS, 2007 E SEATTLE SEAHAWKS, 1984-87 PHILADELPHIA EAGLES, 2003-04 MIAMI DOLPHINS, 2005
GEHRIG DIETER, WR TONY DIXON, DB JOE DOMNANOVICH, C PHILIP DOYLE, PK KENYAN DRAKE, RB SHAWN DRAPER, OG JEFFREY DUKES, DB RANDY EDWARDS, DT ALONZO EPHRAIM, C	NEW ENGLAND PATROITS, 2015 ATLANTA FALCONS, 2015 KANSAS CITY CHIEFS, 2017-PRES. DALLAS COWBOYS, 2001-04 BOSTON YANKS, 1946-48, 1950-51 NEW YORK BULLDOGS, 1949 NEW YORK GIANTS, 1991 MIAMI DOLPHINS, 2016-PRES. MIAMI DOLPHINS, 2001 NEW ORLEANS SAINTS, 2002 PHILADELPHIA EAGLES, 2003 ARIZONA CARDINALS, 2007 E SEATTLE SEAHAWKS, 1984-87 PHILADELPHIA EAGLES, 2003-04 MIAMI DOLPHINS, 2005 F DETROIT LIONS, 1946-47
GEHRIG DIETER, WR TONY DIXON, DB JOE DOMNANOVICH, C PHILIP DOYLE, PK KENYAN DRAKE, RB SHAWN DRAPER, OG JEFFREY DUKES, DB RANDY EDWARDS, DT ALONZO EPHRAIM, C	NEW ENGLAND PATROITS, 2015 ATLANTA FALCONS, 2015 KANSAS CITY CHIEFS, 2017-PRES. DALLAS COWBOYS, 2001-04 BOSTON YANKS, 1946-48, 1950-51 NEW YORK BULLDOGS, 1949 NEW YORK GIANTS, 1991 MIAMI DOLPHINS, 2016 PRES. MIAMI DOLPHINS, 2010 NEW ORLEANS SAINTS, 2002 PHILADELPHIA EAGLES, 2003 ARIZONA CARDINALS, 2007 E SEATTLE SEAHAWKS, 1984-87 PHILADELPHIA EAGLES, 2003-04 MIAMI DOLPHINS, 2005 F DETROIT LIONS, 1946-47 SAN DIEGO CHARGERS, 2013-16
GEHRIG DIETER, WR TONY DIXON, DB JOE DOMNANOVICH, C PHILIP DOYLE, PK KENYAN DRAKE, RB SHAWN DRAPER, OG JEFFREY DUKES, DB RANDY EDWARDS, DT ALONZO EPHRAIM, C LEON FICHMAN, T D.J. FLUKER, OT	NEW ENGLAND PATROITS, 2015 ATLANTA FALCONS, 2015 KANSAS CITY CHIEFS, 2017-PRES. DALLAS COWBOYS, 2001-04 BOSTON YANKS, 1946-48, 1950-51 NEW YORK BULLDOGS, 1949 NEW YORK GIANTS, 1991 MIAMI DOLPHINS, 2016 PRES. MIAMI DOLPHINS, 2001 NEW ORLEANS SAINTS, 2002 PHILADELPHIA EAGLES, 2003 ARIZONA CARDINALS, 2007 E SEATTLE SEAHAWKS, 1984-87 PHILADELPHIA EAGLES, 2003-04 MIAMI DOLPHINS, 2005 F DETROIT LIONS, 1946-47 SAN DIEGO CHARGERS, 2013-16 NEW YORK GIANTS, 2017-PRES.
GEHRIG DIETER, WR TONY DIXON, DB JOE DOMNANOVICH, C PHILIP DOYLE, PK KENYAN DRAKE, RB SHAWN DRAPER, OG JEFFREY DUKES, DB RANDY EDWARDS, DT ALONZO EPHRAIM, C LEON FICHMAN, T D.J. FLUKER, OT BRAD FORD, DB	NEW ENGLAND PATROITS, 2015 ATLANTA FALCONS, 2015 KANSAS CITY CHIEFS, 2017-PRES. DALLAS COWBOYS, 2001-04 BOSTON YANKS, 1946-48, 1950-51 NEW YORK BULLDOGS, 1949 NEW YORK GIANTS, 1991 MIAMI DOLPHINS, 2016_PRES. MIAMI DOLPHINS, 2011 NEW ORLEANS SAINTS, 2002 PHILADELPHIA EAGLES, 2003 ARIZONA CARDINALS, 2007 E SEATTLE SEAHAWKS, 1984-87 PHILADELPHIA EAGLES, 2003-04 MIAMI DOLPHINS, 2005 F DETROIT LIONS, 1946-47 SAN DIEGO CHARGERS, 2013-16 NEW YORK GIANTS, 2017-PRES. DETROIT LIONS, 1996
GEHRIG DIETER, WR TONY DIXON, DB JOE DOMNANOVICH, C PHILIP DOYLE, PK KENYAN DRAKE, RB SHAWN DRAPER, OG JEFFREY DUKES, DB RANDY EDWARDS, DT ALONZO EPHRAIM, C LEON FICHMAN, T D.J. FLUKER, OT BRAD FORD, DB REUBEN FOSTER, LB	NEW ENGLAND PATROITS, 2015 ATLANTA FALCONS, 2015 KANSAS CITY CHIEFS, 2017-PRES. DALLAS COWBOYS, 2001-04 BOSTON YANKS, 1946-48, 1950-51 NEW YORK BULLDOGS, 1949 NEW YORK GIANTS, 1991 MIAMI DOLPHINS, 2016-PRES. MIAMI DOLPHINS, 2001 NEW ORLEANS SAINTS, 2002 PHILADELPHIA EAGLES, 2003 ARIZONA CARDINALS, 2007 E SEATTLE SEAHAWKS, 1984-87 PHILADELPHIA EAGLES, 2003-04 MIAMI DOLPHINS, 2005 F DETROIT LIONS, 1946-47 SAN DIEGO CHARGERS, 2013-16 NEW YORK GIANTS, 2017-PRES. DETROIT LIONS, 1996 SAN FRANCISCO 49ERS, 2017-PRES.
GEHRIG DIETER, WR TONY DIXON, DB JOE DOMNANOVICH, C PHILIP DOYLE, PK KENYAN DRAKE, RB SHAWN DRAPER, OG JEFFREY DUKES, DB RANDY EDWARDS, DT ALONZO EPHRAIM, C LEON FICHMAN, T D.J. FLUKER, OT BRAD FORD, DB	NEW ENGLAND PATROITS, 2015 ATLANTA FALCONS, 2015 KANSAS CITY CHIEFS, 2017-PRES. DALLAS COWBOYS, 2001-04 BOSTON YANKS, 1946-48, 1950-51 NEW YORK BULLDOGS, 1949 NEW YORK GIANTS, 1991 MIAMI DOLPHINS, 2016_PRES. MIAMI DOLPHINS, 2011 NEW ORLEANS SAINTS, 2002 PHILADELPHIA EAGLES, 2003 ARIZONA CARDINALS, 2007 E SEATTLE SEAHAWKS, 1984-87 PHILADELPHIA EAGLES, 2003-04 MIAMI DOLPHINS, 2005 F DETROIT LIONS, 1946-47 SAN DIEGO CHARGERS, 2013-16 NEW YORK GIANTS, 2017-PRES. DETROIT LIONS, 1996

JOHN FULTON, CB	PHILADELPHIA EAGLES, 2014
	G
AHMAAD GALLOWAY, TB	DENVER BRONCOS, 2003
	SAN DIEGO CHARGERS, 2004
GREG GANTT, P	NEW YORK JETS, 1974-75
WOODY GERBER, G	PHILADELPHIA EAGLES, 1941-42
WALLACE GILBERRY, DE	KANSAS CITY CHIEFS, 2008-11
WALLACE GILDERNI, DE	TAMPA BAY BUCCANEERS, 2012
	CINCINNATI BENGALS, 2013-PRES.
	DETRIOT LIONS, 2016
HARRY GILMER, QB V	VASHINGTON REDSKINS, 1948-52, 1954
	DETROIT LIONS, 1955-56
CHRIS GOODE, DB	INDIANAPOLIS COLTS, 1987-93
KERRY GOODE, TB	TAMPA BAY BUCCANEERS, 1988
PRESTON GOTHARD, TE	PITTSBURGH STEELERS, 1985-88
BOBBY GREENWOOD, DE	KANSAS CITY CHIEFS, 2009-10
CORNELIUS GRIFFIN, DT	NEW YORK GIANTS, 2000-03
	WASHINGTON REDSKINS, 2004-09
REGGIE GRIMES, DE	SEATTLE SEAHAWKS, 2001
	the Harrison III and the Wall
LEMANSKI HALL, LB	HOUSTON/TENNESSEE OILERS, 1995-97
	CHICAGO BEARS, 1998
	DALLAS COWBOYS, 1999
	MINNESOTA VIKINGS, 2000-01
JON HAND, DE	INDIANAPOLIS COLTS, 1986-94
	NEW ENGLAND PATRIOTS, 1995
DARIUS HANKS, WR	WASHINGTON REDSKINS, 2012
CHARLEY HANNAH, DL	TAMPA BAY BUCCANEERS, 1977-82
	LOS ANGELES RAIDERS, 1983-88
HERB HANNAH, T	NEW YORK GIANTS, 1951
JOHN HANNAH, G	NEW ENGLAND PATRIOTS, 1973-85
PATRICK HAPE, TE	TAMPA BAY BUCCANEERS, 1997-99
.,	DENVER BRONCOS, 2000-04
POMANI HARPER DR. NIE	W ORLEANS SAINTS, 2006-13, 2016-PRES.
NOMAN HARLER, DB THE	CAROLINA PANTHERS, 2014-15
JERRELL HARRIS, LB	ATLATNA FALCONS, 2012
JERRELL HARRIS, LB	
	OAKLAND RAIDERS, 2012
	SAN DIEGO CHARGERS, 2013
	DENVER BRONCOS, 2014
	DETROIT LIONS, 2015
PAUL HARRIS, LB	TAMPA BAY BUCCANEERS, 1977-78
DERRICK HENRY, RB	TENNESSEE TITANS, 2016-PRES.
	NEW ENGLAND PATRIOTS, 2012-PRES.
TONY HOLM, B	CHICAGO CARDINALS, 1932
	PITTSBURGH STEELERS, 1933
DENNIS HOMAN, WR	DALLAS COWBOYS, 1968-70
	KANSAS CITY CHIEFS, 1971-72
O.J. HOWARD, TE	TAMPA BAY BUCCANEERS, 2017-PRES.
DIXIE HOWELL, B	WASHINGTON REDSKINS, 1937
ADRIAN HUBBARD, LB	GREEN BAY PACKERS, 2014-PRES.
BOBBY HUMPHREY, RB	DENVER BRONCOS, 1989-91
	MIAMI DOLPHINS, 1992-93
MARLON HUMPHREY, DB	BALTIMORE RAVENS, 2017-PRES.
SCOTT HUNTER, QB	GREEN BAY PACKERS, 1971-73
JOSTI HOITILI, QD	
	BUFFALO BILLS, 1974
	ATLANTA FALCONS, 1975-78
	DETROIT LIONS, 1979
TOM HUPKE, G	DETROIT LIONS, 1934-37
	CLEVELAND RAMS, 1938-39
DON HUTSON, E-K	GREEN BAY PACKERS, 1935-45
MARK INGRAM, RB	NEW ORLEANS SAINTS, 2011-PRES.
BRANDON IVORY, DL	HOUSTON TEXANS, 2015
7,	
DILLIV IACKCON DD	
BILLY JACKSON, RB	KANSAS CITY CHIEFS, 1981-85
BOBBY JACKSON, B	PHILADELPHIA EAGLES, 1960
	CHICAGO BEARS, 1961
	CLUCACO DE ADC 0047 DDEC
EDDIE JACKSON, DB	CHICAGO BEARS, 2017-PRES.
EDDIE JACKSON, DB KAREEM JACKSON, CB	HOUSTON TEXANS, 2010-PRES.
KAREEM JACKSON, CB	HOUSTON TEXANS, 2010-PRES.

PHILADELPHIA EAGLES, 2014

JOHN FULTON, CB

CURT JARVIS, NG	TAMPA BAY BUCCANEERS, 1987-90
JARRET JOHNSON, DT	BALTIMORE RAVENS, 2003-11
	SAN DIEGO CHARGERS, 2012-14
MARQUIS JOHNSON, CB	ST. LOUIS RAMS, 2010-11
	NEW ORLEANS SAINTS, 2012
MIKE JOHNSON, OL	ATLANTA FALCONS, 2010-15
NICO JOHNSON, LB	KANSAS CITY CHIEFS, 2013-14
	CINCINNATI BENGALS, 2014-15
RASHAD JOHNSON, SS	ARIZONA CARDINALS, 2009-15
	TENNESSE TITANS, 2016
TONY JOHNSON, TE	NEW ORLEANS SAINTS, 1996-99
BARRETT JONES, OL	ST. LOUIS RAMS, 2013-14
	PHILADELPHIA EAGLES, 2015
BRUCE JONES, G	GREEN BAY PACKERS, 1927-28
CHRISTION JONES, WR	MIAMI DOLPHINS, 2015
CYRUS JONES, CB	NEW ENGLAND PATRIOTS, 2016-PRES.
JOEY JONES, WR	ATLANTA FALCONS, 1986-87
JULIO JONES, WR	ATLANTA FALCONS, 2011-PRES.
RALPH JONES, E	DETROIT LIONS, 1946
	BALTIMORE COLTS, 1947
ROBBIE JONES, LB	NEW YORK GIANTS, 1983-87
TERRY JONES, DT	GREEN BAY PACKERS, 1978-85
TERRY JONES JR., TE	BALTIMORE RAVENS, 2002-05
LEE ROY JORDAN, LB	DALLAS COWBOYS, 1963-76
E.J. JUNIOR, LB	ST. LOUIS CARDINALS, 1981-87
	PHOENIX CARDINALS, 1988
	MIAMI DOLPHINS, 1989-91
	SEATTLE SEAHAWKS, 1992-93

	K
LES KELLEY, LB	NEW ORLEANS SAINTS, 1967-69
RYAN KELLY, C	INDIANAPOLIS COLTS, 2016-PRES.
EMANUEL KING, LB	CINCINNATI BENGALS, 1985-88
	LOS ANGELES RAIDERS, 1989
KENNY KING, DT	ARIZONA CARDINALS, 2003-06
DRE KIRKPATRICK, CB	CINCINNATI BENGALS, 2012-PRES.
KORREN KIRVEN, OL	TAMPA BAY BUCAANEERS, 2017-PRES.
ARIE KOUANDJIO, OG	WASHINGTON REDSKINS, 2015-PRES.
CYRUS KOUANDJIO, OT	BUFFALO BILLS, 2014-PRES.
BARRY KRAUSS, LB	BALTIMORE COLTS, 1979-83
	INDIANAPOLIS COLTS, 1984-88
1 1 1 1 1 1 1 1 1 1 1 1 1 1 1 1 1 1 1	MIAMI DOLPHINS, 1989-91

	L. C.
EDDIE LACY, RB	GREEN BAY PACKERS, 2013-16
	SEATTLE SEAHAWKS, 2017-PRES.
DARREN LAKE, DL	SAN FRANCISCO 49ERS, 2016
ANTONIO LANGHAM, DB	CLEVELAND BROWNS, 1994-95
	BALTIMORE RAVENS, 1996-97
	SAN FRANCISCO 49ERS, 1998
	CLEVELAND BROWNS, 1999
	NEW ENGLAND PATRIOTS, 2000
DERRICK LASSIC, TB	DALLAS COWBOYS, 1993-94
	CAROLINA PANTHERS, 1995-97
LARRY LAUER, C	GREEN BAY PACKERS, 1956-57
BILL LEE, T	GREEN BAY PACKERS, 1937-42, 1946
DILLON LEE, LB	NEW ORLEANS SAINTS, 2016
KEVIN LEE, WR	NEW ENGLAND PATRIOTS, 1994-95
- Y	LOS ANGELES RAMS, 1996
TONY LEON, G	WASHINGTON REDSKINS, 1943
ROBERT LESTER, S	CAROLINA PANTHERS, 2013-14
	KANSAS CITY CHIEFS, 2015
MILO LEWIS, DB	NEW ORLEANS SAINTS, 2001
WALTER LEWIS, QB	NEW ENGLAND PATRIOTS, 1987
ANTONIO LONDON, LB	DETROIT LIONS, 1993-97
	GREEN BAY PACKERS, 1998-99
	DENVER BRONCOS, 2000
WOODROW LOWE, LB	SAN DIEGO CHARGERS, 1976-87
TRIANDOS LUKE, WR	DENVER BRONCOS, 2003-04
BOBBY LUNA, B	SAN FRANCISCO 49ERS, 1955
The ministry to 1	PITTSBURGH STEELERS, 1959
MARTY LYONS, DE	NEW YORK JETS, 1979-90









	M
KEN MACAFEE, E	NEW YORK GIANTS, 1954-58
	PHILADELPHIA EAGLES, 1959
	WASHINGTON REDSKINS, 1959
ANTHONY MADISON, DB	PITTSBURGH STEELERS, 2006
	TAMPA BAY BUCCANEERS, 2006
	PITTSBURGH STEELERS, 2007-08
	CLEVELAND BROWNS, 2009
	INDIANAPOLIS COLTS, 2009
	PITTSBURGH STEELERS, 2009-10
	DETROIT LIONS, 2011
	PITTSBURGH STEELERS, 2011-12
VAUGHN MANCHA, C	BOSTON YANKS, 1948
CODY MANDELL, P	DALLAS COWBOYS, 2014
	GREEN BAY PACKERS, 2015
JOHN MANGUM, CB	CHICAGO BEARS, 1990-98
FRANK MARTIN, B	CHICAGO BEARS, 1944
	NEW YORK GIANTS, 1945
EVAN MATHIS, G	CAROLINA PANTHERS, 2005-07
	MIAMI DOLPHINS, 2008
	CINCINNATI BENGALS, 2008-10
	PHILADELPHIA EAGLES, 2011-14
	DENVER BRONCOS, 2015
	ARIZONA CARDINALS, 2016
GENO MATIAS-SMITH, DB	WASHINGTON REDSKINS, 2016
MARQUIS MAZE, WR	PITTSBURGH STEELERS, 2012
JASON McADDLEY, WR	ARIZONA CARDINALS, 2002-03
322,	TENNESSEE TITANS, 2004
	SAN FRANCISCO 49ERS, 2005
KEITH McCANTS, LB	TAMPA BAY BUCCANEERS, 1990-92
(2) 11 10 (2)	HOUSTON OILERS, 1993-94
AJ McCARRON, QB	CINCINNATI BENGALS, 2014-PRES.
LE'RON McCLAIN, FB	BALTIMORE RAVENS, 2007-10
LE ROIT MICCEPINT, I'B	KANSAS CITY CHIEFS, 2011
	SAN DIEGO CHARGERS, 2012-14
ROLANDO McCLAIN, LB	OAKLAND RAIDERS, 2010-12
NODANDO MICCEDAIN, ED	DALLAS COWBOYS, 2014-16
JOEL McCOY, B	DETROIT LIONS, 1946
ALFRED McCULLOUGH, OL	PHILADELPHIA EAGLES, 2012
GREG McELROY, QB	NEW YORK JETS, 2011-13
CURTIS McGRIFF, DT	NEW YORK GIANTS, 1980-86
MARK McMILLAN, CB	PHILADELPHIA EAGLES, 1992-95
TO WHITE THE STATE OF THE STATE	NEW ORLEANS SAINTS, 1996
	KANSAS CITY CHIEFS, 1997-99
DON McNEAL, CB	MIAMI DOLPHINS, 1980-89
DOIN WICHTERE, CD	
DECLIANI MENIZIE CB	KANISAS CITY CHIEFS 2012
DEQUAN MENZIE, CB	
DEQUAN MENZIE, CB	KANSAS CITY CHIEFS, 2012 DETROIT LIONS, 2013
	DETROIT LIONS, 2013 CAROLINA PANTHERS, 2014
DEE MILLINER, CB	DETROIT LIONS, 2013 CAROLINA PANTHERS, 2014 NEW YORK JETS, 2013-16
	DETROIT LIONS, 2013 CAROLINA PANTHERS, 2014 NEW YORK JETS, 2013-16 PHILADELPHIA EAGLES, 2002
DEE MILLINER, CB	DETROIT LIONS, 2013 CAROLINA PANTHERS, 2014 NEW YORK JETS, 2013-16 PHILADELPHIA EAGLES, 2002 PITTSBURGH STEELERS, 2003
DEE MILLINER, CB FREDDIE MILONS, WR	DETROIT LIONS, 2013 CAROLINA PANTHERS, 2014 NEW YORK JETS, 2013-16 PHILADELPHIA EAGLES, 2002 PITTSBURGH STEELERS, 2003 CINCINNATI BENGALS, 2004
DEE MILLINER, CB	DETROIT LIONS, 2013 CAROLINA PANTHERS, 2014 NEW YORK JETS, 2013-16 PHILADELPHIA EAGLES, 2002 PITTSBURGH STEELERS, 2003 CINCINNATI BENGALS, 2004 TAMPA BAY BUCCANEERS, 1989
DEE MILLINER, CB FREDDIE MILONS, WR	DETROIT LIONS, 2013 CAROLINA PANTHERS, 2014 NEW YORK JETS, 2013-16 PHILADELPHIA EAGLES, 2002 PITTSBURGH STEELERS, 2003 CINCINNATI BENGALS, 2004 TAMPA BAY BUCCANEERS, 1989 BUFFALO BILLS, 1991-00
DEE MILLINER, CB FREDDIE MILONS, WR CHRIS MOHR, P	DETROIT LIONS, 2013 CAROLINA PANTHERS, 2014 NEW YORK JETS, 2013-16 PHILADELPHIA EAGLES, 2002 PITTSBURGH STEELERS, 2003 CINCINNATI BENGALS, 2004 TAMPA BAY BUCCANEERS, 1989 BUFFALO BILLS, 1991-00 ATLANTA FALCONS, 2001-04
DEE MILLINER, CB FREDDIE MILONS, WR CHRIS MOHR, P	DETROIT LIONS, 2013 CAROLINA PANTHERS, 2014 NEW YORK JETS, 2013-16 PHILADELPHIA EAGLES, 2002 PITTSBURGH STEELERS, 2003 CINCINNATI BENGALS, 2004 TAMPA BAY BUCCANEERS, 1989 BUFFALO BILLS, 1991-00 ATLANTA FALCONS, 2001-04 BUFFALO BILLS, 1986
DEE MILLINER, CB FREDDIE MILONS, WR CHRIS MOHR, P	DETROIT LIONS, 2013 CAROLINA PANTHERS, 2014 NEW YORK JETS, 2013-16 PHILADELPHIA EAGLES, 2002 PITTSBURGH STEELERS, 2003 CINCINNATI BENGALS, 2004 TAMPA BAY BUCCANEERS, 1989 BUFFALO BILLS, 1991-00 ATLANTA FALCONS, 2001-04 BUFFALO BILLS, 1986 CAROLINA PANTHERS, 2003-07
DEE MILLINER, CB -REDDIE MILONS, WR CHRIS MOHR, P RICKY MOORE, FB KINDAL MOOREHEAD, DE	DETROIT LIONS, 2013 CAROLINA PANTHERS, 2014 NEW YORK JETS, 2013-16 PHILADELPHIA EAGLES, 2002 PITTSBURGH STEELERS, 2003 CINCINNATI BENGALS, 2004 TAMPA BAY BUCCANERS, 1989 BUFFALO BILLS, 1991-00 ATLANTA FALCONS, 2001-04 BUFFALO BILLS, 1986 CAROLINA PANTHERS, 2003-07 ATLANTA FALCONS, 2003-07
CHRIS MOHR, P RICKY MOORE, FB KINDAL MOOREHEAD, DE	DETROIT LIONS, 2013 CAROLINA PANTHERS, 2014 NEW YORK JETS, 2013-16 PHILADELPHIA EAGLES, 2002 PITTSBURGH STEELERS, 2003 CINCINNATI BENGALS, 2004 TAMPA BAY BUCCANEERS, 1989 BUFFALO BILLS, 1991-00 ATLANTA FALCONS, 2001-04 BUFFALO BILLS, 1986 CAROLINA PANTHERS, 2003-07 ATLANTA FALCONS, 2008 BALTIMORE RAVENS, 2014-PRES.
DEE MILLINER, CB FREDDIE MILONS, WR CHRIS MOHR, P RICKY MOORE, FB KINDAL MOOREHEAD, DE C.J. MOSLEY, LB NORM MOSLEY, B	DETROIT LIONS, 2013 CAROLINA PANTHERS, 2014 NEW YORK JETS, 2013-16 PHILADELPHIA EAGLES, 2002 PITTSBURGH STEELERS, 2003 CINCINNATI BENGALS, 2004 TAMPA BAY BUCCANEERS, 1989 BUFFALO BILLS, 1991-00 ATLANTA FALCONS, 2001-04 BUFFALO BILLS, 1986 CAROLINA PANTHERS, 2003-07 ATLANTA FALCONS, 2008 BALTIMORE RAVENS, 2014-PRES. PITTSBURGH STEELERS, 1948
DEE MILLINER, CB -REDDIE MILONS, WR CHRIS MOHR, P RICKY MOORE, FB KINDAL MOOREHEAD, DE C.J. MOSLEY, LB NORM MOSLEY, B RUSS MOSLEY, B	DETROIT LIONS, 2013 CAROLINA PANTHERS, 2014 NEW YORK JETS, 2013-16 PHILADELPHIA EAGLES, 2003 PITTSBURGH STEELERS, 2003 CINCINNATI BENGALS, 2004 TAMPA BAY BUCCANEERS, 1989 BUFFALO BILLS, 1991-00 ATLANTA FALCONS, 2001-04 BUFFALO BILLS, 1986 CAROLINA PANTHERS, 2003-07 ATLANTA FALCONS, 2008 BALTIMORE RAVENS, 2014-PRES. PITTSBURGH STEELERS, 1948 GREEN BAY PACKERS, 1945-46
DEE MILLINER, CB -REDDIE MILONS, WR CHRIS MOHR, P RICKY MOORE, FB KINDAL MOOREHEAD, DE C.J. MOSLEY, LB NORM MOSLEY, B RUSS MOSLEY, B STEVE MOTT, C	DETROIT LIONS, 2013 CAROLINA PANTHERS, 2014 NEW YORK JETS, 2013-16 PHILADELPHIA EAGLES, 2002 PITTSBURGH STEELERS, 2003 CINCINNATI BENGALS, 2004 TAMPA BAY BUCCANEERS, 1989 BUFFALO BILLS, 1991-00 ATLANTA FALCONS, 2001-04 BUFFALO BILLS, 1986 CAROLINA PANTHERS, 2003-07 ATLANTA FALCONS, 2008 BALTIMORE RAVENS, 2014-PRES. PITTSBURGH STEELERS, 1948 GREEN BAY PACKERS, 1945-46 DETROIT LIONS, 1983-89
CHRIS MOHR, P CHRIS MOHR, P CHRIS MOORE, FB KINDAL MOOREHEAD, DE C.J. MOSLEY, LB NORM MOSLEY, B RUSS MOSLEY, B STEVE MOTT, C RICHARD MULLANEY, WR	DETROIT LIONS, 2013 CAROLINA PANTHERS, 2014 NEW YORK JETS, 2013-16 PHILADELPHIA EAGLES, 2002 PITTSBURGH STEELERS, 2003 CINCINNATI BENGALS, 2004 TAMPA BAY BUCCANEERS, 1989 BUFFALO BILLS, 1991-00 ATLANTA FALCONS, 2001-04 BUFFALO BILLS, 1986 CAROLINA PANTHERS, 2003-07 ATLANTA FALCONS, 2008 BALTIMORE RAVENS, 2014-PRES. PITTSBURGH STEELERS, 1948 GREEN BAY PACKERS, 1945-46 DETROIT LIONS, 1983-89 HOUSTON TEXANS, 2016
CHRIS MOHR, P RICKY MOORE, FB KINDAL MOOREHEAD, DE C.J. MOSLEY, LB NORM MOSLEY, B RUSS MOSLEY, B STEVE MOTT, C RICHARD MULLANEY, WR JOHNNY MUSSO, RB	DETROIT LIONS, 2013 CAROLINA PANTHERS, 2014 NEW YORK JETS, 2013-16 PHILADELPHIA EAGLES, 2002 PITTSBURGH STEELERS, 2003 CINCINNATI BENGALS, 2004 TAMPA BAY BUCCANEERS, 1989 BUFFALO BILLS, 1991-00 ATLANTA FALCONS, 2001-04 BUFFALO BILLS, 1986 CAROLINA PANTHERS, 2003-07 ATLANTA FALCONS, 2008 BALTIMORE RAVENS, 2014-PRES. PITTSBURGH STEELERS, 1948 GREEN BAY PACKERS, 1945-46 DETROIT LIONS, 1983-89 HOUSTON TEXANS, 2016 CHICAGO BEARS, 1975-77
CHRIS MOHR, P CHRIS MOHR, P CHRIS MOORE, FB KINDAL MOOREHEAD, DE C.J. MOSLEY, LB NORM MOSLEY, B RUSS MOSLEY, B STEVE MOTT, C RICHARD MULLANEY, WR	DETROIT LIONS, 2013 CAROLINA PANTHERS, 2014 NEW YORK JETS, 2013-16 PHILADELPHIA EAGLES, 2002 PITTSBURGH STEELERS, 2003 CINCINNATI BENGALS, 2004 TAMPA BAY BUCCANEERS, 1989 BUFFALO BILLS, 1991-00 ATLANTA FALCONS, 2001-04 BUFFALO BILLS, 1986 CAROLINA PANTHERS, 2003-07 ATLANTA FALCONS, 2018 BALTIMORE RAVENS, 2014-PRES. PITTSBURGH STEELERS, 1948 GREEN BAY PACKERS, 1945-46 DETROIT LIONS, 1983-89 HOUSTON TEXANS, 2016 CHICAGO BEARS, 1975-77 DALLAS COWBOYS, 1998-03
CHRIS MOHR, P RICKY MOORE, FB KINDAL MOOREHEAD, DE C.J. MOSLEY, LB NORM MOSLEY, B RUSS MOSLEY, B STEVE MOTT, C RICHARD MULLANEY, WR JOHNNY MUSSO, RB	DETROIT LIONS, 2013 CAROLINA PANTHERS, 2014 NEW YORK JETS, 2013-16 PHILADELPHIA EAGLES, 2002 PITTSBURGH STEELERS, 2003 CINCINNATI BENGALS, 2004 TAMPA BAY BUCCANEERS, 1989 BUFFALO BILLS, 1991-00 ATLANTA FALCONS, 2001-04 BUFFALO BILLS, 1986 CAROLINA PANTHERS, 2003-07 ATLANTA FALCONS, 2014-PRES. PITTSBURGH STEELERS, 1948 GREEN BAY PACKERS, 1945-46 DETROIT LIONS, 1983-89 HOUSTON TEXANS, 2016 CHICAGO BEARS, 1975-77 DALLAS COWBOYS, 1998-03 CLEVELAND BROWNS, 2003-04
CHRIS MOHR, P RICKY MOORE, FB KINDAL MOOREHEAD, DE C.J. MOSLEY, LB NORM MOSLEY, B RUSS MOSLEY, B STEVE MOTT, C RICHARD MULLANEY, WR JOHNNY MUSSO, RB	DETROIT LIONS, 2013 CAROLINA PANTHERS, 2014 NEW YORK JETS, 2013-16 PHILADELPHIA EAGLES, 2002 PITTSBURGH STEELERS, 2003 CINCINNATI BENGALS, 2004 TAMPA BAY BUCCANEERS, 1989 BUFFALO BILLS, 1991-00 ATLANTA FALCONS, 2001-04 BUFFALO BILLS, 1986 CAROLINA PANTHERS, 2003-07 ATLANTA FALCONS, 2008 BALTIMORE RAVENS, 2014-PRES. PITTSBURGH STEELERS, 1948 GREEN BAY PACKERS, 1945-46 DETROIT LIONS, 1983-89 HOUSTON TEXANS, 2016 CHICAGO BEARS, 1975-77 DALLAS COWBOYS, 1998-03 CLEVELAND BROWNS, 2003-04 DENVER BRONCOS, 2003-04
DEE MILLINER, CB -REDDIE MILONS, WR CHRIS MOHR, P RICKY MOORE, FB KINDAL MOOREHEAD, DE C.J. MOSLEY, LB NORM MOSLEY, B RUSS MOSLEY, B STEVE MOTT, C RICHARD MULLANEY, WR JOHNNY MUSSO, RB MICHAEL MYERS, DT	DETROIT LIONS, 2013 CAROLINA PANTHERS, 2014 NEW YORK JETS, 2013-16 PHILADELPHIA EAGLES, 2012 PHITSBURGH STEELERS, 2003 CINCINNATI BENGALS, 2004 TAMPA BAY BUCCANEERS, 1989 BUFFALO BILLS, 1991-00 ATLANTA FALCONS, 2001-04 BUFFALO BILLS, 1996 CAROLINA PANTHERS, 2003-07 ATLANTA FALCONS, 2008 BALTIMORE RAVENS, 2014-PRES. PHITSBURGH STEELERS, 1948 GREEN BAY PACKERS, 1945-46 DETROIT LIONS, 1983-89 HOUSTON TEXANS, 2016 CHICAGO BEARS, 1975-77 DALLAS COWBOYS, 1998-03 CLEVELAND BROWNS, 2003-04 DENVER BRONCOS, 2005-06
CHRIS MOHR, P RICKY MOORE, FB KINDAL MOOREHEAD, DE C.J. MOSLEY, LB NORM MOSLEY, B RUSS MOSLEY, B STEVE MOTT, C RICHARD MULLANEY, WR JOHNNY MUSSO, RB	DETROIT LIONS, 2013 CAROLINA PANTHERS, 2014 NEW YORK JETS, 2013-16 PHILADELPHIA EAGLES, 2012 PHITSBURGH STEELERS, 2003 CINCINNATI BENGALS, 2004 TAMPA BAY BUCCANEERS, 1989 BUFFALO BILLS, 1991-00 ATLANTA FALCONS, 2001-04 BUFFALO BILLS, 1996 CAROLINA PANTHERS, 2003-07 ATLANTA FALCONS, 2008 BALTIMORE RAVENS, 2014-PRES. PHITSBURGH STEELERS, 1948 GREEN BAY PACKERS, 1945-46 DETROIT LIONS, 1983-89 HOUSTON TEXANS, 2016 CHICAGO BEARS, 1975-77 DALLAS COWBOYS, 1998-03 CLEVELAND BROWNS, 2003-04 DENVER BRONCOS, 2005-06
DEE MILLINER, CB -REDDIE MILONS, WR CHRIS MOHR, P RICKY MOORE, FB KINDAL MOOREHEAD, DE C.J. MOSLEY, LB NORM MOSLEY, B RUSS MOSLEY, B STEVE MOTT, C RICHARD MULLANEY, WR JOHNNY MUSSO, RB MICHAEL MYERS, DT	DETROIT LIONS, 2013 CAROLINA PANTHERS, 2014 NEW YORK JETS, 2013-16 PHILADELPHIA EAGLES, 2002 PITTSBURGH STEELERS, 2003 CINCINNATI BENGALS, 2004 TAMPA BAY BUCCANEERS, 1989 BUFFALO BILLS, 1991-00 ATLANTA FALCONS, 2001-04 BUFFALO BILLS, 1996 CAROLINA PANTHERS, 2003-07 ATLANTA FALCONS, 2008 BALTIMORE RAVENS, 2014-PRES. PITTSBURGH STEELERS, 1948 GREEN BAY PACKERS, 1945-46 DETROIT LIONS, 1983-89 HOUSTON TEXANS, 2016 CHICAGO BEARS, 1975-77 DALLAS COWBOYS, 1998-03 CLEVELAND BROWNS, 2003-04 DENVER BRONCOS, 2005-06
DEE MILLINER, CB -REDDIE MILONS, WR CHRIS MOHR, P RICKY MOORE, FB KINDAL MOOREHEAD, DE C.J. MOSLEY, LB NORM MOSLEY, B RUSS MOSLEY, B STEVE MOTT, C RICHARD MULLANEY, WR JOHNNY MUSSO, RB MICHAEL MYERS, DT	DETROIT LIONS, 2013 CAROLINA PANTHERS, 2014 NEW YORK JETS, 2013-16 PHILADELPHIA EAGLES, 2002 PITTSBURGH STEELERS, 2003 CINCINNATI BENGALS, 2004 TAMPA BAY BUCCANEERS, 1989 BUFFALO BILLS, 1991-00 ATLANTA FALCONS, 2001-04 BUFFALO BILLS, 1996 CAROLINA PANTHERS, 2003-07 ATLANTA FALCONS, 2008 BALTIMORE RAVENS, 2014-PRES. PITTSBURGH STEELERS, 1948 GREEN BAY PACKERS, 1945-46 DETROIT LIONS, 1983-89 HOUSTON TEXANS, 2016 CHICAGO BEARS, 1975-77 DALLAS COWBOYS, 1998-03 CLEVELAND BROWNS, 2003-06 CINCINNATI BENGALS, 2007 CINCINNATI BENGALS, 2003-05
DEE MILLINER, CB FREDDIE MILONS, WR CHRIS MOHR, P RICKY MOORE, FB KINDAL MOOREHEAD, DE C.J. MOSLEY, LB NORM MOSLEY, B RUSS MOSLEY, B STEVE MOTT, C JOHNNY MUSSO, RB MICHAEL MYERS, DT REGGIE MYLES, DB	DETROIT LIONS, 2013 CAROLINA PANTHERS, 2014 NEW YORK JETS, 2013-16 PHILADELPHIA EAGLES, 2002 PITTSBURGH STEELERS, 2003 CINCINNATI BENGALS, 2004 TAMPA BAY BUCCANEERS, 1989 BUFFALO BILLS, 1991-00 ATLANTA FALCONS, 2001-04 BUFFALO BILLS, 1996 CAROLINA PANTHERS, 2003-07 ATLANTA FALCONS, 2008 BALTIMORE RAVENS, 2014-PRES. PITTSBURGH STEELERS, 1948 GREEN BAY PACKERS, 1945-46 DETROIT LIONS, 1983-89 HOUSTON TEXANS, 2016 CHICAGO BEARS, 1975-77 DALLAS COWBOYS, 1998-03 CLEVELAND BROWNS, 2003-06 CINCINNATI BENGALS, 2007 CINCINNATI BENGALS, 2003-05

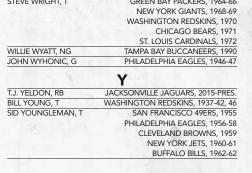
No.	The state of the s
BILLY NEIGHBORS, G	NEW ENGLAND PATRIOTS, 1962-65 MIAMI DOLPHINS, 1966-69
DENING NIELCONL C	
BENNY NELSON, S	HOUSTON OILERS, 1964
OZZIE NEWSOME, TE	CLEVELAND BROWNS, 1978-90
KEVIN NORWOOD, WR	SEATTLE SEAHAWKS, 2014
	CAROLINA PANTHERS, 2015-16
	NEW YORK GIANTS, 2017-PRES.
JEREMY NUNLEY, DE	HOUSTON OILERS, 1994-2005
DEDDICK ODEN I D	O
DERRICK ODEN, LB	PHILADELPHIA EAGLES, 1993-97
ANTWAN ODOM, DE	TENNESSEE TITANS, 2004-07
	CINCINNATI BENGALS, 2008-10
RAY OGDEN, TE	ST. LOUIS CARDINALS, 1965-66
	NEW ORLEANS SAINTS, 1967
	ATLANTA FALCONS, 1967-68
	CHICAGO BEARS, 1969-71
MITCHELL OLENSKI, T	DETROIT LIONS, 1947
NORMAN OLSEN, T	CLEVELAND RAMS, 1944
A COLUMN	P
JEOFFREY PAGAN, DE	HOUSTON TEXANS, 2014-15
DAVID PALMER, WR	MINNESOTA VIKINGS, 1994-2000
TANA PATRICK, LB	CHICAGO BEARS, 2014
COLIN PEEK, TE	ATLANTA FALCONS, 2010
CHARLIE PEPRAH, DB	NEW YORK GIANTS, 2006
	GREEN BAY PACKERS, 2006-08
	ATLANTA FALCONS, 2009
	GREEN BAY PACKERS, 2010-11
	DALLAS COWBOYS, 2012
RAY PERKINS, WR	BALTIMORE COLTS, 1967-71
BENNY PERRIN, DB	ST. LOUIS CARDINALS, 1982-84
CLAUDE PERRY, T	GREEN BAY PACKERS, 1927-35
NICK PERRY, S	BALTIMORE RAVENS, 2015
D.J. PETTWAY, DL	NEW ORLEANS SAINTS, 2016-PRES.
MIKE PITTS, LB-DT	ATLANTA FALCONS, 1983-86
	PHILADELPHIA EAGLES, 1987-92
	NEW ENGLAND PATRIOTS, 1993-96
DANIEL POPE, P	KANSAS CITY CHIEFS, 1999
	CINCINNATI BENGALS, 2000
DERRICK POPE, LB	MIAMI DOLPHINS, 2004-2007
OZELL DOWELL OT	MINNESOTA VIKINGS, 2008 WASHINGTON REDSKINS, 1998-99
OZELL POWELL, OT	WASHINGTON REDSKINS, 1770-77
	R
REGGIE RAGLAND, LB	BUFFALO BILLS, 2016-PRES.
MIKE RAINES, DT	SAN FRANCISCO 49ERS, 1974
SALEEM RASHEED, OLB	SAN FRANCISCO 49ERS, 2002-05
DAVID RAY, K-WR	LOS ANGELES RAMS, 1969-74
THOMAS RAYAM, DT	WASHINGTON REDSKINS, 1991
	CINCINNATI BENGALS, 1992-94
CORY REAMER, LB	NEW YORK JETS, 2010
JARRAN REED, DL	SEATTLE SEAHAWKS, 2016-PRES.
GREG RICHARDSON, WR	MINNESOTA VIKINGS, 1987
JESS RICHARDSON, T	PHILADELPHIA EAGLES, 1953-61
	NEW ENGLAND PATRIOTS, 1962-64
TRENT RICHARDSON, RB	CLEVELAND BROWNS, 2012-13
	INDIANAPOLIS COLTS, 2013-14
	OAKLAND RAIDERS, 2015
LARRY ROBERTS, DT	SAN FRANCISCO 49ERS, 1986-93
A'SHAWN ROBINSON, DL	DETROIT LIONS, 2016-PRES.
CAM ROBINSON, OL	JACKSONVILLE JAGUARS, 2017-PRES.
FREDDIE ROBINSON, DB	INDIANAPOLIS COLTS, 1987-89
	WASHINGTON REDSKINS, 1990
RAMZEE ROBINSON, CB	DETROIT LIONS, 2007-08
	PHILADELPHIA EAGLES, 2009
	CLEVELAND BROWNS, 2009, 2011
	WASHINGTON REDSKINS, 2010
ANIDDE DOVAL LD	DENVER BRONCOS, 2012
ANDRE ROYAL, LB	CAROLINA PANTHERS, 1994-97
DWAYNE RUDD, LB	INDIANAPOLIS COLTS, 1998-99 MINNESOTA VIKINGS, 1997-2000
DVAINE RODD, LD	CLEVELAND BROWNS, 2001-02
	TAMPA BAY BUCCANEERS, 2003
	OAKLAND RAIDERS, 2004
A STATE OF THE STA	2

JEFF RUTLEDGE, QB	LOS ANGELES RAMS, 1979-81
	NEW YORK GIANTS, 1982-89
	WASHINGTON REDSKINS, 1990-92
ROD RUTLEDGE, TE	NEW ENGLAND PATRIOTS, 1998-2001
	HOUSTON TEXANS, 2002-03
DEMECO RYANS, LB	HOUSTON TEXANS, 2006-11
	PHILADELPHIA EAGLES, 2012-15
	5
ED SALEM, B	WASHINGTON REDSKINS, 1951
CHRIS SAMUELS, OT	WASHINGTON REDSKINS, 2000-2009
	ORD, E WASHINGTON REDSKINS, 1940
WILLARD SCISSUM, OG	
RANDY SCOTT, LB	GREEN BAY PACKERS, 1981-86
SAM SHADE, DB	CINCINNATI BENGALS, 1995-98
SAIVI SHADE, DB	
AND LIE CLIEF BY LED BR	WASHINGTON REDSKINS, 1999-2002
WILLIE SHELBY, KR-RB	CINCINNATI BENGALS, 1976-77
	ST. LOUIS CARDINALS, 1978
JEREMY SHELLEY, PK	HOUSTON TEXANS, 2013
AUSTIN SHEPHERD, OT	MINNESOTA VIKINGS, 2015, 2017-PRES.
	SAN DIEGO CHARGERS, 2016
BILLY SHIPP, T	NEW YORK GIANTS, 1954
KELVIN SIGLER, DB	MIAMI DOLPHINS, 1999
JUWAN SIMPSON, LB	GREEN BAY PACKERS, 2007
STEVE SLOAN, QB	ATLANTA FALCONS, 1966-67
BRAD SMELLEY, TE	CLEVELAND BROWNS, 2012
	ST. LOUIS RAMS, 2013, 2014-16
	HOUSTON TEXAS, 2013-14
JUSTIN SMILEY, OG	SAN FRANCISCO 49ERS, 2004-07
	MIAMI DOLPHINS, 2008-09
	JACKSONVILLE JAGUARS, 2010
	OAKLAND RAIDERS, 2011
ANDRE SMITH, OL CINCI	NNATI BENGALS, 2009-2015, 2017-PRES.
	MINNESOTA VIKINGS, 2016
ANTHONY SMITH, LB	LOS ANGELES RAIDERS, 1990-99
BEN SMITH, E	GREEN BAY PACKERS, 1933
	PITTSBURGH STEELERS, 1934-35
	WASHINGTON REDSKINS, 1937
KENNY SMITH, DT	NEW ORLEANS SAINTS, 2001-04
	OAKLAND RAIDERS, 2005
	NEW ENGLAND PATRIOTS, 2007
RILEY SMITH, B	WASHINGTON REDSKINS, 1936-38
BRENT SOWELL, OL	CHICAGO BEARS, 1987
DAMION SQUARE, DE	PHILADELPHIA EAGLES, 2013
	KANSAS CITY CHIEFS, 2014
	SAN DIEGO CHARGERS, 2014-PRES.
KEN STABLER, QB	OAKLAND RAIDERS, 1970-79
	HOUSTON OILERS, 1980-81
	NEW ORLEANS SAINTS, 1982-84
CIDANI CTACV DD	
SIRAN STACY, RB	PHILADELPHIA EAGLES, 1992
BART STARR, QB	GREEN BAY PACKERS, 1956-71
RALPH STATEN, SS	BALTIMORE RAVENS, 1997-99
ANTHONY STEEN, G	ARIZONA CARDINALS, 2014-15
	MIAMI DOLPHINS, 2015-PRES.
REBEL STEINER, E	GREEN BAY PACKERS, 1950-51
DWIGHT STEPHENSON, C	MIAMI DOLPHINS, 1980-87
ARDARIUS STEWART, WR	NEW YORK JETS, 2017-PRES.
VAUGHN STEWART, C	CHICAGO CARDINALS, 1943
ED STINSON, DE	ARIZONA CARDINALS, 2014-PRES.
	DENVER BRONCOS, 1992
JOHN SULLINS, LB	
VINNIE SUNSERI, S	NEW ORLEANS SAINTS, 2014-15
BRADLEY SYLVE, DB	BUFFALO BILLS, 2017-PRES.
	T
GEORGE TEAGUE, DB	GREEN BAY PACKERS, 1993-95
CLUNCE TEACOL, DD	
	DALLAS COWBOYS, 1996, 1998-2001
01/51/751/75	MIAMI DOLPHINS, 1997
LOWELL TEW, RB	NEW YORK YANKEES, 1950-51 (AAFC)
CORKY THARP, DB	NEW YORK JETS, 1960
DERRICK THOMAS, LB	KANSAS CITY CHIEFS, 1989-99
LOUIS THOMPSON, DT	NEW YORK GIANTS, 1967
	ATLANTA FALCONS, 1968
GEORGE THORNTON, DT	SAN DIEGO CHARGERS, 1991-92
SESTION TON, DI	NEW YORK GIANTS, 1993
VAN TIFFIN, PK	
	MIAMI DOLPHINS, 1987

LOS ANGELES RAMS, 1979-81

JEFF RUTLEDGE, QB

	the Market and and
	JACKSONVILLE JAGUARS, 2013-PRES.
RICHARD TODD, QB	NEW YORK JETS, 1976-83
1970	NEW ORLEANS SAINTS, 1984-85
TOMMY TOLLESON, WR	ATLANTA FALCONS, 1966
DALVIN TOMLINSON, DL	NEW YORK GIANTS, 2017-PRES.
DESHEA TOWNSEND, DB	PITTSBURGH STEELERS, 1998-2009
	INDIANAPOLIS COLTS, 2010
WAYNE TRIMBLE, DB	SAN FRANCISCO 49ERS, 1967
PAUL TRIPOLI, DB	TAMPA BAY BUCCANEERS, 1987
BOB TROCOLOR, B	NEW YORK GIANTS, 1942-44
KEVIN TURNER, FB	NEW ENGLAND PATRIOTS, 1992-94
	PHILADELPHIA EAGLES, 1995-99
	U
COURTNEY UPSHAW, LB	BALTIMORE RAVENS, 2012-2015
COOKTNET OF SHAVV, LB	ATLANTA FALCONS, 2016-PRES.
The state of the s	7 11 2 11 11 11 11 12 20 11 10 1 11 12 20 11 11 11 12 20 11 11 11 12 20 11 11 11 12 20 11 11 11 12 20 11 11 11 12 20 11 11 11 11 11 11 11 11 11 11 11 11 11
	V
WILLIAM VLACHOS, C	TENNESSEE TITANS, 2012
BRIAN VOGLER, TE	CHICAGO BEARS, 2015
	ATLANTA FALCONS, 2017-PRES.
The state of the s	W
CHANCE WARMACK, OG	TENNESSEE TITANS, 2013-16
CHANCE WARWACK, OG	PHILADELPHIA EAGLES, 2017-PRES.
JABRIEL WASHINGTON, DB	LOS ANGELES RAMS, 2016
MIKE WASHINGTON, DB	TAMPA BAY BUCCANEERS, 1976-83
JERRY WATFORD, E	CHICAGO CARDINALS, 1953-54
ALEX WATKINS, LB	TENNESSEE TITANS, 2012
L.O. (BULL) WESLEY, C	NEW YORK GIANTS, 1928
JIM WHATLEY, T	BROOKLYN DODGERS, 1936-38
WAYNE WHEELER, WR	CHICAGO BEARS, 1974
ART (TARZAN) WHITE, G	NEW YORK GIANTS, 1937-39, 1945
DEANDREW WHITE, WR	SAN FRANCISCO 49ERS, 2015-PRES.
JESSE WILLIAMS, DL	SEATTLE SEAHAWKS, 2013-15
MICHAEL WILLIAMS, TE	DETROIT LIONS, 2013-15
	IEW ENGLAND PATRIOTS, 2016-PRES.
SHAUD WILLIAMS, TB	BUFFALO BILLS, 2005-06
SHERMAN WILLIAMS, TB	DALLAS COWBOYS, 1994-99
TIM WILLIAMS, LB	BALTIMORE RAVENS, 2017-PRES.
BUTCH WILSON, E	BALTIMORE COLTS, 1963-67
	NEW YORK GIANTS, 1968-69
JOHN PARKER WILSON, QB	ATLANTA FALCONS, 2009-11
001111711111111111111111111111111111111	JACKSONVILLE JAGUARS, 2012
	PITTSBURGH STEELERS, 2013
RICH WINGO, LB	GREEN BAY PACKERS, 1979-85
BOB WOOD, T	CHICAGO CARDINALS, 1940
CORNELIUS WORTHAM, LB	SEATTLE SEAHAWKS, 2004
JOHN WOZNIAK, G B	ROOKLYN DODGERS, 1948-49 (AAFC)
	NEW YORK YANKS, 1950-51 (AAFC)
	DALLAC TEVANIC 10E2



STEVE WRIGHT, T

WILLIE WYATT, NG

DALLAS TEXANS, 1952 GREEN BAY PACKERS, 1964-66





O.J. **HOWARD** 1ST ROUND PICK

TAMPA BAY BUCCANEERS



NFL DRAFT SELECTIONS

PICK

2004

PICK

RD

TEAM

2017

Marlon Humphrey	Baltimore	1	16	Trent Richardson	Cleveland	1	3	Justin Smiley	San Francisco	2	40
Jonathan Allen	Washington	1	17	Mark Barron	Tampa Bay	1	7	Antwan Odom	Tennessee Titans	2	50
O.J. Howard	Tampa Bay	1	19	Dre Kirkpatrick	Cincinnati	1	17	Triandos Luke	Denver	5	160
Reuben Foster	San Francisco	1	31	Dont'a Hightower	New England	1	25	Derrick Pope	Miami	7	222
Cam Robinson	Jacksonville	2	34	Courtney Upshaw	Baltimore	2	35	State of the State			
Ryan Anderson	Washington	2	49	Josh Chapman	Indianapolis	5	136	2003	TEAM	RD	PICK
Dalvin Tomlinson	New York Giants	2	55	DeQuan Menzie	Kansas City	5	146				
Tim Williams	Baltimore	3	78	Brad Smelley	Cleveland	7	247	Jarret Johnson	Baltimore Ravens	4	109
ArDarius Stewart	New York Jets	3	79	Drad Sillelley	Cievelariu		247	Kenny King	Arizona Cardinals	5	41
Eddie Jackson	Chicago	4	112			Mary wall		Kindal Moorehead	Carolina	5	145
Eddle Jackson	Cnicago	4	112	2011	TEAM	RD	PICK	Waine Bacon	Atlanta	6	202
				Marcell Dareus	Buffalo	1	3	Ahmaad Galloway	Denver	7	235
2016	TEAM	RD	PICK	Julio Jones	Atlanta	1	6				
Ryan Kelly	Indianapolis	1	18	James Carpenter	Seattle	1	25	2002	TEAM	RD	PICK
Reggie Ragland	Buffalo	2	41	Mark Ingram	New Orleans	1	28	Saleem Rasheed	San Francisco	3	69
Derrick Henry	Tennessee	2	45	Greg McElroy	New York Jets	7	208	Jason McAddley	Arizona Cardinals	5	149
A'Shawn Robinson	Detroit	2	46	g,					Baltimore Ravens	5	155
Jarran Reed	Seattle	2	49	2010	TEAM	RD	PICK	Terry Jones			
Cyrus Jones	New England	2	60					Freddie Milons	Philadelphia	5	162
Kenyan Drake	Miami	3	73	Rolando McClain	Oakland	1	8				
Renyan Diake	IVIIdIIII	3	/3	Kareem Jackson	Houston	1	20	2001	TEAM	RD	PICK
				Javier Arenas	Kansas City	2	50	Tony Dixon	Dallas Cowboys	2	56
2015	TEAM	RD	PICK	Terrence Cody	Baltimore	2	57	Kenny Smith	New Orleans	3	81
Amari Cooper	Oakland	1	4	Mike Johnson	Atlanta	3	98	Shawn Draper	Miami	5	156
Landon Collins	New York Giants	2	33	Marquis Johnson	St. Louis Rams	7	211	Shawii Braper	TVIIGITII		150
T.J. Yeldon	Jacksonville	2	36	Brandon Deaderick	New England	7	247			Bacut -	
Jalston Fowler	Tennessee	4	108		3			2000	TEAM	RD	PICK
Arie Kouandjio	Washington	4	112	2009	TEAM	RD	PICK	Chris Samuels	Washington	1	3
Austin Shepherd	Minnesota	7	228					Shaun Alexander	Seattle	1	19
Xzavier Dickson	New England	7	253	Andre Smith	Cincinnati	1	6	Cornelius Griffin	New York Giants	2	42
Azaviel Dickson	New England	,	233	Glen Coffee	San Francisco	3	74				
				Antoine Caldwell	Houston Texans	3	77	1999	TEAM	RD	PICK
2014	TEAM	RD	PICK	Rashad Johnson	Arizona Cardinals	3	95	Fernando Bryant	Jacksonville	1	26
C.J. Mosley	Baltimore	1	17					r ciriarido Bryant	Jucksonvine		20
Ha Ha Clinton-Dix	Green Bay	1	21	2007	TEAM	RD	PICK		The state of the s	2000	
Cyrus Kouandjio	Buffalo	2	44	Le'Ron McClain	Baltimore Ravens	4	137	1998	TEAM	RD	PICK
Kevin Norwood	Seattle	4	123	Kenneth Darby	Tampa Bay	7	246	Rod Rutledge	New England	2	54
Ed Stinson	Arizona	5	160	Ramzee Robinson	Detroit Lions	7	255	Michael Myers	Dallas Cowboys	4	100
AJ McCarron	Cincinnati	5	164	Rumzee Robinson	Detroit Lions	ALC:	200	Deshea Townsend	Pittsburgh	4	117
Vinnie Sunseri	New Orleans	5	167	2021			DIGIC	Curtis Alexander	Denver	4	122
Jeoffrey Pagan	Houston Texans	6	177	2006	TEAM	RD	PICK		2000 700		
				DeMeco Ryans	Houston Texans	2	33	1997	TEAM	RD	PICK
2042	TEAM	200	DICK	Roman Harper	New Orleans	2	43	Dwayne Rudd	Minnesota	1	20
2013		RD	PICK	Brodie Croyle	Kansas City	3	85				
Dee Milliner	New York Jets	1	9	Charlie Peprah	New York Giants	5	158	Patrick Hape	Tampa Bay	5	137
Chance Warmack	Tennessee	1	10	Mark Anderson	Chicago Bears	5	159	Ralph Staten	Baltimore Ravens	7	236
D.J. Fluker	San Diego	1	11		9						
Eddie Lacy	Green Bay	2	61	2005	TEAM	RD	PICK	1996	TEAM	RD	PICK
Nico Johnson	Kansas City	4	99		Carolina	3	79	Shannon Brown	Atlanta	3	84
Barrett Jones	St. Louis Rams	4	113	Evan Mathis				Kendrick Burton	Houston Oilers	4	107
Jesse Williams	Seattle	5	137	Wesley Britt	San Diego	5	164	Brad Ford	Detroit	4	129
Quinton Dial	San Francisco	5	157	Anthony Bryant	Tampa Bay	6	178	Tony Johnson	Philadelphia	6	197
Michael Williams	Detroit	7	211	Cornelius Wortham	Seattle	7	235	Toderick Malone	New Orleans	7	204
		-1750	7.					roderick ividioile	140W Officaris	ALC: NO.	204

PICK

TEAM

THE NATIONAL FOOTBALL LEAGUE

Names such as Shaun Alexander, Cornelius Bennett, Joe Namath, Chris Samuels, Kenny Stabler and Derrick Thomas have starred on the NFL gridiron after their career at Alabama. Alabama had four first-round draft picks in 2017, one in 2016, one in 2015, two in 2014, three in 2013 and four in both 2010 and 2011, while churning out 65 draft picks over the past nine years, including 22 in the first round. Those 18 first rounders are: Andre Smith (No. 6, Cincinnati, 2009), Rolando McClain (No. 8, Oakland, 2010), Karéem Jackson (No. 20, Houston, 2010), Marcell Dareus (No. 3 Buffalo, 2011), Julio Jones (No. 6, Atlanta, 2011), James Carpenter (No. 25, Seattle, 2011), Mark Ingram (No. 28, New Orleans, 2011), Trent Richardson (No. 3, Cleveland, 2012), Mark Barron (No. 7, Tampa Bay, 2012), Dre Kirkpatrick (No. 17, Cincinnati, 2012), Dont'a Hightower (No. 25, New England, 2012), Dee Milliner (No. 9, New York Jets, 2013), Chance Warmack (No. 10, Tennessee, 2013), D.J. Fluker (No. 11, San Diego, 2013), C.J. Mosley (No. 17, Baltimore, 2014), Ha Ha Clinton-Dix (No. 21, Green Bay, 2014), Amari Cooper (No. 4, Oakland, 2015), Ryan Kelly (No. 18, Indianapolis Colts, 2016), Marlon Humphrey (No. 16, Baltimore, 2017), Jonathan Allen (No. 17, Washington, 2017), O.J. Howard (No. 19, Tampa Bay, 2017) and Reuben Foster (No. 31, San Francisco, 2017). If you count Courtney Upshaw (Baltimore), who went three picks into the second round, Alabama had five players drafted in the first 35 picks in the 2012 NFL Draft and four selected in the first two rounds in 2013 with Eddie Lacy going to the Green Bay Packers. Landon Collins was also taken with the first of the second round by the Giants in 2015. In 2016, six Tide players were selected in the first 60 picks. Alabama set an NFL Draft record in 2017 with seven players selected in the first 55 picks.

RD

RD

RD

PICK

46 102

160

35

40 60

159

220

PICK

62

94

TEAM

Dallas Cowboys

Angeles Raiders



Sam Shade Dameian Jeffries Jay Barker Bryne Diehl	Cincinnati New Orleans Green Bay New York Giants
1994 Antonio Langham Kevin Lee David Palmer Jeremy Nunley Roosevelt Patterson Lemanski Hall	TEAM Cleveland New England Minnesota Houston Oilers Los Angeles Raid Houston Oilers
1993 John Copeland Eric Curry George Teague Antonio London Derrick Lassic Derrick Oden	TEAM Cincinnati Tampa Bay Green Bay Detroit Dallas Cowboys Philadelphia
1992 Siran Stacy Robert Stewart Mark McMillian	TEAM Philadelphia New Orleans Philadelphia

Phillip Brown

Sherman Williams

Derrick Oden	Philadelphia	6	163
1992	TEAM	RD	PICK
Siran Stacy	Philadelphia	2	48
Robert Stewart	New Orleans	8	218
Mark McMillian	Philadelphia	10	278
1991	TEAM	RD	PICK
George Thornton	San Diego	2	36
Byron Holdbrooks	San Francisco	10	276
Efrum Thomas	Pittsburgh	11	296
1990	TEAM	RD	PICK
Keith McCants	Tampa Bay	1	4
John Mangum	Chicago Bears	6	144
Thomas Rayam	Washington	10	270
1989	TEAM	RD	PICK
Derrick Thomas	Kansas City	1	4
Greg Gilbert	Chicago Bears	5	136
Chris Mohr	Tampa Bay	6	146
Howard Cross	New York Giants	6	158
George Bethune	Los Angeles Rams	7	188
1988	TEAM	RD	PICK
Kerry Goode	Tampa Bay	7	167
Bo Wright	Buffalo	7	184

1987 Cornelius Bennett Freddie Robinson Greg Richardson Curt Jarvis Wayne Davis Wes Neighbors Chris Goode Mike Shula	TEAM Indianapolis Indianapolis Minnesota Tampa Bay St. Louis Cardinals Houston Oilers Indianapolis Tampa Bay	RD 1 6 6 7 9 10 12	PICK 2 142 156 169 229 231 253 313
1986 Jon Hand Larry Roberts Thornton Chandler Brent Sowell	TEAM Indianapolis San Francisco Dallas Cowboys Miami	RD 1 2 6 6	PICK 4 39 140 163
1985 Emanuel King Ricky Moore	TEAM Cincinnati San Francisco	RD 1 3	PICK 25 75
1984 Joey Jones Walter Lewis	TEAM Atlanta New England	RD 1 3	PICK 9 70
1983 Mike Pitts Jeremiah Castille Steve Mott Robbie Jones	TEAM Atlanta Tampa Bay Detroit New York Giants	RD 1 3 5 12	PICK 16 72 121 309
1982 Benny Perrin Thomas Boyd Warren Lyles	TEAM St. Louis Cardinals Green Bay San Diego	RD 3 8 9	PICK 65 210 246
1981 E.J. Junior Byron Braggs Billy Jackson James Mallard Major Ogilvie	TEAM St. Louis Cardinals Green Bay Kansas City St. Louis Cardinals San Francisco	RD 1 5 7 10 12	FICK 5 117 180 253 313
1980 Don McNeal Dwight Stephenson Wayne Hamilton Buddy Aydelette Ken Harris Steve Whitman	TEAM Miami Miami San Diego Green Bay New York Giants San Diego	RD 1 2 6 7 8 9	PICK 21 48 163 169 200 247



1979 Barry Krauss Marty Lyons Tony Nathan Rich Wingo Jeff Rutledge	TEAM Baltimore Colts New York Jets Miami Green Bay Los Angeles Rams	RD 1 1 3 7 9	PICK 6 14 61 184 246
1978 Bob Cryder Ozzie Newsome Johnny Davis Terry Jones	TEAM New England Cleveland Tampa Bay Green Bay	RD 1 1 2 11	PICK 18 3 30 284
1977 Bob Baumhower Charley Hannah Paul Harris Calvin Culliver	TEAM Miami Tampa Bay Pittsburgh Denver	RD 2 3 6 8	91CK 40 56 159 212
1976 Richard Todd Wayne Rhodes Woodrow Lowe Willie Shelby Leroy Cook Joe Dale Harris Ricky Davis	TEAM New York Jets Chicago Bears San Diego Cincinnati Dallas Cowboys Cincinnati Tampa Bay (ex	RD 1 4 5 5 10 12 pansion)	91CK 6 108 131 138 290 340
1975 Mike Washington Ricky Davis	TEAM Baltimore Colts Cincinnati	RD 3 8	PICK 53 195
1974 Wilbur Jackson Wayne Wheeler Mike Raines Greg Gantt Buddy Brown	TEAM San Francisco Chicago Bears San Francisco New York Jets New York Giants	RD 1 3 6 8 16	9 54 138 187 392
1973 John Hannah John Mitchell Jim Krapf	TEAM New England San Francisco Oakland	RD 1 7 12	PICK 4 201 309
1972 Johnny Musso David Bailey Robin Parkhouse Steve Higginbotham	TEAM Chicago Bears Green Bay Baltimore Colts Washington	3 11 15 16	PICK 62 266 386 411

1971	TEAM	RD	PICK 140
Scott Hunter	Green Bay	6	
1969	TEAM	RD	PICK
Mike Hall	New York Jets	10	260
Bill Davis	Oakland	16	412
1968	TEAM Dallas Cowboys Oakland Kansas City	RD	PICK
Dennis Homan		1	20
Ken Stabler		2	52
Bobby Johns		12	320
1967 Les Kelley Mike Washington Louis Thompson Wayne Trimble Cecil Dowdy Ray Ogden	TEAM New Orleans Baltimore Colts New York Giants San Francisco Cleveland New Orleans (exp	RD 1 3 4 4 9 vansion)	PICK 26 53 82 91 230
1966	TEAM	RD	
Ray Perkins	Boston	5	
1966 AFL Billy Neighbors Tom Tolleson Steve Bowman	TEAM Miami (expansion) New York Jets Oakland	RD 17 20	
1966 NFL Ray Perkins Steve Sloan Tom Tolleson Steve Bowman David Ray	TEAM Baltimore Colts Atlanta Atlanta New York Giants Cleveland	RD 7 11 15 15 16	

TEAM

New York Jets Houston Oilers Oakland

TEAMSt. Louis Cardinals
St. Louis Cardinals

Minnesota Dallas Cowboys

St. Louis Cardinals

1965 AFL Joe Namath Ray Ogden Frank McClendon


Joe Namath Ray Ogden Frank McClendon Gaylon McCullough

1965 NFL

Bud French


RD

RD





THE NATIONAL FOOTBALL LEAGUE



1964 NFL Benny Nelson Steve Wright Eddie Versprille

1963 AFL Lee Roy Jordan Butch Wilson

1962 NFL Billy Neighbors Tommy Brooker Pat Trammell

1962 AFL Billy Neighbors Ray Abruzzese Tommy Brooker

1961 NFL Ed Culpepper

1960 AFL Gary O'Steen Chuck Allen Don Cochran

1960 NFL Bobby Luna

Bobby Jackson Dave Sington

1956 Jim Em Bart Starr Al Ellett

TEAM RD Detroit Green Bay

TEAM RD Boston Boston

RD **TEAM** Houston Oilers Boston Dallas Texans Buffalo Dallas Texans

RD **TEAM** St. Louis Cardinals Washington Baltimore Washington 16

TEAM RD Minnesota

TEAM RD Houston New York Titans Houston

TEAM RD Dallas Cowboys Expansion

RD Green Bay New York Giants RD Detroit

RD **TEAM** San Francisco 12 RD **TEAM**

14 17 27 Pittsburgh Green Bay Philadelphia Pittsburgh Chicago Bears

George Mason Bobby Luna Corky Tharp Ed Culpepper Cecil Ingram

1954

Sid Youngelman Tommy Lewis Bill Oliver John Smalley Ralph Carrigan

1953

Bobby Marlow Jesse Richardson Jerry Watford Joe Curtis **Bob Conway** Clell Hobson

1952

Billy Shipp Bobby Wilson Harold Lutz

1951

Butch Avinger Herb Hannah Larry Lauer Al Lary Mike Mizerany Elliott Speed Tommy Calvin

1950 Red Noonan Ed White

1949 Dick Flowers Bill Cadenhead

Bob Hood 1948 AAFC

Vaughn Mancha Lowell Tew John Woznick Monk Mosely Ray Richeson

TEAM RD Pittsburgh

6

San Francisco Los Angeles Rams Green Bay Philadelphia

RD San Francisco Chicago Cardinals 10 Green Bay 12 Green Bay

Chicago Cardinals TEAM RD New York Giants

Philadelphia 8 Chicago Cardinals 21 Chicago Cardinals 21 Green Bay 29

TEAM RD New York Giants Pittsburgh Chicago Cardinals 25 28

TEAM RD Pittsburgh, New York Giants 12 New York Yankees Pittsburgh 14 22 25 Washington

RD TEAM New York Bulldogs Washington 2 19

Pittsburgh

TEAM RD PICK 54 76 Chicago Hornets San Francisco 10 Chicago Hornets New York Yankees 24 164

RD PICK **TEAM** Brooklyn Los Angeles Dons New York Yankees 16 19 100 123 Brooklyn Baltimore

COLLINS **GIANTS**





1948 NFL Vaughn Mancha Lowell Tew John Wozniak Ray Richeson Roy "Rebel" Steiner Harry Gilmer

1947 Bill Cadenhead

1947 AAFC Chuck Compton

1946 Phil Tinsley Nick Terizzi D.J. Gambrell Fay Mills

1945 Johnny Augus Jack Aland Hal Self Bobby Jenkins Jim McWhorter Norm Mosley Jack Green Charley Compton Ken Reese John Staples

1944 Don Whitmire Mitch Olenski Bill Baughman Ted Cook Jack McKewen Andy Bires

1943 Joe Domnanovich George Hecht Tony Leon Sam Sharpe George Weeks Russ Craft Dave Brown Al Sabo

TEAM RD Boston Washington Pittsburgh Philadelphia 3 8 Detroit Washington 23 **Bonus Choice**

TEAM RD Detroit 24

TEAM RD Buffalo 19 TEAM RD

8

30 29 30

Chicago Cardinals New York Giants 16 24 27 LA Rams Washington RD TEAM Cleveland 13 14 Cleveland Brooklyn 15 16 Washington Detroit Philadelphia 21 23 Chicago Bears Cleveland

RD **TEAM** Green Bay Brooklyn 9 Green Bay 11 Brooklyn Chicago Bears 22 25 27 New York Giants

Philadelphia New York Giants

TEAM RD Brooklyn Chicago Cardinals Washington 4 5 6 14 14 15 23 Cleveland Philadelphia Philadelphia New York Giants Brooklyn

1942 Noah Langdale John Wyhonic Holt Rast Jimmy Nelson

1941 Fred Davis Hal Newman Ed Hickerson

1940 **Bob Wood** Walt Merrill Cary Cox Hayward Sanford

1939 Charley Holm Lew Bostick

1938 Joe Kilarow Leroy Monsky

1937 Arthur "Tarzan" White New York Giants 1936 TEAM

Riley Smith Boston Paul W. "Bear" Bryant Brooklyn

TEAM RD Green Bay Philadelphia 14 16 19 Chicago Bears Chicago Cardinals

TEAM RD Washington Brooklyn Washington 8

TEAM RD Cleveland Brooklyn 5 11 Pittsburgh Washington 13

RD TEAM Washington Cleveland TEAM RD Brooklyn Brooklyn

TEAM RD

RD





HUTSON 1963

GREEN BAY PACKERS 1935-45 ALABAMA 1932-34

Don Hutson could outmaneuver and outrace virtually every defender in the league. He led the NFL in receiving in eight of his 11 seasons and in scoring five straight years. Twice, in 1941 and 1942, he was named the league's MVP.

When Hutson retired in 1945 after 11 superb seasons, he held 18 NFL records, including 488 career receptions.



STARR

GREEN BAY PACKERS 1956-71 ALABAMA 1952-55

Bart Starr was a 17th-round draft choice of the Green Bay Packers in 1956. Three years later, his playing time still was limited and his football future appeared in doubt. That's when Vince Lombardi took over as the Packers coach, an event that may have saved Starr's NFL career.

Lombardi, in tireless study of films, found that he liked Bart's mechanics, his arm, his ball-handling techniques and, most of all, his decision-making abilities. Under Lombardi's careful nurturing, Starr gained the confidence to become one of the NFL's great field leaders.



JOE NAMATH 1985

1985

NEW YORK JETS 1965-76 ALABAMA 1962-64

Joe Namath is best remembered for his performance in the New York Jets' stunning 16-7 upset of the heavily favored Baltimore Colts in Super Bowl III. However, during his 13-year tenure from 1965 through 1977 he was one of the game's most exciting, proficient and publicized quarterbacks.

Namath earned all-league accolades four times in his career (1967, 1968, 1969, and 1972) and was named to the all-time AFL honor team in 1969. He also was elected to four AFL all-star games and one AFC-NFC Pro Rowl



HANNAH

1991

NEW ENGLAND PATRIOTS 1973-85 ALABAMA 1970-72

John Hannah, a 6-2, 265-pound guard from Alabama, was the first-round pick of the New England Patriots and the fourth player selected in the 1973 National Football League Draft. He was an eight-letterman star in football, track and wrestling and a two-time gridiron All-America at Alabama.

Hannah finished his career after the 1985 season on a high note. His final campaign had produced an AFC championship and Super Bowl XX appearance for the Patriots, and All-Pro honors and a Pro Bowl invitation for the veteran lineman.



STEPHENSON

1998

MIAMI DOLPHINS 1973-87 ALABAMA 1977-79

Dwight Stephenson was born Nov. 20, 1957, in Murfreesboro, N.C. He was a quiet, intense, hard-working and competitive offensive lineman out of the University of Alabama. He was an exceptionally quick blocker and possessed an explosive charge off the snap. Stephenson was the Dolphins offensive captain and his presence as the anchor of the offensive line was a major factor in the Dolphins' record of allowing the fewest quarterback sacks in the NFL for six straight years.



NEWSOME

1999

CLEVELAND BROWNS 1978-90 ALABAMA 1974-77

Throughout his 13-season, 198-game NFL career with the Cleveland Browns from 1978 to 1990, Ozzie Newsome was a fixture at tight end, a true team leader in every respect, and one of only five players in Browns history to play in parts of three decades.

Nicknamed the "Wizard of Oz," Newsome became the leading tight end receiver in NFL history with 662 receptions for 7,980 yards and 47 touchdowns. He ranked as the fourthleading receiver when he retired. Newsome is now the general manager of the Baltimore Ravens.




DERRICK THOMAS 2009

KANSAS CITY CHIEFS 1989-99 ALABAMA 1985-88

Derrick Thomas displayed extraordinary pass-rushing skills throughout his 11-season career that tragically was cut short by his death following an automobile accident shortly after the 1999 NFL regular season.

No player amassed more sacks during the decade of 1990s than the 116.5 sacks by Thomas. He finished his career with 126.5 sacks, which was the fourth-highest total by a linebacker in NFL history. Thomas had 10 or more sacks in a season seven times and recorded multi-sack games 27 times during his 169-game career.



STABLER 2015

OAKLAND RAIDERS 1970-79 ALABAMA 1965-67

A four-time Pro Bowl selection and twotime AFC Player of the Year, Kenny Stabler led the Oakland Raiders to their first Super Bowl championship with a victory over the Minnesota Vikings in Super Bowl XI.

Stabler was named the NFL's MVP in 1974 when he led the Raiders to a 12-2 record and a berth in the AFC Championship game. He remains Oakland's career leader in victories, passing yardage, completions and touchdown passes.





THE NEXT CHAPTER FOR THE SELECT FEW IS...

THE NEXT LEVEL

The University of Alabama hosted its annual pro day on March 8 with 17 drafteligible Crimson Tide athletes participating in front of attendees from all 32 NFL teams.

There were numerous general managers, head coaches, assistant coaches and scouts in attendance at the event. The list was highlighted by New England Patriots head coach Bill Belichick, Seattle Seahawks head coach Pete Carroll, New York Jets head coach Todd Bowles and Pittsburgh Steelers general manager Kevin Colbert

"These players have done a fantastic job for us over the three or four years that they've been here," said Alabama head coach Nick Saban. "(Pro Day) benefits them and our program when they do extremely well in times like these so that they get the opportunity to play at the next level and get drafted as high as possible. We're hopeful that each one of those guys will be able to represent themselves in a way that will allow them to do that."

Draft-eligible players that participated in the day's events included: Jonathan Allen, Ryan Anderson, Dakota Ball, Gehrig Dieter, Reuben Foster, Brandon Greene, Adam Griffith, O.J. Howard, Marlon Humphrey, Eddie Jackson, Korren Kirven, Cole Mazza, Brandon Moore, Cam Robinson, ArDarius Stewart, Dalvin Tomlinson and Tim Williams.

The day began at 11 a.m. with heights, weights and measurements in the weight room. The players then followed with vertical and broad jumps, along with bench press for those who chose to participate in the particular tests. The Crimson Tide athletes then moved to the Hank Crisp Indoor Facility to test in the 40-yard dash, agility drills and position-specific drills for each respective player.

RECORDS AND STATISTICS

SECTION

INSIDE

2017 Opponent Series	168
Alabama vs. All Opponents	170
Year-by-Year Results	171
Coaching Records	189
Records	190
What You Should Know	206
Crimson Tide Sports Network	207

SERIES VS. 2017 OPPONENTS

FLORIDA STATE

Alabar	na leads 2-1-1	
1965	21-0	Tuscaloosa
1967	37-37	Birmingham
1974	8-7	Tuscaloosa
2007	14-21	Jacksonville

At Tuscaloosa: 2-0 at Birmingham: 0-0-1 at Jacksonville: 0-1

FRESNO STATE

First Meeting

COLORADO STATE

Alaballia	reaus 1-0	
2013	31-6	Tuscaloosa
at Tuscal	oosa: 1-0	

VANDERBILT Alabama leads 59-20-4

Alabama	leads 59-20-4	
1903	0-30	Nashville
1905	0-34	Nashville
1906	0-78	Nashville
1917	2-7	Birmingham
1919	12-16	Nashville
1920	14-7	Birmingham
1921	0-14	Birmingham
1926	19-7	Nashville
	7-14	
1927		Birmingham
1929	0-13	Nashville
1930	12-7	Birmingham
1931	14-6	Nashville
1932	20-0	Birmingham
1933	7-0	Nashville
1934	34-0	Birmingham
1935	6-14	Nashville
1936	14-6	Birmingham
1937	9-7	Nashville
1938	7-0	Birmingham
1939	39-0	Nashville
1940	25-21	Birmingham
1941	0-7	Nashville
1942	27-7	Birmingham
1945	71-0	Nashville
1946	12-7	Birmingham
1947	7-14	Nashville
1947	14-14	Mobile
1949	7-14	Nashville
1950	22-27	Mobile
1951	20-22	Nashville
1953	21-12	Nashville
1954	28-14	Mobile
1955	6-21	Nashville
1956	7-32	Mobile
1957	6-6	Nashville
1958	0-0	Birmingham
1959	7-7	Nashville
1960	21-0	Birmingham
1961	35-6	Nashville
1962	17-7	Birmingham
1963	21-6	Nashville
1964	24-0	Birmingham
1965	22-7	Nashville
1966	42-6	Birmingham
1967	35-21	Nashville
1968	31-7	Tuscalooosa
1969	10-14	Nashville
1970	35-11	Tuscalooosa
1971	42-0	Nashville
1972	48-21	Tuscalooosa
1973	44-0	Nashville
1974	23-10	Tuscalooosa
1975	40-7	Nashville
1976	42-14	Tuscalooosa
1977	24-12	Nashville
1978	51-28	Tuscalooosa
1979	66-3	Nashville
1980	41-0	Tuscalooosa

1982	24-21	Tuscalooosa
1983	44-24	Nashville
1984	21-30	Tuscalooosa
1985	40-20	Nashville
1986	42-10	Tuscalooosa
1987	30-23	Nashville
1988	44-10	Tuscalooosa
1989	20-14	Nashville
1990	59-28	Tuscalooosa
1991	48-17	Nashville
1992	25-8	Tuscalooosa
1993	17-6	Nashville#
1994	17-7	Tuscalooosa
1995	33-25	Nashville
1996	36-26	Tuscalooosa
1997	20-0	Nashville
1998	32-7	Birmingham
1999	28-17	Nashville
2000	28-10	Birmingham
2001	12-9	Nashville
2002	30-8	Nashville
2006	13-10	Tuscaloosa%
2007	24-10	Nashville%
2011	34-0	Tuscalooosa

at Tuscaloosa: 16-1 at Birmingham: 15-3-1 at Mobile: 1-2-1 at Nashville: 27-14-1

#Later forfeited per NCAA ruling %Later vacated per NCAA ruling

OLE MISS Alabama leads 48-11-2

Alabama		
1894	0-6	Jackson
1899	7-5	Jackson
1900	12-5	Tuscaloosa
1901	41-0	Tuscaloosa
1907	20-0	Columbus
1909	0-0	Jackson
1910	0-16	Greenville
1912	10-9	Tuscaloosa
1912		
	53-0	Birmingham
1916	27-0	Tuscaloosa
1917	64-0	Tuscaloosa
1919	49-0	Tuscaloosa
1923	56-0	Tuscaloosa
1924	61-0	Montgomery
1928	27-0	Montgomery
1929	22-7	Tuscaloosa
1930	64-0	Tuscaloosa
1931	55-6	Tuscaloosa
1932	24-13	Tuscaloosa
1933	0-0	Birmingham
1944	34-6	Mobile
1964	12-7	New Orleans*
1965	17-16	Birmingham
1966	17-7	Jackson
1967	21-7	Birmingham
1968	8-10	Jackson
1969	33-32	Birmingham
1970	23-48	
1970		Jackson
	40-6	Birmingham
1974	35-21	Jackson
1975	32-6	Birmingham
1976	7-10	Jackson
1977	34-13	Birmingham
1980	59-35	Jackson
1981	38-7	Tuscaloosa
1982	42-14	Jackson
1983	40-0	Tuscaloosa
1988	12-22	Tuscaloosa
1989	62-27	Jackson
1992	31-10	Tuscaloosa
1993	19-14	Oxford#
1994	21-10	Tuscaloosa
1995	23-9	Oxford
1996	37-0	Tuscaloosa
1997	29-20	Oxford
1998	20-17	Tuscaloosa
1999	30-24	Oxford
1777	30-24	UXIUIU

2000	45-7	Tuscaloosa	
2001	24-27	Oxford	
2002	42-7	Tuscaloosa	
2003	28-42	Oxford	
2004	28-7	Tuscaloosa	
2005	13-10	Oxford%	
2006	26-23	Tuscaloosa%	
2007	27-24	Oxford%	
2008	24-20	Tuscaloosa	
2009	22-3	Oxford	
2010	23-10	Tuscaloosa	
2011	52-7	Oxford	
2012	33-14	Tuscaloosa	
2013	25-0	Tuscaloosa	
2014	17-23	Oxford	
2015	37-43	Tuscaloosa	
2016	48-43	Oxford	
#Lator forfaited by NCAA ruling			

#Later forfeited by NCAA ruling %Result vacated by NCAA ruling

*Sugar Bowl at Tuscaloosa: 25-2 at Birmingham: 7-0-1 at Montgomery: 2-0 at Mobile: 1-0 at Oxford: 8-4 at Jackson: 6-4-1 at Columbus: 1-0 at Greenville: 0-1 at New Orleans: 1-0

TEXAS A&M

Alaban	na leads 7-2	
1941	29-21	Dallas@
1967	16-20	Dallas@
1985	23-10	Birmingham
1988	30-10	College Station
2012	24-29	Tuscaloosa
2013	49-42	College Station
2014	59-0	Tuscaloosa
2015	41-23	College Station
2016	33-14	Tuscaloosa
@Cotto	n Bowl	

at Dallas: 1-1 at Birmingham: 1-0 at College Station: 3-0 at Tuscaloosa: 2-1

ARKANSAS

Alabama	leads 17-8-0		
1961	10-3	New Orleans*	
1979	24-9	New Orleans*	
1992	38-11	Little Rock	
1993	43-3	Tuscaloosa#	
1994	13-6	Fayetteville	
1995	19-20	Tuscaloosa	
1996	17-7	Little Rock	
1997	16-17	Tuscaloosa	
1998	6-42	Fayetteville	
1999	35-28	Tuscaloosa	
2000	21-28	Fayetteville	
2001	31-10	Tuscaloosa	
2002	30-12	Fayetteville	
2003	31-34 ^{20T}	Tuscaloosa	
2004	10-27	Fayetteville	
2005	24-13	Tuscaloosa%	
2006	23-24 ^{20T}	Fayetteville	
2007	41-38	Tuscaloosa%	
2008	49-14	Fayetteville	
2009	35-7	Tuscaloosa	
2010	24-20	Fayetteville	
2011	38-14	Tuscaloosa	
2012	52-0	Fayetteville	
2013	52-0	Tuscaloosa	
2014	14-13	Fayetteville	
2015	27-14	Tuscaloosa	
2016	49-30	Fayetteville	
#Later forfeited by NCAA ruling			

%Result vacated by NCAA ruling *Sugar Bowl

at Tuscaloosa: 8-4 at Fayetteville: 7-4 at Little Rock: 2-0 at New Orleans: 2-0

TENNESSEE

TENN	ESSEE	
	leads 53-38-7	
1901	6-6	Birmingham
1903	24-0	Birmingham
1904	0-5	Birmingham
1905	29-0	Birmingham
1906	51-0	Birmingham
1907	5-0	Birmingham
1908	4-0	Birmingham
1909	10-0	Knoxville
1912	7-0	Birmingham
1913	6-0	Tuscaloosa
1914 1928	7-17	Knoxville
	13-15	Tuscaloosa
1929 1930	0-6 18-6	Knoxville Tuscaloosa
1931	0-25	Knoxville
1932	3-7	Birmingham
1933	12-6	Knoxville
1934	13-6	Birmingham
1935	25-0	Knoxville
1936	0-0	Birmingham
1937	14-7	Knoxville
1938	0-13	Birmingham
1939	0-21	Knoxville
1940	12-27	Birmingham
1941	9-2	Knoxville
1942	8-0	Birmingham
1944	0-0	Knoxville
1945	25-7	Birmingham
1946	0-12	Knoxville
1947	10-0	Birmingham
1948	6-21	Knoxville
1949	7-7	Birmingham
1950	9-14	Knoxville
1951	13-27	Birmingham
1952	0-20	Knoxville
1953	0-20	Birmingham
1954	27-0	Knoxville
1955	0-20	Birmingham
1956	0-24	Knoxville
1957	0-14	Birmingham
1958	7-14	Knoxville
1959	7-7	Birmingham
1960	7-20	Knoxville
1961	34-3	Birmingham
1962	27-7	Knoxville
1963	35-0	Birmingham
1964	19-8	Knoxville
1965	7-7	Birmingham
1966	11-10	Knoxville
1967	13-24	Birmingham
1968	9-10	Knoxville
1969	14-41	Birmingham
1970	0-24	Knoxville
1971	32-15	Birmingham
1972	17-10	Knoxville
1973	42-21	Birmingham
1974	28-6	Knoxville
1975	30-7	Birmingham
1976	20-13	Knoxville
1977	24-10	Birmingham
1978	30-17	Knoxville
1979	27-17	Birmingham
1980	27-0	Knoxville
1981	38-19	Birmingham
1982	28-35	Knoxville
1982	34-41	
1983	27-28	Birmingham Knoxville
1985	14-16	Birmingham
1986	56-28	Knoxville
1987 1988	41-22 28-20	Birmingham
1988	28-20	Knoxville
1989 1990	47-30	Birmingham
177U	9-6	Knoxville

Nashville

1991	24-19	Birmingham
1992	17-10	Knoxville
1993	17-17	Birmingham#
1994	17-13	Knoxville
1995	14-41	Birmingham
1996	13-20	Knoxville
1997	21-38	Birmingham
1998	18-35	Knoxville
1999	7-21	Tuscaloosa
2000	10-20	Knoxville
2001	24-35	Tuscaloosa
2002	34-14	Knoxville
2003	43-51 ^{50T}	Tuscaloosa
2004	13-17	Knoxville
2005	6-3	Tuscaloosa%
2006	13-16	Knoxville
2007	41-17	Tuscaloosa
2008	29-9	Knoxville
2009	12-10	Tuscaloosa
2010	41-10	Knoxville
2011	37-6	Tuscaloosa
2012	44-13	Knoxville
2013	45-10	Tuscaloosa
2014	34-20	Knoxville
2015	19-14	Tuscaloosa
2016	49-10	Knoxville
#Later	forfeited b	y NCAA ruling

%Result vacated by NCAA ruling at Tuscaloosa: 8-4 at Birmingham: 21-16-6

at Knoxville: 24-18-1

LSU

LJU			at Biri
Alabama	leads 51-25-5		at Mol
1895	6-12	Baton Rouge	at Moi
1902	0-11	Tuscaloosa	at No
1903	18-0	Baton Rouge	at Nev
1904	11-0	Baton Rouge	ative
1907	6-4	Mobile	
1909	6-12	Birmingham	MIS
1919	21-0	Baton Rouge	Alabai
1920	21-0	Tuscaloosa	1896
1921	7-7	New Orleans	1901
1922	47-3	Tuscaloosa	1902
1923	30-3	Montgomery	1903
1925	32-0	Baton Rouge	1904
1926	24-0	Tuscaloosa	1905
1927	0-0	Birmingham	1906
1928	13-0	Birmingham	1911
1930	33-0	Montgomery	1912
1944	27-27	Baton Rouge	1913
1945	26-7	Baton Rouge	1914
1946	21-31	Baton Rouge	1919
1947	31-12	Tuscaloosa	1920
1948	6-26	Baton Rouge	1921
1951	7-13	Mobile	1922
1952	21-20	Baton Rouge	1925
1953	7-7	Mobile	1926
1954	12-0	Baton Rouge	1927
1957	0-28	Baton Rouge	1928
1958	3-13	Mobile	1931
1964	17-9	Birmingham	1932
1965	31-7	Baton Rouge	1933
1966	21-0	Birmingham	1934
1967	7-6	Baton Rouge	1935
1968	16-7	Birmingham	1936
1969	15-20	Baton Rouge	1939
1970	9-14	Birmingham	1940
1971	14-7	Baton Rouge	1941
1972	35-21	Birmingham	1942
1973	21-7	Baton Rouge	1944
1974	30-0	Birmingham	1945
1975	23-10	Baton Rouge	1946
1976	28-17	Birmingham	1948
1977	24-3	Baton Rouge	1949
1978	31-10	Birmingham	1950
1979	3-0	Baton Rouge	1951
1980	28-7	Tuscaloosa	1952
1981	24-7	Baton Rouge	1953
1982	10-20	Birmingham	1954
1983	32-26	Baton Rouge	1955
1984	14-16	Birmingham	1956
1985	14-14	Baton Rouge	1957
1986	10-14	Birmingham	1958
.,,,,		2	

1987	22-10	Baton Rouge	
1988	18-19	Tuscaloosa	
1989	32-16	Baton Rouge	
1990	24-3	Tuscaloosa	
1991	20-17	Baton Rouge	
1992	31-11	Baton Rouge	
1993	13-17	Tuscaloosa	
1994	35-17	Baton Rouge	
1995	10-3	Tuscaloosa	
1996	26-0	Baton Rouge	
1997	0-27	Tuscaloosa	
1998	22-16	Baton Rouge	
1999	23-17	Tuscaloosa	
2000	28-30	Baton Rouge	
2001	21-35	Tuscaloosa	
2002	31-0	Baton Rouge	
2003	3-27	Tuscaloosa	
2004	10-26	Baton Rouge	
2005	13-16 ^{ot}	Tuscaloosa	
2006	14-28	Baton Rouge	
2007	34-41	Tuscaloosa	
2008	27-21 ^{ot}	Baton Rouge	
2009	24-15	Tuscaloosa	
2010	21-24	Baton Rouge	
2011	6-9 ^{ot}	Tuscaloosa	
2011	21-0	New Orleans\$	
2012	21-17	Baton Rouge	
2013	38-17	Tuscaloosa	
2014	20-17 ^{ot}	Baton Rouge	
2015	30-16	Tuscaloosa	
2016	10-0	Baton Rouge	
\$BCS National Championship Game			

at Tuscaloosa: 11-9 at Birmingham: 8-5-1 at Mobile: 1-2-1

at Montgomery: 2-0 at Baton Rouge: 28-9-2 at New Orleans: 1-0-1

MISSISSIPPI STATE

MISSISSIPPI STATE			
Alabam	na leads 79-18	-3	
1896	20-0	Tuscaloosa	
1901	45-0	Tuscaloosa	
1902	27-0	Tuscaloosa	
1903	0-11	Columbus	
1904	6-0	Columbus	
1905	34-0	Tuscaloosa	
1906	16-4	Starkville	
1911	6-6	Columbus	
1912	0-7	Aberdeen	
1913	0-7	Birmingham	
1914	0-9	Birmingham	
1919	14-6	Birmingham	
1920	24-7	Birmingham	
1921	7-7	Birmingham	
1922	59-0	Birmingham	
1925	6-0	Tuscaloosa	
1926	26-7	Meridian	
1927	13-7	Tuscaloosa	
1928	46-0	Starkville	
1931	53-0	Meridian	
1932	53-0	Montgomery	
1933	18-0	Tuscaloosa	
1934	41-0	Tuscaloosa	
1935	7-20	Tuscaloosa	
1936	7-0	Tuscaloosa	
1939	7-0	Tuscaloosa	
1940	0-13	Tuscaloosa	
1941	0-14	Tuscaloosa	
1942	21-6	Tuscaloosa	
1944	19-0	Tuscaloosa	
1945	55-13	Tuscaloosa	
1946	24-7	Tuscaloosa	
1948	10-7	Starkville	
1949	35-6	Tuscaloosa	
1950	14-7	Tuscaloosa	
1951	7-0	Starkville	
1952	42-19	Tuscaloosa	
1953	7-7	Tuscaloosa	
1954	7-12	Tuscaloosa	
1955	7-12	Tuscaloosa	
1956	13-12	Tuscaloosa	
1957	13-12	Tuscaloosa	
1957	9-7	Starkville	
1700	7-1	Starkville	

1959	10-0	Tuscaloosa	1902
1960	7-0	Starkville	1902
1961	24-0	Tuscaloosa	1904
1962	20-0	Starkville	1905
1963	20-19	Tuscaloosa	1906
1964	23-6	Jackson	1907
1965	10-7	Jackson	1948
1966	27-14	Tuscaloosa	1949
1967	13-0	Tuscaloosa	1950
1968	20-13	Tuscaloosa	1951
1969	23-19	Jackson	1952
1970	35-6	Tuscaloosa	1953
1971	41-10	Jackson	1954
1972	58-14	Tuscaloosa	1955
1973	35-0	Jackson	1956
1974	35-0	Tuscaloosa	1957
1975	21-10	Jackson	1958
1976	34-17	Tuscaloosa	1959
1977	37-7	Jackson	1960
1978	35-14	Birmingham	1961
1979	24-7	Tuscaloosa	1962
1980	3-6	Jackson	1963
1981	13-10	Tuscaloosa	1964
1982	20-12	Jackson	1965
1983	35-18	Tuscaloosa	1966
1984	24-20	Jackson	1967
1985	44-28	Tuscaloosa	1968
1986	38-3	Starkville	1969
1987	21-18	Birmingham	1970
1988	53-34	Starkville	1971
1989	23-10	Birmingham	1972
1990	22-0	Starkville	1973
1991	13-7	Tuscaloosa	1974
1992	30-21	Starkville	1975
1993	36-25	Tuscaloosa#	1976
1994	29-25	Starkville	1977
1995	14-9	Tuscaloosa	1978
1996	16-17	Starkville	1979
1997	20-32	Tuscaloosa	1980
1998	14-26	Starkville	1981
1999	19-7	Tuscaloosa	1982
2000	7-29	Starkville	1983
2001	24-17	Tuscaloosa	1984
2002	28-14	Tuscaloosa	1985
2003	38-0	Starkville	1986
2004	30-14	Tuscaloosa	1987
2005	17-0	Starkville%	1988
2006	16-24	Tuscaloosa	1989
2007	12-17	Starkville	1990
2008	32-7	Tuscaloosa	1991
2009	31-3	Starkville	1992
2010	30-10	Tuscaloosa	1993
2011	24-7	Starkville	1994
2012	38-7	Tuscaloosa	1995
2013	20-7	Starkville	1996
2014	25-20	Tuscaloosa	1997
2015	31-6	Starkville	1998
2016	51-3	Tuscaloosa	1999
#Later		y NCAA ruling	2000
		v NCAA ruling	2001

%Result vacated by NCAA ruling

at Tuscaloosa: 42-9-1

at Ristancesa. 42-7-1 at Birmingham: 6-2-1 at Montgomery: 1-0 at Starkville: 17-4 at Jackson: 9-1

at Meridian: 2-0 at Columbus: 1-1-1 at Aberdeen: 0-1

MERCER

Alabam	na leads 2-0	
1939	20-0	Tuscaloosa
1940	20-0	Tuscaloosa
at Tusc	aloosa: 2-0	

AUBURN

Alabama	leads 45-35-1	
1892	22-32	Birmingham
1893	16-40	Montgomery
1894	18-0	Montgomery
1895	0-48	Tuscaloosa
1900	5-53	Montgomery
1901	0-17	Tuscaloosa

1902	0-23	Birmingham
1903	18-6	Montgomery
1904	5-29	Birmingham
1905	30-0	Birmingham
1906	10-0	Birmingham
1907	6-6	Birmingham
1948	55-0	Birmingham
1949	13-14	Birmingham
1950	34-0	Birmingham
1951	25-7	Birmingham
1952	21-0	Birmingham
1953	10-7	Birmingham
1954	0-28	Birmingham
1955	0-26	Birmingham
1956	7-34	Birmingham
1957	0-40	Birmingham
1958	8-14	Birmingham
1959	10-0	Birmingham
1960	3-0	Birmingham
1961	34-0	Birmingham
1962	38-0	Birmingham
1963	8-10	Birmingham
10/4		
1964	21-14	Birmingham
1965	30-3	Birmingham
1966	31-0	Birmingham
1967	7-3	Birmingham
1968	24-16	Birmingham
1969	26-49	Birmingham
1970	28-33	Birmingham
	20-33	
1971	31-7	Birmingham
1972	16-17	Birmingham
1973	35-0	Birmingham
1974	17-13	Birmingham
1975	28-0	Birmingham
1976	38-7	Birmingham
1977	48-21	Birmingham
1978	34-16	Birmingham
1979	25-18	Birmingham
1980	34-18	Birmingham
1981	28-17	Birmingham
1982	22-23	Birmingham
1983	20-23	Birmingham
1984	17-15	
		Birmingham
1985	25-23	Birmingham
1986	17-21	Birmingham
1987	0-10	Birmingham
1988	10-15	Birmingham
1989	20-30	Auburn
1990	16-7	Birmingham
1991	13-6	Birmingham
1992	17-0	Birmingham
1993	14-22	Auburn
1994	21-14	Birmingham
	27 21	
1995	27-31	Auburn
1996	24-23	Birmingham
1997	17-18	Auburn
1998	31-17	Birmingham
1999	28-17	Auburn
2000	0-9	Tuscaloosa
2001	31-7	Auburn
2002	7-17	Tuscaloosa
2003	23-28	Auburn
2004	13-21	Tuscaloosa
2005	18-28	Auburn
2006	15-22	Tuscaloosa
2007	10-17	Auburn
2008	36-0	Tuscaloosa
2009	26-21	Auburn
2010	27-28	Tuscaloosa
2011	42-14	Auburn
2012	49-0	Tuscaloosa
2013	28-34	Auburn
2014	55-44	Tuscaloosa
2015	29-13	Auburn
2016	30-12	Tuscaloosa
	oosa: 4-7	

at Tuscaloosa: 4-7 at Birmingham: 34-18-1 at Montgomery: 2-2 at Auburn: 5-8

RECORDS

	112001120						
	OPPONENT	W	L	Т	PTS.	OPP.	LAST GAME
	#%Arkansas	17	8	0	772	444	2016 - W 49-30
	Arkansas State	2	0	0	69	7	2008 - W 35-0
	Army	1	0	0	29	28	1988 - W 29-29
	Auburn	45	35	1	1,674	1,316	2016 - W 30-12
	Baylor	2	0	0	75	2	1981 - W 30-2
	Birmingham Athletic Club	2	3	0	56	9	1896 - W 30-0
	Birmingham High School	2	0	0	113	0	1902 - W 57-0
	Birmingham-Southern	11	0	0	551	12	1925 - W 50-7
	Boston College	1	3	0	88	92	1984 - L 31-38
	Bowling Green	1	0	0	21	7	1996 - W 21-7
	Brigham Young	11	0	0	38	31	1998 - W 38-31
	Bryson College	1	0	0	95	0	1921 - W 95-0
	California	1	1	0	66	13	1973 - W 66-0
	Camp Gordon	0	1	0	6	19	1917 - L 6-19
	Carlisle	0	1	0	3	20	1914 - L 3-20
	Case College	1	0	0	40	0	1920 - W 40-0
	Central Florida	0	1	0	38	40	2000 - L 38-40
	Centre	2	1	0	33	17	1924 - L 0-17
	Charleston Southern	1	0	0	56	6	2015 - W 56-6
	Chattanooga	13	0	0	459	71	2016 - W 31-3
	Cincinnati	5	0	0	156	27	1990 - W 45-7
	Clemson	13	4	0	466	207	2017 - L, 31-35
	Colorado	2	1	0	93	96	
							2007 - W 30-24
	Colorado State	1	0	0	31	6	2013 - W 31-6
	Cumberland	0	1	0	0	44	1903 - L 0-44
	Davidson	1	0	0	16	6	1911 - W 16-6
	Delta State	1	0	0	89	0	1951 - W 89-0
1	%Duke	2	1	0	153	68	2010 - W 62-13
	Duquesne	3	0	0	122	14	1949 - W 48-8
	East Carolina	1	0	0	23	22	1998 - W 23-22
	%Florida	26	14	0	1,050	600	2016 - W 54-16
1	Florida Atlantic	2	0	0	81	7	2014 - W 41-0
	%Florida International	1	0	0	78	17	2009 - W 40-14
	Florida State	2	1	1	80	65	2007 - L 14-21
	Fordham	1	1	0	7	8	1939 - W 7-6
		5	0			19	
	Furman			0	160		1960 - W 51-0
	George Washington	3	0	0	86	6	1937 - W 19-0
	Georgia	38	25	4	1,127	809	2015 - W 38-10
	Georgia Pre-Flight	0	1	0	19	35	1942 - L 19-35
١	Georgia Southern	1	0	0	45	21	2011 - W 45-21
	Georgia State	2	0	0	108	10	2013 - W 63-7
	Georgia Tech	28	21	3	692	556	1984 - L 6-16
	Haskell Institute	1	0	0	9	8	1908 - W 9-8
	%Hawai'i	1	1	0	75	70	2006 - W 25-17
	Houston	10	0	0	242	108	2007 - W 30-24
	Howard	20	0	1	669	34	1944 - W 63-7
	Illinois	1	0	0	21	15	1982 - W 21-15
ı	Iowa State	1	0	0	14	13	2001 - W 14-13
	Keesler Field	1	0	0	21	0	1945 - W 21-0
	Kent State	2	0	0	96	7	2016 - W 48-0
	Kentucky	37	2	1	1,039	289	2016 - W 34-6
	%Louisiana-Monroe	1	1	0	89	28	2015 - W 34-0
	LSU	51	25	5	1,554	986	2016 - W 10-0
	#Louisiana Tech	2	2	0	151	58	1999 - L 28-29
	Louisville	2	1	0	86	43	1991 - L 7-34
1	Loyola (New Orleans)	1	0	0	13	6	1936 - W 13-6
	Marion Institute	9	0	0	482	0	1922 - W 110-0
	Maryland	2	1	0	48	44	1974 - W 21-16
	Maryville	3	0	0	40	0	1907 - W 17-0
1	Memphis	7	1	0	192	56	1991 - W 10-7
	Mercer	2	0	0	40	0	1940 - W 20-0
		14	3	0	450	182	1992 - W 34-13
	Miami (Fla.)						
	Michigan	2	2	0	116	91	2012 - W 42-14
	Michigan State	2	0	0	87	7	2015 - W 38-0
	Middle Tennessee	3	0	0	102	51	2015 - W 37-10
	Millsaps	3	0	0	155	0	1944 - W 55-0
	Minnesota	0	11	0	16	20	2004 - L 16-20
1	#%Ole Miss	48	11	2	1,882	776	2016 - W, 48-43
	Mississippi College	7	0	0	283	10	1929 - W 55-0
ø							

OPPONENT	W	L	Т	PTS.	OPP.	LAST GAME
#%Mississippi State	79	18	3	2,311	855	2016 - W 51-3
Missouri	3	2	0	139	98	2014 - W 42-13
Montgomery Athletic Club	1	0	0	16	0	1899 - W 16-0
Nashville University	1	0	0	17	0	1904 - W 17-0
Nebraska	3	2	0	123	107	1978 - W 20-3
New Orleans Athletic Club	0	1	0	0	21	1899 - L 0-21
North Carolina	1	0	0	24	10	1993 - W 24-10
North Carolina State	5	0	0	112	37	1996 - W 24-19
North Texas	4	0	0	165	33	2011 - W 41-0
Northern Illinois	0	1	0	16	19	2003 - L 16-19
Notre Dame	2	5	0	128	126	2112 - W 42-14
Oglethorpe	2	0	0	75	0	1933 - W 34-0
Ohio Ambulance Corp.	1	0	0	7	0	1917 - W 7-0
Ohio State	3	1	0	110	75	2014 - L 35-42
Oklahoma	1	3	1	112	126	2013 - L 31-45
Oklahoma State	0	1	0	31	34	2006 - L 31-34 ^{OT}
Pennsylvania	10	0	0	9	7	1922 - W 9-7
Penn State	10 1	5 0	0	254	188	2011 - W 27-11
Pensacola Athletic Club			0	10	5	1904 - W 10-5
Pensacola Naval Air Station	2	0	0	82	6	1945 - W 55-6
Rice	<u>0</u> 1	3 0	0	19 66	68 0	1956 - L 13-20
Richmond	2	0			20	1961 - W 66-0
Rutgers St. Mary's	1	0	0	48 6	0	1980 - W 17-13
	<u> </u> 1	0	0	48	3	1932 - W 6-0 2010 - W 48-3
San Jose State Sewanee	<u>'</u> 17	10	3	495	288	1938 - W 32-0
#%South Carolina	10	4	0	493	162	2010 - L 21-35
South Florida	1	0	0	403	17	2003 - W 40-17
Southern California	6	2	0	202	126	2016 - W 52-6
SMU	2	0	0	84	10	1983 - W 28-7
Southern Military Academy	1	0	0	59	0	1920 - W 59-0
#%Southern Miss	34	6	2	1,250	481	2014 - W 52-12
Southern University	1	0	0	80	0	1916 - W 80-0
Southwestern (Memphis)	2	0	0	76	6	1927 - W 31-0
Southwestern Louisiana	8	0	0	296	53	1990 - W 25-6
Spring Hill	3	0	0	112	7	1940 - W 26-0
Stanford	1	0	1	36	20	1934 - T 7-7
Syracuse	1	1	0	61	29	1953 - W 61-6
Tampa	1	0	0	34	6	1960 - W 34-6
Taylor School	1	0	0	35	0	1900 - W 35-0
Temple	3	0	0	102	17	1991 - W 41-3
#%Tennessee	53	38	7	1,804	1,356	2016 - W 49-10
Texas	1	7	1	99	152	2009 - W 37-21
Texas A&M	7	2	0	304	179	2016 - W 33-14
TCU	2	3	0	92	75	1975 - W 45-0
Texas-El Paso	1	0	0	56	7	2001 - W 56-7
%Texas Tech	0	0	0	13	10	2006 - W 13-10
#Tulane	27	11	3	701	330	2008 - W 20-6
Tulsa	3	0	0	116	19	1962 - W 35-6
Tuscaloosa Athletic Club	2	0	0	22	5	1899 - W 16-5
UCLA	1	2	0	77	61	2001 - L 17-20
Union	4	0	0	136	0	1925 - W 53-0
Utah	0	1	0	17	31	2009 - L 17-31
%Utah State	1	0	0	83	20	2005 - W 35-3
#%Vanderbilt	59	20	4	1,959	1,012	2011 - W 34-0
Villanova	0	1	0	18	41	1951 - L 18-41
Virginia Tech	12	1	0	415	104	2013 - W 35-10
Washington	5	0	0	144	49	2017 - W 24-7
Washington & Lee	1	0	0	9	0	1910 - W 9-0
Washington State	1	0	0	24	0	1930 - W 24-0
West Virginia	1	0	0	33	23	2014 - W 33-23
%Western Carolina	4	0	0	201	20	2014 - W 48-14
Western Kentucky	2	0	0	76	7	2012 - W 35-0
Wetumpka	11	0	0	24	0	1908 - W 27-0
Wichita State	11	0	0	38	0	1979 - W 38-0
Wisconsin #Win or tie later forfeited by	1 , NCA	1 A rulir	0	35	32	2015 - W 35-17

#Win or tie later forfeited by NCAA ruling

%Win later vacated by NCAA ruling

Bold indicates 2017 opponent

Alabama will meet Fresno State for the first time in 2017

Coach: E.B. Beaumont Captain: William G. Little

Record: 2-2-0

DATE	W-L-T	OPPONENT	SCORE	SITE
Nov. 11	W	Birmingham High School	56-0	Α
Nov. 12	L	Birmingham Athletic Club	4-5	Α
Dec. 10	W	Birmingham Athletic Club	14-0	Α
Feb. 22	L	Auburn (at Birmingham)	22-32	N
		TOTAL POINTS	96-37	

1893

Coach: Eli Abbott

Captains: G.H. Kyser, William Walker

Record: 0-4-0

DATE	W-L-T	OPPONENT	SCORE	SITE
Oct. 14	L	Birmingham Athletic Club	0-4	Н
Nov. 4	L	Birmingham Athletic Club	8-10	Α
Nov. 11	L	Sewanee (at Birmingham)	0-20	Н
Nov. 30	L	Auburn (at Montgomery)	16-40	N
		TOTAL POINTS	24-74	

1894

Coach: Eli Abbott Captain: S.B. Stone Record: 3-1-0

DATE	W-L-T	OPPONENT	SCORE	SITE
Oct. 27	L	Ole Miss (at Jackson, Miss.)	0-6	Α
Nov. 3	W	Tulane	18-6	Α
Nov. 15	W	Sewanee (at Birmingham)	24-4	Н
Nov. 29	W	Auburn (at Montgomery)	18-0	N
		TOTAL POINTS	60-16	

1895

Coach: Eli Abbott Captain: H.M. Bankhead Record: 0-4-0

DATE W-L-T OPPONENT **SCORE** SITE 6-30 Nov. 2 Georgia (at Columbus, Ga.) Α Nov. 16 Tulane 0-22 Α Nov. 18 LSU 6-12 Α Н Nov. 23 0-48 Auburn

TOTAL POINTS

1896

Coach: Otto Wagonhurst Captain: S.B. Stone Record: 2-1-0

DATE W-L-T OPPONENT SCORE SITE Birmingham Athletic Club Oct. 24 W 30-0 Н Oct. 31 Sewanee 6-10 Н Mississippi State Nov. 14 W 20-0 Н TOTAL POINTS 56-10

1897

Coach: Allen McCants Captain: Frank S. White, Jr.

Record: 1-0-0

DATE	W-L-T	OPPONENT	SCORE	SITE
Nov. 13	W	Tuscaloosa Athletic Club	6-0	Н
		TOTAL POINTS	6-0	

1898

NO TEAM

1899

Coach: W.A. Martin Captain: T.W. Wert Record: 3-1-0

DATE	W-L-T	OPPONENT	SCORE	SITE
Oct. 21	W	Tuscaloosa Athletic Club	16-5	Н
Nov. 11	W	Montgomery Athletic Club	16-0	Н
Nov. 24	W	Ole Miss (at Jackson, Miss.)	7-5	Α
Nov. 25	L	New Orleans Athletic Club	0-21	Α
		TOTAL POINTS	39-31	

1900

Coach: M. Griffin Captain: W.E. Drennen Record: 2-3-0

DATE	W-L-T	OPPONENT	SCORE	SITE
Oct. 21	W	Taylor School	35-0	Н
Oct. 26	W	Ole Miss	12-5	Н
Nov. 3	L	Tulane	0-6	Н
Nov. 17	L	Auburn (at Montgomery)	5-53	N
Nov. 29	L	Clemson (at Birmingham)	0-35	Н
		TOTAL POINTS	52-99	

1901

Coach: G.H. Harvey Captain: W.E. Drennen Record: 2-1-2

DATE	W-L-T	OPPONENT	SCORE	SITE
Oct. 26	W	Ole Miss	41-0	Н
Nov. 9	Т	Georgia (at Montgomery)	0-0	Н
Nov. 15	L	Auburn	0-17	H
Nov. 16	W	Mississippi State	45-0	Н
Nov. 28	Т	Tennessee (at Birmingham)	6-6	Н
		TOTAL POINTS	92-23	

1902

Coaches: Eli Abbott & J.O. Heyworth

Captain: J.R. Forman

Record: 4-4-0

DATE	W-L-T	OPPONENT	SCORE	SITE
Oct. 10	W	Birmingham High School	57-0	Н
Oct. 13	W	Marion Institute	81-0	Н
Oct. 18	L	Auburn (at Birmingham)	0-23	N
Nov. 1	L	Georgia (at Birmingham)	0-5	Н
Nov. 8	W	Mississippi State	27-0	Н
Nov. 18	L	Texas	0-10	Н
Nov. 27	W	Georgia Tech (at Birmingham)	26-0	Н
Nov. 29	L	LSU	0-11	Н
		TOTAL POINTS	191-49	

1903

12-112

Coach: W.B. Blount Captain: W.S. Wyatt Record: 3-4-0

DATE	W-L-T	OPPONENT	SCORE	SITE
Oct. 10	L	Vanderbilt	0-30	Α
Oct. 16	L	Mississippi State (at Columbus, Miss.)	0-11	Α
Oct. 23	W	Auburn (at Montgomery)	18-6	N
Nov. 2	L	Sewanee (at Birmingham)	0-23	Н
Nov. 9	W	LSU	18-0	Н
Nov. 14	L	Cumberland	0-44	Н
Nov. 26	W	Tennessee (at Birmingham)	24-0	H
		TOTAL POINTS	60-114	

1904

Coach: W.B. Blount Captain: W.S. Wyatt Record: 7-3-0

DATE	W-L-T	OPPONENT	SCORE	SITE
Oct. 3	W	Florida	29-0	Н
Oct. 8	L	Clemson (at Birmingham)	0-18	Н
Oct. 15	W	Mississippi State (at Columbus, Miss.)	6-0	Α
Oct. 24	W	Nashville	17-0	Н
Nov. 5	W	Georgia	16-5	Н
Nov. 12	L	Auburn (at Birmingham)	5-29	N
Nov. 24	L	Tennessee (at Birmingham)	0-5	Н
Dec. 2	W	LSU	11-0	Α
Dec. 3	W	Tulane	6-0	Α
Dec. 5	W	Pensacola Athletic Club	10-5	Α
		TOTAL POINTS	100-62	

Coach: Jack Leavenworth Captain: Auxford Burks Record: 6-4-0

DATE	W-L-T	OPPONENT	SCORE	SITE
Oct. 3	W	Maryville of Tennessee	17-0	Н
Oct. 7	L	Vanderbilt	0-34	A
Oct. 14	W	Mississippi State	34-0	<u>H</u>
Oct. 21	L	Georgia Tech	5-12	Α
Oct. 25	L	Clemson (at Columbia, S.C.)	0-25	Α
Nov. 4	W	Georgia (at Birmingham)	36-0	Н
Nov. 9	W	Centre College	21-0	<u>H</u>
Nov. 18	W	Auburn (at Birmingham)	30-0	N
Nov. 23	L	Sewanee (at Birmingham)	6-42	Н
Nov. 30	W	Tennessee (at Birmingham)	29-0	<u>H</u>
		TOTAL POINTS	178-113	

1906

Coach: J.W.H. Pollard Captain: Washington Moody

Record: 5-1-0

DATE	W-L-T	OPPONENT	SCORE	SITE
Oct. 6	W	Maryville of Tennessee	6-0	Н
Oct. 13	W	Howard	14-0	Н
Oct. 20	L	Vanderbilt	0-78	Α
Nov. 3	W	Mississippi State	16-4	Α
Nov. 17	W	Auburn (at Birmingham)	10-0	N
Nov. 29	W	Tennessee (at Birmingham)	51-0	Н
		TOTAL POINTS	97-82	

1907

Coach: J.W.H. Pollard Captain: Emile Hannon

Record: 5-1-2

DATE	W-L-T	OPPONENT	SCORE	SITE
Oct. 5	W	Maryville of Tennessee	17-0	Н
Oct. 12	W	Ole Miss (at Columbus, Miss.)	20-0	Α
Oct. 21	L	Sewanee	4-54	Н
Oct. 25	T	Georgia (at Montgomery)	0-0	Н
Nov. 2	W	Centre College (at Birmingham)	12-0	Н
Nov. 16	T	Auburn (at Birmingham)	6-6	N
Nov. 23	W	LSU (at Mobile)	6-4	Н
Nov. 28	W	Tennessee (at Birmingham)	5-0	Н
		TOTAL POINTS	70-64	

1908

Coach: J.W.H. Pollard Captain: Henry Burks Record: 6-1-1

DATE	W-L-T	OPPONENT	SCORE	SITE
Oct. 3	W	Wetumpka	27-0	Н
Oct. 10	W	Howard	17-0	Α
Oct. 17	W	Cincinnati (at Birmingham)	16-0	Н
Oct. 24	L	Georgia Tech	6-11	Α
Oct. 31	W	Chattanooga	23-6	Н
Nov. 14	Т	Georgia (at Birmingham)	6-6	Н
Nov. 20	W	Haskell Institute	9-8	Н
Nov. 26	W	Tennessee (at Birmingham)	4-0	Н
		TOTAL POINTS	108-31	

1909

Coach: J.W.H. Pollard Captain: Derrill Pratt Record: 5-1-2

DATE	W-L-T	OPPONENT	SCORE	SITE
Oct. 2	W	Union College	16-0	Н
Oct. 9	W	Howard	14-0	Н
Oct. 16	W	Clemson (at Birmingham)	3-0	Н
Oct. 23	T	Ole Miss (at Jackson, Miss.)	0-0	Α
Oct. 30	W	Georgia (at Atlanta, Ga.)	14-0	А
Nov. 13	W	Tennessee	10-0	Α
Nov. 20	T	Tulane	5-5	Α
Nov. 25	L	LSU (at Birmingham)	6-12	Н
		TOTAL POINTS	68-17	

1910

Coach: Guy Lowman Captain: O.G. Gresham Record: 4-4-0

DATE	W-L-T	OPPONENT	SCORE	SITE
Oct. 1	W	Birmingham-Southern	25-0	Н
Oct. 8	W	Marion Institute	26-0	Н
Oct. 15	L	Georgia (at Birmingham)	0-22	Н
Oct. 22	L	Georgia Tech	0-36	Н
Nov. 5	L	Ole Miss (at Greenville, Miss.)	0-16	Α
Nov. 12	L	Sewanee (at Birmingham)	0-30	Н
Nov. 19	W	Tulane	5-3	Α
Nov. 24	W	Washington & Lee (at Birmingham)	9-0	Н
		TOTAL POINTS	65-107	

1911

Coach: D.V. Graves Captain: R.H. Bumgardner Record: 5-2-2

DATE	W-L-T	OPPONENT	SCORE	SITE
Sept. 30	W	Howard	24-0	Н
Oct. 7	L	Georgia (at Birmingham)	3-11	Н
Oct. 14	W	Birmingham-Southern	47-5	Α
Oct. 21	T	Mississippi State (at Columbus, Miss.)	6-6	Α
Oct. 29	T	Georgia Tech	0-0	Α
Nov. 4	W	Marion Institute	35-0	Α
Nov. 11	L	Sewanee	0-3	Н
Nov. 18	W	Tulane	22-0	Н
Nov. 30	W	Davidson (at Birmingham)	16-6	Н
		TOTAL POINTS	153-31	

1912

Coach: D.V. Graves Captain: Farley W. Moody Record: 5-3-1

DATE	W-L-T	OPPONENT	SCORE	SITE
Sept. 28	W	Marion Institute	52-0	Н
Oct. 5	W	Birmingham-Southern	62-0	Н
Oct. 12	L	Georgia Tech	3-20	Α
Oct. 18	L	Mississippi State (at Aberdeen, Miss.)	0-7	Α
Oct. 26	L	Georgia (at Columbus, Ga.)	9-13	Α
Nov. 2	W	Tulane	7-0	Α
Nov. 9	W	Ole Miss	10-9	Н
Nov. 16	T	Sewanee (at Birmingham)	6-6	Н
Nov. 28	W	Tennessee (at Birmingham)	7-0	Н
		TOTAL POINTS	156-55	

1913

Coach: D.V. Graves Captain: C.H. VandeGraff Record: 6-3-0

DATE	W-L-T	OPPONENT	SCORE	SITE
Sept. 27	W	Howard	27-0	Н
Oct. 4	W	Birmingham-Southern	81-0	Н
Oct. 11	W	Clemson	20-0	H
Oct. 18	L	Georgia (at Birmingham)	0-20	H
Oct. 25	W	Tulane	26-0	A
Nov. 1	W	Mississippi College	21-3	Α
Nov. 9	L	Sewanee (at Birmingham)	7-10	Н
Nov. 14	W	Tennessee	6-0	Н
Nov. 27	L	Mississippi State (at Birmingham)	0-7	H
		TOTAL POINTS	188-40	

Coach: D.V. Graves Captain: C.A. "Tubby" Long

Record: 5-4-0

DATE	W-L-T	OPPONENT	SCORE	SITE
Oct. 3	W	Howard	13-0	Н
Oct. 10	W	Birmingham-Southern	54-0	Н
Oct. 17	W	Georgia Tech (at Birmingham)	13-0	Н
Oct. 24	L	Tennessee	7-17	Α
Oct. 31	W	Tulane	58-0	Н
Nov. 7	L	Sewanee (at Birmingham)	0-18	Н
Nov. 13	W	Chattanooga	63-0	Α
Nov. 26	L	Mississippi State (at Birmingham)	0-9	Н
Dec. 2	L	Carlisle (at Birmingham)	3-20	Н
		TOTAL POINTS	211-64	


1915

Coach: Thomas Kelley Captain: William L. Harsh

Record: 6-2-0

DATE	W-L-T	OPPONENT	SCORE	SITE
Oct. 2	W	Howard	44-0	Н
Oct. 9	W	Birmingham-Southern	67-0	Н
Oct. 16	W	Mississippi College	40-0	Н
Oct. 23	W	Tulane	16-0	H
Oct. 30	W	*Sewanee (at Birmingham)	23-10	Н
Nov. 6	L	*Georgia Tech	7-21	A
Nov. 13	L	*Texas	0-20	A
Nov. 25	W	*Ole Miss	53-0	Н
		TOTAL POINTS	250-51	

*Head coach Thomas Kelley was hospitalized with typhoid fever and missed the final four games of the 1915 season. Athletic director Lonnie Noojin and assistant coach Farley Moody served as co-head coaches for the final four games, but Kelley's record includes the results of those four contests (2 wins, 2 losses).



1916

Coach: Thomas Kelley Captain: Lowndes Morton Record: 6-3-0

DATE	W-L-T	OPPONENT	SCORE	SITE
Sept. 30	W	Birmingham-Southern	13-0	Н
Oct. 7	W	Alabama Southern	80-0	Н
Oct. 14	W	Mississippi College	13-7	Н
Oct. 21	W	Florida (at Jacksonville, Fla.)	16-0	Α
Oct. 28	W	Ole Miss	27-0	Н
Nov. 4	W	Sewanee (at Birmingham)	7-6	Н
Nov. 11	L	Georgia Tech	0-13	Α
Nov. 18	L	Tulane	0-33	Α
Nov. 30	L	Georgia (at Birmingham)	0-3	Н
		TOTAL POINTS	156-62	

1917

Coach: Thomas Kelley Captain: Jack Hovater Record: 5-2-1

DATE	W-L-T	OPPONENT	SCORE	SITE
Oct. 3	W	2nd Ambulance Co. of Ohio (at Montgomery)	7-0	Н
Oct. 12	W	Marion Institute	13-0	Н
Oct. 20	W	Mississippi College	46-0	Н
Oct. 26	W	Ole Miss	64-0	Н
Nov. 3	Т	Sewanee (at Birmingham)	3-3	Н
Nov. 10	L	Vanderbilt (at Birmingham)	2-7	Н
Nov. 17	W	Kentucky	27-0	Α
Nov. 29	L	Camp Gordon (at Birmingham)	6-19	Н
		TOTAL POINTS	168-29	

1918

NO TEAM - World War I

1919

Coach: Xen Scott Captain: Isaac J. Rogers Record: 8-1-0 (SIAA: 5-1-0)

DATE	W-L-T	OPPONENT	SCORE	SITE
Oct. 4	W	Birmingham-Southern	27-0	Н
Oct. 11	W	Ole Miss	49-0	Н
Oct. 18	W	Howard	48-0	Н
Oct. 24	W	Marion Institute	61-0	Н
Nov. 1	W	Sewanee (at Birmingham)	40-0	Н
Nov. 8	L	Vanderbilt	12-16	Α
Nov. 15	W	LSU	23-0	Α
Nov. 22	W	Georgia	6-0	Α
Nov. 27	W	Mississippi State (at Birmingham)	14-6	Н
		TOTAL POINTS	280-22	

1920

Coach: Xen Scott Captain: Sid Johnston Record: 10-1-0 (SIAA: 4-1-0)

W-L-T	OPPONENT	SCORE	SITE
W	Southern Military Institute	59-0	Н
W	Marion Institute	49-0	Н
W	Birmingham Southern	45-0	Н
W	Mississippi College	57-0	H
W	Howard	33-0	Н
W	Sewanee (at Birmingham)	21-0	Н
W	Vanderbilt (at Birmingham)	14-7	H
W	LSU (HC)	21-0	Н
L	Georgia	14-21	Α
W	Mississippi State (at Birmingham)	24-7	Н
W	Case Western Reserve	40-0	Α
	TOTAL POINTS	377-35	
	W W W W W W W W W W W W W W	W Southern Military Institute W Marion Institute W Birmingham Southern W Mississippi College W Howard W Sewanee (at Birmingham) W Vanderbilt (at Birmingham) W LSU (HC) L Georgia W Mississippi State (at Birmingham) W Case Western Reserve	W Southern Military Institute 59-0 W Marion Institute 49-0 W Birmingham Southern 45-0 W Mississippi College 57-0 W Howard 33-0 W Sewanee (at Birmingham) 21-0 W Vanderbilt (at Birmingham) 14-7 W LSU (HC) 21-0 L Georgia 14-21 W Mississippi State (at Birmingham) 24-7 W Case Western Reserve 40-0

Coach: Xen Scott Captain: Al Clemens Record: 5-4-2 (SIAA: 1-4-2)

DATE	W-L-T	OPPONENT	SCORE	SITE
Sept. 24	W	Howard	34-14	Н
Oct. 1	W	Spring Hill	27-7	Н
Oct. 8	W	Marion Institute	55-0	Н
Oct. 15	W	Bryson of Tennessee	95-0	Н
Oct. 22	L	*Sewanee (at Birmingham)	0-17	Н
Oct. 29	T	*LSU (at New Orleans, La.)	7-7	Α
Nov. 5	L	*Vanderbilt (at Birmingham)	0-14	Н
Nov. 11	L	*Florida (HC)	2-9	Н
Nov. 19	L	*Georgia (at Atlanta, Ga.)	0-22	Α
Nov. 24	Т	*Mississippi State (at Birmingham)	7-7	Н
Dec. 3	W	*Tulane	14-7	А
		TOTAL POINTS	241-104	

1922

Coach: Xen Scott

Captain: Ernest E. Cooper Record: 6-3-1 (Southern Conference: 3-2-1, 8th place)

DATE	W-L-T	OPPONENT	SCORE	SITE
Sept. 30	W	Marion Institute	110-0	Н
Oct. 7	W	Oglethorpe	41-0	Н
Oct. 14	L	*Georgia Tech	7-33	Α
Oct. 21	Т	*Sewanee (at Birmingham)	7-7	H
Oct. 28	L	Texas	10-19	A
Nov. 4	W	Pennsylvania	9-7	A
Nov. 10	W	*LSU (HC)	47-3	Н
Nov. 18	L	*Kentucky	0-6	Α
Nov. 25	W	*Georgia (at Montgomery)	10-6	H
Nov. 30	W	*Mississippi State (at Birmingham)	59-0	H
		TOTAL POINTS	300-81	

1923

Coach: Wallace Wade

Captain: Al Clemens Record: 7-2-1 (Southern Conference: 4-1-1, 2nd place)

DATE	W-L-T	OPPONENT	SCORE	SITE
Sept. 29	W	Union College	12-0	Н
Oct. 6	W	*Ole Miss	56-0	Н
Oct. 13	L	Syracuse	0-23	Α
Oct. 20	W	Sewanee (at Birmingham)	7-0	Н
Oct. 27	W	Spring Hill (at Mobile)	59-0	Α
Nov. 3	Т	*Georgia Tech	0-0	Α
Nov. 10	W	*Kentucky (HC)	16-8	Н
Nov. 16	W	*LSU (at Montgomery)	30-3	Н
Nov. 24	W	*Georgia (at Montgomery)	36-0	Н
Nov. 29	L	*Florida (at Birmingham)	6-16	Н
		TOTAL POINTS	222-50	

1924

Southern Conference Champions

Coach: Wallace Wade

Captain: A.T.S. "Pooley" Hubert

Record: 8-1-0 (Southern Conference: 5-0-0, 1st place)

DATE	W-L-T	OPPONENT	SCORE	SITE
Sept. 27	W	Union College	55-0	Н
Oct. 4	W	Furman	20-0	Α
Oct. 11	W	Mississippi College	55-0	Н
Oct. 18	W	*Sewanee (at Birmingham)	14-0	Н
Oct. 25	W	*Georgia Tech	14-0	Α
Nov. 1	W	*Ole Miss (at Montgomery)	61-0	Н
Nov. 8	W	*Kentucky (HC)	42-7	Н
Nov. 15	L	Centre College (at Birmingham)	0-17	Н
Nov. 27	W	*Georgia (at Birmingham)	33-0	Н
		TOTAL POINTS	294-24	

1925

NATIONAL CHAMPIONS

Southern Conference Champions

Coach: Wallace Wade Captain: Bruce Jones

Record: 10-0-0 (Southern Conference: 7-0-0, 1st place)

DATE	W-L-T	OPPONENT	SCORE	SITE
Sept. 26	W	Union College	53-0	Н
Oct. 2	W	Birmingham-Southern	50-7	<u>H</u>
Oct. 10	W	*LSU	42-0	A
Oct. 17	W	*Sewanee (at Birmingham)	27-0	<u>H</u>
Oct. 24	W	*Georgia Tech	7-0	A
Oct. 31	W	*Mississippi State (HC)	6-0	<u>H</u>
Nov. 7	W	*Kentucky (at Birmingham)	31-0	<u>H</u>
Nov. 14	W	*Florida (at Montgomery)	34-0	<u>H</u>
Nov. 26	W	*Georgia (at Birmingham)	27-0	<u>H</u>
ROSE BO	WL			
Jan. 1	W	Washington (at Pasadena, Calif.)	20-19	N
		TOTAL POINTS	297-26	

1926

NATIONAL CHAMPIONS

Southern Conference Champions

Coach: Wallace Wade

Captain: Emile "Red" Barnes Record: 9-0-1 (Southern Conference: 8-0-0, 1st place)

DATE	W-L-T	OPPONENT	SCORE	SITE
Sept. 24	W	Millsaps	54-0	<u>—</u>
Oct. 2	W	*Vanderbilt	19-7	A
Oct. 9	W	*Mississippi State (at Meridian, Miss.)	26-7	A
Oct. 16	W	*Georgia Tech	21-0	A
Oct. 23	W	*Sewanee (at Birmingham)	2-0	<u>—</u>
Oct. 30	W	*LSU (HC)	24-0	H
Nov. 6	W	*Kentucky (at Birmingham)	14-0	H
Nov. 13	W	*Florida (at Montgomery)	49-0	<u>—</u>
Nov. 25	W	*Georgia (at Birmingham)	33-6	H
ROSE BO	WL	-		
Jan. 1	Т	Stanford (at Pasadena, Calif.)	7-7	N
		TOTAL POINTS	249-27	

1927

Coach: Wallace Wade Captain: Freddie Pickhard

Record: 5-4-1 (Southern Conference: 3-4-1, 10th place)

DATE	W-L-T	OPPONENT	SCORE	SITE
Sept. 24	W	Millsaps	46-0	Н
Sept. 30	W	Southwestern Presbyterian	31-0	Н
Oct. 8	T	*LSU (at Birmingham)	0-0	Н
Oct. 15	L	*Georgia Tech	0-13	Α
Oct. 22	W	*Sewanee (at Birmingham)	24-0	Н
Oct. 29	W	*Mississippi State (HC)	13-7	Н
Nov. 5	W	*Kentucky (at Birmingham)	21-6	Н
Nov. 12	L	*Florida (at Montgomery)	6-13	Н
Nov. 24	L	†*Georgia (at Birmingham)	6-20	Н
Dec. 3	L	*Vanderbilt (at Birmingham)	7-14	Н
		TOTAL POINTS	154-73	


[†] First game played in Birmingham's Municipal Stadium (Legion Field)

1928

Coach: Wallace Wade Captain: Earle Smith

Record: 6-3-0 (Southern Conference: 6-2-0, 5th place)

DATE	W-L-T	OPPONENT	SCORE	SITE
Oct. 6	W	*Ole Miss	27-0	<u>H</u>
Oct. 13	W	*Mississippi State	46-0	Α
Oct. 20	L	*Tennessee (HC)	13-15	Н
Oct. 27	W	*Sewanee (at Birmingham)	42-12	Н
Nov. 3	L	Wisconsin	0-15	Α
Nov. 10	W	*Kentucky (at Montgomery)	14-0	Н
Nov. 17	L	*Georgia Tech	13-33	Α
Nov. 29	W	*Georgia (at Birmingham)	19-0	<u>H</u>
Dec. 8	W	*LSU (at Birmingham)	13-0	Н
		TOTAL POINTS	187-75	



Coach: Wallace Wade Captain: Billy Hicks Record: 6-3-0 (Southern Conference: 4-3-0, 11th place)

DATE	W-L-T	OPPONENT	SCORE	SITE
Sept. 28	W	†Mississippi College	55-0	Н
Oct. 5	W	*Ole Miss (HC)	22-7	Н
Oct. 12	W	Chattanooga	46-0	Н
Oct. 19	L	*Tennessee	0-6	Α
Oct. 26	W	*Sewanee (at Birmingham)	35-7	Н
Nov. 2	L	*Vanderbilt	0-13	А
Nov. 9	W	*Kentucky (at Montgomery)	24-13	Н
Nov. 16	W	*Georgia Tech	13-0	Α
Nov. 28	L	*Georgia (at Birmingham)	0-12	Н
		TOTAL POINTS	195-58	

[†] First game played at Denny Stadium

1930

NATIONAL CHAMPIONS **Southern Conference Champions**

Coach: Wallace Wade

Captain: Charles B. Clement Record: 10-0-0 (Southern Conference: 8-0-0, 1st place)

DATE	W-L-T	OPPONENT	SCORE	SITE
Sept. 27	W	Howard	43-0	H
Oct. 4	W	*Ole Miss	64-0	Н
Oct. 11	W	*Sewanee (at Birmingham)	25-0	Н
Oct. 18	W	*Tennessee (HC)	18-6	<u>H</u>
Oct. 25	W	*Vanderbilt (at Birmingham)	12-7	Н
Nov. 1	W	*Kentucky	19-0	Α
Nov. 8	W	*Florida	20-0	Α
Nov. 15	W	*LSU (at Montgomery)	33-0	Н
Nov. 27	W	*Georgia (at Birmingham)	13-0	Н
ROSE BO	WL			
Jan. 1	W	Washington State (at Pasadena, Calif.)	24-0	N
		TOTAL POINTS	271-13	

1931

Coach: Frank Thomas Captain: Joe Sharpe Record: 9-1-0 (Southern Conference: 7-1-0, 3rd place)

DATE	W-L-T	OPPONENT	SCORE	SITE
Sept. 26	W	Howard	42-0	Н
Oct. 3	W	*Ole Miss	55-6	Н
Oct. 10	W	*Mississippi State (at Meridian, Miss.)	53-0	Α
Oct. 17	L	*Tennessee	0-25	Α
Oct. 24	W	*Sewanee (at Birmingham)	33-0	Н
Oct. 31	W	*Kentucky (HC)	9-7	Н
Nov. 7	W	*Florida (at Birmingham)	41-0	Н
Nov. 14	W	*Clemson (at Montgomery)	74-7	Н
Nov. 26	W	*Vanderbilt	14-6	Α
Dec. 5	W	Chattanooga	39-0	А
		TOTAL POINTS	360-51	

1932

Coach: Frank Thomas Captain: John Cain

Record: 8-2-0 (Southern Conference: 5-2-0, 7th place)

DATE	VV-L-I	OPPONENT	SCORE	SIIE
Sept. 24	W	Southwestern Presbyterian	45-6	Н
Oct. 1	W	*Mississippi State (at Montgomery)	53-0	<u>H</u>
Oct. 8	W	George Washington	28-6	Α
Oct. 15	L	*Tennessee (at Birmingham)	3-7	Н
Oct. 22	W	*Ole Miss	24-13	Н
Oct. 29	W	*Kentucky	12-7	Α
Nov. 5	W	*Virginia Tech (HC)	9-6	Н
Nov. 12	L	*Georgia Tech	0-6	Α
Nov. 24	W	*Vanderbilt (at Birmingham)	20-0	<u>H</u>
Dec. 3	W	St. Mary's (Calif.)	6-0	Α
		TOTAL POINTS	200-51	

SEC Champions

Coach: Frank Thomas

Captain: Foy Leach Record: 7-1-1 (SEC: 5-0-1, 1st place)

DATE	W-L-T	OPPONENT	SCORE	SITE
Sept. 30	W	Oglethorpe	34-0	Н
Oct. 7	Т	*Ole Miss (at Birmingham)	0-0	H
Oct. 14	W	*Mississippi State	18-0	<u>H</u>
Oct. 21	W	*Tennessee	12-6	Α
Oct. 28	L	Fordham	0-2	A
Nov. 4	W	*Kentucky (at Birmingham)	20-0	Н
Nov. 11	W	Virginia Tech (HC)	27-0	Н
Nov. 18	W	*Georgia Tech	12-9	Α
Nov. 30	W	*Vanderbilt	7-0	A
		TOTAL POINTS	130-17	

1934

NATIONAL CHAMPIONS

SEC Champions

Coach: Frank Thomas

Captain: Bill Lee Record: 10-0-0 (SEC: 7-0-0, 1st place)

DATE	W-L-T	OPPONENT	SCORE	SITE
Sept. 29	W	Howard	24-0	Н
Oct. 5	W	*Sewanee (at Montgomery)	35-6	Н
Oct. 13	W	*Mississippi State	41-0	Н
Oct. 20	W	*Tennessee (at Birmingham)	13-6	Н
Oct. 27	W	*Georgia (at Birmingham)	26-6	Н
Nov. 3	W	*Kentucky	34-14	Α
Nov. 10	W	Clemson (HC)	40-0	Н
Nov. 17	W	*Georgia Tech	40-0	Α
Nov. 29	W	*Vanderbilt (at Birmingham)	34-0	Н
ROSE BO	WL			
Jan. 1	W	Stanford (at Pasadena, Calif.)	29-13	N
		TOTAL POINTS	316-45	

1935

Coach: Frank Thomas

Captain: James Walker Record: 6-2-1 (SEC: 4-2-0, 5th place)

DATE	W-L-T	OPPONENT	SCORE	SITE
Sept. 28	Т	Howard	7-7	Н
Oct. 5	W	George Washington	39-0	Α
Oct. 12	L	*Mississippi State	7-20	Н
Oct. 19	W	*Tennessee	25-0	Α
Oct. 26	W	*Georgia	17-7	Α
Nov. 2	W	*Kentucky (at Birmingham)	13-0	Н
Nov. 9	W	Clemson (HC)	33-0	Н
Nov. 16	W	*Georgia Tech (at Birmingham)	38-7	<u>H</u>
Nov. 28	L	*Vanderbilt	6-14	Α
		TOTAL POINTS	185-55	

1936

Coach: Frank Thomas

Captain: James "Bubber" Nesbit Record: 8-0-1 (SEC: 5-0-1, 2nd place)

DATE	W-L-T	OPPONENT	SCORE	SITE
Sept. 26	W	Howard	34-0	Н
Oct. 3	W	Clemson	32-0	Н
Oct. 10	W	*Mississippi State (HC)	7-0	Н
Oct. 17	Т	*Tennessee (at Birmingham)	0-0	Н
Oct. 24	W	Loyola of New Orleans	13-6	Α
Oct. 31	W	*Kentucky	14-0	А
Nov. 7	W	*(14) Tulane (10) (at Birmingham)	34-7	Н
Nov. 14	W	*(4) Georgia Tech	20-16	Α
Nov. 25	W	*(3) Vanderbilt (at Birmingham)	14-6	Н
		TOTAL POINTS	168-35	

1937

SEC Champions

Coach: Frank Thomas Captain: Leroy Monsky

Record: 9-1-0 (SEC: 6-0-0, 1st place)

	-	• •		
DATE	W-L-T	OPPONENT	SCORE	SITE
Sept. 25	W	Howard	41-0	Н
Oct. 2	W	*Sewanee (at Birmingham)	65-0	Н
Oct. 9	W	South Carolina	20-0	Н
Oct. 16	W	*Tennessee	14-7	Α
Oct. 23	W	(2) George Washington	19-0	Α
Oct. 30	W	*(3) Kentucky (HC)	41-0	Н
Nov. 6	W	*(2) Tulane (19)	9-6	А
Nov. 13	W	*(3) Georgia Tech (at Birmingham)	7-0	Н
Nov. 25	W	*(4) Vanderbilt (12)	9-7	Α
ROSE BO	WL			
Jan. 1	L	(4) California (2) (at Pasadena, Calif.)	0-13	N
		TOTAL POINTS	225-33	

1938

Coach: Frank Thomas Captain: Lew Bostick

Record: 7-1-1 (SEC: 4-1-1, t-2nd place)

DATE	W-L-T	OPPONENT	SCORE	SITE
Sept. 24	W	Southern California	19-7	Α
Oct. 1	W	Howard	34-0	Н
Oct. 8	W	North Carolina State (HC)	14-0	Н
Oct. 15	L	*Tennessee (at Birmingham)	0-13	Н
Oct. 22	W	*Sewanee	32-0	Н
Oct. 29	W	*(18) Kentucky	26-6	Α
Nov. 5	W	*(15) Tulane (at Birmingham)	3-0	Н
Nov. 12	T	*(16) Georgia Tech	14-14	Α
Nov. 24	W	*Vanderbilt (at Birmingham)	7-0	Н
		TOTAL POINTS	149-40	

1939

Coach: Frank Thomas

Captain: Carey Cox Record: 5-3-1 (SEC: 2-3-1, 8th place)

DATE	W-L-T	OPPONENT	SCORE	SITE
Sept. 30	W	Howard	21-0	Н
Oct. 7	W	Fordham	7-6	Α
Oct. 14	W	Mercer	20-0	Н
Oct. 21	L	*(8) Tennessee (5)	0-21	Α
Oct. 28	W	*(20) Mississippi State (HC)	7-0	Н
Nov. 4	T	*(19) Kentucky (15) (at Birmingham)	7-7	Н
Nov. 11	L	*(20) Tulane (7)	0-13	A
Nov. 18	L	*Georgia Tech (at Birmingham)	0-6	Н
Nov. 30	W	*Vanderbilt	39-0	Α
		TOTAL POINTS	101-53	

1940

Coach: Frank Thomas Captain: Harold Newman Record: 7-2-0 (SEC: 4-2-0, 4th place)

DATE	W-L-T	OPPONENT	SCORE	SITE
Sept. 27	W	#Spring Hill (Nt) (at Mobile)	26-0	A
Oct. 5	W	Mercer	20-0	Н
Oct. 12	W	Howard	31-0	Н
Oct. 19	L	*Tennessee (5) (at Birmingham)	12-27	Н
Nov. 2	W	*Kentucky	25-0	Α
Nov. 9	W	*Tulane (at Birmingham)	13-6	Н
Nov. 16	W	*(14) Georgia Tech	14-13	Α
Nov. 23	W	*(17) Vanderbilt (at Birmingham)	25-21	Н
Nov. 30	L	*(17) Mississippi State (11) (HC)	0-13	Н
		TOTAL POINTS	166-80	

- First night game in Alabama football history.

NATIONAL CHAMPIONS Coach: Frank Thomas Captain: John Wyhonic

Record: 9-2-0 (SEC: 5-2-0, 3rd place)

DATE	W-L-T	OPPONENT	SCORE	SITE
Sept. 27	W	Southwestern Louisiana	47-6	Н
Oct. 4	L	*Mississippi State	0-14	Н
Oct. 11	W	Howard (at Birmingham)	61-0	Н
Oct. 18	W	*Tennessee	9-2	Α
Oct. 25	W	*Georgia (at Birmingham)	27-14	Н
Nov. 1	W	*(15) Kentucky (HC)	30-0	Н
Nov. 8	W	*(13) Tulane (14)	19-14	Α
Nov. 15	W	*(9) Georgia Tech (at Birmingham)	20-0	Н
Nov. 22	L	*(7) Vanderbilt	0-7	Α
Nov. 28	W	(18) Miami (Nt)	21-7	Α
COTTON	BOWL			
Jan. 1	W	(20) Texas A&M (9) (at Dallas, Texas)	29-21	N
		TOTAL POINTS	263-85	

1942

Coach: Frank Thomas

Captain: Joe Domnanovich Record: 8-3-0 (SEC: 4-2-0, 5th place)

DATE	W-L-T	OPPONENT	SCORE	SITE
Sept. 25	W	Southestern Louisiana (Nt) (at Montgomery)	54-0	Н
Oct. 3	W	*Mississippi State	21-6	Н
Oct. 10	W	Pensacola N.A.S. (at Mobile)	27-0	Н
Oct. 17	W	*(4) Tennessee (15) (at Birmingham)	8-0	Н
Oct. 24	W	*(3) Kentucky	14-0	Α
Oct. 31	L	*(3) Georgia (2)	10-21	Α
Nov. 7	W	(8) South Carolina (HC)	29-0	Н
Nov. 14	L	*(5) Georgia Tech (2)	0-7	Α
Nov. 21	W	*(9) Vanderbilt (at Birmingham)	27-7	Н
Nov. 28	L	(7) Georgia Pre-Flight (at Birmingham)	19-35	Н
ORANGE	BOWL			
Jan. 1	W	(10) Boston College (8) (at Miami, Fla.)	37-21	N
		TOTAL POINTS	246-97	

1943

NO TEAM - World War II

1944

Coach: Frank Thomas Captain: Game Captains Record: 5-2-2 (SEC: 3-1-2, 4th place)

DATE	W-L-T	OPPONENT	SCORE	SITE
Sept. 30	Т	*LSU (Nt)	27-27	Α
Oct. 7	W	Howard (at Birmingham)	63-7	Н
Oct. 14	W	Millsaps	55-0	<u>H</u>
Oct. 21	T	*Tennessee (17)	0-0	Α
Oct. 27	W	*Kentucky (Nt) (at Montgomery)	41-0	Н
Nov. 4	L	*(19) Georgia (at Birmingham)	7-14	Н
Nov. 11	W	*Ole Miss (at Mobile)	34-6	Н
Nov. 18	W	*Mississippi State (16) (HC)	19-0	Н
SUGAR B	OWL			
Jan. 1	L	Duke (11) (at New Orleans, La.)	26-29	N
		TOTAL POINTS	272-83	

1945

SEC Champions

Coach: Frank Thomas Captain: Game Captains Record: 10-0-0 (SEC: 6-0-0, 1st place)

DATE	W-L-T	OPPONENT	SCORE	SITE
Sept. 29	W	Keesler A.A.F. (at Biloxi, Miss.)	21-0	Α
Oct. 6	W	*LSU (Nt)	26-7	Α
Oct. 13	W	(7) South Carolina (at Montgomery)	55-0	Н
Oct. 20	W	*(6) Tennessee (at Birmingham)	25-7	Н
Oct. 27	W	*(6) Georgia (at Birmingham)	28-14	Н
Nov. 3	W	*(4) Kentucky (at Louisville, Ky.)	60-19	Α
Nov. 17	W	*(3) Vanderbilt	71-0	Α
Nov. 24	W	(3) Pensacola N.A.S.	55-6	Н
Dec. 1	W	*(3) Mississippi State (HC)	55-13	Н
ROSE BO	WL			
Jan. 1	W	(3) Southern California (11) (at Pasadena, Calif.)	34-14	N
		TOTAL POINTS	430-80	

1946

Coach: Frank Thomas Captain: Game Captains

Record: 7-4-0 (SEC: 4-3-0, 6th place)

DATE	W-L-T	OPPONENT	SCORE	SITE
Sept. 20	W	Furman (at Birmingham)	26-7	Н
Sept. 28	W	*Tulane	7-6	Α
Oct. 5	W	South Carolina	14-6	Α
Oct. 12	W	(6) Southwestern Louisiana	54-0	Н
Oct. 19	L	*(7) Tennessee (9)	0-12	Α
Oct. 26	W	*(11) Kentucky (at Montgomery)	21-7	Н
Nov. 2	L	*(15) Georgia (5)	0-14	Α
Nov. 9	L	*LSU (19)	21-31	Α
Nov. 16	W	*Vanderbilt (at Birmingham)	12-7	Н
Nov. 23	L	Boston College	7-13	Α
Nov. 30	W	*Mississippi State (19) (HC)	24-7	Н
		TOTAL POINTS	186-110	

1947

Coach: Harold "Red" Drew

Captain: John Wozniak Record: 8-3-0 (SEC: 5-2-0, 3rd place)

DATE	W-L-T	OPPONENT	SCORE	SITE
Sept. 20	W	Southern Miss (Nt) (at Birmingham)	34-7	Н
Sept. 27	L	*Tulane	20-21	Α
Oct. 4	L	*Vanderbilt	7-14	Α
Oct. 11	W	Duquesne	26-0	Н
Oct. 18	W	*Tennessee (at Birmingham)	10-0	<u>H</u>
Oct. 25	W	*Georgia	17-7	Α
Nov. 1	W	*(18) Kentucky (13)	13-0	Α
Nov. 15	W	*(14) Georgia Tech (6) (at Birmingham)	14-7	<u>H</u>
Nov. 22	W	*(8) LSU (HC)	41-12	Н
Nov. 29	W	(6) Miami	21-6	A
SUGAR B	OWL			
Jan. 1	L	(6) Texas (5) (at New Orleans, La.)	7-27	N
		TOTAL POINTS	210-101	

1948

Coach: Harold "Red" Drew Captain: Ray Richeson

Record: 6-4-1 (SEC: 4-4-1, 6th place)

DATE	W-L-T	OPPONENT	SCORE	SITE
Sept. 25	L	*Tulane	14-21	Α
Oct. 2	T	*Vanderbilt (at Mobile)	14-14	Н
Oct. 8	W	Duquesne (Nt)	48-6	<u>H</u>
Oct. 16	L	*Tennessee	6-21	Α
Oct. 23	W	*Mississippi State	10-7	Α
Oct. 30	L	*Georgia (18) (at Birmingham)	0-35	<u>H</u>
Nov. 6	W	Southern Miss	27-0	Н
Nov. 13	W	*Georgia Tech (11)	14-12	Α
Nov. 20	L	*LSU	6-26	Α
Nov. 27	W	*Florida (HC)	34-28	<u>H</u>
Dec. 4	W	*Auburn (at Birmingham)	55-0	N
		TOTAL POINTS	228-170	

Coach: Harold "Red" Drew Captain: Doug Lockridge

Record: 6-3-1 (SEC: 4-3-1, 6th place)

DATE	W-L-T	OPPONENT	SCORE	SITE
Sept. 24	L	*Tulane (at Mobile)	14-28	Н
Oct. 1	L	*Vanderbilt	7-14	Α
Oct. 7	W	Duquesne (Nt)	48-8	Н
Oct. 15	Т	*Tennessee (at Birmingham)	7-7	Н
Oct. 22	W	*Mississippi State (HC)	35-6	Н
Oct. 29	W	*Georgia	14-7	Α
Nov. 12	W	*Georgia Tech (at Birmingham)	20-7	Н
Nov. 19	W	Southern Miss	34-26	Н
Nov. 26	W	*Florida	35-13	Α
Dec. 3	L	*Auburn (at Birmingham)	13-14	N
		TOTAL POINTS	227-130	

1950

Coach: Harold "Red" Drew Captain: Mike Mizerany

Record: 9-2-0 (SEC: 6-2-0, 3rd place)

DATE	W-L-T	OPPONENT	SCORE	SITE
Sept. 23	W	Chattanooga (at Birmingham)	27-0	Н
Sept. 30	W	*Tulane	26-14	Α
Oct. 7	L	*Vanderbilt (at Mobile)	22-27	Н
Oct. 13	W	Furman (Nt)	34-6	Н
Oct. 21	L	*Tennessee (18)	9-14	Α
Oct. 28	W	*Mississippi State (HC)	14-7	Н
Nov. 4	W	*Georgia (at Birmingham)	14-7	Н
Nov. 11	W	Southern Miss	53-0	Н
Nov. 18	W	*Georgia Tech	54-19	Α
Nov. 25	W	*(17) Florida (at Jacksonville, Fla.)	41-13	Α
Dec. 2	W	*(16) Auburn (at Birmingham)	34-0	N
		TOTAL POINTS	328-107	

1951

Coach: Harold "Red" Drew

Captain: Jack Brown Record: 5-6-0 (SEC: 3-5-0, t-7th place)

DATE	W-L-T	OPPONENT	SCORE	SITE
Sept. 21	W	(9) Delta State (Nt) (at Montgomery)	89-0	Н
Sept. 29	L	*(9) LSU (Nt) (at Mobile)	7-13	Н
Oct. 6	L	*Vanderbilt (Nt)	20-22	Α
Oct. 12	L	Villanova (Nt)	18-41	Н
Oct. 20	L	*Tennessee (2) (at Birmingham)	13-27	Н
Oct. 27	W	*Mississippi State	7-0	Α
Nov. 3	W	*Georgia	16-14	Α
Nov. 10	W	Southern Miss	40-7	Н
Nov. 17	L	*Georgia Tech (7) (at Birmingham)	7-27	Н
Nov. 24	L	*Florida (HC)	21-30	Н
Dec. 1	W	*Auburn (at Birmingham)	25-7	N
		TOTAL POINTS	263-188	

1952

Coach: Harold "Red" Drew Captain: Bobby Wilson

Record: 10-2-0 (SEC: 4-2-0, 4th place)

DATE	W-L-T	OPPONENT	SCORE	SITE
Sept. 19	W	Southern Miss (Nt) (at Montgomery)	20-6	Н
Sept. 27	W	*LSU (Nt)	21-20	Α
Oct. 3	W	Miami (Nt)	21-7	Α
Oct. 11	W	(18) Virginia Tech	33-0	Н
Oct. 18	L	*(18) Tennessee	0-20	Α
Oct. 25	W	*Mississippi State (HC)	42-19	Н
Nov. 1	W	*(19) Georgia (at Birmingham)	34-19	Н
Nov. 8	W	(16) Chattanooga	42-28	Н
Nov. 15	L	*(12) Georgia Tech (2)	3-7	Α
Nov. 22	W	(14) Maryland (8) (at Mobile)	27-7	Н
Nov. 29	W	*(8) Auburn (at Birmingham)	21-0	N
ORANGE	BOWL			
Jan. 1	W	(9) Syracuse (14) (at Miami, Fla.)	61-6	N
		TOTAL POINTS	325-139	

1953

SEC Champions

Coach: Harold "Red" Drew Captain: Bud Willis

Record: 6-3-3 (SEC: 4-0-3, 1st place)

	•			
DATE	W-L-T	OPPONENT	SCORE	SITE
Sept. 18	L	(5) Southern Miss (Nt) (at Montgomery)	19-25	Н
Sept. 26	Т	*(5) LSU (Nt) (at Mobile)	7-7	Н
Oct. 3	W	*Vanderbilt (Nt)	21-12	Α
Oct. 10	W	Tulsa	41-13	Н
Oct. 17	T	*Tennessee (at Birmingham)	0-0	Н
Oct. 24	T	*Mississippi State (HC)	7-7	Н
Oct. 31	W	*Georgia	33-12	Α
Nov. 7	W	(20) Chattanooga	21-14	Н
Nov. 14	W	*Georgia Tech (5) (at Birmingham)	13-6	Н
Nov. 21	L	(11) Maryland (2)	0-21	Α
Nov. 28	W	*Auburn (16) (at Birmingham)	10-7	N
COTTON	BOWL			
Jan. 1	L	(13) Rice (6) (at Dallas, Texas)	6-28	N
		TOTAL POINTS	178-152	

1954

Coach: Harold "Red" Drew

Captain: Sid Youngleman Record: 4-5-2 (SEC: 3-3-2, 8th place)

DATE	W-L-T	OPPONENT	SCORE	SITE
Sept. 17	L	(14) Southern Miss (Nt) (at Montgomery)	2-7	Н
Sept. 25	W	*LSU (Nt)	12-0	Α
Oct. 2	W	*Vanderbilt (Nt) (at Mobile)	28-14	Н
Oct. 9	W	Tulsa	40-0	Н
Oct. 16	W	*Tennessee	27-0	Α
Oct. 23	L	*Mississippi State (HC)	7-12	Н
Oct. 30	Т	*Georgia (at Birmingham)	0-0	Н
Nov. 6	T	*Tulane	0-0	Α
Nov. 13	L	*Georgia Tech	0-20	Α
Nov. 19	L	Miami (16) (Nt)	7-23	Α
Nov. 27	L	*Auburn (15) (at Birmingham)	0-28	N
		TOTAL POINTS	123-104	

1955

Coach: J.B. "Ears" Whitworth Captain: Nick Germanos

Record: 0-10-0 (SEC: 0-7-0, 12th place)

DATE W-L-T OPPONENT SCORE SITE Sept. 24 Rice (13) (Nt) 0-20 Α Oct. 1 *Vanderbilt (Nt) 6-21 Α Н Oct. 8 TCU (8) 0-21 Oct. 15 *Tennessee (at Birmingham) 0-20 Н Oct. 22 *Mississippi State (HC) 7-26 Н Α Oct. 29 *Georgia 14-35 Nov. 5 *Tulane (at Mobile) 7-27 Н Nov. 12 *Georgia Tech (11) (at Birmingham) 2-26 Н Nov. 18 Miami (Nt) 12-34 Α Nov. 26 *Auburn (10) (at Birmingham) 0-26 Ν TOTAL POINTS 48-256

1956

Coach: J.B. "Ears" Whitworth

Captains: Jim Cunningham, Wes Thompson Record: 2-7-1 (SEC: 2-5-0, 9th place)

DATE	W-L-T	OPPONENT	SCORE	SITE
Sept. 22	L	Rice (Nt)	13-20	Α
Oct. 6	L	*(t18) Vanderbilt (Nt) (at Mobile)	7-32	Н
Oct. 13	L	TCU (4)	6-23	Н
Oct. 20	L	*Tennessee (7)	0-24	Α
Oct. 27	W	*Mississippi State (HC)	13-12	Н
Nov. 3	L	*Georgia (at Birmingham)	13-16	Н
Nov. 10	W	*Tulane	13-7	Α
Nov. 17	L	*Georgia Tech (4)	0-27	Α
Nov. 24	T	Southern Miss	13-13	Н
Dec. 1	L	*Auburn (at Birmingham)	7-34	N
		TOTAL POINTS	85-208	

Coach: J.B. "Ears" Whitworth Captains: Jim Loflin, Clay Walls Record: 2-7-1 (SEC: 1-6-1, 11th place)

DATE	W-L-T	OPPONENT	SCORE	SITE
Sept. 28	L	*LSU (Nt)	0-28	Α
Oct. 5	T	*Vanderbilt (Nt)	6-6	Α
Oct. 12	L	TCU (Nt)	0-28	Α
Oct. 19	L	*Tennessee (at Birmingham)	0-14	Н
Oct. 26	L	*Mississippi State (HC)	13-25	Н
Nov. 2	W	*Georgia	14-13	Α
Nov. 9	L	*Tulane (at Mobile)	0-7	Н
Nov. 16	L	*Georgia Tech (at Birmingham)	7-10	Н
Nov. 23	W	Southern Miss	29-2	Н
Nov. 30	L	*Auburn (1) (at Birmingham)	0-40	N
		TOTAL POINTS	69-173	

1958

Coach: Paul W. "Bear" Bryant Captains: Dave Sington, Bobby Smith Record: 5-4-1 (SEC: 3-4-1, t-6th place)

DATE	W-L-T	OPPONENT	SCORE	SITE
Sept. 27	L	*LSU (15) (Nt) (at Mobile)	3-13	Н
Oct. 4	T	*Vanderbilt (20) (Nt) (at Birmingham)	0-0	Н
Oct. 11	W	Furman (Nt)	29-6	<u>H</u>
Oct. 18	L	*Tennessee	7-14	Α
Oct. 25	W	*Mississippi State (19)	9-7	Α
Nov. 1	W	*Georgia (HC)	12-0	Н
Nov. 8	L	*Tulane (Nt)	7-13	Α
Nov. 15	W	*Georgia Tech (20)	17-8	Α
Nov. 22	W	Memphis	14-0	Н
Nov. 29	L	*Auburn (2) (at Birmingham)	8-14	N
		TOTAL POINTS	106-75	

1959

Coach: Paul W. "Bear" Bryant Captains: Marlin Dyess, Jim Blevins Record: 7-2-2 (SEC: 4-1-2, 4th place)

DATE	W-L-T	OPPONENT	SCORE	SITE
Sept. 19	L	*Georgia	3-17	Α
Sept. 26	W	Houston (Nt)	3-0	Α
Oct. 3	T	*Vanderbilt (Nt)	7-7	Α
Oct. 10	W	Chattanooga	13-0	Н
Oct. 17	T	*Tennessee (14) (at Birmingham)	7-7	Н
Oct. 31	W	*Mississippi State (HC)	10-0	Н
Nov. 7	W	*Tulane (Nt) (at Mobile)	19-7	Н
Nov. 14	W	*Georgia Tech (15) (at Birmingham)	9-7	Н
Nov. 21	W	(17) Memphis	14-7	Н
Nov. 28	W	*(19) Auburn (11) (at Birmingham)	10-0	N
LIBERTY	BOWL			
Dec. 19	L	(10) Penn State (12) (at Philadelphia, Pa.)	0-7	N
		TOTAL POINTS	95-59	

1960

Coach: Paul W. "Bear" Bryant Captains: Leon Fuller, Bobby Boylston Record: 8-1-2 (SEC: 5-1-1, 3rd place)

DATE	W-L-T	OPPONENT	SCORE	SITE
Sept. 17	W	*Georgia (13) (at Birmingham)	21-6	Н
Sept. 24	Т	*(5) Tulane (Nt)	6-6	Α
Oct. 1	W	*(15) Vanderbilt (Nt) (at Birmingham)	21-0	Н
Oct. 15	L	*(t15) Tennessee	7-20	Α
Oct. 22	W	Houston (HC)	14-0	<u>H</u>
Oct. 29	W	*Mississippi State	7-0	Α
Nov. 5	W	Furman	51-0	Н
Nov. 12	W	*Georgia Tech	16-15	Α
Nov. 19	W	(18) Tampa	34-6	<u>H</u>
Nov. 26	W	*(t17) Auburn (8) (at Birmingham)	3-0	N
BLUEBON	NNET BO	NL		
Dec. 17	Т	(9) Texas (at Houston, Texas)	3-3	N
		TOTAL POINTS	183-56	

1961

NATIONAL CHAMPIONS SEC Champions

Coach: Paul W. "Bear" Bryant Captains: Pat Trammell, Billy Neighbors Record: 11-0-0 (SEC: 7-0-0, 1st place)

DATE	W-L-T	OPPONENT	SCORE	SITE
Sept. 23	W	*(3) Georgia	32-6	Α
Sept. 30	W	*(4) Tulane (Nt) (at Mobile)	9-0	<u>H</u>
Oct. 7	W	*(4) Vanderbilt (Nt)	35-6	Α
Oct. 14	W	(3) North Carolina State	26-7	Н
Oct. 21	W	*(5) Tennessee (at Birmingham)	34-3	Н
Oct. 28	W	(4) Houston (Nt)	17-0	Α
Nov. 4	W	*(4) Mississippi State (HC)	24-0	Н
Nov. 11	W	(2) Richmond	66-0	Н
Nov. 18	W	*(2) Georgia Tech (at Birmingham)	10-0	<u>H</u>
Dec. 2	W	*(1) Auburn (at Birmingham)	34-0	N
SUGAR B	OWL			
Jan. 1	W	(1) Arkansas (9) (at New Orleans, La.)	10-3	N
		TOTAL POINTS	297-25	

1962

Coach: Paul W. "Bear" Bryant Captains: Lee Roy Jordan, Jimmy Sharpe Record: 10-1-0 (SEC: 6-1-0, 2nd place)

DATE	W-L-T	OPPONENT	SCORE	SITE
Sept. 22	W	*(3) Georgia (Nt) (at Birmingham)	35-0	Н
Sept. 28	W	*(1) Tulane (Nt)	44-6	А
Oct. 6	W	*(2) Vanderbilt (Nt) (at Birmingham)	17-7	Н
Oct. 13	W	(1) Houston	14-3	Н
Oct. 20	W	*(2) Tennessee	27-7	А
Oct. 27	W	(2) Tulsa	35-6	Н
Nov. 3	W	*(2) Mississippi State	20-0	А
Nov. 10	W	(3) Miami (HC)	36-3	Н
Nov. 17	L	*(1) Georgia Tech	6-7	А
Dec. 1	W	*(5) Auburn (at Birmingham)	38-0	N
ORANGE	BOWL			-
Jan. 1	W	(5) Oklahoma (8) (at Miami, Fla.)	17-0	N
		TOTAL POINTS	289-39	

1963

Coach: Paul W. "Bear" Bryant Captains: Benny Nelson, Steve Allen Record: 9-2-0 (SEC: 6-2-0, 3rd place)

DATE	W-L-T	OPPONENT	SCORE	SITE
Sept. 21	W	*(3) Georgia	32-7	Α
Sept. 28	W	*(2) Tulane (Nt) (at Mobile)	28-0	<u>H</u>
Oct. 5	W	*(2) Vanderbilt (Nt)	21-6	Α
Oct. 12	L	*(3) Florida	6-10	Н
Oct. 19	W	*(9) Tennessee (at Birmingham)	35-0	Н
Oct. 26	W	(6) Houston	21-13	Н
Nov. 2	W	*(7) Mississippi State (HC)	20-19	Н
Nov. 16	W	*(7) Georgia Tech (at Birmingham)	27-11	Н
Nov. 30	L	*(6) Auburn (9) (at Birmingham)	8-10	N
Dec. 7	W	(8) Miami	17-12	Α
SUGAR B	OWL			
Jan. 1	W	(8) Ole Miss (7) (at New Orleans, La.)	12-7	N
		TOTAL POINTS	227-95	

RECORDS



1964

NATIONAL CHAMPIONS SEC Champions

Coach: Paul W. "Bear" Bryant Captains: Joe Namath, Ray Ogden Record: 10-1-0 (SEC: 8-0-0, 1st place)

DATE	W-L-T	OPPONENT	SCORE	SITE
Sept. 19	W	*(6) Georgia (Nt)	31-3	Н
Sept. 26	W	*(6) Tulane (Nt) (at Mobile)	36-6	Н
Oct. 3	W	*(4) Vanderbilt (Nt) (at Birmingham)	24-0	Н
Oct. 10	W	(3) North Carolina State	21-0	Н
Oct. 17	W	*(3) Tennessee	19-8	Α
Oct. 24	W	*(3) Florida (9) (HC)	17-14	Н
Oct. 31	W	*(3) Mississippi State (Nt) (at Jackson, Miss.)	23-6	Α
Nov. 7	W	*(3) LSU (8) (at Birmingham)	17-9	Н
Nov. 14	W	(2) Georgia Tech (10)	24-7	Α
Nov. 26	W	*(2) Auburn (at Birmingham)	21-14	N
ORANGE	BOWL			
Jan. 1	L	(1) Texas (5) (Nt) (at Miami, Fla.)	17-21	N
		TOTAL POINTS	250-88	

1965

NATIONAL CHAMPIONS SEC Champions

Coach: Paul W. "Bear" Bryant Captains: Steve Sloan, Paul Crane Record: 9-1-1 (SEC: 6-1-1, 1st place)

DATE	W-L-T	OPPONENT	SCORE	SITE
Sept. 18	L	*(5) Georgia	17-18	Α
Sept. 25	W	*Tulane (Nt) (at Mobile)	27-0	Н
Oct. 2	W	*Ole Miss (Nt) (at Birmingham)	17-16	Н
Oct. 9	W	*Vanderbilt (Nt)	22-7	Α
Oct. 16	T	*Tennessee (at Birmingham)	7-7	Н
Oct. 23	W	Florida State (HC)	21-0	Н
Oct. 30	W	*(10) Mississippi State (Nt) (at Jackson, Miss.)	10-7	A
Nov. 6	W	*(5) LSU	31-7	Α
Nov. 13	W	(5) South Carolina	35-14	Н
Nov. 27	W	*(5) Auburn (at Birmingham)	30-3	N
ORANGE	BOWL			
Jan. 1	W	(4) Nebraska (3) (Nt) (at Miami, Fla.)	39-28	N
		TOTAL POINTS	256-107	

1966

SEC Champions

Coach: Paul W. "Bear" Bryant Captains: Ray Perkins, Richard Cole Record: 11-0-0 (SEC: 6-0-0, t-1st place)

DATE	W-L-T	OPPONENT	SCORE	SITE
Sept. 24	W	(3) Louisiana Tech (Nt) (at Birmingham)	34-0	Н
Oct. 1	W	*(3) Ole Miss (Nt) (at Jackson, Miss.)	17-7	А
Oct. 8	W	(4) Clemson	26-0	Н
Oct. 15	W	*(3) Tennessee	11-10	Α
Oct. 22	W	*(4) Vanderbilt (at Birmingham)	42-6	Н
Oct. 29	W	*(4) Mississippi State	27-14	Н
Nov. 5	W	*(4) LSU (at Birmingham)	21-0	Н
Nov. 12	W	(3) South Carolina (HC)	24-0	Н
Nov. 26	W	(3) Southern Miss (at Mobile)	34-0	Н
Dec. 3	W	*(3) Auburn (at Birmingham)	31-0	N
SUGAR B	OWL			
Jan. 2	W	(3) Nebraska (6) (at New Orleans, La.)	34-7	N
		TOTAL POINTS	301-44	

1967

Coach: Paul W. "Bear" Bryant Captains: Ken Stabler, Bobby Johns Record: 8-2-1 (SEC: 5-1-0, 2nd place)

DATE	W-L-T	OPPONENT	SCORE	SITE
Sept. 23	T	(2) Florida State (Nt) (at Birmingham)	37-37	Н
Sept. 30	W	(9) Southern Miss (Nt) (at Mobile)	25-3	Н
Oct. 7	W	*(9) Ole Miss (at Birmingham)	21-7	Н
Oct. 14	W	*(7) Vanderbilt (Nt)	35-21	Α
Oct. 21	L	*(6) Tennessee (7) (at Birmingham)	13-24	Н
Oct. 28	W	Clemson	13-10	А
Nov. 4	W	*Mississippi State (HC)	13-0	Н
Nov. 11	W	*LSU (Nt)	7-6	Α
Nov. 18	W	South Carolina	17-0	Н
Dec. 2	W	*(8) Auburn (at Birmingham)	7-3	N
COTTON	BOWL			
Jan. 1	L	(8) Texas A&M (at Dallas, Texas)	16-20	N
		TOTAL POINTS	204-131	

Coach: Paul W. "Bear" Bryant Captains: Mike Hall, Donnie Sutton Record: 8-3-0 (SEC: 4-2-0, t-3rd place)

DATE	W-L-T	OPPONENT	SCORE	SITE
Sept. 21	W	(7) Virginia Tech (Nt) (at Birmingham)	14-7	Н
Sept. 28	W	(7) Southern Miss (at Mobile)	17-14	Н
Oct. 5	L	*(11) Ole Miss (at Jackson, Miss.)	8-10	Α
Oct. 12	W	*Vanderbilt	31-7	Н
Oct. 19	L	*Tennessee (8)	9-10	Α
Oct. 26	W	Clemson	21-14	Н
Nov. 2	W	*Mississippi State (HC)	20-13	Н
Nov. 9	W	*(20) LSU (at Birmingham)	16-7	Н
Nov. 16	W	(16) Miami (Nt)	14-6	Α
Nov. 30	W	*(15) Auburn (18) (at Birmingham)	24-16	N
GATOR B	OWL			
Dec. 28	Ĺ	(12) Missouri (16) (at Jacksonville, Fla.)	10-35	N
		TOTAL POINTS	184-139	

1969

Coach: Paul W. "Bear" Bryant Captains: Danny Ford, Alvin Samples Record: 6-5-0 (SEC: 2-4-0, 8th place)

DATE	W-L-T	OPPONENT	SCORE	SITE
Sept. 20	W	(13) Virginia Tech	17-13	Α
Sept. 27	W	(15) Southern Miss (Nt)	63-14	Н
Oct. 4	W	*(15) Ole Miss (20) (Nt) (at Birmingham)	33-32	Н
Oct. 11	L	*(13) Vanderbilt (Nt)	10-14	Α
Oct. 18	L	*(20) Tennessee (7) (at Birmingham)	14-41	<u>H</u>
Oct. 25	W	Clemson	38-13	Α
Nov. 1	W	*Mississippi State (Nt) (at Jackson, Miss.)	23-19	Α
Nov. 8	L	*LSU (12) (Nt)	15-20	Α
Nov. 15	W	Miami (HC)	42-6	Н
Nov. 29	L	*Auburn (12) (at Birmingham)	26-49	N
LIBERTY	BOWL			
Dec. 13	L	Colorado (at Memphis, Tenn.)	33-47	N
		TOTAL POINTS	314-268	

1970

Coach: Paul W. "Bear" Bryant Captains: Danny Gilbert, Dave Brungard Record: 6-5-1 (SEC: 3-4-0, t-7th place)

DATE	W-L-T	OPPONENT	SCORE	SITE
Sept. 12	L	(16) So. California (3) (Nt) (at Birmingham)	21-42	Н
Sept. 19	W	Virginia Tech (Nt) (at Birmingham)	51-18	Н
Sept. 26	W	*Florida (13)	46-15	Н
Oct. 3	L	*(17) Ole Miss (7) (Nt) (at Jackson, Miss.)	23-48	Α
Oct. 10	W	*Vanderbilt	35-11	Н
Oct. 17	L	*Tennessee (14)	0-24	Α
Oct. 24	W	Houston (15)	30-21	Α
Oct. 31	W	*Mississippi State (HC)	35-6	Н
Nov. 7	L	*(19) LSU (11) (at Birmingham)	9-14	Н
Nov. 14	W	Miami (Nt)	32-8	Α
Nov. 28	L	*Auburn (11) (at Birmingham)	28-33	N
BLUEBON	NNET BOV	VL		
Dec. 31	Т	Oklahoma (20) (Nt) (at Houston, Texas)	24-24	N
		TOTAL POINTS	334-264	

1971

SEC Champions

Coach: Paul W. "Bear" Bryant Captains: Johnny Musso, Robin Parkhouse Record: 11-1-0 (SEC: 7-0-0, 1st place)

DATE	W-L-T	OPPONENT	SCORE	SITE
Sept. 10	W	(16) Southern California (5) (Nt)	17-10	Α
Sept. 18	W	(9) Southern Miss	42-6	Н
Sept. 25	W	*(8) Florida	38-0	Α
Oct. 2	W	*(7) Ole Miss (at Birmingham)	40-6	Н
Oct. 9	W	*(6) Vanderbilt (Nt)	42-0	Α
Oct. 16	W	*(4) Tennessee (14) (at Birmingham)	32-15	Н
Oct. 23	W	(4) Houston	34-20	Н
Oct. 30	W	*(4) Mississippi State (Nt) (at Jackson, Miss.)	41-10	Α
Nov. 6	W	*(4) LSU (18) (Nt)	14-7	Α
Nov. 13	W	(4) Miami (HC)	31-3	<u>H</u>
Nov. 27	W	*(3) Auburn (5) (at Birmingham)	31-7	N
ORANGE	BOWL			
Jan. 1	L	(2) Nebraska (1) (Nt) (at Miami, Fla.)	6-38	N
		TOTAL POINTS	368-122	

1972

SEC Champions

Coach: Paul W. "Bear" Bryant Captains: Terry Davis, John Mitchell Record: 10-2-0 (SEC: 7-1-0, 1st place)

DATE	W-L-T	OPPONENT	SCORE	SITE
Sept. 9	W	(7) Duke (Nt) (at Birmingham)	35-12	Н
Sept. 23	W	*(7) Kentucky (Nt) (at Birmingham)	35-0	Н
Sept. 30	W	*(6) Vanderbilt (Nt)	48-21	Н
Oct. 7	W	*(4) Georgia	25-7	Α
Oct. 14	W	*(3) Florida	24-7	Н
Oct. 21	W	*(3) Tennessee (10)	17-10	Α
Oct. 28	W	(2) Southern Miss (Nt) (at Birmingham)	48-11	Н
Nov. 4	W	*(2) Mississippi State	58-14	Н
Nov. 11	W	*(2) LSU (6) (at Birmingham)	35-21	Н
Nov. 18	W	(2) Virginia Tech (HC)	52-13	Н
Dec. 2	L	*(2) Auburn (9) (at Birmingham)	16-17	N
COTTON	BOWL			
Jan. 1	L	(4) Texas (7) (at Dallas, Texas)	13-17	N
		TOTAL POINTS	406-150	

1973

NATIONAL CHAMPIONS SEC Champions

Coach: Paul W. "Bear" Bryant Captains: Wilbur Jackson, Chuck Strickland Record: 11-1-0 (SEC: 8-0-0, 1st place)

DATE	W-L-T	OPPONENT	SCORE	SITE
Sept. 15	W	(6) California (Nt) (at Birmingham)	66-0	Н
Sept. 22	W	*(4) Kentucky	28-14	Α
Sept. 29	W	*(5) Vanderbilt (Nt)	44-0	Α
Oct. 6	W	*(3) Georgia	28-14	Н
Oct. 13	W	*(3) Florida	35-14	Α
Oct. 20	W	*(2) Tennessee (10) (at Birmingham)	42-21	Н
Oct. 27	W	(2) Virginia Tech (Nt)	77-6	Н
Nov. 3	W	*(2) Mississippi State (Nt) (at Jackson, Miss.)	35-0	Α
Nov. 17	W	(2) Miami (HC)	43-13	Н
Nov. 22	W	*(2) LSU (7) (Nt)	21-7	Α
Dec. 1	W	*(1) Auburn (Nt) (at Birmingham)	35-0	N
SUGAR B	OWL			
Dec. 31	L	(1) Notre Dame (3) (Nt) (at New Orleans, La.)	23-24	N
		TOTAL POINTS	477-113	

SEC Champions

Coach: Paul W. "Bear" Bryant Captains: Sylvester Croom, Ricky Davis Record: 11-1-0 (SEC: 6-0-0, 1st place)

W-L-T	OPPONENT	SCORE	SITE
W	(3) Maryland (14)	21-16	Α
W	(5) Southern Miss (Nt) (at Birmingham)	52-0	Н
W	*(4) Vanderbilt	23-10	Н
W	*(3) Ole Miss (at Jackson, Miss.)	35-21	Α
W	(3) Florida State	8-7	Н
W	*(4) Tennessee	28-6	Α
W	(4) TCU (at Birmingham)	41-3	Н
W	*(4) Mississippi State (17) (HC)	35-0	Н
W	*(3) LSU (at Birmingham)	30-0	Н
W	(2) Miami (Nt)	28-7	Α
W	*(2) Auburn (7) (at Birmingham)	17-13	N
BOWL			
L	(2) Notre Dame (9) (Nt) (at Miami, Fla.)	11-13	N
	TOTAL POINTS	329-96	
	W W W W W W W W W W W W W W W	W (3) Maryland (14) W (5) Southern Miss (Nt) (at Birmingham) W *(4) Vanderbilt W *(3) Ole Miss (at Jackson, Miss.) W (3) Florida State W *(4) Tennessee W (4) TCU (at Birmingham) W *(4) Mississippi State (17) (HC) W *(3) LSU (at Birmingham) W (2) Miami (Nt) W *(2) Auburn (7) (at Birmingham) BOWL L (2) Notre Dame (9) (Nt) (at Miami, Fla.)	W (3) Maryland (14) 21-16 W (5) Southern Miss (Nt) (at Birmingham) 52-0 W *(4) Vanderbilt 23-10 W *(3) Ole Miss (at Jackson, Miss.) 35-21 W (3) Florida State 8-7 W *(4) Tennessee 28-6 W (4) TCU (at Birmingham) 41-3 W *(4) Mississippi State (17) (HC) 35-0 W *(3) LSU (at Birmingham) 30-0 W (2) Miami (Nt) 28-7 W *(2) Auburn (7) (at Birmingham) 17-13 BOWL L (2) Notre Dame (9) (Nt) (at Miami, Fla.) 11-13

1975

SEC Champions

Coach: Paul W. "Bear" Bryant Captains: Leroy Cook, Richard Todd Record: 11-1-0 (SEC: 6-0-0, 1st place)

DATE	W-L-T	OPPONENT	SCORE	SITE
Sept. 8	L	(2) Missouri (Nt) (at Birmingham)	7-20	Н
Sept. 20	W	(14) Clemson (Nt)	56-0	Н
Sept. 27	W	*(11) Vanderbilt	40-7	Α
Oct. 4	W	*(9) Ole Miss (at Birmingham)	32-6	Н
Oct. 11	W	(7) Washington	52-0	Н
Oct. 18	W	*(6) Tennessee (16) (at Birmingham)	30-7	Н
Oct. 25	W	(6) TCU (at Birmingham)	45-0	Н
Nov. 1	W	*(6) Mississippi State (Nt) (at Jackson, Miss.)	21-10	Α
Nov. 8	W	*(5) LSU (Nt)	23-10	Α
Nov. 15	W	(5) Southern Miss (HC)	27-6	Н
Nov. 29	W	*(4) Auburn (at Birmingham)	28-0	N
SUGAR B	OWL			
Dec. 31	W	(3) Penn State (8) (Nt) (at New Orleans, La.)	13-6	N
		TOTAL POINTS	374-72	

1976

Coach: Paul W. "Bear" Bryant

Captains: Thad Flanagan, Charles Hannah Record: 9-3-0 (SEC: 5-2-0, 3rd place)

DATE	W-L-T	OPPONENT	SCORE	SITE
Sept. 11	L	*(6) Ole Miss (Nt) (at Jackson, Miss.)	7-10	Α
Sept. 18	W	(14) SMU (at Birmingham)	56-3	Н
Sept. 25	W	*(13) Vanderbilt	42-14	Н
Oct. 2	L	*(10) Georgia (6)	0-21	Α
Oct. 9	W	Southern Miss (at Birmingham)	24-8	Н
Oct. 16	W	*(20) Tennessee	20-13	Α
Oct. 23	W	(18) Louisville (HC)	24-3	Н
Oct. 30	W	*(17) Mississippi State (18)	34-17	Н
Nov. 6	W	*(15) LSU (at Birmingham)	28-17	Н
Nov. 13	L	(10) Notre Dame (18)	18-21	Α
Nov. 27	W	*(18) Auburn (at Birmingham)	38-7	N
LIBERTY	BOWL			
Dec. 20	W	(16) UCLA (7) (Nt) (at Memphis, Tenn.)	36-6	N
		TOTAL POINTS	327-140	

1977

SEC Champions

Coach: Paul W. "Bear" Bryant Captains: Ozzie Newsome, Mike Tucker Record: 11-1-0 (SEC: 7-0-0, 1st place)

DATE	W-L-T	OPPONENT	SCORE	SITE
Sept. 10	W	*(6) Ole Miss (Nt) (at Birmingham)	34-13	Н
Sept. 17	L	(4) Nebraska	24-31	Α
Sept. 24	W	*(10) Vanderbilt	24-12	Α
Oct. 1	W	*(10) Georgia	18-10	Н
Oct. 8	W	(t7) Southern California (1)	21-20	Α
Oct. 15	W	*(4) Tennessee (at Birmingham)	24-10	Н
Oct. 22	W	(3) Louisville (HC)	55-6	Н
Oct. 29	W	*(2) Mississippi State (Nt) (at Jackson, Miss.)	37-7	Α
Nov. 5	W	*(2) LSU (18)	24-3	Α
Nov. 12	W	(2) Miami	36-0	<u>H</u>
Nov. 26	W	*(2) Auburn (at Birmingham)	48-21	N
SUGAR B	OWL			
Jan. 2	W	(3) Ohio State (9) (at New Orleans, La.)	35-6	N
		TOTAL POINTS	380-139	

1978

NATIONAL CHAMPIONS **SEC Champions**

Coach: Paul W. "Bear" Bryant

Captains: Marty Lyons, Jeff Rutledge, Tony Nathan Record: 11-1-0 (SEC: 6-0-0, 1st place)

DATE	W-L-T	OPPONENT	SCORE	SITE
Sept. 2	W	(1) Nebraska (10) (Nt) (at Birmingham)	20-3	Н
Sept. 16	W	(1) Missouri (11)	38-20	Α
Sept. 23	L	(1) Southern California (7) (at Birmingham)	14-24	Н
Sept. 30	W	*(7) Vanderbilt	51-28	Н
Oct. 7	W	(8) Washington	20-17	Α
Oct. 14	W	*(7) Florida	23-12	Α
Oct. 21	W	*(4) Tennessee	30-17	Α
Oct. 28	W	(3) Virginia Tech (HC)	35-0	Н
Nov. 4	W	*(3) Mississippi State (at Birmingham)	35-14	Н
Nov. 11	W	*(3) LSU (10) (at Birmingham)	31-10	Н
Dec. 2	W	*(2) Auburn (at Birmingham)	34-16	N
SUGAR B	OWL			
Jan. 1	W	(2) Penn State (1) (at New Orleans, La.)	14-7	N
		TOTAL POINTS	345-168	

1979

NATIONAL CHAMPIONS **SEC Champions**

Coach: Paul W. "Bear" Bryant Captains: Don McNeal, Steve Whitman Record: 12-0-0 (SEC: 6-0-0, 1st place)

DATE	W-L-T	OPPONENT	SCORE	SITE
Sept. 8	W	(2) Georgia Tech	30-6	Α
Sept. 22	W	(2) Baylor (Nt) (at Birmingham)	45-0	<u>H</u>
Sept. 29	W	*(2) Vanderbilt	66-3	Α
Oct. 6	W	(2) Wichita State	38-0	<u>H</u>
Oct. 13	W	*(2) Florida	40-0	A
Oct. 20	W	*(1) Tennessee (18) (at Birmingham)	27-17	<u>H</u>
Oct. 27	W	(1) Virginia Tech (HC)	31-7	<u>H</u>
Nov. 3	W	*(1) Mississippi State	24-7	<u>H</u>
Nov. 10	W	*(1) LSU (Nt)	3-0	Α
Nov. 17	W	(1) Miami	30-0	Н
Dec. 1	W	*(1) Auburn (14) (at Birmingham)	25-18	N
SUGAR B	OWL			
Jan. 1	W	(2) Arkansas (6) (at New Orleans, La.)	24-9	N
		TOTAL POINTS	383-67	

Coach: Paul W. "Bear" Bryant Captains: Major Ogilvie, Randy Scott Record: 10-2-0 (SEC: 6-1-0, t-2nd place)

DATE	W-L-T	OPPONENT	SCORE	SITE
Sept. 6	W	(2) Georgia Tech (at Birmingham)	26-3	Н
Sept. 20	W	*(1) Ole Miss (at Jackson, Miss.)	59-35	Α
Sept. 27	W	*(1) Vanderbilt	41-0	Н
Oct. 4	W	*(1) Kentucky (at Birmingham)	45-0	Н
Oct. 11	W	(1) Rutgers (at East Rutherford, N.J.)	17-13	Α
Oct. 18	W	*(1) Tennessee	27-0	Α
Oct. 25	W	(1) Southern Miss (20) (HC)	42-7	<u>H</u>
Nov. 1	L	*(1) Mississippi State (at Jackson, Miss.)	3-6	Α
Nov. 8	W	*(6) LSU	28-7	Н
Nov. 15	L	(5) Notre Dame (6) (at Birmingham)	0-7	<u>H</u>
Nov. 29	W	*(9) Auburn (at Birmingham)	34-18	N
COTTON	BOWL			
Jan. 1	W	(9) Baylor (6) (at Dallas, Texas)	30-2	N
		TOTAL POINTS	352-98	

1981

SEC Champions

Coach: Paul W. "Bear" Bryant Captains: Warren Lyles, Alan Gray Record: 9-2-1 (SEC: 7-0-0, t-1st place)

DATE	W-L-T	OPPONENT	SCORE	SITE
Sept. 5	W	*(4) LSU (Nt)	24-7	Α
Sept. 12	L	(2) Georgia Tech (at Birmingham)	21-24	Н
Sept. 19	W	*(12) Kentucky	19-10	Α
Sept. 26	W	*(10) Vanderbilt	28-7	Α
Oct. 3	W	*(11) Ole Miss	38-7	Н
Oct. 10	Т	(7) Southern Miss (at Birmingham)	13-13	Н
Oct. 17	W	*(15) Tennessee (at Birmingham)	38-19	Н
Oct. 24	W	(11) Rutgers (HC)	31-7	Н
Oct. 31	W	*(8) Mississippi State (7)	13-10	Н
Nov. 14	W	(6) Penn State (5)	31-16	Α
Nov. 28	W	*(4) Auburn (at Birmingham)	28-17	N
COTTON	BOWL			
Jan. 1	L	(3) Texas (6) (at Dallas, Texas)	12-14	N
		TOTAL POINTS	296-151	

1982

Coach: Paul W. "Bear" Bryant Captains: Eddie Lowe, Steve Mott Record: 8-4-0 (SEC: 3-3-0, t-6th place)

DATE	W-L-T	OPPONENT	SCORE	SITE
Sept. 11	W	(4) Georgia Tech	45-7	Α
Sept. 18	W	*(4) Ole Miss (at Jackson, Miss.)	42-14	Α
Sept. 25	W	*(4) Vanderbilt	24-21	Н
Oct. 2	W	(5) Arkansas State (Nt) (at Birmingham)	34-7	Н
Oct. 9	W	(4) Penn State (3) (at Birmingham)	42-21	Н
Oct. 16	L	*(2) Tennessee	28-35	Α
Oct. 23	W	(7) Cincinnati (HC)	21-3	Н
Oct. 30	W	*(9) Mississippi State (at Jackson, Miss.)	20-12	Α
Nov. 6	L	*(8) LSU (11) (at Birmingham)	10-20	Н
Nov. 13	L	(17) Southern Miss	29-38	Н
Nov. 27	L	*Auburn (at Birmingham)	22-23	N
LIBERTY	BOWL			
Dec. 29	W	Illinois (Nt) (at Memphis, Tenn.)	21-15	N
		TOTAL POINTS	338-216	

1983

Coach: Ray Perkins Captains: Walter Lewis, Randy Edwards Record: 8-4-0 (SEC: 4-2-0, t-3rd place)

DATE	W-L-T	OPPONENT	SCORE	SITE
Sept. 10	W	(14) Georgia Tech (at Birmingham)	20-7	Н
Sept. 17	W	*(12) Ole Miss	40-0	Н
Sept. 24	W	*(6) Vanderbilt (Nt)	44-24	Α
Oct. 1	W	(6) Memphis (HC)	44-13	Н
Oct. 8	L	(3) Penn State	28-34	Α
Oct. 15	L	*(11) Tennessee (at Birmingham)	34-41	Н
Oct. 29	W	*(18) Mississippi State	35-18	Н
Nov. 5	W	*(19) LSU	32-26	Α
Nov. 12	W	(16) Southern Miss (at Birmingham)	28-16	Н
Nov. 25	L	(13) Boston College (15) (at Foxboro, Mass.)	13-20	Α
Dec. 3	L	*(19) Auburn (3) (at Birmingham)	20-23	N
SUN BOW	/L			
Dec. 24	W	SMU (6) (at El Paso, Texas)	28-7	N
·		TOTAL POINTS	366-229	

1984

Coach: Ray Perkins Captains: Paul Ott Carruth, Emanuel King Record: 5-6-0 (SEC: 2-4-0, t-7th place)

W-L-T	OPPONENT	SCORE	SITE
L	(9) Boston College (18) (Nt) (at Birmingham)	31-38	Н
L	(19) Georgia Tech	6-16	Α
W	Southwestern Louisiana	37-14	Н
L	*Vanderbilt (HC)	21-30	Н
L	*Georgia (20) (at Birmingham)	14-24	Н
W	Penn State (11)	6-0	Н
L	*Tennessee	27-28	Α
W	*Mississippi State (at Jackson, Miss.)	24-20	Α
L	*LSU (12) (at Birmingham)	14-16	Н
W	Cincinnati	29-7	Α
W	*Auburn (11) (at Birmingham)	17-15	N
	TOTAL POINTS	226-208	
	L W L L W L W	L (9) Boston College (18) (Nt) (at Birmingham) L (19) Georgia Tech W Southwestern Louisiana L *Vanderbilt (HC) L *Georgia (20) (at Birmingham) W Penn State (11) L *Tennessee W *Mississippi State (at Jackson, Miss.) L *LSU (12) (at Birmingham) W Cincinnati W *Auburn (11) (at Birmingham)	L (9) Boston College (18) (Nt) (at Birmingham) 31-38 L (19) Georgia Tech 6-16 W Southwestern Louisiana 37-14 L "Vanderbilt (HC) 21-30 L "Georgia (20) (at Birmingham) 14-24 W Penn State (11) 6-0 L "Tennessee 27-28 W "Mississippi State (at Jackson, Miss.) 24-20 L "LSU (12) (at Birmingham) 14-16 W Cincinnati 29-7 W "Auburn (11) (at Birmingham) 17-15

1985

Coach: Ray Perkins Captains: Jon Hand, Thornton Chandler Record: 9-2-1 (SEC: 4-1-1, t-2nd place)

	•			
DATE	W-L-T	OPPONENT	SCORE	SITE
Sept. 2	W	*Georgia (Nt)	20-16	A
Sept. 14	W	(20) Texas A&M (Nt) (at Birmingham)	23-10	Н
Sept. 21	W	(16) Cincinnati	45-10	Н
Sept. 28	W	*(15) Vanderbilt	40-20	Α
Oct. 12	L	(10) Penn State (8)	17-19	Α
Oct. 19	L	*(15) Tennessee (20) (at Birmingham)	14-16	Н
Oct. 26	W	Memphis	28-9	Α
Nov. 2	W	*Mississippi State (HC)	44-28	Н
Nov. 9	T	*(20) LSU (15)	14-14	Α
Nov. 16	W	(20) Southern Miss	24-13	Н
Nov. 30	W	*Auburn (7) (at Birmingham)	25-23	N
ALOHA B	OWL			
Dec. 28	W	(15) Southern California (at Honolulu, Hawai'i)	24-3	N
		TOTAL POINTS	318-181	

Coach: Ray Perkins

Captains: Mike Shula, Cornelius Bennett Record: 10-3-0 (SEC: 4-2-0, t-2nd place)

DATE	W-L-T	OPPONENT	SCORE	SITE
Aug. 27	W	#(5) Ohio State (9) (Nt) (at East Rutherford, N.J.)	16-10	N
Sept. 6	W	*(5) Vanderbilt	42-10	Н
Sept. 13	W	(4) Southern Miss (at Birmingham)	31-17	<u>H</u>
Sept. 20	W	*(4) Florida (13)	21-7	Α
Oct. 4	W	(2) Notre Dame (at Birmingham)	28-10	Н
Oct. 11	W	(2) Memphis (HC)	37-0	<u>H</u>
Oct. 18	W	*(2) Tennessee	56-28	Α
Oct. 25	L	(2) Penn State (6)	3-23	Н
Nov. 1	W	*(8) Mississippi State (19)	38-3	<u>A</u>
Nov. 8	L	*(6) LSU (18) (Nt) (at Birmingham)	10-14	<u>H</u>
Nov. 15	W	(11) Temple	24-14	Н
Nov. 29	L	*(7) Auburn (14) (at Birmingham)	17-21	N
SUN BOW	/L			
Dec. 25	W	(13) Washington (12) (at El Paso, Texas)	28-6	N
		TOTAL POINTS	351-173	

#Kickoff Classic

1987

Coach: Bill Curry
Captains: Kerry Goode, Randy Rockwell
Record: 7-5-0 (SEC: 4-2-0, t-4th place)

DATE	W-L-T	OPPONENT	SCORE	SITE
Sept. 5	W	Southern Miss (at Birmingham)	38-6	Н
Sept. 12	W	(19) Penn State (11) (Nt)	24-13	Α
Sept. 19	L	*(11) Florida (at Birmingham)	14-23	Н
Sept. 26	W	*(17) Vanderbilt (Nt)	30-23	Α
Oct. 3	W	(17) SW Louisiana (at Birmingham) (HC)	38-10	Н
Oct. 10	L	(15) Memphis	10-13	Α
Oct. 17	W	*Tennessee (8) (Nt) (at Birmingham)	41-22	Н
Oct. 31	W	*(16) Mississippi State (Nt) (at Birmingham)	21-18	Н
Nov. 7	W	*(13) LSU (5) (Nt)	22-10	Α
Nov. 14	L	(11) Notre Dame (7)	6-37	Α
Nov. 27	L	*(18) Auburn (7) (at Birmingham)	0-10	N
HALL OF	FAME BO	DWL		
Jan. 2	L	Michigan (at Tampa, Fla.)	24-28	N
		TOTAL POINTS	268-213	

1988

Coach: Bill Curry Captains: David Smith, Derrick Thomas Record: 9-3-0 (SEC: 4-3-0, t-4th place)

DATE	VV-L-I	OPPONENT	SCORE	SILE
Sept. 10	W	(14) Temple (Nt)	37-0	Α
Sept. 24	W	*(13) Vanderbilt	44-10	<u>H</u>
Oct. 1	W	*(12) Kentucky	31-27	Α
Oct. 8	L	*(12) Ole Miss (HC)	12-22	Н
Oct. 15	W	*Tennessee	28-20	Α
Oct. 22	W	Penn State (at Birmingham)	8-3	Н
Oct. 29	W	*(19) Mississippi State	53-34	Α
Nov. 5	L	*(18) LSU (13)	18-19	Н
Nov. 12	W	(18) Southwestern Louisiana (at Birmingham)	17-0	<u>H</u>
Nov. 25	L	*(17) Auburn (7) (at Birmingham)	10-15	N
Dec. 1	W	(20) Texas A&M (Nt)	30-10	Α
SUN BOW	/L			
Dec. 24	W	(20) Army (at El Paso, Texas)	29-28	N
		TOTAL POINTS	287-188	

1989

SEC Champions

Coach: Bill Curry Captains: Marco Battle, Willie Wyatt Record: 10-2-0 (SEC: 6-1-0, t-1st place)

35-7 15-3 20-14	<u>Н</u> Н А
20-14	
	Α
62-27	Α
24-17	Н
47-30	Н
17-16	Α
23-10	Н
32-16	Α
37-14	<u>H</u>
20-30	Α
25-33	N
57-217	
	47-30 17-16 23-10 32-16 37-14 20-30

1990

Coach: Gene Stallings Captains: Gary Hollingsworth, Efrum Thomas, Philip Doyle Record: 7-5-0 (SEC: 5-2-0, t-2nd place)

DATE	W-L-T	OPPONENT	SCORE	SITE
Sept. 8	L	(13) Southern Miss (at Birmingham)	24-27	Н
Sept. 15	L	*Florida (24)	13-17	Н
Sept. 22	L	*Georgia	16-17	Α
Sept. 29	W	*Vanderbilt	59-28	Н
Oct. 6	W	Southwestern Louisiana	25-6	Α
Oct. 20	W	*Tennessee (3)	9-6	Α
Oct. 27	L	Penn State (HC)	0-9	Н
Nov. 3	W	*Mississippi State	22-0	Α
Nov. 10	W	*LSU	24-3	Н
Nov. 17	W	Cincinnati (at Birmingham)	45-7	Н
Dec. 1	W	*Auburn (20) (at Birmingham)	16-7	Н
FIESTA B	OWL			
Jan. 1	L	(25) Louisville (at Tempe, Ariz.)	7-34	N
		TOTAL POINTS	260-161	

1991

Coach: Gene Stallings Captains: Siran Stacy, Robert Stewart, John Sullins, Kevin Turner Record: 11-1-0 (SEC: 6-1-0, 2nd place)

DATE	W-L-T	OPPONENT	SCORE	SITE
Sept. 7	W	(20) Temple (at Birmingham)	41-3	Н
Sept. 14	L	*(16) Florida (6) (Nt)	0-35	Α
Sept. 21	W	*Georgia (25) (Nt)	10-0	Н
Sept. 28	W	*(22) Vanderbilt (Nt)	48-17	Α
Oct. 5	W	(20) Chattanooga (at Birmingham)	53-7	Н
Oct. 12	W	(19) Tulane (HC)	62-0	Н
Oct. 19	W	*(14) Tennessee (8) (at Birmingham)	24-19	Н
Nov. 2	W	*(7) Mississippi State	13-7	Н
Nov. 9	W	*(8) LSU	20-17	Α
Nov. 16	W	(7) Memphis	10-7	Α
Nov. 30	W	*(8) Auburn (at Birmingham)	13-6	Α
BLOCKBU	JSTER BC)WL		
Dec. 28	W	(8) Colorado (15) (Nt) (at Miami, Fla.)	30-25	N
		TOTAL POINTS	324-143	

NATIONAL CHAMPIONS

SEC Champions

SEC Western Division Champions

Coach: Gene Stallings

Captains: Derrick Oden, George Teague, George Wilson, Prince Wimbley Record: 13-0-0 (SEC: 8-0-0, 1st in Western Division)

DATE	W-L-T	OPPONENT	SCORE	SITE
Sept. 5	W	*(9) Vanderbilt	25-8	Н
Sept. 12	W	(8) Southern Miss (at Birmingham)	17-10	Н
Sept. 19	W	*(9) Arkansas (Nt) (at Little Rock, Ark.)	38-11	Α
Sept. 26	W	(7) Louisiana Tech (at Birmingham)	13-0	Н
Oct. 3	W	*(9) South Carolina (HC)	48-7	Н
Oct. 10	W	(6) Tulane (Nt)	37-0	Α
Oct. 17	W	*(4) Tennessee (13)	17-10	Α
Oct. 24	W	*(4) Ole Miss	31-10	Н
Nov. 7	W	*(3) LSU	31-11	Α
Nov. 14	W	*(2) Mississippi State (16) (Nt)	30-21	Α
Nov. 26	W	*(2) Auburn (at Birmingham)	17-0	Н
SEC CHA	MPIONSH	IP GAME		
Dec. 5	W	(2) Florida (at Birmingham)	28-21	N
SUGAR B	OWL			
Jan. 1	W	(2) Miami (1) (Nt) (at New Orleans, La.)	34-13	N
		TOTAL POINTS	366-122	

1993

SEC Western Division Champions

Coach: Gene Stallings

Captains: Chris Anderson, Lemanski Hall, Antonio Langham, Tobie Sheils Record: 1-12-0 (SEC: 0-8-0, 6th in Western Division)

(Originally 9-3-1 with 8 wins and 1 tie later vacated by NCAA ruling)

DATE	W-L-T	OPPONENT	SCORE	SITE
Sept. 4	%W	(2) Tulane (at Birmingham)	31-17	Н
Sept. 11	%W	*(2) Vanderbilt	17-6	А
Sept. 18	%W	*(2) Arkansas	43-3	Н
Sept. 25	%W	(2) Louisiana Tech (at Birmingham)	56-3	Н
Oct. 2	%W	*(2) South Carolina (Nt)	17-6	А
Oct. 16	%T	*(2) Tennessee (10) (at Birmingham)	17-17	Н
Oct. 23	%W	*(4) Ole Miss	19-14	Α
Oct. 30	%W	(5) Southern Miss (HC)	40-0	Н
Nov. 6	L	*(5) LSU	13-17	Н
Nov. 13	%W	*(12) Mississippi State	36-25	Н
Nov. 20	L	*(11) Auburn (6)	14-22	Α
SEC CHAI	MPIONSH	IP GAME		
Dec. 4	L	(16) Florida (9) (at Birmingham)	13-28	N
GATOR B	OWL			
Dec. 31	W	(18) North Carolina (12) (Nt) (at Jacksonville,	Fla.) 24-10	N
		TOTAL POINTS	340-168	

^{%-} Later forfeited by NCAA action

1994

SEC Western Division Champions

Coach: Gene Stallings

Captains: Jay Barker, Tommy Johnson, Tarrant Lynch, Sam Shade Record: 12-1-0 (SEC: 8-0-0, 1st in Western Division)

DATE	W-L-T	OPPONENT	SCORE	SITE
Sept. 3	W	(11) Chattanooga (at Birmingham)	42-13	<u>H</u>
Sept. 10	W	*(11) Vanderbilt	17-7	Н
Sept. 17	W	*(12) Arkansas	13-6	A
Sept. 24	W	(11) Tulane (at Birmingham)	20-10	<u>H</u>
Oct. 1	W	*(11) Georgia (Nt)	29-28	Н
Oct. 8	W	(11) Southern Miss (HC)	14-6	<u>H</u>
Oct. 15	W	*(10) Tennessee (Nt)	17-13	Α
Oct. 22	W	*(8) Ole Miss	21-10	Н
Nov. 5	W	*(6) LSU	35-17	Α
Nov. 12	W	*(6) Mississippi State (20)	29-25	A
Nov. 19	W	*(4) Auburn (6) (at Birmingham)	21-14	<u>H</u>
SEC CHA	MPIONSH	IP GAME		
Dec. 3	L	(3) Florida (6) (at Atlanta, Ga.)	23-24	N
CITRUS E	OWL			
Jan. 2	W	(6) Ohio State (13) (at Orlando, Fla.)	24-17	N
		TOTAL POINTS	305-190	

1995

Coach: Gene Stallings

Captains: Shannon Brown, Brian Burgdorf, Tony Johnson, John Walters Record: 8-3-0 (SEC: 5-3-0, t-2nd in Western Division - ineligible for title)

DATE	W-L-T	OPPONENT	SCORE	SITE
Sept. 2	W	*(11) Vanderbilt (Nt)	33-25	Α
Sept. 9	W	(13) Southern Miss (at Birmingham)	24-20	Н
Sept. 16	L	*(13) Arkansas	19-20	Н
Sept. 30	W	*(20) Georgia	31-0	A
Oct. 7	W	(16) North Carolina State (HC)	27-11	Н
Oct. 14	L	*(11) Tennessee (6) (Nt) (at Birmingham)	14-41	Н
Oct. 21	W	*(21) Ole Miss	23-9	Α
Oct. 28	W	(18) North Texas	38-19	H
Nov. 4	W	*(16) LSU	10-3	Н
Nov. 11	W	*(16) Mississippi State	14-9	Н
Nov. 18	L	*(17) Auburn (21) (Nt)	27-31	A
		TOTAL POINTS	260-188	

1996

SEC Western Division Champions

Coach: Gene Stallings

Captains: John Causey, Fernando Davis Record: 10-3 (SEC: 6-2, t-1st in Western Division)

DATE	W-L-T	OPPONENT	SCORE	SITE
Aug. 31	W	(13) Bowling Green (at Birmingham)	21-7	Н
Sept. 7	W	(14) Southern Miss	20-10	<u>H</u>
Sept. 14	W	*(13) Vanderbilt (Nt)	36-26	Н
Sept. 21	W	*(t-13) Arkansas (at Little Rock, Ark.)	17-7	Α
Oct. 5	W	*(13) Kentucky (HC)	35-7	<u>H</u>
Oct. 12	W	(8) North Carolina State	24-19	Α
Oct. 19	W	*(7) Ole Miss	37-0	Н
Oct. 26	L	*(7) Tennessee (6)	13-20	Α
Nov. 9	W	*(10) LSU (11)	26-0	Α
Nov. 16	L	*(8) Mississippi State	16-17	Α
Nov. 23	W	*(15) Auburn (Nt) (at Birmingham)	24-23	Н
SEC CHA	MPIONSH	IP GAME		
Dec. 7	L	(11) Florida (4) (Nt) (at Atlanta, Ga.)	30-45	N
OUTBACI	K BOWL			
Jan. 1	W	(16) Michigan (15) (at Tampa, Fla.)	17-14	N
		TOTAL POINTS	316-198	

1997

Coach: Mike DuBose

Captains: Curtis Alexander, Paul Pickett, Rod Rutledge, Deshea Townsend Record: 4-7 (SEC: 2-6, t-5th in Western Division)

DATE	W-L-T	OPPONENT	SCORE	SITE
Aug. 30	W	(16) Houston (at Birmingham)	42-17	Н
Sept. 11	W	*(15) Vanderbilt (Nt)	20-0	A
Sept. 20	L	*(11) Arkansas	16-17	Н
Sept. 27	W	(21) Southern Miss (at Birmingham)	27-14	Н
Oct. 4	L	*(20) Kentucky (Nt)	34-40 (OT)	Α
Oct. 18	L	*Tennessee (9) (Nt) (at Birmingham)	21-38	Н
Oct. 25	W	*Ole Miss (25)	29-20	A
Nov. 1	L	Louisiana Tech (HC)	20-26	Н
Nov. 8	L	*LSU (14)	0-27	H
Nov. 15	L	*Mississippi State (17)	20-32	Н
Nov. 22	L	*Auburn (Nt) (13)	17-18	Α
		TOTAL POINTS	246-249	

Coach: Mike DuBose

Captains: Calvin Hall, John David Phillips, Daniel Pope, Kelvin Sigler, Trevis Smith Record: 7-5 (SEC: 4-4, 3rd in Western Division)

DATE	W-L-T	OPPONENT	SCORE	SITE
Sept. 5	W	BYU (Nt)	38-31	Н
Sept. 12	W	*Vanderbilt (at Birmingham)	32-7	Н
Sept. 26	L	*(22) Arkansas	6-42	Α
Oct. 3	L	*Florida (8)	10-16	Н
Oct. 10	W	*Ole Miss (HC)	20-17 (OT)	Н
Oct. 17	W	East Carolina (at Birmingham)	23-22	Н
Oct. 24	L	*Tennessee (3)	18-35	Α
Oct. 31	W	Southern Miss	30-20	Н
Nov. 7	W	*LSU	22-16	Α
Nov. 14	L	*Mississippi State	14-26	Α
Nov. 21	W	*Auburn (Nt) (at Birmingham)	31-17	Н
MUSIC CI	TY BOWL			
Dec. 29	L	Virginia Tech (at Nashville, Tenn.)	7-38	N
		TOTAL POINTS	251-287	

1999

SEC Champions

SEC Western Division Champions

Coach: Mike DuBose

Captains: Shaun Alexander, Cornelius Griffin, Miguel Merritt, Ryan Pflugner,

Chris Samuels

Record: 10-3 (SEC: 7-1, 1st in Western Division)

DATE	W-L-T	OPPONENT	SCORE	SITE
Sept. 4	W	*(20) Vanderbilt	28-17	Α
Sept. 11	W	(21) Houston (at Birmingham)	37-10	Н
Sept. 18	L	(18) Louisiana Tech (at Birmingham)	28-29	Н
Sept. 25	W	*Arkansas (14)	35-28	Н
Oct. 2	W	*(21) Florida (3)	40-39 (OT)	Α
Oct. 16	W	*(11) Ole Miss (22)	30-24	Α
Oct. 23	L	*(10) Tennessee (5)	7-21	Н
Oct. 30	W	(14) Southern Miss (HC)	35-14	Н
Nov. 6	W	*(12) LSU	23-17	Н
Nov. 13	W	*(11) Mississippi State (8)	19-7	Н
Nov. 20	W	*(8) Auburn (Nt)	28-17	Α
SEC CHAI	MPIONSH	IP GAME		
Dec. 4	W	(7) Florida (5) (Nt) (at Atlanta, Ga.)	34-7	N
ORANGE	BOWL			
Jan. 1	L	(5) Michigan (8) (Nt) (at Miami, Fla.)	34-35 (OT)	N
		TOTAL POINTS	378-265	

2000

Coach: Mike DuBose

Captains: Paul Hogan, Bradley Ledbetter, Kenny Smith Record: 3-8 (SEC: 3-5, t-5th in Western Division)

DATE	W-L-T	OPPONENT	SCORE	SITE
Sept. 2	L	(3) UCLA	24-35	Α
Sept. 9	W	*(13) Vanderbilt (at Birmingham)	28-10	<u>H</u>
Sept. 16	L	(15) Southern Miss (25) (at Birmingham)	0-21	Н
Sept. 23	L	*Arkansas (Nt)	21-28	Α
Sept. 30	W	*South Carolina (23)	27-17	Н
Oct. 14	W	*Ole Miss (Nt)	45-7	<u>H</u>
Oct. 21	L	*Tennessee	10-20	Α
Oct. 28	L	Central Florida (HC)	38-40	Н
Nov. 4	L	*LSU	28-30	Α
Nov. 11	L	*Mississippi State (15)	7-29	Α
Nov. 18	L	*Auburn (18)	0-9	Н
		TOTAL POINTS	228-246	

2001

Coach: Dennis Franchione

Captains: Jarret Johnson, Terry Jones, Jr., Saleem Rasheed, Tyler Watts,

Andrew Zow

Record: 7-5 (SEC: 4-4, t-3rd in Western Division)

DATE	W-L-T	OPPONENT	SCORE	SITE
Sept. 1	L	(25) UCLA (17) (Nt)	17-20	Н
Sept. 8	W	*Vanderbilt	12-9	Α
Sept. 22	W	*Arkansas	31-10	Н
Sept. 29	L	*South Carolina (15)	36-37	Α
Oct. 6	W	Texas-El Paso (at Birmingham)	56-7	Н
Oct. 13	L	*Ole Miss	24-27	Α
Oct. 20	L	*Tennessee (11)	24-35	Н
Nov. 3	L	*LSU (HC)	21-35	Н
Nov. 10	W	*Mississippi State	24-17	Н
Nov. 17	W	*Auburn (17)	31-7	Α
Nov. 29	W	Southern Miss (Nt) (at Birmingham)	28-15	Н
INDEPEN	DENCE B	OWL		
Dec. 27	W	Iowa State (Nt) (at Shreveport, La.)	14-13	N
		TOTAL POINTS	304-232	

2002

Coach: Dennis Franchione

Captains: Lane Bearden, Ahmaad Galloway, Jarret Johnson, Kenny King,

Kindal Moorehead, Tyler Watts

Record: 10-3 (SEC: 6-2, 1st in Western Division - ineligible for title)

DATE	W-L-T	OPPONENT	SCORE	SITE
Aug. 31	W	Middle Tennessee	39-34	Н
Sept. 7	L	Oklahoma (2)	27-37	A
Sept. 14	W	North Texas (Nt)	33-7	Н
Sept. 21	W	Southern Miss (Nt)	20-7	H
Sept. 28	W	*Arkansas (Nt)	30-12	Α
Oct. 5	L	*(22) Georgia (7)	25-27	Н
Oct. 12	W	*Ole Miss (HC) (25)	42-7	Н
Oct. 26	W	*(19) Tennessee (16) (Nt)	34-14	A
Nov. 2	W	*(12) Vanderbilt	30-8	Α
Nov. 9	W	*(11) Mississippi State	28-14	Н
Nov. 16	W	*(10) LSU (14) (Nt)	31-0	A
Nov. 23	L	*(9) Auburn	7-17	Н
Nov. 30	W	(14) Hawai'i	21-16	A
		TOTAL POINTS	367-200	

2003

Coach: Mike Shula

Captains: Derrick Pope, Shaud Williams Record: 4-9 (SEC: 2-6, 5th in Western Division)

DATE	W-L-T	OPPONENT	SCORE	SITE
Aug. 30	W	#South Florida (at Birmingham, Ala.)	40-17	H
Sept. 6	L	Oklahoma (1) (Nt)	13-20	Н
Sept. 13	W	*Kentucky (Nt)	27-17	Н
Sept. 20	L	(21) Northern Illinois (Nt)	16-19	Н
Sept. 27	L	*Arkansas (9)	31-34 (2OT)	H
Oct. 4	L	*Georgia (11)	23-37	A
Oct. 11	W	Southern Miss (HC)	17-3	Н
Oct. 18	L	*Ole Miss	28-43	A
Oct. 25	L	*Tennessee (22)	43-51 (5OT)	Н
Nov. 8	W	*Mississippi State	38-0	A
Nov. 15	L	*LSU (3) (Nt)	3-27	Н
Nov. 22	L	*Auburn (Nt)	23-28	A
Nov. 29	L	Hawai'i	29-37	A
		TOTAL POINTS	331-333	

#- Last Alabama home game played at Legion Field in Birmingham, Ala.

Coach: Mike Shula

Captains: Todd Bates, Wesley Britt

Record: 6-6 (SEC: 3-5, t-3rd in Western Division)

DATE	W-L-T	OPPONENT	SCORE	SITE
Sept. 4	W	Utah State (Nt)	48-17	Н
Sept. 11	W	*Ole Miss (Nt)	28-7	Н
Sept. 18	W	Western Carolina (Nt)	52-0	Н
Sept. 25	L	*Arkansas	10-27	Α
Oct. 2	L	*South Carolina (Nt)	3-20	Н
Oct. 9	W	*Kentucky	45-17	Α
Oct. 16	W	Southern Miss (24) (HC)	27-3	<u>H</u>
Oct. 23	L	*Tennessee (11)	13-17	Α
Nov. 6	W	*Mississippi State (Nt)	30-14	Н
Nov. 13	L	*LSU (17) (Nt)	10-26	Α
Nov. 20	L	*Auburn (2)	13-21	Н
MUSIC CI	TY BOWL	-		
Dec. 31	L	Minnesota (at Nashville, Tenn.)	16-20	N
		TOTAL POINTS	295-189	

2005

Coach: Mike Shula

Captains: Brodie Croyle, DeMeco Ryans

Record: 0-2 (SEC: 0-2, 6th in Western Division)

(Originally 10-2 with 10 wins later vacated by NCAA ruling)

DATE	W-L-T	OPPONENT	SCORE	SITE
Sept. 3	%W	Middle Tennessee (Nt)	26-7	Н
Sept. 10	%W	Southern Miss (Nt)	30-21	Н
Sept. 17	%W	*South Carolina	37-14	Α
Sept. 24	%W	*(20) Arkansas	24-13	Н
Oct. 1	%W	*(15) Florida (5)	31-3	Н
Oct. 15	%W	*(6) Ole Miss	13-10	Α
Oct. 22	%W	*(5) Tennessee (17)	6-3	Н
Oct. 29	%W	(5) Utah State (HC)	35-3	Н
Nov. 5	%W	*(4) Mississippi State	17-0	Α
Nov. 12	L	*(4) LSU (5)	13-16 (OT)	Н
Nov. 19	L	*(8) Auburn (11)	18-28	Α
COTTON	BOWL			
Jan. 2	%W	(13) Texas Tech (18) (at Dallas, Texas)	13-10	N
		TOTAL POINTS	263-128	

[%] — Later vacated by NCAA ruling

2006

Coach: Mike Shula

Captains: Le'Ron McClain, Juwan Simpson

Record: 0-7 (SEC: 0-6, 6th in Western Division)

(Originally 6-7 with 6 wins later vacated by NCAA ruling)

DATE	W-L-T	OPPONENT	SCORE	SITE		
Sept. 2	%W	Hawai'i (Nt)	25-17	Н		
Sept. 9	%W	Vanderbilt	13-10	Н		
Sept. 16	%W	Louisiana-Monroe (Nt)	41-7	Н		
Sept. 23	L	*Arkansas	23-24 (2OT)	Α		
Sept. 30	L	*Florida (5)	13-28	Α		
Oct. 7	%W	Duke (Nt)	30-14	Н		
Oct. 14	%W	*Ole Miss	26-23 (OT)	Н		
Oct. 21	L	*Tennessee (7)	13-16	Α		
Oct. 28	%W	Florida International (HC)	38-3	Н		
Nov. 4	L	*Mississippi State	16-24	Н		
Nov. 11	L	*LSU (12) (Nt)	14-28	Α		
Nov. 18	L	*Auburn (15)	15-22	Н		
INDEPEN	INDEPENDENCE BOWL					
Dec. 28	L	^Oklahoma State (at Shreveport, La.)	31-34	N		
	-	TOTAL POINTS	298-249			

[%] — Later vacated by NCAA ruling

2007

Coach: Nick Saban

Captains: Antoine Caldwell, Rashad Johnson, Darren Mustin Record: 2-6 (SEC: 1-4, 5th in Western Division)

(Originally 7-6 with 5 wins later vacated by NCAA ruling)

DATE	W-L-T	OPPONENT	SCORE	SITE
Sept. 1	%W	Western Carolina (Nt)	52-6	Н
Sept. 8	%W	*Vanderbilt	24-10	Α
Sept. 15	%W	*Arkansas (16) (Nt)	41-38	Н
Sept. 22	L	*(16) Georgia (22) (Nt)	23-26 (OT)	Н
Sept. 29	L	(22) Florida State (at Jacksonville, Fla.)	14-21	N
Oct. 6	%W	Houston (HC)	30-24	H
Oct. 13	%W	Ole Miss	27-24	Α
Oct. 20	W	*Tennessee (20)	41-17	Н
Nov. 3	L	(17) LSU (3)	34-41	Н
Nov. 10	L	*(21) Mississippi State	12-17	Α
Nov. 17	L	Louisiana-Monroe	14-21	Н
Nov. 24	L	Auburn (25) (Nt)	10-17	Α
INDEPEN	DENCE B	OWL		
Dec. 30	W	Colorado (at Shreveport, La.) (Nt)	30-24	N
		TOTAL POINTS	352-286	

%Later vacated by NCAA ruling.

2008

SEC Western Division Champions

Coach: Nick Saban

Captains: Antoine Caldwell, Rashad Johnson, John Parker Wilson

Record: 12-2 (SEC: 8-0, 1st in Western Division)

DATE	W-L-T	OPPONENT	SCORE	SITE
Aug. 30	W	(24) Clemson (9) (Nt) (at Atlanta, Ga.)	34-10	N
Sept. 6	W	(13) Tulane (Nt)	20-6	<u>H</u>
Sept. 13	W	(11) Western Kentucky (Nt)	41-7	Н
Sept. 20	W	*(9) Arkansas	49-14	Α
Sept. 27	W	*(8) Georgia (3) (Nt)	41-30	Α
Oct. 4	W	*(2) Kentucky	17-14	Н
Oct. 18	W	*(2) Ole Miss	24-20	Н
Oct. 25	W	*(2) Tennessee	29-9	Α
Nov. 1	W	(2) Arkansas State (HC)	35-0	<u>H</u>
Nov. 8	W	*(1) LSU (16)	27-21 (OT)	A
Nov. 15	W	*(1) Mississippi State (Nt)	32-7	H
Nov. 29	W	*(1) Auburn	36-0	<u>H</u>
SEC CHAI	MPIONSH	IP GAME		
Dec. 6	L	(1) Florida (2) (Nt) (at Atlanta, Ga.)	20-31	N
SUGAR B	OWL			
Jan. 2	L	Utah (6) (Nt) (at New Orleans, La.)	17-31	N
		TOTAL POINTS	422-200	

2009

NATIONAL CHAMPIONS

SEC Champions

SEC Western Division Champions

Coach: Nick Saban

Captains: Javier Arenas, Mike Johnson, Rolando McClain

Record: 14-0 (SEC: 8-0, 1st in Western Division)

DATE	W-L-T	OPPONENT	SCORE	SITE
Sept. 5	W	(5) Virginia Tech (7) (Nt) (at Atlanta, Ga.)	34-24	N
Sept. 12	W	(4) Florida International (Nt)	40-14	<u>H</u>
Sept. 19	W	(4) North Texas (Nt)	53-7	<u>H</u>
Sept. 26	W	*(3) Arkansas	35-7	<u>H</u>
Oct. 3	W	*(3) Kentucky	38-20	Α
Oct. 10	W	*(3) Ole Miss (19)	22-3	Α
Oct. 17	W	*(2) South Carolina (22) (HC) (Nt)	20-6	Н
Oct. 24	W	*(1) Tennessee	12-10	<u>H</u>
Nov. 7	W	*(3) LSU (9)	24-15	Н
Nov. 14	W	*(3) Mississippi State (Nt)	31-3	Α
Nov. 21	W	(2) Chattanooga	45-0	<u>H</u>
Nov. 27	W	*(2) Auburn	26-21	Α
SEC CHA	MPIONSH	IP GAME		
Dec. 5	W	(2) Florida (1) (Nt) (at Atlanta, Ga.)	32-13	N
CITI BCS	NATIONA	L CHAMPIONSHIP GAME		
Jan. 7	W	(1) Texas (2) (Nt) (at Pasadena, Calif.)	37-21	N
		TOTAL POINTS	449-164	

^{^ –} Defensive coordinator Joe Kines served as interim head coach

Coach: Nick Saban

Captains: Mark Barron, Dont'a Hightower, Greg McElroy Record: 10-3 (SEC: 5-3, 4th in Western Division)

DATE	W-L-T	OPPONENT	SCORE	SITE	
Sept. 4	W	(1) San Jose State (Nt)	48-3	Н	
Sept. 11	W	(1) Penn State (18) (Nt)	21-3	Н	
Sept. 18	W	(1) Duke	62-13	Α	
Sept. 25	W	*(1) Arkansas (10)	24-20	Α	
Oct. 2	W	*(1) Florida (7)	31-6	Н	
Oct. 9	L	*(1) South Carolina (19)	21-35	Α	
Oct. 16	W	*(8) Ole Miss (HC)	23-10	<u>H</u>	
Oct. 23	W	*(8) Tennessee (Nt)	41-10	Α	
Nov. 6	L	*(5) LSU (12)	21-24	Α	
Nov. 13	W	*(11) Mississippi State (Nt)	30-10	<u>H</u>	
Nov. 18	W	(10) Georgia State (Nt)	63-7	Н	
Nov. 26	L	*(9) Auburn (2)	27-28	Н	
CAPITAL	CAPITAL ONE BOWL				
Jan. 1	W	(15) Michigan State (7) (at Orlando, Fla.)	49-7	N	
		TOTAL POINTS	464-176		

2011

NATIONAL CHAMPIONS

Coach: Nick Saban

Captains: Mark Barron, Dont'a Hightower, Trent Richardson

Record: 12-1 (SEC: 7-1, 2nd in Western Division)

DATE	W-L-T	OPPONENT	SCORE	SITE
Sept. 3	W	(2) Kent State	48-7	Н
Sept. 10	W	(3) Penn State (23)	27-11	Α
Sept. 17	W	(3) North Texas (Nt)	41-0	<u>H</u>
Sept. 24	W	*(3) Arkansas (14)	38-14	H
Oct. 1	W	*(2) Florida (12) (Nt)	38-10	Α
Oct. 8	W	*(2) Vanderbilt (HC) (Nt)	34-0	<u>H</u>
Oct. 15	W	*(2) Ole Miss (Nt)	52-7	Α
Oct. 22	W	*(2) Tennessee (Nt)	37-6	H
Nov. 5	L	*(2) LSU (1) (Nt)	6-9 (OT)	Н
Nov. 12	W	*(5) Mississippi State (Nt)	24-7	A
Nov. 19	W	(4) Georgia Southern	45-21	H
Nov. 25	W	*(2) Auburn	42-14	Α
ALLSTAT	E BCS NA	TIONAL CHAMPIONSHIP GAME		
Jan. 9	W	(2) LSU (1) (Nt) (at New Orleans, La.)	21-0	N
		TOTAL POINTS	453-106	

2012

NATIONAL CHAMPIONS

SEC Champions

SEC Western Division Champions

Coach: Nick Saban

Captains: Barrett Jones, Damion Square, Chance Warmack

Record: 13-1 (SEC: 7-1, 1st in Western Division)

DATE	W-L-T	OPPONENT	SCORE	SITE
Sept. 1	W	(2) Michigan (8) (Nt) (at Arlington, Texas)	41-14	N
Sept. 8	W	(1) Western Kentucky	35-0	<u>H</u>
Sept. 15	W	*(1) at Arkansas	52-0	Α
Sept. 22	W	(1) Florida Atlantic	40-7	Н
Sept. 29	W	*(1) Ole Miss (Nt)	33-14	Н
Oct. 13	W	*(1) at Missouri	42-10	Α
Oct. 20	W	*(1) Tennessee (Nt)	44-13	Α
Oct. 27	W	*(1) Mississippi State (13) (HC) (Nt)	38-7	Н
Nov. 3	W	*(1) LSU (5) (Nt)	21-17	Α
Nov. 10	L	*(1) Texas A&M (15) (Nt)	24-29	<u>H</u>
Nov. 17	W	(4) Western Carolina	49-0	Н
Nov. 24	W	*(2) Auburn	49-0	Н
SEC CHAI	MPIONSH	IIP GAME		
Dec. 1	W	(2) Georgia (3) (Nt) (at Atlanta, Ga.)	32-28	N
DISCOVE	R BCS NA	TIONAL CHAMPIONSHIP GAME		
Jan. 7	W	(2) Notre Dame (1) (Nt) (at Miami Gardens, Fla.)	42-14	N
		TOTAL POINTS	542-153	

2013

SEC Western Division Co-Champions

Coach: Nick Saban

Captains: AJ McCarron, C.J. Mosley, Kevin Norwood Record: 11-2 (SEC: 7-1, 2nd in Western Division)

DATE	W-L-T	OPPONENT	SCORE	SITE			
Aug. 31	W	(1) Virginia Tech (Nt) (at Atlanta, Ga.)	35-10	N			
Sept. 14	W	*(1) Texas A&M (6)	49-42	Α			
Sept. 21	W	(1) Colorado State (Nt)	31-6	Н			
Sept. 28	W	*(1) Ole Miss (Nt)	25-0	Н			
Oct. 5	W	(1) Georgia State (HC)	45-3	Н			
Oct. 12	W	*(1) Kentucky (NT)	48-7	Α			
Oct. 19	W	*(1) Arkansas (NT)	52-0	Н			
Oct. 26	W	*(1) Tennessee	45-10	Н			
Nov. 9	W	*(1) LSU (10) (Nt)	38-17	Н			
Nov. 16	W	*(1) Mississippi State (Nt)	20-7	Α			
Nov. 23	W	(1) Chattanooga	49-0	Н			
Nov. 30	L	*(1) Auburn (4)	28-34	Α			
ALLSTAT	ALLSTATE SUGAR BOWL						
Jan. 2	L	(3) Oklahoma (10) (Nt) (at New Orleans, La.)	31-45	N			
		TOTAL POINTS	496-181				

2014

SEC Champions

SEC Western Division Champions

Coach: Nick Saban Captains: Landon Collins, Amari Cooper, Jalston Fowler, Blake Sims

Record: 12-2 (SEC: 7-1, 1st in Western Division)

DATE	W-L-T	OPPONENT	SCORE	SITE
Aug. 30	W	(2) West Virginia (at Atlanta, Ga.)	33-23	N
Sept. 6	W	(2) Florida Atlantic	41-0	Н
Sept. 13	W	(3) Southern Miss (Nt)	52-12	Н
Sept. 20	W	*(3) Florida	42-21	H
Oct. 4	L	*(3) at Ole Miss (11)	17-23	Α
Oct. 11	W	*(7) at Arkansas (Nt)	14-13	Α
Oct. 18	W	*(7) Texas A&M (21)	59-0	Н
Oct. 25	W	*(4) at Tennessee (Nt)	34-20	Α
Nov. 8	W	*(4) at LSU (14) (Nt)	20-13 (OT)	Α
Nov. 15	W	*(4) Mississippi State (1) (Nt)	25-20	Н
Nov. 22	W	(2) Western Carolina (HC)	48-14	Н
Nov. 29	W	*(2) Auburn (14) (Nt)	55-44	Н
SEC CHAI	MPIONSH	IP GAME		
Dec. 6	W	(1) Missouri (16) (at Atlanta, Ga.)	42-13	N
ALLSTATI	E SUGAR	BOWL - COLLEGE FOOTBALL PLAYOFF SEM	IIFINAL	
Jan. 1	L	(1) Ohio State (5) (Nt) (at New Orleans, La.)	35-42	N
		TOTAL POINTS	517-258	

2015

NATIONAL CHAMPIONS

SEC Champions

SEC Western Division Champions

Coach: Nick Saban

Captains: Jake Coker, Derrick Henry, Ryan Kelly, Reggie Ragland

Record: 14-1 (SEC: 7-1, 1st in Western Division)

DATE	W-L-T	OPPONENT	SCORE	SITE
Sept. 5	W	(3) Wisconsin (20) (Nt) (at Arlington, Texas)	35-17	N
Sept. 12	W	(2) Middle Tennessee	37-10	Н
Sept. 19	L	*(2) Ole Miss (15) (Nt)	37-43	Н
Sept. 26	W	(12) Louisiana-Monroe (HC)	34-0	Н
Oct. 3	W	*(13) at Georiga (8)	38-10	Α
Oct. 10	W	*(8) Arkansas (Nt)	27-14	Н
Oct. 17	W	*(10) at Texas A&M (9)	41-23	Α
Oct. 24	W	*(8) Tennessee	19-14	Н
Nov. 7	W	*(7) LSU (4) (Nt)	30-16	Н
Nov. 14	W	*(4) at Mississippi State (20)	31-6	Α
Nov. 23	W	(2) Charleston Southern	56-6	Н
Nov. 28	W	*(2) at Auburn	29-13	Α
SEC CHAI	MPIONSH	IP GAME		
Dec. 5	W	(2) Florida (18) (Nt) (at Atlanta, Ga.)	29-15	N
GOODYE	AR COTT	ON BOWL — COLLEGE FOOTBALL PLAYOFF SEM	ЛІFINAL	
Dec. 31	W	(2) Michigan State (3) (Nt) (at Arlington, Texas)	38-0	N
COLLEGE	FOOTB	ALL PLAYOFF NATIONAL CHAMPIONSHIP		
Jan. 11	W	(2) Clemson (1) (Nt) (at Glendale, Ariz.)	45-40	N
		TOTAL POINTS	526-227	

SEC Champions SEC Western Division Champions

Coach: Nick Saban

Captains: Jonathan Allen, Reuben Foster, Eddie Jackson, Cam Robinson Record: 14-1 (SEC: 8-0, 1st in Western Division)

DATE	W-L-T	OPPONENT	SCORE	SITE
Sept. 3	W	(1) USC (20) (Nt) (at Arlington, Texas)	52-6	N
Sept. 10	W	(1) Western Kentucky	38-10	Н
Sept. 17	W	*(1) Ole Miss (19)	48-43	Α
Sept. 24	W	(1) Kent State	48-0	Н
Oct. 1	W	*(1) Kentucky (Nt)	34-6	Н
Oct. 8	W	*(1) Arkansas (16) (Nt)	49-30	Α
Oct. 15	W	*(1) Tennessee (9)	49-10	Α
Oct. 22	W	*(1) Texas A&M (6)	33-14	Н
Nov. 5	W	*(1) LSU (13) (Nt)	10-0	Α
Nov. 12	W	*(1) Mississippi State	51-3	Н
Nov. 19	W	(1) Chattanooga (Nt)	31-3	Н
Nov. 24	W	*(1) Auburn (13)	30-12	<u>H</u>
SEC CHA	MPIONSH	IIP GAME		
Dec. 3	W	(1) Florida (15) (at Atlanta, Ga.)	54-16	N
CHICK-FI	L-A PEAC	CH BOWL — COLLEGE FOOTBALL PLAYOFF	SEMIFINAL	
Dec. 31	W	(1) Washington (4) (at Atlanta, Ga.)	24-7	N
COLLEGE	FOOTB/	ALL PLAYOFF NATIONAL CHAMPIONSHIP		
Jan. 9	Ĺ	(1) Clemson (2) (Nt) (at Tampa, Fla.)	31-35	N
		TOTAL POINTS	582-195	

Head Coach	Years	Years	Games	Won	Lost	Tied	Pct.	Bowls/Record - CFP NO
E. B. Beaumont	1892	1	4	2	2	0	.500	
Eli Abbott	1893-95, 1902	4	20	7	13	0	.350	
Otto Wagonhurst	1896	1	3	2	1	0	.667	
Allen McCants	1897	1	1	1	0	0	1.000	
W. A. Martin	1899	1	4	3	1	0	.750	
M. Griffin	1900	1	5	2	3	0	.400	
M. H. Harvey	1901	1	5	2	1	2	.600	
W. B. Blount	1903-04	2	17	10	7	0	.588	
Jack Leavenworth	1905	1	10	6	4	0	.600	
J. W. H. Pollard	1906-09	4	30	21	4	5	.783	
Guy Lowman	1910	1	8	4	4	0	.500	
D. V. Graves	1911-14	4	36	21	12	3	.625	
Thomas Kelly	1915-17	3	25	17	7	1	.700	
Xen C. Scott	1919-22	4	41	29	9	3	.744	
Wallace Wade	1923-30	8	77	61	13	3	.812	3/2-0-1
Frank Thomas	1931-46	15	146	115	24	7	.812	6/4-2-0
H. D. Drew	1947-54	8	89	54	28	7	.643	3/1-2-0
J. B. Whitworth	1955-57	3	30	4	24	2	.167	
Paul W. Bryant	1958-82	25	287	232	46	9	.824	24/12-10-2
Ray Perkins	1983-86	4	48	32	15	1	.677	3/3-0-0
Bill Curry	1987-89	3	36	26	10	0	.722	3/1-2-0
Gene Stallings	1990-96	7	87	62	25	0	.713	6/5-1-0
Mike DuBose	1997-2000	4	47	24	23	0	.511	2/0-2-0
Dennis Franchione	2001-02	2	25	17	8	0	.680	1/1-0-0
Mike Shula%	2003-06	4	33	10	23	0	.303	2/0-1-0
Joe Kines^	2006		1	0	1	0	.000	1/0-1-0
Nick Saban%	2007-present	10	133	114	19	0	.857	10/7-3-0 — 2/1-1-0
Totals		121	1,247	878	327	43	.721	64/36-25-3 — 2/1-1-0

^{% —} Wins later vacated by NCAA ruling. Shula's actual record was 26-23 (.531); Saban's actual record is 119-19 (.862). Actual program record is 907-318-44 (.732) (1,269 games played)

^{* -} No team 1898, 1918 and 1943

^{^ -} Interim head coach

RECORDS



TOTAL OFFENSE RECORDS

TOTAL PLAYS Game 63

Game	
63	John Parker Wilson vs. Florida State (53 passes, 10 rushes) Sept. 29, 2007
59	Scott Hunter vs. Auburn (55 passes, 4 rushes)
58	Freddie Kitchens vs. Tennessee (43 passes, 15 rushes) Oct. 14, 1995
57	Freddie Kitchens at Auburn (43 passes, 14 rushes)
56	Gary Hollingsworth at Auburn (49 passes, 7 rushes) Dec. 2, 1989
Seaso	1
573	Jalen Hurts (382 passes, 191 rushes)
543	John Parker Wilson (462 passes, 81 rushes)
474	Blake Sims (391 passes, 83 rushes)
467	Jake Coker (393 passes, 74 rushes)
461	John Parker Wilson (379 passes, 82 rushes)
	(=, ==, -=,,
Caree	r
1,413	John Parker Wilson (1,175 passes, 238 rushes)
1,145	AJ McCarron (1,026 passes, 119 rushes)
1.052	Brodie Croyle (869 passes, 183 rushes)
1,020	Andrew Zow (852 passes, 168 rushes)
949	Jay Barker (706 passes, 243 rushes)
, , , ,	3dy Barker (700 passes, 240 rushes)
YARD)\$
Game	
484	Blake Sims vs. Florida (445 pass, 39 rush)
457	Scott Hunter vs. Auburn (484 pass, -27 rush)
447	Jalen Hurts vs. Mississippi State (347 pass, 100 rush) Nov. 12, 2016
391	John Parker Wilson vs. Tennessee (363 pass, 28 rush) Oct. 20, 2007
391	Jay Barker vs. Georgia (396 pass, -5 rush)Oct. 1, 1994
Seasor	1
3,837	Blake Sims (3,487 pass, 350 rush)
3,734	Jalen Hurts (2,780 pass, 954 rush)
3,178	Jake Coker (3,110 pass, 68 rush)
3,041	AJ McCarron (3,063 pass, -22 rush)
2,975	Greg McElroy (2,987 pass, -12 rush)

Caree	Г
8,969	AJ McCarron (9,019 pass, -50 rush)
8,099	John Parker Wilson (7,924 pass, 175 rush)
6,205	Brodie Croyle (6,382 pass, -177 rush)
5,958	Andrew Zow (5,983 pass, -25 rush)
5,762	Greg McElroy (5,691 pass, 71 rush)
YARI	OS PER ATTEMPT
Game	
/a a	

(Minimu	ım 20 Plays)
11.8	Blake Sims vs. Florida (41 plays for 484 yards) Sept. 20, 2014
	Rushing: 8 att. for 39 yards; Passing: 33 att. (23 comp.) for 445 yards
11.7	AJ McCarron at Tennessee (25 plays for 293 yards) Oct. 20, 2012
	Rushing: 3 att. for -13 yards; Passing: 22 att. (17 comp.) for 306 yards
11.1	Scott Hunter at Virginia Tech (22 plays for 244 yards) Sept. 20, 1969
	Rushing: 4 att. for 5 yards; Passing: 18 att. (13 comp.) for 239 yards

Rushing: 6 att. for 216 yards; Passing: 2 att. (2 comp.) for 50 yards

YARDS PER GAME	
Season	
274.1 Blake Sims (3,837 yards, 14 games)	2014
248.9 Jalen Hurts (3,734 yards, 15 games)	2016
235.6 AJ McCarron (3,063 yards, 13 games)	2013
228.8 Greg McElroy (2,975 yards, 13 games)	2010
226.9 John Parker Wilson (2,950 yards, 13 games)	2007
Career	
180.0 John Parker Wilson (8,099 yards, 45 games)	2005-08
170.9 Gary Hollingsworth (3,759 yards, 22 games)	1989-90
170.9 Scott Hunter (4,785 yards, 28 games)	1968-70
164.6 Greg McElroy (5,762 yards, 35 games)	2007-10
170.2 AJ McCarron (9,019 yards, 53 games)	2010-13

ALL-PURPOSE YARDS

	ON OSE IANDS	
Game		
317	Siran Stacy vs. Tennessee (125 rush, 158 receiving, 34 KOR) Oct. 21,	1989
300	Bobby Humphrey at Mississippi State (284 rush, 16 receiving)Nov. 1,	1986
297	Kerry Goode vs. Boston College (68 rush, 32 receiving, 197 KOR) Sept. 8,	1984
291	Shaun Alexander at LSU (291 rush)Nov. 9,	1996
288	Gene Jelks vs. Mississippi State (168 rush, 120 receiving)Nov. 2,	1985

RECORDS

Seasor		Caree	ar .	
2,310	Derrick Henry (2,219 rushing, 91 receiving)	3,591		2013-15
2,083	Trent Richardson (1,679 rushing, 338 receiving, 66 KOR)	3,565	Shaun Alexander (727 att.)	
2,016	Bobby Humphrey (1,471 rushing, 201 receiving, 344 KOR)	3,420	Bobby Humphrey (615 att.)	1985-88
1,992	Mark Ingram (1,658 rushing, 334 receiving)	3,324	Kenneth Darby (702 att.)	2003-06
1,961	David Palmer (278 rush, 1,000 receiving, 439 KOR, 244 PR)	3,322	T.J. Yeldon (576 att.)	2012-14
Caree	r			
4,958	Bobby Humphrey (3,420 rushing, 523 receiving, 1,015 KOR)		RAGE GAIN PER RUSH	
4,580	Trent Richardson (3,130 rushing, 730 receiving, 720 KOR)	Game		
4,433	Shaun Alexander (3,565 rushing, 778 receiving, 90 KOR)		num 5 attempts)	
4,006	Javier Arenas (2,166 KOR, 1,752 PR, 88 INT)	36.0	Harry Gilmer at Kentucky (216 yards on 6 carries)	
3,976	Mark Ingram (3,261 rushing, 670 receiving, 45 KOR)	28.4	Jimmy Taylor vs. Virginia Tech (142 yards on 5 carries)	
		27.6	Wilbur Jackson vs. Virginia Tech (138 yards on 5 carries) Tony Nathan vs. Vanderbilt (163 yards on 7 carries)	
ALL-F Seasor	PURPOSE YARDS PER GAME	23.3	Bobby Marlow vs. Delta State (103 yards on 5 carries)	
168.0	Bobby Humphrey (2,016 yards in 12 games)	(Minim	num 10 attempts)	
163.4	David Palmer (1,961 yards in 12 games)	16.2	Glen Coffee at Arkansas (162 yards on 10 carries)	Sept. 20, 2008
163.3	Shaun Alexander (1,796 yards in 12 games)	15.2	Trent Richardson vs. North Texas (167 yards on 11 carries)	Sept. 17, 2011
161.9	Bobby Humphrey (1,781 yards in 11 games)	14.1	Santonio Beard vs. Tennessee (141 yards on 10 carries)	Oct. 20, 2001
160.2	Trent Richardson (2,083 yards in 13 games)	13.9	Bobby Marlow at Georgia Tech (180 yards on 13 carries)	
		13.2	Ahmaad Galloway vs. Vanderbilt (172 yards on 13 carries)	Sept. 9, 2000
Caree	r			
141.7	Bobby Humphrey (4,958 yards in 35 games)		num 20 attempts)	N= 0 4001
127.3	Shaud Williams (3,310 yards in 26 games)	14.6	Shaun Alexander at LSU (291 yards on 20 carries)	
122.4	David Palmer (3,916 yards in 32 games)	10.3	Shaun Alexander vs. Vanderbilt (206 yards on 20 carries)	
120.9	Siran Stacy (2,780 yards in 23 games)	10.3	Mark Ingram vs. South Carolina (246 yards on 24 carries)	
120.5	Trent Richardson (4,580 yards in 38 games)	9.9 9.5	Santonio Beard at Auburn (199 yards on 20 carries) Steadman Shealy vs. Mississippi State (190 yards on 20 carries	
		7.0	Steadman Sheary vs. Mississippi State (170 yards on 20 carries	,,
ВНе	NUMO DECODOS	Seaso		
KUS	SHING RECORDS		num 100 attempts)	1050
		7.47	Bobby Marlow (882 yards on 118 carries)	
ATTE	MOTO	7.10	Damien Harris (1,037 yards on 146 carries)	
	MPTS	6.73 6.67	Kerry Goode (693 yards on 103 carries)	
Game		6.39	Bobby Marlow (728 yards on 114 carries)	
46	Derrick Henry vs. Auburn (271 yards)	0.37	bobby Mariow (720 yards on 114 carries)	1731
44	Derrick Henry vs. Florida (189 yards)	(Minim	num 200 attempts)	
42	Johnny Musso vs. Auburn (221 yards)	6.48	Eddie Lacy (1,322 yards on 204 carries)	2012
40	Shaud Williams vs. Tennessee (166 yards) Oct. 25, 2003 Dennis Riddle at Tennessee (184 yards) Oct. 26, 1996	6.23	Bobby Humphrey (1,471 yards on 236 carries)	
38 38	Dennis Riddle vs. Mississippi State (181 yards)	6.12	Mark Ingram (1,658 yards on 271 carries)	
38	Derrick Henry vs. LSU (210 yards)	5.97	T.J. Yeldon (1,235 yards on 207 carries)	
50	Definition 10 str. 2010	5.94	Glen Coffee (1,383 yards on 233 carries)	2008
Seasor		Caree	ar.	
395	Derrick Henry (2,219 yards)		num 200 attempts)	
302	Shaun Alexander (1,383 yards)	7.21	Wilbur Jackson (1,529 yards on 212 carries)	1071 72
291	Sherman Williams (1,341 yards)	6.77	Eddie Lacy (2,402 yards on 355 carries)	
283	Trent Richardson (1,679 yards)	6.44	Tony Nathan (1,997 yards on 310 carries)	
280	Shaud Williams (1,367 yards)	6.42	Kenyan Drake (1,495 yards on 233 carries)	
Camaa	_	6.34	Dixie Howell (1,508 yards on 238 carries)	
Caree		0.01	Sinio Horron (17,000 yaras en 200 darries)	
727	Shaun Alexander (3,565 yards)	(Minim	num 400 attempts)	
702 615	Kenneth Darby (3,324 yards) 2003-06 Bobby Humphrey (3,420 yards) 1985-88	6.27	Bobby Marlow (2,560 yards on 408 carries)	1950-52
615 612	Dennis Riddle (2,645 yards)	5.97	Derrick Henry (3,591 yards on 602)	
602	Derrick Henry (3,591 yards)	5.80	Trent Richardson (3,130 yards on 540 carries)	2009-11
552	2013-13	5.77	T.J. Yeldon (3,322 yards on 576 carries)	2012-14
	CECUTIVE DUCUES	5.70	Mark Ingram (3,261 yards on 572 carries)	2008-10
	SECUTIVE RUSHES			
15	Sherman Williams at Arkansas	RUSI	HING TOUCHDOWNS	
14	Derrick Henry at Auburn	Game		
13	Bobby Humphrey at Penn State	5	Santonio Beard vs. Ole Miss	Oct. 12 2002
12	· ·	5	Shaun Alexander vs. BYU	
11	Sherman Williams vs. Tulane	4	Johnny Musso at Florida	
		4	David Casteal at Mississippi State	
YARD	os estados esta	4	Siran Stacy vs. Memphis	
Game		4	Shaun Alexander at LSU	
291	Shaun Alexander at LSU (20 att.)	4	Trent Richardson at Ole Miss	Oct. 15, 2011
284	Bobby Humphrey at Mississippi State (30 att.)Nov. 1, 1986			
271	Derrick Henry at Auburn (46 att.)	Seaso		
246	Mark Ingram vs. South Carolina (24 att.)	28	Derrick Henry	
236	Derrick Henry at Texas A&M (32 att.) Oct. 17, 2015	21	Trent Richardson	
•		19	Shaun Alexander	
Seasor		17	Siran Stacy	
2,219	Derrick Henry (395 att.) 2015	17	Mark Ingram	
1,679	Trent Richardson (283 att.)	17	Eddie Lacy	2012
1,658	Mark Ingram (271 att.)			
1,471	Bobby Humphrey (236 att.)	Caree		
1,383	Shaun Alexander (302 att.)	42	Mark Ingram	
1,383	Glen Coffee (232 att.)	42	Derrick Henry	
		41	Shaun Alexander	
		37 35	T.J. Yeldon Trent Richardson	

	RECO	RDS								
	LONGE	ST TOUCHDOWN RUSHES				Siran Sta	cy, 1989 (So.)			
		nris Anderson vs. Temple		Sept. 7.	1991	Date	Opponent	Att.	Yards	TD
		arry Gilmer at Kentucky				Sept. 16	Memphis			
		obby Marlow at Georgia Tech				Sept. 23	Kentucky			
		len Coffee at Arkansas				Sept. 30	at Vanderbilt	14	28	1
	87 Ca	alvin Culliver vs. Virginia Tech		Oct. 27,	1973	Oct. 7	at Ole Miss (Jackson, Miss.)		62	1
	87 Bi	Ily Jackson at Florida		Oct. 14,	1978	Oct. 14	Southwestern Louisiana			
						Oct. 21	Tennessee			
	1 000 V	ARD RUSHING SEASONS				Oct. 28	at Penn State			
						Nov. 4	Mississippi State			
		lusso, 1970 (Jr.)	444	V		Nov. 11	at LSU			
	Date	Opponent	Att.	Yards	TD	Nov. 18 Dec. 2	Southern Miss			
	Sept. 12	Southern CaliforniaVirginia Tech				Totals	(11 games)			
	Sept. 19 Sept. 26	Florida				Jan. 1	*Miami			
	Oct. 3	at Ole Miss (Jackson, Miss.)					Bowl (New Orleans, La.)			0
	Oct. 10	Vanderbilt				— Sugar	Bowl (New Orleans, La.)			
	Oct. 17	at Tennessee				Cl	Williams 1004 (Ca)			
	Oct. 24	at Houston					Williams, 1994 (Sr.)			
	Oct. 31	Mississippi State				Date	Opponent	Att.	Yards	TD
	Nov. 7	LSU	18	44	0	Sept. 3	Chattanooga			
	Nov. 14	at Miami	17	80	0	Sept. 10 Sept. 17	Vanderbilt at Arkansas			
	Nov. 28	Auburn				Sept. 17	Tulane			
	Totals	(11 games)				Oct. 1	Georgia			
	Dec. 31	*Oklahoma	27	138	0	Oct. 8	Southern Miss			
	* — Bluebo	onnet Bowl (Houston, Texas)				Oct. 15	at Tennessee			
						Oct. 22	Ole Miss			
	Johnny N	lusso, 1971 (Sr.)				Nov. 5	at LSU			
	Date	Opponent	Att.	Yards	TD	Nov. 12	at Mississippi State			
	Sept. 10	at Southern California	16		2	Nov. 19	Auburn			
	Sept. 18	Southern Miss	12	65	2	Dec. 3	#Florida	29	99	0
	Sept. 25	at Florida	21	97	4	Totals	(12 games)	291	1,341	8
	Oct. 2	Ole Miss				Jan. 2	*Ohio State	27	164	1
	Oct. 9	at Vanderbilt				# — SEC C	hampionship Game (Atlanta, Ga.)			
	Oct. 16	Tennessee				* — Citrus	Bowl (Orlando, Fla.)			
	Oct. 23	Houston								
	Oct. 30	at Mississippi State				Dennis R	iddle, 1996 (Jr.)			
	Nov. 6	at LSU				Date	Opponent	Att.	Yards	TD
	Nov. 13	Miami				Aug. 31	Bowling Green		27	1
	Nov. 27	Auburn				Sept.7	Southern Miss			
	Totals	(10 games) *Nebraska				Sept. 14	Vanderbilt	10	20	0
	Jan. 1		10	19	0	Sept. 21	at Arkansas	20	77	1
	" — Orang	e Bowl (Miami, Fla.)				Oct. 5	Kentucky	17	49	3
	D = I= I=					Oct. 12	at North Carolina State			
		ımphrey, 1986 (So.)				Oct. 19	Ole Miss			
	Date	Opponent	Att.	Yards	TD	Oct. 26	at Tennessee			
	Aug. 27	#vs. Ohio State				Nov. 8	at LSU			
	Sept. 6	Vanderbilt				Nov. 15	at Mississippi State			
	Sept. 13	Southern Miss				Nov. 22 Dec. 7	Auburn#Florida			
	Sept. 20 Oct. 4	at Florida Notre Dame				Totals	(12 games)			
١	Oct. 4	Memphis				Jan. 1	*Michigan			
ı	Oct. 11	at Tennessee					hampionship Game (Atlanta, Ga.)			0
ı	Oct. 25	Penn State					ick Bowl (Tampa, Fla.)			
ı	Nov. 1	at Mississippi State				- Outba	ick bowi (lampa, lia.)			
ı	Nov. 8	LSU				Shaup Al	exander, 1998 (Jr.)			
ı	Nov. 15	Temple	23	129	3			444	V	
ı	Nov. 29	Auburn	28	204	0	Date Sont F	Opponent	Att.	Yards	TD
1	Totals	(11 games)				Sept. 5 Sept. 12	BYU Vanderbilt			
ı	Dec. 25	*Washington	28	159	2	Sept. 12	at Arkansas			
ı		f Classic (East Rutherford, N.J.)				Oct. 3	Florida			
_	* — Sun Bo	owl (El Paso, Texas)				Oct. 10	Ole Miss (OT)			
						Oct. 17	East Carolina			
	Bobby Hu	ımphrey, 1987 (Jr.)				Oct. 24	at Tennessee			
	Date	Opponent	Att.	Yards	TD	Oct. 31	Southern Miss		141	0
	Sept. 5	Southern Miss	17	84	2	Nov. 7	at LSU	22	109	0
	Sept. 12	at Penn State				Nov. 14	at Mississippi State			
	Sept. 19	Florida				Nov. 21	Auburn			
	Sept. 26	at Vanderbilt				Totals	(11 games)			
	Oct. 3	Southwestern Louisiana				Dec. 29	*Virginia Tech	21	55	0
	Oct. 10	at Memphis				* — Music	City Bowl (Nashville, Tenn.)			
	Oct. 17	Tennessee								
	Oct. 31	Mississippi State				Shaun Ale	exander, 1999 (Sr.)			
	Nov. 7 Nov. 14	at LSUat Notre Dame				Date	Opponent	Att.	Yards	TD
	Nov. 14 Nov. 27	Auburn				Sept. 4	at Vanderbilt	26	109	2
	Totals	(11 games)				Sept. 11	Houston			
	Jan. 2	*Michigan				Sept. 18	Louisiana Tech			
		Fame Bowl (Tampa, Fla.)	21		2	Sept. 25	Arkansas			
	— пан о	rame bowi (tampa, ria.)				Oct. 2	at Florida (OT)			
						Oct. 16	at Ole Miss			
						Oct. 23	Tennessee			
						Oct. 30	Southern Miss			
						Nov. 6	LSU			
						Nov. 13 Nov. 20	Mississippi Stateat Auburn			
						Dec. 4	#Florida			
						Totals	(12 games)			
						Jan. 1	*Michigan			
							hampionship Game (Atlanta, Ga.)	∠⊍		J
						* Orana	o Rowl (Miami, Ela.)			

Dec. 4 Totals Jan. 1

^{# —} SEC Championship Game (Atlanta, Ga.)
* — Orange Bowl (Miami, Fla.)

Date	Opponent	Att.	Yards	TD
Aug. 30	South Florida	28	98	2
Sept. 6	Oklahoma			
Sept. 13	Kentucky	30	174	3
Sept. 20	Northern Illinois	13	96	1
Sept. 27	Arkansas	19	135	1
Oct. 4	at Georgia	15	58	0
Oct. 11	Southern Miss	28	170	2
Oct. 18	at Ole Miss	18	63	2
Oct. 25	Tennessee (5 OT)	40	166	1
Nov. 8	at Mississippi State	25	89	1
Nov. 15	LSU	11	29	0
Nov. 22	at Auburn	18	93	1
Nov. 29	at Hawai'i	18	105	1
Totals	(13 games)			14
	(13 games)	280		14
Totals Kenneth Date		280		14 TD
Kenneth	(13 games) Darby, 2004 (So.)	280	1,367 Yards	TD
Kenneth Date Sept. 4	(13 games) Darby, 2004 (So.) Opponent	280 Att. 11	1,367 <i>Yards</i> 111	<i>TD</i>
Kenneth Date Sept. 4 Sept. 11	(13 games) Darby, 2004 (So.) Opponent Utah State	Att	Yards 111 86	<i>TD</i> 1
Kenneth Date Sept. 4 Sept. 11 Sept. 18	(13 games) Darby, 2004 (So.) Opponent Utah State Ole Miss	Att	Yards1118663	<i>TD</i> 1 0
Kenneth Date Sept. 4 Sept. 11 Sept. 18 Sept. 25	(13 games)	Att	Yards 111 86 63	<i>TD</i> 1 0 2 0
Kenneth Date Sept. 4 Sept. 11 Sept. 18 Sept. 25 Oct. 2	Darby, 2004 (So.) Opponent Utah State Ole Miss. Western Carolina. at Arkansas.	Att	Yards 1,367 111	<i>TD</i> 120
Kenneth Date Sept. 4 Sept. 11 Sept. 18 Sept. 25 Oct. 2 Oct. 9	(13 games) Darby, 2004 (So.) Opponent Utah State Ole Miss. Western Carolina at Arkansas. South Carolina	Att	Yards 86 63 51 27 99	<i>TD</i> 10200
Kenneth Date Sept. 4 Sept. 11 Sept. 18 Sept. 25 Oct. 2 Oct. 9 Oct. 16	(13 games)	Att	Yards11186635199197	<i>TD</i> 102000
Kenneth Date Sept. 4 Sept. 11 Sept. 18 Sept. 25 Oct. 2 Oct. 9 Oct. 16 Oct. 23	(13 games) Darby, 2004 (So.) Opponent Utah State Ole Miss Western Carolina at Arkansas. South Carolina at Kentucky. Southern Miss at Tennessee		Yards	7D1
Kenneth Date Sept. 4 Sept. 11 Sept. 18 Sept. 25 Oct. 2 Oct. 9 Oct. 16 Oct. 23 Nov. 6	(13 games)	Att. 11 17 9 16 6 20 29 29 25 36	Yards	7D100
Kenneth Date Sept. 4 Sept. 11 Sept. 18 Sept. 25 Oct. 2 Oct. 9 Oct. 16 Oct. 23 Nov. 6 Nov. 13	(13 games)	Att	Yards	7D 1 1 1 1 1 1 1 1 1 1 1 1 1 1 1 1 1 1 1
Kenneth Date Sept. 4	(13 games)	Att	Yards	7DD 1 1 1 1 1 1 1 1 1 1 1 1 1 1 1 1 1 1

Kenneth	Darby.	2005	(Jr.)	
Keimetii	Dai Dy,	2005	(31.)	


* — Music City Bowl (Nashville, Tenn.)

	, di by, 2000 (51.)			
Date	Opponent		Yards	
Sept. 3	Middle Tennessee		90	0
Sept. 10	Southern Miss	22	79	0
Sept. 17	at South Carolina	20	145	1
Sept. 24	Arkansas	18	98	0
Oct. 1	Florida	15	101	0
Oct. 15	at Ole Miss	20	100	1
Oct. 22	Tennessee	23	86	0
Oct. 29	Utah State			
Nov. 5	at Mississippi State	21	122	0
Nov. 12	LSU (OT)	21	104	0
Nov. 19	at Auburn	18	89	0
Jan. 2	*Texas Tech	29	81	0
Totals	(12 games)	239	1,242	3
*Cotton Box	wl (Arlington, Texas)			

Glen Coffee, 2008 (Jr.)

Gien Con	ree, 2008 (Jr.)			
Date	Opponent	Att.	Yards	TD
Aug. 30	\$vs. Clemson	17	90	0
Sept. 6	Tulane	9	55	0
Sept. 13	Western Kentucky	11	97	0
Sept. 20	at Arkansas	10	162	2
Sept. 27	at Georgia	23	86	2
Oct. 4	Kentucky	25	218	1
Oct. 18	Ole Miss	17	73	1
Oct. 25	at Tennessee	19	78	1
Nov. 1	Arkansas State	9	56	1
Nov. 8	at LSU	26	126	1
Nov. 15	Mississippi State	17	71	0
Nov. 29	Auburn			
Dec. 6	#Florida	21	112	1
Jan. 2	*Utah	13	36	0
Totals	(14 games)	233	1,383	10

- \$ Chick-fil-A College Kickoff (Atlanta, Ga.) # SEC Championship Game (Atlanta, Ga.) * Sugar Bowl (New Orleans, La.)



Mark I	ngram,	2009	(So.
--------	--------	------	------


Date	Opponent	Att.	Yards	TD
Sept. 5	\$vs. Virginia Tech	26	150	1
Sept. 12	Florida International	10		1
Sept. 19	North Texas	8	91	1
Sept. 26	Arkansas	17	50	1
Oct. 3	at Kentucky	22	140	2
Oct. 10	at Ole Miss	28	172	1
Oct. 17	South Carolina	24	246	1
Oct. 24	Tennessee	18	99	0
Nov. 7	LSU	22	144	0
Nov. 14	at Mississippi State	19	149	2
Nov. 21	Chattanooga	11	102	2
Nov. 27	at Auburn	16	30	0
Dec. 5	#Florida	28		3
Jan. 7	*Texas	22		2
Totals	(14 games)			
\$ - Chick-	-fil-A College Kickoff (Atlanta, Ga.)			

- Chick-fil-A College Kickoff (Atlanta, Ga.)
 SEC Championship Game (Atlanta, Ga.)
 Citi BCS National Championship Game at Rose Bowl (Pasadena, Calif.)

Trent Richardson, 2011 (Jr.)

Date	Opponent	Att.	Yards	TD
Sept. 3	Kent State	13	37	3
Sept. 10	at Penn State	26	111	2
Sept. 17	North Texas	11	167	3
Sept. 24	Arkansas	17	126	0
Oct. 1	at Florida	29	181	2
Oct. 8	Vanderbilt	19	107	1
Oct. 15	Ole Miss	17	183	4
Oct. 22	Tennessee	17	77	2
Nov. 5	LSU		89	0
Nov. 12	at Mississippi State		127	1
Nov. 19	Georgia Southern	32	175	2
Nov. 29	at Auburn			
Jan. 9	*LSU	20	96	1
Totals	(13 games)	283	1,679	21
* ****	DOC NOT THE TOTAL TOTAL OF THE	0.1		

 * — Allstate BCS National Championship Game (New Orleans, La.)



Eddie	Lacy,	2012	(Jr.)
Dato		Onnon	ont

	- J1 = (- · ·)			
Date	Opponent	Att.	Yards	TD
Sept. 1	\$vs. Michigan	9	35	1
Sept. 8	Western Kentucky	9	36	0
Sept. 15	at Arkansas	12	55	3
Sept. 22	Florida Atlantic	15	106	0
Sept. 29	Ole Miss	19	82	0
Oct. 13	at Missouri	18	177	3
Oct. 20	at Tennessee	17	79	0
Oct. 27	Mississippi State	10	26	0
Nov. 3	at LSU	11	83	1
Nov. 10	Texas A&M	16	92	1
Nov. 17	Western Carolina	10	99	3
Nov. 24	Auburn	18	131	2
Dec. 1	#Georgia	20	181	2
Jan. 7	*Notre Dame	20	140	1
Totals	(14 games)	204	1,322	17
\$ - Cowbo	ovs Kickoff Classic (Arlington Texas)			

- Cowboys Kickoff Classic (Arlington, Texas
 SEC Championship Game (Atlanta, Ga.)
- * Discover BCS National Championship Game (Miami Gardens, Fla.)

T.J. Yeldon, 2012 (Fr.)

Date	Opponent	Att.	Yards	TD
Sept. 1	\$vs. Michigan	11	111	1
Sept. 8	Western Kentucky		25	0
Sept. 15	at Arkansas		55	1
Sept. 22	Florida Atlantic	10	63	0
Sept. 29	Ole Miss	10	38	0
Oct. 13	at Missouri	18	144	2
Oct. 20	at Tennessee	15	129	2
Oct. 27	Mississippi State	10	84	1
Nov. 3	at LSU	11	76	0
Nov. 10	Texas A&M	10	29	1
Nov. 17	Western Carolina		55	1
Nov. 24	Auburn	8	38	1
Dec. 1	#Georgia	25	153	1
Jan. 7	*Notre Dame	21	108	1
Totals	(14 games)	175	1,108	12

- \$ Cowboys Kickoff Classic (Arlington, Texas)
 # SEC Championship Game (Atlanta, Ga.)
 * Discover BCS National Championship Game (Miami Gardens, Fla.)

T.J. Yeldon, 2013 (So.)

Date	Opponent	Att.	Yards	TD
Aug. 31	\$vs. Virginia Tech	17	75	1
Sept. 14	Texas A&M	25	149	1
Sept. 21	Colorado State	7	49	0
Sept. 28	Ole Miss	17	121	1
Oct. 5	Georgia State	6		1
Oct. 12	at Kentucky			
Oct. 19	Arkansas	12		1
Oct. 26	Tennessee	15	72	3
Nov. 9	LSU	25		2
Nov. 16	at Mississippi State	24	160	0
Nov. 23	Chattanooga	6	66	1
Nov. 30	at Auburn	26	141	1
Jan. 2	*vs. Oklahoma	17	72	1
Totals	(13 games)	207	1,235	14
\$ Chick	fil A Vickoff Classic (Atlanta Gal)			

- Chick-fil-A Kickoff Classic (Atlanta, Ga.) - Allstate Sugar Bowl (New Orleans, La.)

Derrick Henry, 2015 (Jr.)

Date	Opponent	Att.	Yards	TD
Sept. 5	\$vs. Wisconsin	13	147	3
Sept. 12	Middle Tennessee	18	96	3
Sept. 19	Ole Miss	23	127	1
Sept. 26	Louisiana-Monroe	13	52	1
Oct. 3	Georgia	26	148	1
Oct. 10	Arkansas	27	95	1
Oct. 17	at Texas A&M	32	236	2
Oct. 24	Tennessee	28	143	2
Nov. 7	LSU	38	210	3
Nov. 14	at Mississippi State	22	204	2
Nov. 21	Chattanooga	9	68	2
Nov. 28	at Auburn	46	271	1
Dec. 5	#vs. Florida	44	189	1
Dec. 31	*vs. Michigan State			
Jan. 11	^vs. Clemson	36	158	3
Totals	(15 games)	395	2,219	28

- AdvoCare Classic (Arlington, Texas)

- # SEC Championship Game (Atlanta, Ga.)
 * Goodyear Cotton Bowl (Arlington, Texas)
 ^ College Football Playoff National Championship (Glendale, Ariz.)

RFCORDS 529 508 495 180 452 144 433

Damien	Harris, 2016 (So.)			
Date	Opponent	Att.	Yards	TD
Sept. 3	\$vs. Southern California			
Sept. 10	Western Kentucky			
Sept. 17	at Ole Miss			
ept. 24	Kent State			
Oct. 1	Kentucky			
Oct. 8	at Arkansas			
Oct. 15	at Tennessee Texas A&M			
Oct. 22 Nov. 5	at LSU			
lov. 3	Mississippi State			
lov. 12	Chattanooga			
lov. 26	Auburn			
Dec. 3	#vs. Florida			
Dec. 31	*vs. Washington			
an. 9	^vs. Clemson			
otals	(15 games)			
– SEC C – Chick	Care Classic (Arlington, Texas) Championship Game (Atlanta, Ga.) -fil-A Peach Bowl (Atlanta, Ga.)	(Tanana Ela)		
	ge Football Playoff National Championship R 200-YARD RUSHING PERFOR			
	sobby Humphrey	WIANCES		
	84 at Mississippi State		Oct 11 1	986
	20 at Penn State			
	17 at Tennessee			
	04 Auburn			
	Perrick Henry			700
	36 at Texas A&M		Oct 17 2	015
	10 vs. LSU			
	04 at Mississippi State			
	36 at Auburn			
	haun Alexander			
2	91 at LSU		Nov. 8. 1	996
	14 at Ole Miss			
	06 Vanderbilt			
_				,,,
00-YA	RD RUSHING GAMES IN A SEA	SON		
	Perrick Henry			015
	Mark Ingram			
	rent Richardson			
	haun Alexander			
S	herman Williams		1	994
	.J. Yeldon			
K	enneth Darby			005
	haun Alexander			
S	iran Stacy		1	989
	lobby Humphrey			
ΔRFF	R 100-YARD RUSHING PERFOR	MANCES		
	obby Humphrey		1985	5-88
-	haun Alexander			
	Perrick Henry			
	rent Richardson			
	enneth Darby			
	herman Williams			
	Mark Ingram			
∠ IV	iai k ii iyi ai ii)- IU

Player (Years). Yards
Derick Henry (2013-15). 3,591
Shaun Alexander (1996-99). 3,565
Bobby Humphrey (1985-88). 3,420

Kenneth Darby (2003-06) 3,329 T.J. Yeldon (2012-14) 3,322

 Mark Ingram (2008-10)
 3,261

 Trent Richardson (2009-11)
 3,130

 Johnny Musso (1969-71)
 2,741

Dennis Riddle (1994-97) 2,645
Bobby Marlow (1950-52) 2,604
 Sherman Williams (1991-94)
 2,486

 Eddie Lacy (2010-12)
 2,402

Ricky Moore (1981-84)2,270 Glen Coffee (2005, 2007-08)......2,107

 Siran Stacy (1989-91)
 2,105

 Harry Gilmer (1944-47)
 2,025

 Tony Nathan (1975-78)
 1,997

 Ahmaad Galloway (1999-2002)
 1,830

 Lowell Tew (1944-47)
 1,829

Major Ogilvie (1977-80) 1,718
Derrick Lassic (1989-92) 1,696

CAREER 1,000-YARD RUSHERS

2 3.

4 5.

6.

12 13

14. 15

16.

17 18

19

20 21. 22.

23. 24.

		UEPOUDS
26.	Calvin Culliver (1973-76)	1.568
27.	Wilbur Jackson (1971-73)	
28.	Dixie Howell (1933-34)	1,508
29.	Kenyan Drake (2012-15)	
30.	Linnie Patrick (1980-83)	1,480
31.	Steve Bowman (1963-65)	
32.	Santonio Beard (2000-03)	
33.	Walter Lewis (1980-83)	1,433
34.	Billy Jackson (1978-80)	1,408
35.	Murry Hill (1985-89)	
36.	Steadman Shealy (1977-79)	1,395
37.	Kerry Goode (1983-87)	1,350
38.	Paul Ott Carruth (1981-82, 1984)	1,336
39.	Chris Anderson (1990-93)	1,278
40.	Richard Todd (1973-75)	
41.	Santonio Beard (2000-02)	1,245
42.	Tom Calvin (1948-50)	1,206
43.	Damien Harris (2015-present)	
44.	Terry Grant (2006-09)	
45.	Tyler Watts (1999-2002)	
46.	Willie Shelby (1973-75)	
47.	Steve Whitman (1977-79)	
48.	Pat Trammell (1959-61)	
	Curtis Alexander (1993-97)	
50.	Gene Jelks (1985-86)	
51.	Mike Fracchia (1960-63)	
52.	Steve Bisceglia (1971-72)	
53.	Martin Houston (1989-92)	
54.	Bobby Luna (1951-54)	
55.	Randy Billingsley (1972-74)	
56.	Kevin Turner (1988-91)	1,020
Bold	indicates current players	
DA	LOCUMO DECODRO	
PA	ASSING RECORDS	
	TAINTS	
AIT	EMPTS	

Gairie		
55	Scott Hunter vs. Auburn (30 completions, 484 yards	s) Nov. 29, 1969
53	John Parker Wilson vs. Florida St. (28 completions,	240 yards) Sept. 29, 2007
49	Gary Hollingsworth at Auburn (27 completions, 340	yards) Dec. 2, 1989
46	Gary Hollingsworth vs. Tennessee (32 completions,	379 yards) Oct. 21, 1989
46	John Parker Wilson vs. Tennessee (32 completions,	363 yards) Oct. 20, 2007
Seasor		
462	John Parker Wilson (255 completions, 2,846 yards)	2007
393	Jake Coker (263 completions, 3,110 yards)	2015
391	Blake Sims (252 completions, 3,487 yards)	2014
382	Jalen Hurts (240 completions, 2,780 yards)	2016
379	John Parker Wilson (216 completions, 2,707 yards)	2006
Career		
1,175	John Parker Wilson (665 completions, 7,924 yards)	
1,026	AJ McCarron (686 completions, 9,019 yards)	
869	Brodie Croyle (488 completions, 6,382 yards)	
852	Andrew Zow (459 completions, 5,983 yards)	1998-2001
706	Jay Barker (402 completions, 5,689 yards)	1991-94
СОМ	PLETIONS	
	LETION	
Game		

Game			
32	Gary Hollingsworth vs. Tennessee (46 att., 379 yards)	Oct. 21,	1989
32	John Parker Wilson vs. Tennessee (46 att., 363 yards)	Oct. 20,	2007
30	Scott Hunter vs. Auburn (55 att., 484 yards)	Nov. 29,	1969
28	Andrew Zow at Florida (40 att., 336 yards)	.Oct. 2,	1999
28	John Parker Wilson vs. Florida State (53 att., 240 yards) S	ept. 29,	2007
28	Jalen Hurts vs. Mississippi State (37 att., 347 yards)	lov. 12,	2016
Seasor	1		
263	Jake Coker (393 att., 3,110 yards)		2015
255	John Parker Wilson (462 att., 2,846 yards)		2007
252	Blake Sims (391 att., 3,487 yards)		2014
240	Jalen Hurts (382 att., 2,780 yards)		2016
226	AJ McCarron (336 att., 3,063 yards)		2013
Career			
686	AJ McCarron (1,026 att., 9,019 yards)	20	10-13
665	John Parker Wilson (1,175 att., 7,924 yards)		
488	Brodie Croyle (869 att., 6,382 yards)	200	02-05
459	Andrew Zow (852 att., 5,983 yards)		
436	Greg McElroy (658 att., 5,691 yards)	200	17_10

RECORDS

CONS	SECUTIVE COMPLETIONS	Caree	•	
16	Greg McElroy vs. Georgia State & Auburn	9,019	AJ McCarron (686 of 1,026)	2010-13
14	Greg McElroy vs. Florida International	7,924	John Parker Wilson (665 of 1,175)	
12	John Parker Wilson vs. Tennessee & Arkansas State Oct. 25 & Nov. 1, 2008	6,382	Brodie Croyle (488 of 869)	
12	Andrew Zow vs. Ole Miss Oct. 14, 2000	5,983	Andrew Zow (459 of 852)	
11	Jay Barker vs. Mississippi State	5,691	Greg McElroy (436 of 658)	2007-10
СОМ	PLETION PERCENTAGE	TOU	CHDOWN PASSES	
Game	LETION I ENCENTAGE	Game		
(Minim	um 10 completions)	5	Gary Hollingsworth at Ole Miss	
92.3%	Greg McElroy vs. Georgia State (12 of 13)	4	Mike Shula at Memphis	
86.7%	Greg McElroy vs. North Texas (13 of 15)	4	John Parker Wilson vs. Arkansas	
86.7%	Walter Lewis vs. Ole Miss (13 of 15)	4	AJ McCarron (7 Times — Most Recent: vs. Georgia State)	
86.7%	Danny Woodson at Vanderbilt (13 of 15)	4	Blake Sims (2 Times – Most Recent: vs. Auburn)	
84.6%	Harry Gilmer vs. Georgia Tech (11 of 13)	4	Jalen Hurts (vs. Mississippi State)	NOV. 12, 2016
(Minim	um 15 completions)	Seaso	า	
93.8%	AJ McCarron vs. Georgia State (15 of 16)Oct. 5, 2013	30	AJ McCarron	
84.2%	Ken Stabler at Ole Miss (16 of 19)Oct. 1, 1966	28	AJ McCarron	
81.8%	Andrew Zow vs. Ole Miss (18 of 22)	28	Blake Sims	
81.3%	John Parker Wilson at Georgia (13 of 16)	23	Jalen Hurts	
80.0%	John Parker Wilson at Arkansas (16 of 20)Sept. 23, 2006	21	Jake Coker	2015
	um 20 completions)	Caree	r	
85.2%	Blake Sims vs. Missouri (23 of 27)	77	AJ McCarron	
83.3%	Jake Coker vs. Michigan State (25 of 30)	47	John Parker Wilson	2005-08
80.0%	Tyler Watts at South Carolina (20 of 25)	41	Brodie Croyle	
79.4%	Greg McElroy at South Carolina (27 of 34)	39	Greg McElroy	
78.1%	AJ McCarron vs. Ole Miss (25 of 32)	35	Mike Shula	
(Minim	um 30 completions)	35	Andrew Zow	1998-2001
	John Parker Wilson vs. Tennessee (32 of 46)			
69.6%	Gary Hollingsworth vs. Tennessee (32 of 46) Oct. 21, 1989		GEST TOUCHDOWN PASSES (85 YARDS OR LONGER)	N. 00
54.5%	Scott Hunter vs. Auburn (30 of 55)	99	AJ McCarron to Amari Cooper at Auburn	
		94	Freddie Kitchens to Michael Vaughn vs. Florida	
Seasor	1	90	Jeff Dunn to Pierre Goode vs. Tennessee	
(Minim	um 50 completions)	87	Albert Elmore to Bobby Luna vs. Tulsa	
64.9%	Ken Stabler (74 of 114)	87 87	Brodie Croyle to Tyrone Prothro vs. Florida	
64.8%	Harry Gilmer (57 of 88)	86	Blake Sims to Kenyan Drake vs. Florida	
64.0%	Joe Namath (64 of 100)	85	Brodie Croyle to Zach Fletcher at Mississippi State	
61.3%	Harry Gilmer (57 of 93)	85	Greg McElroy to Trent Richardson vs. Ole Miss	
60.6%	Steve Sloan (97 of 160)	85	AJ McCarron to Kenny Bell vs. Florida Atlantic	
/Minim	um 100 completions)	00	To moder on to normy bon to riorida relativo	oopt: 22, 2012
(IVIII III III	um 100 completions)			
42 20/	Walter Lowis (102 of 144)			
62.2%	Walter Lewis (102 of 164)		RCEPTIONS THROWN	
61.9%	Tyler Watts (112 of 181)	Game		
61.9% 61.5%	Tyler Watts (112 of 181)	Game 5	Kenny Stabler vs. Tennessee	
61.9%	Tyler Watts (112 of 181)	Game 5 5	Kenny Stabler vs. Tennessee	Oct. 17, 1970
61.9% 61.5% 60.9% 60.5%	Tyler Watts (112 of 181) 2002 Jay Barker (139 of 226) 1994 Greg McElroy (198 of 325) 2009 David Smith (135 of 223) 1988	Game 5	Kenny Stabler vs. Tennessee	Oct. 17, 1970
61.9% 61.5% 60.9% 60.5% (Minima)	Tyler Watts (112 of 181) 2002 Jay Barker (139 of 226) 1994 Greg McElroy (198 of 325) 2009 David Smith (135 of 223) 1988 um 200 completions)	Game 5 5	Kenny Stabler vs. Tennessee	Oct. 17, 1970
61.9% 61.5% 60.9% 60.5% (Minimore)	Tyler Watts (112 of 181) 2002 Jay Barker (139 of 226) 1994 Greg McElroy (198 of 325) 2009 David Smith (135 of 223) 1988 um 200 completions) Greg McElroy (222 of 313) 2010	<u>Game</u> 5 5 5	Kenny Stabler vs. Tennessee	Oct. 17, 1970 Sept. 17, 1977
61.9% 61.5% 60.9% 60.5% (Minimor 70.9% 67.3%	Tyler Watts (112 of 181) 2002 Jay Barker (139 of 226) 1994 Greg McElroy (198 of 325) 2009 David Smith (135 of 223) 1988 um 200 completions) Greg McElroy (222 of 313) 2010 AJ McCarron (226 of 336) 2013	Game 5 5 5 Season	Kenny Stabler vs. Tennessee	Oct. 17, 1970 Sept. 17, 1977
61.9% 61.5% 60.9% 60.5% (Minimore, 70.9% 67.3% 67.2%	Tyler Watts (112 of 181) 2002 Jay Barker (139 of 226) 1994 Greg McElroy (198 of 325) 2009 David Smith (135 of 223) 1988 um 200 completions) 2010 Greg McElroy (222 of 313) 2010 AJ McCarron (226 of 336) 2013 AJ McCarron (211 of 314) 2012	<u>Season</u> 16	Kenny Stabler vs. Tennessee	Oct. 17, 1970 Sept. 17, 1977 1989 1970
61.9% 61.5% 60.9% 60.5% (Minimore) 70.9% 67.3% 67.2% 66.9%	Tyler Watts (112 of 181) 2002 Jay Barker (139 of 226) 1994 Greg McElroy (198 of 325) 2009 David Smith (135 of 223) 1988 um 200 completions) Greg McElroy (222 of 313) 2010 AJ McCarron (226 of 336) 2013 AJ McCarron (211 of 314) 2012 Jake Coker (262 of 393) 2015	<u>Game</u> 5 5 5 5 <u>Seasor</u> 16 15	Kenny Stabler vs. Tennessee Scott Hunter at Tennessee Jeff Rutledge at Nebraska 1 Gary Hollingsworth (339 att.). Scott Hunter (179 att.). Walter Lewis (256 att.) Mike Shula (235 att.).	Oct. 17, 1970 Sept. 17, 1977 1989 1970 1983 1986
61.9% 61.5% 60.9% 60.5% (Minimore, 70.9% 67.3% 67.2%	Tyler Watts (112 of 181) 2002 Jay Barker (139 of 226) 1994 Greg McElroy (198 of 325) 2009 David Smith (135 of 223) 1988 um 200 completions) 2010 Greg McElroy (222 of 313) 2010 AJ McCarron (226 of 336) 2013 AJ McCarron (211 of 314) 2012	Game 5 5 5 5 Season 16 15 15 15	Kenny Stabler vs. Tennessee Scott Hunter at Tennessee Jeff Rutledge at Nebraska Gary Hollingsworth (339 att.). Scott Hunter (179 att.). Walter Lewis (256 att.). Mike Shula (235 att.)	Oct. 17, 1970 Sept. 17, 1977 1989 1970 1983 1986
61.9% 61.5% 60.9% 60.5% (Minima 70.9% 67.3% 67.2% 66.9% 66.8%	Tyler Watts (112 of 181) 2002 Jay Barker (139 of 226) 1994 Greg McElroy (198 of 325) 2009 David Smith (135 of 223) 1988 um 200 completions) Greg McElroy (222 of 313) 2010 AJ McCarron (226 of 336) 2013 AJ McCarron (211 of 314) 2012 Jake Coker (262 of 393) 2015 AJ McCarron (219 of 328) 2011	Game 5 5 5 5 5 5 5 5 5 5 5 5 5 5 5 5 5 5 5	Kenny Stabler vs. Tennessee	Oct. 17, 1970 Sept. 17, 1977 1989 1970 1983 1986
61.9% 61.5% 60.9% 60.5% (Minima 70.9% 67.3% 67.2% 66.9% 66.8% Careel	Tyler Watts (112 of 181) 2002 Jay Barker (139 of 226) 1994 Greg McElroy (198 of 325) 2009 David Smith (135 of 223) 1988 um 200 completions) Greg McElroy (222 of 313) 2010 AJ McCarron (226 of 336) 2013 AJ McCarron (211 of 314) 2012 Jake Coker (262 of 393) 2015 AJ McCarron (219 of 328) 2011	Game 5 5 5 5 5 5 5 5 5 5 5 15 15 15 15 Caree 32	Kenny Stabler vs. Tennessee	Oct. 17, 1970 Sept. 17, 1977 1989 1970 1983 1986
61.9% 61.5% 60.9% 60.5% (Minime 70.9% 67.3% 67.2% 66.9% 66.8% Career (Minime 60.7%	Tyler Watts (112 of 181) 2002 Jay Barker (139 of 226) 1994 Greg McElroy (198 of 325) 2009 David Smith (135 of 223) 1988 um 200 completions) Greg McElroy (222 of 313) 2010 AJ McCarron (226 of 336) 2013 AJ McCarron (211 of 314) 2012 Jake Coker (262 of 393) 2015 AJ McCarron (219 of 328) 2011 r um 100 completions) Steve Sloan (142 of 234) 1963-65	Game 5 5 5 5 5 5 5 5 5 5 5 5 5 5 5 5 5 5 5	Kenny Stabler vs. Tennessee Scott Hunter at Tennessee Jeff Rutledge at Nebraska 1 Gary Hollingsworth (339 att.). Scott Hunter (179 att.) Walter Lewis (256 att.). Mike Shula (235 att.). r Scott Hunter (672 att.) Andrew Zow (852 att.).	Oct. 17, 1970 Sept. 17, 1977 1989 1970 1983 1986 1968-70 1998-2001
61.9% 61.5% 60.9% 60.5% (Minimi 70.9% 67.3% 66.9% 66.8% Career (Minimi 60.7% 59.6%	Tyler Watts (112 of 181) 2002 Jay Barker (139 of 226) 1994 Greg McElroy (198 of 325) 2009 David Smith (135 of 223) 1988 um 200 completions) Greg McElroy (222 of 313) 2010 AJ McCarron (226 of 336) 2013 AJ McCarron (211 of 314) 2012 Jake Coker (262 of 393) 2015 AJ McCarron (219 of 328) 2011 r um 100 completions) Steve Sloan (142 of 234) 1963-65 David Smith (171 of 287) 1985-88	Game 5 5 5 5 5 5 5 5 5 5 5 5 5 5 5 5 5 5 5	Kenny Stabler vs. Tennessee Scott Hunter at Tennessee Jeff Rutledge at Nebraska Gary Hollingsworth (339 att.). Scott Hunter (179 att.). Walter Lewis (256 att.) Mike Shula (235 att.) r Scott Hunter (672 att.). Andrew Zow (852 att.). Mike Shula (578 att.).	Oct. 17, 1970 Sept. 17, 1977 1989 1970 1983 1968-70 1998-2001 1998-86
61.9% 61.5% 60.9% 60.5% (Minime 70.9% 67.3% 67.2% 66.9% 66.8% Career (Minime 60.7%	Tyler Watts (112 of 181) 2002 Jay Barker (139 of 226) 1994 Greg McElroy (198 of 325) 2009 David Smith (135 of 223) 1988 um 200 completions) Greg McElroy (222 of 313) 2010 AJ McCarron (226 of 336) 2013 AJ McCarron (211 of 314) 2012 Jake Coker (262 of 393) 2015 AJ McCarron (219 of 328) 2011 r um 100 completions) Steve Sloan (142 of 234) 1963-65	Game 5 5 5 5 5 5 5 5 5 5 5 5 5 5 5 5 5 5 5	Kenny Stabler vs. Tennessee Scott Hunter at Tennessee Jeff Rutledge at Nebraska 1 Gary Hollingsworth (339 att.). Scott Hunter (179 att.) Walter Lewis (256 att.). Mike Shula (235 att.). r Scott Hunter (672 att.) Andrew Zow (852 att.).	Oct. 17, 1970 Sept. 17, 1977 1989 1970 1983 1986 1968-70 1998-2001 1983-86 2005-08
61.9% 61.5% 60.9% 60.5% (Minimu 70.9% 67.3% 67.2% 66.9% 66.8% Career (Minimu 60.7% 59.6% 59.4%	Tyler Watts (112 of 181) 2002 Jay Barker (139 of 226) 1994 Greg McElroy (198 of 325) 2009 David Smith (135 of 223) 1988 um 200 completions) Greg McElroy (222 of 313) 2010 AJ McCarron (226 of 336) 2013 AJ McCarron (211 of 314) 2012 Jake Coker (262 of 393) 2015 AJ McCarron (219 of 328) 2011	Game 5 5 5 5 5 5 5 5 5 5 5 5 5 5 5 5 5 5 5	Kenny Stabler vs. Tennessee Scott Hunter at Tennessee Jeff Rutledge at Nebraska Gary Hollingsworth (339 att.). Scott Hunter (179 att.) Walter Lewis (256 att.). Mike Shula (235 att.). r Scott Hunter (672 att.). Andrew Zow (852 att.). Mike Shula (578 att.). John Parker Wilson (1,175 att.).	Oct. 17, 1970Sept. 17, 1977
61.9% 61.5% 60.9% 60.5% (Minimi 70.9% 67.3% 67.2% 66.9% 66.8% Career (Minimi 60.7% 59.6% 59.4% (Minimi	Tyler Watts (112 of 181) 2002 Jay Barker (139 of 226) 1994 Greg McElroy (198 of 325) 2009 David Smith (135 of 223) 1988 um 200 completions) Greg McElroy (222 of 313) 2010 AJ McCarron (226 of 336) 2013 AJ McCarron (211 of 314) 2012 Jake Coker (262 of 393) 2015 AJ McCarron (219 of 328) 2011 r um 100 completions) Steve Sloan (142 of 234) 1963-65 David Smith (171 of 287) 1985-88 Ken Stabler (180 of 303) 1965-67 um 250 completions)	Game 5 5 5 5 5 5 5 5 5 5 5 5 5 5 5 5 5 5 5	Kenny Stabler vs. Tennessee	Oct. 17, 1970Sept. 17, 1977
61.9% 61.5% 60.9% 60.5% (Minimi 70.9% 67.3% 67.2% 66.9% (Minimi 60.7% 59.6% 59.4% (Minimi 66.9%	Tyler Watts (112 of 181) 2002 Jay Barker (139 of 226) 1994 Greg McElroy (198 of 325) 2009 David Smith (135 of 223) 1988 um 200 completions) Greg McElroy (222 of 313) 2010 AJ McCarron (226 of 336) 2013 AJ McCarron (211 of 314) 2012 Jake Coker (262 of 393) 2015 AJ McCarron (219 of 328) 2011 r um 100 completions) Steve Sloan (142 of 234) 1963-65 David Smith (171 of 287) 1985-88 Ken Stabler (180 of 303) 1965-67 um 250 completions) AJ McCarron (686 of 1,026) 2010-13	Game 5 5 5 5 5 5 5 5 5 5 5 5 5 5 5 5 5 5 5	Kenny Stabler vs. Tennessee Scott Hunter at Tennessee Jeff Rutledge at Nebraska. 1 Gary Hollingsworth (339 att.). Scott Hunter (179 att.) Walter Lewis (256 att.). Mike Shula (235 att.). r Scott Hunter (672 att.) Andrew Zow (852 att.). Mike Shula (578 att.). John Parker Wilson (1,175 att.) Gary Hollingsworth (621 att.) Walter Lewis (504 att.)	Oct. 17, 1970Sept. 17, 1977
61.9% 61.5% 60.9% 60.5% (Minimu 70.9% 67.3% 66.9% 66.8% Career (Minimu 60.7% 59.6% 59.4% (Minimu 66.9% 66.6%	Tyler Watts (112 of 181) 2002 Jay Barker (139 of 226) 1994 Greg McElroy (198 of 325) 2009 David Smith (135 of 223) 1988 um 200 completions) Greg McElroy (222 of 313) 2010 AJ McCarron (226 of 336) 2013 AJ McCarron (211 of 314) 2012 Jake Coker (262 of 393) 2015 AJ McCarron (219 of 328) 2011 r um 100 completions) Steve Sloan (142 of 234) 1963-65 David Smith (171 of 287) 1985-88 Ken Stabler (180 of 303) 1965-67 um 250 completions) AJ McCarron (686 of 1,026) 2010-13 Jake Coker (301 of 452) 2014-15	Game 5 5 5 5 5 5 5 5 5 5 5 5 5 5 5 5 5 5 5	Kenny Stabler vs. Tennessee Scott Hunter at Tennessee Jeff Rutledge at Nebraska	Oct. 17, 1970Sept. 17, 1977
61.9% 61.5% 60.9% 60.5% (Minimi 70.9% 67.3% 67.2% 66.9% (Minimi 60.7% 59.6% 59.4% (Minimi 66.9%	Tyler Watts (112 of 181) 2002 Jay Barker (139 of 226) 1994 Greg McElroy (198 of 325) 2009 David Smith (135 of 223) 1988 um 200 completions) Greg McElroy (222 of 313) 2010 AJ McCarron (226 of 336) 2013 AJ McCarron (211 of 314) 2012 Jake Coker (262 of 393) 2015 AJ McCarron (219 of 328) 2011 r um 100 completions) Steve Sloan (142 of 234) 1963-65 David Smith (171 of 287) 1985-88 Ken Stabler (180 of 303) 1965-67 um 250 completions) AJ McCarron (686 of 1,026) 2010-13	Game 5 5 5 5 5 5 5 5 5 5 5 5 5 5 5 5 5 5 5	Kenny Stabler vs. Tennessee Scott Hunter at Tennessee Jeff Rutledge at Nebraska	Oct. 17, 1970Sept. 17, 1977
61.9% 61.5% 60.9% 60.5% 60.5% 67.2% 66.9% 66.8% Careet (Minimi 60.7% 59.4% (Minimi 66.9% 66.6% 66.6%	Tyler Watts (112 of 181) 2002 Jay Barker (139 of 226) 1994 Greg McElroy (198 of 325) 2009 David Smith (135 of 223) 1988 um 200 completions) Greg McElroy (222 of 313) 2010 AJ McCarron (226 of 336) 2013 AJ McCarron (211 of 314) 2012 Jake Coker (262 of 393) 2015 AJ McCarron (219 of 328) 2015 AJ McCarron (219 of 328) 2011 r um 100 completions) Steve Sloan (142 of 234) 1963-65 David Smith (171 of 287) 1985-88 Ken Stabler (180 of 303) 1965-67 um 250 completions) AJ McCarron (686 of 1,026) 2010-13 Jake Coker (301 of 452) 2014-15 Greg McElroy (436 of 658) 2007-10	Game 5 5 5 5 5 5 5 5 5 5 5 5 5 5 5 5 5 5 5	Kenny Stabler vs. Tennessee Scott Hunter at Tennessee Jeff Rutledge at Nebraska Gary Hollingsworth (339 att.). Scott Hunter (179 att.). Walter Lewis (256 att.). Mike Shula (235 att.). Scott Hunter (672 att.). Andrew Zow (852 att.). Mike Shula (578 att.). John Parker Wilson (1,175 att.). Gary Hollingsworth (621 att.). Walter Lewis (504 att.). EST INTERCEPTION PERCENTAGE In um 100 attempts)	Oct. 17, 1970 Sept. 17, 1977 1989 1970 1983 1986 1968-70 1998-2001 1983-86 2005-08 1989-90 1980-83
61.9% 61.5% 60.9% 60.5% (Minimi 70.9% 67.3% 66.9% 66.8% Careet (Minimi 60.7% 59.6% 59.4% (Minimi 66.6% 66.6% 64.0%	Tyler Watts (112 of 181) 2002 Jay Barker (139 of 226) 1994 Greg McElroy (198 of 325) 2009 David Smith (135 of 223) 1988 um 200 completions) Greg McElroy (222 of 313) 2010 AJ McCarron (226 of 336) 2012 Jake Coker (262 of 393) 2015 AJ McCarron (211 of 314) 2012 Jake Coker (262 of 393) 2015 AJ McCarron (219 of 328) 2011 r um 100 completions) Steve Sloan (142 of 234) 1963-65 David Smith (171 of 287) 1985-88 Ken Stabler (180 of 303) 1965-67 um 250 completions) AJ McCarron (686 of 1,026) 2010-13 Jake Coker (301 of 452) 2014-15 Greg McElroy (436 of 658) 2007-10 Blake Sims (275 of 430) 2011-14	Game 5 5 5 5 5 5 5 5 5 5 5 5 5 5 5 5 5 5 5	Kenny Stabler vs. Tennessee Scott Hunter at Tennessee Jeff Rutledge at Nebraska. 1 Gary Hollingsworth (339 att.). Scott Hunter (179 att.) Walter Lewis (256 att.) Mike Shula (235 att.). 7 Scott Hunter (672 att.) Andrew Zow (852 att.) Mike Shula (578 att.) John Parker Wilson (1,175 att.) Gary Hollingsworth (621 att.) Walter Lewis (504 att.) Walter Lewis (504 att.)	Oct. 17, 1970 Sept. 17, 1977 1989 1970 1983 1986 1968-70 1998-2001 1983-86 2005-08 1989-90 1980-83
61.9% 61.5% 60.9% 60.5% (Minimi 70.9% 67.2% 66.9% 66.8% Careet (Minimi 60.7% 59.6% 59.4% (Minimi 66.9% 66.3% 66.3% 66.3%	Tyler Watts (112 of 181) 2002 Jay Barker (139 of 226) 1994 Greg McElroy (198 of 325) 2009 David Smith (135 of 223) 1988 um 200 completions) Greg McElroy (222 of 313) 2010 AJ McCarron (226 of 336) 2013 AJ McCarron (211 of 314) 2012 Jake Coker (262 of 393) 2015 AJ McCarron (219 of 328) 2011 r um 100 completions) Steve Sloan (142 of 234) 1963-65 David Smith (171 of 287) 1985-88 Ken Stabler (180 of 303) 1965-67 um 250 completions) AJ McCarron (686 of 1,026) 2010-13 Jake Coker (301 of 452) 2014-15 Greg McElroy (436 of 658) 2007-10 Blake Sims (275 of 430) 2011-14 Tyler Watts (284 of 494) 1999-2002	Game 5 5 5 5 5 5 5 5 5 5 5 5 5 5 5 5 5 5 5	Kenny Stabler vs. Tennessee Scott Hunter at Tennessee Jeff Rutledge at Nebraska Gary Hollingsworth (339 att.). Scott Hunter (179 att.). Walter Lewis (256 att.). Mike Shula (235 att.). Scott Hunter (672 att.). Andrew Zow (852 att.). Mike Shula (578 att.). John Parker Wilson (1,175 att.). Gary Hollingsworth (621 att.). Walter Lewis (504 att.). EST INTERCEPTION PERCENTAGE In um 100 attempts)	Oct. 17, 1970 Sept. 17, 1977 1989 1970 1983 1986 1968-70 1998-2001 1983-86 2005-08 1989-90 1980-83
61.9% 61.5% 60.9% 60.5% (Minimi 70.9% 67.3% 66.9% 66.8% Careet (Minimi 60.7% 59.6% 59.4% (Minimi 66.9% 66.3% 64.0% 57.5%	Tyler Watts (112 of 181) 2002 Jay Barker (139 of 226) 1994 Greg McElroy (198 of 325) 2009 David Smith (135 of 223) 1988 um 200 completions) Greg McElroy (222 of 313) 2010 AJ McCarron (226 of 336) 2012 Jake Coker (262 of 393) 2015 AJ McCarron (211 of 314) 2012 Jake Coker (262 of 393) 2015 AJ McCarron (219 of 328) 2011 r um 100 completions) Steve Sloan (142 of 234) 1963-65 David Smith (171 of 287) 1985-88 Ken Stabler (180 of 303) 1965-67 um 250 completions) AJ McCarron (686 of 1,026) 2010-13 Jake Coker (301 of 452) 2014-15 Greg McElroy (436 of 658) 2007-10 Blake Sims (275 of 430) 2011-14	Game 5 5 5 5 5 5 5 5 5 5 5 5 5 5 5 5 5 5 5	Kenny Stabler vs. Tennessee Scott Hunter at Tennessee Jeff Rutledge at Nebraska	Oct. 17, 1970 Sept. 17, 1977 1989 1970 1983 1986 1968-70 1998-2001 1983-86 2005-08 1989-90 1980-83
61.9% 61.5% 60.9% 60.5% 60.5% 67.3% 67.2% 66.9% 66.8% Careet (Minimi 60.7% 59.6% 66.6% 66.6% 64.0% 57.5%	Tyler Watts (112 of 181) 2002 Jay Barker (139 of 226) 1994 Greg McElroy (198 of 325) 2009 David Smith (135 of 223) 1988 um 200 completions) Greg McElroy (222 of 313) 2010 AJ McCarron (226 of 336) 2013 AJ McCarron (211 of 314) 2012 Jake Coker (262 of 393) 2015 AJ McCarron (219 of 328) 2011 r um 100 completions) Steve Sloan (142 of 234) 1963-65 David Smith (171 of 287) 1985-88 Ken Stabler (180 of 303) 1965-67 um 250 completions) AJ McCarron (686 of 1,026) 2010-13 Jake Coker (301 of 452) 2014-15 Greg McElroy (436 of 658) 2007-10 Blake Sims (275 of 430) 2011-14 Tyler Watts (284 of 494) 1999-2002	Game 5 5 5 5 5 5 5 5 5 5 5 5 5 5 5 5 5 5 5	Kenny Stabler vs. Tennessee Scott Hunter at Tennessee Jeff Rutledge at Nebraska	Oct. 17, 1970 Sept. 17, 1977 1989 1970 1983 1986 1968-70 1998-2001 1983-86 2005-08 1989-90 1980-83 1980-83
61.9% 61.5% 60.9% 60.5% 60.5% 67.3% 67.2% 66.9% 66.8% Career (Minimus 60.7% 59.6% 66.6% 66.6% 64.0% 57.5% PASSI Game 484	Tyler Watts (112 of 181) 2002 Jay Barker (139 of 226) 1994 Greg McElroy (198 of 325) 2009 David Smith (135 of 223) 1988 um 200 completions) Greg McElroy (222 of 313) 2010 AJ McCarron (226 of 336) 2013 AJ McCarron (211 of 314) 2012 Jake Coker (262 of 393) 2015 AJ McCarron (219 of 328) 2011 AJ McCarron (219 of 328) 2015 AJ McCarron (219 of 328) 1016 Fum 100 completions) Steve Sloan (142 of 234) 1965-65 David Smith (171 of 287) 1985-88 Ken Stabler (180 of 303) 1965-67 um 250 completions) AJ McCarron (686 of 1,026) 2010-13 Jake Coker (301 of 452) 2014-15 Greg McElroy (436 of 658) 2007-10 Blake Sims (275 of 430) 2011-14 Tyler Watts (284 of 494) 1999-2002	Game 5 5 5 5 Seasol 16 15 15 15 15 Caree 32 30 30 29 28 LOW Seasol (Minim 0.96% 1.23% 1.52%	Kenny Stabler vs. Tennessee Scott Hunter at Tennessee Jeff Rutledge at Nebraska	Oct. 17, 1970 Sept. 17, 1977 1989 1970 1983 1986 1968-70 1998-2001 1983-86 2005-08 1989-90 1980-83 1980-83
61.9% 61.5% 60.9% 60.5% (Minimi 70.9% 67.2% 66.9% 66.8% Careel (Minimi 60.7% 59.6% 59.4% (Minimi 66.9% 66.6% 66.6% 57.5% PASSI Game 484 445	Tyler Watts (112 of 181)	Game 5 5 5 5 Seasol 16 15 15 15 15 Caree 32 30 30 29 28 LOW Seasol (Minim 0.96% 1.23% 1.52%	Kenny Stabler vs. Tennessee Scott Hunter at Tennessee Jeff Rutledge at Nebraska. 1 Gary Hollingsworth (339 att.). Scott Hunter (179 att.) Walter Lewis (256 att.). Mike Shula (235 att.). 7 Scott Hunter (672 att.) Andrew Zow (852 att.). Mike Shula (578 att.). John Parker Wilson (1,175 att.) Gary Hollingsworth (621 att.) Walter Lewis (504 att.). Walter Lewis (504 att.). EST INTERCEPTION PERCENTAGE Output Um 100 attempts) AJ McCarron (3 of 214) Greg McElroy (4 of 325). Pat Trammell (2 of 133) AJ McCarron (5 of 328) Greg McElroy (5 of 313).	Oct. 17, 1970 Sept. 17, 1977 1989 1970 1983 1986 1968-70 1998-2001 1983-86 2005-08 1989-90 1980-83 1980-83
61.9% 61.5% 60.9% 60.5% (Minimi 70.9% 67.3% 66.9% 66.8% Careet (Minimi 60.7% 59.6% 59.4% (Minimi 66.9% 66.3% 64.0% 57.5% PASSI Game 484 445 396	Tyler Watts (112 of 181) 2002 Jay Barker (139 of 226) 1994 Greg McElroy (198 of 325) 2009 David Smith (135 of 223) 1988 um 200 completions) Greg McElroy (222 of 313) 2010 AJ McCarron (226 of 336) 2013 AJ McCarron (211 of 314) 2012 Jake Coker (262 of 393) 2015 AJ McCarron (219 of 328) 2015 AJ McCarron (219 of 328) 2011 r um 100 completions) Steve Sloan (142 of 234) 1963-65 David Smith (171 of 287) 1985-88 Ken Stabler (180 of 303) 1965-67 um 250 completions) AJ McCarron (686 of 1,026) 2010-13 Jake Coker (301 of 452) 2014-15 Greg McElroy (436 of 658) 2007-10 Blake Sims (275 of 430) 2011-14 Tyler Watts (284 of 494) 1999-2002 ING YARDS Scott Hunter vs. Auburn (30 of 55) Nov. 29, 1969 Blake Sims vs. Florida (23 of 33) Sept. 20, 2014 Jay Barker vs. Georgia (26 of 34) Oct. 1, 1994	Game 5 5 5 5 5 5 5 5 5 5 5 5 5 5 5 5 5 5 5	Kenny Stabler vs. Tennessee Scott Hunter at Tennessee Jeff Rutledge at Nebraska. 1 Gary Hollingsworth (339 att.). Scott Hunter (179 att.) Walter Lewis (256 att.). Mike Shula (235 att.). 7 Scott Hunter (672 att.) Andrew Zow (852 att.). Mike Shula (578 att.). John Parker Wilson (1,175 att.) Gary Hollingsworth (621 att.) Walter Lewis (504 att.). Walter Lewis (504 att.). EST INTERCEPTION PERCENTAGE Output Um 100 attempts) AJ McCarron (3 of 214) Greg McElroy (4 of 325). Pat Trammell (2 of 133) AJ McCarron (5 of 328) Greg McElroy (5 of 313).	Oct. 17, 1970 Sept. 17, 1977 1989 1970 1983 1986 1968-70 1998-2001 1983-86 2005-08 1989-90 1980-83 1980-83
61.9% 61.5% 60.9% 60.5% 60.5% 67.3% 67.2% 66.9% 66.8% Careet (Minimi 60.7% 59.6% 66.6% 66.6% 64.0% 57.5% PASSI Game 484 445 396 387	Tyler Watts (112 of 181)	Game 5 5 5 5 5 5 5 5 5 5 5 5 5 5 5 5 5 5 5	Kenny Stabler vs. Tennessee Scott Hunter at Tennessee Jeff Rutledge at Nebraska	Oct. 17, 1970 Sept. 17, 1977 1989 1970 1983 1986 1998-2001 1998-2001 1983-86 2005-08 1989-90 1980-83 2012 2009 1961 2011 2010
61.9% 61.5% 60.9% 60.5% (Minimi 70.9% 67.3% 66.9% 66.8% Careet (Minimi 60.7% 59.6% 59.4% (Minimi 66.9% 66.3% 64.0% 57.5% PASSI Game 484 445 396	Tyler Watts (112 of 181) 2002 Jay Barker (139 of 226) 1994 Greg McElroy (198 of 325) 2009 David Smith (135 of 223) 1988 um 200 completions) Greg McElroy (222 of 313) 2010 AJ McCarron (226 of 336) 2013 AJ McCarron (211 of 314) 2012 Jake Coker (262 of 393) 2015 AJ McCarron (219 of 328) 2015 AJ McCarron (219 of 328) 2011 r um 100 completions) Steve Sloan (142 of 234) 1963-65 David Smith (171 of 287) 1985-88 Ken Stabler (180 of 303) 1965-67 um 250 completions) AJ McCarron (686 of 1,026) 2010-13 Jake Coker (301 of 452) 2014-15 Greg McElroy (436 of 658) 2007-10 Blake Sims (275 of 430) 2011-14 Tyler Watts (284 of 494) 1999-2002 ING YARDS Scott Hunter vs. Auburn (30 of 55) Nov. 29, 1969 Blake Sims vs. Florida (23 of 33) Sept. 20, 2014 Jay Barker vs. Georgia (26 of 34) Oct. 1, 1994	Game 5 5 5 5 5 5 5 5 5 5 5 5 5 5 5 5 5 5 5	Kenny Stabler vs. Tennessee Scott Hunter at Tennessee Jeff Rutledge at Nebraska	Oct. 17, 1970 Sept. 17, 1977 1989 1970 1983 1986 1988-70 1998-2001 1983-83 2005-08 1980-83 2012 2009 1961 2010 2010 2010 2010
61.9% 61.5% 60.9% 60.5% 60.5% 67.2% 66.9% 66.8% Careet (Minimi 60.7% 59.4% 66.6% 66.6% 64.0% 57.5% PASSI Game 484 445 396 387 379	Tyler Watts (112 of 181)	Game 5 5 5 5 5 5 5 5 5 5 5 5 5 5 5 5 5 5 5	Kenny Stabler vs. Tennessee Scott Hunter at Tennessee Jeff Rutledge at Nebraska	Oct. 17, 1970 Sept. 17, 1977 1989 1970 1983 1986 1968-70 1998-2001 1983-86 2005-08 1989-90 1980-83 2012 2009 1961 2010 2010 2010-13 2007-10 2014-15
61.9% 61.5% 60.9% 60.5% 60.5% 67.3% 67.2% 66.9% 66.8% Careet (Minimi 60.7% 59.6% 66.6% 66.6% 64.0% 57.5% PASSI Game 484 445 396 387	Tyler Watts (112 of 181)	Game 5 5 5 5 5 5 5 5 5 5 5 5 5 5 5 5 5 5 5	Kenny Stabler vs. Tennessee Scott Hunter at Tennessee Jeff Rutledge at Nebraska	Oct. 17, 1970 Sept. 17, 1977 1989 1970 1983 1986 1968-70 1998-2001 1983-86 2005-08 1989-90 1980-83 2012 2009 1961 2010 2010 2010-13 2007-10 2014-15
61.9% 61.5% 60.9% 60.5% (Minimi 70.9% 67.2% 66.9% 66.8% Careet (Minimi 60.7% 59.6% 59.4% (Minimi 66.9% 66.6% 67.5% PASSI Game 484 445 396 387 379 Seasor	Tyler Watts (112 of 181)	Game 5 5 5 5 5 5 5 5 5 5 5 5 5 5 5 5 5 5 5	Kenny Stabler vs. Tennessee Scott Hunter at Tennessee Jeff Rutledge at Nebraska	Oct. 17, 1970 Sept. 17, 1977 1989 1970 1983 1986 1968-70 1998-2001 1983-86 2005-08 1989-90 1980-83 2012 2009 1961 2010 2010 2010-13 2007-10 2014-15
61.9% 61.5% 60.9% 60.5% 60.5% 60.5% 67.3% 67.2% 66.9% 66.8% Careel (Minimi 60.7% 59.6% 66.6% 66.3% 64.0% 67.5% PASSI Game 484 445 396 387 379 Seasor 3,487	Tyler Watts (112 of 181)	Game 5 5 5 5 5 5 5 5 5 5 5 5 5 5 5 5 6 6 7 7 7 7	Kenny Stabler vs. Tennessee Scott Hunter at Tennessee Jeff Rutledge at Nebraska	Oct. 17, 1970 Sept. 17, 1977 1989 1970 1983 1986 1968-70 1998-2001 1983-86 2005-08 1989-90 1980-83 2012 2009 1961 2010 2010 2010-13 2007-10 2014-15
61.9% 61.5% 60.9% 60.5% 60.5% 67.3% 67.2% 66.9% 66.8% Career (Minimi 60.7% 59.6% 59.4% (Minimi 66.6% 66.3% 64.0% 57.5% PASSI Game 484 445 396 387 379 Seasor 3,487 3,110	Tyler Watts (112 of 181)	Game 5 5 5 5 5 5 5 5 5 5 5 5 5 5 5 5 6 6 7 7 7 7	Kenny Stabler vs. Tennessee Scott Hunter at Tennessee Jeff Rutledge at Nebraska	Oct. 17, 1970 Sept. 17, 1977 1989 1970 1983 1986 1998-2001 1998-2001 1983-86 2005-08 1989-90 1980-83 2012 2009 1961 2011 2010 2014-15 2014-15 1959-61
61.9% 61.5% 60.9% 60.5% 60.5% 67.2% 66.9% 66.8% Careet (Minimm 60.7% 59.6% 59.4% 66.6% 66.6% 64.0% 57.5% PASSI Game 484 445 396 387 379 Seasor 3,487 3,110 3,063	Tyler Watts (112 of 181)	Game 5 5 5 5 5 5 5 5 5 5 5 5 5 5 5 5 6 6 7 7 7 7	Kenny Stabler vs. Tennessee Scott Hunter at Tennessee Jeff Rutledge at Nebraska	Oct. 17, 1970 Sept. 17, 1977 1989 1970 1983 1986 1998-2001 1998-2001 1983-86 2005-08 1989-90 1980-83 2012 2009 1961 2011 2010 2010-13 2007-10 2014-15 1959-61
61.9% 61.5% 60.9% 60.5% 60.5% 67.3% 67.2% 66.9% 66.8% Careel (Minimi 60.7% 59.6% 59.4% (Minimi 66.9% 66.6% 66.6% 57.5% PASSI Game 484 445 396 387 379 Seasor 3,487 3,110 3,063 2,987	Tyler Watts (112 of 181)	Game 5 5 5 5 5 5 5 5 5 5 5 5 5 5 5 5 5 5 5	Kenny Stabler vs. Tennessee Scott Hunter at Tennessee Jeff Rutledge at Nebraska 1 Gary Hollingsworth (339 att.) Scott Hunter (179 att.) Walter Lewis (256 att.) Mike Shula (235 att.) 7 Scott Hunter (672 att.) Andrew Zow (852 att.) Mike Shula (578 att.) John Parker Wilson (1,175 att.) Gary Hollingsworth (621 att.) Walter Lewis (504 att.) Walter Lewis (504 att.) EST INTERCEPTION PERCENTAGE Output 10 Greg McElroy (4 of 325) Pat Trammell (2 of 133) AJ McCarron (5 of 328) Greg McElroy (5 of 313) Frum 200 attempts) AJ McCarron (15 of 1,026) Greg McElroy (10 of 658) Jake Coker (8 of 452) Pat Trammell (4 of 225) SECUTIVE PASSES WITHOUT AN INTERCEPTION AJ McCarron	Oct. 17, 1970 Sept. 17, 1977 1989 1970 1983 1986 1998-2001 1983-86 2005-08 1989-90 1980-83 2012 2009 1961 2010 2011 2010 2014-15 1959-61
61.9% 61.5% 60.9% 60.5% 60.5% 67.3% 67.2% 66.9% 66.8% Careel (Minimi 60.7% 59.6% 59.4% (Minimi 66.9% 66.6% 66.6% 57.5% PASSI Game 484 445 396 387 379 Seasor 3,487 3,110 3,063 2,987	Tyler Watts (112 of 181)	Game 5 5 5 5 5 5 5 5 5 5 5 5 5 5 5 5 5 5 5	Kenny Stabler vs. Tennessee Scott Hunter at Tennessee Jeff Rutledge at Nebraska	Oct. 17, 1970 Sept. 17, 1977 1989 1970 1988 1986 1988-70 1998-2001 1983-86 2005-08 1989-90 1980-83 2012 2009 1961 2011 2010 2014-15 1959-61

	MA'S WINNINGEST QUARTER ayer (Years)	RBACKS	Winni	ing Pc
14-0-0 Ja	ke Coker (2013-15)			
35-2-1 Ja	y Barker (1991-94)			93
36-4-0 AJ	McCarron (2011-13)			90
22-2-1 Di:	xie HoweII* (1933-34)			90
24-3-0 Gr	eg McElroy (2009-10)			88
	e Namath (1962-64)			
	rry Davis (1971-72)			
26-2-4 Pa	t Trammell (1959-61)			87
but he w	layed in single-wing formations in white as the team's primary passer. ARD PASSING SEASONS	ch he did not line	up as a quarteri	оаск,
Date	nter, 1969 (Jr.)	A-C-I	Yards	7
	Opponent at Virginia Tech			
Sept. 20 Sept. 27	Southern Miss			
Oct. 4	Ole Miss			
Oct. 11	at Vanderbilt			
Oct. 18	Tennessee			
Oct. 25	at Clemson			
Nov. 1	at Mississippi State (Jackson, Miss.)			
Nov. 8	at LSU			
Nov. 15	Miami			
Nov. 29	Auburn	55-30-2	484	
Totals	(11 games)	266-157-8	2,188	
Dec. 13	*Colorado	13-6-0	48	
- Liberty	Bowl (Memphis, Tenn.)			
	a, 1985 (Jr.)	101	14	
Date	Opponent at Georgia	A-C-I	Yards	7
Sept. 2	Texas A&M			
Sept. 14	Cincinnati			
Sept. 21	at Vanderbilt			
Sept. 28 Oct. 12	at Penn State			
Oct. 12	Tennessee			
Oct. 17	at Memphis			
Nov. 2	Mississippi State			
Nov. 9	at LSU			
Nov. 16	Southern Miss			
Nov. 30	Auburn			
Totals	(11 games)			
Dec. 28	*Southern California			
	Bowl (Honolulu, Hawai'i)			
загу поп Date	ingsworth, 1989 (Jr.) Opponent	A-C-I	Yards	7
Sept. 16	Memphis			
Sept. 23	Kentucky			
Sept. 30	at Vanderbilt			
Oct. 7	at Ole Miss (Jackson, Miss.)			
Oct. 14	Southwestern Louisiana			
Oct. 21	Tennessee			
Oct. 28	at Penn State			
Nov. 4	Mississippi State			
Nov. 11	at LSU			
Nov. 18	Southern Miss	30-22-0	248	
Dec. 2	at Auburn	49-27-2	340	
Totals .	(11 games)	. 339-205-16	2,379	1
lan. 1	*Miami	43-27-1	214	
	Bowl (New Orleans, La.)			
Date	Citchens, 1996 (Jr.) Opponent	A-C-I	Yards	7
Aug. 31	Bowling Green			
Sept. 7	Southern Miss			
Sept. 14	Vanderbilt			
	at Arkansas			
	Kentucky			
Sept. 21	at North Carolina State			
Sept. 21 Oct. 5				
Sept. 21 Oct. 5 Oct. 12				
Sept. 21 Oct. 5 Oct. 12 Oct. 19	Ole Miss			
Sept. 21 Oct. 5 Oct. 12 Oct. 19 Oct. 26	Ole Missat Tennessee	21-8-3	137	
Sept. 21 Oct. 5 Oct. 12 Oct. 19 Oct. 26 Nov. 9	Ole Missat Tennesseeat LSU	21-8-3 18-6-0	137 61	
Sept. 21 Oct. 5 Oct. 12 Oct. 19 Oct. 26 Nov. 9 Nov. 16	Ole Miss	21-8-3 18-6-0 18-9-1	137 61 93	
Sept. 21 Oct. 5 Oct. 12 Oct. 19 Oct. 26 Nov. 9 Nov. 16 Nov. 23	Ole Miss. at Tennessee at LSU. at Mississippi State Auburn.	21-8-3 18-6-0 18-9-1 33-20-3	137 61 93 292	
Sept. 21 Oct. 5 Oct. 12 Oct. 19 Oct. 26 Nov. 9 Nov. 16	Ole Miss	21-8-3 18-6-0 18-9-1 33-20-3 45-19-1	137 61 93 292 264	

	oyle, 2003 (So.)			
Date	Opponent	A-C-I	Yards	TD
Aug. 30	South Florida			
Sept. 6	Oklahoma			
Sept. 13 Sept. 20	Kentucky Northern Illinois			
Sept. 27	Arkansas			
Oct. 4	at Georgia			
Oct. 11	Southern Miss			
Oct. 18	at Ole Miss			
Oct. 25	Tennessee (5 OT)			
Nov. 8 Nov. 15	at Mississippi State LSU			
Nov. 13	at Auburn			
Nov. 29	at Hawai'i			
Totals	(13 games)	341-186-13	2,303	16
	oyle, 2005 (Sr.)			
Date	Opponent	A-C-I	Yards	TD
Sept. 3	Middle Tennessee Southern Miss			
Sept. 10 Sept. 17	at South Carolina			
Sept. 17	Arkansas			
Oct. 1	Florida			
Oct. 15	at Ole Miss			
Oct. 22	Tennessee			
Oct. 29	Utah State			
Nov. 5	at Mississippi State			
Nov. 12	LSU (OT)			
Nov. 19	at Auburn			
Jan. 2	*Texas Tech			
Totals	(12 games)	339-202-4	2,499	14
– Cotton	Bowl (Arlington, Texas)			
John Park	ker Wilson, 2006 (So.)			
Date	Opponent	A-C-I	Yards	TD
Sept. 2	Hawai'i			
Sept. 9	Vanderbilt			
Sept. 16	Louisiana-Monroe			
Sept. 23	at Arkansas			
Sept. 30	at Florida			
Oct. 7 Oct. 14	Duke Ole Miss (OT)			
Oct. 14	at Tennessee			
Oct. 21	Florida International			
Nov. 4	Mississippi State			
Nov. 11	at LSU			
Nov. 18	Auburn	33-18-1	252	2
Dec. 28	*Oklahoma State		168	1
Totals	(13 games)	379-216-10	2,707	
	ndence Bowl (Shreveport, La.)	379-216-10	2,707	
* — Indepe		379-216-10	2,707	
* — Indepe	ndence Bowl (Shreveport, La.) ker Wilson, 2007 (Jr.) Opponent	A-C-I	Yards	17
* – Indepe	ndence Bowl (Shreveport, La.)	A-C-I	Yards	17
* — Indepe <u>John Park</u> <u>Date</u>	ndence Bowl (Shreveport, La.) ker Wilson, 2007 (Jr.) Opponent	<i>A-C-I</i> 25-17-0	<i>Yards</i> 189	17
* - Indepe John Park Date Sept. 1	ndence Bowl (Shreveport, La.) ker Wilson, 2007 (Jr.) Opponent Western Carolina	<i>A-C-I</i> 25-17-0 28-14-1 45-24-2	<i>Yards</i> 189 150 327	17
* - Indepe John Park Date Sept. 1 Sept. 8 Sept. 15 Sept. 22	ndence Bowl (Shreveport, La.) Ker Wilson, 2007 (Jr.) Opponent Western Carolina	<i>A-C-I</i> 25-17-0 28-14-1 45-24-2 35-17-0	Yards 189 150 327 185	17 0000
* — Indepe John Park Date Sept. 1 Sept. 8 Sept. 15 Sept. 22 Sept. 29	ndence Bowl (Shreveport, La.) ker Wilson, 2007 (Jr.) Opponent Western Carolina at Vanderbilt Arkansas Georgia (OT). Florida State	A-C-I 25-17-0 28-14-1 45-24-2 35-17-0 53-28-0	Yards 189 327 	17 TD00402
* - Indepersion John Park Date Sept. 1 Sept. 8 Sept. 15 Sept. 22 Sept. 29 Oct. 6	ndence Bowl (Shreveport, La.) Ker Wilson, 2007 (Jr.) Opponent Western Carolina at Vanderbilt Arkansas Georgia (0T) Florida State Houston	A-C-I 	Yards 	17 TD00022
* — Indeper John Park Date Sept. 1 Sept. 8 Sept. 15 Sept. 22 Sept. 29 Oct. 6 Oct. 13	ndence Bowl (Shreveport, La.) ker Wilson, 2007 (Jr.) Opponent Western Carolina	A-C-I 	Yards 189 150 327 185 240 157	17 TD004022
*— Indeper John Park Date Sept. 1 Sept. 8 Sept. 15 Sept. 25 Sept. 29 Oct. 6 Oct. 13 Oct. 20	ndence Bowl (Shreveport, La.) ker Wilson, 2007 (Jr.) Opponent Western Carolina	A-C-I 25-17-0 28-14-1 45-24-2 35-17-0 53-28-0 27-15-1 40-26-1 46-32-0	Yards 189 150 327 185 240 157 265 363	7D00
* — Indepersion Park Date Sept. 1 Sept. 8 Sept. 15 Sept. 22 Sept. 29 Oct. 6 Oct. 13 Oct. 20 Nov. 3	ndence Bowl (Shreveport, La.) Ker Wilson, 2007 (Jr.) Opponent Western Carolina at Vanderbilt Arkansas Georgia (OT) Florida State Houston at Ole Miss Tennessee LSU	A-C-I 25-17-0 28-14-1 45-24-2 35-17-0 53-28-0 27-15-1 40-26-1 46-32-0 40-14-1	Yards 189 150 327 185 240 157 265 363 234	7D00
*— Indeper John Park Date Sept. 1 Sept. 8 Sept. 15 Sept. 25 Sept. 29 Oct. 6 Oct. 13 Oct. 20	ndence Bowl (Shreveport, La.) ker Wilson, 2007 (Jr.) Opponent Western Carolina	A-C-I 25-17-0 28-14-1 45-24-2 35-17-0 53-28-0 27-15-1 40-26-1 46-32-0 40-14-1 34-16-2	Yards 189 150 327 185 240 157 265 363 234 121	7D 0 0 0 0 0 0 0 0 0 0 0 0 0 0 0 0 0 0 0
*— Indeperval *— Indeperval *— Indeperval **Date** Sept. 1 Sept. 8 Sept. 15 Sept. 29 Oct. 6 Oct. 13 Oct. 20 Nov. 3 Nov. 10	ndence Bowl (Shreveport, La.) Ker Wilson, 2007 (Jr.) Opponent Western Carolina at Vanderbilt Arkansas Georgia (OT) Florida State Houston at Ole Miss Tennessee LSU at Mississippi State	A-C-I 	Yards 189 150 	7D0
*— Indepe John Park Date Sept. 1 Sept. 8 Sept. 15 Sept. 29 Oct. 6 Oct. 13 Oct. 20 Nov. 3 Nov. 10 Nov. 17	ndence Bowl (Shreveport, La.) Ker Wilson, 2007 (Jr.) Opponent Western Carolina. at Vanderbilt. Arkansas. Georgia (OT) Florida State Houston. at Ole Miss Tennessee LSU at Mississippi State Louisiana-Monroe at Auburn. "Colorado.	A-C-I 25-17-0 28-14-1 45-24-2 35-17-0 53-28-0 27-15-1 40-26-1 46-32-0 40-14-1 34-16-2 31-21-2 26-12-1 32-19-1	Yards189150	7D0
* — Indepe John Park Date Sept. 1 Sept. 8 Sept. 15 Sept. 22 Sept. 29 Oct. 6 Oct. 13 Oct. 20 Nov. 3 Nov. 10 Nov. 17 Nov. 24	ndence Bowl (Shreveport, La.) Ker Wilson, 2007 (Jr.) Opponent Western Carolina at Vanderbilt Arkansas Georgia (OT). Florida State Houston at Ole Miss Tennessee LSU at Mississippi State Louisiana-Monroe at Auburn	A-C-I 25-17-0 28-14-1 45-24-2 35-17-0 53-28-0 27-15-1 40-26-1 46-32-0 40-14-1 34-16-2 31-21-2 26-12-1 32-19-1	Yards189150	7D0
*— Indeperval of the serval of	ndence Bowl (Shreveport, La.) Ker Wilson, 2007 (Jr.) Opponent Western Carolina. at Vanderbilt. Arkansas. Georgia (OT) Florida State Houston. at Ole Miss Tennessee LSU at Mississippi State Louisiana-Monroe at Auburn. "Colorado.	A-C-I 25-17-0 28-14-1 45-24-2 35-17-0 53-28-0 27-15-1 40-26-1 46-32-0 40-14-1 34-16-2 31-21-2 26-12-1 32-19-1	Yards189150	7D
*— Indeperval *— Indeperval *— Indeperval *— Indeperval **Sept. 15 *— Indeperval **Sept. 29 *— Indeperval **Oct. 6 *— Indeperval **Oct. 3 **Nov. 10 **Nov. 17 **Nov. 24 *— Indeperval **Dec. 30 **Totals **— Indeperval **Totals **— Indeperval **Indeperval *	ndence Bowl (Shreveport, La.) Ker Wilson, 2007 (Jr.) Opponent Western Carolina at Vanderbilt Arkansas Georgia (OT) Florida State Houston at Ole Miss Tennessee LSU at Mississippi State Louisiana-Monroe at Auburn "Colorado (13 games) ndence Bowl (Shreveport, La.)	A-C-I 25-17-0 28-14-1 45-24-2 35-17-0 53-28-0 27-15-1 40-26-1 46-32-0 40-14-1 34-16-2 31-21-2 26-12-1 32-19-1	Yards189150	7D
*— Indeper John Park Date Sept. 1 Sept. 8 Sept. 15 Sept. 29 Oct. 6 Oct. 13 Oct. 20 Nov. 3 Nov. 10 Nov. 17 Nov. 24 Dec. 30 Totals *— Indeper	ndence Bowl (Shreveport, La.) ser Wilson, 2007 (Jr.) Opponent Western Carolina at Vanderbilt Arkansas Georgia (OT) Florida State Houston at Ole Miss Tennessee LSU at Mississippi State Louisiana-Monroe at Auburn *Colorado (13 games) ndence Bowl (Shreveport, La.) ser Wilson, 2008 (Sr.)	A-C-I 25-17-0 28-14-1 45-24-2 35-17-0 53-28-0 27-15-1 40-26-1 46-32-0 40-14-1 34-16-2 31-21-2 26-12-1 32-19-1	Yards189150327185240157265363234121246113256236	7D0
*— Indeperval *— Indeperval *— Indeperval *— Indeperval **Sept. 15 *— Indeperval **Sept. 29 *— Indeperval **Oct. 6 *— Indeperval **Oct. 3 **Nov. 10 **Nov. 17 **Nov. 24 *— Indeperval **Dec. 30 **Totals **— Indeperval **Totals **— Indeperval **Indeperval *	ndence Bowl (Shreveport, La.) Ker Wilson, 2007 (Jr.) Opponent Western Carolina at Vanderbilt Arkansas Georgia (OT) Florida State Houston at Ole Miss Tennessee LSU at Mississippi State Louisiana-Monroe at Auburn "Colorado (13 games) ndence Bowl (Shreveport, La.)	A-C-I 25-17-0 28-14-1 45-24-2 35-17-0 53-28-0 27-15-1 40-26-1 46-32-0 40-14-1 34-16-2 31-21-2 26-12-1 32-19-1 462-255-12	Yards189	7D17 7D00
*— Indeper	ndence Bowl (Shreveport, La.) Ker Wilson, 2007 (Jr.) Opponent Western Carolina at Vanderbilt Arkansas Georgia (OT) Florida State Houston at Ole Miss Tennessee LSU at Mississippi State Louisiana-Monroe at Auburn "Colorado (13 games) ndence Bowl (Shreveport, La.) Ker Wilson, 2008 (Sr.) Opponent Sys. Clemson Tulane	A-C-I	Yards	7D0
*— Indeper	ndence Bowl (Shreveport, La.) ker Wilson, 2007 (Jr.) Opponent Western Carolina at Vanderbilt Arkansas Georgia (OT). Florida State Houston at Ole Miss Tennessee LSU at Mississippi State Louisiana-Monroe at Auburn "Colorado (13 games) ndence Bowl (Shreveport, La.) ker Wilson, 2008 (Sr.) Opponent Svs. Clemson Tulane Western Kentucky	### A-C-I 25-17-0 28-14-1 45-24-2 35-17-0 53-28-0 27-15-1 40-26-1 46-32-0 40-14-1 34-16-2 31-21-2 26-12-1 32-19-1 462-255-12 ##################################	Yards189150	7D17 7D00
*— Indeper *— Indeper *— Indeper *— Indeper *— Sept. 1 Sept. 8 Sept. 15 Sept. 22 Sept. 29 Oct. 6 Oct. 13 Oct. 20 Nov. 3 Nov. 10 Nov. 17 Nov. 24 Dec. 30 Totals *— Indeper *— Ind	ndence Bowl (Shreveport, La.) Ker Wilson, 2007 (Jr.) Opponent Western Carolina. at Vanderbilt. Arkansas. Georgia (OT) Florida State. Houston. at Ole Miss. Tennessee. LSU. at Mississippi State. Louisiana-Monroe. at Auburn. *Colorado. (13 games). ndence Bowl (Shreveport, La.) Ker Wilson, 2008 (Sr.) Opponent \$vs. Clemson. Tulane. Western Kentucky. at Arkansas.	### A-C-I 25-17-0 28-14-1 45-24-2 35-17-0 53-28-0 27-15-1 40-26-1 46-32-0 40-14-1 34-16-2 31-21-2 26-12-1 32-19-1 462-255-12 ##################################	Yards189	7D17 7D00
*— Indeper	ndence Bowl (Shreveport, La.) Ker Wilson, 2007 (Jr.) Opponent Western Carolina at Vanderbilt Arkansas. Georgia (OT) Florida State Houston at Ole Miss Tennessee LSU at Mississippi State Louisiana-Monroe at Auburn "Colorado (13 games) ndence Bowl (Shreveport, La.) Ker Wilson, 2008 (Sr.) Opponent \$vs. Clemson Tulane Western Kentucky at Arkansas at Georgia	### A-C-I 25-17-0 28-14-1 45-24-2 35-17-0 53-28-0 27-15-1 40-26-1 46-32-0 40-14-1 34-16-2 31-21-2 26-12-1 32-19-1 462-255-12 ###################################	Yards189	7D0
*— Indeper ** John Park ** Date ** Sept. 15 ** Sept. 29 ** Oct. 6 ** Oct. 13 ** Oct. 20 ** Nov. 3 ** Nov. 10 ** Nov. 17 ** Nov. 24 ** Dec. 30 ** Totals ** Indeper ** John Park ** Date ** Aug. 30 ** Sept. 6 ** Sept. 13 ** Sept. 20 ** Sept. 27 ** Oct. 4	ndence Bowl (Shreveport, La.) Ker Wilson, 2007 (Jr.) Opponent Western Carolina at Vanderbilt Arkansas Georgia (OT). Florida State Houston at Ole Miss Tennessee LSU at Mississippi State Louisiana-Monroe at Auburn "Colorado (13 games) ndence Bowl (Shreveport, La.) Ker Wilson, 2008 (Sr.) Opponent \$vs. Clemson Tulane Western Kentucky at Arkansas at Georgia Kentucky	## A-C-I 25-17-0 28-14-1 45-24-2 35-17-0 53-28-0 27-15-1 40-26-1 46-32-0 40-14-1 34-16-2 31-21-2 26-12-1 32-19-1 ## A-C-I 30-22-0 23-11-0 27-17-1 14-6-0 16-13-0 17-7-1	Yards189150	7D17 7D00
*— Indeper **Dohn Park **Dohn Park **Dohn Park **Sept. 1 **Sept. 2 **Sept. 2 **Sept. 2 **Sept. 2 **Oct. 6 **Oct. 1 **Oct. 2 **Onov. 3 **Nov. 1 **Onov. 1 **Nov. 2 **Apec. 3 **Otals **— Indeper **Dohn Park **Dohn Park **Dohn Park **Oct. 1 **Sept. 2 **Oct. 4 **Oct. 1	ndence Bowl (Shreveport, La.) Ker Wilson, 2007 (Jr.) Opponent Western Carolina. at Vanderbilt. Arkansas. Georgia (OT) Florida State. Houston. at Ole Miss. Tennessee LSU. at Mississippi State. Louisiana-Monroe. at Auburn. "Colorado. (13 games). ndence Bowl (Shreveport, La.) Ker Wilson, 2008 (Sr.) Opponent \$vs. Clemson. Tulane. Western Kentucky. at Arkansas. at Georgia. Kentucky. Ole Miss.	### A-C-I 25-17-0 28-14-1 45-24-2 35-17-0 53-28-0 27-15-1 40-26-1 46-32-0 40-14-1 34-16-2 31-21-2 26-12-1 32-19-1 462-255-12 ##################################	Yards189	7D17 7D00
*— Indeper	ndence Bowl (Shreveport, La.) Ker Wilson, 2007 (Jr.) Opponent Western Carolina. at Vanderbilt. Arkansas. Georgia (OT). Florida State. Houston at Ole Miss. Tennessee. LSU at Mississippi State. Louisiana-Monroe at Auburn "Colorado (13 games) ndence Bowl (Shreveport, La.) Ker Wilson, 2008 (Sr.) Opponent \$vs. Clemson. Tulane Western Kentucky at Arkansas at Georgia. Kentucky Ole Miss at Tennessee La.)	## A-C-I 25-17-0 28-14-1 45-24-2 35-17-0 53-28-0 27-15-1 40-26-1 46-32-0 40-14-1 34-16-2 31-21-2 26-12-1 32-19-1 462-255-12 ## A-C-I 30-22-0 23-11-0 27-17-1 14-6-0 16-13-0 17-7-1 25-16-1 24-17-0	Yards189	7D
*— Indeper **— Indeper **— Indeper ** John Park ** Sept. 15 ** Sept. 25 ** Sept. 29 ** Oct. 6 ** Oct. 13 ** Oct. 20 ** Nov. 10 ** Nov. 17 ** Nov. 24 ** Dec. 30 ** Totals **— Indeper ** John Park ** Date ** Aug. 30 ** Sept. 6 ** Sept. 13 ** Sept. 20 ** Sept. 27 ** Oct. 4 ** Oct. 18 ** Oct. 25 ** Nov. 1	ndence Bowl (Shreveport, La.) ker Wilson, 2007 (Jr.) Opponent Western Carolina at Vanderbilt Arkansas Georgia (OT) Florida State Houston at Ole Miss Tennessee LSU at Mississippi State Louisiana-Monroe at Auburn "Colorado (13 games) ndence Bowl (Shreveport, La.) ker Wilson, 2008 (Sr.) Opponent Svs. Clemson Tulane Western Kentucky at Arkansas at Georgia Kentucky Ole Miss at Tennessee Arkansas at Tennessee Arkansas at Tennessee Arkansas at Tennessee Arkansas State	### A-C-I 25-17-0 28-14-1 45-24-2 35-17-0 53-28-0 27-15-1 40-26-1 40-32-0 40-14-1 34-16-2 31-21-2 26-12-1 32-19-1 462-255-12 ###################################	Yards	7D
*— Indeper	ndence Bowl (Shreveport, La.) Ker Wilson, 2007 (Jr.) Opponent Western Carolina. at Vanderbilt. Arkansas. Georgia (OT) Florida State. Houston at Ole Miss. Tennessee. LSU at Mississippi State. Louisiana-Monroe at Auburn "Colorado (13 games) ndence Bowl (Shreveport, La.) Ker Wilson, 2008 (Sr.) Opponent \$vs. Clemson. Tulane Western Kentucky at Arkansas at Georgia. Kentucky Ole Miss at Tennessee La.)	## A-C-I 25-17-0 28-14-1 45-24-2 35-17-0 53-28-0 27-15-1 40-26-1 46-32-0 40-14-1 34-16-2 31-21-2 26-12-1 32-19-1 462-255-12 ## A-C-I 30-22-0 23-11-0 27-17-1 14-6-0 16-13-0 17-7-1 25-16-1 24-17-0 28-15-1 31-15-1	Yards	7D17 7D00
*— Indeperval of the series of	ndence Bowl (Shreveport, La.) ker Wilson, 2007 (Jr.) Opponent Western Carolina at Vanderbilt Arkansas Georgia (OT). Florida State Houston at Ole Miss Tennessee LSU at Mississippi State Louisiana-Monroe at Auburn "Colorado (13 games) ndence Bowl (Shreveport, La.) ker Wilson, 2008 (Sr.) Opponent \$vs. Clemson Tulane Western Kentucky at Arkansas at Georgia Kentucky Ole Miss at Tennessee Arkansas State at LSU	## A-C-I 25-17-0 28-14-1 45-24-2 35-17-0 53-28-0 27-15-1 40-26-1 46-32-0 40-14-1 34-16-2 31-21-2 26-12-1 32-19-1 462-255-12 ## A-C-I 30-22-0 23-11-0 27-17-1 14-6-0 16-13-0 17-7-1 25-16-1 24-17-0 28-15-1 31-15-1 17-10-0 17-10-0 17-10-0 17-10-0 17-10-0 18-13-15-1 17-10-0 17-10-0 18-13-15-1 17-10-0 17-10-0 18-13-15-1 17-10-0 17-	Yards .189 .150 .327 .185 .240 .157 .265 .363 .234 .121 .246 .113 .256 .2,846 Yards .180 .73 .215 .74 .205 .106 .219 .188 .152 .215 .148	7D17 7D00
*— Indeper	ndence Bowl (Shreveport, La.) Ker Wilson, 2007 (Jr.) Opponent Western Carolina at Vanderbilt Arkansas Georgia (OT). Florida State Houston at Ole Miss Tennessee LSU at Mississippi State Louisiana-Monroe at Auburn "Colorado (13 games) ndence Bowl (Shreveport, La.) Ker Wilson, 2008 (Sr.) Opponent \$vs. Clemson Tulane Western Kentucky at Arkansas at Georgia Kentucky Ole Miss at Tennessee Arkansas State at Tennessee Arkansas State at Tennessee Arkansas State at LSU Mississippi State Auburn #Florida	A-C-I 25-17-0 28-14-1 45-24-2 35-17-0 53-28-0 27-15-1 40-26-1 40-14-1 34-16-2 31-21-2 26-12-1 32-19-1 462-255-12 A-C-I 30-22-0 23-11-0 27-17-1 14-6-0 16-13-0 17-7-1 25-16-1 24-17-0 28-15-1 31-15-1 17-10-0 16-8-0 25-12-1	Yards189	7D
*— Indeper	ndence Bowl (Shreveport, La.) Ker Wilson, 2007 (Jr.) Opponent Western Carolina. at Vanderbilt. Arkansas. Georgia (OT) Florida State. Houston. at Ole Miss. Tennessee LSU. at Mississippi State. Louisiana-Monroe. at Auburn. "Colorado. (13 games). ndence Bowl (Shreveport, La.) Ker Wilson, 2008 (Sr.) Opponent \$vs. Clemson. Tulane. Western Kentucky. at Arkansas. at Georgia. Kentucky. Ole Miss. at Tennessee. Arkansas State. at LSU. Mississippi State. Auburn. #Florida. "Florida. "Utah.	## A-C-I 25-17-0 28-14-1 45-24-2 35-17-0 53-28-0 27-15-1 40-26-1 46-32-0 40-14-1 34-16-2 31-21-2 26-12-1 32-19-1 462-255-12 ## A-C-I 30-22-0 23-11-0 27-17-1 14-6-0 16-13-0 17-7-1 25-16-1 24-17-0 28-15-1 31-15-1 17-10-0 16-8-0 25-12-1 30-18-2	Yards189	7D
*— Indeper	ndence Bowl (Shreveport, La.) Ker Wilson, 2007 (Jr.) Opponent Western Carolina at Vanderbilt Arkansas Georgia (OT). Florida State Houston at Ole Miss Tennessee LSU at Mississippi State Louisiana-Monroe at Auburn "Colorado (13 games) ndence Bowl (Shreveport, La.) Ker Wilson, 2008 (Sr.) Opponent \$vs. Clemson Tulane Western Kentucky at Arkansas at Georgia Kentucky Ole Miss at Tennessee Arkansas State at Tennessee Arkansas State at Tennessee Arkansas State at LSU Mississippi State Auburn #Florida	## A-C-I 25-17-0 28-14-1 45-24-2 35-17-0 53-28-0 27-15-1 40-26-1 46-32-0 40-14-1 34-16-2 31-21-2 26-12-1 32-19-1 462-255-12 ## A-C-I 30-22-0 23-11-0 27-17-1 14-6-0 16-13-0 17-7-1 25-16-1 24-17-0 28-15-1 31-15-1 17-10-0 16-8-0 25-12-1 30-18-2 323-187-8	Yards189	7D

Dec. 6 Jan. 2

— SEC Championship Game (Atlanta, Ga.)
* — Outback Bowl (Tampa, Fla.)

^{# —} Chick-fil-A College Kickoff (Atlanta, Ga.)
— SEC Championship Game (Atlanta, Ga.)
* — Sugar Bowl (New Orleans, La.)

Date	Opponent	A-C-I	Yards	TD
Sept. 5	\$vs. Virginia Tech	30-15-1	230	1
Sept. 12	Florida International	24-18-0	241	1
Sept. 19	North Texas	15-13-0	176	2
Sept. 26	Arkansas	24-17-0	291	3
Oct. 3	at Kentucky	26-15-0	148	2
Oct. 10	at Ole Miss	34-15-0	147	0
Oct. 17	South Carolina	20-10-2	92	0
Oct. 24	Tennessee	29-18-0	120	0
Nov. 7	LSU	34-19-1	276	2
Nov. 14	at Mississippi State	18-13-0	192	2
Nov. 21	Chattanooga	11-6-0	80	1
Nov. 27	at Auburn	31-21-0	218	2
Dec. 5	#Florida	18-12-0	239	1
Jan. 7	*Texas	11-6-0	58	0
Totals	(14 games)	325-198-4	2,507	17

- \$- Chick-fil-A College Kickoff (Atlanta, Ga.)
- # SEC Championship Game (Atlanta, Ga.)
- * Citi BCS National Championship Game at Rose Bowl (Pasadena, Calif.)

McEI			

Date	Opponent	A-C-I	Yards	TD
Sept. 4	San Jose State	16-13-0	218	1
Sept. 11	Penn State	24-16-0	229	2
Sept. 18	at Duke	20-14-1	258	3
Sept. 25	at Arkansas	26-18-2	194	1
Oct. 2	Florida	17-11-0	84	0
Oct. 9	at South Carolina	34-27-0	315	2
Oct. 16	Ole Miss	25-17-0	219	2
Oct. 23	at Tennessee	32-21-0	264	0
Nov. 6	at LSU	34-21-1	223	2
Nov. 13	Mississippi State			
Nov. 18	Georgia State			
Nov. 26	Auburn			
Jan. 1	*Michigan State	17-13-0	220	1
Totals	(13 games)			
* Canita	I Ono Rowl (Orlando, Ela.)			

Capital One Bowl (Orlando, Fla.)

AJ McCarron, 2011 (So.)

Date	Opponent	A-C-I	Yards	TD
Sept. 3	Kent State	23-14-2	226	1
Sept. 10	at Penn State	31-19-0	163	1
Sept. 17	North Texas	21-15-0	190	0
Sept. 24	Arkansas	20-15-0	200	2
Oct. 1	at Florida	25-12-0	140	0
Oct. 8	Vanderbilt	30-23-0	237	4
Oct. 15	Ole Miss	24-19-0	224	1
Oct. 22	Tennessee	26-17-1	284	1
Nov. 5	LSU	28-16-1	199	0
Nov. 12	at Mississippi State	24-14-1	163	0
Nov. 19	Georgia Southern	19-14-0	190	3
Nov. 29	at Auburn			
Jan. 9	*LSU	34-23-0	234	0
Totals	(13 games)	328-219-5	2,634	16
	B00 N // 1 0/ / // 0 //			

^{* -} Allstate BCS National Championship Game (New Orleans, La.)

AJ McCarron, 2012 (Jr.)

Date	Opponent	A-C-I	Yards	TD
Sept. 1	\$vs. Michigan	21-11-0	199	2
Sept. 8	Western Kentucky	19-14-0	219	4
Sept. 15	at Arkansas	16-11-0	189	1
Sept. 22	Florida Atlantic	25-15-0	212	3
Sept. 29	Ole Miss	30-22-0	180	2
Oct. 13	at Missouri	21-16-0	171	0
Oct. 20	at Tennessee	22-17-0	306	4
Oct. 27	Mississippi State	23-16-0	208	2
Nov. 3	at LSU			
Nov. 10	Texas A&M	34-21-2	309	1
Nov. 17	Western Carolina	6-6-0	133	1
Nov. 24	Auburn	21-15-0	216	4
Dec. 1	#Georgia	21-13-1	162	1
Jan. 7	*Notre Dame			
Totals	(14 games)	314-211-3	2,933	30

- \$ Cowboys Kickoff Classic (Arlington, Texas) # SEC Championship Game (Atlanta, Ga.)
- * Discover BCS National Championship Game (Miami Gardens, Fla.)

ΑJ	McCarron.	2013	(Sr.)

Date	Opponent	A-C-I	Yards	TD
Aug. 31	\$vs. Virginia Tech	23-10-1	110	
Sept. 14	at Texas A&M	29-20-0	334	4
Sept. 21	Colorado State	26-20-1	258	
Sept. 28	Ole Miss	32-25-1	180	0
Oct. 5	Georgia State	16-15-0	166	4
Oct. 12	at Kentucky	35-21-0	359	
Oct. 19	Arkansas	21-15-0	180	
Oct. 26	Tennessee	27-19-0	175	
Nov. 9	LSU	20-14-0	179	
Nov. 16	at Mississippi State	32-18-2	187	2
Nov. 23	Chattanooga	16-13-0	171	2
Nov. 30	at Auburn	29-17-0	277	
Jan. 2	*Oklahoma	30-19-2	387	2
Totals	(13 games)	336-226-7	3,063	28

^{\$ —} Chick-fil-A Kickoff Classic (Atlanta, Ga.)
*— Allstate Sugar Bowl (New Orleans, La.)

Blake Sims, 2014 (Sr.)

Date	Opponent	A-C-I	Yards	TD
Aug. 30	\$vs. West Virginia	33-24-1	250	0
Sept. 6	Florida Atlantic	14-12-0	228	2
Sept. 13	Southern Miss	17-12-0	168	2
Sept. 20	Florida	33-23-1	445	4
Oct. 4	at Ole Miss	31-19-1	228	0
Oct. 11	at Arkansas	21-11-0	161	2
Oct. 18	Texas A&M	27-16-0	268	3
Oct. 25	at Tennessee	24-14-0	286	2
Nov. 8	at LSU	45-20-0	209	2
Nov. 15	Mississippi State	31-19-0	211	1
Nov. 22	Western Carolina	25-17-1	222	2
Nov. 29	Auburn	27-20-3	312	4
Dec. 6	#Missouri			
Jan. 2	*Ohio State	36-22-3	237	2
Totals	(14 games)	391-252-10	3,487	28
¢ Chiak i	FILA Violente Classia (Atlanta Co.)			

- \$ Chick-fil-A Kickoff Classic (Atlanta, Ga.)
- # SEC Championship Game (Atlanta, Ga.)
 * Allstate Sugar Bowl (New Orleans, La.)

Jake Coker, 2015 (Sr.)

Date	Opponent	A-C-I	Yards	TD
Sept. 5	\$vs. Wisconsin		213	1
Sept. 12	Middle Tennessee	26-15-1	214	1
Sept. 9	Ole Miss	45-21-2	201	3
Sept. 26	Louisiana-Monroe	31-17-1	158	3
Oct. 3	at Georgia		190	1
Oct. 10	Arkansas			
Oct. 17	at Texas A&M	25-19-0	138	0
Oct. 24	Tennessee	27-21-1	247	0
Nov. 7	LSU	24-18-0	184	0
Nov. 14	at Mississippi State	25-15-1	144	1
Nov. 21	Charleston Southern	13-11-0		2
Nov. 28	at Auburn	26-17-0	178	1
Dec. 5	#Florida	26-18-0	204	2
Dec. 31	*Michigan State	30-25-0	286	2
Jan. 11	^Clemson			
Totals	(15 games)	393-263-8	3,110	21

- \$ AdvoCare Classic (Arlington, Texas)
 # SEC Championship Game (Atlanta, Ga.)
 * Goodyear Cotton Bowl (Arlington, Texas)
 ^ College Football Playoff National Championship (Glendale, Ariz.)

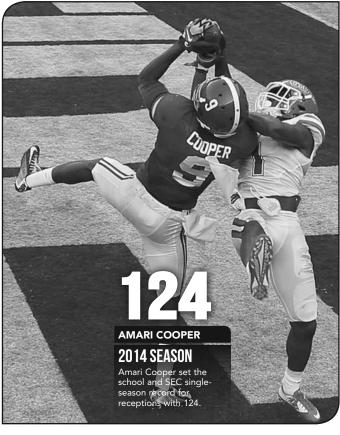
Jalen Hurts, 2016 (Fr.)

Date	Opponent	A-C-I	Yards	TD
Sept. 3	\$vs. Southern California	11-6-1	118	2
Sept. 10	Western Kentucky	36-23-0	287	2
Sept. 17	at Ole Miss	31-19-0	158	0
Sept. 24	Kent State	24-16-0	164	1
Oct. 1	Kentucky	33-20-0	262	2
Oct. 8	at Arkansas	17-13-1	253	2
Oct. 15	at Tennessee	27-17-1	181	1
Oct. 22	Texas A&M	25-15-2	172	1
Nov. 5	at LSU	19-10-1	107	0
Nov. 12	Mississippi State	37-28-1	347	4
Nov. 19	Chattanooga	21-15-0	136	3
Nov. 26	Auburn	36-27-2	286	2
Dec. 3	#vs. Florida	20-11-0	138	1
Dec. 31	*vs. Washington	14-7-0	57	0
Jan. 9	^vs. Clemson	31-13-0	131	1
Totals	(15 games)	382-240-9	2.780	23

- \$ AdvoCare Classic (Arlington, Texas) # SEC Championship Game (Atlanta, Ga.) * Chick-fil-A Peach Bowl (Atlanta, Ga.)
- ${}^{\wedge}-\text{College Football Playoff National Championship (Tampa, Fla.)}$

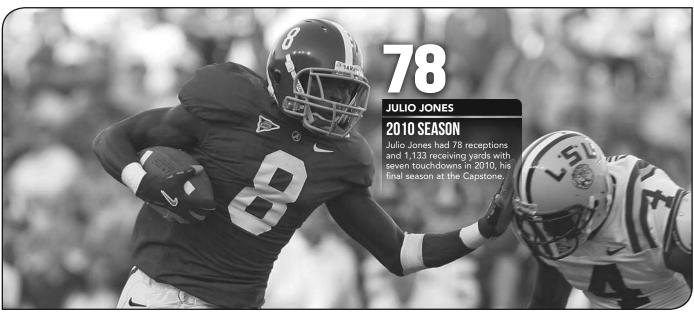
RECEIVING RECORDS

RECE	PTIONS
Game	D.I.I.I. T. (405 I.)
13	DJ Hall vs. Tennessee (185 yards)
13 13	Amari Cooper vs. Florida Atlantic (189 yards)
12	David Bailey vs. Tennessee (153 yards)
12	David Bailey at Tennessee (150 yards) Oct. 17, 1970
12	Julio Jones at Tennessee (221 yards)
12	Amari Cooper vs. West Virginia (130 yards) Aug. 30, 2014
12	Amari Coper vs. Missouri (83 yards)
Seaso	
124	Amari Cooper (1,727 yards)
89	Calvin Ridley (1,045 yards)
78 72	Julio Jones (1,133 yards) 2010 Calvin Ridley (769 yards) 2016
67	DJ Hall (1,005 yards)
Caree 228	r Amari Cooper (3,463 yards)
194	DJ Hall (2,923 yards)
179	Julio Jones (2,653 yards)
161	Calvin Ridley (1,814 yards)2015-present
152	Freddie Milons (1,859 yards)
YARD	n c
Game	,,
224	Amari Cooper at Tennessee (9 catches)
224	Amari Cooper vs. Auburn (13 catches)
221	Julio Jones at Tennessee (12 catches) Oct. 23, 2010
217	David Palmer at Vanderbilt (8 catches)
199	Julio Jones vs. Auburn (10 catches)
Seaso	
1,727	Amari Cooper (124 catches)
1,133	Julio Jones (78 catches)
1,056 1,045	DJ Hall (62 catches) 2006 Calvin Ridley (89 catches) 2015
1,005	DJ Hall (67 catches) 2007
.,	
Caree	
3,463	Amari Cooper (228 catches)
2,923	DJ Hall (194 catches)
2,653 2,070	Julio Jones (179 catches) 2008-10 Ozzie Newsome (102 catches) 1974-77
1,863	Keith Brown (117 catches) 2004-07
YARE Game	DS PER CATCH
	um 4 catches)
41.6	O.J. Howard vs. Clemson (5 for 208 yards)
34.5	Quincy Jackson at LSU (4 for 138 yards)
33.7	Joey Jones at Penn State (4 for 135 yards)
31.0	Freddie Milons vs. UCLA (4 for 124 yards)Sept. 1, 2001
30.8	Ozzie Newsome vs. Auburn (4 for 123 yards)
	um 8 catches)
27.1	David Palmer at Vanderbilt (8 for 217 yards)
24.9 21.6	Amari Cooper at Tennessee (9 for 224 yards)
20.8	David Bailey vs. Auburn (9 for 187 yards)
19.9	Julio Jones vs. Auburn (10 for 199 yards)
Seaso	n
	um 15 catches)
27.9	Wayne Wheeler (19 for 530 yards)
25.4	Kenny Bell (17 for 431 yards)
23.7	Zach Fletcher (21 for 498 yards)
22.3 21.6	Ozzie Newsome (36 for 804 yards) 1977 Al Lary (35 for 756) 1950
	um 50 catches) Keith Brown (42 for 1 054)
17.0 16.9	Keith Brown (62 for 1,056) 2006 Amari Cooper (59 for 1,000) 2012
16.4	David Palmer (61 for 1,000)
16.0	ArDarius Stewart (54 for 864)
15.9	Julio Jones (58 for 924)



(Minir	mum 50 catches)	
22.7	Wayne Wheeler (55 for 1,246)	1971-73
20.5	George Ranager (53 for 1,084)	1968-70
19.8	Keith Pugh (54 for 1,070)	1977-79
19.6	Al Lary (60 for 1,178)	1948-50
(Minin	mum 100 catches)	
20.3	Ozzie Newsome (102 for 2,070)	1974-77
15.8	David Palmer (102 for 1,611)	1991-93
15.2	Amari Cooper (228 for 3,463)	2012-14
15.1	O.J. Howard (114 for 1,726)	2013-16
	DJ Hall (190 for 2,865)	

Game	CHDOWN RECEPTIONS	
3	Al Lary at Tulane	Sept. 30, 1950
3	Al Lary vs. Southern Miss	
3	Dennis Homan vs. Southern Miss	
3	Michael Vaughn vs. Southern Miss	
3	Amari Cooper vs. Florida	
3	Amari Cooper vs. Auburn	
3	ArDarius Stewart vs. Mississippi State	Nov. 12, 2016
Seaso	on	
16	Amari Cooper	2014
11	Amari Cooper	
10	Al Lary	
9	Dennis Homan	
8	Al Bell	
8	ArDarius Stewart	2016
Care	er	
31	Amari Cooper	
18	Dennis Homan	1965-67
17	DJ Hall	2004-07
16	Ozzie Newsome	1974-77
15	Joey Jones	1980-83
15	Julio Jones	
14	Calvin Ridley	



TWO RECEIVERS OVER 100 YARDS

DeAndrew White (139) and Amari Cooper (121) vs. Oklahoma	Jan. 2, 2014
Tyrone Prothro (134) and DJ Hall (130) vs. Southern Miss	Sept. 10, 2005
Freddie Milons (124) and Antonio Carter (104) vs. UCLA	Sept. 1, 2001
Jason McAddley (110) and Freddie Milons (109) vs. Arkansas	Sept. 25, 1999
David Bailey (187) and Bubba Sawyer (110) vs. Auburn	Nov. 29, 1969

CAREER 100-YARD GAMES

14	Amari Cooper	. 2012-14
13	DJ Hall	. 2004-07
8	Julio Jones	. 2008-10
6	Ozzie Newsome	. 1974-76
6	Calvin Ridley	2015-16

1,000-YARD RECEIVING SEASONS David Palmer, 1993 (Sr.)

Date	Opponent	No.	Yards	TD
Sept. 4	Tulane	4	66	0
Sept. 11	at Vanderbilt	8	217	2
Sept. 18	Arkansas	2		1
Sept. 25	Louisiana Tech	4		2
Oct. 2	at South Carolina			0
Oct. 16	Tennessee			0
Oct. 23	at Ole Miss	8		0
Oct. 30	Southern Miss	8	129	1
Nov. 6	LSU			0
Nov. 13	Mississippi State	8	171	1
Nov. 20	at Auburn		60	0
Dec. 4	#Florida	3		0
Totals	(12 games)	61	1,000	7
Dec. 31	*North Carolina	5	62	0
# — SEC Ch	nampionship Game (Atlanta, Ga.)			
	Bowl (Jacksonville, Fla.)			
Juto	(

DJ Hall, 2006 (Jr.)

Date	Opponent	No.	Yards	TD
Sept. 2	Hawai'i	did not play		
Sept. 9	Vanderbilt		56	1
Sept. 16	Louisiana-Monroe		82	1
Sept. 23	at Arkansas		144	1
Sept. 30	at Florida		117	0
Oct. 7	Duke	7	124	1
Oct. 14	Ole Miss (OT)	5	119	1
Oct. 21	at Tennessee	7	102	0
Oct. 28	Florida International	2	27	0
Nov. 4	Mississippi State	10	125	0
Nov. 11	at LSU			
Nov. 18	Auburn	1	15	0
Dec. 28	*Oklahoma State	5	42	0
Totals	(12 games)			
* 1.1	, D 1/61			

 $^{^{\}star}$ — Independence Bowl (Shreveport, La.)

DJ	Hall,	2007	(Sr.
----	-------	------	------

Date	Opponent	No.	Yards	TD
Sept. 1	Western Carolina	4	52	0
Sept. 8	at Vanderbilt		67	0
Sept. 15	Arkansas	6	172	2
Sept. 22	Georgia (OT)		46	0
Sept. 29	Florida State (Jacksonville, Fla.)			1
Oct. 6	Houston			
Oct. 13	at Ole Miss	11		0
Oct. 20	Tennessee	13		2
Nov. 3	LSU	2		1
Nov. 10	at Mississippi State	5	46	0
Nov. 17	Louisiana-Monroe			
Nov. 24	at Auburn			
Dec. 30	*Colorado	4	58	0
Totals	(13 games)			

* - Independence Bowl (Shreveport, La.)

Julio Jones, 2010 (Jr.)

Date	Opponent	No.	Yards	TD
Sept. 4	San Jose State	6	93	
Sept. 11	Penn State	4	49	0
Sept. 18	at Duke	5	106	
Sept. 25	at Arkansas	5	55	0
Oct. 2	Florida	4	19	0
Oct. 9	at South Carolina	8	118	1
Oct. 16	Ole Miss		8	0
Oct. 23	at Tennessee		221	0
Nov. 6	at LSU	10	89	1
Nov. 13	Mississippi State		41	0
Nov. 18	Georgia State	7	86	2
Nov. 26	Auburn	10	199	
Jan. 1	*Michigan State	3	49	0
Totals	(13 games)	78	1,133	7
* — Capital	One Bowl (Orlando, Fla.)			

Amari Cooper, 2012 (Fr.)

Date	Opponent	No.	Yards	TD
Sept. 1	\$vs. Michigan	1		0
Sept. 8	Western Kentucky	2	12	0
Sept. 15	at Arkansas	2	46	1
Sept. 22	Florida Atlantic	4	65	0
Sept. 29	Ole Miss	8	84	2
Oct. 13	at Missouri	4	41	0
Oct. 20	at Tennessee	7	162	2
Oct. 27	Mississippi State	4	47	0
Nov. 3	at LSU	0	0	0
Nov. 10	Texas A&M	6	136	1
Nov. 17	Western Carolina	2	50	0
Nov. 24	Auburn	5	109	2
Dec. 1	#Georgia	8	128	1
Jan. 7	*Notre Dame	6	105	2
Totals	(14 games)	59	1,000	11

^{\$ —} Cowboys Kickoff Classic (Arlington, Texas)
— SEC Championship Game (Atlanta, Ga.)
* — DiscoverBCS National Championship Game (Miami Gardens, Fla.)

Amari Cooper, 2014 (Jr.)				
Date	Opponent	No.	Yards	TD
Aug. 30	\$vs. West Virginia	12	130	0
Sept. 6	Florida Atlantic		189	1
Sept. 13	Southern Miss		135	1
Sept. 20	Florida		201	3
Sept. 4	at Ole Miss		91	0
Oct. 11	at Arkansas		22	0
Oct. 18	Texas A&M			
Oct. 25	at Tennessee		224	2
Nov. 8	at LSU		83	1
Nov. 15	Mississippi State		88	1
Nov. 22	Western Carolina		46	0
Nov. 29	Auburn		224	3
Dec. 6	#Missouri		83	0
Jan. 7	*Ohio State		91	2
Totals	(14 games)	124	1,727	16
\$ — Chick-fil-A Kickoff Classic (Atlanta, Ga.)				
# — SEC Championship Game (Atlanta, Ga.)				
* - Allstate	e Sugar Bowl (New Orleans, La.)			

Calvin Ridley, 2015 (Fr.)

Date	Opponent	No.	Yards	TD
Sept. 5	\$vs. Wisconsin	3	22	0
Sept. 12	Middle Tennessee	4	37	0
Sept. 19	Ole Miss	6	28	0
Sept. 26	Louisiana-Monroe	4	38	1
Oct. 3	Georgia	5	120	1
Oct. 10	Arkansas	9	140	1
Oct. 17	at Texas A&M	7	52	0
Oct. 24	Tennessee	7	88	0
Nov. 7	LSU	7	51	0
Nov. 14	at Mississippi State	5	76	1
Nov. 21	Chattanooga	4	49	1
Nov. 28	at Auburn	6	90	0
Dec. 5	#vs. Florida	8	102	0
Dec. 31	*vs. Michigan State	8	138	2
Jan. 11	^vs. Clemson			
Totals	(15 games)			
\$ _ AdvoC	are Classic (Arlington Texas)			

- \$ AdvoCare Classic (Arlington, Texas)
 # SEC Championship Game (Atlanta, Ga.)
 * Goodyear Cotton Bowl (Arlington, Texas)
 ^ College Football Playoff National Championship (Glendale, Ariz.)

SCORING RECORDS

POINTS Game 30 30

Game	
30	Shaun Alexander vs. BYU (5 touchdowns)Sept. 5, 1998
30	Santonio Beard vs. Ole Miss (5 touchdowns) Oct. 12, 2002
24	Bobby Marlow at Georgia Tech (4 touchdowns) Nov. 18, 1950
24	Johnny Musso at Florida (4 touchdowns) Sept. 25, 1971
24	David Casteal at Mississippi State (4 touchdowns) Oct. 29, 1988
24	Siran Stacy vs. Memphis (4 touchdowns)
24	Siran Stacy vs. Tennessee (4 touchdowns)
24	Dennis Riddle vs. Kentucky (4 touchdowns)Oct. 5, 1996
24	Shaun Alexander at LSU (4 touchdowns)
24	Shaun Alexander at Florida (4 touchdowns)Oct. 2, 1999
24	Trent Richardson at Ole Miss (4 touchdowns) Oct. 15, 2011
Seasoi 168 144 144 132 131	Derrick Henry (28 touchdowns)
Caree	·
385	Leigh Tiffin (83 field goals, 136 PATs)
357	Adam Griffith (57 field goals, 186 PATs)
345	Philip Doyle (1 touchdown, 78 field goals, 105 PATs)
326	Michael Proctor (65 field goals, 131 PATs)
312	Van Tiffin (59 field goals, 135 PATs)

TOUCHDOWNS

Game			
5	Shaun Alexander vs. BYU (5 rushing)	Sept. 5,	1998
5	Santonio Beard vs. Ole Miss (5 rushing)	. Oct. 12,	2002
4	Bobby Marlow at Georgia Tech (3 rushing, 1 receiving)	. Nov. 18,	1950
4	Johnny Musso at Florida (4 rushing)	Sept. 25,	1971
4	David Casteal at Mississippi State (4 rushing)	. Oct. 29,	1988
4	Siran Stacy vs. Memphis (4 rushing)	Sept. 16,	1989
4	Siran Stacy vs. Tennessee (3 rushing, 1 receiving)	. Oct. 21,	1989
4	Dennis Riddle vs. Kentucky (3 rushing, 1 receiving)	Oct. 5,	1996
4	Shaun Alexander at LSU (4 touchdowns)	Nov. 9,	1996
4	Shaun Alexander at Florida (3 rushing, 1 receiving)	Oct. 2,	1999
4	Trent Richardson at Ole Miss (4 rushing)	. Oct. 15,	2011

Seas	
28	Derrick Henry (28 rushing)
24	Shaun Alexander (19 rushing, 4 receiving, 1 KOR)
24	Trent Richardson (21 rushing, 3 receiving)
20	Mark Ingram (17 rushing, 3 receiving)
19	Eddie Lacy (17 rushing, 2 receiving)
Care	
50	Shaun Alexander (41 rushing, 8 receiving, 1 KOR)
46	Mark Ingram (42 rushing, 4 receiving)
45	Derrick Henry (42 rushing, 3 receiving)
43	Trent Richardson (35 rushing, 7 receiving, 1 KOR)
40	Bobby Humphrey (33 rushing, 7 receiving)
TOI	JCHDOWN RESPONSIBILITY
Gam	e
5	Santonio Beard vs. Ole Miss (5 rushing)
5	Shaun Alexander vs. BYU (5 rushing)Sept. 5, 1998
5	Gary Hollingsworth at Ole Miss (5 passing)Oct. 7, 1989
5	Blake Sims vs. Auburn (4 passing, 1 rushing)
5	Jalen Hurts vs. Mississippi State (4 passing, 1 rushing) Nov. 12, 2016
Seas	on
36	Jalen Hurts (23 passing, 13 rushing)2016
35	Blake Sims (28 passing, 7 rushing)
31	AJ McCarron (30 passing, 1 rushing)
28	AJ McCarron (28 passing)
28	Derrick Henry (28 rushing)
Care	er
80	AJ McCarron (77 passing, 3 rushing)
58	John Parker Wilson (47 passing, 11 rushing)
52	Harry Gilmer (2 PR, 1 KR, 1 INT, 19 rushing, 29 passing)
50	Shaun Alexander (41 rushing, 8 receiving, 1 KOR)
46	Mark Ingram (42 rushing, 4 receiving)

KICKING RECORDS

Game 19	Philip Doyle at Southwestern LouisianaOct. 6, 199
17	Adam Griffith at Auburn
16	
15	Leigh Tiffin at Ole Miss
15 15	
15 15	Leigh Tiffin vs. Tennessee
15 15	Jeremy Shelley vs. LSU
15 15	Jeremy Shelley vs. Ole Miss
	· ·
Seaso	
132	Leigh Tiffin (30 FGs, 42 PATs)
131	Adam Griffith (23 FGs, 62 PATs)
129	Adam Griffith (21 FGs, 66 PATs)
115	Jeremy Shelley (21 FGs, 52 PATs)
111	Leigh Tiffin (25 FGs, 36 PATs)
Care	er
385	Leigh Tiffin (83 FGs, 136 PATs)
357	Adam Griffith (57 FGs, 186 PATs)
339	Philip Doyle (78 FGs, 105 PATs)
326	Michael Proctor (65 FGs, 131 PATs)
312	Van Tiffin (59 FGs, 135 PATs)
POII	NT-AFTER TOUCHDOWNS
Game	e
11	Harold "Red" Lutz vs. Delta State (13 attempts) Sept. 21, 195
11	P. II. D

P

riarota noa zatz voi zorta otato (ro attompto)
Bill Davis vs. Virginia Tech (11 attempts) Oct. 27, 1973
Bill Davis vs. California (9 attempts) Sept. 15, 1973
Harry Gilmer vs. Howard (9 attempts)Oct. 7, 1944
on .
Jeremy Shelley (69 attempts)
Adam Griffith (67 attempts)
Adam Griffith (62 attempts)
Cade Foster (60 attempts)
Adam Griffith (54 attempts)
er
Adam Griffith (188 attempts)
Jeremy Shelley (175 attempts)
Leigh Tiffin (142 attempts)
Van Tiffin (135 attempts)
Bill Davis (143 attempts)

*without kicking tee

RECORDS

FIELD	GOALS MADE
Game	
6	Philip Doyle at Southwestern LouisianaOct. 6, 1990
5	Leigh Tiffin at Ole Miss Oct. 10, 2009
5	Jeremy Shelley vs. LSUJan. 9, 2012
5	Adam Griffith at Auburn
4	Peter Kim at Tennessee Oct. 18, 1980
4	Peter Kim at Kentucky Sept. 19, 1981
4	Van Tiffin vs. Auburn
4	Philip Doyle vs. LSU
4	Michael Proctor vs. Southern Miss
4	Leigh Tiffin at Mississippi State
4	Leigh Tiffin vs. Clemson
4	Leigh Tiffin vs. Tennessee
4	Leigh Tiffin vs. Virginia Tech
4	Jeremy Shelley vs. Ole Miss
4	Adam Griffith vs. West Virginia
4	Addit Griffith vs. West virgina
Season	
30	Leigh Tiffin (35 attempts)
25	Leigh Tiffin (34 attempts)
24	Philip Doyle (29 attempts)
23	Adam Griffith (32 attempts)
22	Philip Doyle (25 attempts)
22	Michael Proctor (29 attempts)
Career	
83	Leigh Tiffin (111 attempts)
78	Philip Doyle (105 attempts)
65	Michael Proctor (91 attempts)
59	Van Tiffin (88 attempts)
57	Adam Griffith (82 attempts)
LONG	SEST FIELD GOALS MADE
57	Van Tiffin vs. Texas A&M
55*	Ryan Pflugner at Arkansas Sept. 26, 1998
55*	Adam Griffith vs. LSU
54*	Leigh Tiffin vs. Clemson
53*	Michael Proctor at Ole Miss
53	Van Tiffin vs. Penn State
53	Philip Dayle at Temple Sont 10, 1999

GAME-WINNING FIELD GOALS

(4th Quarter inside the final 5 minutes)

(+till Qualiter Illistate till	c mai 5 minutes)		
Kicker	Opponent	Date	Distance (Time) Score
Jamie Christensen	Texas Tech	Jan. 2, 2006	45 (0:00)
Jamie Christensen	Tennessee	Oct. 22, 2005	34 (0:13)6-3
Jamie Christensen	at Ole Miss	Oct. 15, 2005	31 (0:00) 13-10
Neal Thomas	at Vanderbilt	Sept. 8, 2001	27 (5:00)12-9
Ryan Pflugner	Ole Miss	Oct. 10, 1998	22 (OT) 20-17
Michael Proctor	Georgia	Oct. 1, 1994	32 (1:13)29-28
Philip Doyle	at Tennessee	Oct. 20, 1990	47 (0:00)9-6
Van Tiffin	Auburn	Nov. 30, 1985	52 (0:00)25-23
Bucky Berrey	Florida State	Oct. 12, 1974	36 (0:33)8-7
Steve Davis	at Tennessee	Oct. 15, 1966	17 (3:23) 11-10
Richard O'Dell	at Georgia Tech	Nov. 12, 1960	24 (0:00) 16-15
Sandy Sanford	at Vanderbilt	Nov. 25, 1937	27 (<5:00) 9-7
Sandy Sanford	at Tulane	Nov. 6, 1937	41 (<5:00) 9-6

PUNTING RECORDS

PUNTS Game

81	Dixie Howell (3,216 yards, 39.7 avg.)	1933
75	Frank Mann (2,858 yards, 38.1 avg.)	1968
73	Bo Freelend (2,976 yards, 40.8 avg.)	2003
73	Hayden Stockton (3,087 yards, 42.3 avg.)	1996
71	Bryne Diehl (2,918 yards, 41.1 avg.)	
238	P.J. Fitzgerald (9,485 yards, 39.9 avg.)	
238 203	P.J. Fitzgerald (9,485 yards, 39.9 avg.) Chris Mohr (8,636 yards, 42.5 avg.)	1985-88
Care 238 203 191	P.J. Fitzgerald (9,485 yards, 39.9 avg.) Chris Mohr (8,636 yards, 42.5 avg.) Bryne Diehl (7,803 yards, 40.9 avg.)	
238 203	P.J. Fitzgerald (9,485 yards, 39.9 avg.) Chris Mohr (8,636 yards, 42.5 avg.)	

Johnny Cain vs. Tennessee (914 yards, 48.1 avg.) Oct. 15, 1932

LONG	GEST PUNTS
89	Dixie Howell at Tennessee
85	Greg Gantt at Mississippi State
83	Dixie Howell vs. Kentucky
82	Buddy Holt at Vanderbilt
81	Tommy White vs. Memphis Nov. 21, 1959
PUNT	TING YARDS
Game	
914	Johnny Cain vs. Tennessee (19 punts, 48.1 avg.) Oct. 15, 1932
Seasor	1
3,216	Dixie Howell (81 punts, 39.7 avg.)
3,094	JK Scott (70 punts, 44.2 avg.)
3,087	Hayden Stockton (73 punts, 42.3 avg.)
3,020	JK Scott (64 punts, 47.2 avg.)2016
2,976	Bo Freelend (73 punts, 40.8 avg.)
Caree	
9,485	P.J. Fitzgerald (238 punts, 39.9 avg.)
8,754	JK Scott (189 punts, 46.3 avg.)
8,636	Chris Mohr (203 punts, 42.5 avg.)
7,803	Bryne Diehl (191 punts, 40.9 avg.)
7,191	Cody Mandell (169 punts, 42.6 avg.)
PUNT	TING AVERAGE
Game	
(Minim	
55.0	JK Scott vs. Ohio State (7 for 385 yards)Jan. 1, 2015
52.8	Greg Gantt at Mississippi State (5 for 264 yards) Oct. 30, 1971
52.8	Chris Mohr vs. Auburn (5 for 264 yards)
52.4	Bo Freelend at Ole Miss (5 for 262 yards) Oct. 18, 2003
51.8	JK Scott at Ole Miss (6 for 311 yards)Oct. 4, 2014
(Minim	
48.1	Johnny Cain vs. Tennessee (19 for 914 yards) Oct. 15, 1932
45.8	JK Scott vs. Clemson (10 for 458 yards)
Season	
(Minim	
48.7	Greg Gantt (25 for 1,217 yards)
47.1 45.1	Cody Mandell (39 for 1,836 yards) 2013 Chris Mohr (44 for 1,986 yards) 1985
(Minim	um 50)
48.0	JK Scott (55 for 2,640 yards)2014
47.2	JK Scott (64 for 3,020 yards)2016
44.3	Cody Mandell (50 for 2,214 yards)
44.2	JK Scott (70 for 3,094 yards)2015
44.0	Daniel Pope (66 for 2,901 yards)
Caree	
	um 100)
46.2	JK Scott (189 for 7,754 yards)2014-present
43.6	Greg Gantt (116 for 5,059 yards)
43.5	Daniel Pope (124 for 5,391 yards)
42.8	Malcolm Simmons (154 for 6,596 yards)
42.6	Cody Mandell (169 for 7,191 yards)

PUNT RETURNS

RETURNS

	011110	
Gam	e	
8	Harry Gilmer at Tennessee	Oct. 19, 1946
Seas	on	
45	Willie Shelby (396 yards)	
42	Greg Richardson (329 yards)	
42	Cyrus Jones (530 yards)	
41	Javier Arenas (650 yards)	2008
40	Shaud Williams (346 yards)	
Care	er	
125	Javier Arenas (1,752 yards)	
125	Greg Richardson (997 yards)	
89	Willie Shelby (861 yards)	
83	Harry Gilmer (1,119 yards)	
83	David Palmer (889 yards)	
00	Barra ramior (607 Jaras)	

153	Javier Arenas vs. Tulane
147	Javier Arenas vs. Mississippi State
125 125	Marquis Maze vs. Ole Miss
122	Harry Gilmer at Georgia
Seasoi	
650	Javier Arenas (41 returns)
530	Cyrus Jones (42 returns)
493 436	Javier Arenas (32 returns) 200 Harry Gilmer (37 returns) 194
436	Marquis Maze (33 returns)
Caree	r
1,752	Javier Arenas (125 returns)
1,119 997	Harry Gilmer (83 returns) 1944-4 Greg Richardson (125 returns) 1983-8
866	David Palmer (102 returns)
861	Willie Shelby (89 returns) 1973-
	S PER PUNT RETURN
Game (Minim	um 2)
51.5	Gordon Pettus vs. Duquesne (2 for 103)Oct. 8, 19
47.5	David Palmer at LSU (2 for 95)
47.5 40.6	Eddie Jackson at Ole Miss (2 for 95)
37.5	Christion Jones vs. Chattanooga (2 for 75)
Seasoi	
(Minim 23.0	um 10) Eddie Jackson (11 for 253)
20.0	Gordon Pettus (10 for 200)
•	um 20)
18.1	Harry Gilmer (21 for 381)
16.1 15.9	David Palmer (24 for 386)
15.41	Javier Arenas (41 for 650)
15.38	Javier Arenas (21 for 323)
Caree	
14.0	Javier Arenas (125 for 1,752)
13.4 12.5	Harry Gilmer (83 for 1,119)
12.5	Christion Jones (66 for 719)
10.6	Tony Nathan (46 for 489)
LONG	GEST PUNT RETURNS
92	Herschel Mosley vs. Howard
92	Harry Gilmer at LSU Nov. 22, 194
91	Cotton Clark vs. Tulsa Oct. 27, 190
90 97	David Palmer at LSU
87	Javier Arelias vs. Tulane
VIC	VOEE DETIIDNS
KIU	KOFF RETURNS
RETU	RNS
<u>Game</u> 8	Javier Arenas vs. LSU (168 yards)
7	Christion Jones vs. Ohio State (102 yards)Jan. 1, 20
6	Trent Richardson at South Carolina (142 yards)
5 5	George Ranager vs. Auburn (196 yards)
5	Buddy Seay at Tennessee (70 yards)
5	Marcell West at Vanderbilt (96 yards)
5 5	Arvin Richard at Tennessee (118 yards) Oct. 24, 194 Javier Arenas vs. Utah (134 yards)
5	Kenyan Drake vs. Clemson (196 yards)
Seaso	1
37	Christion Jones (851 yards)
27 26	Javier Arenas (657 yards) 200 Javier Arenas (614 yards) 200
25	Arvin Richard (595 yards)
24	Trent Richardson (634 yards)
Caree 90	r Javier Arenas (2,166 yards)
68	Christion Jones (1,727 yards)
68 59 42	Christion Jones (1,727 yards)

197	Kerry Goode vs. Boston College (4 returns)
196	George Ranager vs. Auburn (5 returns)
196	Kenyan Drake vs. Clemson (5 returns)
Seasor	
851	Christion Jones (37 returns)
657	Javier Arenas (27 returns)
634	Trent Richardson (24 returns)
631	Christion Jones (23 returns)
614	Javier Arenas (26 returns) 200
Caree	-
2,166	Javier Arenas (90 returns)
1,727	Christion Jones (68 returns)
1,261	Arvin Richard (59 returns)
1,015	Bobby Humphrey (42 returns)
917	Freddie Milons (40 returns)
KICK	OFF RETURN AVERAGE
Game	
(Minim	
49.3	Kerry Goode vs. Boston College (4 for 197 yards)Sept. 8, 198
41.0	Marquis Maze vs. Florida (3 for 123 yards)Oct. 1, 201
39.2	George Ranager vs. Auburn (5 for 196 yards)
39.2	Kenyan Drake vs. Clemson (5 for 196 yards)
Season	
(Minim	
33.4 29.0	Ray Ogden (10 for 334 yards)
28.7	Christion Jones (22 for 631 yards)
28.5	Marquis Maze (12 for 342 yards)
27.7	Fernando Bryant (15 for 416 yards)
Caree	-
(Minim	um 20)
28.7	Harry Gilmer (20 for 574 yards)
28.3	Christion Jones (31 for 876 yards)
26.6	Tyrone Prothro (22 for 581 yards)
26.2	Marquis Maze (21 for 550 yards)
25.7	Trent Richardson (28 for 720 yards)
LONG	GEST KICKOFF RETURNS
100	Jim Burkett vs. DuquesneOct. 7, 194
100	Gary Martin at Miami
100	Ray Ogden vs. Auburn
100	George Ranager vs. Auburn
100	Willie Shelby at Kentucky Sept. 22, 197
100	Pierre Goode vs. Ole MissOct. 8, 198
100	Tyrone Prothro at KentuckyOct. 9, 200


TACKLES

IAC	KLLJ	
Game		
25	DeMeco Ryans (LB) vs. Arkansas	Sept. 27, 2003
24	Wayne Davis (LB) vs. Texas A&M	Sept. 14, 1985
24	Mike Hall (LB) vs. Clemson	Oct. 26, 1968
22	Leroy Cook (LB) vs. Mississippi State	Nov. 1, 1975
19	Thomas Boyd (LB) vs. Notre Dame	Nov. 15, 1980
19	Marcus Spencer (FS) at Mississippi State	Nov. 11, 2000
Seaso	on	
134	Woodrow Lowe (LB)	1973
126	DeMeco Ryans (LB)	2003
125	Wayne Davis (LB)	1985
120	Thomas Boyd (LB)	
120	Mike Hall (LB)	1968
Care	er	
327	Wayne Davis (LB)	1983-86
324	Thomas Boyd (LB)	1979-82
319	C.J. Mosley (LB)	2010-13
315	Woodrow Lowe (LB)	1972-75
309	DeMeco Ryans (LB)	2002-05
	-	

RECORDS

		OTERRACIO CA CIO		Comoo	_	
	UAI me	RTERBACK SACKS		Caree 19	Antonio Langham (229 yards)	
5	iiiic	Derrick Thomas at Texas A&M (38 yards)	Dec 1 1088	16	Harry Gilmer (234 yards)	1944-47
1		Derrick Thomas at Kentucky (14 yards)		16	Jeremiah Castille (186 yards)	
4				16	John Mangum (95 yards)	
4		Leroy Cook vs. Tennessee (36 yards)	UCL. 18, 1975	14	Steve Higginbotham (227 yards)	
				14	Kermit Kendrick (114 yards)	
	asor			14		
27	.0	Derrick Thomas (204 yards)	1988		George Teague (115 yards)	
18	.0	Derrick Thomas (142 yards)	1987	14	Robert Lester (183 yards)	2009-12
12	.0	Jonathan Allen (88 yards)	2015			
11	0	Emanuel King (76 yards)		INITE	RCEPTION RETURN YARDS	
10		Eric Curry (59 yards)				
		John Copeland (45 yards)		Game		
10				119	Eddie Jackson at Texas A&M (2 interceptions)	Oct. 17, 2015
_ 10		Tim Williams (78 yards)		114	Minkah Fitzpatrick at Arkansas (3 interceptions)	Oct. 8, 2016
10	.5	Jonathan Allen (82 yards)	2016	98	Mark McMillian vs. Chattanooga (1 interception)	Oct. 5, 1991
				96	Corky Tharp at Tennessee (1 interception)	
Ca	reei	•		92	Tommy Johnson vs. Tulane (1 interception)	
52		Derrick Thomas (408 yards)	1985-88	/2	Tommy Somison vs. Talane (1 interception)	
28		Jonathan Allen (205 yards)				
25		Kindal Moorehead (196 yards)		Seaso		
				230	Eddie Jackson (6 interceptions)	2015
23		Jarret Johnson (194 yards)		186	Minkah Fitzpatrick (6 interceptions)	2016
22	.5	Eric Curry (161 yards)	1990-92	163	Hootie Ingram (10 interceptions)	
				158	Bobby Luna (6 interceptions)	
_ T/	~ ~ L	LEC FOR LOSSES WHEN HERE		131	Lionel Mitchell (4 interceptions)	
		LES FOR LOSSES (INCLUDES SACKS)		131	Elected mitteriori (+ interceptions)	2000
	ıme					
7		Derrick Thomas at Texas A&M (5 sacks & 2 TFLs)	Dec. 1, 1988	Caree		
6		Derrick Thomas at Kentucky (4 sacks & 2 TFLs)		303	Eddie Jackson (9 interceptions)	
6		Wallace Gilberry vs. Colorado (5 TFLs & 1 sack)		274	Minkah Fitzpatrick (8 interceptions)	2015-present
		Tanasa anderry va. obiorado (o 11 Ea or 1 adeir)	500. 50, 2007	255	Bobby Luna (11 interceptions)	
_				234	Harry Gilmer (16 interceptions)	
	asor			229	Antonio Langham (19 interceptions)	
39		Derrick Thomas (27 sacks & 12 TFLs - 250 yards)	1988	227	Antonio Langham (17 interceptions)	1770-73
27		Wallace Gilberry (10 sacks & 17 TFLs - 99 yards)	2007			
21	.5	John Copeland (10.5 sacks & 11 TFLs - 70 yards)	1992	LON	GEST INTERCEPTION RETURNS	
21	.0	Michael Myers (13 sacks & 8 TFLs - 64 yards)		100	Minkah Fitzpatrick at Arkansas	Opt 0 2016
19		Cornelius Bennett (18 sacks & 1 TFL - 105 yards)				
19		Derrick Thomas (18 sacks & 1 TFL - 143 yards)		98	Mark McMillian vs. Chattanooga	·
17		Defrick mornas (10 sacks & 1 fre - 145 yards)	1707	96	Corky Tharp at Tennessee	
_				93	Eddie Jackson at Texas A&M	Oct. 17, 2015
<u>Ca</u>	reei	•		92	Tommy Johnson vs. Tulane	Oct. 12, 1991
68		Derrick Thomas (465 yards)	1985-88			
60	.5	Wallace Gilberry (223 yards)	2004-07			
48		Kindal Moorehead (279 yards)		INTE	RCEPTION RETURNS FOR TOUCHDOWNS	
45		Jonathan Allen (241 yards)		Game		
41		Cornelius Bennett (202 yards)		2	Minkah Fitzpatrick at Texas A&M	Oct 17 2015
- "		oornends bennett (202 yards)	1700 00	-		,
				Seaso	n	
Q	UAI	RTERBACK HURRIES		2	Hootie Ingram	1052
Ga	me					
9		Derrick Thomas vs. Penn State	Oct 22 1088	2	Bobby Johns	
6		Derrick Thomas at Kentucky		2	Antonio Langham	
		Derrick monds at kentucky	OCI. 1, 1700	2	Cedric Samuel	
_				2	Rashad Johnson	2008
_	asor			2	C.J. Mosley	2010
44		Derrick Thomas	1988	2	Vinnie Sunseri	
33		Kenny King	1999	2	Minkah Fitzpatrick	
27		Chris Hood	1996	2	Eddie Jackson	
25		Ralph Staten		2		
24		Michael Myers		_	Minkah Fitzpatrick	2016
24		,				
		Kindal Moorehead		Caree		
24		Antwan Odom	2003	4	Minkah Fitzpatrick	2015-present
				3	Antonio Langham	
Ca	reei	·		3	C.J. Mosley	
77		Kenny King	1999-2002	3	Eddie Jackson	
66		Kindal Moorehead		2	Hootie Ingram	
63		Jarret Johnson				
				2	Bobby Johns	
51		Eric Curry		2	Steve Higginbotham	
49		Chris Hood	1995-97	2	Reggie Myles	1998-2001
				2	Charlie Peprah	
	00	INTERCEPTIONS		2	Rashad Johnson	
		INTERCEPTIONS		2	Vinnie Sunseri	
	ıme			_	VIIIIIO OURISOTT	
3		Bobby Wilson at Georgia	Sept. 3, 1951			
3		Dicky Thompson at Ole Miss (52 yards)	Oct. 1, 1966	PASS	SES BROKEN UP	
3		Jeremiah Castille at Tennessee (44 yards)		Game		
3		Kevin Jackson at Georgia (34 yards)				0.1.47.005
3				6	Marquis Johnson vs. South Carolina	
		Rashad Johnson at LSU (64 yards)		6	John Mangum at Vanderbilt	
3		Minkah Fitzpatrick at Arkansas (114 yards)	uct. 8, 2016	6	John Mangum vs. Southwestern Louisiana	Oct. 14, 1989
				5	Mark McMillian vs. Vanderbilt	
Se	asor	1		4	Efrum Thomas at Vanderbilt	
10		Hootie Ingram (163 yards)	1052	4	Dee Milliner vs. Michigan	
8		Harry Gilmer (79 yards)				
				4	Dee Milliner vs. Ole Miss	Sept. 29. 2012
8		Robert Lester (102 yards)				
7		Steve Higginbotham (108 yards)		Seaso	n	
7		Jeremiah Castille (60 yards)		24	John Mangum	1989
7		Antonio Langham (67 yards)	1993	20	Dee Milliner	
7		Kevin Jackson (44 yards)		19	Efrum Thomas	
7		Mark Barron (125 yards)				
			2007	17	Marquis Johnson	
				16	Milo Lewis	1999

47	eer John Mangum	15-8
36	Dee Milliner	
31	Fernando Bryant	
30	Jeremiah Castille	
29	Kareem Jackson 200	
BLC	OCKED KICKS	
Gam		
2	Terrence Cody vs. Tennessee (2 Field Goals) Oct. 24, 2	200
2	Derrick Thomas at Kentucky (1 Field Goal, 1 Punt)Oct. 1,	
2	Mike Washington at Mississippi State (2 Field Goals)	197
2	Freddie Pickhard vs. LSU (2 Punts) Oct. 30,	192
Seas		
4	Chris James (4 Punts)	
3	Mike Washington (3 Field Goals)	
3	Leroy Cook (3 Field Goals)	
3	Mike Kramer (2 Field Goals, 1 Punt)	
3	Antonio London (3 Field Goals)	
3	Tommy Johnson (1 PAT, 2 Punts)	199
Care		
5	Derrick Thomas (1 Field Goal, 4 Punts)	5-8
4	Leroy Cook (4 Field Goals)	
4	Tommy Johnson (3 Punts, 1 Field Goal)	
4	Chris James (4 Punts))1-C
BLC	OCKED KICKS RETURNED FOR TOUCHDOWNS	
1	Wu Winslett vs. LSU (26 yards) Oct. 30,	
1	Ben Enis vs. LSU (16 yards) Oct. 30,	192
1 1		192
	Ben Enis vs. LSU (16 yards)	192 199 199
1	Ben Enis vs. LSU (16 yards) Oct. 30, Antonio Langham vs. Vanderbilt (30 yards) Sept. 29,	192 199 199
1 1 1	Ben Enis vs. LSU (16 yards)	192 199 199 199
1 1 1 1	Ben Enis vs. LSU (16 yards) Oct. 30, Antonio Langham vs. Vanderbilt (30 yards) Sept. 29, Lemanski Hall at Mississippi State (60 yards) Nov. 14, Roman Colburn at LSU (33 yards) Nov. 5, DeShea Townsend at Georgia (90 yards) Sept. 30, Kecalf Bailey vs. Ole Miss (63 yards) Oct. 14,	192 199 199 199 199 200
1 1 1 1 1 1	Ben Enis vs. LSU (16 yards)	192 199 199 199 200 200
1 1 1 1 1 1	Ben Enis vs. LSU (16 yards)	192 199 199 199 200 200
1 1 1 1 1 1	Ben Enis vs. LSU (16 yards) Oct. 30, Antonio Langham vs. Vanderbilt (30 yards) Sept. 29, Lemanski Hall at Mississippi State (60 yards) Nov. 14, Roman Colburn at LSU (33 yards) Nov. 5, DeShea Townsend at Georgia (90 yards) Sept. 30, Kecalf Bailey vs. Ole Miss (63 yards) Oct. 14, Lance Taylor at Oklahoma (8 yards) Sept. 7, Chris James at Ole Miss (44 yards) Oct. 18, Chris Rogers vs. Tulane (17 yards) Sept. 6,	199 199 199 199 200 200 200
1 1 1 1 1 1 1 1	Ben Enis vs. LSU (16 yards)	192 199 199 199 200 200 200 200
1 1 1 1 1 1 1 1	Ben Enis vs. LSU (16 yards) Oct. 30, Antonio Langham vs. Vanderbilt (30 yards) Sept. 29, Lemanski Hall at Mississippi State (60 yards) Nov. 14, Roman Colburn at LSU (33 yards) Nov. 5, DeShea Townsend at Georgia (90 yards) Sept. 30, Kecalf Bailey vs. Ole Miss (63 yards) Oct. 14, Lance Taylor at Oklahoma (8 yards) Sept. 7, Chris James at Ole Miss (44 yards) Oct. 18, Chris Rogers vs. Tulane (17 yards) Sept. 6, Brandon Gibson vs. Georgia State (22 yards) Nov. 18, Dillion Lee vs. Ole Miss (15 yards) Sept. 28,	192 199 199 199 200 200 200 201 201
1 1 1 1 1 1 1 1 1	Ben Enis vs. LSU (16 yards)	192 199 199 199 200 200 200 201 201



DEFENSIVE EXTRA POINTS Kenny Smith & Kecalf Bailey vs. East Carolina...... Oct. 17, 1998 (blocked PAT by Smith and return by Bailey for two-point conversion)

(interception return on two-point conversion)

FUMBLES FORCED

Care	er
10	Leroy Cook
10	E.J. Junior
10	Derrick Thomas
8	Mike DuBose
8 6 6	Courtney Upshaw
6	Ryan Anderson

 Derrick Thomas
 1987

 Several tied at 4 (Most Recent: Ryan Anderson)
 2016

FUMBLE RECOVERIES

JCa	3011	
5	Dicky Thompson	1967
5	Colenzo Hubbard	1975
4	Murray Legg	
4	Russ Wood	
4	Steve Webb	
4	Chris Hood	
Car	eer	
9	Colenzo Hubbard	1973-76
6	Mike DuBose	1972-74
6	Murray Legg	1976-78
6	1	
U	Ryan Adnerson	2013-16

MISCELLANEOUS RECORDS

GAMES WON BY SENIOR CLASS

senior class	(2013-16)		51-6
senior class	(2012-15)		50-6
senior class	(2009-12)		49-5
senior class	(2008-11)		48-6
senior class	(2011-14)		48-6
1	5 senior class 2 senior class 1 senior class	5 senior class (2012-15) 2 senior class (2009-12) 1 senior class (2008-11)	6 senior class (2013-16) 5 senior class (2012-15) 2 senior class (2009-12) 1 senior class (2008-11) 4 senior class (2011-14)

CAREER GAMES PLAYED

57	Ryan Anderson	2013-16
57	O.J. Howard	
56	Jonthan Allen	2013-16
54	P.J. Fitzgerald	2006-09
54	Mike Johnson	
54	Ali Sharrief	2006-09
54	Josh Chapman	2007-11
54	Marquis Maze	2008-11
54	Mark Barron	2008-11
54	Courtney Upshaw	2008-11
54	Michael Williams	2009-12
54	Christion Jones	2011-14
54	Geno Matias-Smith	
54	Brandon Greene	2013-16

CONSECUTIVE CAREER STARTS

54	P.J. Fitzgerald
53	Cade Foster
52	Cody Mandell
51	Matt Hammond
48	Ozzie Newsome
* Bolo	indicates current players

WHAT YOU SHOULD KNOW

when dealing with student-athletes.

WHO IS A REPRESENTATIVE OF ATHLETICS INTERESTS?

SOMEONE WHO:

- Has ever made any type of financial or in-kind contribution to the athletics department, to a specific sport program or to an athletics booster organization, including purchasing donor seating to athletics events (e.g., Tide Pride Football or Tide Pride Basketball);
- Is or has been a member of any organization or agency promoting University of Alabama athletics (e.g., Red Elephant Club, Grand Slammers, etc.);
- Has ever helped to arrange or has provided employment for an enrolled student-athlete, a prospective student-athlete or their parents or relatives;
- Has ever assisted in any manner in the recruitment of prospective student-athletes;
- Has ever provided benefits to enrolled student-athletes or their families or to prospective student-athletes or their families;
- Has otherwise promoted the institution's athletics program in any manner.

WHO IS A PROSPECTIVE STUDENT-ATHLETE?

NCAA rules stipulate that a prospective student-athlete is a person who has started classes for the ninth (9th) grade, regardless of his/her athletic ability.

A prospective student-athlete remains a prospect even after he or she has signed a National Letter of Intent or accepts an offer of financial aid to attend The University of Alabama until he /she reports for the first day of classes for a regular term (fall or spring), registers, enrolls and attends summer school prior to initial full time enrollment, or participates in a regular squad practice or competition before the beginning of any term.

WHAT ABOUT STUDENT-ATHLETE APPEARANCES & PROMOTIONS?

Student-athletes are prohibited from being involved in the advertisement, recommendation or promotion of sales or use of any commercial product or service of any kind. All charitable, educational and nonprofit promotional activities involving student-athletes must have prior approval from the athletics department. All student-athlete appearances for such events are coordinated through the UA Athletics Student-Athlete Enhancement Office. For information, please call (205) 348-4621.

NCAA legislation expressly prohibits University supporters from providing "extra benefits" to student-athletes. An extra benefit is any special arrangement to provide a student-athlete or his/her family a benefit not authorized by NCAA legislation. In general, you may not provide anything or make special arrangements for student-athletes or prospective student-athletes that are not available to the general student population:

- providing cash or loans, or signing for a loan;
- a guarantee of bond;
- the use of an automobile;
- gifts of any kind, including birthday cards;
- gift of clothing or equipment;
- providing loans to relatives or friends;
- any tangible items, including merchandise;
- free or reduced-cost services, rentals or purchases of any type;
- free or reduced-cost housing;
- gift of cash or like items;
- providing special discounts for goods and services (e.g., car repairs, haircuts, etc.);
- purchasing complimentary admissions from a student-athlete;
- providing an honorarium to a student-athlete for a speaking engagement.

WHAT ABOUT STUDENT-ATHLETE EMPLOYMENT?

Student-athletes receiving athletics grants-in-aid are eligible for employment during the regular academic year. Student-athletes will continue to be eligible for employment during the University's official vacation periods (e.g., Christmas, Spring Break) and during the summer. Very detailed rules regarding which student-athletes may be employed, when and how much money they can earn must be followed. In addition, the Compliance Office keeps written records verifying all student-athlete employment. If you have an interest in hiring a student-athlete, you must first contact the University's Compliance Office prior to employing the student-athlete. Failure to contact the Compliance Office prior to employing a student-athlete could jeopardize the student-athlete's eligibility to participate in intercollegiate athletics at Alabama and could result in an NCAA violation for the student-athlete's sport.

WHAT ARE THE RULES GOVERNING GAMBLING?

A student-athlete, coach and/or employee of The University of Alabama may not provide information to individuals involved in any type of organized gambling concerning sporting events. In addition, student-athletes, coaches and employees of The University of Alabama may not solicit or accept any wager on any intercollegiate or professional athletics contest.

WHAT ABOUT RECRUITING?

As a representative of Alabama's athletics' interests, you may not:

- Contact a prospect's coach, principal or counselor in an effort to evaluate a prospect;
- Visit the prospect's institution to pick up film or transcripts pertaining to the evaluation of the prospect's academic eligibility or athletic ability;
- Contact a prospect, his/her parents, legal guardians or spouse on or off the Alabama campus;
- Contact a prospect by telephone, letter, e-mail, or interaction on social media:
- Make special arrangements for entertainment for recruiting purposes;
- Provide reduced cost products or services to a prospect.

"THE NICK SABAN SHOW" AND "HEY, COACH"

Alabama fans again will have an opportunity to talk with Crimson Tide coach Nick Saban each Thursday night on his weekly radio show. Eli Gold hosts the 90-minute coach's call-in show following "Hey, Coach" each Thursday night at 6:30 p.m. The first broadcast is set for August 17. Fans can join the program by calling toll-free 877-202-BAMA (2262) or by going to Baumhower's Victory Grille at Harper Lee Drive (next to the Hampton Inn) in Tuscaloosa. The "Nick Saban Show" begins on August 31.

"CRIMSON TIDE TODAY"

Alabama fans keep up with all of the Tide's players and coaches each weekday on "Crimson Tide Today," a daily update on all University of Alabama athletic teams with Chris Stewart.

"THE NICK SABAN TV SHOW"

The Crimson Tide's head coach will guide Alabama fans through the football season on his weekly television show, which is broadcast on stations in Alabama and the Southeast. The 30-minute TV show, hosted by Chris Stewart, features highlights, interviews and features with Alabama players. Check local listings for the time and station in your area. Veteran videographer Keith Dobbins will be at every game to shoot all of the action for the coach's TV show.

"CRIMSON TIDE THIS WEEK"

From the start of fall practice through the end of the spring sports season, Alabama fans keep up with all sports on "Crimson Tide This Week," a fast-paced 30-minute weekly TV show hosted by Chris Stewart. Reporter Christopher England and Hannah Chalker complete the crew for the weekly show. Check local listings for the time and station in your area.



Anniston	WHMA-FM
Arab	WAFN-FM
Ashland	WCKF-FM
Birmingham	WJOX-AM
Birmingham	WJOX-FM
Brewton	WKNU-FM
Centre	WEIS-AM
Centre	WEIS-FM
Chattanooga, Tenn.	WUUQ-FM
Chattanooga, Tenn.	WUUQ-FM
Cookeville, Tenn.	WATX-AM
Cookeville, Tenn.	WATX-FM
Columbus, Ga.	WIOL-FM
Corinth, Miss.	WADI-FM
Cowan, Tenn.	WZYX-AM
Cullman	WFMH-AM
Decatur	WWTM-AM
Dothan	WBBK-FM
Eufuala	WULA-AM
Florence	WYTK-FM
Ft. Payne	WFPA-AM
Ft. Walton Beach, Fla.	WTKE-FM
Gadsden	WAAX-AM
Georgiana/Greenville	WFXX-FM
Haleyville	WWWH-FM
Hattiesburg, Miss.	WHSY-AM
Hiland, Fla.	W292DM-FM
Huntsville	WUMP-AM
Huntsville	WUMP-FM
Huntsville	WWFF-FM
Huntsville	WVNN-FM
Jackson, Ala.	WHOD-FM
Jackson, Miss.	WJQS-AM
Jackson, Miss.	WJQS-FM
Jasper	WJLX-AM

Jasper	WJLX-FM
Linden/Demopolis	WINL-FM
Lynchburg, Tenn.	WDUC-FM
Meridian	WALT-AM
Meridian	WALT-FM
Mobile	WZEW-FM
Monroeville	WMFC-FM
Montgomery	WLWI-AM
Montgomery	WXFX-HD3
Montgomery	WXFX-FM
Murfreesboro, Tenn.	WPRT-FM
Nashville, Tenn. (Pegram)	WPRT-FM
Nashville, Tenn. (Pegram)	WBUZ-HD2
Opelika/Auburn	WMXA-FM
Орр	WAMI-FM
Panama City Beach, Fla.	WBPC-FM
Port St. Joe / Apalachicola, Fla.	WTKP-FM
Rome, Ga.	WLAQ-AM
Russellville	WGOL-AM
Russellville	WGOL-FM
Scottsboro	WKEA-FM
Selma	WDXX-FM
Spartanburg, S.C.	WASC-AM
Sylacauga	WFEB-AM
Tallassee	WTLS-AM
Tallassee	WTLS-FM
Tupelo, MS	WZLQ-FM
Tuscaloosa	WFFN-FM
Tuscaloosa	WNPT-FM
Vernon	WJEC-FM
West Point, Ga.	WCJM-FM
Winfield	WKXM-AM
Winfield	WKXM-FM

CTSM

crimson tide sports marketing

From opening day on September 2 through the bowl game, Alabama fans will hear all the action of Alabama football on the Crimson Tide Sports Network (CTSN). More than 60 radio stations in Alabama and around the south will broadcast Alabama football games in 2017.

Eli Gold is in his third decade as the voice of the Tide and has called the action of every Crimson Tide game since 1989. A nationally known sportscaster, Gold is also the host of "NASCAR Live," a weekly, nationally-syndicated radio call-in show. His broadcasting career includes play-by-play for NFL, Arena Football League and NHL games on radio and television.

Providing the color analysis is former Crimson Tide assistant coach Phil Savage, who's been on the crew since 2008. A Mobile native and currently executive director of the Senior Bowl, Savage has extensive NFL experience as an assistant coach with the Cleveland Browns (under then-defensive coordinator Nick Saban), director of player personnel for the Baltimore Ravens and Senior Vice President and General Manager of the Browns.

Chris Stewart will patrol the sidelines during the games to keep fans up-to-date and then will head to the locker room for postgame interviews with coach Saban and Alabama players. A member of the crew since 1999, Stewart also is the voice of Alabama men's basketball and baseball.

Starting in 1984, Tom Stipe has produced the CTSN football broadcasts and he also serves as president of the Southeastern Conference Broadcasters Association. Butch Owens has stood behind Gold every week as the spotter since 1989 and Brian Roberts has been keeping up with all the numbers as the statistician for the broadcast since 1998. Jim Carabin oversees the Alabama broadcasts in his role as general manager of Crimson Tide Sports Marketing.

S NFL DRAFT PICKS (SINCE 2009)

IT'S NOT JUST STRENGTH & ENDURANCE; IT'S ATTITUDE.

A



(FIRST ROUND DRAFT PICKS SINCE 2009)

G COUNTING

WR | 1 ROBERT FOSTER TE | 84 HALE HENTGES ALABAMA FOOTBALL