# DENVER BRONCOS

## 2016 WEEKLY PRESS RELEASE

Patrick Smyth, *Vice President of Public Relations* • patrick.smyth@broncos.nfl.net Erich Schubert, *Senior Manager of Media Relations* • erich.schubert@broncos.nfl.net Seth Medvin, *Media Relations Coordinator* • seth.medvin@broncos.nfl.net



3 World Championships • 8 Super Bowls • 10 AFC Title Games • 15 AFC West Titles • 22 Playoff Berths • 28 Winning Seasons





**#13** 



## Denver Broncos (7-4) at Jacksonville Jaguars (2-9)

Sunday, Dec. 4, 2016 • 1 p.m. EST EverBank Field (66,851) • Jacksonville, Fla.

#### **BROADCAST INFORMATION**

**TELEVISION: CBS (KCNC-TV)** Spero Dedes (play-by-play)

Solomon Wilcots (color analyst)

ENGLISH RADIO: KOA (850 AM/94.1 FM) Dave Logan (play-by-play)

The Fox (103.5 FM) Rick Lewis (color analyst)

Andy Lindahl (sideline)

SPANISH RADIO: KNRV (1150 AM)

Javier Olivas (play-by-play)

Carlos Valdez (color analyst)

#### **BRONCOS 2016 SCHEDULE**

PR	ESEAS	ON				
Wk	. Day	Date	Opponent	Site	Result	Rec.
1	Thu.	Aug. 11	at Chicago	Soldier Field	W, 22-0	1-0
2	Sat.	Aug. 20	SAN FRANCISCO	Sports Authority Field at Mile High	L, 31-24	1-1
3	Sat.	Aug. 27	LOS ANGELES	Sports Authority Field at Mile High	W, 17-9	2-1
4	Thu.	Sept. 1	at Arizona	University of Phoenix Stadium	L, 38-17	2-2
RE	GULAR	SEASON				
Wk	. Day	Date	Opponent	Site	Time/Result	TV/Rec.
1	Thu.	Sept. 8	CAROLINA	Sports Authority Field at Mile High	W, 21-20	1-0
2	Sun.	Sept. 18	INDIANAPOLIS	Sports Authority Field at Mile High	W, 34-20	2-0
3	Sun.	Sept. 25	at Cincinnati	Paul Brown Stadium	W, 29-17	3-0
4	Sun.	Oct. 2	at Tampa Bay	Raymond James Stadium	W, 27-7	4-0
5	Sun.	Oct. 9	ATLANTA	Sports Authority Field at Mile High	L, 23-16	4-1
6	Thu.	Oct. 13	at San Diego	Qualcomm Stadium	L, 21-13	4-2
7	Mon	Oct. 24	HOUSTON	Sports Authority Field at Mile High	W, 27-9	5-2
8	Sun.	Oct. 30	SAN DIEGO	Sports Authority Field at Mile High	W, 27-19	6-2
9	Sun.	Nov. 6	at Oakland	Oakland-Alameda County Coliseum	L, 30-20	6-3
10	Sun.	Nov. 13	at New Orleans	Mercedes-Benz Superdome	W, 25-23	7-3
11	BYE					
12	Sun.	Nov. 27	KANSAS CITY	Sports Authority Field at Mile High	L, 30-27 (OT)	7-4
13	Sun.	Dec. 4	at Jacksonville	EverBank Field	1 p.m. EST	CBS
14	Sun.	Dec. 11	at Tennessee	Nissan Stadium	12 p.m. CST	CBS
15	Sun.	Dec. 18	NEW ENGLAND	Sports Authority Field at Mile High	2:25 p.m. MST	CBS
16	Sun.	Dec. 25	at Kansas City	Arrowhead Stadium	7:30 p.m. CST	NBC
17	Sun.	Jan. 1	OAKLAND	Sports Authority Field at Mile High	2:25 p.m. MST	CBS*
	* - Eli	igible to be	moved to a differe	ent time as part of the NFL's fl	ex scheduling fo	rmat.

#### **DENVER BRONCOS QUICK HITS**

The Broncos own a 4-5 (.444) all-time regular-season record against the Jaguars (1-3 on the road) with Jacksonville representing one of just eight NFL teams Denver has a losing record against. *See Page 3* 

Denver has won an NFL-best 28 consecutive games when winning the turnover battle. See Page 4

The Broncos have scored a league-high 93 points off turnovers (35.0% of their overall point total). *See Page 5* 

Inducted in 2015 as the 28th member of the team's Ring of Fame, Owner **Pat Bowlen** has guided Denver to the best win percentage (.614) in the NFL and the third-best win percentage in American pro sports during his tenure (1984-pres.). *See Page 5* 

Since Executive Vice President of Football Operations/GM **John Elway** was hired in 2011, the Broncos rank second in the league in total wins (71) and are tied for the most playoff berths (5), division titles (5), Super Bowl appearances (2) and World Championships (1) during that span. **See Page 8** 

Elway's 71 total wins in his first 100 games as general manager are the most of any current NFL team's top personnel executive through his first 100 overall games. See Page 8

In his 32 years in the NFL, including his nine years as a player, **Gary Kubiak** has been a part of the second-most total wins (317) among active NFL head coaches. **See Page 8** 

Denver **QB Trevor Siemian's** seven wins are tied for the third most by a Broncos quarterback in his first 10 starts with the team. *See Page 11* 

**Siemian** in Week 12 against Kansas City became just the third quarterback in franchise history to throw for 350 yards and three touchdowns without an interception in a single game. *See Page 12* 

Broncos **RB Devontae Booker** is on pace to become the 13th rookie in franchise history to lead the team in rushing. *See Page 13* 

The Broncos lead the NFL in sacks (35) and quarterbacks hits (89) through 12 weeks in 2016. *See Page 14* 

Denver has totaled nine defensive touchdowns (6 INT ret./3 FUM ret.) since the start of the 2015 season (incl. playoffs) to rank second in the NFL during that span. See Page 14

Broncos **OLB Von Miller** leads the NFL with 12.5 sacks and is one of just six players in NFL history (since 1982) with five double-digit sack seasons in their first six years int the league. *See Pages 15-16* 

Denver **OLB DeMarcus Ware** owns 137.5 career sacks to tie for eighth in NFL history and second among active players. *See Page 16* 

Denver **S T.J. Ward** has had a hand in six takeaways this season to tie for third in the NFL (first among safeties) through Week 12. *See Page 17* 

2016	V EC	WFST	CTA	MDII	UCC.
	ALI.	WEST	3 I A	MILLINIA	VI11.7

Team	W	L	Т	PF	PA	Hom	e Road	AFC	NFC	DIV	Streak
Oakland	9	2	0	307	275	4-2	5-0	6-1	3-1	2-1	Won 5
Kansas City	8	3	0	252	214	4-1	4-2	6-2	2-1	3-0	Won 1
Denver	7	4	0	266	219	4-2	3-2	4-3	3-1	1-3	Lost 1
San Diego	5	6	0	313	291	3-2	2-4	4-5	1-1	1-3	Won 1





# **2016 TEAM / INDIVIDUAL COMPARISONS**

BRONCOS/JAGUARS 2016 TEAM COMPARISON					
BRONCOS	JAGUARS				
<b>Record</b>					
Turnover Margin (NFL Rank) +4 (T-6th)	15 (32nd)				
<u>OFFENSE</u>					
Net Yards Per Game (NFL Rank) 337.4 (19th).	.334.3 (T-23rd)				
Yards Per Play (NFL Rank)5.2 (25th).	5.1 (27th)				
<b>Points Per Game (NFL Rank)</b> 24.2 (T-13th).	19.5 (26th)				
Possession Average 29:10.					
<b>Net Rushing Yards Per Game</b> 99.8 (19th).	96.3 (24th)				
<b>Net Passing Yards Per Game</b> 237.5 (22nd).	237.9 (21st)				
Had Intercepted/Yards 8/93.					
Sacks Allowed/Yards 31/176.					
Fumbles/Lost					
Third Down Pct. (NFL Rank) 39.2% (16th).	, ,				
Red Zone TD Pct. (NFL Rank) 47.2% (27th)	, ,				
<b>Giveaways</b> 16.					
<u>DEFENSE</u>					
Net Yards Per Game (NFL Rank) 313.9 (4th).	320.9 (6th)				
Yards Per Play (NFL Rank)4.7 (2nd).	5.0 (6th)				
Points Per Game (NFL Rank) 19.9 (9th).	26.6 (27th)				
<b>Net Rushing Yards Per Game</b> 120.0 (27th).	116.6 (24th)				
<b>Net Passing Yards Per Game</b> 193.9 (1st).	204.3 (3rd)				
Intercepted By/Yards 10/197.					
<b>Sacks For/Yards</b>					
Opponent Fumbles/Lost					
<b>Third Down Pct. (NFL Rank)</b> 36.9% (5th).	, ,				
Red Zone TD Pct. (NFL Rank) 51.4% (7th)	,				
Takeaways20.					
SPECIAL TEAMS					
Punts-Average Yards (Gross) 45.9.	46.4				
Punts-Average Yards (Net)	37.8				
Punt Returns-Average Per 8.3.	6.3				
<b>Punt Returns-Average Per Allowed</b> 6.8.	14.5				
Kickoff Returns-Average Per 22.5.					
Kickoff Returns-Average Per Allowed 21.4.					
Field Goals Made/Attempted 23/27.	15/18				
<u>PENALTIES</u>					
Penalties Against/Yards 87/704.	85/809				
Opponent Penalties Against/Yards 74/650.	74/668				

BRONCOS/JAGUARS 2016 INDIVIDUAL COMPARISON					
BRONCOS	JAGUARS				
<u>Passing y</u>					
Siemian	Bortles				
Lynch393					
RUSHING Y					
Booker475	lvory				
C. Anderson*437	Yeldon				
Bibbs	Bortles				
RECEIVING Y	<del></del>				
Sanders	Robinson 591				
Thomas	Lee581				
Green211	Hurns477				
POINTS SC					
McManus94	Myers				
Thomas	Robinson				
C. Anderson*30	Thomas				
<u>INTERCEP</u> 1					
Talib3	Gipson				
Stewart	Nagakoue1				
Four Players	Posluszny1				
SACKS					
Miller 12.5	Nagakoue6.0				
Wolfe 5.5	Jackson 4.5				
Ray 5.0	Two Players 2.5				
DEFENSIVE TACKLES (PI	RESS BOX TOTALS)				
Ward	Posluszny91				
Davis	Smith				
Harris Jr51	Cyprien				
Miller49	Ramsey				
Marshall49	Amukamara				
KICKOFF RETUR	RNS (AVG.)				
Latimer 6 (24.7)					
Bibbs 4 (19.8)	Grant 13 (20.6)				
Norwood 3 (21.7)	Benn 2 (8.0)				
PUNT RETURN	S (AVG.)				
Norwood 23 (8.7)	Greene 21 (6.2)				
Talib 1 (1.0)	Walters 6 (8.0)				
FIELD GO	ALS				
McManus 23/27 (.851)	<del></del>				
PUNTS (GROSS)					
Dixon 54 (45.9/41.5)					
* - player not currently	on active roster				



## BRONCOS-JAGUARS SERIES BREAKDOWN / ALL-TIME RESULTS / CONNECTIONS

# BRONCOS/JAGUARS SERIES BREAKDOWN (REGULAR SEASON)

Series Meetings: 9

**Broncos Record:** 4-5-0 (Home: 3-2-0 / Away: 1-3-0) **First Game:** at Den. 31, Jac. 23 (12/3/95) **Last Game:** at Den. 35, Jac. 19 (10/13/13)

Current Streak: Won 1

Longest Den. Win Streak: 2 (12/27/97-10/25/98)
Longest Jac. Win Streak: 3 (9/23/07 - 9/12/10)
Last Den. Home Win: at Den. 35, Jac. 19 (10/13/13)

Last Den. Home Loss:
Last Den. Road Win:
Last Den. Road Loss:

Last Den. Road Loss:

Last Den. Road Loss:

Last Den. Home Loss:

Jac. 24, at Den. 17 (10/12/08)

Den. 20, at Jac. 7 (10/2/05)

at Jac. 24, Den. 17 (9/12/10)

Den. Shutouts: None Jac. Shutouts: None

Most Den. Points: 42 (12/27/97): at Den. 42, Jac. 17
Most Jac. Points: 30 (1/4/96): Jac. 30, at Den. 27

Total Den. Points: 201
Total Jac. Points: 178
Average Den. Points: 22.3
Average Jac. Points: 19.8

Largest Den. Win: 16 (10/13/13): at Den. 35, Jac. 19
Largest Jac. Win: 9 (9/23/07): Jac. 23, at Den. 14

Most Pts., Both Teams: 61 (10/25/98): at Den. 37, Jac. 24

Fewest Pts., Both Teams: 13 (9/19/04): at Jac. 7, Den. 6

#### **BRONCOS/JAGUARS ALL-TIME RESULTS**

Season (Date)	W/L	Result	Site
1995 (12/3)	W	@Denver 31, Jacksonville 23	Mile High Stadium
1996 (1/4)	L	Jacksonville 30, @Denver 27*	Mile High Stadium
1997 (12/27)	W	@Denver 42, Jacksonville 17**	Mile High Stadium
1998 (10/25)	W	@Denver 37, Jacksonville 24	Mile High Stadium
1999 (12/13)	L	@Jacksonville 27, Denver 24	ALLTEL Stadium
2004 (9/19)	L	@Jacksonville 7, Denver 6	ALLTEL Stadium
2005 (10/2)	W	Denver 20, @Jacksonville 7	<b>ALLTEL Stadium</b>
2007 (9/23)	L	Jacksonville 23, @Denver 14	INVESCO Field at Mile High
2008 (10/12)	L	Jacksonville 24, @Denver 17	INVESCO Field at Mile High
2010 (9/12)	L	@Jacksonville 24, Denver 17	EverBank Field
<b>2013 (10/13)</b> *AFC Divisional	<b>W</b> Playoff	<b>@Denver 35, Jacksonville 19</b> Game	S.A.F. at Mile High

#### **BRONCOS/JAGUARS CONNECTIONS**

#### **CROSSING PATHS (COLLEGE)**

\*\*AFC Wild Card Playoff Game

Broncos WR Emmanuel Sanders and Jacksonville T Kelvin Beachum were teammates at Southern Methodist for two seasons (2008-09)... Broncos DE Jared Crick and Jacksonville CB Prince Amukamara were Nebraska teammates during the 2007-10 seasons... Broncos RB Devontae Booker played at Utah with Jacksonville T Jeremiah Poutasi for a single season (2014)... Denver OL Michael Schofield played at Michigan with Jaguars RB/WR Denard Robinson (2009-12) and S Jarrod Wilson (2012-13)... Broncos

**G Max Garcia** played three seasons (2012-14) at Florida with Jacksonville **DE Dante Fowler Jr...** Broncos **WR Jordan Norwood** played at Penn State with Jacksonville DL Jared Odrick (2006-08) and LB Paul Posluszny (2005-06)... Broncos **TE A.J. Derby** was Arkansas teammates with Jacksonville QB Brandon Allen (2013-14) and DE Chris Smith (2013)... Denver ILB Corey Nelson (2010-13) and T Donald Stephenson (2010-11) were Oklahoma teammates with Jaguars C Aaron Colvin... Broncos WR Marlon **Brown** was Georgia teammates with Jacksonville **DT Abry Jones** during the 2009-11 seasons... Broncos **Defensive Line Coach Bill Kollar** (2008). Running Backs Coach Eric Studesville (2008-09) and Wide Receivers Coach Tyke Tolbert (2008-09) were a part of the Buffalo Bills staff with Jacksonville Offensive Coordinator Nathaniel Hackett... Broncos Assistant Secondary Coach Samson Brown (2013-14) and Linebackers Coach Fred Pagac (2014) were a part of Jacksonville Assistant Head Coach/ Offense/ Offensive Line Coach Doug Marrone's staff at Buffalo... Denver Defensive Assistant Chris Beake and Jaguars Wide Receivers Coach Jerry Sullivan were members of the 49ers staff in 2010... Broncos Assistant Strength and Conditioning Coach Dennis Love held the same title at Clemson and trained Jacksonville G Tyler Shatley for two seasons (2009-10).

#### **CROSSING PATHS (PRO)**

Broncos WR Emmanuel Sanders and Jacksonville T Kelvin Beachum were also teammates in Pittsburgh for two seasons (2012-13)... Broncos CB Aqib Talib and OLB Dekoda Watson were Tampa Bay teammates with Jacksonville WR Arrelious Benn during the 2010-12 seasons... Denver DE DeMarcus Ware (2010-13) and Watson (2014) were teammates at Dallas with Jaguars T Jeremy Parnell... Broncos Defensive Coordinator Wade Phillips was the Head Coach in Dallas during Parnell's 2010 season with the Cowboys... Broncos T Russell Okung was Seattle teammates with Jacksonville DT Jordan Hill (2013-15) and WR Bryan Walters (2013-14)... Broncos QB Austin Davis (2015), WR Jordan Norwood (2012), S T.J.... Ward (2012-13) and DE Billy Winn (2012-15) were Cleveland teammates with Jacksonville S Tashaun Gipson... Broncos WR Marlon Brown (2013-15) and S Darian Stewart (2014) were Baltimore teammates with Jacksonville ILB Arthur Brown... Broncos G Billy Turner played at Miami with Jacksonville DL Jared Odrick for a single season (2014).

#### FORMER JAGUARS ON THE BRONCOS

Broncos ILB Brandon Marshall spent a single season with the Jaguars (2012)... Broncos Special Teams Coordinator Joe DeCamillis held the same title with the Jaguars for two seasons (2007-08)... Broncos Strength and Conditioning Coach Mike Eubanks spent three seasons (2009-11) in Jacksonville as a strength and conditioning intern and as a strength staff assistant... Broncos Assistant Strength and Conditioning Coach Anthony Lomando spent the 2009-11 seasons in Jacksonville as a strength and conditioning intern and as a strength staff assistant... Broncos Strength and Conditioning Coach Luke Richesson served as the head strength and conditioning coach in Jacksonville during the 2009-11 seasons.

#### **FORMER BRONCOS ON THE JAGUARS**

Jacksonville **DT Malik Jackson** played in 71 regular season games (30 starts) and in eight playoff contests (seven starts) during his four year tenure with the Broncos, including a fumble recovery in the end zone in Super Bowl 50, marking the seventh fumble recovery for a touchdown in Super Bowl history... **TE Julius Thomas** spent his first four seasons (2011-14) with Denver, where he was a two-time Pro Bowl selection (2013, 2014).

#### **HOMETOWN CONNECTIONS**

Jacksonville **Assistant Offensive Line Coach John Benton** began his coaching career at Colorado State as a graduate assistant (1987-90) and returned as the offensive line coach from 1995-00 and co-offensive coordinator from 2000-03.



## NFL STANDINGS / NFL WEEK 13 SCHEDULE / WHAT TO WATCH FOR

2016 NFL STANDINGS											
AFC East											
Team	W	L	Т	Pct	PF	PA	Home	Road	Div	AFC	NFC
N.E.	9	2	0	.818	293	197	3-2	6-0	3-1	7-1	2-1
Mia.	7	4	0	.636	249	240	5-1	2-3	2-1	5-3	2-1
Buf.	6	5	0	.545	281	236	3-2	3-3	1-3	3-4	3-1
NYJ	3	8	0	.273	196	266	1-4	2-4	1-2	3-5	0-3
AFC No	rth										
Team	W	L	Т	Pct	PF	PA	Home	Road	Div	<b>AFC</b>	NFC
Bal.	6	5	0	.545	218	201	4-2	2-3	4-0	6-2	0-3
Pit.	6	5	0	.545	266	222	3-2	3-3	2-1	5-3	1-2
Cin.	3	7	1	.318	213	245	2-2-1	1-5	1-2	3-5	0-2-1
Cle.	0	12	0	.000	197	293	1-4	1-5	1-2	1-7	1-2
AFC So	uth										
Team	W	L	Τ	Pct	PF	PA	Home	Road	Div	AFC	NFC
Hou.	6	5	0	.545	194	236	5-1	1-4	3-0	4-4	2-1
Ten.	6	6	0	.500		296	3-3	3-3	1-3	3-5	3-1
Ind.	5	6	0	.455	270		3-3	2-3	2-2	3-5	2-1
Jac.	2	9	0	.182	214	293	1-4	1-5	1-2	1-7	1-2
AFC We	est										
Team	W	L	T	Pct	PF	PA	Home			AFC	
Oak.	9	2	0	.818	307		4-2	5-0	2-1	6-1	3-1
K.C.	8	3	0	.727		214	4-1	4-2	3-0	6-2	2-1
Den.	7	4	0	.636	266	219	4-2	3-2	1-3	4-3	3-1
S.D.	5	6	0	.455	313	291	3-2	2-4	1-3	4-5	1-1
NFC Eas		_									
Team	W	L	T	Pct	PF	PA	Home			NFC	
Dal.	10	1	0	.909	316	213	5-1	5-0	3-1	6-1	4-0
NYG	8	3	0	.727	231	213	5-1	3-2	2-1	5-3	3-0
Was.	6	4	1	.591	280	264	4-2	2-2-1	2-2		2-1-1
Phi.	5	6	0	.455	254	213	4-1	1-5	0-3	3-6	2-0
NFC No			_	Det	DE	DΛ	Hama	Dood	D:	NFC	450
Team	W	L	T	Pct	<b>PF</b>	PA	Home				
Det. Min.	7	4	0	.636		238		2-3		5-2	2-2
	6 5	5 6	0	.545	218	192 289		2-4		4-5	2-0
G.B.	2	9	0	.455 .182		264	3-2 2-3	2-4 0-6	2-1 2-1	4-4 2-5	1-2 0-4
Chi. NFC So		9	U	.102	170	204	2-3	0-0	2-1	2-5	0-4
Team	W	L	Т	Pct	PF	PA	Home	Road	Div	MEC	ΛEC
Atl.	7	4	0	.636	358	302	3-2	4-2	3-1	5-3	2-1
T.B.	6	5	0	.545		264	2-4	4-1	2-1	5-3	1-2
N.O.	5	6	0	.455		307	3-3			4-3	1-3
Car.	4	7	0	.364	276		3-3	1-4	1-3		0-3
NFC We		'	J	.507	_, 0	_01	5 0	, 7	. 0	, 7	٦
Team	W	L	Т	Pct	PF	PA	Home	Road	Div	NFC	AFC
Sea.	7	3	1	.682		187	5-0	2-3-1			
Ari.	4	6	1	.409		228		1-4		3-4-1	1-2
L.A.	4	7	0	.364		236	1-4	3-3			1-2
S.F.	1	10	0	.091		344	1-5	0-5		1-7	0-3
J	•	, 0		.501		U . 1	. 0	5 5	. 0		5 0

## **NFL SCHEDULE - REGULAR SEASON WEEK 13**

Thursday, Dec. 1 Dallas at Minnesota	
Sunday, Dec. 4           Houston at Green Bay         12:00p (CT)           San Francisco at Chicago         12:00p (ET)           Kansas City at Atlanta         1:00p (ET)           Detroit at New Orleans         1:00p (ET)           Los Angeles at New England         1:00p (ET)           Denver at Jacksonville         1:00p (ET)           Philadelphia at Cincinnati         1:00p (ET)           Miami at Baltimore         1:00p (ET)           Buffalo at Oakland         1:05p (PT)           Washington at Arizona         1:25p (PT)           N.Y. Giants at Pittsburgh         4:25p (ET)           Tampa Bay at San Diego         4:25p (PT)           Carolina at Seattle         5:30p (PT)	
Monday, Nov. 5 Indianapolis at N.Y. Jets 8:30p (ET)	
Byes Cleveland, Tennessee	

### WHAT TO WATCH FOR vs. JAGUARS

#### CB CHRIS HARRIS JR. (1 INT in 2016)

\* - Needs an interception to become the seventh player to record multiple interceptions in each of the last six seasons.

#### OLB VON MILLER (72.5 career sacks)

\* - Needs one sack to tie Rulon Jones (73.5) for fourth place on the team's all-time list; Needs 2.5 sacks to tie Barney Chavous (75.) for third place.

#### WR EMMANUEL SANDERS (399 career receptions)

\* - Needs one reception to reach 400 for his career.

#### WR DEMARYIUS THOMAS (33 career 100-yard rec. games)

\* - Needs 100 receiving yards to tie Calvin Johnson (34) and Julio Jones (34) for the most 100-yard receiving games in the NFL since 2011.

#### OLB DeMARCUS WARE (137.5 career sacks)

\* - Needs a sack to pass Richard Dent and John Randle for sole possession of eighth place on the NFL's all-time sack list; Needs two sacks to tie Julius Peppers for sixth.

# BRONCOS RIDING 28-GAME WIN STREAK WHEN WINNING TURNOVER BATTLE

Denver has won a franchise-record 28 consecutive games when winning the turnover battle to represent the longest active streak in the NFL.

# MOST CONSECUTIVE WINS WHEN WINNING TURNOVER BATTLE (active streaks)

	Team	Consecutive	<u>Wins</u>
1.	Denver		28
2.	N.Y. Jets		21
3.	New England		17
4.	Houston		12



# TEAM NOTES / OWNER PAT BOWLEN

### **BRONCOS THRIVE OFF TAKEAWAYS**

The Broncos have scored a league-high 93 points off turnovers (35.0% of their overall point total).

#### MOST POINTS SCORED OFF TAKEAWAYS, NFL. 2016

Team	No.
1. Denver	93
2. Kansas City	72
3. Arizona	71
4. Carolina	68
5. San Diego	67

#### HIGHEST PERCENTAGE OF POINTS SCORED OFF TAKEAWAYS, NFL, 2016

Team	TA Pts.	Tot. Pts.	Pct.
1. Denver	93	266	35.0
2. Arizona	71	245	29.0
3. Kansas City	72	252	28.6
4. San Francisco	65	228	28.5
5. Tampa Bay	64	249	25.7

### **BRONCOS DOMINANT IN RECENT DIVISIONAL PLAY**

During the last five seasons, the Broncos have compiled a 26-9 (.743) overall record in divisional play to represent the third-highest win percentage against their own division in the NFL during that span.

#### BEST RECORDS AGAINST DIVISIONAL OPPONENTS, NFL, 2011-PRES. (Reg. Season + Postseason)

Team	W	L	<u> </u>	Pct.
1. New England	26	8	0	.765
<ol><li>Green Bay</li></ol>	25	8	1	.750
3. Denver	26	9	0	.743
<ol><li>Indianapolis</li></ol>	24	10	0	.706
<ol><li>Baltimore</li></ol>	24	11	0	.686

#### **DEFENDING AFC WEST CHAMPIONS**

The Broncos in 2015 clinched their 15th all-time AFC West Division title.

Denver has now won five straight division titles to tie Oakland (1972-76) for the most consecutive AFC West crowns in history and tie for the fifth most consecutive division titles in NFL history.

#### **MOST AFC WEST DIVISION TITLES**

Team	No.
1. Denver	15
2. Oakland	12
3. San Diego	10
4. Kansas City	6
5. Seattle	2

#### MOST CONSECUTIVE AFC WEST TITLES

Team	No.	Years
1. Denver	5	2011-15
Oakland	5	1972-76
<ol><li>San Diego</li></ol>	4	2006-09
4. Oakland	3	2000-02
San Diego	3	1979-81
San Diego	3	1963-65

#### **BRONCOS LOOKING FOR ANOTHER SUPER SEASON**

The Denver Broncos played in their eighth Super Bowl in franchise history when they beat the Carolina Panthers 24-10 on Feb. 7 at Levi's Stadium.

Denver's eight Super Bowl appearances are tied for the most in NFL history.

#### MOST SUPER BOWL APPEARANCES, NFL HISTORY

	Team	No.
1.	Denver	8
	Dallas	8
	New England	8
	Pittsburgh	8
5.	San Francisco	6

#### **DENVER BRONCOS SUPER BOWL SEASONS**

Season	Coach	Opponent	Result
1977	Red Miller	Dallas	L, 27-10
1986	Dan Reeves	N.Y. Giants	L, 39-20
1987	Dan Reeves	Washington	L, 42-10
1989	Dan Reeves	San Francisco	L, 55-10
1997	Mike Shanahan	Green Bay	W, 31-24
1998	Mike Shanahan	Atlanta	W, 34-19
2013	John Fox	Seattle	L, 43-8
2015	Gary Kubiak	Carolina	W, 24-10

#### PAT BOWLEN A RING OF FAMER

Broncos Owner Pat Bowlen was officially enshrined as the 28th member of the Ring of Fame in 2015.

Mr. Bowlen's indelible contributions to the Broncos, the community and the NFL have established him as one of the greatest contributors in professional football history.

# PAT BOWLEN'S ALL-TIME RANKINGS AMONG PRO FOOTBALL PRIMARY OWNERS/CHAIRPERSONS

Category	Ńo.	All-Time Rk.	Since '84
Regular-Season Wins	320	7th	1st
Overall Wins	341	6th	1st
Winning Seasons	20	T-7th	1st
Playoff Appearances	18	T-2nd	1st
Playoff Wins	21	T-3rd	2nd
Conference Championship Berths	9	T-4th	2nd
Super Bowl Appearances	7	T-1st	T-1st
Super Bowl Wins	3	T-4th	T-3rd

#### **BRONCOS A WINNER UNDER BOWLEN**

During Owner Pat Bowlen's tenure (1984-pres.), the Broncos have posted the best regular-season win percentage (.614) in the NFL and the third-best win percentage by any team in American professional sports.

#### FIGURES CURRENT THROUGH NOV. 28

Team	League	W	L	T	Pct.
1. San Antonio Spurs	NBA	1,645	948	-	.634
2. Los Angeles Lakers	NBA	1,597	997	-	.616
3. Denver Broncos	NFL	320	201	1	.614
4. New England Patriots	NFL	317	205	0	.607
5. San Francisco 49ers	NFL	309	211	2	.594

# TEAMS WITH TOP WIN PERCENTAGE IN EACH OF THE BIG FOUR PROFESSIONAL SPORTS LEAGUES (SINCE 1984)

Team	League	W	L	T	Pct.
San Antonio Spurs	NBA	1,645	948	-	.634
Denver Broncos	NFL	320	201	1	.614
Detroit Red Wings	NHL	1,324	823	203	.569
New York Yankees	MLB	2,965	2,307	-	.562



## **OWNER PAT BOWLEN**

#### PAT BOWLEN HAS SEVEN SUPER BOWL APPEARANCES

Broncos Owner Pat Bowlen is tied for first among pro football owners with seven Super Bowl appearances.

Mr. Bowlen's teams have won three Super Bowls to tie for the fourth most under a single owner in pro football history.

#### MOST SUPER BOWL APPEARANCES BY A TEAM OWNER, PROFESSIONAL FOOTBALL HISTORY

	Owner	Team	No.
1.	Pat Bowlen	Denver	7
	Robert Kraft	New England	7
3.	Edward DeBartolo Jr.	San Francisco	5
	Clint Murchison Jr.	Dallas	5
	Joe Robbie	Miami	5

# MOST SUPER BOWL WINS BY A TEAM OWNER, PROFESSIONAL FOOTBALL HISTORY

	Owner	Team	No.
1.	Edward DeBartolo Jr.	San Francisco	5
2.	Robert Kraft	New England	4
	Art Rooney	Pittsburgh	4
4.	Pat Bowlen	Denver	3
	Al Davis	Oakland	3
	Jerry Jones	Dallas	3
	Jack Kent Cooke	Washington	3

#### PAT BOWLEN IN 33rd YEAR WITH BRONCOS

Denver Broncos Owner Pat Bowlen, who is in his 33rd year with the franchise in 2016, has received significant consideration for enshrinement into the Pro Football Hall of Fame in the contributor category.

Mr. Bowlen's outstanding contributions to the Broncos, the community and the NFL have established him as one of the greatest and most influential contributors in professional football history.

#### **TEAM SUCCESS**

Former NFL Commissioner Paul Tagliabue (2/2/16): "Pat might have been the only owner who had a major role in every one of those four areas (when NFL was transformed in the late 80s and early 90s: television revenue, labor peace, stadium construction & international growth). I worked with over 100 owners. I would put Pat in the top five."

Dallas Cowboys Owner Jerry Jones (8/3/14): "Pat once told me: 'My full-time job is for this franchise at the league level.' No one in ownership spent more time on league matters than Pat Bowlen... When you talk about the league and you talk about contribution during these critical years and how we have evolved from where we were in television and how we were in stadium, what we were in all of it, Pat Bowlen spent that kind of time. I do distinguish an owner that did change the course. Pat changed the course."

Former NBC Sports Chairman Dick Ebersol (2/3/16): "They should drive (Pat) immediately to the Hall of Fame. It was on his watch that the economic indicator of the NFL, which has always been positive, went into super orbit."

**ESPN's John Clayton (8/3/14):** "I think it's inevitable (Pat) gets in (to the Pro Football Hall of Fame). He's what you want for an owner. He has his priorities taken care of. He's always made his franchise the best possible. He never scrimped on money. He never scrimped on resources. He always created a classy organization. So he's a winner on that front. His involvement in league issues is another big factor."

#### **TEAM SUCCESS**

- \* Pat Bowlen is the first owner in professional football history to achieve 300 overall wins in his first 30 years.
- \* In Pat Bowlen's 33 years as owner of the Broncos, the team has more Super Bowl appearances (7) than losing seasons (5), including three World Championships.
- \* No team in NFL history has appeared in more Super Bowls (7) under a single owner than the Broncos have under Pat Bowlen. He is one of only seven owners in NFL history to preside over a team that has three or more Super Bowl wins.

#### PAT BOWLEN OWNERSHIP PROFILE, cont.

- \* The Broncos' 20 winning seasons and 18 playoff berths since 1984 are the most under a single owner in the NFL during that span. The Broncos have an NFL-low five losing seasons under Mr. Bowlen (never in consecutive years).
- \* During Pat Bowlen's ownership, the Broncos have the most regular-season wins (320) in the NFL as well as the highest winning percentage (.614), which ranks third in all of professional sports (trailing only the NBA's San Antonio Spurs and Los Angeles Lakers).
- \* Pat Bowlen has helped Denver become the only NFL franchise to win at least 90 games in each of the last three decades (the Broncos are well on pace to win 90 games in the 2010s, needing only to finish out the decade with a 21-32 or better record to achieve that mark).
- \* Under Pat Bowlen, the Broncos were the only AFC team to appear in three Super Bowls in the 1980s. They were also the only team from the conference to win a Super Bowl in the 1990s, capturing back-to-back World Championships in 1997-98 while setting an NFL record for most overall wins (33-6, .846) in a two-year period.

#### **NFL IMPACT**

- \* Mr. Bowlen served on nine National Football League committees during his ownership of the Broncos:
  - NFL Management Council Executive Committee (co-chair)
  - NFL Broadcasting Committee (chairman)
  - NFL Compensation Committee
  - NFL Network Committee
  - Pro Football Hall of Fame Committee
  - NFL Business Ventures Committee
  - NFL Finance Committee
  - Los Angeles Working Group Committee
  - NFL Workplace Diversity Committee
- \* In his role as Chair of the NFL Broadcast Committee, Mr. Bowlen led the negotiations of the NFL's \$18 billion TV contract in 1998, the most lucrative single-sport contract in history.
- \* In 1993, Mr. Bowlen gave an ultimatum to the networks that procured a bidding war, bringing FOX (NFC) and NBC (AFC) on as league broadcast partners and nearly doubling the television revenue from those streams.

Dallas Cowboys Owner Jerry Jones (2/3/16): "It was a watershed day. It changed NFL history and the game's relationship with TV."

\* - Mr. Bowlen also was a key influencer in the 2006 launch of NBC's Sunday Night Football, which has become the most-watched TV program in the country.

Former NBC Sports Chairman Dick Ebersol (9/7/14): "As chairman of the TV committee, Pat Bowlen had more to do with how we watch football in America right now than anybody else in the league. He was the single major force in getting Sunday Night Football. It never would have happened without him."

\* - In 1993, Mr. Bowlen fought to establish the introduction of the "franchise tag" in the Collective Bargaining Agreement, helping teams secure the rights to their key players.

Former NFL Commissioner Paul Tagliabue (1/28/14): "The franchise player tag, it was Pat who said, 'Call it the Elway Rule, call it whatever you want, but we're not letting our best player go out on the market.' It doesn't make sense from the fans' standpoint. That's what builds fan bases is continuity with the great players. That's what we as the league called the franchise tag in the beginning, the Elway Rule."

\* - In his position as co-chair of the NFL Management Council Executive Committee, Mr. Bowlen played a key role in the six-year extension of the Collective Bargaining Agreement in 2006 and again was part of the new CBA discussions for the 10-year extension in 2011 that ensured labor peace for the next decade.

## OWNER PAT BOWLEN

#### PAT BOWLEN OWNERSHIP PROFILE, cont.

Former NFL Commissioner Paul Tagliabue (1/28/14): "When we had tough issues, I'd tell (players union boss) Gene Upshaw, 'Go talk to Pat Bowlen.' And he'd say, 'Why Bowlen?' And I'd say: 'Because he's realistic. If he says it, you can take it to the bank that it's something we as a league are willing to stand by."

\* - Mr. Bowlen played an important role in the formation of NFL Network in 2003 and worked to increase its distribution among cable providers and its overall growth.

#### **INTERNATIONAL GROWTH**

\* - The Broncos have played eight international games in six different countries under Mr. Bowlen's ownership (7 American Bowl, 1 regular season in London), marking the third-most such games in league history.

Former Broncos GM John Beake (8/3/14): "I remember when they first started the American Bowl, Pat would raise his hand. We went to (seven). He loved that. He loved taking the team over and expanding the game globally."

#### STADIUM EXPANSION / FAN EXPERIENCE

- \* Pat Bowlen opened Sports Authority Field at Mile High in 2001, beginning a three-year period in which eight new stadiums opened around the NFL.
- \* With a continued emphasis of improving the fan experience, he commissioned \$30 million worth of upgrades to Sports Authority Field at Mile High during the 2013 offseason that included increasing the size of the scoreboard by three times and improving the audio/visual elements, connectivity, suites and concourses.

#### FRANCHISE STABILITY / POPULARITY

\* - During Mr. Bowlen's 33 years of ownership, the Broncos have sold out every regular-season and postseason contest (NFL-high 281 sellouts) as part of the club's 46-year, 384-game sellout streak that is the longest in NFL history in one city.

Patriots Chairman and CEO Robert Kraft (7/23/14): "Over the 30 years he's built an environment up there that I think everyone in the NFL would like to copy."

- \* Mr. Bowlen's 33 years of ownership are the 13th-most in pro football history among single owners. He is the second-longest tenured owner in the NFL at this time.
- \* Pat Bowlen helped put the Rocky Mountain Region on the professional sports map with the sustained success of the Broncos. In addition to the team's local popularity, a 2014 Harris Poll identified the Broncos as "America's Team."

#### PAT BOWLEN FASTEST TO 300 WINS

Broncos Owner Pat Bowlen earned his 300th win in Week 10 against San Diego in 2013 to become the first owner in professional football history to reach 300 wins in 30 years.

Mr. Bowlen also was the second-fastest owner to 300 wins in terms of games.

# FEWEST YEARS TO REACH 300 OVERALL WINS BY AN OWNER, PROFESSIONAL FOOTBALL HISTORY

<u>Owner</u>	Years
1. Pat Bowlen, Den.	30
2. Al Davis, Oak.	31
3. Lamar Hunt, K.C.	38
4. Art Modell, Cle./Bal.	39
5 Ralph Wilson Buf	40

#### **BOWLEN ERA MARKED BY ACHIEVEMENT**

Introduced as the majority owner of the Denver Broncos on March 23, 1984, Pat Bowlen has positioned the Broncos among the league's top franchises during the last three decades.

#### REGULAR-SEASON WINS. NFL. 1984-PRES.

	Toom	No
_	Team	No.
1.	Denver	320
2.	New England	317
3.	San Francisco	309
4.	Pittsburgh	307
5.	Green Bav	298

#### **OVERALL WINS, NFL, 1984-PRES.**

Team	No.
1. New England	345
2. Denver	341
3. San Francisco	333
4. Pittsburgh	327
5. Green Bay	317

#### **DIVISION TITLES, NFL, 1984-PRES.**

	Team	No.
1.	New England	16
2.	Denver	13
	Pittsburgh	13
	San Francisco	13
5.	Green Bay	11
	Indianapolis	11

#### SEASONS WITH A .500 OR BETTER RECORD, NFL, 1984-PRES.

<u>Team</u>	No.
1. Denver	27
2. New England	26
3. Green Bay	25
4. Pittsburgh	24
5. Miami	23

#### CONFERENCE CHAMP. GAMES, NFL, 1984-PRES.

	Team	No.
1.	New England	12
2.	San Francisco	11
3.	Denver	9
	Pittsburgh	9

#### SUPER BOWL APPEARANCES, NFL, 1984-PRES.

Te	am	No.
1. De	enver	7
Ne	ew England	7
3. N.	Y. Giants	5
Sa	ın Francisco	5
5. Bu	ıffalo	4
Pit	ttsburgh	4

#### SUPER BOWL WINS, NFL, 1984-PRES.

	Team	No.
1.	San Francisco	4
	New England	4
3.	Denver	3
	Dallas	3
	N.Y. Giants	3



## PAT BOWLEN / JOHN ELWAY / GARY KUBIAK

# PAT BOWLEN'S 18 PLAYOFF APPEARANCES TIE FOR SECOND MOST AMONG PRO FOOTBALL OWNERS

The Broncos have made 18 of their 22 playoff appearances during Owner Pat Bowlen's 33-year tenure (1984-pres.).

Only the late Bud Adams, in his 54 years with the Oilers/Titans franchise, has experienced more playoff appearances (21) among professional football owners.

#### **MOST PLAYOFF APPEARANCES BY AN OWNER**

	Owner	Years	No.
1.	Bud Adams, Hou./Ten.	1960-2013 (54)	21
2.	Pat Bowlen, Den.	1984-pres. (33)	18
	Art Modell, Cle./Bal.	1961-2003 (43)	18
4.	Ralph Wilson, Buf.	1960-2013 (54)	17
	Al Davis, Oak.	1972-2011 (40)	17
	Clint Murchison Jr., Dal.	1960-83 (24)	17

### **ELWAY HAS BRONCOS BACK TO WINNING WAYS**

Since John Elway was hired in 2011 (and coming off a 4-12 record in 2010), the Broncos have posted the second-most regular-season wins (65) in the NFL.

#### MOST REGULAR-SEASON WINS, NFL, 2011-PRES.

	Team	W	L	T	Playoff App.
1.	New England	70	21	0	5
2.	Denver	65	26	0	5
3.	Green Bay	61	29	1	5
4.	Seattle	60	30	1	4
5.	Cincinnati	55	34	2	5
	Pittsburgh	55	36	0	3

#### **BRONCOS NFL RANKS UNDER JOHN ELWAY (2011-PRES.)**

Statistic	No.	Rk.
Reg. Season Wins	65	2nd
Playoff Wins	6	T-3rd
Overall Wins	71	2nd
Playoff Berths	5	T-1st
Division Titles	5	T-1st
Super Bowl Appearances	2	T-1st
Super Bowl Wins	1	T-1st

#### **ELWAY ERA: FIRST 100 GAMES**

The Broncos posted a 71-29 (.710) overall record during John Elway's tenure as an executive (2011-Wk. 10, 2016) with that win percentage ranking second in the NFL during that period.

Elway's 71 total wins are the most by any current NFL team's top personnel executive through his first 100 overall games.

# MOST WINS BY CURRENT NFL GENERAL MANAGERS IN THEIR FIRST 100 OVERALL GAMES AS TOP PERSONNEL EXECUTIVE

	Executive	First Year	W	L	T	Pct.	SB	WC
1.	John Elway, Den.	2011	71	29	0	.710	2	1
2.	Jerry Reese, NYG	2007	64	36	0	.640	2	2
3.	John Schneider, Sea.	2010	62	38	0	.620	2	1
	Kevin Colbert, Pit.	2010	62	38	0	.620	1	0
5.	Jerry Jones, Dal.	1989	61	39	0	.610	2	2
6.	Thomas Dimitroff, Atl.	2008	60	40	0	.600	0	0
7.	Ted Thompson, G.B.	2005	54	46	0	.540	0	0
8.	Ozzie Newsome, Bal.	2002	52	48	0	.520	0	0
9.	Rick Smith, Hou.	2006	50	50	0	.500	0	0
10.	Mickey Loomis, N.O.	2002	47	53	0	.470	0	0

# PRO FOOTBALL HALL OF FAME GENERAL MANAGERS THROUGH THEIR FIRST 100 OVERALL GAMES AS TOP PERSONNEL EXECUTIVE

THIST TOO OVERIALE GAMES AS TOT I EHOOMMEE EXECUTIVE							
Executive	First Year	W	L	T	Pct.	SB	WC
Bill Polian, Buf.	1986	61	39	0	.610	1	0
Ron Wolf, G.B.	1991	56	44	0	.560	0	0

#### **ELWAY HAS AN EYE FOR TALENT**

During John Elway's five seasons as an executive, he has signed or extended the contracts of 14 players who have combined for 24 Pro Bowl selections with the Broncos.

Elway is the only NFL general manager during the last five years to acquire future Pro Bowl players through the draft, street free agency, unrestricted free agency and college free agency.

# BRONCOS TO MAKE THE PRO BOWL AFTER BEING ACQUIRED OR HAVING CONTRACT EXTENDED BY JOHN ELWAY

Year	Player	<b>Pro Bowls</b>
2011	CB Champ Bailey (extension)	2
	CB Chris Harris Jr. (CFA)	2
	LB Von Miller (Draft)	4
	RB Willis McGahee (FA)	1
	TE Julius Thomas (Draft)	2
2012	QB Peyton Manning (FA)	3
	K Matt Prater (extension)	1
2013	RB C.J. Anderson (CFA)	1
	T Ryan Clady (extension)	1
	G Louis Vasquez (UFA)	1
2014	WR Emmanuel Sanders (UFA)	1
	CB Aqib Talib (UFA)	2
	S T.J. Ward (UFA)	1
	OLB DeMarcus Ware (FA)	2

#### **KUBIAK KNOWS HOW TO WIN**

Gary Kubiak, who was hired as the 15th head coach in Denver Broncos history on Jan. 19, is a 23-year NFL coaching veteran and a four-time Super Bowl champion.

In his 32 years in the NFL, including his nine years as a player, Kubiak has been a part of the second-most total wins among active NFL head coaches.

#### ACTIVE NFL HEAD COACHES WHO HAVE BEEN A PART OF THE MOST NFL TOTAL WINS (REG. SEASON + POSTSEASON)

	Coach	Player	Assistant	Head Coach	<u>Total</u>
1.	Bill Belichick	0	195	255	450
2.	Gary Kubiak	81	151	85	317
3.	Jeff Fisher	23	92	178	293
4.	Ron Rivera	94	139	54	287
5.	Andy Reid	0	84	180	264

#### **KUBIAK AMONG MOST SUCCESSFUL FIRST-YEAR COACHES**

Gary Kubiak led the Broncos to 12 wins and the AFC's No. 1 seed in his initial season as head coach of the Broncos. His 12 wins tied Red Miller (1977) for the most by a Broncos first-year head coach.

#### MOST WINS BY A BRONCOS FIRST-YEAR HEAD COACH

Head Coach	Year	No.
1. Gary Kubiak	2015	12
Red Miller	1977	12
3. Dan Reeves	1981	10
4. Wade Phillips	1993	9
5. John Fox	2011	8
Josh McDaniels	2009	8
Mike Shanahan	1995	8

## HEAD COACH GARY KUBIAK

## KUBIAK LEADS DENVER TO SUPER BOWL TITLE IN FIRST SEASON

With Denver's win against Carolina in Super Bowl 50, Gary Kubiak became just the fourth individual in NFL history to win a World Championship in his first year as head coach of a team.

Kubiak, who became the first individual to appear in a Super Bowl as a head coach for the same team he played in a Super Bowl for, has participated in seven Super Bowls as a player, assistant coach, coordinator or head coach.

# HEAD COACHES TO WIN THE SUPER BOWL IN THEIR FIRST YEAR WITH A TEAM

Year	Coach	Team	Opp. (Result)
1970	Don McCaffrey	Baltimore	vs. Dal. (W, 16-13)
1989	George Seifert	San Francisco	vs. Den. (W, 55-10)
2002	Jon Gruden	Tampa Bay	vs. Oak. (W, 48-21)
2015	Gary Kubiak	Denver	vs. Car. (W, 24-10)

#### **GARY KUBIAK'S SUPER BOWL APPEARANCES (wins in BOLD)**

SB	Team	Position Position Position
XXI	Denver	Player
XXII	Denver	Player
XXIV	Denver	Player
XXIX	San Francisco	Quarterbacks
XXXII	Denver	Offensive Coord./QBs
XXXIII	Denver	Offensive Coord./QBs
50	Denver	Head Coach

#### **BRONCOS COACHING RECORDS**

Below is a look at the overall records (regular season and playoffs) for all of Denver's head coaches in the club's 57-year history.

#### **BRONCOS ALL-TIME HEAD COACHES' OVERALL RECORDS**

Head Coach	Years	W	L	T	Pct.
Frank Filchock	1960-61	7	20	1	.268
Jack Faulkner	1962-64	9	22	1	.297
Mac Speedie*	1964-66	6	19	1	.250
Ray Malavasi*	1966	4	8	0	.333
Lou Saban	1967-71	20	42	3	.331
Jerry Smith*	1971	2	3	0	.400
John Ralston	1972-76	34	33	3	.507
Red Miller	1977-80	42	25	0	.627
Dan Reeves	1981-92	117	79	1	.596
Wade Phillips	1993-94	16	17	0	.485
Mike Shanahan	1995-2008	146	91	0	.616
Josh McDaniels	2009-10	11	17	0	.393
Eric Studesville*	2010	1	3	0	.250
John Fox	2011-14	49	22	0	.690
Gary Kubiak	2015-pres.	22	8	0	.733

\*Interim Head Coach

#### PRO BOWL PLAYERS COACHED BY KUBIAK

Broncos Head Coach Gary Kubiak has coached 34 players who have earned a total of 61 Pro Bowl selections at 12 different positions during his coaching career.

## PRO BOWL PLAYERS COACHED BY KUBIAK AS A POSITION COACH. COORDINATOR OR HEAD COACH

A PUSITION	I CUACH, CUURDINA	TUK UK HEAL	J CUACH
<u>Player</u>	Position	Pro Bowls	Year(s)
Duane Brown	T	2	2012-13
Dwayne Carswell	TE	1	2001
Brian Cushing	LB	1	2010
Owen Daniels	TE	2	2009, '12
Terrell Davis	RB	3	1996-98
John Elway	QB	3	1996-98
Justin Forsett	RB	1	2014
Arian Foster	RB	3	2010-12
Brian Greise	QB	1	2000
Chris Harris Jr.	CB	1	2015
Andre Johnson	WR	6	2007, '09-13
Tony Jones	T	1	1998
Johnathan Joseph	CB	1	2012
Vonta Leach	FB	1	2011
Jerome Mathis	WR	1	2006
Ed McCaffrey	WR	1	1998
Anthony Miller	WR	1	1995
Von Miller	OLB	1	2015
Chris Myers	C	1	2012
Tom Nalen	C	5	1997-2000, '03
Clinton Portis	RB	1	2003
DeMeco Ryans	LB	2	2008, '10
Matt Schaub	QB	2	2010, '12
Mark Schlereth	G	1	1998
Shannon Sharpe	TE	4	1995-98
Rod Smith	WR	3	2000-01, '05
Wade Smith	G	1	2012
Aqib Talib	CB	1	2015
Steve Young	QB	1	1994
DeMarcus Ware	OLB	1	2015
J.J. Watt	DE	2	2012-13
Mario Williams	DE	2	2009-10
Marshal Yanda	G	1	2014
Gary Zimmerman	T	2	1995-96
Totals	34 plrs./12 pos.	61	

### **KUBIAK GETS IT DONE WITH DIFFERENT QBs**

Broncos Head Coach Gary Kubiak has led Denver to win streaks of three or more games with three different quarterbacks in the last two seasons, joining Mike Ditka and John Robinson (both from 1985-86) as the last three head coaches to accomplish that feat.

Denver also became the first NFL team since the 1986 Chicago Bears to win six straight games using four different quarterbacks.

## MOST RECENT NFL TEAMS TO FEATURE THREE QUARTERBACKS WITH

Team	Years	VIN STREAKS IN A 1 Head Coach	Quarterback	Streak
				- T
L.A. Rams	1985-86	John Robinson	Dieter Brock	1
			Jim Everett	3
			Steve Bartkowski	3
Chicago	1985-86	Mike Ditka	Jim McMahon	17
_			Steve Fuller	4
			Mike Tomczak	7
Denver	2015-16	Gary Kubiak	Peyton Manning	7
		•	Brock Osweiler	3
			Trevor Siemian	4

# LAST TWO NFL TEAMS TO WIN SIX CONSECUTIVE GAMES USING FOUR DIFFERENT QUARTERBACKS

Team	Season(s)	Quarterbacks
Chicago	1986	D. Flutie, S. Fuller, J. McMahon, M. Tomczak
Denver	2015-16	B. Osweiler, P. Manning, T. Siemian, P. Lynch



## GARY KUBIAK / ASSISTANT COACHES

#### **KUBIAK'S YEAR-BY-YEAR COACHING BREAKDOWN**

Year	Position	Team/School	Rec.	Postseason
1992	Running Backs	Texas A&M University	12-0	Cotton Bowl (0-1)
1993	Running Backs	Texas A&M University	10-1	Cotton Bowl (0-1)
1994	Quarterbacks	San Francisco 49ers	13-3	World Champions (3-0)
1995	O.C./QBs	Denver Broncos	8-8	
1996	O.C./QBs	Denver Broncos	13-3	Playoffs (0-1)
1997	O.C./QBs	Denver Broncos	12-4	World Champions (4-0)
1998	O.C./QBs	Denver Broncos	14-2	World Champions (3-0)
1999	O.C./QBs	Denver Broncos	6-10	
2000	O.C./QBs	Denver Broncos	11-5	Playoffs (0-1)
2001	O.C./QBs	Denver Broncos	8-8	
2002	O.C./QBs	Denver Broncos	9-7	
2003	O.C.	Denver Broncos	10-6	Playoffs (0-1)
2004	O.C.	Denver Broncos	10-6	Playoffs (0-1)
2005	0.C.	Denver Broncos	13-3	Playoffs (1-1)
2006	Head Coach	Houston Texans	6-10	
2007	Head Coach	Houston Texans	8-8	
2008	Head Coach	Houston Texans	8-8	
2009	Head Coach	Houston Texans	9-7	
2010	Head Coach	Houston Texans	6-10	
2011	Head Coach	Houston Texans	10-6	Playoffs (1-1)
2012	Head Coach	Houston Texans	12-4	Playoffs (1-1)
2013	Head Coach	Houston Texans	2-11	
2014	O.C.	Baltimore Ravens	10-6	Playoffs (1-1)
2015	Head Coach	Denver Broncos	12-4	World Champions (3-0)
2016	Head Coach	Denver Broncos	7-4	

#### BREAKDOWN OF GARY KUBIAK'S RECORD COACHING FOOTBALL

Category	W	L	T	Pct.
Regular season record as an NFL head coach	79	72	0	.523
Postseason record as an NFL head coach	5	2		.714
Overall record as an NFL head coach	85	74	0	.535
Regular season record as an NFL assistant coach	137	71	0	.659
Postseason record as an NFL assistant coach	14	8		.636
Overall record as an NFL assistant coach	151	79	0	.657
Overall record as an NFL coach	236	153	0	.607
Regular season record as a collegiate assistant coad		1	0	.957
Postseason record as a collegiate assistant coach	1	2		.000
Overall record as a collegiate assistant coach	22	3	0	.880
Overall record coaching football	258	156	0	.623

#### **BRONCOS BOAST EXPERIENCED COORDINATORS**

Broncos Offensive Coordinator Rick Dennison (13 yrs.), Defensive Coordinator Wade Phillips (25 yrs.) and Special Teams Coordinator Joe DeCamillis (24 yrs.) represent the most experienced trio of coordinators in the league with 62 combined years of coordinator experience.

# TEAMS WITH MOST EXPERIENCED COORDINATOR GROUP, NFL, 2016 (Totals include 2016 season)

Team	Coordinator	Exp.
1. Denver	Rick Dennison (OC)*	13
	Wade Phillips (DC)	25
	Joe DeCamillis (STC)	24
	Total	62
2. Tennessee	Terry Robiskie (OC)	7
	Dick LeBeau (DC)**	29
	Steve Hoffman (STC)***	5
	Total	41
3. Oakland	Bill Musgrave (OC)****	9
	Ken Norton Jr. (DC)	2
	Brad Seely (STC)	28
	Total	39
Baltimore	Marty Mornhinweg (OC)^	14
	Dean Pees (DC)	9
	Jerry Rosburg (STC)	16
	Total	39
5. Atlanta	Kyle Shanahan (OC)	<b>39</b> 9
	Richard Smith (DC)	6
	Keith Armstrong (STC)	20
	Total	35
*Spont four co	acone ac enacial taame coor	dinator

\*Spent four seasons as special teams coordinator \*\*Spent three seasons as special teams coordinator

#### ^Took over as offensive coordinator in Week 6 in 2016

#### 2016 BRONCOS ASSISTANT COACHING STAFF

#### (S) - Sideline; (B) Coaching Booth OFFENSE

Rick Dennison (B)	Offensive Coordinator
Clancy Barone (S)	Offensive Line
James Cregg (B)	Assistant Offensive Line
Greg Knapp (S)	Quarterbacks/Passing Game/Coord.
Klint Kubiak (B)	Offensive Assistant/Quarterbacks
Marc Lubick (B)	Assistant Wide Receivers
Brian Pariani (S)	Tight Ends
Eric Studesville (S)	Running Backs
Tyke Tolbert (S)	Wide Receivers

#### DEFENSE

wade Phillips (5)	Detensive Coordinator
Chris Beake (B)	Defensive Assistant/Defensive Line
Samson Brown (B)	Assistant Defensive Backs
Reggie Herring (S)	Linebackers
Bill Kollar (S)	Defensive Line
Fred Pagac (B)	Outside Linebackers
Joe Woods (S)	Defensive Backs

#### **SPECIAL TEAMS**

#### STRENGTH AND CONDITIONING

Luke Richesson (S)		Strength	and	Conditioning
Mike Eubanks (S)	Assistant	Strength	and	Conditioning
Anthony Lomando (S)				
Dennis Love (S)	Assistant	Strength	and	Conditioning

<sup>\*\*\*</sup>Took over as special teams coordinator in Week 5 in 2016 \*\*\*\*Was offensive coordinator for final 10 games in 1998



## **OFFENSIVE NOTES**

### **DENNISON'S YEAR-BY-YEAR COORDINATOR TOTALS**

Rick Dennison's units have averaged a No. 11 total ranking during his nine seasons as an NFL offensive coordinator.

# RICK DENNISON'S YEARLY OFFENSIVE TOTALS/RANKINGS AS OFFENSIVE COORDINATOR

Year	Team	Pass Off.	Rush Off.	Total Off.	Scoring Off.
2006	Denver	174.9 (25)	134.5 (8)	309.4 (21)	19.9 (17)
2007	Denver	224.0 (13)	122.3 (9)	346.3 (11)	20.0 (21)
2008	Denver	279.4 (3)	116.4 (12)	395.8 (2)	23.1 (16)
2010	Houston	259.0 (4)	127.6 (7)	400.8 (3)	24.4 (9)
2011	Houston	219.1 (18)	153.9 (2)	384.0 (13)	23.9 (10)
2012	Houston	239.4 (11)	132.7 (8)	385.6 (7)	26.0 (8)
2013	Houston	238.3 (15)	108.9 (20)	370.4 (11)	17.3 (31)
2015	Denver	248.1 (14)	107.4 (17)	355.5 (15)	22.2 (19)
2016	Denver	237.5 (22)	99.8 (19)	337.4 (19)	24.2 (13)
	<b>Averages</b>	235.5 (14)	122.6 (11)	365.0 (11)	22.3 (16)

#### DENNISON HAS STRONG BRONCOS ROOTS

Rick Dennison is in his 28th overall year with the Broncos and his fifth as the club's offensive coordinator (2006-08, '15-pres.).

A linebacker for the Broncos for nine seasons (1982-90), Dennison has also worked for the club as an offensive assistant (1995-96), special teams coach (1997-2000) and offensive line coach (2001-05. '09).

Dennison's 16 years of service on the Broncos' coaching staff are the third most in franchise history. His 25 total years with Denver represents the most in team history for a player/coach.

#### MOST YEARS OF COACHING EXPERIENCE WITH THE BRONCOS

IVIU	IST TEANS OF CO	AUTING EXPENIENCE WIT	H THE BRUNGUS
	Coach	Position	Year(s)
1.	Mike Shanahan	Wide Receivers	1984 (1)
		Offensive Coord.	1985-87 (3)
		Quarterbacks	1989-90 (2)
		Offensive Coord.	1991 (1)
		Head Coach	1995-2008 (14)
		Total	21
2.	Joe Collier	Defensive Backfield	1969-71 (3)
		Defensive Coord.	1972-81 (10)
		Asst. Head Coach/Defens	se 1982-88 (7)
		Total	20
3.	Stan Jones	Defensive Line 1967	'-71, '76-88 (18)
		Total	18
4.	Rick Dennison	Offensive Assistant	1995-96 (2)
		Special Teams	1997-2000 (4)
		Offensive Line	2001-05 (5)
		Offensive Coord.	2006 (1)
		Offensive Coord./Off. Lin	e 2007-08 (2)
		Offensive Line	2009 (1)
		Offensive Coord.	2015 (1)
		Total	16
5.	Bobby Turner	Running Backs	1995-2009 (15)
		Total	15

#### MOST YEARS OF EXPERIENCE WITH THE BRONCOS AS A COACH/PLAYER

Name	Player	Coach	Total
1. Rick Dennison	9	16	25
2. Barney Chavous	13	11	24
3. Gary Kubiak	9	12	21
Mike Shanahan	0	21	21
<ol><li>Joe Collier</li></ol>	0	20	20

#### **BRONCOS GO WITH SIEMIAN**

The Broncos are just the fourth Super Bowl champion to open the following season with a different quarterback.

#### DEFENDING SUPER BOWL CHAMPIONS TO START A DIFFERENT QUARTERBACK IN WEEK 1 THE FOLLOWING SEASON

Team	SB	Quarterback	Next Yr.	Quarterback
Dallas	VI	Roger Staubach	1972	Craig Morton
Denver	XXXIII	John Elway	1999	Brian Griese
Baltimore	XXXV	Trent Dilfer	2001	Elvis Grbac
Denver	50	<b>Peyton Manning</b>	2016	<b>Trevor Siemian</b>

#### SIEMIAN 7-3 THROUGH 10 GAMES AS A STARTER

Trevor Siemian's seven wins are tied for the third most by a Broncos quarterback in his first 10 starts with the team.

#### **BEST RECORDS BY A BRONCOS QB THROUGH HIS FIRST 10 STARTS**

	Player	Season(s)	W	L	T	Pct.
1.	Craig Morton	1977	9	1	0	.900
2.	Jake Plummer	2003	8	2	0	.800
3.	Trevor Siemian	2016	7	3	0	.700
	Peyton Manning	2012	7	3	0	.700
	Tim Tebow	2010-11	7	3	0	.700
	Kyle Orton	2009	7	3	0	.700

#### SIEMIAN WINS STARTING DEBUT

Trevor Siemian became the sixth quarterback drafted by Denver to earn a win in his first NFL start.

#### QUARTERBACKS DRAFTED BY DENVER TO START FOR THE TEAM

<u>Player</u>	Year Drafted	Rd. (Ovr.)	GS w/Denver
Mickey Slaughter	1963	7 (N/A)	19
Scotty Glacken	1966	7 (N/A)	1
Marlin Briscoe	1968	14 (357)	5
Chuck Pastrana	1969	11 (270)	3
John Hufnagel	1973	14 (348)	1
Craig Penrose	1976	4 (107)	4
Mark Herrmann	1981	4 (98)	1
Gary Kubiak	1983	8 (197)	5
Tommy Maddox	1992	1 (25)	4
Brian Griese	1998	3 (91)	51
Jarious Jackson	2000	7 (214)	1
Jay Cutler	2006	1 (11)	37
Tim Tebow	2010	1 (25)	14
Brock Osweiler	2012	2 (57)	7
Trevor Siemian	2015	7 (250)	9
Paxton Lynch	2016	1 (26)	1

#### QUARTERBACKS DRAFTED BY DENVER TO WIN THEIR STARTING DEBUT

Player	Date	Res./Opp.	Att.	Cmp.	Yds.	TD	INT	Rtg.
Mickey Slaughter	9/29/1963	W, 14-10 vs. Bos.	18	7	109	0	2	20.1
Marlin Briscoe	10/6/1968	W, 10-7 vs. Cin.	11	4	37	0	0	46.4
Craig Penrose	12/5/1976	W, 17-16 vs. K.C.	27	11	176	2	2	57.0
Gary Kubiak	11/20/1983	3 W, 38-27 vs. Sea.	18	10	165	1	1	81.9
Brock Osweiler	11/22/2015	W, 17-15 at Chi.	27	20	250	2	0	127.1
Trevor Siemian	9/8/2016	W, 21-20 vs. Car.	26	18	178	- 1	2	69.1



## **OFFENSIVE NOTES**

#### SIEMIAN IMPRESSIVE IN FIRST ROAD START

Broncos quarterback Trevor Siemian completed 23-of-35 passes (65.7%) for 312 yards with four touchdowns (132.1 rtg.) against Cincinnati in Week 3 to become the first player in NFL history with 300 passing yards, four passing touchdowns and zero interceptions in his first career road start.

His performance marked just the third time any Broncos quarterback has reached those totals in a road game. The two previous occurrences were by Peyton Manning during his 2013 MVP season.

# BRONCOS TO THROW FOR 300 YARDS AND THREE TOUCHDOWNS WITHOUT AN INTERCEPTION IN A ROAD GAME

Player	Opp. (Date)	Att.	Cmp.	Pct.	Yds.	TD	INT	Rtg.
Peyton Manning	at S.D. (11/10/13)	36	25	69.4	330	4	0	135.2
Peyton Manning	at Hou. (12/22/13)	51	32	62.7	400	4	0	113.2
Trevor Siemian	at Cin. (9/25/16)	35	23	65.7	312	4	0	132.1

#### SIEMIAN ACCOMPLISHES RARE FEAT vs. CHIEFS

Broncos quarterback Trevor Siemian in Week 12 joined Peyton Manning (4x) and John Elway (1x) as the only players in team history to throw for 350 yards and three touchdowns without an interception.

Against the Chiefs, Siemian completed 20-of-34 passes (58.8%) for 368 yards with three touchdowns (125.6 rtg.)

# BRONCOS TO THROW FOR 350 YARDS AND THREE TOUCHDOWNS WITHOUT AN INTERCEPTION IN A SINGLE GAME

Player	Opp. (Date)	Att.	Cmp.	Yds	TD	Rtg.
John Elway	at LAA. (1/2/94)	36	25	361	3	129.5
Peyton Manning	vs. Bal. (9/5/13)	42	27	462	7	141.1
Peyton Manning	vs. Oak. (9/23/13)	37	32	374	3	135.8
Peyton Manning	vs. Ten. (12/8/13)	59	39	397	4	107.8
Peyton Manning	at Hou. (12/22/13)	51	32	400	4	113.2
Trevor Siemian	vs. KC. (11/27/16)	34	20	368	3	125.6

#### LYNCH MAKES FIRST CAREER START vs. FALCONS

Broncos quarterback Paxton Lynch, who was selected by Denver with the 26th overall pick in the 2016 NFL Draft, made his professional starting debut in Week 5 against Atlanta.

Lynch completed 23-of-35 passes (65.7%) for 223 yards with one touch-down and one interception (81.0 rtg.). His 23 completions were one shy of the Broncos record for a starting debut (Brian Griese, 24 vs. Mia., 9/13/99).

#### MOST COMPLETIONS BY A QUARTERBACK IN HIS BRONCOS STARTING DEBUT

	Player	Opponent (Date)	No.
1.	Brian Griese	vs. Mia. (9/13/1999)	24
2.	Paxton Lynch	vs. Atl. (10/9/2016)	23
3.	Ken Karcher	vs. Hou (10/4/1987)	22
4.	Steve DeBerg	at Cin. (11/22/1981)	21
5.	Charley Johnson	at Oak. (10/22/1972)	20
	Brock Osweiler	at Chi. (11/22/2015)	20
	Hugh Millen	at LAA (12/11/1994)	20

#### THOMAS IN ELITE COMPANY

Broncos wide receiver Demaryius Thomas posted 105 receptions for 1,304 yards in 2015 to join Marvin Harrison (1999-2002) and Torry Holt (2002-05) as the only players in league history with four consecutive seasons totaling at least 90 catches and 1,300 receiving yards.

# MOST CONSECUTIVE SEASONS WITH 90 RECEPTIONS AND 1,300 RECEIVING YARDS, NFL HISTORY

Player	No.	Years
1. Demaryius Thomas, Den.	4	2012-15
Torry Holt, Stl.	4	2002-05
Marvin Harrison, Ind.	4	1999-2002

### **THOMAS' 1,000-YARD SEASONS**

Broncos wide receiver Demaryius Thomas has topped 1,000 receiving yards in each of the last four seasons, joining Ring of Famer Rod Smith as the only players in franchise history to accomplish that feat.

#### MOST CONSECUTIVE SEASONS WITH 1,000 RECEIVING YARDS, BRONCOS HISTORY

Player	No.	Years
1. Rod Smith	6	1997-2002
2. Demaryius Thomas	4	2012-15
3. Brandon Marshall	3	2007-09
Ed McCaffrey	3	1998-2000

#### THOMAS WORKS HIS WAY UP TEAM RECORD BOOKS

Broncos wide receiver Demaryius Thomas owns two of the Top 5 single-season reception totals in team history and three of the Top 5 single-season receiving yardage totals in franchise annals.

#### MOST RECEPTIONS, SINGLE SEASON, BRONCOS HISTORY

Player	Year	Rec.
1. Rod Smith	2000	113
2. Demaryius Thomas	2014	111
3. Demaryius Thomas	2015	105
4. Brandon Marshall	2008	104
5. Brandon Marshall	2007	102

#### MOST RECEIVING YARDS, SINGLE SEASON, BRONCOS HISTORY

Player Player	Year	Yds.
1. Demaryius Thomas	2014	1,619
2. Rod Smith	2000	1,602
3. Brandon Lloyd	2010	1,448
4. Demaryius Thomas	2012	1,434
5. Demaryius Thomas	2013	1,430

#### THOMAS TOP FIVE IN BRONCOS CAREER RECEIVING

Broncos wide receiver Demaryius Thomas currently ranks fourth in Broncos history in receptions (516) and third in receiving yards (7,359) and receiving touchdowns (52).

#### MOST CAREER RECEPTIONS, BRONCOS HISTORY

<u>Player</u>	Rec.
1. Rod Smith	849
2. Shannon Sharpe	675
3. Lionel Taylor	543
4. Demaryius Thomas	516
5. Ed McCaffrey	462

#### MOST CAREER RECEIVING YARDS, BRONCOS HISTORY

Player Player	Yds.
1. Rod Smith	11,389
2. Shannon Sharpe	8,439
3. Demaryius Thomas	7,359
4. Lionel Taylor	6,872
5. Ed McCaffrey	6,200

#### MOST CAREER RECEIVING TOUCHDOWNS, BRONCOS HISTORY

	Player	טו
1. F	Rod Smith	68
2. 8	Shannon Sharpe	55
3. I	Demaryius Thomas	52
4. E	Ed McCaffrey	46
5. ŀ	Haven Moses	44
L	_ionel Taylor	44



## **OFFENSIVE NOTES**

# THOMAS IS DENVER'S ALL-TIME LEADING POSTSEASON RECEIVER

Broncos wide receiver Demaryius Thomas owns the most receptions (53) and receiving touchdowns (6) in Broncos postseason history while ranking second in team playoff annals with 759 receiving yards.

#### MOST CAREER RECEPTIONS, BRONCOS POSTSEASON HISTORY

Player	Rec.
1. Demaryius Thomas	53
2. Rod Smith	49
3. Shannon Sharpe	47
4. Vance Johnson	40
5. Ed McCaffrey	36

## MOST CAREER RECEIVING YARDS, BRONCOS POSTSEASON HISTORY

Player	Yds.
Rod Smith	860
2. Demaryius Thomas	759
3. Vance Johnson	715
4. Shannon Sharpe	505
5. Ed McCaffrey	490

#### MOST CAREER RECEIVING TOUCHDOWNS, BRONCOS POSTSEASON HISTORY

	Player	TD
1.	Demaryius Thomas	6
	Rod Smith	6
3.	Vance Johnson	4
4.	Eight players	2

#### **THOMAS' 100-YARD GAMES**

Broncos wide receiver Demaryius Thomas has produced 33 career 100-yard receiving games (including playoffs) to represent the most in Broncos history and the third most in the NFL since 2011 when he recorded his first 100-yard output.

#### MOST 100-YARD RECEIVING GAMES, BRONCOS HISTORY (incl. playoffs)

Player	No.
1. Demaryius Thomas	33
2. Rod Smith	31
3. Lionel Taylor	24
4. Ed McCaffrey	18
Shannon Sharpe	18

## MOST 100-YARD RECEIVING GAMES, NFL, 2011-PRES. (incl. playoffs)

Player	No.
1. Julio Jones, Atl.	35
2. Calvin Johnson, Det.	34
3. Demaryius Thomas, Den.	33
4. Brandon Marshall, Mia./Chi./NYJ	32
5. Antonio Brown, Pit.	31

#### THOMAS/SANDERS A DANGEROUS TANDEM

Broncos wide receivers Demaryius Thomas (105-1,304) and Emmanuel Sanders (76-1,135) posted the fourth-most combined receptions (181) and receiving yards (2,440) among receiving duos in the NFL in 2015.

#### MOST COMBINED RECEPTIONS BY AN OFFENSIVE TANDEM, NFL, 2015

Team	Tandem	Řec.
1. Atlanta	J. Jones (136) / D. Freeman (73)	209
<ol><li>Pittsburgh</li></ol>	A. Brown`(136) / H. Miller (60) ´	196
3. N.Y. Jets	B. Marshall (109) / E. Decker (80)	189
4. Denver	D. Thomas (105) / E. Sanders (76)	181
Detroit	G. Tate (90) / C. Johnson (88)	178

## MOST COMBINED RECEIVING YARDS BY AN OFFENSIVE TANDEM, NFL, 2015

	ream	ranuem	tec. tus.
1.	Pittsburgh	A. Brown (1,834) / M. Bryant (765)	2,599
2.	N.Y. Jets	B. Marshall (1,502) / E. Decker (1,027)	2,529
3.	Atlanta	J. Jones (1,871) / J. Tamme (657)	2,528
4.	Denver	D. Thomas (1,305) / E. Sanders (1,135	) 2,440
5.	Jacksonville	A. Robinson (1,400) / A. Hurns (1,031)	2,431

#### THOMAS/SANDERS A DYNAMIC DUO

Wide receivers Demaryius Thomas and Emmanuel Sanders have each topped 100 receiving yards in the same game six times since 2014 to lead all NFL receiving duos during that span.

#### MOST GAMES WITH A RECEIVING DUO EACH TOTALING 100 YARDS, NFL, SINCE 2014

Players	Team	No.
1. D. Thomas / E. Sanders	Denver	6
2. A. Brown / M. Bryant	Pittsburgh	3
R. Cobb / J. Nelson	Green Bav	3

# GAMES WITH EMMANUEL SANDERS & DEMARYIUS THOMAS EACH RECORDING 100 RECEIVING YARDS

Opp. (Date)	Thomas	<u>Sanders</u>
vs. Arizona (10/5/14)	226	101
vs. San Diego (10/23/14)	105	120
at New England (11/2/14)	127	151
at St. Louis (11/16/14)	103	102
at Cleveland (10/18/15)	111	109
at Cincinnati (9/25/16)	100	117

#### **SANDERS A BIG-PLAY THREAT**

Broncos wide receiver Emmanuel Sanders is tied for fifth in the NFL with 33 receptions covering 25 or more yards since he joined the Broncos in 2014.

#### MOST 25+YARD RECEPTIONS, NFL, 2014-PRES.

Player Player	No.
1. T.Y. Hilton, Ind.	41
Antonio Brown, Pit.	41
3. Julio Jones, Atl.	39
4. Rob Gronkowski, N.E.	37
5. Emmanuel Sanders, Den.	33
DeSean Jackson, Phi./Was.	33
Odell Beckham Jr., NYG	33

#### **BOOKER LEADS TEAM IN RUSHING**

Broncos running back Devontae Booker, who has started Denver's last four games, leads the team with 475 rushing yards on 128 attempts in 2016.

Booker is on pace to become the 13th rookie in franchise history to lead the team in rushing.

#### **ROOKIES TO LEAD BRONCOS IN RUSHING**

IIOOIIIEO	TO LEMB BITOROGO III	1100111110
Year	Player	<u>Yards</u>
1960	Dave Rolle	501
1963	Billy Joe	649
1967	Floyd Little	381
1982	Gerald Willhite	347
1989	Bobby Humphrey	1,151
1995	Terrell Davis	1,117
1999	Olandis Gary	1,159
2000	Mike Anderson	1,487
2002	Clinton Portis	1,508
2007	Selvin Young	729
2008	Peyton Hillis	343
2009	Knowshon Moreno	947
2016	Devontae Booker*	475

<sup>\*</sup>Leads team in rushing through Week 12



## **OFFENSIVE / DEFENSIVE NOTES**

#### **BIBBS GOES THE DISTANCE**

Broncos running back Kapri Bibbs recorded his first career touchdown on a 69-yard reception against Oakland in Week 9. The play represented the longest scoring reception in history by a Broncos running back.

#### LONGEST RECEPTIONS BY A RUNNING BACK, BRONCOS HISTORY

Player Player	Opp. (Date)	Length
1. Clinton Portis	at K.C. (10/5/03)	72
2. Kapri Bibbs	at Oak. (11/6/16)	69t
3. Mike Anderson	at K.C. (12/4/05)	66t
Clinton Portis	vs. K.C. (12/15/02)	66t
<ol><li>Andre Hall</li></ol>	at Chi. (11/25/07)	65

## PHILLIPS' YEAR-BY-YEAR COORDINATOR TOTALS

Wade Phillips owns 24 years of experience as an NFL defensive coordinator with seven different teams.

In 2015, Phillips was honored as the Co-Assistant Coach of the Year by the Pro Football Writers of America. The first Broncos assistant to receive the honor, Phillips also received assistant coach of the year recognition in 2011 as Houston's defensive coordinator.

He joins Dom Capers (Pit., 1994; Jac., 1999) and Dick LeBeau (Pit., 2004, '08) as the only two-time winners of the award which was initiated by the PFWA in 1993.

# WADE PHILLIPS' YEARLY DEFENSIVE TOTALS/RANKINGS AS DEFENSIVE COORDINATOR

Year	Team	Pass Def.	Rush Def.	Total Def.	Scoring Def.
1981	N.O.	208.6 (20)	119.8 (11)	328.3 (11)	23.6 (24)
1982	N.O.	181.4 (8)	108.2 (10)	289.7 (5)	17.8 (8)
1983	N.O.	168.2 (1)	125.0 (11)	293.2 (2)	21.1 (12)
1984	N.O.	153.3 (1)	153.8 (26)	307.1 (4)	22.6 (19)
1985	N.O.	228.3 (23)	135.1 (19)	363.4 (24)	25.1 (22)
1986	Phi.	202.2 (14)	124.3 (19)	326.5 (17)	19.5 (12)
1987	Phi.	240.4 (28)	109.5 (9)	349.9 (23)	25.3 (25)
1988	Phi.	259.2 (28)	103.3 (6)	362.4 (27)	19.9 (14)
1989	Denver	176.7 (3)	98.8 (6)	275.4 (3)	14.1 (1)
1990	Denver	211.4 (21)	122.7 (17)	334.1 (20)	23.4 (23)
1991	Denver	172.2 (3)	112.1 (19)	284.3 (5)	14.7 (3)
1992	Denver	195.0 (18)	122.7 (23)	317.7 (22)	20.6 (19)
1995	Buffalo	218.9 (16)	101.6 (11)	320.5 (13)	20.9 (12)
1996	Buffalo	191.8 (8)	104.3 (14)	296.1 (9)	16.6 (6)
1997	Buffalo	191.3 (12)	112.0 (15)	303.3 (9)	22.9 (23)
2002	Atlanta	205.4 (16)	127.9 (23)	333.4 (19)	19.6 (8)
2003	Atlanta	237.5 (32)	144.3 (29)	381.8 (32)	26.4 (30)
2004	S.D.	253.3 (31)	81.7 (3)	335.0 (18)	19.6 (11)
2005	S.D.	224.9 (28)	84.3 (1)	309.3 (13)	19.5 (13)
2006	S.D.	200.8 (13)	100.8 (7)	301.6 (10)	18.9 (7)
2011	Houston	189.7 (3)	96.0 (4)	285.7 (2)	17.4 (4)
2012	Houston	225.8 (16)	97.5 (7)	323.3 (7)	20.7 (9)
2013	Houston	195.2 (3)	122.4 (23)	317.6 (7)	26.8 (24)
2015	Denver	199.6 (1)	83.6 (3)	283.1 (1)	18.5 (4)
2016	Denver	193.9 (1)	120.0 (27)	313.9 (4)	19.9 (9)
	<b>Averages</b>	205.0 (14)	112.5 (14)	317.5 (12)	20.6 (14)

#### **BRONCOS DEFENSIVE RANKINGS**

The Broncos rank among the league leaders in many significant defensive categories through the first 11 weeks of the season.

#### **DENVER'S 2016 DEFENSIVE STATISTICAL RANKINGS**

Statistic	No.	Rk.
Total Defense	313.9	4th
Pass Defense	193.9	1st
Rush Defense	120.0	27th
Scoring Defense	19.9	9th
Sacks	35	1st
Interceptions	10	T-8th
Interception Return Yards	197	3rd
Passes Defensed	62	4th
Defensive Forced Fumbles	7	T-25th
Defensive Fumble Recoveries	7	T-7th

#### BRONCOS GETTING TO THE QUARTERBACK

The Broncos lead the NFL with 35 sacks and 89 quarterback hits through 12 weeks in 2016.

#### **MOST TEAM SACKS, NFL, 2016**

Team	No.
1. Denver	35
2. Buffalo	33
3. Carolina	32
4. Seattle	31
5. Tennessee	30

#### **MOST TEAM QUARTERBACK HITS, NFL, 2016**

Team	No.
1. Denver	89
2. Minnesota	83
3. New Orleans	78
4. Seattle	77
5. Tennessee	74

#### BRONCOS RANK SECOND IN DEFENSIVE TDs SINCE '15

The Broncos have totaled nine total defensive touchdowns (6 INT ret.; 3 FUM ret.) since the start of the 2015 season (incl. playoffs) to tie for the most in the NFL during that span.

#### MOST DEFENSIVE TOUCHDOWNS, NFL, 2015-pres. (incl. playoffs)

Team	INT-TD	FUM-TD	<u>Total</u>
<ol> <li>Kansas City</li> </ol>	7	3	10
2. Denver	6	3	9
Carolina	7	2	9
4. Arizona	5	2	7
5. Five teams	-	-	6

#### **DENVER'S DEFENSIVE TOUCHDOWNS, 2015-16**

Opp. (Date)	Player	Defensive TD
vs. Bal. (9/13/15)	Aqib Talib	51-yd. INT ret.
at K.C. (9/17/15)	Bradley Roby	21-yd. FUM ret.
at Oak. (10/11/15)	Chris Harris	74-yd. INT ret.
at Cle. (10/18/15)	Aqib Talib	63-yd. INT ret.
at S.D. (12/6/15)	Danny Trevathan	25-yd. INT ret.
vs. Car. (2/7/16)	Malik Jackson	FUM rec. In EZ
vs. Ind. (9/18/16)	Aqib Talib	36-yd. INT ret.
vs. Ind. (9/18/16)	Shane Ray	15-yd. FUM ret.
vs. S.D. (10/30/16)	Bradley Roby	49-yd. INT ret.



## **DEFENSIVE NOTES**

#### **DEFENSE SETTLES DOWN AFTER INITIAL DRIVES**

The Broncos have given up 41 points during their opponents' 11 initial drives this season (3.7 pts./drive) to contribute to the team's -37 scoring differential (60-23) in the first quarter.

However, Denver's defense has regularly put the clamps down its opponents thereafter, allowing just 162 points on its opponents' other 122 possessions (1.3 pts./drive).

#### BREAKDOWN OF DENVER'S OPPONENT POSSESSIONS

Opp. Possessions	No.	Pts.	Pts./Poss.
Opp. 1st Poss.	11	41	3.7
All Other Poss.	122	162	1.3
TOTAL	133	203	1.5

#### **MILLER NAMED SUPER BOWL 50 MVP**

Broncos outside linebacker Von Miller recorded six tackles (5 solo), 2.5 sacks (27 yds.), one pass defensed and two forced fumbles in Denver's 24-10 win against Carolina in Super Bowl 50 to earn Game MVP honors.

Miller became just the 10th defensive player to win Super Bowl MVP honors.

#### **DEFENSIVE PLAYERS TO BE NAMED SUPER BOWL MVP**

Season	S.B.	Player	Pos.
1970	V	Chuck Howley, Dal.	Linebacker
1972	VII	Jake Scott, Mia.	Safety
1977	XII	Harvey Martin, Dal.	Defensive End
		Randy White, Da.	Defensive Tackle
1985	XX	Richard Dent, Chi.	Defensive End
1995	XXX	Larry Brown, Dal.	Cornerback
2000	XXXV	Ray Lewis, Bal.	Linebacker
2002	XXXVII	Dexter Jackson, T.B.	Safety
2013	XLVIII	Malcolm Smith, Sea.	Linebacker
2015	50	Von Miller, Den.	Linebacker

#### MILLER SETS BRONCOS PLAYOFF SACK RECORD

Von Miller recorded 2.5 sacks each in Denver's AFC Championship Game against New England and Super Bowl 50 against Carolina to set a franchise single-game playoff record.

Miller's five total sacks tie for the fourth most in the NFL in a single postseason since sacks became an official statistic beginning in 1982.

#### MOST SACKS, SINGLE GAME, BRONCOS POSTSEASON HISTORY

	Player	Opponent (Date)	No.
1.	Von Miller	vs. Carolina (2/7/16)	2.5
	Von Miller	vs. New England (1/24/16)	2.5
2.	Shaun Phillips	vs. San Diego (1/12/14)	2.0
	Robert Ayers	vs. Pittsburgh (1/8/12)	2.0
	Neil Smith	at Kansas City (1/4/98)	2.0
	Alfred Williams	at Kansas City (1/4/98)	2.0
	Simon Fletcher	at L.A. Raiders (1/9/94)	2.0
	Simon Fletcher	vs. Cleveland (1/14/90)	2.0
	Rulon Jones	vs. New England (1/4/87)	2.0
	Lyle Alzado	vs. Dallas (1/15/78)	2.0
	Rubin Carter	vs. Dallas (1/15/78)	2.0

#### MOST SACKS IN A SINGLE POSTSEASON, NFL, SINCE 1982

Season	GP	<u>Sk.</u>
2008	3	6.0
2000	4	6.0
1985	3	6.0
2015	3	5.0
2010	2	5.0
2003	3	5.0
1995	3	5.0
	2008 2000 1985 <b>2015</b> 2010 2003	2008 3 2000 4 1985 3 <b>2015 3</b> 2010 2 2003 3

#### MILLER A FOUR-TIME PRO BOWLER

Broncos outside linebacker Von Miller was selected to his fourth career Pro Bowl in 2015 to join Hall of Fame running back Floyd Little and Ring of Fame safety Steve Atwater as the only players to make four Pro Bowls in their first five seasons with Denver.

#### MOST PRO BOWLS IN FIRST FIVE SEASONS WITH BRONCOS

	Player	Pos.	No.
1.	Von Miller	OLB	4
	Steve Atwater	S	4
	Floyd Little	RB	4*
4.	Ryan Clady	T	3
	Terrell Davis	RB	3
	Riley Odoms	TE	3
	*Total includes AFI	All-Star selection	c

#### MILLER SURPASSES 70 CAREER SACKS

Broncos outside linebacker Von Miller (72.5 total sacks in first 83 games) tied for the fourth-fastest player in NFL history to compile 70 quarterback takedowns.

#### FASTEST PLAYERS TO REACH 70 CAREER SACKS, NFL HISTORY

	Player	GP
1.	Reggie White	57
2.	J.J. Watt	75
3.	Derrick Thomas	82
4.	Von Miller	83
	Bruce Smith	83

#### MILLER JOINS ELITE BRONCOS SACK GROUP

Broncos outside linebacker Von Miller is one of just two players in franchise history (Elvis Dumervil, 2006-11) to post at least five sacks in each of his first six NFL seasons.

Miller currently ranks fifth on the franchise's all-time sack list with 69.5 career quarterback takedowns.

#### BRONCOS WITH FIVE SACKS IN EACH OF THEIR FIRST SIX NFL SEASONS

Player	Years	Sacks
Elvis Dumervil	2006-11*	63.5
Von Miller	2011-16	69.5

\*spent 2010 season on injured reserve

#### MOST CAREER SACKS. BRONCOS HISTORY

	Player	Years	No.
1.	Simon Fletcher	1985-95	97.5
2.	Karl Mecklenburg	1983-94	79.0
3.	Barney Chavous	1973-85	75.0
4.	Rulon Jones	1980-88	73.5
5.	Von Miller	2011-pres.	72.5

\*Note: Broncos sack totals before 1982 derived from play-by-play analysis

#### MILLER IS NFL SACK LEADER

Von Miller ranks first in the NFL with 12.5 sacks through 12 weeks this season.

#### **MOST INDIVIDUAL SACKS, NFL, 2016**

Player	No.
1. Von Miller, Den	12.5
2. Lorenzo Alexander, Bu	f. 10.0
Cliff Avril, Sea.	10.0
Dee Ford, K.C.	10.0
5. Vic Beasley Jr., Atl.	9.5

## **DEFENSIVE NOTES**

#### **MILLER'S 10-SACK SEASONS**

Broncos outside linebacker Von Miller and Ring of Fame linebacker Simon Fletcher are the only players in franchise history with five 10-sack seasons.

Miller is also one of just six players in NFL history (since 1982) to record 10 sacks in at least five of their first six seasons.

## MOST SEASONS WITH 10+ SACKS, BRONCOS HISTORY

Player	No.	Years Years
1. Von Miller	5	2011-12, '14-16
Simon Fletcher	5	1989-93
3. Paul Smith	4	1970-73
4. Elvis Dumervil	3	2007, '09, '12
Rulon Jones	3	1980, '84-85
Rich Jackson	3	1968-70

#### MOST 10+SACK SEASONS IN FIRST SIX YEARS, NFL HISTORY (Since 1982)

	Player	Years	No.
1.	Reggie White*	1985-90	6
2.	Von Miller	2011-16	5
	DeMarcus Ware	2006-10	5
	Derrick Thomas*	1989-94	5
	Bruce Smith*	1986-90	5
	Richard Dent*	1984-88	5
	*Member of the	Pro Football Hall of Fame	

## **MILLER'S SACK STREAKS**

Broncos outside linebacker Von Miller has recorded six career sack streaks spanning five or more games, including a seven-game streak from 2015-16 that tied for the third-longest streak in team history.

#### **VON MILLER'S LONGEST CAREER STREAKS WITH AT LEAST A HALF SACK**

Year(s)	Games	No.
1. 2015-16	16, 1-6	7
2014	2-7	6
2012	8-13	6
4. 2015	9-13	5
2011	8-12	5
2011	2-6	5

#### LONGEST SACK STREAKS, BRONCOS HISTORY

	Player	Year(s)	Games	No.
1.	Simon Fletcher	1992-93	10-16, 1-3	10*
2.	Simon Fletcher	1991	9-16	8
3.	Von Miller	2015-16	16, 1-6	7
	Lyle Alzado	1984-85	9-14, 1	7
		*NFL record		

#### MILLER AMONG BEST FORCING FUMBLES SINCE '11

Von Miller ranks fifth in the NFL with 17 forced fumbles since he entered the league in 2011.

#### MOST FORCED FUMBLES. NFL. 2011-PRES.

	Player	No.
1.	Cliff Avril, Det./Sea.	20
2.	Charles Tillman, Chi./Car.	19
3.	Ryan Kerrigan, Was.	18
	Robert Quinn, Stl.	18
5	Von Miller Den	17

### MILLER/WARE A DANGEROUS DUO

Broncos outside linebackers Von Miller and DeMarcus Ware each rank in the Top 7 in NFL history (since 1982) in sacks per game among players who have appeared in 50 or more contests.

#### MOST SACKS PER GAME, NFL HISTORY (Since 1982 / min. 50 GP)

	Player	GP `	Sk	Sk/G
1.	J.J. Watt*	83	76.0	0.92
2.	Von Miller*	83	72.5	0.87
3.	Reggie White	232	198.0	0.85
4.	Mark Gastineau	89	74.0	0.83
5.	Justin Houston*	72	59.0	0.82
6.	Aldon Smith*	59	47.5	0.81
7.	DeMarcus Ware*	174	137.5	0.79
	*4			

#### \*active player

#### WARE A NINE-TIME PRO BOWL SELECTION

Broncos outside linebacker DeMarcus Ware was named to his ninth Pro Bowl in 2015 to represent the most selections by an active NFL defensive player.

#### MOST PRO BOWL SELECTIONS AMONG ACTIVE NFL DEFENSIVE PLAYERS

	Player	Pos.	No.
1.	DeMarcus Ware	OLB/DE	9
2.	Julius Peppers	OLB/DE	8
3.	Dwight Freeney	OLB/DE	7
	Darrelle Revis	CB	7

#### WARE AMONG NFL'S TOP PASS RUSHERS

Broncos outside linebacker DeMarcus Ware owns 137.5 career sacks to tie for eighth in NFL history and second among active players.

#### MOST SACKS IN NFL HISTORY (Since 1982)

	Player	No.
1.	Bruce Smith	200.0
2.	Reggie White	198.0
3.	Kevin Greene	160.0
4.	Chris Doleman	150.5
5.	Julius Peppers*	141.5
	Michael Strahan	141.5
7.	Jason Taylor	139.5
8.	DeMarcus Ware*	137.5
	Richard Dent	137.5
	John Randle	137.5

#### \*active player

#### RAY POSTS THREE SACKS IN FIRST CAREER START

Broncos outside linebacker Shane Ray totaled a career-high three sacks in Denver's Week 3 win against Cincinnati to become the third-voungest player in team history with a three-sack game.

Ray also became the first NFL player since John Henderson (Jac., 2002) to post a three-sack game in his first career start.

#### YOUNGEST PLAYERS IN BRONCOS HISTORY WITH THREE A THREE-SACK GAME (Since 1982)

	Player	Opp. (Date)	Sk	Age (YrsDays)
1.	Reggie Hayward	vs. Sea. (12/9/01)	3.0	22-270
2.	Elvis Dumervil	at Cle. (10/22/06)	3.0	22-276
3.	Shane Ray	at Cin. (9/25/16)	3.0	23-130
4.	Von Miller	at Cin. (11/4/12)	3.0	23-223
5.	Von Miller	vs. S.D. (11/18/12)	3.0	23-237



## **DEFENSIVE / SPECIAL TEAMS NOTES**

#### WARD A FORCE IN THE BACKFIELD

Broncos safety T.J. Ward ranks fourth among NFL defensive backs with 20 tackles for a loss since 2013—a total that includes 6.5 quarterback sacks and 13.5 run stuffs.

#### MOST TACKLES FOR A LOSS BY A DEFENSIVE BACK, NFL, 2013-PRES.

	Player	No.
1.	Tyrann Mathieu, Ari.	22
2.	Reshad Jones, Mia.	21
	T.J. McDonald, L.A.	21
4.	T.J. Ward, Cle./Den.	20
5.	Tony Jefferson, Ari.	18
	Malcolm Jenkins, N.O./Phi.	18

#### WARD A TAKEAWAY MACHINE

Broncos safety T.J. Ward has had a hand in six takeaways this season to tie for third in the NFL (and first among safeties) through Week 12.

#### MOST DEFENSIVE TAKEAWAYS BEING A PART OF, NFL, 2016

Player	Pos.	INT	FF	FR	Total
1. Marcus Peters, K.C.	CB	5	1	3	9
<ol><li>Kiko Alonso, Mia.</li></ol>	LB	2	1	4	7
3. T.J. Ward, Den.	S	1	3	2	6
Khalik Mack, Oak.	LB	1	3	2	6
Thomas Davos, Car.	LB	3	1	2	6
Casey Hayward, S.D.	CB	6	0	0	6

#### HARRIS JR.: UNDRAFTED TO PRO BOWLER

Signed by the Broncos as a college free agent in 2011, cornerback Chris Harris Jr. is one of just five undrafted cornerbacks in pro football history to make multiple Pro Bowls with his original team.

# UNDRAFTED CBs TO MAKE MULTIPLE PRO BOWLS WITH THEIR ORIGINAL TEAM

<u>Player</u>	Team	Pro Bowls w/original team
Cornell Green	Dallas	5 (1967-69, '71'72)*
Emmitt Thomas	Kansas City	5 (1968, '71-72, '74-75)*
Robert James	Buffalo	3 (1972-74)
Everson Walls	Dallas	4 (1981-83, '85)
Chris Harris Jr.	Denver	2 (2014-15)

\*Totals include AFL All-Star selections

#### TALIB A PRO BOWLER IN EACH OF LAST THREE YEARS

Denver's Aqib Talib is one of four NFL cornerbacks to make the Pro Bowl in each of the last three seasons.

He was selected to his first career Pro Bowl with New England in 2013 before making back-to-back Pro Bowls during his first two seasons (2014-2015) with Denver.

#### MOST PRO BOWL SELECTIONS BY AN NFL CORNERBACK SINCE 2013

	Player	No.
1.	Aqib Talib, N.E./Den.	3
	Patrick Peterson, Ari.	3
	Darrelle Revis, N.E./NYJ	3
	Richard Sherman, Sea	3

#### TALIB HAS A KNACK FOR THE BALL

Aqib Talib, who was selected to his third consecutive Pro Bowl in 2015, has posted the most interceptions (33) by a cornerback in the league since he entered the NFL in 2008.

#### MOST INTERCEPTIONS BY A CORNERBACK, NFL. 2008-PRES.

	Player	GP	No.	
1.	Aqib Talib	115	33	
2.	Richard Sherman	91	30	
3.	Asante Samuel	82	29	
	Tramon Williams	134	29	
5.	Brent Grimes	115	28	

#### TALIB FINDS THE END ZONE

Broncos cornerback Aqib Talib's nine interceptions returned for a touch-down are tied for the fourth most in NFL history.

His five interceptions returned for touchdowns since he joined the Broncos in 2014 are the most in team annals.

#### MOST INTERCEPTIONS FOR TOUCHDOWNS, NFL HISTORY

	Player	No.
1.	Rod Woodson	12
2.	Darren Sharper	11
	Charles Woodson	11
4.	Aqib Talib	9
	Deion Sanders	9
	Ken Houston	9
	Aeneas Williams	9

#### MOST INTERCEPTIONS FOR TOUCHDOWNS, BRONCOS HISTORY

	Player	No.
1.	Aqib Talib	5
2.	Tyrone Braxton	4
	Mike Harden	4
4.	Chris Harris Jr.	3
	Champ Bailey	3
	Tom Jackson	3
	Randy Gradishar	3
	Billy Thompson	3
	Nemiah Wilson	3

#### McManus among most accurate kickers in team history

Broncos kicker Brandon McManus has connected on 62-of-75 field goal attempts with his 82.7 field goal percentage representing the second-best career mark in team history (min. 20 att.).

#### BEST OVERALL FIELD GOAL PCT., BRONCOS HISTORY (min. 20 att.)

	Player	FGM	FGA	Pct.
1.	Matt Prater	141	170	82.9
2.	Brandon McManus	62	75	82.7
3.	Jason Elam	395	490	80.6
4.	David Treadwell	99	127	78.0
5.	Rich Karlis	137	193	71.0

## SPECIAL TEAMS / MISCELLANEOUS NOTES

#### McManus shows leg strength

Broncos kicker Brandon McManus kicked the third-most field goals in Broncos history from 50 yards or longer.

The third-year kicker has booted two of the nine longest field goals in Broncos history.

#### MOST 50+ YARD FIELD GOALS, BRONCOS HISTORY

	Player	No.
1.	Jason Elam	37
2.	Matt Prater	21
3.	Brandon McManus	7
	Rich Karlis	6

#### BRANDON MCMANUS' CAREER FIELD GOAL ATTEMPTS FROM 50+ YARDS

Year	Md.	Att.	Pct.
2014	0	2	0.0
2015	5	7	71.4
2016	2	4	50.0
Totals	7	13	53.8

#### LONGEST FIELD GOALS, BRONCOS HISTORY

	Player	Opp. (Date)	<u>Length</u>
1.	Matt Prater	vs. Tennessee (12/8/13)	64
2.	Jason Elam	vs. Jacksonville (10/25/98)	63
3.	Matt Prater	vs. Chicago (12/11/12)	59
	Matt Prater	vs. N.Y. Jets (10/17/10)	59
5.	<b>Brandon McManus</b>	vs. Baltimore (9/13/15)	57
	Fred Steinfort	vs. Washington (10/13/80)	57
7.	<b>Brandon McManus</b>	vs. Baltimore (9/13/15)	56
	Matt Prater	at Kansas City (9/28/08)	56
	Jason Elam	at Houston (11/26/95)	56

#### SIMMONS MAKES HISTORIC BLOCK vs. N.O.

Broncos rookie safety Justin Simmons in Week 10 blocked Saints kicker Wil Lutz's extra-point attempt with 1:22 remaining and the game tied at 23-23. The block was recovered by fellow rookie safety Will Parks, who returned it for a defensive conversion and the winning points in Denver's

Simmons' play represented just the third of its kind since the rule was implemented by the NFL prior to the 2015 season (and the first instance where the play provided the winning points for a team).

#### **ALL-TIME DEFENSIVE TWO-POINT CONVERSIONS** SINCE RULE WAS IMPLEMENTED BY NFL IN 2015

Team	Opp. (Date)	Block	Return
New Orleans	vs. Car. (12/6/15)	Kenny Williams	Stephone Anthony
Baltimore	at Cle. (9/18/16)	Lawrence Guy	Tavon Young
Denver	at N.O. (11/13/16)	<b>Justin Simmons</b>	Will Parks

#### **HOME, SWEET HOME**

The Broncos own the NFL's best home record since 1975 in the regular season and postseason with a 256-94 (.731) mark.

#### TOP HOME RECORDS, NFL, 1975-PRES.

Team	Regular Season	Postseason	Total	Pct.
1. Denver	239-89-0 (.729)	17-5 (.773)	256-94-0	.731
<ol><li>Pittsburgh</li></ol>	231-93-1 (.712)	18-8 (.692)	249-101-1	.711
<ol><li>Baltimore</li></ol>	113-52-1 (.684)	3-2 (.600)	116-54-1	.681
4. New England	218-108-0 (.669)	18-4 (.818)	236-112-0	.678
<ol><li>Minnesota</li></ol>	216-110-1 (.662)	8-6 (.571)	224-116-1	.658

#### **HOME SELLOUT STREAK**

The Broncos have sold out every home game since the beginning of the 1970 season with the exception of two replacement games played during the 1987 strike (both games were sold out before the strike).

Denver has thus sold out 363 consecutive regular-season games, which marks the longest home sellout streak in the NFL. With postseason games factored in, the total reaches 385.

#### LONGEST HOME SELLOUT STREAKS, REGULAR SEASON, **NFL HISTORY**

	Team	Games	Year Started
1.	Denver	363	1970
2.	Pittsburgh	346	1972
3.	N.Y. Giants	326	1974
4.	Green Bay	322	1960

#### **DECADES OF SUCCESS**

The Broncos are in their sixth decade of professional football, looking to build off a body of work that ranks as the most consistent in the NFL in terms of winning over the last three decades.

Denver is one of just four teams to record three 90+ win decades since 1960 and the only organization to do so in each of the last three decades.

Below is a look at the Broncos' record by the decade. In its 50-plus seasons of football, Denver has posted the fifth-most regular-season wins (463 / 463-390-10) in the NFL and advanced to the postseason 20 times.

#### **BRONCOS REGULAR-SEASON RECORD BY DECADE**

<b>Decade</b>	W	L	T	Pct.	Playoff Berths	Win Rk.
1960s	39	97	4	.287	0	22nd
1970s	75	64	5	.539	3	8th
1980s	93	58	1	.615	5	4th
1990s	94	66	0	.588	5	7th
2000s	93	67	0	.581	4	6th
2010s	69	38	0	.645	5	3rd
TOTALS	463	390	10	.543	22	5th

#### MOST DECADES WITH 90+ REGULAR SEASON WINS, SINCE 1960

<u>Team</u>	90+ Win Decades	Decades (Win Total)
1. Denver	3	1980s (93), 1990s (94), 2000s (93)
Green Bay	3	1960s (96), 1990s (93), 2000s (95)
Miami	3	1970s (104), 1980s (94), 1990s (95)
Pittsburgh	3	1970s (99), 1990s (93), 2000s (103)

#### **BRONCOS SUCCESSFUL IN OVERTIME**

The Denver Broncos own the most overtime wins in professional football history (28) with their .604 win percentage (28-18-2) ranking second alltime since the system was instituted in 1974.

#### MOST OVERTIME WINS, REGULAR SEASON, NFL HISTORY

	Team	W	L	T	Pct.
1.	Denver	28	18	2	.604
2.	Washington	25	15	1	.622
3.	Arizona	24	16	3	.595
4.	Minnesota	23	19	3	.557
	Chicago	23	21	0	.523



## **MISCELLANEOUS NOTES**

### **BRONCOS OWN NFL'S LONGEST SCORING STREAK**

The Broncos' 384-game scoring streak is the longest active streak in the league. The streak, which began on *Monday Night Football* with a 16-13 overtime loss at Seattle on Nov. 30, 1992, is the second-longest such streak in NFL history.

In the impressive run, the Broncos have scored on their first possession 149 times. Denver has scored in the first quarter 245 times during the streak and has had it extended by halftime 356 times.

Denver has had to wait until the fourth quarter to extend the streak just six times.

#### LONGEST SCORING STREAKS, NFL HISTORY (Regular Season only)

Team	Games	Years
1. San Francisco	420	1977-2004
2. Denver	384*	1992-Pres.
<ol><li>Indianapolis</li></ol>	364*	1993-Pres.
4. Cleveland	274	1950-71
<ol><li>Minnesota</li></ol>	260	1991-2007
*Active Streaks		

# BREAKDOWN OF THE BRONCOS' 384-GAME SCORING STREAK SCORED ON/IN:

Year	Games	1st Pos.	10	<b>2Q</b>	<b>3Q</b>	40
1992	5	0	3	0	2	0
1993	16	7	8 7	6	1	1
1994	16	3	7	9	0	0
1995	16	7	10	5	1	0
1996	16	9	15	1	0	0
1997	16	5	12	4	0	0
1998	16	9	15	1	0	0
1999	16	8*	11	2	3	0
2000	16	8	11	2 5	0	0
2001	16	4	9	7	0	0
2002	16	7	11	5 3	0	0
2003	16	8	12	3	1	0
2004	16	6	11	5	0	0
2005	16	7	10	6	0	0
2006	16	2	6	9	1	0
2007	16	6	10	4	1	1
2008	16	7	12	3	0	1
2009	16	3	8	6	2 2	0
2010	16	4	7	7	2	0
2011	16	6	6	1	1	2
2012	16	6	10	5	1	0
2013	16	10	13	3	0	0
2014	16	8	14	2 6	0	0
2015	16	6	9		0	1
2016	11	3	5	6	0	0
TOTALS	384	149	245	111	16	6
* - Include	es one nunt	return				

<sup>\* -</sup> Includes one punt return

## **BRONCOS ALL-TIME YEAR-BY-YEAR RECORDS**

YEAR	PRESEASON	<b>REG. SEASON</b>	PLAYOFFS
1060	0-5	4-9-1	0-0
		3-11	
1901			0-0
1962			
1963		2-11-1	0-0
1964	2-3	2-11-1	0-0
1965	1-4	4-10	0-0
		4-10	
1067		3-11	
		5-9	
1970	3-2		0-0
1971		4-9-1	0-0
1972	2-3	5-9	0-0
19/5		6-8	
1976		9-5	0-0
		12-2	
1978		10-6	0-Í
		10-6	
		8-8	
1900			0-0
		2-7	
		9-7	
1984	3-1	13-3	0-1
1985	2-2	11-5	0-0
1086	2-2	11-5	2-1 (S.B. Incc)
1000		10-4-1	2 1 (O.D. 1033)
1907		10-4-1	Z-1 (3.D. 1055)
1988		8-8	0-0
1989			2-1 (S.B. loss)
		5-11	
1991	2-3	12-4	1-1
1992		8-8	0-0
1003	2-2	9-7	n-1
100/		7-9	n_n
		8-8	
1996		13-3	0-1
1997		12-4	4-0 (S.B. win)
1998		14-2	3-0 (S.B. win)
1999		6-10	0-Ó
2000	4-0	11-5	0-1
		8-8	
		9-7	0
		10-6	
		10-6	
		13-3	
		9-7	0-0
2007			0-0
		8-8	
			0-0
		4-12	
2011		8-8	1-1
		13-3	
2013		13-3	2-1 (S.B. loss)
2014		12-4	
		12-4	3-0 (S B win)
2016		7-4	(וווא ימיפ) ה פייי. יי
ZU10 .	407 400 / 500	400 000 40 ( 540)	
LIUTAL	.   .  137-120 (.533)  .	. 463-390-10 (.543)	∠ა-19 (.548)

## THE LAST TIME IT HAPPENED

#### (REFLECTS THE LAST TIME EACH INDIVIDUAL STATISTIC OCCURRED IN THE REGULAR SEASON AND PLAYOFFS) - 2016 PERFORMANCES BOLDED: SUPER BOWL PERFORMANCES IN ITALICS

100 YARDS RUSHING:

Broncos: C.J. Anderson, 16-107, 1 TD, vs. Houston, 10/24/16

Playoffs: Terrell Davis, 25-102, vs. Atlanta, 1/31/99 Latavius Murray, 20-114, 3 TD, at Oakland, 11/6/16 Opponents: Ray Rice, 30-131, 1 TD, vs. Baltimore, 1/12/13 Playoffs:

200 YARDS BUSHING:

Knowshon Moreno, 37-224, 1 TD, at New England, 11/24/13 Broncos:

Playoffs: Has never happened

Jamaal Charles, 25-259, 2 TD, vs. Kansas City, 1/3/10 Opponents: Playoffs: Tim Smith, 23-204, 2TD, vs. Washington, 1/31/88

TWO 100-YARD RUSHERS:

Willis McGahee (163) and Tim Tebow (118), at Oakland, 11/6/11 Broncos: Playoffs: Terrell Davis (184) and Derek Loville (103), vs. Jacksonville, 12/27/97 Opponents: Curt Warner (126) and John L. Williams (109), at Seattle, 12/11/88

Playoffs:

100-YARD RUSHER AND 100-YARD RECEIVER:

Ronnie Hillman (117) and Demaryius Thomas (117), vs. San Diego, 1/3/16 Broncos

Playoffs: Terrell Davis (102) and Rod Smith (152), vs. Atlanta, 1/31/99 Opponents: Tre Mason (113) and Kenny Britt (128), at St. Louis, 11/16/14

Playoffs: Tim Smith (204) and Ricky Sanders (193), vs. Washington, 1/31/88

100-YARD RUSHER AND TWO 100-YARD RECEIVERS:

Ronnie Hillman (111), Demaryius Thomas (111) and Emmanuel Sanders (109), at Cleveland, 10/18/15 Broncos:

Playoffs: Has never happened

Ryan Grant (104), Greg Jennings (141) and James Jones (107) vs. Green Bay, 10/29/07 - OT Opponents:

Playoffs: Has never happened

100-YARD RUSHER, 300-YARD PASSER, 100-YARD RECEIVER:

C.J. Anderson (101), Peyton Manning (340), Demaryius Thomas (168), vs. Green Bay, 11/1/15 Broncos: Playoffs: Terrell Davis (102), John Elway (336), Rod Smith (152), vs. Atlanta, 1/31/99 R. Grant (104 rush), B. Favre (331 pass), G. Jennings (141 rec.), J. Jones (107 rec.) vs. G.B., 10/29/07 - OT Opponents: Tim Smith (204), Doug Williams (340), Ricky Sanders (193), vs. Washington, 1/31/88 Playoffs:

100-YARD RUSHER, 300-YARD PASSER AND TWO 100-YARD RECEIVERS:

M. Ball (117), P. Manning (403), E. Decker (174) and D. Thomas (106), at Kansas City, 12/1/13 Broncos:

Playoffs:

R. Grant (104 rush), B. Favre (331 pass), G. Jennings (141 rec.), J. Jones (107 rec.), vs. Green Bay, 10/29/07 - OT Opponents:

Playoffs: Has never happened

100-YARD RUSHER AND 300-YARD PASSER:

C.J. Anderson (101) and Peyton Manning (340), vs. Green Bay, 11/1/15 Broncos: Plavoffs: Terrell Davis (102) and John Elway (336), vs. Atlanta, 1/31/99 Ryan Mathews (120) and Philip Rivers (313), vs. San Diego, 1/2/11 Opponents:

Plavoffs: Ray Rice (131) and Joe Flacco (331), vs. Baltimore, 1/12/13

100-YARD RECEIVER AND 300-YARD PASSER:

Emmanuel Sanders (162) and Trevor Siemian (368), vs. Kansas City, 11/17/16 Broncos: Demaryius Thomas (134) and Peyton Manning (400), vs. New England, 1/19/14 Playoffs: Antonio Brown (189) and Ben Roethlisberger (380), at Pittsburgh, 12/20/15 Opponents:

Playoffs: Rob Gronkowski (144) and Tom Brady (310), vs. New England, 1/24/16

TWO 100-YARD RECEIVERS AND 300-YARD PASSER:

Emmanuel Sanders (117), Demaryius Thomas (100) and Trevor Siemian (312), at Cincinnati, 9/25/16 Broncos: Playoffs: Has never happened

Jerome Simpson (136), A.J. Green (124) and Andy Dalton (332), vs. Cincinnati, 9/18/11 Opponents: Playoffs: Reggie Wayne (221), Dallas Clark (112) and Peyton Manning (458), at Indianapolis, 1/9/05

THREE 100-YARD RECEIVERS AND 300-YARD PASSER:

Has never happened Broncos: Playoffs: Has never happened

Terrance Williams (151), Dez Bryant (141), Jason Witten (121) and Tony Romo (506), at Dallas, 10/6/13 Opponents:

Playoffs: Has never happened

TWO RUSHING TOUCHDOWNS:

Broncos: C.J. Anderson, 15-113, 2 TD, vs. New England, 11/29/15 Playoffs: Mike Anderson, 19-69, 2 TD, vs. New England, 1/14/06 Latavius Murray, 20-114, 3 TD, at Oakland, 11/6/16 Opponents:

Playoffs: Jamal Lewis, 30-110, 2 TD, at Baltimore, 12/31/00

THREE RUSHING TOUCHDOWNS:

C.J. Anderson, 13-87, 3 TD, vs. Oakland, 12/28/14 Broncos: Terrell Davis, 30-157, 3 TD, vs. Green Bay, 1/25/98 Playoffs: Latavius Murray, 20-114, 3 TD, at Oakland, 11/6/16 Opponents: Napoleon McCallum, 13-81, 3 TD, at L.A. Raiders, 1/9/94 Playoffs:

FOUR RUSHING TOUCHDOWNS:

Broncos: Clinton Portis, 22-218, 5 TD, vs. Kansas City, 12/7/03

Playoffs: Has never happened

Curt Warner, 23-126, 4 TD, at Seattle, 12/11/88 Opponents:

Playoffs: Has never happened **FIVE RUSHING TOUCHDOWNS:** 

Clinton Portis, 22-218, 5 TD, vs. Kansas City, 12/7/03 Broncos:

Playoffs: Has never happened Opponents: Has never happened Plavoffs: Has never happened

300 YARDS PASSING:

Trevor Siemian, 20-34, 368 yds., 3 TD, 0 INT, vs. Kansas City, 11/27/16 Tim Tebow, 10-21, 316 yds., 2 TD, 0 INT, vs. Pittsburgh, 1/8/12 Drew Brees, 21-29, 303 yds., 3 TD, 2 INT, at New Orleans, 11/13/16 Broncos: Playoffs: Opponents: Playoffs: Tom Brady, 27-56, 310 yds., 1 TD, 2 INT, vs. New England, 1/24/16

400 YARDS PASSING:

Peyton Manning, 34-57, 438 yds., 2 TD, 2 INT, at New England, 11/2/14 Broncos: Playoffs: Peyton Manning, 32-43, 400 yds., 2 TD, 0 INT, vs. New England, 1/19/14

Opponents: Tony Romo, 25-36, 506 yds., 5 TD, 1 INT, at Dallas, 10/6/13 Plavoffs: Peyton Manning, 27-33, 458 yds., 4 TD, 1 INT, at Indianapolis, 1/9/05

THREE TOUCHDOWN PASSES:

Trevor Siemian, 20-34, 368 yds., 3 TD, 0 INT, vs. Kansas City, 11/27/16 Broncos: Peyton Manning, 28-43, 290 yds., 3 TD, 2 INT, vs. Baltimore, 1/12/13 Drew Brees, 21-29, 303 yds., 3 TD, 2 INT, at New Orleans, 11/13/16 Playoffs: Opponents: Playoffs: Joe Flacco, 18-34, 331 yds., 3 TD, 0 INT, vs. Baltimore, 1/12/13

FOUR TOUCHDOWN PASSES:

Trevor Siemian, 23-35, 312 yds., 4 TD, 0 INT, at Cincinnati, 9/25/16 Broncos:

Playoffs: Has never happened

Tom Brady, 33-53, 333 yds., 4 TD, 1 INT, at New England, 11/2/14 Tom Brady, 26-34, 363 yds., 6 TD, 1 INT, at New England, 1/14/12 Opponents: Playoffs:

**FIVE TOUCHDOWN PASSES:** 

Peyton Manning, 31-44, 340 yds., 5 TD, 2 INT, at Oakland, 11/9/14 Broncos:

Playoffs: Has never happened

Tony Romo, 25-36, 506 yds., 5 TD, 1 INT, at Dallas, 10/6/13 Opponents:

Tom Brady, 26-34, 363 yds., 6 TD, 1 INT, at New England, 1/14/12 Playoffs:

SIX OR MORE TOUCHDOWN PASSES:

Peyton Manning, 27-42, 462 yds., 7 TD, 0 INT, vs. Baltimore, 9/5/13 Broncos: Playoffs:

Opponents: Len Dawson, 23-38, 435 yds., 6 TD, 0 INT, at Kansas City, 11/1/64

Playoffs: Tom Brady, 26-34, 363 yds., 6 TD, 1 INT, at New England, 1/14/12

100 YARDS RECEIVING:

Broncos: Emmanuel Sanders, 7-162, 1 TD, vs. Kansas City, 11/27/16 Playoffs: Demaryius Thomas, 13-118, 1 TD, vs. Seattle, 2/2/14 Opponents: Travis Kelce, 8-101, 0 TD, vs. Kansas City, 11/27/16

Plavoffs: Rob Gronkowski, 8-144, 1 TD, vs. New England, 1/24/16

200 YARDS RECEIVING:

Demaryius Thomas, 8-226, 2 TD, vs. Arizona, 10/5/14 Demaryius Thomas, 4-204, 1 TD, vs. Pittsburgh, 1/8/12 Broncos: Playoffs: Opponents: Torrance Small, 6-200, 2 TD, vs. New Orleans, 12/24/94 Playoffs: Reggie Wayne, 10-221, 2 TD, at Indianapolis, 1/9/05

TWO 100-YARD RECEIVERS:

Emmanuel Sanders (117) and Demaryius Thomas (100), at Cincinnati, 9/25/16 Broncos:

Playoffs: Has never happened

Opponents: Terrance Williams (151), Dez Bryant (141) and Jason Witten (121), at Dallas, 10/6/13

. Plavoffs Reggie Wayne (221) and Dallas Clark (112), at Indianapolis, 1/9/05

TWO RECEIVING TOUCHDOWNS:

Emmanuel Sanders, 9-117, 2 TD, at Cincinnati, 9/25/16 Broncos: Playoffs: Owen Daniels, 2-33, 2 TD, vs. New England, 1/24/16 Willie Snead, 5-47, 2 TD, at New Orleans, 11/13/16 Opponents: Playoffs: Keenan Allen, 6-142, 2 TD, vs. San Diego, 1/12/14

THREE RECEIVING TOUCHDOWNS:

Broncos: Playoffs: Demaryius Thomas, 10-87, 3 TD, vs. Miami, 11/23/14

Has never happened

Dallas Clark, 5-43, 3 TD, at Indianapolis, 12/13/09 Opponents: Rob Gronkowski, 10-145, 3 TD, at New England, 1/14/12 Playoffs:

FOUR RECEIVING TOUCHDOWNS:

Eric Decker, 8-174, 4 TD, at Kansas City, 12/1/13 Broncos:

Playoffs: Has never happened

Opponents: Lance Alworth, 9-171, 4 TD, vs. San Diego, 12/1/68

Plavoffs: Has never happened

TWO INTERCEPTIONS:

Broncos: Darian Stewart, 2, at New Orleans, 11/13/16 Playoffs: Darrien Gordon, 2, vs. Atlanta, 1/31/99 Karlos Dansby, 2, at Cleveland, 10/18/15 Opponents: David Macklin, 2, at Indianapolis, 1/4/04 Playoffs:

## THE LAST TIME IT HAPPENED

#### THREE INTERCEPTIONS:

Deltha O'Neal, 4, vs. Kansas City, 10/7/01 Broncos:

Plavoffs: Has never happened

Mark Kelso, 3, at Buffalo, 12/12/92 Opponents:

Has never happened Playoffs:

#### FOUR INTERCEPTIONS:

Deltha O'Neal, 4, vs. Kansas City, 10/7/01 Broncos:

Playoffs: Has never happened Opponents: Has never happened Playoffs: Has never happened

#### TWO SACKS:

Von Miller, 3.0, vs. Kansas City, 11/27/16 Broncos:

Playoffs: Von Miller, 2.5, vs. Carolina, 2/7/16

Justin Houston, 3.0, vs. Kansas City, 11/27/16 Opponents:

Playoffs: Kony Ealy, 3, vs. Carolina, 2/7/16

#### THREE SACKS:

Broncos: Von Miller, 3.0, vs. Kansas City, 11/27/16

Playoffs: Has never happened

Opponents: Justin Houston, 3.0, vs. Kansas City, 11/27/16

Playoffs: Kony Ealy, 3, vs. Carolina, 2/7/16

#### FOUR SACKS:

Elvis Dumervil, 4, vs. Cleveland, 9/20/09 Broncos:

Playoffs: Has never happened

Khalil Mack, 5, vs. Oakland, 12/13/15 Opponents:

Playoffs: Has never happened

#### TWO OPPONENT FUMBLE RECOVERIES:

Elvis Dumervil, 2, vs. Minnesota, 12/30/07 - OT Broncos:

Playoffs: Has never happened

Opponents: Glenn Dorsey, 2, at Kansas City, 12/6/09 Randy Hughes, 2, vs. Dallas, 1/15/78 Playoffs:

#### SHUTOUT ON ROAD:

by Broncos: Denver 12, at Cleveland 0, 9/27/92

Playoffs: Has never happened

by Opponents: at L.A. Raiders 24, Denver 0, 11/22/92

Playoffs: Has never happened

#### SHUTOUT AT HOME:

at Denver 27, N.Y. Jets 0, 11/20/05 by Broncos:

Playoffs: Has never happened by Opponents: Has never happened Playoffs: Has never happened

#### **OVERTIME WIN AWAY FROM DENVER:**

Denver 26, at Cleveland 23, 10/18/15 Denver 23, at Cleveland 20, 1/11/87 Broncos: Plavoffs:

at Seattle 26, Denver 20, 9/21/14 Opponents: Playoffs: Has never happened

Denver 17, at Green Bay 17, 9/20/87

#### **OVERTIME WIN IN DENVER:**

at Denver 20, Cincinnati 17, 12/28/15 Broncos: at Denver 29, Pittsburgh 23, 1/8/12 Playoffs: Kansas City 30, at Denver 27, 11/27/16 Opponents: Baltimore 38, at Denver 25, 1/12/13 Playoffs:

TIE: at Denver 35, Pittsburgh 35, 9/22/74

#### 40 POINTS:

50 POINTS:

at Denver 47, Oakland 14, 12/28/14 Broncos: Playoffs: at Denver 42, Jacksonville 17, 12/27/97 Opponents: at New England 43. Denver 21, 11/2/14 Playoffs: vs. Seattle 43, Denver 8, 2/2/14

at Denver 51, Tennessee 28, 12/8/13 Broncos:

Has never happened Plavoffs:

Oakland 59, at Denver 14, 10/24/10 Opponents: San Francisco 55, Denver 10, 1/28/90 Playoffs:

#### TWO-POINT CONVERSION:

Broncos: Trevor Siemian pass to Demaryius Thomas, vs. Indianapolis, 9/18/16 Playoffs: Peyton Manning pass to Bennie Fowler, vs. Carolina, 2/7/16 Opponents: Alex Amith pass to Demetrius Harris, vs. Kansas City, 11/27/16

Playoffs: Has never happened

#### THREE FIELD GOALS:

Brandon McManus, 3, at New Orleans, 11/13/16 Playoffs: Brandon McManus, 3, vs. Carolina, 2/7/16 Opponents: Sebastian Janikowski, 3, at Oakland, 11/6/16 Playoffs: Chris Boswell, 3, vs. Pittsburgh, 1/17/16

#### **FOUR FIELD GOALS:**

Brandon McManus, 4, vs. Indianapolis, 9/18/16 Brandon McManus, 5, vs. Pittsburgh, 1/17/16 Josh Lambo, 4, at San Diego, 10/13/16 Broncos: Playoffs: Opponents:

Playoffs: Has never happened

#### **FIVE FIELD GOALS:**

Broncos: Connor Barth, 5, at San Diego, 12/14/14 Playoffs: Brandon McManus, 5, vs. Pittsburgh, 1/17/16 Cairo Santos, 5, vs. Kansas City, 11/15/15 Opponents:

. Playoffs: Has never happened

#### SIX FIELD GOALS:

Broncos: Has never happened Playoffs Has never happened Jeff Wilkins, 6, at St. Louis, 9/10/06

Opponents:

Playoffs: Has never happened

#### PUNT RETURN FOR A TOUCHDOWN:

Broncos: Omar Bolden, 83 yds., at Indianapolis, 11/8/15 Playoffs: Trindon Holliday, 90 yds., vs. Baltimore, 1/12/13 Julian Edelman, 84 yds., at New England, 11/2/14 Opponents:

Playoffs: Has never happened

#### KICKOFF RETURN FOR A TOUCHDOWN:

Trindon Holliday, 105 yds., vs. Philadelphia, 9/29/13 Trindon Holliday, 104 yds., vs. Baltimore, 1/12/13 Tyreek Hill, 86 yds., vs. Kansas City, 11/27/16 Broncos: Playoffs: Opponents: Playoffs: Percy Harvin, 87 yds., vs. Seattle, 2/2/14

#### INTERCEPTION RETURN FOR A TOUCHDOWN:

Bradley Roby, 49 yds., vs. San Diego, 10/30/16 Broncos:

Playoffs: Has never happened

Casey Hayward, 24 yds., vs. San Diego, 10/30/16 Opponents: Playoffs: Malcolm Smith, 69 yds., vs. Seattle, 2/2/14

#### FUMBLE RETURN FOR A TOUCHDOWN:

Broncos: Shane Ray, 15 yds., vs. Indianapolis, 9/18/16

Malik Jackson, recovered in end zone, vs. Carolina, 2/7/16 Keith McGill, 18 yds., vs. Oakland, 12/28/14 Playoffs:

Opponents:

Playoffs: Has never happened

#### MISSED FIELD GOAL RETURN FOR A TOUCHDOWN:

Has never happened Broncos: Playoffs: Has never happened

Opponents: Chris McAlister, 107 yds., at Baltimore, 9/30/02

Playoffs: Has never happened

#### **BLOCKED PUNT:**

Steven Johnson, vs. Philadelphia, 9/29/13 Broncos:

Playoffs: Has never happened

Jamize Olawale, at Oakland, 12/29/13 Opponents: Blake Spence, vs. N.Y. Jets, 1/17/99 Playoffs:

#### **BLOCKED PUNT RETURN FOR A TOUCHDOWN:**

Broncos: Steven Johnson, vs. Philadelphia, 9/29/13

Playoffs: Has never happened

Opponents: Alex Bannister, 9 yds., at Seattle, 10/14/01 Playoffs: Travis Davis, 29 yds., vs. Jacksonville, 12/27/97

#### BLOCKED FIELD GOAL:

Sylvester Williams, at Oakland, 10/11/15 Broncos:

Has never happened Playoffs

Opponents: Julius Peppers, vs. Chicago, 12/11/11

Playoffs: Has never happened

#### **BLOCKED FIELD GOAL RETURN FOR A TOUCHDOWN:**

Louis Wright, 60 yds., vs. San Diego, 11/17/85 Broncos: Playoffs: Has never happened

Cornelius Bennett, 80 yds., at Buffalo, 9/30/90 Opponents:

Playoffs: Has never happened

#### MISSED POINT-AFTER-TOUCHDOWN ATTEMPT:

Brandon McManus (Blocked by Margus Hunt), at Cincinnati, 9/25/16 Broncos: Jason Elam (Blocked by Clyde Simmons), vs. Jacksonville, 1/4/97 Wil Lutz (Blocked by Justin Simmons), at New Orleans, 11/13/16 Playoffs: Opponents: Stephen Gostkowski (kick failed, wide right), vs. New England, 1/24/16 Playoffs:

#### SAFETY:

Broncos: Richard Rodgers tackled in the end zone by Malik Jackson, vs. Green Bay, 11/1/15 Tony Eason sacked in the end zone by Rulon Jones, vs. New England, 1/4/87 Playoffs: Russell Okung tackled in the end zone, vs. Kansas City, 11/27/16 Opponents:

Playoffs: Knowshon Moreno tackled in the end zone by C. Avril, vs. Seattle, 2/2/14

# 2016 BRONCOS REGULAR SEASON SITUATIONAL RECORDS

SITUATION	Record
when leading after 1st quarter	1-0
wins: at N.O. (11/13) losses:	
when leading after 2nd guarter	6-0
wins: vs. Ind. (9/18), at Cin. (9/25), at T.B. (10/2), vs. Hou. (10/24), vs. S.D. (10/30), at N.O. (11/13) losses:	
when leading after 3rd quarter	5-0
wins: vs. Ind. (9/18), at Cin. (9/25), at T.B. (10/2), vs. Hou. (10/24), vs. S.D. (10/30) losses:	
when trailing after 1st guarter	4-3
wins: vs. Car. (9/8), at Cin. (9/25), vs. Hou. (10/24), vs. S.D. (10/30) losses: vs. Atl. (10/9), at S.D. (10/13), at Oak. (11/6/16)	
when trailing after 2nd quarter	1-4
wins: vs. Car. (9/8) Iosses: vs. Atl. (10/9), at S.D. (10/13), at Oak. (11/6/16), vs. K.C. (11/27)	
when trailing after 3rd quarter	2-4
wins: vs. Car. (9/8), at N.O. (11/13) losses: vs. Atl. (10/9), at S.D. (10/13), at Oak. (11/6/16), vs. K.C. (11/27)	
when Denver scores first	
losses:	
when opponent scores first	4-4
<b>losses:</b> vs. Atl. (10/9). at S.D. (10/13). at Oak. (11/6/16). vs. K.C. (11/27)	
when tied at the half	0-0
losses:	
when Denver rushes for 100 yards	4-1
<b>losses:</b> vs. K.C. (11/27)	
when opponent rushes for 100 yards	4-2
<b>losses:</b> vs. Atl. (10/9), at Oak. (11/6/16)	
when winning turnover margin	5-U
losses: when losing turnover margin	1.0
wins: vs. Car. (9/8)	1-2
losses: at Oak. (11/6/16), vs. K.C. (11/27) when Denver passes for 300 yards	1.1
wins: at Cin. (9/25)	,
losses: vs. K.C. (11/27) when opponent passes for 300 yards	1-0
wins: at N.O. (11/13)	
losses: when playing indoors	1-0
wins: at N.O. (11/13)	
losses: when playing outdoors	6-4
when playing outdoors	
losses: vs. Atl. (10/9), at S.D. (10/13), at Oak. (11/6/16), vs. K.C. (11/27) when playing on an artificial surface.	2-0
<b>wins:</b> at Cin. (9/25), at N.O. (11/13)	
losses: when playing on natural grass	6-4
<b>wins:</b> vs. Car. (9/8), vs. Ind. (9/18), at T.B. (10/2), vs. Hou. (10/24), vs. S.D. (10/30) <b>losses:</b> vs. Atl. (10/9), at S.D. (10/13), at Oak. (11/6/16), vs. K.C. (11/27)	
when winning the coin toss	
<b>wins:</b> at T.B. (10/2), vs. Hou. (10/24), at N.O. (11/13) <b>Iosses:</b> vs. Atl. (10/9), at S.D. (10/13)	
when losing the coin toss	4-2
wins: vs. Car. (9/8), vs. Ind. (9/18), at Cin. (9/25), vs. S.D. (10/30) losses: at Oak. (11/6/16), vs. K.C. (11/27)	
when scoring 20 or more points	
losses: at Oak. (11/6/16), vs. K.C. (11/27)	
when yielding 20 or more points	
<b>wins:</b> vs. Car. (9/8), vs. Ind. (9/18), at N.O. (11/13) <b>Iosses:</b> vs. Atl. (10/9), at S.D. (10/13), at Oak. (11/6/16), vs. K.C. (11/27)	
in overtime games	0-1
wins:   losses: vs. K.C. (11/27)	

# 2016 REGULAR SEASON BRONCOS INDIVIDUAL SINGLE-GAME HIGHS

YARDS RUSHING	. 107, C.J. Anderson, vs. Hou. (10/24/16)
RUSHING ATTEMPTS	. 24, two times (last Devontae Booker, vs. K.C., 11/27/16)
RUSHING TOUCHDOWNS	. 1, five times (last Devontae Booker, vs. S.D., 10/30/16)
YARDS PASSING	. 368, Trevor Siemian, vs. K.C. (11/27/16)
PASS ATTEMPTS	. 50, Trevor Siemian, at S.D. (10/13/16)
PASS COMPLETIONS	. 30, Trevor Siemian, at S.D. (10/13/16)
TOUCHDOWN PASSES	. 4, Trevor Siemian, at Cin. (9/25/16)
PASSES HAD INTERCEPTED	. 2, two times (last Trevor Siemian, at N.O., 11/13/16)
RECEPTIONS	. 9, Emmanuel Sanders, at Cin. (9/25/16)
RECEIVING YARDS	. 162, Emmanuel Sanders, vs. K.C. (11/27/16)
RECEIVING TOUCHDOWNS	. 2, Emmanuel Sanders, at Cin. (9/25/16)
TOTAL YARDS FROM SCRIMMAGE	. 162, Emmanuel Sanders, vs. K.C. (11/27/16)
ALL-PURPOSE YARDS	, ,,,
FIELD GOALS	
TACKLES	
INTERCEPTIONS	· · · · · · · · · · · · · · · · · · ·
	. 3.0, three times (last Von Miller, vs. K.C., 11/27/16)
	.28, C.J. Anderson, vs. Car., 9/8/16, Andy Janovic, vs. Car., 9/8/16)
LONGEST PASS COMPLETION	
LONGEST PASS RECEPTION	
LONGEST INTERCEPTION RETURN	
	.17, two times (last Jordan Norwood, at N.O., 11/13/16)
LONGEST KICKOFF RETURN	
LONGEST PUNT	
LONGEST FIELD GOAL	. 55, Brandon McManus, at Oak. (11/6/16)

# 2016 REGULAR SEASON OPPONENTS INDIVIDUAL SINGLE-GAME HIGHS

YARDS RUSHING	. 114, Latavius Murray, at Oak. (11/6/16)
RUSHING ATTEMPTS	. 27, Melvin Gordon, at S.D. (10/13/16)
RUSHING TOUCHDOWNS	. 3, Latavius Murray, at Oak. (11/6/16)
YARDS PASSING	. 303, Drew Brees, at N.O. (11/13/16)
PASS ATTEMPTS	. 47, Philip Rivers, vs. S.D. (10/30/16)
PASS COMPLETIONS	. 26, Alex Smith, vs. K.C. (11/27/16)
TOUCHDOWN PASSES	. 3, Drew Brees, at N.O. (11/13/16)
PASSES HAD INTERCEPTED	. 3, Philip Rivers, vs. S.D. (10/30/16)
RECEPTIONS	. 9, Tyreek Hill, vs. K.C. (11/27/16)
RECEIVING YARDS	. 132, Tevin Coleman, vs. Atl. (10/9/16)
RECEIVING TOUCHDOWNS	. 2, Willie Snead, at N.O. (11/13/16)
TOTAL YARDS FROM SCRIMMAGE	. 163, Tevin Coleman, vs. Atl. (10/9/16)
ALL-PURPOSE YARDS	. 163, Tevin Coleman, vs. Atl. (10/9/16)
FIELD GOALS	. 4, Josh Lambo, at S.D. (10/13/16)
TACKLES	. 13, Jatavis Brown, at S.D. (10/13/16)
INTERCEPTIONS	. 1, eight times (last Kenny Vaccaro and Sterling Moore, at N.O., 11/13/16)
SACKS	. 3.5, Vic Beasley, vs. Atl. (10/9/16)
LONGEST RUN FROM SCRIMMAGE	. 50, Jeremy Hill, at Cin. (9/25/16)
LONGEST PASS COMPLETION	. 53, Philip Rivers, vs. S.D. (10/30/16)
LONGEST PASS RECEPTION	. 53, Derek Watt, vs. S.D. (10/30/16)
LONGEST INTERCEPTION RETURN	. 30, Kenny Vaccaro, at N.O. (11/13/16)
LONGEST PUNT RETURN	. 17, Tyreek Hill, vs. K.C. (11/27/16)
LONGEST KICKOFF RETURN	. 86, Tyreek Hill, vs. K.C. (11/27/16)
LONGEST PUNT	. 76, Andy Lee, vs. Car. (9/8/16)
LONGEST FIELD GOAL	. 52, Adam Vinatieri, vs. Ind. (9/18/16)

# 2016 REGULAR SEASON BRONCOS TEAM SINGLE-GAME HIGHS AND LOWS

BRONCOS	HIGHS	LOWS
TOTAL FIRST DOWNS	24, two times (last at N.O., 11/13/16)	13, at Oak. (11/6/16)
TOTAL NET YARDS	464, vs. K.C. (11/27/16)	267, vs. Atl. (10/9/16)
TOTAL OFFENSIVE PLAYS	83, at N.O. (11/13/16)	51, at Oak. (11/6/16)
NET YARDS RUSHING	190, vs. Hou. (10/24/16)	33, at Oak. (11/6/16)
RUSHING ATTEMPTS	38, vs. K.C. (11/27/16)	12, at Oak. (11/6/16)
	340, vs. K.C. (11/27/16)	
	50, at S.D. (10/13/16)	
PASS COMPLETIONS	30, at S.D. (10/13/16)	14, vs. Hou. (10/24/16)
PASSES HAD INTERCEPTED	2, two times (last at N.O., 11/13/16)	0, five times (last vs. K.C., 11/27/16)
TIMES SACKED	6, three times (last vs. K.C., 11/27/16)	0, vs. Hou. (10/24/16)
PUNTS	7, at T.B. (10/2/16)	2, vs. Ind. (9/18/16)
GROSS PUNTING AVERAGE	50.6, vs. S.D. (10/30/16)	41.3, at N.O. (11/13/16)
NET PUNTING AVERAGE	47.8, vs. S.D. (10/30/16)	38.6, at S.D. (10/13/16)
PUNT RETURNS	5, vs. K.C. (11/27/16)	1, three times (last at Oak., 11/6/16)
	33, vs. Hou. (10/24/16)	
	4, at Oak. (11/6/16)	
	83, at Cin. (9/25/16)	
INTERCEPTION RETURNS	3, vs. S.D. (10/30/16)	0, five times (last vs. K.C., 11/27/16)
INTERCEPTION RETURN YARDS	97, vs. S.D. (10/30/16)	0, vs. Car. (9/8/16)
	15, vs. K.C. (11/27/16)	
	104, at Oak. (11/6/16)	
	4, vs. S.D. (10/30/16)	
FUMBLES LOST	2, two times (last vs. S.D., 10/30/16)	0, four times (last vs. Hou., 10/24/16)
	6, vs. K.C. (11/27/16)	
	2, four times (last at N.O., 11/13/16)	
	2, three times (last at N.O., 11/13/16)	
TIME OF POSSESSION	39:22, at N.O. (11/13/16)	18:32, at Oak. (11/6/16)

# 2016 REGULAR SEASON OPPONENTS TEAM SINGLE-GAME HIGHS AND LOWS

OPPONENTS	HIGHS	LOWS
TOTAL FIRST DOWNS	30, at Oak. (11/6/16)	. 14, vs. Hou. (10/24/16)
TOTAL NET YARDS	397, at Oak. (11/6/16)	. 215, at T.B. (10/2/16)
TOTAL OFFENSIVE PLAYS	77, vs. S.D. (10/30/16)	.51, at N.O. (11/13/16)
NET YARDS RUSHING	218, at Oak. (11/6/16)	. 72, at T.B. (10/2/16)
	43, at Oak. (11/6/16)	
	293, at N.O. (11/13/16)	
PASS ATTEMPTS	47, vs. S.D. (10/30/16)	. 28, vs. Atl. (10/9/16)
	26, vs. K.C. (11/27/16)	
	3, vs. S.D. (10/30/16)	
	6, vs. K.C. (11/27/16)	
PUNTS	9, vs. K.C. (11/27/16)	. 3, vs. Atl. (10/9/16)
GROSS PUNTING AVERAGE	63.0, vs. Car. (9/8/16)	. 40.8, at N.O. (11/13/16)
	56.0, vs. Atl. (10/9/16)	
PUNT RETURNS	5, at Oak. (11/6/16)	. 0, vs. Ind. (9/18/16)
PUNT RETURN YARDS	32, at Oak. (11/6/16)	. 0, vs. Ind. (9/18/16)
	3, vs. Hou. (10/24/16)	
	86, vs. K.C. (11/27/16)	
INTERCEPTION RETURNS	2, two times (last at N.O., 11/13/16)	. 0, five times (last vs. K.C., 11/27/16)
	38, at N.O. (11/13/16)	
	9, three times (last vs. K.C., 11/27/16)	
	94, vs. Ind. (9/18/16)	
	4, vs. Hou. (10/24/16)	
	2, two times (last at N.O., 11/13/16)	
	6, two times (last at N.O., 11/13/16)	
	3, vs. Atl. (10/9/16)	
	2, at S.D. (10/13/16)	
TIME OF PUSSESSION	41:28, at Oak. (11/6/16)	. 20:38, at N.O. (11/13/16)

# BRONCOS BIG GAMES VS. JACKSONVILLE

## BRONCOS ALL-TIME 100-YARD RUSHING GAMES (3/3 reg., 2 post) — vs. JACKSONVILLE

PLAYER	. PERFORMANCE	
Terrell Davis	. 31-184, 2 TD	Dec. 27, 1997, vs. Jacksonville*
Terrell Davis	. 31-136, 3 TD	Oct. 25, 1998, vs. Jacksonville
Mike Anderson	. 23-115, 0 TD	Oct. 2, 2005, at Jacksonville
Michael Pittman	. 20-109, 0 TD	Oct. 12, 2008, vs. Jacksonville
Derek Loville	. 11-103, 2 TD	Dec. 27, 1997, vs. Jacksonville*
* postseason		

# BRONCOS ALL-TIME 100-YARD RECEIVING GAMES (2/2 reg., 0 post) — vs. JACKSONVILLE

PLAYER	PERFORMANCE	
Brandon Marshall	. 7-133, 0 TD	Sept. 23, 2007, vs. Jacksonville
Brandon Lloyd	. 5-117, 0 TD	. Sept. 12, 2010, at Jacksonville

BRONCOS ALL-TIME 300-YARD PASSING GAMES (0 / 0 reg., 0 post) — vs. JACKSONVILLE NONE

## BRONCOS PLAYER CAREER STATS VS. JACKSONVILLE

		WID	<b>E RECEI</b>	<b>VER MA</b>	<b>RLON B</b>	ROWN	- vs. JAC	KSONVILLE				
RECEIVING									F	RUSHING		
	G/S	W-L	Rec.	Yds.	Avg.	LG	TD	Att.	Yds.	Avg.	LG	TD
12/14/14 vs. Jax.	1/0	W	5	66	13.2	22	0	0	0	0.0	_	0
11/15/15 vs. Jax.	1/0	L	1	6	6.0	6	0	0	0	0.0	_	0
<b>REG. SEASON TOTALS</b>	2/0	1-1	1	72	12.0	22	0	0	0	0.0	_	0
* - w/Baltimore												

DEFENSIVE END JARED CRICK — vs. JACKSONVILLE											
	G/S	W-L	UT	Α	TT	S-Yds.	I-Yds.	PD	FF	FR	SpTK
09/16/12 at Jax.*	1/0	W	1	0	1	0-0	0	0	0	0	0
11/18/12 vs. Jax.*	1/0	W	0	2	2	0-0	0	0	0	0	0
11/24/13 vs. Jax.*	1/0	L	1	1	2	0-0	0	0	0	0	0
12/05/13 at Jax.*	1/0	L	1	0	1	0-0	0	0	0	0	0
12/07/14 at Jax.*	1/1	W	2	1	3	0-0	0	1	0	0	0
12/28/14 vs. Jax.*	1/1	W	1	0	1	1-5	0	1	0	0	0
10/18/15 at Jax.*	1/1	W	1	1	2	0-0	0	0	0	0	0
1/3/16 vs. Jax.*	1/1	W	1	1	2	0-0	0	1	0	0	0
<b>REG. SEASON TOTALS</b> * - w/Houston	8/4	6-2	8	6	14	1-5	0-0	3	0	0	0

TIGHT END VIRGIL GREEN — vs. JACKSONVILLE												
RECEIVING									F	RUSHING		
	G/S	W-L	Rec.	Yds.	Avg.	LG	TD	Att.	Yds.	Avg.	LG	TD
10/13/13 vs. Jax.	1/0	W	0	0	0.0	_	0	0	0	0.0	_	0
<b>REG. SEASON TOTAL</b>	<b>LS 1/0</b>	1-0	0	0	0.0	_	0	0	0	0.0	_	0
ADDITIONAL STATIS	TICS: Ma	de one s	pecial-tea	ms tackle	vs. Jac. (	10/13/1	3).					

CORNERBACK CHRIS HARRIS JR. — vs. JACKSONVILLE											
	G/S	W-L	UT	Α	TT	S-Yds.	I-Yds.	PD	FF	FR	SpTK
10/13/13 vs. Jax.	1/0	W	10	1	11	0-0	0-0	0	0	0	0
<b>REG. SEASON TOTALS</b>	1/0	1-0	10	1	11	0-0	0-0	0	0	0	0

# BRONCOS PLAYER CAREER STATS VS. JACKSONVILLE

		WIDE	RECEIV	ER JORG	DAN NOF	RW00	D — vs.	JACKSO	NVILLE				
				CEIVING							CK RETU	RNS	
	G/S	W-L	Rec.	Yds.	Avg.	LG	TD		Att.	Yds.	Avg.	LG	TD
11/20/11 vs. Jax.*	1/1	W	1	51	51.0	51	0		0	0	0.0		0
REG. SEASON TOTALS  * - w/Cleveland	1/1	1-0	1	51	51.0	51	0		0	0	0.0		0
		WIDE	RECEIVE	R EMMA	NUEL S	ANDE	RS — vs	. JACKS	ONVILL	.Е			
			RE	CEIVING						PU	NT RETU	IRNS	
	G/S	W-L	Rec.	Yds.	Avg.	LG	TD		Att.	Yds.	Avg.	LG	TD
10/16/11 at Jax.*	1/0	W	1	32	32.0	32	0		0	0	0.0		0
<b>REG. SEASON TOTALS</b> * - w/Pittsburgh	1/0	1-0	1	32	32.0	32	0		0	0	0.0		0
				DARIAN	STEWAR	₹T —		KSONVIL					
	G/S	W-L	UT	Α	TT		S-Yds.	I-Yds.	PI	)	FF	FR	SpTK
10/6/13 vs. Jax.*	1/1	W	4	2	6		0-0	0-0	0		1	1	0
12/14/14 vs. Jax.^	1/1	W	1	3	4		0-0	0-0	0		0	0	0
<b>REG. SEASON TOTALS</b> * - w/St. Louis,* - w/Ba		<b>2-0</b>	5	5	10		0-0	0-0	0		1	1	0
W/Ot. Louis, W/D	antinno		CORNER	RRACK A	NIR TALI	R —	vs JACK	(SONVILI	F				
	G/S	W-L	UT	A	TT	<b>U</b>	S-Yds.	I-Yds.	-L- PI		FF	FR	SpTK
12/23/12 at Jax.*	1/0	W	0	0	0		0-0	0-0	0		0	0	0
<b>REG. SEASON TOTALS</b>	1/0	1-0	0	0	0		0-0	0-0	0		0	0	0
* - w/New England													
		WIDE			RYIUS T	HOM	AS — vs	. JACKS	ONVILL				
	0/0	W-L		CEIVING	Ava	1.0	TD		V **		RUSHIN	_	TD
10/13/13 vs. Jax.	<b>G/S</b> 1/1	W-L W	<b>Rec.</b> 3	<b>Yds.</b> 78	<b>Avg.</b> 26.0	<b>LG</b> 42	<b>TD</b> 0		Att. O	<b>Yds.</b> 0	<b>Avg.</b> 0.0	LG —	<b>TD</b> 0
REG. SEASON TOTALS		1-0	3 3	78	<b>26.0</b>	42 42	0		0	0	0.0		0
HEG. GENOON TOTALO	1/1	1 0					JACKSO	NVILLE			0.0		
	G/S	W-L	UT	Α	TT		S-Yds.	I-Yds.	PI	)	FF	FR	SpTK
11/21/10 at Jax.*	1/1	L	5	0	5		0-0	2-39	2		0	0	. 0
12/1/13 vs. Jax.*	1/1	L	6	1	7		0-0	0-0	0		0	0	0
REG. SEASON TOTALS	2/2	0-2	11	1	12		0-0	2-39	2		0	0	0
* - w/Cleveland		OUTGID	C LIMED	ACKED D	EMADO	IIC W	ADE .	o IACV	COMMI	LE			
	G/S	M-F	E LINED	AGKER L A	JEIVIARU TT	09 W	S-Yds.	/s. JACKS I-Yds.	SUNVIL Pl		FF	FR	SpTK
9/10/06 at Jax.*	1/1	 	4	0	4		0-1 <b>us.</b>	0-0	0	,	0	0	0 Op 1 K
10/31/10 vs. Jax.*	1/1	Ĺ	0	0	0		0-0	0-0	0		0	0	0
<b>REG. SEASON TOTALS</b>	1/1	0-2	4	0	4		0-0	0-0	0		0	0	0
* - w/Dallas													
						WAT		s. JACKS					0 =1/
40/44/44 .1 1. +	G/S	W-L	UT	A	TT		S-Yds.	I-Yds.	PI	)	FF	FR	SpTK
12/11/11 at Jax.* 9/27/15 vs. Jax.*	1/0 1/0	L W	2 0	0 0	2 0		0-0 0-0	0-0 0-0	0		0	0 0	0
REG. SEASON TOTALS		vv 1-1	2 2	0	<b>2</b>		0-0 <b>0-0</b>	0-0 <b>0-0</b>	0		0	0	0 <b>0</b>
* - w/Tampa Bay, ^- w/			2	U	2		0-0	0-0	U		U	U	U
W rampa Bay;	11011		RNERBA	CK KAYV	ON WEB	STER	— vs	ACKSON	VILLE				
	G/S	W-L	UT	A	TT	<u> </u>	S-Yds.	I-Yds.	PI	)	FF	FR	SpTK
10/13/13 vs. Jax.	1/0	W	2	1	3		0-0	1-10	1		0	0	0
<b>REG. SEASON TOTALS</b>	1/0	1-0	2	1	3		0-0	1-10	1		0	0	0
					/ESTER	WILL		vs. JACK					
	G/S	W-L	UT	Α	TT		S-Yds.	I-Yds.	PI	)	FF	FR	SpTK
10/13/13 vs. Jax.	1/0	W	1	0	1		0-0	0-0	0		0	0	0
<b>REG. SEASON TOTALS</b>	4 10	1-0	1	0	1		0-0	0-0	0		0	0	0

# BRONCOS PLAYER CAREER STATS VS. JACKSONVILLE

DEFENSIVE END BILLY WINN — vs. JACKSONVILLE											
	G/S	W-L	UT	Α	TT	S-Yds.	I-Yds.	PD	FF	FR	SpTK
12/1/13 vs. Jax.*	1/0	L	1	0	1	0-0	0-0	0	0	0	0
10/4/15 vs. Jax.^	1/0	W	0	0	0	0-0	0-0	0	0	0	0
12/13/15 at Jax.^	1/0	L	0	0	0	0-0	0-0	0	0	0	0
<b>REG. SEASON TOTALS</b>	3/0	2-1	1	0	1	0-0	0-0	0	0	0	0
* - w/Cleveland, ^India	napolis										

DEFENSIVE END DEREK WOLFE — vs. JACKSONVILLE												
	G/S	W-L	UT	Α	TT	S-Yds.	I-Yds.	PD	FF	FR	SpTK	
10/13/13 vs. Jax.	1/1	W	1	1	2	0-0	0-0	0	0	0	0	
<b>REG. SEASON TOTALS</b>	1/1	1-0	1	1	2	0-0	0-0	0	0	0	0	

## 2016 DENVER BRONCOS NUMERICAL ROSTER

No. Name	Updated: Nov. 29, 2016									2016	PAR	TICIPAT	TION
Part		Pos.	Ht.	Wt.	Age	Exp.	College	Hometown	How Acq.				
September   Per	4 Austin Davis	QB	6-2	221	27	5	Southern Mississippi	Meridian, Miss.	FA-'16	0	0	1	10
10	8 Brandon McManus	K	6-3	201	25	3	Temple	Lansdale, Pa.	T-'14	11	0	0	0
11   10   12   Paston Sprowner   Will   51   51   52   52   52   52   52   52	9 Riley Dixon	P	6-4	221	23	R	Syracuse	Blossvale, N.Y.	D7-'16	11	0	0	0
12 Pacco Nyrch   Call													
13   1   1   1   1   1   1   1   1   1													
14 Color Justimer	•						•						
15   March Recome   Will   6   22   22   23   4   Georgia   Marches Remin.   Fa-14   8   8   0   0   2   2   23   24   24   24   25   24   25   24   24													
15 Pember Fowler    Will   61	·							•					
23 Deponts beober   R8   S1   20   20   20   20   20   20   20   2							=	• •					
23 Department Recorder   88							=						
25 Charles Networt   S	•												
28 Bradley And Seward S													
29 Bradely Roby   Cal   5-11   194   24   3   00   0   1   3   0   0   0   1   1   1   3   0   0   0   1   1   1   1   0   0   0													
32 And Val Purks													
34 Mill Parks	31 Justin Simmons	S	6-2	202	23	R	Boston College	Manassas, Va.	D3-'16	8	0	0	3
35 Kaynow Nebsters	32 Andy Janovich	FB	6-1	238	23	R	Nebraska	Gretna, Neb.	D6a-'16	11	5	0	0
37   Supering Members   CB	34 Will Parks	S	6-1	194	22	R	Arizona	Philadelphia	D6b-'16	11	0	0	0
A3   Lonerso Doss	35 Kapri Bibbs	RB	5-11	203	23	2	Colorado State	Plainfield, III.	CFA-'14	11	0	0	0
42 Casey Freiter   S	36 Kayvon Webster	СВ	5-11	198	25	4	South Florida	Opa-locka, Fla.	D3-'13	9	0	0	2
AZ Casey Kreiter	37 Lorenzo Doss	СВ	5-11	187	22	2	Tulane	New Orleans	D5-'15	4	0	0	7
43 TL, Ward  45 Thomas Gafford  45 Thomas Gafford  15 6-62 250 33 3 9 Houston Houston FA-16 4 11 0 0 0 0 0 0 0 0 0 0 0 0 0 0 0 0 0	40 Juwan Thompson		5-11	225	24	3	Duke	Fairburn, Ga.		2			2
48 Thomas Gafford  15 6-2 250 24 3 Colorado State Baltimore, Md. CFA-'14 11 0 0 0 0 0  48 Shaquil Barrett  16 6-1 26 250 24 1 Nebraska  18 6-1 26 24 3 Okahoma  18 6-1 220 24 1 Nebraska  18 6-1 26 25 25 24 3 Secretary  19 15 Corey Nelson  18 6-1 26 25 25 24 3 Secretary  19 25 Corey Nelson  18 6-1 26 25 25 27 2 lowa  10 20 10 21 3 Secretary  20 24 3 Secretary  21 20 10 20 10 21 21 21 21 21 21 21 21 21 21 21 21 21	42 Casey Kreiter						lowa	DeWitt, Iowa		10	0		
AB Shaquil Barrett							-						
So Zaire Anderson   ILB													
ST TODE	·												
S2 Corey Nelson								·					
Same   Ferentz													
Sear Brandon Marshall   ILB   6-1   250   27   5   Nevada   Las Vegas   FA-13   10   10   0   1   1   1   1   1   1	·												
Shanne Ray								•					
SP   Dekoda Watson   OLB   G-2   240   28   7   Florida State   Alken, S.C.   UFA-'16   11   0   0   0   0   0   0   0   0								<del>-</del>					
Second Miller	•												
60 Connor McGovern 6 6 6-4 306 23 R Missouri 61 Matt Paradis 62 6-3 300 27 2 Boise State 63 Council, Idaho 63 Do-14 11 11 0 0 64 Matt Paradis 64 6-5 310 25 3 North Dakota State 65 Shoreview, Minn. 65 2 0 5 71 Donald Stephenson 7 6-6 312 28 5 Oklahoma 65 Shoreview, Minn. 67 6-6 312 28 5 Oklahoma 67 73 Russell Okung 7 6-6 312 28 7 Oklahoma 7 74 Tysambrailo 7 6-6 312 28 7 Oklahoma State 7 Norcross, Ga. 7 Norcross, Ga. 7 Norcross, Ga. 7 Paradis 7 Norcross, Ga. 8 Norcross, Ga. 8 Norcross, Ga. 8 Norcross, Ga. 8 Norcross, Ga. 9													
61 Matt Paradis C 6-3-3 300 27 2 8 Boise State Council, Idaho D6-14 11 11 10 0 0 1 70 Billy Turner G 6-5-3 310 25 3 North Dakota State Shoreview, Minn. W-16-16 7 6 0 2 2 0 5 7 1 Donald Stephenson T 6-6-3 312 28 5 Oklahoma Kansas City, Mo. UFA-16 7 6 0 2 2 73 Russell Okung T 6-5-3 310 28 7 Oklahoma Kansas City, Mo. UFA-16 7 6 0 2 2 73 Russell Okung T 6-5-3 310 28 7 Oklahoma Kansas City, Mo. UFA-16 11 11 0 0 0 7 74 Ty Sambrailo OL 6-5-3 315 24 2 Colorado State Richmond, Texas UFA-16 11 11 0 0 0 7 7 May Sambrailo OL 6-5-3 315 24 2 Colorado State Watsonville, Calif. D2-15 7 4 1 13 0 0 0 7 May Sambrailo OL 6-6-3 315 24 2 Colorado State Watsonville, Calif. D2-15 7 4 1 13 0 0 0 7 May Michael Schofield OL 6-6-6 301 26 3 Michigan Orland Park, III. D3-14 11 11 0 0 0 0 82 Jeff Heuerman TE 6-5-255 24 2 Ohio State Naples, Fla. D3-15 7 0 1 3 3 3 A.J. Detrby TE 6-5-255 25 25 2 Arkansas Iowa City, Iowa T-16 7 1 0 4 8 SVirgil Green TE 6-5-255 28 6 Newada Tulare, Calif. D7a-11 8 7 0 0 3 3 7 Jordan Taylor WR 6-5-250 24 1 Rice Denison, Texas CFA-15 11 0 0 0 0 88 Demarylus Thomas WR 6-3-209 28 7 Georgia Tech Montrose, Ga. D1a-10 11 11 0 0 0 0 9 3 Jared Crick DE 6-5-255 28 34 12 Troy Auburn, Ala. UFA-16 11 11 0 0 0 0 9 4 DeMarcus Ware OLB 6-4-285 27 5 Nebraska Cozad, Neb. UFA-16 11 11 0 0 0 0 1 9 4 DeMarcus Ware OLB 6-4-285 27 5 Nebraska Cozad, Neb. UFA-16 11 11 0 0 0 0 1 9 9 Adam Gotsis DE 6-4-287 24 R Georgia Tech Melbourne, Australia D2-16 11 0 0 0 0 1 1 0 0 0 0 0 0 0 0 0 0 0													
Till Donald Stephenson													
73 Russell Okung T 6-5 310 28 7 Oklahoma State Richmond, Texas UFA-'16 11 11 0 0 0 174 Ty Sambrailo OL 6-5 315 24 2 Colorado State Watsonville, Calif. D2-'15 7 4 1 3 3 76 Max Garcia G 6-4 309 25 25 Florida Norcross, Ga. D4-'15 11 11 0 0 0 79 Michael Schofield OL 6-6 301 26 3 Michigan Orland Park, III. D3-'14 11 11 0 0 0 82 Jeff Heuerman TE 6-5 255 24 2 Ohio State Naples, Fla. D3-'15 7 0 1 3 3 83 A.J. Derby TE 6-5 255 25 24 2 Ohio State Naples, Fla. D3-'15 7 0 1 3 3 83 A.J. Derby TE 6-5 255 25 25 2 Arkansas Iowa City, Iowa T-'16 7 1 0 4 8 59 Virgil Green TE 6-5 255 25 25 2 Arkansas Iowa City, Iowa T-'16 7 1 0 4 8 8 Demaryius Thomas WR 6-5 210 24 1 Rice Denison, Texas CFA-'15 11 0 0 0 2 S ylvester Williams NT 6-2 313 28 4 North Carolina Jefferson City, Mo. D1-'13 11 11 0 0 0 92 S ylvester Williams NT 6-2 313 28 4 North Carolina Jefferson City, Mo. D1-'13 11 11 0 0 0 93 Jared Crick DE 6-4 258 34 12 Troy Auburn, Ala. UFA-'16 11 11 0 0 0 95 Derek Wolfe DE 6-5 285 26 5 Cincinati Lisbon, Ohio D2-'12 10 10 0 1 97 Billy Winn DE 6-4 287 24 R Georgia Tech Melbourne, Australia D2-'16 11 0 0 0 0 0 0 0 0 0 0 0 0 0 0 0 0 0	70 Billy Turner	G	6-5	310	25	3	North Dakota State	Shoreview, Minn.	W-'16	5	2	0	5
74 Ty Sambrailo OL 6-5 315 24 2 Colorado State Watsonville, Calif. D2-'15 7 4 1 3 7 76 Max Garcia G 6-64 309 25 2 Florida Norcross, Ga. D4-'15 11 11 0 0 0 12 Michael Schofield OL 6-6 301 26 3 Michigan Orland Park, Ill. D3-'14 11 11 0 0 0 18 Jeff Heuerman TE 6-5 255 24 2 Ohio State Naples, Fla. D3-'15 7 0 1 3 83 A.J. Derby TE 6-5 255 24 2 Ohio State Naples, Fla. D3-'15 7 0 1 3 83 A.J. Derby TE 6-5 255 28 6 Nevada Tulare, Calif. D7a-'11 8 7 0 3 4 85 Virgil Green TE 6-5 255 28 6 Nevada Tulare, Calif. D7a-'11 8 7 0 3 3 87 Jordan Taylor WR 6-5 210 24 1 Rice Denison, Texas CFA-'15 11 0 0 0 0 88 Demaryius Thomas WR 6-3 229 28 7 Georgia Tech Montrose, Ga. D1a-'10 11 11 0 0 0 92 Sylwester Williams NT 6-2 313 28 4 North Carolina Jefferson City, Mo. D1-'13 11 11 0 0 0 93 Jared Crick DE 6-4 285 27 5 Nebraska Cozad, Neb. UFA-'16 11 11 0 0 0 94 DeMarcus Ware Ola 6-4 258 34 12 Troy Auburn, Ala. UFA-'14 6 4 0 5 95 Derek Wolfe DE 6-5 285 26 5 Cincinnati Lisbon, Ohio D2a-'12 10 10 0 1 1 97 Billy Winn DE 6-4 300 27 5 Boise State Las Vegas FA-'16 11 1 0 0 0 1 1 99 Adm Gotsis DE 6-4 287 24 R Georgia Tech Melbourne, Australia D2-'16 11 1 0 0 0 1 1 99 Adm Gotsis DE 6-4 287 24 W Georgia Tech Melbourne, Australia D2-'16 11 1 0 0 0 1 1 1 1 1 0 0 0 0 1 1 1 1	71 Donald Stephenson	Т	6-6	312	28	5	Oklahoma	Kansas City, Mo.	UFA-'16	7	6	0	2
76 Max Garcia         G         6-4         309         25         2         Florida         Norcross, Ga.         D4-¹15         11         11         0         0           79 Michael Schofield         OL         6-6         301         26         3         Michigan         Orland Park, III.         D3-¹14         11         11         0         0           82 Jeff Heuerman         TE         6-5         255         24         2         Ohio State         Naples, Fia.         D3-¹15         7         0         1         3           83 J.J Derby         TE         6-5         255         25         2         Arkansas         lowa City, Iowa         T-¹16         7         1         0         4           85 Virgil Green         TE         6-5         255         25         2         Arkansas         Lowa City, Iowa         T-¹16         7         1         0         0           88 Demarylus Thomas         WR         6-3         229         28         7         Georgia Tech         Montrose, Ga.         D1a-¹10         11         11         0         0           92 Sylvester Williams         NT         6-2         285         2         7         5 </td <td>73 Russell Okung</td> <td>Т</td> <td>6-5</td> <td>310</td> <td>28</td> <td>7</td> <td>Oklahoma State</td> <td>Richmond, Texas</td> <td>UFA-'16</td> <td>11</td> <td>11</td> <td>0</td> <td>0</td>	73 Russell Okung	Т	6-5	310	28	7	Oklahoma State	Richmond, Texas	UFA-'16	11	11	0	0
79 Michael Schofield         OL         6-6         301         26         3         Michigan         Orland Park, III.         D3-'14         11         11         0         0           82 Jeff Heuerman         TE         6-5         255         24         2         Ohio State         Naples, Fla.         D3-'15         7         0         1         3           83 A.J. Derby         TE         6-5         255         25         2         Arkansas         Iowa City, Iowa         T-'16         7         1         0         4           85 Virgil Green         TE         6-5         255         28         6         Nevada         Tulare, Calif.         D7a-'11         8         7         0         3           88 Demarylus Thomas         WR         6-3         229         28         7         Georgia Tech         Montrose, Ga.         D1a-'10         11         11         0         0           92 Sylvester Williams         NT         6-2         285         34         12         Troy         Auburn, Ala.         UFA-'16         11         11         0         0           94 DeMarcus Ware         OLB         6-4         285         25         5 <td< td=""><td>74 Ty Sambrailo</td><td>OL</td><td>6-5</td><td>315</td><td>24</td><td>2</td><td>Colorado State</td><td>Watsonville, Calif.</td><td>D2-'15</td><td>7</td><td>4</td><td>1</td><td>3</td></td<>	74 Ty Sambrailo	OL	6-5	315	24	2	Colorado State	Watsonville, Calif.	D2-'15	7	4	1	3
82 Jeff Heuerman TE 6-5 255 24 2 0 Ohio State Naples, Fla. D3-'15 7 0 1 3 83 AJ. Derby TE 6-5 255 25 2 Arkansas lowa City, Iowa T-'16 7 1 0 4 85 Virgil Green TE 6-5 255 28 6 Nevada Tulare, Calif. D7a-'11 8 7 0 3 87 Jordan Taylor WR 6-5 210 24 1 Rice Denison, Texas CFA-'15 11 0 0 0 0 88 Demaryjus Thomas WR 6-5 210 24 1 Rice Denison, Texas CFA-'15 11 0 0 0 0 92 Sylvester Williams NT 6-2 313 28 4 North Carolina Jefferson City, Mo. D1-'13 11 11 0 0 0 93 Jared Crick DE 6-4 285 27 5 Nebraska Cozad, Neb. UFA-'16 11 11 0 0 0 94 DeMarcus Ware OLB 6-4 258 34 12 Troy Auburn, Ala. UFA-'16 11 11 0 0 0 99 Abe Marcus Ware DE 6-5 285 26 5 Cincinnati Lisbon, Ohio D2a-'12 10 10 0 1 1 97 Billy Winn DE 6-4 300 27 5 Boise State Las Vegas FA-'16 11 1 0 0 0 0 1 1 1 1 1 0 0 0 0 0 0 0	76 Max Garcia	G	6-4	309	25	2	Florida	Norcross, Ga.	D4-'15	11	11	0	0
83 A.J. Derby TE 6-5 255 25 2 Arkansas lowa City, lowa T-'16 7 1 0 4 85 Virgil Green TE 6-5 255 28 6 Nevada Tulare, Calif. D7a-'11 8 7 0 3 87 Jordan Taylor WR 6-5 210 24 1 Rice Denison, Texas CFA-'15 11 0 0 0 0 0 88 Demaryius Thomas WR 6-3 229 28 7 Georgia Tech Montrose, Ga. D1a-'10 11 11 0 0 0 92 Sylvester Williams NT 6-2 313 28 4 North Carolina Jefferson City, Mo. D1-'13 11 11 0 0 0 93 Jared Crick DE 6-4 285 27 5 Nebraska Cozad, Neb. UFA-'16 11 11 0 0 0 94 DeMarcus Ware OLB 6-4 258 34 12 Troy Auburn, Ala. UFA-'16 11 11 0 0 0 5 5 Derek Wolfe DE 6-5 285 26 5 Cincinnati Lisbon, Ohio D2a-'12 10 10 0 1 1 97 Billy Winn DE 6-4 300 27 5 Boise State Las Vegas FA-'16 11 1 0 0 0 0 1 1 0 0 0 1 0 0 1 0 0 0 0	79 Michael Schofield	OL	6-6	301	26	3	Michigan	Orland Park, III.	D3-'14	11	11	0	0
85 Virgil Green TE 6-5 255 28 6 Nevada Tulare, Calif. D7a-'11 8 7 0 3 87 Jordan Taylor WR 6-5 210 24 1 Rice Denison, Texas CFA-'15 11 0 0 0 0 88 Demaryius Thomas WR 6-3 229 28 7 Georgia Tech Montrose, Ga. D1a-'10 11 11 0 0 0 92 Sylvester Williams NT 6-2 313 28 4 North Carolina Jefferson City, Mo. D1-'13 11 11 0 0 0 93 Jared Crick DE 6-4 285 27 5 Nebraska Cozad, Neb. UFA-'16 11 11 0 0 0 94 DeMarcus Ware OLB 6-4 285 27 5 Nebraska Cozad, Neb. UFA-'16 11 11 0 0 0 94 DeMarcus Ware OLB 6-4 285 26 5 Cincinnati Lisbon, Ohio D2a-'12 10 10 0 1 1 97 Billy Winn DE 6-4 285 26 5 Cincinnati Lisbon, Ohio D2a-'12 10 10 0 1 1 99 Adm Gotsis DE 6-4 287 24 R Georgia Tech Melbourne, Australia D2-'16 11 1 0 0 0 1 1 0 0 0 1 1 0 0 0 1 1 0 0 0 1 1 0 0 0 1 1 0	82 Jeff Heuerman	TE	6-5	255	24		Ohio State	Naples, Fla.	D3-'15				3
87 Jordan Taylor         WR         6-5         210         24         1         Rice         Denison, Texas         CFA-¹15         11         0         0         0           88 Demaryius Thomas         WR         6-3         229         28         7         Georgia Tech         Montrose, Ga.         D1a-¹10         11         11         0         0           92 Sylvester Williams         NT         6-2         313         28         4         North Carolina         Jefferson City, Mo.         D1-¹13         11         11         0         0         0           93 Jared Crick         DE         6-4         285         27         5         Nebraska         Cozad, Neb.         UFA-¹16         11         11         0         0           94 DeMarcus Ware         OLB         6-4         285         26         5         Cincinnati         Lisbon, Ohio         D2-¹16         11         1         0         0         1           95 Derek Wolfe         DE         6-4         287         24         R         Georgia Tech         Melbourne, Australia         D2-¹16         11         0         0         0           99 Adam Gotis         DE         6-8         287 <td>·</td> <td></td> <td></td> <td></td> <td></td> <td></td> <td></td> <td>•</td> <td></td> <td></td> <td></td> <td></td> <td></td>	·							•					
88 Demaryius Thomas WR 6-3 229 28 7 Georgia Tech Montrose, Ga. D1a-'10 11 11 0 0 0 92 Sylvester Williams NT 6-2 313 28 4 North Carolina Jefferson City, Mo. D1-'13 11 11 0 0 0 93 Jared Crick DE 6-4 285 27 5 Nebraska Cozad, Neb. UFA-'16 11 11 0 0 0 94 DeMarcus Ware OLB 6-4 258 34 12 Troy Auburn, Ala. UFA-'14 6 4 0 5 95 Derek Wolfe DE 6-5 285 26 5 Cincinnati Lisbon, Ohio D2a-'12 10 10 0 1 97 Billy Winn DE 6-4 300 27 5 Boise State Las Vegas FA-'16 11 1 0 0 0 99 Adam Gotsis DE 6-4 287 24 R Georgia Tech Melbourne, Australia D2-'16 11 0 0 0 0 1 1 1 1 1 0 0 0 1 1 1 1 1													
92 Sylvester Williams NT 6-2 313 28 4 North Carolina Jefferson City, Mo. D1-'13 11 11 0 0 0 93 Jared Crick DE 6-4 285 27 5 Nebraska Cozad, Neb. UFA-'16 11 11 0 0 0 94 DeMarcus Ware OLB 6-4 288 34 12 Troy Auburn, Ala. UFA-'14 6 4 0 5 95 Derek Wolfe DE 6-5 285 26 5 Cincinnati Lisbon, Ohio D2a-'12 10 10 0 1 97 Billy Winn DE 6-4 300 27 5 Boise State Las Vegas FA-'16 11 1 0 0 0 0 1 1 97 Billy Winn DE 6-4 287 24 R Georgia Tech Melbourne, Australia D2-'16 11 0 0 0 0 1 1 0 0 0 1 1 0 0 0 1 1 0 0 0 1 1 0 0 0 1 1 0 0 0 1 1 0 0 0 1 1 0 0 0 1 1 0 0 0 1 1 0 0 0 1 1 0 0 0 1 1 0 0 0 1 1 0 0 0 1 1 0 0 0 1 1 0 0 0 1 0 0 1 0 0 1 0 0 1 0 0 1 0 0 1 0 0 1 0 0 1 0 0 1 0 0 1 0 0 1 0 0 1 0 0 1 0 0 1 0 0 1 0 0 1 0 0 1 0 0 0 1 0 0 0 1 0 0 0 1 0 0 0 1 0 0 0 1 0													
93 Jared Crick  DE 6-4 285 27 5 Nebraska  Cozad, Neb.  UFA-'16  11 11 0 0  94 DeMarcus Ware  OLB 6-4 258 34 12 Troy  Auburn, Ala.  UFA-'14  6 4 0 5  95 Derek Wolfe  DE 6-5 285 26 5 Cincinnati  Lisbon, Ohio  D2a-'12  10 10 0 1  97 Billy Winn  DE 6-4 300 27 5 Boise State  Las Vegas  FA-'16  11 1 0 0  0 0  0 1  NUNED RESERVE  22 C.J. Anderson  RB 5-8 224 25 4 California  Vallejo, Calif.  CFA-'13  FA-'15  O 0 0  0 0  0 0  0 0  0 0  0 0  0 0	•						<del>-</del>						
94 DeMarcus Ware OLB 6-4 258 34 12 Troy Auburn, Ala. UFA-'14 6 4 0 5 95 Derek Wolfe DE 6-5 285 26 5 Cincinnati Lisbon, Ohio D2a-'12 10 10 0 1 97 Billy Winn DE 6-4 300 27 5 Boise State Las Vegas FA-'16 11 1 0 0 0 11 0 0 0 1 99 Adam Gotsis DE 6-4 287 24 R Georgia Tech Melbourne, Australia D2-'16 11 0 0 0 0 1 1NJURED RESERVE  22 C.J. Anderson RB 5-8 224 25 4 California C7G 6-2 310 26 4 Utah Oceanside, Calif. W-'15 0 0 0 0 0 0 0 0 0 0 0 0 0 0 0 0 0 0 0	•												
95 Derek Wolfe  DE 6-5 285 26 5 Cincinnati  Lisbon, Ohio  D2a-'12  10 10 0 1  97 Billy Winn  DE 6-4 300 27 5 Boise State  Las Vegas  FA-'16  11 1 0 0  99 Adam Gotsis  DE 6-4 287 24 R Georgia Tech  Melbourne, Australia  D2-'16  11 0 0  0  INJURED RESERVE  22 C.J. Anderson  RB 5-8 224 25 4 California  Vallejo, Calif.  CFA-'13 7 7 0 0  67 Sam Brenner  C/G 6-2 310 26 4 Utah  Oceanside, Calif.  W-'15 0 0 0 0  0 VAICH Will, S.C.  FA-'15 0 0 0 0  0 VAICH Will, S.C.  FA-'15 0 0 0 0  0 VAICH Will, S.C.  FA-'15 0 0 0 0  0 VAICH Will, S.C.  FA-'15 0 0 0 0 0  0 VAICH Will, S.C.  FA-'16 0 0 0 0 0  0 VAICH WILL,													
97 Billy Winn DE 6-4 300 27 5 Boise State Las Vegas FA-'16 11 1 0 0 0 99 Adam Gotsis DE 6-4 287 24 R Georgia Tech Melbourne, Australia D2-'16 11 0 0 0 0 1							•						
99 Adam Gotsis DE 6-4 287 24 R Georgia Tech Melbourne, Australia D2-'16 11 0 0 0  NURED RESERVE  22 C.J. Anderson RB 5-8 224 25 4 California Vallejo, Calif. CFA-'13 7 7 0 0 67 Sam Brenner C/G 6-2 310 26 4 Utah Oceanside, Calif. W-'15 0 0 0 0 0 96 Vance Walker DE 6-2 305 29 8 Georgia Tech Fort Mill, S.C. FA-'15 0 0 0 0 0 PRACTICE SQUAD  19 Kalif Raymond WR 5-9 160 22 R College of the Holy Cross A zusa Pacific Los Angeles FA-'16 0 0 0 0 0 38 Terrell Watson RB 6-1 240 23 1 Azusa Pacific Los Angeles FA-'16 0 0 0 0 0 39 Taurean Nixon CB 5-10 187 25 2 Tulane Baton Rouge, La. D7b-'15 1 0 0 1 0 1 49 Quentin Gause LB 6-0 243 24 R Rutgers Rochester, N.Y. FA-'16 0 0 0 0 0 59 Vontarrius Dora OLB 6-4 256 24 R Louisiana Tech West Monroe, La. CFA-'16 0 0 0 0 0 0 0 0 0 0 0 0 0 0 0 0 0 0 0													
NUMBED RESERVE   22 C.J. Anderson   RB   5-8   224   25   4   California   Vallejo, Calif.   CFA-'13   7   7   0   0   0   67 Sam Brenner   C/G   6-2   310   26   4   Utah   Oceanside, Calif.   W-'15   0   0   0   0   0   96 Vance Walker   DE   6-2   305   29   8   Georgia Tech   Fort Mill, S.C.   FA-'15   0   0   0   0   0   0   0   0   0													
67 Sam Brenner C/G 6-2 310 26 4 Utah Oceanside, Calif. W-'15 0 0 0 0 0 96 Vance Walker DE 6-2 305 29 8 Georgia Tech Fort Mill, S.C. FA-'15 0 0 0 0 0 PRACTICE SQUAD  19 Kalif Raymond WR 5-9 160 22 R College of the Holy Cross Lawrencville, Ga. CFA-'16 0 0 0 0 0 38 Terrell Watson RB 6-1 240 23 1 Azusa Pacific Los Angeles FA-'16 0 0 0 0 0 1 49 Quentin Gause LB 6-0 243 24 R Rutgers Rochester, N.Y. FA-'16 0 0 0 0 0 55 Dillon Day C 6-4 299 25 1 Mississippi State West Monroe, La. CFA-'15 0 0 0 0 0 0 0 0 0 0 0 0 0 0 0 0 0 0 0								· · · · · · · · · · · · · · · · · · ·					
67 Sam Brenner C/G 6-2 310 26 4 Utah Oceanside, Calif. W-'15 0 0 0 0 0 96 Vance Walker DE 6-2 305 29 8 Georgia Tech Fort Mill, S.C. FA-'15 0 0 0 0 0 PRACTICE SQUAD  19 Kalif Raymond WR 5-9 160 22 R College of the Holy Cross Lawrencville, Ga. CFA-'16 0 0 0 0 0 38 Terrell Watson RB 6-1 240 23 1 Azusa Pacific Los Angeles FA-'16 0 0 0 0 0 1 49 Quentin Gause LB 6-0 243 24 R Rutgers Rochester, N.Y. FA-'16 0 0 0 0 0 55 Dillon Day C 6-4 299 25 1 Mississippi State West Monroe, La. CFA-'15 0 0 0 0 0 0 0 0 0 0 0 0 0 0 0 0 0 0 0	22 C.J. Anderson	RB	5-8	224	25	4	California	Vallejo, Calif.	CFA-'13	7	7	0	0
PRACTICE SQUAD  19 Kalif Raymond WR 5-9 160 22 R College of the Holy Cross Lawrencville, Ga. CFA-'16 0 0 0 0 0 38 Terrell Watson RB 6-1 240 23 1 Azusa Pacific Los Angeles FA-'16 0 0 0 0 0 1 4 49 Quentin Gause LB 6-0 243 24 R Rutgers Rochester, N.Y. FA-'16 0 0 0 0 0 0 5 5 Dillon Day C 6-4 299 25 1 Mississippi State West Monroe, La. CFA-'15 0 0 0 0 0 0 5 9 Vontarrius Dora OLB 6-4 256 24 R Louisiana Tech West Point, Miss. CFA-'16 0 0 0 0 0 0 0 0 0 0 0 0 0 0 0 0 0 0 0	67 Sam Brenner	C/G	6-2	310	26	4	Utah			0	0	0	0
19 Kalif Raymond         WR         5-9         160         22         R         College of the Holy Cross         Lawrencville, Ga.         CFA-'16         0         0         0         0           38 Terrell Watson         RB         6-1         240         23         1         Azusa Pacific         Los Angeles         FA-'16         0         0         0         0           39 Taurean Nixon         CB         5-10         187         25         2         Tulane         Baton Rouge, La.         D7b-'15         1         0         0         1           49 Quentin Gause         LB         6-0         243         24         R         Rutgers         Rochester, N.Y.         FA-'16         0	96 Vance Walker	DE	6-2	305	29	8	Georgia Tech	Fort Mill, S.C.	FA-'15	0	0	0	0
38 Terrell Watson         RB         6-1         240         23         1         Azusa Pacific         Los Angeles         FA-'16         0         0         0         0           39 Taurean Nixon         CB         5-10         187         25         2         Tulane         Baton Rouge, La.         D7b-'15         1         0         0         1           49 Quentin Gause         LB         6-0         243         24         R         Rutgers         Rochester, N.Y.         FA-'16         0 <td< td=""><td>PRACTICE SQUAD</td><td></td><td></td><td></td><td></td><td></td><td></td><td></td><td></td><td></td><td></td><td></td><td></td></td<>	PRACTICE SQUAD												
39 Taurean Nixon CB 5-10 187 25 2 Tulane Baton Rouge, La. D7b-'15 1 0 0 1 49 Quentin Gause LB 6-0 243 24 R Rutgers Rochester, N.Y. FA-'16 0 0 0 0 55 Dillon Day C 6-4 299 25 1 Mississippi State West Monroe, La. CFA-'15 0 0 0 0 59 Vontarrius Dora OLB 6-4 256 24 R Louisiana Tech West Point, Miss. CFA-'16 0 0 0 0 64 Justin Murray T 6-5 304 23 R Cincinnati Cincinnati, Ohio CFA-'16 0 0 0 0 81 Steven Scheu TE 6-5 255 24 R Vanderbilt Greenvile, S.C. FA-'16 0 0 0 0 84 Henry Krieger-Coble TE 6-4 248 24 R lowa Mount Pleasant, Iowa CFA-'16 0 0 0 0 90 Kyle Peko NT 6-1 305 23 R Oregon State La Habra, Calif. CFA-'16 0 0 0 0 2	19 Kalif Raymond	WR	5-9	160	22	R	College of the Holy Cross	Lawrencville, Ga.	CFA-'16	0	0	0	0
49 Quentin Gause         LB         6-0         243         24         R         Rutgers         Rochester, N.Y.         FA-'16         0         0         0         0           55 Dillon Day         C         6-4         299         25         1         Mississippi State         West Monroe, La.         CFA-'15         0 <td>38 Terrell Watson</td> <td>RB</td> <td>6-1</td> <td>240</td> <td>23</td> <td>1</td> <td>Azusa Pacific</td> <td>Los Angeles</td> <td>FA-'16</td> <td>0</td> <td>0</td> <td>0</td> <td>0</td>	38 Terrell Watson	RB	6-1	240	23	1	Azusa Pacific	Los Angeles	FA-'16	0	0	0	0
55 Dillon Day         C         6-4         299         25         1         Mississippi State         West Monroe, La.         CFA-'15         0         0         0         0           59 Vontarrius Dora         OLB         6-4         256         24         R         Louisiana Tech         West Point, Miss.         CFA-'16         0	39 Taurean Nixon	СВ	5-10	187	25	2	Tulane	Baton Rouge, La.	D7b-'15	1	0	0	1
59 Vontarrius Dora         OLB         6-4         256         24         R         Louisiana Tech         West Point, Miss.         CFA-'16         0         0         0         0           64 Justin Murray         T         6-5         304         23         R         Cincinnati         Cincinnati, Ohio         CFA-'16         0         0         0         0           81 Steven Scheu         TE         6-5         255         24         R         Vanderbilt         Greenvile, S.C.         FA-'16         0         0         0         0           84 Henry Krieger-Coble         TE         6-4         248         24         R         Iowa         Mount Pleasant, Iowa         CFA-'16         0         0         0         0           90 Kyle Peko         NT         6-1         305         23         R         Oregon State         La Habra, Calif.         CFA-'16         0         0         0         0         2	49 Quentin Gause		6-0	243	24		Rutgers	Rochester, N.Y.	FA-'16				
64 Justin Murray         T         6-5         304         23         R         Cincinnati         Cincinnati, Ohio         CFA-'16         0         0         0           81 Steven Scheu         TE         6-5         255         24         R         Vanderbilt         Greenvile, S.C.         FA-'16         0         0         0         0           84 Henry Krieger-Coble         TE         6-4         248         24         R         Iowa         Mount Pleasant, Iowa         CFA-'16         0         0         0         0           90 Kyle Peko         NT         6-1         305         23         R         Oregon State         La Habra, Calif.         CFA-'16         0         0         0         0         2	•												
81 Steven Scheu       TE       6-5       255       24       R       Vanderbilt       Greenvile, S.C.       FA-'16       0       0       0       0         84 Henry Krieger-Coble       TE       6-4       248       24       R       lowa       Mount Pleasant, lowa       CFA-'16       0       0       0       0         90 Kyle Peko       NT       6-1       305       23       R       Oregon State       La Habra, Calif.       CFA-'16       0       0       0       2													
84 Henry Krieger-Coble       TE       6-4       248       24       R       Iowa       Mount Pleasant, Iowa       CFA-'16       0       0       0       0         90 Kyle Peko       NT       6-1       305       23       R       Oregon State       La Habra, Calif.       CFA-'16       0       0       0       2	•												
90 Kyle Peko NT 6-1 305 23 R Oregon State La Habra, Calif. CFA-'16 0 0 0 2													
· · · · · · · · · · · · · · · · · · ·													
	50 kyle reku	IN I	0-1	505	23	r.		La Navia, Calli.	CLW- 10	U	U	U	2

Gary Kubiak - Head Coach; Rick Dennison - Offensive Coordinator; Wade Phillips - Defensive Coordinator; Joe DeCamillis - Special Teams Coordinator; Clancy Barone - Offensive Line; Chris Beake - Defensive Assistant/Defensive Line; Samson Brown - Assistant Secondary; Tony Coaxum - Assistant Special Teams; James Cregg - Assistant Offensive Line; Mike Eubanks - Assistant Strength and Conditioning; Reggie Herring - Linebackers; Greg Knapp - Quarterbacks/Passing Game Coordinator; Bill Kollar - Defensive Line; Klint Kubiak - Offensive Assistant/QBs; Anthony Lomando - Assistant Strength & Conditioning; Dennis Love - Assistant Strength & Conditioning; Marc Lubick - Assistant Wide Receivers; Fred Pagac - Outside Linebackers; Brian Pariani - Tight Ends; Luke Richesson - Strength & Conditioning; Eric Studesville - Running Backs; Tyke Tolbert - Wide Receivers; Joe Woods - Defensive Backs

## 2016 DENVER BRONCOS ALPHABETICAL ROSTER

Updated: Nov. 29, 2016									2016	PAR	TICIPAT	TION
No. Name	Pos.	Ht.	Wt.	Age	Exp.	College	Hometown	How Acq.	GP	GS	DNP	INA
50 Anderson, Zaire	ILB	5-11	220	24	1	Nebraska	Philadelphia	CFA-'15	11	0	0	0
48 Barrett, Shaquil	OLB	6-2	250	24	3	Colorado State	Baltimore, Md.	CFA-'14	11	0	0	0
35 Bibbs, Kapri	RB	5-11	203	23	2	Colorado State	Plainfield, III.	CFA-'14	11	0	0	0
23 Booker, Devontae	RB	5-11	219	24	R	Utah	Sacramento, Calif.	D4-'16	11	4	0	0
15 Brown. Marlon	WR	6-5	214	25	4	Georgia	Memphis, Tenn.	FA-'16	0	0	0	1
93 Crick, Jared	DE	6-4	285	27	5	Nebraska	Cozad, Neb.	UFA-'16	11	11	0	0
4 Davis, Austin	QB	6-2	221	27	5	Southern Mississippi	Meridian, Miss.	FA-'16	0	0	1	10
51 Davis, Todd	ILB	6-1	230	24	3	Sacramento State	Lancaster, Calif.	W-'14	11	11	0	0
83 Derby, A.J.	TE	6-5	255	25	2	Arkansas	Iowa City, Iowa	T-'16	7	1	0	4
9 Dixon, Riley	P	6-4	221	23	R	Syracuse	Blossvale, N.Y.	D7-'16	11	0	0	0
37 Doss, Lorenzo	CB	5-11	187	22	2	Tulane	New Orleans	D5-'15	4	0	0	7
53 Ferentz, James	C	6-2	285	27	2	lowa	lowa City, Iowa	W-'15 CFA-'14	3	0	8	0
16 Fowler, Bennie	WR	6-1 6-2	212	25 33	2 9	Michigan State	Bloomfield, Mich.	CFA- 14 FA-'16	9	0	0	2
45 Gafford, Thomas 76 Garcia, Max	LS G	6-4	250 309	33 25	2	Houston Florida	Houston Norcross, Ga.	D4-'15	1 11	0 11	0	0
99 Gotsis, Adam	DE	6-4	287	24	R	Georgia Tech	Melbourne, Australia	D2-'16	11	0	0	0
85 Green, Virgil	TE	6-5	255	28	6	Nevada	Tulare, Calif.	D7a-'11	8	7	0	3
25 Harris Jr., Chris	CB	5-10	199	27	5	Kansas	Bixby, Okla.	CFA-'11	11	11	0	0
82 Heuerman, Jeff	TE	6-5	255	24	2	Ohio State	Naples, Fla.	D3-'15	7	0	1	3
32 Janovich, Andy	FB	6-1	238	23	R	Nebraska	Gretna, Neb.	D6a-'16	11	5	0	0
42 Kreiter, Casey	LS	6-1	250	26	1	Iowa	DeWitt, Iowa	FA-'16	10	0	0	1
14 Latimer, Cody	WR	6-2	215	24	3	Indiana	Dayton, Ohio	D2-'14	7	1	0	4
12 Lynch, Paxton	QB	6-7	244	22	R	Memphis	San Antonio	D1-'16	2	1	9	0
54 Marshall, Brandon	ILB	6-1	250	27	5	Nevada	Las Vegas	FA-'13	10	10	0	1
60 McGovern, Connor	G	6-4	306	23	R	Missouri	Fargo, N.D.	D5-'16	0	0	0	11
8 McManus, Brandon	K	6-3	201	25	3	Temple	Lansdale, Pa.	T-'14	11	0	0	0
58 Miller, Von	OLB	6-3	250	27	6	Texas A&M	DeSoto, Texas	D1-'11	11	11	0	0
52 Nelson, Corey	ILB	6-1	226	24	3	Oklahoma	Dallas	D7-'14	11	1	0	0
11 Norwood, Jordan	WR	5-11	180	30	7	Penn State	State College, Pa.	FA-'14	11	5	0	0
73 Okung, Russell	Т	6-5	310	28	7	Oklahoma State	Richmond, Texas	UFA-'16	11	11	0	0
61 Paradis, Matt	С	6-3	300	27	2	Boise State	Council, Idaho	D6-'14	11	11	0	0
34 Parks, Will	S	6-1	194	22	R	Arizona	Philadelphia	D6b-'16	11	0	0	0
56 Ray, Shane	OLB	6-3	245	23	2	Missouri	Shawnee Mission, Kan.	D1-'15	11	7	0	0
29 Roby, Bradley	СВ	5-11	194	24	3	Ohio State	Suwanee, Ga.	D1-'14	11	3	0	0
74 Sambrailo, Ty	OL	6-5	315	24	2	Colorado State	Watsonville, Calif.	D2-'15	7	4	1	3
10 Sanders, Emmanuel	WR	5-11	180	29	7	Southern Methodist	Bellville, Texas	UFA-'14	11	11	0	0
79 Schofield, Michael	OL	6-6	301	26	3	Michigan	Orland Park, III.	D3-'14	11	11	0	0
13 Siemian, Trevor	QB	6-3	220	24	2	Northwestern	Windermere, Fla.	D7a-'15	10	10	0	1
31 Simmons, Justin	S	6-2	202	23	R	Boston College	Manassas, Va.	D3-'16	8	0	0	3
71 Stephenson, Donald	Т	6-6	312	28	5	Oklahoma	Kansas City, Mo.	UFA-'16	8	7	0	3
26 Stewart, Darian	S	5-11	214	28	7	South Carolina	Huntsville, Ala.	UFA-'15	11	11	0	0
21 Talib, Aqib	СВ	6-1	205	30	9	Kansas	Richardson, Texas	UFA-'14	8	8	0	3
87 Taylor, Jordan	WR	6-5	210	24	1	Rice	Sherman, Texas	CFA-'15	11	0	0	0
88 Thomas, Demaryius	WR	6-3	229	28	7	Georgia Tech	Montrose, Ga.	D1a-'10	11	11	0	0
40 Thompson, Juwan	RB	5-11	225	24	3	Duke	Fairburn, Ga.	CFA-'14	2	0	0	2
70 Turner, Billy	G	6-5	310	25	3	North Dakota State	Shoreview, Minn.	W-'16	5	2	0	5
43 Ward, T.J.	S	5-10	200	29	7	Oregon	Concord, Calif.	UFA-'14	11	11	0	0
94 Ware, DeMarcus	OLB	6-4	258	34	12	Troy	Auburn, Ala.	UFA-'14	6	4	0	5
57 Watson, Dekoda	OLB	6-2	240	28	7	Florida State	Aiken, S.C.	UFA-'16	11	0	0	0
36 Webster, Kayvon	CB	5-11	198	25	4	South Florida	Opa-locka, Fla.	D3-'13	9	0	0	2
92 Williams, Sylvester	NT	6-2	313	28	4	North Carolina	Jefferson City, Mo.	D1-'13	11	11	0	0
97 Winn, Billy	DE	6-4	300	27	5	Boise State	Las Vegas	FA-'16	11	0	0	0
95 Wolfe, Derek	DE	6-5	285	26	5	Cincinnati	Lisbon, Ohio	D2a-'12	11	11	0	0
INJURED RESERVE												
22 Anderson, C.J.	RB	5-8	224	25	4	California	Vallejo, Calif.	CFA-'13	7	7	0	0
67 Brenner, Sam	C/G	6-2	310	26	4	Utah	Oceanside, Calif.	W-'15	0	0	0	0
96 Walker, Vance	DE	6-2	305	29	8	Georgia Tech	Fort Mill, S.C.	FA-'15	0	0	0	0
PRACTICE SQUAD												
55 Day, Dillon	C	6-4	299	25	1	Mississippi State	West Monroe, La.	CFA-'15	0	0	0	0
59 Dora, Vontarrius	OLB	6-4	256	24	R	Louisiana Tech	West Point, Miss.	CFA-'16	0	0	0	0
49 Gause, Quinton	LB	6-0	243	24	R	Rutgers	Rochester, N.Y.	FA-'16	0	0	0	0
84 Krieger-Coble, Henry	TE _	6-4	248	24	R	lowa	Mount Pleasant, Iowa	CFA-'16	0	0	0	0
64 Murray, Justin	T	6-5	304	23	R	Cincinnati	Cincinnati, Ohio	CFA-'16	0	0	0	0
39 Nixon, Taurean	CB	5-10	187	25	2	Tulane	Baton Rouge, La.	D7b-'15	1	0	0	1
90 Peko, Kyle	NT	6-1	305	23	R	Oregon State	La Habra, Calif.	CFA-'16	0	0	0	2
19 Raymond, Kalif	WR	5-9	160	22	R	College of the Holy Cross	Lawrencville, Ga.	CFA-'16	0	0	0	0
81 Scheu, Steven	TE	6-5	255	24	R	Vanderbilt	Greenvile, S.C.	FA-'16	0	0	0	0
38 Watson, Terrell	RB	6-1	240	23	1	Azusa Pacific  COACHING STAFF	Los Angeles	FA-'16	0	0	0	0

#### COACHING STAFF

Gary Kubiak - Head Coach; Rick Dennison - Offensive Coordinator; Wade Phillips - Defensive Coordinator; Joe DeCamillis - Special Teams Coordinator; Clancy Barone - Offensive Line; Chris Beake - Defensive Assistant/Defensive Line; Samson Brown - Assistant Secondary; Tony Coaxum - Assistant Special Teams; James Cregg - Assistant Offensive Line; Mike Eubanks - Assistant Strength and Conditioning; Reggie Herring - Linebackers; Greg Knapp - Quarterbacks/Passing Game Coordinator; Bill Kollar - Defensive Line; Klint Kubiak - Offensive Assistant/QBs; Anthony Lomando - Assistant Strength & Conditioning; Dennis Love - Assistant Strength & Conditioning; Marc Lubick - Assistant Wide Receivers; Fred Pagac - Outside Linebackers; Brian Pariani - Tight Ends; Luke Richesson - Strength & Conditioning; Eric Studesville - Running Backs; Tyke Tolbert - Wide Receivers; Joe Woods - Defensive Backs

## 2016 DENVER BRONCOS POSITION-BY-POSITION ROSTER

Updated: Nov. 29, 2016

OFFENSE							DEFENSE						
QUARTERBACKS (3)							DEFENSIVE LINE (5)						
No. Name	Pos.	Ht.	Wt.	Age	Exp.	College	No. Name	Pos.	Ht.	Wt.	Age	Exp.	College
4 Davis, Austin	QB	6-2	221	27	5	Southern Mississippi	93 Crick, Jared	DE	6-4	285	27	5	Nebraska
12 Lynch, Paxton	QB	6-7	245	22	R	Memphis	99 Gotsis, Adam	DE	6-5	282	24	R	Georgia Tech
13 Siemian, Trevor	QB	6-3	220	24	2	Northwestern	92 Williams, Sylvester	NT	6-2	313	28	4	North Carolina
							97 Winn, Billy	DE	6-4	300	27	5	Boise State
RUNNING BACKS (4)							95 Wolfe, Derek	DE	6-5	285	26	5	Cincinnati
No. Name	Pos.	Ht.	Wt.	Age	Exp.	College	<u></u>						
35 Bibbs, Kapri	RB	5-11	203	23	2	Colorado State	LINEBACKERS (9)						
23 Booker, Devontae	RB	5-11	212	24	R	Utah	No. Name	Pos.	Ht.	Wt.	Age	Ехр.	College
32 Janovich, Andy	FB	6-1	225	23	R	Nebraska	50 Anderson, Zaire	ILB	5-11	220	24	1	Nebraska
40 Thompson, Juwan	RB	5-11	225	116	3	Duke	48 Barrett, Shaquil	OLB	6-2	250	24	3	Colorado State
							51 Davis, Todd	ILB	6-1	230	24	3	Sacramento State
WIDE RECEIVERS (7)							54 Marshall, Brandon	ILB	6-1	250	27	5	Nevada
No. Name	Pos.	Ht.	Wt.	Age	Ехр.	College	58 Miller, Von	OLB	6-4	250	27	6	Texas A&M
15 Brown, Marlon	WR	6-5	215	25	4	Georgia	52 Nelson, Corey	ILB	6-5	226	24	3	Oklahoma
16 Fowler, Bennie	WR	6-1	212	25	2	Michigan State	56 Ray, Shane	OLB	6-3	245	23	2	Missouri
14 Latimer, Cody	WR	6-2	215	24	3	Indiana	94 Ware, DeMarcus	OLB	6-4	258	34	12	Troy
11 Norwood, Jordan	WR	5-11	180	30	7	Penn State	57 Watson, Dekoda	OLB	6-2	240	28	7	Florida State
10 Sanders, Emmanuel	WR	5-11	180	29	7	Southern Methodist	, , , , , , , , , , , , , , , , , , , ,						
87 Taylor, Jordan	WR	6-5	210	24	1	Rice	DEFENSIVE BACKS (9)						
88 Thomas, Demaryius	WR	6-3	229	28	7	Georgia Tech	No. Name	Pos.	Ht.	Wt.	Age	Exp.	College
					•		37 Doss, Lorenzo	СВ	5-11	187	22	2	Tulane
TIGHT ENDS (3)							25 Harris Jr., Chris	СВ	5-10	199	27	5	Kansas
No. Name	Pos.	Ht.	Wt.	Age	Exp.	College	34 Parks, Will	S	6-1	194	22	R	Arizona
83 A.J. Derby	TE	6-5	255	25	2	Arkansas	29 Roby, Bradley	СВ	5-11	194	24	3	Ohio State
85 Green, Virgil	TE	6-5	255	28	6	Nevada	31 Simmons, Justin	S	6-3	187	23	R	Boston College
82 Heuerman, Jeff	TE	6-5	255	24	2	Ohio State	26 Stewart, Darian	S	5-11	214	28	7	South Carolina
ozcuci mun, sen		0 3	233		-	55 State	21 Talib, Aqib	СВ	6-1	205	30	9	Kansas
OFFENSIVE LINEMEN (9)							43 Ward, T.J.	S	5-10	200	29	7	Oregon
No. Name	Pos.	Ht.	Wt.	Age	Exp.	College	36 Webster, Kayvon	CB	5-11	198	25	4	South Florida
53 Ferentz, James	C C	6-2	285	27	2	lowa	SS Websier, Nayvon	CD	5 11	130		7	Satirrioriuu
76 Garcia, Max	G	6-4	309	24	2	Florida	SPECIALISTS (4)						
60 McGovern, Connor	G	6-4	306	23	R	Missouri	No. Name	Pos.	Ht.	Wt.	Age	Exp.	College
•	T	6-5	310	28	7	Oklahoma State	9 Dixon, Riley	P P	6-5	207	23	R	Syracuse
73 Okung, Russell				28 27	2		• •					к 9	•
61 Paradis, Matt	C	6-3	300			Boise State	45 Gafford, Thomas	LS	6-2	250	33		Houston
74 Sambrailo, Ty	OL OL	6-5	315	24	2	Colorado State	42 Kreiter, Casey	LS	6-1	250	26	1	lowa
79 Schofield, Michael	OL T	6-6	301	26	3	Michigan	8 McManus, Brandon	K	6-3	201	25	3	Temple
71 Stephenson, Donald	T	6-6	312	28	5	Oklahoma							
70 Turner, Billy	G	6-5	310	25	3	North Dakota State							

#### POSITION-BY-POSITION BREAKDOWN

Position	No.	Position	No.
Quarterbacks	3	Defensive Linemen	5
Running Backs	3	Defensive Ends	4
Wide Receivers	7	Nose Tackles	1
Tight Ends/Fullbacks	4	Linebackers	9
Offensive Linemen	9	Inside Linebackers	4
Centers	2	Outside Linebackers	5
Guards	3	Defensive Backs	9
Tackles	2	Cornerbacks	5
		Safeties	4

# 2016 DENVER BRONCOS DEPTH CHART

Updated: Nov. 29, 2016

$\mathbf{U}$		_	IV	_	_

WR	88 Demaryius Thomas	16 Bennie Fowler	87 Jordan Taylor
			15 Marlon Brown
LT	73 Russell Okung	74 Ty Sambrailo	
LG	76 Max Garcia	60 Connor McGovern	
С	61 Matt Paradis	53 James Ferentz	
RG	79 Michael Schofield	70 Billy Turner	
RT	71 Donald Stephenson	74 Ty Sambrailo	
TE	85 Virgil Green	82 Jeff Heuerman	83 A.J. Derby
WR	10 Emmanuel Sanders	14 Cody Latimer	11 Jordan Norwood
RB	23 Devontae Booker	35 Kapri Bibbs	40 Juwan Thompson
QB	13 Trevor Siemian	12 Paxton Lynch	4 Austin Davis
FB	32 Andy Janovich		

#### **DEFENSE**

DE	95 Derek Wolfe	97 Billy Winn	
NT	92 Sylvester Williams	98 Darius Kilgo	
DE	93 Jared Crick	99 Adam Gotsis	
SLB	58 Von Miller	48 Shaquil Barrett	57 Dekoda Watson
WLB	94 DeMarcus Ware	56 Shane Ray	
ILB	54 Brandon Marshall	52 Corey Nelson	
ILB	51 Todd Davis	50 Zaire Anderson	
LCB	21 Aqib Talib	36 Kayvon Webster	
RCB	25 Chris Harris Jr.	29 Bradley Roby	37 Lorenzo Doss
SS	43 T.J. Ward	34 Will Parks	
FS	26 Darian Stewart	31 Justin Simmons	

#### **SPECIAL TEAMS**

PK	8 Brandon McManus	
KO	8 Brandon McManus	
Р	9 Riley Dixon	
Н	9 Riley Dixon	
LS	42 Casey Kreiter	45 Thomas Gafford
KR	14 Cody Latimer	11 Jordan Norwood
PR	11 Jordan Norwood	10 Emmanuel Sanders

Matt Paradis (PARE-uh-diss)

#### **Rookies Underlined**

## **PRONUNCIATION GUIDE**

Zaire Anderson (zye-AIR)Ty Sambrailo (sam-BRYE-lo)Kapri Bibbs (kuh-PREE)Michael Schofield (SKO-field)James Ferentz (FAIR-ins)Trevor Siemian (sim-EE-in)Jeff Heuerman (higherman)Aqib Talib (UH-keeb TUH-leeb)Russell Okung (oh-KOONG)Demaryius Thomas (duh-MARE-ee-us)

#### 2016 DENVER BRONCOS ROSTER BY EXPERIENCE

Upde	ated: Nov. 29, 2016								
	Name	Pos.	Ht.	Wt.	Age	Ехр.	College	Hometown	How Acq.
							12 (1)		
94	DeMarcus Ware	OLB	6-4	258	34	12	Troy	Auburn, Ala.	UFA-'14
21	Aqib Talib	СВ	6-1	205	30	9	9 (2) Kansas	Richardson, Texas	UFA-'14
	Thomas Gafford	LS	6-2	250	33	9	Houston	Houston	FA-'16
.5	momas canora	20	0 2	250	33	,	7 (7)	110 43 (01)	10
10	Emmanuel Sanders	WR	5-11	180	29	7	Southern Methodist	Bellville, Texas	UFA-'14
11	Jordan Norwood	WR	5-11	180	30	7	Penn State	State College, Pa.	FA-'14
26	Darian Stewart	S	5-11	214	28	7	South Carolina	Huntsville, Ala.	UFA-'15
43	T.J. Ward	S	5-10	200	29	7	Oregon	Concord, Calif.	UFA-'14
57	Dekoda Watson	OLB	6-2	240	28	7	Florida State	Aiken, S.C.	UFA-'16
	Russell Okung	T	6-5	310	28	7	Oklahoma State	Richmond, Texas	UFA-'16
88	Demaryius Thomas	WR	6-3	229	28	7	Georgia Tech	Montrose, Ga.	D1a-'10
50	Von Miller	OLB	6-3	250	27	6	6 (2) Texas A&M	DeSoto, Texas	D1-'11
	Virgil Green	TE	6-5	255	28	6	Nevada	Tulare, Calif.	D7a-'11
05	viigii diceii		0 3	233	20	Ü	5 (7)	raidre, caiii.	D/0 11
4	Austin Davis	QB	6-2	221	27	5	Southern Mississippi	Meridian, Miss.	FA-'16
25	Chris Harris Jr.	СВ	5-10	199	27	5	Kansas	Bixby, Okla.	CFA-'11
54	Brandon Marshall	ILB	6-1	250	27	5	Nevada	Las Vegas	FA-'13
71	Donald Stephenson	Т	6-6	312	28	5	Oklahoma	Kansas City, Mo.	UFA-'16
93	Jared Crick	DE	6-4	285	27	5	Nebraska	Cozad, Neb.	UFA-'16
95	Derek Wolfe	DE	6-5	285	26	5	Cincinnati	Lisbon, Ohio	D2a-'12
97	Billy Winn	DE	6-4	300	27	5	Boise State	Las Vegas	FA-'16
							4 (3)		
	Marlon Brown	WR	6-5	214	25	4	Georgia	Memphis, Tenn.	FA-'16
	Kayvon Webster	CB	5-11	198	25	4	South Florida	Opa-locka, Fla.	D3-'13
92	Sylvester Williams	NT	6-2	313	28	4	North Carolina	Jefferson City, Mo.	D1-'13
Q	Brandon McManus	K	6-3	201	25	3	3 (9) Temple	Lansdale, Pa.	FA-'14
	Cody Latimer	WR	6-2	215	24	3	Indiana	Dayton, Ohio	D2-'14
	Bradley Roby	СВ	5-11	194	24	3	Ohio State	Suwanee, Ga.	D1-'14
	Juwan Thompson	RB	5-11	225	24	3	Duke	Fairburn, Ga.	CFA-'14
	Shaquil Barrett	OLB	6-2	250	24	3	Colorado State	Baltimore, Md.	CFA-'14
51	Todd Davis	ILB	6-1	230	24	3	Sacramento State	Lancaster, Calif.	W-'14
52	Corey Nelson	ILB	6-1	226	24	3	Oklahoma	Dallas	D7-'14
70	Billy Turner	G	6-5	310	25	3	North Dakota State	Shoreview, Minn.	W-'16
79	Michael Schofield	OL	6-6	301	26	3	Michigan	Orland Park, III.	D3-'14
							2 (11)		
	Trevor Siemian	QB	6-3	220	24	2	Northwestern	Windermere, Fla.	D7a-'15
	Bennie Fowler	WR	6-1	212	25	2	Michigan State	Bloomfield, Mich.	CFA-'14
	Kapri Bibbs Lorenzo Doss	RB CB	5-11 5-11	203 187	23 22	2	Colorado State Tulane	Plainfield, Ill. New Orleans	CFA-'14 D5-'15
	James Ferentz	С	6-2	285	27	2	lowa	lowa City, Iowa	W-'15
	Shane Ray	OLB	6-3	245	23	2	Missouri	Shawnee Mission, Kan.	D1-'15
	Matt Paradis	С	6-3	300	27	2	Boise State	Council, Idaho	D6-'14
76	Max Garcia	G	6-4	309	25	2	Florida	Norcross, Ga.	D4-'15
74	Ty Sambrailo	OL	6-5	315	24	2	Colorado State	Watsonville, Calif.	D2-'15
82	Jeff Heuerman	TE	6-5	255	24	2	Ohio State	Naples, Fla.	D3-'15
83	A.J. Derby	TE	6-5	255	25	2	Arkansas	Iowa City, Iowa	T-'16
							1 (3)		
	Casey Kreiter	LS	6-1	250	26	1	lowa	DeWitt, Iowa	FA-'16
	Zaire Anderson	ILB	5-11	220	24	1	Nebraska	Philadelphia	CFA-'15
87	Jordan Taylor	WR	6-5	210	24	1	Rice	Sherman, Texas	CFA-'15
۵	Riley Dixon	Р	6-4	22	23	R	R (8) Syracuse	Blossvale, N.Y.	D7-'16
	Paxton Lynch	QB	6-7	244	22	R	Memphis	San Antonio	D1-'16
	Devontae Booker	RB	5-11	219	24	R	Utah	Sacramento, Calif.	D1-10
	Justin Simmons	S	6-2	202	23	R	Boston College	Manassas, Va.	D3-'16
	Andy Janovich	FB	6-1	238	23	R	Nebraska	Gretna, Neb.	D6a-'16
	Will Parks	S	6-1	194	22	R	Arizona	Philadelphia	D6b-'16
60	Connor McGovern	G	6-4	306	23	R	Missouri	Fargo, N.D.	D5-'16
	Adam Gotsis	DE Dennis	6-4	287	24 Coordi	R	Georgia Tech	Melbourne, Australia	D2-'16
Gary	Kupiak - Head Coach; Rick	Cuennis	on - Ot	ensive	coordi	nator	; Wade Phillips - Defensive C	our ulnator; Joe Decamillis -	special Teams

Gary Kubiak - Head Coach; Rick Dennison - Offensive Coordinator; Wade Phillips - Defensive Coordinator; Joe DeCamillis - Special Teams Coordinator; Clancy Barone - Offensive Line; Chris Beake - Defensive Assistant; Samson Brown - Assistant Secondary; Tony Coaxum - Assistant Special Teams; James Cregg - Assistant Offensive Line; Mike Eubanks - Assistant Strength; Reggie Herring - Linebackers; Greg Knapp - Quarterbacks/Passing Game Coordinator; Bill Kollar - Defensive Line; Klint Kubiak - Offensive Assistant/QBs; Anthony Lomando - Assistant Strength & Conditioning; Dennis Love - Assistant Strength & Conditioning; Marc Lubick - Assistant Wide Receivers; Fred Pagac - Outside Linebackers; Brian Pariani - Tight Ends; Luke Richesson - Strength & Conditioning; Eric Studesville - Running Backs; Tyke Tolbert - Wide Receivers; Joe Woods - Defensive Backs

# **HOW THE 2016 BRONCOS WERE BUILT**

Updated: Nov. 29, 2016

YEAR	DRAFT/CFA	FREE AGENT	TRADE/WAIVERS
2010	WR Demaryius Thomas (Rd. 1a)		
2011	TE Virgil Green (Rd. 7a)		
	CB Chris Harris Jr. (CFA)		
	OLB Von Miller (Rd. 1)		
2012	DE Derek Wolfe (Rd. 2a)	ILB Brandon Marshall	
2013	RB C.J. Anderson (CFA)		
	CB Kayvon Webster (Rd. 3)		
	NT Sylvester Williams (Rd. 1)		
2014	OLB Shaquil Barrett (CFA)	WR Jordan Norwood	LB Todd Davis (W-N.O.)
	RB Kapri Bibbs (CFA)	WR Emmanuel Sanders (UFA-Pit.)	K Brandon McManus (T-NYG)
	WR Bennie Fowler (CFA)	CB Aqib Talib (UFA-N.E.)	
	WR Cody Latimer (Rd. 2)	S T.J. Ward (UFA-Cle.)	
	ILB Corey Nelson (Rd. 7)	OLB DeMarcus Ware	
	C Matt Paradis (Rd. 6)		
	CB Bradley Roby (Rd. 1)		
	OL Michael Schofield (Rd. 3)		
	RB Juwan Thompson (CFA)		
2015	ILB Zaire Anderson (CFA)	S Darian Stewart (UFA-Bal.)	G/C Sam Brenner (W-Mia.)
	CB Lorenzo Doss (Rd. 5)	DE Vance Walker	C James Ferentz (W-Hou.)
	G/C Max Garcia (Rd. 4)		
	TE Jeff Heuerman (Rd. 3)		
	OLB Shane Ray (Rd. 1)		
	OL Ty Sambrailo (Rd. 2)		
	QB Trevor Siemian (Rd. 7a)		
	WR Jordan Taylor (CFA)		
2016	RB Devonte Booker (Rd. 4)	WR Marlon Brown	G Billy Turner (W-Bal.)
	P Riley Dixon (Rd. 7)	DE Jared Crick (UFA- Hou.)	TE A.J. Derby (T-N.E.)
	DE Adam Gotsis (Rd. 2)	QB Austin Davis	
	FB Andy Janovich (Rd. 6a)	LS Thomas Gafford	
	QB Paxton Lynch (Rd. 1)	LS Casey Kreiter	
	G Connor McGovern (Rd. 5)	T Russell Okung (UFA- Sea.)	
	S Will Parks (Rd. 6b)	T Donald Stephenson (UFA- K.C.)	
	S Justin Simmons (Rd. 3)	LB Dekoda Watson (UFA- N.E.)	
		DE Billy Winn	
		Italics denote players not on team's active roster	

# DENVER BRONCOS 2015-16 TRANSACTIONS — by date/by player (Updated Nov. 29, 2016)

			(opuatou 1101. 20, 2010)		
BY DATE			Signed C Dillon Day to practice squad		Signed T Kyle Roberts to future contract
8/2/15	Signed T Charles Sweeton		Signed DE Chuka Ndulue to practice squad		Signed WR Jordan Taylor to future contract
8/3/15	Signed WR Corbin Louks		Signed OLB Danny Mason to practice squad		Signed DE George Uko to future contract
0/4/45	Waived/Injured T Connor Rains		Signed CB Taurean Nixon to practice squad	0/00/40	Waived WR Jace Davis
8/4/15	Placed T Connor Rains on injured reserve	0/7/45	Signed WR Jordan Taylor to practice squad	2/22/16	Signed TE Richard Gordon
8/6/15	Signed Sione Fua Waived P Karl Schmitz	9/7/15	Signed TE Arthur Lynch to practice squad	3/8/16	Signed NT Phil Taylor Released TE Owen Daniels
	Waived T Connor Rains from injured reserve		Signed TE Arthur Lynch to practice squad Signed T Kyle Roberts to practice squad	3/0/10	Released SNP Aaron Brewer
8/10/15	Claimed T Matt Hall off waivers (Ind.)		Signed DE George Uko to practice squad		Released G Louis Vasquez
0/10/10	Waived WR David Porter	9/15/15	Waived CB Curtis Marsh	3/9/16	Signed T Donald Stephenson
8/13/15	Waived T Matt Hall	9/22/15	Waived DE Chuka Ndulue	3/11/16	Acquired QB Mark Sanchez via trade (New York
8/14/15	Claimed P Spencer Lanning off waivers (T.B.)	9/23/15	Signed DE Deandre Coleman to practice squad		Jets)
8/20/15	Claimed TE Jake Murphy off waivers (Cin.)	9/29/15	Waived OLB Danny Mason	3/17/16	Signed T Russell Okung
	Placed NT Marvin Austin Jr. on injured reserve		Signed T Antonio Johnson to practice squad	4/6/16	Signed DE Jared Crick
8/20/15	Claimed TE Jake Murphy off waivers (Cin.)	10/1/15	Waived S Josh Bush	4/7/16	Signed LS Casey Kreiter
8/26/15	Signed G Evan Mathis		Signed T Tyler Polumbus	4/10/16	Traded T Ryan Clady to NYJ for 2016 draft
	Released K Connor Barth	10/10/15	Released TE/FB James Casey		choice
8/26/15	Signed TE Dan Light	10/14/15	Signed TE Richard Gordon	4/13/16	Waived DE George Uko
	Waived WR Solomon Patton		Waived TE Mitchell Henry	4/14/16	Waived TE Nick Kasa
8/31/15	Traded T Chris Clark to Houston for 2016 draft	10/17/15	Signed RB Kapri Bibbs to active roster	4/18/16	Signed S Brandian Ross
	choice		Released TE Richard Gordon	4/25/16	Signed TE Garrett Graham
	Placed TE Jeff Heuerman on injured reserve	10/19/15	Signed TE Richard Gordon	5/2/16	Waived P Will Johnson
	Released ILB Reggie Walker	40/04/45	Released RB Kapri Bibbs	5/4/40	Waived S Ryan Murphy
	Waived C Andre Davie		Signed RB Kapri Bibbs to practice squad	5/4/16	Released TE Richard Gordon
	Waived G Andre Davis Waived TE/FB Joe Don Duncan	11/2/15	Released Marvin Austin Jr. from injured reserve	5/6/16	Signed WR Bralon Addison (CFA) Signed OLB Vontarrius Dora (CFA)
	Waived QB Zac Dysert	11/2/15	Acquired TE Vernon Davis via trade from S.F.  Placed T Ty Sambrailo on injured reserve		Signed WR Mose Frazier (CFA)
	Waived P Spencer Lanning	11/0/10	Signed S Ryan Murphy to practice squad		Signed S Antonio Glover (CFA)
	Waived S Ross Madison		Waived DE Deandre Coleman		Signed T Lars Hanson (CFA)
	Waived TE Jake Murphy	11/10/15	Designated CB Aqib Talib as reserved/suspended		Signed NT Calvin Heurtelou (CFA)
	Waived RB Jeremy Stewart		Released G Shelley Smith		Signed DE Shaneil Jenkins (CFA)
	Waived OLB Chase Vaughn		Claimed G/C Sam Brenner off waivers (Mia.)		Signed ILB Kyle Kragen (CFA)
9/1/15	Waived TE Dan Light	11/25/15	Signed QB Christian Ponder		Signed TE Henry Krieger-Coble (CFA)
	Waived OLB Danny Mason		Placed DE Kenny Anunike on injured reserve		Signed NT David Moala (CFA)
	Waived WR Nathan Palmer	12/1/15	Signed S Josh Bush		Signed T Justin Murray (CFA)
9/5/15	Designated S T.J. Ward as reserved/suspended		Released TE Richard Gordon		Signed WR Durron Neal (CFA)
	Designated DE Derek Wolfe as		Released TE Aaron Lynch		Signed G Aaron Neary (CFA)
	reserved/suspended	12/2/15	Signed TE Dan Light to practice squad		Signed OLB Dwayne Norman (CFA)
	Released CB Tony Carter	12/8/15	Signed T Cameron Jefferson to practice squad		Signed TE Anthony Norris (CFA)
	Released NT Sione Fua		Released QB Christian Ponder		Signed NT Kyle Peko (CFA)
	Waived ILB Zaire Anderson	10/0/15	Waived T Antonio Johnson		Signed WR Kalif Raymond (CFA)
	Waived ILB Lamin Barrow	12/9/15	Signed S Shiloh Keo		Signed ILB Frank Shannon (CFA)
	Waived RB Kapri Bibbs Waived WR Isaiah Burse	12/22/15	Signed S Shaun Prater Placed S David Burton Jr. on injured reserve		Signed OLB Sadat Sulleyman (CFA) Signed LS Nathan Theus (CFA)
	Waived C Dillon Day	12/29/15	Released S Shaun Prater		Signed CB John Tidwell (CFA)
	Waived S Josh Furman	12/23/15			Signed OLB Eddie Yarbrough (CFA)
	Waived G Ben Garland	1/4/16	Signed WR Jace Davis to future contract	5/10/16	Waived TE Anthony Norris
	Waived TE Marcel Jensen	1, 1, 10	Signed RB Cyrus Gray to future contract	5/11/16	Signed P Riley Dixon (draft choice)
	Waived ILB Steven Johnson		Signed DB B.J. Lowery to future contract	5/12/16	Signed FB Andy Janovich (draft choice)
	Waived TE Domingue Jones		Signed WR DeVier Posey to future contract		Signed S Will Parks (draft choice)
	Waived WR Corbin Louks	1/12/16	Signed TE Manasseh Garner to future contract	5/13/16	Signed S Justin Simmons (draft choice)
	Waived DE Chuka Ndulue		Signed P Will Johnson to future contract		Signed RB Devontae Booker (draft choice)
	Waived CB Taurean Nixon		Signed T Darrion Weems to future contract	5/16/16	Signed LB Dekoda Watson
	Waived OLB Gerald Rivers	1/19/16	Placed S Omar Bolden on injured reserve		Signed G Connor McGovern (draft choice)
	Waived T Kyle Roberts		Signed CB Taurean Nixon to active roster	5/25/16	Signed DE Adam Gotsis (draft choice)
	Waived T Charles Sweeton	1/25/16	Waived TE Dan Light	6/11/16	Signed QB Paxton Lynch (draft choice)
	Waived WR Jordan Taylor		Signed TE Nick Kasa to practice squad	7/26/16	Signed LB Darnell Sankey
	Waived DE Josh Watson	2/10/16	Signed ILB Zaire Anderson to future contract		Waived LS Nathan Theus
9/6/15	Claimed C James Ferentz off waivers (Hou.)		Signed RB Kapri Bibbs to future contract	7/27/16	Signed WR Marlon Brown
	Claimed TE Mitchell Henry off waivers (G.B.)		Signed C Dillon Day to future contract		Waived RB Cyrus Gray
	Waived RB Montee Ball		Signed T Cameron Jefferson to future contract	7/28/16	Signed TE John Phillips
	Waived C Gino Gradkowski		Signed TE Nick Kasa to future contract		Waived TE Manasseh Garner

Signed S Ryan Murphy to future contract

Signed ILB Zaire Anderson to practice squad

7/04/40	Olegand DE Dillo Miles	OMOMO Circuit I P. Probant Olivita a constitue and	L puppe Karris pp
7/31/16	Signed DE Billy Winn	9/13/16 Signed LB Reshard Cliett to practice squad	BIBBS, Kapri — RB
0/0/40	Placed NT Phil Taylor on injured reserve	Waived ILB Kyle Kragen	8/30/14 Waived
8/2/16	Signed DE Lars Koht Waived DE Shaneil Jenkins	Waived TE Garrett Graham from injured reserve 9/17/16 Released S Shiloh Keo from Reserve/Suspended	9/1/14 Signed to practice squad
0/4/16		•	10/20/14 Signed active roster 11/22/14 Waived
8/4/16	Signed OL Sam Carlson Waived WR Marlon Brown	9/20/16 Waived NT Kyle Peko 9/21/16 Signed S Shiloh Keo	
8/5/16	Signed OL Mathu Gibson	9/22/16 Signed NT Kyle Peko to practice squad	11/26/14 Signed to practice squad 1/12/15 Signed to future contract
0/3/10	Waived/Injured G Sam Brenner	Waived S Ryan Murphy	9/5/15 Waived
8/6/16	Placed G Sam Brenner on injured reserve	10/17/16 Claimed G Billy Turner off waivers (Baltimore)	9/7/15 Signed to practice squad
8/8/16	Signed S Ryan Murphy	Waived OL Darrion Weems	10/17/15 Signed to active roster
0,0,10	Waived DE Kenny Anunike	10/18/16 Signed LB Quentin Gause to practice squad	10/19/15 Waived
8/10/16	Released NT Phil Taylor	Signed TE Steven Scheu to practice squad	10/21/15 Signed to practice squad
8/19/16	Signed TE Manasseh Garner	Waived LB Reshard Cliett	2/10/16 Signed to future contract
	Placed DE Vance Walker on injured reserve	Waived WR Mose Frazier	BOLDEN, Omar — S
8/22/16	Signed DL Henry Melton	10/25/16 Acquired TE A.J. Derby via trade from N.E.	1/19/16 Placed on injured reserve
	Waived OL Sam Carlson	Released S Shiloh Keo	BOOKER, Devontae — RB
8/29/16	Released S Brandian Ross	10/29/16 Signed RB Juwan Thompson off practice squad	5/13/16 Signed (draft choice)
	Waived TE Manasseh Garner	Placed RB C.J. Anderson on injure reserve	BRANDON, Tevrin — CB
	Waived G Mathu Gibson	11/2/16 Signed RB Terrell Watson to practice squad	1/21/15 Signed to future contract (CFA)
	Waived S Antonio Glover	11/5/16 Signed Taurean Nixon off practice squad	8/31/15 Waived
	Waived DE Calvin Heurtelou	Released TE John Phillips	BRENNER, Sam — G/C
	Waived T Cameron Jefferson	11/9/16 Signed S Ryan Murphy to practice squad	11/18/15 Claimed off waivers (Mia.)
	Waived NT David Moala	11/21/16 Signed WR Marlon Brown	8/5/16 Waived/Injured
	Waived WR Durron Neal	Waived CB Taurean Nixon	8/6/16 Placed on injured reserve
	Waived WR DeVier Posey	11/22/16 Waived S Ryan Murphy	BREWER, Aaron — SNP
	Waived ILB Darnell Sankey	11/23/16 Signed CB Taurean Nixon to practice squad	3/8/16 Released
	Waived ILB Frank Shannon	11/25/16 Signed LS Thomas Gafford	BROWN, Marlon — WR
8/30/16	Placed TE Garrett Graham on injured reserve	Waived NT Darius Kilgo	7/27/16 Signed
	Released P Britton Colquitt		8/4/16 Waived
	Waived WR Bralon Addison	BY PLAYER	11/21/16 Singed
	Waived T Kyle Roberts	ADDISON, Bralon — WR	BRUTON JR., David — S
9/3/16	Signed QB Austin Davis	5/6/16 Signed	12/22/15 Placed on injured reserve
	Designated S Shiloh Keo as reserved/suspended	8/30/16 Waived	BURSE, Isaiah — WR
	Released DL Henry Melton	ANDERSON, C.J. — RB	12/6/14 Waived
	Released RB Ronnie Hillman	10/29/16 Place on injured reserve	12/8/14 Signed to practice squad
	Released QB Mark Sanchez	ANDERSON, Zaire — ILB	1/12/15 Signed to future contract
	Waived C Dillon Day	5/5/15 Signed	9/5/15 Waived
	Waived OLB Vontarrius Dora	9/5/15 Waived	BUSH, Josh — S
	Waived WR Mose Frazier	9/6/15 Signed to practice squad	11/18/14 Signed to practice squad
	Waived T Lars Hanson	2/10/15 Signed to future contract	12/17/14 Signed to active roster
	Waived DE Lars Koht	ANUNIKE, Kenny — DE	10/1/15 Waived
	Waived OLB Kyle Kragen	8/30/14 Placed on injured reserve	12/1/15 Signed
	Waived TE Henry Krieger-Coble	11/25/15 Placed on injured reserve	CARLSON, Sam — OL
	Waived CB B.J. Lowery	8/8/16 Waived	8/4/16 Signed
	Waived S Ryan Murray	AUSTIN, Marvin — NT	8/22/16 Waived
	Waived T Justin Murray Waived G Robert Myers Jr.	8/30/14 Placed on injured reserve	CARTER, Tony — CB 9/5/15 Released
	Waived G Aaron Neary	10/27/15 Released from injured reserve  BALL, Montee — RB	9/5/15 Released  CASEY, James — TE/FB
	Waived GB Taurean Nixon	12/13/14 Placed on injured reserve	4/13/15 Signed
	Waived ILB Dwayne Norman	9/6/15 Waived	10/10/15 Released
	Waived WR Kalif Raymond	BARRETT, Shaquil — OLB	CLADY, Ryan — T
	Waived OLB Sadat Sulleyman	8/30/14 Waived	5/29/15 Placed on injured reserve
	Waived RB Juwan Thompson	9/1/14 Signed to practice squad	4/10/16 Traded to N.Y. Jets
	Waived CB John Tidwell	10/15/14 Signed to practice squad	CLARK, Chris — T
	Waived OLB Eddie Yarbrough	10/20/14 Waived	8/31/15 Traded to Houston
9/4/16	Signed C Dillon Day to practice squad	10/22/14 Signed to practice squad	CLIETT, Reshard — LB
5, 1, 10	Signed OLB Vontarrius Dora to practice squad	1/10/15 Signed to active roster	9/13/16 Signed to practice squad
	Signed WR Mose Frazier to practice squad	BARROW, Lamin — ILB	10/18/16 Waived
	Signed TE Henry Krieger-Coble to practice squad	9/5/15 Waived	COLEMAN, Deandre — DE
	Signed S Ryan Murphy to practice squad	BARTH, Connor — K	9/23/15 Signed to practice squad
	Signed T Justin Murray to practice squad	11/25/14 Signed	11/3/15 Waived
	Signed CB Taurean Nixon to practice squad	8/26/15 Released	COLQUITT, Britton — P
	Signed RB Juwan Thompson to practice squad		8/30/16 Released
9/6/16	Signed ILB Kyle Kragen to practice squad		CRICK, Jared — DE
9/7/16	Signed WR Kalif Raymond to practice squad		4/6/16 Signed
	•		

DANIELS, Owen — TE	GLOVER, Antonio — S	KEO, Shiloh — S
3/11/15 Signed	5/6/16 Signed	12/9/15 Signed
3/8/16 Released	8/29/16 Waived	9/3/15 Designated reserve/suspended
DAVIS, Andre — G	GORDON, Richard — TE	9/17/16 Released from reserve/suspended
5/12/15 Signed	10/14/15 Signed	9/21/16 Signed
8/31/15 Waived	10/17/15 Released	10/25/16 Released
DAVIS, Austin — QB	10/19/15 Signed	KILGO, Darius — NT
9/3/16 Signed	12/1/15 Released	5/13/15 Signed (draft choice)
DAVIS, Jace — WR	2/22/16 Signed	11/25/16 Waived
1/4/16 Signed to future contract	5/4/16 Released	KOHT, Lars — DE
2/10/16 Waived	GOTSIS, Adam — DE	8/2/16 Signed
DAVIS, Vernon — TE	5/25/16 Signed (draft choice)	9/3/16 Waived
11/2/15 Acquired via trade from S.F.	GRADKOWSKI, Gino — C/G	KRAGEN, Kyle — ILB
DAY, Dillon — C	4/2/15 Acquired via trade (Baltimore)	5/6/16 Signed
5/5/15 Signed	9/6/15 Waived	9/3/16 Waived
9/5/15 Waived	GRAHAM, Garrett — TE	9/5/16 Signed to practice squad
9/6/15 Signed to practice squad	4/25/16 Signed	9/13/16 Waived
2/10/15 Signed to future contract	8/30/16 Placed on injured reserve	KREIGER-COBLE, Henry — TE
9/3/16 Waived	9/14/16 Waived	5/6/16 Signed
9/4/16 Signed to practice squad	GRAY, Cyrus — RB	9/4/16 Signed to practice squad
DERBY, A.J. — TE	1/4/16 Signed to future contract	KREITER, Casey — SNP
10/26/16 Acquire via trade from N.E.	7/27/16 Waived	4/7/16 Signed
DIXON, Riley — P	HALL, Matt — OT	LANNING, Spencer — P
5/11/16 Signed (draft choice)	8/10/15 Claimed off waivers (Ind.)	8/14/15 Claimed off waivers (T.B.)
DORA, Vontarrius — OLB	8/13/15 Waived	8/31/15 Waived
5/6/16 Signed	HANSON, Lars — T	LIGHT, Dan — TE
9/3/16 Waived	5/6/16 Signed	8/28/15 Signed
9/4/16 Signed to practice squad	9/3/16 Waived	9/1/15 Waived
DOSS, Lorenzo — CB	HENRY, Mitchell — TE	12/2/15 Signed to practice squad
5/14/15 Signed (draft choice)	9/6/15 Claimed off waivers (G.B.)	1/25/16 Waived
DUNCAN, Joe Don — TE/FB	10/14/15 Waived	LOUKS, Corbin — WR
3/10/15 Signed (CFA)	HEUERMAN, Jeff — TE	8/3/15 Signed
8/31/15 Waived	6/4/15 Signed (draft choice)	9/5/15 Waived
DYSERT, Zac — QB	8/31/15 Placed on injured reserve	LOWERY, B.J. — DB
8/30/14 Waived	HEURTELOU, Calvin — NT	1/4/16 Signed to future contract
9/1/14 Signed to practice squad	5/6/16 Signed	9/3/16 Waived
1/21/15 Signed to future contract	8/29/16 Waived	LYNCH, Arthur — TE
8/31/15 Waived	HILLMAN, Ronnie — RB	9/7/14 Signed to practice squad
FERENTZ, James — C	8/3/16 Released	12/1/15 Released
9/6/15 Claimed off waivers (Hou.)	JANOVICH, Andy — FB	LYNCH, Paxton — QB
FRAZIER, Mose — WR	5/12/16 Signed (draft choice)	6/11/16 Signed (draft choice)
5/6/16 Signed	JEFFERSON, Cameron — T	MADISON, Ross — S
9/3/16 Waived	12/8/15 Signed to practice squad	1/14/15 Signed to future contract
9/4/16 Signed to practice squad	2/10/16 Signed to future contract	8/31/15 Waived
10/18/16 Waived	8/29/16 Waived	MARSH, Curtis — CB
FUA, Sione — NT	JENKINS, Shaneil — DE	12/29/14 Signed to future contract
8/30/14 Released	5/6/16 Signed 8/2/16 Waived	9/15/15 Waived
8/6/15 Signed 9/5/15 Released		MASON, Danny — LB
	JENSEN, Marcel — TE  5/12/15 Claimed off waivers ( lac )	1/5/15 Signed to a future contract 9/1/15 Waived
FURMAN, Josh — S	5/12/15 Claimed off waivers (Jac.) 9/5/15 Waived	
5/15/15 Signed (draft choice) 9/5/15 Waived	JOHNSON, Antonio — T	9/6/15 Signed to practice squad 9/29/15 Waived
GAFFORD, Thomas — LS	9/29/15 Signed to practice squad	MATHIS, Evan — G
11/25/16 Signed  GARLAND, Ben — G	12/8/15 Waived <b>JOHNSON, WIII — P</b>	8/26/15 Signed  McMANUS, Brandon — K
9/5/15 Waived	1/12/16 Signed to future contract	8/26/14 Acquired via trade from N.Y. Giants
GARNER, Manasseh — TE	5/2/16 Waived	11/25/14 Waived
1/12/16 Signed to future contract	JONES, Dominique — TE	12/4/14 Waiveu  12/4/14 Signed to practice squad
7/28/16 Waived	9/9/14 Signed to practice squad	12/6/14 Signed to practice squad
	12/16/14 Waived	MELTON, Henry — DL
8/19/16 Signed	12/18/14 Walved 12/18/14 Signed	8/22/16 Signed
8/19/16 Signed GAUSE Quentin — LB		0/22/10 Olylled
GAUSE, Quentin — LB		9/3/16 Ralassad
GAUSE, Quentin — LB 10/18/16 Signed to practice squad	9/5/15 Waived	9/3/16 Released
GAUSE, Quentin — LB 10/18/16 Signed to practice squad GIBSON, Mathu — OL	9/5/15 Waived KASA, Nick — TE	MOALA, David — NT
GAUSE, Quentin — LB 10/18/16 Signed to practice squad	9/5/15 Waived	

8/20/15	Claimed off waivers (Cin.)	7/28/16 Signed	3/9/16 Signed
8/31/15	Waived	11/5/16 Released	STEWART, Darian — S
MURPHY, Rya	n — S	POLUMBUS, Tyler — T	3/18/15 Signed
11/3/15	Signed to practice squad	10/1/15 Signed	STEWART, Jeremy — RB
2/10/16	Signed to future contract	PONDER, Christian — QB	10/8/14 Signed to practice squa
5/2/16	•	•	, ,
	Waived	11/25/15 Signed	11/22/14 Signed to active roster
8/8/16	Signed	12/8/15 Released	8/31/15 Waived
9/3/16	Waived	PORTER, David — WR	SULLEYMAN, Sadat — OLB
9/4/16	Signed to practice squad	5/12/15 Signed	5/6/16 Signed
9/22/16	Waived	8/10/15 Waived	9/3/16 Waived
11/9/16	Signed to practice squad	POSEY, DeVier — WR	SWEETON, Charles — T
11/22/16	Waived	1/4/16 Signed to future contract	8/2/15 Signed
MURRAY, Just	tin — T	8/29/16 Waived	9/5/15 Waived
5/6/16	Signed	PRATER, Shaun — S	TALIB, Aqib — CB
9/3/16	Waived	12/22/15 Signed	11/10/15 Designated reserved/su
9/4/16	Signed to practice squad	12/29/15 Released	TAYLOR, Jordan — WR
MYERS Jr., Ro		RAINS, Connor — T	5/5/15 Signed
12/30/15		5/5/15 Signed	9/5/15 Waived
9/3/16	Waived	8/3/15 Waived/injured	9/6/15 Signed to practice squa
		· ·	ů i
NDULUE, Chuk		8/4/15 Placed on injured reserve	2/10/16 Signed to future contract
5/5/15	Signed	8/6/15 Waived from injured/reserve	TAYLOR, Phil — NT
9/5/15	Waived	RAYMOND, Kalif — WR	2/22/16 Signed
9/6/15	Signed to practice squad	5/6/16 Signed	7/31/16 Placed on injured reserv
9/22/15	Waived	9/3/16 Waived	8/10/16 Released
NEAL, Durron -	— WR	9/6/16 Signed to practice squad	THEUS, Nathan — LS
5/6/16	Signed	RIVERS, Gerald — OLB	5/6/16 Signed
8/29/16	Waived	10/15/14 Signed to practice squad	7/26/16 Waived
NEARY, Aaron	— G	12/4/14 Released	THOMSPON, Juwan — RB
5/6/16	Signed	12/10/14 Signed to practice squad	9/3/16 Waived
9/3/16	Waived	1/12/15 Signed to future contract	9/4/16 Signed to practice squa
NIXON, Taurea	an — CB	9/5/15 Waived	10/30/16 Signed
5/15/15	Signed (draft choice)	ROBERTS, Kyle — T	TIDWELL, John — CB
9/6/15	Signed to practice squad	5/5/15 Signed	5/6/16 Signed
1/19/16	Signed to active roster	9/5/15 Waived	9/3/16 Waived
9/3/16	Waived	9/7/15 Signed to practice squad	TURNER, BILLY — G
9/4/16	Signed to practice squad	2/10/16 Signed to future contract	10/17/16 Claimed off waivers (Ba
11/5/16	Signed (active roster)	8/30/16 Waived	UKO, George — DE
11/21/16		ROSS, Brandian — S	9/7/14 Signed to practice square
	Signed to practice squad	4/18/16 Signed	2/10/15 Signed to future contract
NORMAN, Dwa		8/29/16 Released	4/13/16 Waived
5/6/16	Signed	SAMBRAILO, Ty — T	VASQUEZ, LOUIS — G
9/3/16	Waived	5/15/15 Signed (draft choice)	3/8/16 Released
NORRIS, Antho	ony — TE	11/3/15 Placed on injured reserve	VAUGHN, Chase — OLB
5/6/16	Signed	SANCHEZ, Mark — QB	8/25/14 Waived/injured
5/10/16	Waived	3/11/16 Acquired via trade from NYJ	9/29/14 Waived from injured res
OKUNG, Russe	ell — T	9/3/16 Released	12/29/14 Signed to future contract
3/17/16		SANKEY, Darnell — LB	8/31/15 Waived
PALMER, Nath	· ·	7/26/16 Signed	WARD, T.J. — S
8/30/14	Waived	8/29/16 Waived	9/5/15 Designated reserved/su
9/1/14	Signed to practice squad	SCHEU, Steven — TE	WALKER, Reggie — ILB
9/1/14	Signed to active roster	•	
		10/18/16 Signed to practice squad	3/27/15 Signed
9/9/14	Waived	SCHMITZ, Karl — P	8/31/15 Released
9/11/14	Signed to practice squad	3/12/15 Signed	WALKER, Vance — DE
1/12/15	Signed to future contract	8/6/15 Waived	8/19/16 Placed on injured reserv
9/1/15	Waived	SHANNON, Frank — ILB	WATSON, Dekoda — LB
PARKS, Will –	<b>-</b> \$	5/6/16 Signed	5/16/16 Signed
5/12/16	Signed (draft choice)	8/29/16 Waived	WATSON, Josh — DE
PATTON, Soloi	mon — WR	SMITH, Shelley — G	5/5/15 Signed
5/12/15	Claimed off waivers (T.B.)	3/14/15 Signed	9/5/15 Waived
8/28/15	Waived	11/18/15 Released	WATSON, Terrell — RB
PEKO, Kyle —	NT	SIEMIAN, Trevor — QB	11/2/16 Signed to practice squa
5/6/16	Signed	5/15/15 Signed (draft choice)	WEEMS, Darion — T
9/20/16	Waived	SMMONS, Justin — S	1/12/16 Signed to future contract
		, <del></del>	.,, . S Signod to ratare continue

WINN, Billy —  ${\sf DE}$ 

7/31/16 Signed

WOLFE, Derek — DE

9/5/15 Designated reserved/suspended

 ${\tt YARBROUGH, Eddie-OLB}$ 

5/6/16 Signed 9/3/16 Waived



# ZAIRE ANDERSON

#### INSIDE LINEBACKER

5-11 • 220 • 1st Yr. • Nebraska

BORN: Aug. 19, 1992, in Philadelphia

HIGH SCHOOL: Frankford High School, Philadelphia

Acquired: College Free Agent, 2015

NFL Year: 1st • Year with Broncos: 1st

NFL GAMES PLAYED/STARTED: 11/0



### ANDERSON AT A GLANCE:

- A first-year linebacker from the University of Nebraska who appeared in 11 games in 2016 are spending his entire rookie season competing on Denver's practice squad.
- Started 18-of-28 games in three seasons at Nebraska, registering 159 tackles (77 solo), five sacks (38 yds.), six passes defensed three forced fumbles and two fumble recoveries.
- Entered the NFL with Denver as a college free agent on May 2, 2015.

<u>CAREER TRANSACTIONS:</u> Signed by Denver as a college free agent 5/2/15; Waived by Denver 9/5/15; Signed by Denver (practice squad) 9/7/15.



**2016:** Anderson made his NFL debut vs. Car. (9/8)... Recorded one special-teams tackle vs. Ind. (9/18)... Forced a fumble on punt coverage and added one special-teams stop at Cin. (9/25)... Saw action at T.B. (10/2)... Notched one solo tackle and one special-teams stop vs. Atl. (10/9)... Played at S.D. (10/13) and vs. Hou. (10/24)... Tallied two special-teams tackles vs. S.D. (10/30)... Posted one special-teams stop at Oak. (11/6) and at N.O. (11/13)... Saw action vs. K.C. (11/27).

2015: Anderson entered the NFL with Denver as a college free agent on May 2... Spent the entire 2015 season competing on Denver's practice squad after seeing action in all four preseason games

<u>COLLEGE:</u> Anderson started 18-of-28 games in three seasons at the University of Nebraska after beginning his career at Riverside (Calif.) City College... Registered 159 tackles (77 solo), five sacks (38 yds.), six passes defensed three forced fumbles and two fumble recoveries... Led the Cornhuskers with 103 tackles (48 solo) in addition to recording two sacks (16 yds.), five passes defensed, three forced fumbles and two fumble recoveries as a senior, earning honorable-mention All-Big Ten Conference honors... Played 12 games (5 starts) as a junior, totaling 52 tackles (28 solo), three sacks (22 yds.) and one pass defensed... Recorded 95 tackles, 6.5 sacks and two passes defensed in 2011 at Riverside CC... Named a JC Gridwire All-American and the National Division East Conference Defensive Player of the Year in 2010 after finishing the year with 92 tackles, 17 tackles for a loss and nine sacks.

**PERSONAL:** Anderson played prep ball at Frankford High School in Philadelphia, where he was named a first-team All-Philadelphia Public selection his senior season... Earned his degree in child, youth and family sciences in 2014 and played his senior season as a graduate student at Nebraska... Zaire Anderson was born on Aug. 18, 1992, in Philadelphia.

		AN	DE	RSC	N'S	RE	GULA	AR SE	ASC	N	RE	CORE			
Year Clul 2015 Den		G	S	UT	A	TT	S-Yds. ACTICE SO	I-Yds.	PD	FF	FR	TD-Int.	TD-FR	S	Pts.
2016 Den	ver	11	0	1	0	1	0-0	0-0	0	0	0	0	0	0	0
CAREER TO	TALS	11	0	1	0	1	0-0	0-0	0	0	0	0	0	0	0
ADDITIONA	I STATIS	TICS:	Snecia	al-teams	tackle	s - 201	6 (7) TO	TAI (7) Sn	ecial-te	ams Fi	F — 21	716 (1) Ti	OTAL (1)		

### ZAIRE ANDERSON'S 2016 GAME-BY-GAME

2016 D	ENVER (7-4)		T.A	CKLE	ES						
Date	Opponent	P/S	UT	Α	TT	S-Yds.	I-Yds.	PD	FF	FR	
Sep 8	vs. Carolina*	Р	0	0	0	0-0	0-0	0	0	0	
Sep 18	vs. Indianapolis*	Р	0	0	0	0-0	0-0	0	0	0	
Sep 25	at Cincinnati*	Р	0	0	0	0-0	0-0	0	0	0	
Oct 2	at Tampa Bay*	Р	0	0	0	0-0	0-0	0	0	0	
Oct 9	vs. Atlanta	Р	1	0	1	0-0	0-0	0	0	0	
Oct 13	at San Diego	Р	0	0	0	0-0	0-0	0	0	0	
Oct 24	vs. Houston*	Р	0	0	0	0-0	0-0	0	0	0	
Oct 30	vs. San Diego*	Р	0	0	0	0-0	0-0	0	0	0	
Nov 6	at Oakland	Р	0	0	0	0-0	0-0	0	0	0	
Nov 13	at New Orleans*	Р	0	0	0	0-0	0-0	0	0	0	
Nov 27	vs. Kansas City	Р	0	0	0	0-0	0-0	0	0	0	
Season	Totals	11/0	1	0	1	0-0	0-0	0	0	0	



### SHAQUIL BARRETT

# OUTSIDE LINEBACKER

6-1 • 237 • 3RD YR. • COLORADO STATE BORN: Nov. 17, 1992, in Baltimore, Md. HIGH SCHOOL: Boys Town (Neb.) High School Acquired: College Free Agent, 2014

NFL YEAR: 3rd • YEAR WITH BRONCOS: 3rd

NFL GAMES PLAYED/STARTED: 27/6 • POSTSEASON GP/GS: 3/0



#### BARRETT AT A GLANCE:

- A third-year outside linebacker who has played 27 games (6 starts) and three postseason contests, posting 61 tackles (41 solo), 7 sacks (53.5 yds.), six passes defensed, four forced fumbles, two fumble recoveries, one blocked kick and 12 special-teams stops.
- Competed on the Broncos' practice squad for the majority of his rookie season in 2014 in addition to spending two weeks on the active roster.
- Appeared in 38 career games (35 starts) for Colorado State University and totaled 246 tackles (116 solo), 18 sacks (119 yds.), 32.5 tackles for a loss (149 yds.) and three interceptions (101 yds.).
- Finished his career at CSU with seven forced fumbles, four fumble recoveries and three blocked kicks.
- Named Mountain West Conference Defensive Player of the Year as a senior for the Rams in 2013 after ranking fifth in the nation with 12 sacks (77 yds.) and 20.5 tackles for a loss (98 yds.).
- Entered the NFL with Denver as a college free agent on May 16, 2014.

CAREER TRANSACTIONS: Signed by Denver as a college free agent 5/16/14; Waived by Denver 8/30/14; Signed by Denver (practice squad) 9/1/14; Signed by Denver (active roster) 10/15/14; Waived by Denver 10/20/14; Signed by Denver (practice squad) 10/22/14; Signed by Denver (active roster) on 1/10/15.



**2016:** Barrett recorded one solo tackle and one pass defensed vs. Car. (9/8)... Posted one solo stop vs. Ind. (9/18)... Notched one solo tackle and one special-teams stop at Cin. (9/25)... Registered six tackles (3 solo), 0.5 sacs (4.5 yds.) and one pass defensed at T.B. (10/2)... Notched three tackles (2 solo) vs. Atl. (10/9)... Recorded one solo tackle for loss at S.D. (10/13)... Assisted on one tackle vs. Hou. (10/24)... Blocked an extra point attempt and made one tackle vs. S.D. (10/30)... Contributed four tackles (3 solo) and two special-teams stop at Oak. (11/6)... Sacked Drew Brees for 10 yards at N.O. (11/13)... Saw action on defense and special teams vs. K.C. (11/27).

2015: Barrett saw action in all 16 games (6 starts) and three postseason contests, posting 41 tackles (28 solo), 5.5 sacks (39 yds.), four passes defensed, four forced fumbles, two fumble recoveries and nine special-teams tackles... Tallied two tackles and one special-teams stop in Denver's three postseason contests... Made one tackle and one special-teams stop in his NFL debut vs. Bal. (9/13)... Strip-sacked Lions QB Matthew Stafford in the fourth quarter on *Sunday Night Football*... Recorded four tackles (2 solo), one sack (7 yds.), one forced fumble on special teams and three solo special-teams stops at Oak. (10/11)... Started his first career game at Cle. (10/18), finishing with nine tackles (6 solo), 1.5 sacks (10 yds.), three tackles for loss, one pass defensed, one forced fumble and one fumble recovery... Notched four tackles (3 solo) and recovered a special-teams fumble that led to a fourth-quarter touchdown vs. N.E. (11/29)... Posted three solo stops, one sack (3 yds.) and one pass defensed at S.D. (12/6)... Sacked Raiders QB Derek Carr for 12 yards and posted three solo tackles and one special-teams stop vs. Oak. (12/13)... Tallied two solo tackles and forced one fumble vs. S.D. (1/3)... Assisted on one tackle each in Denver's AFC Divisional Playoff Game vs. Pit. (1/17) and in Denver's AFC Championship Game vs. N.E. (1/24)... Posted one special-teams stop in Denver's Super Bowl 50 victory vs. Car. (2/7).

2014: Barrett, who entered the NFL with the Broncos as a college free agent, spent 16 weeks of the regular season competing on the club's practice squad... Was on the 53-man roster for the club's Week 7 game vs. S.F. (10/19) but was not activated... Active but did not play in Denver's AFC Divisional Playoff Game vs. Ind. (1/11).

<u>COLLEGE:</u> Barrett played three seasons (2011-13) for Colorado State University after transferring from the University of Nebraska-Omaha, which dropped its football program... Started 35-of-38 games for CSU and totaled 246 tackles (116 solo), 18 sacks (119 yds.), 32.5 tackles for a loss (149 yds.), three interceptions (101 yds.), six passes defensed, seven forced fumbles, four fumble recoveries and three blocked kicks... Named Mountain West Conference Defensive Player of the Year as a senior in 2013 after ranking fifth in the nation with 12 sacks (77 yds.) and 20.5 tackles for a loss (98 yds.).

<u>PERSONAL:</u> Attended Boys Town (Neb.) High School, where he was an all-state defensive lineman... Named Athlete of the Year at Boys Town... Shaquil Akeem Barrett was born on Nov. 17, 1992, in Baltimore, Md.

#### BARRETT'S REGULAR SEASON RECORD

Year Club	G	S	UT	Α	TT	S-Yds.	I-Yds.	PD	FF	FR	TD-Int.	TD-FR	S	Pts.
2014 Denver	0	0	0	0	0	0-0	0-0	0	0	0	0	0	0	0
2015 Denver	16	6	28	13	41	5.5-39	0-0	4	3	1	0	0	0	0
2016 Denver	11	0	13	7	20	1.5-14.5	0-0	2	0	0	0	0	0	0
CAREER TOTALS	27	6	41	20	61	7-53.5	0-0	6	3	1	0	0	0	0

ADDITIONAL STATISTICS: Special-teams tackles — 2015 (9), 2016 (3) TOTAL (12). Special-teams FF — 2015 (1), TOTAL (1). Special-teams FR — 2015 (1), TOTAL (1). Blocked Extra Point — 2016 (1), TOTAL (1).

		B	ARR	ETI	r's F	POSTS	EASC	ON F	REC	OR	D			
Year Club	G	S	UT	Α	TT	S-Yds.	I-Yds.	PD	FF	FR	TD-Int.	TD-FR	S	Pts.
2014 Denver	0	0	0	0	0	0-0	0-0	0	0	0	0	0	0	0
2015 Denver	3	0	0	2	2	0-0	0-0	0	0	0	0	0	0	0
CARFER TOTALS	3	Ò	Ò	2	2	0-0	0-0	Ò	Ò	Ò	ń	Ó	Ò	Ò

ADDITIONAL STATISTICS: Special-teams tackles — 2015 (1), TOTAL (1).


#### **BARRETT'S SINGLE-GAME HIGHS**

(Postseason in parentheses)

Tackles — 9 at Cleveland, 10/18/15 (1, twice, last vs. New England, 1/24/16). Sacks — 1.5 at Cleveland, 10/18/15 (none). Forced fumbles — 1, three times, last vs. San Diego, 1/3/16 (none). Recovered fumbles — 1 at Cleveland, 10/18/15 (none). Special-teams tackles — 3 at Oakland, 10/1/15 (1 vs. Carolina, 2/7/16).

### SHAQUIL BARRETT'S 2016 GAME-BY-GAME

2016 <b>D</b>	ENVER (7-4)		T₽	CKLE	ES						
Date	Opponent	P/S	UT	Α	TT	S-Yds.	I-Yds.	PD	FF	FR	
Sep 8	vs. Carolina*	Р	1	0	1	0-0	0-0	1	0	0	
Sep 18	vs. Indianapolis*	Р	1	0	1	0-0	0-0	0	0	0	
Sep 25	at Cincinnati*	Р	1	0	1	0-0	0-0	0	0	0	
Oct 2	at Tampa Bay*	Р	3	3	6	0.5-4.5	0-0	1	0	0	
Oct 9	vs. Atlanta	Р	2	1	3	0-0	0-0	0	0	0	
Oct 13	at San Diego	Р	1	0	1	0-0	0-0	0	0	0	
Oct 24	vs. Houston*	Р	0	1	1	0-0	0-0	0	0	0	
Oct 30	vs. San Diego*	Р	0	1	1	0-0	0-0	0	0	0	
Nov 6	at Oakland	Р	3	1	4	0-0	0-0	0	0	0	
Nov 13	at New Orleans*	Р	1	0	1	1-10	0-0	0	0	0	
Nov 27	vs. Kansas City	Р	0	0	0	0-0	0-0	0	0	0	
Season 7	Totals	11/0	13	7	20	1.5-14.5	0-0	2	0	0	



### KAPRI BIBBS

James Green Ja

**RUNNING BACK** 

5-11 • 203 • 3rd Yr. • Colorado State

BORN: Jan. 10, 1993, in Colorado Springs, Colo. HIGH SCHOOL: Plainfield (III.) North High School

Acquired: College Free Agent, 2014

NFL Year: 3rd • Year with Broncos: 3rd

NFL GAMES PLAYED/STARTED: 12/0



### **BIBBS AT A GLANCE:**

- A third-year running back who has appeared in 12 games for the Broncos (2014-16) in addition to competing on the team's practice squad.
- Spent four weeks of his rookie season in 2014 on Denver's active roster in addition to competing on the club's practice squad.
- Broke Colorado State University's single-season records for rushing yards (1,741), rushing touchdowns (31), total touchdowns (31) and points (186) in his lone season with the Rams after playing at the junior college level.
- Ranked sixth in the nation with 1,741 rushing yards and tied for No. 1 in the country with 31 touchdowns for the Rams in 2013.
- Entered the NFL with Denver as a college free agent on May 16, 2014.

CAREER TRANSACTIONS: Signed by Denver as a college free agent 5/16/14; Waived by Denver 8/30/14; Signed by Denver (practice squad) 9/1/14; Signed by Denver (active roster) 10/20/14; Waived by Denver 11/22/14; Signed by Denver (practice squad) 11/26/14; Waived by Denver 9/5/15; Signed by Denver (practice squad) 9/7/15; Signed by Denver (practice squad) 10/21/15.



2016: Bibbs made one catch for six yards vs. Car. (9/8)... Carried one time for seven yards vs. Ind. (9/18)... Posted two special-teams tackles at Cin. (9/25)... Rushed three times for 14 yards (4.7 avg.) at T.B. (10/2)... Saw action on special teams vs. Atl. (10/9), at S.D. (10/13) and vs. Hou. (10/24)... Carried twice for 4 yards vs. S.D. (10/30)... Scored his first career touchdown on a 69-yard reception and added two carries for 11 yards (5.5 avg.) and four kickoff returns for 79 yards (19.8 avg.) at Oak. (11/6)... Rushed seven times for 22 yards (3.1 avg.) at N.O (11/13)... Carried nine times for 22 yards (2.4 avg.) vs. K.C. (11/27).

2015: Bibbs was active for one game with Denver during his second NFL season while spending the rest of the year on the practice squad... Made his NFL debut at Cle. (10/18), returning one kickoff for 15 yards and posting one special-teams stop.

2014: Bibbs, who entered the NFL with Denver as a college free agent, spent the first seven weeks of his rookie season on the Broncos' practice squad before being elevated to the active roster on Oct. 22... Spent Games 11-16 on the Broncos practice squad.

<u>COLLEGE:</u> Played one season (2013) for Colorado State after two years in the junior college ranks... Appeared in all 14 games for the Rams as a junior in 2013 and was named a first-team All-Mountain West Conference selection... Broke the CSU single-season records for rushing yards (1,741), rushing touchdowns (31), total touchdowns (31) and points (186)... Received second-team All-America honors from the Walter Camp Football Foundation... Ranked sixth in the nation with 1,741 rushing yards and tied for No. 1 in the country with 31 touchdowns on 281 attempts (6.2 avg.)... Set a CSU single-game rushing mark with 312 yards vs. Nevada (11/9)... Scored six touchdowns at New Mexico (11/16) to set conference and school single-game records... Spent the Fall of 2012 taking classes at Front Range Community College in Ft. Collins, Colo., before transferring to CSU... Played his freshman season at Snow College in Ephraim, Utah, where he appeared in 11 games and rushed for 425 yards and six touchdowns on 74 attempts (5.6 avg.).

PERSONAL: Attended Plainfield (III.) North High School, where he set 26 school records, was a two-time Prairie League MVP and capped his prep career by earning Chicago Offensive Player of the Year honors from ESPNChicago.com (300 att., 2,654 yds., 38 TDs)... Established state records with 520 rushing yards and seven touchdowns in a 2010 game... Majored in ethnic studies at Colorado State... First name is pronounced kuh-PREE... Kapri Lashaw Bibbs was born on Jan. 10, 1993, in Colorado Springs, Colo.




# BIBBS' REGULAR SEASON RECORD

				RUSI	HING				RE	CEIVIN	IG				SCOR	ING		
Year Club	G	S	No.	Yds.	Avg.	LG	TD	No.	Yds.	Avg.	LG	TD	TD	TDr	TDp	TDrt	2pt F	Pts.
2014 Denve	er 0	0	0	0	0.0	_	0	0	0	0.0	_	0	0	0	Ö	0	0	0
2015 Denve	er 1	0	0	0	0.0	_	0	0	0	0.0	_	0	0	0	0	0	0	0
2016 Denve	er 11	0	24	80	3.3	10	0	2	75	37.5	69t	1	1	0	1	0	0	6
CAREER TOT	ALS 12	0	24	80	3.3	10	0	2	75	37.5	69t	- 1	- 1	0	1	0	0	6
<b>ADDITIONAL</b>																		
(1). Kickoff r	eturns — 2	2015 ( <sup>*</sup>	1 for 15 y	ards, 1	5.0 av	g., 15	i LG), .	2016 (4	for 79	yds.,	19.8 a	avg., .	26 LG),	TOTA	L (5 fc	or 94`ya	ards,	18.8
avg., 26 LG).																		
	eturns — 2	2015 (	1 for 15 y	ards, 1	5.0 av	g., 15	( <i>LG</i> ), .	2016 (4	for 79	yds., i	19.8 i	avg., .	26 LG),	TOTA	L (5 fc	or 94`ya	ards,	18.8

### KAPRI BIBBS' 2016 GAME-BY-GAME

2016 <b>DE</b>	ENVER (7-4)			RU	SHIN	IG			REC	EIVII	NG		SCOR	ING
Date	Opponent	P/S	No.	Yds.	Avg.	LG	TD	No.	Yds.	Avg.	LG	TD	2pt.	Pts.
Sep 8	vs. Carolina*	Р	0	0	_	_	0	1	6	6.0	6	0	0	0
Sep 18	vs. Indianapolis*	Р	1	7	7.0	7	0	0	0	_	_	0	0	0
Sep 25	at Cincinnati*	Р	0	0	_	_	0	0	0	_	_	0	0	0
Oct 2	at Tampa Bay*	Р	3	14	4.7	9	0	0	0	_	_	0	0	0
Oct 9	vs. Atlanta	Р	0	0	_	_	0	0	0	_	_	0	0	0
Oct 13	at San Diego	Р	0	0	_	_	0	0	0	_	_	0	0	0
Oct 24	vs. Houston*	Р	0	0	_	_	0	0	0	_	_	0	0	0
Oct 30	vs. San Diego*	Р	2	4	4.0	5	0	0	0	_	_	0	0	0
Nov 6	at Oakland	Р	2	11	5.5	10	0	- 1	69	69.0	69t	1	0	6
Nov 13	at New Orleans*	Р	7	22	3.1	9	0	0	0	_	_	0	0	0
Nov 27	vs. Kansas City	Р	9	22	2.4	8	0	0	0	_	_	0	0	0
Season 7	Totals	11/0	24	80	3.3	10	0	2	75	37.5	69t	- 1	0	6



# DEVONTAE BOOKER

RUNNING BACK

5-11 • 219 • UTAH

BORN: May 27, 1992, in Sacramento, Calif.

HIGH SCHOOL: Grant Union High School, Sacramento, Calif.

Acquired: Draft #4 (136th overall), 2016
NFL Year: 1st • Year with Broncos: 1st

NFL GAMES PLAYED/STARTED: 11/4

#### **BOOKER AT A GLANCE:**

- A rookie running back who has rushed 128 times for 475 yards (3.7 avg.) with two touchdown sand caught 18 passes for 141 yards (7.8 avg.) in his initial NFL season in 2016.
- Started 19-of-23 games played at the University of Utah after beginning his collegiate career at American River College.
- Rushed for 2,773 yards on 560 carries (5.0 avg.) with 21 touchdowns and caught 80 passes for 624 yards (7.8 avg.) with two touchdowns in his two seasons at Utah.
- Attended Grant Union High School in Sacramento, Calif., where he rushed for 2,884 yards and 45 touchdowns as a senior and was named to the Sacramento Bee's all-metro teams in 2008 and '09.
- Selected by the Broncos in the fourth round (136th overall) of the 2016 NFL Draft.



**2016**: Selected by the Broncos in the fourth round (136th overall) of the 2016 NFL Draft, Booker carried three times for eight yards (2.7 avg.) in his NFL debut vs. Car. (9/8)... Rushed nine times for 46 yards (5.1 avg.) and caught one pass for five yards vs. Ind. (9/18)... Carried four times for eight yards (2.0 avg.) and caught one pass for 17 yards at Cin. (9/25)... Carried seven times for 30 yards (4.3 avg.) at T.B. (10/2)... Rushed six times for 23 yards (3.8 avg.) and caught four passes for 36 yards (9.0 avg.) vs. Att. (10/9)... Carried five times for 46 yards (9.2 avg.) and caught two passes for seven yards (3.5 avg.)... Scored his first career touchdown (1 yd.) and finished with 17 carries for 83 yards (4.9 avg.) in addition to catching one pass for four yards vs. Hou. (10/24)... Carried 19 times for 54 yards (2.8 avg.) with one touchdown and caught five passes for 30 yards (6.0 avg.) vs. S.D. (10/30)... Rushed 10 times for 22 yards and caught one pass for eight yards at Oak. (11/6)... Carried 24 times for 76 yards (3.2 avg.) and caught two passes for 12 yards at N.O. (11/13)... Rushed 24 times for 79 yards (3.3 avg.) and caught one pass for 22 yards vs. K.C. (11/27).

COLLEGE: Booker started 19-of-23 games played at the University of Utah after beginning his collegiate career at American River College... Opened the first 10 games of 2015 before suffering a season-ending knee injury, finishing with 1,261 yards on 268 carries (4.7 avg.) with 11 touchdowns in addition to catching 37 passes for 318 yards (8.6 avg.)... Led the nation with 305 touches from scrimmage (30.5 per game) and carries per game (26.8) at the time of his knee injury... Named a Maxwell Award semifinalist (national player of the year) and Doak Walker Award semifinalist (nation's top running back) in addition to earning All-Pac-12 second-team honors... Started 9-of-13 contests his junior season, finishing with 292 carries for 1,512 yards (5.2 avg.) with 10 touchdowns in addition to 43 catches for 306 yards (7.1 avg.) with two touchdowns... Posted the second-most yards (1,512) and third-most carries (292) in school history, earning a first-team All-Pac-12 selection... Did not play football during the 2013 season.

HIGH SCHOOL: Booker attended Grant Union High School in Sacramento, Calif., where he rushed for 2,884 yards and 45 touchdowns as a senior... Helped Grant High to the 2008 CIF State Open Division state title as a junior, leading the team in rushing yards (1,850) and touchdowns (36)... Named to the Sacramento Bee's all-metro teams in 2008 and 2009.

**PERSONAL:** Booker received a bachelor's degree in sociology in December of 2015... Devontae Booker was born on May 27, 1992, in Sacramento, Calif.

		BC	OK	ER'	RE	GU	LA	R SI	EAS	50N	I R	EC	OR	D				
				RUS	HING				RE	CEIVIN	G				SCOR	ING		
Year Club	G	S	No.	Yds.	Avg.	LG	TD	No.	Yds.	Avg.	LG	TD	TD	TDr	TDp	<b>TDrt</b>	2pt	Pts.
2016 Denver	11	4	128	475	3.7	18	2	18	141	7.8	22	0	2	2	Ö	0	.0	12
CAREER TOTALS	11	4	128	475	3.7	18	2	18	141	7.8	22	0	2	2	0	0	0	12
ADDITIONAL STAT	ISTIC	S: Mis	scellane	ous tad	ckles –	- 20	16 (1)	TOTAL	L (1). I	Miscell	aneo	us FF	R — 20	016 (2	), TOT	AL (2	).	



# DEVONTAE BOOKER'S 2016 GAME-BY-GAME

2016 <b>D</b>	<b>ENVER</b> (7-4)			RU	SHIN	IG			REC	EIVI	NG		SCOR	ING
Date	Opponent	P/S	No.	Yds.	Avg.	LG	TD	No.	Yds.	Avg.	LG	TD	2pt.	Pts.
Sep 8	vs. Carolina*	Р	3	8	2.7	6	0	0	0	_	_	0	. 0	0
Sep 18	vs. Indianapolis*	Р	9	46	5.1	12	0	1	5	5.0	5	0	0	0
Sep 25	at Cincinnati*	Р	4	8	2.0	3	0	1	17	17.0	17	0	0	0
Oct 2	at Tampa Bay*	Р	7	30	4.3	11	0	0	0	_	_	0	0	0
Oct 9	vs. Atlanta	Р	6	23	3.8	8	0	4	36	9.0	11	0	0	0
Oct 13	at San Diego	Р	5	46	9.2	17	0	2	7	3.5	5	0	0	0
Oct 24	vs. Houston*	Р	17	83	4.9	12	1	1	4	4.0	4	0	0	6
Oct 30	vs. San Diego*	S	19	54	2.8	18	1	5	30	6.0	12	0	0	6
Nov 6	at Oakland	S	10	22	2.2	5	0	1	8	8.0	8	0	0	0
Nov 13	at New Orleans*	S	24	76	3.2	11	0	2	12	6.0	10	0	0	0
Nov 27	vs. Kansas City	S	24	79	3.3	13	0	1	22	22.0	22	0	0	0
Season 1	Totals	11/4	128	475	3.7	18	2	18	141	7.8	22	0	0	12



# MARLON BROWN

#### WIDE RECEIVER

6-5 • 214 • 4TH YR. • GEORGIA

Born: April 22, 1991, in Memphis, Tenn.

HIGH SCHOOL: Harding Academy, Memphis, Tenn.

Acquired: Free Agent, 2016

NFL YEAR: 4th • YEAR WITH BRONCOS: 1st

NFL GAMES PLAYED/STARTED: 38/15 • POSTSEASON GP/GS: 2/1



### **BROWN AT A GLANCE:**

- A fourth-year wide receiver who appeared in 38 regular-season games (15 starts) and two postseason contests (1 start) during his first four seasons with Baltimore (2013-15) and Denver (2016).
- Competed with the Broncos in 2016 during training camp before being designated as waived/injured on Aug. 4, 2016.
- Totaled 87 receptions for 891 yards (10.2 avg.) with seven touchdowns in his first three NFL seasons with the Ravens.
- Appeared in 10 games (2 starts) for Baltimore in 2015, finishing with 14 receptions for 112 yards (8.0 avg.).
- Posted career-highs of 49 catches for 524 yards (10.7 avg.) with seven touchdowns as a rookie in 2013 while starting 12-of-14 games played for Baltimore.
- Played 40 games (11 starts) at the University of Georgia and recorded 55 receptions for 851 yards (15.5 avg.) with eight touchdowns.
- Joined the Broncos as a free agent on Nov. 21, 2016.
- Entered the NFL with Baltimore as a college free agent on May 14, 2013.

CAREER TRANSACTIONS: Signed by Baltimore as a college free agent 5/14/13; Waived by Baltimore 5/13/16; Signed by Denver 7/27/16; Waived by Denver 8/4/16; Signed by Denver 11/21/16.



**2016**: Brown spent time competing with Denver in training camp before being released on Aug. 4... Signed by Denver to the active roster on Nov. 21... Was inactive vs. K.C. (11/27).

2015: Brown appeared in 10 games (2 starts) for Baltimore, catching 14 passes for 112 yards (8.0 avg.)... Saw action in the first 10 games of the season before being inactive the remaining six contests.

2014: Brown played 14 games (1 starts) for Baltimore, posting 24 catches for 255 yards (10.6 avg.)... Helped Baltimore's offense set franchise single-season records in yards (5,838) and points scored (409)... Made a pair of special-teams stops in his in postseason debut in the AFC Wild Card Game at Pit. (1/3)... Started his first-career postseason game and led the team with 5 receptions for 39 yards (7.8 avg.) in the AFC Divisional Playoff Game at N.E. (1/10).

2013: Brown, who entered the NFL with Baltimore as a college free agent, set career-highs in receptions (49), receiving yards (524) and touchdowns (7)... Matched a Ravens' rookie record with seven receiving scores... Made his first career start in his NFL debut at Den. (9/5)... Scored a pair of touchdowns at Cle. (11/3)... Earned Pepsi Next Rookie of the Week honors in Week 14 after setting career highs in receptions (7) and receiving yards (92) vs. Min. (12/8).

<u>COLLEGE:</u> Brown appeared in 40 career games (11 starts) at the University of Georgia, recording 55 receptions for 851 yards (15.5 avg.) and 8 touchdowns... Registered four-career 100-yard receiving contests in his collegiate career... Played eight games (6 starts) as a senior in 2012, catching 27 receptions for 469 yards (17.4 avg.) with 4 touchdowns before suffering a season-ending knee injury... Saw action in 12 games (5 starts) as a junior, recording 15 catches for 234 yards (15.6 avg.) and 3 touchdowns.

<u>PERSONAL:</u> Brown attended the Harding Academy in Memphis, Tenn., where he became the first Memphis private-schooler to be named a Parade All-American in 2009... Earned USA Today All-USA second-team honors as a high school senior in addition to being named Tennessee's Mr. Football in 2008... Also was named all-state in basketball... Marlon Brown was born on April 22, 1991, in Memphis, Tenn.

### **BROWN'S REGULAR SEASON RECORD**

				REC	CEIVING					SCOR	ING		
Year Club	G	S	No.	Yds.	Avg.	LG	TD	TD	TDr	TDp	TDrt	2pt	Pts.
2013 Baltimore	14	12	49	524	10.7	59	7	7	0	7	0	0	42
2014 Baltimore	14	1	24	255	10.6	22	0	0	0	0	0	0	0
2015 Baltimore	10	2	14	112	8.0	22	0	0	0	0	0	0	0
2016 Denver	0	0	0	0	_	_	0	0	0	0	0	0	0
CAREER TOTALS	38	15	87	891	10.2	59	7	7	0	7	0	0	42

ADDITIONAL STATISTICS: Special-teams tackles — 2014 (1), 2015 (1), TOTAL (2). Miscellaneous tackles — 2013 (4), 2014 (2), 2015 (1), TOTAL (7). Rushed one time for -2 yards vs. Green Bay (10/13/13).

		BR	OWI	NS'S	POS	TSE	102A	N REC	ORI	)			
				RE	CEIVING					SCOR	ING		
Year Club	G	S	No.	Yds.	Avg.	LG	TD	TD	TDr	TDp	TDrt	2pt	Pts.
2014 Baltimore	2	1	6	48	8.0	13	0	0	0	Ö	0	0	0
CAREER TOTALS	2	1	6	48	8.0	13	0	0	0	0	0	0	0
Special-teams tackles	- 20	14 (2),	TOTAL (	2)									

#### FOWLER'S SINGLE-GAME HIGHS

(Postseason in parentheses)

Receptions — 7 vs. Minnesota, 12/8/13 (5 at New England, 1/10/15). Receiving yards — 92 vs. Minnesota, 12/8/13 (39 at New England, 1/10/15). Receiving touchdowns — 2 at Cleveland, 11/3/13 (none).

### MARLON BROWN'S 2016 GAME-BY-GAME

2016 <b>DE</b>	ENVER (7-4)		R	ECE	EIVING		SCOF	DNIS
Date	Opponent	P/S			Avg. LG By Denver		2pt.	Pts.
Nov 27	Nov 27 vs. Kansas City			IN	IACTIVE			
Season T	otals	0/0	0	0		0	0	0



# JARED CRICK

DEFENSIVE END

6-4 • 285 • 5TH YR. • NEBRASKA BORN: Aug. 21, 1989, in Cozad, Neb. HIGH SCHOOL: Cozad (Neb.) High School

Acquired: Unrestricted Free Agent, 2016
NFL Year: 5th • Year with Broncos: 1st

NFL Games Played/Started: 74/43 • Postseason GP/GS: 3/1



#### **CRICK AT A GLANCE:**

- A fifth-year defensive lineman who appeared in 74 regular-season games (43 starts) and three postseason contests (1 starts) with Houston (2012-15) and Denver (2016).
- Totaled 182 tackles (101 solo), 7.5 sacks (47.5 yds.), 17 passes defensed, two forced fumbles and two fumble recoveries in his first five NFL seasons.
- Opened all 16 contests and one postseason game for Houston in 2015, recording 48 tackles (28 solo), two sacks (14 yds.), one forced fumble and two fumble recoveries.
- Set career highs in 2014 for tackles (56), sacks (29) and passes defensed (6) while playing under Broncos Defensive Line Coach Bill Kollar.
- Played 42 games (33 starts) at the University of Nebraska, totaling 167 tackles (75 solo), 20 sacks (145 yds.), eight passes defensed and two blocked kicks.
- Named to the All-Big 12 Conference first team and Associated Press All-America second team as a junior for Nebraska after posting 73 tackles and 9.5 sacks (57 yds.)
- Joined the Broncos as an unrestricted free agent on April 6, 2016.
- Selected by the Texans in the fourth round (126th overall) of the 2012 NFL Draft.

<u>CAREER TRANSACTIONS</u>: Signed by Houston as a draft choice 5/14/12; Signed by Denver as an unrestricted free agent 4/6/16.



**2016**: Crick made one solo tackle vs. Car. (9/8) in his Broncos debut... Posted two tackles (1 solo) and one pass defensed vs. Ind. (9/18)... Registered two tackles (1 solo) at Cin. (9/25)... Tallied three tackles (2 solo), 0.5 sacks (4.5 yds.) and four quarterback hits at T.B. (10/2)... Notched five tackles (3 solo) vs. Atl. (10/9)... Tallied five tackles (3 solo) and 0.5 sacks (6 yds.) at S.D. (10/13)... Posted three tackles and one pass defensed vs. Hou. (10/24)... Totaled two tackles (1 solo), one sack (3 yds.) and two passes defensed vs. S.D. (10/30)... Registered one solo tackle at Oak. (11/6)... Tied for the team lead with six tackles (4 solo) and forced a fumble at N.O. (11/13)... Notched six tackles (3 solo) vs. K.C. (11/27).

2015: Crick opened all 16 games for the first time in his career, recording 48 tackles (28 solo), two sacks (14 yds.), two passes defensed, one forced fumble and two fumble recoveries... Tallied multiple defensive stops in 12 games... Started and recorded five tackles (2 solo) in Houston's AFC Wild Card Playoff Game vs. K.C. (1/9).

2014: Crick saw action in all 16 games (15 starts) and posted career highs in tackles (56), sacks (3.5) and passes defensed (6)... Tallied five or more tackles in six contests, including a career-best nine stops (2 solo) vs. Cin. (11/23)... Posted his first career sack vs. Buf. (9/28)... Finished the season with sacks in consecutive contests vs. Bal. (12/21) and vs. Jac. (12/28).

2013: Crick appeared in all 16 contests (1 start), registering 20 tackles (11 solo) and three passes defensed... Made his first career start in Houston's season opener at S.D. (9/9).

2012: Selected by the Houston Texans in the fourth round (126th overall) of the 2012 NFL Draft, Crick saw action in 15 regular-season games and two playoff contests during his rookie campaign... Posted 22 tackles (13 solo) and two passes defensed... Made his NFL debut vs. Mia. (9/9)... Appeared in both of Houston's postseason games, recording one tackle in Houston's AFC Divisional Playoff Game at N.E. (1/13).

<u>COLLEGE:</u> Crick appeared in 42 games for the University of Nebraska, opening 33 consecutive contests before suffering a season-ending pectoral injury his senior season... Totaled 167 tackles (75 solo), 20 sacks (145 yds.), eight passes defensed, one forced fumble, two fumble recoveries and two blocked kicks... Finished his collegiate career ranked eighth on Nebraska's all-time sacks list (20)... Named to the All-Big 12 Conference first team and Associated Press All-America second team as a junior after posting 73 tackles and 9.5 sacks (57 yds.)... Received All-Big 12 Conference first-team honors following his sophomore year... Earned the Brook Berringer Memorial Scholarship for his community work and was Nebraska's first-ever winner of a Big Ten Sportsmanship Award.

**PERSONAL:** Crick was a three-sport star at Cozad (Neb.) High School, competing in football, basketball and track and field... Earned All-Nebraska honors as a junior and senior from the *Omaha World-Herald* and the *Lincoln Journal Star.*.. Played defensive end and tight end as a senior, making 68 tackles and catching 15 passes for 284 yards and four touchdowns... Jared Crick was born on Aug. 21, 1989.



		CF	RICK'	SF	REG	ULAR	SEAS	ON	RE	COI	RD			
Year Club	G	S	UT	Α	TT	S-Yds.	I-Yds.	PD	FF	FR	TD-Int.	TD-FR	S	Pts.
2012 Houston	15	0	13	9	22	0-0	0-0	2	0	0	0	0	0	0
2013 Houston	16	1	11	9	20	0-0	0-0	3	0	0	0	0	0	0
2014 Houston	16	15	29	27	56	3.5-20	0-0	6	0	0	0	0	0	0
2015 Houston	16	16	28	20	48	2.0-14	0-0	2	1	2	0	0	0	0
2016 Denver	11	11	20	16	36	2-13.5	0-0	4	- 1	0	0	0	0	0
CAREER TOTALS	74	43	101	81	182	7.5-47.5	0-0	17	2	2	0	O	0	Ō
			CRIC	K'S	5 PC	STSE	ASON	I RE	ECC	RD				
v 01.1	_	_		-		0.1/1	1.7/1				TD 1 1	TD 50	_	ъ.

Year Club	G	S	UT	Α	TT	S-Yds.	I-Yds.	PD	FF	FR	TD-Int.	TD-FR	S	Pts.
2012 Houston	2	0	0	1	1	0-0	0-0	0	0	0	0	0	0	0
2015 Houston	1	1	2	3	5	0-0	0-0	0	0	0	0	0	0	0
CAREER TOTALS	3	1	2	4	6	0-0	0-0	0	0	0	0	0	0	0

### CRICK'S SINGLE-GAME HIGHS

(Postseason in parentheses)

Tackles — 9 vs. Cincinnati, 11/23/14 (5 vs. Kansas City, 1/9/16). Sacks — 1.5 vs. Buffalo, 9/28/14 (none). Sack yards — 10 vs. Baltimore, 12/21/14 (none). Forced Fumbles — 1, twice, last at New Orleans, 11/13/16 (none).

### JARED CRICK'S 2016 GAME-BY-GAME

2016 <b>D</b>	ENVER (7-4)		T/	ACKLE	S					
Date	Opponent	P/S	UT	Α	TT	S-Yds.	I-Yds.	PD	FF	FR
Sep 8	vs. Carolina*	S	1	0	1	0-0	0-0	0	0	0
Sep 18	vs. Indianapolis*	S	1	1	2	0-0	0-0	1	0	0
Sep 25	at Cincinnati*	S	1	1	2	0-0	0-0	0	0	0
Oct 2	at Tampa Bay*	S	2	1	2	0.5-4.5	0-0	0	0	0
Oct 9	vs. Atlanta	S	3	2	5	0-0	0-0	0	0	0
Oct 13	at San Diego	S	3	2	5	0.5-6	0-0	0	0	0
Oct 24	vs. Houston*	S	0	3	3	0-0	0-0	1	0	0
Oct 30	vs. San Diego*	S	1	1	2	1-3	0-0	2	0	0
Nov 6	at Oakland	S	1	0	1	0-0	0-0	0	0	0
Nov 13	at New Orleans*	S	4	2	6	0-0	0-0	0	1	0
Nov 27	vs. Kansas City	S	3	3	6	0-0	0-0	0	0	0
Season	Totals	11/11	20	16	36	2-13.5	0-0	4	1	0



# **AUSTIN DAVIS**

QUARTERBACK

6-2 • 221 • 5th Yr. • Southern Miss

BORN: June 2, 1989, in Meridian, Miss.

HIGH SCHOOL: West Lauderdale School, Collinsville, Miss.

Acquired: Free Agent, 2016

NFL YEAR: 5th • YEAR WITH BRONCOS: 1st

NFL GAMES PLAYED/STARTED: 13/10



4

### DAVIS AT A GLANCE:

- A fifth-year quarterback who has appeared in 13 games (10 starts) with St. Louis (2012-14), Cleveland (2015) and Denver (2016).
- Completed 236-of-378 passes (62.4 pct.) with 13 touchdowns and 12 interceptions (80.4 rtg.) in addition to rushing for 69 yards on 23 carries (3.0 avg.).
- Saw action in three games (2 starts) for Cleveland in 2015, finishing 56-of-94 (59.6 pct.) for 547 yards with one touchdown and one interception.
- Started 8-of-10 games played for St. Louis in 2014, completing 180-of-294 passes (63.4 pct.) for 2,001 yards with 12 touchdowns and nine interceptions (85.1 rtg.)
- Passed Pro Football Hall of Fame QB Brett Favre in nearly every major statistical record at Southern Miss University after beginning his career as a walk-on.
- Joined the Broncos as a free agent on Sept. 3, 2016.
- Entered the NFL with St. Louis as a college free agent on May 8, 2012.

**CAREER TRANSACTIONS:** Signed by St. Louis as a college free agent 5/8/12; Waived by St. Louis 8/31/13; Signed by Miami (practice squad) 9/10/13; Waived by Miami 9/17/13; Signed by St. Louis 10/23/13; Released by St. Louis 9/5/15; Signed by Cleveland 9/7/15; Released by Cleveland 8/29/16; Signed by Denver 9/3/16.



**2016:** Davis competed with Cleveland in training camp and the preseason before being signed by Denver on Sept. 3... Was inactive vs. Car. (9/8), vs. Ind. (9/18), at Cin. (9/25) and at T.B. (10/2)... Was active, but did not play vs. Atl. (10/9)... Was inactive at S.D. (10/13), vs. Hou. (10/24), vs. S.D. (10/30), at Oak. (11/6), at N.O. (11/13) and vs. K.C. (11/27).

2015: Davis appeared in three games (2 starts) with Cleveland, completing 56-of-94 passes (59.6 pct.) for 547 yards with one touchdown and three interceptions... Was active, but did not play in seven contests.

2014: Davis saw action in 10 games (8 starts) and completed 180-of-284 passes (63.4 pct.) for 2,001 yards with 12 touchdowns and nine interceptions (85.1 rtg.)... Went 3-5 in his eight starts while opening games 2-9... Made his first career start at T.B. (9/14)... Threw three touchdowns in consecutive weeks vs. Dal. (9/21) and at Phil (10/5).

**2013**: Davis spent training camp with the Rams before being signed to the Dolphins' practice squad... Signed with the Rams after Week 8 and was active for nine games.

2012: Davis, who entered the NFL as a college free agent with St. Louis on May 8, spent the entire season on the active roster.

**COLLEGE:** Davis passed Pro Football Hall of Fame QB Brett Favre in nearly every major statistical record in Southern Mississippi University history... Finished his collegiate career 933-of-1,527 passing (61.1 pct.) for 10,898 yards with 83 touchdowns and 27 interceptions in addition to rushing 460 times for 1,375 yards (3.0 avg.) with 25 touchdowns.

Led Southern Miss to 12 wins and a Conference USA championship as a senior... Passed Brett Favre in nearly every major statistical record in school history, including a school record 3,331 yards in 2011...Named the 2011 Burlsworth Trophy winner as the nation's top former walk-on... Earned All-Conference USA second team honors as a sophomore and junior... Earned a degree in business administration.

<u>PERSONAL:</u> Davis attended West Lauderdale School in Collinsville, Miss., where he threw for 1,100 yards passing with 15 touchdowns in addition to rushing for 600 yards with six touchdowns as a senior...Received all-area honors and participated in the Mississippi/Alabama All-Star game... Also named all-state in baseball... Drafted by the Boston Red Sox in the 2012 MLB Draft in the 31st round...Brother, Bo, played for the San Diego Padres... Austin Davis was born on June 2, 1989.

### **DAVIS' REGULAR SEASON RECORD**

						PASSIN	IG							
Year Club	G	S	Att.	Comp.	Pct.	Yds.	Yds./Att.	TD	%	Int.	%	LG	Sack/Yds.	Rtg.
2012 St. Louis	0	0	0	Ó	_	0	_	0	_	0	_	0	0.0	_
2013 St. Louis	0	0	0	0	_	0	_	0	_	0	_	0	0.0	_
2014 St. Louis	10	8	284	180	63.4	2,001	7.0	12	4.2	9	3.2	59t	29/179	85.1
2015 Cleveland	3	2	94	56	59.6	547	5.8	1	1.1	3	3.2	42t	11/96	66.2
2016 Denver	0	0	0	0	_	0	_	0	_	0	_	0	0.0	_
CAREER TOTALS	13	10	378	236	62.4	2,548	6.7	13	3.4	12	3.2	59t	40/275	80.4
		- 1	RUSHIN	G							SCOF	RING		
Year Club	At		RUSHIN Yds.	G Avg.	LG	TD		Т	D -	ΓDr	SCOF TDp	RING TDri	t 2pt	Pts.
Year Club 2012 St. Louis					LG	<b>TD</b> 0		Т	<b>D</b> .	<b>ΓDr</b> 0			t 2pt	Pts.
		t. 0 0	Yds. 0 0	Avg.	_	<b>TD</b> 0 0		Т	<b>D</b> -	<b>ΓDr</b> 0 0	<b>TDp</b> 0 0		t 2pt	0
2012 St. Louis		t. 0	Yds. 0 0 36	Avg. — — 2.3	<u></u>	<b>TD</b> 0 0 0 0		-	<b>D</b> -0 -0 -0 -0 -0 -0 -0 -0 -0 -0 -0 -0 -0	T <b>Dr</b> 0 0 0	<b>TDp</b> 0		t 2pt 0 0 0 0 0	Pts. 0 0 72
2012 St. Louis 2013 St. Louis		t. 0 0	Yds. 0 0	Avg.	_	<b>TD</b> 0 0 0 0 0		-	0	TDr 0 0 0 0	<b>TDp</b> 0 0		t 2pt 0 0 0 0 0 0 0 0 0	0
2012 St. Louis 2013 St. Louis 2014 St. Louis		t. 0 0	Yds. 0 0 36	Avg. — — 2.3	<u></u>	<b>TD</b> 0 0 0 0 0 0		-	0	TDr 0 0 0 0	<b>TDp</b> 0 0		t 2pt 0 0 0 0 0 0 0 0 0 0 0 0 0	0

ADDITIONAL STATISTICS: Fumble recoveries — 2014 (2), TOTAL (2).


### **DAVIS' SINGLE-GAME HIGHS**

(Postseason in parentheses)

Pass attempts = 49 at Philadelphia, 10/5/14. Pass completions = 30 vs. Dallas, 9/21/14. Longest pass completion = 59 at Arizona, 11/9/14. Touchdown passes = 3, twice, last at Philadelphia, 10/5/14.

### **AUSTIN DAVIS' 2016 GAME-BY-GAME**

2016 DENVER	₹ (7-4)			P/	ASSING						RUS	HING	3	
Opponent	P/S	Att.	Comp.	Yds.	Pct. TD	INT L	LG	S/Yds.	Rtg.	Att.	Yds.	Avg.	LG	TD
GAMES 1-4					INAC	TIVE						-		
vs. Atl. (10/9)					DNP									
GAMES 6-11					INAC	TIVE								
Season Totals	0/0	0	0	0	<b>—</b> 0	0	0	0.0	_	0	0	_	_	0



# TODD DAVIS

#### INSIDE LINEBACKER

6-1 • 230 • 3rd Yr. • Sacramento State

BORN: May 17, 1992, in Palmdale, Calif.

HIGH SCHOOL: Paraclete High School, Lancaster, Calif.

Acquired: Waivers (New Orleans), 2014

NFL Year: 3rd • Year with Broncos: 3rd

NFL GAMES PLAYED/STARTED: 36/15 • POSTSEASON GP/GS: 4/0



### DAVIS AT A GLANCE:

- A third-year linebacker who has seen action in a combined 36 regular-season games (15 starts) and four postseason contests with New Orleans (2014) and Denver (2014-16).
- Recorded 88 tackles (58 solo), 0.5 sacks (2.5 yds.), four passes defensed, two fumble recoveries and 12 special-teams stops in his first three NFL seasons.
- Posted 14 tackles (11 solo) and seven special-teams stops for Denver in 2015.
- Totaled 17 tackles (9 solo), two passes defensed and five special-teams tackles—all with Denver—in six games (2 starts) in 2014.
- Played 45 games for Sacramento State University and finished his collegiate career with 351 tackles (157 solo), 9.5 sacks (68 yds.), three interceptions (35 yds.), six passes defensed and one blocked kick.
- Left Sacramento State ranked second in school history with 351 tackles (157 solo).
- Assigned to the Broncos via waivers from New Orleans on Nov. 13, 2014.
- Entered the NFL with New Orleans as a college free agent on June 23, 2014.

CAREER TRANSACTIONS: Signed by New Orleans as a college free agent 6/23/14; Waived by New Orleans 8/30/14; Signed by New Orleans (practice squad) 9/1/14; Waived by New Orleans 9/4/14; Signed by New Orleans (practice squad) 9/18/14; Signed by New Orleans (active roster) 10/18/14; Waived by New Orleans (practice squad) 10/22/14; Signed by New Orleans (practice squad) 10/22/14; Signed by New Orleans (active roster) 10/29/14; Waived by New Orleans 11/12/14; Claimed off waivers by Denver 11/13/14.



2016: Davis led the team with seven tackles (6 solo) and added 0.5 sacks (2.5 yds.) vs. Car. (9/8)... Notched five tackles (3 solo) vs. Ind. (9/18)... Recorded five solo tackles at Cin. (9/25)... Totaled three tackles (2 solo) and one pass defensed at T.B. (10/2)... Tallied seven tackles (5 solo) vs. Atl. (10/9)... Registered four tackles (1 solo) at S.D. (10/13)... Posted four tackles (2 solo) and recovered a fumble vs. Hou. (10/24)... Finished with a career-high eight tackles (3 solo) and one pass defensed vs. S.D. (10/30)... Notched four solo tackles at Oak. (11/6)... Tied for the team lead with six tackles (5 solo) at N.O. (11/13)... Recorded four tackles (2 solo) vs. K.C. (11/27).

2015: Davis appeared in all 16 regular-season games (2 starts) and all three of Denver's postseason contests, finishing with 14 tackles (11 solo) and seven special-teams stops... Recovered a fumble and a tackle on special teams at K.C. (9/17)... Led the team with a career-best three special-teams stops at Cle. (10/18)... Started and made four solo tackles vs. Oak. (12/13)... Played in Denver's AFC Divisional Playoff Game vs. Pit. (1/17), in Denver's AFC Championship Game vs. N.E. (1/24) and Denver's Super Bowl 50 victory vs. Car. (2/7).

2014: Davis, who entered the NFL with New Orleans as a college free agent, appeared in a combined nine regular-season games (2 starts) for the Saints and Broncos... Played three games for the Saints and recorded three special-teams stops... Waived by New Orleans on Nov. 12 and was claimed by Denver on Nov. 13... Saw action in six contests (2 starts) with the Broncos, totaling 17 tackles (9 solo), two passes defensed and two special-teams stops... Made his Broncos debut vs. Mia. (11/23), playing 15 special-teams snaps and tallying a special-teams tackle... Recorded his first career defensive tackle at S.D. (12/14) and finished the game with four total stops (1 solo)... Made his first career start at middle linebacker on *Monday Night Football* at Cin. (12/22) and finished with a career-high seven tackles (3 solo)... Led the team with six tackles (5 solo) and recorded his first pass defensed vs. Oak. (12/28).

**COLLEGE:** Davis played 45 games at Sacramento State University and finished his collegiate career ranked second in school history with 351 tackles (157 solo) in addition to totaling 9.5 sacks (68 yds.), four forced fumbles, one fumble recovery, three interceptions (35 yds.), six passes defensed and one blocked kick... Appeared in 12 games as a senior and tallied a team-leading 131 tackles (54 solo), five sacks (36 yds.), two forced fumbles, two interceptions (34 yds.), four passes defensed and one blocked kick... Named a first-team All-Big Sky Conference selection and second-team All-America choice by *The Sports Network* following his senior year... Named second-team All-Big Sky and the team's defensive MVP as a junior.

PERSONAL: Davis attended Paraclete High School in Lancaster, Calif., where he recorded 119 tackles and three



sacks as a senior to earn first-team all-state honors.... Todd Davis was born on May 17, 1992, in Palmdale, Calif.

			D	AVIS	'R	EGU	LAR S	EASC	ON F	REC	OF	D			
Year	Club	G	S	UT	Α	TT	S-Yds.	I-Yds.	PD	FF	FR	TD-Int.	TD-FR	S	Pts.
2014	N.O./Den.	9	2	9	8	17	0-0	0-0	2	0	0	0	0	0	0
2015	Denver	16	2	11	3	14	0-0	0-0	0	0	0	0	0	0	0
2016	Denver	11	11	38	19	57	0.5-2.5	0-0	2	0	1	0	0	0	0
CAREE	R TOTALS	36	15	58	31	88	0.5-2.5	0-0	4	0	- 1	0	0	0	0
ADDIT	TONAL STAT	ISTICS	: Spec	cial-team	s tack	les — 2	014 (5), 20	15 (7), TOT	AL (12)	. Spec	ial-tea	ms FR — .	2015 (1),	TOTA	L (1).
				DAY	/15	PO	STSE	ACON	DE	CO	BD.				
				DA	113	F 0.	3 I 3E,	43014	KE.		ND				
Year	Club	G	S	UT	Α	TT	S-Yds.	I-Yds.	PD	FF	FR	TD-Int.	TD-FR	S	Pts.
2014	Denver	1	0	3	3	6	0-0	0-0	0	0	0	0	0	0	0
2015	Denver	3	0	0	0	0	0-0	0-0	0	0	0	0	0	0	0
CAREE	R TOTALS	4	0	3	3	6	0-0	0-0	0	0	0	0	0	0	0

### 0-0 DAVIS' SINGLE-GAME HIGHS

(Postseason in parentheses)

 $\label{eq:total continuous} \textbf{Tackles} = 8 \text{ vs. San Diego, } 10/30/16 \text{ (6 vs. Indianapolis, } 1/11/15\text{).} \textbf{Sacks} = 0.5 \text{ vs. Carolina, } 9/8/16 \text{ (none).} \textbf{Sack yards} = 2.5 \text{ vs. Carolina, } 9/8/16 \text{ (none).} \textbf{Passes defensed} = 2 \text{ vs. Oakland, } 12/28/14 \text{ (none).} \textbf{Special-teams tackles} = 3 \text{ at Cleveland, } 12/28/14 \text{ (none).} \textbf{Special-teams tackles} = 3 \text{ at Cleveland, } 12/28/14 \text{ (none).} \textbf{Special-teams tackles} = 3 \text{ at Cleveland, } 12/28/14 \text{ (none).} \textbf{Special-teams tackles} = 3 \text{ at Cleveland, } 12/28/14 \text{ (none).} \textbf{Special-teams tackles} = 3 \text{ at Cleveland, } 12/28/14 \text{ (none).} \textbf{Special-teams tackles} = 3 \text{ at Cleveland, } 12/28/14 \text{ (none).} \textbf{Special-teams tackles} = 3 \text{ at Cleveland, } 12/28/14 \text{ (none).} \textbf{Special-teams tackles} = 3 \text{ at Cleveland, } 12/28/14 \text{ (none).} \textbf{Special-teams tackles} = 3 \text{ at Cleveland, } 12/28/14 \text{ (none).} \textbf{Special-teams tackles} = 3 \text{ at Cleveland, } 12/28/14 \text{ (none).} \textbf{Special-teams tackles} = 3 \text{ at Cleveland, } 12/28/14 \text{ (none).} \textbf{Special-teams tackles} = 3 \text{ at Cleveland, } 12/28/14 \text{ (none).} \textbf{Special-teams tackles} = 3 \text{ at Cleveland, } 12/28/14 \text{ (none).} \textbf{Special-teams tackles} = 3 \text{ at Cleveland, } 12/28/14 \text{ (none).} \textbf{Special-teams tackles} = 3 \text{ at Cleveland, } 12/28/14 \text{ (none).} \textbf{Special-teams tackles} = 3 \text{ at Cleveland, } 12/28/14 \text{ (none).} \textbf{Special-teams tackles} = 3 \text{ at Cleveland, } 12/28/14 \text{ (none).} \textbf{Special-teams tackles} = 3 \text{ at Cleveland, } 12/28/14 \text{ (none).} \textbf{Special-teams tackles} = 3 \text{ at Cleveland, } 12/28/14 \text{ (none).} \textbf{Special-teams tackles} = 3 \text{ at Cleveland, } 12/28/14 \text{ (none).} \textbf{Special-teams tackles} = 3 \text{ at Cleveland, } 12/28/14 \text{ (none).} \textbf{Special-teams tackles} = 3 \text{ at Cleveland, } 12/28/14 \text{ (none).} \textbf{Special-teams tackles} = 3 \text{ at Cleveland, } 12/28/14 \text{ (none).} \textbf{Special-teams tackles} = 3 \text{ at Cleveland, } 12/28/14 \text{ (none).} \textbf{Special-teams tackles} = 3 \text{ at Cleveland, } 12/28/14 \text{ (none).} \textbf{Special-teams tackles} = 3 \text{ at$ 10/18/15 (none).

### TODD DAVIS' 2016 GAME-BY-GAME

				,		/					
2016 <b>D</b>	ENVER (7-4)		T/	ACKLE	ES						
Date	Opponent	P/S	UT	Α	TT	S-Yds.	I-Yds.	PD	FF	FR	
Sep 8	vs. Carolina*	S	6	1	7	0.5-2.5	0-0	0	0	0	
Sep 18	vs. Indianapolis*	S	3	2	5	0-0	0-0	0	0	0	
Sep 25	at Cincinnati*	S	5	0	5	0-0	0-0	0	0	0	
Oct 2	at Tampa Bay*	S	2	1	3	0-0	0-0	1	0	0	
Oct 9	vs. Atlanta	S	5	2	7	0-0	0-0	0	0	0	
Oct 13	at San Diego	S	1	3	4	0-0	0-0	0	0	0	
Oct 24	vs. Houston*	S	2	2	4	0-0	0-0	0	0	1	
Oct 30	vs. San Diego*	S	3	5	8	0-0	0-0	1	0	0	
Nov 6	at Oakland	S	4	0	4	0-0	0-0	0	0	0	
Nov 13	at New Orleans*	S	5	1	6	0-0	0-0	0	0	0	
Nov 27	vs. Kansas City	S	2	2	4	0-0	0-0	0	0	0	
Season	Totals	11/11	38	10	57	0.5-2.5	0-0	2	0	1	



# A.J. DERBY

. . . . . . . . .

6-5 • 255 • 2ND YR. • ARKANSAS

BORN: Sept. 20, 1991, in Iowa City, Iowa HIGH SCHOOL: Iowa City (Iowa) High School ACQUIRED: Trade (New England), 2016 NFL YEAR: 2nd • YEAR WITH BRONCOS: 1st

NFL GAMES PLAYED/STARTED: 7/1



#### **DERBY AT A GLANCE:**

- A second-year tight end who has appeared in seven games (1 start) with New England (2015-16) and Denver (2016) after being acquired in a mid-season trade.
- Spent his initial NFL season in 2015 on injured reserve after suffering a season-ending injury in training camp.
- Played most of his college career as a quarterback before converting to a tight end before his senior season at the University of Arkansas, when he registered 22 receptions for 303 yards and three touchdowns.
- Began his collegiate career at the University of Iowa (2010-11) and Coffeyville Community College (2012) before playing his last two collegiate seasons at Arkansas.
- Acquired by the Broncos in a trade with the New England on Oct. 25, 2016.
- Selected by the Patriots in the sixth round (202nd overall) of the 2015 NFL Draft.

CAREER TRANSACTIONS: Signed by New England as a draft choice 5/8/15; Traded to Denver 10/25/16.



**2016:** Derby saw action in four-of-seven games with New England before being traded to Denver... Made his NFL debut at Ari. (9/11)... Was inactive for Week 2 and 3 before appearing in three consecutive contests... Was inactive at Pit. (10/23)... Acquired by Denver on Oct. 25... Was inactive vs. S.D. (10/30)... Started at Oak. (11/6)... Posted two catches for 22 yards (11.0 avg.) at N.O. (11/13)... Caught four passes for 43 yards (10.8 avg.) vs. K.C. (11/27).

**2015**: Selected by the Patriots in the sixth round of the 2015 NFL Draft (202nd overall), Derby spent his entire rookie season on injured reserve after suffering a season-ending injury in training camp.

**COLLEGE:** Derby began his collegiate career at quarterback at the University of Iowa (2010-11) and Coffeyville Community College (2012) before transferring to the University of Arkansas (2013-14) and moving to tight end before his senior year... Saw action in 18 games (8 starts) for the Razorbacks... Opened 7-of-11 games played at tight end as a senior, registering 22 receptions for 303 yards (13.7 avg.) with three touchdowns before suffering a season-ending injury.

PERSONAL: Derby earned first-team all-state honors following his junior and senior seasons at Iowa City High School, leading his team to a state championship as a senior... Completed 98-of-187 passes for 1,820 yards with 23 touchdowns while adding 752 yards rushing as a senior... Also lettered in basketball and base-ball... Father, John, played one game in the NFL with Detroit in 1992... Uncle, Glenn, played two seasons in the NFL with New Orleans (1989-90)... A.J. Derby was born on Sept. 20. 1991, in Iowa City, Iowa.

	E	DER	BY'S	RE	GULA	R S	EASO	N RE	COF	RD					
	RECEIVING SCORING														
Year Club	G	S	No.	Yds.	Avg.	LG	TD	TD	TDr	TDp	TDrt	2pt	Pts.		
2015 New England					IN.	JURED	RESERVE								
2016 N.E./Den.	7	1	6	65	10.8	13	0	0	0	0	0	0	0		
CAREER TOTALS	7	1	6	65	10.8	13	Ó	Ó	Ó	Ó	Ó	O	O		



# A.J. DERBY'S 2016 GAME-BY-GAME

2016 <b>N</b> .E	E. (8-2) / <b>DEN</b> . (7-4)			REC	EIVIN	IG		SCOR	DNI
Date	Opponent	P/S	No.	Yds.	Avg.	LG	TD	2pt.	Pts.
Sep 11	at Arizona*	Р	0	0	_	_	0	0	0
Sep 18	vs. Miami*			II.	VACTIVI	Ε			
Sep 25	vs. Houston*			II.	VACTIVI	Ε			
Oct 2	vs. Buffalo	Р	0	0	_	_	0	0	0
Oct 9	at Cleveland*	Р	0	0	_	_	0	0	0
Oct 16	vs. Cincinnati*	Р	0	0	_	_	0	0	0
Oct 23	at Pittsburgh*								
	· ·	ACQU	IRED B'	Y DENV	ER FRC	M NE	W ENG	LAND ON OC	T. 25
Oct 30	vs. San Diego*			11	IACTIVI	Ε			
Nov 6	at Oakland	S	0	0	_	_	0	0	0
Nov 13	at New Orleans*	Р	2	22	11.0	12	0	0	0
Nov 27	vs. Kansas City	Р	4	43	10.8	13	0	0	0
Season To	otals	7/1	6	65	11.0	13	0	0	0



### RILEY DIXON

PUNTE

6-4 • 221 • SYRACUSE

Born: Aug. 24, 1993, in Oneida, N.Y.

HIGH SCHOOL: Christian Brother Academy, Syracuse, N.Y.

Acquired: Draft #7 (228th overall), 2016

NFL Year: 1st • Year with Broncos: 1st

NFL GAMES PLAYED/STARTED: 11/0

#### **DIXON AT A GLANCE:**

- A rookie punter who has punted 54 times for 2,480 yards (45.9 avg. / 41.5 net).
- Played 39 games for Syracuse University after joining the team as a walk-on, totaling 218 punts for 9,291 yards (42.9 avg.) with 72 punts inside the 20-yard line.
- Selected by the Broncos in the seventh round (228th overall) of the 2016 NFL Draft.



**2016**: Selected in the seventh round (228th overall) of the 2016 NFL Draft, Dixon punted three times for 140 yards (46.7 avg. / 42.7 net) vs. Car. (9/8)... Punted two times for 98 yards (49.0 avg. / 39.0 net) vs. Ind. (9/18)... Punted five times for 231 yards (46.2 avg. / 41.4 net) at Cin. (9/25)... Punted seven times for 290 yards (47.1 avg. / 41.9 net) with five punts inside the 20-yard line at T.B. (10/9)... Punted six times for 290 yards (48.3 avg. / 43.8 net) with two punts inside the 20-yard line vs. Atl. (10/9)... Punted five times for 221 yards (44.2 avg. / 38.6 net) with two punts inside the 20-yard line at S.D. (10/13)... Punted six times for 255 yards (42.5 avg. / 40.7 net) with two punts inside the 20-yard line vs. Hou. (10/24)... Punted five times for 253 yards (50.6 avg. / 47.8 net), including a 68-yard punt from the end zone with just over two minutes remaining in the game vs. S.D. (10/30)... Punted six times for 267 yards (44.5 avg. / 39.2 net) at Oak. (11/6)... Punted three times for 124 yards (41.3 avg. / 40.0 net) with two punts inside the 20-yard line at N.O. (11/13)... Punted six times for 271 yards (45.2 avg. / 40.5 net) with three punts inside the 20-yard line vs. K.C. (11/27).

**COLLEGE:** Dixon played 39 games for Syracuse University after joining the team as a walk-on, totaling 218 punts for 9,291 yards (42.9 avg.) with 72 punts inside the 20-yard line... Appeared in 12 games in 2015, totaling 65 punts for 2,839 yards (43.7 gross / 41.9 net) while placing 28 kicks inside the 20-yard line (43.1%) in his senior season at Syracuse... Named one of 10 semifinalists for the Ray Guy Award (nation's top punter) and a semifinalist for the William V. Campbell Trophy (most outstanding football scholar-athlete)... Played 12 games as a junior, punting 75 times for 3,182 yards (42.4 avg.) with 23 punts inside the 20-yard line... Earned honorable mention All-ACC recognition and was a Burlsworth Trophy nominee (most outstanding player who began his career as a walk-on)... Completed the eventual game-winning pass (1 yd.) on a fake field goal in double overtime vs. Villanova (8/29/14)... Rushed for 42 yards on a fake punt against Notre Dame (9/27/14)... Saw action in all 13 games in 2013, punting 75 times for 3,161 yards (42.1 avg.)... Booted a school-record 75-yard punt against Clemson (10/5/13)... Rewarded with a scholarship at the end of his redshirt sophomore season.

HIGH SCHOOL: Dixon handled punting and kicking duties for Christian Brothers Academy in Syracuse, N.Y.... Named to the 2010 *Post-Standard* All-Central New York First Team... Also lettered in baseball.


PERSONAL: Dixon earned his undergraduate degree in accounting and is currently pursuing a master's degree in accounting... Named to Syracuse's Athletic Director Honor Roll in nine consecutive semesters in addition to making the 2013 and 2014 All-ACC Academic teams... Riley Dixon was born on Aug. 24, 1993, in Oneida, N.Y.

			DIX	ON'S	REG	ULAR	SEA	SON	REC	ORE	
Year C	Club	G	S	No.	Yds.	Avg.	Net.	TB	In 20	LG	Blk.
2016 E	Denver	11	0	54	2,480	45.9	41.5	3	17	68	0
CARFER	PIATOT	11	n	5/	2 480	45 O	/11 5	2	17	68	n



# RILEY DIXON'S 2016 GAME-BY-GAME

2016 <b>D</b>	<b>ENVER</b> (7-4)				PUI	NTING						
Date	Opponent	P/S	No.	Yds.	Avg.	Net.	TB	In 20	LG	Blk.	Opp. Ret.	Ret. Yds.
Sep 8	vs. Carolina*	Р	3	140	46.7	42.7	0	0	54	0	2	12
Sep 18	vs. Indianapolis*	Р	2	98	49.0	39.0	1	1	53	0	0	0
Sep 25	at Cincinnati*	Р	5	231	46.2	41.4	1	0	53	0	2	4
Oct 2	at Tampa Bay*	Р	7	330	47.1	41.9	0	5	57	0	3	37
Oct 9	vs. Atlanta	Р	6	290	48.3	43.8	1	2	62	0	1	7
Oct 13	at San Diego	Р	5	221	44.2	38.6	0	2	48	0	4	28
Oct 24	vs. Houston*	Р	6	255	42.5	40.7	0	2	49	0	2	11
Oct 30	vs. San Diego*	Р	5	285	50.6	47.8	0	0	68	0	3	14
Nov 6	at Oakland	Р	6	267	44.5	39.2	0	0	59	0	5	32
Nov 13	at New Orleans*	Р	3	124	41.3	40.0	0	2	45	0	2	4
Nov 27	vs. Kansas City	Р	6	271	45.2	40.5	0	3	59	0	2	28
Season 1	Totals	11/0	54	2,480	45.9	41.5	3	17	68	0	26	186



# LORENZO DOSS

CORNERBACK

5-11 • 187 • 2ND YR. • TULANE Born: Nov. 9. 1991. in New Orleans

HIGH SCHOOL: St. Augustine High School, New Orleans

Acquired: Draft #5 (164th overall), 2015

NFL Year: 2nd • Year with Broncos: 2nd

NFL GAMES PLAYED/STARTED: 10/0



- A second-year cornerback who appeared in 10 games during his first two seasons with the Broncos (2015-16).
- Started 34-of-37 games played in his three-year career at Tulane University, finishing with 126 tackles (94 solo), 15 interceptions, 35 passes defensed, one sack and two fumble recoveries.
- Owns the second most career interceptions (15) in Green Wave history with his 271 interception return yards ranking first in school annals.
- Selected by the Broncos in the fifth round (164th overall) of the 2015 NFL Draft.

CAREER TRANSACTIONS: Signed by Denver as a draft choice 5/14/15.



2016: Doss was inactive vs. Car. (9/8), vs. Ind. (9/18), at Cin. (9/25) and at T.B. (10/2)... Made his season debut vs. Atl. (10/9)... Was inactive at S.D. (10/13) and vs. Hou. (10/24)... Posted one solo tackle and two passes defensed vs. S.D. (10/30)... Made one solo tackle at Oak. (11/6) and at N.O. (11/13)... Was inactive vs. K.C. (11/27).

**2015**: Selected by the Broncos in the fifth round (164th overall) of the 2015 NFL Draft, Doss spent his entire rookie season on the active roster and appeared in six games... Made his NFL debut on special teams at Det. (9/27)... Posted a solo special-teams stop vs. K.C. (11/15)... Inactive for Denver's three postseason contests.

COLLEGE: Doss started 34-of-37 games played in his three-year career at Tulane University, finishing with 126 tackles (94 solo), 15 interceptions, 35 passes defensed, one sack and two fumble recoveries... Started all 12 games as a junior and earned second-team All-American Athletic Conference and All-Louisiana honors... Recorded 48 tackles (36 solo), three interceptions and 12 passes defensed... Named to the Chuck Bednarik Award, Bronko Nagurski Trophy and Walter Camp Player of the Year Preseason Watch Lists... Claimed second-team All-America status in addition to first-team All-Conference USA honors after leading the Green Wave with seven interceptions as a sophomore... Added 34 tackles (25 solo) and 16 passes defensed to go along with 185 interception return yards—including two touchdowns... Set a school freshman record with five interceptions.

PERSONAL: Doss helped lead St. Augustine High School in New Orleans to a pair of state playoff appearances, including a district title, as a senior... Named an honorable mention 4A all-state selection and a first-team All-District 10-4A pick as a senior after catching 15 passes for 330 yards (22.0 avg.)... Selected to represent Orleans Parish in the 2011 Lake Pontchartrain All-Star Classic... Lettered four years in baseball and twice in track and field... Majored in public relations at Tulane... His brother, Lee, played football at Southern University... Lorenzo Doss was born on April 22, 1994, in New Orleans.

		D	oss	' RE	EGU	LAR S	EASC	N F	REC	OR	D			
Year Club	G	S	UT	Α	TT	S-Yds.	I-Yds.	PD	FF	FR	TD-Int.	TD-FR	S	Pts.
2015 Denver	6	0	0	0	0	0-0	0-0	0	0	0	0	0	0	0
2016 Denver	4	0	3	0	3	0-0	0-0	2	0	0	0	0	0	0
CARFER TOTALS	10	ń	3	ń	3	0-0	0-0	2	ń	ń	ń	ń	ń	ń

ADDITIONAL STATISTICS: Special-teams tackles — 2015 (1), TOTAL (1).



# LORENZO DOSS' 2016 GAME-BY-GAME

2016 <b>D</b>	<b>ENVER</b> (7-4)		T₽	CKLE	S						
Date	Opponent	P/S	UT	Α	TT	S-Yds.	I-Yds.	PD	FF	FR	
GAMES :	1-4			INA	CTIVE						
Oct 9	vs. Atlanta	Р	0	0	0	0-0	0-0	0	0	0	
Oct 13	at San Diego			INA	CTIVE						
Oct 24	vs. Houston*			INA	CTIVE						
Oct 30	vs. San Diego*	Р	1	0	1	0-0	0-0	2	0	0	
Nov 6	at Oakland	Р	1	0	1	0-0	0-0	0	0	0	
Nov 13	at New Orleans*	Р	1	0	1	0-0	0-0	0	0	0	
Nov 27	vs. Kansas City			INA	CTIVE						
Season 7	Totals	3	0-0	0-0	2	0	0				



# JAMES FERENTZ

\_\_\_\_

ENTER

6-2 • 285 • 2ND YR. • IOWA

BORN: June 5, 1989, in Iowa City, Iowa HIGH SCHOOL: Iowa City (Iowa) High School Acquired: Waivers (Houston), 2015 NFL YEAR: 2nd • YEAR WITH BRONCOS: 2nd

NFL GAMES PLAYED/STARTED: 17/0 • POSTSEASON GP/GS: 1/0



### **FERENTZ AT A GLANCE:**

- A second-year center who appeared in 17 games and one postseason contest with Denver (2015-16) after spending his rookie season in 2014 competing on Houston's practice squad.
- Started 38 consecutive games during his last three seasons at the University of Iowa (2010-12), earning second-team All-Big Ten honors following his senior campaign.
- Assigned to the Broncos via waivers from Houston on Aug. 6, 2015.
- Entered the NFL with Houston as a college free agent on May 16, 2014.

CAREER TRANSACTIONS: Signed by Houston as a college free agent 5/16/14; Waived by Houston 8/30/14; Signed by Houston (practice squad) 9/1/14; Waived by Houston 9/5/15; Claimed off waivers by Denver 9/6/15.



**2016**: Ferentz was active but did not play vs. Car. (9/8)... Played special teams vs. Ind. (9/18)... Was active but did not play at Cin. (9/25), at T.B. (10/2), vs. Atl. (10/9) and at S.D. (10/13)... Saw action on offense vs. Hou. (10/24) and vs. S.D. (10/30)... Active, but did not play at Oak. (11/6), at N.O. (11/13) and vs. K.C. (11/27).

2015: Ferentz saw action on offense and special teams in 14 regular-season games and one postseason contest during his first season with Denver... Contributed in short-yardage situations, lining up at fullback and as an extra lineman... Made his NFL debut vs. Bal. (9/13)... Played his first career offensive snaps and saw action on special teams vs. Min. (10/4)... Was active, but did not play in Denver's AFC Divisional Playoff Game vs. Pit. (1/17)... Made his postseason debut in Denver's AFC Championship Game vs. N.E. (1/24)... Active, but did not play in Denver's Super Bowl 50 victory vs. Car. (2/7).

**2014:** Ferentz, who entered the NFL with Houston as a college free agent on May 16, spent his entire rookie season competing on the club's practice squad.

<u>COLLEGE:</u> Ferentz started 38-of-39 games played at the University of Iowa, opening 38 consecutive games during his last three seasons (2010-12)... Named to the Rimington Trophy (nation's top center) preseason watch list prior to his junior and senior seasons... Chosen as a second team All-Big Ten Conference selection by league coaches following his senior campaign... Opened all 13 games and was named honorable-mention All-Big Ten as a junior... Invited to compete in the East-West Shrine Game following the 2012 season.

**PERSONAL:** Ferentz was named first-team all-state as a junior and senior at lowa City (lowa) High School, where he helped his team advance to the state playoffs three consecutive years... Lettered four times in wrestling... His father, Kirk, is the University of Iowa's head football coach and his brother, Brian, is the offensive line coach for the Hawkeyes... James Ferentz (pronounced FAIR-ins) was born on June 5, 1989, in Iowa City, Iowa.

### FERENTZ'S REGULAR SEASON RECORD

Year	Club	G	S
2014	Houston	PRACTICE	SQUAD
2015	Denver	14	0
2016	Denver	3	0
CAREE	R TOTALS	17	0

#### **FERENTZ'S POSTSEASON RECORD**

Year	Club	G	S
2015	Denver	1	0
CARE	ER TOTALS	1	0



# **BENNIE FOWLER**

WIDE RECEIVER

6-1 • 212 • 2nd Yr. • Michigan State

BORN: June 10, 1991, in Bloomfield, Mich.

HIGH SCHOOL: Detroit Country Day School, Beverly Hills, Mich.

Acquired: College Free Agent, 2014

NFL Year: 2nd • Year with Broncos: 2nd

NFL Games Played/Started: 25/1 • Postseason GP/GS: 3/0

### **FOWLER AT A GLANCE:**

- A second-year wide receiver who has played 25 regular-season games (1 start) and three postseason contests for Denver (2015-16) after spending the entire 2014 season competing on the Broncos' practice squad.
- Posted 16 catches for 203 yards (12.7 avg.) in addition to making five special-teams tackles in 2015.
- Caught quarterback Peyton Manning's final pass attempt—a two-point conversion in the fourth quarter of Super Bowl 50 that gave Denver a 24-10 lead against Carolina.
- Appeared in 44 games (15 starts) during his collegiate career at Michigan State University and recorded 93 catches for 1,341 yards (14.4 avg.) with 11 touchdowns.
- Entered the NFL with Denver as a college free agent on May 10, 2014.

<u>CAREER TRANSACTIONS:</u> Signed by Denver as a college free agent 5/10/14; Waived by Denver 8/30/14; Signed by Denver (practice squad) 8/31/14.



2016: Fowler was inactive vs. Car. (9/8) and vs. Ind. (9/18)... Made one catch for 13 yards in his season debut at Cin. (9/25)... Saw action at T.B. (10/2)... Caught two passes for 13 yards (6.5 avg.) vs. Atl. (10/9)... Hauled in his first career touchdown catch (5 yds.) and finished with three catches for 22 yards (7.3 avg.) at S.D. (10/13)... Caught one pass for seven yards vs. Hou. (10/24)... Played vs. S.D. (10/30)... Caught one pass for four yards and made one special-teams tackle at Oak. (11/6)... Made one special-teams stop at N.O. (11/13)... Caught a 76-yard fourth quarter touchdown pass and made one special-teams tackle vs. K.C. (11/27).

2015: Fowler appeared in all 16 regular-season games (1 start) and three postseason contests for Denver... Posted 16 catches for 203 yards (12.7 average) and five special-teams tackles... Tallied a special-teams stop in his NFL debut vs. Bal. (9/13)... Forced a fumble on punt coverage and added a special-teams stop at K.C. (9/17)... Made his first NFL catch at Det. (9/27) and finished the game with four receptions for 50 yards (12.5 avg)... Hauled in a pair of passes for 46 yards (23.0 avg.) with a career-long of 41 yards at Oak. (10/11)... Earned his first NFL start at Pit. (12/20)... Recorded a pair of catches for 35 yards (17.5 avg.) in Denver's AFC Divisional Playoff Game vs. Pit. (1/17)... Saw action on offense and special teams in Denver's AFC Championship Game vs. N.E. (1/24)... Caught a two-point conversion—the last pass of QB Peyton Manning's 18-year career—to increase the Broncos' lead to 24-10 in Denver's Super Bowl 50 victory vs. Car. (2/7).

<u>2014:</u> Fowler, who entered the NFL with Denver as a college free agent, spent his entire rookie season on the club's practice squad.

<u>COLLEGE:</u> Fowler appeared in 44 games (15 starts) for Michigan State University and recorded 93 catches for 1,341 yards (14.4 avg.) with 11 touchdowns in addition to 16 rushes for 102 yards (6.4 avg.) and one score... Led the team in receiving yards (622) and receiving touchdowns (6) on 36 catches (17.3 avg.) as a senior in 2013 while producing a score or a first down on 26 of his grabs... Paced the Spartans with 524 receiving yards and added four touchdowns on a career-high 41 catches as a junior in 2012.

<u>PERSONAL:</u> Fowler attended Detroit Country Day School in Beverly Hills, Mich., where he was named an honorable mention all-state selection by the Associated Press as a senior all-purpose player (1,478 yds., 15 TDs)... Bennie Fowler was born on June 10, 1991, in Bloomfield, Mich.

FOWLER'S REGULAR SEASON RECORD													
					SCOR	ING							
Year Club	G	S	No.	Yds.	Ava.	LG	TD	TD	TDr	TDp	TDrt	2pt	Pts.
2015 Denver	16	1	16	203	12.7	41	0	0	0	Ö	0	0	0
2016 Denver	9	0	9	135	15.0	76t	2	2	0	2	0	0	12
CAREER TOTALS	25	- 1	25	338	13.5	76t	2	2	Ó	2	Ó	Ó	12

ADDITIONAL STATISTICS: Special-teams tackles — 2015 (5), 2016 (3), TOTAL (8). Special-teams FF — 2015 (1), TOTAL (1).



### **FOWLER'S POSTSEASON RECORD**

	RECEIVING										SCORING						
Year Club	G	S	No.	Yds.	Avg.	LG	TD	TD	TDr	TDp	TDrt	2pt Pts.					
2015 Denver	3	0	2	35	17.5	31	0	0	0	Ö	0	·1 2					
CAREER TOTALS	3	0	2	35	17.5	31	0	0	0	0	0	1 2					

### FOWLER'S SINGLE-GAME HIGHS

(Postseason in parentheses)

**Receptions** — 4 at Detroit, 9/27/15 (2 vs. Pittsburgh, 1/17/16). **Receiving yards** — 76t vs. Kansas City, 11/27/16 (35 vs. Pittsburgh, 1/17/16). **Receiving touchdowns** — 1, twice, last vs. Kansas City, 11/27/16 (none).

### BENNIE FOWLER'S 2016 GAME-BY-GAME

2016 DE	016 DENVER (7-4)			REC	EIVIN	IG		SCOR	ING	
Date	Opponent	P/S	No.		Avg.		TD	2pt.	Pts.	
Sep 8	vs. Carolina*			II.	IACTIVI	<u> </u>				
Sep 18	vs. Indianapolis*			II.	IACTIVI	<u> </u>				
Sep 25	at Cincinnati*	Р	1	13	13.0	13	0	0	0	
Oct 2	at Tampa Bay*	Р	0	0	_	_	0	0	0	
Oct 9	vs. Atlanta	Р	2	13	6.5	7	0	0	0	
Oct 13	at San Diego	Р	3	22	7.3	10	1	0	6	
Oct 24	vs. Houston*	Р	1	7	7.0	7	0	0	0	
Oct 30	vs. San Diego*	Р	0	0	_	_	0	0	0	
Nov 6	at Oakland	Р	1	4	4.0	4	0	0	0	
Nov 13	at New Orleans*	Р	0	0	_	_	0	0	0	
Nov 27 vs. Kansas City P		1	76	76.0	76t	1	0	6		
Season To	otals	9/0	9	135	13.5	76t	2	0	12	



# THOMAS GAFFORD

LONG SNAPPER

**6-2 • 250 • 9**TH YR. • Houston **Born:** Jan. 29, 1983, in Houston

HIGH SCHOOL: Clear Brook High School, Friendswood, Texas

Acquired: Free Agent, 2016

NFL YEAR: 9th • YEAR WITH BRONCOS: 1st

NFL GAMES PLAYED/STARTED: 120/0 • POSTSEASON GP/GS: 2/0

### **GAFFORD AT A GLANCE:**

- A ninth-year long snapper who has played 120 career games in addition to two postseason contests with Kansas City (2008-14), Chicago (2015), Oakland (2015) and Denver (2016).
- Snapped in 47 games for the University of Houston, contributing 16 special-teams tackles and two fumble recoveries.
- Joined the Broncos as a free agent on Nov 25, 2016.
- Entered the NFL with Green Bay as a college free agent on Jan. 5, 2006.

CAREER TRANSACTIONS: Signed by Green Bay as a college free agent 1/5/06; Waived by Green Bay 8/31/06; Signed by Seattle 1/17/07; Waived by Seattle 6/20/07; Signed by Green Bay 3/5/08; Waived by Green Bay 8/4/08; Signed by Chicago 8/19/08; Waived by Chicago 8/31/08; Signed by Kansas City 10/29/08; Waived by Kansas City 6/19/09; Signed by Kansas City 8/13/09; Signed by Chicago 3/18/15; Released by Chicago 11/28/15; Signed by Oakland 12/15/15; Signed by Denver 11/25/16.



2016: Gafford was signed by Denver on Nov. 25... Made his Broncos debut vs. K.C. (11/25).

2015: Gafford appeared in 14 games with Chicago and Oakland... Began the season with Chicago and played 11 games before being released on Nov. 28... Signed by Oakland on Dec. 15 and played the final three games of the season.

**2014:** Gafford snapped in all 16 games for the sixth consecutive year with Kansas City.

2013: Gafford snapped in all 16 games and posted three special-teams tackles with the Chiefs.

2012: Gafford appeared in all 16 games and made on special-teams tackle with Kansas City.

2011: Gafford snapped in all 16 games and made three special-teams tackles with Kansas City.

2010: Gafford snapped in all 16 games and one postseason contest with the Chiefs... Posted five special-teams stops.

2009: Gafford snapped in all 16 games with Kansas City for the first time in his career and made four special-teams tackles.

2008: Gafford competed in training camp with Green Bay and Chicago before being signed to Kansas City's active roster... Snapped in nine game for Kansas City.

2007: Gafford spent part of the offseason with Seattle before being waived on June 20.

2006: Gafford entered the NFL as a college free agent with Green Bay and competed with the team in training camp before being waived prior to the start of the season.

**COLLEGE:** Gafford played in 47 games for the University of Houston... Saw action in all 11 games as a senior in 2004, recording two special teams tackles... Appeared in 13 contests as a junior in 2003, producing nine special teams tackles and one forced fumble .. Saw action in 12 games as a sophomore in 2002, notching five special teams tackles and a fumble recovery... Played in all 11 games as a true freshman in 2001.

**PERSONAL:** Gafford attended Clear Brook High School in Friendswood, Texas, where he earned three varsity letters in football... Played wide receiver, quarterback, tight end and strong safety in high school... Also played baseball... Thomas Gafford was born on Jan. 29, 1983, in Houston.

### **GAFFORD'S REGULAR SEASON RECORD**

Year	Club	G	S
2008	Kansas City	9	0
2009	Kansas City	16	0
2010	Kansas City	16	0
2011	Kansas City	16	0
2012	Kansas City	16	0
2013	Kansas City	16	0
2014	Kansas City	16	0
2015	Chi./Oak.	14	0
2016	Denver	1	0
	D TOTAL 0	400	

CAREER TOTALS 120 0
ADDITIONAL STATISTICS: Special-teams tackles — 2009 (4), 2010 (5), 2011 (3), 2012 (1), 2013 (3), 2014 (1), 2015 (2), TOTAL (19). Special-teams FR — 2010 (1), TOTAL (1)

### **GAFFORD'S POSTSEASON RECORD**

Year	Club	G	S
2010	Kansas City	1	0
2013	Kansas City	1	0
CARE	ER TOTALS	2	0

# MAX GARCIA

GUARD

6-4 • 310 • 2nd Yr. • FLORIDA Born: Nov. 9, 1991, in Norcross, Ga. High School: Norcross (Ga.) High School

Acquired: Draft #4 (133rd overall), 2015
NFL Year: 2nd • Year with Broncos: 2nd

NFL Games Played/Started: 27/16 • Postseason GP/GS: 3/0



### **GARCIA AT A GLANCE:**

- A second-year offensive lineman who has seen action at both guard spots in 27 regular-season games (16 starts) and three postseason contests for Denver (2015-16).
- Started 37-of-39 games played at the University of Florida and the University of Maryland, earning starts at left tackle, left guard and center.
- Earned second-team All-Southeastern Conference honors after starting all 13 games at center his redshirt senior season for the Gators and grading out to more than 97 percent in his 757 snaps played.
- Selected by the Broncos in the fourth round (133rd overall) of the 2015 NFL Draft.

CAREER TRANSACTIONS: Signed by Denver as a draft choice 5/13/15.



**2016**: Garcia started at left guard vs. Car. (9/8), vs. Ind. (9/18), at Cin. (9/25), at T.B. (10/2), vs. Atl. (10/9), S.D. (10/13), vs. Hou. (10/24), vs. S.D. (10/3), at Oak. (11/6), at N.O. (11/13) and vs. K.C. (11/27).

2015; Selected by the Broncos in the fourth round (133rd overall) of the 2015 NFL Draft, Garcia appeared in all 16 regular-season games (5 starts) and all three postseason contests, seeing action at both guard spots... Made his NFL debut vs. Bal. (9/13)... Made his first start at left guard vs. N.E. (11/29), seeing action in all 79 offensive snaps at both guard spots.

**COLLEGE:** Garcia started 37-of-39 games played at the University of Florida and the University of Maryland, earning starts at left tackle, left guard and center... Voted second-team All-Southeastern Conference as a senior at Florida after starting all 13 games at center for the Gators following an offseason transition from left tackle and left guard... Graded out to more than 97 percent in his 757 snaps played... Was on the Rimington Trophy (nation's top center) watch list... Named SEC Offensive Lineman of the Week on two occasions... Started all 12 games and saw action at both left tackle and left guard in his first year competing with the Gators... Anchored the offensive line after being the only starter to not miss time due to injury... Redshirted in 2012 due to NCAA transfer rules... Started 12 games at left tackle for Maryland in 2011.

<u>PERSONAL:</u> Garcia was named honorable mention Class 5A All-Georgia his senior year at Norcross (Ga.) High School... Competed in the shot put and discuss events... Traveled to Australia in the summer of 2009 to compete in World Track meet... Majored in Family, Youth and Community Sciences at Florida... Played in the 2015 Senior Bowl and Medal of Honor Bowl following his collegiate career... Max Garcia was born on Nov. 9, 1991, in Norcross, Ga.

### **GARCIA'S REGULAR SEASON RECORD**

 Year
 Club
 G
 S

 2015
 Denver
 16
 5

 2016
 Denver
 11
 11

 CAREER TOTALS
 27
 17

ADDITIONAL STATISTICS: Miscellaneous tackles — 2015 (3), 2016 (1), TOTAL (4). Miscellaneous FR — 2015 (2), TOTAL (2).

#### **GARCIA'S POSTSEASON RECORD**

 Year
 Club
 G
 S

 2015
 Denver
 3
 0

 CAREER TOTALS
 3
 0



# ADAM GOTSIS

DEFENSIVE END

6-4 • 287 • GEORGIA TECH

BORN: Sept. 23, 1992, in Melbourne, Victoria, Australia
HIGH SCHOOL: Kew High School, Abbotsford, Victoria, Australia

Acquired: Draft #2 (63rd overall), 2016
NFL YEAR: 1st • YEAR WITH BRONCOS: 1st
NFL GAMES PLAYED/STARTED: 11/0

### **GOTSIS AT A GLANCE:**

- A rookie defensive end who appeared in 48 games (37 starts) at Georgia Tech, totaling 110 tackles (69 solo), 12.5 sacks (75 yds.), two interceptions (2 yds.), two fumble recoveries and four blocked kicks.
- Competed in Australian Rules Football for eight years before playing American Rules Football for the Monash Warriors in Melbourne, Victoria, Australia.
- Became the highest-drafted Australian-born player in NFL history and the first Australianborn player to be drafted by the Broncos.
- Selected by the Broncos in the second round (63rd overall) of the 2016 NFL Draft.



**2016:** Selected by the Broncos in the second round (63rd overall) of the 2016 NFL Draft, Gotsis made his NFL debut vs. Car. (9/8)... Saw action on defense vs. Ind. (9/18)... Contributed on two tackles at Cin. (9/25)... Assisted on one tackle at T.B. (10/2)... Played vs. Atl. (10/9) and at S.D. (10/13)... Recorded one quarterback hit vs. Hou. (10/24)... Assisted on one tackle vs. S.D. (10/30), at Oak. (11/6) and at N.O. (11/13)... Saw action vs. K.C. (11/27).

**COLLEGE:** Gotsis appeared in 48 games (37 starts) at Georgia Tech, totaling 110 tackles (69 solo), 12.5 sacks (75 yds.), two interceptions (2 yds.), two fumble recoveries and four blocked kicks... Opened the first nine games of his senior campaign, finishing the year with 31 tackles (20 solo), five tackles for loss, a team-best three sacks (13 yds.) and two fumble recoveries before a season-ending knee injury... Started all 14 games along the defensive line his junior season, posting 36 tackles (23 solo), three sacks (23 yds.), one interception, three passes defensed and two blocked kicks... Named to the All-ACC Second Team by both the media and coaches... Opened all 13 games of his sophomore campaign at nose tackle, recording 38 tackles (23 solo), 5.5 sacks (35 yds.), one interception (2 yds.) and one pass defensed in addition to blocking two kicks... Ranked second on team in tackles for loss (14.5) and sacks (5.5)... Tallied five tackles and blocked two kicks vs. Ole Miss in the Music City Bowl (12/30).

HIGH SCHOOL: Gotsis attended Kew High School in Abbotsford, Victoria, Australia... Competed in Australian Rules Football for eight years before playing American Rules Football in the Gridiron Victoria (club league with 13 teams across the state of Victoria) for the Monash Warriors in Melbourne... Recorded a team-high 12.5 sacks and earned league MVP honors in 2010.

**PERSONAL:** Gotsis majored in Business Administration at Georgia Tech... Became the highest-drafted Australian-born player in NFL history... Adam Gotsis was born on Sept. 23, 1992, in Melbourne, Victoria, Australia.

GOTSIS' REGULAR SEASON RECORD														
Year Club	G	S	UT	Α	TT	S-Yds.	I-Yds.	PD	FF	FR	TD-Int.	TD-FR	S	Pts.
2016 Denver	11	0	0	6	6	0-0	0-0	0	0	0	0	0	0	0
CAREER TOTALS	11	0	0	6	6	0-0	0-0	0	0	0	0	0	0	0

#### **ADAM GOTSIS' 2016 GAME-BY-GAME**

2016 D	ENVER (7-4)		T⊿	CKLE	S						
Date	Opponent	P/S	UT	Α	TT	S-Yds.	I-Yds.	PD	FF	FR	
Sep 8	vs. Carolina*	Р	0	0	0	0-0	0-0	0	0	0	
Sep 18	vs. Indianapolis*	Р	0	0	0	0-0	0-0	0	0	0	
Sep 25	at Cincinnati*	Р	0	2	2	0-0	0-0	0	0	0	
Oct 2	at Tampa Bay*	Р	0	1	1	0-0	0-0	0	0	0	
Oct 9	vs. Atlanta	Р	0	0	0	0-0	0-0	0	0	0	
Oct 13	at San Diego	Р	0	0	0	0-0	0-0	0	0	0	
Oct 24	vs. Houston*	Р	0	0	0	0-0	0-0	0	0	0	
Oct 30	vs. San Diego*	Р	0	1	1	0-0	0-0	0	0	0	
Nov 6	at Oakland	Р	0	1	1	0-0	0-0	0	0	0	
Nov 13	at New Orleans*	Р	0	1	1	0-0	0-0	0	0	0	
Nov 27	vs. Kansas City	Р	0	0	0	0-0	0-0	0	0	0	
Season 1	Totals	11/0	0	6	6	0-0	0-0	0	0	0	



# VIRGIL GREEN

TIGHT END

**6-5 • 255 • 6**TH **Y**R. • **N**EVADA **B**ORN: Aug. 3, 1988, in Tulare, Calif.

HIGH SCHOOL: Tulare (Calif.) Union High School
ACQUIRED: Draft #7a (204th overall), 2011
NFL YEAR: 6th • YEAR WITH BRONCOS: 6th

NFL GAMES PLAYED/STARTED: 80/29 • POSTSEASON GP/GS: 10/3



#### **GREEN AT A GLANCE:**

- A sixth-year tight end who played 80 regular-season games (29 starts) and 10 playoff contests (3 starts) during his first five NFL seasons with the Broncos.
- Started 5-of-16 games in 2015, posting 12 catches for a career-high 173 yards (14.4 avg.) with one touchdown
- Named a 2015 Broncos Community Ambassador award winner after being chosen as a Denver Broncos Community Champion Award winner in 2014.
- Started a career-high nine games for Denver in 2014, including the final six contests of the season in which the Broncos ranked sixth in the NFL in rushing (147.7 ypg).
- Appeared in every game for the first time in his career in 2013 and recorded nine receptions for 45 yards (5.0 avg.).
- Played 50 games (34 starts) for the University of Nevada and helped the Wolf Pack average 500.2 yards per game during his four-year career (2007-10) to rank third in the nation in that period.
- Selected by the Broncos in the seventh round (204th overall) of the 2011 NFL Draft.

CAREER TRANSACTIONS: Signed by Denver as a draft choice 7/28/11.



**2016:** Green caught a career-high four passes for 28 yards (7.0 avg.) vs. Car. (9/8)... Caught three passes for 46 yards (15.3 avg.) vs. Ind. (9/18)... Was inactive at Cin. (9/25), at T.B. (10/2) and vs. Atl. (10/9)... Returned after missing three games to post three catches for 21 yards (7.0 avg.) at S.D. (10/13)... Started vs. Hou. (10/24)... Made four catches for 55 yards (13.8 avg.) vs. S.D. (10/30)... Caught two passes for 37 yards (18.5 avg.) at Oak. (11/6)... Hauled in a pair of passes for 24 yards (12.0 avg.) at N.O. (11/13)... Started vs. K.C. (11/27).

**2015**: Green played 16 regular-season games (5 starts) and three postseason contests (1 start), setting career highs in catches (12) and receiving yards (173) in addition to contributing five special-teams tackles... Recorded a career-best 61 receiving yards on three catches (20.3 avg.) vs. G.B. (11/1)... Caught two passes for 14 yards (7.0 avg.) in Denver's AFC Divisional Playoff Game vs. Pit. (1/17)... Started at tight end in Denver's AFC Championship Game vs. N.E. (1/24).

**2014:** Green played 13 regular-season games (9 starts), totaling 74 receiving yards on six catches (12.3 avg.) with one touchdown... Added a career-high five special-teams tackles... Opened the final six games of the season as Denver ranked sixth in the NFT in rushing (147.7. ypg) during that stretch... Missed Games 8-10 due to a calf injury... Caught three passes for 46 yards (15.3 avg.)—both career-highs—and hauled in his first career touchdown vs. Oak. (12/28).

**2013**: Green played all 16 regular-season games (3 starts) for the first time in his career and caught a personal-best nine passes for 45 yards (5.0 avg.)... Finished with three special-teams stops... Appeared in all three playoff games, carrying the ball once for six yards.

**2012**: Green played 12 regular-season games (2 starts) for the Broncos, setting career highs with five catches for 63 yards (12.6 avg.)... Caught a career-best three passes for 44 yards, including a long of 28 yards, vs. N.O. (10/28)... Recovered an onside kick late in the fourth quarter vs. S.D. (11/18).

2011: Selected by Denver in the seventh round (204th overall) of the 2011 NFL Draft, Green played 15 regular-season games (3 starts) and contributed three catches for 24 yards (8.0 avg.) in addition to blocking for the league's No. 1 rushing attack (164.5 ypg.)... Logged the fourth-most plays on special teams for the Broncos and totaled three tackles on those units... Played in both of Denver's postseason contests, including a start in the Broncos AFC Divisional Playoff Game at N.E. (1/14).

<u>COLLEGE:</u> Green played 50 career games (34 starts) at the University of Nevada and totaled 72 receptions for 939 yards (13.0 avg.) with 11 touchdowns while helping the Wolf Pack rank fifth in the nation with 500.2 total yards per game from 2007-10... Recorded a personal-best 35 catches for 515 yards (14.7 avg.) with five touchdowns in his senior campaign to earn first-team All-Mountain West Conference honors... Named the Nevada Strength and Conditioning Athlete of the Year as a junjor in 2009 in addition to being selected to the All-WAC second team.



PERSONAL: Green totaled 61 receptions for 1,014 yards (16.6 avg.) with 12 touchdowns during his career at Tulare Union (Calif.) High School, where he earned first-team All-East Yosemite League honors following his senior season... Lettered four years in basketball and another in track and field... Majored in general studies at Nevada... Named a 2014 Denver Broncos Community Champion Award winner for his contributions off the field... Works with the Mile High United Way to support successful learning for children in schools... Participated in multiple Hometown Huddle events, the Broncos' annual Play 60 event for the 16 branches of Boys & Girls Clubs of Metro Denver... Virgil Leo Green was born on Aug. 3, 1988, in Tulare. Calif.

	(	ire	EN'S	5 RE	GUL#	AR S	EAS	ON RE	COI	RD			
							SCOR	ING					
Year Club	G	S	No.	Yds.	Avg.	LG	TD	TD	TDr	TDp	TDrt	2pt	Pts.
2011 Denver	15	3	3	24	8.0	9	0	0	0	Ö	0	.0	0
2012 Denver	12	2	5	63	12.6	28	0	0	0	0	0	0	0
2013 Denver	16	3	9	45	5.0	10	0	0	0	0	0	0	0
2014 Denver	13	9	6	74	12.3	38	1	1	0	1	0	0	6
2015 Denver	16	5	12	173	14.4	32	1	1	0	1	0	0	6
2016 Denver	8	7	18	211	11.7	31	0	0	0	0	0	0	0
CAREER TOTALS	80	29	53	590	11.1	38	2	2	Ó	2	Ó	Ó	12

ADDITIONAL STATISTICS: Special-teams tackles — 2011 (3), 2012 (1), 2013 (3), 2014 (5), 2015 (4), TOTAL (16). Miscellaneous tackles — 2011 (1), 2015 (1), TOTAL (2). Rushing — 2014 (2 for 3 yds.), TOTAL (2 for 3 yds.).

GREEN'S POSTSEASON RECORD													
		SCORING											
Year Club	G	S	No.	Yds.	Avg.	LG	TD	TD	TDr	TDp	TDrt	2pt	Pts.
2011 Denver	2	1	0	0	0.0	_	0	0	0	Ö	0	0	0
2012 Denver	1	0	0	0	0.0	_	0	0	0	0	0	0	0
2013 Denver	3	0	1	3	3.0	3	0	0	0	0	0	0	0
2014 Denver	1	1	1	4	4.0	4	0	0	0	0	0	0	0
2015 Denver	3	1	2	14	7.0	11	0	0	0	0	0	0	0
CARFER TOTALS	10	3	4	21	5.3	- 11	0	0	0	0	0	0	0

ADDITIONAL STATISTICS: One rush for 6 yds. vs. New England, 1/19/14.

#### **GREEN'S SINGLE-GAME HIGHS**

(Postseason in parentheses)

**Receptions** — 4, twice, last vs. San Diego, 10/30/16 (2 vs. Pittsburgh, 1/17/16). **Receiving yards** — 61 vs. Green Bay 11/1/15 (14 vs. Pittsburgh, 1/17/16). **Longest reception** — 38 vs. Oakland, 12/28/14 (11 vs. Pittsburgh, 1/17/16). **Receiving touchdowns** — 1, twice, last at Kansas City, 9/17/15 (none).

#### VIRGIL GREEN'S 2016 GAME-BY-GAME

2016 <b>DE</b>		REC	SCOR	SCORING					
Date	Opponent	P/S	No.	Yds.	Avg.	LG	TD	2pt.	Pts.
Sep 8	vs. Carolina*	S	4	28	7.0	13	0	0	0
Sep 18	vs. Indianapolis*	Р	3	46	15.3	18	0	0	0
Sep 25	at Cincinnati*			- 11	VACTIV	Ε			
Oct 2	at Tampa Bay*	Ε							
Oct 9	vs. Atlanta			- 11	VACTIV	Ε			
Oct 13	at San Diego	S	3	21	7.0	9	0	0	0
Oct 24	vs. Houston*	S	0	0	_	_	0	0	0
Oct 30	vs. San Diego*	S	4	55	13.8	31	0	0	0
Nov 6	at Oakland	S	2	37	18.5	26	0	0	0
Nov 13	at New Orleans*	S	2	24	12.0	15	0	0	0
Nov 27	vs. Kansas City	S	0	0	_	_	0	0	0
Season T	Season Totals		18	211	11.7	31	0	0	0



# CHRIS HARRIS JR.

### CORNERBACK

5-10 • 199 • 6TH YR. • KANSAS BORN: June 18, 1989, in Bixby, Okla. HIGH SCHOOL: Bixby (Okla.) High School ACQUIRED: College Free Agent, 2011

NFL YEAR: 6th • YEAR WITH BRONCOS: 6th

NFL Games Played/Started: 90/74 • Postseason GP/GS: 8/7



 A sixth-year cornerback who played 90 regular-season games (74 starts) in his first six NFL seasons with Denver, totaling 13 interceptions (306 yds.) and 61 passes defensed during that span.

passes defensed during that span.
Selected to his second consecutive Pro Bowl in 2015—one of just five undrafted cornerbacks in pro

2015—one of just five undrafted cornerbacks in pro football history to make multiple Pro Bowls with his original team—in addition to being named

25's TROPHY CASE

a second-team All-Pro choice.

- Named a 2015 Broncos Community Ambassador award winner.
- Earned his first Pro Bowl selection in 2014 to become just the sixth undrafted cornerback in NFL history to accomplish that feat with his original team.
- Voted by his teammates as the recipient of the 2014 Ed Block Courage Award after coming back from a torn ACL in 2013 to start every game and ranking first in opponent quarterback rating (47.8) when targeted, according to Pro Football Focus.
- Recognized as the recipient of the Darrent Williams Good Guy Award in 2013 given annually
  to the Bronco who best exemplifies Williams' enthusiasm, cooperation and honesty while
  dealing with members of the press.
- Emerged as a regular starter for the Broncos in 2012, opening the final 12 games of the regular season and allowing the fifth-fewest receiving yards (400) and tying for the eighth-fewest completions allowed (35) in the NFL among players targeted at least 60 times.
- Represented one of just two defensive backs in the league in 2012 to record multiple interceptions (3) and sacks (2.5), while returning two of his picks for touchdowns to tie the franchise single-season record.
- Recorded the longest interception return for a touchdown in Broncos history with his 98-yard pick-six at Baltimore (12/16/12).
- Played all 16 regular-season games (4 starts) and two playoff contests (1 start) as a rookie in 2011 after making Denver's active roster out of training camp.
- Named to the 2011 NFL All-Rookie Team by the PFW/PFWA and *Football Outsiders* after ranking first among NFL rookie defensive backs (fourth on the Broncos) with 65 tackles (56 solo) to go along with one interception (15 yds.), six passes defensed and six special-teams stops.
- Played 50 games (41 starts) for the University of Kansas and finished his career ranked third among defensive backs with 290 tackles (197 solo) in addition to four sacks (21 yds.) and three interceptions (11 yds.).
- Entered the NFL with Denver as a college free agent on July 27, 2011.

CAREER TRANSACTIONS: Signed by Denver as a college free agent 7/27/11.



**2016**: Harris Jr. posted two solo tackles, one interception and three passes defensed vs. Car. (9/8)... Tallied three solo stops and one pass defensed vs. Ind. (9/18)... Registered five tackles (4 solo) and one pass defensed at Cin. (9/25)... Tallied four solo stops at T.B. (10/2)... Recorded five tackles (4 solo) and one pass defensed vs. Atl. (10/9)... Registered six solo stops at S.D. (10/13)... Posted seven tackles (six solo), one forced fumble and one fumble recovery... Totaled six tackles (5 solo) and one pass defensed vs. S.D. (10/30)... Posted six solo tackles at Oak. (11/6)... Notched two solo tackles and one pass defensed at N.O. (11/13)... Totaled five solo tackles and one pass defensed vs. K.C. (11/27).

2015: Harris Jr. was selected to his second consecutive Pro Bowl and named a second-team All-Pro by the Associated Press after starting all 16 regular-season games and finishing with 58 tackles (49 solo), two interceptions (94 yds.) and six passes defensed... Tallied 14 tackles (12 solo), two passes defensed and one

25



#### HARRIS JR. GOES FROM UNDRAFTED TO PRO BOWLER

#### UNDRAFTED CORNERBACKS TO MAKE MULTIPLE PRO BOWLS WITH THEIR ORIGINAL TEAM. NFL HISTORY

D COLLINELIDATION OF THE	, MIAKE MOLITICE I	IIO DOWLO WIIII IIIL	III UIIIUINAL ILAM, NI L'IIIUIUII
Player	Team	Rookie Yr.	Pro Bowls w/original team
Cornell Green	Dallas	1962	5 (1967-69, '71'72)*
Emmitt Thomas	Kansas City	1966	5 (1968, '71-72, '74-75)*
Robert James	Buffalo	1969	3 (1972-74)
Everson Walls	Dallas	1981	4 (1981-83, '85)
Chris Harris Jr.	Denver	2011	2 (2014-15)

\*Named an AFL All-Star before being selected to the Pro Bowl

sack (4 yds.) in Denver's three postseason contents... Intercepted Raiders QB Derek Carr at Oak. (10/11) and returned it 74 yards for a touchdown—the seventh longest such play in team history... Posted three solo tackles and one pass defensed in Denver's AFC Divisional Playoff Game vs. Pit. (1/17)... Recorded six tackles (4 solo) and one pass defensed in Denver's AFC Championship Game vs. N.E. (1/24)... Notched five solo tackles and one sack (4 yds.) in Denver's Super Bowl 50 victory vs. Car. (2/7).

2014: Harris Jr. started all 16 regular-season games for the first time in his career, earning his first Pro Bowl selection just months after having ACL surgery... Became just the sixth undrafted cornerback in pro football history to make a Pro Bowl with his original team... Selected as the Broncos' 2014 Ed Block Courage Award winner for his commitment to the principles of sportsmanship and courage... Totaled 55 tackles (51 solo), three interceptions (52 yds.), a team-high 17 passes defensed, one forced fumble and one fumble recovery... Ranked first among all cornerbacks for opponent quarterback rating (47.8) and did not allow a single touchdown according to Pro Football Focus.... Posted a career-high four passes defensed vs. Ari. (10/5)... Recorded his first career fumble recovery at Oak. (11/9) and his first career forced fumble vs. Mia. (11/23).

**2013**: Harris Jr. played all 16 regular-season games (15 starts) and matched his career high with 65 tackles to rank second among Broncos defensive backs... Tied for the team lead with three interceptions and set a new career mark with 14 pass breakups... Saw action in one playoff game for the Broncos before a season-ending knee injury... Became the first Bronco since Champ Bailey in 2009 to record interceptions in back-to-back games when he picked off a pass from Eli Manning in the fourth quarter at NYG (9/15)... Led the team with a career-best 11 tackles vs. Jac. (10/13)... Tied for the team lead with six tackles and added a career-best three pass breakups at K.C. (12/1)... Suffered a torn ACL in Denver's AFC Divisional Playoff Game vs. S.D. (1/12) and was placed on injured reserve on Jan. 14.

2012: Harris Jr. played 15 games (12 starts) in the regular season and tied for the team lead with three interceptions—two of them returned for touchdowns—and nine passes defensed... Added 61 tackles (51 solo) and 2.5 sacks (17.5 yds.) as one of just two defensive backs in the NFL to post multiple interceptions and sacks... Ranked fifth in the NFL in receiving yards allowed (400) and tied for the eighth-fewest completions (35) allowed among players with at least 60 defensive targets... Finished fifth in the league with his 144 interception return yards to represent the fourth-highest single-season total in franchise history... Missed Denver's Week 2 contest at Atl. (9/17) with an ankle injury... Recorded his first career multiple-interception game and his first career touchdown on a 46-yard interception return to cap Denver's 24-point comeback at S.D. (10/15)... Sacked Panthers quarterback Cam Newton and led the Broncos with seven tackles while seeing time at outside cornerback, nickel corner, and safety at Car. (11/11)... Intercepted Ravens quarterback Joe Flacco and returned it a franchise-record 98 yards for a touchdown at Bal. (12/16)... Tied a franchise postseason record with four pass breakups in Denver's AFC Divisional Playoff Game vs. Bal. (1/12).

2011: Harris Jr., who entered the NFL with Denver as a college free agent on July 27, played all 16 regular-season games (4 starts) as a rookie and finished fifth on the club (first among NFL rookie defensive backs) with 65 tackles (56 solo) to go along with one interception (15 yds.) and six passes defensed... Ranked fifth on the Broncos with six special-teams stops... Played in both of Denver's postseason contests, including a start in the AFC Divisional Playoff Game at N.E. (1/14), and tied for third on the team with 13 tackles (7 solo)... Named to the 2011 NFL All-Rookie Team by the PFW/PFWA and Football Outsiders.

<u>COLLEGE:</u> Harris Jr. finished his career at the University of Kansas ranked third among defensive backs with 290 tackles (197 solo) and added four sacks (21 yds.) and three interceptions (11 yds.) for the Jayhawks... Played 50 career games (41 starts), seeing time at cornerback and safety... Named KU Defensive Back of the Year as a senior and was selected as the co-recipient of Kansas' Don Fambrough Award for unselfishness following his junior campaign... Opened 10 games as a true freshman for Kansas in 2007 and was tabbed as the Big 12 Conference Newcomer of the Year in addition to receiving honorable mention Freshman All-America recognition.

**PERSONAL:** Harris Jr. attended Bixby (Okla.) High School, where he was an all-state defensive back and was named district player of the year as a senior in 2006... Lettered in basketball and track and was a member of the

#### HARRIS JR. BREAKS OUT IN 2014 LOWEST OPPONENT QB RATING, NFL, 2014 (SOURCE: PRO FOOTBALL FOCUS) **Player** 2hY Rtg. 47.8 Rec. Chris Harris Jr., Den. 46 356 31 422 Richard Sherman, Sea. 48 4 55 3 578 72 2 Anih Talih Den 41 Darrelle Revis. N.E. 557 72.6 649 Desmond Trufant, Atl. 74.0

academic state champion teams during his final two prep seasons... Majored in social psychology at Kansas... Started the Chris Harris Jr. Foundation to support "underdogs"—individuals, particularly children, who are at a disadvantage because of circumstances beyond their control... Holds a free Underdog Football Skills Academy in Denver as well as his hometown of Tulsa, Okla... Volunteers with his wife Leah in the Big Brothers Big Sisters program... Selected as the Broncos' 2014 Ed Block Courage Award winner for his commitment to the principles of sportsmanship and courage... Named the 2013 winner of the Darrent Williams Good Guy Award, an award given for accountability and accessibility in the day-to-day workings of the season presented by the Denver chapter of the Pro Football Writers of America... Chris Harris Jr. was born on June 18, 1989, in Bixby, Okla.

HARRIS JR.'S REGULAR SEASON RECORD														
Year Club	G	S	UT	Α	TT	S-Yds.	I-Yds.	PD	FF	FR	TD-Int.	TD-FR	S	Pts.
2011 Denver	16	4	56	9	65	0-0	1-15	6	0	0	0	0	0	0
2012 Denver	15	12	51	10	61	2.5-17.5	3-144	9	0	0	2	0	0	12
2013 Denver	16	15	58	7	65	0-0	3-1	14	0	0	0	0	0	0
2014 Denver	16	16	51	4	55	1-2	3-52	17	1	1	0	0	0	0
2015 Denver	16	16	49	9	58	0-0	2-94	6	2	0	1	0	0	6
2016 Denver	11	11	47	4	49	0-0	1-0	9	1	1	0	0	0	0
CAREER TOTALS	90	74	310	43	353	3.5-19.5	13-306	61	4	2	3	O	Ó	18

ADDITIONAL STATISTICS: Special-teams tackles — 2011 (6), TOTAL (6). Special-teams fumble recoveries — 2011 (1), 2012 (1), TOTAL (2).

	HARRIS JR.'S POSTSEASON RECORD													
Year Club	G	S	UT	Α	TT	S-Yds.	I-Yds.	PD	FF	FR	TD-Int.	TD-FR	S	Pts.
2011 Denver	2	1	7	6	13	0-0	0-0	0	0	0	0	0	0	0
2012 Denver	1	1	3	0	3	0-0	0-0	4	0	0	0	0	0	0
2013 Denver	1	1	2	0	2	0-0	0-0	1	0	0	0	0	0	0
2014 Denver	1	1	3	0	3	0-0	0-0	1	0	0	0	0	0	0
2015 Denver	3	3	12	2	14	1-4	0-0	2	0	0	0	Ó	0	0
CAREER TOTALS	8	7	27	8	35	1-4	0-0	8	Ó	Ó	Ó	Ó	Ó	Ó

#### HARRIS JR.'S SINGLE-GAME HIGHS

(Postseason in parentheses)

Tackles — 11 vs. Jacksonville, 10/13/13 (8 at New England, 1/14/12). Interceptions — 2 at San Diego, 10/15/12 (none). Interception return yards — 98 at Baltimore, 12/16/12 (none). Passes defensed — 4 vs. Arizona, 10/5/14 (4 vs. Baltimore, 1/12/13). Sacks — 1, three times, last vs. Buffalo, 12/7/14 (1 vs. Carolina, 2/7/16). Sack yards — 11 vs. Oakland, 9/30/12 (4 vs. Carolina, 2/7/16). Forced fumbles — 1, twice, vs. Houston, 10/24/16 (none). Fumble recoveries — 1, twice, vs. Houston, 10/24/16 (none).

#### CHRIS HARRIS JR.'S 2016 BY-GAME

2016 <b>D</b>	ENVER (7-4)		T₽	CKLE	S						
Date	Opponent	P/S	UT	Α	TT	S-Yds.	I-Yds.	PD	FF	FR	
Sep 8	vs. Carolina*	S	2	0	2	0-0	1-0	3	0	0	
Sep 18	vs. Indianapolis*	S	3	0	3	0-0	0-0	1	0	0	
Sep 25	at Cincinnati*	S	4	1	5	0-0	0-0	1	0	0	
Oct 2	at Tampa Bay*	S	4	0	4	0-0	0-0	0	0	0	
Oct 9	vs. Atlanta	S	4	1	5	0-0	0-0	1	0	0	
Oct 13	at San Diego	S	6	0	6	0-0	0-0	0	0	0	
Oct 24	vs. Houston*	S	6	1	7	0-0	0-0	0	1	1	
Oct 30	vs. San Diego*	S	5	1	6	0-0	0-0	1	0	0	
Nov 6	at Oakland	S	4	0	4	0-0	0-0	0	0	0	
Nov 13	at New Orleans*	S	2	0	2	0-0	0-0	1	0	0	
Nov 27	vs. Kansas City	S	5	0	5	0-0	0-0	1	0	0	
Season Totals		11/11	45	4	49	0-0	1-0	9	1	1	



# JEFF HEUERMAN

TIGHT END

**6-5 • 255 • 2ND YR. • OHIO STATE BORN:** Nov. 24, 1992, in Naples, Fla.

HIGH SCHOOL: Barron Collier High School, Naples, Fla.

Acquired: Draft #3 (92nd overall), 2015

NFL Year: 2nd • Year with Broncos: 2nd

NFL GAMES PLAYED/STARTED: 7/0



### **HEUERMAN AT A GLANCE:**

- A second-year tight end who has played seven games after missing his initial NFL season in 2015 with a knee injury suffered during rookie mini camp.
- Played 51 career games (36 starts) at Ohio State University, totaling 52 receptions for 792 yards (15.2 avg.) with seven touchdowns in four seasons.
- Tallied 17 catches for 207 yards (12.2 avg.) with two touchdowns as a senior team co-captain, helping the Buckeyes to the 2014 College Football Playoff National Championship.
- Selected by the Broncos in the third round (92nd overall) of the 2015 NFL Draft.

CAREER TRANSACTIONS: Signed by Denver as a draft choice 6/4/15.



2016: Heuerman was inactive vs. Car. (9/8) and vs. Ind. (9/18)... Made his NFL debut and made one catch for 29 yards at Cin. (9/25)... Caught one pass for 19 yards at T.B. (10/2)... Played vs. Atl. (10/9)... Was inactive at S.D. (10/13)... Played on offense vs. Hou. (10/24), vs. S.D. (10/30), at Oak. (11/6) and at N.O. (11/13)... Was active but did not play vs. K.C. (11/27).

**2015**; Selected by the Broncos in the third round of the 2015 NFL Draft (92nd overall), Heuerman tore his ACL in rookie mini camp and missed the 2015 season.

**COLLEGE:** Heuerman played 51 career games (36 starts) at Ohio State University, totaling 52 receptions for 792 yards (15.2 avg.) with seven touchdowns in four seasons... Served as one of Ohio State University's co-captains, starting 14-of-15 games played and tallying 17 catches for 207 yards (12.2 avg.) with two touchdowns his senior year... Named a second-team All-Big Ten Conference selection and was on the John Mackey Award (nation's top tight end) mid-season watch list... Started all 14 games as a junior, recording career highs in receptions (26), receiving yards (466) and touchdowns (4) while earning All-Big Ten honorable mention honors... Led all Buckeyes receivers with 17.9 yards per reception... Named the Mackey Award Player of the Week following his career-best five-catch, 116-yard receiving outing vs. Purdue (11/2/13).

<u>PERSONAL:</u> Heuerman earned all-conference, all-area and all-district honors as a senior at Barron Collier High School in Naples, Fla... Led Barron Collier to three District 3A titles... Played hockey for eight years and competed on the junior circuit... His father, Paul, was a basketball captain at Michigan and his brother, Mike, played tight end at Notre Dame... Last name is pronounced HIRE-mun... Jeff Heuerman was born on Nov. 24. 1992. in Naples. Fla.

HEUERMAN'S REGULAR SEASON RECORD														
RECEIVING											SCOR	ING		
	Year Club	G	S	No.	Yds.	Avg.	LG	TD	TD	TDr	TDp	TDrt	2pt	Pts.
	2015 Denver					IN.	JURED	RESERVE						
	2016 Denver	7	0	2	48	24.0	29	0	0	0	0	0	0	0
	CAREER TOTALS	7	Ó	2	48	24.0	29	0	Ó	Ó	Ó	Ó	Ó	Ó



### JEFF HEUERMAN'S 2016 GAME-BY-GAME

2016 <b>DE</b>	NVER (7-4)			REC	EIVIN	G		SCOR	ING	
Date	Opponent	P/S	No.	Yds.	Avg.	LG	TD	2pt.	Pts.	
Sep 8	vs. Carolina*			- 11	VACTIVE					
Sep 18	vs. Indianapolis*			- 11	NACTIVE					
Sep 25	at Cincinnati*	Р	1	29	29.0	29	0	0	0	
Oct 2	at Tampa Bay*	Р	1	19	19.0	19	0	0	0	
Oct 9	vs. Atlanta	Р	0	0	_	_	0	0	0	
Oct 13	at San Diego			- 11	VACTIVE					
Oct 24	vs. Houston*	Р	0	0	_	_	0	0	0	
Oct 30	vs. San Diego*	Р	0	0	_	_	0	0	0	
Nov 6	at Oakland	Р	0	0	_	_	0	0	0	
Nov 13	at New Orleans*	Р	0	0	_	_	0	0	0	
Nov 27	vs. Kansas City				DNP					
Season T	otals	7/0	2	48	24.0	29	0	0	0	



### ANDY JANOVICH

cherry h

**FULLBACK** 

#### 6-1 • 238 • NEBRASKA

BORN: May 23, 1993, in Gretna, Neb.
HIGH SCHOOL: Gretna (Neb.) High School
ACQUIRED: Draft #6 (176th overall), 2016
NFL YEAR: 1st • YEAR WITH BRONCOS: 1st

NFL GAMES PLAYED/STARTED: 11/5



#### JANOVICH AT A GLANCE:

- A rookie fullback who appeared in 50 games (10 starts) for the University of Nebraska, contributing on offense and special teams.
- Led Nebraska with 13 special-teams tackles in 2015, earning honorable mention All-Big Ten Conference accolades.
- Attended Gretna (Neb.) High School, where he was named first-team All-Nebraska by the Omaha World-Herald as a linebacker,
- Selected by the Broncos in the sixth round (176th overall) of the 2016 NFL Draft.

2016: Selected by the Broncos in the sixth round (176th overall) of the 2016 NFL Draft, Janovich scored on a 28-yard touchdown run on his first NFL carry vs. Car. (9/8)... Became just the third player in franchise history over the last 30 years to score on his first career rushing attempt... Caught one pass for 11 yards vs. Ind. (9/18)... Started his first NFL game, rushed once for two yards and caught one pass for 13 yards at Cin. (9/25)... Made one special-teams tackle at T.B. (10/2)... Rushed once for 2 yards vs. Atl. (10/9)... Saw action at S.D. (10/13)... Caught one pass for 12 yards and carried one time for one yard vs. Hou. (10/24)... Played on offense and special teams vs. S.D. (10/30) and at Oak. (11/6)... Caught one pass for nine yards at N.O. (11/13)... Started at fullback vs. K.C. (11/27).

<u>COLLEGE</u>: Janovich appeared in 50 games (10 starts) for the University of Nebraska, contributing on offense at fullback and on various special-teams units... Appeared in 13 games (6 starts) as a senior, finishing with 42 carries for 265 yards (6.3 avg.) with three touchdowns and led the team with 13 special-teams tackles... Totaled 113 yards of offense vs. Southern Miss (9/27)... Saw action in 13 games (2 starts) and caught one pass for 16 yards in 2014... Awarded a scholarship prior to the start of his sophomore season and played 13 games, but did not register any statistics.

HIGH SCHOOL: Janovich attended Gretna (Neb.) High School, where he was named first-team All-Nebraska by the Omaha World-Herald as a linebacker and was part of the Lincoln Journal Star's second-team Super State squad as a senior... Led Gretna to the Nebraska Class B semifinals in his senior campaign, leading the team with 112 tackles and rushing for 799 yards with 18 touchdowns... Selected to play in the Nebraska Shrine Bowl... Enjoyed a perfect record during final two seasons in wrestling, winning the 2012 Class B 220-pound championship with a 46-0 record and 2011 the 189-pound title with a 53-0 record.

<u>PERSONAL:</u> Janovich majored in management at the University of Nebraska... Named to the Nebraska Scholar-Athlete Honor Roll in the spring of 2013... Andy Janovich was born on May 23, 1993, in Gretna, Neb.

#### JANOVICH'S REGULAR SEASON RECORD

				RUSI	HING				RE	CEIVIN	IG				SCOR	ING		
Year Club	G	S	No.	Yds.	Avg.	LG	TD	No.	Yds.	Avg.	LG	TD	TD	TDr	TDp	TDrt	2pt I	Pts.
2016 Denver	11	5	4	33	8.3	28t	1	5	44	8.8	13	0	1	1	Ö	0	0	6
CAREER TOTALS	11	5	4	33	8.3	28t	- 1	5	44	8.8	13	0	- 1	- 1	0	0	0	6

ADDITIONAL STATISTICS: Special-teams tackles — 2016 (2), TOTAL (2)

#### JANOVICH'S SINGLE-GAME HIGHS

(Postseason in parentheses)

Rushes — 1, 3x, last vs. Houston, 10/24/16. Rushing yards — 28 vs. Carolina, 9/8/16. Longest rush —28t vs. Carolina, 9/8/16. Rushing touchdowns —1 vs. Carolina, 9/8/16. Receptions — 1, 4x, last at New Orleans, 11/13/16. Receiving yards — 13 at Cincinnati, 9/25/16. Longest reception —13 at Cincinnati, 9/25/16.



### ANDY JANOVICH'S 2016 GAME-BY-GAME

2016 <b>D</b>	ENVER (7-4)			RU	SHIN	IG			REC	EIVII	NG		SCOR	ING
Date	Opponent	P/S	No.	Yds.	Avg.	LG	TD	No.	Yds.	Avg.	LG	TD	2pt.	Pts.
Sep 8	vs. Carolina*	Р	1	28	28.0	28t	1	0	0	_	_	0	0	6
Sep 18	vs. Indianapolis*	Р	0	0	_	_	0	1	11	11.0	11	0	0	0
Sep 25	at Cincinnati*	S	1	2	2.0	2	0	1	13	13.0	13	0	0	0
Oct 2	at Tampa Bay*	Р	0	0	_	_	0	0	0	_	_	0	0	0
Oct 9	vs. Atlanta	S	1	2	2.0	2	0	0	0	_	_	0	0	0
Oct 13	at San Diego	Р	0	0	_	_	0	0	0	_	_	0	0	0
Oct 24	vs. Houston*	S	1	1	1.0	1	0	1	12	12.0	12	0	0	0
Oct 30	vs. San Diego*	S	0	0	_	_	0	0	0	_	_	0	0	0
Nov 6	at Oakland	Р	0	0	_	_	0	0	0	_	_	0	0	0
Nov 13	at New Orleans*	Р	0	0	_	_	0	1	9	9.0	9	0	0	0
Nov 27	vs. Kansas City	S	0	0	_	_	0	1	-1	-1.0	-1	0	0	0
Season 1	Totals	11/5	4	33	8.3	28t	1	5	44	8.8	13	0	0	6



### CASEY KREITER

LONG SNAPPER

6-1 • 250 • 1st Yr. • Iowa

BORN: Aug. 13, 1990, in DeWitt, Iowa

HIGH SCHOOL: Central High School, DeWitt, Iowa

Acquired: Free Agent, 2016

NFL YEAR: 1st . YEAR WITH BRONCOS: 1st

NFL GAMES PLAYED/STARTED: 10/0

# The second

#### **KREITER AT A GLANCE:**

- A first-year long snapper who made the active roster with Denver in 2016 after spending training camp with Dallas in 2014 and 2015.
- Snapped in 40 games for the University of Iowa, earning honorable mention All-Big Ten Conference honors as a senior.
- Joined the Broncos as a free agent on March 17, 2016.
- Entered the NFL with Dallas as a college free agent on May 12, 2014.

CAREER TRANSACTIONS: Signed Dallas as a college free agent 5/12/14; Waived by Dallas 8/36/14; Signed by Dallas 3/17/15; Waived by Dallas 8/31/15; Signed by Denver 4/7/16.



**2016:** Kreiter made his NFL debut vs. Car. (9/8)... Snapped vs. Ind. (9/18), at Cin. (9/25), at T.B. (10/2) and vs. Atl. (10/9)... Snapped and made one special-teams tackle at S.D. (10/13)... Snapped vs. Hou. (10/24), vs. S.D. (10/30), at Oak. (11/6) and at N.O. (11/13)... Was inactive vs. K.C. (11/27).

2015: Kreiter competed with Dallas in training camp.

2014: Kreiter spent training camp with Dallas.

**COLLEGE:** Kreiter snapped in 40 games for the University of Iowa, earning honorable mention All-Big Ten Conference honors as a senior... Recorded nine special-teams tackles during his career on punt coverage... Named Academic All-Big Ten in his last three seasons in college.

**PERSONAL:** Kreiter attended Central High School in DeWitt, Iowa, where he earned first team all-state honors as a senior and second team accolades as a junior... Competed in wrestling, baseball and track and field... Spent his time out of football teaching in Iowa... Casey Kreiter was born on Aug. 13, 1990, in DeWitt, Iowa.


### KREITER'S REGULAR SEASON RECORD

 Year
 Club
 G
 S

 2016
 Denver
 10
 0

 CAREER TOTALS
 10
 0

ADDITIONAL STATISTICS: Special-teams tackles — 2016 (1), TOTAL (1)



### CODY LATIMER

#### WIDE RECEIVER

6-2 • 215 • 3RD YR. • INDIANA

BORN: Oct. 10, 1992, in Dayton, Ohio

HIGH SCHOOL: Jefferson Township High School, Dayton, Ohio

Acquired: Draft #2 (56th overall), 2014

NFL Year: 3rd • Year with Broncos: 3rd

NFL GAMES PLAYED/STARTED: 29/2 • POSTSEASON GP/GS: 3/0

#### LATIMER AT A GLANCE:

- A third-year wide receiver who played 29 regular-season games (2 starts) and three postseason contests in his first three seasons with Denver.
- Caught six passes for 59 yards (9.8 avg.) with one touchdown and added four special-teams tackles in 2015.
- Totaled two receptions for 23 yards (11.5 avg.) and two kickoff returns for 22 yards (11.0 avg.) during his rookie season in 2014.
- Opened 24-of-32 games at Indiana University and finished his collegiate career ranked seventh in school history in receptions (135) and yards (2,042).
- Made at least one catch in every game played for Indiana, tying for the fourth most 100-yard receiving games (7) by a Hoosier.
- Selected by the Broncos in the second round (56th overall) of the 2014 NFL Draft.

CAREER TRANSACTIONS: Signed by Denver as a draft choice 6/2/14.



2016: Latimer posted two special-teams tackles vs. Car. (9/8)... Caught two passes for 12 yards (6.0 avg.) and made one special-teams stop vs. Ind. (9/18)... Caught one pass for 10 yards and returned three kickoffs for 83 yards (27.7 avg.).—his 46-yard kickoff return in the second quarter was the longest such play by the Broncos since Dec. 28, 2014—at Cin. (9/25)... Saw action on offense and special teams at T.B. (10/2)... Returned three kickoffs for 65 yards (21.7 avg.) vs. Atl. (10/9)... Was active, but left the game early with a concussion at S.D. (10/13)... Was inactive vs. Hou. (10/24), vs. S.D. (10/30) and at Oak. (11/6)... Played at N.O. (11/13)... Was inactive vs. K.C. (11/27).

2015: Latimer played 14 regular-season games (1 start) and three postseason contests, making six catches for 59 yards (9.8 avg.) with one touchdown... Caught three passes for 30 yards (10.0 avg.) vs. K.C. (11/15)... Made his first career start and caught two passes for 22 yards (11.0 avg.) with one touchdown at Chi. (11/22)... Recorded a pair of catches for 18 yards (9.0 avg.) in Denver's AFC Divisional Playoff Game vs. Pit. (1/17)... Caught one pass for 13 yards and made two special-teams tackles in the Bronocs' AFC Championship Game vs. N.E. (1/24)... Saw action on offense and special teams in Denver's Super Bowl 50 victory vs. Car. (2/7).

2014: Selected by the Broncos in the second round (56th overall) of the 2014 NFL Draft, Latimer appeared in eight regular-season games as a rookie and totaled two receptions for 23 yards (11.5 avg.) and two kickoff returns for 22 yards (11.0 avg.)... Made his Broncos debut in the season opener vs. Ind. (9/7) and saw action in 10 special-teams plays... Recorded his first career kickoff return (8 yds.) at N.E. (11/2)... Hauled in his first career reception at Oak. (11/9).

**COLLEGE:** Latimer played 32 games (24 starts) at Indiana University and finished his collegiate career ranked seventh in school history in receptions (135) and yards (2,042)... Made at least one catch in every game played for the Hoosiers, tying for the fourth most 100-yard receiving games (7) at Indiana... Started all 12 games as a senior and led\_the team with 72 receptions for 1,096 yards (15.2 avg.) with nine touchdowns... Named a second-team All-Big Ten Conference selection for the second consecutive season and was recognized as Indiana's Anthony Thompson Most Valuable Player.

PERSONAL: Latimer competed at wide receiver and defensive back at Jefferson Township High School in Dayton, Ohio, where he was named a first-team all-conference selection following his senior season... Scored 12 offensive touchdowns, one defensive touchdown and five special-teams touchdowns during his final prep campaign... Latimer's late father, Colby, was a member of the Bowling Green football team in 1986... Raises money for the American Cancer Society by donating proceeds from T-shirt sales on his personal website... Cody Derek Latimer was born on Oct. 10, 1992, in Dayton, Ohio.

#### LATIMER'S REGULAR SEASON RECORD

				RECE	IVING				<b>PUNT</b>	RETU	RNS		KICK	OFF R	ETURNS	
Year Club	G	S	No.	Yds.	Avg.	LG	TD	No.	Yds.	Avg.	LG TD	No.	Yds.	Avg.	LG TD.	
2014 Denver	8	0	2	23	11.5	14	0	0	0	0.0	<b>—</b> 0	2	22	11.0	14 0	
2015 Denver	14	1	6	59	9.8	15	1	0	0	_	<b>—</b> 0	0	27	_	27 0	
2016 Denver	7	1	3	22	7.3	10	0	0	0	_	<b>—</b> 0	6	148	24.7	46 0	
CAREER TOTALS	29	2	11	104	9.5	15	- 1	0	0	0.0	— 0	8	197	24.6	46 0	

ADDITIONAL STATISTICS: Special-teams tackles — 2015 (4), 2016 (3), TOTAL (7). Miscellaneous tackles — 2015 (1), TOTAL (1). Rushing — 2015 (2 rushes for 1 yard (0.5 avg., 0 TD)), TOTAL (2 rushes for 1 yard (0.5 avg., 0 TD)).

		L	.ATI	ME	R'S	P	<b>)</b> 51	rse,	450	NC	REC	ORD			
	RECEIVING PUNT RETURNS KICKOFF RETURNS (ear Club G S No. Yds. Avg. LG TD No. Yds. Avg. LG TD. No. Yds. Avg. LG TD.														
Year Club	G	S	No.	Yds.	Avg.	LG	TD	No.	Yds.	Avg.	LG TD	No. \	ds. Avg.	LG TD.	
2014 Denver	0	0	0	0	0.0	_	0	0	0	0.0	— 0	0	0 0.0	— 0	
2015 Denver	3	0	2	18	9.0	12	0	0	0	0.0	— 0	0	0.0	— 0	
CAREER TOTALS	3	0	2	18	9.0	12	0	0	0	0.0	<b>—</b> 0	0	0 0.0	<b>—</b> 0	
ADDITIONAL STAT	ISTIC	S. Sne	cial-tea	ıms tar	kles -	_ 20	15 (2)	TOTAL	(2)						

#### CODY LATIMER'S 2016 GAME-BY-GAME

2016 <b>DE</b>	NVER (7-4)			REC	EIVIN	IG		SCOR	ING	
Date	Opponent	P/S	No.	Yds.	Avg.	LG	TD	2pt.	Pts.	
Sep 8	vs. Carolina*	Р	0	0	_	_	0	0	0	
Sep 18	vs. Indianapolis*	S	2	12	6.0	8	0	0	0	
Sep 25	at Cincinnati*	Р	1	10	10.0	10	0	0	0	
Oct 2	at Tampa Bay*	Р	0	0	_	_	0	0	0	
Oct 9	vs. Atlanta	Р	0	0	_	_	0	0	0	
Oct 13	at San Diego	Р	0	0	_	_	0	0	0	
Oct 24	vs. Houston*			11	VACTIVI	E				
Oct 30	vs. San Diego*			11	VACTIVI	E				
Nov 6	at Oakland			11	VACTIVI	E				
Nov 13	at New Orleans*	Р	0	0	_	_	0	0	0	
Nov 27	vs. Kansas City			11	VACTIVI	E				
Season To	otals	7/1	3	22	7.3	10	0	0	0	



### PAXTON LYNCH

QUARTERBACK

6-7 • 245 • MEMPHIS

Born: Feb. 12, 1994, in San Antonio

HIGH SCHOOL: Trinity Christian Academy, Deltona, Fla.

Acquired: Draft #1 (26th overall), 2016

NFL Year: 1st • Year with Broncos: 1st

NFL GAMES PLAYED/STARTED: 2/1



#### LYNCH AT A GLANCE:

- A rookie quarterback who started all 38 games played at the University of Memphis, completing 758-of-1,205 passes (62.9%) for 8,863 yards with 59 touchdowns and 23 interceptions in addition to rushing for 17 scores.
- Finished second in school history in career passing yards (8,863), touchdown passes (59) and completion percentage (62.9).
- Led the Tigers to a 9-4 record as a junior in 2015, completing 296-of-443 passes for 3,776 yards (66.8%) with 28 touchdowns and four interceptions.
- Earned All-American Athletic Conference honors following his final two collegiate seasons.
- Selected by the Broncos in the first round (26th overall) of the 2016 NFL Draft.



2016: Selected by the Broncos in the first round (26th overall) of the 2016 NFL Draft, Lynch was active but did not play vs. Car. (9/8), vs. Ind. (9/18) and at Cin. (9/25)... Made his NFL debut when he entered the game in the second quarter at T.B. (10/2), finishing 14-of-24 passing for 170 yards with one touchdown (94.1 rtg.)... Made his first career start vs Atl. (10/9). and completed 23-of-35 passes (65.7%) for 223 yards with one touchdown and one interception (81.0 rtg.)... Was active but did not play at S.D. (10/13), vs. Hou. (10/24), vs. S.D. (10/30), at Oak. (11/6), at N.O. (11/13) and vs. K.C. (11/27).

COLLEGE: Lynch opened all 38 games played at the University of Memphis, completing 758-of-1,205 passes (62.9%) for 8,863 yards with 59 touchdowns and 23 interceptions in addition to rushing for 17 scores... Started all 13 games in his final collegiate season as a redshirt junior, completing 296-of-443 passes (66.8%) for 3,776 yards with 28 touchdowns and four interceptions... Named one of five finalists for the Johnny Unitas Golden Arm Award and a semifinalist for the Davey O'Brien National Quarterback Award and the 79th Maxwell Award in addition to first-team All-American Conference... Tied an NCAA record for the most touchdown passes (7) in a half in the first half against SMU (11/28/15)... Started all 13 games for the Tigers in 2014, completing 259-of-413 passes (62.7%) for 3,031 yards with 22 touchdown and nine interceptions in addition to rushing for 321 yards and 13 scores... Established a school record for total yards of offense (3,352) while earning AAC second-team honors... Started 12 games as a redshirt freshman, throwing for 2,056 yards on 203-of-349 passing (58.2%) with nine touchdowns and 10 interceptions... Redshirted during his true freshman season at Memphis.

HIGH SCHOOL: Lynch played quarterback at Trinity Christian Academy in Deltona, Fla.... Passed for more than 3,000 yards combined during is junior and senior seasons despite missing half of his final season with a knee injury... Threw for 237 yards and three touchdowns in the Central Florida All-Star Game in December of 2011, earning the game's MVP award.

PERSONAL: Lynch majored in Sports and Leisure Management at the University of Memphis... Earned Tiger 3.0 list recognition for the Fall 2012, Spring 2013 and Spring 2014 semesters... Paxton Lynch was born on Feb. 12, 1994, in San Antonio.

#### LYNCH'S REGULAR SEASON RECORD

						PASSI	NG							
Year Club	G	S	Att.	Comp.	Pct.	Yds.	Yds./Att.	TD	%	Int.	%	LG	Sack/Yds.	Rtg.
2016 Denver	2	1	59	37	62.7	393	6.7	2	3.4	1	1.7	31	7/31	86.3
CAREER TOTALS	2	1	59	37	62.7	393	6.7	2	3.4	1	1.7	31	7/31	86.3

ADDITIONAL STATISTICS: Miscellaneous FR — 2016 (1), TOTAL (1).



### PAXTON LYNCH'S 2016 GAME-BY-GAME

2016 DENVER	R (7-4)			P	ASSI	NG						RUS	HING	3	
Opponent	P/S	Att.	Comp.	Yds.	Pct.	TD	INT	LG	S/Yds.	Rtg.	Att.	Yds.	Avg.	LG	TD
vs. Car. (9/8)*						D	NP								
vs. Ind. (9/18)*						D	NP								
at Cin. (9/25)*						D	NP								
at T.B. (10/2)*	Р	24	14	170	58.3	1	0	31	1/0	94.1	3	-4	-1.3	-1	0
vs. Atl. (10/9)	S	35	23	223	65.7	1	1	26	6/40	81.0	6	18	3.0	8	0
GAMES 6-11						D	NP								
Preseason Totals	2/1	59	37	393	62.7	2	1	31	7/40	86.3	9	14	1.6	6	0



## **BRANDON MARSHALL**

#### INSIDE LINEBACKER

**6-1 • 238 • 5**TH **Y**R. • **NEVADA BORN:** Sept. 10, 1989, in Las Vegas

HIGH SCHOOL: Cimarron-Memorial High School, Las Vegas

Acquired: Free Agent, 2013

NFL YEAR: 5th • YEAR WITH BRONCOS: 4th

NFL GAMES PLAYED/STARTED: 46/39 • POSTSEASON GP/GS: 7/4

#### MARSHALL AT A GLANCE:

- A fifth-year linebacker who played 46 career regular-season games (39 starts) and seven playoff contests (4 starts) during his first five NFL seasons with Jacksonville (2012) and Denver (2013-16).
- Finished second on the Broncos with 101 tackles (76 solo) in 2015 in addition to tallying 1.5 sacks (10.5 yds.), one interception, four passes defensed and two forced fumbles.
- Voted by his teammates as the co-recipient of the 2015 Ed Block Courage Award after coming back from a foot injury to post his second consecutive 100-plus tackle season.
- Selected by the local media as the recipient of the Darrent Williams Good Guy Award in 2015, given annually to the Bronco who best exemplifies Williams' enthusiasm, cooperation and honesty while dealing with members of the press.
- Named a 2015 Broncos Community Ambassador award winner.
- Led the Broncos with 110 tackles (88 solo) in 2014 with that total ranking second in the NFL among first-year defensive starters.
- Spent the majority of the 2013 season on the Broncos' practice squad before being elevated to the active roster and appearing in four games (1 reg. season, 3 postseason).
- Saw action in five games for the Jaguars as a rookie in 2012 and contributed three special-teams tackles for the club.
- Totaled 259 career tackles, including 40 stops for a loss, as a four-year starter at the University of Nevada.
- Joined the Broncos as a practice-squad signee on Sept. 2, 2013.
- Selected by Jacksonville in the fifth round (142nd overall) of the 2012 NFL Draft.

CAREER TRANSACTIONS: Signed by Jacksonville as a draft choice 6/5/12; Waived by Jacksonville 10/27/12; Signed by Jacksonville 10/30/12; Waived by Jacksonville 11/1/12; Signed by Jacksonville (practice squad) 11/5/12; Signed by Jacksonville (active roster) 12/18/12; Waived by Jacksonville 8/30/13; Signed by Denver (practice squad) 9/2/13; Signed by Denver (active roster) 12/24/13.



2016: Marshall recorded six solo tackles vs. Car. (9/8)... Totaled four solo stops and one pass defensed vs. Ind. (9/18)... Led the team with nine tackles (4 solo) at Cin. (9/25)... Notched six tackles (5 solo) at T.B. (10/9)... Posted three tackles (2 solo) vs. Atl. (10/9)... Tallied six tackles (5 solo) at S.D. (10/13)... Registered four tackles (2 solo) vs. Hou. (10/24)... Was inactive vs. S.D. (10/30)... Made two solo tackles and one pass defensed at Oak. (11/6)... Recorded two solo stops at N.O. (11/13)... Finished with six tackles (4 solo) and one pass defensed vs. K.C. (11/27).

2015: Marshall started all 16 regular-season games and all three postseason contests, totaling 100-plus tackles (101) for the second consecutive season and adding 1.5 sacks (10.5 yds.), one interception, four passes defensed and two forced fumbles... Teamed with ILB Danny Trevathan to become the first pair of Broncos since 2009 with 100-plus tackles each in a single season... Registered 14 tackles (9 solo), two passes defensed and one forced fumble in three postseason games... Made five tackles (4 solo) and forced a fumble that led to CB Bradley Roby's 21-yard game-winning fumble return with 0:27 remaining at K.C. (9/17)... Led the team with 12 tackles (11 solo) at Det. (9/27)... Picked off Steelers QB Ben Roethlisberger in the fourth quarter at Pit. (12/20)... Notched four tackles (3 solo) and one pass defensed in Denver's AFC Divisional Playoff Game vs. Pit. (1/17)... Posted five tackles (4 solo), one pass defensed and one forced fumble in Denver's AFC Championship Game vs. N.E. (1/24)... Tallied five tackles (2 solo) in Denver's Super Bowl 50 victory vs. Car. (2/7).

2014: Marshall played in 14 regular-season games (13 starts), totaling a team-high 110 tackles (88 solo), two sacks (17 yds.), one interception (0 yds.), nine passes defensed, one forced fumble and two special-teams stops... Racked up the second-most defensive stops by an NFL player in his first year as a starter in 2014... Totaled a career-best 15 tackles (13 solo) at Stl. (11/16)... Led the team with nine solo tackles vs. Buf. (12/7) and swatted down a career-high three passes defensed to become just the sixth player in the NFL

in 2014 to post at least nine tackles and three passes defensed in a single game... Notched his first career sack vs. K.C. (9/14)... Recorded his first career interception vs. Buf. (12/7)... Missed the final two games of the regular season with a foot injury before returning to start in Denver's AFC Divisional Playoff Game vs. Ind (1/11).

2013: Marshall spent the first 16 weeks of the 2013 season on Denver's practice squad after being waived by Jacksonville at the conclusion of training camp... Signed to the Broncos' active roster Dec. 24... Appeared in Denver's regular-season finale as well as all three playoff contests... Made his first career defensive tackle to go along with a special-teams stop at Oak. (12/29)... Contributed one special-teams tackle in Super Bowl XLVIII vs. Sea. (2/2).

2012: Selected by Jacksonville in the fifth round (142nd overall) of the 2012 NFL Draft, Marshall saw action in four of the team's first six games as a rookie before splitting time on the Jaquars' practice squad and active roster during the second half of the season... Posted three special-teams tackles.

COLLEGE: Marshall recorded 259 tackles (145 solo), 40 tackles for a loss, six sacks, three interceptions. seven fumble recoveries and three forced fumbles as a four-year starter at the University of Nevada... Made 102 tackles with 10 tackles for a loss as a senior to earn second-team All-Western Athletic Conference honors from Phil Steele Publications.

PERSONAL: Marshall played linebacker, running back and tight end at Cimarron-Memorial High School in Las Vegas, earning first-team All-Sunset Conference and second-team all-state as a senior... Finished his prep career with 68 tackles, 13 sacks, 57 quarterback pressures, four fumble recoveries and 10 offensive touchdowns... Partnered with the Rose Andom Center in December 2014 to host a clothing drive benefiting survivors of domestic violence... Participated in the teams' Hometown Huddle event in 2014, the Broncos' annual Play 60 event for the 16 branches of Boys & Girls Clubs of Metro Denver... Brandon Markieth Marshall was born on Sept 10, 1989, in Las Vegas.

		M	AR	5HA	LL'	S R	EGULA	R SE	ASC	N	REC	CORD			
Year	Club	G	S	UT	Α	TT	S-Yds.	I-Yds.	PD	FF	FR	TD-Int.	TD-FR	S	Pts.
2012	Jacksonville	5	0	0	0	0	0-0	0-0	0	0	0	0	0	0	0
2013	Denver	1	0	1	0	1	0-0	0-0	0	0	0	0	0	0	0
2014	Denver	14	13	88	22	110	2-17	1-0	9	1	0	0	0	0	0
2015	Denver	16	16	77	24	101	1.5-10.5	1-0	3	2	0	0	0	0	0
2016	Denver	10	10	36	12	48	0-0	0-0	3	0	Ó	0	0	0	0
CARE	ER TOTALS	46	39	202	67	260	3.5-27.5	2-0	15	3	Ó	Ó	Ó	Ó	Ó
BRON	COS TOTALS	41	39	202	67	260	3.5-27.5	2-0	15	3	Ö	Ó	Ó	Ó	Ō

ADDITIONAL STATISTICS: Special-teams tackles — 2012 (3), 2013 (1), 2014 (2), 2015 (1), TOTAL (7).

		MA	RSH	IAL	.L′S	POST	SEAS	ON	RE	CO	RD			
Year Club	G	S	UT	Α	TT	S-Yds.	I-Yds.	PD	FF	FR	TD-Int.	TD-FR	S	Pts.
2013 Denver	3	0	0	0	0	0-0	0-0	0	0	0	0	0	0	0
2014 Denver	1	1	4	2	6	0-0	0-0	0	0	0	0	0	0	0
2015 Denver	3	3	9	5	14	0-0	0-0	2	1	0	0	0	0	0
CAREER TOTALS	7	4	13	7	20	0-0	0-0	2	- 1	0	0	0	0	0

ADDITIONAL STATISTICS: Special-teams tackles — 2013 (1), TOTAL (1).


#### MARSHALL'S SINGLE-GAME HIGHS

(Postseason in parentheses)

Tackles — 15. at St. Louis, 11/16/14 (6 vs. Indianapolis, 1/11/15), Sacks — 1, 3x, last vs. Baltimore, 9/13/15 (none), Sack yards — 12 at Kansas City, 11/30/14 (none). Interceptions — 1, twice, last at Pittsburgh, 12/20/15 (none). Passes defensed — 3 vs. Buffalo, 12/7/14 (1, twice, last vs. New England, 1/24/16). Forced fumbles — 1, three times, last vs. Green Bay, 11/1/15 (1 vs. New England, 1/24/16). Special-teams tackles — 1, seven times, last vs. Oakland, 12/13/15 (1 vs. Seattle, 2/2/14).

#### **BRANDON MARSHALL'S 2016 BY-GAME**

2016 <b>D</b>	ENVER (7-4)		T/	ACKLE	ES						
Date	Opponent	P/S	UT	Α	TT	S-Yds.	I-Yds.	PD	FF	FR	
Sep 8	vs. Carolina*	S	6	0	6	0-0	0-0	0	0	0	
Sep 18	vs. Indianapolis*	S	4	0	4	0-0	0-0	1	0	0	
Sep 25	at Cincinnati*	S	4	5	9	0-0	0-0	0	0	0	
Oct 2	at Tampa Bay*	S	5	1	6	0-0	0-0	0	0	0	
Oct 9	vs. Atlanta	S	2	1	3	0-0	0-0	0	0	0	
Oct 13	at San Diego	S	5	1	6	0-0	0-0	0	0	0	
Oct 24	vs. Houston*	S	2	2	4	0-0	0-0	0	0	0	
Oct 30	vs. San Diego*			INA	CTIVE						
Nov 6	at Oakland	S	2	0	2	0-0	0-0	1	0	0	
Nov 13	at New Orleans*	S	2	0	2	0-0	0-0	0	0	0	
Nov 27	vs. Kansas City	S	4	2	6	0-0	0-0	0	0	0	
Season	Totals	10/10	36	12	48	0-0	0-0	2	0	0	



### CONNOR McGOVERN

0.00

GUARD

6-4 • 306 • Missorui

BORN: April 27, 1993, in Fargo, N.D.

HIGH SCHOOL: Shanley High School, Fargo, N.D.

ACQUIRED: Draft #5 (144th overall), 2016

NFL YEAR: 1st • YEAR WITH BRONCOS: 1st

NFL GAMES PLAYED/STARTED: 0/0



#### **MCGOVERN AT A GLANCE:**

- A rookie offensive lineman who appeared in 49 games (40 starts) for the University of Missouri, helping the team to two SEC East Division Championships.
- Attended Shanley High School in Fargo, N.D., where he led his school to two state titles and was named the North Dakota Gatorade Player of the Year.
- Selected by the Broncos in the fifth round (144th overall) of the 2016 NFL Draft.



**2016**: Selected by the Broncos in the fifth round (144th overall) of the 2016 NFL Draft, McGovern was inactive vs. Car. (9/8), vs. Ind. (9/18), at Cin. (9/25), at T.B. (10/2), vs. Atl. (10/9), at S.D. (10/13), vs. Hou. (10/24), vs. S.D. (10/30), at Oak. (11/6), at N.O. (11/13) and vs. K.C. (11/27).

**COLLEGE:** McGovern appeared in 49 games (40 starts) for the University of Missouri, helping the team to two SEC East Division Championships... Started all 12 games at left tackle as a senior... Set school weightroom records in the squat (690 pounds for five repetitions)... Opened all 14 games as a junior, starting the first four games at right tackle before switching back to right guard for the final 10 contests... Contributed to the team's second consecutive SEC East Championship... Started all 14 games for the Tigers at right guard as a sophomore, playing a role in an offense that ranked 16th nationally in total offense (490.7 ypg) and 13th in scoring (39.1 ppg)... Helped the team to its first-ever SEC East title... Appeared in nine contests as a true freshman, seeing action at guard and on kick protection units.

HIGH SCHOOL: McGovern was named the North Dakota Gatorade Player of the Year as a senior after helping Shanley High School in Fargo, N.D., to its second consecutive state championship... Earned first-team all-state honors on offense as a senior in addition to all-state accolades on offense and defense his junior campaign... Racked up 89 tackles, three sacks and two forced fumbles on defense as a senior, while notching 49 stops and three sacks as a junior... Lettered in weightlifting and wrestling for two seasons.

PERSONAL: McGovern majored in agricultural economics at Missouri... Connor McGovern was born on April 27, 1993, in Fargo, N.D.

#### MCGOVERN'S REGULAR SEASON RECORD

 Year
 Club
 G
 S

 2016
 Denver
 0
 0

 CAREER TOTALS
 0
 0



### **BRANDON McManus**

KICKER

6-3 • 201 • 3RD YR. • TEMPLE BORN: July 25, 1991, in Philadelphia

HIGH SCHOOL: North Penn High School, Lansdale, Pa.

Acquired: Free Agent, 2014

NFL YEAR: 3rd • YEAR WITH BRONCOS: 3rd

NFL GAMES PLAYED/STARTED: 42/0 • POSTSEASON GP/GS: 4/0

#### McManus at a glance:

- A third-year kicker who has seen action in 42 regular-season games and four postseason contests for Denver (2014-16), connecting on 62-of-75 career field goals (82.7%).
- Finished the 2015 season tied for third in franchise history with 30 made field goals and ranked fourth in the NFL with a kickoff touchback percentage of 70.5.
- Named AFC Special Teams Player of the Month (October, 2015) after converting 10-of-11 field goals, including the first two game-winning kicks of his career.
- Totaled the second-most made field goals all-time in a single postseason (10-for-10) in 2015.
- Competed in the preseason with Indianapolis as a rookie in 2013 and with the N.Y. Giants in 2014 before being acquired by Denver in a trade.
- Received the 2012 College Football Performance Awards Specialist Trophy as the nation's best overall kicker following his senior year at Temple University.
- Holds Temple career records for points scored (338), field goals made (60) and punting average (45.4).
- Joined the Broncos on Aug. 26, 2014, in a trade with the N.Y. Giants in exchange for a seventh-round draft choice.

<u>CAREER TRANSACTIONS</u>: Signed by Indianapolis as a college free agent 4/30/13; Waived by Indianapolis 8/26/13; Signed to a future contract by N.Y. Giants on 1/2/14; Traded to Denver 8/26/14; Waived by Denver 11/25/14; Signed by Denver (practice squad) 12/4/14; Signed by Denver (active roster) 12/6/14.



2016: McManus made all three extra points vs. Car. (9/8)... Finished 4-of-5 on field goals (23, 43, 33, 35) and 2-for-2 on extra points vs. Ind. (9/18)... Connected on his one field goal attempt (20) at Cin. (9/25)... Made both of his field goal attempts (38, 24) and all three extra points at T.B. (10/2)... Kicked three field goals (35, 46, 45) and one extra point vs. Atl. (10/9)... Connected on two-of-three field goals at S.D. (10/13)... Made both of his field goal attempts (22, 32) and three extra points vs. Hou. (10/24)... Connected on two field goals (28, 22) and three extra points vs. S.D. (10/30)... Kicked two field goals—including a 55-yard field goal as time expired in the first half—and two extra points at Oak. (11/6)... Connected on three-of-four field goal attempts—including his seventh career 50-yard field goal to give him third most in team history—and made a special-teams stop at N.O. (11/13)... Made two field goals (33, 44) and three extra points in addition to one special-teams tackle vs. K.C. (11/27).

2015: McManus tied for third in franchise history with 30 made field goals (35 attempts), including three game-winning kicks, and added 35 extra points (36 attempts) for 125 total points... Totaled 55 touchbacks on 78 kickoffs for the league's fourth-best percentage (70.5)... Was a perfect 10-for-10 on field goals in Denver's three postseason games to represent the second-most made field goals all-time in a single postseason... Began the season with 13 consecutive field goals, which tied for second in Broncos history to start a season... Was a perfect 4-for-4 (57, 56, 43, 33) vs. Bal. (9/13), becoming the second kicker in NFL history to convert two field goals of 56 yards or longer in the same game... Named AFC Special Teams Player for the Month for October after connecting on 10-of-11 field goals, including the first two game-winning kicks of his career... Kicked the game-winning 37-yard field goal on the first possession of overtime vs. Cin. (12/28)... Tied an NFL postseason record with five made field goals (28, 41, 51, 41, 45) in Denver's AFC Divisional Playoff Game vs. Pit.

#### McManus Perfect in 2015 Postseason MOST FIELD GOALS MADE, SINGLE POSTSEASON, NFL HISTORY Player Year **FGM FGA** Adam Vinatieri, Ind. 2006 14 15 2. Brandon McManus. Den. 10 iŏ 2015 3. David Akers, Phi. 9 2008 10 John Kasay, Car. 2003 11 Steve Christie, Buf. 10 Chuck Nelson, Min.



- (1/17)... Tied K Matt Prater with his seventh made field goal of the season (including postseason) from 50-plus yards, connecting on both of his attempts (52, 31) in Denver's AFC Championship Game vs. N.E. (1/24)... Drilled three field goals (34, 33, 30) in Denver's Super Bowl 50 victory vs. Car. (2/7).
- 2014: McManus, who spent the preseason with the N.Y. Giants before being traded to Denver on Aug. 26, appeared in 15 regular-season games and one playoff contests for the Broncos... Connected on 9-of-13 (.692) field goals and converted all 41 PATs in addition to ranking fourth in the NFL in touchback percentage (70.3 / 64-of-91)... Waived on Nov. 25 before being signed back to the active roster on Dec. 6 to handle kickoff duties for the remainder of the season.
- <u>2013:</u> McManus, who entered the NFL with Indianapolis as a college free agent, competed with the Colts during the preseason before being waived on Aug. 26.

<u>COLLEGE:</u> McManus holds Temple University career records for points scored (338), field goals made (60) and attempted (83) and punting average (45.4)... Named the recipient of the 2012 College Football Performance Awards Specialist Trophy as the nation's best overall kicker after converting 14-of-17 field goals and 32-of-33 extra point tries for 74 points... Punted 54 times for 2,433 yards (45.1 avg.), including 15 kicks of 50-plus yards as a senior... Earned All-Big East first-team honors as a punter and was a second-team choice as a kicker.

PERSONAL: McManus was a four-year letterwinner as a kicker and punter at North Penn High School in Lansdale, Pa... Selected to play in the 2009 Big 33 All-Star Game... Named a first-team All-Suburban One Conference selection and a first-team *Times-Herald* All-Area pick as a senior... Scored 229 career points and helped his team win district championships in 2005 and 2008 and conference titles in 2006 and 2008... Majored in biology/pre-med at Temple... Co-founded the Anti Bully Squad to create a permanent solution to bullying through education, advocation, awareness and prevention.... Brandon Tyler McManus was born on July 25, 1991, in Philadelphia.

#### MCMANUS' REGULAR SEASON RECORD

				FIEL	D GUAL	5				PA	IS	
Year Club	G	1-19	20-29	30-39	40-49	50-59	60+	TOTAL	Pct.	Md./Att.	Pct.	Pts.
2014 Denver	15	0/0	5/5	2/3	2/3	0/2	0/0	9/13	.692	41/41	1.000	68
2015 Denver	16	0/0	12/12	8/8	5/8	5/7	0/0	30/35	.857	35/36	.972	125
2016 Denver	11	0/0	8/8	7/7	6/7	2/4	0/1	23/27	.852	25/26	.962	94
CAREER TOTALS	52	0/0	25/25	17/18	13/18	7/13	0/1	62/75	.827	101/103	.981	287

**ADDITIONAL STATISTICS**: Kickoffs — 2014 (91 for 5,981 yards, 65.7 avg., 64 TBs), 2015 (78 for 5,012 yards, 64.3 avg., 55 TBs), 2016 (57 for 3,645 yards, 63.9 avg., 38 TBs), TOTAL (226 for 14,638 yards, 64.8 avg., 157 TBs). Punts — 2015 (1 for 41 yards, 41.0 avg., 1 TB), TOTAL (1 for 41 yards, 41.0 avg., 1 TB). Special-Teams Tackle—2016 (3), TOTAL (3).

#### **MCMANUS' POSTSEASON RECORD**

				FIEL	PATs							
Year Club	G	1-19	20-29	30-39	40-49	50-59	60+	TOTAL	Pct.	Md./Att.	Pct.	Pts.
2014 Denver	1	0/0	0/0	0/0	0/0	0/0	0/0	0/0	.000	0/0	0.0	0
2015 Denver	3	0/0	1/1	4/4	3/3	2/2	0/0	10/10	1.000	3/3	100.0	33
CAREER TOTALS	4	0/0	1/1	4/4	3/3	2/2	0/0	10/10	1.000	3/3	100.0	33

ADDITIONAL STATISTICS: Kickoffs — 2014 (4 for 235 yards, 58.8 avg., 2 TBs), 2015 (17 for 1,102 yards, 64.8 avg., 14 TBs), TOTAL (21 for 1,337 yards, 63.7 avg., 16 TBs).

### MCMANUS' SINGLE GAME HIGHS

(Postseason in parentheses)

Field goals made — 4, four times, last vs. Indianapolis, 9/18/16 (5 vs. Pittsburgh, 1/17/16). Field goals attempted — 5, three times, last vs. Indianapolis, 9/18/16 (5 vs. Pittsburgh, 1/17/16). Longest field goal made — 57 vs. Baltimore, 9/13/15 (52 vs. New England, 1/24/16). PATs made — 6 vs. San Francisco, 10/19/14 (2 vs. New England, 1/24/16). Points scored — 14, twice, last vs. Indianapolis, 9/18/16 (15 vs. Pittsburgh, 1/17/16).

#### MCMANUS' GAME-WINNING KICKS (3)

Date	Opponent	Down/Tied	Distance	Time Left	Drive/T.O.P.
10/4/15	vs. Minnesota	20-20, 4th	39 yards	1:51. 4th	9-55-3:20
10/18/15	at Cleveland	23-23, OT	34 yards	4:56, OT	13-72-6:42
12/28/15	vs. Cincinnati	17-17. OT	37 vards	10:00. OT	14-61-5:00



### BRANDON MCMANUS' 2016 GAME-BY-GAME

2016 ₺	<b>ENVER</b> (7-4)			F	IELD	GOAI	LS				PATs			
Date	Opponent	P/S	10-19	20-29	30-39	40-49	50-59	60+	TOTAL	Pct.	Md./Att.	Pct.	Pts.	
Sep 8	vs. Carolina*	Ρ	0/0	0/0	0/0	0/0	0/0	0/0	0/0	_	3/3	1.000	3	
Sep 18	vs. Indianapolis*	Р	0/0	1/1	2/2	1/1	0/1	0/0	4/5	.800	2/2	1.000	14	
Sep 25	at Cincinnati*	Ρ	0/0	1/1	0/0	0/0	0/0	0/0	1/1	1.000	2/3	.667	5	
Oct 2	at Tampa Bay*	Ρ	0/0	1/1	1/1	0/0	0/0	0/0	2/2	1.000	3/3	1.000	9	
Oct 9	vs. Atlanta	Р	0/0	0/0	1/1	2/2	0/0	0/0	3/3	1.000	1/1	1.000	10	
Oct 13	at San Diego	Ρ	0/0	1/1	0/0	1/1	0/1	0/0	2/3	.667	1/1	1.000	7	
Oct 24	vs. Houston*	Ρ	00	1/1	1/1	0/0	0/0	0/0	2/2	1.000	3/3	1.000	9	
Oct 30	vs. San Diego*	Р	0/0	2/2	0/0	0/0	0/0	0/0	2/2	1.000	3/3	1.000	9	
Nov 6	at Oakland	Ρ	0/0	0/0	0/0	1/1	1/1	0/0	2/2	1.000	2/2	1.000	8	
Nov 13	at New Orleans*	Ρ	0/0	1/1	1/1	0/1	1/1	0/0	3/4	.750	2/2	1.000	11	
Nov 27	vs. Kansas City	Ρ	0/0	0/0	1/1	1/1	0/0	0/1	2/3	.667	3/3	1.000	9	
Season	Season Totals		0/0	8/8	7/7	6/7	2/4	0/1	23/27	.852	25/26	.962	94	



# VON MILLER

#### **OUTSIDE LINEBACKER**

6-3 • 250 • 6th Yr. • Texas A&M

BORN: March 26, 1989, in DeSoto, Texas
HIGH SCHOOL: DeSoto (Texas) High School
AcquireD: Draft #1 (2nd overall), 2011
NFL YEAR: 6th • YEAR WITH BRONCOS: 6th

NFL Games Played/Started: 83/83 • Postseason GP/GS: 7/7



#### MILLER AT A GLANCE:

- A sixth-year linebacker and four-time Pro Bowl selection who has 310 tackles (243 solo), 72.5 sacks (459 yds.), one interception, 13 passes defensed, 17 forced fumbles and four fumble recoveries in his first six seasons with Denver.
- Notched 70 career sacks through his first 83 games, tied for the fourth fastest mark in NFL history (since 1982).
- Named MVP of Super Bowl 50—the 10th defensive player to earn the honor—after posting 2.5 sacks (27 yds.) and forcing two fumbles that led to touchdowns in Denver's 24-10 win against Carolina.

## 58's TROPHY CASE

Pro Bowls (4)	.2011-12, 14-15
All-Pro (First Team) (2)	2012, '15
All-Pro (Second Team) (2)	2011, '14
Super Bowl 50 MVP	2015
NFL Defensive Rookie of t	he Year 2011

- Received All-Pro recognition from the Associated Press in four of his five NFL seasons, including first-team designations in 2012 and 2015.
- Ranks second in NFL history (since 1982) in sacks per game (0.87) among players appearing in at least 40 contests.
- Owns the most seasons (5) with double-digit sack totals in Broncos history.
- Led the league with five sacks (31 yds.) in addition to posting 12 tackles (9 solo) in Sept. 2016, earning AFC Defensive Player of the Month honors for his efforts.
- Selected to his fourth Pro Bowl in 2015, joining Hall of Fame running back Floyd Little and Ring of Fame safety Steve Atwater as the only players in team history to make at least four Pro Bowls in their first five years with the team.
- Totaled 35 tackles (30 solo), 11 sacks (78 yds.), one pass defensed, four forced fumbles and three fumble recoveries in 2015 while starting all 16 games for the third time in his career.
- Named AFC Defensive Player of the Month for October 2014 after leading all NFL players in sacks (7) and tackles for a loss (10).
- Voted as runner-up for the NFL Defensive Player of the Year in 2012, setting a Broncos single-season record with 18.5 sacks and finishing the year also ranked in the NFL's Top 5 in quarterback knockdowns (27), tackles for a loss (28) and forced fumbles (6).
- Joined current teammate DeMarcus Ware (Dal., 2008) in 2012 as the only two players since at least 1994 with 15 sacks, 25 tackles for a loss and five forced fumbles in a single season.
- Won AFC Defensive Player of the Month honors after leading the conference with eight sacks and 10 tackles for a loss in November 2012.
- Named NFL Defensive Rookie of the Year and a Pro Bowl starter in 2011 after tying the franchise rookie sack record (11.5).
- Became just the second player in Broncos history (K David Treadwell, 1989) to be selected to the Pro Bowl as a rookie.
- Earned AFC Player of the Week honors on three occasions (Week 11—2011; Week 11—2012; Week 2—2016).
- Posted 27.5 sacks in 26 starts over his last two seasons at Texas A&M University and won the Butkus Award (nation's best linebacker) in addition to being named a consensus All-American as a senior in 2010.
- Finished his collegiate career with 33 sacks (fourth in school history) and 50.5 tackles for a loss in 47 games played (30 starts).
- Selected by the Broncos in the first round (2nd overall) of the 2011 NFL Draft.

CAREER TRANSACTIONS: Signed by Denver as a draft choice 7/29/11.



#### MILLER ON A TORRID PACE THROUGH FIVE SEASONS

M	OST SACKS THROUGH	FIRST FIVE	SEASONS	MOST SACKS PER GAME (MIN. 50 GP)								
	Player	GP	Sk.		Player	GP	Sk.	Sk./G				
1.	Reggie White, Phi.	73	81.0	1.	J.J. Watt	83	76.0	0.92				
2.	J.J. Watt, Hou.	80	74.5	2.	Von Miller	83	72.5	0.87				
3.	Derrick Thomas, K.C.	79	66.0	3.	Reggie White	232	198.0	0.85				
4.	DeMarcus Ware, Dal.	80	64.5	4.	Aldon Smith	59	47.5	0.81				
5.	Richard Dent, Chi.	75	61.5	5.	DeMarcus Ware	174	137.5	0.80				
6.	Von Miller, Den.	72	60.0	1								



2016: Miller posted three solo tackles and one sack (6 yds.) vs. Car. (9/8)... Matched a career-high with three sacks (20 yds.)—including a strip-sack of Andrew Luck that led to a 15-yard touchdown return—in addition to posting seven tackles (5 solo) and one pass defensed vs. Ind. (9/18)... Named AFC Defensive Player of the Week for the third time in his career for his efforts against Indianapolis... Posted two tackles (1 solo) and one sack (5 yds.) at Cin. (9/25)... Named AFC Defensive Player of the Month of September... Recorded three tackles (1 solo) and 0.5 sacks (4 yds.) at T.B. (10/2)... Registered four tackles (2 solo), one sack (6 yds.) and one pass defensed vs. Atl. (10/9)... Notched six solo tackles and one sack at S.D. (10/13), extending his regular-season sack streak to seven games, the longest of his career... Tallied three solo tackles vs. Hou. (10/24)... Posted four tackles (2 solo) and one sack (1 yds.) vs. S.D. (10/30)... Recorded two tackles (1 solo) and one sack (5 yds.) at Oak. (11/6)... Posted four solo tackles at N.O. (11/13)... Matched a career high with 10 tackles (9 solo) and recorded 3.0 sacks (16 yds.) for the fourth time in his career vs. K.C. (11/27)... Tied Pro Football Hall of Fame DE Bruce Smith as the fourth-fastest player in NFL history to 70 quarterback takedowns and Ring of Fame LB Simon Fletcher for the most double-digit sack seasons (5) in team history.

2015: Miller was selected to his fourth career Pro Bowl—one of three players in team history to make at least four Pro Bowls in their first five years with the club—after recording his fourth 10+sack season (11-78) and adding 35 tackles (30 solo), four forced fumbles and three fumble recoveries... Posted five sacks (40 yds.) between the AFC Championship and Super Bowl to tie Terrell Suggs (2010) for the most sacks in consecutive postseason games... Named MVP of Super Bowl 50 after totaling six tackles (5 solo), 2.5 sacks (27 yds.), two forced fumbles and one pass defensed with both of his forced fumbles leading to Denver's only touchdowns of the game... Recorded four solo tackles and became the third-fastest player in NFL history to 50 sacks (58 games) at K.C. (9/17)... Moved into eighth all-time in team history with his 56th career sack (7 yds.) vs. N.E. (11/29)... Posted his 14th career multi-sack game, taking down Chargers QB Philip Rivers twice (15 yds.) at S.D. (12/6)... Became the third Bronco in team history to post 10-plus sacks in four or more seasons vs. Oak. (12/13)... Registered two solo tackles in Denver's AFC Divisional Playoff Game vs. Pit. (1/17)... Set a Broncos postseason record with 2.5 sacks (13 yds.) in addition to intercepting one pass (4 yds.) and making five tackles (4 solo) in Denver's AFC Championship Game vs. N.E. (1/24)... Matched his team-record 2.5 sacks (27 yds.), forced two fumbles that led to touchdowns and posted six tackles (5 solo) to earn MVP honors in Denver's Super Bowl 50 victory vs. Car. (2/7).

2014: Miller started all 16 regular-season games for the second time in his career and earned his third Pro Bowl nod after totaling 59 tackles (42 solo), 14 sacks (82.5 yds.), two passes defensed and one fumble recovery... Became the fifth Broncos linebacker to be selected to at least three Pro Bowls and just the sixth player in team history to make at least three Pro Bowls in his first four years in the league... Led the Broncos with 16 tackles for a loss and 28 quarterback hits... Moved into fourth place on the club's single-season sack chart with his 14 sacks... Recorded his 12th career multiple-sack game vs. S.F. (10/19)... Posted six consecutive games with a sack (Games 2-7), to tie for the longest such streak of his career... Named AFC Defensive Player of the Month for October after leading all NFL players in sacks (7) and tackles for a loss (10) for the month... Recorded his 13th multiple-sack game (2-11) at K.C. (11/30)... Posted a team-high six tackles (5 solo), including two tackles for a loss, in Denver's AFC Divisional Playoff Game vs. Ind. (1/11).

2013: Miller started all nine games he appeared in after serving a six-game suspension to begin the season and ending the year on injured reserve... Made his 2013 debut with two tackles, including one for a loss and two quarterback hits at Ind. (10/20)... Sacked Robert Griffin III and forced a fumble that was recovered by Derek Wolfe vs. Was. (10/27)... Recovered his first career fumble and returned it 60 yards for a touchdown

#### MILLER 10TH DEFENSIVE PLAYER TO BE NAMED SUPER BOWL MVP

NFL	DEFENSI	<b>VE PLAYERS TO E</b>	BE NAMED SUP	ER BOWL MVP
Year	SB	Player	Team	Position
1970	V	Chuck Howley	Dallas	Linebacker
1972	VII	Jake Scott,	Miami	Safety
1977	XII	Harvey Martin	Dallas	Defensive End
1977	XII	Randy White	Dallas	Defensive Tackle
1985	XX	Richard Dent	Chicago	Defensive End
1995	XXX	Larry Brown	Dallas	Cornerback
2000	XXXV	Ray Lewis	Baltimore	Linebacker
2002	XXXVII	Dexter Jackson	Tampa Bay	Safety
2013	XLVIII	Malcolm Smith	Seattle	Linebacker
2015	50	Von Miller	Denver	Linebacker

#### MILLER IN DENVER'S RECORD BOOKS MOST SACKS IN A SEASON, BRONCOS HISTORY MOST 10-SACK SEASONS, BRONCOS HISTORY Player Year No. Player No. Years Von Miller 5 2011-12. 2012 18.5 1. Von Miler 14-16 2 Elvis Dumervil 2009 17.0 Simon Fletcher 5 1989-93 3. Simon Fletcher 1992 16.0 3. Paul Smith 4 1970-73 4. Von Miller 2014 14.0 Elvis Dumervil 3 2007, '09, '12 Simon Fletcher 1980. '84-85 Rulon Jones 3 1993 13.5 Simon Fletcher 1991 3 1968-70 13.5 Rich Jackson MOST CAREER SACKS, BRONCOS HISTORY Player Years Simon Fletcher 1985-95 97.5 Karl Mecklenburg 1983-94 79.0 2 3 Barru Chavous 1973-85 75.0 4 Rulon Jones 1980-88 73.5 Von Miller 2011-pres. 72.5

at N.E. (11/24) to mark seventh-longest such play in team history... Tore his ACL at Hou. (12/22) and was placed on injured reserve on Dec. 24.

2012: Miller started every game for the Broncos in his second NFL season and finished as the runner-up for NFL Defensive Player of the Year after ranking in the league's Top 5 in sacks (18.5), guarterback knockdowns (27), quarterback hurries (12), tackles for a loss (28), run stuffs (13) and forced fumbles (6)... Ranked fourth on the team with 68 tackles (55 solo) and added an interception return for a touchdown while receiving first-team All-Pro recognition and being selected to his second consecutive Pro Bowl as a starter... Set the franchise single-season record with 18.5 sacks to rank third in the NFL and joined DeMarcus Ware (Dal., 2008) as one of two players since at least 1994 with 15 sacks, 25 tackles for a loss and five forced fumbles in a single season... Named AFC Defensive Player of the Month for November after totaling 20 tackles (18 solo), eight sacks (54 yds.), 10 tackles for a loss and three forced fumbles in four games... Recorded a pair of sacks, while adding eight tackles (7 solo), one pass breakup, one forced fumble and five tackles for a loss at N.E. (10/7)... Set a career high with three sacks (18 yds.) at Cin. (11/4)... Earned Peter King's (Sports Illustrated) Defensive Player of the Week award after making six tackles—all of which came for a loss or no gain—in addition to one sack, one forced fumble and a quarterback hit on quarterback Cam Newton that resulted in an interception returned for a touchdown at Car. (11/11)... Became the first Bronco since at least 1982 to record three sacks and two forced fumbles in a single game vs. S.D. (11/18), earning Peter King's Defensive Player of the Week award for the second consecutive week... Intercepted his first career pass and returned it 26 yards for a touchdown vs. T.B. (12/2)... Extended his sack streak to a career-best six games, strip-sacking quarterback Carson Palmer for his fifth forced fumble in a five-week span at Oak. (12/6)... Became the Broncos' single-season sack record holder with 1.5 sacks vs. Cle. (12/23)... Sacked quarterback Brady Quinn to extend his single-season record to 18.5 vs. K.C. (12/30)... Led the team with nine tackles and a half sack in Denver's AFC Divisional Playoff Game vs. Bal. (1/12).

2011: Selected by Denver in the first round (2nd overall) of the 2011 NFL Draft, Miller started all 15 games played and tied the franchise rookie record with 11.5 sacks en route to being named the Associated Press NFL Defensive Rookie of the Year... Elected as a starter for the Pro Bowl to become just the second Bronco to play in the league's annual All-Star game as a rookie in addition to garnering second-team All-Pro honors from the Associated Press... Finished fifth on the club with 64 tackles (50 solo) and added a team-best 19 tackles for a loss and 24 quarterback hits to go along with four passes defensed and two forced fumbles... Named the Denver Athletic Club's Colorado Athlete of the Year... Missed Week 13 with a thumb injury and was forced to play the season's final six games, including the playoffs, with a cast on his hand... Produced two separate five-game stretches with at least a half sack.

**COLLEGE:** Miller played 47 games (30 starts) at Texas A&M University and finished his career with 182 tackles (104 solo), 33 sacks (fourth in school history), 50.5 tackles for a loss, 10 forced fumbles and four fumble recoveries... Posted 27.5 sacks in 26 starts over his last two seasons and won the Butkus Award (nation's best linebacker) in addition to being named a consensus All-American as a senior in 2010... Tabbed as a unanimous All-Big 12 Conference performer after leading the nation with 17 sacks (115 yds.) as a junior in 2009 playing a hybrid "jack" position... Named to *The Sporting News*" Freshman All-Big 12 Team in 2007 after seeing action in nine games as a true freshman for the Aggles.

PERSONAL: Miller attended DeSoto (Texas) High School, where he was named the District 8-5A Defensive MVP as a senior after totaling 76 tackles and six sacks... Majored in university studies with a concentration in agriculture and life sciences at Texas A&M... Started Von's Vision, a foundation dedicated to providing eye care, glasses and contact lenses to underprivileged youth... Visited the Middle East as part of an NFL USO Tour in March 2013... Von Miller was born on March 26. 1989. in DeSoto. Texas.

		MIL	LEF	R'S	REC	JULAR	SEA	SON	R	ECC	RD			
Year Club	G	S	UT	Α	TT	S-Yds.	I-Yds.	PD	FF	FR	TD-Int.	TD-FR	S	Pts
2011 Denver	15	15	50	14	64	11.5-77	0-0	4	2	0	0	0	0	(
2012 Denver	16	16	55	13	68	18.5-129.5	1-26	2	6	0	1	0	0	
2013 Denver	9	9	27	7	34	5-29	0-0	1	3	1	0	1	0	(
2014 Denver	16	16	42	17	59	14-82.5	0-0	2	1	1	0	0	0	(
2015 Denver	16	16	30	5	35	11-78	0-0	1	4	3	0	0	0	(
2016 Denver	11	11	38	11	49	12.5-63	0-0	3	1	0	0	0	0	(
CAREER TOTALS	83	83	243	67	310	72.5-459	1-26	13	17	5	1	1	0	12
MILLER'S POSTSEASON RECORD														
Year Club	G	S	UŢ	A	ΤŢ	S-Yds.	I-Yds.	PD	FF	FR	TD-Int.	TD-FR	S	Pts

Year Club	G	S	UT	Α	TT	S-Yds.	I-Yds.	PD	FF	FR	TD-Int.	TD-FR	S	Pts.
2011 Denvei	. 2	2	3	0	3	1-4	0-0	0	0	0	0	0	0	0
2012 Denvei	r 1	1	7	2	9	0.5-3.5	0-0	0	0	0	0	0	0	0
2014 Denvei	r 1	1	5	1	6	0-0	0-0	0	0	0	0	Ō	0	0
2015 Denvei	r 3	3	11	2	13	5-40	1-4	2	2	0	0	0	0	0
CAREER TOTA	LS 7	7	26	5	31	6.5-47.5	1-4	2	2	0	0	0	0	0

#### MILLER'S SINGLE-GAME HIGHS

(Postseason in parentheses)

Tackles — 10, twice, last vs. Kansas City 11/27/16 (9 vs. Baltimore, 1/12/13). Sacks — 3, four times, last vs. Kansas City, 11/27/16 (2.5^, twice, last vs. Carolina, 2/7/16). Sack yards — 29 vs. San Diego, 11/18/12 (27^ vs. Carolina, 2/7/16). Interceptions — 1 vs. Tampa Bay, 12/2/12 (1 vs. New England, 1/24/16). Interception return yards — 26 vs. Tampa Bay, 12/2/12 (4 vs. New England, 1/24/16). Forced fumbles — 2 vs. San Diego, 11/18/12 (2^ vs. Carolina, 2/7/16). Fumble recoveries — 1, five times, last at San Diego, 12/6/15 (none). Fumble return yards — 60 at New England, 11/24/13 (none). ^Broncos Record

#### MILLER'S MULTIPLE-SACK GAMES (18)

\*denotes win; # denotes postseason (The Broncos are 14-3 when Miller records more than one sack in a game.)

Date `	Opponent	S-Yds.
10/2/11	at Green Bay	2-12
11/13/11	at Kansas City*	1.5-6.5
11/17/11	vs. N.Y. Jets*	1.5-12
9/9/12	vs. Pittsburgh*	2-15
10/7/12	at New England	2-7
11/4/12	at Cincinnati*	3-18
11/18/12	vs. San Diego*	3-29
12/23/12	vs. Cleveland*	1.5-12.5
11/24/13	at New England	2-11
10/5/14	vs. Arizona*	2-15.5
10/12/14	at N.Y. Jets*	2-10
10/19/14	vs. San Francisco*	2-18
11/30/14	at Kansas City*	2-11
12/6/15	at San Diego* "	2-15
1/24/16	vs. New England*#	2.5-13
2/7/16	vs. Carolina*#	2.5-27
9/18/16	vs. Indianapolis ^	3-24
11/27/16	vs. Kansas City	3-16

#### MILLER'S SACKS BY QUARTERBACK

Figures in italics include postseason totals

Quarterback	Sacks	Quarterback	Sacks
Philip Rivers	13.0	Shaun Hill	1.0
Alex Smith	8.0	Josh Freeman	1.0
Tom Brady	7.5	Robert Griffin III	1.0
Andy Dalton	5.0	Teddy Bridgewater	1.0
Cam Newton	4.5	Jay Cutler	1.0
Derek Carr	4.0	Caleb Hanie	1.0
Ben Roethlisberger	3.0	Matt Hasselbeck	1.0
Andrew Luck	3.0	Drew Stanton	1.0
Colin Kaepernick	2.0	Russell Wilson	1.0
Geno Smith	2.0	Matt Moore	1.0
Brady Quinn	2.0	Aaron Rodgers	1.0
Aaron Rodgers	2.0	Kyle Orton	1.0
Matt Ryan	2.0	Logan Thomas	
Brandon Weeden	1.5	Ryan Fitzpatrick	1.0
Matt Cassel	1.5	Jameis Winston	
Carson Palmer	1.5	Joe Flacco	
Mark Sanchez	1.5		



### VON MILLER'S 2016 GAME-BY-GAME

2016 D	2016 <b>DENVER</b> (7-4)			CKLE	ES						
Date	Opponent	P/S	UT	Α	TT	S-Yds.	I-Yds.	PD	FF	FR	
Sep 8	vs. Carolina*	S	3	0	3	1-6	0-0	0	0	0	
Sep 18	vs. Indianapolis*	S	5	2	7	3-20	0-0	1	1	0	
Sep 25	at Cincinnati*	S	1	1	2	1-5	0-0	0	0	0	
Oct 2	at Tampa Bay*	S	2	2	4	0.5-4	0-0	0	0	0	
Oct 9	vs. Atlanta	S	2	2	4	1-6	0-0	1	0	0	
Oct 13	at San Diego	S	6	0	6	1-0	0-0	0	0	0	
Oct 24	vs. Houston*	S	3	0	3	0-0	0-0	0	0	0	
Oct 30	vs. San Diego*	S	2	2	4	1-1	0-0	0	0	0	
Nov 6	at Oakland	S	1	1	2	1-5	0-0	0	0	0	
Nov 13	at New Orleans*	S	4	0	4	0-0	0-0	0	0	0	
Nov 27	vs. Kansas City	S	9	1	10	3-16	0-0	1	0	0	
Season 1	<b>Totals</b>	11/11	38	11	49	12.5-63	0-0	3	1	0	



### COREY NELSON

INSIDE LINEBACKER

6-1 • 226 • 3rd Yr. • OKLAHOMA

BORN: April 22, 1992, in Dallas

HIGH SCHOOL: Skyline High School, Dallas Acquired: Draft #7 (242nd overall), 2014 NFL YEAR: 3rd • YEAR WITH BRONCOS: 3rd

NFL Games Played/Started: 43/1 • Postseason GP/GS: 4/0



#### **NELSON AT A GLANCE:**

- A third-year linebacker who saw action in all 43 regular-season games (1 start) and four postseason contests in his first three NFL seasons with Denver, totaling 49 defensive tackles (30 solo), three passes defensed and 18 special-teams stops.
- Named the Broncos' inaugural Community Rookie of the Year in 2014 for his off-field contributions during his first NFL season.
- Played 45 games (27 starts) for the University of Oklahoma and finished his collegiate career with 154 tackles (76 solo), 7.5 sacks (43 yds.), one interception (24 yds.), 11 passes defensed and one fumble recovery.
- Started 27 of his final 31 contests for the Sooners, including all five games played as a senior in 2013 before suffering a season-ending pectoral injury.
- Selected by the Broncos in the seventh round (242nd overall) of the 2014 NFL Draft.

CAREER TRANSACTIONS: Signed by Denver as a draft choice 6/2/14.



**2016**: Nelson posted two solo tackles vs. Car. (9/8)... Saw action on defense and special teams vs. Ind. (9/18)... Notched one solo tackle at Cin. (9/25)... Tallied two solo tackles and one special-teams stop at T.B. (10/2)... Registered one tackle and one special-teams stop vs. Atl. (10/9) and at S.D. (10/13)... Recorded four tackles (2 solo) and three special-teams stops vs. Hou. (10/24)... Made his first career start and finished with five tackles and one pass defensed vs. S.D. (10/30)... Tallied six tackles (4 solo) and one special-teams stop at Oak. (11/6)... Notched four tackles (1 solo) at N.D. (11/13)... Recorded one pass defensed vs. K.C. (11/27).

**2015**: Nelson played all 16 regular-season games and totaled 10 tackles (9 solo), one sack (1 yds.) and seven special-teams stops... Saw action on defense and special teams in all three of Denver's postseason games, contributing one tackle and three special-teams stops... Totaled two or more special-teams stops in three games... Posted one solo defensive stop and a team-high three special-teams tackles in Denver's Super Bowl 50 victory vs. Car. (2/7).

**2014:** Selected by the Broncos in the seventh round (242nd overall) of the 2014 NFL Draft, Nelson played all 16 regular-season games and totaled 13 tackles (7 solo), one pass defensed and four special-teams stops... Made his Broncos debut in the season opener vs. Ind. (9/7) on special teams... Recorded his first career special-teams tackle at Sea. (9/21)... Tallied his first career defensive stop at NYJ (10/12) and finished with a team-high seven tackles (3 solo).

**COLLEGE:** Nelson started 27 of his final 31 contests for the University of Oklahoma and finished his collegiate career with 154 tackles (76 solo), 7.5 sacks (43 yds.), one interception (24 yds.), 11 passes defensed and one fumble recovery... Suffered a season-ending pectoral injury five games into his senior campaign... Named an honorable mention All-Big 12 Conference selection as a sophomore after appearing in all 13 games (11 starts) and totaling a career-high 59 tackles (29 solo) in addition to 5.5 sacks (34 yds.), four passes defensed and one fumble recovery.

PERSONAL: Nelson was named 5A Defensive Player of the Year by the Associated Press and a first-team All-American by MaxPreps.com after his senior year at Skyline High School in Dallas, where he collected 133 tackles and nine sacks while blocking five field goals... Selected as an all-state defensive end as a sophomore... Majored in communication at Oklahoma and was selected to the Academic All-Big 12 Teams in 2011 (first team) and 2012 (second team)... Named the Broncos' inaugural Community Rovkie of the Year in 2014 for his contributions to the community during his first NFL season... Corey Nelson was born on April 22, 1992, in Dallas.

	NELSON'S REGULAR SEASON RECORD													
Year Club	G	S	UT	Α	TT	S-Yds.	I-Yds.	PD	FF	FR	TD-Int.	TD-FR	S	Pts.
2014 Denver	16	0	7	6	13	0-0	0-0	1	0	0	0	0	0	0
2015 Denver	16	0	9	1	10	1-1	0-0	0	0	0	0	0	0	0
2016 Denver	11	1	14	12	26	0-0	0-0	2	0	0	0	0	0	0
CARFER TOTALS	43	- 1	28	19	47	1-1	0-0	3	Ò	Ó	Ó	Ó	Ó	Ó

ADDITIONAL STATISTICS: Special-teams tackles — 2014 (4), 2015 (7), 2016 (7), TOTAL (18).



	NELSON'S POSTSEASON RECORD														
Year Club	G	S	UT	Α	TT	S-Yds.	I-Yds.	PD	FF	FR	TD-Int.	TD-FR	S	Pts.	
2014 Denver	1	0	0	0	0	0-0	0-0	0	0	0	0	0	0	0	
2015 Denver	3	Ó	1	0	1	0-0	0-0	Ó	0	0	Ó	Ó	0	0	
CAREER TOTALS	4	Ó	1	Ó	1	0-0	0-0	Ó	Ó	Ó	0	Ó	Ó	Ó	
ADDITIONAL STATISTICS: Special-teams tackles — 2014 (1), 2015 (3), TOTAL (4).															

#### COREY NELSON'S 2016 GAME-BY-GAME

2016 <b>D</b>	<b>ENVER</b> (7-4)		T₽	CKLE	S						
Date	Opponent	P/S	UT	Α	TT	S-Yds.	I-Yds.	PD	FF	FR	
Sep 8	vs. Carolina*	Р	2	0	2	0-0	0-0	0	0	0	
Sep 18	vs. Indianapolis*	Р	0	0	0	0-0	0-0	0	0	0	
Sep 25	at Cincinnati*	Р	1	0	1	0-0	0-0	0	0	0	
Oct 2	at Tampa Bay*	Р	2	0	2	0-0	0-0	0	0	0	
Oct 9	vs. Atlanta	Р	0	1	0	0-0	0-0	0	0	0	
Oct 13	at San Diego	Р	1	0	1	0-0	0-0	0	0	0	
Oct 24	vs. Houston*	Р	2	2	4	0-0	0-0	0	0	0	
Oct 30	vs. San Diego*	S	1	4	5	0-0	0-0	1	0	0	
Nov 6	at Oakland	Р	4	2	6	0-0	0-0	0	0	0	
Nov 13	at New Orleans*	Р	1	3	4	0-0	0-0	0	0	0	
Nov 27	vs. Kansas City	Р	0	0	0	0-0	0-0	1	0	0	
Season 1	<b>Totals</b>	11/1	14	12	26	0-0	0-0	2	0	0	



### JORDAN NORWOOD

#### WIDE RECEIVER

5-11 • 180 • 7th Yr. • Penn State

BORN: Sept. 29, 1986, in Honolulu

HIGH SCHOOL: State College (Pa.) Area High School

Acquired: Free Agent, 2014

NFL YEAR: 7th • YEAR WITH BRONCOS: 3rd

NFL GAMES PLAYED/STARTED: 39/14 • POSTSEASON GP/GS: 3/1

### **NORWOOD AT A GLANCE:**

- A seventh-year wide receiver who totaled 77 receptions for 815 yards (10.6 avg.) with two touchdowns during his first seven NFL seasons with Philadelphia (2009), Cleveland (2010-12) and Denver (2014-16).
- Appeared in 11 regular-season games (5 starts) in addition to three postseason contests (1 start) in 2015, finishing with 22 catches for 207 yards (9.4 avg.), six punt returns for 51 yards (8.5 avg.) and two kickoff returns for 29 yards (14.5 avg.).
- Posted the longest punt return (61 yds.) in Super Bowl history in Denver's 24-10 win vs. Carolina in Super Bowl 50.
- Competed with the Broncos during training camp in 2014 before being placed on injured reserve (knee) and missing the season.
- Posted a career-high 23 catches for 268 yards (11.7 avg.) with one score in 14 games (4 starts) with Cleveland in 2011.
- Played four seasons at Penn State University, totaling 158 receptions for 2,015 yards (12.8 avg.) with 13 touchdowns.
- Joined the Broncos a free agent on Dec. 31, 2013.
- Entered the NFL with Cleveland as a college free agent on May 1, 2009.

CAREER TRANSACTIONS: Signed by Cleveland as a college free agent 5/1/09; Waived by Cleveland 9/5/09; Signed by Philadelphia (practice squad) 9/23/09; Signed by Philadelphia (active roster) 12/1/09; Waived by Philadelphia 12/7/09; Signed by Philadelphia (practice squad) 12/9/09; Waived by Philadelphia 9/4/10; Signed by Cleveland (practice squad) 9/6/10; Signed by Cleveland (active roster) 11/30/10; Waived by Cleveland 8/26/13; Signed by Tampa Bay 8/28/13; Waived by Tampa Bay 8/31/13; Signed by Denver 12/31/13.



**2016**: Norwood returned two punts for 26 yards (13.0 avg.) vs. Car. (9/8)... Caught three passes for 24 yards (8.0 avg.) and returned two punts for 26 yards (13.0 avg.) vs. Ind. (9/18)... Returned one punt for 11 yards and carried one time at Cin. (9/25)... Caught a pair of passes for 25 yards (12.5 avg.) and returned two punts for 12 yards (6.0 avg.) at T.B. (10/2)... Caught two passes for 24 yards (12.0 avg.) and returned one punt for 17 yards vs. Atl. (10/9)... Hauled in five passes for 39 yards (7.8 avg.) and returned two punts for 16 yards (8.0 avg.) and two kickoffs for 46 yards (23.0 avg.) at S.D. (10/13)... Caught one pass for eight yards and returned three punts for 33 yards (11.0 avg.) and one kickoff for 19 yards vs. Hou. (10/24)... Returned a pair of punts for 15 yards (7.5 avg.) and caught one pass for nine yards vs. S.D. (10/30)... Scored on a 36-yard touchdown and finished with two catches for 56 yards (28.0 avg.) in addition to returning one punt for 12 yards at Oak. (11/6)... Made three catches for 18 yards (6.0 avg.) and returned two punts for 17 yards (8.5 avg.) at N.O. (11/13)... Returned five punts for 14 yards vs. K.C. (11/27).

2015: Norwood appeared in 11 regular-season games (5 starts) and three postseason contests (1 start), finishing with 22 catches for 207 yards (9.4 avg.)... Contributed in the return game, returning six punts for 51 yards (8.5 avg.) and two kickoffs for 29 yards (14.5 avg.)... Hauled in three passes for 48 yards (16.0 avg.) and returned three punts for 33 yards (11.0 avg.) vs. S.D. (1/3)... Started and caught one pass for 10 yards in his first career postseason appearance in Denver's AFC Divisional Playoff Game vs. Pit. (1/17)... Caught two passes for 16 yards

#### NORWOOD SETS SUPER BOWL PUNT RETURN RECORD

LONGEST PUNT RETURN	S, SUPER BOWL H	IISTORY
Player	Opponent	Length
<ol> <li>Jordan Norwood, Den.</li> </ol>	vs. Car. (2/7/16)	61
2. John Taylor, S.F.	vs. Cin. (1/22/89)	45
<ol><li>Steve Breaston, Ari.</li></ol>	vs. Pit. (2/1/09)	34
Darrell Green, Was.	vs. LAA (1/22/84)	34
Desmond Howard, G.B.	vs. N.E. (1/26/97)	34
Jermaine Lewis, Bal.	vs. N.E. (1/26/97) vs. NYG (1/28/01)	34

(8.0 avg.) and returned three punts for 21 yards (7.0 avg.) in Denver's AFC Championship Game vs. N.E. (1/24)... Posted the longest punt return in Super Bowl history (61 yds.) in Denver's Super Bowl 50 victory vs. Car. (2/7).

**2014:** Norwood missed the entire 2014 season with a knee injury sustained in training camp.

2013: Norwood spent the year out of football after competing with Cleveland and Tampa Bay during the preseason.

**2012**: Norwood saw action in two games for Cleveland and totaled 13 catches for 137 yards (10.5 avg.)... Led the team with a career-best nine catches for 81 yards (9.0 avg.) at NYG (10/7)—the highest reception total for a Browns player in seven seasons... Placed on injured reserve (foot) on Oct. 12.

**2011:** Norwood appeared in a career-best 14 games (4 starts) and recorded 23 receptions for 268 yards (11.7 avg.) with one touchdown... Returned four punts for 35 yards (8.8 avg.)... Posted at least one reception in each of his final eight games of the season... Made his first career catch—a 6-yard reception—vs. Cin. (9/11)... Totaled 69 yards on four catches (17.3 avg.) and scored his first career touchdown at Cin. (11/27).

**2010:** Norwood spent the first 12 weeks on Cleveland's practice squad before being elevated to the club's 53-man roster... Inactive for the Browns' final five games.

2009: Norwood, who entered the NFL as a college free agent with Cleveland on May 1, competed with the Browns during training camp before being waived and spending the rest of his rookie season with Philadelphia... Spent 13 weeks on the Eagles' practice squad and appeared in one game for the club while on its active roster... Made his NFL debut at Atl. (12/6).

<u>COLLEGE:</u> Norwood played four seasons at Penn State University and totaled 158 receptions for 2,015 yards (12.8 avg.) with 13 touchdowns... Posted a career-best 637 yards and six scores on 41 catches (15.5 avg.) as a senior... Competed on the Nittany Lions' basketball team during the 2006-07 season, seeing action in four games for the school.

PERSONAL: Norwood attended State College (Pa.) Area High School, where he was a star football and basketball player... Posted 21 catches for 273 yards (13.0 avg.) with four touchdowns in helping the football team to the Class AAAA state semifinals... Selected as a two-time Mountain Athletic Conference Defensive Player of the Year as a point guard on the basketball team that captured the 2003 state title... His father, Brian Norwood, is the associate head coach (safeties) at Baylor University... His older brother, Gabe, was a member of the George Mason University basketball team that advanced to the 2006 NCAA Final Four... Jordan Shea Rashad Norwood was born on Sept. 29, 1986, in Honolulu.

# NORWOOD'S REGULAR SEASON RECORD

					RE(	CEIVING					SCOR	ING		
Year	Club	G	S	No.	Yds.	Avg.	LG	TD	TD	TDr	TDp	TDrt	2pt	Pts.
2009	Philadelphia	1	0	0	0	0.0	_	0	0	0	Ö	0	.0	0
2010	Cleveland	0	0	0	0	0.0	_	0	0	0	0	0	0	0
2011	Cleveland	14	4	23	268	11.7	51	1	1	0	1	0	0	6
2012	Cleveland	2	0	13	137	10.5	27	0	0	0	0	0	0	0
2013						0 TU0	F FOOTI	BALL						
2014	Denver					INJUR	ED RES	ERVE						
2015	Denver	11	5	22	207	9.4	34	0	0	0	0	0	0	0
2016	Denver	11	5	19	203	10.7	36t	1	1	0	1	0	0	6
CARE	ER TOTALS	39	14	77	815	10.6	51	2	2	0	2	0	0	12

ADDITIONAL STATISTICS: Punt returns — 2011 (4 for 35 yds., 8.8 avg., 14 LG), 2015 (6 for 51 yds., 8.5 avg., 14 LG), 2016 (23 for 199 yards, 8.7 avg., 17 LG), TOTAL (33 for 285 yds., 8.6 avg., 17 LG), Kick returns — 2015 (2 for 29 yds., 14.5 avg., 15 LG), 2016 (3 for 65 yards, 21.7 avg., 27 LG), TOTAL (15 for 94 yds., 18.8 avg., 27 LG), Rushed once for yd, at N.Y. Giants, 10/7/12, Rushed once for no yards at Cincinnati, 9/25/16. Special teams FR—2015 (1), Total (1). Miscellaneous tackles—2015 (1), Total (1).

#### NORWOOD'S POSTSEASON RECORD

				REC	SCORING								
Year Club	G	S	No.	Yds.	Avg.	LG	TD	TD	TDr	TDp	TDrt	2pt	Pts.
2015 Denver	3	1	3	26	8.7	13	0	0	0	Ò	0	0	0
CAREER TOTALS	3	1	3	26	8.7	13	0	0	0	0	0	0	0

ADDITIONAL STATISTICS: Punt returns — 2015 (4 for 82 yds., 20.5 avg., 61 LG), TOTAL (4 for 82 yds., 20.5 avg., 61 LG).

#### NORWOOD'S SINGLE-GAME HIGHS

(Postseason in parentheses)

**Receptions** — 9 at N.Y. Giants, 10/7/12 (2 vs. New England, 1/24/16). **Receiving yards** — 81 at N.Y. Giants, 10/7/12 (16 vs. New England, 1/24/16). **Longest reception** — 51 vs. Jacksonville, 11/20/11 (13 vs. New England, 1/24/16). **Receiving touchdowns** — 1, twice, last at Oakland, 11/6/16 (none). **Punt return long** — 17 vs. Atlanta, 10/9/16 (61\* vs. Carolina, 2/7/16). \*Super Bowl Record



### JORDAN NORWOOD'S 2016 GAME-BY-GAME

2016 <b>DE</b>	NVER (7-4)			REC	EIVIN	IG		SCOR	ING
Date	Opponent	P/S	No.	Yds.	Avg.	LG	TD	2pt.	Pts.
Sep 8	vs. Carolina*	S	0	0	_	_	0	0	0
Sep 18	vs. Indianapolis*	S	3	24	8.0	9	0	0	0
Sep 25	at Cincinnati*	Р	0	0	_	_	0	0	0
Oct 2	at Tampa Bay*	S	2	25	12.5	21	0	0	0
Oct 9	vs. Atlanta	Р	2	24	12.0	17	0	0	0
Oct 13	at San Diego	S	5	39	7.8	11	0	0	0
Oct 24	vs. Houston*	Р	1	8	8.0	8	0	0	0
Oct 30	vs. San Diego*	Р	1	9	9.0	9	0	0	0
Nov 6	at Oakland	Р	2	56	28.0	36t	1	0	6
Nov 13	at New Orleans*	S	3	18	6.0	9	0	0	0
Nov 27	vs. Kansas City	Р	0	0	_	_	0	0	0
Season T	otals	11/5	19	203	10.7	36t	1	0	6



### RUSSELL OKUNG

exercit error from a

#### OFFENSIVE TACKLE

6-5 • 310 • 7th Yr. • OKLAHOMA STATE

BORN: Oct. 7, 1988, in Richmond, Texas

HIGH SCHOOL: George Bush High School, Fort Bend, Texas

Acquired: Unrestricted Free Agent, 2016

NFL Year: 7th • Year with Broncos: 1st

NFL GAMES PLAYED/STARTED: 83/83 • POSTSEASON GP/GS: 12/12

#### **OKUNG AT A GLANCE:**

 A seventh-year offensive tackle who started all 83 regular-season games played and 12 postseason contests—all at left tackle—in his first seven NFL seasons with Seattle (2010-15) and Denver (2016).

- Allowed the second-fewest sacks (22.0) among NFL offensive linemen with at least 70 starts at left tackle since entering the league in 2010.
- Contributed to a Seahawks offense that ranked second in the league in rushing (135.2 ypg.) from 2010-15.
- Opened 12 postseason contests at left tackle, which ties for first among NFL offensive linemen since 2010.
- Appeared in 13 games and both postseason contests for Seattle in 2015, helping the Seahawks to their fifth postseason appearance in six seasons.
- Named to the 2012 Pro Bowl after starting 15 games and helping running back Marshawn Lynch achieve 1,590 yards rushing and 11 touchdowns.
- Started 47-of-52 games (39 at LT; 8 at RT) at Oklahoma State University, earning unanimous All-American and first-team All-Big 12 honors as a junior and senior in addition to being named an Outland Trophy Finalist and the Big 12 Offensive Lineman of the Year as senior in 2009.
- Joined the Broncos as an unrestricted free agent on March 17, 2016.
- Selected by Seattle in the first round (6th overall) of the 2010 NFL Draft.

CAREER TRANSACTIONS: Signed by Seattle as a draft choice 8/6/10; Signed by Denver as an unrestricted free agent 3/17/16.



**2016:** Okung started and made his Broncos debut at left tackle vs. Car. (9/8)... Started at left tackle vs. Ind. (9/18), at Cin. (9/25), at T.B. (10/2), vs. Atl. (10/9), at S.D. (10/13), vs. Hou. (10/24), vs. S.D. (10/30), at Oak. (11/6), at N.O. (11/13) and vs. K.C. (11/27).

**2015**: Okung started all 13 regular-season games played and both postseason contests for Seattle as the club made the postseason for the fourth consecutive season... Helped the Seahawks rank third in the league in rushing (141.8 ypg.)—the fourth consecutive season the team boasted a top-4 rushing attack—and fourth in league in total offense (378.6 ypg.) and scoring (26.4 ppg.).

2014: Okung opened all 14 regular-season games played and three postseason contests for Seattle... Contributed to Seattle winning 12-plus games for the second consecutive season and fourth time in team history in addition to reaching the club's second Super Bowl trip in as many seasons... Helped Seattle lead the NFL with 172.6 rushing yards per game on a franchise-record 2,762 yards as RB Marshawn Lynch (81.6 ypg./13 TDs) and QB Russell Wilson (53.1 ypg./6 TDs) both finished as two of the top-20 rushers and rushing-scorers in the league... Paved the way for Seattle's franchise-best 350 rushing yards vs. NYG (11/9)... Started at left tackle in Seattle' NFC Divisional Playoff Game vs. Car. (1/10), NFC Championship Game vs. G.B. (1/18) and Super Bowl XLIX vs. N.E. (2/1).

#### OKUNG ONE OF LEAGUE'S BEST LTs SINCE 2010

#### FEWEST SACKS ALLOWED AT LT, MIN. 70 STARTS (STATS, LLC.)

	Player	Team	No.
1.	Andrew Whitworth	Cin.	21.5
2.	Russell Okung	Sea.	22.0
3.	Joe Thomas	Cle.	22.5
4.	Jared Veldheer	Oak./Ari.	23.0
5.	Jason Peters	Phi.	25.0

2013: Okung started all eight regular-season games played and three postseason contests... Missed eight games with a toe injury... Opened the first two games of the season before being placed on injured reserve/ designated to return... Came back to play beginning in Week 11... Helped Lynch to 14 total touchdowns (12 rush, 2 rec.) as Seattle ranked fourth in the NFL in rushing (136.8 ypg)... Started in Seattle's NFC Divisional Playoff Game vs. N.O. (1/11), NFC Championship Game vs. S.F. (1/19) and Super Bowl XLVIII vs. Den. (2/2).

2012: Okung was voted a Pro Bowl starter for the first time in his career after opening 15 regular-season games and both postseason contests... Paved the way for Lynch's 1,590 yards and 11 rushing touchdowns... Helped the Seahawks' rushing attack rank third in the league (161.2 ypg.)... Was credited with 2.0 sacks allowed (.133/G), which was the lowest sack rate of his career, according to STATS, LLC.... Started at left tackle in Seattle's NFC Wild Card Playoff Game at Was. (1/6) and NFC Divisional Playoff Game at Atl. (1/13).

2011: Okung opened the first 12 games of the season before being placed on injured reserve with a torn pectoral muscle... Helped Lynch set a club record by scoring at least one touchdown in 11 consecutive games...

**2010**: Selected by Seattle in the first round (6th overall) in the 2010 NFL Draft, Okung started all 10 regular-season games played and two postseason contests... Made his NFL debut in Week 4 at Stl. (10/3)... Started the last seven games of the regular season after missing six games with an ankle injury... Opened at left tackle in Seattle's NFC Wild Card Playoff Game vs. N.O. (1/8) and NFC Divisional Playoff Game at Chi. (1/16).

<u>COLLEGE</u>: Okung appeared in 52 games (47 starts) at Oklahoma State University, where he left school as one of the most decorated offensive linemen in Big 12 history... Opened 47 consecutive games (39 at LT; 8 at RT) to close out his collegiate career... Named an Outland Trophy Finalist and Big 12 Offensive Linemen of the Year in addition to being the only offensive lineman named a semi-finalist for the Lombardi Award following his senior season in 2009... Earned first-team All-America and first-team All-Big 12 honors as a junior and senior... Registered 317 knock-downs with 48 touchdown-resulting blocks during his three-plus years as a starter.

**PERSONAL:** Okung attended George Bush High School in Fort Bend, Texas, where he was named a first-team All-Greater Houston and first-team all-district selection... Named to the *Dallas Morning News*' Top 100 squad as a senior... Russell Okung was born Oct. 7, 1988, in Richmond, Texas.

#### **OKUNG'S REGULAR SEASON RECORD** G S Year Club 2010 Seattle 10 10 2011 Seattle 12 12 Seattle 2012 15 15 2013 Seattle 8 8 2014 Seattle 14 14 13 2015 Seattle 13

ADDITIONAL STATISTICS: Miscellaneous tackles — 2010 (1), 2016 (2), TOTAL (3). Miscellaneous FR — 2016 (1), TOTAL (1).

#### OKUNG'S POSTSEASON RECORD

Year	Club	G	S
2010	Seattle	2	2
2012	Seattle	2	2
2013	Seattle	3	3
2014	Seattle	3	3
2015	Seattle	2	2
CARE	ER TOTALS	12	12

11 11

2016

Denver

CAREER TOTALS



### MATT PARADIS

....

6-3 • 300 • 2ND YR. • BOISE STATE
BORN: Oct. 12, 1989, in Council, Idaho
HIGH SCHOOL: Council (Idaho) High School
ACQUIRED: Draft #6 (207th overall), 2014
NFL YEAR: 2nd • YEAR WITH BRONCOS: 2nd

NFL Games Played/Started: 27/27 • Postseason GP/GS: 3/3



#### PARADIS AT A GLANCE:

- A second-year center who started all 27 regular-season games and three postseason contests played with Denver (2015-16).
- Participated in every offensive snap in 2015 after spending the entire 2014 season competing on the Broncos' practice squad.
- Played 35 career games (27 starts) at Boise State University after working his way up from a walk-on defensive lineman and a participant in 8-man high school football.
- Started his final 26 games at center for Boise State, earning All-Mountain West Conference accolades after his junior (first team) and senior (second team) campaigns.
- Selected by the Broncos in the sixth round (207th overall) of the 2014 NFL Draft.

CAREER TRANSACTIONS: Signed by Denver as a draft choice 6/2/14; Waived by Denver 8/30/14; Signed by Denver (practice squad) 8/31/14.



**2015**: Paradis started at center vs. Car. (9/8), vs. Ind. (9/18), at Cin. (9/25), at T.B. (10/2), vs. Atl. (10/9), at S.D. (10/13), vs. Hou. (10/24), vs. S.D. (10/30), at Oak. (11/6), at N.O. (11/13) and vs. K.C. (11/27).

**2015**: Paradis played every offensive snap—the only Broncos player in 2015 to accomplish the feat—while starting all 16 regular season games and three postseason contests... Allowed just one sack and was called for only two penalties on the year... Made his NFL debut vs. Bal. (9/13).

2014: Selected by Denver in the sixth round (207th overall) of the 2014 NFL Draft, Paradis spent his rookie season competing on Denver's practice squad.

**COLLEGE:** Paradis was named a second-team All-Mountain West Conference selection after starting all 13 games at center for Boise State University and helping the offense rank ninth nationally red zone efficiency (.906), 16th in scoring (38.8 ppg) and 24th in total yards (470.8 per game)... Selected as Boise State's Outstanding Offensive Lineman and was named a game captain in four contests as senior... Opened all 13 games at center in 2012 and earned first-team all-conference recognition while contributing to a unit that ranked sixth in the nation in sacks allowed (0.77 per game)... Switched from defensive line to offensive line before the start of his sophomore season... Redshirted as a true freshman and was named the team's Defensive Scout Player of the Year after walking on to the squad.

PERSONAL: Paradis was named the 1A Idaho High School Player of the Year in 2008 while playing 8-man football for Council (Idaho) High School... Received first-team all-state recognition on both offense and defense as a junior in 2007... Majored in business economics at Boise State... Named to the National Football Foundation's Hampshire Honor Society in 2013 and was a member of the Academic All-Mountain West Team... Last name is pronounced PARE-ud-diss... Matt Paradis was born on Oct. 12, 1989.

#### PARADIS' REGULAR SEASON RECORD

Year Club G 2014 Denver PRACTICE SQUAD 2015 Denver 16 16 2016 Denver 11 CAREER TOTALS 27 27

ADDITIONAL STATISTICS: Miscellaneous tackles — 2015 (1), TOTAL (1).

#### PARADIS' POSTSEASON RECORD

 Year
 Club
 G
 S

 2015
 Denver
 3
 3

 CAREER TOTALS
 3
 3



### WILL PARKS

SAFETY

6-1 • 194 • ARIZONA

Born: July 29, 1994, in Philadelphia

HIGH SCHOOL: Germantown High School, Philadelphia

Acquired: Draft #6 (219th overall), 2016
NFL Year: 1st • Year with Broncos: 1st

NFL GAMES PLAYED/STARTED: 11/0



#### PARKS AT A GLANCE:

- A rookie safety who started 31-of-53 games played for the University of Arizona, totaling 197 tackles (130 solo), one sack (7 yds.), four interceptions (102 yds.) and 24 passes defensed.
- Attended Germantown High School in Philadelphia, where he was named a first-team All-Southeastern Pennsylvania selection as a cornerback his senior year.
- Selected by the Broncos in the sixth round (219th overall) of the 2016 NFL Draft.



2016: Selected by Denver in the sixth round (219th overall) of the 2016 NFL Draft, Parks made his NFL debut vs. Car. (9/8)... Notched one solo tackle vs. Ind. (9/18)... Intercepted his first career pass in addition to posting two solo tackles and one pass defensed at Cin. (9/25)... Saw action on defense and special teams at T.B. (10/2)... Made one special-teams tackle vs. Atl. (10/9)... Tallied one solo stop, one special-teams tackle and one special-teams fumble recovery at S.D. (10/13)... Recorded two tackles (1 solo) vs. Hou. (10/24)... Notched one solo tackle and one special-teams stop vs. S.D. (10/30)... Posted two tackles (1 solo) at Oak. (11/6)... Returned a blocked extra point for a defensive conversion—the game-winning two points—in addition to making two defensive tackles at N.O. (11/13)... Tallied one solo tackle vs. K.C. (11/27).

<u>COLLEGE:</u> Parks started 31-of-53 games played for the University of Arizona, totaling 197 tackles (130 solo), one sack (7 yds.), four interceptions (102 yds.) and 24 passes defensed... Opened all 13 games as a senior for the Wildcats and was named one of the teams' four captains... Tallied a team-best 76 tackles (53 solo), seven passes defensed and two forced fumbles... Earned honorable mention All-Pacific-12 Conference honors... Started all 14 contests at the 'spur' position as a junior, totaling 81 tackles (52 solo), one sack (7 yds.), two interceptions (14 yds.), 10 passes defensed and one fumble recovery.

HIGH SCHOOL: Parks played cornerback, receiver, running back and kick returner for Germantown High School in Philadelphia... Named to the All-Southeastern Pennsylvania first team as a senior after making 27 tackles and four interceptions (119 yards)... Played in the Chesapeake Bowl... Scored 13 touchdowns between his junior and senior year on offense... Also lettered in basketball and track and field.


**PERSONAL:** Parks majored in sports and society at Arizona... Will Parks was born on July 29, 1994, in Philadelphia.

		PA	RKS	'R	EGU	LAR S	SEAS	ON	RE	COI	RD			
Year Club	G	S	UT	Α	TT	S-Yds.	I-Yds.	PD	FF	FR	TD-Int.	TD-FR	S	Pts.
2016 Denver	11	0	8	4	12	0-0	1-0	1	0	0	0	0	0	0
CAREER TOTALS	11	0	8	4	12	0-0	1-0	1	0	0	0	0	0	0

ADDITIONAL STATISTICS: Special-teams tackles — 2016 (3), TOTAL (3). Special-teams FR — 2016 (1), TOTAL (1). Returned a blocked extra point for a defensive conversion at New Orleans, 11/13/16.

#### WILL PARKS' 2016 GAME-BY-GAME

2016 <b>D</b>	ENVER (7-4)		TA	CKLE	-5						
Date	Opponent	P/S	UT	Α	TT	S-Yds.	I-Yds.	PD	FF	FR	
Sep 8	vs. Carolina*	Р	0	0	0	0-0	0-0	0	0	0	
Sep 18	vs. Indianapolis*	Р	1	0	1	0-0	0-0	0	0	0	
Sep 25	at Cincinnati*	Р	2	0	2	0-0	1-0	1	0	0	
Oct 2	at Tampa Bay*	Р	0	0	0	0-0	0-0	0	0	0	
Oct 9	vs. Atlanta	Р	0	0	0	0-0	0-0	0	0	0	
Oct 13	at San Diego	Р	1	0	1	0-0	0-0	0	0	0	
Oct 24	vs. Houston*	Р	1	1	2	0-0	0-0	0	0	0	
Oct 30	vs. San Diego*	Р	1	0	1	0-0	0-0	0	0	0	
Nov 6	at Oakland	Р	1	1	2	0-0	0-0	0	0	0	
Nov 13	at New Orleans*	Р	0	2	2	0-0	0-0	0	0	0	
Nov 27	vs. Kansas City	Р	1	0	1	0-0	0-0	0	0	0	
Season	Totals	11/0	8	4	12	0-0	1-0	1	0	0	



### SHANE RAY

OUTSIDE LINEBACKER

6-3 • 245 • 2ND YR. • MISSOURI

BORN: May 18, 1993, in Shawnee Mission, Kan,

HIGH SCHOOL: Bishop Miege High School, Roeland Park, Kan.

Acquired: Draft #1 (23rd overall), 2015

NFL Year: 2nd • Year with Broncos: 2nd

NFL Games Played/Started: 25/7 • Postseason GP/GS: 3/0

#### **RAY AT A GLANCE:**

- A second-year outside linebacker who appeared in 25 regular-season games (7 starts) and three postseason contests, totaling 56 tackles (37 solo), 9 sacks (54.5 yds.) and one fumble returned for a touchdown (15 yds.).
- Started 14-of-40 games played at the University of Missouri in three seasons, totaling 120 tackles (82 solo) and 19 sacks (131 yds.).
- Received unanimous Southeastern Conference Defensive Player of the Year honors following his junior season in 2014 after leading the league in sacks (14.5) and tackles for loss (22.5) in addition to recording 65 tackles (47 solo) and three forced fumbles.
- Ranked third nationally in both sacks (14.5) and tackles for a loss (22.5) as a 2014 consensus first-team All-American.
- Selected by the Broncos in the first round (23rd overall) of the 2015 NFL Draft.

CAREER TRANSACTIONS: Signed by Denver as a draft choice 6/1/15.



**2015:** Ray tallied two tackles (1 solo) vs. Car. (9/8)... Registered one tackle and recovered a fourth-quarter fumble and returned it 15 yards for his first career touchdown vs. Ind. (9/18)... Posted three sacks (12 yds.) in addition to making six tackles (3 solo) in his first NFL start at Cin. (9/25)... Became the first player since 2002 (John Henderson, Jac.) to have three sacks in hist first career start... Tallied two solo stops at T.B. (10/2)... Recorded a career-best seven tackles (6 solo) and 0.5 sack (5.5 yds.) vs. Atl. (10/9)... Posted three tackles (2 solo) and 0.5 sacks (6 yds.) at S.D. (10/13)... Notched five tackles (2 solo) vs. Hou. (10/24)... Assisted on two tackles vs. S.D. (10/30)... Registered four tackles (2 solo) at Oak. (11/6)... Hit the quarterback one time at N.O. (11/13)... Posted four solo tackles and one sack (3 yds.) vs. K.C. (11/27).

**2015:** Selected by the Broncos in the first round (23rd overall) of the 2015 NFL Draft, Ray posted 20 tackles (15 solo) and four sacks (28 yds.) in 14 regular-season games during his rookie campaign... Saw action in all three of Denver's postseason contests, making two solo tackles and forcing one fumble... Made his NFL debut vs. Bal. (9/13)... Recorded his first career sack (8 yds.) vs. Min. (10/4)... Played at Cle. (10/18) before leaving with a knee injury and was inactive the next two games... Made his postseason debut in Denver's AFC Divisional Playoff Game vs. Pit. (1/17)... Posted a pair of solo tackles and forced one fumble in Denver's Super Bowl 50 victory vs. Car. (2/7).

College: Ray started 14-of-40 games played in three seasons at the University of Missouri, totaling 120 tackles (82 solo) and 19 sacks (131 yds.)... Started all 14 games as a senior and was named the 2014 Southeastern Conference Defensive Player of the Year after leading the conference in sacks (14.5-94) and tackles for loss (22.5-122) while adding 65 tackles (47 solo) and three forced fumbles... Earned consensus first-team All-American honors after ranking third in the nation in sacks (14.5) and tackles for loss (22.5)... Selected as finalist for the Hendricks Award (nation's top defensive end) and as a semifinalist for the Lombardi (top linemen) and Bednarik (top defensive player) awards after breaking Missouri's single-season sack record... Chosen as the SEC Defensive Player of the Week on four occasions... Appeared in all 14 games as a redshirt sophomore, registering 39 tackles (27 solo), 4.5 sacks (37 yds.) and one fumble recovery... Contributed to the team's 11-1 regular season and first-ever SEC East title.

PERSONAL: Ray played defensive end at Bishop Miege High School in Roeland Park, Kan., earning first-team all-state honors as a senior and leading his team to a state title as a junior... Compiled 231 tackles, 48 tackles for loss, 25.5 sacks and seven forced fumbles in his junior and senior campaigns... Majored in agriculture at Missouri... His father, Wendell, played football at Missouri and was selected by Minnesota in the fifth round of the 1981 NFL Draft... Shane Ray was born on May 18, 1993, in Shawnee Mission. Kan.

	RAY'S REGULAR SEASON RECORD														
Year Club	G	S	UT	Α	TT	S-Yds.	I-Yds.	PD	FF	FR	TD-Int.	TD-FR	S	Pts.	
2015 Denver	14	0	15	5	20	4-28	0-0	1	0	0	0	0	0	0	
2016 Denver	11	7	22	14	36	5-26.5	0-0	0	0	1	0	1	0	6	
CADEED TOTAL C	25	7	27	10	56	0.54.5	0.0	- 1	n	- 4	0	- 1	n	6	

5



			RA	Y'S	POS	STSEA	SON	REC	OF	RD				
Year Club	G	S	UT	Α	TT	S-Yds.	I-Yds.	PD	FF	FR	TD-Int.	TD-FR	S	Pts.
2015 Denver	3	0	2	0	2	0-0	0-0	0	1	0	0	0	0	0
CAREER TOTALS	3	0	2	0	2	0-0	0-0	0	1	0	0	0	0	0

#### RAY'S SINGLE-GAME HIGHS

(Postseason in parentheses)

 $\begin{array}{l} \textbf{Tackles} \ -7 \ \text{vs. Atlanta, } \ 10/9/16 \ (2 \ \text{vs. Carolina, } \ 2/7/16). \ \textbf{Sacks} \ -3 \ \text{at Cincinnati, } \ 9/25/16 \ (\text{none}). \ \textbf{Sack yards} \ -12 \ \text{at Cincinnati, } \ 9/25/16 \ (\text{none}). \ \textbf{Sack yards} \ -12 \ \text{at Cincinnati, } \ 9/25/16 \ (\text{none}). \ \textbf{Sack yards} \ -12 \ \text{at Cincinnati, } \ 9/25/16 \ (\text{none}). \ \textbf{Sack yards} \ -12 \ \text{at Cincinnati, } \ 9/25/16 \ (\text{none}). \ \textbf{Sack yards} \ -12 \ \text{at Cincinnati, } \ 9/25/16 \ (\text{none}). \ \textbf{Sack yards} \ -12 \ \text{at Cincinnati, } \ 9/25/16 \ (\text{none}). \ \textbf{Sack yards} \ -12 \ \text{at Cincinnati, } \ 9/25/16 \ (\text{none}). \ \textbf{Sack yards} \ -12 \ \text{at Cincinnati, } \ 9/25/16 \ (\text{none}). \ \textbf{Sack yards} \ -12 \ \text{at Cincinnati, } \ 9/25/16 \ (\text{none}). \ \textbf{Sack yards} \ -12 \ \text{at Cincinnati, } \ 9/25/16 \ (\text{none}). \ \textbf{Sack yards} \ -12 \ \text{at Cincinnati, } \ 9/25/16 \ (\text{none}). \ \textbf{Sack yards} \ -12 \ \text{at Cincinnati, } \ 9/25/16 \ (\text{none}). \ \textbf{Sack yards} \ -12 \ \text{at Cincinnati, } \ 9/25/16 \ (\text{none}). \ \textbf{Sack yards} \ -12 \ \text{at Cincinnati, } \ 9/25/16 \ (\text{none}). \ \textbf{Sack yards} \ -12 \ \text{at Cincinnati, } \ 9/25/16 \ (\text{none}). \ \textbf{Sack yards} \ -12 \ \text{at Cincinnati, } \ 9/25/16 \ (\text{none}). \ \textbf{Sack yards} \ -12 \ \text{at Cincinnati, } \ 9/25/16 \ (\text{none}). \ \textbf{Sack yards} \ -12 \ \text{at Cincinnati, } \ 9/25/16 \ (\text{none}). \ \textbf{Sack yards} \ -12 \ \text{at Cincinnati, } \ 9/25/16 \ (\text{none}). \ \textbf{Sack yards} \ -12 \ \text{at Cincinnati, } \ 9/25/16 \ (\text{none}). \ \textbf{Sack yards} \ -12 \ \text{at Cincinnati, } \ 9/25/16 \ (\text{none}). \ \textbf{Sack yards} \ -12 \ \text{at Cincinnati, } \ 9/25/16 \ (\text{none}). \ \textbf{Sack yards} \ -12 \ \text{at Cincinnati, } \ 9/25/16 \ (\text{none}). \ \textbf{Sack yards} \ -12 \ \text{at Cincinnati, } \ 9/25/16 \ (\text{none}). \ \textbf{Sack yards} \ -12 \ \text{at Cincinnati, } \ 9/25/16 \ (\text{none}). \ \textbf{Sack yards} \ -12 \ \text{at Cincinnati, } \ 9/25/16 \ (\text{none}). \ \textbf{Sack yards} \ -12 \ \text{at Cincinnati, } \ 9/25/16 \ (\text{none}). \ \textbf{Sack yards} \ -12 \ \text{at Cincinnati, } \ \textbf{Sack yards} \ -12 \ \text{at Cincinnati, } \ \textbf{Sack yards} \ -12 \ \text{at$ 

#### SHANE RAY'S 2016 GAME-BY-GAME

2016 <b>D</b>	<b>ENVER</b> (7-4)		T/	CKLE	S						
Date	Opponent	P/S	UT	Α	TT	S-Yds.	I-Yds.	PD	FF	FR	
Sep 8	vs. Carolina*	Р	1	1	2	0-0	0-0	0	0	0	
Sep 18	vs. Indianapolis*	Р	0	1	1	0-0	0-0	0	0	1	
Sep 25	at Cincinnati*	S	3	3	6	3-12	0-0	0	0	0	
Oct 2	at Tampa Bay*	S	2	0	2	0-0	0-0	0	0	0	
Oct 9	vs. Atlanta	S	6	1	7	0.5-5.5	0-0	0	0	0	
Oct 13	at San Diego	S	2	1	3	0.5-6	0-0	0	0	0	
Oct 24	vs. Houston*	S	2	3	5	0-0	0-0	0	0	0	
Oct 30	vs. San Diego*	S	0	2	2	0-0	0-0	0	0	0	
Nov 6	at Oakland	S	2	2	4	0-0	0-0	0	0	0	
Nov 13	at New Orleans*	Р	0	0	0	0-0	0-0	0	0	0	
Nov 27	vs. Kansas City	Р	4	0	4	1-3	0-0	0	0	0	
Season 1	Totals	11/7	22	14	36	5-26.5	0-0	0	0	1	



### BRADLEY ROBY

CORNERBACK

5-11 • 194 • 3rd Yr. • Ohio State

BORN: May 1, 1992, in Fort Worth, Texas

**Нідн School:** Peachtree Ridge High School, Suwanee, Ga.

Acquired: Draft #1 (31st overall), 2014

NFL YEAR: 3rd • YEAR WITH BRONCOS: 3rd

NFL GAMES PLAYED/STARTED: 43/9 POSTSEASON GP/GS: 4/0



- A third-year cornerback who played all 43 regular-season games (9 starts) and four postseason contests in his first three NFL seasons with the Broncos.
- Totaled 137 tackles (123 solo), four interceptions, two sacks (3 yds.), one interception returned for a touchdown, 29 passes defensed, four forced fumbles, three fumble recoveries and one fumble returned for a touchdown in his career.
- Recorded 40 tackles (34 solo), 10 passes defensed, one interception, one forced fumble and one fumble recovery returned for a touchdown for Denver in 2015.
- Tied for the second-most passes defensed (13) and tackles (64) among rookie cornerbacks in 2014.
- Started all 37 games played during his career at Ohio State University, totaling eight interceptions and 44 passes defensed.
- Contributed five touchdowns during his collegiate career, including two interception returns, two blocked punt returns and one fumble return.
- Selected by the Broncos in the first round (31st overall) of the 2014 NFL Draft.

CAREER TRANSACTIONS: Signed by Denver as a draft choice 6/10/14.



**2016:** Roby registered five solo tackles vs. Car. (9/8)... Saw action on defense vs. Ind. (9/18)... Notched two solo stops at Cin. (9/25)... Tallied a pair of solo stops at T.B. (10/2) and vs. Atl. (10/9)... Posted one solo tackle and two passes defensed at S.D. (10/13)... Notched one solo stop vs. Hou. (10/24)... Intercepted Philip Rivers and returned it 49 yards for a touchdown in addition to recording seven tackles (4 solo) and two passes defensed vs. S.D. (10/30)... Matched his career best with nine tackles (8 solo) and one sack at Oak. (11/6)... Tallied two solo tackles, two passes defensed and one forced fumble at N.O. (11/13)... Registered two tackles (1 solo) vs. K.C. (11/27).

2015: Roby notched 40 tackles (34 solo), one interception (19 yds.), 10 passes defensed, one forced fumble and one fumble returned for a touchdown in 16 regular-season games... Totaled five solo tackles, three passes defensed and one forced fumble in three postseason contests... Returned a fumble 21 yards for a touchdown with 0:27 remaining in the fourth quarter for the game-winning score at K.C. (9/17)... Intercepted Lions QB Matthew Stafford (19 yds.) at Det. (9/27)... Recorded five solo tackles, one pass defensed and one forced fumble vs. Min. (10/4)... Totaled three solo tackles and forced a fumble that led to Denver's game-winning drive in Denver's AFC Divisional Playoff Game vs. Pit. (1/17)... Intercepted Patriots QB Tom Brady on a two-point conversion attempt with 0:13 seconds left in the game to seal Denver's victory in the AFC Championship Game vs. N.E. (1/24)... Posted two solo tackles and three passes defensed in Denver's Super Bowl 50 victory vs. Car. (2/7).

2014: Selected in the first round (31st overall) of the 2014 NFL Draft, Roby played 16 regular-season games (2 starts) and totaled 64 tackles (62 solo), one sack (3 yds.), two interceptions, 13 passes defensed, two forced fumbles and two fumble recoveries... Tied for the second-most passes defensed (13) and tackles (64) among rookie cornerbacks in 2014... Made his Broncos debut in the season opener vs. Ind. (9/7) and finished with seven solo tackles, three passes defensed and a fumble recovery... Recorded his first career sack (3 yds.) at NYJ (10/12)... Picked off quarterback Tom Brady at N.E. (11/2) for his first career interception... Tallied four solo tackles and one pass defensed in his first career start vs. Mia. (11/23)... Totaled a career-high nine solo

	Roby M	1AKES	IMN	IEDIAT	E	IМР	ACT AS A ROO	KIE		
MOS	T PASSES DEFENSED E	SY A ROC	KIE, NF	L, 2014	ī	MOS	T TACKLES BY A ROO	KIE CB	, NFL	2014
	Player	GP	GS	PD			Player	GP	GS	TT
1.	E.J. Gaines, Stl.	15	15	15		1.	E.J. Gaines, Stl.	15	15	70
2.	Bradley Roby, Den.	16	2	13			Bradley Roby, Den.		2	64
	Bashaud Breeland, Was.	16	15	13		3.	Bashaud Breeland, Was.	16	15	58
4.	Kyle Fuller, Chi.	16	14	10		4.	Kyler Fuller, Chi.	16	14	50
5.	Travis Carrie, Oak.	13	4	8		5.	Travis Carrie, Oak.	13	4	37

tackles and one forced fumble vs. Buf. (12/7)... Picked off quarterback Andrew Luck in the second quarter of Denver's AFC Divisional Playoff Game vs. Ind. (1/11), joining safety Quinton Carter (2011) as the only rookies in team history with a postseason pick.

COLLEGE: Roby started all 37 games played during his career at Ohio State University, totaling eight interceptions (two returned for touchdowns) and 44 passes defensed... Returned two blocked punts for touchdowns and one recovered fumble for a touchdown as a Buckeye... Named a first-team All-Big Ten Conference selection for his 2013 campaign in which he totaled 69 tackles (54 solo), three interceptions (120 yds.) and 16 passes defensed... Opened all 12 games in 2012 for the undefeated Buckeyes and was named a second-team All-America selection in addition to a first-team all-conference pick... Led the nation and tied a school record with 19 passes defensed while being tabbed as a Jim Thorpe Award semifinalist... Finished his 2012 season as the only player in the country to score touchdowns three different ways (INT, FR, BP)... Started all 13 games as a redshirt freshman in 2011 and earned the Buckeyes' First Year Defensive Player Award after tying for the team lead with three interceptions (57 vds.).

<u>PERSONAL:</u> Roby played cornerback, wide receiver and kick returner at Peachtree Ridge High School in Suwanee, Ga., where he was a four-time scholar athlete... Received All-Gwinnett County accolades following his senior year in 2009 after leading his team to the state quarterfinals... Majored in communications at Ohio State... The son of Betty and James. Bradley Roby was born on May 1, 1992, in Fort Worth, Texas.

		R	OBY'	S R	EGU	JLAR :	SEAS	ON	RE	COF	RD			
Year Club 2014 Denver 2015 Denver 2016 Denver CAREER TOTALS	<b>G</b> 16 16 11 <b>43</b>	\$ 2 4 3 <b>9</b>	UT 62 34 28 124	A 2 6 5 <b>13</b>	TT 64 40 33 <b>137</b>	<b>S-Yds.</b> 1-3 0-0 1-0 <b>2-3</b>	I-Yds. 2-0 1-19 1-49 <b>4-68</b>	PD 13 10 6 <b>29</b>	FF 2 1 1 4	FR 2 1 0 3	<b>TD-Int</b> . 0 0 1 <b>1</b>	<b>TD-FR</b> 0 1 0 <b>1</b>	\$ 0 0 0	Pts. 0 6 6 12
			RO	<b>BY</b> ' <b>S</b>	PO	STSE	ASON	1 RE	CO	RD				
Year Club 2014 Denver 2015 Denver CAREER TOTALS	G 1 3 4	<b>S</b> 0 0 <b>0</b>	UT 2 5 7	<b>A</b> 0 0 <b>0</b>	TT 2 5 7	<b>S-Yds</b> . 0-0 0-0 <b>0-0</b>	I-Yds. 1-2 0-0 1-2	PD 1 3 3	<b>FF</b> 0 1	<b>FR</b> 0 0 <b>0</b>	<b>TD-Int.</b> 0 0 <b>0</b>	<b>TD-FR</b> 0 0 <b>0</b>	<b>S</b> 0 0 <b>0</b>	Pts. 0 0 0

#### ROBY'S SINGLE-GAME HIGHS

(Postseason in parentheses)

Tackles — 9, twice, last at Oakland, 11/6/16 (3 vs. Pittsburgh, 1/17/16). Interceptions — 1, three times, last at Detroit, 9/27/15 (1 vs. Indianapolis, 1/11/15). Interception return yards — 49t vs. San Diego, 10/30/16 (2 vs. Indianapolis, 1/11/15). Passes defensed — 3 vs. Indianapolis, 9/7/14 (3 vs. Carolina, 2/7/16). Sacks — 1, twice, last at Oakland, 11/6/16 (none). Sack yards — 3 at N.Y. Jets, 10/12/14 (none). Forced fumbles — 1, 4x, last at New Orleans, 11/13/16 (1 vs. Pittsburgh, 1/17/16). Fumble recoveries — 1, three times, last at Kansas City, 9/17/15 (none). Fumble return yards — 21t at Kansas City, 9/17/15 (none).

#### BRADLEY ROBY'S 2016 GAME-BY-GAME

2016 <b>D</b>	ENVER (7-4)		TA	CKLE	S						
Date	Opponent	P/S	UT	Α	TT	S-Yds.	I-Yds.	PD	FF	FR	
Sep 8	vs. Carolina*	Р	5	0	5	0-0	0-0	0	0	0	
Sep 18	vs. Indianapolis*	Р	0	0	0	0-0	0-0	0	0	0	
Sep 25	at Cincinnati*	Р	2	0	2	0-0	0-0	0	0	0	
Oct 2	at Tampa Bay*	Р	2	0	2	0-0	0-0	0	0	0	
Oct 9	vs. Atlanta	Р	2	0	2	0-0	0-0	0	0	0	
Oct 13	at San Diego	Р	1	0	1	0-0	0-0	2	0	0	
Oct 24	vs. Houston*	Р	1	0	1	0-0	0-0	0	0	0	
Oct 30	vs. San Diego*	S	4	3	7	0-0	1-49	2	0	0	
Nov 6	at Oakland	S	8	1	9	1-0	0-0	0	0	0	
Nov 13	at New Orleans*	S	2	0	2	0-0	0-0	2	1	0	
Nov 27	vs. Kansas City	Р	1	1	2	0-0	0-0	0	0	0	
Season	Totals	11/3	28	5	33	1-0	1-49	6	1	0	



### TY SAMBRAILO

#### OFFENSIVE LINEMAN

6-5 • 315 • 2ND YR. • COLORADO STATE

BORN: March 10, 1992, in Watsonville, Calif.

HIGH SCHOOL: St. Francis Catholic High School, Watsonville, Calif.

Acquired: Draft #2 (59th overall), 2015

NFL Year: 2nd • Year with Broncos: 2nd

NFL GAMES PLAYED/STARTED: 10/7

#### SAMBRAILO AT A GLANCE:

- A second-year offensive lineman who has appeared in 10 games (7 starts) with Denver (2015-16) at both offensive tackle positions.
- Opened the first three regular-season games in 2015 at left tackle before being placed on injured reserve with a shoulder injury.
- Started 42-of-48 games during his career at Colorado State University, seeing time at all five positions along the offensive line in four seasons with the Rams.
- Voted first-team All-Mountain West Conference as a senior for CSU in 2014 after grading out to 90 percent or above in each contest while adding more than 60 knockdown blocks at left tackle.
- Selected by the Broncos in the second round (59th overall) of the 2015 NFL Draft.

CAREER TRANSACTIONS: Signed by Denver as a draft choice 5/5/15.



**2016**: Sambrailo was inactive vs. Car. (9/8) and vs. Ind. (9/18)... Started at right tackle at Cin. (9/25), at T.B. (10/2) and vs. Atl. (10/9)... Was inactive at S.D. (10/13)... Played on offense vs. Hou. (10/24) and vs. S.D. (10/30)... Was active, but did not play at Oak. (11/6)... Played 31 snaps at right tackle at N.O. (11/13)... Started at right tackle vs. K.C. (11/27).


**2015**: Selected by the Broncos in the second round (59th overall) of the 2015 NFL Draft, Sambrailo opened the first there games of the season at left tackle before being placed on injured reserve with a shoulder injury... Made his NFL debut at left tackle vs. Bal. (9/13)... Injured his shoulder at Det. (9/27) and was inactive for four weeks before being placed on injured reserve on Nov. 3.

**COLLEGE:** Sambrailo started 42-of-48 games during his career at Colorado State University, seeing time at all five positions along the offensive line in four seasons with the Rams... Voted first-team All-Mountain West Conference as a senior after starting all 11 games played at left tackle... Graded out to 90 percent or above in every game while adding more than 60 knockdown blocks... Helped lead the Rams to their best record (10-3) since 2000 while blocking for a 4,000-yard passer (Garrett Grayson - 4,006) and a 1,200-yard rusher (Dee Hart - 1,275)... Started all 14 games at left tackle en route to earning second-team All-Mountain West honors as a junior.

PERSONAL: Sambrailo, who majored in business administration at Colorado State, is an avid skier who earned USSA titles in the slalom, giant slalom and super-G events for his age group... Named the Santa Cruz Coast Athletic League Offensive and Defensive Lineman of the Year following his senior campaign at St. Francis Catholic High School in Watsonville, Calif.... Played offensive tackle, defensive line, tight end and kicker for his high school team... Lettered in soccer, basketball and baseball in addition to handling kicking duties for the football team his junior season... His grandfather, Bill Sambrailo, played football at Santa Clara... Last name is pronounced sam-BRI-low... Tyler Sambrailo was born on March 10, 1992, in Watsonville, Calif.

#### SAMBRAILO'S REGULAR SEASON RECORD

Year	Club	G	S
2015	Denver	3	3
2016	Denver	7	4
CARE	ER TOTALS	10	7



# EMMANUEL SANDERS

#### WIDE RECEIVER

#### 5-11 • 180 • 7th Yr. • Southern Methodist

BORN: March 17, 1987, in Bellville, Texas HIGH SCHOOL: Bellville (Texas) High School

Acquired: Unrestricted Free Agent (Pittsburgh), 2014

NFL YEAR: 7th . YEAR WITH BRONCOS: 3rd

NFL Games Played/Started: 98/60 • Postseason GP/GS: 8/4



 A seventh-year wide receiver who saw action in 98 regular-season games (60 starts) and eight postseason contests (4 starts) during his first seven NFL seasons with Pittsburgh (2010-13) and Denver (2014-16), totaling 399 receptions for 5,399 yards (13.5 avg.) with 30 touchdowns during that span.

# 10's TROPHY CASE

- Recorded consecutive 1,000-yard seasons during his first two years with Denver (2014-15).
- totaling 11 100-yard receiving games, 15 touchdowns and 26 catches of 25-plus yards. • Finished second on the Broncos with 76 receptions for 1,135 yards (14.9 avg.) and six touchdowns in the 2015 regular season in addition to ranking second among all NFL players
- with 230 yards on 16 catches in the postseason. Earned his first career Pro Bowl selection following his initial season with the Broncos in 2014 after ranking fifth in the NFL in receptions (101) and receiving yards (1,404)—figures that ranked fifth and fourth, respectively, in league history among players with a new team.
- Combined with teammate Demaryius Thomas (111-1.619) to record the most receiving yards (3.023) and tie for the most receptions (212) by an offensive tandem in the NFL in 2014—marking the second time a pair of Broncos teammates posted 100-plus receptions in the same season.
- Owns 1,070 career kickoff return yards on 44 attempts (24.3 avg.) and is one of just four NFL players since he entered the league in 2010 to post at least 3,000 yards receiving and 1,000 vards on kickoff returns.
- Named AFC Special Teams Player of the Week during his rookie season in 2010 after posting two kickoff returns of 35-plus yards, including a 37-yarder that set up the Steelers' game-winning field goal at Miami (10/24/10).
- Finished his collegiate career at Southern Methodist University as the school's all-time leader in career receptions (235), receiving yards (3,791), receiving touchdowns (34) and 100-yard receiving games (16).
- Joined the Broncos as an unrestricted free agent (Pittsburgh) on March 16, 2014.
- Selected by Pittsburgh in the third round (82nd overall) of the 2010 NFL Draft.

CAREER TRANSACTIONS: Signed by Pittsburgh as a draft choice 6/14/10: Signed by Denver as an unrestricted free agent 3/16/14.

2016; Sanders posted five catches for 49 yards (9.8 avg.) vs. Car. (9/8)... Tallied three catches for 39 yards (13.0 avg.) vs. Ind. (9/18)... Recorded his 12th career 100-yard game, finishing with nine catches for 117 yards (13.0 avg.) with two touchdowns at Cin. (9/25)... Led all receivers with eight catches for 88 yards (11.0 avg.) with one touchdown at T.B. (10/2)... Led the team in receptions (7) and yards (80) vs. Atl. (10/9)... Caught four passes for 40 yards (10.0 avg.) at S.D. (10/13)... Led all receivers with 86 yards receiving on four catches (21.5 avg.) vs. Hou. (10/24)... Caught four passes for 68 yards (17.0 avg.) vs. S.D. (10/30)... Posted five catches for 47 yards (9.4 avg.) at Oak. (11/6)... Caught five passes for 54 yards (10.8 avg.) at N.O. (11/13)...

Recorded the second-highest receiving total of his career (7-162, 1 TD) as well as his 13th overall 100-yard

#### SANDERS AMONG NFL RECEIVING LEADERS IN 2014 **MOST RECEIVING YARDS, NFL, 2014 MOST RECEPTIONS, NFL, 2014 Player** Team No. Player Team No. Pit. Antonio Brown Pit. 129 1. Antonio Brown 1,698 Den. 1.619 Demaryius Thomas Den Demaryius Thomas 2 111 2 3 Julio Jones Atl 104 3 Julio Jones Atl. 1 593 4 Matt Forte Chi. 102 Jordy Nelson G.B. 1,519 **Emmanuel Sanders** Den. **Emmanuel Sanders** Den. 1.404



#### SANDERS A KEY ADDITION IN 2014

MOST RI	EC. YDS. WITH A NEW TI	EAM, NF	L HISTORY	MO	OST REC. WITH A NEW TEA	M, NFL I	HISTORY
	Player	Year	No.		Player	Year	No.
1.	Brandon Marshall, Chi.	2012	1,508	1.	Brandon Marshall, Chi.	2012	118
2.	Randy Moss, N.E.	2007	1,493	2.	Randy Moss, N.E.	2007	112
3.	Santana Moss, Was.	2005	1,483	3.	Terance Mathis, Atl.	1994	111
4.	Emmanuel Sanders, Den.	2014	1,404	4.	Eric Metcalf, Atl.	1995	104
5.	Henry Ellard, Was.	1994	1,397	5.	Emmanuel Sanders, Den.	2014	101

game vs. K.C. (11/27).

2015: Sanders recorded his second consecutive 1,000-yard season, finishing with 76 receptions for 1,135 yards (14.9 avg.) with six touchdowns in addition to returning 17 punts for 103 yards (6.1 avg.)... Posted 16 catches for 230 yards (14.4 avg.) in Denver's three postseason contests... Recorded his first 100-yard game (9-111) of the season at Oak. (10/11)... Scored on a career-long 75-yard reception and finished with four catches for 109 yards (27.3) at Cle. (10/18)... Caught six passes for 90 yards (15.0 avg.) with a 64-yard touchdown reception at Ind. (11/8), making him the ninth Bronco with multiple 60-plus yard scores in a season... Set a career-high with 181 receiving yards (10-181) at Pit. (12/20), with his 205 yards from scrimmage (181 rec., 24 rush) representing the 25th time in team history a Broncos player topped 200 yards of offense... Caught five passes for 85 yards (17.0 avg.) in Denver's AFC Divisional Playoff Game vs. Pit. (1/17)... Posted five catches for a team-high 62 yards (12.4 avg.) in Denver's StPC Championship Game vs. N.E. (1/24)... Posted a game-high six catches for 83 yards (13.8 avg.) in Denver's Super Bowl 50 victory vs. Car. (2/7).

2014: Sanders started all 16 games and earned his first career Pro Bowl selection after setting career-highs in receptions (101), receiving yards (1,404) and touchdowns (9)... Recorded 16 catches of 25-plus yards, the second-best mark in the NFL in 2014... Ranked fourth and fifth, respectively, in NFL history for receiving yardage and reception totals for players in their first year with a new team... Combined with Demaryius Thomas (111) to become just the second 100-catch duo in franchise history (Rod Smith/Ed McCaffrey, 2000)... Registered seven 100-yard receiving games... Notched his first career 100-yard game vs. K.C. (9/14)... Had 11 receptions for 149 yards at Sea. (9/21) with eight of those receptions converting for first downs... Hauled in his first touchdown as a Bronco vs. S.F. (10/19)...Totaled nine receptions for 120 yards (13.3 avg.) and a career-high three touchdowns, which tied a team record, vs. S.D. (10/23)... Posted his fifth 100-yard receiving game of the season (10 rec. for a career-high 151 yds.) at N.E. (11/2) to become just the third Bronco (WR Rod Smith, 2000; WR Brandon Lloyd, 2010) to record at least five 100-yard receiving games through the team's first eight contests... Recorded his second career multi-touchdown game (5-67, 2 TDs) and his second such performance in three games at Oak. (11/9)... Notched his sixth 100-yard receiving game (5-102) before leaving the game with a concussion sustained in the third quarter at Stl. (11/16)... Made his first career postseason start in the AFC Divisional Playoff Game vs. Ind. (1/11) and finished with seven catches for 46 yards (6.6 avg.).

2013: Sanders played all 16 games for the second consecutive season and started 10 contests while finishing with 67 receptions, 740 receiving yards and six touchdowns... Totaled four catches of 40-plus yards, including a career-long 55-yard touchdown reception at NYJ (10/13)... Returned 10 kickoffs for 268 yards (26.8 avg.)... Made seven catches in the Steelers' regular-season opener vs. Ten. (9/8) to surpass 100 career receptions... Ran for a two-point conversion at Oak. (10/27)... Caught a touchdown in three consecutive contests (Games 11-13).

2012: Sanders appeared in all 16 regular-season games for the Steelers and registered 44 receptions for 626 yards (14.2 avg.) with one touchdown... Converted first downs on 15-of-18 third-down catches... Added nine punt returns for 93 yards (10.3 avg.) on special teams.

**2011**: Sanders saw action in 11 regular-season games and totaled 22 catches for 288 yards (13.1 avg.) with two touchdowns... Missed five games with knee and foot injuries... Led the Steelers with six receptions for 81 yards (13.5 avg.) in Pittsburgh's AFC Wild Card Game at Den. (1/8).

2010: Selected by Pittsburgh in the third round (82nd overall) of the 2010 NFL Draft, Sanders played in 13 regular-season games (1 start) for the Steelers and finished his rookie season with 28 receptions for 376 yards (13.4 avg.) with two touchdowns... Served as the club's primary kickoff returner and totaled 628 yards on 25 returns (25.1 avg.)... Appeared in all three postseason contests for the Steelers and contributed seven catches for 91 yards (13.0 avg.)... Caught his first career touchdown pass vs. N.E. (11/14)... Started his first career game in Pittsburgh's regular-season finale at Cle. (1/2)... Contributed two catches for 17 yards (8.5 avg.) in Super Bowl XLV vs. G.B. (2/6) before leaving the game with a foot injury.

<u>COLLEGE:</u> Sanders finished his collegiate career as Southern Methodist University's all-time career leader in receptions (235), receiving yards (3,791), receiving touchdowns (34) and 100-yard receiving games (16) as he topped the 600-yard mark in all four seasons on campus... Named first-team All-Conference USA following his senior year when he set single-season school records with 98 catches for 1,339 yards (13.7 avg.) to go along with seven touchdowns.

**PERSONAL:** Sanders was an all-district running back, wide receiver and safety at Bellville (Texas) High School, where he was named Team MVP and Tri-County Offensive Player of the Year following his senior campaign... Emmanuel Sanders was born on March 17, 1987.



#### SANDERS' REGULAR SEASON RECORD

					RE	CEIVI	NG		K	ICKOF	F RETI	JRNS	;		PUNT	RETU	IRNS		
Year	Club	G	S	No.	Yds.	Avg.	LG	TD	No.	Yds.	Avg.	LG	TD	No.	FC	Yds.	Avg.	LG	TD
2010	Pittsburgh	13	1	28	376	13.4	35	2	25	628	25.1	48	0	4	- 1	60	15.0	38	0
2011	Pittsburgh	11	0	22	288	13.1	32	2	5	93	18.6	25	0	3	0	22	7.3	10	0
2012	Pittsburgh	16	7	44	626	14.2	37	1	1	27	27.0	27	0	9	9	93	10.3	63	0
2013	Pittsburgh	16	10	67	740	11.0	55t	6	10	268	26.8	46	0	0	0	0	0.0	_	0
2014	Denver	16	16	101	1,404	13.9	48	9	3	54	18.0	22	0	1	- 1	11	11.0	11	0
2015	Denver	15	15	76	1,135	14.9	75t	6	- 1	13	13.0	13	0	17	20	103	6.1	14	0
2016	Denver	11	11	61	830	13.6	64	4	0	0	_	_	0	0	0	0	_	_	0
CARE	R TOTALS	98	60	399	5,399	13.5	75t	30	45	1,083	24.1	48	0	34	31	289	8.5	63	0
BRON	COS TOTALS	42	42	239	3,369	14.1	75t	19	4	67	16.8	35	0	18	21	114	6.3	14	0

ADDITIONAL STATISTICS: Special-teams tackles — 2010 (12), 2011 (2), TOTAL (14). Miscellaneous Tackles — 2014 (1), 2015 (2), 2016 (1), TOTAL (4), Special-teams fumbles — 2010 (1 FF), 2011 (1 FR), TOTAL (1 FF, 1 FR). Rushing — 2012 (1 for 4 yds.), 2013 (1 for 25 yds.), 2014 (8 for 44 yds.), 2015 (3 for 29 yds.), TOTAL (13 for 102 yds., 7.8 avg., 25 LG). Completed a 15-yard pass vs. Seattle (9/18/11). Sacked for a loss of seven yards on a pass attempt vs. Washington (10/28/12). Ran for a two-point conversion at Oakland (10/27/13).

#### SANDERS' POSTSEASON RECORD

WOWER BETURNS

DUNT DETURNA

DEACHUNA

					KE	CEIVII	٧G		K	CKUF	F KEIL	JKNS	5		PUNI	KEIU	JKNS		
Year	Club	G	S	No.	Yds.	Avg.	LG	TD	No.	Yds.	Avg.	LG	TD	No.	FC	Yds.	Avg.	LG	TD
2010	Pittsburgh	3	0	7	91	13.0	12	0	0	0	0.0	_	0	0	0	0	0.0	_	0
2011	Pittsburgh	1	0	6	81	13.5	18	0	0	0	0.0	_	0	0	0	0	0.0	_	0
2014	Denver	1	1	7	46	6.6	17	0	0	0	0.0	_	0	0	0	0	0.0	_	0
2015	Denver	3	3	16	230	14.4	34	0	0	0	0.0	_	0	0	0	0	0.0	_	0
CARE	R TOTALS	8	4	36	448	12.4	34	0	0	0	0.0	_	0	0	0	0	0.0	_	0

ADDITIONAL STATISTICS: Special-teams tackles — 2010 (5), TOTAL (5). Miscellaneous Tackles—2015 (1), TOTAL (1). Miscellaneous FR—2016 (1), TOTAL (1).

#### SANDERS' SINGLE-GAME HIGHS

(Postseason in parentheses)

Receptions — 11 at Seattle, 9/21/14 (7 vs. Indianapolis, 1/11/15). Receiving yards — 181 at Pittsburgh, 12/20/15 (85 vs. Pittsburgh, 1/17/16). Longest reception — 75t at Cleveland, 10/18/15 (34 vs. Pittsburgh, 1/17/16). Receiving touchdowns — 3 vs. San Diego, 10/23/14 (none). Kick returns — 6 vs. New England, 1/1/4/10 (none). Kick return yards — 156 vs. New England, 1/1/4/10 (none). Longest kick return — 48 at Miami, 10/24/10 (none). Punt returns — 5 (nore). Since tick neturn yards — 76 at N.Y. Giants, 11/4/12 (none). Longest punt return — 63 at N.Y. Giants, 11/4/12 (none).

#### SANDERS' 100-YARD RECEIVING GAMES (13)

\*denotes win (Sanders' teams are 8-5 when he records 100 or more yards receiving in a game.)

Date	Opponent	No.	Yds.	Avg.	LG	TD
9/14/14	vs. Kansas City*	8	108	13.5	48	0
9/21/14	at Seattle	11	149	13.5	42	0
10/5/14	vs. Arizona*	7	101	14.4	30	0
10/23/14	vs. San Diego*	9	120	13.3	38	3
11/2/14	at New England	10	151	15.1	28	0
11/16/14	at St. Louis	5	102	20.4	42t	1
11/23/14	vs. Miami*	9	125	13.9	35	0
10/11/15	at Oakland*	9	111	12.3	45	0
10/18/15	at Cleveland*	4	109	27.3	75t	1
11/29/15	vs. New England*	6	113	18.8	39	0
12/20/15	at Pittsburgh	10	181	18.1	61t	1
9/25/16	at Cincinnati*	9	117	13.0	41t	2
11/27/16	vs. Kansas City	7	162	23.1	64	1

#### EMMANUEL SANDERS' 2016 GAME-BY-GAME

2016 <b>DE</b>	ENVER (7-4)			REC	EIVIN	1G		SCOR	ING
Date	Opponent	P/S	No.	Yds.	Avg.	LG	TD	2pt.	Pts.
Sep 8	vs. Carolina*	S	5	49	9.8	15	0	0	0
Sep 18	vs. Indianapolis*	S	3	39	13.0	19	0	0	0
Sep 25	at Cincinnati*	S	9	117	13.0	41t	2	0	12
Oct 2	at Tampa Bay*	S	8	88	11.0	18	1	0	6
Oct 9	vs. Atlanta	S	7	80	11.4	26	0	0	0
Oct 13	at San Diego	S	4	40	10.0	20	0	0	0
Oct 24	vs. Houston*	S	4	86	21.5	31	0	0	0
Oct 30	vs. San Diego*	S	4	68	17.0	37	0	0	0
Nov 6	at Oakland	S	5	47	9.4	18	0	0	0
Nov 13	at New Orleans*	S	5	54	10.8	14	0	0	0
Nov 27	vs. Kansas City	S	7	162	23.1	64	1	0	6
Season T	otals	11/11	61	830	13.6	64	4	0	24



## MICHAEL SCHOFIELD

### OFFENSIVE LINEMAN

6-6 • 301 • 3RD YR. • MICHIGAN

BORN: Nov. 15, 1990, in Orland Park, III.

HIGH SCHOOL: Carl Sandburgh High School, Orland Park, III.

Acquired: Draft #3 (95th overall), 2014

NFL Year: 3rd • Year with Broncos: 3rd

NFL GAMES PLAYED/STARTED: 24/24 • POSTSEASON GP/GS: 3/3

#### **SCHOFIELD AT A GLANCE:**

- A third-year offensive lineman who started all 24 regular-season games played and three postseason contests for the Broncos (2014-16) after spending his entire rookie season in 2014 on Denver's active roster.
- Appeared in all 52 possible games during his career at the University of Michigan, making 26 starts at right tackle and opening another 10 contests at left guard.
- Received second-team All-Big Ten Conference recognition from the NFL Draft Report in 2013
  after starting all 13 games for Michigan and helping the team rank second in the league with
  just 17 sacks allowed on the season.
- Selected by the Broncos in the third round (95th overall) of the 2014 NFL Draft.

CAREER TRANSACTIONS: Signed by Denver as a draft choice 6/3/14.



**2016:** Schofield started at right guard vs. Car. (9/8)... Started at right guard before moving outside to right tackle in the first quarter vs. Ind. (9/18)... Started at right guard (54 snaps) and played left tackle (13 snaps) at Cin. (9/25)... Started at right guard at T.B. (10/2)... Opened the game at right guard and also played right tackle vs. Atl. (10/9)... Started at right guard at S.D. (10/13), vs. Hou. (10/24), vs. S.D. (10/30), at Oak. (11/6), at N.O. (11/13) and vs. K.C. (11/27).

2015: Schofield started all 13 regular-season games played and all three postseason contests at right tackle... Made his NFL debut and first start at right tackle vs. Min. (10/4).

2014; Selected by the Broncos in the third round (95th overall) of the 2014 NFL Draft, Schofield spent his entire rookie year on Denver's active roster but did not see any game action.

**COLLEGE:** Schofield appeared in all 52 possible games during his career at the University of Michigan, making 26 starts at right tackle and opening another 10 contests at left guard... Delivered 31 touchdown-resulting blocks for the Wolverines' rushing attack during his three seasons (2011-13) as a starter... Named second-team All-Big Ten Conference from *NFL Draft Report* after starting all 13 games at right tackle as senior and helping the Wolverines rank second in the Big Ten Conference with just 17 sacks allowed on the season... Posted 67 knockdowns and 10 touchdown-resulting blocks during his senior campaign... Started all 13 games at right tackle for the Wolverines his junior year and tallied 84 knockdowns to go along with 11 touchdown-resulting blocks... Opened 10-of-13 games at left guard his sophomore year for the Sugar Bowl-champion Wolverines... Blocked for a rushing offense that ranked second in the Big Ten (13th in the nation) with 221.9 yards per game and featured a pair of 1,000-yard rushers (Dennard Robinson and Fitzgerald Toussaint)... Appeared in all 13 games for Michigan as a redshirt freshman.

PERSONAL: Schofield attended Carl Sandburgh High School in Orland Park, Ill., where he was a three-year starter at offensive tackle... Allowed zero sacks as a senior team captain and was named the offense's most valuable player while also pacing the defense with 83 tackles... Majored in physical education at Michigan... Earned the Wolverines' Athletic Achievement Award during his redshirt season in 2009... Last name is pronounced SKO-field... Michael Ross Schofield III was born on Nov. 15, 1990, in Orland Park, Ill.

#### SCHOFIELD'S REGULAR SEASON RECORD

Year	Club	G	S
2014	Denver	0	0
2015	Denver	13	13
2016	Denver	11	11
CARE	R TOTALS	24	24

#### SCHOFIELD'S POSTSEASON RECORD

Year	Club	G	S
2015	Denver	3	3
CARE	ER TOTALS	3	3



## TREVOR SIEMIAN

QUARTERBACK

6-3 • 215 • 2ND YR. • NORTHWESTERN

BORN: Dec. 26, 1991, in Windermere, Fla.

HIGH SCHOOL: Olympia High School, Windermere, Fla.

Acquired: Draft #7a (250th overall), 2015
NFL Year: 2nd • Year with Broncos: 2nd

NFL GAMES PLAYED/STARTED: 11/10

### SIEMIAN AT A GLANCE:

- A second-year quarterback who has appeared in 11 games (10 starts) for Denver, completing 195-of-325 passes (60.0 pct.) for 2,396 yards with 15 touchdowns and seven interceptions (89.2 rtg.).
- Spent his rookie season in 2015 with Denver on the active roster and appeared in one regular-season game.
- Played 44 games (14 starts) in his career at Northwestern University, completing 550-of-934 passes (58.9 pct.) for 5,931 yards with 27 touchdowns and 24 interceptions in addition to rushing for six touchdowns.
- Finished his career ranked fourth all-time at NU in career passing yardage (5,931), fourth in completions (550), sixth in total offense (5,908 yds.) despite only starting 14 games.
- Selected by the Broncos in the seventh round (250th overall) of the 2015 NFL Draft.

**CAREER TRANSACTIONS:** Signed by Denver as a draft choice 5/15/15.



2016: Siemian posted a win in his first NFL start vs. Car. (9/8), finishing the regular-season opener 18-of-26 passing (69.2 pct.) with one touchdown and two interceptions (69.1 rtg.) in addition to rushing five times for 20 yards (4.0 avg.)... Completed 22-of-33 passes (66.7 pct.) for 266 yards with one interception vs. Ind. (9/18)... Became the first player in NFL history with 300 passing yards, four passing touchdowns and zero interceptions in his first career road start at Cin. (9/25)... Finished the game 23-of-35 for 312 yards (65.7 pct.) with four touchdowns (132.1 rtg.)... Completed five-of-seven passes for 68 yards with one touchdown (141.7 rtg.) before leaving with a left shoulder (non-throwing) injury at T.B. (10/2)... Was inactive vs. Atl. (10/9)... Completed 30-of-50 passes (60.0 pct) for 230 yards with one touchdown (77.9 rtg.) at S.D. (10/13)... Finished 14-of-25 passing for 157 yards with one touchdown (88.2 rtg.) vs. Hou. (10/24)... Completed 20-of-38 passes for 276 yards with one interception vs. S.D. (10/30)... Finished 18-of-37 passing for 283 yards with two touchdowns and one interception (81.2 rtg.) at Oak. (11/6)... Completed 25-of-40 passes for 258 yards with two touchdowns and two interceptions (76.9 rtg.) at N.O. (11/13)... Completed 20-of-34 passes (58.8%) for 368 yards with three touchdowns (125.6 rtg.) while adding 23 yards rushing on five carries (4.6 avg.) vs. K.C. (11/27)... Joined QB Peyton Manning (4x) and QB John Elway as the only players in franchise history to throw for 350 yards and three touchdowns without an interception.

**2015**: Selected by the Broncos in the seventh round (250th overall) of the 2015 NFL Draft, Siemian was active for six games regular season games and played in one contest... Took one snap in his NFL debut at Pit. (12/20)... Inactive for Denver's three playoff contests.

**COLLEGE:** Siemian played 44 games (14 starts) during his career at Northwestern University, completing 550-of-934 passes (58.9 pct.) for 5,931 yards with 27 touchdowns and 24 interceptions in addition to rushing for six scores... Started all 11 games played his redshirt senior season, recording 228 completions on 392 attempts for 2,214 yards with seven touchdown and 11 interceptions in addition to five rushing touchdowns before missing the remainder of the season with a torn ACL... Saw action in all 12 games as a junior, completing 178-of-298 passes for 2,149 yards with 11 touchdowns and nine interceptions.

PERSONAL: Siemian threw for an Orange County-record 6,144 career yards and 53 touchdowns in three seasons at Olympia High School in Winderemer, Fla., and was named the *Orlando Sentinel's* 2009 Central Florida Offensive Player of the Year... Selected a first-team All-Central Florida pick in 2009 and a second-team choice in 2008 as well as first-team all-metro in 2009... Also lettered in baseball... Majored in communication studies at Northwestern... Last name is pronounced sim-EE-in... Trevor Siemian was born on Dec. 26. 1991. in Windermere. Fla.

SIEMI	AN'S RE	GUII AR	SEASO	NRECORD

						PASSII	NG							
Year Club	G	S	Att.	Comp.	Pct.	Yds.	Yds./Att.	TD	%	Int.	%	LG	Sack/Yds.	Rtg.
2015 Denver	1	0	0	Ó	_	0	· —	0	_	0	_	_	0/0	_
2016 Denver	10	10	325	195	60.0	2,396	7.4	15	4.6	7	2.2	76t	24/136	89.2
CARFER TOTALS	- 11	10	325	195	60.0	2.396	7.4	15	4.6	7	2.2	76t	24/136	89.2



#### SIEMIAN'S SINGLE-GAME HIGHS

(Postseason in parentheses)

Pass attempts — 50 at San Diego, 10/13/16. Pass completions — 30 at San Diego, 10/13/16. Passing yards — 368 vs. Kansas City, 11/27/16. Completion percentage (min. 10 att.) — 69.2% vs. Carolina, 9/8/16. Touchdown passes — 4 at Cincinnati, 9/25/16. Longest pass completion — 76t vs. Kansas City, 11/27/16.

#### TREVOR SIEMIAN'S 2016 GAME-BY-GAME

2016 <b>DENVER</b>	(7-4)			P	ASSI	NO						RUS	HINC	i	
Opponent	P/S	Att.	Comp	Yds.	Pct.	TD	INT	LG	S/Yds.	Rtg.	Att.	Yds.	Avg.	LG	TD
vs. Car. (9/8)*	S	26	18	178	69.2	1	2	25t	2/19	69.1	5	20	4.0	11	0
vs. Ind. (9/18)*	S	33	22	266	66.7	0	1	44	1/0	78.6	1	7	7.0	7	0
at Cin. (9/25)*	S	35	23	312	65.7	4	0	55t	2/9	132.1	3	5	1.7	5	0
at T.B. (10/2)*	S	7	5	68	71.4	1	0	19	3/20	141.7	0	0	_	_	0
vs. Atl. (10/9)						- 1	NAC	TIVE							
at S.D. (10/13)	S	50	30	230	60.0	1	0	20	2/10	77.9	1	1	1.0	1	0
vs. Hou. (10/24)*	S	25	14	157	56.0	1	0	31	0/0	88.2	1	-1	-1.0	-1	0
vs. S.D. (10/30)*	S	38	20	276	52.6	0	1	40	1/9	65.2	3	-2	-0.7	0	0
at Oak. (11/6)	S	37	18	283	48.6	2	1	69t	2/13	81.2	0	0	_	_	0
at N.O. (11/13)*	S	40	25	258	62.5	2	2	18	6/24	76.9	6	5	0.8	3	0
vs. K.C. (11/27)	S	34	20	368	58.8	3	0	76t	5/28	125.6	5	23	4.6	14	0
Season Totals	10/10	325	195	2,396	60.0	15	7	76t	24/136	89.2	25	58	2.2	14	0



## JUSTIN SIMMONS

10000

6-2 • 202 • BOSTON COLLEGE

BORN: Nov. 19, 1993, in Manassas, Va.

HIGH SCHOOL: Martin County High School, Stuart, Fla.

Acquired: Draft #3 (98th overall), 2016

NFL Year: 1st • Year with Broncos: 1st

NFL GAMES PLAYED/STARTED: 8/0



#### SIMMONS AT A GLANCE:

- A rookie safety who has played eight games and made 12 tackles, one sack (9 yds.), one blocked extra point and three special-teams stops.
- Named AFC Special Teams Player of the Week (Week 10—2016).
- Opened 32-of-50 games at Boston College, racking up 229 tackles (165 solo), eight interceptions (50 yds.), 22 passes defensed, four forced fumbles, four fumble recoveries and one sack (15 yds.).
- Attended Martin County High School in Stuart, Fla., earning All-Area Defensive Player of the Year honors in addition to being named second-team All-Florida.
- Selected by the Broncos in the third round (98th overall) of the 2016 NFL Draft.



2016: Selected by the Broncos in the third round (98th overall) of the 2016 NFL Draft, Simmons posted one solo tackle in his NFL debut vs. Car. (9/8)... Notched four solo tackles vs. Ind. (9/18)... Was inactive at Cin. (9/25)... Saw action on special teams at T.B. (10/2)... Was inactive vs. Atl. (10/9) and at T.B. (10/13)... Posted one solo tackle vs. Hou. (10/24)... Sacked Philip Rivers (9 yds.) vs. S.D. (10/30)... Assisted on one tackle and made one special-teams stop at Oak. (11/6)... Blocked an extra point with 1:22 remaining that was returned for the game-winning defensive conversion in addition to making two tackles (1 solo) and one special-teams stop at N.O. (11/13)... Was named AFC Special Teams Player of the Week for his performance against New Orleans. .. Posted two solo tackles, one pass defensed and one special-teams stop vs. K.C. (11/27).

**COLLEGE:** Simmons opened 32-of-50 games at Boston College, racking up 229 tackles (165 solo), eight interceptions (50 yds.), 22 passes defensed, four forced fumbles, four fumble recoveries and one sack (15 yds.)... Started all 12 games at safety for the nation's top-ranked defense (254.3 ypg.) as a senior... Finished with 67 tackles (49 solo), five interceptions (28 yds.), seven passes defensed, two forced fumbles and three fumble recoveries, earning All-Atlantic Coast Conference second-team honors... Opened all 13 games in his junior campaign, starting the first seven contests at safety before moving to cornerback for the final six games... Led the team with 76 tackles (63 solo) and added two interceptions (20 yds.), seven passes defensed and one sack (15 yds.)... Saw action in all 13 games as a sophomore, recording 34 tackles (22 solo), three passes defensed and one fumble recovery... Appeared in all 12 games as a true-freshman, starting six contests at safety and one at cornerback.

<u>HIGH SCHOOL:</u> Simmons attended Martin County High School in Stuart, Fla., where he earned All-Area Defensive Player of the Year honors from *Scripps Treasure Coast Newspapers...* Named second-team all-state as a senior in addition to first-team all-area as a junior and senior... Played in the Palm Beach County-Treasure Coast Senior All-Star Game... Totaled 24 career interceptions and returned two for touchdowns in addition to seeing action at wide receiver and running back.

**PERSONAL:** Simmons majored in communications at Boston College and was presented with the Jay McGillis Memorial Scholarship... Justin Simmons was born on Nov. 19, 1993, in Manassas, Va.

	S	IMI	NON	S'S	RE	GULA	R SEA	450	N F	EC	ORD			
Year Club	G	S	UT	Α	TT	S-Yds.	I-Yds.	PD	FF	FR	TD-Int.	TD-FR	S	Pts.
2016 Denver	8	0	10	2	12	1-9	0-0	1	0	0	0	0	0	0
CAREER TOTALS	8	0	10	2	12	1-9	0-0	1	0	0	0	0	0	0
ADDITIONAL STAT	ISTICS	: Spec	ial-team	s tack	les — 2	2016 (3), TO	OTAL (3). I	Blocked	an ex	tra poi	nt at New	Orleans,	11/13	3/16.,



## JUSTIN SIMMONS'S 2016 GAME-BY-GAME

2016 <b>D</b>	<b>ENVER</b> (7-4)		TΑ	CKLE	S						
Date	Opponent	P/S	UT	Α	TT	S-Yds.	I-Yds.	PD	FF	FR	
Sep 8	vs. Carolina*	Р	1	0	1	0-0	0-0	0	0	0	
Sep 18	vs. Indianapolis*	Р	4	0	4	0-0	0-0	0	0	0	
Sep 25	at Cincinnati*			INA	CTIVE						
Oct 2	at Tampa Bay*	Р	0	0	0	0-0	0-0	0	0	0	
Oct 9	vs. Atlanta			INA	CTIVE						
Oct 13	at San Diego			INA	CTIVE						
Oct 24	vs. Houston*	Р	1	0	1	0-0	0-0	0	0	0	
Oct 30	vs. San Diego*	Р	1	0	1	1-9	0-0	0	0	0	
Nov 6	at Oakland	Р	0	1	1	0-0	0-0	0	0	0	
Nov 13	at New Orleans*	Р	1	1	2	0-0	0-0	0	0	0	
Nov 27	vs. Kansas City	Р	2	0	2	0-0	0-0	1	0	0	
Season	Totals	8/0	10	2	12	1-9	0-0	1	0	0	



## DONALD STEPHENSON

#### OFFENSIVE TACKLE

6-6 • 312 • 5TH YR. • OKLAHOMA

BORN: Sept. 30, 1988, in Kansas City, Mo.

HIGH SCHOOL: Blue Springs High School, Kansas City, Mo. Acquired: Unrestricted Free Agent (Kansas City), 2016

NFL YEAR: 5th • YEAR WITH BRONCOS: 1st

NFL GAMES PLAYED/STARTED: 68/28 • POSTSEASON GP/GS: 3/3

#### STEPHENSON AT A GLANCE:

- A fifth-year offensive tackle who started 28-of-68 regular-season games played and all three postseason contests during his first four NFL seasons with Kansas City (2012-15) and Denver (2016).
- Started 15 games at left tackle, eight games at right tackle and one game as a short-yardage tight end in his first four years in the league.
- Saw action in all 16 games (6 starts at LT, 1 start at RT) in 2015 in addition to opening both postseason contests for the Chiefs at right tackle.
- Appeared in 32 games (23 starts at LT) along the offensive line at the University of Oklahoma, earning All-Big 12 Conference honorable-mention honors as senior in 2011.
- Joined the Broncos as an unrestricted free agent on March 9, 2016.
- Selected by Kansas City in the third round (74th overall) of the 2012 NFL Draft.

CAREER TRANSACTIONS: Signed by Kansas City as a draft choice 5/17/12; Signed by Denver as an unrestricted free agent 3/9/16.



**2016**; Stephenson started at right tackle vs. Car. (9/8)... Opened the game at right tackle before leaving in the first quarter with a calf injury vs. Ind. (9/18)... Was inactive at Cin. (9/25), at T.B. (10/2) and vs. Atl. (10/9)... Started at right tackle at S.D. (10/13) after missing three games with an injury... Opened at right tackle vs. Hou. (10/24), vs. S.D. (10/30), at Oak. (11/6) and at N.O. (11/13)... Entered the game in relief and played 62 snaps at right tackle vs. K.C. (11/27).

2015: Stephenson appeared in all 16 regular-season games (7 starts) for the third time in his career and made two postseason starts... Opened the first six games of the season at left tackle before starting the season finale at right tackle... Helped the Chiefs rush for the sixth most yards per game (127.8) in the NFL... Allowed two or less sacks for the third consecutive season according to STATS, LLC... Started at right tackle in Kansas City's AFC Wild Card Playoff Game vs. Hou. (1/9) and AFC Divisional Playoff Game at N.E. (1/16).

2014: Stephenson appeared in 12 regular-season games for the Chiefs, allowing two sacks according to STATS, LLC... Helped the Chiefs rank 10th in the league in rushing yards per game (119.9) as RB Jamaal Charles posted his third consecutive 1,000-yard season... Made his season debut in Week 5 at S.F. (10/5).

**2013**: Stephenson started 7-of-16 games played and one postseason contest... Started three games at right tackle before shifting to left tackle for the final four games of the season... Contributed to Charles' 1,287-yard rushing total... Started at right tackle in the Chiefs' AFC Wild Card Playoff Game at Ind. (1/4).

**2012**: Selected by the Chiefs in the third round (74th overall) of the 2012 NFL Draft, Stephenson started seven games and saw action in every regular-season contest as a rookie... Made his NFL debut on special teams vs. Atl. (9/9)... Made his first career start as short-yardage tight end at S.D. (11/1)... Started at left tackle in five of the final six games of the season.

**COLLEGE:** Stephenson appeared in 32 games at the University of Oklahoma with all 23 of his starts coming at left tackle between his junior and senior seasons... Opened 13 contests at left tackle his senior campaign en route to earning All-Big 12 Conference honorable mention honors... Saw action in 14 games (10 starts) his junior season.

**PERSONAL:** Stephenson attended Blue Springs High School outside of Kansas City, Mo., where he was named all-league as a junior... Missed most of his senior season due to injury... Donald Stephenson was born on Sept. 30, 1988, in Kansas City, Mo.

#### STEPHENSON'S REGULAR SEASON RECORD

Club G S Year 2012 Kansas City 16 Kansas City 7 2013 16 0 2014 Kansas City 12 2015 16 7 Kansas City 2016 8 Denver CAREER TOTALS 68

ADDITIONAL STATISTICS: Miscellaneous tackles — 2016 (3), TOTAL (3). Miscellaneous FR — 2015 (1), TOTAL (1).



## STEPHENSON'S POSTSEASON RECORD

Year	Club	G	S
2013	Kansas City	1	- 1
2015	Kansas City	2	2
CARE	ER TOTALS	3	3



## DARIAN STEWART

SAFEII

5-11 • 214 • 7th Yr. • South Carolina

Born: Aug. 4, 1988, in Hunstville, Ala.

HIGH SCHOOL: Lee High School, Hunstville, Ala.

Acquired: Unrestricted Free Agent (Baltimore), 2015

NFL YEAR: 7th • YEAR WITH BRONCOS: 2nd

NFL GAMES PLAYED/STARTED: 95/57 • POSTSEASON GP/GS: 5/5

#### STEWART AT A GLANCE:

- A seventh-year safety who appeared in 95 career regular-season games (57 starts) with St. Louis (2010-13), Baltimore (2014) and Denver (2015-16) in addition to starting five postseason contests.
- Totaled 302 tackles (220 solo), six interceptions (63 yds.), 34 passes defensed, five forced fumbles, five fumble recoveries, 24 special-teams stops and one blocked punt during his first six NFL seasons.
- Started 13-of-15 games played for Denver in 2015, posting 59 tackles (46 solo), one interception, 10 passes defensed, one forced fumble and two fumble recoveries.
- Saw action in all 16 games (14 starts) for the first time in his career with Baltimore in 2014, finishing fourth on the Ravens with 53 tackles (37 solo) and adding four passes defensed, one forced fumble and one blocked punt.
- Competed in the first two postseason games of his career for Baltimore in 2014 and recorded three tackles, one interception, one fumble recovery and two passes defensed.
- Played in 50 games (36 starts) at the University of South Carolina, totaling 197 tackles, two interceptions, 22 passes defensed, four forced fumbles and four fumble recoveries.
- Joined the Broncos as an unrestricted free agent (Baltimore) on March, 12, 2015.
- Entered the NFL with St. Louis as a college free agent on April 26, 2010.

CAREER TRANSACTIONS: Signed by St. Louis as a college free agent 4/26/10; Signed by Baltimore as an unrestricted free agent 3/23/14: Signed by Denver as an unrestricted free agent 3/12/15.



**2016**: Stewart totaled five solo tackles vs. Car. (9/8)... Tallied one solo stop vs. Ind. (9/18)... Recorded six tackles (4 solo) at Cin. (9/25)... Notched four solo tackles at T.B. (10/2)... Posted three tackles (2 solo) vs. Atl. (10/9)... Totaled six tackles (5 solo) at S.D. (10/13)... Notched five tackles (2 solo) vs. Hou. (10/24)... Intercepted Philip Rivers (25 yds.) and finished with three solo tackles vs. S.D. (10/30)... Totaled eight solo tackles at Oak. (11/6)... Intercepted Drew Brees twice (11 yds.) and returned a fumble 28 yards in addition to making two solo tackles at N.O. (11/13)... Became the first Bronco since Deltha O'Neal (vs. K.C., 10/7/01) to record at least three turnovers in a single game... Tallied two solo tackles vs. K.C. (11/27).

2015: Stewart started 13-of-15 regular-season games played in 2015, posting 59 tackles (46 solo), one interception, 10 passes defensed, one forced fumble and two fumble recoveries... Totaled 10 tackles (7 solo), one sack (8 yds.), one interception (8 yds.), one forced fumble and three passes defensed in three postseason starts... Intercepted Ravens QB Joe Flacco in the end zone with 0:28 seconds left in the fourth quarter to seal Denver's season-opening victory vs. Bal. (9/13)... Matched his career high with three passes defensed and added four solo tackles vs. N.E. (11/29)... Posted five tackles (4 solo) and one special-teams stop in Denver's AFC Divisional Playoff Game vs. Pit. (1/17)... Intercepted Patriots QB Tom Brady and added three tackles (1 solo) in Denver's AFC Championship Game vs. N.E. (1/24)... Recorded three solo tackles, one sack (8 yds.), two passes defensed and one forced fumble Denver's Super Bowl 50 victory vs. Car. (2/7).

- 2014: Stewart saw action in all 16 games (14 starts) for the first time in his career with Baltimore in 2014, producing 53 tackles (37 solo), four passes defensed, one forced fumble and one blocked punt... Started the first two playoff games of his career and tallied three tackles (3 solo), two passes defensed, one interception and one forced fumble... Made a season-high nine tackles in his Ravens debut vs. Cin. (9/7)... Blocked a punt that was returned 11 yards for a touchdown vs. Jac. (12/14)... Started and recorded one solo tackle, one interception, two passes defensed and one fumble recovery in Baltimore's AFC Wild Card Playoff Game at Pit. (1/3).
- **2013**: Stewart appeared in 13 games (6 starts) for the Rams and collected 36 tackles (30 solo), five passes defensed, one forced fumble, one fumble recovery and three special-teams stops... Notched a season-best nine tackles (8 solo) and posted two passes defensed vs. N.O. (12/15)... Forced a fumble and returned it 19 yards vs. Jac. (10/6).
- **2012**: Stewart played 12 games for St. Louis and registered six solo tackles, one pass defensed and six special-teams stops... Recorded three solo tackles each at Buf. (12/9) and vs. Ari. (10/4).
- 2011: Stewart appeared in 15 games (13 starts) for the Rams and recorded 91 tackles, three sacks (23 yds.), one interception, 10 passes defensed, two forced fumbles and seven special-teams stops... Led the Rams in

passes defensed (10) and ranked third on the team in tackles (91)... Posted a career-high 12 tackles (7 solo) to go along with one sack (8 yds.) and one special-teams stop vs. Sea. (11/20)... Returned his first career interception 27 yards for a touchdown vs. N.O. (10/30).

2010: Stewart, who entered the NFL with St. Louis as a college free agent, played 13 games as a rookie and recorded 11 tackles (8 solo) to go along with one sack (8 yds.), one pass defensed and four special-teams stops.

**COLLEGE:** Stewart played 50 games (36 starts) for the University of South Carolina, compiling 197 tackles, two interceptions, 22 passes defensed, four forced fumbles and four fumble recoveries... Started all 13 games his senior season and was selected to play the East-West Shrine Game.

<u>PERSONAL</u>: Stewart played running back and free safety at Lee High School in Huntsville, Ala., where he was selected at the *Huntsville Times*' Super All-Metro Most Valuable Player as a senior... Excelled on the basketball court as a point guard, lettering four times and being named City MVP in 2004... Darian Stewart was born on Aug. 4. 1988. in Huntsville. Ala.

		9	TE	WAR	T'S	RE	GULA	RSEA	SO	NR	EC	ORD			
Year	Club	G	S	UT	Α	TT	S-Yds.	I-Yds.	PD	FF	FR	TD-Int.	TD-FR	S	Pts.
2010	St. Louis	13	0	8	3	11	1-8	0	2	0	1	0	0	0	0
2011	St. Louis	15	13	55	36	91	3-23	1-27	11	2	0	1	0	0	6
2012	St. Louis	12	0	6	0	6	0-0	0	0	0	0	0	0	0	0
2013	St. Louis	13	6	30	6	36	0-0	0	5	1	1	0	0	0	0
2014	Baltimore	16	14	37	16	53	0-0	1-0	3	1	0	0	0	0	0
2015	Denver	15	13	46	13	59	0-0	1-0	10	1	2	0	0	0	0
2016	Denver	11	11	38	7	45	0-0	3-36	3	0	1	0	0	0	0
CARE	ER TOTALS	95	56	220	81	302	4-31	6-63	34	5	5	1	0	0	6
BRON	COS TOTALS	26	24	84	20	105	0-0	4-36	13	- 1	3	0	0	0	0

ADDITIONAL STATISTICS: Special-teams tackles — 2010 (4), 2011 (7), 2012 (6), 2013 (3), 2015 (4), TOTAL (24). Blocked a punt that was returned by Baltimore's Kamar Aiken for a TD vs. Jacksonville (12/14/14).

		SI	EW	AR	r's f	POSTS	EASC	ON F	REC	OF	RD			
Year Club	G	S	UT	Α	TT	S-Yds.	I-Yds.	PD	FF	FR	TD-Int.	TD-FR	S	Pts.
2014 Baltimore	2	2	3	0	3	0-0	1-0	2	0	1	0	0	0	0
2015 Denver	3	3	8	3	11	1-8	1-8	3	1	0	0	0	0	0
CAREER TOTALS	5	5	11	3	14	1-8	2-8	3	1	- 1	0	0	0	0

ADDITIONAL STATISTICS: Special-teams tackles — 2015 (1), TOTAL (1).

#### STEWART'S SINGLE-GAME HIGHS

(Postseason in parentheses)

Tackles — 12 vs. Seattle, 11/20/11 (5 vs. Pittsburgh, 1/17/15). Interceptions — 2 at New Orleans, 11/13/16 (1, twice, last vs. New England, 1/16/16). Interception return yards — 27 vs. New Orleans, 10/30/11 (8 vs. New England, 1/24/16). Passes Defensed — 3, three times, last vs. New England, 11/29/15 (2, twice, last vs. Carolina, 2/7/16). Fumble recoveries — 1, five times, last at New Orleans, 11/13/16 (1 at Pittsburgh, 1/3/15). Fumble return yards — 28 at New Orleans, 11/13/16 (0 at Pittsburgh, 1/3/15).

#### DARIAN STEWART'S 2016 GAME-BY-GAME

2016 <b>D</b>	ENVER (7-4)		T∆	CKLE	S						
Date	Opponent	P/S	UT	Α	TT	S-Yds.	I-Yds.	PD	FF	FR	
Sep 8	vs. Carolina*	S	5	0	5	0-0	0-0	0	0	0	
Sep 18	vs. Indianapolis*	S	1	0	1	0-0	0-0	0	0	0	
Sep 25	at Cincinnati*	S	4	2	6	0-0	0-0	0	0	0	
Oct 2	at Tampa Bay*	S	4	0	4	0-0	0-0	0	0	0	
Oct 9	vs. Atlanta	S	2	1	3	0-0	0-0	0	0	0	
Oct 13	at San Diego	S	5	1	6	0-0	0-0	0	0	0	
Oct 24	vs. Houston*	S	2	3	5	0-0	0-0	0	0	0	
Oct 30	vs. San Diego*	S	3	0	3	0-0	1-25	1	0	0	
Nov 6	at Oakland	S	8	0	8	0-0	0-0	0	0	0	
Nov 13	at New Orleans*	S	2	0	2	0-0	2-11	2	0	1	
Nov 27	vs. Kansas City	S	2	0	2	0-0	0-0	0	0	0	
Season 1	Totals	11/11	38	7	45	0-0	3-36	3	0	1	



### AQIB TALIB

CORNERBACK

**6-1 • 205 • 9**TH YR. • KANSAS **Born:** Feb. 13, 1986, in Cleveland

HIGH SCHOOL: Berkner High School, Richardson, Texas Acquired: Unrestricted Free Agent (New England), 2014

NFL YEAR: 9th • YEAR WITH BRONCOS: 3rd

NFL GAMES PLAYED/STARTED: 115/101 • POSTSEASON GP/GS: 8/8



 A ninth-year cornerback who appeared in 115 career regular-season games (101 starts) with Tampa Bay (2008-12), New England (2012-13) and Denver (2014-16) in addition to starting eight postseason contests.

Totaled 403 tackles (316 solo), one sack (8 yds.), 33
 Interceptions (619 yds.), 110 passes defensed, three forces fumbles and three fumble recoveries during his first eight seasons in the NFL.

**Pro Bowls (3)** . . . . . . . . . 2013-15 **All-Pro (Second Team) (1)** . . . . . 2013

21's TROPHY CASE

- Posted the most interceptions (33) in the NFL among cornerbacks since he entered the league and is one of just four players at his position to be selected to the Pro Bowl in each of the last three seasons.
- Ranks first in the NFL with nine interceptions returned for touchdowns since becoming a regular starter in 2009.
- Earned his third consecutive Pro Bowl nod in 2015, finishing the season with 45 tackles (39 solo), three interceptions (123 yds., 2 TDs) and 13 passes defensed.
- Selected to his second consecutive Pro Bowl in his first year with the Broncos in 2014 after ranking third in the NFL opponent quarterback rating (72.2) when targeted defensively, according to Pro Football Focus.
- Helped Denver's defense allow the fewest yards per attempt (6.02) in the NFL as one of three Pro Bowlers in the Bronco's secondary in 2014.
- Named to his first career Pro Bowl in 2013 in addition to being recognized as a second-team All-Pro selection by the Associated Press.
- Selected as the NFL Alumni Defensive Back of the Year following his 2010 season when he totaled a career-high six interceptions for Tampa Bay.
- Named Conference Defensive Player of the Week on two occasions: at Arizona (10/31/10) and at San Diego (12/14/14).
- Matched a Buccaneers franchise record with a career-best three interceptions at Washington (10/4/09).
- Started 32-of-34 games played at the University of Kansas and earned consensus first-team All-America honors and unanimous first-team All-Big 12 Conference recognition following his final season for the Jayhawks in 2007.
- Joined the Broncos as an unrestricted free agent (New England) on March 12, 2014.
- Selected by Tampa Bay in the first round (20th overall) of the 2008 NFL Draft.

CAREER TRANSACTIONS: Signed by Tampa Bay as a draft choice 7/25/08; Traded to New England 11/1/12; Signed by Denver as an unrestricted free agent 3/12/14.

	TALIB FINDS	THE END	ZONE	
BRONCOS WITH MU	JLTIPLE INTERCEPTIONS	RETURNED FOR	A TOUCHDOWN, SINGLE SEASON	
	Player	Year	No.	
	Nemiah Wilson	1967	2	
	John Rowser	1976	2	
	Mike Harden	1986	2	
	Jimmy Spencer	2000	2	
	Deltha O'Neal	2002	2	
	Champ Bailey	2005	2	
	Chris Harris Jr.	2012	2	
	Aqib Talib	2014	2	
	Aqib Talib	2015	2	



#### TALIB RACKS UP THE INTERCEPTIONS

#### MOST INTERCEPTIONS BY A CB. NFL. (2008-PRES.)

	LITULI TIUNU DI A UD, NI L	, ,,,,,,,,,,,,,,,,,,,,,,,,,,,,,,,,,,,,,
	Player	No.
1.	Aqib Talib, T.B./N.E./Den.	33
2.	Richard Sherman, Sea.	30
3.	Asante Samuel, Phi./Atl.	29
	Tramon Williams, G.B.	29
5	Brent Grimes Atl /Mia T R	28

#### MOST INTERCEPTIONS FOR A TD. NFL. (2008-PRES.)

	Player	No.
1.	Aqib Talib, T.B./N.E./Den.	9
2.	Charles Tillman, Chi.	7
	Charles Woodson, G.B./Oak.	7
4.	Dominique Rodgers-Cromartie, Ari./Phi./Den./NYG	6



2016: Talib had one tackle and one pass defensed vs. Car. (9/8)... Recorded his ninth career interception returned for a touchdown (46 yds.)—his Broncos' franchise-record fifth—and added two solo tackles and two passes defensed vs. Ind. (9/18)... Notched five solo tackles and one pass defensed at Cin. (9/25)... Intercepted a pair of passes (40 yds.) and added three solo tackles and two passes defensed in his first game at Tampa Bay (10/2) since spending the first four seasons of his career with the club... Registered two tackles (1 solo) and two passes defensed vs. Atl. (10/9)... Totaled three solo tackles at S.D. (10/13)... Recorded four tackles (3 solo) and three passes defensed vs. Hou. (10/24)... Was inactive vs. S.D. (10/30), at Oak. (11/6) and at N.O. (11/13)... Posted five tackles (3 solo) vs. K.C. (11/27).

2015: Talib became one of four cornerbacks to be selected to the last three Pro Bowls with his third career nod after posting 45 tackles (39 solo), three interceptions (123. yds., 2 TDs) and 14 passes defensed... Recorded 14 tackles (13 solo) and six passes defensed in Denver's three postseason contests... Intercepted Ravens QB Joe Flacco and returned it 51 yards for his seventh-career pick-six vs. Bal. (9/13)... Blocked an extra point at Det. (9/27)... Intercepted Browns QB Josh McCown at Cle. (10/18) and returned it 63 yards for a touchdown—tying him for the most interception returns for touchdown in a career (4) in Broncos history and giving him the most interceptions returned for touchdown since entering the league in 2008... Posted four solo tackles and two passes defensed in Denver's AFC Championship Game vs. Pit. (1/17)... Tallied five tackles (4 solo) and two passes defensed in Denver's Super Bowl 50 victory vs. Car. (2/7).

2014: Talib started 15 regular-season games and earned his second consecutive Pro Bowl selection after totaling 63 tackles (54 solo), four interceptions (62 yds.), 17 passes defensed, one sack (8 yds.) and one forced fumble... Returned two of his interceptions for touchdowns to become the eighth Bronco with multiple interception returns for touchdowns in franchise history (single season)... Secured the Broncos' win at NYJ (10/12) with a 22-yard interception return for a touchdown with 15 seconds remaining in the contest... Named AFC Defensive Player of the Week for his season-high eight tackles, one interception and three passes defensed in the team's win at S.D. (12/14), becoming the first NFL cornerback and fourth player in 2014 to reach those marks in a single game... Picked off quarterback Andy Dalton at Cin. (12/22) and returned the interception 33 yards for a touchdown on *Monday Night Football*... Recorded his first career sack (8 yds.) vs. Oak. (12/28).

2013: Talib started all 13 games played for the Patriots and earned his first career Pro Bowl selection in addition to being named second-team All-Pro by the Associated Press... Totaled 44 tackles (35 solo), four interceptions (12 yds.), 14 passes defensed, one forced fumble and one fumble recovery in the regular season... Added five tackles (3 solo) in two postseason starts... Combined to make four interceptions in Weeks 2-4 to represent the second three-game interception streak of his career... Matched his career high with three takeaways (2 INTs, 1 FF) vs. NYJ (9/12)... Tied a career high with four passes defensed at Atl. (9/29).

**2012**: Talib started 9-of-10 games played with Tampa Bay and New England, splitting time between the two clubs after a mid-season trade... Tallied 40 tackles (33 solo), two interceptions (59 yds.), 10 passes defensed and one fumble recovery on defense... Appeared in the season's first four games for the Buccaneers and recorded 21 tackles (20 solo), one interception and seven passes defensed... Blocked his first career punt in the season opener vs. Car. (9/9)... Traded to New England on Nov. 1 along with a 2013 seventh-round draft pick in exchange for a 2013 fourth-round selection... Opened 5-of-6 regular-season games for the Patriots and registered 19 tackles (13 solo), one interception (59 yds.), two passes defensed and one fumble recovery... Started both of New England's playoff games and contributed 10 tackles (9 solo) and one pass defensed... Intercepted Colts quarterback Andrew Luck and returned it 59 yards for a touchdown vs. Ind. (11/18) in his first game with the Patriots... Posted a career-best 10 tackles (9 solo) in New England's AFC Divisional Playoff Game vs. Hou. (1/13).

**2011:** Talib opened all 13 games played for Tampa Bay and totaled 42 tackles (41 solo), two interceptions (55 yds., 2 TDs), 11 passes defensed and one forced fumble... Scored on a 27-yard interception return and forced a fumble at Ten. (11/27)... Placed on injured reserve (hamstring) on Dec. 19.

2010: Talib started all 11 games he appeared in for the Buccaneers and made a career-high six interceptions

#### TALIB A PRO BOWLER IN THREE STARIGHT YEARS

## MOST PRO BOWL SELECTIONS BY AN NFL CORNERBACK SINCE 2013

ream(s)	NO.
N.E./Dèn.	3
Ari.	3
Sea.	3
N.E./NYJ	3
	<b>N.E./Dèn.</b> Ari. Sea.

(91 yds.) to go along with 50 tackles (47 solo) and 11 passes defensed... Named NFL Alumni Defensive Back of the Year, joining teammate Ronde Barber (2001) as the only players in franchise history to receive the honor... Recorded interceptions in his first three games of the season... Selected as NFC Defensive Player of the Week after posting two interceptions, including one returned 45 yards for a score, at Ari. (10/31)... Placed on injured reserve (hip) on Dec. 6.

2009: Talib started 15 games for Tampa Bay and tallied a personal-best 69 tackles (62 solo), 15 passes defensed and one fumble recovery in addition to intercepting five passes.

**2008**: Selected by Tampa Bay in the first round (20th overall) of the 2008 NFL Draft, Talib appeared in 15 games (2 starts) as a rookie and contributed 27 tackles (19 solo), four interceptions (32 yds.) and nine passes defensed... Recorded his first career interception vs. Atl. (9/14).

COLLEGE: Talib opened 32-of-34 career games played at the University of Kansas and totaled 162 tackles, 13 interceptions, 43 passes defensed, two forced fumbles and two fumble recoveries for the Jayhawks... Declared for the NFL Draft following his junior season after being named a consensus first-team All-American and unanimous first-team All-Big 12 Conference selection... Named MVP of the 2008 Orange Bowl vs. Virginia Tech (1/3/08) after giving Kansas its first lead with a 60-yard interception returned for a touchdown.

PERSONAL: Talib attended Berkner High School in Richardson, Texas, where he was a first-team all-district and all-city defensive back... Aqib Talib (pronounced UH-keeb TUH-leeb) was born on Feb. 13, 1986, in Cleveland.

			TA	LIB'	s R	EGL	LAR	SEAS	ON	RE	CO	RD			
Year	Club	G	S	UT	Α	TT	S-Yds.	I-Yds.	PD	FF	FR	TD-Int.	TD-FR	S	Pts.
2008	Tampa Bay	15	2	19	8	27	0-0	4-32	9	0	0	0	0	0	0
2009	Tampa Bay	15	15	62	7	69	0-0	5-99	15	0	1	0	0	0	0
2010	Tampa Bay	11	11	47	3	50	0-0	6-91	11	0	0	1	0	0	6
2011	Tampa Bay	13	13	41	1	42	0-0	2-55	11	1	0	2	0	0	12
2012	T.B./N.E.	10	9	33	7	40	0-0	2-59	9	0	1	1	0	0	6
2013	New England	13	13	35	9	44	0-0	4-12	14	1	1	0	0	0	0
2014	Denver	15	15	54	9	63	1-8	4-62	16	1	0	2	0	0	12
2015	Denver	15	15	39	6	45	0-0	3-123	13	0	0	2	0	0	12
2016	Denver	8	8	20	5	25	0-0	2-86	11	0	0	1	0	0	6
CARE	ER TOTALS	115	101	320	57	405	1-8	33-619	110	3	3	9	0	0	54
BRON	COS TOTALS	38	38	114	20	134	1-8	10-271	40	- 1	0	5	0	0	30

ADDITIONAL STATISTICS: Blocked a punt vs. Carolina, 9/9/12. Blocked an extra point at Detroit, 9/27/15

				TAL	B'S	PO	STSE	ASON	I RE	CO	RD				
Year	Club	G	S	UT	Α	TT	S-Yds.	I-Yds.	PD	FF	FR	TD-Int.	TD-FR	S	Pts.
2012	New England	2	2	9	1	10	0-0	0-0	1	0	0	0	0	0	0
2013	New England	2	2	3	2	5	0-0	0-0	0	0	0	0	0	0	0
2014	Denver	1	1	4	0	4	0-0	0-0	1	0	0	0	0	0	0
2015	Denver	3	3	13	1	14	0-0	0-0	6	0	0	0	0	0	0
CARE	R TOTALS	8	8	29	4	33	0-0	0-0	8	Ó	Ó	Ó	Ó	Ó	Ó

#### TALIB'S SINGLE-GAME HIGHS

(Postseason in parentheses)

Tackles — 9 vs. Carolina, 11/14/10 (10 vs. Houston, 1/13/13). Interceptions — 3 at Washington, 10/4/09 (none). Interception return yards — 63 at Cleveland, 10/18/15 (None). Passes Defensed — 4, twice, last at Atlanta, 9/29/13 (2, three times, last vs. Carolina, 2/7/16). Sacks — 1 vs. Oakland, 12/28/14 (None). Sack yards — 8 vs. Oakland, 12/28/14 (None).

#### TALIB'S INTERCEPTIONS BY QUARTERBACK

Quarterback	. INTs	QuarterbackIN	<b>NTs</b>
Jason Campbell	3	Max Hall	1
Matt Ryan	3	Matt Hasselbeck	1
Geno Smith	3	Colin Kaepernick	1
Joe Flacco	2	Charlie Batch	1
Andrew Luck	2	Carson Palmer	1
Jameis Winston	2	Philip Rivers	1
Jimmy Clausen	1	Aaron Rodgers	1
Andy Dalton	1	Tony Romo	1
Jake Delhomme	1	Matthew Stafford	1
Derek Anderson	1	Seneca Wallace	1
Josh Freeman	1	Alex Smith	1
Josh McCown	1	Tom Brady	1



## AQIB TALIB'S 2016 GAME-BY-GAME

2016 <b>D</b>	ENVER (7-4)		T₽	CKLE	ES						
Date	Opponent	P/S	UT	Α	TT	S-Yds.	I-Yds.	PD	FF	FR	
Sep 8	vs. Carolina*	S	0	1	1	0-0	0-0	1	0	0	
Sep 18	vs. Indianapolis*	S	2	0	2	0-0	1-46	2	0	0	
Sep 25	at Cincinnati*	S	5	0	5	0-0	0-0	1	0	0	
Oct 2	at Tampa Bay*	S	3	0	3	0-0	2-40	2	0	0	
Oct 9	vs. Atlanta	S	1	1	2	0-0	0-0	2	0	0	
Oct 13	at San Diego	S	3	0	3	0-0	0-0	0	0	0	
Oct 24	vs. Houston*	S	3	1	4	0-0	0-0	3	0	0	
Oct 30	vs. San Diego*				CTIVE						
Nov 6	at Oakland				CTIVE						
Nov 13	at New Orleans*			INA	CTIVE						
Nov 27	Nov 27 vs. Kansas City		3	2	5	0-0	0-0	0	0	0	
Season 1	Totals	8/8	20	3	25	0-0	3-86	11	0	0	



## JORDAN TAYLOR

WIDE RECEIVER

6-5 • 210 • 1st Yr. • RICE

BORN: Feb. 18, 1992, in Sherman, Texas

HIGH SCHOOL: Dennison (Texas) High School

Acquired: College Free Agent, 2015
NFL Year: 1st • Year with Broncos: 1st

NFL GAMES PLAYED/STARTED: 11/0



#### TAYLOR AT A GLANCE:

- A first-year wide receiver who has appeared in 11 games after spending the entire 2015 season competing on Denver's practice squad.
- Started 37-of-42 games at wide receiver for Rice University and amassed 175 receptions for 2,585 yards (14.8 avg.) with 20 touchdowns after converting from quarterback to wide receiver during his redshirt freshman season.
- Entered the NFL with Denver as a college free agent on May 2, 2015.

CAREER TRANSACTIONS: Signed by Denver as a college free agent 5/2/15; Waived by Denver 9/5/15; Signed by Denver (practice squad) 9/7/15.



2016: Taylor made his NFL debut vs. Car. (9/8)... Caught his first career pass (20 yds.) vs. Ind. (9/18)... Saw action on offense and special teams at Cin. (9/25)... Caught one pass for nine yards and made one special-teams tackle at T.B. (10/2)... Played vs. Atl. (10/9)... Caught one pass for one yard at S.D. (10/13)... Saw action vs. Hou. (10/24)... Caught one pass for 35 yards and made one special-teams tackle vs. S.D. (10/30)... Caught one pass for six yards at Oak. (11/6)... Scored his first career receiving touchdown (14 yds.) and finished with 32 yards (16.0 avg.) at N.O. (11/13)... Caught a 6-yard touchdown vs. K.C. (11/27).

2015: Taylor, who entered the NFL with Denver as a college free agent, spent his entire rookie season on the club's practice squad.

<u>COLLEGE:</u> Taylor started 37-of-42 games at wide receiver for Rice University and amassed 175 receptions for 2,585 yards (14.8 avg.) with 20 touchdowns after converting from quarterback to wide receiver during his redshirt freshman season... Recorded 100-yard games on eight occasions... Named a second-team All Conference-USA selection in 2013 and 2014... Finished 2014 with 54 catches for 842 yards (14.8 avg.) with seven touchdowns despite missing three games with an injury... Recorded 48 catches for 780 yards (16.3 avg.) with six scores in his last eight games of the 2014 season.

PERSONAL: Taylor threw for 3,766 yards and 40 touchdowns in addition to rushing for 2,500 yards and 39 touchdowns in his career... Earned all-district and honorable mention all-state honors as a wide receiver as a sophomore before moving to quarterback as a junior... Caught 29 passes for 546 yards (18.8) and 11 touchdowns as a sophomore... Played baseball and earned all-district honors as an outfielder as a junior as a senior... His brother, Ryan, was an offensive lineman at UCLA and is now the offensive line coach at Tyler (Texas) Junior College... Jordan Taylor was born on Feb. 18, 1992, in Sherman, Texas.

TAYLOR'S REGULAR SEASON RECORD													
RECEIVING SCORING													
Year Club	G	S	No.	Yds.	Avg.	LG	TD	TD	TDr	TDp	TDrt	2pt	Pts.
2015 Denver					PR	ACTICE	SQUAD			•		•	
2016 Denver	11	0	8	109	13.6	35	2	2	0	2	0	0	12
CAREER TOTALS	11	0	8	109	13.6	35	2	2	0	2	0	0	12
ADDITIONAL STATISTICS: Special-teams tackles — 2016 (2), TOTAL (2). Special-teams FR — 2016 (1), TOTAL (1).													



## JORDAN TAYLOR'S 2016 GAME-BY-GAME

2016 <b>DE</b>	NVER (7-3)			REC	EIVIN	IG		SCOR	IN
Date	Opponent	P/S	No.	Yds.	Avg.	LG	TD	2pt.	Pts.
Sep 8	vs. Carolina*	P	0	0	_	_	0	. 0	0
Sep 18	vs. Indianapolis*	Р	1	20	20.0	20	0	0	0
Sep 25 at Cincinnati*		Р	0	0	_	_	0	0	0
Oct 2 at Tampa Bay*		Р	1	9	9.0	9	0	0	0
Oct 9 vs. Atlanta		Р	0	0	_	_	0	0	0
Oct 13	at San Diego	Р	1	1	1.0	1	0	0	0
Oct 24	vs. Houston*	Р	0	0	_	_	0	0	0
Oct 30	vs. San Diego*	Р	1	35	35.0	35	0	0	0
Nov 6	at Oakland	Р	1	6	6.0	6	0	0	0
Nov 13	at New Orleans*	Р	2	32	16.0	18	1	0	6
Nov 27 vs. Kansas City		Р	1	6	6.0	6t	1	0	6
Season Totals		11/0	8	109	13.6	35	2	0	12



## **DEMARYIUS THOMAS**

#### WIDE RECEIVER

6-3 • 229 • 7th Yr. • Georgia Tech

BORN: Dec. 25, 1987, in Montrose, Ga.

HIGH SCHOOL: West Laurens High School, Montrose, Ga.

Acquired: Draft #1a (22nd overall), 2010

NFL YEAR: 7th • YEAR WITH BRONCOS: 7th

NFL GAMES PLAYED/STARTED: 96/82 • POSTSEASON GP/GS: 10/10

#### THOMAS AT A GLANCE:

• A seventh-year wide receiver and three-time Pro Bowl selection who played 96 regular-season games (82 starts) and opened all 10 postseason contests for the Broncos during his first six seasons in Denver.

• Ranks first in franchise history with 44 total games with 100-plus receiving yards—a figure that ranks sec-

ond in the NFL since 2011 when he recorded his first 100-yard receiving output.

- Surpassed 1,300 receiving yards (1,304) in 2015 to join Marvin Harrison (5) and Torry Holt (4) as the only players in NFL history with four consecutive seasons totaling at least 90 receptions and 1,300 receiving yards.
- Named to his third consecutive Pro Bowl in 2014—tying for the most selections by a wide receiver in Broncos history (Rod Smith)—after setting a franchise single-season record with 1,619 receiving yards and ranking second in team annals with 111 catches on the year.
- Set a team record in 2014 for most 100-yard receiving games (10), reaching the century mark in seven consecutive contests (Games 4-10) to tie for the second-longest streak in league history.
- Combined with teammate Emmanuel Sanders (101-1,404) to record the most receiving yards (3,023) and tie for the most receptions (212) by an offensive tandem in the NFL in 2014—marking the second time a pair of Broncos teammates posted 100-plus receptions in the same season.
- Established a Broncos single-game receiving yardage record with his 226-yard performance vs. Arizona (10/5/14) to earn AFC Offensive player of the Week recognition.
- Ranked second in the NFL with 14 receiving touchdowns and fourth in the league with 1,430 yards on 92 catches in 2013 to earn his second consecutive Pro Bowl selection and Associated Press second-team All-Pro recognition.
- Combined with teammate Eric Decker to represent the most prolific receiving tandem (2,718 yds.) in the NFL in 2013.
- Selected to his first Pro Bowl following the 2012 season in which he caught 94 passes for 1,434 yards (15.3 avg.) with 10 touchdowns, ranking fourth in the league in receiving yards and posting the second-most 25+yard receptions (18) in the NFL.
- Fueled Denver's 29-23 win against Pittsburgh in the AFC Wild Card round (1/8/12) with his four-catch, 204-yard performance that included an 80-yard game-winning touchdown reception on the first play of overtime.
- Totaled eight receptions for 97 yards (12.1 avg.) with one touchdown in his NFL debut vs.
   Seattle (9/19/10) to mark the second-most catches by a Broncos rookie in his pro debut and become just the ninth player (since 1970) to record at least eight catches in their first NFL game.
- Finished his career at Georgia Tech ranked fourth in school history in receiving yards (2,339), fourth in touchdown catches (15) and seventh in receptions (120).
- Averaged nearly 20 yards per reception during his collegiate career, posting the fifth-best receiving average (19.5) for a career in Atlantic Coast Conference history.
- Selected by the Broncos in the first round (22nd overall) of the 2010 NFL Draft.

CAREER TRANSACTIONS: Signed by Denver as a draft choice 8/1/10.



2016: Thomas caught four passes for 48 yards (12.0 avg.) vs. Car. (9/8)... Led the team with five catches for 90 yards (18.0 avg.) and caught a two-point conversion vs. Ind. (9/18), moving past WR Ed McCaffrey into fourth place on the team's all-time receptions list (465)... Tallied his 33rd career 100-yard game (6-100-1 TD) at Cin. (9/25)... Posted six catches for 94 yards (15.7 avg.) with one touchdown, passing WR Lionel Taylor into third

place in the franchise's all-time receiving yardage list... Caught his 50th career touchdown and finished with five catches for 49 yards (9.8 avg.) vs. Atl. (10/9)... Caught five passes for 35 yards (7.0 avg.) at S.D. (10/13)... Caught six passes for 40 yards (6.7 avg.) with one touchdown vs. Hou. (10/24)... Hauled in five passes for 79 yards (15.8 avg.) vs. S.D. (10/30)... Reached 500 catches in his career in his 94th game at Oak. (11/6), becoming second fastest Bronco to reach that milestone (Lionel Taylor, 80 gms.)... Finished with five catches 56 yards (11.2 avg.) against the Raiders... Led the team with eight catches for 87 yards (10.9 avg.) with a 2-yard touchdown at N.O. (11/13)... Caught five passes for 60 yards (12.0 avg.) vs. K.C. (11/27).

2015: Thomas surpassed 1,300 receiving yards (105-1,304, 6 TDs) in 2015 to join Marvin Harrison (5) and Jerry Rice (4) as the only players in NFL history with four consecutive seasons totaling at least 90 receptions and 1,300 receiving yards... Started all 16 games for the fourth consecutive season... Posted seven catches for 60 yards (8.6 avg.) in Denver's three postseason contents... Moved up to fourth place all-time in club history with 6,228 career receiving yards vs. N.E. (11/29)... Tied former WR Ed McCaffrey for third place in Broncos history with his 46th career touchdown reception at Pit.(12/20)... Passed Ring of Fame WR Rod Smith for the most 100-yard receiving games (32) in team history (regular season and postseason) vs. S.D. (1/3)... Set Denver's career postseason reception record (50) and finished with four catches for 40 yards (10.0 avg.) and a two-point conversion in the team's AFC Divisional Playoff Game vs. Pit. (1/17)... Caught one pass for eight yards and drew a third-down pass interference call in the end zone on the team's final drive in Denver's Super Bowl 50 victory vs. Car. (2/7).

2014: Thomas, who was voted a captain by his teammates, started all 16 regular-season games, earning his third straight Pro Bowl selection and second consecutive All-Pro second-team nod from the Associated Press after setting a Broncos single-season record with 1,619 yards on 111 receptions (14.6 avg.) with 11 touchdowns... Set a franchise single-season record for most games with 100-plus yards receiving (10) and became just the seventh player in pro football history with 10 such games in a single year... Recorded 100 receiving yards in Games 4-10 to tie for the second-longest streak in league history and set a club record... Joined Marvin Harrison and Jerry Rice as the only players in NFL history with three consecutive 1,400-yard, 10-touchdown seasons... Joined Broncos Ring of Famer Rod Smith (2000-01, '05) as the only receivers in franchise history to be named to at least three Pro Bowls... Teamed with Emmanuel Sanders to become only the second 100-catch duo in club history (Rod Smith/Ed McCaffrey, 2000)... Combined with Sanders to record the most receiving yards (3,023) and tie for the most receptions (212) by an offensive tandem in the NFL in 2014... Caught the game-tying two-point conversion pass from quarterback Peyton Manning to force overtime at Sea. (9/21)... Set a Broncos single-game receiving yardage record with his 226 yards vs. Ari. (10/5) and was named AFC Offensive Player of the Week for his performance... Caught 11 passes for 108 yards (9.8 avg.) at Oak. (11/9) to top 1,000 yards on the year and become just the fourth player in Broncos history with three consecutive 1,000-yard receiving seasons... Caught seven passes for 103 yards (14.7 avg.) at Stl. (11/19) to represent his seventh consecutive game with at least 100 yards receiving, marking the longest streak of its kind in team history and tying for the second-longest such streak in league history... Topped the 100-reception mark for the first time in his career with seven catches for 115 yards (16.4 avg.) at Cin. (12/22)... Caught five passes for 59 yards (11.8 avg.) with one touchdown in Denver's AFC Divisional Playoff Game vs. Ind. (1/11) to tie Rod Smith for the most postseason scoring receptions in franchise history.

**2013**: Thomas started all 16 regular-season games, earning his second consecutive Pro Bowl selection and Associated Press second-team All-Pro honors after posting 92 receptions for 1,430 yards (15.5 ayg.) with 14 touchdowns... Ranked fourth in the NFL in receiving yards and second in receiving scores... Led all NFL players in receptions (28) and receiving yards (327) in the postseason in addition to collecting two touchdown catches in three playoff games... Posted his first career 10-catch game (10-94) vs. Oak. (9/23)... Recorded his first three-touchdown game at S.D. (11/10) to earn AFC Offensive Player of the Week honors... Surpassed the 1,000-yard mark for the second straight season after catching three passes for 106 yards (35.3 avg.), including a game-long 77-yard reception, at K.C. (12/1)... Hauled in a game-high eight passes (54 yds.) and opened the scoring with a 2-yard touchdown catch in the first quarter of Denver's AFC Divisional Playoff Game vs. S.D. (1/12)... Caught seven passes for a game-high 134 yards (19.1 avg.) with one touchdown in Denver's AFC Championship Game vs. N.E. (1/19)... Set a Super Bowl record with 13 receptions for 118 yards (9.1 avg.) with one touchdown in Super Bowl XLVIII vs. Sea. (2/2).

2012: Thomas started all 16 regular-season games for the first time in his career and earned his first Pro Bowl selection after finishing as the team's leading receiver with 94 catches for 1,434 yards (15.3 avg.) and 10 touchdowns... Ranked in the league's top 10 in receiving yards (4th), receptions (8th), receiving average (2nd), touchdowns (7th) and 25+yard catches (2nd)... Topped the 100-yard mark in seven games... Caught quarterback Peyton Manning's 400th career touchdown throw when he took a screen pass 71 yards to the end zone in the third quarter vs. Pit. (9/9)... Surpassed the 1,000-yard mark for the first time in his career, finishing with a game-high 82 receiving yards (4-82) with one touchdown at K.C. (11/25)... Registered his second career multiple-touchdown game with a pair of scoring catches vs. T.B. (12/2)... Topped the 100-yard mark for the sixth game of the season vs. Cle. (12/23)... Made a 17-yard touchdown catch in Denver's AFC Divisional Playoff Game vs. Bal. (1/12).

2011: Thomas played 11 regular-season games (5 starts) and ranked second on the team with 32 receptions for 551 yards (17.2 avg.) with four touchdowns... Inactive for the first five games of the year while recovering from an offseason Achilles injury and a broken thumb suffered in training camp... Started both postseason contests and totaled 10 catches for 297 yards (29.7 avg.) with one score... Set a franchise record by leading the Broncos in receiving in the season's final seven games... Posted 25 receptions for 448 yards (17.9 avg.) with three touchdowns in Denver's final five regular-season games... Fueled Denver's 29-23 win vs. Pit. (1/8)



#### THOMAS OWNS BRONCOS SINGLE-GAME RECEIVING MARKS

## MOST RECEIVING YARDS, SINGLE GAME, BRONCOS REGULAR-SEASON HISTORY Player Opponent Rec. Yds. Avq. TDs

Avg. 28.3 vs. Ari. (10/5/14 at K.C. (10/20/02) vs. K.C. (1/3/10) vs. Atl. (10/31/04) Demaryius Thomas 8 226 200 12 214 213 17.8 15.2 2. Shannon Sharpe Jabar Gaffney 14 Rod Smith ġ 208 23.1 5 Brandon Marshall at Ind. (12/13/09) 21 200 9.5 2

## MOST RECEIVING YARDS, SINGLE GAME, BRONCOS POSTSEASON HISTORY

	Player	Opponent	Rec.	Yds.	Avg.	TDs
1.	Demaryius Thomas	vs. Pit. (1/8/12)	4	204	51.Ŏ	- 1
2.	Steve Watson	vs. Pit. (12/30/84)	11	177	16.1	1
3.	Haven Moses	vs. Oak. (1/1/78)	5	168	33.6	2
4.	Shannon Sharpe	at LAA (1/9/94)	13	156	12.0	1
5.	Rod Smith .	vs. Atl. (1/31/99)	5	152	30.4	1

#### THOMAS TAKING DOWN FRANCHISE RECEIVING RECORDS

MOST REC. YDS., SINGLE SEA	SON, BRON	COS HISTORY	MOST RECEPTIONS, SINGLE SEASON, BRONCOS HISTOI									
Plaver	Year	No.	Plaver	Year	No.							
1. Demaryius Thomas	2014	1,619	Rod Smith	2000	113							
2. Rod Smith	2000	1,602	2. Demaryius Thomas	2014	111							
3. Brandon Lloyd	2010	1,448	3. Demaryius Thomas	2015	105							
4. Demaryius Thomas	2012	1,434	4. Brandon Marshall	2008	104							
5. Demaryius Thomas	2013	1,430	5. Brandon Marshall	2007	102							

in the AFC Wild Card Game when he caught an 80-yard touchdown on the first play of overtime (longest overtime scoring play in NFL postseason history)... Totaled four receptions for 204 yards against the Steelers to mark the most receiving yards by a Bronco in playoff history and the second-highest receiving average (51.0) in a single game in NFL annals.

**2010**: Selected by Denver in the first round (22nd overall) of the 2010 NFL Draft, Thomas played 10 games (2 starts) and totaled 22 receptions for 283 yards (12.9 avg.) with two touchdowns to go along with 16 kick-off returns for 398 yards (24.9 avg.)... Missed Denver's season opener at Jac. (9/12) with a foot injury that sidelined him the entire preseason... Recorded eight receptions for 97 yards (12.1 avg.) with one touchdown vs. Sea. (9/19) in his NFL debut to mark the second-most catches by a Broncos rookie in his pro debut and become just the ninth player in league history (since 1970) to record at least eight catches in his first NFL game... Caught a 17-yard touchdown over All-Pro cornerback Darrelle Revis vs. NYJ (10/17)... Inactive in Games 11-15 due to an ankle injury.

<u>COLLEGE</u>: Thomas played 39 games (36 starts) at Georgia Tech, where finished his career ranked fourth in school history in receiving yards (2,339), fourth in touchdown catches (15) and seventh in receptions (120)... Averaged nearly 20 yards per reception during his career, posting the fifth-best receiving average (19.5) in Atlantic Coast Conference history... Earned third-team All-America honors from the Associated Press and first-team All-ACC accolades as a senior in 2009 after ranking second in the nation with a school-record 25.1-yard average on 46 catches for 1,154 yards, which ranked second all-time in Georgia Tech annals.

PERSONAL: Thomas attended West Laurens High School in Montrose, Ga., where he was a first-team Class AA all-state selection by the Atlanta Journal Constitution and a two-time all-region and All-Heart of Georgia choice... Caught 56 passes for 756 yards (13.5 avg.) with seven touchdowns as a senior... Played on the school's state championship basketball team... First name is pronounced duh-MARE-ee-us... Demaryius Thomas was born on Dec. 25. 1987. in Montrose. Ga.

THOMAS' REGULAR SEASON RECORD																			
			RECEIVING							KICKOFF RETURNS					SCORING				
Year	Club	G	S	No.	Yds.	Avg.	LG	TD	No.	Yds.	Avg.	LG	TD	TD	TDr	TDp	<b>TDrt</b>	2pt	Pts.
2010	Denver	10	2	22	283	12.9	31	2	16	398	24.9	65	0	2	0	2	0	0	12
2011	Denver	11	5	32	551	17.2	47	4	0	0	0.0	_	0	4	0	4	0	0	24
2012	Denver	16	16	94	1,434	15.3	71t	10	0	0	0.0	_	0	10	0	10	0	0	60
2013	Denver	16	16	92	1,430	15.5	78t	14	0	0	0.0	_	0	14	0	14	0	0	84
2014	Denver	16	16	111	1,619	14.6	86t	11	0	0	0.0	_	0	11	0	11	0	1	66
2015	Denver	16	16	105	1,304	12.4	48t	6	0	0	0.0	_	0	6	0	6	0	0	36
2016	Denver	11	11	60	738	12.3	55t	5	0	0	0.0	_	0	5	0	5	0	1	32
CAREE	R TOTALS	96	82	516	7,359	14.3	86t	52	16	398	24.9	65	0	52	0	52	0	2	316

ADDITIONAL STATISTICS: Rushing — 2010 (2-1, 0.5 avg., 1 LG), 2011 (1 for 5), TOTAL (3-6, 2.0 avg., 5 LG). Special-teams tackles — 2010 (3), TOTAL (3). Miscellaneous tackles — 2010 (2), 2013 (2), 2015 (2), TOTAL (6). Fumbles — 2010 (1 FR), TOTAL (1 FR).

	THOMAS' POSTSEASON RECORD																		
	RECEIVING KICKOFF RETURNS SCORING																		
Year	Club	G	S	No.	Yds.	Avg.	LG	TD	No. Y	ds.	Avg.	LG	TD	TD	TDr	TDp	<b>TDrt</b>	2pt	Pts.
2011	Denver	2	2	10	297	29.7	80t	1	0	0	0.0	_	0	- 1	0	1	0	0	6
2012	Denver	1	1	3	37	12.3	17t	1	0	0	0.0	_	0	- 1	0	1	0	0	6
2013	Denver	3	3	28	306	10.9	30	3	0	0	0.0	_	0	- 1	0	1	0	0	6
2014	Denver	1	1	5	59	11.8	24	1	0	0	0.0	_	0	- 1	0	1	0	0	6
2015	Denver	3	3	7	60	8.6	15	0	0	0	0.0	_	0	0	0	0	0	1	2
CARF	R TOTALS	10	10	53	759	14.3	8Nt	6	n	n	0.0	_	Π	3	Π	3	n	- 1	26



#### THOMAS' SINGLE-GAME HIGHS

(Postseason in parentheses)

Receptions — 11 at Oakland, 11/9/14 (13\* vs. Seattle, 2/2/14). Receiving yards — 226^ vs. Arizona, 10/5/14 (204^ vs. Pittsburgh, 1/8/12). Longest reception — 86t vs. Arizona, 10/5/14 (80t vs. Pittsburgh, 1/8/12). Receiving touchdowns — 3^, twice, last vs. Miami, 11/23/14 (1, six times, last vs. Indianapolis, 1/11/15). Consecutive games with 100 receiving yards — 7^, Games 4-10, 2014 (2, 1/19/14-2/2/14). Kick returns — 5 at San Francisco (London), 10/31/10 (none). Kick return yards — 144 at Tennessee, 10/3/10 (none). Longest kick return — 65 at Tennessee, 10/3/10 (none).


\*Super Bowl Record; \*Broncos Record

#### THOMAS' 100-YARD RECEIVING GAMES (33: INCLUDES 3 POSTSEASON)

\*denotes win (Thomas' teams are 27-6, including postseason, when he records 100 or more yards receiving in a game.)

#### **DEMARYIUS THOMAS' 2016 GAME-BY-GAME**

2016 DE	ENVER (7-4)			REC	EIVIN	1G		SCOR	ING
Date	Opponent	P/S	No.	Yds.	Avg.	LG	TD	2pt.	Pts.
Sep 8	vs. Carolina*	S	4	48	12.0	23	0	0	0
Sep 18	vs. Indianapolis*	S	5	90	18.0	44	0	1	2
Sep 25	at Cincinnati*	S	6	100	16.7	55t	1	0	6
Oct 2	at Tampa Bay*	S	6	94	15.7	31	1	0	6
Oct 9	vs. Atlanta	S	5	49	9.8	14	1	0	6
Oct 13	at San Diego	S	5	35	7.0	11	0	0	0
Oct 24	vs. Houston*	S	6	40	6.7	11	1	0	6
Oct 30	vs. San Diego*	S	5	79	15.8	40	0	0	0
Nov 6	at Oakland	S	5	56	11.2	23	0	0	0
Nov 13	at New Orleans*	S	8	87	10.9	18	1	0	6
Nov 27	vs. Kansas City	S	5	60	12.0	24	0	0	0
Season T	otals	11/11	60	738	12.3	55t	5	1	32



## JUWAN THOMPSON

RUNNING BACK

**5-11 • 225 • 3**RD **Y**R. • **D**UKE **B**ORN: May 13, 1992, in Atlanta

HIGH SCHOOL: Woodward Academy, Atlanta Acquired: College Free Agent, 2014

NFL YEAR: 3rd • YEAR WITH BRONCOS: 3rd

NFL GAMES PLAYED/STARTED: 33/1



#### THOMPSON AT A GLANCE:

- A third-year running back who played 33 regular-season games (1 start) for Denver during his first three NFL seasons, rushing for 321 yards and four touchdowns on 73 carries (4.4 avg.).
- Became the first undrafted rookie since 2006 to record multiple rushing touchdowns in a game with his two-touchdown performance against San Diego on Oct. 23, 2014.
- Appeared in 49 career games (24 starts) for Duke University and totaled 274 rushes for 1,244 yards (4.5 avg.) with nine touchdowns.
- Played all 14 games (4 starts) as a senior for the Blue Devils in 2013 and recorded 355 rushing yards on 64 attempts (5.4 avg.) with one touchdown.
- Entered the NFL with Denver as a college free agent on May 12, 2014.

<u>CAREER TRANSACTIONS:</u> Signed by Denver as a college free agent 5/12/14; Waived by Denver 9/3/16; Signed by Denver (practice squad) 9/4/16; Signed by Denver 10/29/16.



**2016:** Thompson spent the first seven weeks of the season on the team's practice squad before being singed to the active roster on Oct. 29... Rushed for a 1-yard touchdown vs. S.D. (10/30)... Saw action on special teams at Oak. (11/6)... Was inactive at N.O. (11/13)... Played special teams vs. K.C. (11/27).

**2015**: Thompson saw action in 15 regular-season games and carried 18 times for 48 yards (2.7 avg.) in addition to catching six passes for 51 yards (8.5 avg.)... Was inactive for all three of Denver's postseason contests... Carried three times for 11 yards (3.7 avg.) before leaving the game in the second quarter with a neck injury at Det. (9/27)... Rushed a season-high eight times for 27 yards (3.4 avg.) and caught one pass for 14 yards at S.D. (12/6).

**2014.** Thompson, who entered the NFL with Denver as a college free agent, played 15 regular-season games and totaled 272 yards on 54 carries (5.0 avg.) with three touchdowns... Recorded his first career rushing touchdown in the fourth quarter vs. Ari. (10/5)... Notched the first multiple-touchdown game of his career vs. S.D. (10/23) to become the NFL's first undrafted rookie to accomplish that feat since 2006... Posted a careerhigh 10 carries for 39 yards (3.9 avg.) at K.C. (11/30)... Led the team with a personal-best 63 yards on four carries (15.8 avg.) vs. Buf. (12/7)... Made his first career start at fullback vs. Cin. (12/28).

**COLLEGE:** Thompson appeared in 49 career games (24 starts) for Duke University and totaled 274 rushes for 1,244 yards (4.5 avg.) with nine touchdowns... Added 56 receptions for 397 yards (7.1 avg.) with three scores and 15 kickoff returns for 326 yards (21.7 avg.)... Totaled career highs in rushing attempts (110), rushing yards (457) and rushing touchdowns (7) during his sophomore campaign in 2011 and was named the recipient of the school's Bob Pascal Award as the Most Outstanding Offensive Back.

PERSONAL: Thompson attended Woodward Academy in Atlanta, where he rushed for 1,622 yards and 22 touchdowns as a senior to earn honorable mention all-state honors... Majored in sociology with a minor in education at Duke... Juwan Thompson was born on May 13, 1992, in Atlanta.

		T	101	MPS	ON	'S F	3E	GUI	LAR	SE	AS	01	1 K	EC	ORI	D			
	RUSHING RECEIVING SCORING																		
Year	Club	G	S	No.	Yds.	Avg.	LG	TD	No.	Yds.	Avg.	LG	TD	TD	TDr	TDp	TDrt	2pt	Pts.
2014	Denver	15	0	54	272	5.0	47	3	4	25	6.3	14	0	3	3	Ö	0	0	18
2015	Denver	15	1	18	48	2.7	12	0	6	51	8.5	16	0	0	0	0	0	0	0
2016	Denver	3	0	1	1	1.0	- 1	1	0	0	_	_	0	1	- 1	0	0	0	6
CARFFE	R TOTALS	33	- 1	73	321	4.4	47	4	10	76	7.6	16	0	4	4	n	0	0	24

ADDITIONAL STATISTICS: Special teams tackles — 2015 (1), TOTAL (1).



## JUWAN THOMPSON'S 2016 GAME-BY-GAME

2016 DE	ENVER (7-4)			RU	SHIN	G			REC	EIVI	:	SCORING		
Date	Opponent	P/S	No.	Yds.	Avg.	LG	TD	No.	Yds.	Avg.	LG	TD	2pt.	Pts.
	••		9	SIGNED	BY DEN	VER OF	F PRA	CTICE S	QUAD (	OCT. 29	)		•	
Oct 30	vs. San Diego*	Р	1	1	1.0	1t	1	0	0	_	´ —	0	0	6
Nov 6	at Oakland	Р	0	0	_	_	0	0	0	_	_	0	0	0
Nov 13	at New Orleans*					IN	IACTIV	Ε						
Nov 27	vs. Kansas City	Р	0	0	_	_	0	0	0	_	_	0	0	0
Season	Totals	3/0	1	1	1.0	1t	1	0	0	_	_	0	0	6



## **BILLY TURNER**

/ (

GUARD

6-5 • 310 • 3rd Yr. • North Dakota State

BORN: Oct. 17, 1991, in Shoreview, Minn.

HIGH SCHOOL: Mounds View High School, Arden Hills, Minn.

Acquired: Waivers (Bal.), 2016

NFL Year: 3rd • Year with Broncos: 1st

NFL GAMES PLAYED/STARTED: 20/14

#### **TURNER AT A GLANCE:**

- A third-year offensive lineman who has appeared in 20 games (14 starts) with Miami (2014-16), Baltimore (2016) and Denver (2016).
- Was a member of three FCS national championship teams at North Dakota State University after opening 56-of-57 games played while earning FCS All-American honors as a junior and senior.
- Assigned to the Broncos via waivers from Baltimore on Oct. 17, 2016.
- Selected by the Dolphins in the third round (67th overall) of the 2016 NFL Draft.

CAREER TRANSACTIONS: Signed by Miami as a draft choice 7/23/14; Waived by Miami 10/11/16; Claimed off waivers by Baltimore 10/12/16; Waived by Baltimore 10/15/16; Claimed off waivers by Denver 10/17/16.



2016: Turner appeared in five games (1 start at LG; 1 start at LT) for Miami before being waived on Oct. 11... Was claimed off waivers by Baltimore before being waived prior to Week 6 on Oct. 15... Claimed off waivers by Denver on Oct. 17... Was inactive vs. Hou. (10/24), vs. S.D. (10/30), at Oak. (11/6), at N.O. (11/13) and vs. K.C. (11/27).

2015: Turner opened 12 consecutive games (Week 6-17) at right guard for Miami... Made his first NFL start at Ten. (10/18)... Was a gameday inactive from Weeks 2-5.


**2014**: Selected by the Dolphins in the third round (67th overall) of the 2014 NFL Draft, Turner appeared in the final two games of his rookie season... Made his NFL debut vs. Min. (12/21)... Was a gameday inactive for the first 14 games of the season.

<u>COLLEGE:</u> Turner started 56-of-57 games played at North Dakota State University... Was a member of three FCS national championship teams and was named an FCS All-American and to the All-Missouri Valley Conference first team as a junior and senior... Opened 44 consecutive games at left tackle after starting his first 12 collegiate games at right tackle.

PERSONAL: Turner attended Mounds View High School in Arden Hills, Minn., where he was an all-state lineman... Helped his high school to a 26-8 record and three state playoff appearances... Landed honors on the St. Paul Pioneer Press' all-state, Minneapolis Star Tribune all-metro, metro all-star and all-conference first teams... Father, Maurice Turner, played four seasons with Minnesota (1984-85), Green Bay (1985) and the New York Jets (1987)... Brother, Bryan Kehl Line, played six seasons with New York Giants (2008-10), St. Louis (2010-11), Kansas City (2012) and Washington (2012-13)... Turner was born on Oct. 17, 1991, in Shoreview, Minn.

#### **TURNER'S REGULAR SEASON RECORD**

Year	Club	G	S
2014	Miami	2	0
2015	Miami	13	12
2016	Mia./Bal./Den.	5	2
CARE	FR TOTALS	20	14



## T.J. WARD

43

SAFETY

5-11 • 200 • 7th Yr. • OREGON

BORN: Dec. 12, 1986, in San Francisco

High School: De La Salle High School: Con

HIGH SCHOOL: De La Salle High School, Concord, Calif.

AcquireD: Unrestricted Free Agent (Cleveland), 2014

NFL YEAR: 7th • YEAR WITH BRONCOS: 2nd

NFL GAMES PLAYED/STARTED: 92/92 • POSTSEASON GP/GS: 4/4

#### **WARD AT A GLANCE:**

 A seventh-year safety and two-time Pro Bowl selection who started all 92 career regular-season games and four postseason contests played for Cleveland (2010-13) and Denver (2014-16) during his first six NFL seasons.

• Totaled 544 tackles (419 solo), eight interceptions (211 yds.), 8.5 sacks (78 yds.), 45 passes defensed, 10 forced fumbles and three fumble recoveries in his career.

43's TROPHY CASE

**Pro Bowls (2)** . . . . . . . . . 2013-14 **All-Pro (Second Team) (1)** . . . . . 2013

- Accumulated the fourth most tackles for a loss (20) by a defensive back in the NFL from 2013-16, while earning consecutive Pro Bowl nods in 2013 and '14.
- Started all 12 regular-season games played for Denver in 2015, finishing with 61 tackles (50 solo), two sacks (18 yds.), two forced fumbles and six passes defensed.
- Voted to his second consecutive Pro Bowl after finishing with 74 tackles (60 solo), two sacks (23 yds.), two interceptions (55 yds.) and six passes defensed in his first year with Denver in 2014.
- Earned second-team All-Pro recognition by the Associated Press in 2013 and was selected to his first Pro Bowl after recording a career-high 129 tackles (96 solo) for the Browns.
- Voted by his teammates as Cleveland's recipient of the 2013 Ed Block Courage Award after overcoming a knee injury in 2012 to start all 16 games the following year.
- Led all NFL rookies with 105 tackles in 2010 and became the first Browns rookie in 18 years to start all 16 games for the club.
- Appeared in 37 career games at the University of Oregon and totaled 190 tackles and three interceptions after entering the program as a walk-on.
- Joined the Broncos as an unrestricted free agent (Cleveland) on March 12, 2014.
- Selected by Cleveland in the second round (38th overall) of the 2010 NFL Draft.

CAREER TRANSACTIONS: Signed by Cleveland as a draft choice 7/26/10; Signed by Denver as an unrestricted free agent 3/12/14.



2016: Ward notched five solo tackles and one pass defensed vs. Car. (9/8)... Led the team with eight solo tackles and had one pass defensed vs. Ind. (9/18)... Registered two solo stops and one pass defensed at Cin. (9/25)... Recorded four tackles (3 solo), one forced fumble and one pass defensed at T.B. (10/2)... Led the team with eight tackles (6 solo), one forced fumble and one fumble recovery vs. Atl. (10/9)... Paced the team with seven solo tackles at S.D. (10/13)... Led the team with eight tackles (4 solo) and added two passes defensed and one forced fumble vs. Hou. (10/24)... Notched a game-high 10 tackles (7 solo) and added one sack (8 yds.), one interception (23 yds.) and one pass defensed vs. S.D. (10/30)... Tallied eight solo tackles at Oak. (11/6)... Posted six tackles (3 solo) and recovered a fourth-quarter fumble at N.O. (11/13)... Registered three solo tackles vs. K.C. (11/27).

2015; Ward stared all 12 regular-season games played, totaling 61 tackles (50 solo), two sacks (18 yds.), two forced fumbles and six passes defensed... Totaled 17 tackles, one interception (-3 yds.), one pass defensed

# WARD A FORCE IN THE BACKFIELD MOST TACKLES FOR LOSS BY A DEFENSIVE BACK, NFL, 2013-16

#### Sk. Stuff TFL Player Tyrann Mathieu, Ari. 3.0 22.0 2. T.J. McDonald, L.A. 5.0 14 21.0 Reshad Jones, Mia. 5.0 14 21.0 4. T.J. Ward, Cle./Den. 6.5 14.5 20.0 Malcolm Jenkins N.O./Phi. Tony Jefferson, Ari. 5.0 13.5 18.0

and one fumble recovery in Denver's three postseason contests... Posted nine tackles (4 solo) and one pass defensed at Det. (9/27)... Sacked Vikings QB Teddy Bridgewater twice for 18 yards, including a strip-sack of the Vikings quarterback with 0:35 remaining to seal the Broncos' victory vs. Min. (10/4)... Was inactive for Games 12-14 with an ankle injury... Tallied four solo tackles in Denver's AFC Divisional Playoff Game vs. Pit. (1/17)... Totaled six tackles (1 solo) in Denver's AFC Championship Game vs. N.E. (1/24)... Posted seven tackles (4 solo), one interception (-3 yds.) and one fumble recovery in Denver's Super Bowl 50 victory vs. Car. (2/7).

2014: Ward started 15 regular-season games and earned his second consecutive Pro Bowl selection after totaling 74 tackles (60 solo), two sacks (23 yds.), two interceptions (55 yds.) and six passes defensed... Participated in the second-most defensive snaps (1,002) for the Broncos... Sacked quarterback Russell Wilson for a loss of 10 yards and tackled running back Marshawn Lynch in the end zone for a safety at Sea. (9/21)... Recorded a team-high eight solo tackles at N.E. (11/2)... Made his first interception as a Bronco at Oak. (11/9) ... Picked off quarterback Ryan Tannehill with 3:45 remaining in the fourth quarter vs. Mia. (11/23) and returned it 37 yards to the Miami 8-yard line to set up Denver's game-winning touchdown... Registered his second sack of the year in the first quarter at K.C. (11/30) to become the first Broncos safety since Brian Dawkins in 2011 to post multiple sacks in a season... Surpassed 400 career defensive stops with his six-tackle performance at S.D. (12/14)... Led the Broncos with a season-high nine tackles (5 solo) at Cin. (12/22) before leaving the game with a neck injury that held him out of the regular-season finale vs. Oak. (12/28)... Made his first career postseason appearance in Denver's AFC Divisional Playoff Game vs. Ind. (1/11) and totaled two solo tackles and two passes defensed.

2013: Ward was named to his first Pro Bowl and received second-team All-Pro honors from the Associated Press after starting all 16 games for the Browns and totaling a career-high 129 tackles (96 solo), two interceptions (57 yds.), two sacks (12 yds.), nine passes defensed and one fumble recovery... Led all NFL defensive backs with 10 tackles for a loss, according to press box totals... Scored two defensive touchdowns—on a 44-yard interception return vs. Buf. (10/3) and a 51-yard fumble return vs. Chi. (12/15)... Recorded double-digit tackle totals on five occasions, including a personal-best 13 defensive stops (10 solo) at G.B. (10/20)... Voted by his teammates as the recipient of the Ed Block Courage Award for recovering from a knee injury sustained in 2012.

**2012**: Ward started all 14 games played for Cleveland and registered 68 tackles (50 solo), one interception (37 yds.), one sack (10 yds.), four passes defensed and a career-best three forced fumbles... Forced two fumbles in the Browns' 20-14 win vs. Pit. (11/25)... Missed the Browns' final two games after being placed on injured reserve (knee) on Dec. 18.

**2011:** Ward opened the Browns' first eight games and totaled 38 tackles (27 solo), one sack (7 yds.), three passes defensed and one forced fumble... Inactive for six games before being placed on injured reserve (foot) on Dec. 22.

2010: Selected by Cleveland in the second round (38th overall) of the 2010 NFL Draft, Ward opened all 16 games for the club and led all league rookies with a team-best 105 tackles (80 solo) to go along with two interceptions (39 yds.), 10 passes defensed and one forced fumble... Added a team-high 18 special-team stops... Became the first Browns rookie defensive back to start all 16 games since Antonio Langham in 1994.

**COLLEGE:** Ward began his collegiate career at the University of Oregon as a walk-on before earning a scholarship and going on to play in 37 career games for the Ducks... Totaled 190 tackles, three interceptions and one sack during his four seasons in Eugene... Led Oregon with 101 tackles as a junior in 2008 to earn honorable mention All-Pacific-10 Conference recognition.

PERSONAL: Ward attended De La Salle High School in Concord, Calif., where he contributed as a reserve defensive back on three consecutive national championship squads (2001-03) before injuring his knee during the preseason in 2004 and missing his entire senior campaign... Was a prep teammate of Broncos Offensive Assistant/Quarterbacks Brian Callahan... His father, Terrell, played defensive back at San Diego State and was drafted by Philadelphia in the seventh round (188th overall) in 1980... His younger brother, Terron, played running back at Oregon State University from 2011-14... Established the T.J. Ward Foundation, which focuses on education, family values and community service... Participated in the annual Drive for Life, the largest single community blood drive in Colorado... Terrell Ray Williams Ward Jr. was born on Dec. 12. 1986. in San Francisco.

WARD'S REGULAR SEASON RECORD														
Year Club	G	S	UT	Α	TT	S-Yds.	I-Yds.	PD	FF	FR	TD-Int.	TD-FR	S	Pts.
2010 Cleveland	16	16	80	25	105	0-0	2-39	10	1	0	0	0	0	0
2011 Cleveland	8	8	27	11	38	1-7	0-0	3	1	0	0	0	0	0
2012 Cleveland	14	14	50	18	68	1-10	1-37	4	3	0	0	0	0	0
2013 Cleveland	16	16	96	33	129	1.5-12	2-57	9	0	1	1	1	0	12
2014 Denver	15	15	60	14	74	2-23	2-55	6	0	0	0	0	0	0
2015 Denver	12	12	50	11	61	2-18	0-0	6	2	0	0	0	0	0
2016 Denver	11	11	56	13	69	1-8	1-23	7	3	2	0	0	0	0
CAREER TOTALS	92	92	419	125	544	8.5-78	8-211	45	10	3	1	1	Ó	12
<b>BRONCOS TOTAL</b>	38	38	164	38	204	5-49	3-78	18	5	2	0	0	0	0

ADDITIONAL STATISTICS: Special-teams tackles — 2010 (18), 2011 (1), TOTAL (19). Returned a fumble 51 yards for a TD vs. Chicago, 12/15/13. Blocked a field goal vs. Atlanta, 10/10/10.

		,	WAF	D'S	PO	STSE	ASON	I RE	CO	RD				
Year Club	G	S	UT	Α	TT	S-Yds.	I-Yds.	PD	FF	FR	TD-Int.	TD-FR	S	Pts.
2014 Denver	1	1	2	0	2	0-0	0-0	2	0	0	0	0	0	0
2015 Denver	3	3	9	8	17	0-0	13	1	0	1	0	0	0	0
CAREER TOTALS	4	4	- 11	8	19	0-0	13	3	0	- 1	0	0	0	0



#### WARD'S SINGLE-GAME HIGHS

(Postseason in parentheses)

 $\begin{array}{l} \textbf{Tackles} - 13 \text{ at Green Bay, } 10/20/13 \text{ (6 vs. New England, } 1/24/16). \textbf{Interceptions} - 2 \text{ at Jacksonville, } 11/21/10 \text{ (1 vs. Carolina, } 2/7/16). \textbf{Interception return yards} - 44 \text{ vs. Buffalo, } 10/3/13 \text{ (-3 vs. Carolina, } 2/7/16). \textbf{Passes Defensed} - 2, \text{ eight times, last vs. Houston, } 10/24/16 \text{ (2 vs. Indianapolis, } 1/11/15). \textbf{Sacks} - 2 \text{ vs. Minnesota, } 10/4/15 \text{ (none).} \end{array}$ 

#### T.J. WARD'S 2016 GAME-BY-GAME

2016 <b>D</b>	ENVER (7-4)		T/	ACKLE	S						
Date	Opponent	P/S	UT	Α	TT	S-Yds.	I-Yds.	PD	FF	FR	
Sep 8	vs. Carolina*	S	5	0	5	0-0	0-0	1	0	0	
Sep 18	vs. Indianapolis*	S	8	0	8	0-0	0-0	1	0	0	
Sep 25	at Cincinnati*	S	2	0	2	0-0	0-0	1	0	0	
Oct 2	at Tampa Bay*	S	3	1	4	0-0	0-0	1	1	0	
Oct 9	vs. Atlanta	S	6	2	8	0-0	0-0	0	1	1	
Oct 13	at San Diego	S	7	0	7	0-0	0-0	0	0	0	
Oct 24	vs. Houston*	S	4	4	8	0-0	0-0	2	1	0	
Oct 30	vs. San Diego*	S	7	3	10	1-8	1-23	1	0	0	
Nov 6	at Oakland	S	8	0	8	0-0	0-0	0	0	0	
Nov 13	at New Orleans*	S	3	3	6	0-0	0-0	0	0	1	
Nov 27	vs. Kansas City	S	3	0	3	0-0	0-0	0	0	0	
Preseas	on Totals	11/11	56	13	69	1-8	1-23	7	3	2	



## DEMARCUS WARE

#### **OUTSIDE LINEBACKER**

94's TROPHY CASE

NFL All-Decade Team...... 2000s

**Pro Bowls (9)** ......2006-12, 14-15

All-Pro (First Team) (4) . . 2007-09, '11

All-Pro (Second Team) (3) . . 2006. 10. 12

6-4 • 258 • 12TH YR. • TROY

BORN: July 31, 1982, in Auburn, Ala. HIGH SCHOOL: Auburn (Ala.) High School

Acquired: Free Agent, 2014

NFL YEAR: 12th . YEAR WITH BRONCOS: 3rd

NFL Games Played/Started: 174/169 • Postseason GP/GS: 8/8



#### WARE AT A GLANCE:

· A 12th-year outside linebacker and member of the 2000s NFL All-Decade Team who ranks second among active players and 8th all-time with 137.5 career sacks.

- Farned his eighth and ninth Pro Bowl nods in his first two seasons with the Broncos (2014-15) to give him the most selections by an active NFL defensive player.
- Registered double-digit sack totals in eight of his 11 seasons, including league-leading marks in 2008 (20.0)

and 2010 (15.5)—one of five players in NFL history (since 1982) to lead the league in sacks on multiple occasions.

- Ranks second in NFL history with a sack rate of 0.81/game during his career, trailing only Pro Football Hall of Fame defensive end Reggie White (0.85/game) among players appearing in at least 100 games.
- Owns 33 career multi-sack games, including eight contests with three sacks and one game with a career-best four sacks (at Philadelphia, 10/30/11).
- Forced 35 fumbles, including 29 strip-sacks, during his career to rank tied for third in the NFL since he entered the league in 2005.
- Spent his first nine NFL seasons (2005-13) in Dallas and was selected to start in seven Pro Bowls as a Cowboy in addition to being named first-or second-team All-Pro by the Associated Press on seven occasions.
- · Recorded a career-best 20 quarterback takedowns in 2008 (seventh most for a single season at that time) to earn NFC Defensive Player of the Year honor's from the KC Committee of 101 as well as NFL Alumni Pass Rusher of the Year recognition.
- Posted a sack in 10 consecutive games (2007-08) to tie Broncos Ring of Famer Simon Fletcher for the longest sack streak in league history since the statistic became official in 1982.
- Played outside linebacker in the Cowboys' 3-4 base defense during his first eight seasons and was chosen as the only two-time winner of the Dick Butkus Award (2008, '11), given to the top linebacker at the high school, collegiate and professional levels of football.
- Named NFC Defensive Player of the Week on four occasions: (Week 16 2005; Week 15 -2008; Week 15 - 2009; Week 3 - 2010).
- Named AFC Defensive Player of the Month on one occasion: (September, 2015)
- Totaled 201 tackles, 27.5 sacks, 58 tackles for a loss and nine forced fumbles during his collegiate career at Troy University, earning Sun Belt Conference Defensive Player of the Year honors as a senior in 2007 after leading the Trojans to their first-ever bowl appearance.
- Joined the Broncos as a free agent on March 12, 2014.
- Selected by Dallas in the first round (11th overall) of the 2005 NFL Draft.

CAREER TRANSACTIONS: Signed by Dallas as a draft choice 7/30/05: Released by Dallas 3/11/14: Signed by Denver 3/12/14.



2016: Ware posted three tackles (2 solo) and 1.5 sacks (9.5 yds.) vs. Car. (9/8)... Tallied 0.5 sack (3.5 yds.) before leaving with a forearm injury vs. Ind. (9/18)... Was inactive at Cin. (9/25), at T.B. (10/2), vs. Atl. (10/9), at S.D. (10/13) and vs. Hou. (10/24)... Had one pass defensed vs. S.D. (10/30)... Notched one solo tackle at Oak. (11/6)... Hit quarterback Drew Brees at N.O. (11/13)... Recorded three tackles (2 solo) and one sack (4 yds.) vs. K.C. (11/27).

2015: Ware, who was named a team captain prior to the season by his Broncos teammates, was selected to

94



#### WARE AMONG NFL'S ALL-TIME SACK LEADERS **MOST SACKS IN NFL HISTORY (SINCE 1982)** Player No. Player No. 200.0 1 Bruce Smith Jared Allen 136.0 Reggie White 198 0 2 12. John Abraham 133.5 3. Kevin Greene 160.0 13. Leslie O'Neal 132.5 Chris Doleman 150.5 Lawrence Taylor 132.5 5. Michael Strahan 141.5 15. Rickey Jackson 128.0 Derrick Thomas Julius Peppers\* 140.5 16. 126.5 Dwight Freeney' 122 5 Jason Taylor 139 5 17 8 John Randle 137.5 18. Simeon Rice 122.0 19. Richard Dent 137.5 Clyde Simmons 121.5

20

Robert Mathis\*

121.0

his ninth career Pro Bowl... Finished the season with 25 tackles (18 solo), 7.5 sacks (57.5 yds.), one forced fumble and one fumble recovery in 11 regular-season games (10 starts)... Posted 10 tackles (5 solo), 3.5 sacks (40 yds.), one fumble recovery and 12 quarterback hits in three postseason contests en route to his first career Super Bowl victory... Notched his 32nd career multi-sack game with 1.5 quarterback takedowns (9.5 yds.) at Det. (9/27)... Named AFC Defensive Player of the Month for September—the first conference player of the month award in his career—after leading the league's top-ranked defense by posting 10 tackles (8 solo) and 3.5 sacks (22.5 yds.)... Notched one sack (13 yds.) for the fourth consecutive game vs. Min. (10/4)... Strip-sacked Packers QB Aaron Rodgers (10 yds.), which resulted in a safety vs. G.B. (11/2)—his NFL record 33nd appearance on *Sunday Night Football*... Was inactive for five games with a back injury... Recovered the game-winning fumble in overtime vs. Cin. (12/28)... Recovered a fourth-quarter fumble that led to Denver's game-winning drive and sacked Steelers QB Ben Roethlisberger (13 yds.) on fourth down in the fourth quarter in Denver's AFC Divisional Playoff Game vs. Pit. (1/17)... Punched a ticket to his first career Super Bowl after posting two tackles, 0.5 sacks (3 yds.) and seven quarterback hits in Denver's AFC Championship Game vs. N.E. (1/24)... Tallied five tackles (3 solo), two sacks (24 yds.) and four quarterback hits in Denver's Super Bowl 50 victory vs. Car. (2/7).

\*active player

**DeMarcus Ware\*** 

2014: Ware, who was named a team captain prior to the season by his Broncos teammates, played all 16 games (15 starts) for the ninth time in his career and earned his eighth Pro Bowl selection after totaling 41 tackles (34 solo), 10 sacks (56.5 yds.), one interception (3 yds.), one pass defensed and two forced fumbles... Tied for the most Pro Bowl selections (8) among active NFL defensive players... Posted his eighth career season with 10 or more sacks... Recorded 1.5 sacks (4.5 yds.) in his Broncos debut vs. Ind. (9/7)... Totaled three sacks (26 yds.) vs. S.F. (10/19) to pass Simeon Rice into 15th place on the NFL's all-time list with 123 career quarterback takedowns... Notched his eighth sack of the season at N.E. (11/2), joining LB Von Milter to represent just the eighth pair of teammates since 1982 to post at least eight sacks apiece through a season's first eight games... Posted his 127th career sack at K.C. (11/30) to pass Chiefs great Derrick Thomas for the 14th-most sacks in NFL history.

- 2013: Ware started all 13 games played for the Cowboys and totaled 36 tackles (24 solo), six sacks (40 yds.), one interception, two passes defensed and one fumble recovery after making the switch from outside linebacker to defensive end... Missed Games 7-9 with a quad injury, snapping his streak of 134 consecutive regular-season games played to begin his career.
- 2012: Ware opened all 16 games and recorded 72 tackles (48 solo), 11.5 sacks (64 yds.) and five forced fumbles... Earned his seventh straight Pro Bowl selection... Posted two sacks at N.Y. Giants (9/5) in his 113th game to give him 101.5 for his career, making him the second-fastest player (Reggie White, 96 games) to reach 100 sacks... Set a career high with 13 tackles (8 solo) at Sea. (9/16) and matched that total four games later at Car. (10/21)... Registered his 107th career sack vs. NYG (10/28) to become Dallas' all-time sack leader.
- **2011:** Ware earned his sixth consecutive Pro Bowl selection and fourth career first-team All-Pro recognition from the Associated Press after opening all 16 games and tallying 67 tackles (51 solo), 19.5 sacks (125 yds.), three passes defensed and two forced fumbles... Contributed a career-best four sacks (23 yds.) and a forced fumble at Phi. (10/30).
- **2010**: Ware was named to his fifth career Pro Bowl after starting all 16 games for the Cowboys and leading the NFL with 15.5 sacks (105 yds.) to go along with 108 tackles (64 solo), one pass defensed, two forced fumbles and two fumble recoveries... Posted three sacks at Hou. (9/26) to earn his fourth career NFC Defensive Player of the Week honor... Registered his second three-sack performance of the season at Phi. (1/2) and added a 17-yard fumble return for a touchdown.
- 2009: Ware opened 15-of-16 games played as a Pro Bowl starter and first-team Associated Press All-Pro selection, recording 92 tackles (50 solo), 11 sacks (51 yds.), two passes defensed and five forced fumbles... Opened both of Dallas' postseason games and contributed 13 tackles (6 solo), three sacks (18 yds.) and

W.	RE'S FU	RIOUS	SACK PACE											
FEWEST GAMES TO REACH 100 CAREER SACKS  MOST SACKS PER GAME (SINCE 1982 / MIN. 50 GP)  Player CP Sk Sk/C														
Player 1. Reggie White, Phi./G.B. 2. DeMarcus Ware, Dal./Den. 3. Bruce Smith, Buf. 4. Jared Allen, K.C./Min. Lawrence Taylor, MYG	No. 96 113 115 122 122	1. 2. 3. 4. <b>5.</b>	Player J.J. Watt, Hou. Von Miller, Den. Reggie White, Phi./G.B./Car. Aldon Smith, S.F./Oak. DeMarcus Ware, Dal./Den.	83 83 232 59 174	76.0 72.5 198.0 47.5 137.5	Sk/G 0.92 0.87 0.85 0.81 0.80								



#### WARE'S RECORD-TYING SACK STREAK

#### MOST CONSECUTIVE GAMES WITH A FULL SACK (SINCE 1982)

	Player	No.	Dates
1.	DeMarcus Ware, Dal.	10	Dec. 16, 2007 - Oct. 19, 2008
	Simon Fletcher, Den.	10	Nov. 15, 1992 - Sept. 20, 1993
3.	Kevin Greene, S.F./Car.	9	Dec. 7, 1997 - Oct. 18, 1998
	Bruce Smith, Buf.	9	Nov. 16, 1986 - Oct. 25, 1987

one forced fumble... Named NFC Defensive Player of the Week after notching a pair of sacks and two forced fumbles at N.O. (12/19)... Logged two sacks in Dallas' NFC Wild Card Playoff Game vs. Phi. (1/9).

2008: Ware set a Cowboys record with an NFL-best 20 sacks (115 yds.) in 16 starts while also posting career highs in tackles (110) and forced fumbles (6)... Added three passes defensed and one fumble recovery... Earned his third career Pro Bowl selection along with first-team All-Pro honors from the Associated Press... Recorded three sacks at Stl. (10/19) to tie the NFL record for consecutive games (10) with a quarterback takedown... Tallied his third three-sack game of the season and eclipsed 50 career sacks vs. NYG (12/14) to take home NFC Defensive Player of the Week honors.

2007: Ware was named a Pro Bowl starter for the second consecutive season and a first-team All-Pro designee for the first time in his career after recording 80 tackles (50 solo), 14 sacks (109 yds.), four passes defensed and four forced fumbles for the Cowboys... Registered four solo tackles and a sack in Dallas' NFC Divisional Playoff Game vs. NYG (1/13).

2006: Ware made his first career Pro Bowl and was a second-team All-Pro selection by the Associated Press after starting all 16 games and totaling 82 tackles (62 solo), 11.5 sacks (89 yds.), one interception (41 yds.), three passes defensed, five forced fumbles and one fumble recovery... Scored two defensive touchdowns—a 69-yard fumble return for a score at Phi. (10/8) and a 41-yard interception for a touchdown at Atl. (12/16)... Posted the first three-sack performance of his career at Car. (10/29) and equaled that effort in Dallas' regular-season finale vs. Det. (12/31).

2005: Selected by Dallas in the first round (11th overall) of the 2005 NFL Draft, Ware opened all 16 games for the Cowboys as a rookie and racked up 66 tackles (44 solo), eight sacks (47 yds.) and three forced fumbles... Recorded his first career sack by taking down 49ers quarterback Tim Rattay at S.F. (9/25)... Earned NFL Defensive Rookie of the Month honors in October after totaling 16 tackles and three sacks in five games... Posted three sacks (all of which forced fumbles) at Car. (12/24) to earn NFC Defensive Player of the Week and Diet Pepsi Rookie of the Week recognition.

**COLLEGE:** Ware started for three seasons at Troy University and finished his collegiate career with 201 tackles, 27.5 sacks, 58 tackles for a loss and nine forced fumbles... Led the Trojans to their first-ever Bowl appearance as a senior in 2004 and was named Sun Belt Conference Defensive Player of the Year after totaling 53 tackles, 19 tackles for a loss, 10.5 sacks and four forced fumbles.

PERSONAL: Ware played two seasons of prep football at Auburn (Ala.) High School, where he earned all-area honors as a senior linebacker and wide receiver... Earned a degree in business information systems from Troy, becoming the first member of his family to graduate from college... Named a 2014 Denver Broncos Community Champion Award winner for his contributions off the field... Volunteered his time for numerous community initiatives in and around the Dallas area, including the Boys & Girls Club of Arlington and Make-a-Wish Foundation of North Texas... Served as an NFL Play 60 Spokesperson, which included a public service announcement at the White House with President Obama... DeMarcus Ware was born on July 31, 1982, in Auburn, Ala.

			W	ARE	'S R	EG	ULAR	SEAS	ON	RE	COI	RD			
Year	Club	G	S	UT	Α	TT	S-Yds.	I-Yds.	PD	FF	FR	TD-Int.	TD-FR	S	Pts.
2005	Dallas	16	16	44	22	66	8-47	0-0	0	3	0	0	0	0	0
2006	Dallas	16	16	62	21	82	11.5-89	1-41	3	5	1	1	1	0	12
2007	Dallas	16	16	50	30	80	14-109	0-0	4	4	0	0	0	0	0
2008	Dallas	16	16	56	54	110	20-115	0-0	3	6	1	0	0	0	0
2009	Dallas	16	15	50	42	92	11-51	0-0	2	5	0	0	0	0	0
2010	Dallas	16	16	64	44	108	15.5-105	0-0	1	2	2	0	1	0	6
2011	Dallas	16	16	51	16	67	19.5-125	0-0	3	2	0	0	0	0	0
2012	Dallas	16	16	48	24	72	11.5-64	0-0	0	5	0	0	0	0	0
2013	Dallas	13	13	24	12	36	6-40	1-0	2	0	1	0	0	0	0
2014	Denver	16	15	34	7	41	10-56.5	1-3	1	2	0	0	0	0	0
2015	Denver	11	10	18	7	25	7.5-57.5	0-0	0	1	1	0	0	0	0
2016	Denver	6	4	5	3	8	3-17	0-0	1	0	0	0	0	0	0
CARE	R TOTALS	174	169	506	282	788	137-878	3-44	20	35	6	- 1	2	0	18
BRON	COS TOTALS	33	29	57	18	74	20.5-131	1-3	2	3	- 1	0	0	0	0

ADDITIONAL STATISTICS: Returned an interception 41 yards for a score at Atlanta, 12/16/06. Returned a fumble 69 yards for a score at Philadelphia, 10/8/06. Returned a fumble 17 yards for a touchdown at Philadelphia, 1/2/11.



#### WARE A NINE-TIME PRO BOWLER

#### MOST PRO BOWL SELECTIONS AMONG ACTIVE NFL DEFENSIVE PLAYERS

Player	Pos.	No.
<ol> <li>DeMarcus Ware, Dal./Den.</li> </ol>	OLB/DE	9
<ol><li>Julius Peppers, Car./Chi./G.B.</li></ol>	OLB/DE	8
4. Darrelle Revis, N.E./T.B./NYJ	CB	7
Dwight Freeney, Ind./S.D./Ari.	OLB/DE	7

			WAF	₹ <b>E</b> ′S	PO	STSE	ASON	1 RE	CO	RD				
Year Club	G	S	UT	Α	TT	S-Yds.	I-Yds.	PD	FF	FR	TD-Int.	TD-FR	S	Pts.
2006 Dallas	1	1	1	0	1	0-0	0-0	0	0	0	0	0	0	0
2007 Dallas	1	1	3	1	4	1-9	0-0	0	0	0	0	0	0	0
2009 Dallas	2	2	6	7	13	3-17	0-0	0	1	0	0	0	0	0
2014 Denver	1	1	3	1	4	0-0	0-0	0	0	0	0	0	0	0
2015 Denver	3	3	5	5	10	3.5-40	0-0	0	0	1	0	0	0	0
CAREER TOTALS	8	8	18	14	32	7.5-66	0-0	Ó	1	- 1	Ó	Ó	Ó	Ó
BRONCOS TOTALS	4	4	8	6	14	3.5-40	0-0	Ó	0	- 1	Ó	Ó	Ó	Ó

#### WARE'S SINGLE-GAME HIGHS

(Postseason in parentheses)

Tackles — 13, twice, last at Carolina, 10/21/12 (8 at Minnesota, 1/17/10). Sacks — 4 at Philadelphia, 10/30/11 (2, twice, last vs. Carolina, 2/7/16). Sack Yards — 27 at Philadelphia, 1/2/11 (24 vs. Carolina, 2/7/16). Interceptions — 1, three times, last at Kansas City, 11/30/14 (none). Interception return yards — 41 at Atlanta, 12/16/06 (none). Passes Defensed — 2, twice, last vs. St. Louis, 10/23/11 (none). Forced fumbles — 3 at Carolina, 12/24/05 (1 vs. Philadelphia, 1/9/10). Fumble recoveries — 1, eight times, last vs. Cincinnati, 12/28/15 (none).

# WARE'S SACKS BY QUARTERBACK

	Figures in italics include postseason totals	
QuarterbackSacks	Quarterback Sacks	QuarterbackSacks
Eli Manning14.5	Joe Flacco3.0	Ryan Fitzpatrick1.0
Donovan McNabb 8.5	Matt Schaub3.0	Jeff Garcia1.0
Alex Smith 7.0	Andrew Luck3.0	Bruce Gradkowski1.0
Michael Vick 6.5	Ben Roethlisberger2.5	Kurt Warner1.0
Rex Grossman 6.0	Shaun Hill2.5	Matt Leinart1.0
Drew Brees 5.0	Matt Moore2.0	Peyton Manning1.0
Tom Brady 4.5	Mark Sanchez2.0	Jamie Martin1.0
Marc Bulger 4.0	Vince Young2.0	Josh McCown1.0
Matt Hasselbeck 4.0	Mark Brunell2.0	Carson Palmer1.0
Kevin Kolb 4.0	Matt Cassel2.0	Tim Rattay1.0
Aaron Rodgers4.0	Sam Bradford2.0	John Skelton1.0
Cam Newton 4.0	Matthew Stafford1.5	Geno Smith1.0
Matt Ryan 3.5	Trent Edwards1.5	Russell Wilson1.0
Brett Favre 3.0	Kerry Collins1.0	Derek Anderson1.0
Josh Freeman 3.0	Todd Collins1.0	Teddy Bridgewater1.0
Colin Kaepernick 3.0	Jay Cutler1.0	Logan Thomas
Jon Kitna 3.0	Andy Dalton1.0	Brandon Weeden0.5
Jason Campbell 3.0	Jay Feeley1.0	Nick Foles 0.5
Jake Delhomme3.0	Philip Rivers1.0	

#### WARE'S MULTIPLE-SACK GAMES (34)

\*denotes win (Ware's teams are 22-11, including the postseason, when he records multiple sacks in a game.)

Date	Opponent	S-Yds.	Date	Opponent	S-Yds.
12/24/05	ať Čarolina*	3-13	1/2/11	at Philadelphia*	3-27
12/31/06	vs. Detroit	3-11	9/11/11	at N.Y. Jets	2-11
9/23/07	at Chicago*	2-21	9/18/11	at San Francisco*	2-15
10/8/07	at Buffalo*	1.5-13.5	10/16/11	at New England	2-11
11/4/07	at Philadelphia*	1.5-7.5	10/30/11	at Philadelphia	4-23
12/22/07	at Carolina*	2-11.5	12/24/11	vs. Philadelphia	2-12
10/19/08	at St. Louis	3-15	1/1/12	at N.Y. Giants	1.5-12.5
11/27/08	vs. Seattle*	3-21	9/5/12	at N.Y. Giants*	2-21
12/14/08	vs. N.Y. Giants*	3-18	9/23/12	vs. Tampa Bay*	2-19
10/11/09	at Kansas City*	2-14	11/4/12	at Atlanta	1.5-1.5
10/25/09	vs. Atlanta*	2-10	9/15/13	at Kansas City	2-12
11/15/09	at Green Bay	2-7	9/22/13	vs. St. Louis*	2-12
12/19/09	at New Orleans*	2-9	9/7/14	vs. Indianapolis*	1.5-4.5
1/9/10	vs. Philadelphia*^	2-8	10/19/14	vs. San Francisco*	3-26
9/26/10	at Houston*	3-16	9/27/15	at Detroit*	1.5-9.5
10/10/10	vs. Tennessee	2-3	2/7/16	vs. Carolina*^	2-24
12/19/10	vs. Washington*	2-11	9/8/16	vs. Carolina	1.5-9.5
			^Playoff Game		



## DEMARCUS WARE'S 2016 GAME-BY-GAME

2016 <b>DE</b>	<b>NVER</b> (7-3)		TΑ	CKLE	S						
Date 0	pponent	P/S	UT	Α	TT	S-Yds.	I-Yds.	PD	FF	FR	
Sep 8 v	s. Carolina*	S	2	1	3	1.5-9.5	0-0	0	0	0	
Sep 18 v	s. Indianapolis*	S	0	1	1	0.5-3.5	0-0	0	0	0	
GAMES 3-7				INA	CTIVE						
Oct 30 v	s. San Diego*	Р	0	0	0	0-0	0-0	1	0	0	
Nov 6 a	t Oakland	Р	1	0	1	0-0	0-0	0	0	0	
Nov 13 a	t New Orleans*	S	0	0	0	0-0	0-0	0	0	0	
Nov 27 v	s. Kansas City	S	2	1	3	1-4	0-0	0	0	0	
Season Tota	als	6/4	5	3	8	3-17	0-0	1	0	0	



## **DEKODA WATSON**

LINEBACKER

**6-2 • 245 • 7**TH YR. • FLORIDA STATE **BORN:** March 3, 1988, in Aiken, S.C.

HIGH SCHOOL: South Aiken (S.C.) High School Acquired: Unrestricted Free Agent, 2016 NFL YEAR: 7th • YEAR WITH BRONCOS: 1st

NFL GAMES PLAYED/STARTED: 84/7 • POSTSEASON GP/GS: 4/0



#### WATSON AT A GLANCE:

- A seventh-year linebacker who played 84 regular-season games (7 starts) and four postseason contests with Tampa Bay (2010-13), Jacksonville (2014), Dallas (2014), New England (2015) and Denver (2016).
- Totaled 85 fackles (67 solo), three sacks (19 yds.), one interception, four passes defensed, two forced fumbles and four fumble recoveries in addition to 47 special-teams stops in his first seven NFL seasons.
- Saw action in three regular-season games and two postseason contests for New England in 2015, contributing three special-teams tackles.
- Tallied eight tackles (3 solo) and six special-teams stops with Jacksonville (9 gms.) and Dallas (1 gm.) in 2014 in addition to appearing in two postseason contests with the Cowboys.
- Named NFC Special Teams Player of the Month (November, 2012) after totaling one blocked punt that led to a touchdown, one special-teams fumble recovery and two special-teams tackles.
- Opened 32-of-47 games at Florida State University, recording 184 tackles, 11.5 sacks, two interceptions, 10 passes defensed, three fumble recoveries and one safety in addition to blocking three kicks.
- Joined the Broncos as an unrestricted free agent on May 16, 2016.
- Selected by the Buccaneers in the seventh round (217th overall) of the 2010 NFL Draft.

CAREER TRANSACTIONS: Signed by Tampa Bay as a draft choice 6/18/10; Signed by Jacksonville as an unrestricted free agent 3/12/14; Released by Jacksonville 11/11/14; Signed by Dallas 11/14/14; Released by Dallas 5/8/15; Signed by New England 5/12/15; Released by New England 8/31/15; Signed by New England 9/16/15; Released by New England 12/29/15; Signed by Denver as an unrestricted free agent 5/16/16.



**2016:** Watson made his Broncos debut vs. Car. (9/8)... Saw action vs. Ind. (9/18)... Notched one solo tackle and one special-teams stop at Cin. (9/25)... Led the team with two special-team stops and added one tackle at T.B. (10/2)... Played on defense and special teams vs. Atl. (10/9) and at S.D. (10/13)... Tallied one solo tackle and one special-teams stop vs. Hou. (10/24)... Recored a game-high three special-teams stops... Notched one special-teams stop at Oak. (11/6)... Played at N.O. (11/13) and vs. K.C. (11/27).

2015: Watson appeared in three regular-season games and two postseason contests with New England... Signed by New England prior to Week 2 after competing wit the Patriots in training camp... Saw action in two games in Weeks 2-3 before rejoining the club for Week 17 at Mia. (1/3)... Contributed two special-teams tackles in three regular-season games... Tallied one tackle and one special-teams stop in New England's AFC Divisional Playoff Game vs. K.C. (1/16).

**2014**: Watson played 10 regular season games with Jacksonville (9) and Dallas (1) and two postseason games for the Cowboys... Appeared in the Jaguars' first nine games, totaling eight tackles (3 solo) and six special-teams stops... Notched a career-best three special-teams tackles vs. Dal. (11/9)... Played one game with Dallas and was inactive for the rest of the regular season... Notched one special-teams tackle in two postseason contests with the Cowboys.

**2013**: Watson saw action in 15 regular-season games (3 starts) for Tampa Bay, setting career highs in tackles (37), solo stops (29) and sacks (2)... Added one interception, one forced fumble, one fumble recovery and five special-teams stops... Opened the last three games of his season, racking up 17 tackles (15 solo), one forced fumble and one special-teams stop... Posted a career-best 11 tackles (9 solo) vs. S.F. (12/15).

2012: Watson appeared in all 16 regular-season games for Tampa Bay and made two solo defensive tackles in addition to seven special-teams stops... Blocked a pair of punts and recovered two fumbles on special teams... Named Special Teams Player of the Month for November after contributing one blocked punt that led to a touchdown, one special-teams fumble recovery and two special-teams tackles in Tampa Bay victories... Blocked a punt that was returned for a touchdown vs. S.D. (11/11)... Recovered a special-teams fumble at Car. (11/18) and vs. Phi. (12/9).

**2011:** Watson played 14 regular-season games (2 starts) for Tampa Bay, tallying 17 tackles (15 solo), one sack (7 yds.), two passes defensed, one forced fumble, one fumble recovery and six special-teams stops... Returned a fumble seven yards for a touchdown vs. Dal. (12/17).

**2010:** Selected by Tampa Bay in the seventh round (217th overall) of the 2010 NFL Draft, Watson appeared in 15 games (1 start) as a rookie... Posted 18 tackles (16 solo) and one pass defensed in addition to 13 special-teams stops... Tallied multiple special-teams tackle in four games... Made his NFL debut vs. Cle. (9/12)... Started his first career game vs. Car. (11/14) and made three solo tackles.

<u>COLLEGE</u>: Watson started 32-of-47 games at Florida State University, recording 184 tackles, 11.5 sacks, two interceptions, 10 passes defensed, three fumble recoveries and one safety in addition to blocking three kicks... Named a team captain and second-team All-Atlantic Coast Conference selection as a senior after registering 65 tackles. 6.5 sacks. one pass defensed and one fumble recovery.

<u>PERSONAL:</u> Watson attended South Aiken (S.C.) High School, where he played defensive end... Registered 225 tackles, 61.0 tackles for loss and 29.0 sacks over his junior and senior seasons, earning Prep Star All-Region honors and was named to the *Orlando Sentinel* All-Southern Team... Competed in track and field as a sprinter... Traveled to Costa Rica on a mission trip in March 2012 to promote the game of football and lend support to underprivileged communities... Graduated from Florida State with a degree in social science... Dekoda Watson was born on March 3, 1988, in Aiken, S.C.

		1	WAT	102	N'S	REC	JULAF	SEA	102	1 R	EC	ORD			
Year	Club	G	S	UT	Α	TT	S-Yds.	I-Yds.	PD	FF	FR	TD-Int.	TD-FR	S	Pts.
2010	Tampa Bay	15	1	16	2	18	0-0	0-0	1	0	0	0	0	0	0
2011	Tampa Bay	14	2	15	2	17	1-7	0-0	2	1	1	0	1	0	6
2012	Tampa Bay	16	0	2	0	2	0-0	0-0	0	0	2	0	0	0	0
2013	Tampa Bay	15	3	29	8	37	2-12	1-0	1	1	1	0	0	0	0
2014	Jac./Dal.	10	1	3	5	8	0-0	0-0	0	0	0	0	0	0	0
2015	New England	d 3	0	0	0	0	0-0	0-0	0	0	0	0	0	0	0
2016	Denver	11	0	2	1	3	0-0	0-0	0	0	0	0	0	0	0
CARE	ER TOTALS	83	7	67	18	85	3-19	1-0	4	2	4	0	1	0	6

ADDITIONAL STATISTICS: Special-teams tackles — 2010 (13), 2011 (6), 2012 (7), 2013 (5), 2014 (4), 2015 (2), 2016 (9), TOTAL (47).

			W	ATS	ON	'S P	OSTS	EASC	NR	REC	OR	D			
Year	Club	G	S	UT	Α	TT	S-Yds.	I-Yds.	PD	FF	FR	TD-Int.	TD-FR	S	Pts.
2014	Dallas	2	0	0	0	0	0-0	0-0	0	0	0	0	0	0	0
2015	New England	2	0	0	0	0	0-0	0-0	0	0	0	0	0	0	0
CARE	ER TOTALS	4	0	0	1	1	0-0	0-0	0	0	0	0	0	0	0

ADDITIONAL STATISTICS: Special-teams tackles — 2014 (1), 2015 (1), TOTAL (2).

#### WATSON'S SINGLE-GAME HIGHS

(Postseason in parentheses)

Tackles — 11 vs. San Francisco, 12/15/13 (1 vs. Kansas City, 1/16/16). Sacks — 1, three times, last at Detroit, 11/24/13 (none). Sack yards — 11 at New York Jets, 9/8/13 (none). Special Teams Tackles — 3, twice, last vs. San Diego, 10/30/16 (1, twice, last vs. Kansas City, 1/24/16).

#### DEKODA WATSON'S 2016 GAME-BY-GAME

2016 <b>D</b>	ENVER (7-4)		TA	CKLE	ES						
Date	Opponent	P/S	UT	Α	TT	S-Yds.	I-Yds.	PD	FF	FR	
Sep 8	vs. Carolina*	Р	0	0	0	0-0	0-0	0	0	0	
Sep 18	vs. Indianapolis*	Р	0	0	0	0-0	0-0	0	0	0	
Sep 25	at Cincinnati*	Р	1	0	1	0-0	0-0	0	0	0	
Oct 2	at Tampa Bay*	Р	0	1	0	0-0	0-0	0	0	0	
Oct 9	vs. Atlanta	Р	0	0	0	0-0	0-0	0	0	0	
Oct 13	at San Diego	Р	0	0	0	0-0	0-0	0	0	0	
Oct 24	vs. Houston*	Р	1	0	1	0-0	0-0	0	0	0	
Oct 30	vs. San Diego*	Р	0	0	0	0-0	0-0	0	0	0	
Nov 6	at Oakland	Р	0	0	0	0-0	0-0	0	0	0	
Nov 13	at New Orleans*	Р	0	0	0	0-0	0-0	0	0	0	
Nov 27	vs. Kansas City	Р	0	0	0	0-0	0-0	0	0	0	
Season 1	Totals	11/0	2	1	3	0-0	0-0	0	0	0	



## KAYVON WEBSTER

#### CORNERBACK

5-11 • 198 • 4th Yr. • South Florida

BORN: Feb. 1, 1991, in Opa-Locka, Fla.

HIGH SCHOOL: Monsignor Pace High School, Opa-Locka, Fla.

Acquired: Draft #3 (90th overall), 2013

NFL Year: 4th • Year with Broncos: 4th

NFL Games Played/Started: 50/2 • Postseason GP/GS: 7/0

#### **WEBSTER AT A GLANCE:**

- A fourth-year cornerback who played 50 games (2 starts) and seven postseason contests during his first four NFL seasons with the Broncos, tallying 63 tackles (57 solo), one interception (10 yds.), 14 passes defensed and one forced fumble.
- Tied for the team-lead with nine special teams tackles for Denver in 2015.
- Recorded 19 tackles (18 solo) and two passes defense in 12 games for the Broncos in 2014.
- Appeared in 14 regular-season games (2 starts) as a rookie in 2013, totaling 38 tackles (34 solo), one interception (10 yds.), nine passes defensed and one forced fumble.
- Saw action in 49-of-50 possible games (32 starts) during his career at the University of South Florida and totaled 190 tackles (136 solo), two sacks (39 yds.), three interceptions (34 yds.), 18 passes defensed, four forced fumbles and two fumble recoveries.
- Earned first-team All-Big East Conference recognition following his senior season in which he led the Bulls with a career-high 82 tackles (61 solo) and added forced three fumbles.
- Clocked at 4.34 seconds in the 40-yard dash as one of the most physically gifted players in the 2013 draft class.
- Selected by the Broncos in the third round (90th overall) of the 2013 NFL Draft.

CAREER TRANSACTIONS: Signed by Denver as a draft choice 6/13/13.



2016: Webster was named special-teams captain by his teammates... Posted one solo tackle and one special-teams stop vs. Car. (9/8)... Notched one tackle vs. Ind. (9/18)... Played at Cin. (9/25) and at T.B. (10/2)... Was inactive vs. Atl. (10/9)... Tallied one pass defensed and one special-teams tackle at S.D. (10/13)... Notched one special-teams tackle vs. Hou. (10/24)... Made one solo tackle before leaving the game with an injury vs. S.D. (10/30)... Was inactive vs. Oak. (11/6)... Posted one solo tackle at N.O. (11/13)... Played vs. K.C. (11/27).

2015: Webster tied for the team-lead with nine special teams tackles and added two passes defensed while playing 15 games in the regular season... Contributed on defense and special teams in Denver's three postseason contests, downing two punts inside the 5-yard line, forcing one muffed punt and adding two special-teams stops... Posted one solo tackle and one pass defensed vs. S.D. (1/3)... Recorded one special-teams stop and downed a punt inside the 5-yard line in Denver's AFC Divisional Playoff Game vs. Pit. (1/17)... Notched two tackles and one pass defensed in Denver's AFC Championship Game vs. N.E. (1/24)... Posted one special-teams tackle in Denver's Super Bowl 50 victory vs. Car. (2/7).

2014: Webster played 12 regular-season games, totaling 19 tackles (18 solo), two passes defensed and four special-teams stops... Recorded a season-high four solo tackles at NYJ (10/12) and matched that total six weeks later vs. Mia. (11/23)... Missed Games 12-14 with a shoulder injury sustained against the Dolphins... Recorded a career-high two passes defensed vs. Oak. (12/28).

2013: Selected by the Broncos in the third round (90th overall) of the 2013 NFL Draft, Webster played 14 games (2 starts) as a rookie, finishing with 38 tackles to go along with one interception (10 yds.), nine passes defensed, one forced fumble and two special-teams stops... Appeared in all three postseason contests for Denver... Made a pair of special-teams stops in Denver's Week 2 win at NYG (9/15)... Made his first NFL start at Dal. (10/6) and forced a fumble... Intercepted his first career pass vs. Jac. (10/13).

<u>COLLEGE:</u> Webster played 49-of-50 possible games (32 starts) at the University of South Florida, totaling 190 career tackles (136 solo), two sacks (39 yds.), three interceptions (34 yds.), 18 passes defensed, four forced fumbles and two fumble recoveries... Opened 11-of-12 games as a senior and was named a first-team All-Big East Conference selection after becoming the league's only cornerback to lead his team in tackles (82)... Started all 11 games played for the Bulls as a junior and was a second-team all-conference pick after tallying 49 tackles (36 solo), two interceptions, nine passes defensed, one forced fumble and one fumble recovery.

PERSONAL: Webster was a two-time All-Dade County selection in football as a two-way player for Monsignor Pace High School in Opa-Locka, Fla.... Caught 30 passes for 500 yards (16.7 avg.) and eight touchdowns on offense in addition to posting 65 tackles, four sacks, seven forced fumbles and 10 fumble



recoveries on defense as a senior... Graduated from South Florida with a degree in health science... Kayvon Webster was born on Feb. 1, 1991, in Opa-Locka, Fla.

S	UT	Α	TT	C Vda								
				S-Yds.	I-Yds.	PD	FF	FR	TD-Int.	TD-FR	S	Pts.
2	34	4	38	0-0	1-10	9	1	0	0	0	0	0
. 0	18	1	19	0-0	0-0	2	0	0	0	0	0	0
0	2	0	2	0-0	0-0	2	0	0	0	0	0	0
0	4	1	5	0-0	0-0	1	0	0	0	0	0	0
2	58	6	64	0-0	1-10	14	1	0	0	0	0	0
	1 2 2 0 5 0 0 0 1 2	2 0 18 5 0 2 9 0 4 0 2 58	2 0 18 1 5 0 2 0 9 0 4 1 0 2 58 6	2 0 18 1 19 5 0 2 0 2 9 0 4 1 5 0 2 58 6 64	2 0 18 1 19 0-0 5 0 2 0 2 0-0 9 0 4 1 5 0-0 1 2 58 6 64 0-0	2 0 18 1 19 0-0 0-0 0 2 0 2 0-0 0-0 0 0 4 1 5 0-0 0-0 0 2 58 6 64 0-0 1-10	2 0 18 1 19 0-0 0-0 2 0 0 2 0 2 0-0 0-0 2 0 0 4 1 5 0-0 0-0 1 0 2 58 6 64 0-0 1-10 14	2 0 18 1 19 0-0 0-0 2 0 5 0 2 0 2 0-0 0-0 2 0 6 0 4 1 5 0-0 0-0 1 0 7 2 58 6 64 0-0 1-10 14 1	2 0 18 1 19 0-0 0-0 2 0 0 5 0 2 0 2 0-0 0-0 2 0 0 6 0 4 1 5 0-0 0-0 1 1 0 0 7 2 58 6 64 0-0 1-10 14 1 0	2 0 18 1 19 0-0 0-0 2 0 0 0 5 0 2 0 2 0-0 0-0 2 0 0 0 6 0 4 1 5 0-0 0-0 1 0 0 0 7 2 58 6 64 0-0 1-10 14 1 0 0	2 0 18 1 19 0-0 0-0 2 0 0 0 0 0 0 0 0 0 0 0 0 0 0 0	2 0 18 1 19 0-0 0-0 2 0 0 0 0 0 0 0 0 0 0 0 0 0 0 0

ADDITIONAL STATISTICS: Special-teams tackles — 2013 (2), 2014 (4), 2015 (9), 2016 (3), TOTAL (18).

		W	EBS	TEF	R'S F	POSTS	SEAS	NC	REC	COF	RD			
Year Club	G	S	UT	Α	TT	S-Yds.	I-Yds.	PD	FF	FR	TD-Int.	TD-FR	S	Pts.
2013 Denver	3	0	0	0	0	0-0	0-0	0	0	0	0	0	0	0
2014 Denver	1	0	0	0	0	0-0	0-0	0	0	0	0	0	0	0
2015 Denevr	3	0	2	0	2	0-0	0-0	- 1	0	0	0	0	0	0
CAREER TOTALS	7	0	2	0	2	0-0	0-0	1	0	0	0	0	0	0

ADDITIONAL STATISTICS: Special-teams tackles — 2015 (1), TOTAL (1).

#### WEBSTER'S SINGLE-GAME HIGHS

(Postseason in parentheses)

Tackles — 5, three times, last vs. San Diego, 12/12/13 (2 vs. New England, 1/24/16). Interceptions — 1 vs. Jacksonville, 10/13/13 (none). Interception return yards — 10 vs. Jacksonville, 10/13/13 (none). Passes Defensed — 2 vs. Oakland, 12/28/14 (1 vs. New England, 1/24/16).

#### KAYVON WEBSTER'S 2016 GAME-BY-GAME

2016 <b>D</b>	<b>ENVER</b> (7-4)		T⊿	CKLE	ES					
Date	Opponent	P/S	UT	Α	TT	S-Yds.	I-Yds.	PD	FF	FR
Sep 8	vs. Carolina*	Р	1	0	1	0-0	0-0	0	0	0
Sep 18	vs. Indianapolis*	Р	0	1	1	0-0	0-0	0	0	0
Sep 25	at Cincinnati*	Р	0	0	0	0-0	0-0	0	0	0
Oct 2	at Tampa Bay*	Р	0	0	0	0-0	0-0	0	0	0
Oct 9	vs. Atlanta			INA	CTIVE					
Oct 13	at San Diego	Р	0	0	0	0-0	0-0	1	0	0
Oct 24	vs. Houston*	Р	1	0	1	0-0	0-0	0	0	0
Oct 30	vs. San Diego*	Р	1	0	1	0-0	0-0	0	0	0
Nov 6	at Oakland			INA	CTIVE					
Nov 13	at New Orleans*	Р	1	0	1	0-0	0-0	0	0	0
Nov 27	vs. Kansas City	Р	0	0	0	0-0	0-0	0	0	0
Preseas	nn Totals	9/0	4	1	5	0-0	0-0	1	0	Π



## SYLVESTER WILLIAMS

#### NOSE TACKLE

6-2 • 313 • 4th Yr. • North Carolina

BORN: Nov. 21, 1988, in Jefferson City, Mo. HIGH SCHOOL: Jefferson City (Mo.) High School

Acquired: Draft #1 (28th overall), 2013

NFL YEAR: 4th • YEAR WITH BRONCOS: 4th

NFL GAMES PLAYED/STARTED: 55/43 • POSTSEASON GP/GS: 7/6

#### WILLIAMS AT A GLANCE:

- A fourth-year nose tackle who appeared in 55 regular-season games (43 starts) and seven postseason contests (6 starts) for the Broncos during his first four NFL seasons.
- Opened all 15 games played in 2015, finishing with a career-best 25 tackles (18 solo) and 2.5 sacks (6 yds.) for the league's top-ranked defense (283.1 ypg).
- Started 13-of-16 games for Denver in 2014 and totaled 21 tackles (17 solo) for the league's second-ranked run defense that yielded the fewest rushing yards per game (79.8) in team history.
- Played 13 regular-season games (4 starts) and started all three postseason contests during his rookie campaign in 2013, totaling 19 tackles (12 solo), two sacks (8 yds.) and one fumble recovery.
- Opened all 45 games played during his collegiate career at the University of North Carolina (2011-12) and Coffeyville Community College (2009-10).
- Recognized as a first-team All-America and All-Atlantic Coast Conference selection following
  his senior campaign for the Tar Heels in which his six sacks tied for the league lead among
  defensive tackles.
- Started all 20 contests at Coffeyville C.C., working his way up from a walk-on in 2009 to a first-team All-Kansas Jayhawk Community College Conference pick in 2010.
- Selected by the Broncos in the first round (28th overall) of the 2013 NFL Draft.

CAREER TRANSACTIONS: Signed by Denver as a draft choice 7/25/13.



2016: Williams made one solo tackle vs. Car. (9/8)... Started at nose tackle vs. Ind. (9/18) and at Cin. (9/25)... Notched two solo tackles and one sack (7 yds.) at T.B. (10/2)... Logged two quarterback hits vs. Atl. (10/9)... Posted three tackles (1 solo) at S.D. (10/13)... Notched three tackles (1 solo) vs. Hou. (10/24)... Registered two tackles (1 solo) vs. S.D. (10/30)... Matched his career-high with five tackles (4 solo) at Oak. (11/6)... Tallied three solo tackles at N.O. (11/13)... Recorded one solo tackle and one pass defensed vs. K.C. (11/27).

2015: Williams opened all 15 regular-season games played in 2015, finishing with a career-best 25 tackles (18 solo) and 2.5 sacks (6 yds.)... Tallied a pair of tackles and one pass defensed in Denver's three postseason contests... Posted three tackles (2 solo) and one sack (2 yds.) at Det. (9/27)... Notched 0.5 sacks (4 yds.) and four tackles (3 solo) vs. Min. (10/4)... Blocked a 38-yard field goal and made one tackle at Oak. (10/11)... Posted two tackles (1 solo) and one pass defensed in Denver's Super Bowl 50 victory vs. Car. (2/7).

**2014**: Williams played all 16 regular-season games (13 starts), totaling 21 tackles (17 solo) and one pass defensed... Contributed to a defensive line that allowed just 79.8 rushing yards per game in 2014—the lowest single-season figure in team history and second-best mark in the NFL in 2014.

2013: Selected by the Broncos in the first round (28th overall) of the 2013 NFL Draft, Williams played 13 games (4 starts) as a rookie, totaling 19 tackles (12 solo), two sacks (8 yds.), five tackles for a loss and one fumble recovery... Contributed two special-teams tackles during the regular season... Started all three playoff games for Denver and recorded three tackles (2 solo)... Posted one solo tackle for a loss in his NFL debut vs. Bal. (9/5)... Made his first NFL start vs. Ten. (12/8)... Registered his first career sack and tallied a career-best five tackles vs. S.D. (12/12)... Led the Broncos with three tackles for a loss at Hou. (12/22)... Recovered his first career fumble at Oak. (12/29).

COLLEGE: Williams started all 45 games played during his collegiate career at the University of North Carolina (2011-12) and Coffeyville Community College (2009-10), totaling 184 tackles (84 solo), 15.5 sacks (89 yds.), one interception, five passes defensed, two forced fumbles and four blocked kicks... Named a first-team All-America and All-Atlantic Coast Conference selection following his senior campaign for the Tar Heels in which his six sacks tied for the league lead among defensive tackles... Started all 13 games in his first season at North Carolina in 2011 and was the recipient of the team's Jeffrey Cowell Memorial Award given to the outstanding first-year player for the defense... Opened all 20 contests at Coffeyville C.C., working his way up from a walk-on in 2009 to a first-team All-Kansas Jayhawk Community College Conference pick in 2010.

<u>PERSONAL:</u> Williams played just one season of prep football at Jefferson City (Mo.) High School, making the team as a 310-pound senior and helping the school achieve a final ranking of No. 12 in the state and win the



Freelance Football League title... Graduated from North Carolina with a degree in communications... Worked the night shift at Modine Manufacturing Company making radiator parts for large trucks before enrolling in college and pursuing a career in football... Sylvester Williams was born on Nov. 21, 1988, in Jefferson City, Mo.

	1	NIL	LIAN	/S	REC	ULAF	SEA	102	1 R	EC	ORD			
Year Club	G	S	UT	Α	TT	S-Yds.	I-Yds.	PD	FF	FR	TD-Int.	TD-FR	S	Pts.
2013 Denver	13	4	12	7	19	2-8	0-0	0	0	1	0	0	0	0
2014 Denver	16	13	17	4	21	0-0	0-0	1	0	0	0	0	0	0
2015 Denver	15	15	18	7	25	2.5-6	0-0	0	0	0	0	0	0	0
2016 Denver	11	11	14	6	20	1-7	0-0	- 1	0	0	0	0	0	0
CAREER TOTALS	55	43	60	24	84	5.5-23	0-0	2	0	- 1	0	0	0	0

ADDITIONAL STATISTICS: Special-teams tackles — 2013 (2), TOTAL (2). Blocked FG— 2015 (1), TOTAL (1).

WILLIAMS' POSTSEASON RECORD														
Year Club	G	S	UT	Α	TT	S-Yds.	I-Yds.	PD	FF	FR	TD-Int.	TD-FR	S	Pts.
2013 Denver	3	3	2	1	3	0-0	0-0	0	0	0	0	0	0	0
2014 Denver	1	0	1	0	1	0-0	0-0	0	0	0	0	0	0	0
2015 Denver	3	3	1	1	2	0-0	0-0	- 1	0	0	0	0	0	0
CAREER TOTALS	7	6	4	2	6	0-0	0-0	1	0	0	0	0	0	0

#### WILLIAMS' SINGLE-GAME HIGHS

(Postseason in parentheses)

Tackles — 5, three times, last at Oakland, 11/6/16 (2, twice, last vs. Carolina, 2/7/16). Sacks — 1, five times, last at Tampa Bay, 10/2/16 (none). Sack yards — 8 at Houston, 12/22/13 (none).

#### SYLVESTER WILLIAMS' 2016 GAME-BY-GAME

2016 <b>D</b>	ENVER (7-4)		T₽	CKLE	ES					
Date	Opponent	P/S	UT	Α	TT	S-Yds.	I-Yds.	PD	FF	FR
Sep 8	vs. Carolina*	S	1	0	1	0-0	0-0	0	0	0
Sep 18	vs. Indianapolis*	S	0	0	0	0-0	0-0	0	0	0
Sep 25	at Cincinnati*	S	0	0	0	0-0	0-0	0	0	0
Oct 2	at Tampa Bay*	S	2	0	2	1-7	0-0	0	0	0
Oct 9	vs. Atlanta	S	0	0	0	0-0	0-0	0	0	0
Oct 13	at San Diego	S	1	2	3	0-0	0-0	0	0	0
Oct 24	vs. Houston*	S	1	2	3	0-0	0-0	0	0	0
Oct 30	vs. San Diego*	S	1	1	2	0-0	0-0	0	0	0
Nov 6	at Oakland	S	4	1	5	0-0	0-0	0	0	0
Nov 13	at New Orleans*	S	3	0	3	0-0	0-0	0	0	0
Nov 27	vs. Kansas City	S	1	0	1	0-0	0-0	1	0	0
Season	Totals	11/11	14	6	20	1-7	0-0	1	0	0



## BILLY WINN

DEFENSIVE END

**6-4 • 300 • 5**TH YR. • **B**OISE **S**TATE **B**ORN: April 15, 1989, in Las Vegas

HIGH SCHOOL: Las Vegas (Nev.) High School

Acquired: Unrestricted Free Agent (Indianapolis), 2016

NFL YEAR: 4th • YEAR WITH BRONCOS: 4th

NFL GAMES PLAYED/STARTED: 63/22

### WINN AT A GLANCE:

• A fifth-year defensive end who saw action in 63 games (22 starts) in his first four NFL seasons with Cleveland (2012-14), Indianapolis (2015) and Denver (2016).

- Posted 106 tackles (66 solo), three sacks (19 yds.), two interceptions, five passes defensed, two forced fumbles and five fumble recoveries in his career.
- Played 12 games (3 starts) for Indianapolis in 2015, registering 14 tackles (6 solo) and two fumble recoveries before being placed on injured reserve on Dec. 21, 2015.
- Spent the first three seasons of his career and the 2015 preseason with Cleveland before being traded to Indianapolis on Sept. 11, 2015.
- Started 41-of-53 games at Boise State University, totaling 131 career tackles, 15.5 sacks, four fumble recoveries and one forced fumble.
- Joined the Broncos as an unrestricted free agent on Aug. 1, 2016.
- Selected by Cleveland in the sixth round (205th overall) of the 2012 NFL Draft.

CAREER TRANSACTIONS: Signed by Cleveland as a draft choice 5/11/12; Traded to Indianapolis 9/11/15; Signed by Denver 8/1/16.



**2016:** Winn made his Broncos debut vs. Car. (9/8)... Posted one solo tackle vs. Ind. (9/18) and at Cin. (9/25)... Made one tackle and recovered a fumble (4 yds.) at T.B. (10/2)... Assisted on two tackles vs. Atl. (10/9)... Notched two solo stops at S.D. (10/13)... Assisted on one tackle vs. Hou. (10/24)... Registered four tackles (2 solo) vs. S.D. (10/30)... Saw action at Oak. (11/6)... Started and assisted on one tackle at N.O. (11/13)... Assisted on one tackle vs. K.C. (11/27).

2015: Winn played 12 games (3 starts) for Indianapolis after being acquired in a trade before the start of the regular season... Spent training camp competing with the Browns... Recorded 14 tackles (11 solo) and two fumble recoveries... Matched a career-high with five tackles vs. N.O. (10/25)... Placed on injured reserve on Dec. 21.

2014: Winn saw action in 13 games (5 starts) for Cleveland, totaling a career-best 31 tackles (17 solo), one interception, one forced fumble and one blocked field goal... Blocked a 31-yard field goal vs. T.B. (11/2)... Picked off Cam Newton vs. Car. (12/21).

2013: Winn played 11 games (3 starts) for Cleveland, posting 30 tackles (21 solo), two sacks (13 yds.) and one forced fumble... Saw action at fullback in goaline situations... Forced a fumble that led to a touchdown vs. Chi. (12/15).

**2012:** Selected Browns in the sixth round (205th overall) of the 2012 NFL Draft, Winn started 10-of-16 games played... Tallied 26 tackles (19 solo), one sack (6 yds.), one interception and two fumble recoveries... Made his NFL debut and earned his first start vs. Phi. (9/9)... Recorded first career fumble recovery and returned it 35 yards vs. Cin. (10/14)... Notched his first sack vs. S.D. (10/28)... Posted his first interception vs. Pit. (11/25).

<u>COLLEGE:</u> Winn opened 41-of-53 games at Boise State University, totaling 131 career tackles, 15.5 sacks, four fumble recoveries and one forced fumble... Tallied 33 tackles, three sacks and one fumble recovery as a senior... Posted 28 tackles and 4.5 sacks as a junior... Named to the second-team All-Mountain West Conference team as a sophomore after notching 44 tackles, six sacks and three passes defensed.

PERSONAL: Winn attended Las Vegas (Nev.) High School where he was named an all-state first-team choice as a senior after recording 18.0 sacks, three forced fumbles and two fumble recoveries... Lettered in wrestling and track... Played in the East-West All-American Bowl following his senior season... Billy Winn was born on April 15, 1989, in Las Vegas.

9



			WI	NN'S	5 R	EGU	LAR S	SEAS	ON	RE	COF	RD			
Year	Club	G	S	UT	Α	TT	S-Yds.	I-Yds.	PD	FF	FR	TD-Int.	TD-FR	S	Pts.
2012	Cleveland	16	10	19	7	26	1-6	1-0	3	0	2	0	0	0	0
2013	Cleveland	11	3	18	3	21	2-13	0-0	0	1	0	0	0	0	0
2014	Cleveland	13	5	17	14	31	0-0	1-0	2	0	0	0	0	0	0
2015	Indianapolis	12	3	6	8	14	0-0	0-0	0	0	2	0	0	0	0
2016	Denver .	11	1	6	8	13	0-0	0-0	0	0	1	0	0	0	0
CARE	R TOTALS	63	22	66	40	105	3-19	2-0	5	2	5	0	0	0	0


## WINN'S SINGLE-GAME HIGHS

(Postseason in parentheses)

## BILLY WINN'S 2016 GAME-BY-GAME

(Victories asterisked)

2016 <b>D</b>	ENVER (7-4)		TA	CKLE	S						
Date	Opponent	P/S	UT	Α	TT	S-Yds.	I-Yds.	PD	FF	FR	
Sep 8	vs. Carolina*	Р	0	0	0	0-0	0-0	0	0	0	
Sep 18	vs. Indianapolis*	Р	1	0	1	0-0	0-0	0	0	0	
Sep 25	at Cincinnati*	Р	1	0	1	0-0	0-0	0	0	0	
Oct 2	at Tampa Bay*	Р	0	1	1	0-0	0-0	0	0	1	
Oct 9	vs. Atlanta	Р	0	2	2	0-0	0-0	0	0	0	
Oct 13	at San Diego	Р	2	0	2	0-0	0-0	0	0	0	
Oct 24	vs. Houston*	Р	0	1	1	0-0	0-0	0	0	0	
Oct 30	vs. San Diego*	Р	2	2	4	0-0	0-0	0	0	0	
Nov 6	at Oakland	Р	0	0	0	0-0	0-0	0	0	0	
Nov 13	at New Orleans*	S	0	1	1	0-0	0-0	0	0	0	
Nov 27	vs. Kansas City	Р	0	1	1	0-0	0-0	0	0	0	
Season	Totals	11/1	6	8	14	0-0	0-0	0	0	1	



# **DEREK WOLFE**

DEFENSIVE END

6-5 • 285 • 5th Yr. • CINCINNATI

BORN: Feb. 24, 1990, in Lisbon, Ohio

HIGH SCHOOL: Beaver Local High School, Lisbon, Ohio

Acquired: Draft #2a (36th overall), 2012

NFL Year: 5th • Year with Broncos: 5th

NFL GAMES PLAYED/STARTED: 65/65 • POSTSEASON GP/GS: 5/5

## **WOLFE AT A GLANCE:**

- A fifth-year defensive lineman who started all 65 regular-season games played and five post-season contests during his first five NFL seasons with Denver, totaling 178 tackles (122 solo), 22.5 sacks (146.5 yds.), seven passes defensed and one fumble recovery.
- Notched a career-best 49 tackles (35 solo) and 5.5 sacks (38.5 yds.) in 2015, finishing with at least half a sack in nine of his last 10 games (including the postseason).
- Named AFC Defensive Player of the Week after posting seven tackles (4 solo) vs. G.B. (11/1/15).
- Recorded 35 tackles (24 solo), 1.5 sacks (1 yd.), three passes defensed and one fumble recovery in addition to one blocked field goal for the Broncos in 2014.
- Opened all 16 contests in 2012 to join Barney Chavous (1973) as the only Broncos defensive linemen in team history to start every game as a rookie.
- Finished fourth on the team with six sacks (41 yds.) during his rookie campaign while participating in the seventh-most defensive snaps (903) on the club.
- Started his final 38 games at the University of Cincinnati, finishing fourth on the Bearcats' all-time list with 19.5 career sacks.
- Named Big East Conference co-Defensive Player of the Year and earned second-team All-America honors as a senior in 2011 after recording 9.5 sacks on the season and ranking first among Football Subdivision defensive tackles with 21.5 tackles for a loss.
- Selected by the Broncos in the second round (36th overall) of the 2012 NFL Draft.

CAREER TRANSACTIONS: Signed by Denver as a draft choice 5/21/12.



**2016**: Wolfe recorded two solo tackles vs. Car. (9/8)... Posted four tackles (3 solo), 1.5 sacks (3.5 yds.) and one pass defensed vs. Ind. (9/18)... Recorded four solo tackles at Cin. (9/25)... Notched a career-best 2.5 sacks (16 yds.), six tackles (5 solo) and five quarterback hits at T.B. (10/2)... Posted three tackles (1 solo) and 0.5 sacks (5.5 yds.) vs. Atl. (10/9)... Registered three tackles (2 solo) at S.D. (10/13)... Tallied three tackles (2 solo) and one pass defensed vs. Hou. (10/24)... Totaled three tackles (1 solo), one pass defensed and three quarterback hits vs. S.D. (10/30)... Notched two tackles (1 solo) before leaving with an elbow injury at Oak. (11/6)... Was inactive at N.O. (11/13)... Returned from injury to post eight tackles (5 solo) and one sack (7 yds.) vs. K.C. (11/27).

2015: Wolfe tallied a career-best 49 tackles (35 solo) and 5.5 sacks (38.5 yds.) while starting all 12 games played in the regular season... Posted 15 tackles (10 solo) and 2.5 sacks (15 yds.) in Denver's three postseason contests... Finished the regular season and postseason with at least half a sack in seven straight contests and in nine of his last 10 games overall... Named AFC Defensive Player of the Week after leading the team with seven tackles (3 solo) vs. G.B. (11/1)... Led the team with a career-best eight tackles (6 solo) and sacked Patriots QB Tom Brady for 4 yards vs. N.E. (11/29)... Took down Steelers QB Ben Roethlisberger (8 yds.) and added four tackles (1 solo) in Denver's AFC Divisional Playoff Game vs. Pit. (1/17)... Posted six solo tackles, one sack (2 yds.) and one pass defensed in Denver's AFC Championship Game vs. N.E. (1/24)... Tallied five tackles (3 solo) and 0.5 sacks (5 yds.) in Denver's Super Bowl 50 victory vs. Car. (2/7).

**2014**: Wolfe started all 16 regular-season games for the second time in his career, totaling 35 tackles (24 solo), 1.5 sacks (1 yd.) and one pass defensed... Contributed to a defensive line that allowed just 79.8 rushing yards per game—the lowest single-season figure in team history and second-best mark in the NFL in 2014... Recorded season highs with five tackles each at NYJ (10/12) and N.E. (11/2)... Blocked his first career field goal at S.D. (12/14).

**2013**: Wolfe started the first 11 games for Denver, registering 16 tackles (11 solo) and four sacks (34 yds.) before missing six games and being placed on injured reserve (illness) on Jan. 14... Made a pair of tackles behind the line of scrimmage vs. Bal. (9/5)... Recovered his first career fumble and sacked quarterback Robert Griffin III vs. Was. (10/27).

2012: Wolfe opened all 16 regular-season games as well as Denver's postseason contest to join Barney Chavous (1973) as the only defensive linemen in Broncos history to start every game as a rookie... Finished

third on the team with six sacks (41 yds.) and added 40 tackles (26 solo) while playing 903 defensive snaps... Became just the sixth Broncos rookie to register a sack in the team's season opener as he dropped quarterback Ben Roethlisberger for a 9-yard loss vs. Pit. (9/9)... Sacked quarterback Brady Quinn for a 5-yard loss in the second quarter vs. K.C. (12/30) to mark his third consecutive game with a quarterback takedown... Made three tackles in Denver's AFC Divisional Playoff Game vs. Bal. (1/12).

**COLLEGE:** Wolfe played 45 career games at the University of Cincinnati, starting his final 38 contests and totaling 161 tackles (89 solo), 19.5 sacks (126 yds.), two passes defensed, three forced fumbles and three fumble recoveries... Finished fourth on the school's all-time sack list... Named Big East Conference co-Defensive Player of the Year and a second-team All-America selection after totaling 70 tackles (37 solo), 9.5 sacks (66 yds.), two forced fumbles and one fumble recovery as a senior... Ranked fifth in the nation with 21.5 tackles for a loss—a total that represented the fourth-most in school history and the most by a Football Bowl Subdivision defensive tackle in 2011... Recorded 48 tackles (29 solo), four sacks (21 yds.) and one pass defensed as a junior to earn second-team all-conference honors from *The NFL Draft Report*... Contributed as a 13-game starter a as sophomore, totaling 41 tackles (21 solo), five sacks (32 yds.), one forced fumble and one fumble recovery... Played seven games at defensive tackle as a true freshman after being recruited to the Bearcats as an offensive tackle... Recognized as the All-American Strength and Conditioning Athlete of the Year by the National Strength and Conditioning Association (NSCA) in April 2011.

PERSONAL: Wolfe lettered three times as a defensive end, outside linebacker, tight end and offensive tackle at Beaver Local High School in Lisbon, Ohio, where he finished his prep career with 205 tackles... Collected 78 tackles and seven sacks as a senior in 2007 to earn Division III All-Ohio, All-Ohio Valley Athletic Conference, All-Eastern District and All-Ohio Valley Class AAAA first-team honors... Competed on the school's powerlifting team and qualified for the state finals as a junior and senior... Majored in criminal justice at Cincinnati and was named to the Big East Academic Honor Roll as a senior... Named the recipient of the 2015 Lou Holtz/Ohio Valley Hall of Fame Banquet's Lifetime Achievement Award... Derek J. Wolfe was born on Feb. 24. 1990. in Lisbon. Ohio.

			wo	LFE	'S I	REG	ULAR	SEAS	ON	RE	<b>CO</b>	RD			
Year	Club	G	S	UT	Α	TT	S-Yds.	I-Yds.	PD	FF	FR	TD-Int.	TD-FR	S	Pts.
2012	Denver	16	16	26	14	40	6-41	0-0	2	0	0	0	0	0	0
2013	Denver	11	11	11	5	16	4-34	0-0	0	0	1	0	0	0	0
2014	Denver	16	16	24	11	35	1.5-1	0-0	1	0	0	0	0	0	0
2015	Denver	12	12	35	14	49	5.5-38.5	0-0	1	0	0	0	0	0	0
2016	Denver	10	10	26	12	38	5.5-32	0-0	3	0	0	0	0	0	0
CAREE	R TOTALS	65	65	122	56	178 2	2.5-146.5	0-0	7	Ō	- 1	Ō	Ô	O	0

ADDITIONAL STATISTICS: Blocked a field goal at San Diego, 12/14/14.

		V	VOL	FE'	S PC	DSTSE	EASO	N R	EC	ORI	)			
Year Club	G	S	UT	Α	TT	S-Yds.	I-Yds.	PD	FF	FR	TD-Int.	TD-FR	S	Pts.
2012 Denver	1	1	2	1	3	0-0	0-0	0	0	0	0	0	0	0
2014 Denver	1	1	2	1	3	0-0	0-0	0	0	0	0	0	0	0
2015 Denver	3	3	10	5	15	2.5-15	0-0	1	0	0	0	0	0	0
CAREER TOTALS	5	5	14	7	21	2.5-15	0-0	- 1	Ó	Ó	Ó	Ó	Ó	Ó

## WOLFE'S SINGLE-GAME HIGHS

(Postseason in parentheses)

Tackles — 8 vs. New England, 11/29/15 (6 vs. New England, 1/24/16). Sacks — 2.5 at Tampa Bay, 10/2/16 (1, twice, last vs. New England, 1/24/16). Sack yards — 16 at Tampa Bay, 10/2/16 (8 vs. Pittsburgh, 1/17/16). Pass defensed — 1, six times, last vs. Houston, 10/24/16 (1 vs. New England, 1/24/16). Fumble recoveries — 1, twice, last at Cincinnati, 11/4/12 (none). Fumble return vards — 1 vs. Washington, 10/27/13 (none).

## **DEREK WOLFE'S 2016 GAME-BY-GAME**

(Victories asterisked)

2016 <b>D</b>	ENVER (7-4)		T/	ACKLE	S						
Date	Opponent	P/S	UT	Α	TT	S-Yds.	I-Yds.	PD	FF	FR	
Sep 8	vs. Carolina*	S	2	0	2	0-0	0-0	0	0	0	
Sep 18	vs. Indianapolis*	S	3	1	4	1.5-3.5	0-0	1	0	0	
Sep 25	at Cincinnati*	S	4	0	4	0-0	0-0	0	0	0	
Oct 2	at Tampa Bay*	S	5	1	6	2.5-16	0-0	0	0	0	
Oct 9	vs. Atlanta	S	1	2	3	0.5-5.5	0-0	0	0	0	
Oct 13	at San Diego	S	2	1	3	0-0	0-0	0	0	0	
Oct 24	vs. Houston*	S	2	1	3	0-0	0-0	1	0	0	
Oct 30	vs. San Diego*	S	1	2	3	0-0	0-0	1	0	0	
Nov 6	at Oakland	S	1	1	2	0-0	0-0	0	0	0	
Nov 13	at New Orleans*			INA	CTIVE						
Nov 27	vs. Kansas City	S	5	3	8	1-7	0-0	0	0	0	
Season 1	<b>Totals</b>	10/10	26	12	38	5.5-32	0-0	3	0	0	



# C.J. ANDERSON

RUNNING BACK

5-8 • 224 • 4th Yr. • California

BORN: Feb. 10, 1991, in Vallejo, Calif.

HIGH SCHOOL: Bethel High School, Vallejo, Calif.

Acquired: College Free Agent, 2013

NFL YEAR: 4th • YEAR WITH BRONCOS: 4th

NFL GAMES PLAYED/STARTED: 42/20 • POSTSEASON GP/GS: 5/2



• A fourth-year player who appeared in 42 regular-season games (20 starts) and five postseason contests (2 starts) for the Broncos during the last three years after making the team as a college free agent in 2013.

# 22's TROPHY CASE

- Rushed for 720 yards on 152 carries (4.7 avg.) with five touchdowns in addition to catching 25 passes for 183 yards (7.3 avg.) in the 2015 regular season.
- Led all NFL players with 234 rushing yards during the 2015 postseason, including 90 yards and a touchdown in Denver's Super Bowl 50 win against the Carolina Panthers to represent the third-highest rushing total by an undrafted running back in Super Bowl history.
- Selected as AFC Offensive Player of the Week (vs. New England, 11/19/15) after winning the game in overtime on a career-long 48-yard run and finishing with 15 carries for 113 yards (7.5 avg.) with two touchdowns.
- Emerged as a starter for the Broncos midway through the 2014 season and totaled 179 carries for 849 yards (4.7 avg.) with eight rushing touchdowns to become just the fifth undrafted running back in NFL history to make the Pro Bowl.
- Finished the 2014 season with 10 total touchdowns (8 rush, 2 rec.), marking the most by an undrafted Broncos running back in a single season.
- Led the NFL with seven rushing touchdowns in December 2014 to tie for the third-most rushing scores by an undrafted player in a single month in NFL history.
- Posted the top two rushing performances by an undrafted player in team history in back-to-back weeks in 2014 (167 and 168 yds., Weeks 11 and 12).
- Totaled two games with three rushing touchdowns in 2014, becoming only the second player
  in team annals (Terrell Davis, 3-1998) with multiple games in a season posting at least three
  rushing scores.
- Finished his rookie season in 2013 with seven carries for 38 yards (5.4 avg.) while contributing in 22 offensive plays and 36 special-teams snaps for Denver.
- Saw action in all 25 games in two seasons at the University of California-Berkley and rushed for 1,135 yards and 12 touchdowns on 198 carries (5.7 avg.) after transferring from Laney College.
- Entered the NFL with Denver as a college free agent on May 1, 2013.

CAREER TRANSACTIONS: Signed by Denver as a college free agent 5/1/13.



2016: Anderson carried 20 times for 92 yards (4.6 avg.) with one touchdown and added four catches for 47 yards (11.8 avg.) with one touchdown vs. Car. (9/8)... Rushed 20 times for 74 yards (3.7 avg.) with one touchdown and caught three passes for 19 yards (6.3 avg.) vs. Ind. (9/18)... Carried 14 times for 37 yards and caught one pass for four yards at Cin. (9/25)... Rushed 19 times for 49 yards with one touchdown and caught one pass for three yards at T.B. (10/2)... Carried 11 times for 41 yards (3.7 avg.) and caught three passes for 21 yards (7.0 avg.) vs. Atl. (10/9)... Rushed 10 times for 37 yards (3.7 avg.) and caught four passes for 34 yards (8.5 avg.) at

ANDERSON ONE OF FIVE UNDRAFTED PRO BOWL RUNNING BACKS

## UNDRAFTED RUNNING BACKS TO MAKE THE PRO BOWL, NFL HISTORY

Player Team Season(s) John Settle Atlanta 1988 2001-03 Priest Holmes Kansas City 2006-07 Willie Parker Pittsburgh Arian Foster 2010-12, '14 Houston C.J. Anderson Denver 2014



### ANDERSON HAS SUPER BOWL TO REMEMBER

## MOST RUSHING YARDS BY AN UNDRAFTED PLAYER, SINGLE GAME, SUPER BOWL HISTORY

	Player	Opponent (Date)	Att.	Yds.	Avg.	TD	
1.	Dominic Rhodes, Ind.	vs. Chicago (2/4/07)	21	113	5.4	1	
2.	Willie Parker, Pit.	vs. Seattle (2/5/06)	10	93	9.3	1	
3.	C.J. Anderson, Den.	vs. Carolina (2/7/16)	23	90	3.9	1	
4.	Willie Parker, Pit.	vs. Arizona (2/1/09)	19	53	2.8	0	
5.	Steve Young, S.F.	vs. San Diego (1/29/95)	5	49	9.8	0	

S.D. (10/13)... Produced his fifth career 100-yard rushing game, totaling 107 yards with one touchdown on 16 carries (6.7 avg.) vs. Hou. (10/24).

**2015**: Anderson appeared in 15 games (6 starts) in the regular season, finishing second on the team with 720 yards on 152 carries (4.7 avg.) with five touchdowns in addition to catching 25 passes for 183 yards (7.3 avg.) ... Carried 54 times for 234 yards (4.3 avg.) with two touchdowns and made nine catches for 39 yards (4.3 avg.) in Denver's three postseason contests... Posted the third 100-yard rushing performance of his career (14-101-7.2 avg.) and scored on a career-long 28-yard run vs. 6.B. (11/1)... Recorded just the fourth overtime touchdown in team history on a career-long 48-yard run and finished with 15 carries for 113 yards (7.5 avg.) with two touchdowns vs. N.E. (11/29)... Named AFC Offensive Player of the Week for his efforts vs. N.E.... Rushed 15 times for 72 yards (4.8 avg.) with a 1-yard touchdown and caught two passes for 11 yards (5.5 avg.) in Denver's AFC Divisional Playoff Game vs. Pit. (1/17)... Carried the ball 16 times for 72 yards (4.5 avg.) and caught three passes for 18 yards (6.0 avg.) in Denver's AFC Championship Game vs. N.E. (1/24)... Rushed 23 times for 90 yards (3.9 avg.) with one touchdown in Denver's Super Bowl 50 victory vs. Car. (2/7) to represent the third-highest rushing total by an undrafted running back in Super Bowl history.

2014: Anderson started 7-of-15 regular-season games for the Broncos and totaled 849 yards on 179 rushes (4.7 avg.) with eight touchdowns in addition to catching 34 passes for 324 yards (9.5 avg.) with two scores... Selected to his first Pro Bowl to become just the fifth undrafted running back in NFL history to receive that honor... Finished the regular season with 10 total touchdowns (8 rush, 2 rec.) to represent the most by an undrafted Broncos running back in a single season... Racked up 163 yards from scrimmage (90 rush, 73 rec.) at Oak (11/9) after relieving injured starter Ronnie Hillman... Made his first career start at Stl. (11/16)... Posted the top two rushing performances by an undrafted player in team history in back-to-back weeks (167 vs. Mia. (11/23) and 168 yards at K.C. (11/30))... Earned FedEx Ground Player of the Week honors for his performance against the Chiefs... Led all NFL players with 709 total yards (472 rush, 237 rec.) in November, good for third in franchise history for yards from scrimmage in a single month... Paced the NFL with seven rushing touchdowns in December to tie for the third-most rushing scores by an undrafted player in a single month in NFL history... Tallied a career-high three rushing touchdowns vs. Buf. (12/7) and Oak. (12/28) to tie for third most in a game in club history... Named AFC Offensive Player of the Week for his three-touchdown performance against the Raiders.

2013: Anderson, who entered the NFL with Denver as a college free agent on May 1, appeared in five regular-season games, finishing his rookie season with 38 yards rushing on seven carries (5.4 avg.)... Missed the final three preseason games and the first seven contests of the regular season with a knee injury sustained during training camp... Made his NFL debut vs. Was. (10/27)... Rushed twice for nine yards (4.5 avg.) and caught his first career pass for 14 yards in Super Bowl XLVIII vs. Sea. (2/2).

<u>COLLEGE:</u> Anderson appeared in all 25 games (2 starts) in two seasons at the University of California-Berkley after transferring from Laney College... Rushed for 1,135 yards and 12 touchdowns on 198 carries (5.7 avg.) for the Golden Bears and added 22 receptions for 350 yards and two scores... Totaled 126 rushes for 790 yards (6.3 avg.) and four touchdowns as a senior while topping the 100-yard mark on three occasions... Earned first-team All-America honors and led the NorCal Conference in rushing during his final season at Laney College in 2010, racking up 1,644 yards and 13 touchdowns on 206 attempts (8.0 avg.).

**PERSONAL:** Anderson attended Bethel High School in Vallejo, Calif., where he rushed for nearly 4,000 yards during his prep career and led his team to four consecutive playoff appearances... Majored in interdisciplinary studies at Cal... Cortrelle Javon Anderson was born on Feb. 10, 1991.

## ANDERSON'S REGULAR SEASON RECORD

				RU	ISHIN	G			RECE	IVING				SCOR	ING			
Year Club	G	S	No.	Yds.	Avg.	LG	TD	No.	Yds.	Avg.	LG	TD	TD	TDr	TDp	TDrt	2pt	Pts.
2013 Denver	5	0	7	38	5.4	11	0	0	0	0.0	_	0	0	0	Ö	0	.0	0
2014 Denver	15	7	179	849	4.7	27	8	34	324	9.5	51t	2	10	8	2	0	0	60
2015 Denver	15	6	152	720	4.7	48t	5	25	183	7.3	27	0	5	5	0	0	0	30
2016 Denver	7	7	110	437	4.0	28	4	16	128	8.0	25t	- 1	5	4	1	0	0	30
CAREER TOTAL	S 42	20	448	2,044	4.6	48t	17	75	635	8.5	51t	3	20	17	3	0	0	110

ADDITIONAL STATISTICS: Miscellaneous tackles — 2014 (1), 2015 (5), TOTAL (6).

## ANDERSON'S POSTSEASON RECORD

				RU	ISHING	3			RECE	IVING				SCOR	ING			
Year Club	G	S	No.	Yds.	Avg.	LG	TD	No.	Yds.	Avg.	LG	TD	TD	TDr	TDp	TDrt	2pt	Pts.
2013 Denver	1	0	2	9	4.5	6	0	- 1	14	14.0	14	0	0	0	Ö	0	0	0
2014 Denver	1	1	18	80	4.4	22	0	6	29	4.8	15	0	0	0	0	0	0	0
2015 Denver	3	1	54	234	4.3	34	2	9	39	4,3	8	0	2	2	0	0	0	12
CARFER TOTALS	5	2	73	323	4.4	34	2	16	82	5.1	15	Ο	2	2	0	0	0	12

## ANDERSON'S SINGLE-GAME HIGHS

(Postseason in parentheses)

Rushes — 32 at Kansas City, 11/30/14 (23 vs. Carolina, 2/7/16). Rushing yards — 168 at Kansas City, 11/30/14 (90 vs. Carolina, 2/7/16). Longest rush — 48t vs. New England, 11/29/15 (34, twice, last vs. Carolina, 2/7/16). Rushing touchdowns — 3, twice, last vs. Oakland, 12/28/14 (1, twice, last vs. Carolina, 2/7/16). Receiving yards — 86 at St. Louis, 11/16/14 (29 vs. Indianapolis, 1/11/15). Longest reception — 51t at Oakland, 11/9/14 (15 vs. Indianapolis, 1/11/15). Receiving touchdowns — 1, three times, last vs. Carolina, 9/8/16 (none). Rushing yards in one quarter — 71 (3rd) vs. Miami, 11/23/14 (66 (1st) vs. Indianapolis, 1/11/15). Total yards — 195 (167 rush, 28 rec.) vs. Miami, 11/23/14 (40) (80 rush, 29 rec.) vs. Indianapolis, 1/11/15). Total touchdowns — 3, twice, last vs. Oakland, 12/28/14 (1, twice, last vs. Carolina, 2/7/16).

## ANDERSON'S 100-YARD RUSHING GAMES (5)

\*denotes win (Anderson's teams are 5-0 when he records 100 or more yards rushing in a game.)

Date	Opponent	No.	Yds.	Avg.	LG	TD
11/23/14	vs. Miami*	27	167	6.2	26	1
11/30/14	at Kansas City*	32	168	5.3	20	0
11/1/15	vs. Green Bay*	14	105	7.2	28t	1
11/29/15	vs. New England	15	113	7.5	48t	2
10/24/16	vs. Houston	16	107	6.7	19	1

### C.J. ANDERSON'S 2016 GAME-BY-GAME

(Victories asterisked)

2016 <b>D</b>	<b>ENVER</b> (5-2)			RU	SHIN	IG			REC	EIVII	NG		SCOR	NG
Date	Opponent	P/S	No.	Yds.	Avg.	LG	TD	No.	Yds.	Avg.	LG	TD	2pt.	Pts.
Sep 8	vs. Carolina*	S	20	92	4.6	28	1	4	47	11.8	25t	1	. 0	12
Sep 18	vs. Indianapolis*	S	20	74	3.7	13	1	3	19	6.3	11	0	0	6
Sep 25	at Cincinnati*	S	14	37	2.6	13	0	1	4	4.0	4	0	0	0
Oct 2	at Tampa Bay*	S	19	49	2.6	12	1	1	3	3.0	3	0	0	0
Oct 9	vs. Atlanta	S	11	41	3.7	10	0	3	21	7.0	9	0	0	0
Oct 13	at San Diego	S	10	37	3.7	11	0	4	34	8.5	11	0	0	0
Oct 24	vs. Houston*	S	16	107	6.7	19	1	0	0	_	_	0	0	6
Season	Totals	7/7	110	437	4.0	28	4	16	128	8.0	25t	1	0	30

## SAM BRENNER

\_\_\_\_

CENTER

6-2 • 310 • 4TH YR. • UTAH

BORN: April 27, 1990, in Oceanside, Calif. HIGH SCHOOL: Oceanside (Calif.) High School

Acquired: Waivers (Miami), 2015

NFL YEAR: 4th • YEAR WITH BRONCOS: 2nd

NFL GAMES PLAYED/STARTED: 10/4 • POSTSEASON GP/GS: 0/0



## BRENNER AT A GLANCE:

- A fourth-year center who appeared in 10 games (4 starts) for Miami (2013-15) and Denver (2015) during his first three NFL seasons.
- Spent eight weeks of the 2015 regular season and the entire postseason on Denver's active roster after being claimed off waivers from Miami.
- Appeared in three contests for the Dolphins in 2015 after starting 4-of-7 games played for the club during his rookie season in 2013.
- Spent the majority of his second season in 2014 on the Dolphins' practice squad before appearing on the team's active roster for the final game of the season.
- Started 26-of-51 games for the University of Utah, allowing just two combined sacks during the course of his junior and senior campaigns.
- Assigned to the Broncos via waivers from Miami on Nov. 18, 2015.
- Entered the NFL with Miami as a college free agent on May 3, 2013.

CAREER TRANSACTIONS: Signed by Miami as a college free agent 5/3/13; Waived by Miami 8/31/13; Signed by Miami (practice squad) 9/2/13; Signed by Miami (active roster) 11/16/13; Waived by Miami 8/30/14; Signed by Miami (practice squad) 9/1/14; Signed by Miami (active roster) 12/23/14; Waived by Miami 9/5/15; Signed by Miami (practice squad) 9/6/15; Signed by Miami (active roster) 9/11/15; Waived by Miami 9/14/15; Signed by Miami (practice squad) 9/16/15; Signed by Miami (active roster) 9/26/15; Waived by Miami 11/7/15; Signed by Miami 11/10/15; Waived by Miami 11/17/15; Claimed off waivers by Denver 11/18/15.



2015: Brenner appeared in three games with Miami before being claimed off waivers by Denver on Nov. 18 and spending the rest of the regular season and postseason on the club's active roster... Was inactive in eight regular season games and all three of Denver's postseason contests.

2014: Brenner spent the first 16 weeks of the season on Miami's practice squad... Promoted to the active roster and was inactive for the club's season finale.

2013: Brenner, who entered the NFL as a college free agent with Miami, started 4-of-7 games played... Earned all four of his starts at left guard... Made his NFL debut and first career start vs. S.D. (11/17).

**COLLEGE:** Brenner was a two-year starter at the University of Utah, playing 50-of-51 possible games and earning 26 starts in his collegiate career... Allowed just two sacks in 25 games as a junior and senior... Named second-team All-Pacific 12 Conference as a senior after starting all 12 games at left tackle (10) and right guard (2)... Started 12 games at right guard and one game at left tackle as a junior.

PERSONAL: Brenner was a two-time first-team all-league, all-North County and all-California Interscholastic Federation selection at Oceanside (Calif.) High School... Played in the California Bowl All-Star game following his senior season... Sam Brenner was born on April 27, 1990, in Oceanside, Calif.

### **BRENNER'S REGULAR SEASON RECORD** G S Year Club 2013 Miami 7 4 2014 Miami 0 0 3 Ō Mia./Den. 2015 **CAREER TOTALS** 10

**BRENNER'S POSTSEASON RECORD** 

Year	Club	G	S
2015	Denver	0	0
CARE	ER TOTALS	0	0



## VANCE WALKER

## DEFENSIVE END

6-2 • 305 • 8th Yr. • GEORGIA TECH BORN: April 26, 1987, in Fort Mill, S.C. HIGH SCHOOL: Fort Mill (S.C.) High School ACQUIRED: Unrestricted Free Agent, 2015 NFL YEAR: 8th • YEAR WITH BRONCOS: 2nd

NFL GAMES PLAYED/STARTED: 104/32 • POSTSEASON GP/GS: 7/2



### WALKER AT A GLANCE:

- An eighth-year defensive end who appeared in 104 regular-season games (32 starts) and seven postseason contests (2 starts) with Atlanta (2009-12), Oakland (2013), Kansas City (2014) and Denver (2015) during his first seven NFL seasons.
- Totaled 172 tackles (120 solo), 12 sacks (73 yds.), two passes defensed, three forced fumbles and one fumble recovery in his career.
- Produced multiple sacks in each of his last five seasons (2011-15), including two sacks (16 yds.) for the Broncos in 2015 while adding 33 tackles (22 solo).
- Started a personal-best 15 games for the Raiders in 2013, totaling a career-high 40 tackles (29 solo) and three sacks (15 yds.).
- Played 49 games (29 starts) for Georgia Tech, racking up 110 tackles (69 solo), 13 sacks, four forced fumbles and three fumble recoveries.
- Named a finalist for the 2008 Bednarik Award, presented annually to the nation's top defensive player, and was a first-team All-Atlantic Coast Conference selection his senior year.
- Joined the Broncos as a free agent on March 12, 2015.
- Selected by the Falcons in the seventh round (210th overall) of the 2009 NFL Draft.

CAREER TRANSACTIONS: Signed by Atlanta as a draft choice 6/5/09; Waived by Atlanta 9/5/09; Signed by Atlanta (practice squad) 9/6/09; Signed by Atlanta (active roster) 9/21/09; Signed by Oakland as an unrestricted free agent 3/18/13; Signed by Kansas City as an unrestricted free agent 3/14/14; Released by Kansas City 3/6/15; Signed by Denver 3/12/15.



2016: Walker saw action on defense and special teams at Chi. (8/11)... Placed on injured reserve on Aug. 19. 2015: Walker posted 33 tackles (22 solo) and two sacks (16 yds.) while playing 15 regular-season games (4 starts) in his first season in Denver... Notched five tackles (3 solo) in Denver's three postseason contests... Started and made three tackles in his Broncos debut vs. Bal. (9/13)... Recorded a career-best six tackles (3 solo) vs. K.C. (11/15)... Posted two tackles (1 solo) in Denver's AFC Divisional Playoff Game vs. Pit. (1/17)... Registered one solo stop in Denver's AFC Championship Game vs. N.E. (1/24)... Posted a pair of tackles (1 solo) in Denver's Super Bowl 50 victory vs. Car. (2/7).

2014: Walker played all 16 games (2 starts) with Kansas City, finishing with 19 tackles (14 solo) and two sacks (14 yds.)... Registered a season-high four tackles (3 solo) at Ari. (12/7)... Matched his career-high with five tackles (3 solo) at Cle. (10/18).

2013: Walker started all 15 games he appeared in for Oakland, totaling a career-high 40 tackles (29 solo), three sacks (15 yds.) and seven tackles for a loss... Tied his career high with five solo tackles, including one sack (6 yds.), at K.C. (10/13).

**2012**: Walker saw action in all 16 games (9 starts) for Atlanta, recording 32 tackles (21 solo), three sacks (20 yds.) and one forced fumble... Started both postseason contests and registered six tackles (4 solo) and one sack (8 yds.)... Posted a season-high four tackles each at S.D. (9/23) and at N.O. (11/11).

2011: Walker played all 16 games for Atlanta, totaling 18 tackles (13 solo), two sacks (8 yds.), one forced fumble and one fumble recovery... Posted his first career sack (4 yds.) at Hou. (12/4).

**2010:** Walker saw action in all 16 games (1 start) for Atlanta, recording 13 tackles (8 solo) and two passes defensed... Tied his career high with five tackles (4 solo) vs. Cin. (10/24)... Appeared in his first career post-season contest in Atlanta's NFC Divisional Playoff Game vs. G.B. (1/15).

2009: Selected by Atlanta in the seventh round (210th overall) of the 2009 NFL Draft, Walker played 10 games (1 start) and recorded 13 tackles (8 solo) and two passes defensed in his rookie campaign... Totaled a season-high three solo tackles vs. Was. (11/8).

**COLLEGE:** Walker saw action in 49 games (29 starts) at Georgia Tech and produced 110 tackles (69 solo), 13 sacks, four forced fumbles and three fumble recoveries during his career... Named a first-team All-Atlantic Coast Conference selection as a junior and a senior and was chosen as a finalist for the 2008 Bednarik

Award, presented annually to the nation's top defensive player.

<u>PERSONAL:</u> Walker prepped at Fort Mill (S.C.) High School, where he recorded 17.5 sacks and 41 tackles for loss as a senior... Vance Walker was born on April 26, 1987.

		1	WAI	_KEI	R'S	REC	JULAR	SEA	SON	1 R	EC	ORD			
Year	Club	G	S	UT	Α	TT	S-Yds.	I-Yds.	PD	FF	FR	TD-Int.	TD-FR	S	Pts.
2009	Atlanta	10	1	13	2	15	0-0	0-0	2	0	0	0	0	0	0
2010	Atlanta	16	1	8	7	15	0-0	0-0	0	0	0	0	0	0	0
2011	Atlanta	16	0	13	5	18	2-8	0-0	0	1	1	0	0	0	0
2012	Atlanta	16	9	21	11	32	3-20	0-0	0	1	0	0	0	0	0
2013	Oakland	15	15	29	11	40	3-15	0-0	0	0	0	0	0	0	0
2014	Kansas City	16	2	14	5	19	2-14	0-0	0	0	0	0	0	0	0
2015	Denver	15	4	22	11	33	2-16	0-0	0	0	0	0	0	0	0
CARE	ER TOTALS	104	32	123	16	172	12-73	0-0	2	2	1	Ó	0	0	0

			W	ALK	ER	S P	OSTS	EASO	NR	EC	OR	D			
Year C	lub	G	S	UT	Α	TT	S-Yds.	I-Yds.	PD	FF	FR	TD-Int.	TD-FR	S	Pts.
2010 At	tlanta	1	0	0	0	0	0-0	0-0	0	0	0	0	0	0	0
2011 At	tlanta	1	0	0	0	0	0-0	0-0	0	0	0	0	0	0	0
2012 At	tlanta	2	2	4	2	6	1-8	0-0	Ó	0	Ó	0	0	0	0
2015 D	enver	3	0	3	2	5	0-0	0-0	Ó	0	Ó	0	0	0	0
CAREER	TOTALS	7	2	7	4	11	1-8	0-0	O	O	0	Ō	0	0	0

## WALKER'S SINGLE-GAME HIGHS

(Postseason in parentheses)

## VANCE WALKER'S 2016 GAME-BY-GAME

(Victories asterisked)

2016 <b>D</b>	ENVER (0-0)		T⊿	CKLE	ES					
Date	Opponent	P/S	UT	Α	TT	S-Yds.	I-Yds.	PD	FF	FR
Aug 11	at Chicago*	P	0	0	0	0-0	0-0	0	0	0
Preseas	on Totals	1/0	0	0	0	0-0	0-0	0	0	0

	WEEK 12 / THROUG	GH MONDAY, NO		
WON 7, LOST 4			* RUSHING	No. Yds Avg Long TD
09/08 W 21-20	Carolina	76,843	Booker	128 475 3.7 18 2
09/18 W 34-20	Indianapolis	76,379	C. Anderson	110 437 4.0 28 4
09/25 W 29-17 10/02 W 27- 7	at Cincinnati	63,850	Bibbs Siemian	24 80 3.3 10 0 25 58 2.3 14 0
10/02 W 2/- / 10/09 L 16-23	at Tampa Bay Atlanta	60,375 76,802	Janovich	4 33 8.3 28t 1
10/03 L 10-23 10/13 L 13-21	at San Diego	58,904	Lynch	9 14 1.6 6 0
10/24 W 27- 9	Houston	76,865	Thompson	1 1 1.0 1t 1
10/30 W 27-19	San Diego	76,756	Norwood	1 0 0.0 0 0
11/06 L 20-30	at Oakland	54,957	TEAM	302 1098 3.6 28t 8
11/13 W 25-23	at New Orleans	73,138	OPPONENTS	310 1320 4.3 50 10
11/27 L 27-30 OT	Kansas City	76,819	* RECEIVING	No. Yds Avg Long TD
12/04	at Jacksonville		Sanders	61 830 13.6 64 4
12/11	at Tennessee		Thomas	60 738 12.3 55t 5
12/18	New England		Norwood	19 203 10.7 36t 1
12/25	at Kansas City		Green	18 211 11.7 31 0
01/01	Oakland	0	Booker	18 141 7.8 22 0 16 128 8.0 25t 1
TOTAL FIRST DOWNS	<b>Denv.</b> 214	Opp. 217	C. Anderson Fowler	9 135 15.0 76t 2
Rushing	60	65	Taylor	8 109 13.6 35 2
Passing	130	126	Derby LG	6 65 10.8 13 0
Penalty	24	26	Derby TM	6 65 10.8 13 0
3rd Down: Made/		58/157	Janovich	5 44 8.8 13 0
3rd Down Pct.	39.2	36.9	Phillips TM	5 40 8.0 16 1
4th Down: Made	/Att 6/9	5/12	Latimer	3 22 7.3 10 0
4th Down Pct.	66.7	41.7	Bibbs	2 75 37.5 69t 1
POSSESSION AVG.	29:10	30:50	Heuerman	2 48 24.0 29 0
TOTAL NET YARDS	3711	3453	TEAM	232 2789 12.0 76t 17
Avg. Per Game	337.4	313.9	OPPONENTS	219 2326 10.6 53 10
Total Plays	717	733	* INTERCEPTIONS	No. Yds Avg Long TD
Avg. Per Play	5.2	4.7	Talib	3 86 28.7 46t 1
NET YARDS RUSHING		1320	Stewart	3 36 12.0 25 0
Avg. Per Game Total Rushes	99.8 302	120.0 310	Roby Ward	1 51 51.0 51t 1 1 23 23.0 23 0
NET YARDS PASSING		2133	Parks	1 1 1.0 1 0
Avg. Per Game	237.5	193.9	Harris	1 0 0.0 0 0
Sacked/Yards Lo		35/193	TEAM	10 197 19.7 51t 2
Gross Yards	2789	2326	OPPONENTS	8 93 11.6 30 1
Att./Completion	ns 384/232	388/219	* PUNTING	No. Yds Avg Net TB In Lg B
Completion Pct.	60.4	56.4	Dixon	54 2480 45.9 41.5 3 17 68 0
Had Intercepted		10	TEAM	54 2480 45.9 41.5 3 17 68 0
PUNTS/AVERAGE	54/45.9	55/49.9	OPPONENTS	55 2747 49.9 43.4 8 24 76 0
NET PUNTING AVG.	54/41.5	55/43.4	* PUNT RETURNS	Ret FC Yds Avg Long TD
PENALTIES/YARDS	87/704	74/650	Norwood	23 14 199 8.7 17 0
FUMBLES/BALL LOST TOUCHDOWNS	Γ 16/8 28	13/10 22	Talib Keo TM	1 0 1 1.0 1 0 0 1 0 0
Rushing	8	10	Latimer	0 0 0 0 0
Passing	17	10	TEAM	24 15 200 8.3 17 0
Returns	3	2	OPPONENTS	26 14 177 6.8 17 0
* SCORE BY PERIOR		Q4 OT PTS	* KICKOFF RETURNS	No. Yds Avg Long TD
TEAM		130 3 266	Latimer	6 148 24.7 46 0
OPPONENTS	60 52 53	48 6 219	Bibbs	4 79 19.8 26 0
* SCORING TI	-Ru-Pa-Rt K-PAT	FG S PTS	Norwood	3 65 21.7 27 0
McManus 0		23/27 0 94	TEAM	13 292 22.5 46 0
Thomas 5		0 32	OPPONENTS	21 449 21.4 86t 1
C. Anderson 5		0 30	* FIELD GOALS	1-19 20-29 30-39 40-49 50+
Sanders 4		0 24	McManus	0/ 0 8/ 8 7/ 7 6/ 7 2/5
Booker 2		0 12 0 12	TEAM	0/ 0 8/ 8 7/ 7 6/ 7 2/5
Fowler 2 Taylor 2		0 12 0 12	OPPONENTS McManus: ()(54N 23	0/ 0 5/ 5 10/10 5/ 7 1/2 G,43G,33G,35G)(20G)(38G,24G)
Bibbs 1		0 12		56N, 46G) (22G, 32G) (28G, 22G)
Janovich 1		0 6		28G, 37G) (33G, 44G, 62N)
Norwood 1		0 6		(48G,52G)(34G)()(46G,33G,25G)
Phillips TM 1	L 0 1 0	0 6		43G, 43G, 29G) (45N) (24G, 29G, 48N
Ray 1	0 0 1	0 6	35G)(30G)(37G,34G)	
Roby 1	0 0 1	0 6		
Talib 1		0 6		
Thompson 1		0 6		
Parks (		0 2		
TEAM 28		23/27 0 266		
		21/24 2 219	lan 10 5 **: 35 5 5	D F M 2 G 1 1 2
				, Ray 5, Ware 3, Crick 2,
				Davis 0.5, TM 35, OPP 31
* PASSING	1 4/2, Booker 3/. <b>Att Cm</b> j			s 2/2, Sanders 1/0, Taylor 1/2 t Int% Long Sack/Lost Rating
Siemian	-	95 2396 60.0		
Lynch		37 393 62.7		
TEAM		32 2789 60.4		
OPPONENTS		19 2326 56.4		

			DENVE	R BRONG	OS 2016	DEFENS	SIVE STA	TISTICS	(7-4)				
				(b	ased on	press bo	x totals)						
	PLAYER	TT	UT	AT	Sk.	Yds.	Int.	Yds.	TFL	QBH	PD	FF	FR
1	T.J. Ward	69	56	13	1	8	1	23	1	4	7	3	2
2	Todd Davis	56	37	19	0.5	2.5	0	0	0	4	2	0	1
3	Chris Harris Jr.	51	47	4	0	0	1	0	1	0	9	1	1
4	Von Miller	49	38	11	12.5	63	0	0	12	21	3	1	0
	Brandon Marshall	49	37	12	0	0	0	0	2	0	3	0	0
6	Darian Stewart	46	38	8	0	0	3	36	1	2	3	0	1
7	Derek Wolfe	38	26	12	5.5	32	0	0	4	16	3	0	0
8	Shane Ray	36	22	14	5	26.5	0	0	4	13	0	0	1
9	Jared Crick	34	18	16	2	13.5	0	0	4	10	4	1	0
10	Bradley Roby	33	28	5	1	0	1	51	0	0	6	1	0
11	Aqib Talib	25	20	5	0	0	3	86	1	0	11	0	0
	Corey Nelson	25	14	11	0	0	0	0	1	1	2	0	0
13	Sylvester Williams	21	14	7	1	7	0	0	3	5	1	0	0
14	Shaquil Barrett	20	13	7	1.5	14.5	0	0	3	3	2	0	0
15	Billy Winn	15	6	9	0	0	0	0	0	0	0	0	1
16	Justin Simmons	12	10	2	1	9	0	0	1	1	1	0	0
	Will Parks	12	8	4	0	0	1	1	0	0	1	0	0
18	DeMarcus Ware	8	5	3	3	17	0	0	2	6	1	0	0
19	Adam Gotsis	6	0	6	0	0	0	0	0	2	0	0	0
20	Darius Kilgo	5	2	3	0	0	0	0	0	1	0	0	0
21	Kayvon Webster	4	3	1	0	0	0	0	1	0	1	0	0
22	Lorenzo Doss	3	3	0	0	0	0	0	0	0	2	0	0
	Dekoda Watson	3	2	1	0	0	0	0	0	0	0	0	0
24	Zaire Anderson	1	1	0	0	0	0	0	0	0	0	0	0
	Shiloh Keo	1	1	0	0	0	0	0	0	0	0	0	0
	Taurean Nixon	1	1	0	0	0	0	0	0	0	0	0	0
27	TEAM	0	0	0	1	0	0	0	0	0	0	0	0
	TOTALS	623	450	173	35	193	10	197	41	89	62	7	7

			SPECIAL	. TEAMS	STATIST	ICS (basi	ed on pre	ess box t	otals)
	PLAYER	TT	UT	AT	FF	FR	BK	BP	TD
1	Dekoda Watson	8	5	3	0	0	0	0	0
2	Corey Nelson	7	7	0	0	0	0	0	0
	Zaire Anderson	7	5	2	1	0	0	0	0
4	Justin Simmons	3	3	0	0	0	1	0	0
	Will Parks	3	3	0	0	1	0	0	0
-	Kayvon Webster	3	3	0	0	0	0	0	0
	Brandon McManus	3	3	0	0	0	0	0	0
	Cody Latimer	3	3	0	0	0	0	0	0
	Bennie Fowler	3	3	0	0	0	0	0	0
	Jordan Taylor	3	2	1	0	1	0	0	0
	Shaquil Barrett	3	1	2	0	0	1	0	0
12	Kapri Bibbs	2	2	0	0	0	0	0	0
	Andy Janovich	2	2	0	0	0	0	0	0
14	Shiloh Keo	1	1	0	0	2	0	0	0
	Casey Kreiter	1	1	0	0	0	0	0	0
16	Jordan Norwood	0	0	0	0	1	0	0	0
	TOTALS	52	44	8	1	5	2	0	0

MIS. TACKLES: Stephenson 3, Okung 2, Booker 1, Garcia 1, Green 1, Sanders 1, Schofield 1, Siemian 1, Thomas 1

MIS. FUMBLE RECOVERIES: Booker 2, Bibbs 1, Lynch 1, Okung 1, Sanders 1

 $\textbf{MIS. FORCED FUMBLES:} \ \mathsf{None}$ 

TWO-POINT CONVERSION STOPS: None

**DEFENSIVE TOUCHDOWNS:** Talib (46-yd. INT ret. vs. Ind., 9/18), Ray (15-yd. FUM ret. vs. Ind., 9/18), Roby (49-yd. INT ret. Vs. S.D., 10/30)

**BLOCKED PUNTS:** None

BLOCKED KICKS: Barrett (PAT vs. S.D., 10/30), Simmons (PAT at N.O., 11/13)

			BR	ONC	OS 2	2016	GAI	VIE-B	BY-G	AME	PAF	RTIC	PAT	ION									
	18)	18)			_		vs. Hou. (10/24)								(52)	£							
	vs. Car. (9/18)	Ind. (9/18)	Cin. (9/25)	at T.B. (10/2)	vs. Atl. (10/9)	S.D. (10/13)	Ξ.	S.D. (10/30)	at Oak. (11/6)	at N.O. (11/13)	vs. K.C. (11/27	at Jac. (12/4)	at Ten. (12/11)	vs. N.E. (12/18	K.C. (12/25)	0ak. (1/1)							
	Car	Ξ	Ë	<u>e</u> .	Ħ.	S.D.	로	S.D	Oak.	.O.	K.C	Jac.	Fei.	A.		Oak					_		
	٧S.	VS.	at C	at 1	VS.	at S	VS.	VS.	at (	at l	VS.	at J	at 1	VS.	a x	VS.	_	-	S	-	ON D	-	≨
Anderson, C.J.	RB	RB	RB	RB	RB	RB	RB	IR	IR	IR	IR	_		_	_	_	7	-	7	-	0		0
Anderson, Zaire	Р	Р	Р	Р	Р	Р	Р	Р	Р	Р	Р						11	-	0	-	0		0
Barrett, Shaquil	P	Р	Р	Р	Р	Р	P	Р	Р	Р	P						11	-	0	-	0		0
Bibbs, Kapri	P P	P P	P P	P P	P P	P P	P P	P RB	P RB	P RB	P RB						11	-	3	-	0		0
Booker, Devontae Brown, Marion	NWT	NWT	NWT	NWT	NWT	NWT	NWT	NWT	NWT	NWT	INA						0	-	0	-	0		1
Crick, Jared	DE	DE	DE	DE	DE	DE	DE	DE	DE	DE	DE						11	-	11	-	0		0
Davis, Austin	INA	INA	INA	INA	DNP	INA	INA	INA	INA	INA	INA						0	-	0	-	1	-	10
Davis, Todd	ILB	ILB	ILB	ILB	ILB	ILB	ILB	ILB	ILB	ILB	ILB						11	-	11	-	0		0
Derby, A.J.	NWT	NWT	NWT	NWT	NWT	NWT	NWT	INA	TE	P	P						7*	-	1	-	0		4*
Dixon, Riley Doss. Lorenzo	INA	INA	INA	INA	P P	INA	INA	P P	P P	P P	INA						11 4	-	0	-	0		7
Ferentz, James	DNP	P	P	DNP	DNP	DNP	P	P	P	DNP	DNP						4	-	0	-	7		0
Fowler, Bennie	INA	INA	<u>.</u> Р	P	P	P	P	<u>.</u> Р	P	P	P						9	-	0	-	0		2
Gafford, Thomas	NWT	NWT	NWT	NWT	NWT	NWT	NWT	NWT	NWT	NWT	Р						1	-	0	-	0		0
Garcia, Max	LG	LG	LG	LG	LG	LG	LG	LG	LG	LG	LG						11	-	11	-	0	-	0
Gotsis, Adam	Р	Р	Р	Р	Р	Р	Р	Р	Р	Р	Р						11	-	0	-	0		0
Green, Virgil	TE	Р	INA	INA	INA	TE	TE	TE	TE	TE	TE						8	-	7	-	0		3
Harris Jr., Chris Heuerman, Jeff	RCB INA	RCB INA	RCB P	RCB P	RCB P	RCB	RCB P	RCB P	RCB P	RCB P	RCB DNP						7	-	11 0	-	1		3
Janovich, Andy	P	P	FB	P	FB	P	FB	FB	P	P	FB						11	-	5	-	0		0
Keo, Shiloh	SUS	SUS	P	INA	P	<u>.</u> Р	INA	NWT	NWT	NWT	NWT						3	-	0	-	0		2
Kilgo, Darius	Р	Р	Р	Р	Р	Р	Р	Р	INA	Р	NWT						9	-	0	-	0	-	1
Kreiter, Casey	Р	Р	Р	Р	Р	Р	Р	Р	Р	Р	INA						10	-	0	-	0	-	1
Latimer, Cody	P	WR	Р	P	Р	Р	INA	INA	INA	P	INA						7	-	1	-	0		4
Lynch, Paxton	DNP	DNP	DNP	P ILB	QB ILB	DNP	DNP	DNP INA	DNP	DNP	DNP						2	-	1	-	9		0
Marshall, Brandon McGovern, Connor	ILB	ILB	ILB	INA	INA	ILB	ILB	INA	ILB	ILB	ILB						10	-	10 0	-	0		1
McManus, Brandon	P	P	P	P	P	P	P	P	P	P	P						11	-	0	-	0		0
Miller, Von	SLB	SLB	SLB	SLB	SLB	SLB	SLB	SLB	SLB	SLB	SLB						11	-	11	-	0		0
Nelson, Corey	Р	Р	Р	Р	Р	Р	Р	ILB	Р	Р	Р						11	-	1	-	0	-	0
Nixon, Taurean	PS	PS	PS	PS	PS	PS	PS	PS	P	INA	PS						1	-	0	-	0	-	1
Norwood, Jordan	WR LT	WR LT	P LT	WR LT	P LT	WR LT	Р	P LT	P LT	WR LT	P LT						11	-	5	-	0		0
Okung, Russell Paradis, Matt	C	C	C	C	C	C	LT C	C	C	C	C						11	-	11 11	-	0		0
Parks, Will	P	P	P	P	P	P	P	P	P	P	P						11	-	0	-	0		0
Peko, Kyle	INA	INA	PS	PS	PS	PS	PS	PS	PS	PS	PS						0	-	0	-	0		2
Phillips, John	Р	Р	TE	TE	TE	Р	Р	Р	NWT	NWT	NWT						8	-	3	-	0	-	0
Ray, Shane	P	Р	WLB	WLB	WLB	WLB	WLB	WLB	WLB	WLB	P						11	-	8	-	0		0
Roby, Bradley	P	P	Р	Р	Р	P	P	LCB	LCB	LCB	Р						11	-	3	-	0		0
Sambrailo, Ty Sanders. Emmanuel	INA WR	INA WR	RT WR	RT WR	RT WR	INA WR	P WR	P WR	DNP WR	P WR	RT WR						7	-	<u>4</u> 11	-	0		0
Schofield, Michael	RG	RG	RG	RG	RG	RG	RG	RG	RG	RG	RG						11	-	11	-	0		0
Siemian, Trevor	QB	QB	QB	QB	INA	QB	QB	QB	QB	QB	QB						10	-	10	-	0		1
Simmons, Justin	Р	Р	INA	Р	INA	INA	Р	Р	Р	Р	Р						8	-	0	-	0		3
Stephenson, Donald	RT	RT	INA	INA	INA	RT	RT	RT	RT	RT	Р						8	-	7	-	0		3
Stewart, Darian	FS	FS	FS	FS	FS	FS	FS	FS	FS	FS	FS						11	-	11	-	0		0
Talib, Aqib	LCB	LCB	LCB	LCB	LCB	LCB	LCB	INA	INA	INA	LCB						8	-	8	-	0		3
Taylor, Jordan Thomas, Demaryius	P WR	P WR	P WR	P WR	P WR	P WR	P WR	P WR	P WR	P WR	P WR						11	-	11	-	0		0
Thompson, Juwan	PS	PS	PS	PS	PS	PS	PS	Wh P	W N	INA	Wh P						3	-	0	-	0		1
Turner, Billy	NWT	NWT	NWT	NWT	NWT	NWT	INA	INA	INA	INA	INA						5*	-	2*	-	0		5*
Ward, T.J.	SS	SS	SS	SS	SS	SS	SS	SS	SS	SS	SS						11	-	11	-	0		0
Ware, DeMarcus	WLB	WLB	INA	INA	INA	INA	INA	Р	Р	Р	WLB						6	-	3	-	0		5
Watson, Dekoda	P	P	P	P	P	P	P	P	P	P	P						11	-	0	-	0		0
Webster, Kayvon	P	P	P	P	INA	P	P	P NWT	INA	P	P						9	-	0	-	0		2
Weems, Darrion Williams, Sylvester	P NT	P NT	P NT	P NT	P NT	P NT	NWT NT	NWT NT	NWT NT	NWT NT	NWT NT						11	-	11	-	0		0
Winn, Billy	P	P	P	P	P	P	P	P	P	DE	P						11	-	1	-	0		0
Wolfe, Derek	DE	DE	DE	DE	DE	DE	DE	DE	DE	INA	DE						10	-	10	-	0		1
· · · · · · · · · · · · · · · · · · ·																							

KEY: IR- injured reserve; DNP- did not play; NFI- non- football injury; NWT- not with team; PS- practice squad; SUS- suspended

\*Includes games with other NFL teams

				2010	6 GAME-BY-	GAME STAR	TERS				
OFFENSE											
GAME	WR	LT	LG	C	RG	RT	TE	WR	QB	RB	FB (Other)
vs. Car. (9/18)	Thomas	Okung	Garcia	Paradis	Schofield	Stephenson	Green	Sanders	Siemian	Anderson	Norwood (WR)
vs. Ind. (9/18)	Thomas	Okung	Garcia	Paradis	Schofield	Stephenson	Latimer (WR)	Sanders	Siemian	Anderson	Norwood (WR)
at Cin. (9/25)	Thomas	Okung	Garcia	Paradis	Schofield	Sambrailo	Phillips	Sanders	Siemian	Anderson	Janovich
at T.B. (10/2)	Thomas	Okung	Garcia	Paradis	Schofield	Sambrailo	Phillips	Sanders	Siemian	Anderson	Norwood (WR)
vs. Atl. (10/9)	Thomas	Okung	Garcia	Paradis	Schofield	Sambrailo	Phillips	Sanders	Lynch	Anderson	Janovich
at S.D. (10/13)	Thomas	Okung	Garcia	Paradis	Schofield	Stephenson	Green	Sanders	Siemian	Anderson	Norwood (WR)
vs. Hou. (10/24)	Thomas	Okung	Garcia	Paradis	Schofield	Stephenson	Green	Sanders	Siemian	Anderson	Janovich
vs. S.D. (10/30)	Thomas	Okung	Garcia	Paradis	Schofield	Stephenson	Green	Sanders	Siemian	Booker	Janovich
at Oak. (11/6)	Thomas	Okung	Garcia	Paradis	Schofield	Stephenson	Green	Sanders	Siemian	Booker	Derby (TE)
at N.O. (11/13)	Thomas	Okung	Garcia	Paradis	Schofield	Stephenson	Green	Sanders	Siemian	Booker	Norwood (WR)
vs. K.C. (11/27)	Thomas	Okung	Garcia	Paradis	Schofield	Sambrailo	Green	Sanders	Siemian	Booker	Janovich
at Jac. (12/4)											
at Ten. (12/11)											
vs. N.E. (12/18											
at K.C. (12/25)											
vs. Oak. (1/1)											
DEFENSE											
GAME	LE	NT	DE	SLB	WLB	ILB	ILB	LCB	RCB	SS	FS
vs. Car. (9/18)	Wolfe	Williams	Crick	Miller	Ware	Marshall	T. Davis	Talib	Harris Jr.	Ward	Stewart
vs. Ind. (9/18)	Wolfe	Williams	Crick	Miller	Ware	Marshall	T. Davis	Talib	Harris Jr.	Ward	Stewart
at Cin. (9/25)	Wolfe	Williams	Crick	Miller	Ray	Marshall	T. Davis	Talib	Harris Jr.	Ward	Stewart
at T.B. (10/2)	Wolfe	Williams	Crick	Miller	Ray	Marshall	T. Davis	Talib	Harris Jr.	Ward	Stewart
vs. Atl. (10/9)	Wolfe	Williams	Crick	Miller	Ray	Marshall	T. Davis	Talib	Harris Jr.	Ward	Stewart
at S.D. (10/13)	Wolfe	Williams	Crick	Miller	Ray	Marshall	T. Davis	Talib	Harris Jr.	Ward	Stewart
vs. Hou. (10/24)	Wolfe	Williams	Crick	Miller	Ray	Marshall	T. Davis	Talib	Harris Jr.	Ward	Stewart
vs. S.D. (10/30)	Wolfe	Williams	Crick	Miller	Ray	Marshall	T. Davis	Roby	Harris Jr.	Ward	Stewart
at Oak. (11/6)	Wolfe	Williams	Crick	Miller	Ray	Marshall	T. Davis	Roby	Harris Jr.	Ward	Stewart
at N.O. (11/13)	Winn	Williams	Crick	Miller	Ray	Marshall	T. Davis	Roby	Harris Jr.	Ward	Stewart
vs. K.C. (11/27)	Wolfe	Williams	Crick	Miller	Ware	Marshall	T. Davis	Talib	Harris Jr.	Ward	Stewart
at Jac. (12/4)											
at Ten. (12/11)											
vs. N.E. (12/18											
at K.C. (12/25)											

vs. Oak. (1/1)

# DENVER BRONCOS 2016 PLAY COUNTS

					Quai	terbacks						
Name	Pos	G	GS	OffPI	OffPI/G	OffPI%	DefPl	DefPI/G	DefPl%	•	•	SpTmPl%
Trevor Siemian Paxton Lynch	QB QB	10 2	10 1	643 121	64.3 60.5	92.7 85.2	0	0.0 0.0	0.0 0.0	0	0.0	0.0 0.0
Paxton Lynch	Цb	2	1	121		oo.z ing Backs	U	0.0	0.0	U	0.0	0.0
Name	Pos	G	GS	OffPI	OffPI/G	OffPI%	DefPl	DefPI/G	DefPl%	SpTmPl S	pTmPI/G	SpTmPl%
Devontae Booker	RB	11	4	342	31.1	44.8	0	0.0	0.0	0	0.0	0.0
C.J. Anderson	RB	7	7	313	44.7	65.9	0	0.0	0.0	0	0.0	0.0
Andy Janovich	FB	11	5	235	21.4	30.8	0	0.0	0.0	186	16.9	56.5
Kapri Bibbs	RB	11	0	84	7.6	11.0	0	0.0	0.0	199	18.1	60.5
Juwan Thompson	RB	3	0	1	0.3	0.5	0	0.0	0.0	37	12.3	35.9
Name	Pos	G	GS	OffPI	OffPI/G	ceivers OffPl%	DefPl	DefPI/G	DefPl%	SnTmPl 9	nTmPI/G	SpTmPl%
Emmanuel Sanders	WR	11	11	657	59.7	86.0	0	0.0	0.0	0	0.0	0.0
Demaryius Thomas	WR	11	11	636	57.8	83.2	0	0.0	0.0	2	0.2	0.6
Jordan Norwood	WR	11	5	387	35.2	50.7	0	0.0	0.0	69	6.3	21.0
Virgil Green	TE	8	7	379	47.4	68.3	0	0.0	0.0	50	6.3	20.5
Jordan Taylor	WR	11	0	152	13.8	19.9	0	0.0	0.0	137	12.5	41.6
John Phillips	TE	8	3	151	18.9	28.0	0	0.0	0.0	69	8.6	30.3
Bennie Fowler	WR	9	0	148	16.4	23.3	0	0.0	0.0	141	15.7	51.3
Jeff Heuerman	TE WR	7 7	0 1	116	16.6	24.3	0 0	0.0	0.0	106	0.0	0.0
Cody Latimer A.J. Derby	TE	3	1	113 91	16.1 30.3	22.8 40.6	0	0.0	0.0	106 19	15.1 6.3	54.1 18.8
A.J. Derby	IL.	3	1	31		ve Linemen	U	0.0	0.0	19	0.3	10.0
Name	Pos	G	GS	OffPI	OffPI/G	OffPI%	DefPl	DefPI/G	DefPl%	SpTmPl S	pTmPI/G	SpTmPl%
Max Garcia	G	11	11	764	69.5	100.0	0	0.0	0.0	53	4.8	16.1
Matt Paradis	С	11	11	764	69.5	100.0	0	0.0	0.0	53	4.8	16.1
Michael Schofield	Т	11	11	764	69.5	100.0	0	0.0	0.0	53	4.8	16.1
Russell Okung	T	11	11	751	68.3	98.3	0	0.0	0.0	53	4.8	16.1
Donald Stephenson	Т	8	7	439	54.9	79.1	0	0.0	0.0	34	4.3	13.9
Ty Sambrailo	T	7	4	237	33.9	46.8	0	0.0	0.0	13	1.9	6.1
Darrion Weems James Ferentz	T C	6 3	0 0	114 2	19.0 0.7	27.7 1.0	0 0	0.0 0.0	0.0	25 6	4.2 2.0	14.8 6.7
Casey Kreiter	С	10	0	0	0.7	0.0	0	0.0	0.0	95	9.5	33.1
Thomas Gafford	С	1	0	0	0.0	0.0	0	0.0	0.0	14	14.0	33.3
					Detensi	ve Linemen						
Name	Pos	G	GS	OffPI	Detensi OffPI/G	ve Linemen OffPl%	DefPl	DefPI/G	DefPl%	SpTmPl S	pTmPl/G	SpTmPl%
<b>Name</b> Jared Crick	<b>Pos</b> DE	<b>G</b> 11	<b>GS</b> 11	OffPI 0			DefPl 648	DefPI/G 58.9	<b>DefPl%</b> 81.6	SpTmPl S	pTmPI/G 8.2	<b>SpTmPl%</b> 27.4
Jared Crick Derek Wolfe	DE DE	11 10	11 10	0	OffPI/G 0.0 0.0	<b>OffPI%</b> 0.0 0.0	648 515	58.9 51.5	81.6 69.3	90 34	8.2 3.4	27.4 11.3
Jared Crick Derek Wolfe Sylvester Williams	DE DE NT	11 10 11	11 10 11	0 0 0	0.0 0.0 0.0 0.0	0.0 0.0 0.0 0.0	648 515 444	58.9 51.5 40.4	81.6 69.3 55.9	90 34 52	8.2 3.4 4.7	27.4 11.3 15.8
Jared Crick Derek Wolfe Sylvester Williams Billy Winn	DE DE NT DE	11 10 11 11	11 10 11 1	0 0 0	0.0 0.0 0.0 0.0 0.0	OffPI% 0.0 0.0 0.0 0.0	648 515 444 231	58.9 51.5 40.4 21.0	81.6 69.3 55.9 29.1	90 34 52 45	8.2 3.4 4.7 4.1	27.4 11.3 15.8 13.7
Jared Crick Derek Wolfe Sylvester Williams Billy Winn Adam Gotsis	DE DE NT DE DE	11 10 11 11	11 10 11 1 0	0 0 0 0	OffPI/G 0.0 0.0 0.0 0.0 0.0	0ffPl% 0.0 0.0 0.0 0.0 0.0	648 515 444 231 107	58.9 51.5 40.4 21.0 9.7	81.6 69.3 55.9 29.1 13.5	90 34 52 45 11	8.2 3.4 4.7 4.1 1.0	27.4 11.3 15.8 13.7 3.3
Jared Crick Derek Wolfe Sylvester Williams Billy Winn	DE DE NT DE	11 10 11 11	11 10 11 1	0 0 0	OffPI/G 0.0 0.0 0.0 0.0 0.0 0.0	OffPI% 0.0 0.0 0.0 0.0 0.0 0.0 0.0	648 515 444 231	58.9 51.5 40.4 21.0	81.6 69.3 55.9 29.1	90 34 52 45	8.2 3.4 4.7 4.1	27.4 11.3 15.8 13.7
Jared Crick Derek Wolfe Sylvester Williams Billy Winn Adam Gotsis	DE DE NT DE DE	11 10 11 11 11 9	11 10 11 1 0	0 0 0 0	OffPI/G 0.0 0.0 0.0 0.0 0.0 0.0 0.0 Line	0.0 0.0 0.0 0.0 0.0 0.0 0.0 0.0	648 515 444 231 107 81	58.9 51.5 40.4 21.0 9.7 9.0	81.6 69.3 55.9 29.1 13.5 13.1	90 34 52 45 11 5	8.2 3.4 4.7 4.1 1.0 0.6	27.4 11.3 15.8 13.7 3.3 2.0
Jared Crick Derek Wolfe Sylvester Williams Billy Winn Adam Gotsis Darius Kilgo	DE DE NT DE DE NT	11 10 11 11	11 10 11 1 0	0 0 0 0 0	OffPI/G 0.0 0.0 0.0 0.0 0.0 0.0	OffPI% 0.0 0.0 0.0 0.0 0.0 0.0 0.0	648 515 444 231 107	58.9 51.5 40.4 21.0 9.7	81.6 69.3 55.9 29.1 13.5	90 34 52 45 11 5	8.2 3.4 4.7 4.1 1.0 0.6	27.4 11.3 15.8 13.7 3.3
Jared Crick Derek Wolfe Sylvester Williams Billy Winn Adam Gotsis Darius Kilgo	DE DE NT DE DE NT Pos	11 10 11 11 11 9	11 10 11 1 0 0	0 0 0 0 0	OffPI/G  0.0  0.0  0.0  0.0  0.0  0.0  tine OffPI/G	OffPI%  0.0  0.0  0.0  0.0  0.0  0.0  0.0  backers  OffPI%	648 515 444 231 107 81 DefPl	58.9 51.5 40.4 21.0 9.7 9.0 <b>DefPI/G</b>	81.6 69.3 55.9 29.1 13.5 13.1	90 34 52 45 11 5	8.2 3.4 4.7 4.1 1.0 0.6	27.4 11.3 15.8 13.7 3.3 2.0
Jared Crick Derek Wolfe Sylvester Williams Billy Winn Adam Gotsis Darius Kilgo  Name Von Miller Brandon Marshall Todd Davis	DE DE NT DE DE NT Pos LB	11 10 11 11 11 9 <b>G</b>	11 10 11 1 0 0	0 0 0 0 0 0 0	OffPI/G  0.0  0.0  0.0  0.0  0.0  tine  OffPI/G  0.0	0ffPl% 0.0 0.0 0.0 0.0 0.0 0.0 0.0 backers 0ffPl% 0.0	648 515 444 231 107 81 <b>DefPl</b> 634	58.9 51.5 40.4 21.0 9.7 9.0 <b>DefPI/G</b> 57.6	81.6 69.3 55.9 29.1 13.5 13.1 <b>DefPI%</b> 79.8	90 34 52 45 11 5 <b>SpTmPl S</b>	8.2 3.4 4.7 4.1 1.0 0.6 SpTmPI/G 0.0	27.4 11.3 15.8 13.7 3.3 2.0 SpTmPl% 0.0
Jared Crick Derek Wolfe Sylvester Williams Billy Winn Adam Gotsis Darius Kilgo  Name Von Miller Brandon Marshall Todd Davis Shane Ray	DE DE NT DE DE NT V Pos LB LB LB LB	11 10 11 11 11 9 <b>G</b> 11 10	11 10 11 1 0 0 <b>GS</b> 11 9 11	0 0 0 0 0 0 0 0 0 0	OffPI/G  0.0  0.0  0.0  0.0  0.0  0.0  Line  OffPI/G  0.0  0.0  0.0  0.0	OffPI%  0.0  0.0  0.0  0.0  0.0  0.0  backers  OffPI%  0.0  0.0  0.0  0.0	648 515 444 231 107 81 <b>DefPI</b> 634 556 495 472	58.9 51.5 40.4 21.0 9.7 9.0 <b>DefPI/G</b> 57.6 55.6 45.0 42.9	81.6 69.3 55.9 29.1 13.5 13.1 <b>DefPl%</b> 79.8 78.0 62.3 59.4	90 34 52 45 11 5 <b>SpTmPl S</b> 0 31 67 0	8.2 3.4 4.7 4.1 1.0 0.6 6pTmPl/G 0.0 3.1 6.1 0.0	27.4 11.3 15.8 13.7 3.3 2.0 SpTmPl% 0.0 10.3 20.4 0.0
Jared Crick Derek Wolfe Sylvester Williams Billy Winn Adam Gotsis Darius Kilgo  Name Von Miller Brandon Marshall Todd Davis Shane Ray Shaquil Barrett	DE DE NT DE DE NT Pos LB LB LB LB LB	11 10 11 11 11 9 <b>G</b> 11 10 11	11 10 11 1 0 0 <b>GS</b> 11 9 11 7	0 0 0 0 0 0 0 0 0 0 0 0	OffPI/G  0.0  0.0  0.0  0.0  0.0  0.0  Line  OffPI/G  0.0  0.0  0.0  0.0  0.0  0.0	OffPI%  0.0  0.0  0.0  0.0  0.0  0.0  backers  OffPI%  0.0  0.0  0.0  0.0  0.0	648 515 444 231 107 81 <b>DefPI</b> 634 556 495 472 286	58.9 51.5 40.4 21.0 9.7 9.0 <b>DefPI/G</b> 57.6 55.6 45.0 42.9 26.0	81.6 69.3 55.9 29.1 13.5 13.1 <b>DefPl%</b> 79.8 78.0 62.3 59.4 36.0	90 34 52 45 11 5 <b>SpTmPl S</b> 0 31 67 0	8.2 3.4 4.7 4.1 1.0 0.6 SPTMPI/G 0.0 3.1 6.1 0.0 15.4	27.4 11.3 15.8 13.7 3.3 2.0 SpTmPl% 0.0 10.3 20.4 0.0 51.4
Jared Crick Derek Wolfe Sylvester Williams Billy Winn Adam Gotsis Darius Kilgo  Name Von Miller Brandon Marshall Todd Davis Shane Ray Shaquil Barrett Corey Nelson	DE DE NT DE DE NT Pos LB LB LB LB LB LB	11 10 11 11 11 9 <b>G</b> 11 10 11 11	11 10 11 1 0 0 <b>GS</b> 11 9 11 7	0 0 0 0 0 0 0 0 0 0 0	OffPI/G  0.0  0.0  0.0  0.0  0.0  0.0  Line  OffPI/G  0.0  0.0  0.0  0.0  0.0  0.0  0.0  0	OffPI%  0.0  0.0  0.0  0.0  0.0  0.0  backers  OffPI%  0.0  0.0  0.0  0.0  0.0  0.0  0.0	648 515 444 231 107 81 <b>DefPI</b> 634 556 495 472 286 238	58.9 51.5 40.4 21.0 9.7 9.0 <b>DefPI/G</b> 57.6 55.6 45.0 42.9 26.0 21.6	81.6 69.3 55.9 29.1 13.5 13.1 <b>DefPl%</b> 79.8 78.0 62.3 59.4 36.0 30.0	90 34 52 45 11 5 <b>SpTmPl S</b> 0 31 67 0 169 231	8.2 3.4 4.7 4.1 1.0 0.6 SPTmPl/G 0.0 3.1 6.1 0.0 15.4 21.0	27.4 11.3 15.8 13.7 3.3 2.0 <b>SpTmPl%</b> 0.0 10.3 20.4 0.0 51.4 70.2
Jared Crick Derek Wolfe Sylvester Williams Billy Winn Adam Gotsis Darius Kilgo  Name Von Miller Brandon Marshall Todd Davis Shane Ray Shaquil Barrett Corey Nelson DeMarcus Ware	DE DE NT DE DE NT  Pos LB LB LB LB LB LB LB	11 10 11 11 11 9 <b>G</b> 11 10 11 11 11 11	11 10 11 1 0 0 <b>GS</b> 11 9 11 7 0	0 0 0 0 0 0 0 0 0 0 0 0 0 0 0 0 0 0 0	OffPI/G  0.0  0.0  0.0  0.0  0.0  0.0  Line  OffPI/G  0.0  0.0  0.0  0.0  0.0  0.0  0.0  0	OffPI%  0.0  0.0  0.0  0.0  0.0  0.0  backers  OffPI%  0.0  0.0  0.0  0.0  0.0  0.0  0.0  0	648 515 444 231 107 81 <b>DefPI</b> 634 556 495 472 286 238 193	58.9 51.5 40.4 21.0 9.7 9.0 <b>DefPI/G</b> 57.6 55.6 45.0 42.9 26.0 21.6 32.2	81.6 69.3 55.9 29.1 13.5 13.1 <b>DefPl%</b> 79.8 78.0 62.3 59.4 36.0 30.0 42.6	90 34 52 45 11 5 <b>SpTmPl S</b> 0 31 67 0 169 231	8.2 3.4 4.7 4.1 1.0 0.6 5PTmPI/G 0.0 3.1 6.1 0.0 15.4 21.0 0.0	27.4 11.3 15.8 13.7 3.3 2.0 <b>SpTmPl%</b> 0.0 10.3 20.4 0.0 51.4 70.2 0.0
Jared Crick Derek Wolfe Sylvester Williams Billy Winn Adam Gotsis Darius Kilgo  Name Von Miller Brandon Marshall Todd Davis Shane Ray Shaquil Barrett Corey Nelson DeMarcus Ware Dekoda Watson	DE DE NT DE DE NT Pos LB LB LB LB LB LB LB LB LB	11 10 11 11 11 9 <b>G</b> 11 10 11 11 11 6	11 10 11 1 0 0 6S 11 9 11 7 0 2 4	0 0 0 0 0 0 0 0 0 0 0 0 0 0 0 0 0 0 0	OffPI/G  0.0  0.0  0.0  0.0  0.0  Line  OffPI/G  0.0  0.0  0.0  0.0  0.0  0.0  0.0  0	OffPI%  0.0  0.0  0.0  0.0  0.0  0.0  backers  OffPI%  0.0  0.0  0.0  0.0  0.0  0.0  0.0  0	648 515 444 231 107 81 <b>DefPI</b> 634 556 495 472 286 238 193 39	58.9 51.5 40.4 21.0 9.7 9.0 <b>DefPI/G</b> 57.6 55.6 45.0 42.9 26.0 21.6 32.2 3.5	81.6 69.3 55.9 29.1 13.5 13.1 <b>DefPI%</b> 79.8 78.0 62.3 59.4 36.0 30.0 42.6 4.9	90 34 52 45 11 5 <b>SpTmPl S</b> 0 31 67 0 169 231 0 272	8.2 3.4 4.7 4.1 1.0 0.6 5PTmPI/G 0.0 3.1 6.1 0.0 15.4 21.0 0.0 24.7	27.4 11.3 15.8 13.7 3.3 2.0 <b>SpTmPl%</b> 0.0 10.3 20.4 0.0 51.4 70.2 0.0 82.7
Jared Crick Derek Wolfe Sylvester Williams Billy Winn Adam Gotsis Darius Kilgo  Name Von Miller Brandon Marshall Todd Davis Shane Ray Shaquil Barrett Corey Nelson DeMarcus Ware	DE DE NT DE DE NT  Pos LB LB LB LB LB LB LB	11 10 11 11 11 9 <b>G</b> 11 10 11 11 11 11	11 10 11 1 0 0 <b>GS</b> 11 9 11 7 0	0 0 0 0 0 0 0 0 0 0 0 0 0 0 0 0 0 0 0	OffPI/G  0.0  0.0  0.0  0.0  0.0  Line  OffPI/G  0.0  0.0  0.0  0.0  0.0  0.0  0.0  0	OffPI%  0.0  0.0  0.0  0.0  0.0  0.0  backers  OffPI%  0.0  0.0  0.0  0.0  0.0  0.0  0.0  0	648 515 444 231 107 81 <b>DefPI</b> 634 556 495 472 286 238 193	58.9 51.5 40.4 21.0 9.7 9.0 <b>DefPI/G</b> 57.6 55.6 45.0 42.9 26.0 21.6 32.2	81.6 69.3 55.9 29.1 13.5 13.1 <b>DefPl%</b> 79.8 78.0 62.3 59.4 36.0 30.0 42.6	90 34 52 45 11 5 <b>SpTmPl S</b> 0 31 67 0 169 231	8.2 3.4 4.7 4.1 1.0 0.6 5PTmPI/G 0.0 3.1 6.1 0.0 15.4 21.0 0.0	27.4 11.3 15.8 13.7 3.3 2.0 <b>SpTmPl%</b> 0.0 10.3 20.4 0.0 51.4 70.2 0.0
Jared Crick Derek Wolfe Sylvester Williams Billy Winn Adam Gotsis Darius Kilgo  Name Von Miller Brandon Marshall Todd Davis Shane Ray Shaquil Barrett Corey Nelson DeMarcus Ware Dekoda Watson	DE DE NT DE DE NT Pos LB LB LB LB LB LB LB LB LB	11 10 11 11 11 9 <b>G</b> 11 10 11 11 11 6	11 10 11 1 0 0 6S 11 9 11 7 0 2 4	0 0 0 0 0 0 0 0 0 0 0 0 0 0 0 0 0 0 0	OffPI/G  0.0  0.0  0.0  0.0  0.0  Line  OffPI/G  0.0  0.0  0.0  0.0  0.0  0.0  0.0  0	OffPI%  0.0  0.0  0.0  0.0  0.0  0.0  backers  OffPI%  0.0  0.0  0.0  0.0  0.0  0.0  0.0  0	648 515 444 231 107 81 <b>DefPI</b> 634 556 495 472 286 238 193 39	58.9 51.5 40.4 21.0 9.7 9.0 <b>DefPI/G</b> 57.6 55.6 45.0 42.9 26.0 21.6 32.2 3.5	81.6 69.3 55.9 29.1 13.5 13.1 <b>DefPI%</b> 79.8 78.0 62.3 59.4 36.0 30.0 42.6 4.9	90 34 52 45 11 5 <b>SpTmPl S</b> 0 31 67 0 169 231 0 272 191	8.2 3.4 4.7 4.1 1.0 0.6 5pTmPl/G 0.0 3.1 6.1 0.0 15.4 21.0 0.0 24.7 17.4	27.4 11.3 15.8 13.7 3.3 2.0 <b>SpTmPl%</b> 0.0 10.3 20.4 0.0 51.4 70.2 0.0 82.7
Jared Crick Derek Wolfe Sylvester Williams Billy Winn Adam Gotsis Darius Kilgo  Name Von Miller Brandon Marshall Todd Davis Shane Ray Shaquil Barrett Corey Nelson DeMarcus Ware Dekoda Watson Zaire Anderson	DE DE NT DE DE NT Pos LB	11 10 11 11 11 9 <b>G</b> 11 10 11 11 11 11 11	11 10 11 1 0 0 <b>GS</b> 11 9 11 7 0 2 4 0	0 0 0 0 0 0 0 0 0 0 0 0 0	OffPI/G  0.0  0.0  0.0  0.0  0.0  0.0  Eine  OffPI/G  0.0  0.0  0.0  0.0  0.0  0.0  0.0  0	0ffPl% 0.0 0.0 0.0 0.0 0.0 0.0 0.0 backers OffPl% 0.0 0.0 0.0 0.0 0.0 0.0 0.0 0.0 0.0 0.	648 515 444 231 107 81 <b>DefPI</b> 634 556 495 472 286 238 193 39 12 <b>DefPI</b> 767	58.9 51.5 40.4 21.0 9.7 9.0 <b>DefPI/G</b> 57.6 55.6 45.0 42.9 26.0 21.6 32.2 3.5 1.1	81.6 69.3 55.9 29.1 13.5 13.1  DefPl% 79.8 78.0 62.3 59.4 36.0 30.0 42.6 4.9 1.5  DefPl% 96.6	90 34 52 45 11 5 SpTmPl S 0 31 67 0 169 231 0 272 191 SpTmPl S	8.2 3.4 4.7 4.1 1.0 0.6 5pTmPl/G 0.0 3.1 6.1 0.0 15.4 21.0 0.0 24.7 17.4	27.4 11.3 15.8 13.7 3.3 2.0  SpTmPl% 0.0 10.3 20.4 0.0 51.4 70.2 0.0 82.7 58.1  SpTmPl% 0.0
Jared Crick Derek Wolfe Sylvester Williams Billy Winn Adam Gotsis Darius Kilgo  Name Von Miller Brandon Marshall Todd Davis Shane Ray Shaquil Barrett Corey Nelson DeMarcus Ware Dekoda Watson Zaire Anderson  Name T.J. Ward Chris Harris Jr.	DE DE NT DE DE NT Pos LB LB LB LB LB LB CB CB CB	11 10 11 11 11 11 9 <b>G</b> 11 11 11 11 6 11 11	11 10 11 1 0 0 6S 11 7 0 2 4 0 0	0 0 0 0 0 0 0 0 0 0 0 0 0 0 0 0 0 0 0	OffPI/G  0.0  0.0  0.0  0.0  0.0  Line  OffPI/G  0.0  0.0  0.0  0.0  0.0  0.0  Defen  OffPI/G  0.0  0.0	OffPI%  0.0  0.0  0.0  0.0  0.0  0.0  backers  OffPI%  0.0  0.0  0.0  0.0  0.0  0.0  0.0  0	648 515 444 231 107 81  DefPI 634 556 495 472 286 238 193 39 12  DefPI 767 764	58.9 51.5 40.4 21.0 9.7 9.0  DefPI/G 57.6 55.6 45.0 42.9 26.0 21.6 32.2 3.5 1.1  DefPI/G 69.7 69.5	81.6 69.3 55.9 29.1 13.5 13.1  DefPl% 79.8 78.0 62.3 59.4 36.0 30.0 42.6 4.9 1.5  DefPl% 96.6 96.2	90 34 52 45 11 5 SpTmPl S 0 31 67 0 169 231 0 272 191 SpTmPl S	8.2 3.4 4.7 4.1 1.0 0.6 SpTmPI/G 0.0 3.1 6.1 0.0 15.4 21.0 0.0 24.7 17.4 spTmPI/G 0.0	27.4 11.3 15.8 13.7 3.3 2.0  SpTmPl% 0.0 10.3 20.4 0.0 51.4 70.2 0.0 82.7 58.1  SpTmPl% 0.0 0.0
Jared Crick Derek Wolfe Sylvester Williams Billy Winn Adam Gotsis Darius Kilgo  Name Von Miller Brandon Marshall Todd Davis Shane Ray Shaquil Barrett Corey Nelson DeMarcus Ware Dekoda Watson Zaire Anderson  Name T.J. Ward Chris Harris Jr. Darian Stewart	DE DE NT DE DE NT Pos LB LB LB LB LB CB CB CS CB S	11 10 11 11 11 9  G 11 11 11 11 6 11 11 11 11 11	11 10 11 1 0 0 6S 11 7 0 2 4 0 0	0 0 0 0 0 0 0 0 0 0 0 0 0 0 0 0 0 0 0	OffPI/G  0.0  0.0  0.0  0.0  0.0  Line  OffPI/G  0.0  0.0  0.0  0.0  0.0  0.0  0.0  Defen  OffPI/G  0.0  0.0  0.0  Online  OffPI/G  0.0  Online  Onlin	OffPI%  0.0  0.0  0.0  0.0  0.0  0.0  backers  OffPI%  0.0  0.0  0.0  0.0  0.0  0.0  0.0  0	648 515 444 231 107 81  DefPI 634 556 495 472 286 238 193 39 12  DefPI 767 764 753	58.9 51.5 40.4 21.0 9.7 9.0  DefPI/G 57.6 55.6 45.0 42.9 26.0 21.6 32.2 3.5 1.1  DefPI/G 69.7 69.5 68.5	81.6 69.3 55.9 29.1 13.5 13.1  DefPl% 79.8 78.0 62.3 59.4 36.0 30.0 42.6 4.9 1.5  DefPl% 96.6 96.2 94.8	90 34 52 45 11 5  SpTmPl S 0 31 67 0 169 231 0 272 191  SpTmPl S 0 0 42	8.2 3.4 4.7 4.1 1.0 0.6 SPTmPI/G 0.0 3.1 6.1 0.0 15.4 21.0 0.0 24.7 17.4 SPTmPI/G 0.0 3.3 3.1 0.0 0.0 0.0 0.0 0.0 0.0 0.0 0	27.4 11.3 15.8 13.7 3.3 2.0  SpTmPl% 0.0 10.3 20.4 0.0 51.4 70.2 0.0 82.7 58.1  SpTmPl% 0.0 0.0 12.8
Jared Crick Derek Wolfe Sylvester Williams Billy Winn Adam Gotsis Darius Kilgo  Name Von Miller Brandon Marshall Todd Davis Shane Ray Shaquil Barrett Corey Nelson DeMarcus Ware Dekoda Watson Zaire Anderson  Name T.J. Ward Chris Harris Jr. Darian Stewart Aqib Talib	DE DE NT DE DE NT Pos LB LB LB LB LB CB CB CB	11 10 11 11 11 11 9  G 11 11 11 11 6 11 11 11 6 11 11 11 8	11 10 11 1 0 0 6S 11 7 0 2 4 0 0 0	0 0 0 0 0 0 0 0 0 0 0 0 0 0 0 0 0 0 0	OffPI/G  0.0  0.0  0.0  0.0  0.0  Line  OffPI/G  0.0  0.0  0.0  0.0  0.0  0.0  0.0  Defen  OffPI/G  0.0  0.0  0.0  0.0  0.0  0.0  0.0  0	OffPI%  0.0  0.0  0.0  0.0  0.0  0.0  backers  OffPI%  0.0  0.0  0.0  0.0  0.0  0.0  0.0  0	648 515 444 231 107 81 <b>DefPI</b> 634 556 495 472 286 238 193 39 12 <b>DefPI</b> 767 764 753 528	58.9 51.5 40.4 21.0 9.7 9.0  DefPI/G 57.6 55.6 45.0 42.9 26.0 21.6 32.2 3.5 1.1  DefPI/G 69.7 69.5 68.5 66.0	81.6 69.3 55.9 29.1 13.5 13.1  DefPl% 79.8 78.0 62.3 59.4 36.0 30.0 42.6 4.9 1.5  DefPl% 96.6 96.2 94.8 92.0	90 34 52 45 11 5 SpTmPl S 0 31 67 0 169 231 0 272 191 SpTmPl S 0 0 42 32	8.2 3.4 4.7 4.1 1.0 0.6 SPTmPI/G 0.0 3.1 6.1 0.0 15.4 21.0 0.0 24.7 17.4 SPTmPI/G 0.0 3.4 4.7 4.1 0.0 3.1 0.0 0.0 0.0 0.0 0.0 0.0 0.0 0	27.4 11.3 15.8 13.7 3.3 2.0  SpTmPl% 0.0 10.3 20.4 0.0 51.4 70.2 0.0 82.7 58.1  SpTmPl% 0.0 0.0 12.8 13.3
Jared Crick Derek Wolfe Sylvester Williams Billy Winn Adam Gotsis Darius Kilgo  Name Von Miller Brandon Marshall Todd Davis Shane Ray Shaquil Barrett Corey Nelson DeMarcus Ware Dekoda Watson Zaire Anderson  Name T.J. Ward Chris Harris Jr. Darian Stewart Aqib Talib Bradley Roby	DE DE NT DE DE NT Pos LB LB LB LB LB CB CB CB	11 10 11 11 11 11 9 <b>G</b> 11 11 11 11 6 11 11 11 8 11	11 10 11 1 0 0 <b>GS</b> 11 7 0 2 4 0 0 0 <b>GS</b> 11 11 7	0 0 0 0 0 0 0 0 0 0 0 0 0 0 0 0 0 0 0	OffPI/G  0.0  0.0  0.0  0.0  0.0  Line  OffPI/G  0.0  0.0  0.0  0.0  0.0  0.0  0.0  0	OffPI%  0.0  0.0  0.0  0.0  0.0  0.0  backers  OffPI%  0.0  0.0  0.0  0.0  0.0  0.0  0.0  0	648 515 444 231 107 81 <b>DefPI</b> 634 556 495 472 286 238 193 39 12 <b>DefPI</b> 767 764 753 528 519	58.9 51.5 40.4 21.0 9.7 9.0  DefPl/G 57.6 55.6 45.0 42.9 26.0 21.6 32.2 3.5 1.1  DefPl/G 69.7 69.5 68.5 66.0 47.2	81.6 69.3 55.9 29.1 13.5 13.1  DefPl% 79.8 78.0 62.3 59.4 36.0 30.0 42.6 4.9 1.5  DefPl% 96.6 96.2 94.8 92.0 65.4	90 34 52 45 11 5 SpTmPl S 31 67 0 169 231 0 272 191 SpTmPl S 0 42 32 22	8.2 3.4 4.7 4.1 1.0 0.6 SPTmPI/G 0.0 3.1 6.1 0.0 15.4 21.0 0.0 24.7 17.4 SPTmPI/G 0.0 0.0 3.1 4.1 0.0 24.7 17.4 SPTmPI/G 0.0 0.0 24.7 17.4 SPTmPI/G 0.0 0.0 0.0 0.0 0.0 0.0 0.0 0.	27.4 11.3 15.8 13.7 3.3 2.0  SpTmPl% 0.0 10.3 20.4 0.0 51.4 70.2 0.0 82.7 58.1  SpTmPl% 0.0 0.0 12.8 13.3 6.7
Jared Crick Derek Wolfe Sylvester Williams Billy Winn Adam Gotsis Darius Kilgo  Name Von Miller Brandon Marshall Todd Davis Shane Ray Shaquil Barrett Corey Nelson DeMarcus Ware Dekoda Watson Zaire Anderson  Name T.J. Ward Chris Harris Jr. Darian Stewart Aqib Talib Bradley Roby Will Parks	DE DE NT DE DE NT Pos LB LB LB LB LB CB CB S CB S	11 10 11 11 11 9  G 11 11 11 11 6 11 11 11 11 11 11 11 11 1	11 10 11 1 0 0 <b>GS</b> 11 9 11 7 0 2 4 0 0 0 <b>GS</b> 11 11 11 11 11 8 3	0 0 0 0 0 0 0 0 0 0 0 0 0 0 0 0 0 0 0	OffPI/G  0.0  0.0  0.0  0.0  0.0  Line  OffPI/G  0.0  0.0  0.0  0.0  0.0  0.0  0.0  0	OffPI%  0.0  0.0  0.0  0.0  0.0  backers  OffPI%  0.0  0.0  0.0  0.0  0.0  0.0  0.0  0	648 515 444 231 107 81  DefPl 634 556 472 286 238 193 39 12  DefPl 767 764 753 528 519 175	58.9 51.5 40.4 21.0 9.7 9.0  DefPI/G 57.6 55.6 45.0 42.9 26.0 21.6 32.2 3.5 1.1  DefPI/G 69.7 69.5 68.5 66.0 47.2 15.9	81.6 69.3 55.9 29.1 13.5 13.1  DefPl% 79.8 78.0 62.3 30.0 42.6 4.9 1.5  DefPl% 96.6 96.2 94.8 92.0 65.4 22.0	90 34 52 45 11 5 SpTmPl S 31 67 0 169 231 0 272 191 SpTmPl S 0 42 32 22 230	8.2 3.4 4.7 4.1 1.0 0.6 SPTmPI/G 0.0 3.1 6.1 0.0 24.7 17.4 SPTmPI/G 0.0 0.0 3.8 4.0 2.0 2.0 2.0	27.4 11.3 15.8 13.7 3.3 2.0  SpTmPl% 0.0 10.3 20.4 0.0 51.4 70.2 0.0 82.7 58.1  SpTmPl% 0.0 0.0 12.8 13.3 6.7 69.9
Jared Crick Derek Wolfe Sylvester Williams Billy Winn Adam Gotsis Darius Kilgo  Name Von Miller Brandon Marshall Todd Davis Shane Ray Shaquil Barrett Corey Nelson DeMarcus Ware Dekoda Watson Zaire Anderson  Name T.J. Ward Chris Harris Jr. Darian Stewart Aqib Talib Bradley Roby	DE DE NT DE DE NT Pos LB LB LB LB LB CB CB CB	11 10 11 11 11 11 9 <b>G</b> 11 11 11 11 6 11 11 11 8 11	11 10 11 1 0 0 <b>GS</b> 11 7 0 2 4 0 0 0 <b>GS</b> 11 11 7	0 0 0 0 0 0 0 0 0 0 0 0 0 0 0 0 0 0 0	OffPI/G  0.0  0.0  0.0  0.0  0.0  Line  OffPI/G  0.0  0.0  0.0  0.0  0.0  0.0  0.0  0	OffPI%  0.0  0.0  0.0  0.0  0.0  0.0  backers  OffPI%  0.0  0.0  0.0  0.0  0.0  0.0  0.0  0	648 515 444 231 107 81 <b>DefPI</b> 634 556 495 472 286 238 193 39 12 <b>DefPI</b> 767 764 753 528 519	58.9 51.5 40.4 21.0 9.7 9.0  DefPl/G 57.6 55.6 45.0 42.9 26.0 21.6 32.2 3.5 1.1  DefPl/G 69.7 69.5 68.5 66.0 47.2	81.6 69.3 55.9 29.1 13.5 13.1  DefPl% 79.8 78.0 62.3 59.4 36.0 30.0 42.6 4.9 1.5  DefPl% 96.6 96.2 94.8 92.0 65.4	90 34 52 45 11 5 SpTmPl S 31 67 0 169 231 0 272 191 SpTmPl S 0 42 32 22	8.2 3.4 4.7 4.1 1.0 0.6 SPTmPI/G 0.0 3.1 6.1 0.0 15.4 21.0 0.0 24.7 17.4 SPTmPI/G 0.0 0.0 3.1 4.1 0.0 24.7 17.4 SPTmPI/G 0.0 0.0 24.7 17.4 SPTmPI/G 0.0 0.0 0.0 0.0 0.0 0.0 0.0 0.	27.4 11.3 15.8 13.7 3.3 2.0  SpTmPl% 0.0 10.3 20.4 0.0 51.4 70.2 0.0 82.7 58.1  SpTmPl% 0.0 0.0 12.8 13.3 6.7
Jared Crick Derek Wolfe Sylvester Williams Billy Winn Adam Gotsis Darius Kilgo  Name Von Miller Brandon Marshall Todd Davis Shane Ray Shaquil Barrett Corey Nelson DeMarcus Ware Dekoda Watson Zaire Anderson  Name T.J. Ward Chris Harris Jr. Darian Stewart Aqib Talib Bradley Roby Will Parks Justin Simmons	DE DE NT DE DE NT Pos LB LB LB LB LB CB S CB CB S S	11 10 11 11 11 9  G 11 11 11 11 6 11 11 11 11 11 8 11 11 8	11 10 11 1 0 0 6S 11 9 11 7 0 2 4 0 0 0 6S 11 11 11 11 11 11 11 11 11 10 0 0	0 0 0 0 0 0 0 0 0 0 0 0 0 0 0 0 0 0 0	OffPI/G  0.0  0.0  0.0  0.0  0.0  Line  OffPI/G  0.0  0.0  0.0  0.0  0.0  0.0  0.0  0	OffPI%  0.0 0.0 0.0 0.0 0.0 0.0 backers OffPI% 0.0 0.0 0.0 0.0 0.0 0.0 0.0 0.0 0.0 0.	648 515 444 231 107 81  DefPl 634 556 495 472 286 238 193 39 12  DefPl 767 764 753 528 519 175 142	58.9 51.5 40.4 21.0 9.7 9.0  DefPI/G 57.6 55.6 45.0 42.9 26.0 21.6 32.2 3.5 1.1  DefPI/G 69.7 69.5 68.5 66.0 47.2 15.9 17.8	81.6 69.3 55.9 29.1 13.5 13.1  DefPl% 79.8 78.0 62.3 30.0 42.6 4.9 1.5  DefPl% 96.6 96.2 94.8 92.0 65.4 22.0 23.9	90 34 52 45 11 5 SpTmPl S 0 31 67 0 169 231 0 272 191 SpTmPl S 0 0 42 32 22 230 171	8.2 3.4 4.7 4.1 1.0 0.6 SPTmPI/G 0.0 15.4 21.0 0.0 24.7 17.4 SPTmPI/G 0.0 0.0 24.7 17.4 20.0 20.0 20.9 21.4	27.4 11.3 15.8 13.7 3.3 2.0  SpTmPl% 0.0 10.3 20.4 0.0 51.4 70.2 0.0 82.7 58.1  SpTmPl% 0.0 0.0 12.8 13.3 6.7 69.9 70.7
Jared Crick Derek Wolfe Sylvester Williams Billy Winn Adam Gotsis Darius Kilgo  Name Von Miller Brandon Marshall Todd Davis Shane Ray Shaquil Barrett Corey Nelson DeMarcus Ware Dekoda Watson Zaire Anderson  Name T.J. Ward Chris Harris Jr. Darian Stewart Aqib Talib Bradley Roby Will Parks Justin Simmons Lorenzo Doss	DE DE NT DE DE NT Pos LB LB LB LB LB CB S CCB S CCB S CCB S CCB	11 10 11 11 11 9  G 11 11 11 11 6 11 11 11 8 11 11 8 4	11 10 11 1 0 0 6S 11 7 0 0 2 4 0 0 0 6S 11 11 11 11 11 8 3 0 0	0 0 0 0 0 0 0 0 0 0 0 0 0 0 0 0 0 0 0	OffPI/G  0.0 0.0 0.0 0.0 0.0 0.0 0.0 0.0 0.0 0	OffPI%  0.0 0.0 0.0 0.0 0.0 0.0 0.0 0.0 0.0 0	648 515 444 231 107 81  DefPl 634 556 495 286 238 193 39 12  DefPl 767 764 753 528 519 175 142 75	58.9 51.5 40.4 21.0 9.7 9.0  DefPI/G 57.6 55.6 45.0 42.9 26.0 21.6 32.2 3.5 1.1  DefPI/G 69.7 69.5 68.5 66.0 47.2 15.9 17.8 18.8	81.6 69.3 55.9 29.1 13.5 13.1  DefPl% 79.8 78.0 62.3 359.4 36.0 30.0 42.6 4.9 1.5  DefPl% 96.6 96.2 94.8 92.0 65.4 22.0 23.9 26.1	90 34 52 45 11 5  SpTmPl 9 0 31 67 0 169 231 0 272 191  SpTmPl 9 232 24 22 230 171 23	8.2 3.4 4.7 4.1 1.0 0.6 SPTmPI/G 0.0 15.4 21.0 0.0 24.7 17.4 SPTmPI/G 0.0 0.0 3.1 6.1 0.0 0.0 24.7 17.4 5.5 SPTmPI/G 0.0 24.7 17.4 5.5 SPTmPI/G 0.0 25.7 17.4 17	27.4 11.3 15.8 13.7 3.3 2.0  SpTmPl% 0.0 10.3 20.4 0.0 51.4 70.2 0.0 0.0 82.7 58.1  SpTmPl% 0.0 0.0 12.8 13.3 6.7 69.9 70.7 19.5
Jared Crick Derek Wolfe Sylvester Williams Billy Winn Adam Gotsis Darius Kilgo  Name Von Miller Brandon Marshall Todd Davis Shane Ray Shaquil Barrett Corey Nelson DeMarcus Ware Dekoda Watson Zaire Anderson  Name T.J. Ward Chris Harris Jr. Darian Stewart Aqib Talib Bradley Roby Will Parks Justin Simmons Lorenzo Doss Kayvon Webster	DE DE NT DE DE NT Pos LB LB LB LB CB CB CCB CCB CCB CCB CCB C	11 10 11 11 11 11 11 10 11 11 11 11 11 1	11 10 11 1 1 0 0 6 5 11 7 0 2 4 0 0 0 6 5 11 11 7 0 0 0	O O O O O O O O O O O O O O O O O O O	OffPI/G  0.0 0.0 0.0 0.0 0.0 0.0 0.0 0.0 0.0 0	OffPI%  0.0 0.0 0.0 0.0 0.0 0.0 backers OffPI% 0.0 0.0 0.0 0.0 0.0 0.0 0.0 0.0 0.0 0.	648 515 444 231 107 81  DefPI 634 556 495 472 286 238 193 39 12  DefPI 767 764 753 528 519 175 142 75 53	58.9 51.5 40.4 21.0 9.7 9.0  DefPI/G 57.6 55.6 45.0 42.9 26.0 21.6 32.2 3.5 1.1  DefPI/G 69.7 69.5 68.5 66.0 47.2 15.9 17.8 18.8 5.9	81.6 69.3 55.9 29.1 13.5 13.1  DefPl% 79.8 78.0 62.3 59.4 36.0 30.0 42.6 4.9 1.5  DefPl% 96.6 96.2 94.8 92.0 65.4 22.0 65.4 22.0 65.4 23.9 26.1 8.3	90 34 52 45 11 5  SpTmPl 9 0 31 67 0 169 231 0 272 191  SpTmPl 9 0 0 42 32 22 230 171 23 169	8.2 3.4 4.7 4.1 1.0 0.6 SPTmPI/G 0.0 3.1 6.1 0.0 15.4 21.0 0.0 24.7 17.4 SPTmPI/G 0.0 0.0 2.0 0.0 2.0 0.0 2.0 0.0 2.0 1.0 1.0 1.0 1.0 1.0 1.0 1.0 1	27.4 11.3 15.8 13.7 3.3 2.0  SpTmPl% 0.0 10.3 20.4 0.0 51.4 70.2 0.0 82.7 58.1  SpTmPl% 0.0 12.8 13.3 6.7 69.9 70.7 19.5 63.3
Jared Crick Derek Wolfe Sylvester Williams Billy Winn Adam Gotsis Darius Kilgo  Name Von Miller Brandon Marshall Todd Davis Shane Ray Shaquil Barrett Corey Nelson DeMarcus Ware Dekoda Watson Zaire Anderson  Name T.J. Ward Chris Harris Jr. Darian Stewart Aqib Talib Bradley Roby Will Parks Justin Simmons Lorenzo Doss Kayvon Webster Taurean Nixon Shiloh Keo	DE DE NT DE DE NT Pos LB LB LB LB LB CB S CCB S CCB S CB S CB	11 10 11 11 11 11 11 10 11 11 11 11 11 1	11 10 11 1 0 0 6S 11 7 0 2 4 0 0 0 6S 11 11 11 11 8 3 0 0 0	O O O O O O O O O O O O O O O O O O O	OffPI/G  0.0 0.0 0.0 0.0 0.0 0.0 0.0 0.0 0.0 0	OffPI%  0.0 0.0 0.0 0.0 0.0 0.0 0.0 0.0 0.0 0	648 515 444 231 107 81  DefPI 634 556 495 472 286 238 193 39 12  DefPI 767 764 753 528 519 175 142 75 53 5	58.9 51.5 40.4 21.0 9.7 9.0  DefPI/G 57.6 55.6 45.0 42.9 26.0 21.6 32.2 3.5 1.1  DefPI/G 69.7 69.5 68.5 66.0 47.2 15.9 17.8 18.8 5.9 5.0 0.3	81.6 69.3 55.9 29.1 13.5 13.1  DefPl% 79.8 78.0 62.3 59.4 36.0 30.0 42.6 4.9 1.5  DefPl% 96.6 96.2 94.8 92.0 65.4 22.0 23.9 26.1 8.3 5.7 0.5	90 34 52 45 11 5 SpTmPl S 0 31 67 0 169 231 0 272 191 SpTmPl S 22 230 171 23 169 17 69	8.2 3.4 4.7 4.1 1.0 0.6 SPTMPI/G 0.0 3.1 6.1 0.0 15.4 21.0 0.0 24.7 17.4 SPTMPI/G 0.0 0.0 3.8 4.0 2.0 2.0 2.0 2.0 2.0 2.0 2.0 2	27.4 11.3 15.8 13.7 3.3 2.0  SpTmPl% 0.0 10.3 20.4 0.0 51.4 70.2 0.0 82.7 58.1  SpTmPl% 0.0 0.0 12.8 13.3 6.7 69.9 70.7 19.5 63.3 53.1 79.3
Jared Crick Derek Wolfe Sylvester Williams Billy Winn Adam Gotsis Darius Kilgo  Name Von Miller Brandon Marshall Todd Davis Shane Ray Shaquil Barrett Corey Nelson DeMarcus Ware Dekoda Watson Zaire Anderson  Name T.J. Ward Chris Harris Jr. Darian Stewart Aqib Talib Bradley Roby Will Parks Justin Simmons Lorenzo Doss Kayvon Webster Taurean Nixon Shiloh Keo  Name	DE DE NT DE DE NT Pos LB LB LB LB LB CB CB S CCB CB CB S CB	11 10 11 11 11 11 11 10 11 11 11 11 11 1	11 10 11 1 0 0 6S 11 7 0 2 4 0 0 0 6S 11 11 11 11 8 3 0 0 0 0 0 0 0 0 0 0 0 0 0 0 0 0 0 0	0 0 0 0 0 0 0 0 0 0 0 0 0 0 0 0 0 0 0	OffPI/G  0.0 0.0 0.0 0.0 0.0 0.0 0.0 0.0 0.0 0	OffPI%  0.0 0.0 0.0 0.0 0.0 0.0 0.0 0.0 0.0 0	648 515 444 231 107 81  DefPI 634 556 495 472 286 238 193 39 12  DefPI 767 764 753 528 519 175 142 75 53 5 1  DefPI	58.9 51.5 40.4 21.0 9.7 9.0  DefPI/G 57.6 55.6 45.0 42.9 26.0 21.6 32.2 3.5 1.1  DefPI/G 69.7 69.5 68.5 66.0 47.2 15.9 17.8 18.8 5.9 5.0 0.3  DefPI/G	81.6 69.3 55.9 29.1 13.5 13.1  DefPI% 79.8 78.0 62.3 59.4 36.0 30.0 42.6 4.9 1.5  DefPI% 96.6 96.2 94.8 92.0 65.4 22.0 23.9 26.1 8.3 5.7 0.5	90 34 52 45 11 5 SpTmPl S 31 67 0 169 231 0 272 191 SpTmPl S 22 230 171 23 169 17 69 SpTmPl S	8.2 3.4 4.7 4.1 1.0 0.6 SPTmPI/G 0.0 3.1 6.1 0.0 24.7 17.4 SPTmPI/G 0.0 2.0 2.0 2.0 2.0 2.0 2.0 2.0	27.4 11.3 15.8 13.7 3.3 2.0  SpTmPl% 0.0 10.3 20.4 0.0 51.4 70.2 0.0 82.7 58.1  SpTmPl% 0.0 0.0 12.8 13.3 6.7 69.9 70.7 19.5 63.3 53.1 79.3
Jared Crick Derek Wolfe Sylvester Williams Billy Winn Adam Gotsis Darius Kilgo  Name Von Miller Brandon Marshall Todd Davis Shane Ray Shaquil Barrett Corey Nelson DeMarcus Ware Dekoda Watson Zaire Anderson  Name T.J. Ward Chris Harris Jr. Darian Stewart Aqib Talib Bradley Roby Will Parks Justin Simmons Lorenzo Doss Kayvon Webster Taurean Nixon Shiloh Keo	DE DE NT DE DE NT Pos LB LB LB LB LB CB S CCB S CCB S CB S CB	11 10 11 11 11 11 11 10 11 11 11 11 11 1	11 10 11 1 0 0 6S 11 7 0 2 4 0 0 0 6S 11 11 11 11 8 3 0 0 0	O O O O O O O O O O O O O O O O O O O	OffPI/G  0.0 0.0 0.0 0.0 0.0 0.0 0.0 0.0 0.0 0	OffPI%  0.0 0.0 0.0 0.0 0.0 0.0 0.0 0.0 0.0 0	648 515 444 231 107 81  DefPI 634 556 495 472 286 238 193 39 12  DefPI 767 764 753 528 519 175 142 75 53 5	58.9 51.5 40.4 21.0 9.7 9.0  DefPI/G 57.6 55.6 45.0 42.9 26.0 21.6 32.2 3.5 1.1  DefPI/G 69.7 69.5 68.5 66.0 47.2 15.9 17.8 18.8 5.9 5.0 0.3	81.6 69.3 55.9 29.1 13.5 13.1  DefPl% 79.8 78.0 62.3 59.4 36.0 30.0 42.6 4.9 1.5  DefPl% 96.6 96.2 94.8 92.0 65.4 22.0 23.9 26.1 8.3 5.7 0.5	90 34 52 45 11 5 SpTmPl S 0 31 67 0 169 231 0 272 191 SpTmPl S 22 230 171 23 169 17 69	8.2 3.4 4.7 4.1 1.0 0.6 SPTMPI/G 0.0 3.1 6.1 0.0 15.4 21.0 0.0 24.7 17.4 SPTMPI/G 0.0 0.0 3.8 4.0 2.0 2.0 2.0 2.0 2.0 2.0 2.0 2	27.4 11.3 15.8 13.7 3.3 2.0  SpTmPl% 0.0 10.3 20.4 0.0 51.4 70.2 0.0 82.7 58.1  SpTmPl% 0.0 0.0 12.8 13.3 6.7 69.9 70.7 19.5 63.3 53.1 79.3

Ē					DNC	JNGUS ZU	JIB GAME	-BY-GAM	E STATIS	TICS							
	(8/6)	(9/18)	9/25)	(10/2)	(10/9)	(10/13)	s. Hou. (10/24)	(10/30)	(11/6)	(11/13)	rs. K.G. (11/27)	(12/4)	at Tenn. (12/11)	(12/18)	12/25)	(1/1)	ASON
	s. Car. (9/8)	rs. Ind. (9/18)	at Cin. (9/25)	at T. B. (10/2)	rs. Atl. (10/9)	at S.D. (10/13)	s. Hou.	ıs S.D. (10/30)	at Oak. (11/6)	at N.O. (11/13)	s. K.C.	at Jack. (12/4)	t Tenn.	rs N.E. (12/18)	at K.C. (12/25)	s. Oak. (1/1)	REG. SEASON Total
First Downs Total	21	24	21	22	18	16	19	15	13	24	21					>	214
Rushing	9	7	3	4	5	6	11	5	1	3	6						60
Passing Penalty	11	13 4	13 5	14 4	10	10	9	10	9	20	12 3						131 24
Third-Down Efficiency					- 3												
Converted Attempts	5 10	5 11	6 12	3 13	4 16	6 15	3 11	5 15	3 11	11 19	9 20						60 153
Efficiency	50.0%	45.0%	50.0%	23.0%	25.0%	40.0%	27.0%	33.0%	27.0%	58.0%	45.0%						39.2%
Fourth-Down Efficiency Converted	1	0	0	0	4	0	0	0	0	0	1						(
Attempts	1	0	0	0	4	1	0	1	1	0	1						ę
Efficiency Total Offense	100.0%	0.0%	0.0%	0.0%	100.0%	0.0%	0.0%	0.0%	0.0%	0.0%	100.0%						66.7%
Net Yards	307	400	355	307	267	304	347	324	299	337	464						3711
Plays Avg./play	57 5.4	65 6.2	60 5.9	67 4.6	65 4.1	68 4.5	60 5.8	64 5.1	51 5.9	83 4.1	77 6.0						717 5.2
Rushing																	
Net Yards Attempts	148 29	134 31	52 23	89 32	84 24	84 16	190 35	57 25	33 12	103 37	124 38						1098 302
Avg./rush	5.1	4.3	2.3	2.8	3.5	5.3	5.4	2.3	2.8	2.8	3.3						3.6
TFL - yds. Passing	1-1	4-5	2-2	3-5	0-0	2-6	0-0	5-9	1-2	2-5	6-8						26-43
Net Yards	159	266	303	218	183	220	157	267	266	234	340						2613
Sacks Yds. Lost	2 19	1 0	<u>2</u> 9	20	6 40	2 10	0	9	2 17	6 24	5 28						31 176
Gross Yds.	178	266	312	238	223	230	157	276	283	258	368						2789
Attempts Compl.	26 18	33 22	35 23	31 19	35 23	50 30	25 14	38 20	37 18	40 25	34 20						384 232
Pct.	69.2%	66.7%	65.7%	61.3%	65.7%	60.0%	56.0%	52.6%	48.6%	62.5%	58.8%						60.4%
Int. Avg./play	<u>2</u> 5.7	7.8	8.2	6.2	4.5	4.2	6.3	7.3	6.8	<u>2</u> 5.1	0 8.7						7.3
Kickoffs											0.7						
No. In End Zone-TB	3-3	8 6-6	6 4-4	6 4-4	5 2-2	5 2-2	6 4-3	6 5-4	2-2	6 5-4	7 6-5						63 43-29
Punts																	
No. Yards	140	98	5 231	330	6 290	5 221	6 255	5 253	6 267	124	9 271						57 2480
Avg.	46.7	49.0	46.2	47.1	48.3	44.2	42.5	50.6	44.5	41.3	45.2						43.5
Net Avg. Had Blocked	42.7 0	39.0 0	41.4 0	41.9 0	43.8	38.6 0	40.7 0	47.8 0	39.2 0	40.0	40.5 0						41.5
Kicks, Had Blocked																	
Field Goals-PATs Punt Returns	0-0	0-0	0-1	0-0	0-0	0-0	0-0	0-0	0-0	0-0	0-0						0-1
No.	2	2	1	2	1	3	3	2	1	2	5						24 200
Yards Avg.	26 13.0	26 13.0	11 11.0	12 6.0	17 17.0	17 5.7	33 11.0	15 7.5	12 12.0	17 8.5	2.8						20L 8.3
Kickoff Returns	0	0	0	0	0	0		0	4	0	0						4,
No. Yards	0	0	3 83	0	3 65	2 46	1 19	0	79	0	0						16 292
Avg.	0.0	0.0	27.7	0.0	21.7	23.0	19.0	0.0	19.8	0.0	0.0						18.3
Interception Returns No.	1	1	1	2	0	0	0	3	0	2	0						10
Yards Avg.	0.0	46 46.0	1.0	40 20.0	0.0	0.0	0.0	97 32.3	0.0	11 5.5	0.0	_		_			195 19.5
Penalties																	
Number Yds. Lost	4 22	8 54	5 41	9 88	8 57	12 103	7 83	6 45	12 104	1 10	15 97						87 704
Fumbles							UU										
No. Lost	1	0	1	0	3	2	1 0	4 2	1	0	3					-	16
Touchdowns																	
Total TDs Rush	3	<u>3</u>	<u>4</u> 0	3 1	0	1 0	3 2	3 2	0	0	3						28 8
Pass	1	0	4	2	1	1	1	0	2	2	3						17
Returns Extra Points	0	2	0	0	0	0	0	1	0	0	0						3
Made-Attempts	3-3	3-3	2-4	3-3	1-1	1-1	3-3	3-3	2-2	2-2	3-3						26-28
Kicking MdAtt. Rushing MdAtt.	3-3 0-0	2-2 0-0	2-3 0-1	3-3 0-0	1-1 0-0	1-1 0-0	3-3 0-0	3-3 0-0	2-2 0-0	2-2 0-0	3-3 0-0						25-26 0-1
Passing MdAtt.	0-0	1-1	0-0	0-0	0-0	0-0	0-0	0-0	0-0	0-0	0-0						1-1
Field Goals Made-Attempts	0-0	4-5	1-1	2-2	3-3	2-3	2-2	2-2	2-2	3-4	2-3						23-27
Red Zone Efficiency																	
Scored-Attempts Efficiency	1-2 50.0%	1-4 25.0%	2-3 67.0%	3-4 75.0%	1-2 50.0%	1-2 50.0%	3-5 60.0%	2-6 33.0%	0-0	2-5 40.0%	1-3 33.0%						18-36 50.0%
Goal-to-Go Efficiency																	
Scored-Attempts Efficiency	1-1 100.0%	1-2 50.0%	2-3 67%	1-2 50.0%	1-1 100.0%	1-1 100.0%	3-4 75.0%	2-4 50.0%	0-0	1-1 100.0%	1-1 100.0%						14-20 70.0%
Safeties	0	0	0	0	0	0	0	0	0	0	0						(
Total Points Time of Poss. Avg.	21 27:41	34 30:41	29 27:54	27 31:24	16 31:08	13 26:32	27 30:38	27 26:52	20 18:32	25 39:22	27 37:19						266 29:10

					OPPO	ONENTS 2	016 GAM	IE-BY-GA	ME STATI	STICS							
	(8/8)	9/18)	/25)	10/2)	10/9)	10/13)	(10/24)	10/30)	11/6)	11/13)	(11/27)	12/4)	(12/11)	12/18)	12/25)	(1/1)	SON
	rs. Car. (9/8)	rs. Ind. (9/18)	at Cin. (9/25)	t T. B. (10/2)	's. Atl. (10/9)	at S.D. (10/13)	s. Hou. (10/24)	rs S.D. (10/30)	at Oak. (11/6)	at N.O. (11/13)	ıs. K.C. (11/27)	at Jack. (12/4)	at Tenn. (12/11)	rs N.E. (12/18)	at K.C. (12/25)	rs. Oak. (1/1)	REG. SEASON Total
First Downs Total	21	19	20	15	19	16	14	21	30	19	23	a					217
Rushing	8	4	7	3	8	5	5	5	11	4	5						65
Passing Penalty	12 1	11 4	12	9	10 1	9	8	14	12 7	15 0	14 4						126 26
Third-Down Efficiency																	
Converted Attempts	9 15	6 14	5 12	5 16	2 12	3 13	7 18	7 17	5 14	9	5 17						58 157
Efficiency	60.0%	43.0%	42.0%	31.0%	17.0%	23.0%	39.0%	41.0%	36.0%	44.0%	29.0%						36.9%
Fourth-Down Efficiency Converted	0	1	0	0	2	1	0	0	0	0	1						5
Attempts Efficiency	0.0%	100.0%	0.0%	0.0%	67.0%	100.0%	0.0%	0.0%	0.0%	0.0%	100.0%						12 41.7%
Total Offense																	
Net Yards Plays	333 68	253 66	332 64	215 66	372 62	265 60	271 67	369 77	397 76	373 51	273 76						3453 733
Avg./play	5.7	7.8	8.2	6.2	4.5	4.4	4.0	4.8	5.2	7.3	3.6						4.7
Rushing Net Yards	157	83	143	72	122	99	140	123	218	80	83						1320
Attempts	32	21	29	26	32	29	25	26	43	21	26						310
Avg./rush TFL - yds.	4.9 0-0	4.0 0-0	4.9 2-5	2.8 2-6	3.8 2-5	3.4 5-7	5.6 0-0	4.7 1-1	5.1 1-3	3.8 1-1	3.2 0-0						4.3 14-28
Passing Net Yards	176		189								190						2133
Sacks	3	170 5	189	143 5	250 2	166	131	246 4	179 2	293 1	6						35
Yds. Lost Gross Yds.	18 194	27 197	17 206	36 179	17 267	12 178	0 131	21 267	5 184	10 303	30 220						193 2326
Attempts	33	40	31	35	28	29	41	47	31	29	44						388
Compl. Pct.	18 54.5%	21 52.5%	21 67.7%	17 48.6%	15 53.6%	18 62.1%	22 53.7%	20 42.6%	20 64.5%	21 72.4%	26 59.1%						219 56.4%
Int.	1	1	1	2	0	0	0	3	0	2	0						10
Avg./play Kickoffs	4.9	3.8	5.4	5.1	8.3	5.4	3.1	4.8	5.4	9.8	3.8						6.0
No.	5	5	4	2	6	6	4	4	7	4	6						53
In End Zone-TB Punts	5-5	5-5	4-1	2-2	6-3	6-4	3-3	4-4	6-3	3-3	6-6						50-39
No.	4	4	5	7	3	5	5	5	4	4	9						55
Yards Avg.	252 63.0	226 56.5	231 46.2	326 46.6	185 61.7	237 47.4	242 48.4	285 57.0	169 42.3	163 40.8	431 47.9						2747 49.9
Net Avg.	46.5	45.0	40.0	42.0	56.0	44.0	41.8	46.0	39.3	36.5	44.1						43.4
Had Blocked Kicks, Had Blocked	0	0	0	0	0	0	0	0	0	0	0						0
Field Goals-PATs Punt Returns	0-0	0-0	0-0	0-0	0-0	0-0	0-0	0-1	0-0	0-1	0-0						0-2
No.	2	0	2	3	1	4	2	3	5	2	2						26
Yards Avg.	12 6.0	0.0	2.0	37 12.3	7.0	28 7.0	11 5.5	14 4.7	32 6.4	2.0	127 14.0						276 10.6
Kickoff Returns																	
No. Yards	<u>1</u> 9	<u>2</u> 47	<u>2</u> 40	2 27	1 17	2 12	3 42	2 42	<u>2</u> 41	2 45	2 127						21 449
Avg.	9.0	23.5	20.0	13.5	17.0	6.0	14.0	21.0	20.5	22.5	63.5						21.4
Interception Returns No.	2	1	0	0	1	0	0	1	1	2	0						7
Yards	5	19	0	0	0	0	0	24	7	38	0						93
Avg. Penalties	2.5	19.0	0.0	0.0	0.0	0.0	0.0	24.0	7.0	19.0	0.0						13.3
Number Yds. Lost	8 85	8 94	9 69	9 69	7 78	3 20	2 15	8 52	8 72	3 25	9 71						74 650
Fumbles		94			/0												
No. Lost	0	1	1	2	1	2	4 2	0	0	2	0-0 0				-		13 10
Touchdowns																	
Total TDs Rush	2	2	2	1	2	1 0	0	3	3	3	3						22 10
Pass	1	1	0	0	1	1	0	2	0	3	1						10
Returns Extra Points	0	0	0	0	0	0	0	1	0	0	1						2
Made-Attempts	2-2	2-2	2-2	1-1	2-2	1-1	0-0	1-3	3-3	2-3	3-3						19-22
Kicking MdAtt. Rushing MdAtt.	2-2 0-0	2-2 0-0	2-2 0-0	1-1 0-0	2-2 0-0	1-1 0-0	0-0 0-0	1-2 0-0	3-3 0-0	2-3 0-0	2-2 0-0						18-20 0-0
Passing MdAtt.	0-0	0-0	0-0	0-0	0-0	1-1	0-0	0-1	0-0	0-0	1-1						2-3
Field Goals Made-Attempts	2-3	2-2	1-1	0-0	3-3	4-4	3-3	0-1	3-4	1-1	2-2						21-24
Red Zone Efficiency	2-3	2-2	2-4				0-1										
Scored-Attempts Efficiency	2-3 67.0%	100.0%	50.0%	1-1 100.0%	1-3 33.0%	1-5 20.0%	0.0%	2-3 67.0%	3-6 50.0%	2-3 67.0%	2-4 50.0%						18-35 51.4%
Goal-to-Go Efficiency Scored-Attempts	1-1	2-2	2-2	0-0	1-1	1-2	0-0	1-2	3-3	2-2	1-1				-		14-15
Efficiency	100.0%	100.0%	100.0%	0.0%	100.0%	50.0%	0.0%	50.0%	100.0%	100.0%	100.0%						93.3%
Safeties Total Points	0 20	0 20	0 17	<u>0</u> 7	0 23	1 21	0	0 19	0 30	0 23	1 30				-		1 219
Time of Poss. Avg.	32:19	29:19	32:06	28:36	28:52	33:28	29:22	33:08	41:28	20:38	37:39						30:50

# DENVER BRONCOS 2016 QUARTER-BY-QUARTER STATISTICS

				His	T QUA	RTE	R							
							3rd E				Dwn.			alties
Denver	Pts.	Yds. 96	Rush 28	77	1st Dwn.	Md.	Att.	Pct. 67.0%	Md.	Att.	Pct. 0.0%	9:33	No.	Yds
vs. Car. (9/8)	7	76	44	32	4	1	2	50.0%	0	0	0.0%	5:27	1	15
Denver	3	132	33	99	5	0	3	0.0%	0	0	0.0%	8:59	0	0
vs. Ind. (9/18)	3	47	14	33	2	1	4	25.0%	0	0	0.0%	6:01	0	0
Denver	3	63	14	49	6	1	4	25.0%	0	0	0.0%	8:54	2	20
denver at Cin. (9/25)	7	91	75	16	4	1	2	50.0%	0	0	0.0%	6:06	3	24
Denver	7	52	1	51	3	0	1	0.0%	0	0	0.0%	3:13	0	0
at T.B. (10/2)	7	111	44	67	7	3	5	60.0%	0	Ö	0.0%	11:47	2	15
Denver	0	59	19	40	2	1	3	33.0%	0	0	0.0%	5:24	2	25
vs. Atl. (10/13)	10	118	31	87	7	1	4	25.0%	1	1	100.0%	9:36	2	20
Denver	0	21	6	15	1	0	1	0.0%	0	0	0.0%	2:22	1	5
at S.D. (10/13)	7	137	18	119	9	3	3	100.0%	0	0	0.0%	12:38	2	15
Denver	0	40	25	15	1	0	3	0.0%	0	0	0.0%	4:55	3	27
vs. Hou. (10/24)	6	85	65	20	3	3	7	43.0%	0	0	0.0%	10:05	0	0
Denver	3	78	1	77	3	1	5	20.0%	0	0	0.0%	7:37	2	10
vs. S.D. (10/30)	7	94	13	89	4	2	4	50.0%	0	0	0.0%	7:23	2	15
Denver	0	9	5	4	0	0	3	0.0%	0	0	0.0%	2:46	2	10
at Oak. (11/6)	6	137	34	103	9	1	3	33.0%	0	0	0.0%	12:14	0	0
Denver	7	96	42	54	6	3	4	75.0%	0	0	0.0%	9:43	0	0
at N.O. (11/13)	0	68	23	45	3	1	3	33.0%	0	0	0.0%	5:17	1	5
Denver	0	38	12	26	2	0	3	0.0%	0	0	0.0%	7:09	3	20
vs. K.C. (11/27)	0	54	29	25	4	1	3	33.0%	0	0	0.0%	7:51	2	15
Denver														
at Jac. (12/4)														
Denver														
at Tenn. (12/11)														
Denver														
rs. N.E. (12/18)														
Denver														
at K.C. (12/25)														
Denver														
vs. Oak. (1/1)														
DEN. REG. SEASON TOT.	23	684	186	507	36	8	33	24.2%	0	0	0.0%	6:25	15	117
OPP REG SEASON TOT	60	1018	390	636	56	18	40	45 0%	1	1	100 0%	8:35	15	1

				Hilli	D QUA	RTE	R							
						_	3rd i	Own.		4th	Dwn.		Per	nalties
	Pts.	Yds.	Rush	Pass	1st Dwn.	Md.	Att.	Pct.	Md.	Att.	Pct.	TOP	No.	Yds.
Denver	0	89	34	55	7	0	1	0.0%	0	0	0.0%	8:03	1	10
vs. Car. (9/8)	0	32	26	13	1	0	3	0.0%	0	0	0.0%	6:57	3	35
Denver	3	51	35	16	4	1	2	50.0%	0	0	0.0%	6:57	3	14
vs. Ind. (9/18)	7	82	49	33	6	2	2	100.0%	0	0	0.0%	8:03	2	19
Denver	0	16	13	3	0	0	1	0.0%	0	0	0.0%	2:07	0	0
at Cin. (9/25)	0	75	36	39	6	2	4	50.0%	0	0	0.0%	12:53	2	20
Denver	3	91	34	57	7	2	4	50.0%	0	0	0.0%	11:25	1	10
at T.B. (10/2)	0	-4	8	-12	0	0	2	0.0%	0	0	0.0%	3:35	1	5
Denver	0	57	15	46	2	0	3	0.0%	1	1	100.0%	6:52	3	20
vs. Atl. (10/13)	7	103	11	88	4	1	3	33.0%	0	0	0.0%	8:08	2	20
Denver	0	69	36	33	3	0	3	0.0%	0	0	0.0%	7:50	5	60
at S.D. (10/13)	9	91	61	30	4	0	3	0.0%	0	0	0.0%	7:10	1	5
Denver	3	87	43	44	4	0	2	0.0%	0	0	0.0%	6:34	3	46
vs. Hous. (10/24)	7	71	53	18	5	3	4	75.0%	0	0	0.0%	8:26	0	0
Denver	7	60	21	39	4	1	1	100.0%	0	0	0.0%	5:33	0	0
vs. S.D. (10/30)	6	112	38	74	6	3	4	75.0%	0	0	0.0%	9:27	1	7
Denver	0	60	8	52	4	1	3	33.0%	0	0	0.0%	5:38	3	16
at Oak. (11/6)	0	53	49	4	4	1	3	33.0%	0	0	0.0%	9:22	2	32
Denver	0	112	29	83	6	3	5	60.0%	0	0	0.0%	9:34	0	0
at N.O. (11/13)	14	128	18	110	8	1	1	100.0%	0	0	0.0%	5:26	0	0
Denver	7	69	21	48	4	2	3	67.0%	1	1	100.0%	5:50	1	5
vs. K.C. (11/27)	7	74	29	45	5	2	4	50.0%	0	0	0.0%	9:10	1	5
Denver														
at Jack. (12/4)														
Denver														
at Tenn. (12/11)														
Denver														
vs. N.E. (12/18)														
Denver														
at K.C. (12/25)														
Denver														
vs. Oak. (1/1)														
DEN. REG. SEASON TOT.	23	761	289	476	45	10	28	35.7%	2	2	100.0%	6:56	20	167
OPP. REG. SEASON TOT.	57	817	378	442	49	15	33	45.5%	0	0	0.0%	8:03	15	143

				ECO			3rd [	lwn		4th	Own.		Penalties	
	Pts.	Yds.	Rush	Pass	1st Dwn.	Md.		Pct.	Md.		Pct.	TOP	No.	esines Ads
Denver	7	82	67	15	3	1	2	50.0%	0	0	0.0%	3:55	2	7
rs. Car. (9/8)	10	134	55	79	10	5	5	100.0%	0	0	0.0%	11:05	2	15
Denver	10	162	15	116	11	3	3	100.0%	0	0	0.0%	9:32	1	10
vs. Ind. (9/18)	3	25	46	10	2	1	3	33.0%	0	0	0.0%	5:28	1	16
Denver	13	108	13	95	6	3	4	75.0%	0	0	0.0%	6:28	2	16
at Cin. (9/25)	7	75	28	47	6	2	3	67.0%	0	0	0.0%	8:32	1	5
Denver	10	71	27	64	6	1	5	20.0%	0	0	0.0%	7:12	5	48
at T.B. (10/2)	0	42	20	39	3	1	5	20.0%	0	0	0.0%	7:48	4	29
Denver	3	17	25	-8	3	0	4	0.0%	1	1	100.0%	7:29	1	2
vs. Atl. (10/13)	3	75	49	26	6	0	3	0.0%	1	1	100.0%	7:31	2	23
Denver	3	39	15	24	1	1	5	20.0%	0	0	0.0%	7:11	1	5
at S.D. (10/13)	3	36	7	29	2	0	4	0.0%	1	1	100.0%	7:49	0	0
Denver	14	158	71	26	1	1	1	100.0%	0	0	0.0%	10:08	1	10
s. Hou. (10/24)	0	38	12	87	11	0	2	0.0%	0	0	0.0%	4:52	2	15
Denver	7	77	18	59	3	1	4	25.0%	0	1	0.0%	5:12	4	35
rs. S.D. (10/30)	0	59	22	37	5	1	5	20.0%	0	0	0.0%	9:48	2	10
Denver	10	136	18	118	6	2	4	50.0%	0	0	0.0%	7:44	3	38
at Oak. (11/6)	14	104	90	14	2	2	4	50.0%	0	0	0.0%	7:16	4	20
Denver	3	85	27	58	6	3	5	60.0%	0	0	0.0%	9:33	1	10
at N.O. (11/13)	3	82	18	64	5	1	3	33.0%	0	0	0.0%	5:27	0	0
Denver	3	86	44	42	6	2	6	33.0%	0	0	0.0%	10:12	3	24
/s. K.C. (11/27)	9	-5	3	-8	0	0	3	0.0%	0	0	0.0%	4:48	3	25
Denver														
at Jac. (12/4)														
Denver														
at Tenn. (12/11)														
Denver														
rs. N.E. (12/18)														
Denver														
at K.C. (12/25)														
Denver														
rs. Oak. (1/1)														
DEN. REG. SEASON TOT.	83	1021	340	609	52	18	43	41.9%	1	2	50.0%	7:44	24	205
OPP. REG. SEASON TOT.	52	665	350	424	52	13	40	32.5%	2	2	100.0%	7:15	19	158

				UUK	TH QU	AK I								
	D/	V.1.	D		4-1-0		3rd I				Dwn.	TOD		nalties
Denver	Pts. 14	Yds. 40	Rush 19	Pass 31	1st Dwn.	Md.	Att.	Pct. 50.0%	Md.	Att.	Pct. 100.0%	TOP 6:10	No.	Yds.
vs. Car. (9/8)	3	91	32	70	6	3	5	60.0%	0	Ó	0.0%	8:50	2	20
Denver	7	55	20	35	4	1	3	33.0%	0	0	0.0%	5:13	4	30
vs. Ind. (9/18)	18	99	5	111	9	2	5	40.0%	1	1	100.0%	9:47	5	59
Denver	13	168	12	156	9	2	3	67.0%	0	0	0.0%	10:25	1	5
at Cin. (9/25)	3	91	4	87	4	0	3	0.0%	0	-1	0.0%	4:35	3	20
Denver	7	93	27	66	6	0	3	0.0%	0	0	0.0%	9:34	3	30
at T.B. (10/2)	0	66	10	73	5	1	4	25.0%	0	1	0.0%	5:26	2	20
Denver	13	134	29	105	11	3	6	50.0%	2	2	100.0%	11:23	2	10
vs. Atl. (10/13)	3	76	27	49	2	0	2	0.0%	0	1	0.0%	3:37	1	15
Denver at S.D. (10/13)	10	175 1	27 13	148 -12	11	5	6	83.0% 0.0%	0	1	0.0%	9:09 5:51	5	33 0
	_									-				
Denver vs. Hous. (10/24)	6	62 77	51 10	11 67	3 5	2	5 5	40.0% 20.0%	0	0	0.0%	9:01 5:59	0	0
Denver	10	109	17	92	5	2	5	40.0%	0	0	0.0%	8:32	0	0
vs. S.D. (10/30)	6	104	50	54	6	1	4	25.0%	0	2	0.0%	6:28	3	20
Denver	10	94	2	92	3	0	1	0.0%	0	1	0.0%	2:24	4	40
at Oak. (11/6)	10	103	45	58	10	1	4	25.0%	0	0	0.0%	12:36	2	20
Denver	15	44	5	39	6	2	5	40.0%	0	0	0.0%	10:32	0	0
at N.O. (11/13)	6	95	21	74	3	1	2	50.0%	0	0	0.0%	4:28	2	20
Denver	14	12	15	188	4	2	3	67.0%	0	0	0.0%	4:43	6	38
vs. K.C. (11/27)	8	24	7	75	9	2	6	33.0%	1	-1	0.0%	10:17	2	14
Denver														
at Jack. (12/4)														
Denver														
at Tenn. (12/11)														
Denver														
vs. N.E. (12/18)									-					
Denver at K.C. (12/25)														
						-			-					
Denver vs. Oak. (1/1)														
									-					
DEN. REG. SEASON TOT.	119	986	224	963	66	21	44	47.7%	3	5	60.0%	7:55	26	191
OPP. REG. SEASON TOT.	59	827	224	706	60	12	43	27.9%	2	9	22.2%	7:04	22	208

OVERTIME														
							3rd l	Own.		4th E	Own.		Per	nalties
	Pts.	Yds.	Rush	Pass	1st Dwn.	Md.	Att.	Pct.	Md.	Att.	Pct.	TOP	No.	Yds.
Denver	3	68	32	36	5	3	5	60.0%	0	0	0.0%	9:25	2	10
vs. K.C. (11/27)	6	68	15	53	5	0	1	0.0%	0	0	0.0%	5:33	1	12
Denver														
Denver														
DEN. REG. SEASON TOT.	3	68	32	36	5	3	5	60.0%	0	0	0.0%	9:25	2	10
OPP. REG. SEASON TOT.	6	68	15	53	5	0	1	0	0	0	0	0	1	12

# DENVER BRONCOS 2016 HALF-BY-HALF STATISTICS

							3rd I	Own.		4th	Dwn.		Pen	alties
	Pts.	Yds.	Rush	Pass	1st Dwn.	Md.	Att.	Pct.	Md.	Att.	Pct.	TOP	No.	Yds.
Denver	7	178	95	92	10	3	5	60.0%	0	0	0.0%	13:28	2	7
vs. Car. (9/8)	17	210	99	111	14	6	7	86.0%	0	0	0.0%	16:32	3	30
Denver	13	294	79	215	16	3	6	50.0%	0	0	0.0%	18:31	1	10
vs. Ind. (9/18)	6	72	29	53	4	2	7	29.0%	0	0	0.0%	11:29	1	16
Denver	16	171	27	144	12	4	8	50.0%	0	0	0.0%	15:22	4	36
at Cin. (9/25)	14	166	103	63	10	3	5	60.0%	0	0	0.0%	14:38	4	29
Denver	17	123	28	115	9	1	6	17.0%	0	0	0.0%	10:25	5	48
at T.B. (10/2)	7	153	54	106	10	4	10	40.0%	0	0	0.0%	19:35	6	44
Denver	3	76	44	32	5	1	7	14.0%	1	1	100.0%	12:53	3	27
vs. Atl. (10/13)	13	193	80	113	13	1	7	14.0%	2	2	100.0%	17:07	4	43
Denver	3	60	21	39	2	1	6	17.0%	0	0	0.0%	9:33	2	10
at S.D. (10/13)	10	173	25	148	11	3	7	43.0%	1	1	100.0%	20:27	2	15
Denver	6	198	96	102	12	1	4	25.0%	0	0	0.0%	15:03	4	37
vs. Hou. (10/24)	14	123	77	46	4	3	9	33.0%	0	0	0.0%	14:57	2	15
Denver	10	155	19	136	6	2	9	22.0%	0	0	0.0%	12:47	6	45
vs. S.D. (10/30)	7	153	35	118	9	3	9	33.0%	0	0	0.0%	17:13	4	25
Denver	10	145	23	122	6	2	7	29.0%	0	0	0.0%	10:30	5	48
at Oak. (11/6)	20	241	124	117	16	3	7	43.0%	0	0	0.0%	19:30	4	20
Denver	10	181	69	112	12	6	9	67.0%	0	0	0.0%	19:16	1	10
at N.O. (11/13)	3	150	41	109	8	2	6	33.0%	0	0	0.0%	10:44	1	5
Denver	3	124	56	68	8	2	9	22.0%	0	0	0.0%	17:21	6	44
vs. K.C. (11/27)	9	49	32	17	4	1	6	17.0%	0	0	0.0%	12:39	5	40
Denver														
at Jac. (12/4)														
Denver														
at Tenn. (12/11)														
Denver														
vs. N.E. (12/18)														
Denver														
at K.C. (12/25)														
Denver					,							•		
vs. Oak. (1/1)														
DEN. REG. SEASON TOT.	98	1705	557	1177	98	26	76	34.2%	1	1	100.0%	14:06	39	322
OPP. REG. SEASON TOT.	120	1683	699	1001	103	31	80	38.8%	3	3	100.0%	15:53	36	282

				S	ECON	DΗ	ALF							
								Dwn.			Dwn.		Pen	nalties
	Pts.	Yds.	Rush	Pass	1st Dwn.	Md.	Att.	Pct.	Md.		Pct.	TOP	No.	Yd:
Denver	14	129	53	86	11	2	5	40.0%	1	1	100.0%	14:13	2	15
vs. Car. (9/8)	3	123	58	83	7	3	8	37.5%	0	0	0.0%	15:07	5	55
Denver	21	106	55	51	8	2	5	40.0%	0	0	0.0%	12:10	7	44
vs. Ind. (9/18)	14	181	54	144	15	4	7	57.1%	1	1	1.0%	17:50	7	78
Denver	13	184	25	159	9	2	4	50.0%	0	0	0.0%	12:32	1	5
at Cin. (9/25)	3	166	40	123	10	2	7	28.6%	0	1	0.0%	17:28	5	41
Denver	10	184	61	123	11	2	7	20.0%	0	0	0.0%	20:59	4	4
at T.B. (10/2)	0	62	18	44	3	1	6	16.7%	0	-1	0.0%	9:01	3	25
Denver	13	191	40	151	13	3	9	33.3%	3	3	100.0%	18:15	5	30
vs. Atl. (10/13)	10	179	42	137	6	1	5	20.0%	0	1	0.0%	11:45	3	35
Denver	10	244	63	181	14	5	9	55.6%	0	1	0.0%	16:59	10	93
at S.D. (10/13)	11	92	74	30	5	0	6	0.0%	0	0	0.0%	13:01	1	5
Denver	13	149	94	55	7	2	7	28.6%	0	0	0.0%	15:35	3	46
vs. Hou. (10/24)	3	178	63	85	10	4	9	44.4%	0	2	0.0%	14:25	0	0
Denver	17	169	38	131	9	3	6	50.0%	0	0	0.0%	14:05	0	(
vs. S.D. (10/30)	12	216	88	128	12	4	8	50.0%	0	2	0.0%	15:55	4	2
Denver	10	154	10	144	7	1	4	25.0%	0	1	0.0%	8:02	7	56
at Oak, (11/6)	10	156	94	62	14	2	7	28.6%	0	0	0.0%	21:58	4	52
Denver	15	156	34	122	12	5	10	50.0%	0	0	0.0%	20:06	0	0
at N.O. (11/13)	20	223	39	184	11	2	3	66.7%	0	0	0.0%	9:54	2	21
Denver	21	272	36	236	8	4	10	40.0%	1	1	100.0%	10:33	7	4
vs. K.C. (11/27)	15	156	36	120	14	4	6	66.7%	1	1	100.0%	19:27	3	19
,	10	100	00	120	17	7	0	00.1 /0	-	-	100.070	15.27	U	- 1
Denver at Jac. (12/4)														
						-			_					
Denver at Tenn. (12/11)														
						-								
Denver vs. N.E. (12/18)									1					
									_					
Denver									_					_
at K.C. (12/25)														
Denver														
vs. Oak. (1/1)														
DEN. REG. SEASON TOT.	157	1938	509	1439	109	31	76	40.8%	5	6	83.3%	14:51	39	37
OPP. REG. SEASON TOT.	101	1732	606	1140	107	27	72	37.5%	2	9	22.2%	15:04	37	35

# DENVER BRONCOS 2016 TIME SPENT IN LEAD CHART

		LE	D	І ти	ED	ВЕН	IND
GAME	W/L	TIME	PCT	TIME	PCT	TIME	PCT
vs. Car. (9/18)	W, 21-20	9:26:00	15.7%	17:02:00	28.4%	33:32:00	55.9%
vs. Ind. (9/18)	W, 34-20	34:44:00	57.9%	22:29:00	37.5%	2:47:00	4.6%
at Cin. (9/25)	W, 29-17	31:32:00	52.6%	3:53:00	6.5%	24:35:00	41.0%
at T.B. (10/2)	W, 27-7	49:00:00	81.7%	11:00:00	18.3%	0:00:00	0.0%
vs. Atl. (10/9)	L, 23-16	0:00:00	0.0%	3:42:00	6.2%	56:18:00	93.8%
at S.D. (10/13)	L, 21-13	0:00:00	0.0%	7:00:00	11.7%	53:00:00	88.3%
vs. Hou. (10/24)	W, 27-9	39:10:00	65.3%	7:49:00	13.0%	13:01:00	21.7%
vs. S.D. (10/30)	W, 27-19	42:51:00	71.4%	3:55:00	6.5%	13:14:00	22.1%
at Oak. (11/6)	L, 30-20	0:00:00	0.0%	4:39:00	7.8%	55:21:00	92.3%
at N.O. (11/13)	W, 25-23	30:38:00	51.1%	20:00:00	33.3%	9:22:00	15.6%
vs. K.C. (11/27)	L, 30-27 (OT)	12:07:00	16.2%	34:22:00	45.8%	28:29:00	38.0%
at Jac. (12/4)							
at Ten. (12/11)							
vs. N.E. (12/18							
at K.C. (12/25)							
vs. Oak. (1/1)							
	TOTAL	249:28:00	37.0%	135:51:00	20.1%	289:39:00	42.9%
	AVERAGE	22:40:44	J1.U/0	12:21:00	<b>2U.</b> I /0	26:19:55	4L.J/0

Category	Player	AFC Rank	AFC Leader	NFL Rank	NFL Leader
Scoring	B. McManus- 94	4th	J. Tucker, Bal 96	T-7th	M. Bryant, Atl 108
Rushing Yards	D. Booker- 475	14th	D.Murray, Ten 1043	21st	E. Elliott, Dal 1199
Passing Yards	T. Siemian- 2396	10th	P. Rivers, S.D 3128	23rd	D. Brees, N.O 3587
Passer Rating	T. Siemian- 89,2	11th	T. Brady, N.E 116.7	22nd	T. Brady, N.E 116.7
Receiving Yards	E. Sanders- 830	6th	A. Brown, Pit 998	9th	J. Jones, Atl 1140
Receptions	E. Sanders- 61	7th	A. Brown, Pit 82	T-13th	A. Brown, Pit 82
Gross Punting Avg	R. Dixon- 45.9	8th	P. McAfee, Ind 50.1	T-14th	P. McAfee, Ind 50.1
Net Punting Avg	R. Dixon- 41.5	4th	P. McAfee, Ind 43.1	8th	S. Martin, Det 45.4
nterceptions	Two Players- 3	T-4th	C. Hayward, S.D 6	T-7th	C. Hayward, S.D 6
Sacks	V. Miller- 12.5	1st	V. Miller- 12.5	1st	V. Miller- 12.5
Kickoff Ret. Avg	C. Latimer- 24.7	13th	Q. Enunwa, NYJ 54.0	26th	Q. Enunwa, NYJ 54.0
Punt Ret. Avg	J. Norwood- 8.7	5th	T. Hill, K.C 15.6	14th	J. Crowder, Was 16.3

### HOW THE BRONCOS RANK IN THE AFC AND NFL — 2016 REGULAR SEASON Offense Total **AFC Rank AFC Leader NFL Rank NFL** Leader **Points Per Game** 24.2 T-7th San Diego- 28.5 T-13th Atlanta- 32.5 Total Yards Per Game 337.4 Oakland- 390.9 New Orleans- 443.1 9th 19th Atlanta- 6.60 Yards Per Play 5.18 12th Tennessee- 6.08 25th Rushing Yards Per Game 99.8 10th Buffalo- 157.4 19th Buffalo- 157.4 Net Passing Yds. Per Game 237.5 10th Oakland- 278.6 22nd New Orleans- 319.5 Interceptions (fewest) 8 T-6th New England- 1 T-12th New England- 1 Sacks (fewest) 31 T-12th Oakland- 13 T-27th Oakland- 13 First Downs Per Game 19.5 New Orleans- 25.2 10th New England- 22.5 20th Third-Down Efficiency 39.22% 7 Tennessee- 46.84% 16th New Orleans- 50.00% Fourth-Down Efficiency 66.67% T-3rd Kansas City- 77.78% T-5th Dallas - 100.0% Red-Zone Efficiency 47.22% 13th Tennessee- 72.50% 27th Tennessee- 72.50% Kickoff Ret. Avg. 6th 12th 22.5 Indianapolis- 27.1 Philadelphia - 31.2 Punt Ret. Avg. 8.3 5th Kansas Clty- 15.0 20th Washington- 15.3 Defense Total **AFC Rank AFC** Leader **NFL Rank NFL** Leader Points Per Game Seattle- 17.0 19.9 4th New England- 17.9 9th **Total Yards Per Game** 313.9 2nd Baltimore-297.8 4th Arizona-294.0 Yards Per Play 4.71 1st Denver- 4.71 2nd Arizona- 4.71 Rushing Yards Per Game 120.0 12th 27th Baltimore- 74.9 Baltimore- 74.9 Net Passing Yds. Per Game 193.9 1st Denver- 193.9 1st Denver- 193.9 Interceptions Thrown (most) 10 T-6th San Diego- 14 T-8th San Diego- 14 Sacks (most) 35 Denver-35 Denver- 35 1st 1st First Downs Per Game 19.7 5th Baltimore- 16.6 9th Baltimore- 16.6 Third-Down Efficiency 36.94% Miami- 33.33% Miami- 33.33% 4th 5th Fourth-Down Efficiency 41.67% 8th Houston- 12.50% 12th Minnesota- 10.00% Red-Zone Efficiency 51.43% 3rd Pittsburgh- 41.67% 7th Pittsburgh- 41.67% Kickoff Ret. Avg. 21.4 8th Jacksonville- 18.4 12th Carolina- 17.3

2016 DENVER BRONCOS WEEK-BY-WEEK NFL RANKINGS											
		OFFENSE			DEFENSE						
Game	Total	Rush	Pass	Total	Rush	Pass					
vs. Carolina (9/8)	20	6	29	14	31	7					
vs. Indianapolis (9/18)	16	4	26	6	24	2					
at Cincinnati (9/25)	T-21	14	20	7	27	4					
at Tampa Bay (10/2)	20	13	22	4	22	2					
vs Atlanta (10/9)	18	13	19	6	22	3					
at San Diego (10/13)	23	16	20	T-4	22	1					
vs. Houston (10/24)	22	14	22	3	22	1					
vs. San Diego (10/30)	18	16	20	3	24	1					
at Oakland (11/6)	17	18	18	4	29	1					
at New Orleans (11/13)	14	18	18	5	28	1					
BYE WEEK	28	23	24	4	29	2					
vs. Kansas City (11/27)	20	19	23	4	27	1					
at Jacksonvile (12/4)											
at Tennessee (12/11)											
vs. New England (12/18)											
at Kansas City (12/25)											
vs. Oakland (1/1/2017)											

5th

Kansas City- 5.4

8th

Los Angeles- 4.5

Punt Ret. Avg.

6.0

BR	ONCO	S 2010	6 TD DRIVE	AN/	ALYSIS	
	TD	TD Drive				
Yards	Length	Length	Posession Time	TDs	Plays	TDs
1-9 yards	15	-	00:00-00:59	4	1	1
10-19 yards	2	2	01:00-01:59	3	2	3
20-29 yards	2	3	02:00-02:59	2	3	1
30-39 yards	2	-	03:00-03:59	6	4	2
40-49 yards	1	1	04:00-04:59	4	5	1
50-59 yards	1	2	05:00-05:59	2	6	2
60-69 yards	1	3	06:00-06:59	2	7	4
70-79 yards	1	6	07:00-07:59	2	8	1
80-89 yards	-	7	08:00-08:59	-	9	1
90-99 yards	-	1	09:00-09:59	-	10	3
			10:00-10:59	-	11	1
			11:00-11:59	-	12	1
			12:00-12:59	-	13	3
			13:00-13:59	-	14	-
			14:00-14:59	-	15	-
			15:00 +	-	16	1
TOTAL	25	25		25		25

YARDS (MINUS) 0-9 10-19	TD - - 2	<b>FG</b> - 3	TD -	FG -
0-9 10-19			-	
10-19		3	_	
	2		1	1
	2	-	-	-
20-29	3	3	-	2
30-39	-	-	2	3
40-49	1	6	1	4
50-59	2	3	1	6
60-69	3	4	1	2
70-79	6	4	10	3
80-89	7	-	3	-
90-99	1	-	2	-
TOTAL	25	23	20	21

# 2016 LONGEST/SHORTEST SCORING DRIVES

MOST PLAYS		
Broncos:	16	(twice, last vs. Atl., Oct. 9, TD, 78 yds., 5:42)
Opponent:	18	(twice, last at S.D., Oct. 13, FG, 75 yds., 10:03)
FEWEST PLAYS		
Broncos:	1	(at T.B., Oct. 2, TD, 11 yds., 0:05)
Opponent:	3	(vs. Atl., Oct. 9, TD, 42 yds., 2:01)
MOSY YARDS		
Broncos:	96	(vs. K.C., Nov. 27, TD, 6 plays, 2:37)
Opponent:	98	(vs. S.D., Oct. 30, TD, 13 plays, 7:42)
FEWEST YARDS		
Broncos:	0	(at S.D., Oct. 13, FG, 4 plays, 2:08)
Opponent:	7	(at S.D., Oct. 13, FG, 4 plays, 2:00)
MOST TIME		
Broncos:	7:57	(at T.B., Oct. 2, FG, 16 plays, 69 yds.)
Opponent:	10:03	(at S.D., Oct. 13, FG, 18 plays, 75 yds.)
LEAST TIME		
Broncos:	0:05	(at T.B., Oct. 2, TD, 1 play, 11 yds.)
Opponent:	0:29	(at N.O., Nov. 13, FG, 5 plays, 50 yds.)

20	16 G/	AME-	OPENII	NG DR	IVES	
		BRONC	os		OPPONEN	IT
	Pts.	FD	Yds.	Pts.	FD	Yds.
vs. Car. (9/18)	0	3	46	7	4	71
vs. Ind. (9/18)	0	2	39	3	1	26
at Cin. (9/25)	0	0	9	7	3	74
at T.B. (10/2)	7	1	11	0	0	4
vs. Atl. (10/9)	0	1	23	7	4	75
at S.D. (10/13)	0	1	21	7	5	75
vs. Hou. (10/24)	0	0	0	0	0	5
vs. S.D. (10/30)	3	3	65	7	3	85
at Oak. (11/6)	0	0	0	3	2	47
at N.O. (11/13)	7	5	85	0	1	12
vs. K.C. (11/27)	0	0	-1	0	0	4
at Jac. (12/4)						
at Ten. (12/11)						
vs. N.E. (12/18						
at K.C. (12/25)						
vs. Oak. (1/1)						
TOTAL	17	16	298	41	23	478

2016	2ND	HAL	F-OPEI	NING E	PRIVES	S	
		BRONC	os	OPPONENT			
	Pts.	FD	Yds.	Pts.	FD	Yds.	
vs. Car. (9/18)	0	3	50	0	1	19	
vs. Ind. (9/18)	3	4	60	7	6	79	
at Cin. (9/25)	0	0	9	0	1	11	
at T.B. (10/2)	3	6	69	0	0	-7	
vs. Atl. (10/9)	0	1	26	0	1	11	
at S.D. (10/13)	0	0	-1	3	1	51	
vs. Hou. (10/24)	0	0	9	3	3	72	
vs. S.D. (10/30)	7	1	10	0	0	7	
at Oak. (11/6)	0	0	9	0	3	36	
at N.O. (11/13)	0	1	24	7	5	90	
vs. K.C. (11/27)	7	4	63	0	0	-1	
at Jac. (12/4)							
at Ten. (12/11)							
vs. N.E. (12/18							
at K.C. (12/25)							
vs. Oak. (1/1)							
TOTAL	20	20	328	20	21	368	

		BRONC	OS 201	6 GAMI	E-BY-	GAME SCORING DRIVES	
Opponent	Plays	Yards	Time	Res.	Qtr	Scoring Play	Quarterback
vs. Car. (9/8)	5	80	2:36	TD	2	Janovich 28 yd. run	Siemian
	8	78	4:08	TD	4	Anderson 25 yd. run	Siemian
	10	23	4:41	TD	4	Anderson 1 yd. run	Siemian
vs. Ind. (9/18)	7	70	2:47	FG	1	McManus 23 yd. Field Goal	Siemian
	6	69	3:19	TD	2	Anderson 4 yd. run	Siemian
	11	50	2:38	FG	2	McManus 43 yd. Field Goal	Siemian
	13	60	6:57	FG	3	McManus 33 yd. Field Goal	Siemian
	8	58	2:11	FG	4	McManus 35 yd. Field Goal	Siemian
at Cin. (9/25)	14	73	7:02	FG	1	McManus 20 yd. Field Goal	Siemian
	3	46	1:03	TD	2	Sanders 41 yd. pass from Siemian	Siemian
	10	55	4:29	TD	2	Sanders 7 yd. pass from Siemian	Siemian
	13	82	7:56	TD	4	Phillips 1 yd. pass from Siemian	Siemian
	4	83	1:39	TD	4	Thomas 55 yd. pass from Siemian	Siemian
at T.B. (10/2)	1	11	0:05	TD	1	Thomas 11 yd. pass from Siemian	Siemian
	2	27	0:56	TD	2	Anderson 1 yd. run	Siemian
	9	47	1:14	FG	2	McManus 38 yd. Field Goal	Lynch
	16	69	7:57	FG	3	McManus 24 yd. Field Goal	Lynch
	9	80	4:39	TD	4	Sanders 5 yd. pass from Lynch	Lynch
vs. Atl. (10/9)	10	40	3:54	FG	2	McManus 35 yd. Field Goal	Lynch
10.710 (20,0)	8	22	3:59	FG	4	McManus 46 yd. Field Goal	Lynch
	16	78	5:42	TD	4	Thomas 3 yd. pass from Lynch	Lynch
	7	44	1:42	FG	4	McManus 45 yd. Field Goal	Lynch
at S.D. (10/13)	4	0	2:08	FG	2	McManus 29 yd. Field Goal	Siemian
at 3.D. (10/13)	11	51	3:51	TD	4	Fowler 5 yd. pass form Siemian	Siemian
	11	56	2:36	FG	4	McManus 46 yd. Field Goal	Siemian
vs. Hou. (10/24)	10	75	6:11	TD	2	Anderson 7 yd. run	Siemian
vs. 110u. (10/24)	7	68	3:25	TD	2	Thomas 4 yd. pass from Siemian	Siemian
	, 7	72	3:57	TD	3	Booker 1 yd. run	Siemian
	, 7	22	3:20	FG	4	McManus 22 yd. Field Goal	Siemian
						•	
vs CD (10/20)	7	20	2:43	FG	4	McManus 32 yd. Field Goal	Siemian
vs. S.D. (10/30)	9	65 10	3:55	FG	1	McManus 28 yd. Field Goal	Siemian
	2	10	0:45	TD	3	Booker 3 yd. run	Siemian
	13	75 <b>7</b> 4	6:30	TD	4	Thompson 1 yd. run	Siemian
-+ O-1: (44./c)	6	71	2:43	FG	4	McManus 22 yd. Field Goal	Siemian
at Oak. (11/6)	7	84	3:31	TD	2	Norwood 36 yd. pass from Siemian	Siemian
	7	43	1:25	FG	2	McManus 55 yd. Field Goal	Siemian
	11	73 	4:38	FG	4	McManus 44 yd. Field Goal	Siemian
	2	75	0:51	TD	4	Bibbs 69 yd. pass from Siemian	Siemian
at N.O. (11/13)	13	85	7:15	TD	1	Taylor 14 yd. pass from Siemian	Siemian
	4	7	1:11	FG	2	McManus 50 yd. Field Goal	Siemian
	7	27	3:52	TD	4	Thomas 2 yd. pass from Siemian	Siemian
	10	43	4:18	FG	4	McManus 28 yd. Field Goal	Siemian
	4	2	0:18	FG	4	McManus 37 yd. Field Goal	Siemian
vs. K.C. (11/27)	10	60	4:17	FG	2	McManus 33 yd. Field Goal	Siemian
	12	63	5:20	TD	3	Taylor 6 yd. pass from Siemian	Siemian
	4	88	1:37	TD	4	Sanders 35 yd. pass from Siemian	Siemian
	6	96	2:37	TD	4	Fowler 76 yd. pass from Siemian	Siemian
	11	49	6:09	FG	ОТ	McManus 44 yd. Field Goal	Siemian
AVERAGE	8.2	54.7	3:33				
TD AVG.	7.5	63.2	3:38				
FG AVG.	8.9	45.4	3:28				

						DENVE	R BR(	ONCOS	S 2016 TH	IIRD DOWI	N DISTANCE (	CHART				
Game	TOTA Md.	AL 3RD Att.	DOWNS Pct.	Md.	RUSI Att.	HING Pct.	Md.	PASS Att.	SING Pct.	Penalty	3RD DOW Yds. Needed	N TOTALS Yds. Gained	YARDS Run	GAINED Pass	3RD DOWN Yds. Needed	AVERAGES Yds. Gained
Denver	5	10	50.0%	3	3	100.0%	2	7	28.6%	0	69	51	32	19	6.9	5.1
vs. Car. (9/8)	9	15	60.0%	1	2	50.0%	8	13	61.5%	0	115	108	3	105	7.7	7.2
Denver	5	11	45.0%	1	3	33.3%	4	8	50.0%	0	64	64	8	56	5.8	5.8
vs. Ind. (9/18)	6	14	43.0%	2	3	66.7%	4	11	36.4%	0	95	51	23	28	6.8	3.6
Denver	6	12	50.0%	1	3	33.3%	5	9	55.6%	0	80	143	19	124	6.7	11.9
at Cin. (9/25)	5	12	42.0%	2	3	66.7%	3	9	33.3%	0	96	56	4	52	8.0	4.7
Denver	3	13	23.0%	0	4	0.0%	3	9	33.3%	0	100	50	12	38	7.7	3.8
at T.B. (10/2)	5	16	31.0%	1	2	50.0%	4	14	28.6%	0	149	45	3	42	9.3	2.8
Denver	4	16	25.0%	1	6	16.7%	3	10	30.0%	0	142	88	15	73	8.9	5.5
vs. Atl. (10/13)	2	12	17.0%	0	2	0.0%	2	10	20.0%	0	120	62	7	55	10.0	5.3
Denver	6	15	40.0%	1	2	50.0%	5	11	45.5%	0	116	87	14	73	7.7	5.8
at S.D. (10/13)	3	13	23.0%	0	2	0.0%	3	11	27.3%	0	87	40	6	34	6.7	3.1
Denver	3	11	27.0%	1	3	33.3%	2	8	25.0%	0	69	45	22	23	6.3	4.1
vs. Hou. (10/24)	7	18	39.0%	5	5	100.0%	2	13	15.4%	0	95	66	57	9	5.3	3.7
Denver	5	15	33.0%	3	3	100.0%	2	12	16.7%	0	101	72	23	49	6.7	4.8
vs. S.D. (10/30)	7	17	41.2%	0	0	0.0%	7	17	41.2%	0	119	70	0	70	7.0	4,1
Denver	3	11	27.0%	1	1	100.0%	2	10	20.0%	0	89	76	10	66	8.1	6.9
at Oak. (11/6)	5	14	36.0%	3	5	60.0%	2	9	22.2%	0	102	81	46	35	7.1	5.8
Denver	11	19	58.0%	2	3	66.7%	9	16	56.3%	0	124	101	5	96	6.5	5.3
at N.O. (11/13)	4	9	44.0%	1	2	50.0%	3	7	42.9%	0	39	28	2	26	4.3	3.1
Denver	9	20	45.0%	1	3	33.3%	8	17	47.1%	0	125	187	9	178	6.3	9.4
vs. K.C. (11/27)	5	17	29.0%	2	2	100.0%	3	15	20.0%	1	153	35	6	29	9.0	2.1
Denver																
at Jac. (12/4)																
Denver																
at Tenn. (12/11)																
Denver																
vs. N.E. (12/18)																
Denver																
at K.C. (12/25)																
Denver																
vs. Oak. (1/1)																
DENVER TOTAL	60	153	39.2%	15	34	44.1%	45	117	38.5%	0	1079	964	169	795	7.1	6.3
OPPONENT TOTAL	58	157	36.9%	17	28	60.7%	41	129	31.8%	1	1170	642	157	485	7.5	4.1

	DEN	/ER BRONCOS	2016 FI	ELD POS	ITION CI	HART			
Game	OFF. DRIVES	CUMULATIVE Starting Line	AVG. Start	INSIDE OWN 20	AT OWN 20	INSIDE 50	AT 50	PAST 50	INSIDE Opp. 20
Denver	11	318	DEN 29	1	2	10	0	1	011.20
vs. Car. (9/8)	10	263	CAR 26	2	0	10	0	Ö	Ŏ
Denver	9	223	DEN 25	1	1	9	0	0	0
vs. Ind. (9/18)	12	320	IND 27	1	1	12	0	0	0
Denver	12	313	DEN 26	6	1	10	0	2	0
at Cin. (9/25)	11	334	CIN 30	0	1	10	0	1	0
Denver	13	481	DEN 37	3	1	10	0	3	1
at T.B. (10/2)	13	296	TB 23	5	0	12	1	0	0
Denver	11	275	DEN 25	3	1	10	1	0	0
vs. Atl. (10/13)	11	360	ATL 33	1	1	8	0	3	0
Denver	14 10	407 364	DEN 29	5 1	0	13	0	1	0
at S.D. (10/13)			SD 36		0	9	0	•	0
Denver vs. Hou. (10/24)	13 12	431 303	DEN 33 HOU 25	5 1	0	11 12	0	2 0	0
, ,									×
Denver vs. S.D. (10/30)	14 14	453 383	DEN 32 SD 27	3	0 2	11 13	0	1 3	2
Denver	12	233	DEN 19	5	1	12	0	0	0
at Oak. (11/6)	12	440	OAK 37	1	0	10	0	2	0
Denver	12	453	DEN 38	3	0	7	0	4	0
at N.O. (11/13)	12	347	NO 29	3	0	11	0	1	0
Denver	14	290	DEN 21	5	1	14	0	0	0
vs. K.C. (11/27)	15	417	KC 30	3	0	12	1	1	0
Denver									
at Jac. (12/4)									
Denver									
at Tenn. (12/11)									
Denver									
vs. N.E. (12/18)									
Denver at K.C. (12/25)									
Denver									
vs. Oak. (1/1)									
DENVER TOTAL	135	3877	Den 29	40	8	117	1	14	3
OPPONENT TOTAL	132	3827	OPP 29	22	6	119	2	12	0
OIT UNLINE TOTAL	102	JULI	011 23	22	U	113	2	12	U

		TI	DENVER D BREAKDOV		2016 GOA	L-TO-GO			FAI	FD	
Game	Pos.	TDs	Run	Pass	TD%	FGs	Score%	MFG	DWN	TO	EOH
Denver	1	1	1	0	100.0%	0	100.0%	0	0	0	0
vs. Car. (9/8)	1	1	1	0	100.0%	0	100.0%	0	0	0	0
Denver	2	1	1	0	50.0%	1	100.0%	0	0	0	0
vs. Ind. (9/18)	2	2	1	1	100.0%	0	100.0%	0	0	0	0
Denver	3	2	0	2	66.7%	1	100.0%	0	0	0	0
at Cin. (9/25)	2	2	2	0	100.0%	0	100.0%	0	0	0	0
Denver	3	2	1	1	66.7%	1	100.0%	0	0	0	0
at T.B. (10/2)	1	1	1	0	100.0%	0	100.0%	0	0	0	0
Denver	1	1	0	1	100.0%	0	100.0%	0	0	0	0
vs. Atl. (10/13)	2	1	1	0	500.0%	1	100.0%	0	0	0	0
Denver	1	1	0	1	100.0%	0	100.0%	0	0	0	0
at S.D. (10/13)	2	1	0	1	50.0%	1	100.0%	0	0	0	0
Denver	4	3	2	1	75.0%	1	100.0%	0	0	0	0
vs. Hou. (10/24)	0	0	0	0	0.0%	0	0.0%	0	0	0	0
Denver	5	2	2	0	40.0%	2	80.0%	0	0	1	0
vs. S.D. (10/30)	2	1	0	1	50.0%	0	50.0%	0	1	0	0
Denver	0	0	0	0	0.0%	0	0.0%	0	0	0	0
at Oak. (11/6)	4	3	3	0	75.0%	1	100.0%	0	0	0	0
Denver	2	1	0	1	50.0%	1	100.0%	0	0	0	0
at N.O. (11/13)	2	2	0	2	100.0%	0	100.0%	0	0	0	0
Denver	1	1	0	1	100.0%	0	100.0%	0	0	0	0
vs. K.C. (11/27)	2	2	1	1	100.0%	0	100.0%	0	0	0	0
Denver											
at Jac. (12/4)											
Denver											
at Tenn. (12/11)											
Denver											
vs. N.E. (12/18)											
Denver											
at K.C. (12/25)											
Denver											
vs. Oak. (1/1)											
DENVER TOTAL	23	15	7	8	65.2%	7	95.5%	0	0	1	0
OPPONENT TOTAL	20	16	10	6	80.0%	3	94.4%	0	1	0	0

					S 2016 RED						
Como	Doo		D BREAKDOV		SCOR TD%	IING EFFIC FGs	IENCY Score%	MFG	FAI DWN	LED To	ЕОН
Game Denver	Pos.	TDs 1	Run 1	<b>Pass</b> 0	100.0%	0 0	100.0%	0 0	0 WN	0	<b>с</b> оп 0
vs. Car. (9/8)	3	2	1	1	66.7%	1	100.0%	0	0	0	0
Denver	5	1	1	0	20.0%	3	60.0%	0	0	1	0
vs. Ind. (9/18)	2	2	1	1	100.0%	0	100.0%	0	0	0	0
Denver	3	2	0	2	66.7%	1	100.0%	0	0	0	0
at Cin. (9/25)	4	2	2	0	50.0%	1	75.0%	0	1	0	0
Denver	5	3	1	2	60.0%	2	100.0%	0	0	0	0
at T.B. (10/2)	1	1	1	0	100.0%	0	100.0%	0	0	0	0
Denver	2	1	0	1	50.0%	1	100.0%	0	0	0	0
vs. Atl. (10/13)	3	1	1	0	33.3%	2	100.0%	0	0	0	0
Denver	2	1	0	1	50.0%	1	100.0%	0	0	0	0
at S.D. (10/13)	5	1	0	1	20.0%	4	100.0%	0	0	0	0
Denver	5	3	2	1	60.0%	2	100.0%	0	0	0	0
vs. Hou. (10/24)	1	0	0	0	0.0%	1	100.0%	0	0	0	0
Denver	6	2	2	0	33.3%	2	66.7%	0	0	2	0
vs. S.D. (10/30)	3	2	0	2	66.7%	0	66.7%	0	1	0	0
Denver	0	0	0	0	0.0%	0	0.0%	0	0	0	0
at Oak. (11/6)	6	3	3	0	50.0%	3	100.0%	0	0	0	0
Denver	4	2	0	2	50.0%	2	100.0%	0	0	0	0
at N.O. (11/13)	3	2	0	2	66.7%	1	100.0%	0	0	0	0
Denver	2	1	0	1	50.0%	1	100.0%	0	0	0	0
vs. K.C. (11/27)	4	2	1	1	50.0%	2	100.0%	0	0	0	0
Denver											
at Jac. (12/4)											
Denver											
at Tenn. (12/11)											
Denver											
vs. N.E. (12/18)											
Denver											
at K.C. (12/25)											
Denver											
vs. Oak. (1/1)											
DENVER TOTAL OPPONENT TOTAL	35 35	17 18	7 10	10 8	48.6% 51.4%	15 15	91.4% 94.3%	0	0 2	3 0	0
UPPUNENT TUTAL	35	Ιŏ	IU	ď	51.4%	19	94.5%	U	2	U	U

# BRONCOS 2016 100-YARD RUSHING AND RECEIVING / 300-YARD PASSING GAMES

	BRO	NCOS					-
GAME	Player	Att.	Yds.	Avg.	LG	TDs	GAME
vs. Panthers (9/8)	-		-	-	-	-	vs. Panthers (9/8)
vs. Colts (9/18)	-		-	-	-	-	vs. Colts (9/18)
at Bengals (9/25)	-	<u> </u>	-	-			at Bengals (9/25)
at Buccaneers (10/2)		-		-	-	-	at Buccaneers (10/2)
vs. Falcons (10/9)	-		-	-	-	-	vs. Falcons (10/9)
at Chargers (10/13)	-		-	-	-	-	at Chargers (10/13)
vs. Texans (10/24)	C. Anderson	16	107	6.7	19	1	vs. Texans (10/24)
vs. Chargers (10/30)	-		-			-	vs. Chargers (10/30)
at Raiders (11/6)	-	-	-			-	at Raiders (11/6)
at Saints (11/13)							at Saints (11/13)
vs.Chiefs (11/27)			-	-	-		vs.Chiefs (11/27)
at Jaguars (12/4)	-	-	-	-	-	-	at Jaguars (12/4)
at Titans (12/11)		-	-			-	at Titans (12/11)
vs. Patriots (12/18)	-	-	-			-	vs. Patriots (12/18)
at Chiefs (12/25)	-	-	-			-	at Chiefs (12/25)
vs. Raiders (1/1)	-	-	-	-	-	-	vs. Raiders (1/1)
POSTSEASON							POSTSEASON
<u> </u>	-	-	-			-	
	-	-	-	-	-	-	

OPPONENTS										
Player	Att.	Yds.	Avg.	LG	TDs					
-	-	-	-	-	-					
-	-	-	-	-	-					
-	-	-	-	-	-					
-	-	-	-	-	-					
-	-	-	-	-	-					
-	-	-	-	-	-					
-	-	-	-	-	-					
M. Gordon	23	111	4.8	20	0					
L. Murray	20	114	5.7	42	3					
-	-	-	-	-	-					
-					-					
-	-	-	-	-	-					
-					-					
-	-	-	-	-	-					
-	-	-	-	-	-					
-	-	-	-	-	-					
-	-	-	-	-	-					
	-	-	-	-	-					
	Player M. Gordon L. Murray	Player         Att.           -         -           -         -           -         -           -         -           -         -           M. Gordon         23           L. Murray         20           -         -           -<	Player         Att.         Yds.           -         -         -           -         -         -           -         -         -           -         -         -           -         -         -           M. Gordon         23         111           L. Murray         20         114           -         -         -           -         -         -           -         -         -           -         -         -           -         -         -           -         -         -           -         -         -           -         -         -           -         -         -           -         -         -           -         -         -           -         -         -           -         -         -           -         -         -           -         -         -           -         -         -           -         -         -           -         -         -           -	Player         Att.         Yds.         Avg.           -         -         -         -           -	Player         Att.         Yds.         Avg.         LG           -         -         -         -         -           -         -         -         -         -           -         -         -         -         -           -         -         -         -         -           -         -         -         -         -           -         -         -         -         -         -           M. Gordon         23         111         4.8         20           L. Murray         20         114         5.7         42           -         -         -         -         -           -         -         -         -         -           -         -         -         -         -           -         -         -         -         -           -         -         -         -         -           -         -         -         -         -           -         -         -         -         -           -         -         -         -         -           -         -					

	1UU-YARD KI											
	BRO	ONCOS										
GAME	Player	Rec.	Yds.	Avg.	LG	TDs						
vs. Panthers (9/8)	-	-	-	-	-	-						
vs. Colts (9/18)		-	-	-	-	-						
at Bengals (9/25)	E. Sanders	9	117	13	41	2						
	D. Thomas	6	100	16.7	55	1						
at Buccaneers (10/2)	-	-	-	-	-	-						
vs. Falcons (10/9)	-	-	-	-	-	-						
at Chargers (10/13)	-	-	-	-	-	-						
vs. Texans (10/24)	-	-	-	-	-	-						
vs. Chargers (10/30)			-			-						
at Raiders (11/6)			-			-						
at Saints (11/13)	-	-	-	-	-	-						
vs.Chiefs (11/27)	E. Sanders	7	162	23.1	64	1						
at Jaguars (12/4)	-	-	-	-	-	-						
at Titans (12/11)	-	-	-	-	-	-						
vs. Patriots (12/18)	-	-	-	-	-	-						
at Chiefs (12/25)	-	-	-	-	-	-						
vs. Raiders (1/1)	-	-	-	-	-	-						
POSTSEASON			•		•							
		-	-	-	-	-						
	-	-	-	-	-	-						

	OPP	ONENTS				
GAME	Player	Rec.	Yds.	Avg.	LG	TD
vs. Panthers (9/8)	-	-				
vs. Colts (9/18)	-	-				
at Bengals (9/25)	-	-	-		-	
at Buccaneers (10/2)	-	-	-	-	-	
vs. Falcons (10/9)	T. Coleman	4	132	33	49	1
at Chargers (10/13)	-	-	-	-	-	
vs. Texans (10/24)	-	-	-	-	-	
vs. Chargers (10/30)	-	-	-	-	-	
at Raiders (11/6)	-	-	-	-	-	
at Saints (11/13)	-	-	-	-	-	
vs.Chiefs (11/27)	T. Kelce	8	101	12.6	21	(
at Jaguars (12/4)	-	-	-	-	-	
at Titans (12/11)	-	-	-	-	-	
vs. Patriots (12/18)	-	-	-	-	-	
at Chiefs (12/25)	-	-	-	-	-	
vs. Raiders (1/1)	-	-	-	-	-	
POSTSEASON						
	-	-	-	-	-	
	_		_	_	_	

	В	RONCOS				
GAME	Player	CmpAtt.	Yds.	TDs	INTs	Rtg.
vs. Panthers (9/8)	-		-	-	-	-
vs. Colts (9/18)	-				-	-
at Bengals (9/25)	T. Siemian	23-35	312	4	0	132.1
at Buccaneers (10/2)	-	-			-	-
vs. Falcons (10/9)	-	-			-	-
at Chargers (10/13)					-	-
vs. Texans (10/24)	-	-			-	-
vs. Chargers (10/30)	-	-			-	-
at Raiders (11/6)			-	-	-	-
at Saints (11/13)					-	-
vs.Chiefs (11/27)	T. Siemian	20-34	368	3	0	125.6
at Jaguars (12/4)					-	-
at Titans (12/11)	-	-			-	-
vs. Patriots (12/18)			-	-	-	-
at Chiefs (12/25)			-	-	-	-
vs. Raiders (1/1)	-	-	-		-	-
POSTSEASON						
	-	-	-	-	-	-

	C	PPONENTS				
GAME	Player	CmpAtt.	Yds.	TDs	INTs	Rtg.
vs. Panthers (9/8)	-		-	-	-	-
vs. Colts (9/18)	-		-			
at Bengals (9/25)	-		-			
at Buccaneers (10/2)	-		-		-	-
vs. Falcons (10/9)	-		-		-	-
at Chargers (10/13)	<u>-</u>					
vs. Texans (10/24)	-		-		-	-
vs. Chargers (10/30)	-		-		-	-
at Raiders (11/6)	-	-	-	-	-	-
at Saints (11/13)	D. Brees	21-29	303	3	2	111.7
vs.Chiefs (11/27)	<u>-</u>					
at Jaguars (12/4)	<u>-</u>					
at Titans (12/11)	-		-		-	-
vs. Patriots (12/18)	-	-	-	-	-	-
at Chiefs (12/25)	-		-		-	-
	_		_	_	_	_

OS RUSHII  Time  13:01 14:14 12:22 10:05 3:19 1:38 3:38 13:12 4:54 2:18 8:55  6:40 2:40 10:25 13:27 6:08 6:53 6:20 :53	Yards  13 28 28 10 11 10 11 11 11 12 13 13 12 11 10 10	Player C. Anderson C. Anderson A. Janovich* C. Anderson T. Siemian C. Anderson D. Booker C. Anderson C. Anderson D. Booker C. Anderson C. Anderson C. Anderson C. Anderson D. Booker C. Anderson C. Anderson C. Anderson D. Booker C. Anderson C. Anderson C. Anderson C. Anderson C. Anderson	Game vs. Car. (9/8)  vs. ind. (9/18)  at Cin. (9/25)  at T.B. (10/2)  vs. Atl. (10/9)  at S.D. (10/13)	9 Outr. 1 3 4 4 4 4 4 4 4 4 4 4 4 4 4 4 4 4 4 4	7:00 13:47 14:54 15:00 7:00 13:47 14:04 6:02 4:32 13:34 12:26	Yards 21 23 25 44 20 41 29 55	Player (OB) C. Anderson (T. Siemia D. Thomas (T. Siemian C. Anderson (T. Siemian D.Thomas (T. Siemian) J. Taylor (T. Siemian) E.Sanders (T. Siemian) J. Heuerman (T. Siemian D. Thomas (T. Siemian) D. Thomas (P. Lynch) J. Norwood (P. Lynch)
13:01 14:14 12:22 10:05 3:19 1:38 3:38 13:12 4:54 2:18 8:55  6:40 2:40 10:26 13:27 3:31 2:32 4:50 6:08 6:53 6:20 6:53	13 28 28 10 11 11 11 11 11 12 13 13 13	C. Ánderson C. Anderson A. Janovich* C. Anderson T. Siemian C. Anderson D. Booker C. Anderson D. Booker C. Anderson C. Anderson C. Anderson C. Anderson C. Anderson C. Anderson D. Booker C. Anderson D. Booker C. Anderson D. Booker C. Anderson D. Booker D. Booker D. Booker D. Booker	vs. Car. (9/8)  vs. ind. (9/18)  at Cin. (9/25)  at T.B. (10/2)  vs. Atl. (10/9)	1 3 4	4:58 11:24 15:00 7:00 13:47 14:04 6:02 4:32	21 23 25 44 20 41 29 55	C. Anderson (T. Siemia D. Thomas (T. Siemian C. Anderson (T. Siemian) J. Taylor (T. Siemian) J. Taylor (T. Siemian) J. Heuerman (T. Siemian) D. Thomas (T. Siemian)
14:14 12:23 10:05 3:19 1:38 3:38 13:12 4:54 2:18 8:55  6:40 2:40 10:25 13:27 3:31 2:32 4:50 6:08 6:53 6:20 6:53	28 28 10 11 10 11 11 11 12 13 13 13	C. Anderson A. Janovich* C. Anderson T. Siemian C. Anderson D. Booker C. Anderson D. Booker C. Anderson C. Anderson C. Anderson C. Anderson C. Anderson C. Anderson D. Booker C. Anderson D. Booker C. Anderson D. Booker D. Booker D. Booker	vs. ind. (9/18)  at Cin. (9/25)  at T.B. (10/2)  vs. Atl. (10/9)	3 4 1 2 2 4 4 4	7:00 13:47 14:04 6:02 4:32 13:34 12:26	23 25 44 20 41 29 55	D. Thomas (T. Siemian C. Anderson (T. Siemian C. Anderson (T. Siemian) J. Taylor (T. Siemian) J. Taylor (T. Siemian) J. Heuerman (T. Siemian D. Thomas (T. Siemian D. Thomas (T. Siemian D. Thomas (P. Lynch)
10:05 3:19 1:38 3:38 3:38 13:12 4:54 2:18 8:55  6:40 2:40 10:25  3:31 2:32 4:50  6:08 6:53 6:20 6:53	10 11 10 11 11 11 12 13 13 13 12 11 10	C. Anderson T. Siemian C. Anderson D. Booker C. Anderson D. Booker C. Anderson C. Anderson C. Anderson C. Anderson C. Anderson D. Booker C. Anderson D. Booker C. Anderson D. Booker D. Booker D. Booker	at Cin. (9/25)  at T.B. (10/2)  vs. Atl. (10/9)	1 2 2 4 4 4	7:00 13:47 14:04 6:02 4:32 13:34 12:26	44 20 41 29 55	D.Thomas (T.Siemian) J. Taylor (T.Siemian) E.Sanders (T.Siemian) J. Heuerman (T. Siemian) D. Thomas (T. Siemian)
3:19 1:38 3:38 3:38 13:12 4:54 2:18 8:55 6:40 2:40 10:25 13:27 4:50 6:08 6:53 6:20 6:53	11 10 11 11 11 12 13 13 13	T. Siemian C. Anderson D. Booker C. Anderson D. Booker C. Anderson C. Anderson C. Anderson C. Anderson C. Anderson D. Booker C. Anderson D. Booker C. Anderson D. Booker D. Booker D. Booker	at Cin. (9/25)  at T.B. (10/2)  vs. Atl. (10/9)	2 2 4 4 4	13:47 14:04 6:02 4:32 13:34 12:26	20 41 29 55	J. Taylor (T.Siemian)  E.Sanders (T.Siemian)  J. Heuerman (T. Siemian)  D. Thomas (T. Siemian)  D. Thomas (P. Lynch)
1:38 3:38 13:12 4:54 2:18 8:55 6:40 2:40 10:25 13:27 3:31 2:32 4:50 6:08 6:53 6:20 6:53 6:20 6:53	10 11 11 12 13 13 13 13 11 10 10	C. Anderson D. Booker C. Anderson D. Booker C. Anderson C. Anderson C. Anderson C. Anderson C. Anderson D. Booker C. Anderson D. Booker C. Anderson D. Booker D. Booker D. Booker	at Cin. (9/25)  at T.B. (10/2)  vs. Atl. (10/9)	2 2 4 4 4	13:47 14:04 6:02 4:32 13:34 12:26	20 41 29 55	J. Taylor (T.Siemian)  E.Sanders (T.Siemian)  J. Heuerman (T. Siemian)  D. Thomas (T. Siemian)
3:38 13:12 4:54 2:18 8:55 6:40 2:40 10:22 13:27 3:31 2:32 4:50 6:08 6:53 6:20 :53	11 11 12 13 13 13 14 10 10	D. Booker C. Anderson D. Booker C. Anderson C. Anderson C. Anderson D. Booker C. Anderson D. Booker D. Booker D. Booker D. Booker	at Cin. (9/25)  at T.B. (10/2)  vs. Atl. (10/9)	2 2 4 4 4	13:47 14:04 6:02 4:32 13:34 12:26	20 41 29 55	J. Taylor (T.Siemian)  E.Sanders (T.Siemian)  J. Heuerman (T. Siemian)  D. Thomas (T. Siemian)  D. Thomas (P. Lynch)
13:12 4:54 2:18 8:55 6:40 2:40 10:25 13:27 3:31 2:32 4:50 6:08 6:53 6:20 6:53	12 13 13 13 12 11 10 10	D. Booker C. Anderson C. Anderson D. Booker C. Anderson C. Anderson D. Booker D. Booker D. Booker D. Booker	at Cin. (9/25)  at T.B. (10/2)  vs. Atl. (10/9)	2 4 4 4	14:04 6:02 4:32 13:34 12:26	41 29 55 31 21	J. Taylor (T.Siemian)  E.Sanders (T.Siemian)  J. Heuerman (T. Siemian)  D. Thomas (T. Siemian)
2:18 8:55 6:40 2:40 10:25 13:27 3:31 2:32 4:50 6:08 6:53 6:20 :53	13 13 13 12 11 10 10	C. Anderson C. Anderson D. Booker C. Anderson C. Anderson D. Booker D. Booker D. Booker	at T.B. (10/2) vs. Atl. (10/9)	4 4 4	6:02 4:32 13:34 12:26	29 55 31 21	J. Heuerman (T. Siemia D. Thomas (T. Siemian D. Thomas (P. Lynch)
6:40 2:40 10:25 13:27 3:31 2:32 4:50 6:08 6:53 6:20 :53	12 11 10 10	C. Anderson  C. Anderson  D. Booker  C. Anderson  C. Anderson  D. Booker  D. Booker	at T.B. (10/2) vs. Atl. (10/9)	4 4 4	6:02 4:32 13:34 12:26	29 55 31 21	J. Heuerman (T. Siemia D. Thomas (T. Siemian D. Thomas (P. Lynch)
6:40 2:40 10:25 13:27 3:31 2:32 4:50 6:08 6:53 6:20 6:53	12 11 10 10 17 16 11	C. Anderson D. Booker C. Anderson C. Anderson D. Booker D. Booker	at T.B. (10/2) vs. Atl. (10/9)	4 4 4	6:02 4:32 13:34 12:26	29 55 31 21	J. Heuerman (T. Siemia D. Thomas (T. Siemian D. Thomas (P. Lynch)
2:40 10:25 13:27 3:31 2:32 4:50 6:08 6:53 6:20 :53	11 10 10 17 16 11	D. Booker C. Anderson C. Anderson D. Booker D. Booker	vs. Atl. (10/9)	4 4	4:32 13:34 12:26	31 21	D. Thomas (T. Siemian  D. Thomas (P. Lynch)
2:40 10:25 13:27 3:31 2:32 4:50 6:08 6:53 6:20 :53	11 10 10 17 16 11	D. Booker C. Anderson C. Anderson D. Booker D. Booker	vs. Atl. (10/9)	4	12:26	21	
10:25 13:27 3:31 2:32 4:50 6:08 6:53 6:20 :53	10 10 17 16 11	C. Anderson  D. Booker D. Booker					J. Norwood (P. Lynch)
13:27 3:31 2:32 4:50 6:08 6:53 6:20 :53	10 17 16 11	C. Anderson  D. Booker D. Booker		3	14:56		
3:31 2:32 4:50 6:08 6:53 6:20 :53	17 16 11	D. Booker D. Booker		3	14:56	00	
2:32 4:50 6:08 6:53 6:20 :53	16 11	D. Booker	at S.D. (10/13)			26	E. Sanders (P. Lynch)
2:32 4:50 6:08 6:53 6:20 :53	16 11	D. Booker			0.40	00	F. Canadana (T. Cianaina
6:08 6:53 6:20 :53	11		ut 6.5. (10/10)	4	9:43	20	E. Sanders (T. Siemian
6:53 6:20 :53	12	U. AHUGISUH					
6:53 6:20 :53	12						
6:20 :53		C. Anderson	vs. Hou. (10/24)	2	5:37	29	E. Sanders (T. Siemian
:53	12 10	D. Booker D. Booker					
	17	C. Anderson					
3:15	19	C. Anderson					
8:42	11	D. Booker					
14:02	18	D. Booker	vs. S.D. (10/30)	1	14:09	35	J. Taylor (T.Siemian)
				2	6:05	37	E. Sanders (T.Siemian)
				4	8:02	31	V. Green (T.Siemian)
				4	7:21	40	D. Thomas (T.Siemian)
9:07	10	K. Bibbs	at Oak. (11/6)	2	10:39	23	D. Thomas (T. Siemian
				2	8:31	36	J. Norwood (T. Siemiar
							V. Green (T. Siemian)
							J. Norwood (T. Siemiar K. Bibbs (T. Siemian)*
				7	3.01	00	5.555 (1. 0.01111411)
6:37	10	D. Booker	at N.O. (11/13)				
10.17	10	D. Booker	VC K C (11/07)	n	11.05	20	E. Sanders (T. Siemian
		D. Booker D. Booker	vs. n.u. (11/2/)				D. Thomas (T.Siemian)
	14	T. Siemian		4	8:46	64	E. Sanders (T. Siemian)
				4	7:53	35	E. Sanders (T. Siemian
							B. Fowler (T. Siemian)*
				UI	12:22	22	D. Booker (T. Siemian)
			at Jac. (12/4)				
			at Tenn. (12/13)				
			vs. N.E. (12/18)				
			at K.C. (10/05)				
			at N.U. (12/25)				
	9:07 6:37	9:07 10 6:37 10 12:16 10 12:32 13	9:07 10 K. Bibbs  6:37 10 D. Booker  12:16 10 D. Booker 12:32 13 D. Booker	9:07 10 K. Bibbs at Oak. (11/6)  6:37 10 D. Booker  12:16 10 D. Booker 12:32 13 D. Booker 3:37 14 T. Siemian  at Jac. (12/4)  at Tenn. (12/13)	9:07 10 K. Bibbs  at Oak. (11/6) 2 2 3 3 4 4 4  6:37 10 D. Booker  12:16 10 D. Booker 12:32 13 D. Booker 3 3:37 14 T. Siemian  at Jac. (12/4)  at Tenn. (12/13)  vs. N.E. (12/18)	2 6:05 4 8:02 4 7:21  9:07 10 K. Bibbs  at Oak. (11/6) 2 10:39 2 8:31 3 1:56 4 7:59 4 5:34  6:37 10 D. Booker  12:16 10 D. Booker 12:32 13 D. Booker 3 11:04 3:37 14 T. Siemian  vs. K.C. (11/27) 2 11:05 4 7:53 4 3:12 0T 12:22  at Jac. (12/4)  vs. N.E. (12/18)	9:07 10 K. Bibbs  at Oak. (11/6) 2 10:39 23 2 8:31 36 3 1:56 26 4 7:59 20 4 5:34 69  at N.O. (11/13)  12:16 10 D. Booker 12:32 13 D. Booker 3 11:04 24 3:37 14 T. Siemian  at Jac. (12/4)  at Tenn. (12/13)  vs. N.E. (12/18)

							OG		
		ENT RUSI					IENT PAS		
Game vs. Car. (9/8)	<b>Qtr.</b> 1	Time 11:01	Yards 11	Player J. Stewart	Vs. Car. (9/8)	Qtr.	Time	Yards	Player (QB)
()	1	8:55	20	T. Ginn	(5,0)				
vs. ind. (9/18)	3	:33 13:36	12 21	C. Newton A. Luck	vs. ind. (9/18)	3	10:42	30	P. Dorsett (A. Luck)
at Cin. (9/25)	1	12:05	50	J. Hill	at Cin. (9/25)	4 2	7:45 6:19	22 22	J. Doyle (A. Luck) C. Uzomah (A. Dalton)
at OIII. (3/23)	2	13:07	11	A. Dalton	at OIII. (9/20)	4	3:35	20	A. Green (A. Dalton)
	3 3	7:25 5:49	10 15	A. Dalton A. Dalton		4	2:19	27	B. LaFell (A. Dalton)
	ŭ	2.10							
at T.B. (10/2)	1	3:45	12	J. Rodgers	at T.B. (10/2)	4	8:55	25	M. Evans (J. Winston)
vs. Atl. (10/9)	1	6:55	15	D. Freeman	vs. Atl. (10/9)	1	13:58	48	T. Coleman (M. Ryan)
(.0/0/	2	8:14	16	T. Coleman	Vo. 7td. (10/0)	3	9:54	20	J. Jones (M. Ryan)
	4	10:29	11	D. Freeman		3	8:00 1:51	31 22	T. Coleman (M. Ryan)* M. Sanu (M. Ryan)
						4	11:01	49	T. Coleman (M. Ryan)
at S.D. (10/13)	3	12:51	48	M. Gordon	at S.D. (10/13)	1	9:23	27	H. Henry (P. Rivers)
						1	2:37	20	H. Henry (P. Rivers)
vo Hou (10/04)	4	0.00	OF.	I Millor	vo Ho.: /40/04)				
vs. Hou. (10/24)	1 1	8:39 3:56	25 17	L. Miller A. Blue	vs. Hou. (10/24)				
O.D. (40/22)				M. Oandan	0.0 (40/00)		0.46		D M-H /D D:
vs. S.D. (10/30)	2 3	4:37 11:44	11 12	M. Gordon M. Gordon	vs. S.D. (10/30)	1 3	9:46 8:38	53 37	D. Watt (P. Rivers) D. Inman (P.Rivers)
	4	11:53 4:31	20 17	M. Gordon M. Gordon		4	4:40	30	M. Gordon (P.Rivers)
at Oak. (11/6)	2 2	6:47 2:00	28 42	J. Richard L. Murray	at Oak. (11/6)	1 1	12:33 8:39	21 21	A. Cooper (D. Carr) S. Roberts (D. Carr)
	3	7:07	10	J. Richard		•	0.00		(=: 04)
	4	5:13	13	L. Murray					
at N.O. (11/13)	3	10:36	10	M. Ingram	at N.O. (11/13)	2	:29	24	W. Snead (D. Brees)
at 14.0. (11/10)	J	10.30	10	w. mgralli	at IV.O. (11/13)	3	9:48	20	T. Cadet (D. Brees)
						3 3	9:22 5:35	37 23	B. Cooks (D. Brees) T. Hightower (D. Brees)
						4	2:45	29	B. Cooks (D. Brees)
vs. K.C. (11/27)					vs. K.C. (11/27)	4 0T	1:30 6:43	32 21	B. Cooks (D. Brees)* T. Kelce (A. Smith)
at Jac. (12/4)					at Jac. (12/4)				
					u. 545. (12/7)				
at Tenn. (12/13)					at Tenn. (12/13)				
vs. N.E. (12/18)					vs. N.E. (12/18)				
at K.C. (12/25)					at K.C. (12/25)				
vs. Oak. (1/1)					vs. Oak. (1/1)				
SEASON TOTALS					SEASON TOTALS				
OLAGUN IUIALS	No.	Yds.	Avg.	TDs	SLASUN TUTALS	No.	Yds.	Avg.	TDs
TOTALS	24	457	19.0	0	TOTALS	27	711	26.3	2
POSTSEASON TO	7ΔI S				POSTSEASON TO	<b>2 ΙΔ1</b>			
I JUI JERJUN IU	No.	Yds.	Avg.	TDs	T UST SEASON TU	No.	Yds.	Avg.	TDs
TOTALS			•	-	TOTALS			J.	•
					1 1				

		DEN	IVER BRO	ONCOS	2016 T	AKEAW	AY CHART			
GAME	W/L	+/-	INT	BRO FUM	NCOS Total	Pts.	INT	OPPO FUM	NENTS Total	Pts.
vs. Car. (9/18)	W	-2	1	0	11	7	2	1	3	7
vs. Ind. (9/18)	W	+1	1	1	2	15	1	0	1	3
at Cin. (9/25)	W	+1	1	1	2	7	0	1	1	0
at T.B. (10/2)	W	+3	2	1	3	14	0	0	0	0
vs. Atl. (10/9)	L	EVEN	0	1	1	3	1	0	1	7
at S.D. (10/13)	L	EVEN	0	2	2	10	0	2	2	3
vs. Hou. (10/24)	W	+2	0	2	2	10	0	0	0	0
vs. S.D. (10/30)	W	EVEN	3	0	3	14	1	2	3	13
at Oak. (11/6)	L	-2	0	0	0	0	1	1	2	7
at N.O. (11/13)	W	+2	2	2	4	13	2	0	2	10
vs. K.C. (11/27)	L	-1	0	0	0	0	0	1	1	0
at Jac. (12/4)										
at Ten. (12/11)										
vs. N.E. (12/18										
at K.C. (12/25)										
vs. Oak. (1/1)										
TOTALS	7-4	+4	10	10	20	93	8	8	16	50

					DENVER	RRONCO	JS 2U	Πį	5 TURNOV	EK	LUG	(+4)				
TAK	(FA\N	IAYS (	(20 TOT	10	INT, 10 FUN	1. 93 nts.)		11	GI	VFA	WAYS	(16 TO	T., 8	INT, 8 FUM,	50 nts.)	
Game		Time	Takeawa		Player	Field Pos.	Pts.		Game		Time	Giveawa		Player	Field Pos.	Pi
vs. Car. (9/8)	4	14:15	Intercep		Harris Jr.	CAR 38	7		vs. Car. (9/8)	1	11:47	Fumble	.,	Booker	CAR 29	7
vo. oan (0/0)	•	1 1.10	шиогоор		namo on	0/11/00	•		vo. our. (0/0)	1	1:09	Intercep	tion	Siemian	CAR 36	0
										3	9:17	Intercep		Siemian	CAR 11	0
vs. Ind. (9/18)	4	14:06	Intercep	tion	Talib	TD	7		vs. Ind. (9/18)	2	6:28	Intercep		Siemian	IND 45	3
(3)	4	4:09	Fumble		Ray	TD	8		( ,							
at Cin. (9/25)	1	0:12	Fumble		Keo	CIN 46	7		at Cin. (9/25)	3	12:48	Fumble		Thomas	DEN 37	0
` ,	4	4:23	Intercept	tion	Parks	CIN 40	0		, ,							
at T.B. (10/2)	1	13:41	Intercep		Talib	TB 11	7		at T.B. (10/2)					None		
, ,	2	13:22	Intercep		Talib	TB 27	7		` ′							
	2	3:34	Fumble		Winn	DEN 34	0									
vs. Atl. (10/9)	3	0:07	Fumble		Ward	50	3		vs. Atl. (10/9)	3	10:02	Intercep	tion	Lynch	DEN 42	7
at S.D. (10/13)	2	7:59	Fumble		Parks	SD 11	3		at S.D. (10/13)	3	9:27	Fumble		Taylor	DEN 35	3
, ,	4	12:04	Fumble		Keo	DEN 49	7		, ,	4	3:43	Fumble		Thomas	SD 29	0
vs. Hou. (10/24)	3	4:46	Fumble		Davis	DEN 28	7		vs. Hou. (10/24)					None		
, ,	4	15:00	Fumble		Harris Jr.	HOU 25	3									
vs. S.D. (10/30)	2	9:22	Intercep	tion	Roby	TD	7		vs. S.D. (10/30)	2	4:43	Fumble		Siemian	SD 16	0
	3	13:40	Intercept	tion	Stewart	SD 10	7			3	11:52	Fumble		Booker	SD 2	7
	3	12:40	Intercept	tion	Ward	SD 7	0			4	8:10	Intercep	tion	Siemian	TD	6
at Oak. (11/6)					None				at Oak. (11/6)	4	7:26	Fumble		Siemian	DEN 39	7
										4	2:06	Intercep	tion	Siemian	<b>DEN 44</b>	0
at N.O. (11/13)	1	2:34	Intercep	tion	Stewart	DEN 7	0		at N.O. (11/13)	2	0:36	Intercep	tion	Siemian	NO 38	3
	2	15:00	Intercep	tion	Stewart	NO 39	3			3	5:46	Intercep	tion	Siemian	DEN 38	7
	4	13:42	Fumble		Stewart	NO 27	7									
	4	3:15	Fumble		Ward	NO 20	3									
vs. K.C. (11/27)					None				vs. K.C. (11/27)	4	12:29	Fumble		Norwood	KC 41	0
BRONCOS T	AKF	AWAY	' I FADE	RS					BRONCOS G	iVF	AWAY	I FADE	RS			
Player		FUM	Totals	Pts.					Player		FUM	Totals	Pts.			
Stewart	3	1	4	17					Siemian	7	2	9	26			
Talib	3	0	3	21					Booker	0	2	2	14			
Ward	1	2	3	6					Thomas	0	2	2	0			
Keo	'n	2	2	14					Lynch	1	0	1	7			
Harris Jr.	1	1	2	10					Taylor	Ö	1	1	3			
Parks	1	1	2	3					Norwood	0	1	1	0			
Ray	Ó	1	1	8					110711000	U	•	•	J			
Roby	1	0	1	7												
Davis	0	1	i	7												
Winn	0	1	1	0												
TOTALS	10	10	20	93					TOTALS	8	8	16	50			
IOIALO	10	10	20	JU					IUIALU	U	J .	10	JU			

	2016	NDIVIDL	JAL GAME-B	Y-GAME	STATISTIC	S — BR	ONCOS LEA	DERS		
	SCORII		RUSHE		RUSH Y		RECEPTI		REC. Y	'ns
Game	000111	·u	HOOM	-0	110011 1	50	HEVELLI	ONO	IILU. I	50
vs. Panthers (9/8)	C. Anderson	12	C. Anderson	20	C. Anderson	92	E. Sanders	5	E. Sanders	49
vs. Colts (9/18)	B. McManus	14	C. Anderson	20	C. Anderson	74	D. Thomas	5	D. Thomas	90
at Bengals (9/25)	E. Sanders	12	C. Anderson	14	C. Anderson	37	E. Sanders	9	E. Sanders	117
at Buccaneers (10/2)	B. McManus	9	C. Anderson	19	C. Anderson	49	E. Sanders	8	D. Thomas	94
vs. Falcons (10/9)	B. McManus	10	C. Anderson	11	C. Anderson	41	E. Sanders	7	E. Sanders	80
at Chargers (10/13)	B. McManus	7	C. Anderson	10	D. Booker	46	Two Players	5	E. Sanders	40
vs. Texans (10/24)	B. McManus	9	D. Booker	17	C. Anderson	107	D. Thomas	6	E. Sanders	86
vs. Chargers (10/30)	B. McManus	9	D. Booker	19	D. Booker	54	Two Players	5	D. Thomas	79
at Raiders (11/6)	B. McManus	8	D. Booker	10	D. Booker	22	Two Players	5	D. Thomas	56
at Saints (11/13)	B. McManus	11	D. Booker	24	D. Booker	76	D. Thomas	8	D. Thomas	87
vs. Chiefs (11/27)	B. McManus	9	D. Booker	24	D. Booker	79	E. Sanders	7	E. Sanders	162
at Jaguars (12/4)										
at Titans (12/11)										
vs. Patriots (12/18)										
at Chiefs (12/25)										
vs. Raiders (1/1)										
AVERAGE		10.0		17.1		61.5		6.4		85.5
Postseason										
AVERAGE										
	TACKL	ES	SACK	S	INTS		PASSES	DEF.	ST. TAC	KLES
Game										
vs. Panthers (9/8)	T. Davis	7	D. Ware	1.5	C. Harris	1	C. Harris	3	C. Latimer	2
vs. Colts (9/18)	T. Ward	8	V. Miller	3.0	A. Talib	1	A. Talib	2	Two Players	1
at Bengals (9/25)	B. Marshall	9	S. Ray	3.0	W. Parks	1	Four Players	1	K. Bibbs	2
at Buccaneers (10/2)	Three Players	6	D. Wolfe	2.5	A. Talib	2	A. Talib	2	D. Watson	2
vs. Falcons (10/9)	T. Ward	8	Two Players	1.0	-	0	A. Talib	2	Four Players	1
at Chargers (10/13)	T. Ward T. Ward	7	V. Miller	1.0	-	0	B. Roby	2	Four Players	1
vs. Texans (10/24)		8	Team Sack	1.0	- -	0	T. Ward	2	C. Nelson	3
vs. Chargers (10/30)	T.Ward	7 9	Four Players	4.0 1.0	Three Players	1 0	Three Players	2 1	Z. Anderson	2
at Raiders (11/6) at Saints (11/13)	B. Roby Three Players	6	Two Players S. Barrett	1.0	D. Stewart	2	B. Marshall Two Players	2	Six Players Four Players	1
vs. Chiefs (11/27)	V. Miller	10	V. Miller	3.0	D. Stewart	0	Six Players	1	Four Players	1
at Jaguars (12/4)	v. Willer	10	v. willer	5.0		· ·	SIX I layers	'	Tour Flayers	
at Titans (12/11)										
vs. Patriots (12/18)										
at Chiefs (12/25)										
vs. Raiders (1/1)										
AVERAGE		7.7		2.0		1.3		1.8		1.5
Postseason										
AVERAGE										
AVERAGE	PUNT R		PR YD	2	KICKOFF	DET	KOR Y	ne	PUNT	re
Como	FUNTA	51.	FR ID	v	KIGKUFF	NEI.	KUN I	υo	FUNI	· ·
Game vs. Panthers (9/8)	J. Norwood	2	J. Norwood	26	_	0	_	0	R. Dixon	3
vs. Palitiers (9/6) vs. Colts (9/18)	J. Norwood	2	J. Norwood	26	-	0	-	0	R. Dixon	2
at Bengals (9/25)	J. Norwood	1	J. Norwood	11	C. Latimer	3	C. Latimer	83	R. Dixon	5
at Buccaneers (10/2)	J. Norwood	2	J. Norwood	12	o. caminol	0		0	R. Dixon	7
vs. Falcons (10/9)	J. Norwood	1	J. Norwood	17	C. Latimer	3	C. Latimer	65	R. Dixon	6
at Chargers (10/13)	J. Norwood	2	J. Norwood	16	J. Norwood	2	J. Norwood	46	R. Dixon	5
vs. Texans (10/24)	J. Norwood	3	J. Norwood	33	J. Norwood	1	J. Norwood	19	R. Dixon	6
vs. Chargers (10/30)	J. Norwood	2	J. Norwood	15	-	0	-	0	R. Dixon	5
at Raiders (11/6)	J. Norwood	1	J. Norwood	12	K. Bibbs	4	K. Bibbs	79	R. Dixon	6
at Saints (11/13)	J. Norwood	2	J. Norwood	17	-	0	-	0	R. Dixon	3
vs. Chiefs (11/27)	J. Norwood	5	J. Norwood	14	-	0	-	0	R. Dixon	6
at Jaguars (12/4)										
at Titans (12/11)										
vs. Patriots (12/18)										
at Chiefs (12/25)										
vs. Raiders (1/1)										
AVERAGE		2.1		18.1		2.6		58.4		4.9
Postseason		_								
ĺ										
AVERAGE										
AVEITAUL	1		l							

	2016 IN	DIVIDU	I GAME-BY	-GAME	STATISTICS	— OPP	ONENTS LEA	DERS		
	SCORIN		RUSHE		RUSH Y		RECEPTION		REC. Y	ns
Game	3001111	ıu	HUOHE	3	1100111	55	HEGEITI	JNO	IILU. II	00
vs. Panthers (9/8)	G. Gano	8	J. Stewart	15	J. Stewart	64	G. Olsen	7	K. Benjamin	91
vs. Colts (9/18)	A. Vinatieri	8	F. Gore	13	F. Gore	44	J. Ferguson	5	T. Hilton	41
at Bengals (9/25)	J. Hill	12	J. Hill	17	J. Hill	97	A. Green	8	A. Green	77
at Buccaneers (10/2)	J. Winston	6	C. Sims	15	C. Sims	28	Two Players	5	C. Brate	67
vs. Falcons (10/9)	M. Bryant	11	D. Freeman	23	D. Freeman	88	T. Coleman	4	T. Coleman	132
at Chargers (10/13)	J. Lambo	13	M. Gordon	27	M. Gordan	94	H. Henry	6	H. Henry	83
vs. Texans (10/24)	N. Novak	9	Two Players	11	A. Blue	63	Two Players	5	D. Hopkins	36
vs. Chargers (10/30)	Three Players	6	M. Gordon	23	M. Gordan	111	Three Players	4	D. Inman	72
at Raiders (11/6)	L. Murray	18	L. Murray	20	L. Murray	114	A. Cooper	6	A. Cooper	56
at Saints (11/13)	W. Snead	12	M. Ingram	11	M. Ingram	50	W. Snead	5	B. Cooks	98
vs. Chiefs (11/27)	T. Hill	18	S. Ware	17	S. Ware	64	T. Hill	9	T. Kelce	101
at Jaguars (12/4)			0		o. maio	٠. ا		Ü	7. 10.00	
at Titans (12/11)										
vs. Patriots (12/18)										
at Chiefs (12/25)										
vs. Raiders (1/1)										
AVERAGE		11.0		17.5		74.3		5.8		77.6
Postseason		11.0		17.5		74.0		0.0		77.0
AVERAGE										
	TACKLE	S	SACKS	S	INTS		PASSES I	DEF.	ST. TACK	(LES
Game										
vs. Panthers (9/8)	L. Kuechly	10	Two Players	1.0	Two Players	1	Six Players	1	D. Mayo	1
vs. Colts (9/18)	A. Cromartie	6	Z. Kerr	1.0	D. Butler	1	Two Players	1	Two Players	1
at Bengals (9/25)	Two Players	7	Two Players	1.0	-	0	Five Players	1	Two Players	1
at Buccaneers (10/2)	C. McDonald	8	C. McDonald	1.5	-	0	B. Grimes	3	Two Players	1
vs. Falcons (10/9)	K. Ishmael	10	V. Beasley	3.5	R. Allen	1	Three Players	1	Four Players	1
at Chargers (10/13)	J. Brown	13	Two Players	1.0	-	0	C. Mager	2	J. Perry	2
vs. Texans (10/24)	A. Bouye	11	-	0	-	0	A. Bouye	2	Four Players	4
vs. Chargers (10/30)	Two Players	6	M. Ingram	1.0	C. Hayward	1	C. Hayward	3	Three Players	1
at Raiders (11/6)	M. Smith	8	K. Mack	2.0	R. Nelson	1	R. Nelson	2	K. McGill	2
at Saints (11/13)	C. Jordan	9	Six Players	1.0	Two Players	1	Two Players	2	Three Players	1
vs. Chiefs (11/27)	J. Houston	10	J. Houston	3.0	-	0	P. Gaines	3	D. Alexander	3
at Jaguars (12/4)										
at Titans (12/11)										
vs. Patriots (12/18)										
at Chiefs (12/25)										
vs. Raiders (1/1)										
AVERAGE		8.9		1.4		1.0		1.9		1.6
Postseason										
AVERAGE	PUNT RE	ET.	PR YD:	s	KICKOFF	RET.	KOR YE	os e	PUNT	s
Game	T Ginn	2	T. Ginn	12	T Ginn	1	T Circ	9	A. Lee	
vs. Panthers (9/8)	T. Ginn				T. Ginn		T. Ginn			4
vs. Colts (9/18)	Q. Bray	0 1	Q. Bray	0 4	Q. Bray R. Burkhead	2 2	Q. Bray R. Burkhead	47 40	P. McAfee K. Huber	4
at Buccaneers (10/2)	Two Players  A. Humphries	3	A. Erickson  A. Humphries	37	R. Smith	2	R. Smith	40 27	R. Huber B. Anger	5 7
at Buccaneers (10/2)			·							
vs. Falcons (10/9)	E. Weems	1	E. Weems	7	E. Weems	1	E. Weems	17	M. Bosher	3
at Chargers (10/13)	D. McCluster	3	D. McCluster	28	Two Players	1	G. Whalen	12	D. Kaser	5
vs. Texans (10/24)	T.Ervin D. McCluster	2	T.Ervin D. McCluster	11	Three Players	1	W. Fuller	19	S. Lechler	5
vs. Chargers (10/30)		3		14	Two Players	1	G. Whalen	25	D. Kaser	5
at Raiders (11/6)	J. Richard	4	J. Richard	26	Two Players	1	J. Richard	26	M. King	4
at Saints (11/13)	Two Players	1	Two Players	2	T. Hightower	2	T. Hightower	45	T. Morstead	4
vs. Chiefs (11/27)	T. Hill	2	T. Hill	28	T. Hill	1	T. Hill	86	D. Colquitt	9
at Jaguars (12/4)										
at Titans (12/11)										
vs. Patriots (12/18)										
at Chiefs (12/25)										
vs. Raiders (1/1)						, . I				
AVERAGE	+	2.0		15.4		1.4		32.1		5.0
Postseason										
AVERAGE										

		BK	ONC	JS 2	U1b (	GAIVI		-uA	WIL I								
	vs. Car. (9/18)	vs. Ind. (9/18)	at Cin. (9/25)	at T.B. (10/2)	vs. Atl. (10/9)	at S.D. (10/13)	vs. Hou. (10/24)	vs. S.D. (10/30)	at Oak. (11/6)	at N.O. (11/13)	vs. K.G. (11/27)	at Jac. (12/4)	at Ten. (12/11)	vs. N.E. (12/18	at K.C. (12/25)	vs. Oak. (1/1)	
J. Ward	<b>&gt;</b> 5	<b>&gt;</b> 8	2	4	<b>&gt;</b>	7	<b>&gt;</b> 8	<b>&gt;</b> 10	8	6	3	60		>	65	>	
odd Davis	7	5	5	2	7	4	4	8	4	6	4						
hris Harris Jr. on Miller	2 3	3 7	5 2	4 4	5 4	6 6	7 3	6 4	6 2	2 4	5 10						
randon Marshall	6	4	9	6	3	6	4	7	2	3	6						
arian Stewart	5	1	6	4	3	6	5	3	8	2	2						
erek Wolfe	2	4	4	6	3	3	3	3	2		8						
nane Ray red Crick	2 1	1 2	6 2	2 3	7 5	3 5	5 3	2 2	4 1	6	4 6						
radley Roby	5	2	2	2	2	1	ა 1	7	9	2	2						
rey Nelson	2		1	2	1	1	4	5	6	4	_						
ib Talib	1	2	5	3	2	3	4				5						
aquil Barrett	1	1	1	6	3	1	1	1	4	1							
lvester Williams	1			2		3	3	2	5	3	1						
ly Winn		1	1	1	2	2	1	4	0	1	1						
ill Parks stin Simmons	1	1 4	2			1	2 1	1 1	2 1	2 2	1 2						
Marcus Ware	3	1					'		1	_	3						
lam Gotsis			2	1				1	1	1							
rius Kilgo	1	1	1		1		1										
yvon Webster	1	1						1		1							
ekoda Watson			1	1			1										
renzo Doss urean Nixon								1	1 1	1							
ire Anderson					1				'								
iloh Keo			1														
TALS	49	47	58			EO	64	62	68					0	0	0	
		BF		53 COS 2		58 GAN		Y-G/	AME			□ IART					
erek Wolfe hane Ray eMarcus Ware ared Crick haqil Barrett ylvester Williams J. Ward ustin Simmons radley Roby eam	1.5 vs. Car. (9/18)	(8/18) 1.5 ns. lud. (9/18)	3 at Cin. (9/25)	0.5 2.5 0.5 0.5 0.5 1	2016 (6/01) No. Att. (10/8) 1 0.5 0.5	GAN 1 at S.D. (10/13) 0.5 0.5			1 at Oak. (11/6)	SAC at N.O. (11/13)	L C WS. K.C. (11/27)			vs. N.E. (12/18	at K.C. (12/25)	vs. Oak. (1/1)	
erek Wolfe lane Ray  Marcus Ware red Crick laqil Barrett  Vester Williams  J. Ward stin Simmons adley Roby am dd Davis	1.5.0 s. Car. (9/18)	(9/18) 1.50 ° 5. vs. lnd. (9/18)	RONG (9/52) 1 3	0.5 0.5 0.5 0.5 1 5 0.5 5 0.5 1 5 0.5 5 0.5 5 0.5 1 5 0.5 5 1 5 0.	2016 (6/01) 187 Mg. 481. (10/6) 0.55 0.55	GAN ((0,10,13) 0.5 0.5	ME-B vs. Hou. (10/24)	Y-G/ (10/30) (10/30) 1	AME  1 at 0ak. (11/6)	SAC at N. 0. (11/13)	C	ART (17/4) at Jac. (17/4)	at Ten. (12/11)	o vs. N.E. (12/18		vs. Oak. (1/1)	
erek Wolfe nane Ray eMarcus Ware red Crick naqil Barrett rlvester Williams J. Ward stin Simmons adley Roby eam	1.5.0 s. Car. (9/18)	(9/18) 1.50 ° 5. vs. lnd. (9/18)	RONG (9/52) 1 3	0.5 0.5 0.5 0.5 1 5 0.5 5 0.5 1 5 0.5 5 0.5 5 0.5 1 5 0.5 5 1 5 0.	2016 (6/01) 187 Mg. 481. (10/6) 0.55 0.55	GAN 1 at S.D. (10/13) 0.5 0.5	ME-B vs. Hou. (10/24)	Y-G/ (10/30) (10/30) 1	AME  1 at 0ak. (11/6)	SAC at N. 0. (11/13)	C	ART (17/4) at Jac. (17/4)	at Ten. (12/11)	o vs. N.E. (12/18	at K.C. (12/25)	vs. Oak. (1/1)	
erek Wolfe hane Ray eMarcus Ware ared Crick haqil Barrett ylvester Williams J. Ward ustin Simmons radley Roby eam	1.5 0.5 3	B (81/6) 'pur 's 3 1.5 0.5	RONG (9/52) 1 3	0.5 2.5 0.5 0.5 1 5 2.5 1 5 2 2 1 6 2 2 1 6 2 2 1 6 2 2 1 6 2 2 1 6 2 2 1 6 2 2 1 6 2 2 1 6 2 2 1 6 2 2 1 6 2 2 1 6 2 2 1 6 2 2 1 6 2 2 1 6 2 2 1 6 2 2 1 6	2016 (6/01) 'NY 'SY 1 0.5 0.5	GAN (61/01) 0.5 0.5	ME-B  1 1 1 Y-GA	Y-G/ (10/30) 1 1 1 4	AME  1 at 0ak. (11/6)  1 To see the se	SAC at N.O. (11/13)	E CH (17/27) 1 1 1 1 1 1 1 1 1 1 1 1 1 1 1 1 1 1 1	ART  at Jac. (1/21)	at Ten. (12/11)	o vs. N.E. (12/18	at K.C. (12/25)	o vs. 0ak. (1/1)	
erek Wolfe nane Ray eMarcus Ware lired Crick laqil Barrett livester Williams J. Ward listin Simmons adley Roby eam	1.5 0.5 3	B (81/6) 'pur 's 3 1.5 0.5	RONO (6)(52)	0.5 2.5 0.5 0.5 1 5 2.5 1 5 2 2 1 6 2 2 1 6 2 2 1 6 2 2 1 6 2 2 1 6 2 2 1 6 2 2 1 6 2 2 1 6 2 2 1 6 2 2 1 6 2 2 1 6 2 2 1 6 2 2 1 6 2 2 1 6 2 2 1 6 2 2 1 6	2016 (6/01) 'NY 'SY 1 0.5 0.5	GAN (61/01) 0.5 0.5	ME-B  1 1 1 Y-GA	Y-G/ (10/30) 1 1 1 4	AME  1 at 0ak. (11/6)  1 To see the se	SAC at N.O. (11/13)	E CH (17/27) 1 1 1 1 1 1 1 1 1 1 1 1 1 1 1 1 1 1 1	ART  at Jac. (1/21)	at Ten. (12/11)	o vs. N.E. (12/18	at K.C. (12/25)	o vs. 0ak. (1/1)	
erek Wolfe nane Ray eMarcus Ware red Crick naqil Barrett rlvester Williams J. Ward stin Simmons adley Roby eam	1.5 0.5 3	B (81/6) 'pur 's 3 1.5 0.5	RONO (6)(52)	0.5 2.5 0.5 0.5 1 5 2.5 1 5 2 2 1 6 2 2 1 6 2 2 1 6 2 2 1 6 2 2 1 6 2 2 1 6 2 2 1 6 2 2 1 6 2 2 1 6 2 2 1 6 2 2 1 6 2 2 1 6 2 2 1 6 2 2 1 6 2 2 1 6 2 2 1 6	2016 (6/01) 'NY 'SY 1 0.5 0.5	GAN (61/01) 0.5 0.5	ME-B  1 1 1 Y-GA	Y-G/ (10/30) 1 1 1 4	AME  1 at 0ak. (11/6)  1 To see the se	SAC at N.O. (11/13)	E CH (17/27) 1 1 1 1 1 1 1 1 1 1 1 1 1 1 1 1 1 1 1	ART  at Jac. (1/21)	at Ten. (12/11)	o vs. N.E. (12/18	at K.C. (12/25)	o vs. 0ak. (1/1)	
erek Wolfe Iane Ray Marcus Ware red Crick aqil Barrett Ivester Williams J. Ward stin Simmons adley Roby am dd Davis	1.5 0.5 3	B (81/6) 'pur 's 3 1.5 0.5	RONO (6)(52)	0.5 2.5 0.5 0.5 1 5 2.5 1 5 2 2 1 6 2 2 1 6 2 2 1 6 2 2 1 6 2 2 1 6 2 2 1 6 2 2 1 6 2 2 1 6 2 2 1 6 2 2 1 6 2 2 1 6 2 2 1 6 2 2 1 6 2 2 1 6 2 2 1 6 2 2 1 6	2016 (6/01) 'NY 'SY 1 0.5 0.5	GAN (61/01) 0.5 0.5	ME-B  1 1 1 Y-GA	Y-G/ (10/30) 1 1 1 4	AME  1 at 0ak. (11/6)  1 To see the se	SAC at N.O. (11/13)	E CH (17/27) 1 1 1 1 1 1 1 1 1 1 1 1 1 1 1 1 1 1 1	ART  at Jac. (1/21)	at Ten. (12/11)	o vs. N.E. (12/18	at K.C. (12/25)	o vs. 0ak. (1/1)	
erek Wolfe lane Ray  Marcus Ware red Crick laqil Barrett  Vester Williams J. Ward stin Simmons ladley Roby lam dd Davis  NTALS	1.5.0 s. Car. (9/18)	NS. Ind. (9/18) 20. 20. 101. (9/18) 20. 101. (9/18) 20. 20. 101. (9/18) 20. 20. 20. 20. 20. 20. 20. 20. 20. 20.	RONG (9/52) 1 3	at T.B. (10/2) (2/01). at T.B. (10/2) 2.5 at T.B. (10/2) 5	2016 (6/01) 187 Mg. 481. (10/6) 0.55 0.55	GAN ((0,10,13) 0.5 0.5	ME-B vs. Hou. (10/24)	Y-G/ (10/30) (10/30) 1	AME  1 at 0ak. (11/6)	SAC at N. 0. (11/13)	C	ART (17/4) at Jac. (17/4)	at Ten. (12/11)	o vs. N.E. (12/18	at K.C. (12/25)	vs. Oak. (1/1)	
erek Wolfe nane Ray eMarcus Ware ired Crick naqil Barrett ylvester Williams J. Ward istin Simmons adley Roby eam odd Davis DTALS	1.5 0.5 3	B (81/6) 'pur 's 3 1.5 0.5	RONO (6)(52)	0.5 2.5 0.5 0.5 1 5 2.5 1 5 2 2 1 6 2 2 1 6 2 2 1 6 2 2 1 6 2 2 1 6 2 2 1 6 2 2 1 6 2 2 1 6 2 2 1 6 2 2 1 6 2 2 1 6 2 2 1 6 2 2 1 6 2 2 1 6 2 2 1 6 2 2 1 6	2016 (6/01) 'NY 'SY 1 0.5 0.5	GAN (61/01) 0.5 0.5	ME-B  1 1 1 Y-GA	Y-G (10/30) 1 1 1 1 1 4 ME	AME  1 at 0ak. (11/6)  1 To see the se	SAC (£1/11) .0.N at N.O. (11/13) 1 CE	E CH (17/27) 1 1 1 1 1 1 1 1 1 1 1 1 1 1 1 1 1 1 1	ART  at Jac. (1/21)	at Ten. (12/11)	o vs. N.E. (12/18	at K.C. (12/25)	o vs. 0ak. (1/1)	
erek Wolfe hane Ray eMarcus Ware lared Crick laqil Barrett ylvester Williams J. Ward listin Simmons ladley Roby eam odd Davis DTALS	vs. Car. (9/18)	NS. Ind. (9/18) 20. 20. 101. (9/18) 20. 101. (9/18) 20. 20. 101. (9/18) 20. 20. 20. 20. 20. 20. 20. 20. 20. 20.	RONO (6)(52)	at T.B. (10/2) (2/01). at T.B. (10/2) 2.5 at T.B. (10/2) 5	2016 (6/01) 'NY 'SY 1 0.5 0.5	GAN (61/01) 0.5 0.5	ME-B  1 1 1 Y-GA	Y-G/ (10/30) 1 1 1 4	AME  1 at 0ak. (11/6)  1 To see the se	SAC at N.O. (11/13)	E CH (17/27) 1 1 1 1 1 1 1 1 1 1 1 1 1 1 1 1 1 1 1	ART  at Jac. (1/21)	at Ten. (12/11)	o vs. N.E. (12/18	at K.C. (12/25)	o vs. 0ak. (1/1)	
erek Wolfe hane Ray eMarcus Ware ared Crick haqil Barrett ylvester Williams J. Ward ustin Simmons radley Roby eam odd Davis DTALS  qib Talib arian Stewart hris Harris Jr.	1.5 0.5 3	NS. Ind. (9/18) 20. 20. 101. (9/18) 20. 101. (9/18) 20. 20. 101. (9/18) 20. 20. 20. 20. 20. 20. 20. 20. 20. 20.	RONO (6)(52)	at T.B. (10/2) (2/01). at T.B. (10/2) 2.5 at T.B. (10/2) 5	2016 (6/01) 'NY 'SY 1 0.5 0.5	GAN (61/01) 0.5 0.5	ME-B  1 1 1 Y-GA	Y-G (10/30) (10/30) 1 1 1 1 4 ME	AME  1 at 0ak. (11/6)  1 To see the se	SAC (£1/11) .0.N at N.O. (11/13) 1 CE	E CH (17/27) 1 1 1 1 1 1 1 1 1 1 1 1 1 1 1 1 1 1 1	ART  at Jac. (1/21)	at Ten. (12/11)	o vs. N.E. (12/18	at K.C. (12/25)	o vs. 0ak. (1/1)	
on Miller erek Wolfe hane Ray eMarcus Ware ared Crick haqil Barrett ylvester Williams J. Ward ustin Simmons radley Roby eam odd Davis OTALS  qib Talib arian Stewart hris Harris Jr. J. Ward radley Roby	vs. Car. (9/18)	NS. Ind. (9/18) 20. 20. 101. (9/18) 20. 101. (9/18) 20. 20. 101. (9/18) 20. 20. 20. 20. 20. 20. 20. 20. 20. 20.	RONO (6)(52)	at T.B. (10/2) (2/01). at T.B. (10/2) 2.5 at T.B. (10/2) 5	2016 (6/01) 'NY 'SY 1 0.5 0.5	GAN (61/01) 0.5 0.5	ME-B  1 1 1 Y-GA	Y-G (10/30) 1 1 1 1 1 4 ME	AME  1 at 0ak. (11/6)  1 To see the se	SAC (£1/11) .0.N at N.O. (11/13) 1 CE	E CH (17/27) 1 1 1 1 1 1 1 1 1 1 1 1 1 1 1 1 1 1 1	ART  at Jac. (1/21)	at Ten. (12/11)	o vs. N.E. (12/18	at K.C. (12/25)	o vs. 0ak. (1/1)	
erek Wolfe nane Ray eMarcus Ware lired Crick laqil Barrett livester Williams J. Ward listin Simmons ladley Roby eam lodd Davis DTALS  qib Talib arian Stewart liris Harris Jr.	vs. Car. (9/18)	NS. Ind. (9/18) 20. 20. 101. (9/18) 20. 101. (9/18) 20. 20. 101. (9/18) 20. 20. 20. 20. 20. 20. 20. 20. 20. 20.	RONO (6)(52)	at T.B. (10/2) (2/01). at T.B. (10/2) 2.5 at T.B. (10/2) 5	2016 (6/01) 'NY 'SY 1 0.5 0.5	GAN (61/01) 0.5 0.5	ME-B  1 1 1 Y-GA	Y-G (10/30) (10/30) 1 1 1 1 1 4 ME	AME  1 at 0ak. (11/6)  1 To see the se	SAC (£1/11) .0.N at N.O. (11/13) 1 CE	E CH (17/27) 1 1 1 1 1 1 1 1 1 1 1 1 1 1 1 1 1 1 1	ART  at Jac. (1/21)	at Ten. (12/11)	o vs. N.E. (12/18	at K.C. (12/25)	o vs. 0ak. (1/1)	

DEN	VER BRONG	COS 2016 F	REGULAI	R SEAS	ON MI	SCELLA	<b>NEOUS GAME INFOR</b>	RMATION
GAME	W/L	KICKOFF	LENGTH	ATTN.	TEMP.	TV	BROADCAST CREW	OFFICIALS
vs. Panthers (9/8)	W, 21-20	6:40 PM MDT	3:12	76,843	85° F	NBC	Al Michaels Cris Collinsworth Michelle Tafoya	REF: Steratore (114); UMP: Schuster (89); HL: Walker (123); LJ: Arthur(108); FJ: Weatherford (116); SJ: Wagoner (25); BJ: Paganelli (105); RO: Weidner
vs. Colts (9/18)	W, 34-20	2:25 PM MDT	3:12	76,379	85° F	CBS	Jim Nantz Phil Simms Tracy Wolfson	REF:Coleman (65); UMP: Rice (44); HL: Bowers (174); LJ: Codey (16); FJ: Brown (43); SJ: Eck (76); BJ: Miles (111); RO: Nazzaro
at Bengals (9/25)	W, 29-17	1:02 PM MDT	3:05	63,850	81° F	CBS	Ian Eagle Dan Fouts Evan Washburn	REF: Parry (132); UMP: Pellis (131); HL: McGrath (5); LJ: Seeman (45); FJ: Walker (26); SJ: Washington (7); BJ: Paganelli (46); RO: McGrath
at Buccaneers (10/2)	W, 27-7	4:05 PM EST	4:32	60,375	88° F	CBS	Spero Dedes Solomon Wilcox	REF: Boger (23); UMP: Hall (49); HL: Camp (34); LJ: McKenzie (8); FJ: Hall (103); SJ: Coleman IV (87); BJ: Steratore (112); RO: Madsen
vs. Falcons (10/9)	L, 23-16	2:05 PM MDT	2:58	76,802	72° F	FOX	Chris Myers John Lynch Pam Oliver	REF: McAulay (77); UMP: Wash (96); HL: Bergman (91); LJ: Stephan (68); FJ: Coleman (95); SJ: Monroe (120); BJ: Martinez (39); RO: Frantz
at Chargers (10/13)	L, 21-13	5:25 PM PT	3:18	58,904	70° F	CBS	Jim Nantz Phil Simms Tracy Wolfson	REF: Wrolstad (4); UMP: Anderson (31); HL: Hittner (28); LJ: Mapp (10); FJ: Zimmer (33); SJ: Lamberth (21); BJ: Dyer (27); RO: Nemmers
vs. Texans (10/24)	W, 27-9	6:30 PM MDT	3:05	76,865	71° F	ESPN	Sean McDonough Jon Gruden Lisa Salters	REF: Cheffers (51); UMP: Fowler (71); HL: Payne (79); LJ: Podraza (47); FJ: Freeman (88); SJ: Novak (1); BJ: Quirk (63); RO: Stewart
vs. Chargers (10/30)	W, 27-19	2:05 PM MDT	3:29	76,756	76° F	CBS	Greg Gumbel Trent Green Jamie Erdahl	REF: Corrente (99); UMP: Ferrell (64); HL: Turner (13); LJ: Podraza (47); FJ: Horton (82); SJ: Vernatchi (75); BJ: Prukop (30); RO: Yurk
at Raiders (11/6)	L, 30-20	5:30 PM PST	3:18	54,957	65° F	NBC	Al Michaels Cris Collinsworth Michelle Tafoya	REF: Blakeman (34); UMP: George (128); HL: Cruz (94); LJ: Seeman (45); FJ: Hill (29); SJ: Larrew (73); BJ: Patrick (17); RO: Reels
at Saints (11/13)	W, 25-23	12:05 CST	3:05	73,138	62° F	CBS	Jim Nantz Phil Simms Tracy Wolfson	REF: Vinovich (52); UMP: Stritesky (102); HL: McKinnely (110); LJ: Perlman (9); FJ: Banks (72); SJ: Cavaletto (60); BJ: Meyer (78); RO: Lewis
vs. Chiefs (11/27)	L, 30-27	6:30 PM MST	3:57	76,819	44° F	NBC	Mike Tirico Cris Collinsworth Michelle Tafoya	REF: Morelli (135); UMP: Ellison (81); HL: Stelljes (22); LJ: Johnson (101); FJ: Rosenbaum (67); SJ: Cheek (41); BJ: Paganelli (105); RO: Moore
at Jaguars (12/4)								
at Titans (12/11)								
vs. Patriots (12/18)								
at Chiefs (12/25)								
vs. Raiders (1/1)								





# Denver 21, Carolina 20

Thursday, Sept. 8, 2016 • 6:40 p.m. MDT • Sports Authority Field at Mile High • Denver

**WEATHER:** Sunny and Clear, 85°, Wind E 10 mph • TIME: 3:12 • ATTENDANCE: 76,843

For the fifth consecutive season the Denver Broncos captured a victory in their season opener, defeating the Carolina Panthers by a score of 21-20 in a rematch of Super Bowl 50.

Denver running back C.J. Anderson rushed for a game-high 92 yards and had 47 yards receiving in the match up, which marked the first time since 1970 that Super Bowl participants from the previous season met in Week 1.

The Broncos' promising opening drive was thwarted when rookie running back Devontae Booker fumbled on his initial NFL carry. Panthers linebacker Shaq Thompson recovered the fumble, giving Carolina possession of the ball on its own 29-yard line.

The Panthers capitalized on the turnover, striking first off a 14-yard touchdown pass from quarterback Cam Newton to wide receiver Kelvin Benjamin.

On the Broncos' ensuing possession, quarterback Trevor Siemian, making his first NFL start, threw his first of two interceptions with Panthers linebacker Thomas Davis recording the takeaway.

After the Denver's defense held stout on the first drive of the second quarter, rookie fullback Andy Janovich ripped off a 28-yard touchdown run on his first career carry to tie the score at 7-7.

Carolina would tack on an additional 10 points before halftime to take a 17-7 lead into the locker room. Newton scrambled for a 2-yard touchdown, capping an 18-play, 89-yard drive, while kicker Graham Gano split the uprights from 44 yards with three seconds remaining in the half.

Siemian threw his second interception of the game to open the half in a scoreless third quarter for both teams.

The Broncos then came out firing on all cylinders in the fourth quarter, outscoring the Panthers 14-3.

On the first play of the fourth, Anderson took a screen pass from Siemian 25 yards for a score, pulling within 17-14.

Two plays later, Broncos cornerback Chris Harris Jr. tipped a Newton pass and caught the ball, registering the Broncos' only takeaway of the game.

Denver turned the interception into seven points after a 10-play, 23-yard drive ended in a 1-yard rushing score from Anderson—his second touchdown of the game. With the touchdown, Denver took its first lead of the game, 21-17.

Carolina and Gano answered with a 36-yard field goal to pull within one, 21-20, but that's as close as Carolina would get.

The Panthers mounted a final drive into field goal range after converting a 4th-and-21 thanks to a defensive penalty.

With nine seconds left, Gano pushed a potential game-winning 50-yard field goal wide left, sealing the Denver victory.

The win marked Denver's 29th victory in 33 home openers under Owner Pat Bowlen.

#### **OFFICIALS:**

Referee — Gene Steratore (114); Umpire — Bill Schuster (89); Head Linesman — Ed Walker (123); Line Judge — Gary Arthur (108); Side Judge — Bob Waggoner (25); Field Judge — Mike Weatherford (116); Back Judge — Dino Paganelli (105); Replay — Paul Weidner

### **DENVER BRONCOS**

<b>OFFE</b>	NSF		DEFEN	ISF -	
WR	88	D. Thomas	DE	95	D. Wolfe
LT	73	R. Okung	NT	92	S. Williams
G	76	M. Garcia	DE	93	J. Crick
C	61	M. Paradis	SLB	58	V. Miller
RG	79	M. Schofield	MLB	94	D. Ware
RT	71	D. Stephenson	ILB	54	B. Marshall
TE	85	V. Green	ILB	51	T. Davis
WR	10	E. Sanders			A. Talib
RB	22	C. Anderson	RCB	25	C. Harris Jr.
QB	13	T. Siemian	SS	43	T. Ward
WR	11	J. Norwood	FS	26	D. Stewart

BRONCOS SUBSTITUTIONS: K 8 B.McManus, P 9 R.Dixon, WR 14 C.Latimer, RB 23 D.Booker, CB 29 B.Roby, S 31 J.Simmons, FB 32 A.Janovich, S 34 W.Parks, RB 35 K.Bibbs, CB 36 K.Webster, LS 42 C.Kreiter, OLB 48 S.Barrett, ILB 50 Z.Anderson, ILB 52 C.Nelson, OLB 56 S.Ray, OLB 57 D.Watson, OL 77 D.Weems, TE 86 J.Phillips, WR 87 J.Taylor, DE 97 B.Winn, NT 98 D.Kilgo, DE 99 A.Gotsis. DID NOT PLAY: QB 12 P.Lynch, C 53 J.Ferentz. INACTIVE: QB 4 A.Davis, WR 16 B.Fowler, CB 37 L.Doss, G 60 C.McGovern, OL 74, T.Sambrailo, TE 82 J.Heuerman, DT 90 K.Peko.

### **CAROLINA PANTHERS**

OFFE	NSF		DEFEN	ISF-	
		D. Funchess			C. Johnson
LT	73	M. Oher	LDT	98	S. Lotulelei
LG	68	A. Norwell	RDT	99	K. Short
C	67	R. Kalil	RDE	94	K. Ealy
RG	70	T. Turner	CB	27	R. McClain
RT	74	M. Remmers	MLB	59	L. Kuechly
TE	84	E. Dickson	WLB	58	T. Davis
TE	88	G. Olsen	LCB	24	J. Bradberry
QB	1	C. Newton	RCB	25	B. Benwikere
TE	80	S. Simonson	SS	20	K. Coleman
RB	28	J. Stewart	FS	33	T. Boston

PANTHERS SUBSTITUTIONS: P 8 A.Lee, K 9 G.Gano, WR 10 C.Brown, WR 13 K.Benjamin, QB 14 J.Webb, WR 19 T.Ginn, CB 21 T.Williams, DB 26 D.Worley, FB 35 M.Tolbert, DB 42 C.Jones, RB 43 F.Whittaker, LS 44 J.Jansen, LB 54 S.Thompson, LB 55 D.Mayo, LB 56 A.Klein, LB 57 J.Cash, T 60 D.Williams, DT 90 P.Soliai, DE 91 R.Delaire, DT 92 V.Butler, DE 97 M.Addison. DID NOT PLAY: QB 3 D.Anderson, G 66 G.Gradkowski, G 78 D.Hawkins. INACTIVE: WR 11 B.Bersin, WR 18 D.Byrd, S 29 D.Marlowe, RB 34 C.Artis-Payne, LB 52 J.Norris, G 69 T.Larsen, DE 93 L.Edwards.

		1	2	3	4	OT	TOTAL	FIELD GOA	LS (made ( ) & missed)
VISITOR HOME	Carolina Panthers Denver Broncos	7 0	10 7	0 0	3 14	_	20 21	G. Gano	(44)(36) 50WL
T	Clock	DI AV DI	CORURTIO	N (Federa D	nint) (Duine	luf-\			SCORE

Team	Qtr	Clock	PLAY DESCRIPTION (Extra Point) (Drive Info)		ORE
		Time		Visitor	Home
PANTHERS	1	7:13	K. Benjamin 14 yd. pass from C. Newton (G. Gano kick) (8-71, 4:24)	7	0
BRONCOS	2	12:16	A. Janovich 28 yd. run (B. McManus kick) (5-80, 2:36)	7	7
PANTHERS	2	3:01	C. Newton 2 yd. run (G. Gano kick) (18-89, 9:15)	14	7
PANTHERS	2	0:03	G. Gano 44 yd. Field Goal (7-52, 1:42)	17	7
BRONCOS	4	14:50	C. Anderson 25 yd. pass from T. Siemian (B. McManus kick) (8-78, 4:08)	17	14
BRONCOS	4	9:26	C. Anderson 1 yd. run (B. McManus kick) (10-23, 4:41)	17	21
PANTHERS	4	4:21	G. Gano 36 yd. Field Goal (10-57, 5:05)	20	21

						FINA	AL INI	DIVIDL	IAL STATISTIC	S									
		Cai	olina	Panth	ers								Denve	er Broi	ıcos				
RUSHING		ATT	Υ	'DS	AVG		LG	TD	RUSHING			ATT	Υ	'DS	AV	G	LG	ì	1
J. Stewart		15		64	4.3		11	0	C. Anderson			20		92	4.	6	28	3	
C. Newton		11		54	4.9		12	1	A. Janovich			1		28	28.	0	28	3	
T. Ginn		1		20	20.0		20	0	T. Siemian			5		20	4.		11		
F. Whittaker		3		13	4.3		6	0	D. Booker			3		8	2.	7	6	6	
M. Tolbert		2		6	3.0		5	0											
TOTAL		32		157	4.9		20	1	TOTAL			29		148	5.	1	28	3	
				TK	D/									Т	KD/				
PASSING	ATT	CMP	YDS	Y		LG	IN	Rtg.	PASSING	ΑT	Т	СМР	YDS		,	TD	LG	IN	Ri
C. Newton	33	18	194	3/1	3 1	18	1	69.5	T. Siemian	2	6	18	178	3 2/	19	1	25	2	69
TOTAL	33	18	194	3/1		18	1	69.5	TOTAL	2	26	18			19	1	25	2	69
PASS RECEIVING			NO	YD	3	AVG	LG	TD	PASS RECEIVING				N	0	YDS		AVG	LG	1
G. Olsen			7	7		0.4	18	0	E. Sanders					5	49		9.8	15	
K. Benjamin			6	9		5.2	17	1	D. Thomas					4	48		12.0	23	
C. Brown			1	1		1.0	11	0	C. Anderson					4	47		11.8	25	
D. Funchess			1		9	9.0	9	0	V. Green					4	28		7.0	13	
T. Ginn			1		5	5.0	5	0	K. Bibbs					1	6		6.0	6	
F. Whittaker			1		4	4.0	4	0	K. DIDUS					'	U		0.0	U	
M. Tolbert			1		1	1.0	1	0											
TOTAL			18	19		0.8	18	1	TOTAL				1	8	178		9.9	25	
INTERCEPTIONS			10	YDS	AV		LG	TD	INTERCEPTIONS				NO .	YDS		AVG	0.0	LG	Т
T. Davis		'		1D8 4	4.		4	0					NU 1	0		0.0		0	
B. Benwikere			1	1	4. 1.		1	0	C. Harris Jr.				1	U		0.0		U	
TOTAL			2	5	1. 2.		4	0	TOTAL				1	0		0.0		0	
						_	-												_
PUNTING	NO	YD		AVG	NET	TB	IN20	LG	PUNTING		NO		YDS	AVG		NET	TB	IN20	
A. Lee	4	25		63.0	46.5	2	0	76	R. Dixon		3		140	46.7		2.7	0	0	
TOTAL	4	25	2 (	63.0	46.5	2	0	76	TOTAL		3		140	46.7	4	2.7	0	0	
PUNT RETURNS		N		DS	AVG	FC	LG	TD	PUNT RETURNS				NO	YDS		/G	FC	LG	
T. Ginn				12	6.0	0	8	0	J. Norwood				2	26		3.0	0	15	i
[DOWNED]			1	0	0.0	0	_	0	[TOUCHBACK]				2	0		0.0	0	_	
RETURNS			2	12	6.0	0	8	0	RETURNS				2	26	13	.0	0	15	i
KICKOFF RETURNS		N	0 Y	DS	AVG	FC	LG	TD	KICKOFF RETURNS	3			NO	YDS	A۱	/G	FC	LG	1
T. Ginn			1	9	9.0	0	9	0	[TOUCHBACK]				5	0	C	0.0	0	_	
[TOUCHBACK]			3	0	0.0	0	0	0											
RETURNS			1	9	9.0	0	9	0	RETURNS				0	0	0	.0	0	_	
Carolina Panthers		Own			Opp			Out	Denver Broncos			Own				Opp.			0
	n Lost	Rec.	Yds	TD	FF Rec		TD	Bnds		um	Lost	Rec.	Yds	TD	FF	Rec.	Yds	TD	Bn
	0 0	0	0	0	1 (		0	0	D. Booker	1	1	0		0	0	0	0		
		-	-	-				-				•	-	-	-	-			
	0 0	0	0	0	0	0	0	0											

	F	INAL TEAM	STATISTICS
	PANTHERS	BRONCOS	
TOTAL FIRST DOWNS	21	21	FGs - PATs Had E
By Rushing	8	9	Net Punting Avera
By Passing	12	11	TOTAL RETURN \
By Penalty	1	1	No. and Yards
THIRD DOWN EFFICIENCY	9-15-60%	5-10-50%	No. and Yards
FOURTH DOWN EFFICIENCY	0-0-0%	1-1-100%	No. and Yards
TOTAL NET YARDS	333	307	PENALTIES Numl
Total Offensive Plays (inc. times thrown passing)		57	FUMBLES Number
Average gain per offensive play	4.9	5.4	TOUCHDOWNS
NET YARDS RUSHING	157	148	Rushing
Total Rushing Plays	32	29	Passing
Average gain per rushing play	4.9	5.1	EXTRA POINTS N
Tackles for a loss-number and yards	0-0 176	1-1	Kicking Made- FIELD GOALS Ma
NET YARDS PASSING	3-18	159 2-19	RED ZONE EFFICI
Times thrown - yards lost attempting to pass Gross yards passing	194	178	GOAL TO GO EFF
PASS ATTEMPTS-COMPLETIONS-HAD INTERCEPT		26-18-2	SAFETIES
Avg gain per pass play (inc.# thrown passing)	4.9	5.7	FINAL SCORE
KICKOFFS Number-In End Zone-Touchbacks	5-5-5	4-3-3	TIME OF POSSES
PUNTS Number and Average	4-63.0	3-46.7	THINE OF TOOOLO
Had Blocked	0	0	

	PANTHERS	BRONCOS
FGs - PATs Had Blocked	0-0	0-0
Net Punting Average	46.5	42.7
TOTAL RETURN YARDAGE (Not Including Kickoffs	) 17	26
No. and Yards Punt Returns	2-12	2-26
No. and Yards Kickoff Returns	1-9	0-0
No. and Yards Interception Returns	2-5	1-0
PENALTIES Number and Yards	8-85	4-22
FUMBLES Number and Lost	0-0	1-1
TOUCHDOWNS	2	3
Rushing	1	2
Passing	1	1
EXTRA POINTS Made-Attempts	2-2	3-3
Kicking Made-Attempts	2-2	3-3
FIELD GOALS Made-Attempts	2-3	0-0
RED ZONE EFFICIENCY	2-3-67%	
GOAL TO GO EFFICIENCY	1-1-100%	1-1-100%
SAFETIES	0	0
FINAL SCORE	20	21
TIME OF POSSESSION	32:19	27:41

					В	KUNU			ISIVE STATI	21162							
							(1	Press B	ox Totals)								
PLAYER	UT	Α	TT	S-YDS	I-YDS	PD	FF	FR	PLAYER	UT	Α	TT	S-YDS	I-YDS	PD	FF	FR
T. Davis	6	1	7	0.5-2.5	0-0	0	0	0	S. Ray	1	1	2	0-0	0-0	0	0	0
B. Marshall	6	0	6	0-0	0-0	0	0	0	J. Crick	1	0	1	0-0	0-0	0	0	0
T. Ward	5	0	5	0-0	0-0	1	0	0	S. Barrett	1	0	1	0-0	0-0	1	0	0
D. Stewart	5	0	5	0-0	0-0	0	0	0	K. Webster	1	0	1	0-0	0-0	0	0	0
B. Roby	5	0	5	0-0	0-0	0	0	0	J. Simmons	1	0	1	0-0	0-0	0	0	0
V. Miller	3	0	3	1-6	0-0	0	0	0	D. Kilgo	4	0		0-0	0-0	0	0	0
D. Ware	2	1	3	1.5-9.5	0-0	0	0	0			-				-	-	-
C. Harris	2	0	2	0-0	1-0	3	0	0	S. Williams	1	0	1	0-0	0-0	0	0	0
D. Wolfe	2	0	2	0-0	0-0	0	0	0	A. Talib	0	1	1	0-0	0-0	1	0	0
C. Nelson	2	0	2	0-0	0-0	0	0	0	TEAM TOTALS	45	4	49	3-18	1-0	6	0	0



# Denver 34, Indianapolis 20

Sunday, Sept. 18, 2016 • 2:25 p.m. MDT • Sports Authority Field at Mile High • Denver

WEATHER: Sunny, 85°, Wind E 4 mph • TIME: 3:12 • ATTENDANCE: 76,379

Two defensive touchdowns helped spark the Broncos as Denver topped the Indianapolis Colts, 34-20, for its second win of the 2016 season. With the victory, Denver moved to 2-0 to start the year, marking the fourth straight season the team opened up with a two-game win streak.

Denver opened the game with a promising offensive drive, but could not capitalize as kicker Brandon McManus pushed a 54-yard field goal wide left.

On the ensuing Colts drive, quarterback Andrew Luck marched Indianapolis down the field before stalling at Denver's 30-yard line. Colts kicker Adam Vinatieri gave the visitors a 3-0 lead off a 48-yard field goal.

Denver would then answer with three points of its own as a 44-yard pass from quarterback Trevor Siemian to wide receiver Demaryius Thomas set McManus up for a 23-yard field goal knotting the game at 3-3.

Siemian and the Denver offense opened up the second quarter by finding the end zone. From the Colt's 4-yard line, Anderson darted up the middle for the first touchdown of the game.

Indianapolis' defense generated the first turnover of the game after cornerback Darius Butler jumped a Siemian pass, returning it 19 yards. Butler injured his hamstring on the return, preventing a touchdown, and the Colts had to settle for a 52-yard field goal from Vinatieri to pull within 10-6.

With less than 10 seconds left in the first half, Denver extended its lead to 13-6 after McManus hit his second of the day, a 43-yarder.

On the first possession of the second half, the Colts put together a 13-play, 79-yard drive that culminated in a 5-yard touchdown run by Robin Turbin, tying the game at 13.

After McManus' third field goal—a 33-yarder—the Broncos padded their lead early in the fourth quarter when cornerback Aqib Talib jumped a Luck pass, taking it 46 yards for a pick-six.

Midway through the fourth, Indianapolis made things interesting when Luck found running back Frank Gore for a 7-yard touchdown pass, to pull within 23-20 with 4:02 remaining.

After a Denver field goal put the home team up by six points with less than two minutes remaining, the Colts took over looking to drive for the winning score.

On the first play of their drive, Luck was sacked by Broncos linebacker Von Miller, who forced a fumble that was recovered by teammate Shane Ray and returned 15 yards for a touchdown.

Siemian then hit Thomas for the two-point conversion, sealing the 34-20 victory.

The game marked the 10th time in team history—and the first since 2012—that the Broncos recorded multiple defensive touchdowns in a single contest.

#### **OFFICIALS:**

Referee — Walt Coleman (65); Umpire — Jeff Rice (44); Head Linesman — Derick Bowers (174); Line Judge — Kevin Codey (16); Side Judge — Alan Eck (76); Field Judge — Terry Brown (43); Back Judge — Terrance Miles (111); Replay — Louis Nazzaro

### **DENVER BRONCOS**

OFFE	NSE		DEFEN	1SF -	
OIIL	NOL		DELLE	IOL	
WR	88	D. Thomas	DE	95	D. Wolfe
LT	73	R. Okung	NT	92	S. Williams
G	76	M. Garcia	DE	93	J. Crick
C	61	M. Paradis	SLB	58	V. Miller
RG	79	M. Schofield	MLB	94	D. Ware
RT	71	D. Stephenson	ILB	54	B. Marshall
WR	11	J. Norwood	ILB	51	T. Davis
WR	10	E. Sanders	LCB	21	A. Talib
RB	22	C. Anderson	RCB	25	C. Harris Jr.
QB	13	T. Siemian	SS	43	T. Ward
WR	14	C. Latimer	FS	26	D. Stewart

BRONCOS SUBSTITUTIONS: K 8 B.McManus, P 9 R.Dixon, RB 23 D.Booker, CB 29 B.Roby, S 31 J.Simmons, FB 32 A.Janovich, S 34 W.Parks, RB 35 K.Bibbs, CB 36 K.Webster, LS 42 C.Kreiter, OLB 48 S.Barrett, ILB 50 Z.Anderson, ILB 52 C.Nelson, C 53 J.Ferentz, OLB 56 S.Ray, OLB 57 D.Watson, OL 77 D.Weems, TE 85 V.Green, TE 86 J.Phillips, WR 87 J.Taylor, DE 97 B.Winn, NT 98 D.Kilgo, DE 99 A.Gotsis. DID NOT PLAY: QB 12 P.Lynch. INACTIVE: QB 4 A.Davis, WR 16 B.Fowler, CB 37 L.Doss, G 60 C.McGovern, OL 74 T.Sambrailo, TE 82 J.Heuerman, DT 90 K.Peko.

### **INDIANAPOLIS COLTS**

OFFE	NCE		- DEFEN	IQF_	
OIIL	INOL		DELLE	IOL	
TE	86	E. Swoope	DE	90	K. Langford
LT	74	A. Castonzo	NT	54	D. Parry
LG	75	J. Mewhort	CB	20	D. Butler
C	78	R. Kelly	SLB	93	E. Walden
RG	71	D. Good	MIKE	52	D. Jackson
RT	76	J. Reitz	WILL	55	Si. Moore
TE	83	D. Allen	RUSH	98	R. Mathis
WR	13	T. Hilton	LCB	30	R. Melvin
QB	12	A. Luck	SS	29	M. Adams
TE	84	J. Doyle	FS	26	C. Geathers
RB	23	F. Gore	RCB	32	A. Cromartie

COLTS SUBSTITUTIONS: P 1 P.McAfee, K 4 A.Vinatieri, WR 10 D.Moncrief, WR 11 Q.Bray, WR 15 P.Dorsett, S 27 W.Guy, RB 28 J.Todman, RB 33 R.Turbin, RB 34 J.Ferguson, CB 35 D.Morris, S 41 M.Farley, ILB 44 A.Morrison, LS 45 M.Overton, ILB 53 E.Jackson, OLB 56 A.Ayers, ILB 57 J.McNary, C 72 J.Harrison, T 73 J.Haeg, WR 80 C.Rogers, DT 91 H.Ridgeway, OLB 92 C.Maggitt, NT 94 Z.Kerr, DT 99 T.McGill. DID NOT PLAY: QB 16 S.Tolzien. INACTIVE: CB 21 V.Davis, CB 25 P.Robinson, S 32 T.Green, OLB 58 T.Cole, T 62 L.Clark, C 63 A.Blythe, DT 96 H.Anderson.

			1	2	3	4	OT.	TOTAL	FIELD GOALS	S (made ( )	& mi	ssed)
VISITOR II	ndianapo	lis Colts	3	3	7	7	_	20	A. Vinatieri	(48)(52)		
HOME D	Denver Br	oncos	3	10	3	18	_	34	B. McManus	54WL(23)(	43)(3	3)(35)
Team	Qtr	Clock Time	PLAY D	ESCRIPTIO	N (Extra P	oint) (Driv	re Info)			Vis	SC( sitor	ORE Home
COLTS	1	8:17	A. Vinatie	ri 48 yd. Field	d Goal (7-2	6, 3:24)					3	0
BRONCOS	1	5:30		nus 23 yd. Fie							3	3
BRONCOS	2	11:41	C. Anders	son 4 yd. run	(B. McMan	us kick) (6-	69, 3:19)				3	10
COLTS	2	2:43	A. Vinatie	ri 52 yd. Field	d Goal (9-2	1, 3:36)	,				6	10
BRONCOS	2	0:05	B. McMai	nus 43 yd. Fie	eld Goal (11	1-50, 2:38)					6	13
COLTS	3	8:06	R. Turbin	5 yd. run (A	. Vinatieri k	ick) (13-79,	6:54)				13	13
BRONCOS	3	1:09	B. McMai	nus 33 yd. Fie	eld Goal (13	3-60, 6:57)	,				13	16
BRONCOS	4	13:52	A. Talib 4	6 yd. interce	ption return	(B. McMan	us kick)				13	23
COLTS	4	4:02	F. Gore 7	vd. pass from	n A. Luck (	A. Vinatieri	kick) (12-80	0, 5:28)			20	23
BRONCOS	4	1:51	B. McMai	nus 35 yd. Fie	eld Goal (8-	58, 2:11)	/ \				20	26
BRONCOS	4	1:42		yd. fumble i			homas pass	3)			20	34



								FINA	AL IN	DIVID	JAL STATISTIC	S									
			Inc	liana	polis	Colt	s								Denve	r Bron	icos				
RUSHING			ATT		YDS		AVG		LG	TD	RUSHING			ATT	Υ	DS	AVG		LG		TE
F. Gore			13		44		3.4		8	0	C. Anderson			20		74	3.7		13		
A. Luck			3		22		7.3		21	0	D. Booker			9		46	5.1		12		
R. Turbin			3		10		3.3		5	1	K. Bibbs			1		7	7.0		7		(
J. Ferguson			2		7		3.5		6	0	T. Siemian			1		7	7.0	1	7		(
TOTAL			21		83		4.0		21	1	TOTAL			31	1	134	4.3		13		1
						TKD/										TH	<b>(D</b> /				
PASSING	AT		CMP	YE		YD	TD	LG	IN	Rtg.	PASSING	AT		CMP	YDS				LG	IN	Rtg.
A. Luck	4		21	19		5/27	1	30	1	64.3	T. Siemian		13	22	266		/0		44	1	78.6
TOTAL	4	0	21	19	97	5/27	1	30	1	64.3	TOTAL	3	3	22	266	1	/0	0 4	44	1	78.6
PASS RECEIVING				N	10	YDS	1	AVG	LG	TD	PASS RECEIVING				N	0	YDS	A۱	۷G	LG	TD
J. Ferguson					5	29		5.8	11	0	D. Thomas					5	90	18	3.0	44	C
T. Hilton					4	41		10.3	16	0	V. Green					3	46	15	5.3	18	(
J. Doyle					4	37		9.3	22	0	E. Sanders					3	39	13	3.0	19	(
F. Gore					3	19		6.3	7	1	J. Norwood					3	24	8	3.0	9	(
D. Allen					2	25		12.5	13	0	C. Anderson					3	19		5.3	11	(
P. Dorsett					1	30		30.0	30	0	C. Latimer					2	12	6	6.0	8	(
D. Moncrief					1	9	,	9.0	9	0	J. Taylor					1	20		0.0	20	(
Q. Bray					1	7		7.0	7	0	A. Janovich					1	11		1.0	11	(
a. Dray						,		7.0	,	Ü	D. Booker					1	5		5.0	5	(
TOTAL				2	21	197		9.4	30	1	TOTAL				2		266	12		44	Ċ
INTERCEPTIONS				NO	YI	DS	AV	G	LG	TD	INTERCEPTIONS				NO	YDS		AVG		LG	TD
D. Butler				1		19	19.	.0	19	0	A. Talib				1	46	4	46.0		46	1
TOTAL				1		19	19.		19	0	TOTAL				1	46		16.0		46	1
				_																	
PUNTING		NO	YE		AVG		NET	ТВ	IN20	LG	PUNTING		NO		YDS	AVG			TB	IN20	LG
P. McAfee		4	22		56.5		45.0	1	1	72	R. Dixon		2		98	49.0		9.0	1	1	53
TOTAL		4	22	26	56.5	, 4	45.0	1	1	72	TOTAL		3		98	49.0	39	1.0	1	1	53
PUNT RETURNS			1	10	YDS	A۱	VG	FC	LG	TD	PUNT RETURNS				NO	YDS	AV	G I	FC	LG	TD
Q. Bray				0	0	(	0.0	1	0	0	J. Norwood				2	26	13.	0	0	14	C
[TOUCHBACK]				1	0	(	0.0	0	_	0	[OUT OF BOUNDS]				1	0	0.	0	0	_	C
											[TOUCHBACK]				1	0	0.	0	0	_	C
RETURNS				0	0	0	0.0	1	0	0	TOTAL				2	26	13.	0	0	14	0
KICKOFF RETURNS	;		1	10	YDS	Α'	VG	FC	LG	TD	KICKOFF RETURNS	S			NO	YDS	AV	G I	FC	LG	TD
Q. Bray				2	47	23	3.5	0	27	0	[TOUCHBACK]				5	0	0.	0	0	0	C
[TOUCHBACK]				6	0	(	0.0	0	_	0											
RETURNS				2	47	23	3.5	0	27	0	RETURNS				0	0	0.	0	0	_	0
Indianapolis Colts			Own				Opp	).		Out	Denver Broncos			Own			(	Эрр.			Out
	m L	ost	Rec.	Yds	TD	FF			TD	Bnds		um	Lost	Rec.	Yds	TD		Rec.	Yds	TD	Bnds
A. Luck	1	1	0	0	0	0		0 0		0	V. Miller	0	0	0	0	0	1	0	0	0	(
71. Edok			Ü	o		0		0 0		Ü	S. Ray	0	0	0	0	0	0	1	15	1	O
TOTAL	1	1	0	0	0	0	,	0 0	0	0	TOTAL	0	0	0	0	0	1	1	15	1	C
IUIAL									IMAI	TEAM	STATISTICS										
TOTAL	ļ .										UTATIOTIO							0017	-0	DDO	1000
TOTAL								COLTC										COLT		BRON	0-0
	MAIC							COLTS	BRO	NCOS	ECo. DATo Hod I	Dlook	, d								U-U
TOTAL FIRST DO	WNS							19	BRO	24	FGs - PATs Had I		ed					0- 45			39 (
TOTAL FIRST DO'	WNS							19 4	BRO	24 7	Net Punting Aver	age		(Not I	ncludin	g Kicko	ffs)	45			39.0 72
TOTAL FIRST DO' By Rushing By Passing	WNS							19		24	Net Punting Aver TOTAL RETURN No. and Yards	age YARD Punt	AGE Retu	irns		g Kicko	ffs)	45 1 0-	.0 19 -0		7: 2-2
TOTAL FIRST DO' By Rushing By Passing By Penalty THIRD DOWN EFI	FICIE	NCY					6-1	19 4 11 4 4-43%	5-1 <sup>-</sup>	24 7 13 4 1-45%	Net Punting Aver TOTAL RETURN No. and Yards No. and Yards	age YARD Punt Kicko	AGE Retu	irns eturns		g Kicko	ffs)	45 1 0- 2-4	.0 19 -0 47		7: 2-2: 0-0
TOTAL FIRST DO' By Rushing By Passing By Penalty THIRD DOWN EFI FOURTH DOWN E	FICIE EFFIC	NCY					6-1	19 4 11 4 4-43% -100%	5-1 <sup>-</sup> 0	24 7 13 4 1-45% -0-0%	Net Punting Aver TOTAL RETURN No. and Yards No. and Yards No. and Yards	age YARD Punt Kicko Inter	AGE Retu off Re	irns eturns on Re		g Kicko	ffs)	45 0- 2-4 1-1	.0 19 -0 47		7: 2-20 0-0 1-40
TOTAL FIRST DO' By Rushing By Passing By Penalty THIRD DOWN EFI FOURTH DOWN E TOTAL NET YARE	FICIE EFFIC OS	NCY IEN(	CY				6-1 1-1	19 4 11 4 4-43% -100% 253	5-1 <sup>-</sup> 0	24 7 13 4 1-45% -0-0% 400	Net Punting Aver TOTAL RETURN No. and Yards No. and Yards No. and Yards PENALTIES Num	age YARD Punt Kicko Interd ber ar	AGE Retu off Re ception	irns eturns on Re ards		g Kicko	ffs)	45 0- 2-4 1-1 8-9	.0 19 -0 47 19		2-20 0-0 1-40 8-5
TOTAL FIRST DO' By Rushing By Passing By Penalty THIRD DOWN EFI FOURTH DOWN EFI TOTAL NET YARE Total Offensive	FICIE EFFIC DS Play:	NCY IEN(	CY ic. time		own pa	ssing)	6-1 1-1	19 4 11 4 4-43% -100% 253 66	5-1 <sup>-</sup> 0	24 7 13 4 1-45% -0-0% 400 65	Net Punting Aver TOTAL RETURN No. and Yards No. and Yards No. and Yards	age YARD Punt Kicko Interd ber ar	AGE Retu off Re ception	irns eturns on Re ards		g Kicko	ffs)	45 0- 2-4 1-1 8-9	.0 19 -0 47		72 2-26 0-0 1-46 8-54 0-0
TOTAL FIRST DO' By Rushing By Passing By Penalty THIRD DOWN EFI FOURTH DOWN E TOTAL NET YARE Total Offensive Average gain pi	FICIE EFFIC DS Play: er off	NCY IENO s (in	CY ic. time		own pa	ssing)	6-1 1-1	19 4 11 4 4-43% -100% 253 66 3.8	5-1 <sup>-</sup> 0	24 7 13 4 1-45% -0-0% 400 65 6.2	Net Punting Aver TOTAL RETURN No. and Yards No. and Yards No. and Yards PENALTIES Num FUMBLES Numb TOUCHDOWNS Rushing	age YARD Punt Kicko Interd ber ar	AGE Retu off Re ception	irns eturns on Re ards		g Kicko	ffs)	45 0. 2-4 1-1 8-9 1-	.0 19 -0 47 19 94 -1 2		72 2-26 0-6 1-46 8-54 0-6
TOTAL FIRST DO' By Rushing By Passing By Penalty THIRD DOWN EFFOURTH DOW	FICIE EFFIC DS Plays er off HING	NCY IENO s (in	CY ic. time		own pa	ssing)	6-1 1-1	19 4 11 4 4-43% -100% 253 66 3.8 83	5-1 <sup>-</sup> 0	24 7 13 4 1-45% -0-0% 400 65 6.2 134	Net Punting Aver TOTAL RETURN No. and Yards No. and Yards PENALTIES Num FUMBLES Numb TOUCHDOWNS Rushing Passing	age YARD Punt Kicko Interd ber ar	AGE Retu off Re ception	irns eturns on Re ards		g Kicko	ffs)	45 1 0. 2-4 1-1 8-9	.0 19 -0 47 19 94 -1 2 1		72 2-26 0-0 1-46 8-54 0-0
TOTAL FIRST DO' By Rushing By Passing By Penalty THIRD DOWN EFFOURTH DOWN TOTAL NET YARD Total Offensive Average gain pu NET YARDS RUS Total Rushing F	FICIE EFFIC DS Plays er off HING Plays	NCY IENO s (in	CY ic. time ive play		own pa	ssing)	6-1 1-1	19 4 11 4 4-43% -100% 253 66 3.8 83 21	5-1 <sup>-</sup> 0	24 7 13 4 1-45% -0-0% 400 65 6.2 134 31	Net Punting Aver TOTAL RETURN No. and Yards No. and Yards PENALTIES Num FUMBLES Numb TOUCHDOWNS Rushing Passing Interceptions	age YARD Punt Kicko Interd ber ar	AGE Retu off Re ception	irns eturns on Re ards		g Kicko	ffs)	45 1 0- 2-4 1-1 8-9 1-	.0 19 -0 47 19 94 -1 2 1		72 2-26 0-0 1-46 8-54 0-0
TOTAL FIRST DO' By Rushing By Passing By Penalty THIRD DOWN EFFOURTH DOW	FICIE EFFIC OS Plays er off HING Plays er rus	NCY IENG s (in ensi	CY ic. time ive play g play	,		ssing)	6-1 1-1	19 4 11 4 4-43% -100% 253 66 3.8 83	5-11 0	24 7 13 4 1-45% -0-0% 400 65 6.2 134	Net Punting Aver TOTAL RETURN No. and Yards No. and Yards PENALTIES Num FUMBLES Numb TOUCHDOWNS Rushing Passing Interceptions Fumbles	age YARD Punt Kicko Interd ber ard er and	AGE Retu off Re cepti nd Ya I Los	irns eturns on Re ards t		g Kicko	ffs)	45 1 0- 2-4 1-1 8-9 1-	.0 19 -0 47 19 -1 -1 2 1 0		72 2-26 0-0 1-46 8-54 0-0
TOTAL FIRST DO' By Rushing By Passing By Penalty THIRD DOWN EFI TOTAL NET YARE Total Offensive Average gain poer Average gain poer Average gain poer Tackles for a lo NET YARDS PASS	FICIE EFFIC OS Plays er off HING Plays er rus iss-ni SING	NCY IENO s (in ensi	CY ic. time ive play g play er and	yards	;	-,	6-1 1-1	19 4 11 4 4-43% -100% 253 66 3.8 83 21 4.0 0-0 170	5-11 0	24 7 13 4 1-45% -0-0% 400 65 6.2 134 31 4.3 4-5 266	Net Punting Aver TOTAL RETURN No. and Yards No. and Yards PENALTIES Num FUMBLES Numb TOUCHDOWNS Rushing Passing Interceptions	age YARD Punt Kicko Interd ber ar er and	AGE Retu off Re cepti nd Ya I Los	irns eturns on Re ards t		g Kicko	ffs)	45 1 0. 2-4 1-1 8-9 1.	.0 19 -0 47 19 94 -1 2 1		7: 2-20 0-1 1-40 8-5- 0-1
TOTAL FIRST DO' By Rushing By Passing By Penalty THIRD DOWN EFI FOURTH DOWN EFI TOTAL NET YARE TOTAL OFFI TOTAL OFFI TOTAL OFFI TOTAL RUSHING FAVE TOTAL RUSHING FAVE TARDS PASS TIMES THOME	FICIE EFFIC DS Plays er off HING Plays er rus sss-ni SING	NCY IENO s (in ensi	CY ic. time ive play g play er and	yards	;	-,	6-1 1-1	19 4 11 4 4-43% -100% 253 66 3.8 83 21 4.0 0-0 170 5-27	5-11 0	24 7 13 4 1-45% -0-0% 400 65 6.2 134 31 4.3 4-5 266 1-0	Net Punting Aver TOTAL RETURN No. and Yards No. and Yards PENALTIES Num FUMBLES Numb TOUCHDOWNS Rushing Passing Interceptions Fumbles EXTRA POINTS N Kicking Made- Passing Made	Age YARD Punt Kicko Intereber ar er and Made- Attem	AGE Retu off Re cepti nd Ya I Los Atten pts npts	irns eturns on Re ards t		g Kicko	ffs)	45 100- 2-4 1-18-9 1- 1-2- 2- 2- 2- 0-	.0 19 -0 47 19 94 -1 2 1 1 0 -2 -2 -2		72 2-26 0-0 1-46 8-54 0-0 3-3 2-2 1-1
TOTAL FIRST DO' By Rushing By Passing By Penalty THIRD DOWN EFF FOURTH DOWN EFF TOTAL NET YARD TOTAL NET YARD Average gain pe Average gain pe Tackles for a lo NET YARDS PASS Times thrown Gross yards pa	FICIE EFFIC DS Plays er off HING Plays er rus ss-ni ss-ni ssing	NCY IENG s (in ensi	CY  ic. time ive play g play er and st atter	yards npting	; g to pa	iss	6-1 1-1	19 4 11 4 4-43% -100% 253 66 3.8 83 21 4.0 0-0 170 5-27 197	5-11 0	24 7 13 4 1-45% -0-0% 400 65 6.2 134 31 4.3 4-5 266 1-0 266	Net Punting Aver TOTAL RETURN No. and Yards No. and Yards PENALTIES Num FUMBLES Numb TOUCHDOWNS Rushing Passing Interceptions Fumbles EXTRA POINTS N Kicking Made- Passing Made FIELD GOALS MA	Age YARD Punt Kicko Intereber ar er and Made-Attem Attem ade-At	AGE Retu off Reception of Ya I Los Atten opts opts temp	irns eturns on Re ards t		g Kicko		45 10. 2-4 1-1 8-9 1.	.0 19 -0 47 19 -1 2 1 1 0 0 -2 -2 -0 -2		72 2-26 0-( 1-46 8-54 0-( 3-3 2-2 4-1
TOTAL FIRST DO' By Rushing By Passing By Penalty THIRD DOWN EFF FOURTH DOWN EFF TOTAL NET YARD TOTAL NET YARD Average gain power to the service of the servi	FICIE EFFIC DS Plays er off HING Plays er rus iss-ni SING yard ssing	NCY IENO s (in ensi shing umb	CY  ic. time ive play  g play ier and  st atter  ETIONS	, yards nptino 6-HAD	; g to pa	iss RCEPT	6-1 1-1	19 4 11 4 4-43% -100% 253 66 3.8 83 21 4.0 0-0 170 5-27 197	5-11 0	24 7 13 4 1-45% -0-0% 400 65 6.2 134 4.3 4-5 266 1-0 266 3-22-1	Net Punting Aver TOTAL RETURN No. and Yards No. and Yards PENALTIES Num FUMBLES Numb TOUCHDOWNS Rushing Passing Interceptions Fumbles EXTRA POINTS N Kicking Made- Passing Made FIELD GOALS MR RED ZOME EFFIC	Age YARD Punt Kicko Intero ber ar er and Made- Attem -Atten ade-At IENCY	AGE Retu off Reception of Yall Los Atten opts opts opts temp	irns eturns on Re ards t		g Kicko	2-	45 10. 2-4 1-1 8-9 1- 2- 2- 2- 2- 2-100°	.0 19 -0 47 19 -1 2 1 0 0 -2 -2 -0 -2		39.0 722-200-0 0-0-1-408-54 0-0-0 3-3-3-2-2-1-1 4-5-500
TOTAL FIRST DO' By Rushing By Passing By Penalty THIRD DOWN EFI FOURTH DOWN EFI TOTAL NET YARD Average gain pount Total Rushing F Average gain pount Tackles for a lo NET YARDS PASS Times thrown - Gross yards pa PASS ATTEMPTS Avg gain per pa	FICIE EFFIC OS Plays er off HING Plays er rus sss-ni ss-ni s s s-ni s s-ni s s-ni s s-ni s s-ni s s-ni s s-ni s s-ni s s-ni s	NCY IENG s (in ensi shing umb	CY  ac. time ive play g play er and st atter ETIONS (inc.# tl	yards npting S-HAD nrown	g to pa ) INTER	iss RCEPT ng)	6-1 1-1	19 4 4-43% -100% 253 66 3.8 83 21 4.0 0-0 170 5-27 197 0-21-1 3.8	5-11 0	24 7 13 4 1-45% -0-0% 400 65 6.2 134 31 4.3 4-5 266 1-0 266 3-22-1 7.8	Net Punting Aver TOTAL RETURN No. and Yards No. and Yards PENALTIES Num FUMBLES Numb TOUCHDOWNS Rushing Passing Interceptions Fumbles EXTRA POINTS N Kicking Made- Passing Made FIELD GOALS Mt GOALS Mt GOALS AT GOALS TO GO	Age YARD Punt Kicko Intero ber ar er and Made- Attem -Atten ade-At IENCY	AGE Retu off Reception of Yall Los Atten opts opts opts temp	irns eturns on Re ards t		g Kicko	2-	45 10. 2-4 1-1 8-9 1- 2- 2- 0. 2- 2-100° 2-100°	.0 19 -0 47 19 -1 -1 1 0 -2 -2 -0 -2 %		722-26 0-(
TOTAL FIRST DO' By Rushing By Passing By Penalty THIRD DOWN EFF TOTAL NET YARD TOTAL NET YARD Average gain po NET YARDS RUS Total Rushing F Average gain po Tackles for a lo NET YARDS PASS Times thrown - Gross yards average PASS ATTEMPTS	FICIE EFFIC DS Plays er rus er rus ss-nu SING ssing i-CON ass p	NCY IENG s (in shin wheli lay ( End	CY  ac. time ive play g play er and st atter  ETIONS (inc.# tl Zone-1	yards npting S-HAD nrown	g to pa ) INTER	iss RCEPT ng)	6-1 1-1 )	19 4 11 4 4-43% -100% 253 66 3.8 83 21 4.0 0-0 170 5-27 197	5-11 0	24 7 13 4 1-45% -0-0% 400 65 6.2 134 4.3 4-5 266 1-0 266 3-22-1	Net Punting Aver TOTAL RETURN No. and Yards No. and Yards PENALTIES Num FUMBLES Numb TOUCHDOWNS Rushing Passing Interceptions Fumbles EXTRA POINTS N Kicking Made- Passing Made FIELD GOALS MR RED ZOME EFFIC	Age YARD Punt Kicko Intero ber ar er and Made- Attem -Atten ade-At IENCY	AGE Retu off Reception of Yall Los Atten opts opts opts temp	irns eturns on Re ards t		g Kicko	2-	45 1 0. 2-4 1-1 8-9 1. 2- 2- 0. 2-100° 2-100°	.0 19 -0 47 19 -1 2 1 0 0 -2 -2 -0 -2		722-260 0-(1-468-54 0-(311-1-1-1-1-1-1-1-1-1-1-1-1-1-1-1-1-1-

					Б	NUNU	JUS L	JETEN	ISIVE STATI	91169							
							(	Press B	ox Totals)								
PLAYER	UT	Α	TT	S-YDS	I-YDS	PD	FF	FR	PLAYER	UT	Α	TT	S-YDS	I-YDS	PD	FF	FR
T. Ward	8	0	8	0-0	0-0	1	0	0	B. Winn	1	0	1	0-0	0-0	0	0	0
V. Miller	5	2	7	3-20	0-0	1	1	0	S. Barrett	1	0	1	0-0	0-0	0	0	0
T. Davis	3	2	5	0-0	0-0	0	0	0	W. Parks	1	0	1	0-0	0-0	0	0	0
B. Marshall	4	0	4	0-0	0-0	1	0	0	D. Ware	0	1	1	0.5-3.5	0-0	0	0	0
J. Simmons	4	0	4	0-0	0-0	0	0	0	S. Rav	n	1	1	0.0 0.0	0-0	0	0	1
D. Wolfe	3	1	4	1.5-3.5	0-0	1	0	0	,	0		- 1			-	0	
C. Harris Jr.	3	0	3	0-0	0-0	1	0	0	D. Kilgo	0	1	1	0-0	0-0	0	0	0
A. Talib	2	0	2	0-0	1-46	2	0	0	K. Webster	0	1	- 1	0-0	0-0	0	0	0
J. Crick	1	1	2	0-0	0-0	1	0	0	TEAM TOTALS	37	10	47	5.0-27	1-46	8	1	1
D. Stewart		Ó	1	0-0	0-0	'n	0	0									



# Denver 29, Cincinnati 17

Sunday, Sept. 25, 2016 • 1:02 p.m. EDT • Paul Brown Stadium • Cincinnati

**WEATHER:** Sunny, 81°, Wind S 3 mph • **TIME:** 3:05 • **ATTENDANCE:** 63,850

The Denver Broncos picked up their first road victory of the season with a 29-17 victory over the Cincinnati Bengals in a backand-forth affair in front of 63,850 fans at Paul Brown Stadium.

Denver was led by quarterback Trevor Siemian (23-of-35 for 312 yards, 4 TDs, 132.1 rtg.), who became the first player in NFL history to throw for 300 yards and four touchdowns without an interception in his first career road start.

Cincinnati opened the game on a 5-play, 74-yard drive, culminating in a 3-yard touchdown run from Bengals running back Jeremy Hill, the first of two from Hill on the day.

On the ensuing Broncos drive, Denver cut the Bengals' lead to 7-3 following a 20-yard field goal from kicker Brandon McManus.

At the end of the first quarter, Denver posted its first takeaway of the game after Cincinnati's Adam Jones fumbled a punt. Denver's Zaire Anderson forced the fumble, while Shiloh Keo recovered the ball at the Bengals' 46-yard line.

Three plays into the second quarter, the Broncos capitalized off the turnover, taking their first lead of the game. Siemian hit wide receiver Emmanuel Sanders for a 41-yard score to go up 10-7.

Cincinnati answered Denver's score with a touchdown drive of its own. Hill scampered four yards for his second touchdown run of the game, putting the Bengals up 14-10.

With less than five minutes remaining in the first half, Denver engineered a 10-play, 55-yard drive that resulted in Siemian's second touchdown pass to Sanders—a 7-yarder with 32 seconds remaining—to give Denver a 16-14 lead entering the half.

Both teams held each other scoreless in the third quarter before Bengals kicker Mike Nugent pushed Cincinnati ahead 17-16 early in the fourth with a 34-yard field goal.

On Denver's next drive, Siemian found tight end John Phillips in the middle of the end zone for a 1-yard score for his first touchdown catch as a Bronco. Denver failed to convert the two-point attempt, keeping the lead at 22-17.

After a three-and-out from the Cincinnati offense, Denver put the game away on its ensuing possession. Siemian found tight end Jeff Heuerman for a 29-yard connection to set the Broncos up near midfield.

On third-and-11, Siemian connected on his second deep touchdown pass of the day—a 55-yarder to wide receiver Demaryius Thomas—to put the Broncos ahead 29-17.

Denver safety Will Parks quelled any attempt of a Bengals comeback after a pass tipped by safety T.J. Ward found its way into the rookie's hands.

Linebacker Shane Ray helped seal the win with his third sack of the day to become the first NFL player in 14 seasons to post three sacks in his first career start.

#### **OFFICIALS:**

Referee — John Parry (132); Umpire — Mark Pellis (131); Head Linesman — John McGrath (5); Line Judge — Jeff Seeman (45); Side Judge — Keith Washington (7); Field Judge — Jabir Walker (26); Back Judge — Perry Paganelli (46); Replay — Bob McGrath

# **DENVER BRONCOS**

<b>OFFE</b>	NSE		DEFEN	ISE-	
WR	88	D. Thomas	DE	95	D. Wolfe
LT	73	R. Okung	NT	92	S. Williams
G	76	M. Garcia	DE	93	J. Crick
C	61	M. Paradis	SLB	58	V. Miller
RG	79	M. Schofield	WLB	56	S. Ray
RT	74	T. Sambrailo	ILB	54	B. Marshall
TE	86	J. Phillips	ILB	51	T. Davis
WR	10	E. Sanders	LCB	21	A. Talib
RB	22	C. Anderson	RCB	25	C. Harris Jr.
QB	13	T. Siemian	SS	43	T. Ward
FB	32	A. Janovich	FS	26	D. Stewart

BRONCOS SUBSTITUTIONS: K 8 B.McManus, P 9 R.Dixon, WR 11 J.Norwood, WR 14 C.Latimer, WR 16 B.Fowler, RB 23 D.Booker, CB 29 B.Roby, S 33 S.Keo, S 34 W.Parks, RB 35 K.Bibbs, CB 36 K.Webster, LS 42 C.Kreiter, O.LB 48 S.Barrett, ILB 50 Z.Anderson, ILB 52 C.Nelson, C 53 J.Ferentz, OLB 57 D.Watson, OL 77 D.Weems, TE 82 J.Heuerman, WR 87 J.Taylor, DE 97 B.Winn, NT 98 D.Kilgo, DE 99 A.Gotsis. DID NOT PLAY: QB 12 P.Lynch. INACTIVE: QB 4 A.Davis, S 31 J.Simmons, CB 37 L.Doss, G 60 C.McGovern, T 71 D.Stephenson, TE 85 V.Green, OLB 94 D.Ware.

# **CINCINNATI BENGALS**

OFFE	MCE		DEFEN	IQF_	
OIIL	NOL		DELLE	IOL	
WR	18	A. Green	LDE	96	C. Dunlap
LOT	77	A. Whitworth	NT	94	D. Peko
LG	65	C. Boling	DT	97	G. Atkins
C	61	R. Bodine	RDE	90	M Johnson
RG	68	K. Zeitler	SLB	56	K. Dansby
ROT	70	C. Ogbuehi	MLB	58	R. Maualuga
TE	81	T. Kroft	WLB	57	V. Rey
H-B	89	R. Hewitt	LCB	27	D. Kirkpatrick
WR	86	J. Wright	RCB	24	A. Jones
QB	14	A. Dalton	SS	36	S. Williams
HB	32	J. Hill	FS	43	G. Iloka

BENGALS SUBSTITUTIONS: K 2 M.Nugent, P 10 K.Huber, WR 11 B.LaFell, WR 12 A.Erickson, CB 21 D.Dennard, HB 25 G.Bernard, CB 26 J.Shaw, S 31 D.Smith, HB 33 R.Burkhead, CB 37 C.Lewis-Harris, S 42 C.Fejedelem, LS 46 C.Harris, LB 52 T.Roach, LB 53 M.Flowers, LB 59 N.Vigil, C 60 T.Johnson, OT 73 E.Winston, OT 74 J.Fisher, WR 83 T.Boyd, TE 87 C.Uzomah, DT 92 P.Sims, DE 93 W.Clarke, DE 99 M.Hunt. DID NOT PLAY: QB 5 A.McCarron. INACTIVE: QB 6 J.Driskel, WR 16 C.Core, CB 20 K.Russell, CB 23 C.Brown, G 63 C.Westerman, DT 69 D.Williams. TE 85 T.Eifert.

		1	2	3	4	OT.	TOTAL	FIELD GOALS (made ( ) & missed)
VISITOR	Denver Broncos	3	13	0	13	_	29	B. McManus (20)
HOME	Cincinnati Bengals	7	7	0	3	_	17	M. Nugent (34)

Toom	Ot.	Clock	DLAV DESCRIPTION (Feter Point) (Prive Into)	SCO	ORE
Team	Qtr	Time	PLAY DESCRIPTION (Extra Point) (Drive Info)	Visitor	Home
BENGALS	1	11:07	J. Hill 3 yd. run (M. Nugent kick) (5-74, 2:50)	0	7
BRONCOS	1	4:05	B. McManus 20 yd. Field Goal (14-73, 7:02)	3	7
BRONCOS	2	13:57	E. Sanders 41 yd. pass from T. Siemian (B. McManus kick) (3-46, 1:03)	10	7
BENGALS	2	4:57	J. Hill 4 yd. run (M. Nugent kick) (8-62, 3:36)	10	14
BRONCOS	2	0:28	E. Sanders 7 yd. pass from T. Siemian (kick blocked) (10-55, 4:29)	16	14
BENGALS	4	14:52	M. Nugent 34 yd. Field Goal (15-60, 8:18)	16	17
BRONCOS	4	6:56	J. Phillips 1 yd. pass from T. Siemian (run failed) (13-82, 7:56)	22	17
BRONCOS	4	4:23	D. Thomas 55 yd. pass from T. Siemian (B. McManus kick) (4-83, 1:39)	29	17



										DROI								
							FIN/	AL IN	DIVIDU	JAL STATISTICS								
		D	enve	r Broi	icos							C	incinna	ati Ben	igals			
RUSHING		ATT		YDS	1	AVG		LG	TD	RUSHING		ATT		DS	AVG	L		TI
C. Anderson		14		37		2.6		13	0	J. Hill		17		97	5.7	5		
D. Booker		4		8		2.0		3	0	A. Dalton		6		40	6.7	1		
T. Siemian		3		5		1.7		5	0	G. Bernard		5		8	1.6		4	
A. Janovich		1		2		2.0		2	0	B. LaFell		1		-2	-2.0	-	2	
J. Norwood		1		0		0.0		0	0									
TOTAL		23		52		2.3		13	0	TOTAL		29	1	43	4.9	5	0	
					TKD/									TKI	n/			
PASSING	ATT	CMP	YD		YD	TD	LG	IN	Rtg.	PASSING	ATT	CMP	YDS	YI		LG	IN	Rtg
T. Siemian	35	23	31		2/9	4	55	0	132.1	A. Dalton	31	21		4/1		27	1	72.8
TOTAL	35	23	31		2/9	4	55	Ô	132.1	TOTAL	31	21		4/1		27	1	72.8
PASS RECEIVING			N		YDS		VG	LG	TD	PASS RECEIVING			NO		YDS	AVG	LG	T
E. Sanders					117		3.0	41	2	A. Green			8		77	9.6	20	
D. Thomas					100		6.7	55	1	G. Bernard					36	7.2	10	
J. Phillips				2	9		4.5	8	1	T. Boyd			3		18	6.0	9	
J. Heuerman				1	29		9.0	29	0	B. LaFell			2		34	17.0	27	
D. Booker				1	17		7.0	17	0	C. Uzomah			2		31	15.5	22	
A. Janovich				1	13		3.0	13	0	J. Wright			1	1	10	10.0	10	
B. Fowler				1	13		3.0	13	0									
C. Latimer				1	10		0.0	10	0									
C. Anderson				1	4		4.0	4	0									
TOTAL			2	23	312	13	3.6	55	4	TOTAL			21	1 :	206	9.8	27	
INTERCEPTIONS			NO	YD	S	AVG		LG	TD	INTERCEPTIONS			NO	YDS	AVG	:	LG	Т
W. Parks			1		1	1.0		1	0	INTERIORI TIONO					7.00		Lu	
TOTAL			1		1	1.0		1	0	TOTAL			0	0	0.0	1	_	
PUNTING	NO	ΥI		AVG		ET	TB	IN20	LG	PUNTING	N	10	YDS	AVG	NET	TB	IN20	
R. Dixon	5	23	31	46.2	4	1.4	1	0	53	K. Huber		5	231	46.2	40.0	1	3	
TOTAL	5	23	31	46.2	41	1.4	1	0	53	TOTAL		5	231	46.2	40.0	1	3	5
PUNT RETURNS			NO	YDS	AV	G	FC	LG	TD	PUNT RETURNS			NO	YDS	AVG	FC	LG	TI
J. Norwood			1	11	11.		1	11	0	A. Erickson			1	4	4.0	0	4	
S. Keo			0	0	0.		1		0	A. Jones			1	0	0.0	0	0	
[DOWNED]			1	0	0.		0	_	0	[DOWNED]			1	0	0.0	0	_	
[TOUCHBACK]			1	0	0.		0		0	[OUT OF BOUNDS]			1	0	0.0	0		
[TOOOTIDAOK]			'	U	0.	U	U		U	[TOUCHBACK]			1	0	0.0	0	_	
RETURNS			1	11	11.	n	2	11	0	TOTAL			2	4	2.0	0	4	
KICKOFF RETURNS		I	NO	YDS	AV		FC	LG	TD	KICKOFF RETURNS			NO	YDS	AVG	FC	LG	
			3	83					0								0.4	(
C. Latimer					27.	/	0	46		R. Burkhead			2	40	20.0	0	21	
C. Latimer [TOUCHBACK]			1	0	0.	0	0	_	0	[TOUCHBACK]			4	0	0.0	0	_	. (
C. Latimer [TOUCHBACK]						0												. (
C. Latimer [TOUCHBACK] RETURNS		Own	1	0	0.	0 <b>7</b>	0	_	0	[TOUCHBACK] RETURNS		Own	4	0	0.0 <b>20.0</b>	0	_	. (
C. Latimer [TOUCHBACK] RETURNS Denver Broncos	n Laet	Own	1 3	0 <b>83</b>	0. <b>27</b> .	0 <b>7</b> <b>Opp</b> .	0	46	0 <b>0</b> <b>Out</b>	[TOUCHBACK] RETURNS  Cincinnati Bengals	m Lo	Own	4 <b>2</b>	0 <b>40</b>	0.0 <b>20.0</b> <b>Opp</b>	0 <b>0</b>	21	. ( 0u
C. Latimer [TOUCHBACK] RETURNS  Denver Broncos FUMBLES Fum	n Lost	Rec.	1 3 Yds	0 83 TD	0. <b>27</b> .	0 7 Opp. Rec.	0 0 Yds	46 TD	0 0 Out Bnds	[TOUCHBACK] RETURNS  Cincinnati Bengals FUMBLES Fu		st Rec.	4 2 Yds	0 40 TD	0.0 <b>20.0</b> <b>Opp</b> <b>FF</b> Rec	0 <b>0</b> . Yds	21 s TD	Ou Bnd:
C. Latimer [TOUCHBACK] RETURNS  Denver Broncos FUMBLES Fum D. Thomas 1	1 1	Rec.	1 3 Yds 0	0 83 TD 0	0. <b>27</b> . <b>FF</b> 0	0 <b>7</b> <b>Opp.</b> <b>Rec.</b> 0	0 0 Yds	<b>TD</b> 0	0 0 Out Bnds 0	[TOUCHBACK] RETURNS  Cincinnati Bengals FUMBLES Fu A. Jones	1	st Rec. 1 0	4 2 Yds 0	0 40 TD 0	0.0 <b>20.0</b> <b>Opp</b> <b>FF</b> Rec	0 0 . Yds	21 s TD	Ou Bnds
C. Latimer [TOUCHBACK] RETURNS  Denver Broncos FUMBLES Fum D. Thomas 1 Z. Anderson 0	1 1 0 0	<b>Rec.</b> 0 0	1 3 Yds 0 0	0 83 TD 0 0	0. <b>27</b> . <b>FF</b> 0	0 <b>7</b> <b>Opp.</b> <b>Rec.</b> 0	0 0 Yds 0	<b>TD</b> 0 0	Out Bnds	[TOUCHBACK] RETURNS  Cincinnati Bengals FUMBLES Fu	1	st Rec.	4 2 Yds 0	0 40 TD	0.0 <b>20.0</b> <b>Opp</b> <b>FF</b> Rec	0 0 . Yds	21 s TD	Ou Bnd:
C. Latimer [TOUCHBACK] RETURNS  Denver Broncos FUMBLES Fum D. Thomas 1 Z. Anderson C S. Keo C	1 1 0 0 0 0	Rec. 0 0	1 3 Yds 0 0 0	0 83 TD 0 0	0. <b>27</b> . <b>FF</b> 0 1	0 7 Opp. Rec. 0 0	0 0 Yds 0 0	<b>TD</b> 0 0 0	0 0 0 0 0 8nds 0 0 0	[TOUCHBACK] RETURNS  Cincinnati Bengals FUMBLES Fu A. Jones K. Dansby	1 0	st Rec. 1 0 0 0	4 2 Yds 0 0	0 40 TD 0 0	0.0 20.0 Opp FF Rec	0 0 . Yds	21 s TD	Ou Bnd
C. Latimer (TOUCHBACK) RETURNS  Denver Broncos FUMBLES Fum D. Thomas 1 Z. Anderson C S. Keo C	1 1 0 0 0 0	<b>Rec.</b> 0 0	1 3 Yds 0 0	0 83 TD 0 0	0. <b>27</b> . <b>FF</b> 0	0 <b>7</b> <b>Opp.</b> <b>Rec.</b> 0	0 0 Yds 0	<b>TD</b> 0 0 0	Out Bnds	[TOUCHBACK] RETURNS  Cincinnati Bengals FUMBLES Fu A. Jones	1 0	st Rec. 1 0	4 2 Yds 0 0	0 40 TD 0	0.0 20.0 Opp FF Rec	0 0 . Yds	21 s TD	Ou Bnd
C. Latimer [TOUCHBACK] RETURNS  Denver Broncos FUMBLES Fum D. Thomas 1 Z. Anderson C S. Keo C	1 1 0 0 0 0	Rec. 0 0	1 3 Yds 0 0 0	0 83 TD 0 0	0. <b>27</b> . <b>FF</b> 0 1	0 7 Opp. Rec. 0 0	0 0 Yds 0 0 0	46 TD 0 0 0	0 Out Bnds 0 0 0	[TOUCHBACK] RETURNS  Cincinnati Bengals FUMBLES Fu A. Jones K. Dansby  TOTAL	1 0	st Rec. 1 0 0 0	4 2 Yds 0 0	0 40 TD 0 0	0.0 20.0 Opp FF Rec	0 0 . Yds	21 s TD	Ou Bnd
C. Latimer [TOUCHBACK] RETURNS  Denver Broncos FUMBLES Fum D. Thomas 1 Z. Anderson C S. Keo C	1 1 0 0 0 0	Rec. 0 0	1 3 Yds 0 0 0	0 83 TD 0 0	0. <b>27</b> . <b>FF</b> 0 1	0 7 Opp. Rec. 0 0 1	0 0 Yds 0 0 0	46 TD 0 0 0 0 TNAL	0 0 Out Bnds 0 0 0	[TOUCHBACK] RETURNS  Cincinnati Bengals FUMBLES Fu A. Jones K. Dansby	1 0	st Rec. 1 0 0 0	4 2 Yds 0 0	0 40 TD 0 0	0.0 20.0 Opp FF Rec 1 0	0 0 . Yds ) (1	21 ss TD 0 0 0 0	Ou Bnd
C. Latimer [TOUCHBACK] RETURNS  Denver Broncos FUMBLES Fum D. Thomas 1 Z. Anderson C S. Keo C	1 1 0 0 0 0	Rec. 0 0	1 3 Yds 0 0 0	0 83 TD 0 0	0. <b>27</b> . <b>FF</b> 0 1	0 7 Opp. Rec. 0 0 1	0 0 Yds 0 0 0	46 TD 0 0 0 0 TNAL	0 Out Bnds 0 0 0	[TOUCHBACK] RETURNS  Cincinnati Bengals FUMBLES Fu A. Jones K. Dansby  TOTAL	1 0	st Rec. 1 0 0 0	4 2 Yds 0 0	0 40 TD 0 0	0.0 20.0 Opp FF Rec	0 0 . Yds ) (1	21 ss TD 0 0 0 0	Ou Bnd
C. Latimer [TOUCHBACK] RETURNS  Denver Broncos FUMBLES Fum D. Thomas 1 Z. Anderson C S. Keo C	1 1 0 0 0 0 <b>1 1</b>	Rec. 0 0	1 3 Yds 0 0 0	0 83 TD 0 0	0. <b>27</b> . <b>FF</b> 0 1	0 7 Opp. Rec. 0 0 1	0 0 Yds 0 0 0	46 TD 0 0 0 0 TNAL	0 0 Out Bnds 0 0 0	[TOUCHBACK] RETURNS  Cincinnati Bengals FUMBLES Fu A. Jones K. Dansby  TOTAL	1 0 <b>1</b>	st Rec. 1 0 0 0	4 2 Yds 0 0	0 40 TD 0 0	0.0 20.0 Opp FF Rec 1 0	0 0 . Yds ) (1	21 ss TD 0 0 0 0	Ot Bnd
C. Latimer [TOUCHBACK] RETURNS  Denver Broncos FUMBLES Fum D. Thomas 1 Z. Anderson C. S. Keo C. TOTAL 1	1 1 0 0 0 0 <b>1 1</b>	Rec. 0 0	1 3 Yds 0 0 0	0 83 TD 0 0	0. <b>27</b> . <b>FF</b> 0 1	0 7 Opp. Rec. 0 0 1	0 0 Yds 0 0 0 0	46 TD 0 0 0 0 TNAL	Out Bnds O O O TEAM	[TOUCHBACK] RETURNS  Cincinnati Bengals FUMBLES Fu A. Jones K. Dansby TOTAL  STATISTICS	1 0 <b>1</b>	st Rec. 1 0 0 0	4 2 Yds 0 0	0 40 TD 0 0	0.0 20.0 Opp FF Rec 1 0	O O O O O O O O O O O O O O O O O O O	21 ss TD 0 0 0 0	Ou Bnd GAL
C. Latimer [TOUCHBACK] RETURNS  Denver Broncos FUMBLES FUM D. Thomas 1 Z. Anderson C. S. Keo C. TOTAL 1  TOTAL FIRST DOW	1 1 0 0 0 0 <b>1 1</b>	Rec. 0 0	1 3 Yds 0 0 0	0 83 TD 0 0	0. <b>27</b> . <b>FF</b> 0 1	0 7 Opp. Rec. 0 0 1	0 0 Yds 0 0 0 0 0	46 TD 0 0 0 0 TNAL	0 0 0 0 0 0 0 0 0 0 0 0 0 0 0 0 0 0 0	[TOUCHBACK] RETURNS  Cincinnati Bengals FUMBLES Fu A. Jones K. Dansby TOTAL  STATISTICS  FGS - PATS Had BI	1 0 1 1 Ocked	st Rec. 1 0 0 0	4 2 Yds 0 0	0 40 TD 0 0	0.0 20.0 Opp FF Rec 1 0	0 0 Yds 1 (1 (1 (1 (1 (1 (1 (1 (1 (1 (1 (1 (1 (1	21 ss TD 0 0 0 0	Ou Bnd GAL
C. Latimer [TOUCHBACK] RETURNS  Denver Broncos FUMBLES Fum D. Thomas 1 Z. Anderson C. S. Keo C. TOTAL 1  TOTAL FIRST DOW By Rushing By Passing By Pensity	1 1 1 0 0 0 0 0 0 1 1 1	Rec. 0 0 0 0	1 3 Yds 0 0 0	0 83 TD 0 0	0. <b>27</b> . <b>FF</b> 0 1	0 7 Opp. Rec. 0 0 1	7 ds 0 0 0 0 0 0 0 0 0 0 0 0 0 0 0 0 0 0	46 TD 0 0 0 0 TNAL	0 0 0 0 0 0 0 0 0 0 0 0 0 0 0 0 0 0 0	[TOUCHBACK] RETURNS  Cincinnati Bengals FUMBLES Fu A. Jones K. Dansby TOTAL  STATISTICS  FGS - PATS Had BI Net Punting Average	1 1 Docked Je ARDAG	st Rec. 1 0 0 0 1 0	4 2 Yds 0 0	0 40 TD 0 0	0.0 20.0 Opp FF Rec 1 0	0 0 Yds 0 (1 (1 (1 (1 (1 (1 (1 (1 (1 (1 (1 (1 (1	21 ss TD 0 0 0 0	GAL 0- 40.
C. Latimer [TOUCHBACK] RETURNS  Denver Broncos FUMBLES FUM D. Thomas 1 Z. Anderson C. S. Keo C. TOTAL 1  TOTAL FIRST DOW By Rushing By Passing By Penalty	1 1 1 0 0 0 0 0 0 1 1 1	Rec. 0 0 0 0	1 3 Yds 0 0 0	0 83 TD 0 0	0. <b>27</b> . <b>FF</b> 0 1	0 7 Opp. Rec. 0 0 1 1	7 ds 0 0 0 0 0 0 0 0 0 0 0 0 0 0 0 0 0 0	46 TD 0 0 0 0 TNAL	0 0 Out Bnds 0 0 0 0 TEAM NGALS 20 7 12	[TOUCHBACK] RETURNS  Cincinnati Bengals FUMBLES Fu A. Jones K. Dansby TOTAL  STATISTICS  FGS - PATS Had BI Net Punting Averag TOTAL RETURN Y.	1 0 1 Docked Je ARDAG	st Rec. 1 0 0 0 1 0 E (Not turns	4 2 Yds 0 0 0	0 40 TD 0 0	0.0 20.0 Opp FF Rec 1 0	0 0 0	21 ss TD 0 0 0 0	0- Bnc 0- 40.
C. Latimer [TOUCHBACK] RETURNS  Denver Broncos FUMBLES Fum J. Thomas 1 Z. Anderson C S. Keo C TOTAL 1  TOTAL FIRST DOW By Rushing By Passing By Penalty THIRD DOWN EFFI	1 1 0 0 0 0 0 0 1 1 1 1 1 1 1 1 1 1 1 1	Rec. 0 0 0 0	1 3 Yds 0 0 0	0 83 TD 0 0	0. <b>27</b> . <b>FF</b> 0 1	0 7	0 0 0 0 0 0 0 0 0 0 0 0 0 0 0 0 0 0 0	46  TD 0 0 0 0 0 EINAL BEN	0 0 0 0 0 0 0 0 0 0 0 0 0 0 0 0 0 0 0	[TOUCHBACK] RETURNS  Cincinnati Bengals FUMBLES Fu A. Jones K. Dansby  TOTAL  STATISTICS  FGS - PATS Had BI Net Punting Avera TOTAL RETURN Y No. and Yards F	1  ocked ge ARDAG unt Re ickoff	st Rec. 1 0 0 0 1 0 E (Not turns Returns	Yds 0 0 0	0 40 TD 0 0	0.0 20.0 Opp FF Rec 1 0	0 0 0 Yds () () () () () () () () () () () () ()	21 ss TD 0 0 0 0	GAL 0- 40.
C. Latimer [TOUCHBACK] RETURNS  Denver Broncos FUMBLES Fum D. Thomas 1 Z. Anderson C. S. Keo C. TOTAL 1  TOTAL FIRST DOW By Rushing By Passing By Penalty THIRD DOWN EFF FOURTH DOWN EFF TOUTAL NET YARDS	1 1 0 0 0 0 0 0 1 1 1 1 1 1 1 1 1 1 1 1	Rec. 0 0 0 0 0	1 3 Yds 0 0 0 0	0 83 TD 0 0 0	0. 27. FF 0 1 0 1	0 7	Yds 0 0 0  Yds 0 0 0 0 0  F  NCOS 21 3 13 5 5 2-50% 0-0% 355	46  TD 0 0 0 0 0 EINAL BEN	0 0 0 0 0 0 0 0 0 0 0 0 0 0 0 0 0 0 0	[TOUCHBACK] RETURNS  Cincinnati Bengals FUMBLES Fu A. Jones K. Dansby  TOTAL  STATISTICS  FGS - PATS Had BI Net Punting Avera; TOTAL RETURN Y, No. and Yards F No. and Yards I PENALTIES Numbi	1  Docked  Je  ARDAG  unt Reickoff  ickoff  nterceper and	st Rec. 1 0 0 0 1 0 E (Not turns Returns Returns Returns Yards	Yds 0 0 0	0 40 TD 0 0	0.0 20.0 Opp FF Rec 1 0	0 0 0 Yds 0 (1 (1 (1 (1 (1 (1 (1 (1 (1 (1 (1 (1 (1	21 ss TD 0 0 0 0	GAL 0- 40. 2- 2-4 0- 9-6
C. Latimer [TOUCHBACK] RETURNS  Denver Broncos FUMBLES Fum J. Thomas 1 Z. Anderson C. S. Keo C. TOTAL 1  TOTAL FIRST DOW By Rushing By Passing By Penalty THIRD DOWN EFFI FOURTH DOWN EFFI TOTAL NET YARDS TOTAL TOTAL NET YARDS TOTAL OTIONERS TOTAL TOTAL NET YARDS TOTAL OTIONERS	1 1 1 0 0 0 0 0 1 1 1 1 1 1 1 1 1 1 1 1	Rec. 0 0 0 0	1 3 Yds 0 0 0 0 0 0	0 83 TD 0 0 0	0. 27. FF 0 1 0 1	0 7	Yds 0 0 0  Yds 0 0 0 0 0 0  F  NCOS 21 3 13 13 52-50% 0-0% 65 66	46  TD 0 0 0 0 0 EINAL BEN	0 0 0 0 0 0 0 0 0 0 0 0 0 0 0 0 0 0 0	[TOUCHBACK] RETURNS  Cincinnati Bengals FUMBLES Fu A. Jones K. Dansby  TOTAL  STATISTICS  FGS - PATS Had BI Net Punting Averact TOTAL RETURN Y, No. and Yards F, No. and Yards R No. and Yards I PENALTIES Number FUMBLES Number	1  Docked  Je  ARDAG  unt Reickoff  ickoff  nterceper and	st Rec. 1 0 0 0 1 0 E (Not turns Returns Returns Returns Yards	Yds 0 0 0	0 40 TD 0 0	0.0 20.0 Opp FF Rec 1 0	0 0 0 Yds 0 (1 0 0 0 0 0 0 0 0 0 0 0 0 0 0 0 0 0	21 ss TD 0 0 0 0	GAL 0- 40. 2-4 0- 9-6
C. Latimer [TOUCHBACK] RETURNS  Denver Broncos FUMBLES Fum D. Thomas 1 Z. Anderson C. S. Keo C. TOTAL 1  TOTAL FIRST DOW By Rushing By Passing By Penalty THIRD DOWN EFF FOURTH DOWN EF TOTAL NET YARDS TOTAL NET YARDS TOTAL Offensive F Average gain per	1 1 0 0 0 0 0 1 1 1 1 1 1 1 1 1 1 1 1 1	Rec. 0 0 0 0	1 3 Yds 0 0 0 0 0 0	0 83 TD 0 0 0	0. 27. FF 0 1 0 1	0 7	0 0 0 Vds 0 0 0 0 0 0 0 0 0 0 0 0 0 0 0 0 0 0 0	46  TD 0 0 0 0 0 EINAL BEN	0 0 0 0 0 0 0 0 0 0 0 0 0 0 0 0 0 0 0	[TOUCHBACK] RETURNS  Cincinnati Bengals FUMBLES Fu A. Jones K. Dansby TOTAL  STATISTICS  FGS - PATS Had BI Net Punting Avera; TOTAL RETURN Y. No. and Yards Fi No. and Yards I PENAL TIES Number FUMBLES Number TOUCHDOWNS	1  Docked  Je  ARDAG  unt Reickoff  ickoff  nterceper and	st Rec. 1 0 0 0 1 0 E (Not turns Returns Returns Returns Yards	Yds 0 0 0	0 40 TD 0 0	0.0 20.0 Opp FF Rec 1 0	0 0 0 CO	21 ss TD 0 0 0 0	GAL 0-40. 2-2-40-9-6
C. Latimer [TOUCHBACK] RETURNS  Denver Broncos FUMBLES Fum D. Thomas 1 Z. Anderson C. S. Keo C. TOTAL 1  TOTAL FIRST DOW By Rushing By Passing By Penalty THIRD DOWN EFF TOURTH DOWN EFF TOURTH DOWN EFF TOURTH DOWN EFF TOTAL NET YARDS Total Offensive F Average gain Pe NET YARDS RUSH	1 1 0 0 0 0 0 1 1 1 1 1 1 1 1 1 1 1 1 1	Rec. 0 0 0 0	1 3 Yds 0 0 0 0 0 0	0 83 TD 0 0 0	0. 27. FF 0 1 0 1	0 7	Vds 0 0 0 0 0 0 0 0 0 0 0 0 0 0 0 0 0 0 0	46  TD 0 0 0 0 0 EINAL BEN	0 0 0 0 0 0 0 0 0 0 0 0 0 0 0 0 0 0 0	[TOUCHBACK] RETURNS  Cincinnati Bengals FUMBLES Fu A. Jones K. Dansby  TOTAL  STATISTICS  FGS - PATS Had BI Net Punting Avera; TOTAL RETURN Y, No. and Yards F No. and Yards I PENALTIES Number FUMBLES Number TOUCHDOWNS Rushing	1  Docked  Je  ARDAG  unt Reickoff  ickoff  nterceper and	st Rec. 1 0 0 0 1 0 E (Not turns Returns Returns Returns Yards	Yds 0 0 0	0 40 TD 0 0	0.0 20.0 Opp FF Rec 1 0	0 0 0 Yds: 0 ( 1 1 1 1 1 1 1 1 1 1 1 1 1 1 1 1 1 1	21 ss TD 0 0 0 0	GAL: 0- 40. 2- 2-4 0- 9-6
C. Latimer [TOUCHBACK] RETURNS  Denver Broncos FUMBLES Fum D. Thomas 1 Z. Anderson C. S. Keo C. TOTAL 1  TOTAL FIRST DOW By Rushing By Passing By Penalty THIRD DOWN EFFI FOURTH DOWN EFFI FOURTH DOWN TOTAL TOTAL NET YARDS TOTAL Offensive F Average gain peu NET YARDS RUSH Total Rushing Pl	1 1 0 0 0 0 0 1 1 1 1 1 1 1 1 1 1 1 1 1	Y ICY	1 3 Yds 0 0 0 0 0 0	0 83 TD 0 0 0	0. 27. FF 0 1 0 1	0 7	0 0 0 Vds 0 0 0 0 0 0 0 0 0 0 0 0 0 0 0 0 0 0 0	46  TD 0 0 0 0 0 EINAL BEN	0 0 0 0 0 0 0 0 0 0 0 0 0 0 0 0 0 0 0	[TOUCHBACK] RETURNS  Cincinnati Bengals FUMBLES Fu A. Jones K. Dansby  TOTAL  STATISTICS  FGS - PATS Had BI Net Punting Averacy TOTAL RETURN Y, No. and Yards F No. and Yards R No. and Yards I PENALTIES Number FUMBLES Number TOUCHDOWNS Rushing Passing	1 0 1 1 Docked Je ARDAG unt Re iickoff nterceper and and Lo	E (Not turns Returns Returns Returns Returns Syst	Yds 0 0 0	0 40 TD 0 0	0.0 20.0 Opp FF Rec 1 0	0 0 0 Yds; 0 1 0 0 1 1 0 0 1 1 0 0 1 1 1 1 1 1 1	21 ss TD 0 0 0 0	0- Bnd 0- 40. 2- 2-4 0- 9-6
C. Latimer [TOUCHBACK] RETURNS  Denver Broncos FUMBLES Fum D. Thomas 1 Z. Anderson C. S. Keo C. TOTAL 11  TOTAL FIRST DOW By Rushing By Passing By Penalty THIRD DOWN EFFI FOURTH DOWN EFFI TOTAL NET YARDS TOTAL Offensive F Average gain per NET YARDS RUSH Total Rushing PI Average gain per	1 1 0 0 0 0 0 1 1 1 1 1 1 1 1 1 1 1 1 1	Y ICY nc. timesive play	1 3 Yds 0 0 0 0 0 0 0 0 0 0 0 0 0 0 0 0 0 0 0	0 83 TD 0 0 0 0	0. 27. FF 0 1 0 1	0 7	0 0 0 Vds 0 0 0 0 0 0 0 0 0 0 0 0 0 0 0 0 0 0 0	46  TD 0 0 0 0 0 EINAL BEN	0 0 0 0 0 0 0 0 0 0 0 0 0 0 0 0 0 0 0	[TOUCHBACK] RETURNS  Cincinnati Bengals FUMBLES Fu A. Jones K. Dansby  TOTAL  STATISTICS  FGS - PATS Had BI Net Punting Averat TOTAL RETURN Y. No. and Yards F. No. and Yards F. No. and Yards I. PENALTIES Number TUMBLES Number TUMBLATICS Number TOUCHDOWNS Rushing Passing EXTRA POINTS Ma	1 0 0 1 1 1 1 1 1 1 1 1 1 1 1 1 1 1 1 1	E (Not turns Returns Returns ration Re Yards post	Yds 0 0 0	0 40 TD 0 0	0.0 20.0 Opp FF Rec 1 0	0 0 0 Yds 0 1 ( ) ( ) ( ) ( ) ( ) ( ) ( ) ( ) ( ) (	21 ss TD 0 0 0 0	0- Bno 0- 40. 2- 2-40- 9-6
C. Latimer [TOUCHBACK] RETURNS  Denver Broncos FUMBLES Fum D. Thomas 1 Z. Anderson C. S. Keo C. TOTAL 1  TOTAL FIRST DOW By Rushing By Passing By Passing By Penalty THIRD DOWN EFF TOURTH DOWN EFF TOURTH DOWN EFF TOURTH DOWN EFF TOTAL NET YARDS Total Offensive F Average gain per NET YARDS TOTAL RUSHing PI Average gain per Tackles for a los	1 1 0 0 0 0 0 1 1 1 1 1 1 1 1 1 1 1 1 1	Y ICY nc. timesive play	1 3 Yds 0 0 0 0 0 0 0 0 0 0 0 0 0 0 0 0 0 0 0	0 83 TD 0 0 0 0	0. 27. FF 0 1 0 1	0 7	0 0 0 Vds 0 0 0 0 0 0 0 0 0 0 0 0 0 0 0 0 0 0 0	46  TD 0 0 0 0 0 EINAL BEN	0 0 0 0 0 0 0 0 0 0 0 0 0 0 0 0 0 0 0	[TOUCHBACK] RETURNS  Cincinnati Bengals FUMBLES Fu A. Jones K. Dansby  TOTAL  STATISTICS  FGS - PATS Had BI Net Punting Avera TOTAL RETURN Y No. and Yards F No. and Yards I PENALTIES Number FUMBLES Number TOUCHDOWNS Rushing Passing EXTRA POINTS Ma Kicking Made-A	1 0 Docked lee ARDAG unt Reickoff interceper and Lide-Atttempts	E (Not turns Returns Returns Returns Sost	Yds 0 0 0	0 40 TD 0 0	0.0 20.0 Opp FF Rec 1 0	0 0 0 Yds (1 1 1 1 1 1 1 1 1 1 1 1 1 1 1 1 1 1 1	21 ss TD 0 0 0 0	0- Bno 0- 40. 2- 2-4 0- 9-6 1-
C. Latimer [TOUCHBACK] RETURNS  Denver Broncos FUMBLES Fum J. Thomas 1 Z. Anderson C. S. Keo C. TOTAL 11  TOTAL FIRST DOW By Rushing By Passing By Penalty THIRD DOWN EFFI FOURTH DOWN EFFI FOURTH DOWN TOTAL STOTAL NET YARDS TOTAL NET YARDS RUSH TOTAL NET YARDS PASS	1 1 1 0 0 0 0 0 1 1 1 1 1 1 1 1 1 1 1 1	Y UCY nc. timesive play	1 3 Yds 0 0 0 0 0 0 0 0 0 0 0 0 0 0 0 0 0 0 0	0 83 TD 0 0 0 0	0. 27. FF 0 1 0 1	0 7	0 0 Vds 0 0 0 0 0 0 0 0 0 0 0 0 0 0 0 0 0 0 0	46  TD 0 0 0 0 0 EINAL BEN	0 0 0 0 0 0 0 0 0 0 0 0 0 0 0 0 0 0 0	[TOUCHBACK] RETURNS  Cincinnati Bengals FUMBLES Fu A. Jones K. Dansby  TOTAL  STATISTICS  FGS - PATS Had BI Net Punting Averacy TOTAL RETURN Y No. and Yards F No. and Yards F No. and Yards I PENALTIES Number FUMBLES Number TOUCHDOWNS Rushing Passing EXTRA POINTS Ma Kicking Made-A Rushing Made-A Rushing Made-A	1 0 1 1 1 1 1 1 1 1 1 1 1 1 1 1 1 1 1 1	E (Not turns Returns R	Yds 0 0 0	0 40 TD 0 0	0.0 20.0 Opp FF Rec 1 0	0 0 0 1 1 1 1 1 1 1 1 1 1 1 1 1 1 1 1 1	21 ss TD 0 0 0 0	GAL 0- 40. 2-2-4 0- 9-6 1-
C. Latimer [TOUCHBACK] RETURNS  Denver Broncos FUMBLES Fum D. Thomas 1 Z. Anderson C. S. Keo C. TOTAL 1  TOTAL FIRST DOW By Rushing By Passing By Penalty THIRD DOWN EFF FOURTH DOWN EF TOTAL NET YARDS TOTAL NET YARDS TOTAL RUSH YARDS RUSH TOTAL RUSHING PI Average gain per Tackles for a los NET YARDS PASSI Times thrown - y Times thrown - y	1 1 1 1 0 0 0 0 0 0 1 1 1 1 1 1 1 1 1 1	Y UCY nc. timesive play	1 3 Yds 0 0 0 0 0 0 0 0 0 0 0 0 0 0 0 0 0 0 0	0 83 TD 0 0 0 0	0. 27. FF 0 1 0 1	0 7	Vds 0 0 0 0 0 0 0 0 0 0 0 0 0 0 0 0 0 0 0	46  TD 0 0 0 0 0 EINAL BEN	0 0 0 0 0 0 0 0 0 0 0 0 0 0 0 0 0 0 0	[TOUCHBACK] RETURNS  Cincinnati Bengals FUMBLES Fu A. Jones K. Dansby  TOTAL  STATISTICS  FGS - PATS Had BI Net Punting Averat TOTAL RETURN Y. No. and Yards F. No. and Yards F. No. and Yards I. PENALTIES Number TOUCHDOWNS RUSHING PASSING EXTRA POINTS Ma Kicking Made-A Rushing Made-A FIELD GOALS Made- FIELD GOALS Made	1 0 Ocked le ARDAG unt Reickoff and Lo de-Attempts tempts	E (Not turns Returns R	Yds 0 0 0	0 40 TD 0 0	0.0 20.0 Opp FF Rec 1 0 1 BROM	0 0 0 C C C C C C C C C C C C C C C C C	21 SS TD 0 0 0 0 0 0 0 0 0 0 0 0 0 0 0 0 0 0	0- Bnd 0- 40. 2- 2-4 0- 9-6 1-
C. Latimer [TOUCHBACK] RETURNS  Denver Broncos FUMBLES Fum D. Thomas 1 Z. Anderson C. S. Keo C. TOTAL 1  TOTAL FIRST DOW By Rushing By Passing By Passing By Penalty THIRD DOWN EFF TOURTH DOWN EFF TOURTH DOWN EFF TOURTH DOWN EFF TOTAL NET YARDS Total Offensive F Average gain per NET YARDS gain per Tackles for a los NET YARDS PASS. Times thrown - Gross yards pass	1 1 1 1 1 0 0 0 0 0 0 0 0 1 1 1 1 1 1 1	Pec. 0 0 0 0 0 0 0 0 0 0 0 0 0 0 0 0 0 0 0	Yds 0 0 0 0 verses throw	0 83 TD 0 0 0 0	0. 27. FF 0 1 0 1 1 0 1 1 sissing)	0 7 Opp. Rec. 0 0 1 1 1 BRO	0 0 0 0 0 0 0 0 0 0 0 0 0 0 0 0 0 0 0	46 0 0 0 0 0 0 0 0 0 0 0 0 0 0 0 0 0 0 0	0 0 0 0 0 0 0 0 0 0 0 0 0 0 0 0 0 0 0	[TOUCHBACK] RETURNS  Cincinnati Bengals FUMBLES Fu A. Jones K. Dansby  TOTAL  STATISTICS  FGS - PATS Had BI Net Punting Avera TOTAL RETURN Y No. and Yards F No. and Yards F No. and Yards I PENALTIES Number FUMBLES Number TOUCHDOWNS Rushing Passing EXTRA POINTS Ma Kicking Made-A Rushing Made-I FIELD GOALS Mad RED ZONE EFFICIE	1 0 1 1 1 1 1 1 1 1 1 1 1 1 1 1 1 1 1 1	E (Not turns Returns R	Yds 0 0 0	0 40 TD 0 0	0.0 20.0 Opp FF Rec 1 0 1 BROM	0 0 0 1 1 ( 1 1 1 1 1 1 1 1 1 1 1 1 1 1	21 ss TD 0 0 0 0 0 0 0 0 0 0 0 0 0 0 0 0 0 0	GALS 0
C. Latimer [TOUCHBACK] RETURNS  Denver Broncos FUMBLES Fum D. Thomas 1 Z. Anderson C. S. Keo C. TOTAL 11  TOTAL FIRST DOW By Rushing By Passing By Penalty THIRD DOWN EFF TOTAL NET YARDS TOTAL NET YARDS TOTAL NET YARDS TOTAL RUSHING PI Average gain pen Tackles for a los NET YARDS PASS Times thrown - y Gross yards pass PASS ATTEMPTS-1	1 1 1 1 0 0 0 0 0 0 1 1 1 1 1 1 1 1 1 1	Rec. 0 0 Ty Y Y ICY nc. time sive play per and ost atter	1 3 Yds 0 0 0 0 0 0 v yards mpting	TD 0 0 0 0 0 0 0 0 0 0 0 0 0 0 0 0 0 0 0	O. 27.  FF O 1 1 O 1 1	0 7 Opp. Rec. 0 0 1 1 1 BRO	0 0 0 Vds 0 0 0 0 0 0 0 0 0 0 0 0 0 0 0 0 0 0 0	46 TD 0 0 0 0 0 0 0 0 0 0 0 0 0 0 0 0 0 0	0 0 0 0 0 0 0 0 0 0 0 0 0 0 0 0 0 0 0	[TOUCHBACK] RETURNS  Cincinnati Bengals FUMBLES Fu A. Jones K. Dansby  TOTAL  STATISTICS  FGS - PATS Had BI Net Punting Averat TOTAL RETURN Y. No. and Yards I. No. and Yards I. PENALTIES Number FUMBLES Number TOUCHDOWNS Rushing Passing EXTRA POINTS Ma Kicking Made-A Rushing Made-A Rushing Made-FIELD GOALS Mad RED ZONE EFFICIG GOAL TO GO EFFICIC GOAL TO GOAL TO GO EFFICIC GOAL TO G	1 0 1 1 1 1 1 1 1 1 1 1 1 1 1 1 1 1 1 1	E (Not turns Returns R	Yds 0 0 0	0 40 TD 0 0	0.0 20.0 Opp FF Rec 1 0 1 BROM	0 0 0 1 COS O-1 1 1 1 1 1 1 1 1 1 1 1 1 1 1 1 1 1 1	21 ss TD 0 0 0 0 0 0 0 0 0 0 0 0 0 0 0 0 0 0	GAL: 0 40 2 2-4 0 9-6 1- 1- 1- 1- 1-50%
C. Latimer [TOUCHBACK] RETURNS  Denver Broncos FUMBLES Fum D. Thomas 1 Z. Anderson C. S. Keo C. TOTAL 11  TOTAL FIRST DOW By Rushing By Passing By Passing By Penalty THIRD DOWN EFFI FOURTH DOWN EFFI FOURTH DOWN EFFI TOTAL NET YARDS TOTAL NET YARDS TOTAL RUSHING TOTAL NET YARDS TOTAL NET YARDS TOTAL NET YARDS TOTAL NET YARDS TOTAL RUSHING TOTAL NET YARDS TOTAL RUSHING TOTAL RUSHING TOTAL RUSHING TOTAL RUSHING TOTAL TO	1 1 1 1 0 0 0 0 0 0 0 1 1 1 1 1 1 1 1 1	Rec. 0 0 0 V Y ICY nc. time play ber and ost atter LETIONS (inc.# ti	Yds 0 0 0 0 yards mpting	TD 0 0 0 0 0 0 0 to pass interpretation	O. 27.  FF O 1 1 O 1 1	0 7 Opp. Rec. 0 0 1 1 1 BRO	0 0 0 Vds 0 0 0 0 0 0 0 0 0 0 0 0 0 0 0 0 0 0 0	46 TD 0 0 0 0 0 0 0 0 0 0 0 0 0 0 0 0 0 0	0 0 0 0 0 0 0 0 0 0 0 0 0 0 0 0 0 0 0	[TOUCHBACK] RETURNS  Cincinnati Bengals FUMBLES Fu A. Jones K. Dansby  TOTAL  STATISTICS  FGS - PATS Had BI Net Punting Averar TOTAL RETURN Y. No. and Yards F. No. and Yards F. No. and Yards I. PENALTIES Number TOUCHDOWNS RUSHING PASSING EXTRA POINTS MA KICKING MAde-A RUSHING MAde-A RUSHING MAGE-FICLE GOAL TO GO EFFICIE	1 0 1 1 1 1 1 1 1 1 1 1 1 1 1 1 1 1 1 1	E (Not turns Returns R	Yds 0 0 0	0 40 TD 0 0	0.0 20.0 Opp FF Rec 1 0 1 BROM	0 0 1 COS 1 1 1 1 1 1 1 1 1 1 1 1 1 1 1 1 1 1 1	21 ss TD 0 0 0 0 0 0 0 0 0 0 0 0 0 0 0 0 0 0	GAL: 040. 22-4 09-6-1- 2-: 2-1-50%
C. Latimer [TOUCHBACK] RETURNS  Denver Broncos FUMBLES Fum D. Thomas 1 Z. Anderson C. S. Keo C. TOTAL 1  TOTAL FIRST DOW By Rushing By Passing By Penalty THIRD DOWN EFF FOURTH DOWN EFF TOTAL NET YARDS TOTAL NET YARDS TOTAL NET YARDS TOTAL RUSHING PI AVERAGE gain per NET YARDS PASS TIMES thrown - YARDS TIMES thrown - YARDS TOTAL RUSHING PI AVERAGE GAIN PENALL TOTAL RUSHING PI AVERAGE GAIN PI AVERA	1 1 1 1 0 0 0 0 0 0 0 0 0 1 1 1 1 1 1 1	Rec. 0 0 0 V Y ICY nc. time give play ber and ost atter LETIONS d d Zone-	Yds 0 0 0 0 yards mpting	TD 0 0 0 0 0 0 0 to pass interpretation	O. 27.  FF O 1 1 O 1 1	0 7	0 0 0 V/ds 0 0 0 0 0 0 0 0 0 0 0 0 0 0 0 0 0 0 0	46 TD 0 0 0 0 0 0 T T T T T T T T T T T T	0 0 0 0 0 0 0 0 0 0 0 0 0 0 0 0 0 0 0	[TOUCHBACK] RETURNS  Cincinnati Bengals FUMBLES Fu A. Jones K. Dansby  TOTAL  STATISTICS  FGS - PATS Had BI Net Punting Avera; TOTAL RETURN Y, No. and Yards F No. and Yards F No. and Yards I PENALTIES Number FUMBLES Number TOUCHDOWNS Rushing Passing EXTRA POINTS Ma Kicking Made-A Rushing Made-A Rushing Made-A Rushing Made-FIELD GOALS Mad RED ZONE EFFICIE GOAL TO GO EFFICE GOAL TO GO EFFICE GOAL TO GO EFFICE SAFETIES FINAL SCORE	1 0 0 1 1 1 1 1 1 1 1 1 1 1 1 1 1 1 1 1	E (Not turns Returns R	Yds 0 0 0	0 40 TD 0 0	0.0 20.0 Opp FF Rec 1 0 1 BROM	0 0 0 1 1 (0 1 1 1 1 1 1 1 1 1 1 1 1 1 1	21 TD 0 0 0 0 0 D D D D D D D D D D D D D	GAL 0-40. 2-2-4 0-9-6 1- 1-50%
C. Latimer [TOUCHBACK] RETURNS  Denver Broncos FUMBLES Fum D. Thomas 1 Z. Anderson C. S. Keo C. TOTAL 11  TOTAL FIRST DOW By Rushing By Passing By Passing By Penalty THIRD DOWN EFFI FOURTH DOWN EFF TOTAL NET YARDS TOTAL RUSHING PI Average gain per Tackles for a los NET YARDS PASS TIMES thrown - y Gross yards pas PASS ATTEMPTS- Avg gain per pas	1 1 1 1 0 0 0 0 0 0 0 0 0 1 1 1 1 1 1 1	Rec. 0 0 0 V Y ICY nc. time give play ber and ost atter LETIONS d d Zone-	Yds 0 0 0 0 yards mpting	TD 0 0 0 0 0 0 0 to pass interpretation	O. 27.  FF O 1 1 O 1 1	0 7	0 0 0 Vds 0 0 0 0 0 0 0 0 0 0 0 0 0 0 0 0 0 0 0	46 TD 0 0 0 0 0 0 0 0 0 0 0 0 0 0 0 0 0 0	0 0 0 0 0 0 0 0 0 0 0 0 0 0 0 0 0 0 0	[TOUCHBACK] RETURNS  Cincinnati Bengals FUMBLES Fu A. Jones K. Dansby  TOTAL  STATISTICS  FGS - PATS Had BI Net Punting Averar TOTAL RETURN Y. No. and Yards F. No. and Yards F. No. and Yards I. PENALTIES Number TOUCHDOWNS RUSHING PASSING EXTRA POINTS MA KICKING MAde-A RUSHING MAde-A RUSHING MAGE-FICLE GOAL TO GO EFFICIE GOAL TO GO EFF	1 0 0 1 1 1 1 1 1 1 1 1 1 1 1 1 1 1 1 1	E (Not turns Returns R	Yds 0 0 0	0 40 TD 0 0	0.0 20.0 Opp FF Rec 1 0 1 BROM	0 0 1 COS 1 1 1 1 1 1 1 1 1 1 1 1 1 1 1 1 1 1 1	21 TD 0 0 0 0 0 D D D D D D D D D D D D D	GAL: 0-40. 2-2-4 0-9-6 1- 2-2-0- 1-50%

					D	NUNU	JUS L	JETEN	ISIVE STATI	31163							
							(	Press B	ox Totals)								
PLAYER	UT	Α	TT	S-YDS	I-YDS	PD	FF	FR	PLAYER	UT	Α	TT	S-YDS	I-YDS	PD	FF	FR
B. Marshall	4	5	9	0-0	0-0	0	0	0	V. Miller	1	1	2	1-5	0-0	0	0	C
D. Stewart	4	2	6	0-0	0-0	0	0	0	J. Crick	1	1	2	0-0	0-0	0	0	0
S. Ray	3	3	6	3-12	0-0	0	0	0	A. Gotsis	0	2	2	0-0	0-0	0	0	0
A. Talib	5	0	5	0-0	0-0	1	0	0	S. Barrett	1	0	1	0-0	0-0	0	0	0
T. Davis	5	0	5	0-0	0-0	0	0	0	D. Watson	1	0	1	0-0	0-0	0	0	0
C. Harris Jr.	4	1	5	0-0	0-0	1	0	0	S. Keo	1	0	1	0-0	0-0	0	0	0
D. Wolfe	4	0	4	0-0	0-0	0	0	0	B. Winn	1	0	1	0-0	0-0	0	0	0
T. Ward	2	0	2	0-0	0-0	1	0	0	C. Nelson	1	0	1	0-0	0-0	0	0	0
W. Parks	2	0	2	0-0	1-1	1	0	0	D. Kilgo	1	0	1	0-0	0-0	0	0	(
B. Roby	2	0	2	0-0	0-0	0	0	0	TEAM TOTALS	43	15	58	4-17	1-1	4	0	





# Denver 27, Tampa Bay 7

Sunday, Oct. 2, 2016 • 4:05 p.m. EDT • Raymond James Stadium • Tampa, Fla.

WEATHER: Cloudy, 88°, Wind W 7 mph • TIME: 4:32 • ATTENDANCE: 60,375

The Broncos moved to 4-0 for the ninth time in team history and third time in four seasons, following a 27-7 victory on the road in Raymond James Stadium against the Tampa Bay Buccaneers.

Denver survived a lengthy weather delay late in the fourth quarter to seal the win, its first in Tampa since 2004.

Former Buc Aqib Talib and the Broncos' defense set the tone on the first drive of the game, as Talib intercepted a Jameis Winston pass and returned it 25 yards to the Buccaneers' 11-yard line.

Denver quarterback Trevor Siemian quickly converted the turnover into seven points, connecting with wide receiver Demaryius Thomas for an 11-yard strike and an early 7-0 lead.

On the Bucs' ensuing offensive possession Winston led Tampa Bay down the field on a 13-play, 75-yard drive. Winston capped the drive with a 7-yard scramble up the middle to knot the game at 7-7.

Early in the second quarter, Talib picked up his second interception of the game, this time on a short pass intended for Mike Evans. It marked the fourth multi-interception game of Talib's career and his first since 2013.

Highlighted by a 17-yard connection from Siemian to Thomas, Denver capitalized on the turnover for a touchdown on the ensuing drive. Running back C.J. Anderson found the end zone from one yard out, pushing the Broncos ahead 14-7.

Siemian left the game with a shoulder injury late in the second quarter and rookie quarterback Paxton Lynch came in to lead Denver's two-minute drill that resulted in kicker Brandon McManus' 38-yard field goal just before the half.

With a 17-7 lead entering the third quarter, Lynch manufactured a 16-play, 69-yard drive that resulted in a 24-yard field goal from McManus to put Denver up 20-7.

The Broncos' defense stifled the Bucs in the third quarter, holding the home team to -4 yards of offense to thwart any attempt at a comeback

In the final quarter of the game, Denver tacked on another touchdown to extend its lead to 27-7. Following a 9-play 80-yard drive, Lynch hit wide receiver Emmanuel Sanders for a 5-yard score and his first-ever touchdown pass in the NFL.

Inclement weather delayed the conclusion of the game more than an hour, and upon resuming play, the two teams held each other scoreless until the final whistle blew.

Lynch finished his NFL debut completing 14-of-24 passes (58.3%) for 170 yards with one touchdown (94.1 rtg.), while Siemian connected on 5-of-7 passes (71.4%) for 68 yards and one touchdown (141.7 rtg.) before leaving the game.

Defensive end Derek Wolfe recorded a career-high 2.5 sacks while leading Denver's defense that accounted for five quarterback takedowns on the day.

#### **OFFICIALS:**

Referee — Jerome Boger (23); Umpire — Richard Hall (49); Head Linesman — Ed Camp (34); Line Judge — Dana McKenzie (8); Side Judge — Walt Coleman IV (87); Field Judge — Eugene Hall (103); Back Judge — Tony Steratore (112); Replay — Carl Madsen

# **DENVER BRONCOS**

<b>OFFE</b>	NSE		DEFEN	ISE-	
WR		D. Thomas			D. Wolfe
LT	73	R. Okung	NT	92	S. Williams
G	76	M. Garcia	DE	93	J. Crick
C	61	M. Paradis	SLB	58	V. Miller
RG	79	M. Schofield	WLB	56	S. Ray
RT	74	T. Sambrailo	ILB	54	B. Marshall
TE	86	J. Phillips	ILB	51	T. Davis
WR	10	E. Sanders	LCB	21	A. Talib
RB	22	C. Anderson	RCB	25	C. Harris Jr.
QB	13	T. Siemian	SS	43	T. Ward
WR	11	J. Norwood	FS	26	D. Stewart

BRONCOS SUBSTITUTIONS: K 8 B.McManus, P 9 R.Dixon, QB 12 P.Lynch, WR 14 C.Latimer, WR 16 B.Fowler, RB 23 D.Booker, CB 29 B.Roby, S 31 J.Simmons, FB 32 A.Janovich, S 34 W.Parks, RB 35 K.Bibbs, CB 36 K.Webster, LS 42 C.Kreiter, OLB 48 S.Barrett, ILB 50 Z.Anderson, ILB 52 C.Nelson, OLB 57 D.Watson, OL 77 D.Weems, TE 82 J.Heuerman, WR 87 J.Taylor, DE 97 B.Winn, NT 98 D.Kilgo, DE 99 A.Gotsis. DID NOT PLAY: CB 37 L.Doss, C 53 J.Ferentz. INACTIVE: QB 4 A.Davis, S 33 S.Keo, G 60 C.McGovern, T 71 D.Stephenson, TE 85 V.Green, OLB 94 D.Ware.

### TAMPA BAY BUCCANEERS

<b>OFFE</b>	NSE		DEFEN	ISE-	
WR	83	V. Jackson	DE	57	N. Spence
TE	82	B. Myers	DT	93	G. McCoy
LT	76	D. Smith	DT	98	C. McDonald
LG	64	K. Pamphile	DE	92	W. Gholston
C	68	J. Hawley	MLB	58	K. Alexander
RG	74	A. Marpet	WLB	54	L. David
RT	69	D. Dotson	SLB	38	J. Adjei-Barimah
WR	13	M. Evans	CB	28	V. Hargreaves
TE	84	C. Brate	CB	24	B. Grimes
QB	3	J. Winston	S	23	C. Conte
RB	34	C. Sims	S	30	B. McDougald

BUCCANEERS SUBSTITUTIONS: P 9 B.Anger, WR 11 A.Humphries, WR 16 F.Martino, K 19 R.Aguayo, CB 21 A.Verner, CB 26 J.Robinson, CB 27 J.Banks, DB 29 R.Smith, RB 32 J.Rodgers, DB 37 K.Tandy, RB 43 P.Barber, TE 45 A.Cross, LS 48 A.DePaola, LB 50 J.Keyes, LB 51 Da.Smith, LB 53 A.Glanton, OL 62 E.Smith, DE 71 C.Ward, DT 75 D.Lambert, T 78 G.Cherilus, WR 89 R.Shepard, DE 95 H.Jones, DT 97 A.Spence. DID NOT PLAY: OB 8 M. Glennon. INACTIVE: QB 4 R.Griffin, WR 10 C.Shorts, RB 22 D.Martin, T 66 L.Wester, OL 77 C.Benenoch, TE 88 L.Stocker, DE 91 R.Ayers.

		1	2	3	4	OT	TOTAL
VISITOR	Denver Broncos	7	10	3	7	_	27
HOME	Tampa Bay Buccaneers	7	0	0	0	_	7

FIELD	GOALS	(made	( )	&	missed)	

B. McManus (38) (24)

Team	Qtr	Clock Time	PLAY DESCRIPTION (Extra Point) (Drive Info)	SC( Visitor	ORE Home
BRONCOS	1	13:26	D. Thomas 11 yd. pass from T. Siemian (B. McManus kick) (1-11, 0:05)	7	0
BUCCANEERS	1	6:40	J. Winston 7 yd. run (R. Aguayo kick) (13-75, 6:46)	7	7
BRONCOS	2	12:14	C. Anderson 1 yd. run (B. McManus kick) (2-27, 0:56)	14	7
BRONCOS	2	0:05	B. McManus 38 yd. Field Goal (9-47, 1:14)	17	7
BRONCOS	3	7:03	B. McManus 24 yd. Field Goal (16-69, 7:57)	20	7
BRONCOS	4	8:55	E. Sanders 5 yd. pass from P. Lynch (B. McManus kick) (9-80, 4:39)	27	7

											( Say										
							ı	FIN <i>F</i>	AL IN	DIVID	UAL STATIST	ICS									
			D	enve	r Bror	icos								Tan	npa Ba	ay Buc	cane	ers			
RUSHING			ATT		YDS	Α	VG		LG	TD	RUSHING			ATT	,	YDS	AV	G	L	G	TI
C. Anderson			19		49		2.6		12	1	C. Sims			15		28	1.	.9		6	
D. Booker			7		30		4.3		11	0	J. Rodgers			6		25	4	.2	1	2	
K. Bibbs			3		14		4.7		9	0	J. Winston			5		19	3	.8		8	
P. Lynch			3		-4	-	1.3		-1	0											
TOTAL			32		89	:	2.8		12	1	TOTAL			26		72	2.	.8	1	2	
						TKD/										TH	<b>(D</b> /				
PASSING		ATT	CMP	YD			TD	LG	IN	Rtg.	PASSING	А	TT	CMP	YD		/D	TD	LG	IN	Rtg
P. Lynch		24	14	17	0	1/0	1	31	0	94.1	J. Winston		35	17	17			0	25	2	40.
T. Siemian		7	5	6		3/20	1	19	0	141.7											
TOTAL		31	19	23		/20	2	31	0	106.7	TOTAL		35	17	17	9 5/3	36	0	25	2	40.
DACC DECEMBE				NI NI		/DC	01/	^	1.0	TD	DACC DECENTION	n				10	vne		AVC	10	_
PASS RECEIVING				N		/DS	AV		LG	TD	PASS RECEIVING	u			ľ	10	YDS		AVG	LG	Т
E. Sanders					8	88	11.		18	1	C. Brate					5	67		13.4	19	
D. Thomas					6 2	94	15.		31 21	1	M. Evans					5 3	59		11.8	25	
J. Norwood					1	25	12.			0	V. Jackson					2	38 7		12.7 3.5	18	
J. Heuerman J. Taylor					1	19 9	19.		19 9	0	C. Sims A. Humphries					1	4		3.5 4.0	9	
C. Anderson					1	3	9. 3.		3	0						1	4		4.0	4	
TOTAL						238	12.		31	2	J. Rodgers TOTAL					17	179		10.5	25	
								J									113		10.5		
INTERCEPTIONS				NO	YD		AVG		LG	TD	INTERCEPTIONS				NO	YDS		AVG		LG	Т
A. Talib				2	4		20.0		25	0											
TOTAL				2	4	0	20.0		25	0	TOTAL				0	0		0.0		_	
PUNTING		NO	YI	os	AVG	NI	T	TB	IN20	LG	PUNTING		NO		YDS	AVG		NET	TB	IN20	L
R. Dixon		7	3	30	47.1	41	.9	0	5	57	B. Anger		7		326	46.6	4	42.0	1	3	5
TOTAL		5	3	30	47.1	41	.9	0	5	57	TOTAL		7		326	46.6	4	12.0	1	3	5
PUNT RETURNS				NO	YDS	AVG		FC	LG	TD	PUNT RETURNS				NO	YDS	Δ	VG	FC	LG	Т
J. Norwood				2	12	6.0		1	2	0	A. Humphries				3	37		2.3	2	15	
[TOUCHBACK]				1	0	0.0		0	_	0	[DOWNED]				2	0		0.0	0	_	
RETURNS				2	12	6.0		4	12	0	TOTAL				3	37		2.3	2	15	
KICKOFF RETURN	IS			NO	YDS	AVG		FC	LG	TD	KICKOFF RETUR	INS			NO	YDS		VG	FC	LG	
[TOUCHBACK]				2	0	0.0	1	0	_	0	R. Smith				2	27		3.5	0	16	
DETUDNE				2	0	0.0				0	[TOUCHBACK]				4 <b>2</b>	0 <b>27</b>		0.0 <b>3.5</b>	0 <b>0</b>	16	
RETURNS				3	U	U.U	1	0		U	RETURNS				2	21	16	3.5	U	10	i
Denver Broncos			0wn				Opp.			Out	Tampa Bay Buco	caneers		Own				Орр.			0ι
FUMBLES F	um	Lost	Rec.	Yds	TD	FF	Rec.	Yds	TD	Bnds	FUMBLES	Fum	Lost	Rec.	Yds	TD	FF	Rec.	Yds	TD:	Bnd
T. Ward	0	0	0	0	0	1	0	0	0	0	J. Winston	1	0	1	-16	0	0	0	0	0	
B. Winn	0	0	0	0	0	0	1	4	0	0	C. Sims	1	1	0	0	0	0	0	0	0	
TOTAL	0	0	0	0	0	1	1	4	0	0	TOTAL	1	1	1	-16	0	0	0	0	0	
								F	INAL	TEAN	STATISTICS										
							BRON	cos	BUCCA	NEERS							E	BRON	COS E	BUCCAN	NEER
TOTAL FIRST DO	1WC	VS						22		15	FGs - PATs Ha		ed						0-0		0-
By Rushing By Passing								4 14		3 9	Net Punting Av TOTAL RETUR	erage N ∨ΔRI	ΔGF	(Not	Includir	na Kicko	ffe)		41.9 52		42. 3
By Penalty								4		3	No. and Yar				iiioiuuii	ig itioko	113)	:	2-12		3-3
THIRD DOWN E							3-13-			6-31%	No. and Yar								0-0		2-2
FOURTH DOWN FOTAL NET YAR		ICIEN	CY				0-0	-0% 307	0	-1-0% 215	No. and Yar PENALTIES Nu				turns				2-40 9-88		0- 9-6
Total Offensive		avs (ir	nc. time	s thro	wn pas	sina)		67		66	FUMBLES Num								0-0		2.
Average gain p	per (	offens			F-1.0	3/		4.6		3.3	TOUCHDOWNS								3		
NET YARDS RUS								89		72 26	Rushing								1		
Total Rushing Average gain			n nlav					32 2.8		26 2.8	Passing EXTRA POINTS	Made	-Atter	nnts					2 3-3		1-
Tackles for a l				yards				3-5		2-6	Kicking Mad			iihro					3-3		1.
NET YARDS PAS	SSIN	IG		•				218		143	FIELD GOALS I	Made-A	ttem	ots					2-2		0-
Times thrown Gross yards p			ost atter	npting	to pas	S		4-20 238		5-36 179	RED ZONE EFF							3-4-1 1-2-		1-1-	100° -0-0°
Gross yards p PASS ATTEMPT			ETION:	S-HAD	INTER	CEPTFI	31-		3!	179 5-17-2	GOAL TO GO E SAFETIES	TIVIE	NO Y					1-2-	0	U-	0-0
Avg gain per p	oass	play	(inc.# t	hrown	passin			6.2	30	3.6	FINAL SCORE								27		
KICKOFFS Number				Touchl	backs			4-4		2-2-2	TIME OF POSS	ESSI01	V					3	1:24		28:3
PUNTS Number Had Blocked	alla	Avera	aye				/-	47.1 0		7-46.6 0											

	- 1	INAL IEAR	II STATISTICS		
	BRONCOS	BUCCANEERS		BRONCOS	В
TOTAL FIRST DOWNS	22	15	FGs - PATs Had Blocked	0-0	
By Rushing	4	3	Net Punting Average	41.9	
By Passing	14	9	TOTAL RETURN YARDAGE (Not Including Kickoffs)	52	
By Penalty	4	3	No. and Yards Punt Returns	2-12	
	3-13-23%	5-16-31%	No. and Yards Kickoff Returns	0-0	
FOURTH DOWN EFFICIENCY	0-0-0%	0-1-0%	No. and Yards Interception Returns	2-40	
TOTAL NET YARDS	307	215	PENALTIES Number and Yards	9-88	
Total Offensive Plays (inc. times thrown passing)	67	66	FUMBLES Number and Lost	0-0	
Average gain per offensive play	4.6	3.3	TOUCHDOWNS	3	
NET YARDS RUSHING	89	72	Rushing	1	
Total Rushing Plays	32	26	Passing	2	
Average gain per rushing play	2.8	2.8	EXTRA POINTS Made-Attempts	3-3	
Tackles for a loss-number and yards	3-5	2-6	Kicking Made-Attempts	3-3	
NET YARDS PASSING	218	143	FIELD GOALS Made-Attempts	2-2	
Times thrown - yards lost attempting to pass	4-20	5-36	RED ZONE EFFICIENCY	3-4-75%	
Gross yards passing	238	179	GOAL TO GO EFFICIENCY	1-2-50%	
PASS ATTEMPTS-COMPLETIONS-HAD INTERCEPTED		35-17-2	SAFETIES	0	
Avg gain per pass play (inc.# thrown passing)	6.2	3.6	FINAL SCORE	27	
KICKOFFS Number-In End Zone-Touchbacks	6-4-4	2-2-2	TIME OF POSSESSION	31:24	
PUNTS Number and Average	7-47.1	7-46.6			
Had Blocked	0	0	The state of the s		

					В	RONG	OS E	EFEN	ISIVE STATI	STICS							
							(1	Press B	ox Totals)								
PLAYER	UT	Α	TT	S-YDS	I-YDS	PD	FF	FR	PLAYER	UT	Α	TT	S-YDS	I-YDS	PD	FF	FR
D. Wolfe	5	1	6	2.5-16	0-0	0	0	0	S. Williams	2	0	2	1-7	0-0	0	0	0
B. Marshall	5	1	6	0-0	0-0	0	0	0	J. Crick	2	0	2	0.5-4.5	0-0	0	0	0
S. Barrett	4	2	6	0.5-4.5	0-0	1	0	0	S. Ray	2	0	2	0-0	0-0	0	0	0
C. Harris Jr.	4	0	4	0-0	0-0	0	0	0	C. Nelson	2	0	2	0-0	0-0	0	0	0
D. Stewart	4	0	4	0-0	0-0	0	0	0	B. Roby	2	0	2	0-0	0-0	0	0	0
T. Ward	3	1	4	0-0	0-0	1	1	0	B. Winn	0	1	1	0-0	0-0	0	0	1
A. Talib	3	0	3	0-0	2-40	2	0	0	D. Watson	0	1	1	0-0	0-0	0	0	0
T. Davis	2	1	3	0-0	0-0	1	0	0	A. Gotsis	0	1	1	0-0	0-0	0	0	0
V. Miller	1	2	3	0.5-4	0-0	0	0	0	TEAM TOTALS	41	11	52	5-36	2-40	5	1	1





# Atlanta 23, Denver 16

Sunday, Oct. 9, 2016 • 2:05 p.m. MDT • Sports Authority Field at Mile High • Denver

**WEATHER:** Mostly Cloudy, 72°, Wind SE 5 mph • **TIME:** 2:58 • **ATTENDANCE:** 76,802

The Denver Broncos were handed their first loss of the season after dropping a 23-16 decision to the Atlanta Falcons in front of 76,802 fans at Sports Authority Field at Mile High.

The Falcons controlled the tempo of the game the entire way through and didn't trail at any point during the day. Atlanta running backs Tevin Coleman (163) and Devonta Freeman (123 yds.) combined for 286 of the Falcons' 372 total yards to keep Denver's defense off balance.

Atlanta made life difficult for Broncos quarterback Paxton Lynch, sacking the rookie six times in his first NFL start. Lynch finished the game completing 23-of-35 passes (65.7%) for 223 yards with one touchdown and one interception (81.0 rtg.).

The Falcons jumped out to an early 7-0 lead after Freeman capped a 9-play, 75-yard drive with a 1-yard touchdown run.

The visitors would tack on an additional three points to take a 10-0 lead after kicker Matt Bryant hit a 46-yard field goal—his first of three on the game—on the Falcons' second offensive possession of the game.

Denver got on the board early in the second quarter with a 35-yard field goal from kicker Brandon McManus to cut Atlanta's lead to 10-3. Lynch moved the team downfield on the 10-play, 40-yard drive that was set up by a 17-yard punt return from wide receiver Jordan Norwood.

With less than two minutes remaining in the first half, the Falcons tacked on a 33-yard field goal after a 17-play, 77-yard drive to take a 13-3 lead into the locker room.

On the Broncos' second possession of the third quarter, Atlanta forced the first takeaway of the game. With Denver backed up against its own goal line, Atlanta safety Ricardo Allen tracked down a deep pass from Lynch and intercepted it at the Denver 42-yard line.

The Falcons capitalized off the takeaway, as quarterback Matt Ryan hit Coleman across the middle for a 31-yard touchdown pass, extending Atlanta's lead 20-3.

Safety T.J. Ward sparked Denver on the final play of the third quarter forcing and recovering a fumble at midfield. The Broncos turned the takeaway into a 46-yard field goal from McManus.

The Falcons responded with a 25-yard field goal to put them up by three scores, 23-6.

Lynch and the Broncos rallied late, finding the end zone for the first time with wide receiver Demaryius Thomas' 3-yard touchdown catch with 2:38 remaining.

After a fourth-down stop, the Broncos pulled within 23-16 off a 45-yard field goal.

A failed onside kick attempt with 13 seconds remaining gave Atlanta possession and ended Denver's win streak.

#### OFFICIALS:

Referee — Terry McAulay (77); Umpire — Undrey Wash (96); Head Linesman — Jerry Bergman (91); Line Judge — Tom Stephan (68); Side Judge — Jonah Monroe (120); Field Judge — James Coleman (95); Back Judge — Rich Martinez (39); Replay — Earnie Frantz

### **DENVER BRONCOS**

OFFE	NCE		DEFEN	ICE -	
UIIL	NOL		DLILIN	IOL	
WR	88	D. Thomas	DE	95	D. Wolfe
LT	73	R. Okung	NT	92	S. Williams
G	76	M. Garcia	DE	93	J. Crick
C	61	M. Paradis	SLB	58	V. Miller
RG	79	M. Schofield	WLB	56	S. Ray
RT	74	T. Sambrailo	ILB	54	B. Marshall
TE	86	J. Phillips	ILB	51	T. Davis
WR	10	E. Sanders	LCB	21	A. Talib
RB	22	C. Anderson	RCB	25	C. Harris Jr.
QB	12	P. Lynch	SS	43	T. Ward
FB	32	A. Janovich	FS	26	D. Stewart

BRONCOS SUBSTITUTIONS: K 8 B.McManus, P 9 R.Dixon, WR 11 J.Norwood, WR 14 C.Latimer, WR 16 B.Fowler, RB 23 D.Booker, CB 29 B.Roby, S 33 S.Keo, S 34 W.Parks, RB 35 K.Bibbs, CB 37 L.Doss, LS 42 C.Kreiter, O.LB 48 S.Barrett, ILB 50 Z.Anderson, ILB 52 C.Nelson, OLB 57 D.Watson, OL 77 D.Weems, TE 82 J.Heuerman, WR 87 J.Taylor, DE 97 B.Winn, NT 98 D.Kilgo, DE 99 A.Gotsis. DID NOT PLAY: QB 4 A.Davis, C 53 J.Ferentz. INACTIVE: QB 13 T.Siemian, S 31 J.Simmons, CB 36 K.Webster, G 60 C.McGovern, T 71 D.Stephenson, TE 85 V.Green, OLB 94 D.Ware.

# **ATLANTA FALCONS**

OFFE	NSE		DEFEN	ISE-	
				-	
WR	11	J. Jones	DE	50	B. Reed
LT	70	J. Matthews	DT	77	R. Hageman
LG	67	A. Levitre	DT	97	G. Jarrett
C	51	A. Mack	DE	94	T. Jackson
RG	65	C. Chester	LB	44	V. Beasley
RT	73	R. Schraeder	LB	53	L. Reynolds
TE	83	J. Tamme	LB	36	K. Ishmael
WR	12	M. Sanu	CB	23	R. Alford
QB	2	M. Ryan	CB	21	D. Trufant
RB	24	D. Freeman	S	37	R. Allen
FB	42	P. DiMarco	S	22	K. Neal

FALCONS SUBSTITUTIONS: K 3 M.Bryant, P 5 M.Bosher, WR 14 E.Weems, WR 16 J.Hardy, WR 18 T.Gabriel, WR 19 A.Robinson, RB 26 T.Coleman, S 27 R.Therezie, CB 29 C.Goodwin, CB 34 B.Poole, S B D.Goldson, LB 41 P.Wheeler, LS 47 J.Harris, LB 54 A.Hawk, G/DT 63 B.Garland, T 76 T.Compton, TE 80 L.Toilolo, TE 81 A.Hooper, DE 90 D.Shelby, DT 91 C.Upshaw, DE 93 D.Freeney, DT 95 J.Babineaux, DE 99 A.Clayborn. DID NOT PLAY: QB 8 M.Schaub. INACTIVE: DB 32 J.Collins, LB 45 D.Jones, LB 55 P.Worrilow, LB 59 D.Campbell, G 68 M.Person, G 71 W.Schweitzer, TE 82 J.Perkins.

			1	2	3	4	OT.	TOTAL	FIELD GOALS (made ( ) & missed)
VISITOR HOME	Atlanta Fa Denver B		10 0	3 3	7 0	3 13	_	23 16	M. Bryant (46) (33) (25) B. McManus (35) (46) (45)
Team	Qtr	Clock Time	PLAY DE	SCRIPTIO	N (Extra P	oint) (Driv	re Info)		SCORE Visitor Home

Team	Qtr	Time	PLAY DESCRIPTION (Extra Point) (Drive Info)	Visitor	Home
FALCONS	1	11:18	D. Freeman 1 yd. run (M. Bryant kick) (9-75, 3:42)	7	0
FALCONS	1	4:23	M. Bryant46 yd. Field Goal (8-44, 4:23)	10	0
BRONCOS	2	11:39	B. McManus 35 yd. Field Goal (10-40, 3:54)	10	3
FALCONS	2	1:48	M. Bryant 33 yd. Field Goal (17-77, 7:00)	13	3
FALCONS	3	7:53	T. Coleman 31 yd. pass from M. Ryan (M. Bryant kick) (3-42, 2:01)	20	3
BRONCOS	4	11:01	B. McManus 46 yd. Field Goal (8-22, 3:59)	20	6
FALCONS	4	8:20	M. Bryant 25 yd. Field Goal (6-68, 2:41)	23	6
BRONCOS	4	2:38	D. Thomas 3 yd. pass from P. Lynch (B. McManus kick) (16-78, 5:42)	23	13
BRONCOS	4	0:14	B. McManus 45 yd. Field Goal (7-44, 1:42)	23	16



								FINIA	L INI	ומועות	IAL CTATICTICS	0								
			Δ	\tlanf	ta Fal	leons		FINA	AL IN	טועוענ	IAL STATISTIC	8		Denve	r Bror	2021				
						100113	****				DUGUNG									_
RUSHING			ATT		YDS		AVG		LG	TD	RUSHING		ATT		DS	AV		LG		Т
D. Freeman			23		88		3.8		15	1	C. Anderson		11		41	3.		10		
T. Coleman			6		31		5.2		16	0	D. Booker		6		23	3.		8		
M. Ryan			3		3		1.0		2	0	P. Lynch		6		18	3.		6		
											A. Janovich		1		2	2.	.0	2	2	
TOTAL			32		122		3.8		16	1	TOTAL		24		84	3.	.5	10	)	
						TKD/										KD/				_
PASSING	1	ATT	CMP	YD		YD	TD	LG	IN	Rtg.	PASSING	ATT	CMP				TD	LG	IN	Rt
M. Ryan		28	15	26	67	2/17	1	49	0	98.4	P. Lynch	35	23			40	1	26	1	81
TOTAL		28	15	26	67	2/17	1	49	0	98.4	TOTAL	35	23	223	6/	40	1	26	1	81
ASS RECEIVING				N	١0	YDS	А	VG	LG	TD	PASS RECEIVING			N	0	YDS		AVG	LG	1
. Coleman				-	4	132		3.0	49	1	E. Sanders				7	80		11.4	26	
M. Sanu					3	43		4.3	22	0	D. Thomas				5	49		9.8	14	
). Freeman					3	35		1.7	14	0	D. Booker				4	36		9.0	11	
J. Jones					2	29	1	4.5	20	0	C. Anderson				3	21		7.0	9	
A. Hooper					1	14	1-	4.0	14	0	J. Norwood				2	24		12.0	17	
P. DiMarco					1	13	1	3.0	13	0	B. Fowler				2	13		6.5	7	
. Tamme					1	1		1.0	1	0										
OTAL					15	267		7.8	49	1	TOTAL			2	3	223		9.7	26	
NTERCEPTIONS				NO		DS	AVG		LG	TD	INTERCEPTIONS			NO	YDS		AVG		LG	-
R. Allen FOTAL				1		0 <b>0</b>	0.0 <b>0.0</b>		0 <b>0</b>	0 <b>0</b>	TOTAL			0	0		0.0		_	
PUNTING		NO	YI	DS .	AVG		NET	ТВ	IN20	LG	PUNTING	N	10	YDS	AVG		NET	ТВ	IN20	
M. Bosher		3		85	61.7		6.0	0	1	68	R. Dixon		6	290	48.3		43.8	1	2	
OTAL		3	1	85	61.7	7 5	6.0	0	1	68	TOTAL		6	290	48.3	4	13.8	1	2	
UNT RETURNS				NO	YDS	A۱	/G	FC	LG	TD	PUNT RETURNS			NO	YDS	A <sup>1</sup>	VG	FC	LG	
. Weems				1	7		.0	3	7	0	J. Norwood			1	17		7.0	1	17	
DOWNED]				1	0		.0	0		0				1	0		0.0	0	17	
-											[DOWNED]			'	U	(	0.0	U	_	
[TOUCHBACK]				1	0		.0	0	_	0										
RETURNS				1	7	7	.0	3	7	0	TOTAL			1	17	17	7.0	1	17	
CICKOFF RETURN	ıs			NO	YDS	A۱	IG.	FC	LG	TD	KICKOFF RETURNS			NO	YDS	Δ	VG	FC	LG	1
E. Weems				1	17	17		0	17	0	C. Latimer			3	65		1.7	0	23	
									17										23	
[TOUCHBACK]				2	0		.0	0	_	0	[TOUCHBACK]			3	0		0.0	0	_	
RETURNS				1	17	17	.0	0	17	0	RETURNS			3	65	21	1.7	0	23	
											HETUNNO									
Itlanta Falcons			Own				Onn			Out			Own				Onn			
	um	Loct	Own Boo	Vde	TD		Opp.		TD	Out	Denver Broncos	um Lo	Own			EE	Opp.	Vde	TD	
UMBLES F		Lost	Rec.	Yds	TD	FF	Rec.	Yds	TD	Bnds	Denver Broncos FUMBLES F		st Rec.	Yds	TD	FF	Rec.	Yds		
FUMBLES F M. Sanu	1	1	Rec.	0	0	0	Rec.	Yds 0	0	Bnds 0	Denver Broncos FUMBLES FI	2	st Rec.	Yds 0	<b>TD</b> 0	0	Rec.	0	0	
FUMBLES F M. Sanu			Rec.				Rec.	Yds		Bnds	Denver Broncos FUMBLES F	2	st Rec.	Yds 0	TD		Rec.			
FUMBLES F M. Sanu /. Beasley	1	1	Rec.	0	0	0	Rec.	Yds 0	0	Bnds 0	Denver Broncos FUMBLES FI	2	st Rec.	<b>Yds</b> 0 0	<b>TD</b> 0	0	Rec.	0	0	
FUMBLES F M. Sanu /. Beasley	1 0	1 0	<b>Rec.</b> 0 0	0	0	0 2	<b>Rec</b> . 0	<b>Yds</b> 0 0	0	<b>Bnds</b> 0 0	Denver Broncos FUMBLES For Every Property of the Control of the Co	2 1 0	st Rec. 0 1 0 1 0 1	<b>Yds</b> 0 0 0	<b>TD</b> 0 0 0	0 0	<b>Rec.</b> 0 0	0 0	0 0 0	
FUMBLES F M. Sanu /. Beasley K. Neal	1 0 0	1 0 0	Rec. 0 0	0 0	0 0 0	0 2 1	0 0 0	Yds 0 0	0	<b>Bnds</b> 0 0 0	Denver Broncos FUMBLES F. P. Lynch E. Sanders D. Booker T. Ward	2 1 0	st Rec. 0 1 0 1 0 1 0 1 0 0	Yds 0 0 0 0	<b>TD</b> 0 0	0 0 0 1	Rec. 0 0 0	0 0 0	0 0 0	
Atlanta Falcons FUMBLES F M. Sanu J. Beasley K. Neal	1 0	1 0	<b>Rec.</b> 0 0	0	0	0 2	<b>Rec</b> . 0	Yds 0 0 0	0 0 0	Bnds 0 0 0	Denver Broncos FUMBLES Fo P. Lynch E. Sanders D. Booker T. Ward	2 1 0 0	st Rec. 0 1 0 1 0 1 0 1 0 0	Yds 0 0 0 0	<b>TD</b> 0 0 0 0	0 0 0	Rec. 0 0	0 0	0 0 0	Bno
FUMBLES F M. Sanu /. Beasley K. Neal	1 0 0	1 0 0	Rec. 0 0	0 0	0 0 0	0 2 1	Rec. 0 0 0 0 0	Yds 0 0 0	0 0 0 0	Bnds 0 0 0 0 <b>TEAM</b>	Denver Broncos FUMBLES F. P. Lynch E. Sanders D. Booker T. Ward	2 1 0 0	st Rec. 0 1 0 1 0 1 0 1 0 0	Yds 0 0 0 0	<b>TD</b> 0 0 0 0	0 0 0 1 <b>1</b>	Rec. 0 0 0 1 1	0 0 0 0 0	0 0 0 0 <b>0</b>	Bni
FUMBLES F M. Sanu J. Beasley K. Neal	1 0 0	1 0 0	Rec. 0 0	0 0	0 0 0	0 2 1	Rec. 0 0 0 0 0	Yds 0 0 0 0 <b>0</b> F	0 0 0 0	Bnds 0 0 0 0 <b>D</b> TEAM	Denver Broncos FUMBLES F. P. Lynch E. Sanders D. Booker T. Ward TOTAL STATISTICS	2 1 0 0 3	st Rec. 0 1 0 1 0 1 0 1 0 0	Yds 0 0 0 0	<b>TD</b> 0 0 0 0	0 0 0 1 <b>1</b>	Rec. 0 0 1 1	0 0 0 0 0	0 0 0	Bn
FUMBLES F VI. Sanu /. Beasley (. Neal  TOTAL	1 0 0	1 0 0	Rec. 0 0	0 0	0 0 0	0 2 1	Rec. 0 0 0 0 0	Yds 0 0 0 0 <b>o</b> <b>cons</b>	0 0 0 0	Bnds 0 0 0 0 <b>TEAM</b> NCOS	Denver Broncos FUMBLES P. Lynch E. Sanders D. Booker T. Ward TOTAL  STATISTICS  FGs - PATS Had B	2 1 0 0 3	st Rec. 0 1 0 1 0 1 0 1 0 0	Yds 0 0 0 0	<b>TD</b> 0 0 0 0	0 0 0 1 <b>1</b>	Rec. 0 0 0 1 1	0 0 0 0 0	0 0 0 0 <b>0</b>	Bm NC(
FUMBLES F M. Sanu /. Beasley C. Neal  OTAL  FOTAL FIRST DO By Rushing	1 0 0	1 0 0	Rec. 0 0	0 0	0 0 0	0 2 1	Rec. 0 0 0 0 0	Yds 0 0 0 0 <b>o</b> F CONS 19 8	0 0 0 0	8nds 0 0 0 0 <b>TEAM</b> NCOS	Denver Broncos FUMBLES F. P. Lynch E. Sanders D. Booker T. Ward TOTAL  STATISTICS  FGS - PATS Had B Net Punting Avera	2 1 0 0 3 3 8locked	st Rec. 0 1 0 1 0 1 0 0 0 3	Yds	TD 0 0 0 0 0 0 0	0 0 0 1 1	Rec. 0 0 0 1 1	0 0 0 0 0 0 0 0 0 0 0 0 0 0 0	0 0 0 0 <b>0</b>	NC(
FUMBLES F  J. Sanu  J. Beasley  L. Neal  OTAL  OTAL  OTAL  OTAL FIRST DI  By Rushing By Passing	1 0 0	1 0 0	Rec. 0 0	0 0	0 0 0	0 2 1	Rec. 0 0 0 0 0	Yds 0 0 0 0 <b>0</b> <b>F</b> <b>CONS</b> 19 8 10	0 0 0 0	Bnds 0 0 0 0 0 TEAM NCOS 18 5 10	Denver Broncos FUMBLES P. Lynch E. Sanders D. Booker T. Ward TOTAL  STATISTICS  FGS - PATS Had B Net Punting Avera TOTAL RETURN Y	2 1 0 0 3 3 Blocked	st Rec. 0 1 0 1 0 1 0 0 0 3	Yds	TD 0 0 0 0 0 0 0	0 0 0 1 1	Rec. 0 0 0 1 1 1	0 0 0 0 0 0 0 0 0 0 0 0 0 0 0 0 0 0 0	0 0 0 0 <b>0</b>	NC (43
UMBLES F  1. Sanu 1. Beasley 1. Neal  OTAL  OTAL FIRST DO BY Rushing BY Passing BY Penalty	1 0 0 1	1 0 0 <b>1</b>	Rec. 0 0 0 0	0 0	0 0 0	0 2 1	Rec. 0 0 0 0	Yds 0 0 0 0 <b>0</b> <b>ECONS</b> 19 8 10 1	0 0 0 <b>0</b> INAL BRO	Bnds 0 0 0 0 <b>TEAM</b> NCOS 18 5 10 3	Denver Broncos FUMBLES P. Lynch E. Sanders D. Booker T. Ward TOTAL  STATISTICS  FGS - PATS Had B Net Punting Averer TOTAL RETURN N NO. and Yards	2 1 0 0 3 Blocked age YARDAG Punt Re	st Rec. 0 1 0 1 0 0 0 3	Yds 0 0 0 0 0	TD 0 0 0 0 0 0 0	0 0 0 1 1	Rec. 0 0 1 1 1	0 0 0 0 0 0 0 0 0 0 0 0 0 0 0 0 0 0 0	0 0 0 0 <b>0</b>	NC (4:
UMBLES F 1. Sanu . Beasley . Neal  OTAL  OTAL FIRST DI By Rushing By Passing By Penalty HIRD DOWN E	1 0 0 1	1 0 0 1	Rec. 0 0 0	0 0	0 0 0	0 2 1	Rec. 0 0 0 0 0 FAL 2-12	Yds 0 0 0 0 F CONS 19 8 10 1 1-17%	0 0 0 0 INAL BRO	Bnds 0 0 0 0 <b>TEAM</b> NCOS 18 5 10 3 3-25%	Denver Broncos FUMBLES F. P. Lynch E. Sanders D. Booker T. Ward TOTAL  STATISTICS  FGS - PATS Had B Net Punting Avera TOTAL RETURN V No. and Yards No. and Yards	2 1 0 0 3 8locked age YARDAG Punt Re Kickoff	st Rec. 0 1 0 1 0 0 0 3  E (Not turns Returns	Yds 0 0 0 0 0	TD 0 0 0 0 0 0 0	0 0 0 1 1	Rec. 0 0 1 1 1 FALCO	0 0 0 0 0 0 0 0 0 0 0 0 0 0 0 0 0 0 0	0 0 0 0 <b>0</b>	1- 1- 3-
UMBLES F 1. Sanu Beasley Neal OTAL OTAL OTAL OTAL By Rushing By Passing By Penalty HIRD DOWN E OURTH DOWN E	1 0 0 1	1 0 0 1	Rec. 0 0 0	0 0	0 0 0	0 2 1	Rec. 0 0 0 0 0 FAL 2-12	Yds 0 0 0 0 F CONS 19 8 10 1 1-17% 8-67%	0 0 0 0 INAL BRO	Bnds 0 0 0 0 TEAM NCOS 18 5 10 3 3-25% 100%	Denver Broncos FUMBLES F. P. Lynch E. Sanders D. Booker T. Ward TOTAL  STATISTICS  FGS - PATS Had B Net Punting Avera TOTAL RETURN N No. and Yards No. and Yards No. and Yards	2 1 0 0 3 Blocked age YARDAG Punt Re Kickoff Intercep	st Rec. 0 1 0 1 0 0 0 3  E (Not turns Returns	Yds 0 0 0 0 0	TD 0 0 0 0 0 0 0	0 0 0 1 1	Rec. 0 0 0 1 1 1 5 5 5 1	0 0 0 0 0 0 0 0 0 0 0 0 0 0 0 0 0 0 0	0 0 0 0 <b>0</b>	1- 3-
UMBLES F  1. Sanu Beasley Neal  OTAL FIRST D  By Rushing By Passing By Penalty HIRD DOWN E  OURTH DOWN OTAL NET YAR	1 0 0 T	1 0 0 1 1 IENC'ICIEN	Rec. 0 0 0 0	0 0 0	0 0 0	0 2 1 <b>3</b>	Rec. 0 0 0 0 0 FAL 2-12	Yds 0 0 0 0 F CONS 19 8 10 1 1-17% 3-67% 372	0 0 0 0 INAL BRO	Bnds 0 0 0 0 TEAM NCOS 18 5 10 3 3-25% 100% 267	Denver Broncos FUMBLES P. Lynch E. Sanders D. Booker T. Ward TOTAL  STATISTICS  FGS - PATS Had B Net Punting Averer TOTAL RETURN N NO. and Yards No. and Yards No. and Yards PENALTIES Numb	2 1 0 0 3 3 Blocked age YARDAG Punt Re Kickoff Intercepoer and	st Rec. 0 1 0 1 0 0 0 3  E (Not turns Returns tion Retyards	Yds 0 0 0 0 0	TD 0 0 0 0 0 0 0	0 0 0 1 1	Rec. 0 0 0 1 1 1 5 5 1 7	0 0 0 0 0 0 0 0 0 0 0 0-0 66.0 7 1-7 -17 1-0	0 0 0 0 <b>0</b>	1- 3- (8-
UMBLES F 1. Sanu Beasley Neal OTAL OTAL OTAL OTAL OTAL OTAL OTAL OTAL	1 0 0 1 1 FFIC EFF RDS e Pla	1 0 0 1 1 ISS	Rec. 0 0 0 0	0 0 0 0	0 0 0	0 2 1 <b>3</b>	Rec. 0 0 0 0 0 FAL 2-12	Yds 0 0 0 0 F CONS 19 8 10 1 1-17% 3-67% 372 62	0 0 0 0 INAL BRO	Bnds 0 0 0 0 TEAM NCOS 18 5 10 3 3-25% 100% 267 65	Denver Broncos FUMBLES F. P. Lynch E. Sanders D. Booker T. Ward TOTAL  STATISTICS  FGS - PATS Had B Net Punting Avera TOTAL RETURN V No. and Yards No. and Yards No. and Yards PENALTIES Numb FUMBLES Numbe	2 1 0 0 3 3 Blocked age YARDAG Punt Re Kickoff Intercepoer and	st Rec. 0 1 0 1 0 0 0 3  E (Not turns Returns tion Retyards	Yds 0 0 0 0 0	TD 0 0 0 0 0 0 0	0 0 0 1 1	Rec. 0 0 0 1 1 1 5 5 1 7	0 0 0 0 0 0 0 0-0 66.0 7 1-7 -17 1-0 -78 1-1	0 0 0 0 <b>0</b>	1- 3- (8-
UMBLES F 1. Sanu Beasley Neal OTAL OTAL OTAL OTAL OTAL OTAL OTAL OTAL	1 0 0 1 1 FFIC EFF RDS e Pla	1 0 0 1 1 1 IENC' ICIEN Ays (in offense)	Rec. 0 0 0 0	0 0 0 0	0 0 0	0 2 1 <b>3</b>	Rec. 0 0 0 0 0 FAL 2-12	Yds 0 0 0 0 CONS 19 8 10 1 2-17% 3-67% 62 6.0	0 0 0 0 INAL BRO	Bnds 0 0 0 0 TEAM NCOS 18 5 10 3 3-25% 100% 267 65 4.1	Denver Broncos FUMBLES F. P. Lynch E. Sanders D. Booker T. Ward TOTAL  STATISTICS  FGS - PATS Had B Net Punting Avera TOTAL RETURN V No. and Yards No. and Yards PENALTIES Numb TUMBLES Numbe TOUCHDOWNS	2 1 0 0 3 3 Blocked age YARDAG Punt Re Kickoff Intercepoer and	st Rec. 0 1 0 1 0 0 0 3  E (Not turns Returns tion Retyards	Yds 0 0 0 0 0	TD 0 0 0 0 0 0 0	0 0 0 1 1	Rec. 0 0 0 1 1 1 5 5 1 7	0 0 0 0 0 0 0 0 0 0 0 0 0 0 0 0 0 0 0	0 0 0 0 <b>0</b>	1- 3- (8-
UMBLES F 1. Sanu Beasley Neal OTAL FIRST DO BY Rushing BY Passing BY Penalty HIRD DOWN E OURTH DOWN OTAL NET YAR Total Offensiv Average gain   ET YARDS RU:	1 0 0 1 1 FFIC EFF RDS e Pla per coshin	1 0 0 1 1 IENC' ICIEN IS SIGNED IN ICIEN I	Rec. 0 0 0 0	0 0 0 0	0 0 0	0 2 1 <b>3</b>	Rec. 0 0 0 0 0 FAL 2-12	Yds 0 0 0 0 0 0 FF  CONS 19 8 10 1 12-17% 372 62 6.0 122	0 0 0 0 INAL BRO	Bnds 0 0 0 0 TEAM NCOS 18 5 10 3 3-25% 100% 267 65 4.1 84	Denver Broncos FUMBLES P. Lynch E. Sanders D. Booker T. Ward TOTAL  STATISTICS  FGS - PATS Had B Net Punting Avera TOTAL RETURN V No. and Yards No. and Yards No. and Yards PENALTIES Numbe TUUCHDOWNS Rushing	2 1 0 0 3 3 Blocked age YARDAG Punt Re Kickoff Intercepoer and	st Rec. 0 1 0 1 0 0 0 3  E (Not turns Returns tion Retyards	Yds 0 0 0 0 0	TD 0 0 0 0 0 0 0	0 0 0 1 1	Rec. 0 0 0 1 1 1 5 5 1 7	0 0 0 0 0 0 0 0 0 0 0 0 0 0 0 0 0 0 0	0 0 0 0 <b>0</b>	1- 3- (8-
UMBLES F 1. Sanu Beasley Neal OTAL OTAL OTAL OTAL OTAL OTAL OTAL OTAL	1 0 0 1 1 FFIC EFF RDS e Pla per ( SHIN Play	1 0 0 0 1 1 IENC' ICIEN	Y CY	0 0 0 0	0 0 0	0 2 1 <b>3</b>	Rec. 0 0 0 0 0 FAL 2-12	Yds 0 0 0 0 0 0 0 0 0 0 0 0 0 0 0 0 0 0 0	0 0 0 0 INAL BRO	Bnds 0 0 0 0 TEAM NCOS 18 5 10 3 3 3 3 -255% 267 65 4.1 84 24	Penver Broncos FUMBLES F. Lynch E. Sanders D. Booker T. Ward TOTAL  STATISTICS  FGS - PATS Had B Net Punting Avera TOTAL RETURN No. and Yards	2 1 0 0 3 3 Blocked age /ARDAG Punt Re Kickoff Intercepoer and Le	E (Not turns Returns Returns Returns Rosst	Yds 0 0 0 0 0	TD 0 0 0 0 0 0 0	0 0 0 1 1	Rec. 0 0 0 1 1 1 5 5 1 7 7	0 0 0 0 0 0 0 0 0 0 0 0 0 0 0 0 0 0 0	0 0 0 0 <b>0</b>	1- 3- (8-
UMBLES F 1. Sanu Beasley Neal OTAL OTAL OTAL OTAL OTAL OTAL OTAL OTAL	1 0 0 1 1 OWN	1 0 0 0 1 1 IENC' ICIEN IS IS IGNORATED IT IS IS IT IS IN	Rec. 0 0 0 0 0 VYCY CY crc. times playing play	0 0 0 0 0 0 0 0 0 0 0 0 0 0 0 0 0 0 0	0 0 0 0	0 2 1 <b>3</b>	Rec. 0 0 0 0 0 FAL 2-12	Yds 0 0 0 0 0 0 0 0 0 0 0 0 0 0 0 0 0 0 0	0 0 0 0 INAL BRO	Bnds 0 0 0 0 TEAM NCOS 18 5 10 3 3-25% 100% 267 4.1 84 24 3.5	Denver Broncos FUMBLES F. Lynch E. Sanders D. Booker T. Ward TOTAL  STATISTICS  FGS - PATS Had B Net Punting Aver TOTAL RETURN V No. and Yards ENALTIES Numb FUMBLES Numb TOUCHDOWNS Rushing Passing Passing EXTRA POINTS N	2 1 0 0 3 Blocked age YARDAG Punt Re Kickoff Intercep per and Lo	st Rec. 0 1 0 1 0 0 1 0 0 0 0 3  E (Not turns Returns tition Reference Yards sest	Yds 0 0 0 0 0	TD 0 0 0 0 0 0 0	0 0 0 1 1	Rec. 0 0 0 1 1 1 1 FALCO 5 7 7	0 0 0 0 0 0 0 0 0 0 0 0 0 0 0 0 0 0 0	0 0 0 0 <b>0</b>	4 1-3 8
UMBLES F 1. Sanu Beasley Neal OTAL OTAL OTAL OTAL OTAL OTAL OTAL OTAL	1 0 0 1 1 OWM	1 0 0 1 1 IENC' ICIEN Ays (in style of the s	Rec. 0 0 0 0 0 VYCY CY crc. times playing play	0 0 0 0 0 0 0 0 0 0 0 0 0 0 0 0 0 0 0	0 0 0 0	0 2 1 <b>3</b>	Rec. 0 0 0 0 0 FAL 2-12	Yds 0 0 0 0 0 0 FF CONS 19 8 10 1 1-1-7% 372 6.2 6.0 0 122 3.2 3.8 2.5	0 0 0 0 INAL BRO	Bnds 0 0 0 0 TEAM NCOS 18 5 10 3 3 3-25% 4.1 84 24 3.5 0-0 0	Denver Broncos FUMBLES P. Lynch E. Sanders D. Booker T. Ward TOTAL  STATISTICS  FGS - PATS Had B Net Punting Avera TOTAL RETURN V No. and Yards No. and Yards No. and Yards PENALTIES Numbe TOUCHDOWNS Rushing Passing EXTRA POINTS M Kicking Made-A	2 1 0 0 3 3 Blocked age 7ARDAG Punt Re Kickoff Intercepter and Le ade-Att	st Rec. 0 1 0 1 0 0 1 0 0 0 0 3  E (Not turns Returns	Yds 0 0 0 0 0	TD 0 0 0 0 0 0 0	0 0 0 1 1	Rec. 0 0 0 1 1 1 1 FALCO 5 7 7	0 0 0 0 0 0 0 0 0 0 0 0 0 0 0 0 0 0 0	0 0 0 0 <b>0</b>	1- 3- (8-
UMBLES F 1. Sanu Beasley Neal OTAL OTAL OTAL OTAL OTAL OTAL OTAL OTAL	1 0 0 1 1 EFFICE EFF RDS e Play per r loss-	1 0 0 1 1 IENC' ICIEN IS IGNORMAL IS IGNORMAL IS IGNORMAL IS IGNORMAL IS IN IGNOR	Prec. 0 0 0 0 0 Y CY CY onc. times playing play ger and	0 0 0 0 0 0 0 0 0 0 0 0 0 0 0 0 0 0 0	0 0 0 0	0 2 1 3	Rec. 0 0 0 0 0 FAL 2-12	Yds 0 0 0 0 0 0 0 0 19 8 8 10 1 1-17% 62 62 6.0 0 122 32 3.8 8 2-5 250	0 0 0 0 INAL BRO	Bnds 0 0 0 0 TEAM NCOS 18 5 10 0 3 3-25% 100% 267 65 4.1 84 24 3.5 0-0 183	Denver Broncos FUMBLES F. Lynch E. Sanders D. Booker T. Ward TOTAL  STATISTICS  FGS - PATS Had B Net Punting Avers TOTAL RETURN Y NO. and Yards EVENALTIES Numbe TOUCHDOWNS RUSHING RUSH	2 1 0 0 3 Blocked age 'ARDAG Punt Re Kickoff Interceper and Le and Le	st Rec. 0 1 0 1 0 0 1 0 0 0 0 3  E (Not turns Returns	Yds 0 0 0 0 0	TD 0 0 0 0 0 0 0	0 0 0 1 1 1	Rec. 0 0 0 1 1 1 1 FALCO 5 7 7	0 0 0 0 0 0 0 0 0 0 0 0 0 0 0 0 0 0 0	0 0 0 0 0 0 BRON	1- 3- (8-
UMBLES F 1. Sanu Beasley Neal OTAL OTAL OTAL OTAL OTAL OTAL OTAL OTAL	1 0 0 1 1 EFFICE EFF RDS e Play per r loss-SSIN - ya	1 0 0 1 1 ISS	Prec. 0 0 0 0 0 Y CY CY onc. times playing play ger and	0 0 0 0 0 0 0 0 0 0 0 0 0 0 0 0 0 0 0	0 0 0 0	0 2 1 3	Rec. 0 0 0 0 0 FAL 2-12	Yds 0 0 0 0 0 0 0 0 0 0 0 0 0 0 0 0 0 0 0	0 0 0 0 INAL BRO	Bnds 0 0 0 TEAM NCOS 18 5 10 3 3-25% 100% 267 65 4.1 84 24 24 3.5 0-0 183 6-40	Denver Broncos FUMBLES F. Lynch E. Sanders D. Booker T. Ward TOTAL  STATISTICS  FGS - PATS Had B Net Punting Avera TOTAL RETURN V No. and Yards PENALTIES Numb FUMBLES Numb TOUCHDOWNS Rushing Passing EXTRA POINTS N Kicking Made-Field GOALS M FIELD GOALS M RED ZONE EFFICI	2 1 0 0 3 Blocked age /ARDAG Punt Re Kickoff Interceper and le er and Le Made-Att Attempts de-Atter ENCY	st Rec. 0 1 0 1 0 0 1 0 0 0 0 0 3  E (Not turns Returns Return	Yds 0 0 0 0 0	TD 0 0 0 0 0 0 0	0 0 0 1 1 1	Rec. 0 0 0 1 1 1 7 7 1-3-3	0 0 0 0 0 0 0 0 0 0 0 0 0 0 0 0 0 0 0	0 0 0 0 0 0 BRON	1- 3- 3- 3- 50
UMBLES F I. Sanu DE BERSEY DE SAN DE SENSING	OWN  FFIC  EFF  RDS  e Pla  per IN  Play  per ya  assi	1 0 0 1 1 ISS	Pec. 0 0 0 0 0 0 0 0 0 0 0 0 0 0 0 0 0 0 0	0 0 0 0 0 0 v v v v v v v v v v v v v v	0 0 0 0 0 0 0 0 0 0 0 0 0 0 0 0 0 0 0	0 2 1 1 3 3 asssing)	FAL 2-12 2-5	Yds 0 0 0 0 0 0 0 0 19 8 10 1 1 1 1 1 1 1 1 1 1 1 1 1 1 1 1 1	0 0 0 0 <b>0</b> <b>UINAL</b> <b>BRO</b> 4-16 4-4-	Bnds 0 0 0 0 TEAM NCOS 18 5 10 3 3-25% 4.1 84 24 3.5 0-0 183 6-40 223	Denver Broncos FUMBLES P. Lynch E. Sanders D. Booker T. Ward TOTAL  STATISTICS  FGS - PATS Had B Net Punting Avera TOTAL RETURN V No. and Yards No. and Yards No. and Yards PENALTIES Numbe TOUCHDOWNS Rushing Passing EXTRA POINTS M Kicking Made-A FIELD GOALS Ma RED ZONE EFFICI GOAL TO GO EFFI	2 1 0 0 3 Blocked age /ARDAG Punt Re Kickoff Interceper and le er and Le Made-Att Attempts de-Atter ENCY	st Rec. 0 1 0 1 0 0 1 0 0 0 0 0 3  E (Not turns Returns Return	Yds 0 0 0 0 0	TD 0 0 0 0 0 0 0	0 0 0 1 1 1	Rec. 0 0 0 1 1 1 1 FALCO 5 7 7	0 0 0 0 0 0 0 0 0 0 0 0 0 0 0 0 0 0 0	0 0 0 0 0 0 BRON	1- 3- 3- 3- 50
UMBLES F  I. Sanu  Description  OTAL FIRST DO BY Rushing BY Passing BY Penalty HIRD DOWN E OURTH DOWN OTAL NET YAR Total Offensiv Average gain I ETYARDS RU Total Rushing Average gain Tackles for a I ET YARDS PA Times thrown Gross yards p ASS ATTEMPT	OWN  FFICE  FFICE  FFICE  FFICE  FFICE  FILE  FFICE  FILE  FFICE  FILE  FILE	1 0 0 1 1 IENC' ICIEN IS IENC' ICIEN IS IENC' ICIEN IC	Prec. 0 0 0 0 0 VYCCY onc. times play group play group play and obst atter. ETIONS:	0 0 0 0 0 v v v v v v v v v v v v v v v	0 0 0 0 0 0 0 0 0 0 0 0 0 0 0 0 0 0 0	0 2 1 3 3 sssing)	FAL 2-12 2-5	Yds 0 0 0 0 0 0 0 0 0 0 0 0 0 0 0 0 0 0 0	0 0 0 0 <b>0</b> <b>UINAL</b> <b>BRO</b> 4-16 4-4-	Bnds 0 0 0 0 TEAM NCOS 18 5 10 0 3 3-25% 100% 267 4.1 84 4 3.5 0-0 183 6-40 223 5-23-1	Penver Broncos FUMBLES F. Lynch E. Sanders D. Booker T. Ward TOTAL  STATISTICS  FGS - PATS Had B Net Punting Averer TOTAL RETURN Y NO. and Yards NO. and Yar	2 1 0 0 3 Blocked age /ARDAG Punt Re Kickoff Interceper and le er and Le Made-Att Attempts de-Atter ENCY	st Rec. 0 1 0 1 0 0 1 0 0 0 0 0 3  E (Not turns Returns Return	Yds 0 0 0 0 0	TD 0 0 0 0 0 0 0	0 0 0 1 1 1	Rec. 0 0 0 1 1 1 7 7 1-3-3	0 0 0 0 0 0 0 0 0 0 0 0 0 0 0 0 0 0 0	0 0 0 0 0 0 BRON	1- 3- (8- 3- 50
FUMBLES F. A. Sanu  7. Beasley  6. Neal  FOTAL FIRST DI  BY Rushing BY Passing BY Penalty HIRD DOWN E  FOURTH DOWN  OTAL NET YAR  TOTAL NET YAR  TOTAL RET YARDS RU:  IET YARDS RU:  IET YARDS RU:  Tackles for a l  IET YARDS RU:  Times thrown  Gross yards p  ANG gain per g	OWN  FFIC  EFF  RDS  e Play  per r  loss- S- S- ya  assii S-CC	1 0 0 1 1 1 IIS IIS IIS IIS IIS IIS IIS IIS I	Prec. 0 0 0 0 0 0 VY CY CCY CCY C. time glay ber and ost atter	0 0 0 0 0 v v v v v v v v v v v v v v v	0 0 0 0 0 0 0 0 0 0 0 0 0 0 0 0 0 0 0	0 2 1 3 3 sassing)	FAL 2-12 2-5	Yds 0 0 0 0 0 0 0 0 0 0 0 0 0 0 0 0 0 0 0	0 0 0 0 <b>0</b> <b>UINAL</b> <b>BRO</b> 4-16 4-4-	Bnds 0 0 0 0 TEAM NCOS 18 5 10 3 3-25% 100% 267 655 4.1 84 24 24 24 24 24 24 24 24 24 24 24 24 24	Denver Broncos FUMBLES F. Lynch E. Sanders D. Booker T. Ward TOTAL  STATISTICS  FGS - PATS Had B Net Punting Avera TOTAL RETURN Y No. and Yards No. and Yards No. and Yards PENALTIES Numb FUMBLES Numb FUNCHDOWNS Rushing Passing EXTRA POINTS N Kicking Made-FIELD GOALS FIELD GOALS M RED ZONE EFFICI GOAL TO GO EFFI SAFETIES FINAL SCORE	2 1 0 0 3 3 Silocked age AARDAG Punt Re Kickoff Intercep er and Le that the the the the the the the the the th	st Rec. 0 1 0 1 0 0 1 0 0 0 0 0 3  E (Not turns Returns Return	Yds 0 0 0 0 0	TD 0 0 0 0 0 0 0	0 0 0 1 1 1	FALCO  5  1  7	0 0 0 0 0 0 0 0 0 0 0 0 0 0 0 0 0 0 0	0 0 0 0 0 0 BRON	1- 3- 3- 11 3- 50
UMBLES F 1. Sanu Beasley Neal OTAL OTAL OTAL OTAL OTAL OTAL OTAL OTAL	OWN  FFIC  EFF  RDS  e Play  per r  oss- s- ya  assi S-CC  bass  ber-I	1 0 0 1 1 IIS IIS IIS IIS IIS IIS IIS IIS IIS	Rec. 0 0 0 0 0 Y CY CY nnc. time g play g play g play the	0 0 0 0 0 v v v v v v v v v v v v v v v	0 0 0 0 0 0 0 0 0 0 0 0 0 0 0 0 0 0 0	0 2 1 3 3 sassing)	FAL 2-12 2-3	Yds 0 0 0 0 0 0 0 0 0 0 0 0 0 0 0 0 0 0 0	0 0 0 0 1INAL BRO 4-16 4-4-3	Bnds 0 0 0 0 TEAM NCOS 18 5 10 0 3 3-25% 100% 267 4.1 84 4 3.5 0-0 183 6-40 223 5-23-1	Penver Broncos FUMBLES F. Lynch E. Sanders D. Booker T. Ward TOTAL  STATISTICS  FGS - PATS Had B Net Punting Averer TOTAL RETURN Y NO. and Yards NO. and Yar	2 1 0 0 3 3 Silocked age AARDAG Punt Re Kickoff Intercep er and Le that the the the the the the the the the th	st Rec. 0 1 0 1 0 0 1 0 0 0 0 0 3  E (Not turns Returns Return	Yds 0 0 0 0 0	TD 0 0 0 0 0 0 0	0 0 0 1 1 1	FALCO  5  1  7	0 0 0 0 0 0 0 0 0 0 0 0 0 0 0 0 0 0 0	0 0 0 0 0 0 BRON	1- 3- (8- 5)

					D	HUNU	JUO L	PEFER	ISIVE STATI	31163							
							(	Press B	ox Totals)								
PLAYER	UT	Α	TT	S-YDS	I-YDS	PD	FF	FR	PLAYER	UT	Α	TT	S-YDS	I-YDS	PD	FF	FR
T. Ward	6	2	8	0-0	0-0	0	1	1	D. Wolfe	1	2	3	0.5-5.5	0-0	0	0	0
S. Ray	7	0	7	0.5-5.5	0-0	0	0	0	B. Roby	2	0	2	0-0	0-0	0	0	0
T. Davis	5	2	7	0-0	0-0	0	0	0	A. Talib	1	1	2	0-0	0-0	2	0	0
C. Harris Jr.	4	1	5	0-0	0-0	1	0	0	B. Winn	0	2	2	0-0	0-0	0	0	0
J. Crick	3	2	5	0-0	0-0	0	0	0	Z. Anderson	1	0	1	0-0	0-0	0	0	0
V. Miller	2	2	4	1-6	0-0	1	0	0	D. Kilgo	0	1	1	0-0	0-0	0	0	0
D. Stewart	2	1	3	0-0	0-0	0	0	0	C. Nelson	0	1	1	0-0	0-0	0	0	0
B. Marshall	2	1	3	0-0	0-0	0	0	0	TEAM TOTALS	38	19	57	2-17	0-0	4	1	1
S. Barrett	2	1	3	0-0	0-0	0	0	0									





# San Diego 21, Denver 13

Thursday, Oct. 13, 2016 • 5:25 p.m. PDT • Qualcomm Stadium • San Diego

WEATHER: Fair, 70°, Wind WNW 9 mph • TIME: 3:18 • ATTENDANCE: 58,904

For the second consecutive week, the Denver Broncos found themselves in the loss column following a 21-13 defeat at the hands of the San Diego Chargers. The loss, in front of 58,904 at Qualcomm Stadium, snapped Denver's 15-game divisional road win streak which dated back to 2011.

Despite a second-half comeback, the Broncos could not overcome their slow start that saw them accrue 60 yards of offense in the first half compared to the Chargers' 173 yards of total offense.

San Diego took the opening drive 75 yards for a touchdown for the lone score of the first quarter. Quarterback Philip Rivers connected with tight end Hunter Henry for a 5-yard touchdown pass, as the 12-play, seven-minute drive was highlighted by four plays of more than 10 yards.

On the first drive of the second quarter, the Chargers jumped out to a 10-0 lead following a 37-yard field goal by kicker Josh Lambo—his first of four on the contest.

Denver tallied the first takeaway of the game after San Diego's Travis Benjamin muffed a punt at his own 11-yard line. Broncos safety Will Parks recovered the fumble to set Denver up in scoring position

The Broncos capitalized on the fumble, cutting the Chargers' lead to 10-3 after kicker Brandon McManus hit a 29-yard field goal. In the third quarter, San Diego added nine points to extend its lead to 19-3. Lambo split the uprights three times for field goals of 21, 31 and 32 yards, respectively.

As the quarter came to a close, Denver lined up for a 56-yard field goal, but McManus pushed the kick wide right to give the Chargers possession near midfield to open the final quarter.

The Broncos regained possession at their own 3-yard line, but on the ensuing play, Broncos tackle Russell Okung was called for offensive holding in the end zone resulting in a safety.

Following the safety, the Chargers were poised to regain possession with a 21-3 lead. On the free kick, Kenny Wiggins fumbled at midfield and the ball was recovered by Denver safety Shiloh Keo.

Broncos quarterback Trevor Siemian engineered an 11-play, 51-yard drive resulting in a 5-yard touchdown pass to wide receiver Bennie Fowler to pull within two scores, 21-10.

A holding call wiped a Denver touchdown off the board on the Broncos' next offensive possession and two plays later, wide receiver Demariyus Thomas lost a fumble in Chargers territory.

With less than two minutes remaining in the game, the Broncos added a 46-yard field goal from McManus making it 21-13. The visitors successfully executed an onside kick, but could not capitalize.

Despite the loss, outside linebacker Von Miller recorded a sack in the second quarter extending his sack streak to a career-high seven games.

#### **OFFICIALS:**

Referee — Craig Wrolstad (4); Umpire — Barry Anderson (31); Head Linesman — Mark Hittner (28); Line Judge — Julian Mapp (10); Side Judge — Jeff Lamberth (21); Field Judge — Steve Zimmer (33); Back Judge — Lee Dyer (27); Replay — Larry Nemmers

# **DENVER BRONCOS**

<b>OFFE</b>	NSF		DEFEN	ISF-	
WR	88				D. Wolfe
LT	73	R. Okung	NT	92	S. Williams
G	76	M. Garcia	DE	93	J. Crick
C	61	M. Paradis	SLB	58	V. Miller
RG	79	M. Schofield	WLB	56	S. Ray
RT	71	D. Stephenson	ILB	54	B. Marshall
TE	85	V. Green	ILB	51	T. Davis
WR	10	E. Sanders	LCB	21	A. Talib
WR	11	J. Norwood	RCB	25	C. Harris Jr.
RB	22	C. Anderson	SS	43	T. Ward
QB	13	T. Siemian	FS	26	D. Stewart

BRONCOS SUBSTITUTIONS: K 8 B.McManus, P 9 R.Dixon, WR 14 C.Latimer, WR 16 B.Fowler, RB 23 D.Booker, CB 29 B.Roby, FB 32 A.Janovich, S 33 S.Keo, S 34 W.Parks, RB 35 K.Bibbs, CB 36 K.Webster, LS 42 C.Kreiter, OLB 48 S.Barrett, ILB 50 Z.Anderson, ILB 52 C.Nelson, OLB 57 D.Watson, OL 77 D.Weems, TE 86 J.Phillips, WR 87 J.Taylor, DE 97 B.Winn, NT 98 D.Kilgo, DE 99 A.Gotsis. DID NOT PLAY: QB 12 P.Lynch, C 53 J.Ferentz. INACTIVE: QB 4 A.Davis, S 31 J.Simmons, CB 37 L.Doss, G 60 C.McGovern, OL 74 T.Sambrailo, TE 82 J.Heuerman, OLB 94 D.Ware.

# **SAN DIEGO CHARGERS**

OFFE	NSE		DEFEN	ISF-	
OIIL	NOL		DELLE	IOL	
WR	15	D. Inman	DE	99	J. Bosa
TE	86	H. Henry	NT	92	B. Mebane
LT	77	K. Dunlap	DT	94	C. Liuget
LG	74	O. Franklin	OLB	54	M. Ingram
C	68	M. Slauson	ILB	57	J. Brown
RG	76	D. Fluker	ILB	56	K. Toomer
RT	72	J. Barksdale	OLB	51	K. Emanuel
TE	85	A. Gates	LCB	29	C. Mager
		T. Benjamin	RCB	26	C. Hayward
WR	16	Ty. Williams	CB	41	S. Williams
QB	17	P. Rivers	FS	20	D. Lowery

CHARGERS SUBSTITUTIONS: K 2 J.Lambo, P 8 D.Kaser, QB 10 K.Clemens, S 23 D.McCoil, S 25 D.Stuckey, RB 27 K.Farrow, RB 28 M.Gordon, S 31 A.Phillips, RB-KR 33 D.McCluster, FB 34 D.Watt, CB 42 T.Williams, LS 47 M.Windt, ILB 52 D.Perryman, ILB 53 J.Perry, OLB 58 To.Williams, DT 71 D.Square, C-G 73 S.Pulley, G-T 75 C.Hairston, G-T 79 K.Wiggins, WR 83 G.Whalen, TE 84 S.McGrath, T 91 C.Reid, DT 95 T.Palepoi, OLB 97 J.Attaochu. INACTIVE: CB 24 B.Flowers, S 37 J.Addae, CB 40 P.Desir, TE 45 A.Cleveland, C 62 M.Tuerk, T 78 T.Burwell, DE 93 D.Philon.

			1	2	3	4	OT	TOTAL	FIELD GOALS (made ( ) & missed)
VISITOR HOME	Denver Brond San Diego Ch		0 7	3 3	0 9	10 2	_	13 21	B. McManus (29) 56WR (46) J. Lambo (37) (21) (31) (32)
Team		lock ime	PLAY DE	SCRIPTION	l (Extra P	oint) (Drive	Info)		SCORE Visitor Home

Toom	O4u	CIUCK	DLAV DESCRIPTION (Extra Doint) (Drive Info)	360	UNE
Team	Qtr	Time	PLAY DESCRIPTION (Extra Point) (Drive Info)	Visitor	Home
CHARGERS	1	8:00	H. Henry 5 yd. pass from P. Rivers (J. Lambo kick) (12-75, 7:00)	0	7
CHARGERS	2	10:35	J. Lambo 37 yd. Field Goal (18-75, 10:03)	0	10
BRONCOS	2	5:40	B. McManus 29 yd. Field Goal (4-0, 2:08)	3	10
CHARGERS	3	10:41	J. Lambo 21 yd. Field Goal (5-51, 2:10)	3	13
CHARGERS	3	7:15	J. Lambo 31 yd. Field Goal (4-7, 2:00)	3	16
CHARGERS	3	3:31	J. Lambo 32 yd. Field Goal (8-50, 2:51)	3	19
CHARGERS	4	11:59	Penalty on R. Okung enforced in end zone for a Safety	3	21
BRONCOS	4	8:08	B. Fowler 5 yd. pass from T. Siemian (B. McManus kick) (11-51, 3:51)	10	21
BRONCOS	4	0:27	B. McManus 46 yd. Field Goal (11-56, 2:36)	13	21



				onvo	r Broi	2000		FIN <i>F</i>	AL IN	יטועוט	UAL STATISTIC	8	e.	an Dieg	ıo Cho	, ra o r	•			
				CIIVE		1602														
RUSHING			ATT		YDS		AVG		LG	TD	RUSHING		ATT		DS 0.4	AVG		LG		TE
D. Booker			5		46		9.2		17	0	M. Gordon		27		94	3.5		48		(
C. Anderson			10		37		3.7		11	0	K. Farrow		2		5	2.5	)	6		(
T. Siemian			1		1		1.0		1	0	T0741									
TOTAL			16		84		5.3		17	0	TOTAL		29		99	3.4	•	48		0
						TKD/									TK	D/				
PASSING	Α	TT	CMP	YD	S	YD	TD	LG	IN	Rtg.	PASSING	ATT	CMP	YDS	Υ	D T	TD L	G I	N	Rtg.
T. Siemian		50	30	23		2/10	1	20	0	77.9	P. Rivers	29	18		2/1				0	90.9
TOTAL		50	30	23	30	2/10	1	20	0	77.9	TOTAL	29	18	178	2/1	12	1 2	7	0	90.9
PASS RECEIVING				N	10	YDS	A۱	/G	LG	TD	PASS RECEIVING			NC	, (	YDS	AV	G	LG	TD
J. Norwood					5	39	7	.8	11	0	H. Henry			6	3	83	13	.8	27	1
D. Thomas					5	35	7	.0	11	0	Ty. Williams			3	3	28	9	.3	18	0
E. Sanders					4	40	10	.0	20	0	T. Benjamin			3	3	17	5	.7	8	0
C. Anderson					4	34	8	.5	11	0	A. Gates			2	2	16	8	.0	10	0
J. Phillips					3	31	10	.3	16	0	D. McCluster			2	2	15	7	.5	10	0
B. Fowler					3	22	7	.3	10	1	D. Inman			1	1	11	11	.0	11	0
V. Green					3	21	7	.0	9	0	D. Watt			1	1	8	8	.0	8	0
D. Booker					2	7	3	.5	5	0										
J. Taylor					1	1	1	.0	1	0										
TOTAL				3	30	230	7	.7	20	1	TOTAL			18	В	178	9.	9	27	1
INTERCEPTIONS TOTAL				NO O	YD	S 0	AVG 0.0		LG	TD 0	INTERCEPTIONS TOTAL			NO O	YDS 0	1	AVG 0.0	L		TD 0
PUNTING		NO	ΥI	10	AVG		NET	ТВ	IN20	LG	PUNTING	NO	,	YDS	AVG	AI	ET .	rn i	N20	
R. Dixon		NU 5	2		44.2		NE I 8.6	0	1NZU 2	48	D. Kaser		<b>,</b> 5	237	47.4		4.0	<b>ΓΒ Ι</b> Ο	N2U 4	<b>LG</b> 60
TOTAL		5	2		44.2		8.6	0	2	48	TOTAL		5	237	47.4		4.0 4.0	0	4	60
							0.0				-		,				7.0	0		00
PUNT RETURNS			I	00	YDS	A۱		FC	LG	TD	PUNT RETURNS			NO	YDS	AV		C	LG	TD
J. Norwood				2	16		.0	1	10	0	D. McCluster			3	28	9.		0	16	0
A.Talib				1	1		.0	0	1	0	T. Benjamin			1	0	0.		0	0	0
[DOWNED]				1	0		.0	0	_	0	[DOWNED]			1	0	0.		0	_	0
RETURNS				3	17	5	.7	1	10	0	TOTAL			4	28	7.	.0	0	16	0
KICKOFF RETURN	S		- 1	00	YDS	A۱	/G	FC	LG	TD	KICKOFF RETURNS	3		NO	YDS	AV	G F	C	LG	TD
J. Norwood				2	46	23	.0	0	27	0	G. Whalen			1	12	12.	.0	0	12	0
[TOUCHBACK]				4	0	0	.0	0	_	0	K. Wiggins			1	0	0.	.0	0	0	0
											[TOUCHBACK]			2	0	0.	.0	0	_	0
RETURNS				2	46	23	.0	0	27	0	RETURNS			2	12	6.	.0	0	12	0
Denver Broncos			Own				Орр.			Out	San Diego Charger	e	Own				Орр.			Out
	um I	l net	Rec.	Yds	TD	FF	Rec.	Yds	TD	Bnds			Rec.	Yds	TD			Yds	ΤN	Bnds
J. Taylor	1	1	0	0	0	0	0	0	0	0	T. Benjamin	1 1	0		0	0	0	0	0	0
D. Thomas	1	1	0	0	0	0	0	0	0	0	K. Wiggins	1 1			0	0	0	0	0	0
S. Keo	0	0	0	0	0	0	1	0	0	0	K. Toomer	0 0			0	1	1	2	0	0
W. Parks	0	0	0	0	0	0	1	0	0	0	J. Brown	0 0			0	1	0	0	0	0
···· unto	Ü	Ü	·	·	·	·		·	·	Ü	C. Mager	0 0			0	0	1	0	0	0
TOTAL	2	2	0	0	0	0	2	0	0	0	TOTAL	2 2			0	2	2	2	0	0
									INAL	TEAN	STATISTICS									
							BRO			RGERS	I OTATIOTIO					DE	RONCO	פ רו	IVDU	ERS
TOTAL FIRST DO	214/81/	0					DNUI		UNAL		FO- DAT- U-4 F	No also d				DI			IANU	
TOTAL FIRST DO	) VV IV:	S						16		16	FGs - PATs Had E						0-			0-0
By Rushing By Passing								6 10		5 9	Net Punting Avera TOTAL RETURN		(Not	Including	ı Kickof	ffe)	38. 1			44.0 28
By Penalty								0		2	No. and Yards			moraami	, KIOKOI	113)	3-1			4-28
THIRD DOWN EF	FICI	ENC	Y				6-15	-40%	3-13	3-23%	No. and Yards			3			2-4			2-12
FOURTH DOWN							0-	1-0%	1-1-	-100%	No. and Yards						0-			0-0
TOTAL NET YAR								304		265	PENALTIES Numl						12-10			3-20
Total Offensive					own pas	ssing)		68		60	FUMBLES Number	er and Lo	st				2-			2-2
Average gain p			ive piay	/				4.5 84		4.4 99	TOUCHDOWNS Rushing							1 0		1
Total Rushing								16		29	Passing							1		1
Average gain p			g plav					5.3		3.4	EXTRA POINTS N	/lade-Atte	mpts				1-			1-1
Tackles for a le				yards				2-6		5-7	Kicking Made-						1-			1-1
<b>NET YARDS PAS</b>	SINO	G		•				220		166	FIELD GOALS Ma	de-Attem	pts				2-	3		4-4
Times thrown			st atter	npting	g to pas	SS		2-10		2-12	RED ZONE EFFICI						1-2-50%			20%
Gross yards pa			CTION:	1145	INTER	OFDT	-D	230		178	GOAL TO GO EFF	ICIENCY				1-	-1-1009		1-2-	50%
PASS ATTEMPTS Avg gain per p							-ט 50	-30-0 4.2	29	9-18-0 5.4	SAFETIES FINAL SCORE						1	3		1 21
KICKOFFS Numb						19)		4.2 5-2-2		5.4 6-6-4	TIME OF POSSES	SION					26:3		9	۱2 33:28
PUNTS Number				. 00011	Suono			-44.2		5-47.4	111112 31 1 000E0						20.0	-		0
Had Blocked			J -				·	0		0										
	and i	Avera	age				5													

					ט	HUNU	JUS L	LI LIV	ISIVE STATI	01100							
							(	Press B	ox Totals)								
PLAYER	UT	Α	TT	S-YDS	I-YDS	PD	FF	FR	PLAYER	UT	Α	TT	S-YDS	I-YDS	PD	FF	FR
T. Ward	7	0	7	0-0	0-0	0	0	0	D. Wolfe	2	1	3	0-0	0-0	0	0	0
V. Miller	6	0	6	1-0	0-0	0	0	0	S. Williams	1	2	3	0-0	0-0	0	0	0
C. Harris Jr.	6	0	6	0-0	0-0	0	0	0	B. Winn	2	0	2	0-0	0-0	0	0	0
D. Stewart	5	1	6	0-0	0-0	0	0	0	B. Roby	1	0	1	0-0	0-0	2	0	0
B. Marshall	5	1	6	0-0	0-0	0	0	0	W. Parks	1	0	1	0-0	0-0	0	0	0
J. Crick	3	2	5	0.5-6	0-0	0	0	0	C. Nelson	1	0	1	0-0	0-0	0	0	0
T. Davis	1	3	4	0-0	0-0	0	0	0	S. Barrett	1	0	1	0-0	0-0	0	0	0
A. Talib	3	0	3	0-0	0-0	0	0	0	K. Webster	0	0	0	0-0	0-0	1	0	0
S. Ray	2	1	3	0.5-6	0-0	0	0	0	TEAM TOTALS	47	11	58	2-12	0-0	3	0	0





# **Denver 27, Houston 9**

Monday, Oct. 24, 2016 • 6:30 p.m. MDT • Sports Authority Field at Mile High • Denver

**WEATHER:** Partly Cloudy, 71°, Wind E 5 mph • TIME: 3:05 • ATTENDANCE: 76,865

The Denver Broncos snapped a two-game skid with a 27-9 victory against Head Coach Gary Kubiak's former team, the Houston Texans, on *Monday Night Football*.

Facing former Denver quarterback Brock Osweiler, the Broncos' defense controlled the tempo of the game from the start, pressuring Houston's offense throughout the entire contest and forcing two takeaways.

Running backs C.J. Anderson (107 yds.) and Devontae Booker (83 yds.) provided a one-two punch for Denver, each rushing for a touchdown and helping Denver total 190 yards on the ground.

Despite Denver's dominant defensive performance, Houston jumped out to a 6-0 lead after one quarter of play with kicker Nick Novak nailing a pair of 43-yard field goals to put the visitors up early.

Quarterback Trevor Siemian and the Broncos responded on the first drive of the second quarter after a 10-play, 75-yard drive resulted in a 7-yard touchdown run from Anderson to take a 7-6 lead

After a three-and-out from the Texans' offense, Denver engineered a 7-play, 68-yard drive that resulted in the Broncos' second touchdown in five minutes. Siemian hit wide receiver Demaryius Thomas for a 4-yard strike to extend Denver's lead 14-6. During the drive, Booker accounted for three first downs and wide receiver Emmanuel Sanders hauled in a 29-yard pass from Siemian.

Houston cut the Broncos' lead to 14-9 on its opening drive of the second half, as Novak hit a 29-yard field goal—his third of the game.

With 4:46 left in the third quarter, Safety Darian Stewart forced running back Alfred Blue to fumble into the waiting arms of line-backer Todd Davis for Denver's first takeaway of the game.

The Broncos then capitalized on the fumble, as Booker rushed for a 1-yard for a touchdown, the first of his career. The 7-play, 72-yard drive was highlighted by a 31-yard pass to Sanders as the home team took a 21-9 lead into the final period.

On the first play of the fourth quarter, the Broncos' defense flexed its muscles again, forcing Osweiler to fumble—this time recovered by cornerback Chris Harris Jr.

Kicker Brandon McManus hit a 22-yard field goal to turn the takeaway into three points and push Denver ahead 24-7.

With two minutes remaining in the game, the Broncos scored the final points of the night—a 32-yard field goal—to seal a 27-9 victory.

Denver's suffocating pass defense allowed just 3.2 yards per passing attempt and did not allow a Texans reception covering more than 13 yards.

The Broncos also held Houston without a touchdown, marking the ninth time in the last 10 seasons the defense accomplished that feat.

#### **OFFICIALS:**

Referee — Carl Cheffers (51); Umpire — Ruben Fowler (71); Head Linesman — Kent Payne (79); Line Judge — Tim Podraza (47); Side Judge — Scott Novak (1); Field Judge — Brad Freeman (88); Back Judge — Jim Quirk (63); Replay — Charles Stewart

### **DENVER BRONCOS**

<b>OFFE</b>	NSE		DEFEN	ISE-	
WR	88	D. Thomas	DE	95	D. Wolfe
LT	73	R. Okung	NT	92	S. Williams
LG	76	M. Garcia	DE	93	J. Crick
C	61	M. Paradis	SLB	58	V. Miller
RG	79	M. Schofield	WLB	56	S. Ray
RT	71	D. Stephenson	ILB	54	B. Marshall
TE	85	V. Green	ILB	51	T. Davis
WR	10	E. Sanders	LCB	21	A. Talib
RB	22	C. Anderson	RCB	25	C. Harris Jr.
QB	13	T. Siemian	SS	43	T. Ward
FB	32	A. Janovich	FS	26	D. Stewart

BRONCOS SUBSTITUTIONS: K 8 B.McManus, P 9 R.Dixon, WR 11 J.Norwood, WR 16 B.Fowler, RB 23 D.Booker, CB 29 B.Roby, S 31 J.Simmons, S 34 W.Parks, RB 35 K.Bibbs, CB 36 K.Webster, LS 42 C.Kreiter, OLB 48 S.Barrett, ILB 50 Z.Anderson, ILB 52 C.Nelson, C 53 J.Ferentz, OLB 57 D.Watson, OL 74 T.Sambrailo, TE 82 J.Heuerman, TE 86 J.Phillips, WR 87 J.Taylor, DE 97 B.Winn, NT 98 D.Kilgo, DE 99 A.Gotsis. DID NOT PLAY: QB 12 P.Lynch. INACTIVE: QB 4 A.Davis, WR 14 C.Latimer, S 33 S.Keo, CB 37 L.Doss, G 60 C.McGovern, T 70 B.Turner, OLB 94 D.Ware.

# **HOUSTON TEXANS**

OFFE	NSF		DEFEN	ISF-	
		D. Hopkins			C. Covington
		D. Brown	NT		V. Wilfork
LG	71	X. Su'a-Filo	RDE	90	J. Clowney
C	65	G. Mancz			W. Mercilus
RG	79	J. Allen	MIKE	56	B. Cushing
RT	72	D. Newton	WILL	55	B. McKinney
TE	87	C. Fiedorowicz	JACK	51	J. Simon
WR	15	W. Fuller	RCB	25	K. Jackson
QB	17	B. Osweiler	LCB	21	A. Bouye
Т	63	K. Lamm	FS	29	A. Hal
RB	26	L. Miller	SS	43	C. Moore

TEXANS SUBSTITUTIONS: K 8 N.Novak, P 9 S.Lechler, WR 11 J.Strong, WR 13 B.Miller, DB 20 D.Jones, CB 24 J.Joseph, RB 28 A.Blue, DB 31 C.James, DB 32 R.Nelson, RB 34 T.Ervin, DB 35 E.Pleasant, S 39 L.Ballentine, RB 45 J.Prosch, LS 46 J.Weeks, LB 50 A.Dent, LB 53 M.Bullough, G 68 T.Bergstrom, T 74 C.Clark, TE 84 R.Griffin, TE 89 S.Anderson, DT 92 B.Dunn, DE 94 A.Smith, DT 98 D.Reader. DID NOT PLAY, CB 3 T.Savage. INACTIVE: QB 5 B.Weeden, WR 12 K.Mumphery, S 27 Q.Demps, RB 41 J.Grimes, B 52 B.Peters, T 78 O.Aboushi, DE 93 J.Heath.

			1	2	3	4	OT.	TOTAL	FIELD GOALS (made ( ) & missed)
VISITOR	Houston	Texans	6	0	3	0	_	9	N. Novak (43) (43) (29)
HOME	Denver B	roncos	0	14	7	6	_	27	B. McManus (22) (32)
Team	Qtr	Clock Time	PLAY D	ESCRIPTIO	N (Extra P	oint) (Driv	re Info)		SCORE Visitor Home
TEVANO	- 1	7.11	N. Novok	42 vd. Fiold	Cool (7.22	0.16)			2 0

TEXANS	1	7:11	N. Novak 43 yd. Field Goal (7-33, 2:16)	3	0
TEXANS	1	0:21	N. Novak 43 yd. Field Goal (10-39, 5:05)	6	0
BRONCOS	2	9:10	C. Anderson 7 yd. run (B. McManus kick) (10-75, 6:11)	6	7
BRONCOS	2	4:04	D. Thomas 4 yd. pass from T. Siemian (B. McManus kick) (7-68, 3:25)	6	14
TEXANS	3	9:09	N. Novak 29 yd. Field Goal (9-72, 4:50)	9	14
BRONCOS	4	11:36	B. McManus 22 yd. Field Goal (7-22, 3:20)	9	24
BRONCOS	4	1:57	B. McManus 32 yd. Field Goal (7-20, 2:43)	9	27



New   11												BROI									
Name									FINA	L IN	DIVIDI	JAL STATISTICS	S								
New   11				H	loust	on Te	exans								Denve	er Bror	ıcos				
Miler	RUSHING			ATT	Γ	YDS		AVG		LG	TD	RUSHING		ATT	١	/DS	AV	G	LG	i	TE
10   10   10   10   10   10   10   10	A. Blue			11		63		5.7		17	0	C. Anderson		16		107	6.	.7	19	)	1
Total	L. Miller			11		61		5.5		25	0	D. Booker		17		83	4.	.9	12	2	1
Total   Part	B. Osweiler			3	}	16		5.3		10	0	A. Janovich		1		1	1.	.0	1		(
Marie   Mari												T. Siemian		1		-1	-1.	.0	-1		(
ASSING AT CMP VDS VD 10 LG IN RIGH OLOWING 1 22 131 1/0 0 10 10 LG IN RIGH OLOWING 1 22 131 1/0 0 0 13 0 0 60.1  TOTAL 25 14 157 0/0 1 10 LG IN RIGH OLOWING 1 22 131 1/0 0 0 13 0 0 60.1  TOTAL 25 14 157 0/0 1 1 31 0 0 80  TOTAL 25 14 157 0/0 1 1 31 0 0 80  TOTAL 25 14 157 0/0 1 1 31 0 0 80  TOTAL 25 14 157 0/0 1 1 31 0 0 80  TOTAL 25 14 157 0/0 1 1 31 0 0 80  TOTAL 25 14 157 0/0 1 1 31 0 0 80  TOTAL 25 14 157 0/0 1 1 31 0 0 80  TOTAL 25 15 3 35 7/0 1 12 0 0 1 1 10 1 10 1 10 1 10 1 10 1	TOTAL			25	i	140		5.6		25	0	TOTAL		35		190	5.	.4	19	)	2
ASSING AT CMP VDS VD 10 LG IN RIGH OLOWING 1 22 131 1/0 0 10 10 LG IN RIGH OLOWING 1 22 131 1/0 0 0 13 0 0 60.1  TOTAL 25 14 157 0/0 1 10 LG IN RIGH OLOWING 1 22 131 1/0 0 0 13 0 0 60.1  TOTAL 25 14 157 0/0 1 1 31 0 0 80  TOTAL 25 14 157 0/0 1 1 31 0 0 80  TOTAL 25 14 157 0/0 1 1 31 0 0 80  TOTAL 25 14 157 0/0 1 1 31 0 0 80  TOTAL 25 14 157 0/0 1 1 31 0 0 80  TOTAL 25 14 157 0/0 1 1 31 0 0 80  TOTAL 25 14 157 0/0 1 1 31 0 0 80  TOTAL 25 15 3 35 7/0 1 12 0 0 1 1 10 1 10 1 10 1 10 1 10 1							TKD/									т	KD/				
Convenience   41   22   131   100	PASSING	ATT		CMP	YI	os		TD	LG	IN	Rta.	PASSING	ATT	CMP	YDS			TD	LG	IN	Rtg
Marche   M	B. Osweiler										-										88.2
A	TOTAL																	1			88.2
Deposition   Section   S												-									
Reformoric					N													-			TI
M. Fuller																					
According																					
R. Griffin   2   13   6.5   9   0   B. Fowler   1   7   7,0   7																					
Strong																					
Tend																					(
MITERCEPTIONS	•											D. Booker				1	4		4.0	4	
NO   YOS   AVG   LG   TO   INTERCEPTIONS   NO   YOS   AVG   LG   TO   TOTAL   NO   YOS   AVG   LG   TOTAL   NO   YOS   AVG   LG   TOTAL   NO   YOS   AVG   LG   TOTAL   NO   YOS   AVG   NET   TB   N20   LG   PUNTING   NO   YOS   AVG   NET   TB   N20   LG   TOTAL   S   242   48.4   41.8   0   1   62   R.   DNON   6   255   42.5   40.7   0   2   40.7   TO   2   40.7   TO   2   40.7   TO   2   40.7   TO   TOTAL   S   245   40.7   TO   2   40.7   TO   2   40.7   TO   TOTAL   S   T																					
FUND	TOTAL					22	131		6.0	13	0	TOTAL			1	14	157	1	11.2	31	
PUNTING	INTERCEPTIONS TOTAL					Υ															TI
S. Lechler			_																		
Martice   Mart																					L
Full																					49
F. Frvin	TOTAL		5	2	.42	48.4	. 4	11.8	0	1	62	TOTAL		6	255	42.5	4	10.7	0	2	4
M. Fuller	PUNT RETURNS				NO	YDS	A	VG	FC	LG	TD	PUNT RETURNS			NO	YDS	A	VG	FC	LG	T
Name	T. Ervin				2	11	5	5.5	2	10	0	J. Norwood			3	33	11	1.0	1	16	
CICKOFF RETURNS   NO	W. Fuller				0	0	(	0.0	1	_	0	[OUT OF BOUNDS]			1	0	(	0.0	0	_	
M. Fuller   1   19   19.0   0   19   0   19   0   10   10   10	[OUT OF BOUNDS]				1	0	(	0.0	0	_	0										
M. Fuller	RETURNS				2	11	5	i.5	3	10	0	TOTAL			3	33	11	1.0	1	16	(
M. Fuller	VIOVOEE DETUDNO				NO	VDO		vo	F0		TD	VIOVOEE DETUDNO			NO.	VDO		V0			
F. Ervin																					TE
3. Miller																				19	(
NETURNS   3												[TUUCHBACK]			3	U	,	0.0	U	_	(
RETURNS					-					9											
Houston Texans										- 10		DETUDNE				10	40			10	(
FUMBLES Fum Lost Rec. Vds TD FF Rec. Vds TD Bnds FUMBLES Fum Lost Rec. Vds TD FF Rec. Vds TD Bnds B. G. Sweiler 3 1 2 -5 0 0 0 0 0 0 0 0 0 0 0 0 0 0 0 0 0 0	NETUNNS					42	14	1.0	U	19	U	NETUNNO			- '	19	13	J.U	U	19	
A. Blue	Houston Texans			0wn				Орр			Out	Denver Broncos		0wn				Opp.			0u
A. Blue 1 1 1 0 0 0 0 0 0 0 0 0 0 0 0 0 0 0 0	FUMBLES Fum	ı Los	st	Rec.	Yds	TD	FF	Rec.	. Yds	TD	Bnds	FUMBLES FI	ım Los	t Rec.	Yds	TD	FF	Rec.	Yds	TD	Bnd
D. Stewart   0   0   0   0   0   0   0   0   0	B. Osweiler 3	3	1	2	-5	0	0	C	0 (	0	0	D. Booker	1 (	0 1	0	0	0	0	0	0	(
T. Davis   O	A. Blue	1	1	0	0	0	0	0	0 (	0	0	C. Harris Jr.	0 (	0 0	0	0	1	1	6	0	(
Final Team Statistics   Fina												D. Stewart	0 (	0 0	0	0	1	0	0	0	(
TEXANS   BRONCOS   TEXANS   TEXANS   BRONCOS   TEXANS												T. Davis	0 (	0 1	0	0	2	2	7	0	(
TEXANS   BRONCOS   TEXANS   BRONCOS   TEXANS   BRONCOS   TOTAL FIRST DOWNS   TEXANS   TEXANS   BRONCOS   TOTAL FIRST DOWNS   TEXANS   BRONCOS   TOTAL FIRST DOWNS   TOTAL RETURN YARDAGE (Not Including Kickoffs)   TOTAL RETURN YARDAGE (Not Including Kickoffs   TOTAL RETURN YARDAGE (	TOTAL 4	1	2	2	-5	0	0	0	0	0	0	TOTAL	1 (	0 1	0	0	2	2	7	0	(
TEXANS   BRONCOS   TEXANS   BRONCOS   TEXANS   BRONCOS   TOTAL FIRST DOWNS   TEXANS   TEXANS   BRONCOS   TOTAL FIRST DOWNS   TEXANS   BRONCOS   TOTAL FIRST DOWNS   TOTAL RETURN YARDAGE (Not Including Kickoffs)   TOTAL RETURN YARDAGE (Not Including Kickoffs   TOTAL RETURN YARDAGE (										IMAI	TEAM	STATISTICS									
FGS - PATS Had Blocked   0-0   0-0								TI				SIMILOTICS						TEXA	NS	BRON	NCOS
By Rushing   5	TOTAL FIRST DOV	VNS										FGs - PATs Had B	locked								0-0
By Passing         8         8         8         8         70TAL RETURN YARDAGE (Not Including Kickoffs)         11         3           By Penalty         1         0 </td <td></td> <td>7140</td> <td></td> <td>40.</td>		7140																			40.
By Penalty												TOTAL RETURN Y	ÄRDAG	E (Not	Includin	ng Kicko	ffs)				3
FOURTH DOWN EFFICIENCY   O-2-0%   O-0-0%   TOTAL NET YARDS   O-0-0%   TOTAL NET YARDS   O-0-0%   O-0												No. and Yards	Punt Ref	turns							3-3
TOTAL NET YARDS   271   347   7-8																					
Total Offensive Plays (inc. times thrown passing)			EIV(	ĴΥ				U		0-					eturns						
Average gain per offensive play			(in	c time	es thre	own na	ecina)														
NET YAŘDŠ RUŠHING						own po	,oomg,						i dila Lo								
Average gain per rushing play         5.6         5.4         EXTRA PŎINTS Made-Attempts         0-0         3           Tackles for a loss-number and yards         0-0         0-0         Kicking Made-Attempts         0-0         3           NET YARDS PASSING         131         157         FIELD GOALS Made-Attempts         3-3         3-2           Times thrown - yards lost attempting to pass         1-0         0-0         RED ZONE EFFICIENCY         0-1-0%         3-5-60           Gross yards passing         131         157         GOAL TO GO EFFICIENCY         0-0-0%         3-4-75           PASS ATTEMPTS-COMPLETIONS-HAD INTERCEPTED 41-22-0         25-14-0         SAFETIES         0         0           Avg gain per pass play (inc.# thrown passing)         3.1         6.3         FINAL SCORE         9         2           CIKCKOFFS Number-In End Zone-Touchbacks         4-3-3         6-4-3         TIME OF POSSESSION         29:22         30:3           PUNTS Number and Average         5-48.4         6-42.5         TIME OF POSSESSION         29:22         30:3					,														0		
Tackles for a loss-number and yards         0-0         0-0         Kicking Made-Attempts         0-0         3-3           NET YARDS PASSING         131         157         FIELD GOALS Made-Attempts         3-3         2-           Times thrown - yards lost attempting to pass         1-0         0-0         RED ZONE EFFICIENCY         0-1-0%         3-5-60           Gross yards passing         131         157         GOAL TO GO EFFICIENCY         0-0-0%         3-4-75'           PASS ATTEMPTS-COMPLETIONS-HAD INTERCEPTED 41-22-0         25-14-0         SAFETIES         0         0           Avg gain per pass play (inc.# thrown passing)         3.1         6.3         FINAL SCORE         9         2           CICKOFFS Number-In End Zone-Touchbacks         4-3-3         6-4-3         TIME OF POSSESSION         29:22         30:3           PUNTS Number and Average         5-48.4         6-42.5         6-42.5         6-42.5         6-42.5	Total Rushing Pl	lays										Passing									
NET YARDS PASSING         131         157         FIELD GĞALS Made-Attempts         3-3         2.           Times thrown - yards lost attempting to pass         1-0         0-0         RED ZONE EFFICIENCY         0-1-0%         3-5-60           Gross yards passing         131         157         GOAL TO GO EFFICIENCY         0-0-0%         3-4-75'           PASS ATTEMPTS-COMPLETIONS-HAD INTERCEPTED 41-22-0         25-14-0         SAFETIES         0         0           Avg gain per pass play (inc.# thrown passing)         3.1         6.3         FINAL SCORE         9         2           KICKOFFS Number-In End Zone-Touchbacks         4-3-3         6-4-3         TIME OF POSSESSION         29:22         30:3           PUNTS Number and Average         5-48.4         6-42.5         TIME OF POSSESSION         29:22         30:3																					3-
Times thrown - yards lost attempting to pass 1-0 0-0 Gross yards passing 131 157 GOAL TO GO EFFICIENCY 0-1-0% 3-5-60* GOAL TO GO EFFICIENCY 0-0-0% 3-4-75* GOAL TO GO EFFICIENCY 0-0-0% 3-4-75* AVIG gain per pass play (inc.# thrown passing) 3.1 6.3 FINAL SCORE 9 2 2 30:3* PUNTS Number and Average 5-48.4 6-42.5			mb	er and	yards	5															
Gross yards passing 131 157 PASS ATTEMPTS-COMPLETIONS-HAD INTERCEPTED 41-22-0 25-14-0 Avg gain per pass play (inc.# thrown passing) 3.1 6.3 FINAL SCORE 9 2 CIKCKOFFS Number-In End Zone-Touchbacks 4-3-3 6-4-3 FINAL SCORE 99.2 PUNTS Number and Average 5-48.4 6-42.5			- 10	et atta	metic	a to re	100					PED 70NE EEEIOU	ENICA TR-ALLGIL	ipis						2 F	
PASS ATTEMPTS-COMPLETIONS-HAD INTERCEPTED 41-22-0 25-14-0 Avg gain per pass play (inc.# thrown passing) 3.1 6.3 FINAL SCORE 9 2 (ICKOFFS Number-In End Zone-Touchbacks 4-3-3 6-4-3 TIME OF POSSESSION 29:22 30:3 PUNTS Number and Average 5-48.4 6-42.5			10	oi dile	ıııhrıı)	y to pa	155														
Avg gain per pass play (inc.# thrown passing) 3.1 6.3 FINAL SCORE 9 2 KICKOFFS Number-In End Zone-Touchbacks 4-3-3 6-4-3 TIME OF POSSESSION 29:22 30:3 PUNTS Number and Average 5-48.4 6-42.5	σισσο γαιμο μαδ		PLI	ETION	S-НАГ	INTF	RCEPT	ED 4		25			OILINO I					U-U-		0-4-	-13
KICKOFFS Number-In End Zone-Touchbacks 4-3-3 6-4-3 TIME OF POSSESSION 29:22 30:3 PUNTS Number and Average 5-48.4 6-42.5	PASS ATTEMPTS-							'													
	PASS ATTEMPTS- Avg gain per pas	s pla	ıy (	inc.# t	throwr	n passi	ing)		3.1		6.3	FINAL SCORE							9		2
Had Riocked O O	Avg gain per pas KICKOFFS Number	ss pla r-In E	nd	Zone-					4-3-3		6-4-3		SION					29		3	2 30:3
	Avg gain per pas KICKOFFS Number PUNTS Number an	ss pla r-In E	nd	Zone-					4-3-3 5-48.4	(	6-4-3 6-42.5		SION					29		3	

							,	D D	T-4-4-)								
							( )	Press B	ox Totals)								
PLAYER	UT	Α	TT	S-YDS	I-YDS	PD	FF	FR	PLAYER	UT	Α	TT	S-YDS	I-YDS	PD	FF	FR
T. Ward	3	5	8	0-0	0-0	2	0	0	S. Williams	1	2	3	0-0	0-0	0	0	0
C. Harris Jr.	6	1	7	0-0	0-0	0	1	1	J. Crick	0	3	3	0-0	0-0	1	0	0
D. Stewart	3	3	6	0-0	0-0	0	1	0	W. Parks	1	1	2	0-0	0-0	0	0	0
S. Ray	2	3	5	0-0	0-0	0	0	0	D. Watson	1	0	1	0-0	0-0	0	0	0
A. Talib	3	1	4	0-0	0-0	3	0	0	J. Simmons	1	0	1	0-0	0-0	0	0	0
T. Davis	2	2	4	0-0	0-0	0	0	1	B. Roby	1	0	1	0-0	0-0	0	0	0
C. Nelson	2	2	4	0-0	0-0	0	0	0	D. Kilgo	0	1	1	0-0	0-0	0	0	0
B. Marshall	2	2	4	0-0	0-0	0	0	0	S. Barrett	0	1	1	0-0	0-0	0	0	0
V. Miller	3	0	3	0-0	0-0	0	0	0	B. Winn	0	1	1	0-0	0-0	0	0	0
D. Wolfe	2	1	3	0-0	0-0	1	0	Λ	TEAM TOTALS	34	29	62	1-0	0-0	7	2	2





# Denver 27, San Diego 19

Sunday, Oct. 30, 2016 • 2:05 p.m. MDT • Sports Authority Field at Mile High • Denver

WEATHER: Partly Cloudy, 76°, Wind SE 15 mph • TIME: 3:29 • ATTENDANCE: 76,756

Behind three takeaways, including a 49-yard interception returned for a touchdown by cornerback Bradley Roby, the Denver Broncos topped their AFC West rivals, the San Diego Chargers, 27-19 in the second meeting between the two teams in a 17-day span.

In his first career start, rookie running back Devontae Booker helped spark the Broncos' offense with 84 total yards and a touchdown.

The game marked Denver's first divisional win of the year and its second victory aided by a defensive score.

Denver opened the game with a 9-play, 65-yard drive, which culminated in a 28-yard field goal from kicker Brandon McManus, giving the Broncos an early 3-0 lead.

The Chargers responded on their first drive of the game with a touchdown to jump ahead 7-3. Quarterback Philip Rivers hit tight end Antonio Gates for a 7-yard touchdown pass, his first of two on the day.

With 9:22 remaining in the second quarter, the Broncos regained a lead they would not relinquish. Roby jumped a pass from Rivers, taking it 49 yards up the sideline for a pick-six, giving Denver a 10-7 lead.

Quarterback Trevor Siemian fumbled on a Chargers sack with under five minutes remaining in the first half, but San Diego could not capitalize as kicker Josh Lambo pushed a 45-yard field goal wide right.

On the Chargers' opening drive of the second half, safety Darian Stewart picked off a Rivers pass, returning it 25 yards to San Diego's 10-yard line.

Two plays later, Booker found the end zone from three yards out to extend the Denver lead to 17-7.

The Broncos' defense forced another turnover on the Chargers' next drive, as safety T.J. Ward put Denver in scoring position at San Diego's 7-yard line after a 23-yard interception return.

Two plays later, Booker fumbled the ball reaching across the goal line, leading to a 13-play, 98-yard drive from the Chargers resulting in a touchdown for the visitors. Denver outside linebacker Shaquil Barrett blocked the extra point to keep the score at 17-13.

Early in the fourth quarter, running back Juwan Thompson pushed into the end zone from one yard out to put the home team up 24-13.

San Diego's defense picked up a pick-six of its own after corner-back Casey Hayward took an interception 24 yards to the house. Rivers' two-point conversion to tight end Hunter Henry failed, as Denver maintained a 24-19 lead.

The Broncos tacked on a 22-yard field goal and punter Riley Dixon boomed a 68-yard punt from his own end zone late in the fourth to help seal Denver's victory.

#### **OFFICIALS:**

Referee — Tony Corrente (99); Umpire — Dan Ferrell (64); Head Linesman — Patrick Turner (13); Line Judge — Tim Podraza (47); Side Judge — Rob Vernatchi (75); Field Judge — Buddy Horton (82); Back Judge — Todd Prukop (30); Replay — Russell Yurk

### **DENVER BRONCOS**

<b>OFFE</b>	NSF		DEFEN	ISF-	
					D 14/ 1/
WK	88	D. Thomas	DE	95	D. Wolfe
LT	73	R. Okung	NT	92	S. Williams
LG	76	M. Garcia	DE	93	J. Crick
C	61	M. Paradis	SLB	58	V. Miller
RG	79	M. Schofield	WLB	56	S. Ray
RT	71	D. Stephenson	ILB	52	C. Nelson
TE	85	V. Green	ILB	51	T. Davis
WR	10	E. Sanders	LCB	29	B. Roby
QB	13	T. Siemian	RCB	25	C. Harris Jr.
RB	23	D. Booker	SS	43	T. Ward
FB	32	A. Janovich	FS	26	D. Stewart

BRONCOS SUBSTITUTIONS: KK 8 B.McManus, P 9 R.Dixon, WR 11 J.Norwood, WR 16 B.Fowler, S 31 J.Simmons, S 34 W.Parks, RB 35 K.Bibbs, CB 36 K.Webster, CB 37 L.Doss, RB 40 J.Thompson, LS 42 C.Kreiter, OLB 48 S.Barrett, ILB 50 Z.Anderson, C 53 J.Ferentz, OLB 57 D.Watson, OL 74 T.Sambrailo, TE 82 J.Heuerman, TE 86 J.Phillips, WR 87 J.Taylor, OLB 94 D.Ware, DE 97 B.Winn, NT 98 D.Kilgo, DE 99 A.Gotsis. DID NOT PLAY: QB 12 P.Lynch. INACTIVE: QB 4 A.Davis, WR 14 C.Latimer, CB 21 A.Talib, ILB 54 B.Marshall, G 60 C.McGovern, T 70 B.Turner, TE 83 A.Derby.

# SAN DIEGO CHARGERS

OFFE	NCE		DEFEN	IQF_	
OIIL	INOL		DELLE	IOL	
WR	15	D. Inman	DE	99	J. Bosa
LT	77	K. Dunlap	NT	92	B. Mebane
LG	74	O. Franklin	DT	94	C. Liuget
C	68	M. Slauson	OLB	54	M. Ingram
RG	76	D. Fluker	ILB	57	J. Brown
RT	72	J. Barksdale	ILB	52	D. Perryman
TE	85	A. Gates	OLB	51	K. Emanuel
TE	86	H. Henry	LCB	24	B. Flowers
QB	17	P. Rivers	RCB	26	C. Hayward
RB	28	M. Gordon	SS	31	A. Phillips
TE	84	S. McGrath	FS	20	D. Lowery

CHARGERS SUBSTITUTIONS: K 2 J.Lambo, P 8 D.Kaser, QB 10, Clemens, WR-KR 12 T.Benjamin, WR 16 Ty.Williams, S 23 D.McCoil, S 25 D.Stuckey, RB 27 K.Farrow, RB-KR 33 D.McCluster, FB 34 D.Watt, CB 41 S.Williams, CB 42 T.Williams, OLB 46 C.Landrum, LS 47 M.Windt, ILB 53 J.Perry, ILB 56 K.Toomer, OLB 58 To.Williams, DT 71 D.Square, C-G 73 S.Pulley, G-T 75 C.Hairston, WR 83 G.Whalen, DE 93 D.Philon, DT 95 T.Palepoi. DID NOT PLAY: WR 89 I. Burse, INACTIVE: CB 29 C.Mager, S 37 J.Addae, TE 45 A.Cleveland, C 62 M.Tuerk, T 78 T.Burwell, G-T 79 K.Wiggins, OLB 97 J.Attaochu.

		1	2	3	4	OT	TOTAL	FIELD GOALS (made ( ) & missed)
VISITOR	San Diego Chargers	7	0	6	6	_	19	J. Lambo 45WL
HOME	Denver Broncos	3	7	7	10	_	27	B. McManus (28) (22)
Team	Qtr Clock Time	PLAY DE	SCRIPTIO	N (Extra P	oint) (Drive	Info)		SCORE Visitor Home

Team	Qtr	Clock Time	PLAY DESCRIPTION (Extra Point) (Drive Info)	SC( Visitor	ORE Home
BRONCOS	1	11:05	B. McManus 28 yd. Field Goal (9-65, 3:55)	0	3
CHARGERS	1	7:24	A. Gates 7 yd. pass from P. Rivers (J. Lambo kick) (7-85, 3:41)	7	3
BRONCOS	2	9:10	B. Roby 49 yd. interception return (B. McManus kick) (2-10, 0:45)	7	10
BRONCOS	3	12:45	D. Booker 3 yd. run (B. McManus kick) (2-10, 0:45)	7	17
CHARGERS	3	4:02	T. Benjamin 14 yd. pass (kick blocked) (13-75, 6:30)	13	17
BRONCOS	4	12:32	J. Thompson 1 yd. run (B. McManus kick) (13-75, 6:30)	13	24
CHARGERS	4	8:02	C. Hayward 24 yd. interception return (pass failed)	19	24
BRONCOS	4	5:19	B. McManus 22 yd. Field Goal (6-71, 2:43)	19	27



										( Sep. )								
							FINA	L IN	DIVID	JAL STATISTIC	S							
		San	Dieg	jo Cha	arge	rs							Denve	r Bror	1008			
RUSHING		ATT		YDS		AVG		LG	TD	RUSHING		ATT	Υ	DS	AVG		LG	TI
M. Gordon		23		111		4.8		20	0	D. Booker		19		54	2.8		18	
K. Farrow		3		12		4.0		6	0	K. Bibbs		2		4	2.0		5	
										J. Thompson		1		1	1.0		1	
TOTAL		26		123		4.7		20	0	T. Siemian <b>TOTAL</b>		3 <b>25</b>		-2 <b>57</b>	-0.7 <b>2.3</b>		0 <b>18</b>	:
TOTAL		20				4.1		20	U	TUTAL		20				)	10	
					TKD/										KD/			
PASSING	ATT	CMP	YD		YD	TD	LG	IN	Rtg.	PASSING	ATT	CMP				D LG	IN	Rtg
P. Rivers	47 <b>47</b>	20	26		/21	2	53	3	48.8	T. Siemian	38	20				0 40 0 40	1	65.
TOTAL	41	20	26	/ 4	/21	2	53	3	48.8	TOTAL	38	20	276		1/9	0 40	1	65.2
PASS RECEIVING			NO		DS		/G	LG	TD	PASS RECEIVING			NO		YDS	AVG	LG	TI
D. Inman				4	72		3.0	37	0	D. Thomas				5	79	15.8	40	(
M. Gordon				4	44		.0	30	0	D. Booker				5	30	6.0	12	
A. Gates				4 3	33 44		3.3 1.7	12	1	E. Sanders				4 4	68 55	17.0 13.8	37 31	
T. Benjamin H. Henry				ა 2	14		i.7 '.0	18 7	0	V. Green J. Taylor					35	35.0	35	,
D. Watt				1	53		3.0	53	0	J. Norwood					9	9.0	9	
Ty. Williams				1	4		1.0	4	0	0. 140111000					J	0.0	0	
D. McCluster				1	3		3.0	3	0									
TOTAL			2		267	13		53	2	TOTAL			21	0	276	13.8	40	1
INTERCEPTIONS			NO	YD		AVG		LG	TD	INTERCEPTIONS			NO	YDS		AVG	LG	TI
C. Hayward			1	2		24.0		24	1	B. Roby			1	49		49.0	49	- 11
G. Haywaru			'	۷.	+	24.0		24	'	D. Stewart			1	25		45.0 25.0	25	(
										T. Ward			1	23		23.0	23	(
TOTAL			1	2	4	24.0		24	1	TOTAL			3	97	3	32.3	49	1
PUNTING	NO	YD	S	AVG		NET	ТВ	IN20	LG	PUNTING	N	า	YDS	AVG	N	ET TE	IN20	) LO
D. Kaser	5	28		57.0		46.0	2	2	62	R. Dixon		5	253	50.6		7.8 (		
TOTAL	5	28		57.0		16.0	2	2	62	TOTAL		5	253	50.6		7.8		
PUNT RETURNS D. McCluster		N	3	YDS 14		V <b>G</b> 1.7	<b>FC</b> 2	<b>LG</b> 6	<b>TD</b> 0	PUNT RETURNS J. Norwood			<b>NO</b> 2	YDS 15	<b>AV</b> 7.		L(	
D. Micciuster			3	14	4	+.1	2	0	U	[DOWNED]			1	0	0.		10	) ( - (
										[TOUCHBACK]			2	0	0.			
RETURNS			3	14	4	1.7	2	6	0	TOTAL			2	15	7.		10	
											•							
KICKOFF RETURNS			0	YDS		VG	<b>FC</b> 0	<b>LG</b> 25	TD	KICKOFF RETURN	8		NO 4	YDS 0	AV		L	
G. Whalen D. McCluster			1	25 17		5.0 7.0	0	25 17	0	[TOUCHBACK]			4	U	0.	.0 0	_	- (
[TOUCHBACK]			4	0		0.0	0		0									
RETURNS			2	42		.0	Õ	25	Ö	RETURNS			0	0	0.	.0 0	_	- (
		_																
San Diego Chargers		0wn	V.I.	TD		Opp.	V.1-	TD	Out	Denver Broncos	F 1	0wn	V-1-	TD		Opp.	. T	Ou
FUMBLES Fun J. Bosa	<b>n Lost</b> 0 0	Rec.	Yds 0	<b>TD</b> 0	FF 1	Rec.	Yds 0	<b>TD</b> 0	Bnds 0	FUMBLES T. Siemian	Fum Los 2 1	t <b>Rec</b> .	Yds -1	<b>TD</b> 0	<b>FF I</b>	Rec. Y	<b>ds TE</b> 0 (	) Bnd:
	0 0	0	0	0	1	0	0	0	0	D. Booker	1 1			0	0	0	0 (	
	0 0	0	0	0	1	0	0	0	0	J. Norwood	1 (			0	0	0	0 (	
	0 0	0	0	0	0	1	0	0	0	K. Bibbs	0 (			0	0	0	0 (	
	0 0	0	0	0	0	1	0	0	0	J. Taylor	0 0			0	0	0		) (
	0 0	0	0	0	3	2	0	0	0	TOTAL	4 2	2 2	-1	0	0	0	0 (	) (
							-	INIAI	TEAR	STATISTICS								
							г	INAL	IEAN	STATISTICS								
						CHAR	GERS	BR0	NCOS						CH/	ARGERS	BRO	NCOS
TOTAL FIRST DOV	VNS						21		15	FGs - PATs Had	Blocked					0-1		0-0
By Rushing							5		5	Net Punting Ave						46.0		47.8
By Passing							14		10	TOTAL RETURN			Including	g Kicko	ffs)	38		112
By Penalty THIRD DOWN EFF	ICIENC	v				7 17	2 -41%	E 10	0	No. and Yards						3-14		2-1
FOURTH DOWN E							2-0%		5-33% -1-0%	No. and Yards No. and Yards						2-42 1-24		0- 3-9
TOTAL NET YARD		10 1				0-	369	0	324	PENALTIES Num			ituilio			8-52		6-4
Total Offensive		nc. times	s thro	wn pas	sina)		77		64	FUMBLES Numb						0-0		4-
Average gain pe	r offens	sive play			0,		4.8		5.1	TOUCHDOWNS						3		
NET YARDS RUSH							123		57	Rushing						0		
Total Rushing P							26		25	Passing						2		
Average gain pe Tackles for a los			ıardo				4.7 1-1		2.3 5-9	Interceptions EXTRA POINTS I	Made A++	mnte				1 1-3		3-
NET YARDS PASS		Jei allu j	yarus				246		267	Kicking Made						1-2		3-
Times thrown -		ost atten	nptina	to pas	S		4-21		1-9	Passing Made						0-1		0-
Gross yards pas	ssing						267		276	FIELD GOALS M	ade-Attem					0-1		2-
PASS ATTEMPTS-	-COMPL					ED 47		38	3-20-1	RED ZONE EFFIC	CIENCY					2-3-67%		3-33%
Avg gain per pa					g)		4.8		6.8	GOAL TO GO EFI	FICIENCY				1	1-2-50%	2-4	4-50%
KICKOFFS Number			oucht	acks			4-4-4	,	6-5-4	SAFETIES						0		0.
PUNTS Number at Had Blocked	iu Aver	aye				5	-57.0 0		5-50.6 0	FINAL SCORE TIME OF POSSE	SSION					19 33:08		27 26:52
i iau DiUUKEU							U		U	· IIIVIL UI FUSSE	OOIOIV					55.00		20.02
						P	יים	000	DEFE	ICIVE CTATIOT	100							
						B	HUN	rn2	NEFE	ISIVE STATIST	168							

					D	NUNU	OO L	JEFEN	ISIVE STATI	31163							
							(	Press B	ox Totals)								
PLAYER	UT	Α	TT	S-YDS	I-YDS	PD	FF	FR	PLAYER	UT	Α	TT	S-YDS	I-YDS	PD	FF	FR
T. Ward	7	3	10	1-8	1-23	1	0	0	S. Williams	1	1	2	0-0	0-0	0	0	0
T. Davis	3	5	8	0-0	0-0	1	0	0	S. Ray	0	2	2	0-0	0-0	0	0	0
B. Roby	4	3	7	0-0	1-49	2	0	0	J. Simmons	1	0	1	1-9	0-0	0	0	0
C. Harris Jr.	5	1	6	0-0	0-0	1	0	0	L. Doss	1	0	1	0-0	0-0	2	0	0
C. Nelson	1	4	5	0-0	0-0	1	0	0	W. Parks	1	0	1	0-0	0-0	0	0	0
V. Miller	2	2	4	1-1	0-0	0	0	0	K. Webster	1	0	1	0-0	0-0	0	0	0
B. Winn	2	2	4	0-0	0-0	0	0	0	A. Gotsis	0	1	1	0-0	0-0	0	0	0
D. Stewart	3	0	3	0-0	1-25	1	0	0	S. Barrett	0	1	1	0-0	0-0	0	0	0
D. Wolfe	1	2	3	0-0	0-0	1	0	0	D. Ware	0	0	0	0-0	0-0	1	0	0
J. Crick	1	1	2	1-3	0-0	2	0	0	TEAM TOTALS	34	28	62	4-21	3-97	13	0	0





# Oakland 30, Denver 20

Sunday, Nov. 6, 2016 • 5:30 p.m. PST • Oakland-Alameda County Coliseum • Oakland, Calif.

**WEATHER:** Partly Cloudy, 65°, Wind W 6 mph • **TIME:** 3:18 • **ATTENDANCE:** 54, 957

The Denver Broncos lost their first game in Oakland in six years by a score of 30-20 in a battle of 6-2 teams at the midway point of the season.

The Raiders rushed for 218 yards and three touchdowns while bottling up Denver's running game, which accumulated just 33 yards on 12 attempts.

Broncos running back Kapri Bibbs accumulated 159 all-purpose yards (11 rushing, 69 receiving and 79 kickoff return yards) and a touchdown during the game, but Denver otherwise struggled to move the ball or develop an offensive rhythm all game.

The Raiders were aggressive early, out-gaining the Broncos 137-9 in the first quarter and opening a 6-0 lead. Oakland kicker Sebastian Janikowski hit field goals from 24 yards and 29 yards, respectively, on consecutive drives to give the home team the lead.

Three plays into the second quarter, the Raiders padded their advantage as running back Latavius Murray capped a 9-play, 57-yard drive with a 1-yard touchdown run—his first of three on the day.

Facing a 13-0 deficit, Denver responded with a scoring drive of its own. Broncos quarterback Trevor Siemian hit wide receiver Jordan Norwood for a 36-yard pass to cut Oakland's lead to 13-7.

With less than two minutes remaining in the first half, Murray found the end zone again from one yard out to put the Raiders up 20-7.

Denver then marched down the field and hit a 55-yard field goal from kicker Brandon McManus as time expired in the half to take a 20-10 deficit into halftime.

After a scoreless third quarter, McManus split the uprights from 44 yards out making it a one-possession game at 20-13. The 11-play, 73-yard drive was highlighted by a huge third down conversion from Siemian to wide receiver Emmanuel Sanders for 18 yards and a 26-yard connection between Siemian and tight end Virgil Green.

Raiders quarterback Derek Carr engineered a 10-play, 58-yard drive to set up Janikowski for a 35-yard field goal and a 23-13 lead. With the Broncos marching on their own 47-yard line, Oakland

defensive end Khalil Mack forced the first turnover of the game as he strip-sacked Siemian, recovering the ball at Denver's 39-yard line.

With the aid of multiple defensive penalties, Carr and the Raiders capitalized off the fumble after Murray scampered up the middle from one yard out for his third score of the game. The touchdown put Oakland up 30-13 with six minutes left in the game.

Siemian and the Broncos' offense refused to go down quietly as less than a minute after Murray's latest score, Bibbs took a short pass from Siemian 69-yards for a touchdown, pulling Denver back within 10, 30-20.

The Broncos' comeback attempt was cut short when Siemian's fourth-down pass was intercepted by safety Reggie Nelson just before the two-minute warning.

#### **OFFICIALS:**

Referee — Clete Blakeman (34); Umpire — Ramon George (128); Head Linesman — Hugo Cruz (94); Line Judge — Jeff Seeman (45); Side Judge — Joe Larrew (73); Field Judge — Adrian Hill (29); Back Judge — Steve Patrick (17); Replay — Richard Reels

### **DENVER BRONCOS**

<b>OFFE</b>	NSF		DEFEN	ISF-	
WR		D. Thomas		-	D. Wolfe
LT	73	R. Okung	NT	92	S. Williams
LG	76	M. Garcia	DE	93	J. Crick
C	61	M. Paradis	SLB	58	V. Miller
RG	79	M. Schofield	WLB	56	S. Ray
RT	71	D. Stephenson	ILB	54	B. Marshall
TE	85	V. Green	ILB	51	T. Davis
WR	10	E. Sanders	LCB	29	B. Roby
QB	13	T. Siemian	RCB	25	C. Harris Jr.
RB	23	D. Booker	SS	43	T. Ward
TE	83	A. Derby	FS	26	D. Stewart

BRONCOS SUBSTITUTIONS: K 8 B.McManus, P 9 R.Dixon, WR 11 J.Norwood, WR 16 B.Fowler, S 31 J.Simmons, FB 32 A.Janovich, S 34 W.Parks, RB 35 K.Bibbs, CB 37 L.Doss, DB 39 T.Nixon, RB 40 J.Thompson, LS 42 C.Kreiter, OLB 48 S.Barrett, ILB 50 Z.Anderson, ILB 52 C. Nelson, OLB 57 D.Watson, TE 82 J.Heuerman, WR 87 J.Taylor, OLB 94 D.Ware, DE 97 B.Winn, DE 99 A.Gotsis. DID NOT PLAY: QB 12 P.Lynch, C 53 J.Ferentz, OL 74 T.Sambrailo. INACTIVE: QB 4 A.Davis, WR 14 C.Latimer, CB 21 A.Talib, CB 36 K.Webster, G 60 C.McGovern, T 70 B.Turner, NT 98 D.Kilgo.

### **OAKLAND RAIDERS**

OFFE	NSE		DEFEN	ISF-	
					I Mord
WR	10	M. Crabtree	DE	90	J. Ward
LT	72	D. Penn	DT	96	D. Autry
LG	70	K. Osemele	DE	52	K. Mack
C	61	R. Hudson	SLB	51	B. Irvin
RG	66	G. Jackson	MLB	54	P. Riley
RT	77	A. Howard	WLB	53	M. Smith
TE	88	C. Walford	LCB	29	D. Amerson
WR	89	A. Cooper	RCB	38	T. Carrie
QB	4	D. Carr	CB	25	D. Hayden
RB	28	L. Murray	FS	27	R. Nelson
Т	79	D. Kirkland	SS	42	K. Joseph

RAIDERS SUBSTITUTIONS: P 7 M.King, WR 10 S.Roberts, K 11 S.Janikowski, WR 16 J.Holton, WR 18 A.Holmes, S 20 N.Allen, RB 22 T.Jones, RB 30 J.Richard, CB 32 A.Hamilton, RB 33 D.Washington, DB 39 K.McGill, S 41 B.Trawick, FB/RB 49 J.Olawale, LB 56 D.Bates, LB 57 C.James, LS 59 J.Condo, T 71 M.Watson, DT 75 D.Latham, G/C 76 J.Feliciano, DT 78 J.Ellis, TE 81 M.Rivera, DT 90 D.Williams, LB 91 S.Calhoun. DID NOT PLAY: 08 14 M.McGloin. INACTIVE: QB 8 C.Cook, CB 21 S.Smith, CB 23 D.McDonald, T 73 M.McCants, G 74 V.Alexander, TE 85 R.O'Malley, DT 92 S.McGee.

			1	2	3	4	ОТ	TOTAL		FIELD GOALS (made	( ) & mi	ssed)
VISITOR	Denver B		0	10	0	10	_	20		B. McManus (55) (		
HOME	Oakland I	Raiders	6	14	0	10	_	30		S. Janikowski (24) (2	29) 48WR	(35)
Team	Qtr	Clock Time	PLAY D	ESCRIPTIO	N (Extra F	oint) (Driv	ve Info)				SC( Visitor	RE Home
RAIDERS	1	10:21	S. Janiko	wski 24 yd. F	ield Goal (8	3-47, 4:12)					0	3
RAIDERS	1	4:52	S. Janiko	wski 29 yd. F	ield Goal (9	9-47, 4:27)					0	6
RAIDERS	2	14:07	L. Murray	1 yd. run (S	. Janikows	ki kick) (9-5	7, 4:28)				0	13
BRONCOS	S 2	8:22	J. Norwo	od 36 yd. pas	ss from T. S	Siemian (B. I	McManus k	cick) (7-84, 3:3	31)		7	13
RAIDERS	2	1:25	L. Murray	1 yd. run (S	. Janikows	ki kick) (6-7	5, 1:39)				7	20
BRONCOS	S 2	0:00	B. McMai	nus 55 yd. Fi	eld Goal (7-	43, 1:25)					10	20
BRONCOS	S 4	14:56	B. McMai	nus 44 yd. Fi	eld Goal (1	1-73, 4:38)					13	20
RAIDERS	4	8:19	S. Janiko	wski 35 yd. F	ield Goal (1	10-58, 6:37)					13	23
RAIDERS	4	6:09	L. Murray	1 yd. run (S	. Janikows	ki kick) (4-3	9, 1:04)				13	30
BRONCOS	S 4	5:18	K. Bibbs	69 yd. pass f	rom T. Sier	nian (B. McI	Manus kick	) (2-75, 0:51)			20	30



										_		<b>∵</b> 14'		_							
								FINA	AL IN	DIVID	JAL STATIST	ICS									
			[	)enve	er Br	oncos								(	Oakla	nd Ra	iders	•			
RUSHING			ATT		YDS	;	AVG		LG	TD	RUSHING			ATT	,	YDS	A۱	/G	LG		TI
D. Booker			10		22	2	2.2		5	0	L. Murray			20		114	5	.7	42		
K. Bibbs			2		11		5.5		10	0	J. Richard			8		62	7	.8	28		
											D. Washington			10		35	3	.5	8		
											J. Olawale			1		4		.0	4		
											D. Carr			4		3		.8	6		
TOTAL			12		33	,	2.8		10	0	TOTAL			43		218		.1	42		
IUIAL			12		33	TKD/	2.0		10	U	TUTAL			43			KD/	. 1	42		
DACCINO		ATT	CMD	VI	10		TD	10	INI	Di-	DACCING		ATT	CMD	VD			TD	1.0	IM	Die
PASSING		ATT	CMP	YI		YD	TD	LG	IN	Rtg.	PASSING	,	ATT	CMP	YD		YD	TD	LG	IN	Rtg
T. Siemian		37	18		83	2/17	2	69	1	81.2	D. Carr		31	20	18		2/5	0	21	0	80.
TOTAL		37	18		B3	2/17	2	69	1	81.2	TOTAL		31	20	18		2/5	0	21	0	80.
PASS RECEIVING	ì			N	10	YDS		AVG	LG	<b>TD</b> 0	PASS RECEIVIN	G			1	NO	YDS		AVG	LG	T
D. Thomas					5	56		1.2	23		A. Cooper					6	56		9.3	21	
E. Sanders					5	47		9.4	18	0	S. Roberts					3	32		10.7	21	
J. Norwood					2	56		28.0	36	1	M. Crabtree					2	27		13.5	14	
V. Green					2	37		8.5	26	0	A. Holmes					2	27		13.5	16	
K. Bibbs					1	69		9.0	69	1	C. Walford					2	13		6.5	15	
D.Booker					1	8		8.0	8	0	J. Richard					2	10		5.0	11	
J. Taylor					1	6		6.0	6	0	L. Murray					1	13		13.0	13	
B. Fowler					1	4		4.0	4	0	M. Rivera					1	6		6.0	6	
											D. Washington					1	0		0.0	0	
TOTAL					18	283	1	5.7	69	2	TOTAL					20	184		9.2	21	
NTERCEPTIONS				NO	١	/DS	AV	G	LG	TD	INTERCEPTION	S			NO	YDS		AVG		LG	Т
											R. Nelson				1	7		7.0		7	
TOTAL				0		0	0.	0	_	0	TOTAL				1	7		7.0		7	
PUNTING		NO	Υ	DS	AV	G	NET	ТВ	IN20	LG	PUNTING		NO		YDS	AVG	ì	NET	ТВ	IN20	L
R. Dixon		6		67	44.		39.2	0	0	59	M. King		4		169	42.3		39.3	0	2	5
TOTAL		6		67	44.		39.2	0	0	59	TOTAL		4		169	42.3		39.3	0	2	
PUNT RETURNS				NO	YDS	A	/G	FC	LG	TD	PUNT RETURNS				NO	YDS	Δ	VG	FC	LG	Т
J. Norwood				1	12		2.0	1	12	0	J. Richard				4	26		6.5	1	11	
[DOWNED]				2	0		0.0	0		0	T. Carrie				1	6		6.0	0	6	
RETURNS				1	12		2. <b>0</b>	1	12	0	TOTAL				5	32		6.4	1	11	
<b>KICKOFF RETURI</b> K. Bibbs	NS			NO 4	<b>YDS</b> 79		<b>/G</b> 9.8	<b>FC</b> 0	<b>LG</b> 26	<b>TD</b> 0	KICKOFF RETUI J. Richard	KNS			<b>NO</b> 1	YDS 26		. <b>VG</b> .6.0	<b>FC</b> 0	<b>LG</b> 26	TI
									20												
[TOUCHBACK]				3	0	(	0.0	0	_	0	T. Jones				1	15		5.0	0	15	
RETURNS				4	79	19	1.8	0	26	0	[TOUCHBACK] RETURNS				2 <b>2</b>	0 <b>41</b>		0.0 <b>0.5</b>	0 <b>0</b>	26	
			0											O							
Denver Broncos FUMBLES F	Fum	Lost	Own Rec.	Yds	TD	FF	Opp Rec		TD	Out Bnds	Oakland Raider FUMBLES	s Fum	Lnst	Own Rec.	Yds	TD	FF	Opp. Rec.	. Yds	TD	Oı Bnd
T. Siemian	1	1	0	0	0		1166		0	0	K. Mack	0	0	0	0	0	1	1		0	Dilu
TOTAL	1	1	0	0	0		í		0	0	TOTAL	0	0	0	0	0	1	1		0	
	_																_				
								F	INAL	IEAN	STATISTICS										
							BRO	ONCOS	RA	IDERS	ı <del></del>						- 1	BRON		RAI	
TOTAL FIRST D	OWI	NS						13		30	FGs - PATs Ha		ked						0-0		0-
By Rushing								1		11	Net Punting A		D 4 0 5	/B1-4 1	a a la colt	1/:-1	- (( - )		39.2		39.
By Passing								9		12	TOTAL RETUR				ncludii	ng Kicko	otts)		12		3
By Penalty	CEIC	JENIO	<i>y</i>				2 4	1 270/	E 4.	7 4-36%	No. and Yai								1-12 4-79		5-3
THIRD DOWN E FOURTH DOWN								1-27% 1-1-0%		4-36% -0-0%	No. and Yai No. and Yai							•	4-79 0-0		2-4
TOTAL NET YAF		IUIEIV	UI				U	299	0	397	PENALTIES N				tui 115			19.	-104		8-7
Total Offensiv		avs (ii	nc. tim	es thro	า งพุท ก	assina\		51		76	FUMBLES Nur							12	1-1		0-7
Average gain					p	using)		5.9		5.2	TOUCHDOWN		200						2		U
NET YARDS RU				-				33		218	Rushing								0		
Total Duching								12		12	Dogging								ñ		

	F	INAL IEAN	I STATISTICS		
	BRONCOS	RAIDERS		BRONCOS	RAIDERS
TOTAL FIRST DOWNS	13	30	FGs - PATs Had Blocked	0-0	0-0
By Rushing	1	11	Net Punting Average	39.2	39.3
By Passing	9	12	TOTAL RETURN YARDAGE (Not Including Kickoffs)	12	39
By Penalty	3	7	No. and Yards Punt Returns	1-12	5-32
THIRD DOWN EFFICIENCY	3-11-27%	5-14-36%	No. and Yards Kickoff Returns	4-79	2-41
FOURTH DOWN EFFICIENCY	0-1-0%	0-0-0%	No. and Yards Interception Returns	0-0	1-7
TOTAL NET YARDS	299	397	PENALTIES Number and Yards	12-104	8-72
Total Offensive Plays (inc. times thrown passing)	51	76	FUMBLES Number and Lost	1-1	0-0
Average gain per offensive play	5.9	5.2	TOUCHDOWNS	2	3
NET YARDS RUSHING	33	218	Rushing	0	3
Total Rushing Plays	12	43	Passing	2	0
Average gain per rushing play	2.8	5.1	EXTRA POINTS Made-Attempts	2-2	3-3
Tackles for a loss-number and yards	1-2	1-3	Kicking Made-Attempts	2-2	3-3
NET YARDS PASSING	266	179	FIELD GOALS Made-Attempts	2-2	3-4
Times thrown - yards lost attempting to pass	2-17	2-5	RED ZONE EFFICIENCY	0-0-0%	3-6-50%
Gross yards passing	283	184	GOAL TO GO EFFICIENCY	0-0-0%	3-3-100%
PASS ATTEMPTS-COMPLETIONS-HAD INTERCEPTE		31-20-0	SAFETIES	0	0
Avg gain per pass play (inc.# thrown passing)	6.8	5.4	FINAL SCORE	20	30
KICKOFFS Number-In End Zone-Touchbacks	4-2-2	7-6-3	TIME OF POSSESSION	18:32	41:28
PUNTS Number and Average	6-44.5	4-42.3			
Had Blocked	U	0	I and the second		

					D	HONC	JUS L	LI LI	ISIVE STATI	01100							
							(	Press B	ox Totals)								
PLAYER	UT	Α	TT	S-YDS	I-YDS	PD	FF	FR	PLAYER	UT	Α	TT	S-YDS	I-YDS	PD	FF	FF
B. Roby	8	1	9	1-0	0-0	0	0	0	V. Miller	1	1	2	1-5	0-0	0	0	(
T. Ward	8	0	8	0-0	0-0	0	0	0	D. Wolfe	1	1	2	0-0	0-0	0	0	(
D. Stewart	8	0	8	0-0	0-0	0	0	0	W. Parks	1	1	2	0-0	0-0	0	0	(
C. Harris Jr.	6	0	6	0-0	0-0	0	0	0	T. Nixon	1	0	1	0-0	0-0	0	0	(
C. Nelson	4	2	6	0-0	0-0	0	0	0	L. Doss	1	0	1	0-0	0-0	0	0	(
S. Williams	4	1	5	0-0	0-0	0	0	0	D. Ware	1	0	1	0-0	0-0	0	0	(
T. Davis	4	0	4	0-0	0-0	0	0	0	J. Crick	1	0	1	0-0	0-0	0	0	Ċ
S. Barrett	3	1	4	0-0	0-0	0	0	0	J. Simmons	0	1	1	0-0	0-0	0	0	(
S. Ray	2	2	4	0-0	0-0	0	0	0	A. Gotsis	0	1	1	0-0	0-0	0	0	(
B. Marshall	2	0	2	0-0	0-0	1	0	0	TEAM TOTALS	56	12	68	2-5	0-0	1	0	C

Sunday, Nov. 13, 2016 • 12:05 p.m. CST • Mercedes-Benz Superdome • New Orleans

**WEATHER:** Indoors • TIME: 3:05 • ATTENDANCE: 73,138

Denver Broncos blocked a potential game-winning extra point by the New Orleans Saints and returned it for a defensive two-point conversion with 1:22 remaining to secure a 25-23 road win in front of 73,138 fans in the Mercedes-Benz Superdome.

Denver's defense accounted for four takeaways during the contest, including two interceptions and a fumble recovery from safety Darian Stewart.

The Broncos jumped out to a 10-0 lead, scoring on two of their first three possessions while Stewart's two early interceptions kept the Saints off the scoreboard.

Denver quarterback Trevor Siemian hit Jordan Taylor for a 14-yard scoring pass for the first points of the game and the first touchdown of the wide receiver's career to make it 7-0.

A 50-yard field goal from kicker Brandon McManus put the visitors ahead 10 until late int he second quarter.

New Orleans' first points of the game came as a result of an interception thrown by Siemian to Saints cornerback Sterling Moore with less than 30 seconds remaining int he first half. Quarterback Drew Brees led the home team quickly down the field and kicker Wil Lutz knocked a 30-yard field goal through the uprights as time expired to cut Denver's lead to 10-3.

On their opening drive of the second half, the Saints knotted the game at 10 after a 7-play, 90-yard drive ended with a 3-yard touchdown connection from Brees to wide receiver Willie Snead.

With Denver marching down the field, New Orleans picked up its second takeaway of the day when a short pass from Siemian was picked off by Saints safety Kenny Vaccaro.

Four plays after the interception, Brees connected with Snead again for a 5-yard touchdown pass. The Saints' 17 unanswered points gave them their first lead of the day, 17-10.

Entering the final quarter, Denver's defense provided a spark when cornerback Bradley Roby forced a Michael Thomas fumble that was recovered by Stewart.

On the ensuing Broncos' possession, Siemian hit Demaryius Thomas for a 2-yard touchdown pass, tying the score at 17-17.

Two McManus field goals (28, 37) sandwiched around Denver's fourth takeaway of the game—a fumble recovered by safety T.J. Ward—gave Denver a six point lead with less than three minutes remaining.

With 1.22 left in the fourth quarter, Brees hit Brandin Cooks for a 32-yard score, tying the game at 23.

On the ensuing PAT, Broncos rookie safety Justin Simmons blocked the kick and fellow rookie Will Parks returned it down the sideline for the winning defensive two-point conversion.

The Broncos recovered a latch-ditch onside kick attempt by the Saints to secure their seventh win of the season.

#### **OFFICIALS:**

Referee — Bill Vinovich (52); Umpire — Bruce Stritesky (102); Head Linesman — Phil McKinnely (110); Line Judge — Mark Perlman (9); Side Judge — Gary Cavaletto (60); Field Judge — Michael Banks (72); Back Judge — Greg Meyer (78); Replay — Darryll Lewis

# **DENVER BRONCOS**

<b>OFFE</b>	NSE		DEFEN	ISE-	
WR	88	D. Thomas	DE	97	B. Winn
LT	73	R. Okung	NT	92	S. Williams
LG	76	M. Garcia	DE	93	J. Crick
C	61	M. Paradis	SLB	58	V. Miller
RG	79	M. Schofield	WLB	94	D. Ware
RT	71	D. Stephenson	ILB	54	B. Marshall
TE	85	V. Green	ILB	51	T. Davis
WR	10	E. Sanders	LCB	29	B. Roby
QB	13	T. Siemian	RCB	25	C. Harris Jr.
RB	23	D. Booker	SS	43	T. Ward
WR	11	J. Norwood	FS	26	D. Stewart

BRONCOS SUBSTITUTIONS: K 8 B.McManus, P 9 R.Dixon, WR 14 C.Latimer, WR 16 B.Fowler, S 31 J.Simmons, FB 32 A.Janovich, S 34 W.Parks, RB 35 K.Bibbs, CB 36 K.Webster, CB 37 L.Doss, LS 42 C.Kreiter, OLB 48 S.Barrett, ILB 50 Z.Anderson, ILB 52 C. Nelson, OLB 56 S.Ray, OLB 57 D.Watson, OL 74 T.Sambrailo, TE 82 J.Heuerman, TE 83 A.Derby, WR 87 J.Taylor, NT 98 D.Kilgo, DE 99 A.Gotsis. DID NOT PLAY: QB 12 P.Lynch, C 53 J.Ferentz. INACTIVE: QB 4 A.Davis, CB 21 A.Talib, DB 39 T.Nixon, RB 40 J.Thompson, G 60 C.McGovern, T70 B.Turner, DE 95 D.Wolfe.

# **NEW ORLEANS SAINTS**

OFFENSE DEFENSE	
ULI LINOL DEI LINOL	
<b>WR</b> 10 B. Cooks <b>DE</b> 99 P. Krug	er
LT 75 A. Peat DT 95 T. Davis	on
LG 65 S. Kelemete DT 90 N. Fairle	ЭУ
C 60 M. Unger DE 94 C. Jorda	an
RG 73 J. Evans WILL 59 D. Eller	эе
RT 64 Z. Strief MLB 52 C. Robe	rtson
TE 82 C. Fleener DB 48 V. Bell	
WR 13 M. Thomas CB 40 D. Brea	UX
QB 9 D. Brees SS 32 K. Vacc	aro
<b>RB</b> 22 M. Ingram <b>FS</b> 31 J. Byrd	
<b>TE</b> 89 J. Hill <b>CB</b> 24 S. Moo	re

SAINTS SUBSTITUTIONS: K 3 W.Lutz, P 6 T.Morstead, WR 16 B.Coleman, WR 19 J.Lampman, DB 21 D.Harris, CB 28 B.Webb, FB 29 J.Kuhn, RB 34 T.Hightower, RB 38 T.Cadet, S 41 R.Harper, DB 46 K.Crawley, LS 47 J.Drescher, DB 49 S.Keo, LB 54 N.Stupar, DE 55 D.Tapp, G 68 T.Lelito, T 76 T.Hills, WR 83 W.Snead, TE 86 J.Phillips, DE 91 K.Edebali, DE 93 D.Onyemata, LB 97 S.Barrington, DT 98 S.Rankins. DID NOT PLAY: QB 7 L.McCown. INACTIVE: RB 23 M.Murphy, RB 36 D.Lasco, LB 50 S.Anthony, LB 56 M.Mauti, T 72 T.Armstead, G 78 L.Turner, WR 87 T.Lewis.

			1	2	3	4	OT.	TOTAL	Ī	FIELD GOALS	(made ( ) &	mis	sed)
VISITOR	Denver B	roncos	7	3	0	15	_	25		B. McManus	(50) 42WL (2	8) (	37)
HOME	New Orlea	ans Saints	0	3	14	6	_	23		W. Lutz (30)			
Team	Qtr	Clock Time	PLAY DE	SCRIPTIO	N (Extra F	Point) (Driv	re Info)				Visito	SCO or	RE Home
BRONCOS	5 1	5:45	J. Taylor 1	4 yd. pass i	from T. Siei	mian (B. Mc	Manus kick	) (13-85, 7:15	)			7	0
BRONCOS	3 2	13:42	B. McMan	us 50 yd. Fi	eld Goal (4-	-7, 1:11)					1	0	0
SAINTS	2	0:00	W. Lutz 30	0 yd. Field G	ioal (5-50, 0	0:29)					1	0	3
SAINTS	3	8:30	W. Snead	3 yd. pass f	rom D. Bre	es (W. Lutz	kick) (7-90,	3:50)			1	0	10
SAINTS	3	3:59	W. Snead	5 yd. pass f	rom D. Bre	es (W. Lutz	kick) (4-38,	1:36)			1	0	17
BRONCOS	6 4	9:37	D. Thomas	s 2 yd. pass	from T. Sie	emian (B. Mo	cManus kic	k) (7-27, 3:52)	)		1	7	17
BRONCOS	6 4	3:23	B. McMan	us 28 yd. Fi	eld Goal (10	0-43, 4:18)					2	20	17
BRONCOS	6 4	2:50	B. McMan	us 37 yd. Fi	eld Goal (4-	-2, 0:18)					2	23	17
SAINTS	4	1:22	B. Cooks	32 yd. pass	from D. Bre	es (6-75, 1:	28)				2	23	23
BRONCOS	6 4	1:22	W. Parks	defensive tw	o point con	version					2	25	23



											Ca BRO									
								FINA	L IN	DIVID	JAL STATISTIC	S								
				)enve	er Bro	ncos							N	ew Orl	eans (	Sain	ts			
RUSHING			ATT		YDS		AVG		LG	TD	RUSHING		ATT	Υ	DS	AV		LO		TD
D. Booker			24		76		3.2		11	0	M. Ingram		11		50	4.		10		0
K. Bibbs			7		22		3.1		9	0	T. Hightower		8		21	2.		3		0
T. Siemian TOTAL			6 <b>37</b>		5 <b>103</b>		0.8 <b>2.8</b>		3 <b>11</b>	0 <b>0</b>	D. Brees TOTAL		2 <b>21</b>		9 <b>80</b>	4. <b>3</b> .		10		0 <b>0</b>
TOTAL			01		100		2.0		"		TOTAL		21				.0	- "	,	
PASSING		ATT	СМР	YE	ne	TKD/ YD	TD	LG	IN	Rtg.	PASSING	ATT	СМР	YDS		KD/ YD	TD	LG	IN	Rtg.
T. Siemian		40	25	25		6/24	2	18	2	76.9	D. Brees	29	21				3	37	2	111.7
TOTAL		40	25	2		6/24	2	18	2	76.9	TOTAL	29	21				3	37	2	111.7
PASS RECEIVING	r.			N	10	YDS	Δ١	/G	LG	TD	PASS RECEIVING			N	n	YDS		AVG	LG	TD
D. Thomas					8	87	10		18	1	W. Snead				5	47		9.4	24	2
E. Sanders					5	54		).8	14	0	M. Thomas				4	40		10.0	16	0
J. Norwood					3	18	6	6.0	9	0	B. Cooks				3	98	;	32.7	37	1
J. Taylor					2	32	16	6.0	18	1	T. Hightower				2	34		17.0	23	0
V. Green					2	24		2.0	15	0	T. Cadet				2	26		13.0	20	0
A. Derby					2	22	11		12	0	C. Fleener				2	26		13.0	18	0
D. Booker A. Janovich					1	12 9		6.0 9.0	10 9	0	M. Ingram B. Coleman				1	13 19		6.5 19.0	7 19	0
TOTAL					25	258	10		18	2	TOTAL				1	303		14.3	37	3
																000		14.0		
INTERCEPTIONS  D. Stewart	•			NO 2	YD	1 <b>8</b> 11	<b>AVG</b> 5.5		<b>LG</b> 11	<b>TD</b> 0	INTERCEPTIONS  K. Vaccaro			<b>NO</b> 1	YDS 30		<b>AVG</b> 30.0		<b>LG</b> 30	<b>TD</b> 0
D. Stewart				2			5.5		11	U	S. Moore			1	8		8.0		8	0
TOTAL				2	1	11	5.5		11	0	TOTAL			2	38		19.0		30	0
PUNTING		NO	VI	DS	AVG	-	NET	ТВ	IN20	LG	PUNTING		10	YDS	AVG		NET	ТВ	IN20	LG
R. Dixon		3		24	41.3		0.0	0	2	45	T. Morstead	ľ	4	163	40.8		36.5	0	2	
TOTAL		3		24	41.3		0.0	0	2	45	TOTAL		4	163	40.8		36.5	0	2	
PUNT RETURNS				NO	YDS	A۱	ıc	FC	LG	TD	PUNT RETURNS			NO	YDS	Δ	VG	FC	LG	TD
J. Norwood				2	17		.5	2	17	0	B. Cooks			1	2		2.0	0	2	
											J. Byrd			1	2	2	2.0	1	2	. 0
RETURNS				2	17	8	.5	2	17	0	TOTAL			2	4	2	2.0	1	2	. 0
KICKOFF RETUR	NS			NO	YDS	A۱	/G	FC	LG	TD	KICKOFF RETURNS	3		NO	YDS	Α	VG	FC	LG	TD
[TOUCHBACK]				3	0	0	.0	0	_	0	T. Hightower			2	45	2	2.5	0	31	0
											[TOUCHBACK]			4	0		0.0	0	_	. 0
RETURNS				3	0	0	.0	0	_	0	RETURNS			2	45	22	2.5	0	31	0
Denver Broncos			Own				Opp.			Out	New Orleans Saint	s	0wn				Opp.			Out
FUMBLES	Fum	Lost	Rec.	Yds	TD	FF	Rec.	Yds	TD	Bnds	FUMBLES F	um Lo	st Rec.	Yds	TD	FF	Rec.	Yds	TD	Bnds
J. Crick	0	0	0	0	0	1	0	0	0	0	M. Thomas	2	2 0	0	0	0	0	0	0	0
B. Roby	0	0	0	0	0	1	0	0	0	0										
D. Stewart T. Ward	0	0	0	0	0	0	1	28 0	0	0										
TOTAL	0	0	0	0	0	2	2	28	0	0	TOTAL	2	2 0	0	0	0	0	0	0	0
									INIAI	TEAR	STATISTICS									
											I STATISTICS									
							BRO		S	AINTS						В	BRONG		SA	AINTS
TOTAL FIRST I By Rushing	JUW	NS						24 3		19 4	FGs - PATs Had I Net Punting Aver							0-0 10.0		0-1 36.5
By Passing								20		15	TOTAL RETURN	YĀRDAG	E (Not	Includin	g Kicko	ffs)	7	28		42
By Penalty		OLENIO)	.,				44.40	1		0	No. and Yards							!-17		2-4
THIRD DOWN FOURTH DOWN							11-19 0-	-58% 0-0%		9-44% -0-0%	No. and Yards No. and Yards							0-0 !-11		2-45 2-38
TOTAL NET YA	RDS						Ū	337	·	373	PENALTIES Num	ber and	Yards				1	-10		3-25
Total Offensi Average gain					own pas	ssing)		83 4.1		51 7.3	FUMBLES Number TOUCHDOWNS	er and L	ost					0-0 2		2-2 3
NET YARDS RI			nve hid	y				103		80	Rushing							0		0
Total Rushin								37		21	Passing	A. J. A.						2		3
Average gain Tackles for a				varde				2.8 2-5		3.8 1-1	EXTRA POINTS N Kicking Made-							2-2 2-2		2-3 2-3
NET YARDS PA	ASSII	NG		,				234		293	FIELD GÖALS Ma	ide-Atter						3-4		1-1
Times throw			ost atte	mptino	g to pas	SS		6-24		1-10	RED ZONE EFFIC GOAL TO GO EFF		,				2-5-4			100%
Gross yards PASS ATTEMP	rass TS-0	OMPL	ETION	S-HAD	INTER	RCEPTI	ED 40	258 -25-2	29	303 9-21-2	SAFETIES	IOIENOY					1-1-10	0	2-2-	100% 0
Avg gain per	pass	s play	(inc.# t	hrown	ı passir			5.1	_,	9.8	FINAL SCORE							25		23
KICKOFFS Nun PUNTS Numbe				rouch	backs			6-5-4 -41.3		4-3-3 4-40.8	TIME OF POSSES	SION					39	9:22		20:38
Had Blocked			-gu				J	0		0.0	I									

					U	HONG	JOU L	LI LIV	ISIVE STATI	01100							
							(1	Press B	ox Totals)								
PLAYER	UT	Α	TT	S-YDS	I-YDS	PD	FF	FR	PLAYER	UT	Α	TT	S-YDS	I-YDS	PD	FF	FR
T. Davis	5	1	6	0-0	0-0	0	0	0	B. Marshall	2	0	2	0-0	0-0	0	0	0
J. Crick	4	2	6	0-0	0-0	0	1	0	J. Simmons	1	1	2	0-0	0-0	0	0	0
T. Ward	3	3	6	0-0	0-0	0	0	1	W. Parks	0	2	2	0-0	0-0	0	0	0
V. Miller	4	0	4	0-0	0-0	0	0	0	S. Barrett	1	0	1	1-10	0-0	0	0	0
C. Nelson	1	3	4	0-0	0-0	0	0	0	L. Doss	1	0	1	0-0	0-0	0	0	0
S. Williams	3	0	3	0-0	0-0	0	0	0	K. Webster	1	0	1	0-0	0-0	0	0	0
B. Roby	2	0	2	0-0	0-0	2	1	0	B. Winn	0	1	1	0-0	0-0	0	0	0
D. Stewart	2	0	2	0-0	2-11	2	0	1	A. Gotsis	0	1	1	0-0	0-0	0	0	0
C. Harris Jr.	2	0	2	0-0	0-0	1	0	0	TEAM TOTALS	32	14	46	1-10	2-11	5	2	2





# Kansas City 30, Denver 27 (OT)

Sunday, Nov. 27, 2016 • 6:30 p.m. MST • Sports Authority Field at Mile High • Denver

WEATHER: Mostly Cloudy, 44°, Wind W 11 mph G 21 mph • TIME: 3:57 • ATTENDANCE: 76,819

Kansas City kicker Cairo Santos hit a game-winning 35-yard field goal with five seconds remaining in overtime as the Chiefs topped the Denver Broncos 30-27 in a thrilling AFC West match up on Sunday Night Football.

The game, which featured five lead changes, was Denver's first regular-season overtime loss at home since 2007.

Denver was led by a solid performance from quarterback Trevor Siemian (20-of-34 for 368 yds., 3 TDs, 125.6 rtg.), who became just the third Broncos quarterback to throw for 350 yards and three touchdowns without an interception.

Wideout Emmanuel Sanders (7-162 yds, 1TD) totaled the second-highest receiving total of his career, while outside linebacker Von Miller tied a career high with three sacks.

The AFC West rivals opened the game in a defensive stalemate as the two squads remained scoreless through the first quarter.

Midway through the second, Kansas City's defense struck with the first points of the game. Siemian was sacked by Kansas City linebacker Justin Houston in the end zone and the ensuing fumble was recovered by Denver but resulted in a safety.

On the ensuing kick, Chiefs wide receiver Tyreek Hill evaded tacklers 86 yards for a touchdown, giving Kansas City a 9-0 lead in the span of 12 seconds.

With 1:51 remaining in the first half, Broncos kicker Brandon McManus scored Denver's first points of the contest, cashing in from 33 yards out to cut the Chiefs' lead to 9-3.

The home team took its first lead of the game on its first possession of the second half when Siemian extended a broken play and found wide receiver Jordan Taylor for a 6-yard strike in the corner of the end zone.

Facing a 10-9 deficit, the Chiefs responded with a 12-play, 75-yard drive that culminated in a 3-yard touchdown run by Hill.

Entering the fourth quarter, the Broncos found the end zone on two consecutive drives to open a 24-16 lead. With 7:35 left in the fourth, Siemian found Sanders for a 35-yard score. On the next possession, he connected with wide receiver Bennie Fowler for a 76-yard strike on third down.

Looking to tie the game, Chiefs quarterback Alex Smith hit Hill to convert a crucial 4th-and-10 from Denver's 14-yard line. On the next play, he tossed a short pass to Hill for a touchdown with 15 seconds remaining. Kansas City converted the two-point conversion, sending the divisional battle into overtime tied at 24-24.

The teams opened the extra period by exchanging field goals, sending the game into sudden death.

With 1:08 on the clock, Denver attempted a 62-yard field goal that missed. Kansas City used the good field position to march 32 yards in four plays for the walkoff 34-yard field goal from Santos.

#### OFFICIALS:

Referee — Peter Morelli (135); Umpire — Roy Ellison (81); Head Linesman — Steve Stelljes (22); Line Judge — Carl Johnson (101); Side Judge — Boris Cheek (41); Field Judge — Doug Rosenbaum (67); Back Judge — Dino Paganelli (105); Replay — Tommy Moore

### **DENVER BRONCOS**

<b>OFFE</b>	NSE		DEFEN	ISE-	
WR	88	D. Thomas	DE	95	D. Wolfe
LT	73	R. Okung	NT	92	S. Williams
LG	76	M. Garcia	DE	93	J. Crick
C	61	M. Paradis	SLB	58	V. Miller
RG	79	M. Schofield	WLB	94	D. Ware
RT	74	T. Sambrailo	ILB	54	B. Marshall
TE	85	V. Green	ILB	51	T. Davis
WR	10	E. Sanders	LCB	21	A. Talib
QB	13	T. Siemian	RCB	25	C. Harris Jr.
RB	23	D. Booker	SS	43	T. Ward
FB	32	A. Janovich	FS	26	D. Stewart

BRONCOS SUBSTITUTIONS: K 8 B.McManus, P 9 R.Dixon, WR 11 J.Norwood, WR 16 B.Fowler, CB 29 B.Roby, S 31 J.Simmons, S 34 W.Parks, RB 35 K.Bibbs, CB 36 K.Webster, RB 40 J.Thompson, LS 45 T.Gafford, O.LB 48 S.Barrett, ILB 50 Z.Anderson, ILB 52 C.Nelson, OLB 56 S.Ray, OLB 57 D.Watson, T 71 D.Stephenson, TE 83 A.Derby, WR 87 J.Taylor, DE 97 B.Winn, DE 99 A.Gotsis. DID NOT PLAY: OB 12 P.Lynch, C 53 J.Ferentz, TE 82 J.Heuerman. INACTIVE: QB 4 A.Davis, WR 14 C.Latimer, WR 15 M.Brown, CB 37 L.Doss, LS 42 C.Kreiter, G 60 C.McGovern, T 70 B.Turner.

# **KANSAS CITY CHIEFS**

OFFE	NSE		DEFEN	ISE-	
TE	84	D. Harris	LDE	99	R. Nunez-Roches
LT	72	E. Fisher	NT	92	D. Poe
LG	73	Z. Fulton	RDE	95	C. Jones
C	61	M. Morse	LOLB	50	J. Houston
RG	76	L. Duvernay-Tardif	LILB	56	D. Johnson
RT	71	M. Schwartz	RILB	53	R. Wilson
TE	87	T. Kelce	ROLB	91	T. Hali
WR	17	C. Conley	LCB	22	M. Peters
QB	11	A. Smith	RCB	23	P. Gaines
RB	32	S. Ware	SS	29	E. Berry
TE	80	J. O'Shaughnessy	FS	38	R. Parker

CHIEFS SUBSTITUTIONS: P 2 D.Colquitt, K 5 C.Santos, WR 10 T.Hill, WR 12 A.Wilson, WR 13 D.Thomas, WR 14 D.Robinson, DB 21 E.Murray, CB 24 D.White, CB 27 K.Acker, RB 34 K.Davis, RB 35 C.West, DB 39 T.Mitchell, LS 41 J.Winchester, FB 42 A.Sherman, LB 48 T.Smith, S 49 D.Sorensen, LB 51 F.Zombo, LB 57 D.Alexander, T 70 B.Witzmann, T 75 J.Reid, DE 94 J.Jenkins, DE 98 K.Reyes. DID NOT PLAY: QB 4 N.Foles, LB 52 D.Nicolas. INACTIVE: QB 9 T.Bray, WR 19 J.Maclin, CB 20 S.Nelson, LB 55 D.Ford, G 68 M.Person, TE 88 R.Travis, DL 96 J.Howard.

		1	2	3	4	OT.	TOTAL	FIELD GOALS (made ( ) & missed)
VISITOR	Kansas City Chiefs	0	9	7	8	6	30	C. Santos (37) (34)
HOME	Denver Broncos	0	3	7	14	3	27	B. McManus (33) (44) 62SH
	01.1							00000

Team	Qtr	Clock	PLAY DESCRIPTION (Extra Point) (Drive Info)	SCO	ORE
Icalli	Qti	Time	FLAT DESCRIPTION (EXITA PULIT) (DITVE IIIIO)	Visitor	Home
CHIEFS	2	6:16	R. Okung tackled in end zone for a Safety	2	0
CHIEFS	2	6:04	T. Hill 86 yd. kickoff return (C. Santos kick) (0-0, 0:12)	9	0
BRONCOS	2	1:47	B. McManus 33 yd. Field Goal (10-60, 4:17)	9	3
BRONCOS	3	7:37	J. Taylor 6 yd. pass from T. Siemian (B. McManus kick) (12-63, 5:20)	9	10
CHIEFS	3	0:30	T. Hill 3 yd. run (C. Santos kick) (12-75, 7:07)	16	10
BRONCOS	4	7:47	E. Sanders 35 yd. pass from T. Siemian (B. McManus kick) (4-88, 1:37)	16	17
BRONCOS	4	3:00	B. Fowler 76 yd. pass from T. Siemian (B. McManus kick) (6-96, 2:37)	16	24
CHIEFS	4	0:12	T. Hill 3 yd. pass from A. Smith (A. Smith-D. Harris pass) (12-75, 2:48)	24	24
BRONCOS	5	8:51	B. McManus 44 yd. Field Goal (11-49, 6:09)	24	27
CHIEFS	5	4:19	C. Santos 37 yd. Field Goal (10-46, 4:32)	27	27
CHIEFS	5	0:02	C. Santos 34 yd. Field Goal (4-32, 1:01)	30	27



								EINI	AL INI	וחועום	JAL STATISTIC	· C							
			Ka	nea	s City (	Chief	ie.	FINA	AL IIVI	ועועוע	JAL STATISTIC	3		Denve	er Bron	rne			
	_					UIIIGI													
RUSHING			ATT		YDS		AVG		LG	TD	RUSHING		ATT	١	/DS	AVG		G	1
S. Ware			17		64		3.8		7	0	D. Booker		24		79	3.3	1	3	
C. West			3		8		2.7		4	0	T. Siemian		5		23	4.6		4	
C. Davis			3		6		2.0		3	0	K. Bibbs		9		22	2.4		8	
. Hill			1		3		3.0		3	1									
A. Smith			2		2		1.0		3	0									
OTAL			26		83		3.2		7	1	TOTAL		38		124	3.3	1	4	
	_					TVD/									-	/D /			
4001110			OMB		D0	TKD/	TD			D4	DAGGING		ONED	VD		(D/			_
PASSING		TT	CMP		DS	YD	TD	LG	IN	Rtg.	PASSING	ATT	CMP			D TD	LG	IN	R
. Smith		44	26			6/30	1	21	0	79.7	T. Siemian	34	20				76	0	12
OTAL		44	26	2	220	6/30	1	21	0	79.7	TOTAL	34	20	368	8 5/2	28 3	76	0	125
ASS RECEIVING					NO	YDS	Α	VG	LG	TD	PASS RECEIVING			N	10	YDS	AVG	LG	
. Hill					9	52		5.8	11	1	E. Sanders				7	162	23.1	64	
. Kelce					8	101	1	2.6	21	0	D. Thomas				5	60	12.0	24	
. Conley					3	26		8.7	13	0	A. Derby				4	43	10.8	13	
. Ware					2	32		6.0	18	0	B. Fowler				1	76	76.0	76	
. Wilson					2	6		3.0	4	0	D. Booker				1	22	22.0	22	
. Wilson . Thomas					1	4		3.0 4.0	4	0					1	6	6.0	6	
											J. Taylor								
O'Shaughnessy					1	-1		1.0	-1	0	A. Janovich				1	-1	-1.0	-1	
OTAL					26	220		8.5	21	1	TOTAL			2	20	368	18.4	76	
NTERCEPTIONS Otal				NO O	YE	)S 0	AVG 0.0		LG —	TD 0	INTERCEPTIONS Total			NO O	YDS 0	AV n	'G .0	LG	
UNTING	_	NO	γ	DS	AVG		NET	ТВ	IN20	LG	PUNTING	N	n	YDS	AVG	NET		IN20	1
). Colquitt		9		31	47.9		44.1	1	5	61	R. Dixon		6	271	45.2	40.5		3	
OTAL		9			47.9		44.1	1	5	61	TOTAL		6	271	45.2	40.5			
JIAL		9	4	31	47.9		44.1	- 1	o o	01	IUIAL		0	2/1	40.2	40.5	U	3	
UNT RETURNS				NO	YDS	A	VG	FC	LG	TD	PUNT RETURNS			NO	YDS	AVG	FC	LG	ì
Hill				2	28	14	4.0	1	17	0	J. Norwood			5	14	2.8	3	(	9
DOWNED]				1	0	(	0.0	0	_	0	[TOUCHBACK]			1	0	0.0	_	(	)
OUT OF BOUNDS]				2	0		0.0	0	_	0									
RETURNS				2	28		1.0	1	17	Ö	TOTAL			5	14	2.8	3	ç	)
	_																		
ICKOFF RETURNS				NO	YDS		VG	FC	LG	TD	KICKOFF RETURNS	S		NO	YDS	AVG	FC	LO	ì
. Hill				1	86	8	6.0	0	86	1	[TOUCHBACK]			6	0	0.0	0	-	-
. Thomas				1	41	4	1.0	0	41	0									
TOUCHBACK]				5	0	(	0.0	0	_	0									
ETURNS				2	127	63	3.5	0	86	1	RETURNS			0	0	0.0	0	-	-
			_				_						_						
ansas City Chiefs			0wn				Opp			Out	Denver Broncos		0wn			Ор	-		_
		Lost	Rec.	Yds		FF	Rec.	Yds		Bnds			t Rec.	Yds	TD	FF Re			B
. Houston	0	0	0	0	0	1	0	0	0	0	J. Norwood	2	1 1	0	0	0	0 (	) (	)
. Winchester	0	0	0	0	0	0	1	0	0	0	T. Siemian	1 (	0 (	0	0	0	0 (	) (	)
											R. Okung	0 (	) 1	0	0	0	0 (	) (	)
OTAL (	0	0	0	0	0	1	1	0	0	0	TOTAL	3	1 2	0	0	0	0 (	) (	)
								F	INAL	TEAM	STATISTICS								
							r	HIEFS		NCOS						٢	HIEFS	BRO	NC
OTAL FIRST DOV	A/NI	c						23	Dito	21	FGs - PATs Had I	Dlookod					0-0	Dito	(
By Rushing	VIV	3						23 5		6	Net Punting Aver						44.1		4
By Passing								14		12	TOTAL RETURN		= (Not	Includin	na Kirko	ffs)	28		7
								4		3	No. and Yards				.9	,	2-28		5
	:ICI	ENC'	Y				5-17	7-29%	9-20	)-45%	No. and Yards	Kickoff F	Returns	5			2-127		
By Penalty	FFI	CIEN	CY				1-1-	100%	1-1-	100%	No. and Yards			turns			0-0		
By Penalty HIRD DOWN EFF DURTH DOWN E								273		464	PENALTIES Num						9-71		15
By Penalty HIRD DOWN EFF DURTH DOWN EI DTAL NET YARD		ys (ii	ic. time	es thr	own pas	ssing)		76		77	FUMBLES Number	er and Lo	st				0-0		
By Penalty HIRD DOWN EFF DURTH DOWN EI DTAL NET YARD Total Offensive I	Pla		ive pia	j				3.6 83		6.0 124	TOUCHDOWNS						3 1		
By Penalty HIRD DOWN EFF DURTH DOWN EI DTAL NET YARD Total Offensive I Average gain pe	Pla er o							83 26		38	Rushing Passing						1		
By Penalty HIRD DOWN EFF DURTH DOWN EI DTAL NET YARD Total Offensive I Average gain pe ET YARDS RUSH	Pla er o HIN	G						3.2		3.3	Kickoff Return	S					i		
By Penalty HIRD DOWN EFF DURTH DOWN EI DTAL NET YARD Total Offensive I Average gain pe ET YARDS RUSH Total Rushing P	Pla er o HIN Play	G 'S	n nlav					0-0		6-8	EXTRA POINTS N		mpts				3-3		
By Penalty HIRD DOWN EFF DURTH DOWN EI DTAL NET YARD Average gain pe ET YARDS RUSH Total Rushing P Average gain pe	Pla er o HIN Play er ri	G 's ushir		vard	s														
By Penalty HIRD DOWN EFF DURTH DOWN EIF DTAL NET YARD Total Offensive I Average gain pe ET YARDS RUSH Total Rushing P Average gain pe Tackles for a los	Plager of HIN Player russel	G 's ushir numl		yard	S			190		340	Kicking Made-	HILLINGS					2-2		
By Penalty HIRD DOWN EFF DURTH DOWN E DTAL NET YARD Total Offensive I AVERage gain pe ET YARDS RUSH Total Rushing P Average gain pe Tackles for a los ET YARDS PASS Times thrown -	Pla er o HIN Play er ri ss-i SIN yai	G ushir numl G rds lo	er and	•		SS		6-30		5-28	Passing Made	-Attempts	3				1-1		
By Penalty HIRD DOWN EFF DURTH DOWN E OTAL NET YARD Total Offensive I Average gain pe ET YARDS RUSH Total Rushing P Average gain pe Tackles for a los ET YARDS PASS Times thrown - Gross yards pas	Pla er o HIN Play er ri ss-i SIN yai	G ushir numl G rds lo	er and est atte	mptin	ig to pas			6-30 220		5-28 368	Passing Made FIELD GOALS Ma	-Attempts ade-Attem	3				1-1 2-2		:
By Penalty HIRD DOWN EFF OURTH DOWN E OTAL NET YARD Total Offensive I Average gain pe ET YARDS RUSH Total Rushing P Average gain pe Tackles for a los ET YARDS PASS Times thrown - Gross yards pas ASS ATTEMPTS-	Player of HIN Player russ-uss-uss-uss-uss-uss-uss-uss-uss-uss	G ushir numb G rds lo ng )MPL	er and est atte	mptin S-HAI	ig to pas	RCEPT	ED 44	6-30 220 1-26-0	34	5-28 368 1-20-0	Passing Made FIELD GOALS Ma RED ZONE EFFIC	-Attempts ade-Attem IENCY	3				1-1 2-2 4-50%		2 2 3-33
By Penalty HIRD DOWN EFF OURTH DOWN EIF OUAL NET YARD Total Offensive I Average gain pe IET YARDS RUSH Total Rushing P Average gain pe Tackles for a los IET YARDS PASS Times thrown - Gross yards pas ASS ATTEMPTS- Avg gain per pas	Pla er o HIN Play er ri ss-i yar yar -CC ess	G ushir numb G rds Io ng DMPL play	per and ost atte ETION: (inc.# t	mptin S-HAI hrow	ig to pas D INTEF n passir	RCEPT	ED 44	6-30 220 1-26-0 3.8	34	5-28 368 1-20-0 8.7	Passing Made FIELD GOALS Ma RED ZONE EFFIC GOAL TO GO EFF	-Attempts ade-Attem IENCY	3				1-1 2-2 4-50% -100%	1-3 1-1-	3 2 3-33 100
By Penalty HIRD DOWN EFF OURTH DOWN EIF OUAL NET YARD Total Offensive Average gain pe ET YARDS RUSH Total Rushing P Average gain pe Tackles for a los ET YARDS PASS Times thrown - Gross yards pas ASS ATTEMPTS- Avg gain per pas ICKOFFS Numbei	Pla er o HIN Play Play er ri yar yar yar -CC ess er-Ir	G ushir numb G rds lo ng )MPL play n Eno	per and est atte ETION: (inc.# t I Zone-	mptin S-HAI hrow	ig to pas D INTEF n passir	RCEPT		6-30 220 4-26-0 3.8 6-6-6		5-28 368 1-20-0 8.7 7-6-5	Passing Made FIELD GOALS Ma RED ZONE EFFIC GOAL TO GO EFF SAFETIES	-Attempts ade-Attem IENCY	3				1-1 2-2 4-50% -100%		2 3-33 100
By Penalty HIRD DOWN EFF DURTH DOWN EI OTAL NET YARD TOtal Offensive I Average gain pe ET YARDS RUSH TOtal RUSH Total RUSH Average gain pe Average gain pe Tackles for a los ET YARDS PASS Times thrown - Gross yards pas ASS ATTEMPTS- Avg gain per par	Pla er o HIN Play Play er ri yar yar yar -CC ess er-Ir	G ushir numb G rds lo ng )MPL play n Eno	per and est atte ETION: (inc.# t I Zone-	mptin S-HAI hrow	ig to pas D INTEF n passir	RCEPT		6-30 220 1-26-0 3.8		5-28 368 1-20-0 8.7	Passing Made FIELD GOALS Ma RED ZONE EFFIC GOAL TO GO EFF	-Attempts ade-Attem IENCY ICIENCY	3				1-1 2-2 4-50% -100%		2 2 3-33

					U	HONG	JUU L	LI LI	ISIVE STATI	01100							
							(	Press B	ox Totals)								
PLAYER	UT	Α	TT	S-YDS	I-YDS	PD	FF	FR	PLAYER	UT	Α	TT	S-YDS	I-YDS	PD	FF	FR
V. Miller	9	1	10	3-16	0-0	1	0	0	D. Ware	2	1	3	1-4	0-0	0	0	0
D. Wolfe	5	3	8	1-7	0-0	0	0	0	J. Simmons	2	0	2	0-0	0-0	1	0	0
B. Marshall	4	2	6	0-0	0-0	1	0	0	D. Stewart	2	0	2	0-0	0-0	0	0	0
J. Crick	3	3	6	0-0	0-0	0	0	0	B. Roby	1	1	2	0-0	0-0	0	0	0
C. Harris Jr.	5	0	5	0-0	0-0	1	0	0	S. Williams	1	0	1	0-0	0-0	1	0	0
A. Talib	3	2	5	0-0	0-0	0	0	0	W. Parks	1	0	1	0-0	0-0	0	0	0
S. Ray	4	0	4	1-3	0-0	0	0	0	B. Winn	0	1	1	0-0	0-0	0	0	0
T. Davis	2	2	4	0-0	0-0	0	0	0	C. Nelson	0	0	0	0-0	0-0	1	0	0
T. Ward	3	0	3	0-0	0-0	0	0	0	TEAM TOTALS	47	16	63	6-30	0-0	6	0	0

# Regular Season Week 12 National Football League Game Summary

NFL Copyright © 2016 by The National Football League. All rights reserved. This summary and play-by-play is for the express purpose of assisting media in their coverage of the game; any other use of this material is prohibited without the written permission of the National Football League.

Updated: 11/28/2016

Start Time: 6:30 PM MST Date: Sunday, 11/27/2016 Kansas City Chiefs at Denver Broncos at Sports Authority Field at Mile High, Denver, CO Game Day Weather -Temp: 44° F (6.7° C) Humidity: 25%, Wind: W 11 G 21 mph Game Weather: Mostly Cloudy Played Outdoor on Turf: Grass Outdoor Weather: Falling to mid 30s. Gusts 15 to 30, Wind Chill: 38 Officials -Referee: Morelli, Peter (135) Umpire: Ellison, Roy (81) Head Linesman: Stelljes, Steve (22) Side Judge: Cheek, Boris (41) Line Judge: Johnson, Carl (101) Field Judge: Rosenbaum, Doug (67) Back Judge: Paganelli, Dino (105) Replay Official: Moore, Tommy () Lineups · Kansas City Chiefs **Denver Broncos** Offense Offense Defense Defense 84 D.Harris LDE 99 R.Nunez-Roches WR 88 D.Thomas 95 D.Wolfe 92 S.Williams 72 F.Fisher NT 92 D.Poe ΙT 73 R.Okung 73 Z.Fulton RDE 95 C.Jones 93 J.Crick 76 M.Garcia DF 50 J.Houston С 58 V.Miller C 61 M.Morse LOLB 61 M.Paradis SI B RG 76 L.Duvernay-Tardif LILB 56 D.Johnson RG 79 M.Schofield WI B 94 D.Ware RT 71 M.Schwartz **RILB** 53 R.Wilson 74 T.Sambrailo 54 B.Marshall RT ILB 87 T.Kelce ROI B 91 T.Hali TF V.Green II B 51 T.Davis 17 C.Conley LCB 22 M.Peters WR 10 F.Sanders LCB 21 A Talib 11 A.Smith **RCB** 23 P.Gaines QB 13 T.Siemian **RCB** 25 C.Harris Jr. RB 32 S.Ware SS 29 E.Berry RB 23 D.Booker SS 43 T.Ward 32 A.Janovich 26 D.Stewart 80 J.O'Shaughnessy 38 R.Parker FB Substitutions Substitutions -P 2 D.Colquitt, K 5 C.Santos, WR 10 T.Hill, WR 12 A.Wilson, WR 13 D.Thomas, K 8 B.McManus, P 9 R.Dixon, WR 11 J.Norwood, WR 16 B.Fowler, CB 29 WR 14 D.Robinson, DB 21 E.Murray, CB 24 D.White, CB 27 K.Acker, RB 34 B.Roby, S 31 J.Simmons, S 34 W.Parks, RB 35 K.Bibbs, CB 36 K.Webster, RB K.Davis, RB 35 C.West, DB 39 T.Mitchell, LS 41 J.Winchester, FB 42 40 J.Thompson, LS 45 T.Gafford, OLB 48 S.Barrett, ILB 50 Z.Anderson, ILB 52 A.Sherman, LB 48 T.Smith, S 49 D.Sorensen, LB 51 F.Zombo, LB 57 C.Nelson, OLB 56 S.Ray, OLB 57 D.Watson, T 71 D.Stephenson, TE 83 D.Alexander, T 70 B.Witzmann, T 75 J.Reid, DE 94 J.Jenkins, DE 98 K.Reyes A.Derby, WR 87 J.Taylor, DE 97 B.Winn, DE 99 A.Gotsis Did Not Play Did Not Play QB 12 P.Lynch, C 53 J.Ferentz, TE 82 J.Heuerman QB 4 N.Foles, LB 52 D.Nicolas Not Active -Not Active -QB 9 T.Bray, WR 19 J.Maclin, CB 20 S.Nelson, LB 55 D.Ford, G 68 M.Person, QB 4 A.Davis, WR 14 C.Latimer, WR 15 M.Brown, CB 37 L.Doss, LS 42 TE 88 R.Travis, DL 96 J.Howard C.Kreiter, G 60 C.McGovern, T 70 B.Turner Field Goals (made () & missed). C.Santos (37)(34)**B.McManus** (33) (44) 62SH 3 1 2 4  $\Omega$ T Total 0 9 7 8 VISITOR: Kansas City Chiefs 6 30 **Denver Broncos** 0 3 14 3 27 HOME: Scoring Plays Qtr Time Play Description (Extra Point) (Drive Info) Visitor Team Home Chiefs 2 6:16 R.Okung tackled in end zone for a Safety 2 0 2 9 Chiefs 6:04 T.Hill 86 yd. kickoff return (C.Santos kick) (0-0, 0:12) n 2 1:47 B.McManus 33 yd. Field Goal (10-60, 4:17) 9 **Broncos** 3 3 7:37 J.Taylor 6 yd. pass from T.Siemian (B.McManus kick) (12-63, 5:20) 9 10 **Broncos** 3 Chiefs 0:30 T.Hill 3 yd. run (C.Santos kick) (12-75, 7:07) 16 10 4 7:47 E.Sanders 35 yd. pass from T.Siemian (B.McManus kick) (4-88, 1:37) 17 **Broncos** 16 **Broncos** 4 3:00 B.Fowler 76 yd. pass from T.Siemian (B.McManus kick) (6-96, 2:37) 16 24 0:12 T.Hill 3 yd. pass from A.Smith (A.Smith-D.Harris pass) (13-75, 2:48) Chiefs 4 24 24 Broncos 5 8:51 B.McManus 44 yd. Field Goal (11-49, 6:09) 24 27

27

27

Chiefs

5

4:19 C.Santos 37 yd. Field Goal (10-46, 4:32)

# Regular Season Week 12 National Football League Game Summary

NFL Copyright © 2016 by The National Football League. All rights reserved. This summary and play-by-play is for the express purpose of assisting media in their coverage of the game; any other use of this material is prohibited without the written permission of the National Football League.

Updated: 11/28/2016

Chiefs 5 0:02 C.Santos 34 yd. Field Goal (4-32, 1:01) 30 27

Paid Attendance: 76,819 Time: 3:57

# Final Individual Statistics

	Kan	sas Ci	ty Ch	iefs							De	enver	Bron	cos			
RUSHING			ATT	YDS	AVG	LG	TD	RUSH	IING				ATT	YDS	AVG	LG	TD
S.Ware			17	64	3.8	7	0	D.Boo	ker				24	79	3.3	13	0
C.West			3	8	2.7	4	0	T.Sien	nian				5	23	4.6	14	0
K.Davis			3	6	2.0	3	0	K.Bibb	S				9	22	2.4	8	0
T.Hill			1	3	3.0	3	1										
A.Smith			2	2	1.0	3	0										
Total			26	83	3.2	7	1	Total					38	124	3.3	14	0
PASSING	ATT	CMP	YDS	SK/YD	TD LO	G IN	RT	PASS	ING		ATT	CMP	YDS	SK/YD	TD	LG IN	RT
A.Smith	44	26	220	6/30	1 2	1 0	79.7	T.Sien	nian		34	20	368	5/28	3	76 0	125.6
Total	44	26	220	6/30	1 2	1 0	79.7	Total			34	20	368	5/28	3	76 0	125.6
PASS RECEIVING		TAR	REC	YDS	AVG	LG	TD	PASS	RECE	IVING		TAR	REC	YDS	AVG	LG	TD
T.Hill		10	9	52	5.8	11	1	E.Sano	ders			10	7	162	23.1	64	1
T.Kelce		15	8	101	12.6	21	0	D.Tho	mas			8	5	60	12.0	24	0
C.Conley		4	3	26	8.7	13	0	A.Derk	ру			4	4	43	10.8	13	0
S.Ware		2	2	32	16.0	18	0	B.Fow	ler			2	1	76	76.0	76	1
A.Wilson		6	2	6	3.0	4	0	D.Boo	ker			2	1	22	22.0	22	0
D.Thomas		1	1	4	4.0	4	0	J.Taylo	or			4	1	6	6.0	6	1
J.O'Shaughnessy		1	1	-1	-1.0	-1	0	A.Jano	ovich			1	1	-1	-1.0	-1	0
D.Harris		1	0	0	0.0	0	0	J.Norv	vood			1	0	0	0.0	0	0
C.West		1	0	0	0.0	0	0										
Total		41	26	220	8.5	21	1	Total				32	20	368	18.4	76	3
INTERCEPTIONS			NO	YDS	AVG	LG	TD	INTE	RCEPT	TIONS			NO	YDS	AVG	LG	TD
Total			0	0	0	0	0	Total					0	0	0	0	0
PUNTING	NO	YDS	AVG	NET	ТВ	IN20	LG	PUNT	ING		NO	YDS	AVG	NET	ТВ	IN20	LG
D.Colquitt	9	431	47.9	44.1	1	5	61	R.Dixo	n		6	271	45.2	40.5	0	3	59
Total	9	431	47.9	44.1	1	5	61	Total			6	271	45.2	40.5	0	3	59
PUNT RETURNS		NO	YDS	AVG	FC	LG	TD	PUNT	RETL	JRNS		NO	YDS	AVG	FC	LG	TD
T.Hill		2	28	14.0	1	17	0	J.Norv	vood			5	14	2.8	3	9	0
[DOWNED]		1	0	0.0	0	0	0	[TOUC	CHBAC	K]		1	0	0.0	0	0	0
[OUT OF BOUNDS]		2	0	0.0	0	0	0										
Total		2	28	14.0	1	17	0	Total				5	14	2.8	3	9	0
KICKOFF RETURNS		NO	YDS	AVG	FC	LG	TD	KICK	OFF R	ETURNS		NO	YDS	AVG	FC	LG	TD
T.Hill		1	86	86.0	0	86	1	[TOUC	CHBAC	K]		6	0	0.0	0	0	0
D.Thomas		1	41	41.0	0	41	0										
[TOUCHBACK]		5	0	0.0	0	0	0										
Total		2	127	63.5	0	86	1	Total				0	0	0.0	0	0	0
Kansas City (	Chiefs																
FUMBLES				FUM	LOST	OV	NN-REC	YDS	TD	FORCED	OPP	-REC	YDS	TD	OUT-	-BDS	
J.Houston				0			0	0	0	1		0	0	0		0	
J.Winchester				0			0		0	0		1	0	0		0	
Total				0			0		0	1		1	0	0		0	
				O	O		O	· ·	O			•	J	O		Ü	
Denver Brond FUMBLES	cos			FUM	LOST	OV	WN-REC	YDS	TD	FORCED	OPP	-REC	YDS	TD	OUT-	-BDS	
J.Norwood				2			1		0	0		0	0	0		0	
J.Norwood T.Siemian				1	0		0		0	0		0	0	0		0	
R.Okung				0			1	0	0	0		0	0	0		0	
Total				3			2		0	0		0	0	0		0	
i Utai				3			2	U	U	U		U	U	U		U	

# Final Team Statistics

	Visitor	Home
TOTAL FIRST DOWNER	Chiefs	Broncos
TOTAL FIRST DOWNS	23	21
By Rushing	5	6
By Passing	14	12
By Penalty	4	3
THIRD DOWN EFFICIENCY	5-17-29%	9-20-45%
FOURTH DOWN EFFICIENCY	1-1-100%	1-1-100%
TOTAL NET YARDS	273	464
Total Offensive Plays (inc. times thrown passing)	76	77
Average gain per offensive play	3.6	6.0
NET YARDS RUSHING	83	124
Total Rushing Plays	26	38
Average gain per rushing play	3.2	3.3
Tackles for a loss-number and yards	0-0	6-8
NET YARDS PASSING	190	340
Times thrown - yards lost attempting to pass	6-30	5-28
Gross yards passing	220	368
PASS ATTEMPTS-COMPLETIONS-HAD INTERCEPTED	44-26-0	34-20-0
Avg gain per pass play (inc.# thrown passing)	3.8	8.7
KICKOFFS Number-In End Zone-Touchbacks	6-6-6	7-6-5
PUNTS Number and Average	9-47.9	6-45.2
Had Blocked	0	0
FGs - PATs Had Blocked	0-0	0-0
Net Punting Average	44.1	40.5
TOTAL RETURN YARDAGE (Not Including Kickoffs)	28	14
No. and Yards Punt Returns	2-28	5-14
No. and Yards Kickoff Returns	2-127	0-0
No. and Yards Interception Returns	0-0	0-0
PENALTIES Number and Yards	9-71	15-97
FUMBLES Number and Lost	0-0	3-1
TOUCHDOWNS	3	3
Rushing	1	0
Passing	1	3
Kickoff Returns	1	0
EXTRA POINTS Made-Attempts	3-3	3-3
Kicking Made-Attempts	2-2	3-3
Passing Made-Attempts	1-1	0-0
FIELD GOALS Made-Attempts	2-2	2-3
RED ZONE EFFICIENCY	2-4-50%	1-3-33%
GOAL TO GO EFFICIENCY	1-1-100%	1-1-100%
SAFETIES	1	0
FINAL SCORE	30	27
TIME OF POSSESSION	37:39	37:19

# **Ball Possession And Drive Chart**

#	Time	Time		How Ball	Drive	#	Yds	Yds	Net	1st	Last		v Given	
	Recd	Lost	Poss	Obtained	Began	Play	Gain	Pen	Yds	Down	Scrm	Up		
1	12:51	11:19		Punt	KC 34	3	4	0	4	0	KC 38	Pun		
2	9:17	6:14	3:03	Punt	50 	7	17 	-5 	12	2 	DEN 3	3 Pun	t 	
3	3:16	12:48	5:28	Punt	KC 13	8	34	-5	29	2	KC 42	Pun	t	
4	8:12	7:04	1:08	Punt	KC 34	3	2	0	2	0	KC 36	Pun	t	
5	6:16	6:04		Kickoff		0	0	0	0	0		Tou	chdown	
6	1:47	0:44		Kickoff	KC 25	3	-7	0	-7	0	KC 18	Pun		
7	0:13	0:00	0:13	Punt	KC 19	1	-1	0	-1	0	KC 19	End	of Half	
8	15:00	12:57	2:03	Kickoff	KC 25	3	4	-5	-1	0	KC 24	Pun	t	
9	7:37	0:30	7:07	Kickoff	KC 25	12	70	5	75	5	* DEN 3	Tou	chdown 	
10	14:43	12:19	2:24	Punt	KC 14	3	-6	-4	-10	0	KC 4	Pun	t	
11	12:19	9:24	2:55	Muffed Punt	KC 41	3	13	-10	3	0	KC 44	Pun	t	
12	7:47	5:37	2:10	Kickoff	KC 25	5	15	0	15	1	KC 40	Pun	t	
13	3:00	0:12	2:48	Kickoff	KC 25	13	60	15	75	8	* DEN 3	Tou	chdown	
14	8:51	4:19	4:32	Kickoff	KC 35	10	41	5	46	3	* DEN 1	9 Field	d Goal	
15	1:03	0:02	1:01	Missed FG	DEN 48	4	27	5	32	2	* DEN 1	5 Field	d Goal	
				(417) Aver	rage KC 30									
De	enver Br	oncos												
#	Time Recd	Time Lost		How Ball Obtained	Drive Began	# Play	Yds Gain	Yds Pen	Net Yds	1st Down	Last Scrm	Ho\ Up	v Given	
1	15:00	12:51	2:09	Kickoff	DEN 25	3	9	-10	-1	0	DEN 2	4 Pun	t	
2	11:19	9:17		Punt	DEN 13	3	2	0	2	0	DEN 1		t	
3	6:14	3:16	2:58	Punt	DEN 20	4	27	0	27	2	DEN 4	7 Pun	t 	
4	12:48	8:12	4:36	Punt	DEN 13	8	34	-15	19	2	DEN 3	2 Pun	t	
5	7:04	6:16	0:48	Punt	DEN 5	3	-5	0	-5	0	DEN 8	Safe	ety	
6	6:04	1:47	4:17	Kickoff	DEN 25	10	49	11	60	4	* KC 15	Field	d Goal	
7	0:44	0:13	0:31	Punt	DEN 36	3	8	0	8	0	DEN 4	4 Pun	t	
8	12:57	7:37	5:20	Punt	DEN 37	12	63	0	63	4	* KC 6	Tou	chdown	
9	0:30	14:43	0:47	Kickoff	DEN 25	3	6	0	6	0	DEN 3	1 Pun	t	
10	9:24	7:47	1:37	Punt	DEN 12	4	103	-15	88	2	KC 35	Tou	chdown	
11	5:37	3:00	2:37	Punt	DEN 4	6	101	-5	96	2	DEN 2	4 Tou	chdown	
12	0:12	0:00	0:12	Kickoff	DEN 25	1	-1	0	-1	0	DEN 2	5 End	of Half	
13	15:00	8:51	6:09	Kickoff	DEN 25	11	37	12	49	3	* KC 26	Field	d Goal	
14	4:19	1:03	3:16	Kickoff	DEN 25	9	31	0	31	2	KC 44	Miss	sed FG	
				(290) Aver	rage DEN 21									
ir	nside opp	onent's	20											
ime	of Poss		-	ter				1st		2nd	3rd	4th	ОТ	Tota
isit	or Kan	sas City	Chiefs					7:51	4	1:48	9:10	10:17	5:33	37:3
om	ie Der	iver Bron	cos					7:09	) 10	0:12	5:50	4:43	9:25	37:1
	cc D .	NoSta	ort Avoi	rage				Chief	s: 6 - K0	2 2 7	Dro	ncos: 6	DEN OF	

# Final Defensive Statistics

Kansas City Chiefs			R	egular	Defens	ive Pl	ays					S	pecial	Team	ıs			Misc		
	TKL	AST	COMB	SK	/ YDS	TFL	Q	IN	PD	FF	FR	TKL	AST	FF	FR	BL	TKL	AST	FF	FR
J.Houston	10	0	10	3	17	4	3	0	1	1	0	0	0	0	0	0	0	0	0	0
E.Berry	5	4	9	0	0	0	0	0	0	0	0	0	0	0	0	0	0	0	0	0
D.Johnson	4	3	7	0	0	1	0	0	1	0	0	0	0	0	0	0	0	0	0	0
R.Nunez-Roches	5	1	6	0	0	2	0	0	0	0	0	0	0	0	0	0	0	0	0	0
T.Hali	5	0	5	1	7	1	1	0	0	0	0	0	0	0	0	0	0	0	0	0
R.Wilson	2	3	5	0	0	0	0	0	0	0	0	0	0	0	0	0	0	0	0	0
K.Acker	4	0	4	0	0	0	0	0	2	0	0	0	0	0	0	0	0	0	0	0
P.Gaines	3	1	4	0	0	0	0	0	3	0	0	0	0	0	0	0	0	0	0	0
R.Parker	3	1	4	0	0	0	0	0	0	0	0	0	0	0	0	0	0	0	0	0
K.Reyes	3	0	3	1	4	1	3	0	1	0	0	0	0	0	0	0	0	0	0	0
J.Jenkins	2	0	2	0	0	0	0	0	0	0	0	0	0	0	0	0	0	0	0	0
M.Peters	1	1	2	0	0	0	0	0	0	0	0	0	0	0	0	0	0	0	0	0
C.Jones	1	0	1	0	0	1	0	0	1	0	0	0	0	0	0	0	0	0	0	0
D.Alexander	1	0	1	0	0	1	0	0	0	0	0	3	0	0	0	0	0	0	0	0
D.Sorensen	1	0	1	0	0	0	0	0	0	0	0	1	0	0	0	0	0	0	0	0
D.Poe	1	0	1	0	0	0	0	0	0	0	0	0	0	0	0	0	0	0	0	0
J.Winchester	0	0	0	0	0	0	0	0	0	0	0	0	0	0	1	0	0	0	0	0
Total	51	14	65	5	28	11	7	0	9	1	0	4	0	0	1	0	0	0	0	0

TKL = Tackle AST = Assist COMB = Combined QH=QB Hit IN = Interception PD = Pass Defense FF = Forced Fumble FR = Fumble Recovery

Denver Broncos			R	egular	Defens	ive Pla	ays					S	pecial <sup>-</sup>	Team	าร			Misc		
	TKL	AST	COMB	SK	/ YDS	TFL (	QH	IN	PD	FF	FR	TKL	AST	FF	FR	BL	TKL	AST	FF	FR
V.Miller	9	1	10	3	16	4	4	0	1	0	0	0	0	0	0	0	0	0	0	0
D.Wolfe	5	3	8	1	7	1	1	0	0	0	0	0	0	0	0	0	0	0	0	0
B.Marshall	4	2	6	0	0	0	0	0	1	0	0	0	0	0	0	0	0	0	0	0
J.Crick	3	3	6	0	0	0	0	0	0	0	0	0	0	0	0	0	0	0	0	0
C.Harris Jr.	5	0	5	0	0	1	0	0	1	0	0	0	0	0	0	0	0	0	0	0
A.Talib	3	2	5	0	0	0	0	0	0	0	0	0	0	0	0	0	0	0	0	0
S.Ray	4	0	4	1	3	1	2	0	0	0	0	0	0	0	0	0	0	0	0	0
T.Davis	2	2	4	0	0	0	0	0	0	0	0	0	0	0	0	0	0	0	0	0
T.Ward	3	0	3	0	0	0	0	0	0	0	0	0	0	0	0	0	0	0	0	0
D.Ware	2	1	3	1	4	1	1	0	0	0	0	0	0	0	0	0	0	0	0	0
J.Simmons	2	0	2	0	0	0	0	0	1	0	0	1	0	0	0	0	0	0	0	0
D.Stewart	2	0	2	0	0	0	0	0	0	0	0	0	0	0	0	0	0	0	0	0
B.Roby	1	1	2	0	0	0	0	0	0	0	0	0	0	0	0	0	0	0	0	0
S.Williams	1	0	1	0	0	0	0	0	1	0	0	0	0	0	0	0	0	0	0	0
W.Parks	1	0	1	0	0	0	0	0	0	0	0	0	0	0	0	0	0	0	0	0
B.Winn	0	1	1	0	0	0	0	0	0	0	0	0	0	0	0	0	0	0	0	0
C.Nelson	0	0	0	0	0	0	0	0	1	0	0	0	0	0	0	0	0	0	0	0
B.Fowler	0	0	0	0	0	0	0	0	0	0	0	1	0	0	0	0	0	0	0	0
J.Taylor	0	0	0	0	0	0	0	0	0	0	0	1	0	0	0	0	0	0	0	0
B.McManus	0	0	0	0	0	0	0	0	0	0	0	1	0	0	0	0	0	0	0	0
J.Norwood	0	0	0	0	0	0	0	0	0	0	0	0	0	0	1	0	0	0	0	0
R.Okung	0	0	0	0	0	0	0	0	0	0	0	0	0	0	0	0	0	0	0	1
Total	47	16	63	6	30	8	8	0	6	0	0	4	0	0	1	0	0	0	0	1

# First Half Summary

Chiefs 2 6.14   R. Chiefs 2 6.14   R. Chiefs 2 6.14   R. Chiefs 2 1.44   R. Chiefs 2 1.4							ГΠ	5ι	ПС	111	S	umm	ai y									
Tright			PE										TIM			SION						
Charles				_																		
Charles	Broncos			0	3 = 3							Dlave		17:	21							
Part	Team (	2tr	Time	Play D	Descrip	tion (Ext	ra Po	int) (				riays —							,	Visito	or H	 Iome
Part	Chiefs	2	6:16	R.Okur	ng tackle	ed in end	zone f	or a S	Safety												2	0
Triging   Property	Chiefs	2			-				-		, 0:	:12)									9	0
THIRD DOWN EFFICIENCY  TOTAL MET YARDS	Broncos	2			-																9	3
THIRD DOWN EFFICIENCY  TOTAL MET YARDS														K	ansas (	City Chie	fs			enver	Brono	cos
THIRDOWN EFFICIENCY   1	TOTAL FIRST D	owns														,						
TOTAIC PROVIDES   1.00	First Downs	s Rushin	g-Passi	ng-by F	Penalty											2 - 1 -	1				3 - 3	- 2
Trotal Orlensive Plays   1	THIRD DOWN E	FFICIEN	CY													1-6-17	%			2	2-9-22	2%
This state	_	-														4	19					
NETYARDS PASSING  Gross Yards Passing  Times thrownyards lots 1 12 - 5 - 0  Page Attempts-Completions-Humber and Vertige  Point-Mumber and National Passing		-	'S																			
Parish throw-yards Parish   Parish   Parish throw-yards Parish   Par																						
Para Attempts	_																					
Part Number and Average Plant is Number and Part   15 - 19 - 19 - 19 - 19 - 19 - 19 - 19 -			-			_																
Penaltics-Number and bards   Penaltics-Numb		-			-																	
Fundational Minimum and Local Residual Control Residual C				ad Inte	rcepted	1														1		
Final per Namber Alvange Official per Namber Alvange Offic			•																			
Name																_	-					
Name			031																			-
RUSHING		-																				
Name   Second   Se			V o	ncoc (	Sity Chi	ofc																
SWare     8   29   3.6   7   0   0   D.Booker   11   39   3.5   10   0   0			Na	115a5 C												enver						
K.Davis C.West         1         2         2.0         2         0         K.Bibbs         K.Bibbs         L         3         17         5.7         8         0         <											_		i									
CWest ASmith         1         2         2.0         2         0         ASmith         1         -1         -1.0         -1         -0         -1         0         Total         1         -1         -1.0         -1         0         Total         10         14         56         4.0         10         0<																						
A.Smith Total												K.BIDDS					3	17	5	. /	8	U
Total					-																	
PASSING         ATT         CMP         YDS         SK/YD         TD         LG         IN         RT         PASSING         ATT         CMP         YDS         SK/YD         TD         LG         IN         RT           A.Smith         12         5         26         2/9         0         15         0         49.3         T.Siemian         15         9         89         4/21         0         20         0         76.8           PASS RECEIVING         TAR         REC         YDS         AVG         LG         TD         E.Sanders         TAR         REC         YDS         AVG         LG         TD         AVG         LG         D.D         D.Thomas         TAR         REC         YDS         AVG         LG         D.D         D.Thomas         TAR         TAR         REC												Total					14	56	4	.0	10	0
A.Smith   12   5   26   2/9   0   15   0   49.3   T.Siemian   15   9   89   4/21   0   20   0   76.8			A T.T.	ON AD						БТ					A T.T	ONAD		CIV (V/D				DT
Total 12 5 26 2/9 0 15 0 49.3 Total 15 9 89 4/21 0 20 0 76.8 PASS RECEIVING  TAR REC YDS AVG LG TD ESANCES  A.Wilson											_											
PASS RECEIVING																						
A.Wilson	rotai		12	5	26	2/9	U	15	U	49.3		Total			15	9	89	4/21	U	20	U	76.8
T.Kelce 3 1 15 15.0 15 0 D.Thomas 4 2 19 9.5 10 0 T.Hill 2 1 6 6.0 6 0 A.Derby 1 1 1 8 8.0 8 0 J.O'Shaughnessy 1 1 1 -1 -1.0 -1 0 A.Janovich 1 1 1 -1 -1.0 -1 0 D.Booker 1 0 0 0 0.0 0 0 Total 10 5 26 5.2 15 0 Total 1 0 0 0 0.0 0 0   Kansas City Chiefs Regular Defensive Plays Special Teams Misc  TKL AST COMB SK /YDS TFL Q IN PD FF FR TKL AST FF FR BL TKL AST FF FR  J.Houston 5 0 5 3 17 2 3 0 0 1 0 0 0 0 0 0 0 0 0 0 0 0 0 0 E.Berry 2 2 4 0 0 0 0 0 0 0 0 0 0 0 0 0 0 0 0 0	PASS RECEIVI	NG		TAR	REC	YDS	AVC	3	LG	TD	_	PASS REC	EIVIN	G		TAR	REC	YDS	AV	G	LG	TD
T.Hill 2 1 6 6.0 6 0 A.Derby 1 1 1 8 8.0 8 0  J.O'Shaughnessy 1 1 1 1 -1 -1.0 -1 0 A.Janovich 1 1 1 -1 -1.0 -1 0  D.Booker 1 0 0 0.0 0 0 0  J.Taylor 1 0 0 0.0 0 0 0  Total 10 5 26 5.2 15 0 Total 15 9 89 9.9 20 0  Kansas City Chiefs  TKL AST COMB SK / YDS TFL Q IN PD FF FR TKL AST FF FR BL TKL AST FF FR  J.Houston 5 0 5 3 17 2 3 0 0 1 0 0 0 0 0 0 0 0 0 0 0 0 0 0 0  E.Berry 2 2 4 0 0 0 0 0 0 0 0 0 0 0 0 0 0 0 0 0	A.Wilson			4	2	6	3.0	)	4	0	)	E.Sanders				7	5	63	12	.6	20	0
J.O'Shaughnessy  I 1 -1 -1.0 -1 0 D.Booker 1 0 0 0.0 0.0 0 0.0 0 0 0.0 0 0 0.0 0 0 0.0 0 0 0.0 0 0 0 0.0 0 0 0 0 0 0 0 0 0 0 0 0 0 0 0 0 0 0 0							15.0	)	15	0						4	2	19				0
Total   10   5   26   5.2   15   0   Total   15   9   89   9.9   20   0   0   0   0   0   0   0   0																						0
Total 10 5 26 5.2 15 0 Total 1 0 0 0.0 0 0 0 0 0 0 0 0 0 0 0 0 0 0 0	J.O'Shaughnessy	y		1	1	-1	-1.0	)	-1	0						-						0
Total 10 5 26 5.2 15 0 Total 15 9 89 9.9 20 0  Kansas City Chiefs Regular Defensive Plays Special Teams Misc  TKL AST COMB SK / YDS TFL Q IN PD FF FR TKL AST FF FR BL TKL AST FF FR  J.Houston 5 0 5 3 17 2 3 0 0 1 0 0 0 0 0 0 0 0 0 0 0 0 0 0 0  E.Berry 2 2 4 0 0 0 0 0 0 0 0 0 0 0 0 0 0 0 0 0																						0
Regular Defensive Plays         Special Teams         Misc           TKL AST COMB         SK /YDS TFL Q IN PD FF FR         FF FR TKL AST FF FR BL TKL AST FF FR FR BL TKL AST FF F	Total			10	5	26	5.3	2	15	0		=										
TKL AST COMB SK /YDS TFL Q IN PD FF FR TKL AST FF FR BL TKL AST FF FR SH.  J.Houston 5 0 5 3 17 2 3 0 0 1 0 0 0 0 0 0 0 0 0 0 0 0 0 0 0 0		1 - 6 -													· ! - !							
J.Houston       5       0       5       3       17       2       3       0       0       1       0	kansas city Ch	ieis			T 05	_				-					-			D. =				
E.Berry 2 2 4 0 0 0 0 0 0 0 0 0 0 0 0 0 0 0 0 0	L I la conte :-		TK											TK T				1				
R.Nunez-Roches 3 0 3 0 0 1 0 0 0 0 0 0 0 0 0 0 0 0 0 0																		ł				
K.Acker 2 0 2 0 0 0 0 1 0 0 0 0 0 0 0 0 0 0	=																					
		i																ł				
10 12 2 14 3 17 3 3 0 1 1 0 0 0 0 0 0 0 0 0 0 0														+								
	าบเสเ		-	ı	2	14	3	ι/	•	ა პ	(	U I I	ı U		U	0 0	· U	υ	U	U	U	U

# First Half Summary

Denver Broncos	Regular Defensive Plays								Special Teams						Misc					
	TKL	AST	COMB	SK	/ YDS	TFL	QH	IN	PD	FF	FR	TKL	AST	FF	FR	BL	TKL	AST	FF	FR
V.Miller	5	1	6	2	9	3	3	0	0	0	0	0	0	0	0	0	0	0	0	0
D.Wolfe	1	2	3	0	0	0	0	0	0	0	0	0	0	0	0	0	0	0	0	0
T.Ward	2	0	2	0	0	0	0	0	0	0	0	0	0	0	0	0	0	0	0	0
J.Crick	1	1	2	0	0	0	0	0	0	0	0	0	0	0	0	0	0	0	0	0
Total	9	4	13	2	9	3	3	0	0	0	0	0	0	0	0	0	0	0	0	0

Play By Play First Quarter 11/27/2016

KC wins the coin toss and elects to defer. DEN elects to Receive, and KC elects to defend the kick goal.

C.Santos kicks 65 yards from KC 35 to end zone, Touchback.

т.	Th.		
Denver	Broncos	at I	15:00

2-11-DEN 24 (14:26) T.Siemian pass short right to D.Thomas to DEN 34 for 10 yards (R.Parker).

3-1-DEN 34 (13:54) D.Booker up the middle to DEN 34 for no gain (J.Houston).

4-1-DEN 34 (13:20) R.Dixon punts 54 yards to KC 12, Center-T.Gafford. T.Hill to KC 7 for -5 yards (W.Parks).

PENALTY on DEN-K.Bibbs, Offensive Holding, 10 yards, enforced at DEN 34 - No Play.

4-11-DEN 24 (13:05) R.Dixon punts 59 yards to KC 17, Center-T.Gafford. T.Hill to KC 34 for 17 yards (J.Simmons).

#### Kansas City Chiefs at 12:51

1-10-KC 34	(12:51)	S.Ware right guard to KC 36 for 2 yards (J.Crick).

2-8-KC 36 (12:12) J.Reid reported in as eligible. S.Ware up the middle to KC 38 for 2 yards (V.Miller).

3-6-KC 38 (11:32) (Shotgun) A.Smith pass incomplete short right to A.Wilson (C.Harris Jr.) [S.Ray].

4-6-KC 38 (11:27) D.Colquitt punts 49 yards to DEN 13, Center-J.Winchester, fair catch by J.Norwood.

#### **Denver Broncos at 11:19**

1-10-DEN 13	(11:19)	D.Booker up the mid	ldle to DEN 15 for 2	vards (R.Nunez-Roches).

2-8-DEN 15 (10:43) D.Booker left tackle to DEN 19 for 4 yards (D.Poe).

3-4-DEN 19 (10:05) (Shotgun) T.Siemian sacked at DEN 15 for -4 yards (J.Houston).

4-8-DEN 15 (9:27) R.Dixon punts 35 yards to 50, Center-T.Gafford, out of bounds.

#### Kansas City Chiefs at 9:17

1-10-50	(9:17) (Shotgun	A.Smith pa	ass incomplete	short right to T.Kelce.

2-10-50 (9:12) (Shotgun) A.Smith pass short left to T.Hill pushed ob at DEN 44 for 6 yards (T.Ward).

3-4-DEN 44 (8:31) (Shotgun) A.Smith pass incomplete deep right to T.Hill.

PENALTY on DEN-C.Harris Jr., Defensive Holding, 5 yards, enforced at DEN 44 - No Play. X1

1-10-DEN 39 (8:26) (Shotgun) S.Ware left tackle to DEN 35 for 4 yards (B.Marshall; B.Winn).

2-6-DEN 35 (7:49) S.Ware right tackle to DEN 28 for 7 yards (B.Marshall).

1-10-DEN 28 (7:03) (Shotgun) A.Smith pass incomplete deep right.

2-10-DEN 28 (6:56) (Shotgun) A.Smith pass short left to T.Hill to DEN 15 for 13 yards (C.Harris Jr.).

PENALTY on KC-A. Wilson, Offensive Pass Interference, 10 yards, enforced at DEN 28 - No Play.

2-20-DEN 38 (6:30) (Shotgun) A.Smith pass incomplete short left to T.Kelce [V.Miller].

3-20-DEN 38 (6:26) (Shotgun) A.Smith pass incomplete short left to A.Wilson.

4-20-DEN 38 (6:22) D.Colquitt punts 38 yards to end zone, Center-J.Winchester, Touchback.

#### Denver Broncos at 6:14

1-10-DEN 25

1-10-DEN 20 (6:14) T.Siemian pass incomplete short left to E.Sanders.

PENALTY on KC-P.Gaines, Defensive Holding, 5 yards, enforced at DEN 20 - No Play. (6:09) T.Siemian pass short middle to E.Sanders to DEN 39 for 14 yards (P.Gaines).

P2.

X1

P3

R4

1-10-DEN 39 (5:33) (Shotgun) K.Bibbs up the middle to DEN 46 for 7 yards (E.Berry). DEN-K.Bibbs was injured during the play. His return is Probable.

2-3-DEN 46 (5:02) PENALTY on DEN-E.Sanders, False Start, 5 yards, enforced at DEN 46 - No Play.

2-8-DEN 41 (4:41) T.Siemian pass short left to E.Sanders to DEN 48 for 7 yards (K.Acker).

3-1-DEN 48 (3:59) (Shotgun) D.Booker left guard to DEN 47 for -1 yards (R.Nunez-Roches).

4-2-DEN 47 (3:24) R.Dixon punts 40 yards to KC 13, Center-T.Gafford, fair catch by T.Hill.

#### Kansas City Chiefs at 3:16

1-10-KC 13 (3:16) J.Reid reported in as eligible. S.Ware up the middle to KC 20 for 7 yards (S.Williams).

2-3-KC 20 (2:37) (Shotgun) A.Smith pass short right to T.Kelce to KC 35 for 15 yards (V.Miller).

1-10-KC 35 (1:55) A.Smith pass short right to A.Wilson pushed ob at KC 39 for 4 yards (C.Harris Jr.).

2-6-KC 39 (1:20) (Shotgun) S.Ware up the middle to KC 43 for 4 yards (D.Wolfe).

3-2-KC 43 (:36) (Shotgun) S.Ware up the middle to KC 46 for 3 yards (S.Ray).

END OF QUARTER Time Efficiencies First Downs Poss T 3 Down Score 4 Down 1/3 **Kansas City Chiefs** 7:51 1 4 0/0 **Denver Broncos** 7:09 0/30/0

**Second Quarter** Play By Play 11/27/2016 Kansas City Chiefs continued. 1-10-KC 46 (15:00) A.Smith pass incomplete short left to S.Ware (S.Ray). PENALTY on KC-E. Fisher, Ineligible Downfield Pass, 5 yards, enforced at KC 46 - No Play. 1-15-KC 41 (14:53) (Shotgun) E.Fisher reported in as eligible. A.Smith pass short right to J.O'Shaughnessy to KC 40 for -1 yards (V.Miller). 2-16-KC 40 (14:53) J.Reid reported in as eligible. S.Ware up the middle to KC 40 for no gain (T.Davis). 3-16-KC 40 (13:27) (Shotgun) A.Smith pass short right to A.Wilson pushed ob at KC 42 for 2 yards (T.Ward). 4-14-KC 42 (12:56) D.Colquitt punts 45 yards to DEN 13, Center-J.Winchester, fair catch by J.Norwood. Denver Broncos at 12:48 1-10-DEN 13 (12:48) PENALTY on KC-C. Jones, Encroachment, 5 yards, enforced at DEN 13 - No Play. 1-5-DEN 18 (12:48) D.Booker left tackle to DEN 22 for 4 yards (T.Hali). 2-1-DEN 22 (12:16) D.Booker up the middle to DEN 32 for 10 yards (R.Wilson). R3 1-10-DEN 32 (11:45) D.Booker right end to DEN 33 for 1 yard (J.Houston). 2-9-DEN 33 (11:09) (Shotgun) T.Siemian pass incomplete short left to D.Thomas (K.Acker). Timeout #1 by DEN at 11:05. 3-9-DEN 33 (11:05) (Shotgun) T.Siemian pass deep left to E.Sanders pushed ob at KC 47 for 20 yards (K.Acker). P41-10-KC 47 (10:33) T.Siemian pass incomplete deep left to E.Sanders. PENALTY on DEN-T.Sambrailo, Offensive Holding, 10 yards, enforced at KC 47 - No Play. 1-20-DEN 43 (10:27) T.Siemian sacked at DEN 39 for -4 yards (K.Reyes). 2-24-DEN 39 (9:43) (Shotgun) K.Bibbs right tackle to DEN 47 for 8 yards (D.Johnson). 3-16-DEN 47 (9:01) (Shotgun) T.Siemian sacked at DEN 42 for -5 yards (J.Houston). 4-21-DEN 42 (8:29) R.Dixon punts 48 yards to KC 10, Center-T.Gafford, out of bounds. PENALTY on DEN-T. Gafford, Offensive Holding, 10 yards, enforced at DEN 42 - No Play. 4-31-DEN 32 (8:22) R.Dixon punts 45 yards to KC 23, Center-T.Gafford. T.Hill to KC 34 for 11 yards (B.Fowler). Kansas City Chiefs at 8:12 1-10-KC 34 (8:12) (Shotgun) A.Smith pass incomplete short right to T.Hill (S.Williams). 2-10-KC 34 (8:07) K.Davis right tackle to KC 36 for 2 yards (J.Crick; D.Ware). 3-8-KC 36 (7:25) (Shotgun) A.Smith pass incomplete short right. 4-8-KC 36 (7:18) D.Colquitt punts 53 yards to DEN 11, Center-J.Winchester. J.Norwood MUFFS catch, and recovers at DEN 3. J.Norwood to DEN 5 for 2 yards (D.Sorensen). Denver Broncos at 7:04 1-10-DEN 5 (7:04) D.Booker left tackle to DEN 8 for 3 yards (T.Hali). 2-7-DEN 8 (6:28) T.Siemian pass incomplete deep right to E.Sanders. 3-7-DEN 8 (6:20) T.Siemian sacked at DEN 0 for -8 yards (J.Houston). FUMBLES (J.Houston) [J.Houston], recovered by DEN-R.Okung at DEN -5. R.Okung tackled in End Zone, SAFETY KC 2 DEN 0, Safety, 8:44 elapsed R.Dixon kicks 66 yards from DEN 20 to KC 14. T.Hill for 86 yards, TOUCHDOWN. Kansas City Chiefs at 6:16 C.Santos extra point is GOOD, Center-J.Winchester, Holder-D.Colquitt. KC 9 DEN 0, 0 plays, 86 yards, 0:12 drive, 8:56 elapsed C.Santos kicks 65 yards from KC 35 to end zone, Touchback. Denver Broncos at 6:04 1-10-DEN 25 (6:04) D.Booker up the middle to DEN 30 for 5 yards (R.Nunez-Roches). 2-5-DEN 30 (6:04) D.Booker left tackle to DEN 34 for 4 yards (J.Jenkins). 3-1-DEN 34 (5:00) D.Booker left end to DEN 41 for 7 yards (E.Berry; R.Wilson). R5 (4:20) T.Siemian pass short left to E.Sanders to KC 45 for 14 yards (P.Gaines; E.Berry). 1-10-DEN 41 P6 PENALTY on KC-E.Berry, Unnecessary Roughness, 15 yards, enforced at KC 45. X7 1-10-KC 30 (3:55) T.Siemian pass short right to E.Sanders to KC 22 for 8 yards (M.Peters) [K.Reyes]. 2-2-KC 22 (3:23) K.Bibbs up the middle to KC 20 for 2 yards (J.Jenkins). R8

(2:49) T.Siemian pass short right to D.Thomas to KC 11 for 9 yards (E.Berry).

(2:00) PENALTY on DEN-A.Derby, False Start, 4 yards, enforced at KC 11 - No Play.

(2:00) T.Siemian pass incomplete short middle to E.Sanders (P.Gaines) [K.Reyes].

1-10-KC 20

2-5-KC 15

Two-Minute Warning 2-1-KC 11

3-5-KC 15 (1:55) (Shotgun) T.Siemian pass incomplete short middle to J.Taylor (K.Reyes).

4-5-KC 15 (1:51) B.McManus 33 yard field goal is GOOD, Center-T.Gafford, Holder-R.Dixon.

### $KC\ 9\ DEN\ 3,\ 10\ plays, 60\ yards, 1\ penalty,\ 4:17\ drive, 13:13\ elapsed$

(:56) D.Colquitt punts 55 yards to DEN 27, Center-J.Winchester. J.Norwood to DEN 36 for 9 yards (D.Alexander).

B.McManus kicks 65 yards from DEN 35 to end zone, Touchback.

### Kansas City Chiefs at 1:47

1-10-KC 25	(1:47) (Shotgun) A.Smith sacked at KC 20 for -5 yards (V.Miller).
2-15-KC 20	(1:05) (Shotgun) C.West up the middle to KC 22 for 2 yards (V.Miller; D.Wolfe).
	Timeout #2 by DEN at 01:01.
3-13-KC 22	(1:01) (Shotgun) A.Smith sacked at KC 18 for -4 yards (V.Miller, D.Wolfe).
	Timeout #3 by DEN at 00:56.

### Denver Broncos at 0:44

4-17-KC 18

1-10-DEN 36	(:44) (Shotgun) T.Siemian pass incomplete short middle to D.Thomas.
2-10-DEN 36	(:39) (Shotgun) T.Siemian pass incomplete short middle to D.Booker (D.Johnson).
3-10-DEN 36	(:34) (Shotgun) T.Siemian pass short left to A.Derby to DEN 44 for 8 yards (D.Sorensen).
	Timeout #1 by KC at 00:22.
4-2-DEN 44	(:22) R.Dixon punts 37 yards to KC 19, Center-T.Gafford, out of bounds.

### Kansas City Chiefs at 0:13

1-10-KC 19 (:13) A.Smith kneels to KC 18 for -1 yards.

END OF QUARTER		Time	F	irst D	owns		<b>Efficiencies</b>		
	Score	Poss	R	P	X	T	3 Down	4 Down	
Kansas City Chiefs	9	4:48	0	0	0	0	0/3	0/0	
Denver Broncos	3	10:12	3	2	1	6	2/6	0/0	

Play By Play Third Quarter 11/27/2016

KC elects to Receive, and DEN elects to defend the North goal.

B.McManus kicks 65 yards from DEN 35 to end zone, Touchback.

1-10-KC 25	(15:00) S.Ware right tackle to KC 26 for 1 yard (J.Crick).
	PENALTY on KC, Illegal Shift, 5 yards, enforced at KC 25 - No Play.
1-15-KC 20	(14:39) (Shotgun) A.Smith pass short right to T.Hill to KC 21 for 1 yard (V.Miller).
2-14-KC 21	(13:58) (Shotgun) A.Smith scrambles right tackle to KC 24 for 3 yards (J.Crick).
3-11-KC 24	(13:12) (Shotgun) A.Smith pass incomplete short left to D.Harris.
4-11-KC 24	(13:07) D.Colquitt punts 42 yards to DEN 34, Center-J.Winchester. J.Norwood to DEN 37 for 3 yards (D.Alexander).

#### Denver Broncos at 12:57

1-10-DEN 37	(12:57) D.Booker up the middle to DEN 40 for 3 yards (R.Wilson).	
2-7-DEN 40	(12:32) D.Booker up the middle to KC 47 for 13 yards (R.Parker; E.Berry).	R9
<u>1-10-KC 47</u>	(11:53) T.Siemian pass incomplete short middle (J.Houston).	
2-10-KC 47	(11:49) D.Booker right tackle to KC 42 for 5 yards (T.Hali).	
3-5-KC 42	(11:04) (Shotgun) T.Siemian pass deep left to D.Thomas pushed ob at KC 18 for 24 yards (K.Acker).	P10
<u>1-10-KC 18</u>	(10:58) K.Bibbs right guard to KC 19 for -1 yards (J.Houston).	
2-11-KC 19	(10:21) K.Bibbs up the middle to KC 21 for -2 yards (D.Alexander).	
	Timeout #1 by DEN at 09:45.	
3-13-KC 21	(9:45) (Shotgun) T.Siemian pass short right to A.Derby to KC 9 for 12 yards (R.Parker).	
4-1-KC 9	(9:01) T.Siemian up the middle to KC 8 for 1 yard (E.Berry).	R11
<u>1-8-KC 8</u>	(8:32) D.Booker up the middle to KC 6 for 2 yards (R.Wilson; D.Johnson).	
2-6-KC 6	(7:53) (Shotgun) T.Siemian pass incomplete short middle to J.Taylor (P.Gaines).	
3-6-KC 6	(7:48) (Shotgun) T.Siemian pass short right to J.Taylor for 6 yards, TOUCHDOWN.	P12
	B.McManus extra point is GOOD, Center-T.Gafford, Holder-R.Dixon.	

### KC 9 DEN 10, 12 plays, 63 yards, 5:20 drive, 7:23 elapsed

B.McManus kicks 65 yards from DEN 35 to end zone, Touchback.

### Kansas City Chiefs at 7:37

1 10 1/0 25

1-10-KC 25	(7:37) S.Ware up the middle to KC 30 for 5 yards (D.Wolfe).	
2-5-KC 30	(6:54) (Shotgun) A.Smith pass short right to T.Kelce to KC 46 for 16 yards (D.Stewart).	P5
<u>1-10-KC 46</u>	(6:15) J.Reid reported in as eligible. S.Ware up the middle to KC 49 for 3 yards (V.Miller).	
2-7-KC 49	(5:32) A.Smith pass incomplete short left to T.Kelce.	
3-7-KC 49	(5:27) (Shotgun) A.Smith pass short right to T.Kelce to DEN 43 for 8 yards (W.Parks).	P6
<u>1-10-DEN 43</u>	(4:44) (Shotgun) A.Smith pass short left to S.Ware to DEN 25 for 18 yards (B.Marshall).	P7
<u>1-10-DEN 25</u>	(4:06) S.Ware up the middle to DEN 19 for 6 yards (T.Davis).	
2-4-DEN 19	(3:26) (Shotgun) A.Smith pass short right to T.Hill to DEN 21 for -2 yards (C.Harris Jr.).	
3-6-DEN 21	(2:43) (Shotgun) A.Smith pass short right to D.Thomas to DEN 17 for 4 yards (A.Talib; B.Roby).	
4-2-DEN 17	(1:51) C.Santos 35 yard field goal is GOOD, NULLIFIED by Penalty, Center-J.Winchester, Holder-D.Colquitt.	
	PENALTY on DEN, Illegal Formation, 5 yards, enforced at DEN 17 - No Play.	X8
<u>1-10-DEN 12</u>	(1:44) (Shotgun) S.Ware up the middle to DEN 6 for 6 yards (J.Crick; T.Davis).	
2-4-DEN 6	(1:06) J.Reid reported in as eligible. S.Ware up the middle to DEN 3 for 3 yards (D.Wolfe).	
3-1-DEN 3	(:37) (Shotgun) T.Hill right end for 3 yards, TOUCHDOWN.	R9
	C.Santos extra point is GOOD, Center-J.Winchester, Holder-D.Colquitt.	

### KC 16 DEN 10, 12 plays, 75 yards, 1 penalty, 7:07 drive, 14:30 elapsed

C.Santos kicks 65 yards from KC 35 to end zone, Touchback.

#### Denver Broncos at 0:30

1-10-DEN 25 (:30) T.Siemian pass incomplete short right to E.Sanders.

2-10-DEN 25 (:25) T.Siemian pass short left to D.Thomas to DEN 31 for 6 yards (P.Gaines).

END OF QUARTER		Time	F	irst D	owns		Effici	encies
	Score	Poss	R	P	$\mathbf{X}$	T	3 Down	4 Down
Kansas City Chiefs	16	9:10	1	3	1	5	2/4	0/0
Denver Broncos	10	5:50	2	2	0	4	2/3	1/1

**Fourth Quarter** Play By Play 11/27/2016 Denver Broncos continued. 3-4-DEN 31 (15:00) (Shotgun) T.Siemian pass incomplete short middle to J.Norwood (K.Acker). 4-4-DEN 31 (14:54) R.Dixon punts 55 yards to KC 14, Center-T.Gafford, downed by DEN-K.Webster. Kansas City Chiefs at 14:43 1-10-KC 14 (14:43) J.Reid reported in as eligible. S.Ware up the middle to KC 15 for 1 yard (J.Crick). 2-9-KC 15 (14:04) (Shotgun) A.Smith sacked at KC 11 for -4 yards (D.Ware). 3-13-KC 11 (13:19) (Shotgun) A.Smith sacked at KC 8 for -3 yards (S.Ray). 4-16-KC 8 (12:34) (Punt formation) PENALTY on KC-D.Robinson, False Start, 4 yards, enforced at KC 8 - No Play. 4-20-KC 4 (12:29) D.Colquitt punts 44 yards to KC 48, Center-J.Winchester. J.Norwood MUFFS catch, RECOVERED by KC-J.Winchester at KC 41. J.Winchester to KC 41 for no gain (J.Taylor). Kansas City Chiefs at 12:19 1-10-KC 41 (12:19) (Shotgun) S.Ware right tackle to KC 43 for 2 yards (S.Williams). PENALTY on KC-L.Duvernay-Tardif, Offensive Holding, 10 yards, enforced at KC 41 - No Play. (11:50) (Shotgun) A.Smith pass short right to S.Ware to KC 45 for 14 yards (B.Marshall, A.Talib). 1-20-KC 31 (11:04) A.Smith sacked at KC 38 for -7 yards (V.Miller). 2-6-KC 45 Timeout #1 by KC at 10:17. 3-13-KC 38 (10:17) (Shotgun) A.Smith pass short middle to T.Kelce to KC 44 for 6 yards (C.Harris Jr.). 4-7-KC 44 (9:32) D.Colquitt punts 44 yards to DEN 12, Center-J.Winchester, fair catch by J.Norwood. **Denver Broncos at 9:24** 1-10-DEN 12 (9:24) D.Booker right tackle to DEN 13 for 1 yard (J.Houston). 2-9-DEN 13 (8:46) T.Siemian pass deep left to E.Sanders pushed ob at KC 23 for 64 yards (E.Berry). P13 PENALTY on DEN, Unsportsmanlike Conduct, 15 yards, enforced between downs. 1-10-KC 38 (8:29) D.Booker up the middle to KC 35 for 3 yards (J.Houston). (7:53) T.Siemian pass deep left to E.Sanders for 35 yards, TOUCHDOWN. P14 2-7-KC 35 Penalty on KC-R.Parker, Illegal Contact, declined. B.McManus extra point is GOOD, Center-T.Gafford, Holder-R.Dixon. KC 16 DEN 17, 4 plays, 88 yards, 1:37 drive, 7:13 elapsed B.McManus kicks 65 yards from DEN 35 to end zone, Touchback. Kansas City Chiefs at 7:47 1-10-KC 25 (7:47) A.Smith pass short left to T.Hill to KC 34 for 9 yards (B.Marshall). Penalty on DEN-D.Ware, Defensive Offside, declined. 2-1-KC 34 (7:24) S. Ware left tackle to KC 37 for 3 yards (D. Wolfe). R10 1-10-KC 37 (6:41) (Shotgun) A.Smith pass incomplete short right to T.Kelce (C.Nelson). (6:35) K.Davis up the middle to KC 40 for 3 yards (V.Miller). 2-10-KC 37 3-7-KC 40 (5:55) (Shotgun) A.Smith pass incomplete short right to T.Kelce (J.Simmons). 4-7-KC 40 (5:50) D.Colquitt punts 53 yards to DEN 7, Center-J.Winchester, J.Norwood to DEN 11 for 4 yards (D.Alexander). PENALTY on DEN-K. Webster, Offensive Holding, 3 yards, enforced at DEN 7. Denver Broncos at 5:37 1-10-DEN 4 (5:37) D.Booker right guard to DEN 3 for -1 yards (C.Jones). 2-11-DEN 3 (5:01) D.Booker right tackle to DEN 3 for no gain (D.Johnson; R.Nunez-Roches). 3-11-DEN 3 (4:14) (Shotgun) T.Siemian pass short middle to A.Derby to DEN 16 for 13 yards (R.Parker). P15 1-10-DEN 16 (3:31) D.Booker left tackle to DEN 15 for -1 yards (R.Nunez-Roches). Timeout #2 by KC at 03:27. 2-11-DEN 15 (3:27) PENALTY on DEN-E.Sanders, False Start, 5 yards, enforced at DEN 15 - No Play. 2-16-DEN 10 (3:27) T.Siemian scrambles up the middle to DEN 24 for 14 yards (R.Nunez-Roches). Timeout #3 by KC at 03:12. 3-2-DEN 24 (3:12) T.Siemian pass deep left to B.Fowler for 76 yards, TOUCHDOWN. P16 B.McManus extra point is GOOD, Center-T.Gafford, Holder-R.Dixon. KC 16 DEN 24, 6 plays, 96 yards, 2:37 drive, 12:00 elapsed

B.McManus kicks 65 yards from DEN 35 to end zone, Touchback.

1-10-KC 25	(3:00) (Shotgun) A.Smith sacked at KC 18 for -7 yards (D.Wolfe).	
2-17-KC 18	(2:31) (Shotgun) A.Smith pass short left to C.Conley pushed ob at KC 25 for 7 yards (C.Harris Jr.).	
3-10-KC 25	(2:26) (Shotgun) A.Smith pass short left to T.Kelce to KC 35 for 10 yards (J.Simmons).	P11
1-10-KC 35	(2:01) A.Smith pass short left to C.Conley to KC 48 for 13 yards (B.Roby).	P12
Two-Minute Warnin	ng	
1-10-KC 48	(1:56) (Shotgun) A.Smith pass incomplete short left to T.Kelce [D.Ware].	
	PENALTY on DEN-K.Webster, Defensive Holding, 5 yards, enforced at KC 48 - No Play.	X13
1-10-DEN 47	(1:51) (Shotgun) PENALTY on DEN-V.Miller, Defensive Offside, 5 yards, enforced at DEN 47 - No Play.	
1-5-DEN 42	(1:51) (Shotgun) A.Smith pass short right to T.Hill to DEN 34 for 8 yards (C.Harris Jr.).	P14
1-10-DEN 34	(1:29) (Shotgun) A.Smith pass incomplete short middle to T.Kelce (B.Marshall).	
2-10-DEN 34	(1:26) (Shotgun) A.Smith pass short middle to T.Kelce to DEN 25 for 9 yards (T.Ward).	
3-1-DEN 25	(1:02) (No Huddle, Shotgun) A.Smith pass short right to C.Conley to DEN 19 for 6 yards (A.Talib).	P15
1-10-DEN 19	(:41) (No Huddle, Shotgun) A.Smith pass incomplete deep right to C.Conley (A.Talib).	
	PENALTY on DEN-T.Ward, Illegal Contact, 5 yards, enforced at DEN 19 - No Play.	X16
1-10-DEN 14	(:35) (Shotgun) A.Smith pass incomplete short left to A.Wilson.	
2-10-DEN 14	(:29) (Shotgun) A.Smith pass incomplete short right to C.West (V.Miller).	
3-10-DEN 14	(:25) (Shotgun) A.Smith pass incomplete short middle to A.Wilson.	
4-10-DEN 14	(:19) (Shotgun) A.Smith pass short left to T.Hill ran ob at DEN 3 for 11 yards.	P17
<u>1-3-DEN 3</u>	(:15) (Shotgun) A.Smith pass short left to T.Hill to DEN 1 for 2 yards (B.Roby).  The Replay Official reviewed the runner was down by contact ruling, and the play was REVERSED.  (Shotgun) A.Smith pass short left to T.Hill for 3 yards, TOUCHDOWN.  TWO-POINT CONVERSION ATTEMPT. A.Smith pass to D.Harris is complete. ATTEMPT SUCCEEDS.	P18

# KC 24 DEN 24, 13 plays, 75 yards, 3 penalties, 2:48 drive, 14:48 elapsed

C.Santos kicks 65 yards from KC 35 to end zone, Touchback.

# Denver Broncos at 0:12

1-10-DEN 25 (:12) T.Siemian kneels to DEN 24 for -1 yards.

END OF QUARTER		Time					Efficiencies	
	Score	Poss	R	P	$\mathbf{X}$	T	3 Down	4 Down
Kansas City Chiefs	24	10:17	1	6	2	9	2/6	1/1
Denver Broncos	24	4:43	0	4	0	4	2/3	0/0

Play By Play Overtime 11/27/2016

DEN wins toss, elects to Receive, and KC elects to defend the North goal.

C.Santos kicks 65 yards from KC 35 to end zone, Touchback.

Denver B	roncos	at	15:00
----------	--------	----	-------

4-10-IC 20	(6.55) D.M.C. Mains 44 yard field goal is GOOD, Center-1. Ganor d, Holder-R.Dixon.	1
4-16-KC 26	(8:55) B.McManus 44 yard field goal is GOOD, Center-T.Gafford, Holder-R.Dixon.	
3-9-KC 19	(9:33) (Shotgun) T.Siemian sacked at KC 26 for -7 yards (T.Hali).	
2-10-KC 20	(10:15) T.Siemian scrambles left tackle to KC 19 for 1 yard (J.Houston).	
1-10-KC 20	(10:55) D.Booker left tackle to KC 20 for no gain (E.Berry).	
	PENALTY on KC-K.Acker, Defensive Pass Interference, 12 yards, enforced at KC 32 - No Play.	X19
2-12-KC 32	(11:01) T.Siemian pass incomplete deep left to D.Thomas.	
1-10-KC 30	(11:39) K.Bibbs right tackle to KC 32 for -2 yards (J.Houston).	
3-7-DEN 48	(12:22) (Shotgun) T.Siemian pass short right to D.Booker to KC 30 for 22 yards (D.Johnson).	P18
2-10-DEN 45	(13:04) (Shotgun) K.Bibbs up the middle to DEN 48 for 3 yards (K.Reyes).	
1-10-DEN 45	(13:09) T.Siemian pass incomplete short middle to J.Taylor (P.Gaines).	
3-1-DEN 34	(13:47) (Shotgun) T.Siemian pass short right to D.Thomas to DEN 45 for 11 yards (M.Peters; E.Berry).	P17
2-3-DEN 32	(14:26) D.Booker left tackle to DEN 34 for 2 yards (T.Hali).	
1-10-DEN 25	(15:00) D.Booker up the middle to DEN 32 for 7 yards (P.Gaines).	

### KC 24 DEN 27, 11 plays, 49 yards, 1 penalty, 6:09 drive, 6:09 elapsed

B.McManus kicks 71 yards from DEN 35 to KC -6. D.Thomas pushed ob at KC 35 for 41 yards (B.McManus).

#### Kansas City Chiefs at 8:51, (1st play from scrimmage 8:46)

1-10-KC 35	(8:46) PENALTY on DEN, Defensive 12 On-field, 5 yards, enforced at KC 35 - No Play.	
1-5-KC 40	(8:46) S.Ware up the middle to KC 41 for 1 yard (J.Crick; D.Wolfe).	
2-4-KC 41	(8:03) (Shotgun) A.Smith pass short left to T.Hill to KC 46 for 5 yards (T.Davis; B.Marshall).	P19
<u>1-10-KC 46</u>	(7:23) (Shotgun) C.West left tackle to KC 48 for 2 yards (D.Ware).	
2-8-KC 48	(6:43) (Shotgun) A.Smith pass deep right to T.Kelce to DEN 31 for 21 yards (A.Talib).	P20
1-10-DEN 31	(6:06) J.Reid reported in as eligible. S.Ware left end pushed ob at DEN 24 for 7 yards (S.Ray).	
2-3-DEN 24	(5:46) (Shotgun) C.West left tackle to DEN 20 for 4 yards (S.Ray).	R21
1-10-DEN 20	(5:10) K.Davis up the middle to DEN 19 for 1 yard (D.Stewart).	
2-9-DEN 19	(4:32) (Shotgun) A.Smith pass incomplete short right to C.Conley.	
	Timeout #1 by KC at 04:28.	
3-9-DEN 19	(4:28) (Shotgun) A.Smith pass incomplete short left to T.Kelce.	
4-9-DEN 19	(4:23) C.Santos 37 yard field goal is GOOD, Center-J.Winchester, Holder-D.Colquitt.	

### KC~27~DEN~27,~10~plays, 46~yards, 1~penalty,~4:32~drive, 10:41~elapsed

C.Santos kicks 65 yards from KC 35 to end zone, Touchback.

### Denver Broncos at 4:19

1-10-DEN 48

1-5-DEN 43

-	chiver broncos at 4									
	1-10-DEN 25 (4:19) T.Siemian scrambles left end ran ob at DEN 33 for 8 yards.									
	2-2-DEN 33 (4:09) D.Booker left guard to DEN 39 for 6 yards (R.Wilson; D.Johnson).									
	1-10-DEN 39	(3:31) T.Siemian pass incomplete short left to D.Thomas.								
	2-10-DEN 39	(3:27) K.Bibbs left guard to DEN 46 for 7 yards (K.Reyes).								
		Timeout #1 by DEN at 02:47.								
	3-3-DEN 46	(2:47) (Shotgun) T.Siemian pass short left to A.Derby to KC 44 for 10 yards (K.Acker).	P21							
Τ	wo-Minute Warning									
	1-10-KC 44	(2:00) K.Bibbs left tackle to KC 44 for no gain (D.Johnson).								
	2-10-KC 44	(1:17) (Shotgun) T.Siemian pass incomplete short left (C.Jones).								
	3-10-KC 44	(1:13) (Shotgun) T.Siemian pass incomplete deep right to B.Fowler.								
		Timeout #2 by DEN at 01:08.								
	4-10-KC 44	(1:08) B.McManus 62 yard field goal is No Good, Short, Center-T.Gafford, Holder-R.Dixon.								
ŀ	Kansas City Chiefs at 1:03									

P22

(1:03) (Shotgun) A.Smith scrambles left guard to DEN 42 for 6 yards (B.Marshall). PENALTY on DEN-D.Ware, Defensive Offside, 5 yards, enforced at DEN 48 - No Play.

(:55) (Shotgun) A.Smith pass short left to T.Hill to DEN 32 for 11 yards (A.Talib).

1-10-DEN 32 (:37) A.Smith spiked the ball to stop the clock.

2-10-DEN 32 (:37) (Shotgun) A.Smith pass short middle to T.Kelce to DEN 16 for 16 yards (J.Simmons).

Timeout #2 by KC at 00:05.

1-10-DEN 16 (:05) C.Santos 34 yard field goal is GOOD, Center-J.Winchester, Holder-D.Colquitt.

	KC 30 DEN 27, 4 plays, 32 yards, 1 penalty, 1:01 drive, 14:58 elapsed									
END OF QUARTER Time First Downs Efficiencies										
	Score	Poss	R	P	X	T	3 Down	4 Down		
Kansas City Chiefs	30	5:33	1	4	0	5	0/1	0/0		
<b>Denver Broncos</b>	27	9:25	1	3	1	5	3/5	0/0		

P23

# Miscellaneous Statistics Report

Kansas City Chiefs vs Denver Broncos 11/27/2016 at Sports Authority Field at Mile High

Ten Longest Play	<u>/s for Kansas (</u>	City Chiefs

Yards	Qtr	Play Start	Play Description
21	5	2-8-KC 48	(6:43) (Shotgun) A.Smith pass deep right to T.Kelce to DEN 31 for 21 yards (A.Talib).
18	3	1-10-DEN 43	(4:44) (Shotgun) A.Smith pass short left to S.Ware to DEN 25 for 18 yards (B.Marshall).
16	3	2-5-KC 30	(6:54) (Shotgun) A.Smith pass short right to T.Kelce to KC 46 for 16 yards (D.Stewart).
16	5	2-10-DEN 32	(:37) (Shotgun) A.Smith pass short middle to T.Kelce to DEN 16 for 16 yards (J.Simmons).
15	1	2-3-KC 20	(2:37) (Shotgun) A.Smith pass short right to T.Kelce to KC 35 for 15 yards (V.Miller).
14	4	1-20-KC 31	(11:50) (Shotgun) A.Smith pass short right to S.Ware to KC 45 for 14 yards (B.Marshall, A.Talib).
13	4	1-10-KC 35	(2:01) A.Smith pass short left to C.Conley to KC 48 for 13 yards (B.Roby).
11	4	4-10-DEN 14	(:19) (Shotgun) A.Smith pass short left to T.Hill ran ob at DEN 3 for 11 yards.
11	5	1-5-DEN 43	(:55) (Shotgun) A.Smith pass short left to T.Hill to DEN 32 for 11 yards (A.Talib).
10	4	3-10-KC 25	(2:26) (Shotgun) A.Smith pass short left to T.Kelce to KC 35 for 10 yards (J.Simmons).

### Ten Longest Plays for Denver Broncos

**Drives Trailing** 

Lead Changes

Time of Possession Trailing

Times Score Tied Up

Yards	Qtr	Play Start	Play Description
76	4	3-2-DEN 24	(3:12) T.Siemian pass deep left to B.Fowler for 76 yards, TOUCHDOWN.
64	4	2-9-DEN 13	(8:46) T.Siemian pass deep left to E.Sanders pushed ob at KC 23 for 64 yards (E.Berry).
35	4	2-7-KC 35	(7:53) T.Siemian pass deep left to E.Sanders for 35 yards, TOUCHDOWN.
29	2	1-10-DEN 41	(4:20) T.Siemian pass short left to E.Sanders to KC 45 for 14 yards (P.Gaines; E.Berry).
24	3	3-5-KC 42	(11:04) (Shotgun) T.Siemian pass deep left to D.Thomas pushed ob at KC 18 for 24 yards (K.Acker).
22	5	3-7-DEN 48	(12:22) (Shotgun) T.Siemian pass short right to D.Booker to KC 30 for 22 yards (D.Johnson).
20	2	3-9-DEN 33	(11:05) (Shotgun) T.Siemian pass deep left to E.Sanders pushed ob at KC 47 for 20 yards (K.Acker).
14	1	1-10-DEN 25	(6:09) T.Siemian pass short middle to E.Sanders to DEN 39 for 14 yards (P.Gaines).
14	4	2-16-DEN 10	(3:27) T.Siemian scrambles up the middle to DEN 24 for 14 yards (R.Nunez-Roches).
13	3	2-7-DEN 40	(12:32) D.Booker up the middle to KC 47 for 13 yards (R.Parker; E.Berry).

0

0:00

2

0

1

4:48

Touchdown Sco			0	)ffense	Def	ense	Special	Teams							
VISITOR					2		0	•	1						
HOME	Kansas City Chiefs Denver Broncos					3		0		0					
					J		ŭ		· ·						
Player Scoring	mormation	<b>TD</b>	5 .	5 1/	0 TD			_		F-0	\/D	0.01	0.01	0.61	Б
Club Player		TD	Rush TD	Rec K	ט וט	Punt Ir TD	וז וט	Fum TD	Misc TD	FG	XP	2Pt Rush	2Pt Rec	Sfty	Points
VC TIE		0		10	1		0			0	0			0	10
KC T.Hill		0	1	ı	1	0	0	0	0	0	0	0	0	0	18
KC C.Santos		0	0	0	0	0	0	0	0	2	2	0	0	0	8
KC D.Harris		0	0	0	0	0	0	0	0	0	0	0	1	0	2
DEN B.McManus		0	0	0	0	0	0	0	0	2	3	0	0	0	9
DEN J.Taylor		0	0	1	0	0	0	0	0	0	0	0	0	0	6
DEN B.Fowler		0	0	1	0	0	0	0	0	0	0	0	0	0	6
DEN E.Sanders	5	0	0	1	0	0	0	0	0	0	0	0	0	0	6
Possession Detail		First		Second Half					Game						
		Visitor	Но	ome		Visit	or	Hom	е		V	isitor	Hor	me	
Largest Lead		9		0			6		8			9		8	
Drives Leading	3		0			3		1			6		1		
Time of Possession Leading		1:28	(	0:00		7:	22	2:3	7			8:50	2	:37	
Largest Deficit		0		-9			-8	-	6			-8		-9	

3

2

5

7:44

16:37

5

2

6

12:32

16:37

# Playtime Percentage

Percent of playtime per player on offense, defense and special teams

Percent of playtime per player on offense, defense and special teams  Kansas City Chiefs  Denver Broncos												
	Defense Special Teams					Offense	Defer	nse	Special Teams			
M Morse	С	87 100%		. 5		R Okung	Т	84 100%			. 6	14%
L Duvernay-Tardif	G	87 100%		5		M Garcia	G	84 100%			6	14%
Z Fulton	G	87 100%		5		M Paradis	С	84 100%			6	14%
E Fisher	Т	87 100%		5	12%	M Schofield	Т	84 100%			6	14%
M Schwartz	Т	87 100%				T Siemian	QB	84 100%				
C Conley	WR	87 100%				D Thomas	WR	79 94%				
A Smith	QB	87 100%				E Sanders	WR	77 92%				
T Kelce	TE	79 91%				D Stephenson	Т	62 74%			6	14%
A Wilson	WR	59 68%		16	38%	V Green	TE	53 63%			12	29%
T Hill	WR	59 68%		9	21%	D Booker	RB	49 58%				2770
S Ware	FB	42 48%				A Derby	TE	40 48%			6	14%
C West	RB	33 38%				A Janovich	FB	32 38%			8	19%
D Harris	TE	30 34%		24	57%	K Bibbs	RB	31 37%			23	55%
A Sherman	FB	18 21%		28	67%	B Fowler	WR	22 26%			20	48%
K Davis	RB	10 11%				T Sambrailo	T	22 26%			20	4070
J O'Shaughnessy	TE	8 9%		29	69%	J Norwood	WR	19 23%			11	26%
J Reid	Т	7 8%		5	12%	J Taylor	WR	18 21%			21	50%
D Thomas	WR	3 3%		29	69%	A Talib	CB	10 2170	84 9	97%	4	10%
P Gaines	СВ		84 100%	8	19%		SS				4	1076
M Peters	СВ		84 100%	2	5%	T Ward				95%		
R Parker	FS		84 100%	2	5%	C Harris	СВ			94%		
E Berry	SS		84 100%			B Marshall	LB			35%		
T Hali	LB		83 99%			D Stewart	FS			34%		
D Johnson	LB		75 89%			V Miller	LB			33%	-	100/
J Houston	LB		75 89%			D Wolfe	DE			77%	5	12%
R Nunez-Roches	NT		59 70%	8	19%	J Crick	DE			76%	13	31%
C Jones	DE		57 68%	8	19%	D Ware	LB			71%		201
R Wilson	LB		51 61%	8	19%	B Roby	СВ			57%	1	2%
K Reyes	DE		51 61%	6	14%	T Davis	LB			55%	7	17%
J Jenkins	DE		42 50%	6	14%	S Williams	NT			14%	6	14%
K Acker	СВ		41 49%			S Ray	LB			14%		
D Sorensen	SS		22 26%	35	83%	J Simmons	FS			37%	36	86%
D Poe	NT		14 17%	2	5%	S Barrett	LB			32%	30	71%
F Zombo	LB		10 12%	31	74%	B Winn	DE			25%	8	19%
D Alexander	LB		4 5%	37	88%	C Nelson	LB			21%	36	86%
D White	CB		3 4%	19	45%	W Parks	SS		6	7%	33	79%
E Murray	FS		1 1%	35	83%	A Gotsis	DE		4	5%	1	2%
D Robinson	WR			22	52%	K Webster	СВ		2	2%	30	71%
T Smith	LB			19	45%	Z Anderson	LB		1	1%	29	69%
D Colquitt	Р			15	36%	D Watson	LB				36	86%
J Winchester	LS			15	36%	R Dixon	Р				15	36%
C Santos	K			11	26%	T Gafford	LS				14	33%
B Witzmann	Т			5	12%	J Thompson	RB				13	31%
T Mitchell	CB			4	10%	B McManus	K				12	29%
D Nicolas	LB			4	10%							